NEW ENGLAND PATRIOTS





2017 AFC DIVISIONAL PLAYOFF

NEW ENGLAND PATRIOTS VS. TENNESSEE TITANS

MEDIA SCHEDULE

TUESDAY, JANUARY 9

8 a.m. Media Workroom Opens
9 a.m. Patriots Head Coach Bill Belichick

Press Availability

TBD Media Availability at Practice
TBD Patriots player availability

WEDNESDAY, JANUARY 10

TBD Media Workroom Opens
TBD Media Availability at Practice
TBD Patriots player availability

THURSDAY, JANUARY 11

9 a.m.

8 a.m. Media Workroom Opens

Patriots Head Coach Bill Belichick

Press Availability

TBD Media Availability at Practice
TBD Patriots player availability

FRIDAY, JANUARY 12

No Media Availability

SATURDAY, JANUARY 13

8:15 p.m. Patriots vs. Tennessee Titans

2017 PATRIOTS SCHEDULE

REGULAR SEASON (13-3) Thu, Sept. 7 Kansas City 27-42 Sun, Sept. 17 at **New Orleans** 36-20 w 36-33 Sun, Sept. 24 w Houston 30-33 Sun, Oct. 1 Carolina L Thu, Oct. 5 Tampa Bay 19-14 W at: Sun, Oct. 15 N.Y. Jets 24-17 W Sun, Oct. 22 23-7 W Atlanta Sun. Oct. 29 L.A. Chargers 21-13 w **BYE WEEK** Sun, Nov. 5 Sun, Nov. 12 41-16 W at Denver Sun, Nov. 19 Oakland (Mexico City) W 33-8 Sun, Nov. 26 35-17 w Miami Sun, Dec. 3 Buffalo 23-3 w Mon, Dec. 11 at Miami 20-27 L Sun, Dec. 17 Pittsburgh 27-24 W Sun, Dec. 24 Buffalo 37-16 W Sun, Dec. 31 N.Y. Jets 26-6 w

2017 AFC PLAYOFF SEEDING

AMERICAN FOOTBALL CONFERENCE

- 1. New England (13-3), AFC East champion
- 2. Pittsburgh (13-3), AFC North champion
- 3. Jacksonville (10-6), AFC South champion
- 4. Kansas City (10-6), AFC West champion
- 5. Tennessee (9-7)
- 6. Buffalo (9-7)

GAME SUMMARY

NEW ENGLAND PATRIOTS (13-3) vs. TENNESSEE TITANS (10-7) Saturday, Jan. 13, 2018 • Gillette Stadium (65,878) • 8:15 p.m. ET

The New England Patriots finished the 2017 regular season with a 13-3 record and earned the top seed in the AFC playoff field for the second straight season and for the seventh time overall, the most in the NFL since the current format was established in 1990.

The Patriots will host a Divisional Playoff game against Tennessee on Saturday, January 13, at 8:15 p.m. This season marks the eighth straight year that the Patriots will host a Divisional Playoff game, adding to their NFL record. Miami hosted five straight from 1981 through 1985.

BROADCAST INFORMATION

<u>TELEVISION:</u> This week's game will be broadcast by **CBS** and can be seen locally on **WBZ-TV**Channel 4 in Boston. Jim Nantz will handle play-by-play duties with **Tony Romo** as the color analyst. **Tracy Wolfson** will work the sidelines. The game will be produced by **Jim Rikhoff** and directed by **Mike Arnold**.

<u>NATIONAL RADIO:</u> This week's game will be broadcast to a national audience by **WEST-WOOD ONE. Kevin Kugler** and **Jason Taylor** will call the game with **Hub Arkush** providing sideline analysis.

<u>RADIO</u>: **98.5 FM**, The Sports Hub, is the flagship station for the Patriots Radio Network. A complete listing of the network's 40 stations can be found in this press release on page 62. Play-by-play broadcaster **Bob Socci** will call the action along with former Patriots quarterback **Scott Zolak**, who will provide color analysis. The games are produced by **Marc Cappello**.

PATS LOCK UP ANOTHER NO. 1 SEED

The Patriots have earned seven No. 1 seeds (2003, 07, 10-11, 14 & 16-17) in the post-season since 1990, the most in the NFL under that system. The NFL began playoff seeding in 1975 and the current playoff format was instituted in 1990.

MOST NO. 1 SEEDS IN THE PLAYOFF FIELD MOST NO. 1 SEEDS OVERALL (SINCE 1990) (SINCE 1975)San Francisco 8 **New England Patriots** Denver 8 5 New England 7 Denver Dallas 4 6 Pittsburgh Philadelphia 4 Dallas 6 4 5 Pittsburgh Oakland San Francisco

PATS AIM FOR 7TH STRAIGHT AFC CHAMP. GAME

The New England Patriots are seeking a berth in their seventh consecutive conference championship game, extending their record NFL streak.

NFL TEAMS WITH AT LEAST FOUR CONSECUTIVE CONFERENCE CHAMPIONSHIP GAME APPEARANCES SINCE 1970 MERGER

Team	Years	Results
New England Patriots	(6) 2011-2016	(3-3) W, L, L,W, L, W
Oakland Raiders	(5) 1973-1977	[1-4] L, L, L, W, L
Philadelphia Eagles	(4) 2001-2004	(1-3) L, L, L, W
Buffalo Bills	(4) 1990-1993	(4-0) W, W, W, W
Dallas Cowboys	(4) 1970-1973	(2-2) W, W, L, L
Dallas Cowboys	(4) 1992-1995	(3-1) W, W, L, W

MEDIA CONTACTS

PATRIOTS MEDIA RELATIONS OFFICE: 508-384-4203

Stacey James, Vice President of Media Relations, staceyj@patriots.com, 508-326-6868

Aaron Salkin, Director of Media Relations, aarons@patriots.com, 508-326-6870

Michael Jurovaty, Asst. Director of Media Relations, mjurovaty@patriots.com, 508-326-6187

Mark Robbins, Media Relations Coordinator, markr@patriots.com, 508-431-7175

Anne Noland, Media Relations Coordinator, annen@patriots.com, 508-431-7773



2017 REGULAR SEASON OFFENSIVE STATISTICS

WON 13, LOST 3				* RUSHING	No	. Yds	Avg	Long TD
09/07 L 27-42	Kansas	City	65.87	8 D. Lewis	180	896	5.0	44 6
09/17 W 36-20		Orleans		8 Gillislee	104	383	3.7	16 5
09/24 W 36-33	Houston			8 Burkhead	64	264	4.1	31 5
10/01 L 30-33	Carolin	na	65,87	8 White	43	171	4.0	10 0
10/05 W 19-14	at Tamp			6 Bolden	13	67	5.2	20 0
10/15 W 24-17	at N.Y.			2 Cooks	9	40	4.4	13 0
10/22 W 23- 7	Atlanta			8 Brady	25	28	1.1	7 0
10/29 W 21-13 11/12 W 41-16	L.A. Ch			8 Hogan	3	17 17	5.7	13 0 10 0
11/12 W 41-16 11/19 W 33- 8	at Denv			O Reedy LG 7 Ebner	1	14	5.7 14.0	14 0
11/26 W 35-17	Miami	Lanu		8 Dorsett	1	7	7.0	7 0
12/03 W 23- 3	at Bufi	falo		9 J. Hollister	1	5	5.0	5 0
12/11 L 20-27	at Mian			8 Hover LG	9	4	0.4	9t 1
12/17 W 27-24	at Pitt	sburgh	68,57	4 Hoyer TM	4	-3	8	0 0
12/24 W 37-16	Buffalo		65,87	8 TEAM	448	1889	4.2	44 16
12/31 W 26- 6	N.Y. Je			8 OPPONENTS		1836	4.7	87t 6
MOMAT ETDOM DOMAN		.E.	Opp.	* RECEIVING Gronkowski	No 69	. Yds 1084	Avg	Long TD
TOTAL FIRST DOWN Rushing	5	389 107	325 98	Cooks		1084	15.7 16.6	53t 8 64t 7
Passing		232	204	Amendola	61	659	10.8	27 2
Penalty		50	23	White	56	429	7.7	27 3
3rd Down: Made	/Att 8	32/202	82/208	Hogan	34	439	12.9	47t 5
3rd Down Pct.		40.6	39.4	D. Lewis	32	214	6.7	20 3
4th Down: Made	/Att	8/13	10/23	Bennett LG	30	286	9.5	33 0
4th Down Pct.		61.5	43.5	Bennett TM	6	53	8.8	27 0
POSSESSION AVG.		30:37	29:23	Burkhead	30	254	8.5	23 3
TOTAL NET YARDS		6307	5856	Britt LG	20	256	12.8	38 2
Avg. Per Game		394.2	366.0	Britt TM	2	23	11.5	16 0
Total Plays		1070 5.9	1022 5.7	Dorsett D. Allen	12 10	194 86	16.2	39 0 22 1
Avg. Per Play NET YARDS RUSHIN	G	1889	1836	Develin	6	38	6.3	10 0
Avg. Per Game	9	118.1	114.8	J. Hollister	4	42	10.5	19 0
Total Rushes		448	390	Tye LG	4	38	9.5	21 0
NET YARDS PASSIN	G	4418	4020	Reedy LG	2	21	10.5	15 0
Avg. Per Game		276.1	251.3	Gillislee	1	15	15.0	15 0
Sacked/Yards L	ost 3	35/201	42/299	Bolden	1	7	7.0	7 0
Gross Yards		4619	4319	TEAM		4619	11.9	64t 32
Att./Completio		37/389	590/367	OPPONENTS	367	4319		78t 24
Completion Pct		66.3 8	62.2 12	* INTERCEPTIONS Harmon	No. 4	Yds 12	Avg 3.0	Long TD
Had Intercepte PUNTS/AVERAGE	u	58/43.4	67/44.9	Gilmore	2		29.5	39 0
NET PUNTING AVG.		58/40.5	67/39.8	M. Butler	2	-1	5	1 0
PENALTIES/YARDS	9	95/835	111/1035	Chung	1	30 3	30.0	30 0
FUMBLES/BALL LOS	T	13/4	19/6	Lee LG	1	8	8.0	8 0
TOUCHDOWNS		49	33	Lee TM	1	8	8.0	8 0
Rushing		16	6	J. Jones	1	6	6.0	6 0
Passing		32	24 3	McCourty				0 0
Returns * SCORE BY PERIO		1			1	0	0.0	
" SCORE BI FERIO	DG O	1 02 03		TEAM OPPONENTS	12	114	0.0 9.5	39 0
TEAM		~ ~-	Q4 OT PI	OPPONENTS	12 8	114 63	0.0 9.5 7.9	39 0 29 1
TEAM OPPONENTS	DS Q3 92 62	2 179 96	Q4 OT PI	S OPPONENTS * PUNTING	12 8 No. Yds	114 63	0.0 9.5 7.9 et TB	39 0
OPPONENTS	92 62	2 179 96	91 0 45 85 0 29	S OPPONENTS * PUNTING R. Allen	12 8 No. Yds	114 63 Avg Ne 3.4 40.	0.0 9.5 7.9 et TB	39 0 29 1 In Lg B
OPPONENTS * SCORING T	92 62	2 179 96 2 98 51	91 0 45 85 0 29 FG S PI	S OPPONENTS * PUNTING 6 R. Allen TEAM	12 8 No. Yds 2 58 2515 43	114 63 Avg Ne 3.4 40. 3.4 40	0.0 9.5 7.9 et TB .5 3 .5 3	39 0 29 1 In Lg B 24 60 0
OPPONENTS * SCORING T	92 62 D-Ru-Pa 0 0 0	2 179 96 2 98 51 -Rt K-PAT	91 0 45 85 0 29 FG S PI	OPPONENTS * PUNTING R. Allen TEAM OPPONENTS	12 8 No. Yds 2 58 2515 4 58 2515 4 67 3008 44 Ret F	114 63 Avg Ne 3.4 40. 3.4 40 1.9 39. C Yds	0.0 9.5 7.9 et TB .5 3 .5 3 .8 4 Avg	39 0 29 1 In Lg B 24 60 0 24 60 0 23 68 1 Long TD
OPPONENTS * SCORING T Gostkowski D. Lewis 1 Gronkowski	92 62 D-Ru-Pa- 0 0 0 0 6 3 8 0 8	2 179 96 2 98 51 -Rt K-PAT 0 45/47 1	91 0 45 85 0 29 FG S PT 37/40 0 15 0 6	OPPONENTS * PUNTING R. Allen TEAM OPPONENTS * PUNT RETURNS Amendola	12 8 No. Yds 2 58 2515 4 58 2515 4 67 3008 44 Ret F0 27 18	114 63 Avg Ne 3.4 40 3.4 40 1.9 39 C Yds 3 231	0.0 9.5 7.9 et TB .5 3 .5 3 .8 4 Avg 8.6	39 0 29 1 In Lg B 24 60 0 24 60 0 23 68 1 Long TD 40 0
OPPONENTS * SCORING T Gostkowski D. Lewis 1 Gronkowski Burkhead	92 62 D-Ru-Pa 0 0 0 0 6 3 8 0 8 8 5 3	2 179 96 2 98 51 -Rt K-PAT 0 45/47 1 0 0	91 0 45 85 0 29 FG S PT 37/40 0 15 0 6	S OPPONENTS 8 * PUNTING 6 R. Allen 5 TEAM 6 OPPONENTS 0 * PUNT RETURNS 0 Amendola 8 Reedy LG	12 8 No. Yds i 58 2515 4: 58 2515 4: 67 3008 44 Ret F 27 18 18 7	114 63 Avg Ne 3.4 40 3.4 40 1.9 39. C Yds 3 231 7 175	0.0 9.5 7.9 et TB .5 3 .5 3 .8 4 Avg 8.6 9.7	39 0 29 1 Tn Ly B 24 60 0 24 60 0 23 68 1 Long TD 40 0
OPPONENTS * SCORING Gostkowski D. Lewis Gronkowski Burkhead Cooks	92 62 D-Ru-Pa 0 0 0 0 6 3 8 0 8 8 5 3 7 0 7	2 179 96 2 98 51 -Rt K-PAT 0 45/47 1 0 0	91 0 45 85 0 29 1 FG S PT 37/40 0 15 0 6 0 5 0 4	S OPPONENTS **PUNTING** **PUNTING** TEAM OPPONENTS **PUNT RETURNS Amendola 8 Reedy LG 4 Reedy TM	12 8 No. Yds 2 58 2515 4 67 3008 44 Ret F 27 18 18 7	114 63 Avg Ne 3.4 40. 3.4 40 1.9 39. C Yds 3 231 7 175 0 32	0.0 9.5 7.9 et TB .5 3 .5 3 .8 4 Avg 8.6 9.7 8.0	39 0 29 1 Tn Lg B 24 60 0 24 60 0 23 68 1 Long TD 40 0 44 0 13 0
OPPONENTS * SCORING T Gostkowski D. Lewis 1 Gronkowski Burkhead Cooks Gillislee	92 62 D-Ru-Pa 0 0 0 0 6 3 8 0 8 8 5 3 7 0 7 5 5 0	2 179 96 2 98 51 -Rt K-PAT 0 45/47 1 0 0 0	91 0 45 85 0 29 8 FG S PT 37/40 0 15 0 6 0 5 0 4 0 4	S OPPONENTS * PUNTING 6 R. Allen 5 TEAM 6 OPPONENTS * PUNT RETURNS 0 Amendola 8 Reedy LG 4 Reedy TM 0 Chung	12 8 No. Yds 2 58 2515 4 58 2515 4 67 3008 44 Ret F 27 18 18 7 4 (1 3	114 63 Avg Ne 3.4 40. 3.4 40 1.9 39. C Yds 3 231 7 175 0 32 3 0	0.0 9.5 7.9 et TB .5 3 .5 3 .8 4 Avg 8.6 9.7 8.0 0.0	39 0 29 1 In Lg B 24 60 0 24 60 0 23 68 1 Long TD 40 0 44 0 13 0 0 0
OPPONENTS * SCORING T Gostkowski D. Lewis 1 Gronkowski Burkhead Cooks Gillislee Hogan	92 62 D-Ru-Pa 0 0 0 0 6 3 8 0 8 8 5 3 7 0 7 5 5 0 5 0 5	2 179 96 2 98 51 -Rt K-PAT 0 45/47 1 0 0 0 0 0	91 0 45 85 0 29	S OPPONENTS 8 * PUNTING 6 R. Allen 5 TEAM 6 OPPONENTS 0 * PUNT RETURNS 0 Amendola 8 Reedy LG 4 Reedy TM 0 Chung 0 TEAM	12 No. Yds 2 58 2515 4 58 2515 4 67 3008 44 Ret FI 27 18 18 5 4 (1 1 3 32 21	114 63 Avg Ne 3.4 40 3.4 40 4.9 39 C Yds 3 231 7 175 0 32 8 0 1 263	0.0 9.5 7.9 et TB .5 3 .5 3 .8 4 Avg 8.6 9.7 8.0 0.0 8.2	39 0 29 1 In Lg B 24 60 0 23 68 1 Long TD 44 0 43 0 43 0 43 0 44 0
OPPONENTS * SCORING T Gostkowski D. Lewis 1 Gronkowski Burkhead Cooks Gillislee Hogan White	92 62 D-Ru-Pa 0 0 0 0 6 3 8 0 8 8 5 3 7 0 7 5 5 0	2 179 96 2 98 51 -Rt K-PAT 0 45/47 1 0 0 0	91 0 45 85 0 29	S OPPONENTS # PUNTING R. Allen S TEAM OPPONENTS # PUNT RETURNS Amendola Reedy LG Reedy LG Reedy TM O Chung O TEAM OPPONENTS	12 No. Yds 2 58 2515 44 58 2515 44 67 3008 44 Ret F 27 18 18 7 4 (1 1 3 32 21 32 14	114 63 Avg Ne 3.4 40 3.4 40 4.9 39 C Yds 3 231 7 175 0 32 8 0 1 263	0.0 9.5 7.9 at TB .5 3 .5 3 .8 4 Avg 8.6 9.7 8.0 0.0 8.2 4.6	39 0 29 1 Tn Lg B 24 60 0 24 60 0 23 68 1 Long TD 40 0 44 0 13 0 0 0 0 0
OPPONENTS * SCORING T Gostkowski D. Lewis 1 Gronkowski Burkhead Cooks Gillislee Hogan White Amendola	92 62 D-Ru-Pa 0 0 0 0 6 3 8 0 8 8 5 3 7 0 7 5 5 0 5 0 5 3 0 3	2 179 96 2 98 51 -Rt K-PAT 0 45/47 1 0 0 0 0 0	91 0 45 85 0 25 85 0 5 87/40 0 15 0 6 0 5 0 4 0 4 0 3 0 3 0 3	S OPPONENTS # PUNTING R. Allen TEAM OPPONENTS P PUNT RETURNS Amendola Reedy LG Reedy TM OCHUNG TEAM OPPONENTS * KICKOFF RETURN	12 No. Yds 2 58 2515 44 58 2515 44 67 3008 44 Ret F 27 18 18 7 4 (1 1 3 32 21 32 14	114 63 Rvy Ne 3.4 40 4.9 39 C Yds 3 231 775 0 32 3 0 1 263 1 105	0.0 9.5 7.9 et TB .5 3 .5 3 .8 4 Avg 8.6 9.7 8.0 0.0 8.2	39 0 29 1 Tn Lg B 24 60 0 24 60 0 23 68 1 Long TD 40 0 44 0 13 0 0 0 0 0
OPPONENTS * SCORING T Gostkowski D. Lewis 1 Gronkowski Burkhead Cooks Gillislee Hogan White Amendola Britt LG	92 62 D-Ru-Pa 0 0 0 0 6 3 8 0 8 8 5 3 7 0 7 5 5 0 5 0 5 3 0 3 2 0 2	2 179 96 2 98 51 -Rt K-PAT 0 45/47 1 0 0 0 0 0 0 0 0 0	91 04 OT PI 91 0 45 85 0 29 F FG PI 37/40 0 15 0 6 0 5 0 4 0 3 0 3 0 3 0 1 0 1 0 1 0 1 0 0 1	S OPPONENTS # PUNTING R. Allen TEAM OPPONENTS P PUNT RETURNS Amendola Reedy LG Reedy TM OCHUNG TEAM OPPONENTS * KICKOFF RETURN	12 No. Yds 58 2515 4 58 2515 4 67 3008 44 Ret F 27 18 18 7 4 1 1 3 32 21 23 14 S No.	114 63 Rvg Ne 3 3 4 40 3 4 40 3 5 7 175 3 5 6 6 6 7 175 3 6 6 6 7 175 4 6 7 175 4 6 7 175 4 6 7 175 4 6 7 175 4 6 7 7 7 7 7 7	0.0 9.5 7.9 at TB .5 3 .5 3 .8 4 Avg 8.6 9.7 8.0 0.0 8.2 4.6	39 0 29 1 In Lg B 24 60 0 24 60 0 23 68 1 Long TD 40 0 44 0 13 0 0 0 40 0 40 0
OPPONENTS * SCORING T Gostkowski D. Lewis 1 Gronkowski Burkhead Cooks Gillislee Hogan White Amendola Britt LG D. Allen Hoyer LG	92 62 D-Ru-Pa 0 0 0 0 6 3 8 0 8 8 5 3 7 0 7 5 5 0 5 5 0 5 5 0 5 3 0 3 2 0 2 2 0 2 1 0 1 1 0	2 179 96 2 98 51 -Rt K-PAT 0 45/47 1 0 0 0 0 0 0 0 0 0 0	91 0 45 85 0 29 8 F G PT 37/40 0 15 0 6 0 6 0 5 0 4 0 4 0 3 0 3 0 3 0 1 0 1	S OPPONENTS # PUNTING R. Allen S TEAM OPPONENTS # FUNT RETURNS Amendola Reedy LG Reedy TM OCHUNG OTEAM OPPONENTS # KICKOFF RETURN C D. Lewis Reedy LG	12 No. Yds 58 2515 4 67 3008 44 Ret F 27 18 18 6 4 1 32 21 23 14 S No. 23 7 2	114 63 Ne 3.4 40 3.4 40 1.9 39. C Yds 3 263 1 105 Yds 570 2 145 2 15	0.0 9.5 7.9 et TB .5 3 .5 3 .8 4 Avg 8.6 9.7 8.0 0.0 0.0 0.2 4.6 Avg I	39 0 29 1 In Lg B 24 60 0 24 60 0 23 68 1 Long TD 40 0 44 0 0 13 0 0 0 40 0 40 0 16 0 50 0 103t 1 50 0
OPPONENTS * SCORING T Gostkowski D. Lewis 1 Gronkowski Burkhead Cooks Gillislee Hogan White Amendola Britt LG D. Allen Hoyer LG B. King	92 62 0 0 0 0 0 6 3 8 0 8 8 5 3 7 0 7 5 0 5 5 0 5 5 0 2 2 0 2 2 0 2 2 0 2 1 1 1 0 0	2 179 96 2 98 51 -Rt K-PAT 0 45/47 1 0 0 0 0 0 0 0 0 0 0 0 0 0 0 0 0 0 0 0	91 04 OT PI 91 0 45 85 0 29 FG S PI 37/40 0 15 0 6 0 5 0 4 0 4 0 3 0 3 0 1 0 1 0 1	S OPPONENTS 8 * PUNTING R. Allen 5 TEAM 6 OPPONENTS * PUNT RETURNS 0 Amendola 8 Reedy LG 4 Reedy TM 0 Chung 0 TEAM 8 OPPONENTS 2 * KICKOFF RETURN D. Lewis 6 Reedy LG MCCOurty 4 Medourty Amendola	12 8 No. Yds 2 58 2515 4 58 2515 4 67 3008 44 Ret F 27 18 18 7 4 (1 1 32 23 14 S No. 23 7 2 1	1114 63 Avg Ne 3.4 40 3.4 40 3.4 40 3.5 231 7 175 32 3 0 1 263 1 105 Yds	0.0 9.5 7.9 ET TB 5.5 3.8 4 Avg 8.6 9.7 8.0 0.0 8.2 4.6 Avg I 24.8 20.7 7.5 16.0	39 0 29 1 In Lg B 24 60 0 24 60 0 23 68 1 Long Tb 44 0 13 0 0 0 0 40 0 13 0 0 0 16 0 0 0 0 0 16 0 0 0 16 0 0 0
OPPONENTS * SCORING T Gostkowski D. Lewis 1 Gronkowski Burkhead Cooks Gillislee Hogan White Amendola Britt LG D. Allen Hoyer LG B. King Lee LG	92 62 D-Ru-Pa 0 0 0 0 6 3 8 0 8 8 5 3 7 0 7 5 5 0 5 3 0 3 2 0 2 2 0 2 2 0 2 1 0 1 1 1 0 0 0 0 0	2 179 96 2 98 51 -Rt K-PAT 0 45/47 1 0 0 0 0 0 0 0 0 0 0	91	S OPPONENTS 8 * PUNTING 6 R. Allen 5 TEAM 6 OPPONENTS 0 * PUNT RETURNS 0 Amendola 8 Reedy LG 4 Reedy TM 0 Chung 0 TEAM 8 OPPONENTS 2 * KICKOFF RETURN 2 D. Lewis 6 Reedy LG 6 McCourty 2 Amendola 8 Burkhead	12 No. Yds 58 2515 4 58 2515 4 67 3008 44 Ret F 27 18 18 5 4 (1 1 3 32 21 23 14 S No. 23 7 2 1 1	114 63 3.4 40. 3.4 40. 4.9 39. C Yds 3 231 7 32 3 0 32 3 0 1 263 1 105 Yds 2 145 2 15 16 1	0.0 9.5 7.9 EXEMPLY 5 3 8 4 Avg 8.6 9.7 8.0 0.0 8.2 4.6 Avg I 24.8 20.7 7.5 16.0	39 0 29 1 In Lg 8 24 60 0 0 24 60 0 0 0 0 0 0 0 0 0 0 16 0 0 0 0 0 0 0
OPPONENTS * SCORING T Gostkowski D. Lewis 1 Gronkowski Burkhead Cooks Gillislee Hogan White Amendola Britt LG D. Allen Hoyer LG B. King Lee LG Lee TM	92 62 D-Ru-Pa: 0 0 0 0 0 6 3 8 0 8 8 5 3 7 0 7 5 5 0 5 5 0 5 3 3 0 3 2 0 2 2 0 2 1 0 1 1 1 1 0 0 0 0 0 0 0	2 179 96 2 98 51 -Rt K-PAT 0 45/47 1 0 0 0 0 0 0 0 0 0 0 0	91 0 45 85 0 29 85 0 29 87 FG S PT 37/40 0 15 0 6 0 5 0 4 0 4 0 3 0 3 0 3 0 1 0 1 0 1	S OPPONENTS # FUNTING R. Allen OPPONENTS FUNT RETURNS Amendola Reedy LG Reedy TM OCHUNG OPPONENTS # KICKOFF RETURN D. Lewis Reedy LG MCCOurty Amendola B Reedy LG CHUNG CHUN	12 No. Yds 58 2515 4 67 3008 44 Ret F 27 16 18 1 32 27 23 14 S No. 23 7 2 1 1 1	114 63 3.4 40.3 3.4 40.4 1.9 39. C Yds 3 231 175 0 32 3 0 1 263 1 105 Yds 570 2 145 2 15 16 1 17 1	0.0 9.5 7.9 at TB .5 3 .5 3 .8 4 Avg 8.6 9.7 8.0 0.0 8.2 4.6 Avg I 24.8 20.7 7.5 16.0 17.0 4.0	39 0 29 1 In Lg B 24 60 0 24 60 0 23 68 1 40 0 44 0 13 0 0 44 0 13 0 0 60 16 0 60 0 10 0 10 0 10 0 10 0 10
OPPONENTS * SCORING T Gostkowski D. Lewis 1 Gronkowski Burkhead Cooks Gillislee Hogan White Amendola Britt LG D. Allen Hoyer LG B. King Lee LG Lee TM TEAM 4	92 62 D-Ru-Pa 0 0 0 0 0 0 6 3 8 0 8 8 5 3 7 0 7 7 5 5 0 5 3 0 3 2 0 2 2 0 2 2 0 2 1 1 1 0 0 0 0 0 0 0 0 0 0 0 0 0 0 0 0 0 0 0	2 179 96 2 98 51 -Rt K-PAT 0 45/47 1 0 0 0 0 0 0 0 0 0 0 0 0 0 0 0 0 0 0 0	91	S OPPONENTS 8 * PUNTING 6 R. Allen 5 TEAM 6 OPPONENTS	12 8 No. Yds 1 58 2515 4 58 2515 4 67 3008 44 Ret F 27 18 18 7 4 0 1 1 3 32 21 23 14 S No. 23 7 2 1 1 1 28	114 63 Avg Ne 3.4 40. 3.4 40. 1.9 39. C Yds 3 231 7 175 0 32 8 0 1 263 4 105 Yds 15 16 1 17 1 4 622 2	0.0 9.5 7.9 at TB 3.5 3 8.6 9.7 8.0 0.0 8.2 4.6 Avg I 24.8 20.7 7.5 6.0 17.0 4.0 22.2	39 0 29 1 In Lg B 24 60 0 24 60 0 23 68 1 Long Tb 44 0 13 0 0 0 40 0 16 16 0 17 0 16 0 103t 1
OPPONENTS * SCORING T Gostkowski D. Lewis 1 Gronkowski Burkhead Cooks Gillislee Hogan White Amendola Britt LG D. Allen Hoyer LG B. King Lee LG Lee TM TEAM OPPONENTS 3	92 62 62 62 62 63 64 65 65 66 66 67 67 67 67 67 67 67 67 67 67 67	2 179 96 2 98 51 -Rt K-PAT 0 45/47 1 0 0 0 0 0 0 0 0 0 0 0 0 0 0 0 0 0 0 0	91	S OPPONENTS 8 * PUNTING R. Allen 5 TEAM 6 OPPONENTS 0 * PUNT RETURNS 0 Amendola 8 Reedy LG 4 Reedy TM 0 Chung 0 TEAM 8 OPPONENTS 2 * KICKOFF RETURN 2 D. Lewis 6 Reedy LG 6 McCourty 2 Amendola 2 Burkhead 2 Chung 8 TEAM 6 OPPONENTS	12 8 No. Yds 2 58 2515 4: 58 2515 4: 67 3008 44 Ret F 27 18 18 5 32 21 23 14 (S No. 23 23 24 1 1 1 28 58 58 58 58 58 58 58 58 58 58 58 58 58	114 63 Ne 3.4 40 1.9 39. C Yds 8 231 105 Yds 105 105 105 117 117 117 117 117 117 117 117 117 11	0.0 9.5 7.9 at TB 5.5 3.5 8.4 Avg 8.6 9.7 8.0 0.0 8.2 4.6 Avg I 24.8 20.7 7.5 16.0 17.0 4.0 4.0 22.2 28.9	39 0 29 1 In Lg B 24 60 0 24 60 0 23 68 1 Long TD 44 0 13 0 0 0 0 40 0 16 0 17 0 12 0 17 0 4 0 13 1 34 0
OPPONENTS * SCORING T Gostkowski D. Lewis 1 Gronkowski Burkhead Cooks Gillislee Hogan White Amendola Britt LG D. Allen Hoyer LG B. King Lee LG Lee TM TEAM 4	92 62 62 62 62 63 64 65 65 66 66 67 67 67 67 67 67 67 67 67 67 67	2 179 96 2 98 51 -Rt K-PAT 0 45/47 1 0 0 0 0 0 0 0 0 0 0 0 0 0 0 0 0 0 0 0	91	S OPPONENTS # FUNTING R. Allen OPPONENTS OF FUNT RETURNS Amendola Reedy LG Reedy TM Chung OTEAM OPPONENTS FILE REEDY AMENDONETS FILE REEDY AMENDONE BOPPONENTS REEDY AMENDONE BOPPONENTS FILE FILE FILE FILE FILE FILE FILE FILE	12 No. Yds 58 2515 4 58 2515 4 67 3008 4 Ret F 27 16 18 1 32 27 23 14 S No. 23 7 2 1 1 28 58 1 1-19 20-22	114 63 Ryg Ne 3.4 40 3.4 40 4.9 39 C Yds 3 231 7 175 3 2 3 1 105 Yds 145 15 16 17 17 4 20	0.0 9.5 7.9 1.5 3.5 3.5 8.4 9.7 8.0 0.0 8.2 4.6 1.7 7.5 1.6 1.7 1.0 1.0 1.0 1.0 1.0 1.0 1.0 1.0	39 0 29 1 In Lg B 24 60 0 24 60 0 23 68 1 40 0 44 0 13 0 0 0 40 0 16 0 17 0 12 0 16 0 17 0 103t 1
OPPONENTS * SCORING T Gostkowski D. Lewis 1 Gronkowski Burkhead Cooks Gillislee Hogan White Amendola Britt LG D. Allen Hoyer LG B. King Lee LG Lee TM TEAM 4 OPPONENTS 3 2-Pt Conv: Cooks	92 62 62 62 62 63 64 65 65 66 66 67 67 67 67 67 67 67 67 67 67 67	2 179 96 2 98 51 -Rt K-PAT 0 45/47 1 0 0 0 0 0 0 0 0 0 0 0 0 0 0 0 0 0 0 0	91	S OPPONENTS 8 * PUNTING R. Allen 5 TEAM 6 OPPONENTS 0 * PUNT RETURNS 0 Amendola 8 Reedy LG 4 Reedy TM 0 Chung 0 TEAM 8 OPPONENTS 2 * KICKOFF RETURN 2 D. Lewis 6 Reedy LG 6 McCourty 2 Amendola 2 Burkhead 2 Chung 8 TEAM 6 OPPONENTS	12 8 No. Yds 2 58 2515 4: 58 2515 4: 67 3008 44 Ret F 27 18 18 5 32 21 23 14 (S No. 23 7 2 2 1 1 1 28 58 58 58 58 58 58 58 58 58 58 58 58 58	114 63 Rvg N 6 3.4 40 3.4 40 4.9 39. C Yds 3.2 31 7 175 3.2 3 0.1 263 1 105 Yds 15 16 1 17 1 4 622 2 0.095 1 9 9 9 9 9 9 9 9 9	0.0 9.5 2 t TB 5 3 .5 3 8 4 Avg 8.6 9.7 8.0 0.0 0.0 0.0 8.2 4.6 Avg 1 24.8 0.7 7.5 6.0 0.0 4.0 4.0 4.0 4.0 4.0 4.0 4	39 0 29 1 In Lg B 24 60 0 24 60 0 23 68 1 Long TD 44 0 13 0 14 0 13 0 0 0 16 0 16 0 17 0 16 0 103t 1 34 0 103t 1 34 0 113 50+ 1 4 4 1 1 4 4 1 1 5 50+ 1 4 4 1 1 5 50+
OPPONENTS * SCORING T Gostkowski D. Lewis 1 Gronkowski Burkhead Cooks Gillislee Hogan White Amendola Britt LG D. Allen Hoyer LG B. King Lee LG Lee TM TEAM 4 OPPONENTS 3 2-Pt Conv: Cooks OPP 1-2 * PASSING	92 62 62 62 62 63 64 65 65 66 66 67 67 67 67 67 67 67 67 67 67 67	2 179 96 2 98 51 -Rt K-PAT 0 45/47 1 0 0 0 0 0 0 0 0 0 0 0 0 0 0 0 0 0 0	91	S OPPONENTS # FUNTING R. Allen OPPONENTS OF FUNT RETURNS OF FUNT RETURNS OF CONTROL ARROWS OF CONTROL OF CONT	12 No. Yds 58 2515 4 67 3008 4 7 7 16 18 1 1 3 32 21 23 1 S No. 23 7 2 1 1 28 1-19 20-2 0/ 0 16/16 1nt Int* Loi	114 63 440 83.4 40 83.4 40 83.4 40 83.4 40 83.4 40 83.4 83 83 83 83 83 83 83 83 83 83 83 83 83	0.0 9.5 7.9 at TB 5.5 3.5 8.6 9.7 8.0 0.0 0.0 8.2 4.6 24.8 24.8 17.7 17.5 16.0 19.7 17.5 16.0 19.7 19.0	39 0 29 1 In Lg B 24 60 0 24 60 0 23 68 1 60 0 44 0 13 0 0 0 13 0 0 0 16 0 17 0 18 0 10 1 17 0 4 0 10 1 10 1 10 1 10 1 10 1 10 1 10
OPPONENTS * SCORING T Gostkowski D. Lewis 1 Gronkowski Burkhead Cooks Gillislee Hogan White Amendola Britt LG D. Allen Hoyer LG B. King Lee LG Lee TM TEAM 4 OPPONENTS 3 2-Pt Conv: Cooks OPP 1-2 * PASSING Brady	92 62 62 62 62 63 64 65 65 66 66 67 67 67 67 67 67 67 67 67 67 67	2 179 96 2 98 51 -Rt K-PAT 0 45/47 1 0 0 0 0 0 0 0 0 0 0 0 0 0 0 0 0 0 0 0	91 0 45 85 0 29 85 0 29 87 FG S PT 37/40 0 15 0 6 0 6 0 3 0 3 0 3 0 1 0 1 0 0 1 37/40 2 45 22/31 0 29 1 2-2,	S OPPONENTS 8 * FUNTING 6 R. Allen 5 TEAM 6 OPPONENTS - FUNT RETURNS 0 Amendola 8 Reedy LG 4 Reedy TM 0 Chung 0 TEAM 0 OPPONENTS 2 * KICKOFF RETURN 2 D. Lewis 6 Reedy LG 6 McCourty 2 Amendola 2 Burkhead 2 Chung 8 TEAM 0 OPPONENTS * FIELD GOALS Gostkowski OPPONENTS 5 Yds/Att TD TD* 3 7.88 32 5.5	12 No. Yds 58 2515 4: 58 2515 4: 58 2515 4: 67 3008 4 Ret F 27 18 18 7 4 (1 3 32 21 23 14 S No. 23 7 2 1 1 1 1 28 58 1 1-19 20-2: 0/ 0 3/5: Int Int% Lo	114 63 Avg Ne 33.4 40 1.9 39.2 C Yds 3 231 7 175 0 32 8 0 1 263 1 105 Yds 105 16 1 17 1 4 622 2 1095 1 9 30-33 5 9/5 3 11/14 628 628 629 3 11/14 635 64 35 64 35	0.0 9.5 7.9 et TB 5.5 3.5 8.6 0.0 0.0 8.2 4.2 4.3 7.5 6.0 7.7 7.5 6.0 4.0 4.0 4.0 4.0 4.0 4.0 4.0 4	39 0 29 1 In Lg B 24 60 0 24 60 0 23 68 1 Long TD 44 0 13 0 0 0 60 0 16 0 17 0 16 0 17 0 103t 1 50 0 16 0 17 0 103t 1 10 1 10 1 10 1 10 1 10 1 10 1 10 1 1
OPPONENTS * SCORING T Gostkowski D. Lewis 1 Gronkowski Burkhead Cooks Gillislee Hogan White Amendola Britt LG D. Allen Hoyer LG B. King Lee LG Lee TM TEAM 4 OPPONENTS 3 2-Pt Conv: Cooks OPP 1-2 * PASSING Brady Hoyer TM	92 62 62 62 62 63 64 65 65 66 66 67 67 67 67 67 67 67 67 67 67 67	2 179 96 2 98 51 -Rt K-PAT 0 45/47 1 0 0 0 0 0 0 0 0 0 0 0 0 0 0 0 0 0 0 0	91 0 45 85 0 29 85 0 29 1 FG S PT 37/40 0 15 0 6 0 5 0 4 0 4 0 3 0 1 0 1 0 0 1 1 1 1 37/40 2 45 22/31 0 29 2-2,	S OPPONENTS 8 * PUNTING 6 R. Allen 5 TEAM 6 OPPONENTS 1 * FUNT RETURNS 0 Amendola 8 Reedy LG 4 Reedy TM 0 Chung 1 TEAM 8 OPPONENTS 2 * KICKOFF RETURN 2 D. Lewis 6 Reedy LG McCourty 2 Amendola 2 Burkhead 2 Chung 8 TEAM 6 OPPONENTS * FIELD GOALS Gostkowski OPPONENTS * Ydd/Att TD TD* 3 7.88 32 5.5 7 7.00 0 0.00	12 8 No. Yds 1 58 2515 4 58 2515 4 67 3008 44 Ret F 27 18 18 7 4 0 1 1 33 2 21 23 14 (S No. 23 7 2 1 1 1 28 58 1 1-19 20-2 0/ 0 16/16 0/ 0 3/ 3 Int Int* Lo	114 63 68 69 69 69 69 69 69 69	0.0 9.5 7.9 et TB 5.3 3.5 8.6 9.7 8.0 0.0 0.0 8.2 4.6 Avg I 4.6 6.0 7.7 7.5 9.7 8.0 1.7 1.7 1.7 1.7 1.7 1.7 1.7 1.7	39 0 29 1 In Lg B 24 60 0 24 60 0 23 68 1 Long TD 44 0 13 0 0 0 0 40 0 13 0 0 0 16 0 17 0 16 0 17 0 4 0 10 3t 1 34 0 10 3t 1 34 0 10 1 34 0 10 1 34 0 10 1 34 0 10 1 34 0 10 1 34 0 10 1 34 0 10 1 34 0 10 1 34 0 10 1 34 0 10 1 34 0 10 1 38 86 8
OPPONENTS * SCORING T Gostkowski D. Lewis 1 Gronkowski Burkhead Cooks Gillislee Hogan White Amendola Britt LG D. Allen Hoyer LG B. King Lee LG Lee TM TEAM 4 OPPONENTS 3 2-Pt Conv: Cooks OPP 1-2 * PASSING Brady	92 62 62 62 62 63 64 65 65 66 66 67 67 67 67 67 67 67 67 67 67 67	2 179 96 2 98 51 -Rt K-PAT 0 45/47 1 0 0 0 0 0 0 0 0 0 0 0 0 0 0 0 0 0 0 0	91	S OPPONENTS 8 * FUNTING 6 R. Allen 5 TEAM 6 OPPONENTS - FUNT RETURNS 0 Amendola 8 Reedy LG 4 Reedy TM 0 Chung 0 TEAM 0 OPPONENTS 2 * KICKOFF RETURN 2 D. Lewis 6 Reedy LG 6 McCourty 2 Amendola 2 Burkhead 2 Chung 8 TEAM 0 OPPONENTS * FIELD GOALS Gostkowski OPPONENTS 7 X88 32 5.5	12 No. Yds 58 2515 4 67 3008 44 Ret F 27 16 18 1 1 3 32 21 23 14 S No. 23 7 2 1 1 1 28 1-19 20-2 0/ 0 16/16 0/ 0 3/ 3 Int Int* Lo 8 1.4 66 0 0.0 25 8 1.4 66	114 63 63 84 40 33.4 40 35.4 4	0.0 9.5 7.9 et TB 5.5 3.5 8.6 0.0 0.0 8.2 4.2 4.3 7.5 6.0 7.7 7.5 6.0 4.0 4.0 4.0 4.0 4.0 4.0 4.0 4	39 0 29 1 In Lg B 24 60 0 24 60 0 23 68 1 Long TD 44 0 13 0 0 0 60 0 16 0 17 0 16 0 17 0 103t 1 50 0 16 0 17 0 103t 1 10 1 10 1 10 1 10 1 10 1 10 1 10 1 1



2017 REGULAR SEASON DEFENSIVE STATISTICS

PLAYER	Т	ACKLI	ES		SACKS		IN	TERCE	PTIO	ONS FUMBLES				SP. TEAMS					
Name	TT	UT	Α	s	Yds	QH	Int	Yds	TD	PD	FF	FR	Yds	TD	π	UT	Α	FF	FR
Devin McCourty	94	77	17	1.0	11.0	1	1	0	0	5	0	1	0	0	3	3	0	0	0
Patrick Chung '	79	68	11	0.0	0.0	3	1	30	0	9	0	2	0	0	6	4	2	0	0
Kyle Van Noy	73	58	15	5.5	33.5	9	0	0	0	2	0	0	0	0	0	0	0	0	0
Elandon Roberts	67	45	22	2.0	13.0	3	0	0	0	1	0	1	0	0	0	0	0	0	0
Trey Flowers	61	44	17	6.5	29.5	24	0	0	0	3	2	0	0	0	0	0	0	0	0
Malcolm Butler	60	55	5	1.0	13.0	2	2	-1	0	12	3	0	0	0	0	0	0	0	0
Lawrence Guy	58	35	23	1.0	3.0	4	0	0	0	1	0	0	0	0	0	0	0	0	0
Stephon Gilmore	50	47	3	0.0	0.0	0	2	59	0	9	0	0	0	0	0	0	0	0	0
Malcom Brown	49	29	20	2.5	18.5	5	0	0	0	0	0	0	0	0	0	0	0	0	0
Jonathan Jones	36	33	3	1.0	15.0	1	1	6	0	8	0	0	0	0	7	6	1	0	0
Marquis Flowers	30	23	7	3.5	15.0	4	0	0	0	1	1	0	0	0	2	2	0	0	0
Deatrich Wise, Jr.	26	16	10	5.0	38.0	19	0	0	0	1	0	0	0	0	0	0	0	0	0
Duron Harmon	23	16	7	0.0	0.0	0	4	12	0	7	0	0	0	0	0	0	0	0	0
David Harris	22	15	7	1.5	10.0	2	0	0	0	1	0	0	0	0	0	0	0	0	0
Jordan Richards	22	20	2	0.0	0.0	0	0	0	0	1	1	0	0	0	4	4	0	0	0
Johnson Bademosi	19	14	5	0.0	0.0	0	0	0	0	1	0	0	0	0	9	9	0	0	0
Eric Lee	19	10	9	3.5	23.5	5	1	8	0	2	0	0	0	0	0	0	0	0	0
Adam Butler	18	10	8	2.0	20.0	2	0	0	0	0	0	0	0	0	0	0	0	0	0
Cassius Marsh	16	14	2	1.0	7.0	2	0	0	0	0	1	0	0	0	3	2	1	0	0
Dont'a Hightower	14	12	2	2.0	19.0	3	0	0	0	0	0	0	0	0	0	0	0	0	0
Eric Rowe	14	13	1	0.0	0.0	0	0	0	0	2	0	0	0	0	1	1	0	0	0
Alan Branch	12	12	0	0.0	0.0	1	0	0	0	0	0	0	0	0	0	0	0	0	0
Ricky Jean Francois	11	7	4	0.0	0.0	0	0	0	0	0	0	0	0	0	0	0	0	0	0
Trevor Reilly	6	3	3	0.0	0.0	0	0	0	0	0	0	0	0	0	5	4	1	0	0
James Harrison	5	3	2	2.0	10.0	1	0	0	0	0	1	0	0	0	0	0	0	0	0
Jonathan Freeny	2	2	0	0.0	0.0	0	0	0	0	0	0	0	0	0	0	0	0	0	0
Geneo Grissom	1	1	0	0.0	0.0	0	0	0	0	0	0	0	0	0	1	1	0	0	0
Harvey Langi	0	0	0	0.0	0.0	0	0	0	0	0	0	0	0	0	1	1	0	0	0
Rob Gronkowski	0	0	0	0.0	0.0	0	0	0	0	1	0	0	0	0	0	0	0	0	0
Nate Ebner	0	0	0	0.0	0.0	0	0	0	0	0	0	0	0	0	8	5	3	0	0
Brandon Bolden	0	0	0	0.0	0.0	0	0	0	0	0	0	0	0	0	8	7	1	0	0
Jacob Hollister	0	0	0	0.0	0.0	0	0	0	0	0	0	0	0	0	4	1	3	0	1
Team	0	0	0	1.0	20.0	0	0	0	0	0	0	0	0	0	0	0	0	0	0
James Develin	0	0	0	0.0	0.0	0	0	0	0	0	0	0	0	0	1	1	0	0	0
Nicholas Grigsby	0	0	0	0.0	0.0	0	0	0	0	0	0	0	0	0	5	4	1	0	0
Matthew Slater	0	0	0	0.0	0.0	0	0	0	0	0	0	0	0	0	7	6	1	0	0
Rex Burkhead	0	0	0	0.0	0.0	0	0	0	0	0	0	0	0	0	4	4	0	0	0
Brandon King	0	0	0	0.0	0.0	0	0	0	0	0	0	0	0	0	8	6	2	0	0
Joe Cardona	0	0	0	0.0	0.0	0	0	0	0	0	0	0	0	0	4	2	2	0	0
	887	682	205	42.0	299.0	91	12	114	0	67	9	4	0	0	91	73	18	0	1

FUMBLES	- LOST	(13-4)	
			Own	
	No.	Lost	Rec	O.B.
Dwayne Allen	0	0	1	0
Danny Amendola	2	0	0	0
David Andrews	0	0	2	0
Tom Brady	7	3	2	0
Rex Burkhead	1	0	0	0
Nate Ebner	1	0	0	1
Mike Gillislee	1	1	0	0
Rob Gronkowski	1	0	0	1
Jonathan Jones	0	0	1	0
Shag Mason	0	0	_1_	0
	13	4		
MISC. OFFENSIVE S				
	Tkl	Ast	FF	FR
Danny Amendola	2	0	0	0
Brandin Cooks	1	0	0	0
Phillip Dorsett	2	0	0	0
Chris Hogan	1	0	0	0
Joe Thuney	1	0	0	0
James White	1	0	0	0
i e	Q	Λ	Λ	Λ

KEY							
TT-Total Tackles	Int/Yds-Interceptions/Yards Returned						
UT-Unassisted Tackles	PD-Passes Defensed						
A-Assisted Tackles	FF-Forced Fumbles						

BLOCKED KICKS									
	XP	FG	P						
Rex Burkhead	0	0	1						
Lawrence Guy	0	1	0						
Cassius Marsh	0	1	0						
Totals	0	2	1						



2017 NEW ENGLAND PATRIOTS ROSTER

	AS OF JANUARY 8, 2018							
				ALPH	IABETICAL	ROS	TER	
#	NAME	POS	HT	WT	BORN	YR	COLLEGE	H.S. HOMETOWN
83	Allen, Dwayne	TE	6-3	265	2/24/1990	6	Clemson	Fayetteville, N.C.
6	Allen, Ryan	Р	6-2	220	2/28/1990	5	Louisiana Tech	Salem, Ore.
80	Amendola, Danny	WR	5-11	190	11/2/1985	9	Texas Tech	The Woodlands, Texas
60	Andrews, David	С	6-3	295	7/10/1992	3	Georgia	Johns Creek, Ga.
29	Bademosi, Johnson	CB	6-0	206	7/23/1990	6	Stanford	Silver Springs, Md.
38	Bolden, Brandon	RB	5-11	220	1/26/1990	6	Mississippi	Baton Rouge, La.
12	Brady, Tom	QB	6-4	225	8/3/1977	18	Michigan	San Mateo, Calif.
97	Branch, Alan	DL	6-6	350	12/29/1984	11	Michigan	Rio Ranch. N.M.
85	Britt, Kenny	WR	6-3	223	9/18/1988	9	Rutgers	Bayonne, N.J.
90	Brown, Malcom	DL	6-2	320	2/2/1994	3	Texas	Brenham, Texas
34	Burkhead, Rex	RB	5-10	210	7/2/1990	5	Nebraska	Plano, Texas
70	Butler, Adam	DL	6-5	300	4/12/1994	R	Vanderbilt	Duncanville, Texas
21	Butler, Malcolm	CB	5-11	190	3/2/1990	4	West Alabama	Vicksburg, Miss.
49	Cardona, Joe	LS	6-3	245	4/16/1992	3	Navy	El Cajon, Calif.
23	Chung, Patrick	S	5-11	215	8/19/1987	9	Oregon	Rancho Cucamonga, Calif.
14	Cooks, Brandin	WR	5-10	189	9/25/1993	4	Oregon State	Stockton, Calif.
74	Croston, Cole	OL	6-5	315	12/25/1993	R	lowa	Sergeant Bluff, Iowa
46	Develin, James	FB	6-3	255	7/23/1988	5	Brown	Gilbertsville, Pa.
13	Dorsett, Phillip	WR	5-10	185	1/5/1993	3	Miami (Fla.)	Ft. Lauderdale, Fla.
71	Fleming, Cameron	OL	6-6	320	9/3/1992	4	Stanford	Houston, Texas
59	Flowers, Marquis	LB	6-3	250	2/16/1992	4	Arizona	Phoenix, Ariz.
98	Flowers, Trey	DL	6-2	265	8/16/1993	3	Arkansas	Huntsville, Ala.
35	Gillislee, Mike	RB	5-11	219	11/1/1990	5	Florida	DeLand, Fla.
24	Gilmore, Stephon	CB	6-1	190	9/19/1990	6	South Carolina	Rock Hill, S.C.
3	Gostkowski, Stephen	K	6-1	215	1/28/1984	12	Memphis	Madison, Miss.
50	Grigsby, Nicholas	LB	6-2	230	7/2/1992	2	Pittsburgh	Trotwood, Ohio
96	Grissom, Geneo	DL	6-4	265	6/4/1992	3	Oklahoma	Hutchinson, Kan.
87	Gronkowski, Rob	TE	6-6	265	5/14/1989	8	Arizona	Pittsburgh, Pa.
93	Guy, Lawrence	DL	6-4	305	3/17/1990	7	Arizona State	Las Vegas, Nev.
30	Harmon, Duron	DB	6-1	205	1/24/1991	5	Rutgers	Magnolia, Del.
45	Harris, David	LB	6-2	250	1/21/1984	11	Michigan	Grand Rapids, Mich.
92	Harrison, James	LB	6-0	242	5/4/1978	15	Kent State	Akron, Ohio
15	Hogan, Chris	WR	6-1	210	10/24/1987	5	Monmouth	Wykoff, N.J.
47	Hollister, Jacob	TE	6-4	239	11/18/1993	R	Wyoming	Bend, Ore.
2	Hoyer, Brian	QB	6-2	215	10/13/1985	9	Michigan State	North Olmsted, Ohio
94	Jean Francois, Ricky	DL	6-3	313	11/23/1986	9	Louisiana State	Miami Gardens, Fla.
31	Jones, Jonathan	DB	5-10	190	9/20/1993	2	Auburn	Carrollton, Ga.
75	Karras, Ted	OL	6-4	305	3/15/1993	2	Illinois	Indianapolis, Ind.
36	King, Brandon	DB	6-2	220	6/8/1993	3	Auburn	Alabaster, Ala.
55	Lee, Eric	DL	6-3	260	8/6/1994	1	South Florida	Daphne, Ala.
33	Lewis, Dion	RB	5-8	195	9/27/1990	6	Pittsburgh	Blairstown, N.J.
69	Mason, Shaq	OL	6-1	310	8/28/1993	3	Georgia Tech	Columbia, Tenn.
32	McCourty, Devin	DB	5-10	195	8/13/1987	8	Rutgers	Montvale, N.J.
37	Richards, Jordan	DB	5-11	210	1/21/1993	3	Stanford	Folsom, Calif.
52	Roberts, Elandon	LB	6-0	235	4/22/1994	2	Houston	Port Arthur, Texas
25	Rowe, Eric	DB	6-1	205	10/3/1992	3	Utah	Klein, Texas
25 18		DB WR	6-1 6-0	205 205	10/3/1992 9/9/1985	3 10	Utah UCLA	Klein, Texas Anaheim, Calif.
	Rowe, Eric							,

	NUMERICAL ROSTER	
#	NAME	POS
2	Brian Hoyer	QB
3	Stephen Gostkowski	K
6	Ryan Allen	Р
12	Tom Brady	QB
13	Phillip Dorsett	WR
14	Brandin Cooks	WR
15	Chris Hogan	WR
18	Matthew Slater	WR
21	Malcolm Butler	CB
23	Patrick Chung	S
24	Stephon Gilmore	CB
25	Eric Rowe	DB
28	James White	RB
29	Johnson Bademosi	CB
30	Duron Harmon	DB
31	Jonathan Jones	DB
32	Devin McCourty	DB
33	Dion Lewis	RB
34	Rex Burkhead	RB
35	Mike Gillislee	RB
36	Brandon King	DB
37	Jordan Richards	DB
38	Brandon Bolden	RB
45	David Harris	LB
46	James Develin	FB
47	Jacob Hollister	TE
49	Joe Cardona	LS
50	Nicholas Grigsby	LB
52	Elandon Roberts	LB
53	Kyle Van Noy Eric Lee	LB
55 59	Marquis Flowers	DL LB
		С
60 62	David Andrews	OL
-	Joe Thuney LaAdrian Waddle	OL
68 69		OL
70	Shaq Mason	-
70 71	Adam Butler Cameron Fleming	DL OL
74	Cole Croston	OL
75	Ted Karras	OL
77	Nate Solder	T
80	Danny Amendola	wr.
83	Dwayne Allen	TE
85	Kenny Britt	WR
87	Rob Gronkowski	TE
90	Malcom Brown	DL
91	Deatrich Wise, Jr.	DL
92	James Harrison	LB
93	Lawrence Guy	DL
94	Ricky Jean Francois	DL
96	Geneo Grissom	DL
97	Alan Branch	DL

PRACTICE SQUAD YR COLLEGE NAME BORN H.S. HOMETOWN WT Ferentz, James Hollister, Cody WR 209 11/18/1993 Arkansas Bend, Oreg. 26 Jones, David DB 6-3 12/4/1993 Richmond St. Petersburg, Fla. 210 11/18/1993 27 84 Lewis, Ryan CB 6-0 200 4/15/1994 Pittsburgh Seattle, Wash. McCarron, Riley 6/16/1993 WR 5-9 185 Iowa Dubuque, Iowa 53 Reilly, Trevor 1/17/1988 LB 6-5 240 Utah Valley Center, Calif. Travis, Damarius 215 4/19/1994 Minnesota Pensacola, Fla. Tye, Will TF 6-2 256 11/4/1991 Stony Brook Salisbury, Conn. Wiltz, Jomal 10/23/1994 Houston Texas

3/26/1991

7/21/1991

7/26/1994

Brigham Young

Texas Tech

4 Wisconsin

Arkansas

Reno, Nev. Columbus, Texas

Carrollton, Texas

Ft. Lauderdale, Fla.

243

OL 6-6 315

RB 5-10 205

DL

PRACTICE SQUAD										
#	NAME	POS								
22	Jomal Wiltz	CB								
26	David Jones	DB								
27	Ryan Lewis	CB								
39	Damarius Travis	DB								
53	Trevor Reilly	LB								
64	James Ferentz	OL								
72	Jason King	OL								
81	Cody Hollister	WR								
82	Will Tye	TE								
84	Riley McCarron	WR								

Trey Flowers

DL

98

RESE	RVE/INJURED LIST							
#	NAME	POS	нт	WT	BORN	ΥR	COLLEGE	H.S. HOMETOWN
88	Bennett, Martellus	TE	6-6	275	3/10/1987	10	Texas A&M	Taylor, Texas
61	Cannon, Marcus	OL	6-6	335	5/6/1988	7	Texas Christian	Odessa, Texas
43	Ebner, Nate	DB	6-0	220	12/14/1988	6	Ohio State	Dublin, Ohio
11	Edelman, Julian	WR	5-10	200	5/22/1986	9	Kent State	Redwood City, Calif.
54	Hightower, Dont'a	LB	6-3	265	3/12/1990	6	Alabama	Lewisburg, Tenn.
41	Jones, Cyrus	CB	5-10	200	11/29/1993	2	Alabama	Baltimore, Md.
58	McClellin, Shea	LB	6-3	250	8/1/1989	6	Boise State	Marsing, Idaho
19	Mitchell, Malcolm	WR	6-1	200	7/20/1993	2	Georgia	Valdosta, Ga.
95	Rivers, Derek	DE	6-5	250	5/9/1994	R	Youngstown State	Kinston, N.C.
99	Valentine Vincent	DT	6-3	320	2/23/1994	2	Nehraska	Edwardsville III

RESERVE/INJURED LIST									
#	NAME	POS							
11	Julian Edelman	WR							
19	Malcolm Mitchell	WR							
41	Cyrus Jones	CB							
43	Nate Ebner	DB							
54	Dont'a Hightower	LB							
58	Shea McClellin	LB							
61	Marcus Cannon	OL							
88	Martellus Bennett	TE							
95	Derek Rivers	DE							
99	Vincent Valentine	DT							

RESE	RESERVE/NON-FOOTBALL INJURY											
#	NAME	POS	HT	WT	BORN	YR	COLLEGE	H.S. HOMETOWN				
42	Davis, Keionta	DL	6-4	260	3/1/1994	R	Tennessee-Chattanooga	Chattanooga, Tenn.				
76	Jelks, Andrew	OL	6-6	307	12/6/1993	R	Vanderbilt	Paris, Tenn.				
48	Langi, Harvey	LB	6-2	252	9/24/1992	R	Brigham Young	South Jordan, Utah				

RESERVE/NON-FOOTBALL INJURY										
#	NAME	POS								
42	Keionta Davis	DL								
48	Harvey Langi	LB								
76	Andrew Jelks	OL								

RESE	RESERVE/NON-FOOTBALL ILLNESS									
#	NAME	POS	HT	WT	BORN	YR	COLLEGE	H.S. HOMETOWN		
63	Garcia, Tony	OL	6-7	302	12/10/1993	R	Troy	Riverdale, Ga.		

RES	SERVE/NON-FOOTBAL	L ILLNESS
#	NAME	POS
63	Tony Garcia	OL

HEAD COACH: BILL BELICHICK

53 68

Van Noy, Kyle

White, James

Waddle, LaAdrian

Wise, Jr., Deatrich

ASSISTANTS: Steve Belichick, Safeties; Josh Boyer, Cornerbacks; Moses Cabrera, Head Strength and Conditioning; Nick Caley, Tight Ends; Brendan Daly, Defensive Line; Ivan Fears, Running Backs; Brian Flores, Linebackers; James Hardy, Assistant Strength and Conditioning; Joe Judge, Special Teams; Josh McDaniels, Offensive Coordinator/Quarterbacks; Chad O'Shea, Wide Receivers; Matt Patricia, Defensive Coordinator; Dante Scarnecchia, Offensive Line; Jerry Schuplinski, Assistant Quarterbacks; Ray Ventrone, Asst. Special Teams.

## NAME By Britant Proper Britant		January 8, 2018								
3 Stephen Gostkowski K 6-1 215 33 12 Memphis D4b-06 6 Ryan Med P 6-2 220 27 5 Louisiana Tech FA-13 12 Tom Brady QB 6-4 225 40 18 Michigan D6b-00 13 Philip Dorsett WR 5-10 185 25 3 Miami (Fila.) TR (ND)-17 15 Chris Hogan WR 6-1 210 30 5 Monmouth RFA (BUP)-16 15 Matthew Slater WR 6-0 205 32 10 UCLA D5-08 21 Matck Chung S 5-11 190 27 4 West Alabama FA-14 24 Stephon Gilmore CB 6-1 190 27 6 South Carolina UFA (BUP)-17 25 Eric Rowe DB 6-1 205 25 4 Wisconsin D4b-14 29 Johnson Bademosi CB 6-1 205 26 5 Rutgers D3b-13 <th>#</th> <th>NAME</th> <th>POS</th> <th>HT</th> <th>WT</th> <th>AGE</th> <th>YR</th> <th>COLLEGE</th> <th>HOW ACQ.</th>	#	NAME	POS	HT	WT	AGE	YR	COLLEGE	HOW ACQ.	
6 Nyan Allen P 6-2 220 27 5 Louisiana Tech FA-13 12 Tom Brady Q8 6-4 225 40 18 Michigan D6-00 13 Philip Dorsett WR 5-10 189 24 4 Oregon State TR (MD)-17 15 Chris Hogan WR 6-1 210 30 5 Monmouth RFA (BUP)-16 18 Matthew Sister WR 6-0 205 32 10 UCLA D5-08 21 Malcom Butler C8 5-11 190 27 4 West Alabama FA-14 23 Patrick Chung 5 5-11 215 30 9 Oregon FA-14 25 Eric Rowe D8 6-1 205 25 3 Utah TR (PH)-16 25 Jams White R8 5-10 205 25 3 Utah TR (PH)-16 25 Jams Shari </td <td>2</td> <td>Brian Hoyer</td> <td>QB</td> <td>6-2</td> <td>215</td> <td>32</td> <td>9</td> <td>Michigan State</td> <td>FA-17</td>	2	Brian Hoyer	QB	6-2	215	32	9	Michigan State	FA-17	
12	3	Stephen Gostkowski	K	6-1	215	33	12	Memphis	D4b-06	
13 Phillip Dorsett WR 5-10 185 25 3 Miami (Fla.) TR (IND)-17	6	Ryan Allen	Р	6-2	220	27	5	Louisiana Tech	FA-13	
14 Brandin Cooks	12	Tom Brady	QB	6-4	225	40	18	Michigan	D6b-00	
15 Chris Hogan	13	Phillip Dorsett	WR	5-10	185	25	3	Miami (Fla.)	TR (IND)-17	
Matchew Stater WR 6-0 205 32 10 U.C.A D5-08	14	Brandin Cooks	WR	5-10	189	24	4	Oregon State	TR (NO)-17	
Malcolm Butler CB 5-11 190 27 4 Week Alabama FA-14	15	Chris Hogan	WR	6-1	210	30	5	Monmouth	RFA (BUF)-16	
23 Patrick Chung S 5-11 215 30 9 Oregon FA-14	18	Matthew Slater	WR	6-0	205	32	10	UCLA	D5-08	
24 Stephon Gilmore CB 6-1 190 27 6 South Carollina UFA (BUF-17 TR (PHI)-16 25 Eric Rowe DB 6-1 205 25 3 Utah TR (PHI)-16 TR (PHI)-16 29 Johnson Bademosi CB 6-0 206 27 6 Stanford TR (DET)-17 30 Duron Harmon DB 6-1 205 26 5 Rutgers D3b-13 31 Jonathan Jones DB 5-10 190 24 2 Auburn FA-16 32 Devin McCourty DB 5-10 195 30 8 Rutgers D1-10 31 31 Jonathan Jones DB 5-10 195 30 8 Rutgers D1-10 31 32 Devin McCourty DB 5-10 195 30 8 Rutgers D1-10 31 32 Devin McCourty DB 5-10 195 30 8 Rutgers D1-10 31 32 Devin McCourty DB 5-10 210 27 5 Nebraska UFA (CIN)-17 34 Rex Burkhead RB 5-10 210 27 5 Nebraska UFA (CIN)-17 35 Mike Gillslee RB 5-11 210 27 5 Florida RFA (BUF)-17 36 Brandon King DB 6-2 220 24 3 Auburn FA-15 S1 S1 S1 S1 S1 S1 S1	21	Malcolm Butler	CB	5-11	190	27	4	West Alabama	FA-14	
25 Eric Rowe DB 6-1 205 25 3 Uthah TR (PHT)-16 28 James White RB 5-10 205 25 4 Wisconsin D4b-14 29 Johnson Bademosi CB 6-0 206 27 6 Stanford TR (DETT)-17 30 Duron Harmon DB 6-1 205 26 5 Rutgers D3-13 31 Jonathan Jones DB 5-10 195 30 8 Rutgers D1-10 32 Devin McCourty DB 5-10 195 30 8 Rutgers D1-10 33 Dion Lewis RB 5-10 210 27 5 Poitsburgh FA-15 34 Rex Burkhead RB 5-11 210 27 5 Piorida RR-15 35 Mike Gillislee RB 5-11 210 27 5 Piorida RR-15 37 Jordan Richar	23	Patrick Chung	S	5-11	215	30	9	Oregon	FA-14	
28 James White RB 5-10 205 25 4 Wisconsin D4b-14 29 Johnson Bademosi CB 6-0 206 27 6 Stanford TR (DET)-17 30 Duron Harmon DB 6-1 205 26 5 Rutgers D3b-13 31 Jonathan Jones DB 5-10 190 24 2 Auburn FA-16 32 Devin McCourty DB 5-10 195 30 8 Rutgers D1-10 33 Dion Lewis RB 5-8 195 27 6 Pittsburgh FA-15 34 Rex Burkhead RB 5-10 210 27 5 Nebraska UPFA (CIN)-17 35 Mike Gillslee RB 5-11 210 27 5 Nebraska UPFA (CIN)-17 36 Brandon King DB 5-11 210 24 3 Stanford D2-15 37 <	24	Stephon Gilmore	CB	6-1	190	27	6	South Carolina	UFA (BUF)-17	
29	25	Eric Rowe	DB	6-1	205	25	3	Utah	TR (PHI)-16	
30 Duron Harmon DB 6-1 205 26 5 Rutgers D3b-13	28	James White	RB	5-10	205	25	4	Wisconsin	D4b-14	
31 Jonathan Jones DB S-10 190 24 2 Auburn FA-16	29	Johnson Bademosi	СВ	6-0	206	27	6	Stanford	TR (DET)-17	
32 Devin McCourty DB 5-10 195 30 8 Rutgers D1-10 33 Dion Lewis RB 5-8 195 27 6 Pittsburgh FA-15 34 Rex Burkhead RB 5-10 210 27 5 Nebraska UFA (CIN)-17 35 Mike Gillislee RB 5-11 219 27 5 Florida RFA (BUF)-17 36 Brandon King DB 6-2 220 24 3 Auburn FA-15 37 Jordan Richards DB 5-11 210 24 3 Stanford D2-15 38 Brandon Bolden RB 5-11 220 27 6 Mississippi FA-12 46 James Develin FB 6-3 255 29 5 Brown FA-17 47 Jacob Hollister TE 6-4 239 24 R Wyoming FA-17 50 Nicho	30	Duron Harmon	DB	6-1	205	26	5	Rutgers	D3b-13	
33 Dion Lewis RB 5-8 195 27 6 Pittsburgh FA-15 34 Rex Burkhead RB 5-10 210 27 5 Nebraska UFA (CIN)-17 35 Mike Gillisele RB 5-11 210 27 5 Florida RRA (BUP)-17 36 Brandon King DB 6-2 220 24 3 Auburn FA-15 37 Jordan Richards DB 5-11 210 24 3 Stanford D2-15 45 David Harris LB 6-2 250 33 11 Michigan FA-12 45 David Harris LB 6-3 255 29 5 Brown FA-12 47 Jacob Hollister TE 6-4 239 24 R Wyoming FA-17 49 Joe Cardona LS 6-3 245 25 3 Navy D5-15 50 Nikolas Grigsby <td>31</td> <td>Jonathan Jones</td> <td>DB</td> <td>5-10</td> <td>190</td> <td>24</td> <td>2</td> <td>Auburn</td> <td>FA-16</td>	31	Jonathan Jones	DB	5-10	190	24	2	Auburn	FA-16	
33 Dion Lewis RB 5-8 195 27 6 Pittsburgh FA-15 34 Rex Burkhead RB 5-10 210 27 5 Nebraska UFA (CIN)-17 35 Mike Gillisele RB 5-11 219 27 5 Florida RRA (BUP)-17 36 Brandon King DB 6-2 220 24 3 Auburn FA-15 37 Jordan Richards DB 5-11 210 24 3 Stanford D2-15 38 Brandon Bolden RB 5-11 210 24 3 Stanford D2-15 45 David Harris LB 6-2 250 33 11 Michigan FA-17 46 James Develin FB 6-3 255 29 5 Brown FA-12 47 Jacob Hollister TE 6-4 239 24 R Wyoming FA-17 49 Joe Cardo										
34 Rex Burkhead RB 5-10 210 27 5 Nebraska UFA (CIN)-17 35 Mike Gillislee RB 5-11 219 27 5 Florida RFA (BUF)-17 36 Brandon King DB 6-2 220 24 3 Stanford D2-15 37 Jordan Richards DB 5-11 210 24 3 Stanford D2-15 38 Brandon Bolden RB 5-11 220 27 6 Mississippl FA-12 46 David Harris LB 6-2 250 33 11 Michigan FA-17 46 James Develin FB 6-3 255 29 5 Brown FA-17 47 Jacob Hollister TE 6-4 239 24 R Wyoming FA-17 49 Joe Cardona LS 6-3 245 25 3 Navy D5-15 51 Kyel Van Noy	33	Dion Lewis	RB	5-8	195	27	6	Pittsburgh	FA-15	
35 Mike Gillislee RB 5-11 219 27 5 Florida RFA (BUF)-17 36 Brandon King DB 6-2 220 24 3 Auburn FA-15 37 Jordan Richards DB 5-11 210 24 3 Stanford D2-15 38 Brandon Bolden RB 5-11 220 27 6 Mississippi FA-12 45 David Harris LB 6-2 250 33 11 Michigan FA-17 45 David Harris LB 6-2 250 33 11 Michigan FA-17 46 James Develin FB 6-3 255 29 5 Brown FA-17 49 Jac Cardona LS 6-3 245 25 3 Navy D5-15 50 Nicholas Grigsby LB 6-2 230 25 2 Pittsburgh FA-17 52 Landrian Rober	34	Rex Burkhead	RB	5-10	210	27	5		UFA (CIN)-17	
Brandon King	35	Mike Gillislee	RB	5-11	219	27	5	Florida		
37 Jordan Richards DB 5-11 210 24 3 Stanford D2-15 38 Brandon Bolden RB 5-11 220 27 6 Mississippi FA-12 45 David Harris LB 6-2 250 33 11 Michigan FA-17 46 James Develin FB 6-3 255 29 5 Brown FA-12 47 Jacob Hollister TE 6-4 239 24 R Wyoming FA-17 49 Joe Cardona LS 6-3 245 25 3 Navy D5-15 50 Nicholas Grigsby LB 6-6 235 23 2 Houston D6b-16 52 Elandon Roberts LB 6-6 235 23 2 Houston D6b-16 53 Kyle Van Noy LB 6-3 243 26 4 Brigham Young TR (DET)-16 55 Eric Lee	36		DB		220		3			
38 Brandon Bolden RB 5-11 220 27 6 Mississippi FA-12 45 David Harris LB 6-2 250 33 11 Michigan FA-17 46 James Develin FB 6-3 255 29 5 Brown FA-12 47 Jacob Hollister TE 6-4 239 24 R Wyoming FA-17 49 Joe Cardona LS 6-3 245 25 3 Navy D5-15 50 Nicholas Grigsby LB 6-2 230 25 2 Pittsburgh FA-17 52 Elandon Roberts LB 6-0 235 23 2 Houston D60-16 53 Kyle Van Noy LB 6-3 243 26 4 Brigham Young TR (CPT)-16 55 Eric Lee DL 6-3 260 23 1 South Florida FA-17 59 Marquis F	37	•	DB	5-11	210	24	3	Stanford	D2-15	
45 David Harris LB 6-2 250 33 11 Michigan FA-17 46 James Develin FB 6-3 255 29 5 Brown FA-12 47 Jacob Hollister TE 6-4 239 24 R Wyoming FA-17 49 Joe Cardona LS 6-3 245 25 3 Navy D5-15 50 Nicholas Grigsby LB 6-2 230 25 2 Pittsburgh FA-17 52 Elandon Roberts LB 6-0 235 23 2 Houston D6b-16 53 Kyle Van Noy LB 6-3 260 23 1 South Florida FA-17 55 Eric Lee DL 6-3 250 25 4 Arizona TR (CIN)-17 60 David Andrews C 6-3 295 25 3 Georgia FA-17 61 Jainey <t< td=""><td></td><td></td><td>RB</td><td>5-11</td><td>220</td><td></td><td>6</td><td>Mississippi</td><td></td></t<>			RB	5-11	220		6	Mississippi		
46 James Develin FB 6-3 255 29 5 Brown FA-12 47 Jacob Hollister TE 6-4 239 24 R Wyoming FA-17 49 Joe Cardona LS 6-3 245 25 3 Navy D5-15 50 Nicholas Grigsby LB 6-2 230 25 2 Pittsburgh FA-17 52 Elandon Roberts LB 6-0 235 23 2 Houston D6b-16 53 Kyle Van Noy LB 6-3 243 26 4 Brigham Young TR (DET)-16 55 Eric Lee DL 6-3 260 23 1 South Florida FA-17 59 Marquis Flowers LB 6-3 250 25 4 Arizona TR (CIN)-17 60 David Andrews C 6-3 295 25 3 Georgia FA-15 62 Joe Thune	45	David Harris	LB	6-2	250	33	11	• • • • • • • • • • • • • • • • • • • •		
47 Jacob Hollister TE 6-4 239 24 R Wyoming FA-17 49 Joe Cardona LS 6-3 245 25 3 Navy D5-15 50 Nicholas Grigsby LB 6-2 230 25 2 Pittsburgh FA-17 52 Elandon Roberts LB 6-0 235 23 2 Houston D6b-16 53 Kyle Van Noy LB 6-3 260 23 1 South Florida FA-17 55 Eric Lee DL 6-3 260 23 1 South Florida FA-17 69 Marquis Flowers LB 6-3 250 25 4 Arizona TR (CIN)-17 60 David Andrews C 6-3 295 25 3 Georgia FA-15 62 Joe Thuney OL 6-5 315 26 5 Texas Tech CW (DET)-15 68 LaAdria	_									
49 Joe Cardona LS 6-3 245 25 3 Navy D5-15 50 Nicholas Grigsby LB 6-2 230 25 2 Pittsburgh FA-17 52 Elandon Roberts LB 6-0 235 23 2 Houston D6-16 53 Kyle Van Noy LB 6-3 243 26 4 Brigham Young TR (DET)-16 55 Eric Lee DL 6-3 260 23 1 South Florida FA-17 59 Marquis Flowers LB 6-3 250 25 4 Arizona TR (CIN)-17 60 David Andrews C 6-3 295 25 3 Georgia FA-15 60 David Andrews C 6-3 295 25 3 Georgia FA-15 61 LaAdrian Waddle OL 6-6 315 26 5 Texas Tech CW (DET)-15 69										
50 Nicholas Grigsby LB 6-2 230 25 2 Pittsburgh FA-17 52 Elandon Roberts LB 6-0 235 23 2 Houston D6b-16 53 Kyle Van Noy LB 6-3 243 26 4 Brigham Young TR (DET)-16 55 Eric Lee DL 6-3 260 23 1 South Florida FA-17 59 Marquis Flowers LB 6-3 250 25 4 Arizona TR (CIN)-17 60 David Andrews C 6-3 295 25 3 Georgia FA-15 62 Joe Thuney OL 6-5 305 25 2 North Carolina State D3a-16 62 Joe Thuney OL 6-6 315 26 5 Texas Tech CW (DET)-15 62 Joe Thuney OL 6-6 315 26 5 Texas Tech CW (DET)-15 6								, .		
52 Elandon Roberts LB 6-0 235 23 2 Houston D6b-16 53 Kyle Van Noy LB 6-3 243 26 4 Brigham Young TR (DET)-16 55 Eric Lee DL 6-3 260 23 1 South Florida FA-17 59 Marquis Flowers LB 6-3 250 25 4 Arizona TR (CIN)-17 60 David Andrews C 6-3 295 25 3 Georgia FA-15 62 Joe Thuney OL 6-5 305 25 2 North Carolina State D3a-16 68 LaAdrian Waddle OL 6-6 315 26 5 Texas Tech CW (DET)-15 69 Shaq Mason OL 6-1 310 24 3 Georgia Tech D4c-15 70 Adam Butler DL 6-5 300 23 R Vanderbilt FA-17 71 </td <td></td> <td></td> <td></td> <td></td> <td></td> <td></td> <td></td> <td>•</td> <td></td>								•		
53 Kyle Van Noy LB 6-3 243 26 4 Brigham Young TR (DET)-16 55 Eric Lee DL 6-3 260 23 1 South Florida FA-17 59 Marquis Flowers LB 6-3 250 25 4 Arizona TR (CIN)-17 60 David Andrews C 6-3 295 25 3 Georgia FA-15 62 Joe Thuney OL 6-5 305 25 2 North Carolina State D3a-16 68 LaAdrian Waddle OL 6-6 315 26 5 Texas Tech CW (DET)-15 69 Shaq Mason OL 6-1 310 24 3 Georgia Tech D4c-15 70 Adam Butler DL 6-5 300 23 R Vanderbilt FA-17 71 Cameron Fleming OL 6-6 320 25 4 Stanford D4c-14 74<								•		
55 Eric Lee DL 6-3 260 23 1 South Florida FA-17 59 Marquis Flowers LB 6-3 250 25 4 Arizona TR (CIN)-17 60 David Andrews C 6-3 295 25 3 Georgia FA-15 62 Joe Thuney OL 6-5 305 25 2 North Carolina State D3a-16 68 LaAdrian Waddle OL 6-6 315 26 5 Texas Tech CW (DET)-15 69 Shaq Mason OL 6-1 310 24 3 Georgia Tech D4c-15 70 Adam Butler DL 6-5 300 23 R Vanderbilt FA-17 71 Cameron Fleming OL 6-6 320 25 4 Stanford D4c-14 74 Cole Croston OL 6-5 315 24 R Iowa FA-17 75 <t< td=""><td></td><td></td><td></td><td></td><td></td><td></td><td></td><td></td><td></td></t<>										
59 Marquis Flowers LB 6-3 250 25 4 Arizona TR (CIN)-17 60 David Andrews C 6-3 295 25 3 Georgia FA-15 62 Joe Thuney OL 6-5 305 25 2 North Carolina State D3a-16 68 LaAdrian Waddle OL 6-6 315 26 5 Texas Tech CW (DET)-15 69 Shaq Mason OL 6-1 310 24 3 Georgia Tech D4c-15 70 Adam Butler DL 6-5 300 23 R Vanderbilt FA-17 71 Cameron Fleming OL 6-6 320 25 4 Stanford D4c-14 74 Cole Croston OL 6-5 315 24 R Iowa FA-17 75 Ted Karras OL 6-4 305 24 2 Illinois D6c-16 77	55		DI.		260		1		. ,	
60 David Andrews C 6-3 295 25 3 Georgia FA-15 62 Joe Thuney OL 6-5 305 25 2 North Carolina State D3a-16 68 LaAdrian Waddle OL 6-6 315 26 5 Texas Tech CW (DET)-15 69 Shaq Mason OL 6-1 310 24 3 Georgia Tech D4c-15 70 Adam Butler DL 6-5 300 23 R Vanderbilt FA-17 71 Cameron Fleming OL 6-6 320 25 4 Stanford D4c-14 74 Cole Croston OL 6-5 315 24 R Iowa FA-17 75 Ted Karras OL 6-4 305 24 2 Illinois D6c-16 77 Nate Solder T 6-8 325 29 7 Colorado D1-11 80 Danny Amen										
62 Joe Thuney OL 6-5 305 25 2 North Carolina State D3a-16 68 LaAdrian Waddle OL 6-6 315 26 5 Texas Tech CW (DET)-15 69 Shaq Mason OL 6-1 310 24 3 Georgia Tech D4c-15 70 Adam Butler DL 6-5 300 23 R Vanderbilt FA-17 71 Cameron Fleming OL 6-6 320 25 4 Stanford D4c-14 74 Cole Croston OL 6-5 315 24 R Iowa FA-17 75 Ted Karras OL 6-6 325 29 7 Colorado D1-11 80 Danny Amendola WR 5-11 190 32 9 Texas Tech UFA (STL)-13 83 Dwayne Allen TE 6-3 265 27 6 Clemson TR (IND)-17 85									· /	
68 LaAdrian Waddle OL 6-6 315 26 5 Texas Tech CW (DET)-15 69 Shaq Mason OL 6-1 310 24 3 Georgia Tech D4c-15 70 Adam Butler DL 6-5 300 23 R Vanderbilt FA-17 71 Cameron Fleming OL 6-6 320 25 4 Stanford D4c-14 74 Cole Croston OL 6-5 315 24 R Iowa FA-17 75 Ted Karras OL 6-4 305 24 2 Illinois D6c-16 77 Nate Solder T 6-8 325 29 7 Colorado D1-11 80 Danny Amendola WR 5-11 190 32 9 Texas Tech UFA (STL)-13 83 Dwayne Allen TE 6-3 265 27 6 Clemson TR (IND)-17 85 Ken										
69 Shaq Mason OL 6-1 310 24 3 Georgia Tech D4c-15 70 Adam Butler DL 6-5 300 23 R Vanderbilt FA-17 71 Cameron Fleming OL 6-6 320 25 4 Stanford D4c-14 74 Cole Croston OL 6-5 315 24 R Iowa FA-17 75 Ted Karras OL 6-4 305 24 2 Illinois D6c-16 77 Nate Solder T 6-8 325 29 7 Colorado D1-11 80 Danny Amendola WR 5-11 190 32 9 Texas Tech UFA (STL)-13 83 Dwayne Allen TE 6-3 265 27 6 Clemson TR (IND)-17 85 Kenny Britt WR 6-3 223 29 9 Rutgers FA-17 87 Rob Gronkowski </td <td></td> <td>,</td> <td></td> <td></td> <td></td> <td></td> <td></td> <td></td> <td></td>		,								
70 Adam Butler DL 6-5 300 23 R Vanderbilt FA-17 71 Cameron Fleming OL 6-6 320 25 4 Stanford D4c-14 74 Cole Croston OL 6-5 315 24 R Iowa FA-17 75 Ted Karras OL 6-4 305 24 R Illinois D6c-16 77 Nate Solder T 6-8 325 29 7 Colorado D1-11 80 Danny Amendola WR 5-11 190 32 9 Texas Tech UPA (STL)-13 83 Dwayne Allen TE 6-3 265 27 6 Clemson TR (IND)-17 85 Kenny Britt WR 6-3 223 29 9 Rutgers FA-17 87 Rob Gronkowski TE 6-6 265 28 8 Arizona D2a-10 90 Malcom Brown										
71 Cameron Fleming OL 6-6 320 25 4 Stanford D4c-14 74 Cole Croston OL 6-5 315 24 R Iowa FA-17 75 Ted Karras OL 6-4 305 24 2 Illinois D6c-16 77 Nate Solder T 6-8 325 29 7 Colorado D1-11 80 Danny Amendola WR 5-11 190 32 9 Texas Tech UFA (STL)-13 83 Dwayne Allen TE 6-3 265 27 6 Clemson TR (IND)-17 85 Kenny Britt WR 6-3 223 29 9 Rutgers FA-17 87 Rob Gronkowski TE 6-6 265 28 8 Arizona D2a-10 90 Malcom Brown DL 6-2 320 23 3 Texas D1-15 91 Deatrich Wise, Jr. <td></td> <td></td> <td></td> <td></td> <td></td> <td></td> <td></td> <td></td> <td></td>										
74 Cole Croston OL 6-5 315 24 R Iowa FA-17 75 Ted Karras OL 6-4 305 24 2 Illinois D6c-16 77 Nate Solder T 6-8 325 29 7 Colorado D1-11 80 Danny Amendola WR 5-11 190 32 9 Texas Tech UFA (STL)-13 83 Dwayne Allen TE 6-3 265 27 6 Clemson TR (IND)-17 85 Kenny Britt WR 6-3 223 29 9 Rutgers FA-17 87 Rob Gronkowski TE 6-6 265 28 8 Arizona D2a-10 90 Malcom Brown DL 6-2 320 23 3 Texas D1-15 91 Deatrich Wise, Jr. DL 6-5 271 23 R Arkansas D4-17 92 James Harrison	-									
75 Ted Karras OL 6-4 305 24 2 Illinois D6c-16 77 Nate Solder T 6-8 325 29 7 Colorado D1-11 80 Danny Amendola WR 5-11 190 32 9 Texas Tech UFA (STL)-13 83 Dwayne Allen TE 6-3 265 27 6 Clemson TR (IND)-17 85 Kenny Britt WR 6-3 223 29 9 Rutgers FA-17 87 Rob Gronkowski TE 6-6 265 28 8 Arizona D2a-10 90 Malcom Brown DL 6-2 320 23 3 Texas D1-15 91 Deatrich Wise, Jr. DL 6-5 271 23 R Arkansas D4-17 92 James Harrison LB 6-0 242 39 15 Kent State FA-17 94 Ricky Jean										
77 Nate Solder T 6-8 325 29 7 Colorado D1-11 80 Danny Amendola WR 5-11 190 32 9 Texas Tech UFA (STL)-13 83 Dwayne Allen TE 6-3 265 27 6 Clemson TR (IND)-17 85 Kenny Britt WR 6-3 223 29 9 Rutgers FA-17 87 Rob Gronkowski TE 6-6 265 28 8 Arizona D2a-10 90 Malcom Brown DL 6-2 320 23 3 Texas D1-15 91 Deatrich Wise, Jr. DL 6-5 271 23 R Arkansas D4-17 92 James Harrison LB 6-0 242 39 15 Kent State FA-17 93 Lawrence Guy DL 6-4 305 27 7 Arizona State UFA (BAL)-17 94 <										
80 Danny Amendola WR 5-11 190 32 9 Texas Tech UFA (STL)-13 83 Dwayne Allen TE 6-3 265 27 6 Clemson TR (IND)-17 85 Kenny Britt WR 6-3 223 29 9 Rutgers FA-17 87 Rob Gronkowski TE 6-6 265 28 8 Arizona D2a-10 90 Malcom Brown DL 6-2 320 23 3 Texas D1-15 91 Deatrich Wise, Jr. DL 6-5 271 23 R Arkansas D4-17 92 James Harrison LB 6-0 242 39 15 Kent State FA-17 93 Lawrence Guy DL 6-4 305 27 7 Arizona State UFA (BAL)-17 94 Ricky Jean Francois DL 6-3 313 31 9 Louisiana State FA-17 9										
83 Dwayne Allen TE 6-3 265 27 6 Clemson TR (IND)-17 85 Kenny Britt WR 6-3 223 29 9 Rutgers FA-17 87 Rob Gronkowski TE 6-6 265 28 8 Arizona D2a-10 90 Malcom Brown DL 6-2 320 23 3 Texas D1-15 91 Deatrich Wise, Jr. DL 6-5 271 23 R Arkansas D4-17 92 James Harrison LB 6-0 242 39 15 Kent State FA-17 93 Lawrence Guy DL 6-4 305 27 7 Arizona State UFA (BAL)-17 94 Ricky Jean Francois DL 6-3 313 31 9 Louisiana State FA-17 96 Geneo Grissom DL 6-4 265 25 3 Oklahoma D3-15 97							-			
85 Kenny Britt WR 6-3 223 29 9 Rutgers FA-17 87 Rob Gronkowski TE 6-6 265 28 8 Arizona D2a-10 90 Malcom Brown DL 6-2 320 23 3 Texas D1-15 91 Deatrich Wise, Jr. DL 6-5 271 23 R Arkansas D4-17 92 James Harrison LB 6-0 242 39 15 Kent State FA-17 93 Lawrence Guy DL 6-4 305 27 7 Arizona State UFA (BAL)-17 94 Ricky Jean Francois DL 6-3 313 31 9 Louisiana State FA-17 96 Geneo Grissom DL 6-4 265 25 3 Oklahoma D3-15 97 Alan Branch DL 6-6 350 33 11 Michigan FA-14		•								
87 Rob Gronkowski TE 6-6 265 28 8 Arizona D2a-10 90 Malcom Brown DL 6-2 320 23 3 Texas D1-15 91 Deatrich Wise, Jr. DL 6-5 271 23 R Arkansas D4-17 92 James Harrison LB 6-0 242 39 15 Kent State FA-17 93 Lawrence Guy DL 6-4 305 27 7 Arizona State UFA (BAL)-17 94 Ricky Jean Francois DL 6-3 313 31 9 Louislana State FA-17 96 Geneo Grissom DL 6-4 265 25 3 Oklahoma D3-15 97 Alan Branch DL 6-6 350 33 11 Michigan FA-14		•								
90 Malcom Brown DL 6-2 320 23 3 Texas D1-15 91 Deatrich Wise, Jr. DL 6-5 271 23 R Arkansas D4-17 92 James Harrison LB 6-0 242 39 15 Kent State FA-17 93 Lawrence Guy DL 6-4 305 27 7 Arizona State UFA (BAL)-17 94 Ricky Jean Francois DL 6-3 313 31 9 Louisiana State FA-17 96 Geneo Grissom DL 6-4 265 25 3 Oklahoma D3-15 97 Alan Branch DL 6-6 350 33 11 Michigan FA-14								-		
91 Deatrich Wise, Jr. DL 6-5 271 23 R Arkansas D4-17 92 James Harrison LB 6-0 242 39 15 Kent State FA-17 93 Lawrence Guy DL 6-4 305 27 7 Arizona State UFA (BAL)-17 94 Ricky Jean Francois DL 6-3 313 31 9 Louisiana State FA-17 96 Geneo Grissom DL 6-4 265 25 3 Oklahoma D3-15 97 Alan Branch DL 6-6 350 33 11 Michigan FA-14										
92 James Harrison LB 6-0 242 39 15 Kent State FA-17 93 Lawrence Guy DL 6-4 305 27 7 Arizona State UFA (BAL)-17 94 Ricky Jean Francois DL 6-3 313 31 9 Louisiana State FA-17 96 Geneo Grissom DL 6-4 265 25 3 Oklahoma D3-15 97 Alan Branch DL 6-6 350 33 11 Michigan FA-14										
93 Lawrence Guy DL 6-4 305 27 7 Arizona State UFA (BAL)-17 94 Ricky Jean Francois DL 6-3 313 31 9 Louisiana State FA-17 96 Geneo Grissom DL 6-4 265 25 3 Oklahoma D3-15 97 Alan Branch DL 6-6 350 33 11 Michigan FA-14	-									
94 Ricky Jean Francois DL 6-3 313 31 9 Louisiana State FA-17 96 Geneo Grissom DL 6-4 265 25 3 Oklahoma D3-15 97 Alan Branch DL 6-6 350 33 11 Michigan FA-14	-									
96 Geneo Grissom DL 6-4 265 25 3 Oklahoma D3-15 97 Alan Branch DL 6-6 350 33 11 Michigan FA-14										
97 Alan Branch DL 6-6 350 33 11 Michigan FA-14		•								
	98	Trey Flowers	DL	6-2	265	24	3	Arkansas	D4a-15	

PRACTICE SQUAD

	PRACTICE SQUAD							
#	NAME	POS	HT	WT	AGE	YR	COLLEGE	HOW ACQ.
22	Jomal Wiltz	CB	5-10	180	23	R	Iowa State	FA-17
26	David Jones	DB	6-3	210	24	R	Richmond	FA-17
27	Ryan Lewis	CB	6-0	200	23	R	Pittsburgh	FA-17
39	Damarius Travis	DB	6-2	215	23	R	Minnesota	FA-17
53	Trevor Reilly	LB	6-5	240	29	3	Utah	FA-17
64	James Ferentz	OL	6-2	285	28	3	Iowa	FA-17
72	Jason King	OL	6-4	310	24	R	Purdue	FA-17
81	Cody Hollister	WR	6-4	209	24	R	Arkansas	FA-17
82	Will Tye	TE	6-2	256	26	3	Stony Brook	FA-17
84	Rilev McCarron	WR	5-9	185	24	R	Iowa	FA-17

RESERVE/INJURED LIST

#	NAME	POS	HT	WT	AGE	YR	COLLEGE	(IR DATE)
11	Julian Edelman	WR	5-10	200	31	9	Kent State	(9/2/2017)
19	Malcolm Mitchell	WR	6-1	200	24	2	Georgia	(9/7/2017)
41	Cyrus Jones	CB	5-10	200	24	2	Alabama	(9/2/2017)
43	Nate Ebner	DB	6-0	220	29	6	Ohio State	(11/27/2017)
54	Dont'a Hightower	LB	6-3	265	27	6	Alabama	(11/7/2017)
58	Shea McClellin	LB	6-3	250	28	6	Boise State	(9/5/2017)
61	Marcus Cannon	OL	6-6	335	29	7	Texas Christian	(12/13/2017)
88	Martellus Bennett	TE	6-6	275	30	10	Texas A&M	(11/27/2017)
95	Derek Rivers	DE	6-5	250	23	R	Youngstown State	(9/2/2017)
99	Vincent Valentine	DT	6-3	320	23	2	Nebraska	9/22/2017)

RESERVE/NON-FOOTBALL INJURY

#	NAME	POS	HT	WT	AGE	YR	COLLEGE	(DATE)
42	Keionta Davis	DL	6-4	260	23	R	Tennessee-Chattanooga	(9/2/2017)
48	Harvey Langi	LB	6-2	252	25	R	Brigham Young	(10/25/2017)
76	Andrew Jelks	OL	6-6	307	24	R	Vanderbilt	(9/2/2017)

RESERVE/NON-FOOTBALL ILLNESS

	RESERVE/ NON 1 001BALE ILLINESS										
ı	#	NAME	POS	HT	WT	AGE	YR	COLLEGE	(DATE)		
	63	Tony Garcia	OI	6-7	302	24	R	Trov	(9/2/2017)		



2017 Positional Roster

	A				January 8, 2	018		
					DEFENSE (2			
#	NAME	POS	HT	WT	BORN	YR	COLLEGE	H.S. HOMETOWN
97	SIVE LINE (9) Branch, Alan	DL	6-6	350	12/29/1984	11	Michigan	Rio Rancho, N.M.
90	Brown, Malcom	DL	6-2	320	2/2/1994	3	Texas	Brenham, Texas
70	Butler, Adam	DL	6-5	300	4/12/1994	R	Vanderbilt	Duncanville, Texas
98	Flowers, Trey	DL	6-2	265	8/16/1993	3	Arkansas	Huntsville, Ala.
96	Grissom, Geneo	DL	6-4	265	6/4/1992	3	Oklahoma	Hutchinon, Kan.
93	Guy, Lawrence	DL	6-4	305	3/17/1990	7	Arizona State	Las Vegas, Nev.
94 55	Jean Francois, Ricky	DL	6-3	313	11/23/1986	9	Louisiana State	Miami Gardens, Fla.
91	Lee, Eric Wise Jr., Deatrich	LB DL	6-3 6-5	260 271	8/6/1994 7/26/1994	1 R	South Florida Arkansas	Daphne, Ala. Carrollton, Texas
	ACKER (6)	DL	0-3	2/1	7/20/1994	K	Aikalisas	carrollon, rexas
59	Flowers, Marquis	LB	6-3	250	2/16/1992	4	Arizona	Phoenix, Ariz.
50	Grigsby, Nicholas	LB	6-2	230	7/2/1992	2	Pittsburgh	Trotwood, Ohio
45	Harris, David	LB	6-2	250	1/21/1984	11	Michigan	Grand Rapids, Mich.
92	Harrison, James	LB	6-0	242	5/4/1978	15	Kent State	Akron, Ohio
52	Roberts, Elandon	LB	6-0	235	4/22/1994	2	Houston	Port Arthur, Texas
53 DEEEN	Van Noy, Kyle ISIVE BACK (10)	LB	6-3	243	3/26/1991	4	Brigham Young	Reno, Nev.
29	Bademosi, Johnson	СВ	6-0	206	7/23/1990	6	Stanford	Silver Spring, Md.
21	Butler, Malcolm	CB	5-11	190	3/2/1990	4	West Alabama	Vicksburg, Miss.
23	Chung, Patrick	S	5-11	215	8/19/1987	9	Oregon	Rancho Cucamonga, Calif.
24	Gilmore, Stephon	СВ	6-1	190	9/19/1990	6	South Carolina	Rock Hill, South Carolina
30	Harmon, Duron	DB	6-1	205	1/24/1991	5	Rutgers	Magnolia, Del.
31	Jones, Jonathan	DB	5-10	190	9/20/1993	2	Auburn	Carrollton, Ga.
36	King, Brandon	DB	6-2	220	6/8/1993	3	Auburn	Alabaster, Ala.
32	McCourty, Devin	DB	5-10	195	8/13/1987	8	Rutgers	Montvale, N.J.
37	Richards, Jordan	DB	5-11	210	1/21/1993	3	Stanford	Folsom, Calif.
25	Rowe, Eric	DB	6-1	205	10/3/1992 OFFENSE (2	3	Utah	Klein, Texas
#	NAME	POS	нт	WT	BORN	YR	COLLEGE	H.S. HOMETOWN
	ISIVE LINE (8)				- DOM:N		0011101	
60	Andrews, David	С	6-3	295	7/10/1992	3	Georgia	Johns Creek, Ga.
74	Croston, Cole	OL	6-5	315	12/25/1993	R	lowa	Sergeant Bluff, Iowa
71	Fleming, Cameron	OL	6-6	320	9/3/1992	4	Stanford	Houston, Texas
75	Karras, Ted	OL	6-4	305	3/15/1993	2	Illinois	Indianapolis, Ind.
69	Mason, Shaq	OL	6-1	310	8/28/1993	3	Georgia Tech	Columbia, Tenn.
77 62	Solder, Nate Thuney, Joe	T OL	6-8 6-5	325 305	4/12/1988	7 2	Colorado North Carolina State	Buena Vista, Co. Centerville, Ohio
68	Waddle, LaAdrian	OL	6-6	315	11/18/1992 7/21/1991	5	Texas Tech	Columbus, Texas
	TERBACK (2)	OL	0-0	313	7/21/1991	,	rexas recir	Columbus, Texas
12	Brady, Tom	QB	6-4	225	8/3/1977	18	Michigan	San Mateo, Calif.
2	Hoyer, Brian	QВ	6-2	215	10/13/1985	9	Michigan State	North Olmsted, Ohio
WIDE	RECEIVER (6)							
80	Amendola, Danny	WR	5-11	190	11/2/1985	9	Texas Tech	The Woodlands, Texas
85	Britt, Kenny	WR	6-3	223	9/18/1988	9	Rutgers	Bayonne, N.J.
14	Cooks, Brandin	WR	5-10	189	9/25/1993	4	Oregon State	Stockton, Calif.
13	Dorsett, Phillip	WR	5-10	185	1/5/1993	3	Miami (Fla.)	Ft. Lauderdale, Fla.
15 18	Hogan, Chris	WR	6-1	210 205	10/24/1987	5 10	Monmouth	Wykoff, N.J.
	Slater, Matthew ING BACK (6)	WR	6-0	205	9/9/1985	10	UCLA	Anaheim, Calif.
38	Bolden, Brandon	RB	5-11	220	1/26/1990	6	Mississippi	Baton Rouge, La.
34	Burkhead, Rex	RB	5-10	210	7/2/1990	5	Nebraska	Plano, Texas
46	Develin, James	FB	6-3	255	7/23/1988	5	Brown	Gilbertsville, Pa.
35	Gillislee, Mike	RB	5-11	219	1/1/1990	5	Florida	DeLand, Fla.
33	Lewis, Dion	RB	5-8	195	9/27/1990	6	Pittsburgh	Blairstown, N.J.
28	White, James	RB	5-10	205	2/3/1992	4	Wisconsin	Ft. Lauderdale, Fla.
	T END (3)							
83	Allen, Dwayne	TE	6-3	265	2/24/1990	6	Clemson	Fayetteville, N.C.
87 47	Gronkowski, Rob	TE	6-6 6-4	265	5/14/1989	8 D	Arizona	Pittsburgh, Pa.
47	Hollister, Jacob	TE	6-4	239	11/18/1993 SPECIALISTS	R (3)	Wyoming	Bend, Ore.
#	NAME	POS	нт	WT	BORN	YR	COLLEGE	H.S. HOMETOWN
	ALISTS (3)							
6	Allen, Ryan	Р	6-2	220	2/28/1990	5	Louisiana Tech	Salem, Ore.
49	Cardona, Joe	LS	6-3	245	4/16/1992	3	Navy	El Cajon, Calif.
3	Gostkowski, Stephen	K	6-1	215	1/28/1984	12	Memphis	Madison, Miss.
					ESERVE/INJUR			
#	NAME	POS	НТ	WT	BORN	YR	COLLEGE	H.S. HOMETOWN
	RVE/INJURED (10)			275	2/10/1007	10	Toyon 49.14	Toulor Tours
88 61	Bennett, Martellus Cannon, Marcus	TE OL	6-6 6-6	275 335	3/10/1987 5/6/1988	10 7	Texas A&M Texas Christian	Taylor, Texas Odessa, Texas
43	Ebner, Nate	DB	6-0	220	12/14/1988	6	Ohio State	Dublin, Ohio
11	Edelman, Julian	WR	5-10	200	5/22/1986	9	Kent State	Redwood City, Calif.
54	Hightower, Dont'a	LB	6-3	265	3/12/1990	6	Alabama	Lewisburg, Tenn.
41	Jones, Cyrus	СВ	5-10	200	11/29/1993	2	Alabama	Baltimore, Md.
58	McClellin, Shea	LB	6-3	250	8/1/1989	6	Boise State	Marsing, Idaho
19	Mitchell, Malcolm	WR	6-1	200	7/20/1993	2	Georgia	Valdosta, Ga.
95	Rivers, Derek	DE	6-5	250	5/9/1994	R	Youngstown State	Kinston, N.C.
99	Valentine, Vincent	DT	6-3	320	2/23/1994	2	Nebraska	Edwardsville, Ill.
	NAME	200			/NON-FOOTBA			II C II OMETOWN
# NON-F	NAME COOTBALL INJURY (3)	POS	HT	WT	BORN	YR	COLLEGE	H.S. HOMETOWN
42	Davis, Keionta	DL	6-4	260	3/1/1004	R	Tennessee-Chattanooga	Chattanooga, Tenn.
63	Garcia, Tony	OL OL	6-7	302	3/1/1994 12/10/1993	R	Troy	Riverdale, Ga.
48	Langi, Harvey	LB	6-2	252	9/24/1992	R	Brigham Young	South Jordan, Utah
					/NON-FOOTBA			
#	NAME	POS	нт	WT	BORN	YR	COLLEGE	H.S. HOMETOWN
NON-F	OOTBALL ILLNESS (1)							
63	Garcia, Tony	OL	6-7	302	12/10/1993	R	Troy	Riverdale, Ga.



How The Patriots Were Built

UPDATED:	: January 8, 2018			
<u>YEAR</u> 2000	DRAFTEES (19) Tom Brady (6b)	VETERAN FREE AGENTS (15)	WAIVERS (1) / TRADES (7)	ROOKIE AND FIRST-YEAR FREE AGENTS (11)
2006	Stephen Gostkowski (4b)			
2008	Matthew Slater (5)			
2010	Devin McCourty (1) Rob Gronkowski (2a)			
2011	Nate Solder (1)			
2012				Brandon Bolden (fa) James Develin (fa) (CIN)
2013	Duron Harmon (3b)	Danny Amendola (fa) (DAL)		Ryan Allen (fa)
2014	James White (4b) Cameron Fleming (4c)	Alan Branch (2) (ARI) Patrick Chung (2) (NE)		Malcolm Butler (fa)
2015	Malcom Brown (1) Jordan Richards (2) Geneo Grissom (3) Trey Flowers (4a) Shaq Mason (4c) Joe Cardona (5)	Dion Lewis (5) (PHI)	LaAdrian Waddle (fa) CW (DET)	David Andrews (fa) Brandon King (fa)
2016	Joe Thuney (3a) Elandon Roberts (6b) Ted Karras (6c)	Chris Hogan (fa) (SF)	Eric Rowe (2) (tr-PHI) Kyle Van Noy (2) (tr-DET)	Jonathan Jones (fa)
2017	Deatrich Wise, Jr. (4)	Kenny Britt (1) (TEN) Rex Burkhead (6) (CIN) Mike Gillislee (5) (BUF) Stephon Gilmore (1) (BUF) Nicholas Grigsby (fa) (LAR) Lawrence Guy (7) (GB) David Harris (2) (NYJ) James Harrison (fa) (PIT) Brian Hoyer (fa) (NE) Ricky Jean Francois (7) (SF)	Dwayne Allen (3) (tr-IND) Johnson Bademosi (fa) (tr-DET) Brandin Cooks (1) (tr-NO) Phillip Dorsett (1) (tr-IND) Marquis Flowers (6) (tr-CIN)	Adam Butler (fa) Cole Croston (fa) Jacob Hollister (fa) Eric Lee (fa) (HOU)
(#) – indica	m in parenthesis is the playontes round drafted ates non-drafted free agents		RESERVE/NON-FOOTBALL INJURY Keionta Davis (fa) Andrew Jelks (fa) Harvey Langi (fa) RESERVE/NON-FOOTBALL ILLNESS Tony Garcia (3b)	RESERVE/INJURED (10) Martellus Bennett (2) CW (GB) Marcus Cannon (5a) Nate Ebner (6) Julian Edelman (7a) Dont'a Hightower (1b) Cyrus Jones (2) Malcolm Mitchell (4) Shea McClellin (1) (CHI) Derek Rivers (3a) Vincent Valentine (3c)



UNOFFICIAL DEPTH CHART

Unofficial depth chart compiled by Patriots media relations

	Unofficial depth chart compiled by Patriots media relations										
WR:	14 Brandin Cooks		18 Matthew Slater								
WK: LT:	77 Nate Solder	80 Danny Amendola 68 LaAdrian Waddle	18 Matthew States								
LG:	62 Joe Thuney	74 Cole Croston									
	•										
C:	60 David Andrews	75 Ted Karras									
RG:	69 Shaq Mason	75 Ted Karras									
RT:	71 Cameron Fleming	68 LaAdrian Waddle	47 Inches Halling								
TE:	87 Rob Gronkowski	83 Dwayne Allen	47 Jacob Hollister								
WR:	15 Chris Hogan	13 Phillip Dorsett	85 Kenny Britt								
QB:	12 Tom Brady	2 Brian Hoyer									
RB:	33 Dion Lewis	34 Rex Burkhead	46 James Develin								
RB:	28 James White	35 Mike Gillislee	38 Brandon Bolden ENSE								
LE:	55 Eric Lee	91 Deatrich Wise, Jr.	96 Geneo Grissom								
DT:	93 Lawrence Guy	97 Alan Branch									
DT:	90 Malcom Brown	94 Ricky Jean Francois									
RE:	98 Trey Flowers	70 Adam Butler									
LB:	53 Kyle Van Noy	59 Marquis Flowers	50 Nicholas Grigsby								
LB:	52 Elandon Roberts	45 David Harris	92 James Harrison								
RCB:	24 Stephon Gilmore	25 Eric Rowe	29 Johnson Bademosi								
LCB:	21 Malcolm Butler	31 Jonathan Jones									
S:	23 Patrick Chung	37 Jordan Richards									
S:	32 Devin McCourty	36 Brandon King									
S:	30 Duron Harmon										
K:	3 Stephen Gostkowski		L TEAMS								
P:	6 Ryan Allen										
H:	6 Ryan Allen										
PR:	80 Danny Amendola	23 Patrick Chung									
KR:	33 Dion Lewis	18 Matthew Slater	80 Danny Amendola								
LS:	49 Joe Cardona		·								
	y Amendola	PRONUNCIA am-men-DOLE-uh	TION GUIDE Stephen Gostkowski	gost-COW-ski							
	on Bademosi	BAH-da-mo-see	Geneo Grissom	GEE-no							
	ardona	car-DOAN-a	Ricky Jean Francois zhan fran-SWAH								
	Dorsett uis Flowers	door-SET mar-KEECE	Ted Karras Joe Thuney	CARE-us TOO-nee							
Mike	Gillislee	gil-is-LEE	Deatrich Wise, Jr.	DEE-tritch							
Steph	on Gilmore	steph-AHN									



2017 TRANSACTIONS

UPDATED: J	anuary 8, 2018			(Continued)	Signed
FEBRUARY, 2	017		7/27/2017 7/27/2017	Kidder, Caleb Washington, Tony	Signed Signed
2/7/2017	Barker, Chris	Signed to a future contract	7/30/2017	Ninkovich, Rob	Reserve/Retired
2/7/2017	Bates, Trevor	Signed to a future contract	7/30/2017	Maye, K.J.	Signed
2/7/2017	Douglas, Jamil	Signed to a future contract		, .	3
2/7/2017	Farris, Chase	Signed to a future contract	AUGUST , 20		
2/7/2017	Gaffney, Tyler	Signed to a future contract	8/13/2017	Davis, Keionta	Signed
2/7/2017 2/7/2017	Hamilton, Woodrow Kilgo, Darius	Signed to a future contract Signed to a future contract	8/13/2017 8/26/2017	Thomas, Dwayne Ealy, Kony	Released Released
2/7/2017	Lucien, Devin	Signed to a future contract	8/27/2017	Lengel, Matt	Released
2/14/2017	Gronkowski, Glenn	Signed to a future contract	8/27/2017	Kidder, Caleb	Released
			8/28/2017	Bart, Michael	Signed
MARCH, 2017		Delegand	8/28/2017	Kuntz, Christian	Signed
3/3/2017 3/9/2017	Vollmer, Sebastian Allen, Dwayne	Released Acquired Via Trade (Indianapolis)	8/28/2017 8/29/2017	Usher, Nick Flowers, Marquis	Signed Acquired Via Trade (Cincinnati)
3/10/2017	Gilmore, Stephon	Signed	8/29/2017	Kuntz, Christian	Released
3/10/2017	Harmon, Duron	Re-signed	., .,	,	
3/10/2017	Williams, Michael	Re-signed	SEPTEMBER	•	
3/11/2017	Cooks, Brandin	Acquired Via Trade (New Orleans)	9/1/2017	Coleman, Justin	Traded to Seattle
3/11/2017	Ealy, Kony	Acquired Via Trade (Carolina) Signed	9/2/2017 9/2/2017	Brissett, Jacoby Dorsett, Phillip	Traded to Indianapolis Acquired Via Trade (Indianapolis)
3/13/2017 3/14/2017	Guy, Lawrence Burkhead, Rex	Signed	9/2/2017	Bademosi, Johnson	Acquired Via Trade (Indianapolis) Acquired Via Trade (Detroit)
3/16/2017	Hightower, Dont'a	Re-signed	9/2/2017	Marsh, Cassius	Acquired Via Trade (Seattle)
3/16/2017	Coleman, Justin	Re-signed	9/2/2017	Edelman, Julian	Placed Reserve/Injured
3/20/2017	Gaffney, Tyler	Released	9/2/2017	Jones, Cyrus	Placed Reserve/Injured
			9/2/2017	Rivers, Derek	Placed Reserve/Injured
APRIL, 2017	Daldan Duandan	Do sissed	9/2/2017	Jelks, Andrew	Placed on Reserve/Non-Football Injury
4/5/2017 4/10/2017	Bolden, Brandon Branch, Alan	Re-signed Re-signed	9/2/2017 9/2/2017	Davis, Keionta Garcia, Antonio	Placed on Reserve/Non-Football Injury Placed on Reserve/Non-Football Illness
4/10/2017	Fleming, Cameron	Re-signed	9/2/2017	Augusta, Josh	Released
4/12/2017	King, Brandon	Re-signed	9/2/2017	Bart, Michael	Released
4/18/2017	Butler, Malcolm	Re-signed	9/2/2017	Bates, Trevor	Released
4/18/2017	Lengel, Matt	Re-signed	9/2/2017	Bolden, Brandon	Released
4/18/2017 4/24/2017	Jackson, Tre' Gillislee, Mike	Released Signed	9/2/2017 9/2/2017	Carr, Austin Cotton, Sam	Released Released
4/28/2017	Rivers, Derek	Drafted	9/2/2017	Daniels, LeShun	Released
4/28/2017	Garcia, Tony	Drafted	9/2/2017	Douglas, Jamil	Released
4/29/2017	O'Shaughnessy, James	Acquired Via Trade (Kansas City)	9/2/2017	Ellis, Brooks	Released
4/29/2017 4/29/2017	Wise Jr., Deatrich McDermott, Conor	Drafted Drafted	9/2/2017 9/2/2017	Ferentz, James Foster, D.J.	Released Released
4/29/2017	McDermott, Conor	Dianed	9/2/2017	Freeny, Jonathan	Released
MAY, 2017			9/2/2017	Grissom, Geneo	Released
5/2/2017	Street, Devin	Claimed off Waivers (IND)	9/2/2017	Gronkowski, Glenn	Released
5/5/2017	McDermott, Conor	Signed/Draft Choice	9/2/2017	Hamilton, Woodrow	Released
5/5/2017 5/5/2017	Augusta, Josh Butler, Adam	Signed Signed	9/2/2017 9/2/2017	Hollister, Cody Jones, David	Released Released
5/5/2017	Carr, Austin	Signed	9/2/2017	Karras, Ted	Released
5/5/2017	Croston, Cole	Signed	9/2/2017	Kilgo, Darius	Released
5/5/2017	Daniels Jr., LeShun	Signed	9/2/2017	Killings, D.J.	Released
5/5/2017 5/5/2017	Ellis, Brooks Holliser, Cody	signed Signed	9/2/2017 9/2/2017	King, Jason Likely, Will	Released Released
5/5/2017	Hollister, Jacob	Signed	9/2/2017	Lucien, Devin	Released
5/5/2017	Jelks, Andrew	Signed	9/2/2017	Maye, K.J.	Released
5/5/2017	Jones, David	Signed	9/2/2017	McDermott, Conor	Released
5/5/2017 5/5/2017	Killings, D.J.	Signed Signed	9/2/2017 9/2/2017	Moore, Kenny II O'Shaughnessy, James	Released Released
5/5/2017	King, Jason Langi, Harvey	Signed	9/2/2017	Rich, Max	Released
5/5/2017	Moore, Kenny II	Signed	9/2/2017	Thompson, Jason	Released
5/5/2017	Rich, Max	Signed	9/2/2017	Travis, Damarius	Released
5/5/2017	Thomas, Dwayne	Signed	9/2/2017	Usher, Nick	Released
5/5/2017	Thompson, Jason	Signed	9/2/2017	Washington, Tony	Released
5/5/2017 5/5/2017	Travis, Damarius Vereen, Corey	Signed Signed	9/3/2017 9/3/2017	Bates, Trevor Ferentz, James	Signed to the practice squad Signed to the practice squad
5/12/2017	Williams, Michael	Released	9/3/2017	Foster, D.J.	Signed to the practice squad Signed to the practice squad
5/17/2017	Housler, Rob	Released	9/3/2017	Grissom, Geneo	Signed to the practice squad
5/18/2017	Cotton, Sam	Signed	9/3/2017	Hollister, Cody	Signed to the practice squad
5/18/2017 5/18/2017	Ferentz, James	Signed Signed/Draft Choice	9/3/2017	Jones, David	Signed to the practice squad
5/18/2017	Wise Jr., Deatrich Barker, Chris	Released	9/3/2017 9/3/2017	Karras, Ted Kilgo, Darius	Signed to the practice squad Signed to the practice squad
5/22/2017	White, DeAndrew	Signed	9/3/2017	Travis, Damarius	Signed to the practice squad
5/24/2017	Street, Devin	Released	9/4/2017	Bolden, Brandon	Signed
5/25/2017	Hawkins, Andrew	Signed	9/4/2017	McClellin, Shea	Placed on Reserve/Injured
			9/4/2017	Ayers, Demarcus	Signed to the practice squad
JUNE, 2017 6/5/2017	Garcia, Tony	Signed/Draft Choice	9/4/2017 9/4/2017	Blackson, Angelo Kilgo, Darius	Signed to the practice squad Released from the practice squad
6/5/2017	Likely, Will	Signed Signed	9/4/2017 9/5/2017	Beavers, Willie	Signed to the practice squad
6/5/2017	Vereen, Corey	Released	9/5/2017	Bates, Trevor	Released from the practice squad
6/6/2017	Vereen, Corey	Placed on Reserve/Injured	9/7/2017	Mitchell, Malcolm	Placed on Reserve/Injured
6/8/2017	Rivers, Derek	Signed/Draft Choice	9/7/2017	Karras, Ted	Signed from the practice squad
6/22/2017	Harris, David	Signed	9/7/2017	Wiltz, Jomal	Signed to the practice squad
6/22/2017	White, DeAndrew	Released	9/13/2017 9/16/2017	Lewis, Ryan Beavers, Willie	Signed to the practice squad Released from the practice squad
JULY, 2017			9/16/2017	Nelson, Jr., Robert	Signed to the practice squad
7/20/2017	Farris, Chase	Released	9/20/2017	King, Jason	Signed to the practice squad
7/26/2017	Hawkins, Andrew	Reserve/Retired	9/20/2017	Wiltz, Jomal	Released from the practice squad



2017 TRANSACTIONS

SEPTEMBER, 2017 (Continued)

9/22/2017	Grissom, Geneo	Signed from the practice squad
9/22/2017	McCarron, Riley	Signed to the practice squad
9/22/2017	Valentine, Vincent	Placed on Reserve/Injured
9/23/2017 9/23/2017 9/25/2017	Heinicke, Taylor Ayers, Demarcus Wilz, Jomal	Signed to the practice squad Released from the practice squad Signed to the practice squad
9/25/2017	Nelson Jr., Robert	Released from the practice squad

OCTOBER, 2017

10/9/2017	Carter, Alex	Signed to the practice squad
10/9/2017	Toner, Cole	Signed to the practice squad
10/9/2017	Heinicke, Taylor	Released from the practice squad
10/9/2017	King, Jason	Released from the practice squad
10/12/2017	Reilly, Trevor	Signed to the practice squad
10/12/2017	Tye, Will	Signed to the practice squad
10/12/2017	Toner, Cole	Placed on Practice Squad/IR
10/12/2017	Carter, Alex	Released from the practice squad
10/25/2017	Langi, Harvey	Placed on Reserve/Non-Footballl/Injury
10/25/2017	Reilly, Trveor	Signed from the practice squad
10/25/2017	Purcell, Mike	Signed to the practice squad
10/26/2017	Kumerow, Jake	Signed to the practice squad
10/26/2017	Purcell, Mike	Released from the practice squad
10/31/2017	Garoppolo, Jimmy	Traded to San Francisco

NOVEMBER , 2017

11/1/2017	Hoyer, Brian	Signed
11/7/2017	Jean Francois, Ricky	Signed
11/7/2017	Hightower, Dont'a	Placed on Reserve/Injured
11/7/2017	Purcell, Mike	Signed to the practice squad
11/9/2017	Bennett, Martellus	Claimed off Waivers (GB)
11/9/2017	Grissom, Geneo	Released
11/9/2017	Fabiano, Anthony	Signed to the practice squad
11/9/2017	Kumerow, Jake	Released from the practice squad
11/11/2017	Grissom, Geneo	Signed to the practice squad
11/11/2017	Fabiano, Anthony	Released from the practice squad
11/21/2017	Lee, Eric	Signed from Buffalo practice squad
11/21/2017	Marsh, Cassius	Released
11/22/2017	Reedy, Bernard	Signed to the practice squad
11/22/2017	Purcell, Mike	Released from the practice squad
11/27/2017	Bennett, Martellus	Placed on Reserve/Injured
11/27/2017	Ebner, Nate	Placed on Reserve/Injured
11/28/2017	Grigsby, Nicholas	Signed
11/28/2017	King, Jason	Signed

DECEMBER, 2017

DECEMBER, 2	2017	
12/2/2017	Grissom, Geneo	Signed from the practice squad
12/2/2017	Reedy, Bernard	Signed from the practice squad
12/2/2017	Jean Frrancois, Ricky	Released
12/2/2017	King, Jason	Released
12/2/2017	Hardison, Marcus	Signed to the practice squad
12/5/2017	King, Jason	Signed to the practice squad
12/6/2017	Freeny, Jonathan	Signed
12/13/2017	Britt, Kenny	Signed
12/13/2017	Jean Frrancois, Ricky	Signed
12/13/2017	Cannon, Marcus	Placed on Reserve/Injured
12/13/2017	Freeny, Jonathan	Released
12/13/2017	Reedy, Bernard	Released
12/19/2017	Reedy, Bernard	Signed to the practice squad
12/19/2017	Hardison, Marcus	Released from the practice squad
12/26/2017	Harrison, James	Signed
12/26/2017	Reilly, Trevor	Released

JANUARY, 2018

1/3/2018	Reilly, Trevor	Signed to the practice squad
1/3/2018	Reedym Bernard	Released from the practice squad

NEW ENGLAND PATRIOTS 2017 STATS PACK PATRIOTS PARTICIPATION



3	Re	gular	Seas	on		10		AN												
Player	GР	GS	DNP	INA	KC	NO	НОП	CAR	13	CYN	ATL	LAC	DEN	OAK	MIA	BUF	MIA	PIT	BUF	CYN
Allon Durayna	16	8	0	0	TE	at	cub	cub	at	at dus	cub	TE	at at	∃at	TE	TE	dat at	at	aub	cub
Allen, Dwayne Allen, Ryan	16	0	0	0	sub	TE sub	sub	sub	TE sub	sub	sub	sub	sub	TE sub	TE sub	sub	TE sub	sub	sub	sub sub
Amendola, Danny	15	8	0	1	sub	Х	sub	WR	sub	WR	sub	sub	sub	sub	WR	WR	WR	WR	WR	WR
Andrews, David	14	14	0	2	C	C	С	C	С	C	С	С	С	X	X	С	C	C	C	C
Bademosi, Johnson	16	3	0	0	sub	sub	sub	sub	sub	RCB	RCB	RCB	sub	sub	sub	sub	sub	sub	sub	sub
Bennett, Martellus	2	0	0	1		-			-				sub	sub	X					
Bolden, Brandon	16	0	0	0	sub	sub	sub	sub	sub	sub	sub	sub	sub	sub	sub	sub	sub	sub	sub	sub
Brady, Tom	16	16	0	0	QB	QB	QB	QB	QB	QB	QB	QB	QB	QB	QB	QB	QB	QB	QB	QB
Branch, Alan	12	6	0	4	DT	sub	sub	sub	X	sub	sub	DT	DT	DT	DT	sub	DT	X	X	Х
Britt, Kenny	3	0	0	0														sub	sub	sub
Brown, Malcom	13	12	0	3	DT	DT	DT	DT	DT	DT	DT	Χ	Χ	Χ	sub	DT	DT	DT	DT	DT
Burkhead, Rex	10	3	0	6	RB	RB	Χ	Χ	Χ	Χ	sub	sub	sub	sub	sub	sub	RB	sub	Χ	Х
Butler, Adam	16	6	0	0	sub	RE	DT	RE	DT	sub	sub	DT	DT	sub	sub	sub	sub	sub	sub	sub
Butler, Malcolm	16	15	0	0	LCB	sub	LCB	LCB	LCB	LCB	LCB	LCB	LCB	LCB	LCB	LCB	LCB	LCB	LCB	LCB
Cannon, Marcus	7	7	0	6	RT	RT	Х	RT	RT	RT	RT	RT	Χ	Χ	Χ	Χ	Χ			
Cardona, Joe	16	0	0	0	sub	sub	sub	sub	sub	sub	sub	sub	sub	sub	sub	sub	sub	sub	sub	sub
Chung, Patrick	16	11	0	0	S	S	sub	S	S	sub	sub	sub	sub	S	S	S	S	S	S	S
Cooks, Brandin	16	15	0	0	WR	sub	WR	WR	WR	WR	WR	WR	WR	WR	WR	WR	WR	WR	WR	WR
Croston, Cole	3	0	0	13	X	X	X	X	X	X	X	X	X	sub	sub	sub	X	X	X	X
Develin, James	16	7	0	0	sub	sub	sub	sub	FB	sub	FB	sub	FB	FB	sub	sub	sub	FB	FB	FB
Dorsett, Phillip	15	2	1	0	sub	sub	sub	sub	sub	sub	WR	sub	WR	sub	sub	sub	DNP	sub	sub	sub
Ebner, Nate	9	0	0	2	X	X	sub	sub	sub	sub	sub	sub	sub	sub	sub	DT	рт	ОТ	DT	БТ
Fleming, Cameron	12 16	6 2	0	4 0	X	sub	LT	sub	sub	X	X	X	sub	sub	sub	RT	RT	RT	RT	RT
Flowers, Marquis	14	14	0	2	sub	sub	sub RE	sub	sub RE	sub	sub RE	sub	sub RE	sub	sub	sub	LB	sub	LB RE	sub RE
Flowers, Trey Freeny, Jonathan	1	0	0	0	LE	LE	KE	LE	KE	RE	KE	KE	KE	DT	וט	Х	X	RE	KE	KE
Garoppolo, Jimmy	0	0	8	0	DNP	DNP	DNP	DNP	DNP	DNP	DNP	DNP					sub			
Gilmore, Stephon	13	13	0	3	RCB	RCB	RCB		RCB	X	X	X	RCB	RCB	RCB	RCB	RCB	RCB	RCB	RCB
Gillislee, Mike	9	2	0	7	sub	sub	RB	sub	RB	sub	sub	sub	Х	Х	Х	Х	Х	Х	sub	Х
Gostkowski, Stephen	16	0	0	0	sub	sub	sub	sub	sub	sub	sub	sub	sub	sub	sub	sub	sub	sub	sub	sub
Grigsby, Nicholas	5	0	0	0	300	Jub	Jub	300	345	Jab	Jub	Jub	Sub	Sub	Jub	sub	sub	sub	sub	sub
Grissom, Geneo	8	0	0	3			sub	sub	sub	sub	Х	Х				sub	sub	X	sub	sub
Gronkowski, Rob	14	14	0	1	TE	TE	TE	TE	Х	TE	TE	TE	TE	TE	TE	TE		TE	TE	TE
Guy, Lawrence	16	15	0	0	sub	DT	RE	DT	LE	LE	LE	LE	LE	LE	LE	DT	LE	DT	LE	DT
Harmon, Duron	16	3	0	0	DB	DB	DB	sub	sub	sub	sub	sub	sub	sub	sub	sub	sub	sub	sub	sub
Harris, David	10	6	2	4	sub	sub	sub	Χ	DNP	Х	LB	LB	sub	LB	LB	LB	Χ	LB	DNP	Х
Harrison, James	1	0	0	0																sub
Hightower, Dont'a	5	5	0	3	RE	Χ	Χ	LB	LB	LB	LB	Χ								
Hogan, Chris	9	7	0	7	WR	WR	WR	WR	WR	WR	sub	WR	Χ	Χ	Χ	Х	sub	Χ	Χ	sub
Hollister, Jacob	15	1	0	1	Χ	TE	sub	sub	sub	sub	sub	sub	sub	sub	sub	sub	sub	sub	sub	sub
Hoyer, Brian	5	0	3	0									sub	sub	DNP	sub	DNP	DNP	sub	sub
Jean Francois, Ricky	6	1	0	0				1			1		sub	sub	sub			sub	DT	sub
Jones, Jonathan	16	4	0	0	sub	sub	sub	sub	sub		sub	sub	sub	DB	DB	DB	DB	sub	sub	sub
Karras, Ted	16	2	0	0	sub	sub	sub	sub	sub	sub	sub	sub	sub	C	C	sub	sub	sub	sub	sub
King, Brandon	13	0	0	3	sub	sub	sub	X	sub			sub	sub	sub	sub	sub	Х	Χ	sub	sub
Langi, Harvey	1	0	0	6	Х	sub	Х	Χ	Х	X	X									
Lee, Eric	6 16	5 8	0	0	- de	a. da	- I I	- de	a. da	- DD	DD	DD	- DD	D.D.	sub	LE	LB	LE	LB	LE
Lewis, Dion Marsh, Cassius	9	1	0	1	sub	sub	sub	sub	sub	_	RB	RB	RB	RB	sub	sub	sub	RB	RB	RB
Mason, Shaq	16	16	0	0	sub RG	sub RG	LB RG	sub RG	sub RG	sub RG	sub RG	sub RG	Х	sub RG	RG	RG	RG	RG	RG	RG
McCourty, Devin	16	16	0	0	S	S	S	S	S	S	S	S	RG S	S	S	S	S	S	S	S
Reedy, Bernard	2	0	0	0	3			3						3	3	sub	sub	3	3	
Reilly, Trevor	6	1	0	2								sub	LB	sub	sub	Х	sub	sub	Х	
Richards, Jordan	16	5	0	0	DB	sub	sub	sub	sub	S	S	Sub	S	sub	sub	sub	sub	sub	sub	sub
Roberts, Elandon	15	14	0	1	sub	LB	LB	LB	LB	LB	X	LB	LB	LB	LB	LB	LB	LB	LB	LB
Rowe, Eric	8	3	0	8	sub	LCB	Х	sub	X	X	X	X	Х	X	X	sub	sub	DB	sub	DB
Slater, Matthew	9	0	0	7	X	X	X	X	sub		sub	sub	sub	X	X	X	sub	sub	sub	sub
Sidici, Matthew		16	0	0	LT	LT	TE	LT	LT	LT	LT	LT	LT	LT	LT	LT	LT	LT	LT	LT
Solder, Nate	16				LG	LG	LG	LG	LG	LG	LG	LG	LG	LG	LG	LG	LG	LG	LG	LG
	16	16	0	0	LG														-	<u> </u>
Solder, Nate		16 0	0	2	X	X														
Solder, Nate Thuney, Joe	16						LB	LB	LB	LB	LB	LB	LB	LB	LB	sub	Χ	X	Χ	LB
Solder, Nate Thuney, Joe Valentine, Vincent	16 0	0	0	2	Χ	Χ				LB sub	LB sub	LB sub	LB RT	LB RT		sub X	X sub	X sub	X sub	LB sub
Solder, Nate Thuney, Joe Valentine, Vincent Van Noy, Kyle Waddle, LaAdrian White, James	16 0 13	0 12	0	3	X LB	X LB	LB	LB	LB	sub					LB					-
Solder, Nate Thuney, Joe Valentine, Vincent Van Noy, Kyle Waddle, LaAdrian	16 0 13 12	0 12 4	0 0 0	2 3 4	X LB sub	X LB X	LB RT	LB X	LB X	sub sub	sub	sub	RT	RT	LB RT	Χ	sub	sub	sub	sub

X - inactive / CAPS - starters / sub - played / dnp - did not play / PS - Practice Squad

KEY:

Not on active roster

11



NEW ENGLAND PATRIOTS 2017 STATS PACK GAME-BY-GAME STARTERS

					2017 OFFEN	SIVE START	ERS BY GAME					
Date 0	pponent	WR	LT	LG	С	RG	RT	TE	WR	QB	RB	TE
09/07	Kansas City	B. Cooks	N. Solder	J. Thuney	D. Andrews	S. Mason	M. Cannon	R. Gronkowski	C. Hogan	T. Brady	R. Burkhead	D. Allen
09/17 at	New Orleans	J. Hollister (TE)	N. Solder	J. Thuney	D. Andrews	S. Mason	M. Cannon	R. Gronkowski	C. Hogan	T. Brady	R. Burkhead	D. Allen
09/24	Houston	B. Cooks	C. Fleming	J. Thuney	D. Andrews	S. Mason	L. Waddle	R. Gronkowski	C. Hogan	T. Brady	M. Gillislee	N. Solder
10/01	Carolina	B. Cooks	N. Solder	J. Thuney	D. Andrews	S. Mason	M. Cannon	R. Gronkowski	C. Hogan	T. Brady	J. White	D. Amendola (WR)
10/05 at	: Tampa Bay	B. Cooks	N. Solder	J. Thuney	D. Andrews	S. Mason	M. Cannon	D. Allen	C. Hogan	T. Brady	M. Gillislee	J. Develin (FB)
10/15 at	N.Y. Jets	B. Cooks	N. Solder	J. Thuney	D. Andrews	S. Mason	M. Cannon	R. Gronkowski	C. Hogan	T. Brady	D. Lewis	D. Amendola (WR)
10/22	Atlanta	B. Cooks	N. Solder	J. Thuney	D. Andrews	S. Mason	M. Cannon	R. Gronkowski	P. Dorsett	T. Brady	D. Lewis	J. Develin (FB)
10/29	L.A. Chargers	B. Cooks	N. Solder	J. Thuney	D. Andrews	S. Mason	M. Cannon	R. Gronkowski	C. Hogan	T. Brady	D. Lewis	D. Allen
11/12 at	Denver	B. Cooks	N. Solder	J. Thuney	D. Andrews	S. Mason	L. Waddle	R. Gronkowski	P. Dorsett	T. Brady	D. Lewis	J. Develin (FB)
11/19 at	Oakland	B. Cooks	N. Solder	J. Thuney	T. Karras	S. Mason	L. Waddle	R. Gronkowski	D. Allen (TE)	T. Brady	D. Lewis	J. Develin (FB)
11/26	Miami	B. Cooks	N. Solder	J. Thuney	T. Karras	S. Mason	L. Waddle	R. Gronkowski	D. Amendola	T. Brady	J. White	D. Allen
12/03 at	Buffalo	B. Cooks	N. Solder	J. Thuney	D. Andrews	S. Mason	C. Fleming	R. Gronkowski	D. Amendola	T. Brady	J. White	D. Allen
12/11 at	: Miami	B. Cooks	N. Solder	J. Thuney	D. Andrews	S. Mason	C. Fleming	D. Allen	D. Amendola	T. Brady	J. White	R. Burkhead (RB)
12/17 at	Pittsburgh	B. Cooks	N. Solder	J. Thuney	D. Andrews	S. Mason	C. Fleming	R. Gronkowski	D. Amendola	T. Brady	D. Lewis	J. Develin (FB)
12/24	Buffalo	B. Cooks	N. Solder	J. Thuney	D. Andrews	S. Mason	C. Fleming	R. Gronkowski	D. Amendola	T. Brady	D. Lewis	J. Develin (FB)
12/31	N.Y. Jets	B. Cooks	N. Solder	J. Thuney	D. Andrews	S. Mason	C. Fleming	R. Gronkowski	D. Amendola	T. Brady	D. Lewis	J. Develin (FB)
						NSIVE STARTE						
	pponent	LE	DT	DT	RE	LB	LB	LB	LCB	RCB	S	S
09/07	Kansas City	T. Flowers	A. Branch	M. Brown	D. Hightower	K. Van Noy	J. Richards (DB)	D. Harmon (DB)	M. Butler	S. Gilmore	P. Chung	D. McCourty
09/17 at		T. Flowers	L. Guy	M. Brown	A. Butler	K. Van Noy	E. Roberts	D. Harmon (DB)	E. Rowe	S. Gilmore	P. Chung	D. McCourty
09/24	Houston	L. Guy	A. Butler	M. Brown	T. Flowers	K. Van Noy	E. Roberts	C. Marsh	M. Butler	S. Gilmore	D. Harmon	D. McCourty
10/01	Carolina	T. Flowers	L. Guy	M. Brown	A. Butler	K. Van Noy	E. Roberts	D. Hightower	M. Butler	S. Gilmore	P. Chung	D. McCourty
10/05 at		L. Guy	A. Butler	M. Brown	T. Flowers	K. Van Noy	E. Roberts	D. Hightower	M. Butler	S. Gilmore	P. Chung	D. McCourty
10/15 at	N.Y. Jets	L. Guy	D. Wise	M. Brown	T. Flowers	K. Van Noy	E. Roberts	D. Hightower	M. Butler	J. Bademosi	J. Richards	D. McCourty
10/22	Atlanta	L. Guy	D. Wise	M. Brown	T. Flowers	K. Van Noy	D. Harris	D. Hightower	M. Butler	J. Bademosi	J. Richards	D. McCourty
10/29	L.A. Chargers	L. Guy	A. Butler	A. Branch	T. Flowers	K. Van Noy	E. Roberts	D. Harris	M. Butler	J. Bademosi	J. Richards	D. McCourty
11/12 at		L. Guy	A. Branch	A. Butler	T. Flowers	K. Van Noy	E. Roberts	T. Reilly	M. Butler	S. Gilmore	J. Richards	D. McCourty
11/19 at		L. Guy	A. Branch	T. Flowers	D. Harris (LB)	K. Van Noy	E. Roberts	J. Jones (DB)	M. Butler	S. Gilmore	P. Chung	D. McCourty
11/26	Miami	L. Guy	A. Branch	T. Flowers	D. Harris (LB)	K. Van Noy	E. Roberts	J. Jones (DB)	M. Butler	S. Gilmore	P. Chung	D. McCourty
12/03 at		E. Lee	L. Guy	M. Brown	D. Wise	D. Harris	E. Roberts	J. Jones (DB)	M. Butler	S. Gilmore	P. Chung	D. McCourty
12/11 at		L. Guy	A. Branch	M. Brown	E. Lee (LB)	M. Flowers	E. Roberts	J. Jones (DB)	M. Butler	S. Gilmore	P. Chung	D. McCourty
12/17 at		E. Lee	L. Guy	M. Brown	T. Flowers	D. Harris	E. Roberts	E. Rowe (DB)	M. Butler	S. Gilmore	P. Chung	D. McCourty
12/24	Buffalo	L. Guy	R. Jean Francois	M. Brown	T. Flowers	E. Lee	E. Roberts	M. Flowers	M. Butler	S. Gilmore	P. Chung	D. McCourty
12/31	N.Y. Jets	E. Lee	L. Guy	M. Brown	T. Flowers	K. Van Noy	E. Roberts	E. Rowe (DB)	M. Butler	S. Gilmore	P. Chung	D. McCourty




TWO DECADES OF SUCCESS

Since purchasing the New England Patriots in 1994, Robert Kraft has won more championships than any other team over that span.

SUPER BOWL CHAMPIONSHIPS SINCE 1994

New England Patriots	5
Denver Broncos	3
Baltimore Ravens	2
Green Bay Packers	2
Pittsburgh Steelers	2
N.Y. Giants	2



ALL-TIME POSTSEASON WINS BY AN OWNER

Robert Kraft has 28 career postseason wins, the third-most in NFL history. **WINS** OWNERSHIP YEARS 36 The Rooney Family, Pittsburgh (1933-present) 85 34 Green Bay Packers (1919-present) 99 28 Robert Kraft, New England (1994-present) 24 24 The Mara Family, N.Y. Giants (1925-present) 93 22 Eddie DeBartolo, Jr., San Francisco (1977-1999) 23 Al Davis, Oakland/Los Angeles (1972-2011) 40 21

OWNERSHIP	WINS	YEARS
Rooney Family, Pittsburgh	36	85 (1933-present)
Green Bay Packers	34	99 (1919-present)
Robert Kraft, New England	28	24 (1994-present)

Pat Bowlen, Denver (1984-present)

34

WINNING TRADITION

Kraft's winning percentage with the Patriots (.696) since taking over the team in 1994 is the highest among all owners/ownership groups with at least 200 wins (regular and postseason) with one team. He is just one of five owners with at least 200 wins and a winning percentage over .600.

OWNER	TEAM	YEARS	WINNING PCT.
Robert Kraft	Patriots	1994-present	.696
Eddie DeBartolo, Jr.	49ers	1977-1999	.636
Clint Murchison, Jr.	Cowboys	1960-1983	.634
Joe Robbie	Dolphins	1966-1989	.609
Pat Bowlen	Denver	1984-present	.602

EIGHT CONFERENCE TITLES ARE THE MOST OF ANY NFL OWNER IN SUPER BOWL ERA

21

The 2016 AFC Championship was the eighth conference championship for Robert Kraft, the most conference championships as an owner in NFL history.

MOST CONFERENCE CHAMPIONSHIPS BY AN OWNER IN SUPER BOWL ERA

OWNER	TEAM	#	SEASONS	SUPER BOWL APPEARANCES
Robert Kraft	New England	8	1996, 2001, 2003, 2004,	XXXI, XXXVI, XXXVIII, XXXIX,
			2007, 2011, 2014, 2016	XLII, XLVI, XLIX, LI
Pat Bowlen	Denver	7	1986, 1987, 1989, 1997, 1998, 2013	3, 2015 XXI, XXII, XXIV, XXXII, XXXIII, XLVIII, 50
Jack Kent Cooke	Washington	5	1972, 1982, 1983, 1987, 1991	VII, XVII, XVIII, XXII, XXVI
Al Davis	Oakland/L.A. Raiders	5	1967, 1976, 1980, 1983, 2002	II, XI, XV, XVIII, XXXVII
Eddie DeBartolo	San Francisco	5	1981, 1984, 1988, 1989, 1994	XVI, XIX, XXIII, XXIV, XXIX
Clint Murchison	Dallas	5	1970, 1971, 1975, 1977, 1978	V, VI, X, XII, XIII
Packers Stockholders	Green Bay	5	1966, 1967, 1996, 1997, 2010	I, II, XXXI, XXXII, XLV
Joe Robbie	Miami	5	1971, 1972, 1973, 1982, 1984	VI, VII, VIII, XVII, XIX
Art Rooney	Pittsburgh	4	1974, 1975, 1978, 1979	IX, X, XII, XIV
Dan Rooney	Pittsburgh	4	1995, 2005, 2008, 2010	XXX, XL, XLIII, XLV
Ralph Wilson	Buffalo	4	1990, 1991, 1992, 1993	XXV, XXVI, XXVII, XXVIII
Max Winter	Minnesota	4	1969, 1973, 1974, 1976	IV, VII, IX, XI
Georgia Frontiere	L.A./St. Louis Rams	3	1979, 1999, 2001	XIV, XXXIV, XXXVI
Jerry Jones	Dalĺas	3	1992, 1993, 1995	XXXVII, XXXVIII, XXX
Wellington Mara	N.Y. Giants	3	1986, 1990, 2000	XXI, XXV, XXXV

PLAYOFF SEASONS SINCE 1994

Since Robert Kraft purchased the team in 1994, the New England Patriots have qualified for the playoffs 19 times, the most of any NFL team.

OWNER	TEAM	PLAYOFF SEASONS
Robert Kraft	New England	19
Packers Shareholders	Green Bay	18
Robert and Jim Irsay	Indianapolis	16
Rooney Family	Pittsburgh	16
Jeffrey Lurie	Philadelphia	13
Bowlen Family	Denver	12

DI AVOEE GAMES SINCE 1994

Since Robert Kraft purchased the team in 1994, the New England Patriots have played in an NFL-high 41 postseason games.

nave played in an NFL-night 4 i postseason games.					
OWNER	TEAM	PLAYOFF GAMES			
Robert Kraft	New England	41			
Packers Shareholders	Green Bay	36			
Rooney Family	Pittsburgh	33			
Robert and Jim Irsay	Indianapolis	29			
Paul Allen	Seattle	24			
Jeffery Lurie	Philadelphia	23			
Art Modell and Steve Bisciotti	Baltimore	23			
Bowlen Family	Denver	23			





PATRIOTS IN THE PLAYOFFS

The Patriots have qualified for the playoffs 25 times in their 58-year history. Nineteen of those playoff berths have come in the 24 seasons since Robert Kraft purchased the team in 1994, a dramatic contrast to the six total playoff berths the team earned in its first 34 years of existence. The Patriots have won 20 division crowns, including 15 in the last 17 seasons and 17 of which have come since Robert Kraft's purchase in 1994

PATRIOTS PLAYOFF SEASONS (25)

	PATRICIS PLATOR			')
Year	How Qualified S	eed	Record	Result
2017	Division Champions	1	???	???
2016	Division Champions	1	3-0	Super Bowl Champions
2015	Division Champions	2	1-1	AFC Championship Game
2014	Division Champions	1	3-0	Super Bowl Champions
2013	Division Champions	2	1-1	AFC Championship Game
2012	Division Champions	2	1-1	AFC Championship Game
2011	Division Champions	1	2-1	AFC Champions
2010	Division Champions	1	0-1	AFC Divisional Round
2009	Division Champions	3	0-1	Wild Card Round
2007	Division Champions	1	2-1	AFC Champions
2006	Division Champions	4	2-1	AFC Championship Game
2005	Division Champions	4	1-1	AFC Divisional Round
2004	Division Champions	2	3-0	Super Bowl Champions
2003	Division Champions	1	3-0	Super Bowl Champions
2001	Division Champions	2	3-0	Super Bowl Champions
1998	Wild Card	6	0-1	Wild Card Round
1997	Division Champions	3	1-1	AFC Divisional Round
1996	Division Champions	2 5	2-1	AFC Champions
1994	Wild Card .	5	0-1	Wild Card Round
*Kraft era	a begins			
1986	Division Champions	3	0-1	AFC Divisional Round
1985	Wild Card .	5	3-1	AFC Champions
1982*	16-Team Format	7	0-1	First Round
1978	Division Champions	2	0-1	AFC Divisional Round
1976	Wild Card '	4	0-1	AFC Divisional Round
<u>1963</u>	Division Champions	_	1-1	AFL Championship Game
*-Strike Ye		3	2-19 Reco	

-Strike Year

Bold indicates Kraft era

MOST PLAYOFF WINS IN A DECAD

The Patriots won 14 playoff games in the decade from 2000-09, tying the 1970s Pittsburgh Steelers and Dallas Cowboys for the most playoff victories by any NFL team in either the 1930s, 1940s, 1950s, 1960s, 1970s, 1980s, 1990s or 2000s

MOST PLAYOFF VICTORIES IN A DECADE

Team	Decade	Playoff Wins	Championships
New England	2000s	14	2001, 2003, 2004
Dallas	1970s	14	1971, 1977
Pittsburgh	1970s	14	1974, 1975, 1978, 1979
San Francisco	1980s	13	1981, 1984, 1988, 1989
Dallas	1990s	12	1992, 1993, 1995
	2010-present	: 11	2014, 2016
Washington	1980s	11	1982, 1987
Buffalo	1990s	10	-
Pittsburgh	2000s	10	2005, 2008

SUSTAINED PLAYOFF SUCCESS

The Patriots won 11 playoff games from 2003-07, tying the NFL's highest playoff victory total over a five-season span.

MOST PLAYOFF VICTORIES IN A FIVE-YEAR SPAN

Team	5-Year Span	Playoff Wins	SB Wins
New England Patriots	2003-07	11	2
Dallas Cowboys	1991-95	11	3
Dallas Cowboys	1992-96	11	3
New England Patriots	2001-05	10	3
Pittsburgh Steelers	1974-78	10	3
Pittsburgh Steelers	1975-79	10	3
New England Patriots	2012-16	9	2
Buffalo Bills	1990-94	9	0
Green Bay Packers	1993-97	9	1
Baltimore Ravens	2008-12	9	1

PATS REACH 50 PLAYOFF GAMES

The Patriots played in their 50th postseason game in the AFC Title Game against Pittsburgh on Jan. 22, 2017 and are now one of five NFL teams with 50 postseason games. Super Bowl 51 was the Patriots 51st playoff game.

MOST POSTSEASON GAMES PLAYED

Team	Postseason Games Played
Dallas	61
Pittsburgh	60
Green Bay	56
New England	51
San Francisco	50

PATRIOTS AT HOME IN THE PLAYOFFS

The Patriots are 20-4 (.833) at home in the playoffs in their history. Twenty-three of the franchise's 24 home playoff games have taken place since Robert Kraft purchased the team 24 years ago. After Kraft bought the team, the Patriots won 11 consecutive home playoff games before experiencing a home

PATRIOTS AT HOME IN THE PLAYOFFS (20-4)

Date	Round	Opponent	W/L	Score
01/22/17	AFC Championship	Pittsburgh	W	36-17
01/14/17	AFC Divisional	Houston	W	34-16
01/16/16	AFC Divisional	Kansas City	W	27-20
01/18/15	AFC Championship	Indianapolis	W	45-7
01/10/15	AFC Divisional	Baltimore	W	35-31
01/11/14	AFC Divisional	Indianapolis	W	43-22
01/20/13	AFC Championship	Baltimore	L	13-28
01/13/13	AFC Divisional	Houston	W	41-28
01/22/12	AFC Championship	Baltimore	W	23-20
01/14/12	AFC Divisional	Denver	W	45-10
01/16/11	AFC Divisional	N.Y. Jets	L	21-28
01/10/10	AFC Wild Card	Baltimore	L	14-33
01/20/08	AFC Championship	San Diego	W	21-12
01/12/08	AFC Divisional	Jacksonville	W	31-20
01/07/07	AFC Wild Card	N.Y. Jets	W	37-16
01/07/06	AFC Wild Card	Jacksonville	W	28-3
01/16/05	AFC Divisional	Indianapolis	W	20-3
01/18/04	AFC Championship	Indianapolis	W	24-14
01/10/04	AFC Divisional	Tennessee	W	17-14
01/19/02	AFC Divisional	Oakland	W	16-13 (OT)
12/28/97	AFC Wild Card	Miami	W	17-3
01/12/97	AFC Championship	Jacksonville	W	20-6
01/05/97	AFC Divisional	Pittsburgh	W	28-3
12/31/78	AFC Divisional	Houston	L	14-31

The Patriots have a 20-4 (.833) all-time record in home playoff games. The Patriots' .833 winning percentage at home in the postseason is first among teams with at least 15 home playoff games. The Patriots are now one of four teams with at least 20 wins at home. Pittsburgh has 21 home wins in the postseason, followed by the Patriots (20), Dallas (20) and San Francisco (20).

TEAM	RECORD	PCT.
New England	20-4	.833
Oakland	19-5	.792
Green Bay	18-5	.783
Denver	17-5	.773
Washington	13-5	.722
Dallas	20-9	.690
San Francisco	20-9	.690





PATRIOTS AT HOME IN THE PLAYOFFS

NFL LONGEST CONSECUTIVE HOME PLAYOFF WINNING STREAKS					
Team	Wins	Seasons			
Green Bay Packers	13	1939-2001			
New England Patriots	11	1996-2008			
Buffalo Bills	9	1988-1995			
Washington Redskins	8	1942-1983			

PATRIOTS IN THE WILD CARD ROUND

PATRIOTS WILD CARD PLAYOFF RESULTS (4-4)				
Date	Round	Opponent	W/L	Score
01/10/10	AFC Wild Card	Baltimore	Ĺ	14-33
01/07/07	AFC Wild Card	N.Y. Jets	W	37-16
01/07/06	AFC Wild Card	Jacksonville	W	28-3
01/03/99	AFC Wild Card	at Jacksonville	L	10-25
12/28/97	AFC Wild Card	Miami	W	17-3
01/01/95	AFC Wild Card	at Cleveland	L	13-20
12/28/85	AFC Wild Card	at N.Y. Jets	W	26-14
01/08/83*	First Round	at Miami	L	13-28
* 16-Team For	rmat			

PATRIOTS IN THE DIVISIONAL ROUND

The Patriots have compiled a 14-6 all-time record in divisional playoff games, and are 9-4 in the conference title game.

PATRIOTS DIVISIONAL PLAYOFF RESULTS (14-6)

1 711110	TO DIVIDIOIVAL I	LATOIT HEOUETU (1-7-0)	
Date	Round	Opponent	W/L	Score
01/14/17	AFC Divisional	Houston	Ŵ	34-16
01/16/16	AFC Divisional	Kansas City	W	27-20
01/10/15	AFC Divisional	Baltimore	W	35-31
01/11/14	AFC Divisional	Indianapolis	W	43-22
01/13/13	AFC Divisional	Houston	W	41-28
01/14/12	AFC Divisional	Denver	W	45-10
01/16/11	AFC Divisional	N.Y. Jets	L	21-28
01/12/08	AFC Divisional	Jacksonville	W	31-20
01/14/07	AFC Divisional	at San Diego	W	24-21
01/14/06	AFC Divisional	at Denver	L	13-27
01/16/05	AFC Divisional	Indianapolis	W	20-3
01/10/04	AFC Divisional	Tennessee	W	17-14
01/19/02	AFC Divisional	Oakland	W	16-13 (OT)
01/03/98	AFC Divisional	at Pittsburgh	L	6-7
01/05/97	AFC Divisional	Pittsburgh	W	28-3
01/04/87	AFC Divisional	at Denver	L	17-22
01/05/86	AFC Divisional	at L.A. Raiders	W	27-20
12/31/78	AFC Divisional	Houston	L	14-31
12/18/76	AFC Divisional	at Oakland	L	21-24
12/28/63	AFC Divisional	at Buffalo	W	26-8
12/28/63	AFC Divisional	at Buffalo	W	26-8

PATRIOTS IN THE CONFERENCE TITLE GAME

PATRIOTS AFC CHAMPIONSHIP GAME RESULTS (9-4)

<u>Date</u>	Round	Opponent	W/L	Score
01/22/17	AFC Championship	Pittsburgh	W	36-17
01/24/16	AFC Championship	at Denver	L	18-20
01/18/15	AFC Championship	Indianapolis	W	45-7
01/19/14	AFC Championship	at Denver	L	16-26
01/20/13	AFC Championship	Baltimore	L	13-28
01/22/12	AFC Championship	Baltimore	W	23-20
01/20/08	AFC Championship	San Diego	W	21-12
01/21/07	AFC Championship	at Indianapolis	L	34-38
01/23/05	AFC Championship	at Pittsburgh	W	41-27
01/18/04	AFC Championship	Indianapolis	W	24-14
01/27/02	AFC Championship	at Pittsburgh	W	24-17
01/12/97	AFC Championship	Jacksonville	W	20-6
01/12/86	AFC Championship	at Miami	W	31-14

PATRIOTS IN THE SUPER BOWL

PATRIOTS SUPER BOWL RESULTS (5-4)					
<u>Date</u>	Super Bowl	Opponent	W/L	Score	
02/05/17	Super Bowl LI	Atlanta	W	34-28 (OT)	
02/01/15	Super Bowl XLIX	Seattle	W	28-24	
02/05/12	Super Bowl XLVI	N.Y. Giants	L	17-21	
02/03/08	Super Bowl XLII	N.Y. Giants	L	14-17	
02/06/05	Super Bowl XXXIX	Philadelphia	W	24-21	
02/01/04	Super Bowl XXXVIII	Carolina	W	32-29	
02/03/02	Super Bowl XXXVI	St. Louis	W	20-17	
01/26/96	Super Bowl XXXI	Green Bay	L	21-35	
01/26/86	Super Bowl XX	Chicago	L	10-46	

WRAPPING IT UP

The Patriots clinched the division title for the 20th time in their history after a 27-24 win at Pittsburgh (12/17/17). It is the ninth consecutive year that the Patriots have won the division

PATRIOTS DIVISION-CLINCHING GAMES

Year	Date Clinched	Орр.	Score	Record	2nd Place
2017	12/17/17	at PIT	27-24	13-3	BUF (9-7)
2016	12/18/16	at DEN	16-3	14-2	MIA (10-6)
2015	12/13/15	at HOU	27-6	12-4	NYJ (10-6)
2014	12/14/14	MIA	41-13	12-4	BUF (9-7)
2013	12/15/13	at BAL	41-7	12-4	NYJ (8-8)
2012	12/02/12	at MIA	23-16	12-4	MIA (7-9)
2011	12/18/11	at DEN	41-23	13-3	NYJ (8-8)
2010	12/26/10	at BUF	34-3	14-2	NYJ (11-5)
2009	12/27/09	JAX	35-7	10-6	NYJ (9-7)
2007	11/25/07	PHI	31-28	16-0	BUF (7-9)
2006	12/24/06	at JAX	24-21	12-4	NYJ (10-6)
2005	12/17/05	TB	28-0	10-6	MIA (9-7)
2004	12/12/04	CIN	35-28	14-2	NYJ (10-6)
2003	12/07/03	MIA	12-0	14-2	MIA (10-6)
2001	01/06/02@	at CAR	38-6	11-5	MIA (11-5)
1997	12/22/97@	at MIA	14-12	10-6	MIA (9-7)
1996	12/15/96	at DAL	6-12	11-5	BUF (10-6)
1986	12/22/86@	at MIA	34-27	11-5	NYJ (10-6)
1978	12/10/78	BUF	26-24	11-5	MIA (11-5)
1963	12/28/63*	at BUF	26-8	7-6-1	BUF (7-6-1)
@C F					

@Season Finale

^{*}Division-deciding AFL playoff in Buffalo, N.Y.





ALL-TIME PLAYOFF RESULTS

The Patriots have compiled a 32-19 record in their 51 playoff games and their .627 playoff winning percentage is second-best in NFL history among teams that have played at least 15 playoff games.

PATRIOTS PLAYOFF RECORD BY ROUND

Round	Record
First Round*	0-1
Wild Card Round	4-3
Divisional Round	14-6
AFC Championship	9-4
AFL Championship	0-1
Super Bowl	<u>5-4</u>
Total	32-19

^{*1982} Strike Season

ALL-TIME BEST NFL PLAYOFF RECORDS (Minimum 15 Postseason Games)

Team	Wins	Losses	Win Pct.
Baltimore Ravens	15	8	.652
New England Patriots	32	19	.627
Green Bay Packers	34	22	.607
Pittsburgh Steelers	36	24	.600
San Francisco 49ers	30	20	.600
Oakland/L.A. Raiders	25	19	.568
Carolina Panthers	9	7	.563
Dallas Cowboys	34	27	.557

MOST POSTSEASON WINS ALL-TIME

MOOT I GOTOLAGOIT TIME ALL	
Team	Wins
Pittsburgh Steelers	36
Dallas Cowboys	34
Green Bay Packers	34
New England Patriots	32
San Francisco 49ers	30
Oakland Raiders	25

PATRIOTS PLAYOFF TRENDS SINCE 1970

PATRIOTS PLAYOFF TRENDS (SINCE 1970 NFL MERGER)

All-Time (31-18)	Record
vs. AFC	26-14
vs. NFC	5-4
Home	20-4
Away	6-10
Leading at Halftime	23-4
Trailing at Halftime	5-12
Tied at Halftime	3-2
Leading After 3 Quarters	23-4
Tied After 3 Quarters	3-0
Trailing After 3 Quarters	5-14
Decided by 7 Points or Fewer	13-9
Decided by 3 Points or Fewer	7-4
When Scoring First	23-7
When Not Scoring First	8-11
Positive Turnover Ratio	21-1
Even Turnover Ratio	4-4
Negative Turnover Ratio	6-13
Winning or Even Penalty Ratio	24-3
Losing Penalty Ratio	7-15
With a 100-Yard Rusher	9-0
Without a 100-Yard Rusher	22-18
With a 100-Yard Receiver	16-7
Without a 100-Yard Receiver	15-12
When Allowing a 100-Yard Rusher	4-5
When Not Allowing a 100-Yard Rusher	27-13
When Allowing a 100-Yard Receiver	7-7
When Not Allowing a 100-Yard Receiver	24-10
With a 300-Yard Passer	9-3
Without a 300-Yard Passer	22-15
Allowing a 300-Yard Passer	8-2
Not Allowing a 300-Yard Passer	24-16

PATRIOTS CLINCH PLAYOFF SPOT FOR 19th TIME IN KRAFT'S 24 YEARS OF OWNERSHIP

New England has qualified for the playoffs 25 times in its 58-year history. The Patriots have earned 19 of those playoff berths in the 24 seasons since Robert Kraft purchased the team in 1994. New England has won 20 division crowns overall (19 AFC East crowns) and has qualified as a Wild Card team on four occasions (1998, 1994, 1985 and 1976). The Patriots also qualified for the playoffs in 1982 as part of a 16-team tournament following a players' strike.



ANNUAL ACHIEVEMENT

The Patriots won more than half of their games for the 17th straight year in 2017. They are the first team to win more than half of their games in 17 straight seasons since free agency began in 1993.

The Patriots are the first team to win more than half of their games in 17 straight seasons since the 1970 AFL-NFL merger, moving past the 49ers (16 straight from 1983-98) and the Cowboys [16 straight from 1970-85].

The Patriots have now won nine or more games in 21 of the 24 seasons Robert Kraft has owned the team.

MOST CONSECUTIVE WINNING SEASONS (SINCE 1970 NFL MERGER)

Team	Winning Seasons
New England Patriots (2001-17)	17
San Francisco 49ers (1983-98)	16
Dallas Cowboys (1970-85)	16
Oakland Raiders (1970-80)	11

MOST CONSECUTIVE WINNING SEASONS ALL-TIME

ADDING ALL-TIME
Winning Seasons
20
17
16
16
15
14
13

PATRIOTS NEAR THE TOP WITH 32 WINNING SEASONS SINCE THE NFL MERGER

The Patriots have 32 winning seasons since the 1970 merger.

MOST WINNING SEASONS SINCE THE 1970 MERGER

Pittsburgh	35
New England	32
Dallas	31
Miami	30
Denver	29
Minnesota	29
San Francisco	26

CONTINUED ADVANCEMENT TEAMS TO WIN AT LEAST ONE PLAYOFF GAME IN CONSECUTIVE SEASONS

Team	Consecutive Seasons	Years	Wins
New England Patriots	6	2011-16	11
Dallas Cowboys	6	1991-96	12
Seattle Seahawks	5	2012-16	8
New England Patriots	5	2003-07	11
Baltimore Ravens	5	2008-12	9
Philadelphia Eagles	5	2000-04	7
Green Bay Packers	5	1993-97	9
Oakland Raiders	5	1973-77	7

2017 AFC EAST CHAMPIONS

The Patriots claimed the AFC East Division title for the ninth consecutive season and for the 17th time under Robert Kraft.

DIVISION CHAMPIONSHIPS SINCE 1994

New England Patriots	7
Pittsburgh Steelers	3
Green Bay Packers	2
Indianapolis Colts	C





SIX STRAIGHT CONFERENCE CHAMPIONSHIP GAMES

The Patriots advanced to the AFC Championship for the sixth straight season in 2016, the most consecutive Conference Title appearances by an NFL team in history.

NFL TEAMS WITH AT LEAST THREE CONSECUTIVE CONFERENCE CHAMPIONSHIP GAME APPEARANCES SINCE 1970 MERGER

CHAIN ICITORII CAME ATTEANACE CITEDE 1070 MENCETT				
<u>Team</u>	Years	Results		
New England Patriots	(6) 2011-2016	(3-3) W, L, L,W, L, W		
Oakland Raiders	(5) 1973-1977	(1-4) L, L, L, W, L		
Philadelphia Eagles	(4) 2001-2004	(1-3) L, L, L, W		
Buffalo Bills	(4) 1990-1993	(4-0) W, W, W, W		
Dallas Cowboys	(4) 1970-1973	(2-2) W, W, L, L		
Dallas Cowboys	(4) 1992-1995	(3-1) W, W, L, W		
San Francisco 49ers	(3) 2011-2013	(1-2) L, W, L		
Dallas Cowboys	(3) 1980-1982	(O-3) L, L, L		
Green Bay Packers	(3) 1995-1997	(2-1) L, W, W		
Miami Dolphins	(3) 1971-1973	(3-0) W, W, W		
Pittsburgh Steelers	(3) 1974-1976	`(2-1) W, W, L		
San Francisco 49ers	(3) 1992-1994	` (1-2́) L, L, W		
San Francisco 49ers	(3) 1988-1990	(2-1) W, W, L		
St. Louis Rams	(3) 1974-1976	` (Ó-3) L, L, L		

ANOTHER NO. 1 SEED

The Patriots have earned seven No. 1 seeds (2003, 07, 10-11, 14 & 16-17) in the postseason since 1990, the most in the NFL under that system. The NFL began playoff seeding in 1975 and the current playoff format was instituted in 1990.

MOST NO. 1 SEEDS (SINCE 1990) New England 7		MOST NO. 1 SEE OVERALL (SINCE 1975)	
0			,
Denver	5	San Francisco	8
Dallas	4	Denver	8
Philadelphia	4	New England	7
Pittsburgh	4	Pittsburgh	6
San Francisco	4	Dallas	6
		Oakland	5

<u>PATRIOTS EARN AN</u>OTHER BYE

The Patriots secured a first round playoff bye in 2017 for the 12th time since 2001—a feat unmatched by any team in the NFL in the last 17 years.

MOST SEASONS EARNING A BYE SINCE 2001

New England	2
Denver	j
Pittsburgh	j
Atlanta	
Chicago	ļ
Philadelphia	ļ
Carolina	
Green Bay	3
Indianapolis	
Seattle	

NFL MARK FOR MOST FIRST-ROUND BYES

The Patriots earned a first-round bye in the 2017 NFL playoffs and lead the NFL with 13 first-round byes since the current NFL playoff format was instituted in 1990. The Patriots earned a first-round bye for the eighth consecutive season, becoming the first team in NFL history to do so. Dallas and San Francisco earned four straight byes from 1992 through 1995 and Denver had four straight from 2012 through 2015.

MOST SEASONS EARNING A BYE SINCE 12-TEAM PLAYOFF FORMAT IN 1990

New England	13
Denver	8
Pittsburgh	8
San Francisco	
MOST FIRST ROUND BYES SINCE 2001	
New England Denver	12
Denver	5
Pittsburgh	5
Atlanta	4
Chicago	4
Philadelphia	4
Carolina	3
Green Bay	3
Indianapolis	3
Seattle	

TITLE TOWN

The Patriots extended their mark to nine straight division titles in 2017.

MOST CONSECUTIVE DIVISION TITLES

Team	Division	Titles	Years
New England Patriots	AFC East	9	2009-17
Los Angeles Rams	NFC West	7	1973-79
Pittsburgh Steelers	AFC Central	6	1974-79
Minnesota Vikings	NFC Central	6	1973-78
Dallas Cowboys	NFL Capitol/NFC East	6	1966-71
Cleveland Browns	American/Eastern Conf.	6	1950-55
New England Patriots	AFC East	5	2003-07
Denver Broncos	AFC West	5	2011-15
Indianapolis Colts	AFC South	5	2003-07
Dallas Cowboys	NFC East	5	1992-96
San Francisco 49ers	NFC West	5	1986-90
Chicago Bears	NFC Central	5	1984-88
Oakland Raiders	AFC West	5	1972-76

The Patriots have won the AFC East for nine straight seasons, besting the five straight the team won from 2003-07 for the longest streak in AFC East division history. The Patriots have won 15 of the last 17 division crowns. The Patriots have won 17 division titles in the 24 seasons since Robert Kraft bought the team in 1994.

MOST CONSECUTIVE AFC EAST TITLES

Team	Streak	Years
New England Patriots	9	2009-17
New England Patriots	5	2003-07
Buffalo Bills	4	1988-91
Miami Dolphins	4	1981, 1983-85*
Miami Dolphins	4	1971-74
Baltimore Colts	3	1975-77
Buffalo Bills	3	1964-66@

*Due to 1982 strike, the NFL played just a nine-game season and the standings were not divided into divisions that season.

@AFL

ALL-TIME SUPER BOWL BERTHS

New England advanced to its ninth Super Bowl in franchise history in 2016, the most in NFL history.

TEAM	5	31	JI	P	E	3	В	0	۷	VI	S
New England Patriots .	 										.9
Dallas Cowboys											8
Denver Broncos											8
Pittsburgh Steelers											8
San Francisco 49ers											6
GB, NYG, OAK, WAS, MIA											5

WINNING TANDEM

Bill Belichick and Tom Brady are the winningest coach and quarterback tandem in the postseason and continued to build on their success in 2016.

Quarterback/Head Coach	Postseason wins
Bill Belichick/Tom Brady	25
Chuck Noll/Terry Bradshaw	14
Tom Landry/Roger Staubach	11



BELICHICK'S SEVEN CONFERENCE TITLES ARE THE MOST OF ANY HEAD COACH IN SUPER BOWL ERA

The 2016 AFC Championship was Bill Belichick's seventh conference championship, the most in NFL history during the Super Bowl era (since 1966).

MOST CONFERENCE CHAMPIONSHIPS BY A HEAD COACH IN SUPER BOWL ERA

HEAD COACH	TEAM	#	SEASONS	SUPER BOWL APPEARANCES			
Bill Belichick	New England	7	2001, 2003, 2004, 2007,	XXXVI, XXXVIII, XXXIX, XLII,			
			2011, 2014, 2016	XLVI, XLIX, LI			
Don Shula	Balt. Colts/Miami	6	1968, 1971, 1972, 1973, 1982, 1984	III, VI, VII, VIII, XVII, XIX			
Tom Landry	Dallas	5	1970, 1971, 1975, 1977, 1978	V, VI, X, XII, XIII			
Joe Gibbs [*]	Washington	4	1982, 1983, 1987, 1991	XVII, XVIII, XXII, XXVI			
Bud Grant	Minnesota	4	1969, 1973, 1974, 1976	IV, VII, IX, XI			
Marv Levy	Buffalo	4	1990, 1991, 1992, 1993	XXV, XXVI, XXVII, XXVIII			
Chuck Noll	Pittsburgh	4	1974, 1975, 1978, 1979	IX, X, XIII, XIV			
Dan Reeves	Denver/Atlanta	4	1986, 1987, 1989, 1998	XXI, XXII, XXIV, XXIII			

SUPER SUCCESS

Bill Belichick has won five Super Bowls, the most Super Bowl wins by a head coach in NFL history.

	MOST SUPE	R BOWL VI	CTORIES
HEAD COACH	TEAM	TITLES	SEASONS
Bill Belichick	New England	5	2001, 2003, 2004, 2014,
			2016
Chuck Noll	Pittsburgh	4	1974, 1975, 1978, 1979
Joe Gibbs	Washington	3	1982, 1987, 1991
Bill Walsh	San Francisco	3	1981, 1984, 1988

ELITE COMPANY

Bill Belichick is one of four NFL head coaches to win five or more championships since the league began postseason play in 1933, but the only one to win five Super Bowls. Belichick joined an exclusive club in which each of the four other members has been enshrined in the Pro Football Hall of Fame.

HEAD COACHS WITH FOUR OR MORE NFL TITLES (Listed alphabetically)

HEAD COACH	CHAMPIONSHIP TEAM(S)
Bill Belichick	5- Patriots (SB XXXVI, XXXVIII, XXXIX, XLIX, LI)
George Halas	6- Chicago Bears (1921, 33, 40, 41, 46, 63)
Curly Lambeau	6 - Green Bay Packers (1929, 30, 31, 36, 39, 44)
Vince Lombardi	5- Green Bay Packers (1961, 62, 65, SB I, II)

MOST POSTSEASON WINS

With the victory over Indianapolis in the AFC Championship Game [01/18/15], Bill Belichick collected his 21st career playoff win, the most postseason wins by a head coach.

MOST PLAYOFF WINS BY AN NFL HEAD COACH

COACH	TEAM	WINS
Bill Belichick	Cleveland Browns/New England Patriots	26
Tom Landry	Dallas Cowboys	20
Don Shula ´	Baltimore Colts/Miami Dolphins	19
Joe Gibbs	Washington Redskins	17
Chuck Noll	Pittsburgh Steelers	16

BEST POSTSEASON RECORDS IN NFL HISTORY

		_	
(Minimum	40	C	ı.
HVIIIIIIIIIIIII	IU.	Games	

HEAD COACH	TEAM	W	L	PCT
Vince Lombardi	Green Bay/Washington	9	1	.900
Tom Flores	Oakland	8	3	.727
Bill Belichick	Cleveland/New England	26	10	.722
Bill Walsh	San Francisco	10	4	.714
Joe Gibbs	Washington	17	7	.708
Jimmy Johnson	Dallas/Miami	9	4	.692

RECORD 10 SB APPEARANCES

Belichick secured his 10th Super Bowl during his coaching career in 2016 with the Patriots berth in Super Bowl LI, the most among any head coach or assistant coach in NFL history.

MOST SUPER BOWL APPEARANCES AS A HEAD COACH OR ASSISTANT

Head Coach	Super Bowls	
Bill Belichick	10 (seven as a head coach)	
Dan Reeves	7 (four as a head coach)	
Don Shula	6 (six as a head coach)	
Tom Landry	5 (five as a head coach)	
Chuck Knoll	5 (four as a head coach)	
Mary Levy	5 (four as a head coach)	

POSTSEASON APPEARANCES

Belichick tied Tom Landry and Don Shula by coaching in his 36th postseason game in Super Bowl LI and will pass Landry when he coaches in the 2017 Divisional Playoff on Jan 13.

MOST POSTSEASON GAMES AS A HEAD COACH

Head Coach GA	MES
Bill Belichick (Cleveland/New England)	36
Tom Landry (Dallas)	36
Don Shula (Baltimore/Miami)	36
Chuck Noll (Pittsburgh)	24
Mike Holmgren (Green Bay/Seattle)	24
Joe Gibbs (Washington)	24

POSTSEASON APPEARANCES

Bill Belichick has led his teams to 16 postseason berths, which is third all-time among NFL head coaches.

NFL HEAD COACHES WITH THE MOST POSTSEASON SEASONS

Don Shula - 19 Tom Landry 18

Bill Belichick - 16

BELICHICK 1ST ALL-TIME IN CONFERENCE CHAMPIONSHIP APPEARANCES

Bill Belichick reached his 11th conference championship as a head coach in 2016 to move out of a tie with Tom Landry for the most by a head coach since the 1970 merger.

HEAD COACH	CONFERENCE CHAMPIONSHIPS
Bill Belichick	11
Tom Landry	10
Don Shula	7
Chuck Noll	7
John Madden	6
Bill Cowher	6





BRADY TOPS POSTSEASON STATS LISTS

Tom Brady threw three touchdown passes in the 2014 AFC Divisional Playoff game vs. Baltimore (1/10/15) to move past Joe Montana (45) for the most touchdown passes in the postseason. Brady now has 63 postseason touchdowns. Brady is also the all-time leading passer in the postseason.

NFL ALL-TIME LEADERS: POSTSEASON TOUCHDOWN PASSES

INI E ALL IIIVIE L	EABEITO: 1 COTOEACCIT 1CCCITE	STATE I MODEO
PLAYER	TEAM	TDS
Tom Brady	New England	63
Joe Montana	San Francisco/Kansas City	45
Brett Favre	Green Bay/Minnesota	44
Peyton Manning	Indianapolis/Denver	40
Aaron Rodgers	Green Bay	36
Dan Marino	Miami	32
Kurt Warner	St. Louis/Arizona	31

NFL ALL-TIME LEADERS: POSTSEASON TD PASSES, SINGLE GAME

PLAYER	TEAM	GAME	TDS
Tom Brady	NE	AFC-D: NE vs. DEN (1/14/12)	6
Daryle Lamonica	OAK	AFC-D: OAK vs. HOU (12/21/69)	6
Steve Young	SF	SB: SF vs. SD (1/30/95)	6

NFL ALL-TIME LEADERS: POSTSEASON PASSING YARDS

THE PARE THE EEP REPORT OF THE PARE TO THE PARE		
PLAYER	TEAM	YDS
Tom Brady	New England	9,094
Peyton Manning	Indianapolis/Denver	7,339
Brett Favre	Green Bay/Minnesota	5,855
Joe Montana	San Fran./Kansas City	5,772
John Elway	Denver	4,964
Ben Roethlisberger	Pittsburgh	4,787

NFL ALL-TIME LEADERS: POSTSEASON COMPLETIONS

PLAYER	TEAM	COMPLETIONS
Tom Brady	New England	831
Peyton Manning Brett Favre Joe Montana	Indianapolis/Denver Green Bay/Minnesota San Fran./Kansas City	649 481 460

NFL ALL-TIME LEADERS: POSTSEASON COMP. PCT., SINGLE GAME

PLAYER	TEAM	GAME	COMP PCT.
Tom Brady	NE	AFC-D: NE vs. JAX (1/12/08)	92.9 (26-28)
Phil Simms	NYG	SB: NYG vs. DEN, (1/26/87)	88.0 (22-25)
Kurt Warner	ARI	NFC-WC: ARI vs. (2/1/09)	87.9 (29-33)

MOST 300-YARD PASSING GAMES, POSTSEASON HISTORY

PLAYER	TEAM	300-YARD GAMES
Tom Brady	New England	12
Peyton Manning	Indianapolis/Denver	9
Drew Brees	San Diego/New Orleans	7
Aaron Rodgers	Green Bay	6
Joe Montana	SF/Kansas Ćity	6
Kurt Warner	STL/Arizona *	6
Dan Fouts	San Diego	5

NFL ALL-TIME LEADERS: POSTSEASON TO PASSES, CONSECUTIVE GAMES

PLAYER	TEAM	GAMES
Brett Favre	GB/MIN	20 (1995-2009)
Tom Brady	NE	18 (2001-2011)
Dan Marino	MIA	13 (1983-1995)

BRADY IN POSTSEASON

With the win in Super Bowl LI and another MVP award, Brady now has the most Super Bowl wins by a quarterback and the most Super Bowl MVP Awards.

QBs WITH 3 OR MORE SUPER BOWL VICTORIES

PLAYER	TEAM	WINS
Tom Brady	NE	5
Terry Bradshaw	PIT	4
Joe Montana	SF	4
Trov Aikman	ΠAI	3

PLAYERS WITH MULTIPLE SUPER BOWL MVP AWARDS

TEAM	MVPS
NE	4
SF	3
PIT	2
GB	2
NYG	2
	NE SF PIT GB

BRADY HAS MOST PLAYOFF WINS

Tom Brady is the winningest quarterback in NFL playoff history among signal callers who have made at least 10 starts.

MOST PLAYOFF WINS BY STARTING OR IN NEL HISTORY

MOST FEATOR WINS BY STARTING &BIN NI ETHSTORY			
PLAYER	TEAM	PLAYOFF WINS	
Tom Brady	New England	25	
Joe Montana	San Francisco/Kansas City	16	
Terry Bradshaw	Pittsburgh	14	
John Elway	Denver	14	
Peyton Manning	Indianapolis/Denver	14	
Brett Favre	Green Bay	13	
Ben Roethlisberger	Pittsburgh	12	
Troy Aikman	Dallas	11	
Roger Staubach	Dallas	11	

HIGHEST PLAYOFF WIN PCT. BY STARTING QB IN NFL HISTORY (Minimum 10 Starts)

TEAM	W	L	PCT
Green Bay	9	1	.900
Oakland/Ĺ.A. Raiders	8	2	.800
Pittsburgh	14	5	.737
New England	25	9	.735
Dallas	11	4	.733
San Francisco/Kansas Cit	y 16	7	.696
St. Louis/Arizona	´9	4	.692
Seattle	8	4	.667
Denver	14	7	.667
Baltimore	10	5	.667
NY Giants	8	4	.667
	Green Bay Oakland/L.A. Raiders Pittsburgh New England Dallas San Francisco/Kansas Cit St. Louis/Arizona Seattle Denver Baltimore	Green Bay 9 Oakland/L.A. Raiders 8 Pittsburgh 14 New England 25 Dallas 11 San Francisco/Kansas City 16 St. Louis/Arizona 9 Seattle 8 Denver 14 Baltimore 19	Green Bay 9 1 Oakland/L.A. Raiders 8 2 Pittsburgh 14 5 New England 25 9 Dallas 11 4 San Francisco/Kansas City 16 7 St. Louis/Arizona 9 4 Seattle 8 4 Denver 14 7 Baltimore 10 5

MOST PLAYOFF STARTS BY A QUARTERBACK

PLAYER	TEAM	STARTS
Tom Brady	New England	34
Peyton Manning	Indianapolis/Denver	27
Brett Favre	Green Bay/Minnesota	24
Joe Montana	San Francisco/Kansas City	23
John Elway	Denver	21

BRADY IN THE SUPER BOWL

Brady is the all-time leader in Super Bowl passing yards (2,071), completions (207), pass attempts (309) and touchdowns (15). Brady's start in Super Bowl LI was his NFL record seventh Super Bowl start, the most among all NFL players.

SUPER BOWL PASSING YARDS

PLAYER	ATT	COMP	YARDS
Tom Brady	309	207	2,071
Kurt Warner	132	83	1,156
Joe Montana	122	83	1,142
John Elway	152	76	1,128
Peyton Manning	155	103	1,001
Terry Bradshaw	84	49	932

SUPER BOWL PASSING TOUCHDOWNS

PLAYER	APPEARANCES	TDS
Tom Brady	7	15
Joe Montana	4	11
Terry Bradshaw	4	9
Roger Staubach	4	8
Kurt Warner	3	6
Steve Young	2	6

SUPER BOWL STARTS BY A QUARTERBACK

STARTING QB	TEAM	#	APPEARANCES
Tom Brady	NE	7	XXXVI, XXXVIII, XXXIX, XLII,
			XLVI, XLIX, LI
John Elway	DEN	5	XXI, XXII, XXIV, XXXII, XXXIII
Terry Bradshaw	PIT	4	IX, X, XIII, XIV
Jim Kelly	BUF	4	XXV, XXVI, XXVII, XXVIII
Peyton Manning	IND/DEN	4	XLI, XLIV, XLVIII, 50
Joe Montana	SF [′]	4	XVI, XIX, XXIII, XXIV
Roger Staubach	DAL	4	VI, X, XII, XIII





BRADY'S SEVEN CONFERENCE TITLES ARE THE MOST OF ANY STARTING QB IN SUPER BOWL ERA

The 2016 AFC Championship was Tom Brady's seventh conference title, the most conference titles in NFL history during the Super Bowl Era (since 1966).

MOST CONFERENCE CHAMPIONSHIPS AS A STARTING QUARTERBACK IN SUPER BOWL ERA

MOST CONFERENCE CHAMPIONSHIPS AS A STARTING GOARTERBACK IN SUPER BOWL ERA				
STARTING QB	TEAM	#	SEASONS	SUPER BOWL APPEARANCES
Tom Brady	New England	7	2001, 2003, 2004, 2007,	XXXVI, XXXVIII, XXXIX, XLII,
	-		2011, 2014, 2016	XLVI, XLIX, LI
John Elway	Denver	5	1986, 1987, 1989, 1997, 1998	XXI, XXII, XXIV, XXXII, XXXIII
Terry Bradshaw	Pittsburgh	4	1974, 1975, 1978, 1979	IX, X, XIII, XIV
Jim Kelly	Buffalo	4	1990, 1991, 1992, 1993	XXV, XXVI, XXVII, XXVIII
Joe Montana	San Francisco	4	1981, 1984, 1988, 1989	XVI, XIX, XXIII, XXIV
Roger Staubach	Dallas	4	1971, 1975, 1977, 1978	VI, X, XII, XIII
Peyton Manning	Indianapolis/Denver	4	2006, 2009, 2013, 2015	XLI, XLIV, XLVIII, 50
Troy Aikman	Dallas [']	3	1992, 1993, 1995	XXXVII, XXXVIII, XXX
Bob Griese	Miami	3	1971, 1972, 1973	VI, VII, VIII
Ben Roethlisberger	Pittsburgh	3	2005, 2008, 2010	XL, XLIII, XLV
Fran Tarkenton	Minnesota	3	1973, 1974, 1976	VII, IX, XI
Kurt Warner	St. Louis/Arizona	3	1999, 2001, 2008	XXXIV, XXXVI, XLIII

SUPER COMBINATION

New England head coach Bill Belichick and quarterback Tom Brady won their seventh conference championship together in 2016, Three other coach/quarterback duos have qualified for four Super Bowls - Dallas' Tom Landry and Roger Staubach; Buffalo's Marv Levy and Jim Kelly; and Pittsburgh's Chuck Noll and Terry Bradshaw.

MOST CONFERENCE CHAMPIONSHIPS BY A HEAD COACH-QUARTERBACK TANDEM

QUARTERBACK	HEAD COACH	TEAM	CONFERENCE TITLES	SUPER BOWL WINS
Tom Brady	Bill Belichick	New England	7	5
Terry Bradshaw	Chuck Noll	Pittsburgh	4	4
Roger Staubach	Tom Landry	Dallas	4	2
Jim Kelly	Marv Levy [*]	Buffalo	4	0

DIVISION

TITLES

15

Tom Brady added to his NFL record with his 15th division championship in 2017. Peyton Manning has the second-most with 12 division titles.

Quarterback	Career Division Titles
Tom Brady	15
Peyton Manning	12
Joe Montana	9
Brett Favre	8
Terry Bradshaw	7
John Elway	7

NFL RECORD FOR MOST CONSECUTIVE DIVISION TITLES

Tom Brady extended an NFL record by leading the Patriots to their ninth straight division title in 2017.

Player	Team	Cons. Division Titles
Tom Brady	Patriots	9 (2009-17)
Terry Bradshaw	Steelers	6 (1974-79)
Fran Tarkenton	Vikings	6 (1973-78)

MOST CONSECUTIVE COMPLETIONS IN S.B. HISTORY

In Super Bowl XLVI, Brady completed a record 16 straight passes to set a new Super Bowl record. The previous record was held by Joe Montana, who had 13 straight completions in Super Bowl XXIV.

NFL RECORD 11TH CONFERENCE CHAMPIONSHIP

Tom Brady appeared in his NFL-record 11th conference championship game in 2016, moving past Gene Upshaw and George Blanda, who played in 10 conference championship games.

BRADY POSTSEASON GAMES

Tom Brady leads the NFL with 34 postseason games.

<u>Player</u>	Teams	Postseason Games
Tom Brady	Patriots	34
Adam Vinatieri	NE/IND	30
Jerry Rice	SF/OAK/SEA	29
D.D. Lewis	Dallas	27
Peyton Manning	IND/DEN	27

GOOD THINGS COME IN THREES

Tom Brady threw three TD passes in the 2016 AFC Championship Game to tie Joe Montana for the most games with three or more touchdowns in the postseason. New England is 9-0 in those games.

Most 3 TD Pass Playoff Games - Since Merger

Tom Brady	9
Joe Montana	9
Aaron Rodgers	7
Peyton Manning	6
Brett Favre	6





BRADY IN THE DIVISIONAL ROUND

Brady has played in 13 Divisional Playoff games since 2002 and compiled a record of 11-2. In those games he has completed 316 of 509 pass attempts for 3,700 passing yards and 26 passing touchdowns.

DATE	OPP.	ATT	CMP	YDS	TD	FINAL
1/19/2002	Oak	52	32	312	0	16-13 ot
1/10/2004	Ten	41	21	201	1	17-14
1/16/2005	Ind	27	18	144	1	20-3
1/14/2006 at	Den	36	20	341	1	13-27
1/14/2007 at	SD	51	27	280	2	24-21
1/12/2008	Jac	28	26	262	3	31-20
1/16/2011	NYJ	45	29	299	2	21-28
1/14/2012	Den	34	26	363	6	45-7
1/13/2013	Hou	40	25	344	3	41-28
1/11/2014	Ind	25	13	198	0	43-22
1/10/2015	Bal	50	33	367	3	35-31
1/16/2016	KC	42	28	302	2	27-20
1/14/2017	Hou	38	18	287	2	34-16







GOSTKOWSKI PILING ON

Stephen Gostkowski is the Patriots' all-time leading scorer in the postseason and is third for the most postseason points all-time.

Most Kicking Points in the Pos	<u>tseason</u>
1. Adam Vinatieri	234
2. David Akers	175
3. Stephen Gostkowski	160
4. Gary Anderson	153
5. Mason Crosby	137
6. George Blanda	115
7. Matt Stover	106
8 Matt Bahr	103

MOST FIELD GOALS IN THE POSTSEASON

Adam Vinatieri - 56 David Akers - 39 Gary Anderson - 32 Stephen Gostkowski - 31 Mason Crosby - 26

Most Points in the Postseason

1. Adam Vinatieri	234
2. David Akers	175
3. Stephen Gostkowski	160
4. Gary Anderson	153
5. Mason Crosby	137
6. Jerry Rice	132
7t. Emmitt Smith	126
7t. Thurman Thomas	126
9. George Blanda	115
10. Matt Stover	106

TIGHT END TDS

TE Rob Gronkowski raised his career playoff total to nine touchdowns, adding to his Patriots' playoff record for most touchdowns and adding to his NFL playoff record for most touchdowns by a tight end. Against Denver (1/24/16), Gronkowski scored on a 4-yard touchdown pass in the fourth quarter for his ninth postseason touchdown.

MOST POSTSEASON TOUCHDOWNS BY

A TIGHT END

PLAYER	TDS
Rob Gronkowski	9
Dave Casper	7
Vernon Davis	7
Keith Jackson	6
Jay Novacek	6

MOST POSTSEASON TOUCHDOWNS IN PATRIOTS HISTORY

PLAYER	TDS
Rob Gronkowski	9
LeGarrette Blount	8
David Givens	7
Tom Brady	6
Deion Branch	5
Julian Edelman	5
Curtis Martin	5

RACKING UP THE YARDS

Rob Gronkowski is one of four tight ends in NFL history to tally three career 100-yard receiving games in the postseason and sits second on the Patriots postseason list behind Deion Branch.

MOST POSTSEASON 100-YARD RECEIVING GAMES BY A TIGHT END

<u>Player 1</u>	<u>uu-Yara Games</u>
Vernon Davis	4
Keith Jackson	4
Rob Gronkowski	3
Dallas Clark	3
Detriete Dieven 4	OO Vand Camer

B BI	4007 10
Patriots Player	100-Yard Games
Deion Branch	4
Julian Edelman	4
Rob Gronkowski	3
Wes Welker	3

POSTSEASON RECORDS

Rob Gronkowski caught 15 passes for 227 yards and three touchdowns in the 2015 playoffs to move up on all-time postseason touchdowns, receiving yards and receptions lists.

MOST POSTSEASON TOUCHDOWNS IN NFL HISTORY

Player	TDS
Jerry Rice	22
John Stallworth	12
Fred Biletnikoff	10
Larry Fitzgerald	10
Antonio Freeman	10
Randy Moss	10
Hines Ward	10
Rob Gronkowski	9
Andre Reed	9
Steve Smith, Jr.	9
Lynn Swann	9
Reggie Wayne	9

MOST RECEIVING YARDS BY A TIGHT END IN NFL POSTSEASON HISTORY

Player	Yards
Dallas Clark	847
Keith Jackson	834
Shannon Sharpe	814
Rob Gronkowski	754
Brent Jones	740
Jay Novacek	645
Vernon Davis	600

MOST RECEPTIONS BY A TIGHT END IN NFL POSTSEASON HISTORY

Player	Receptions
Dallas Clark	64
Jay Novacek	62
Shannon Sharpe	62
Brent Jones	60
Rob Gronkowski	52
Keith Jackson	51

DEFENSIVE LEADERS

Devin McCourty, Dont'a Hightower and Patrick Chung are moving up on the Patriots postseason tackle list. .

Patriots All-Time Leading Postseason Tacklers

1. Tedy Bruschi	128
2. Mike Vrabel	88
3. Willie McGinest	85
4. Vince Wilfork	81
5. Rodney Harrison	77
6. Devin McCourty	72
7. Rob Ninkovich	64
8. Dont'a Hightower	63
9. Ted Johnson	62
10. Jerod Mayo	58
11t. Patrick Chung	57
11t. Lawyer Milloy	57

SPECIAL TEAMS LEADER

Matthew Slater has the chance to become the Patriots all-time leader in postseason special teams tackles

Patriots All-Time Leading Postseason Special Teams Tacklers

1. Larry Izzo	17
2. Matthew Slater	15
3t. Eric Alexander	13
3t. Matt Chatham	13
5. Je'Rod Cherry	12



PATRIOTS PLAYOFF PARTICIPATION

	/HO HAVE PLA	YED IN PLAYOFFS	
PLAYER	POS	EXP	GP/GS
Allen, Dwayne	TE	6	4/3
Allen, Ryan	Р	5	10/0
Amendola, Danny	WR	9	10/4
Andrews, David	С	3	5/3
Bademosi, Johnson	CB	6	1/0
Bolden, Brandon	RB	6	12/2
Brady, Tom	QB	18	34/34
Branch, Alan	DL	11	12/8
Brown, Malcom	DL	3	5/5
Burkhead, Rex	RB	5	2/1
Butler, Malcolm	CB	4	8/5
Cardona, Joe	LS	3	5/0
Chung, Patrick	S	9	16/13
Develin, James	FB	5	8/2
Fleming, Cameron	OL	4	6/0
Flowers, Marquis	LB	4	1/0
Flowers, Trey	DL	3	3/3
Gostkowski, Stephen	K	12	22/0
Grissom, Geneo	DL	3	3/0
Gronkowski, Rob	TE	8	10/10
Guy, Lawrence	DL	7	5/1
Harmon, Duron	DB	5	10/5
Harris, David	LB	11	6/6
Harrison, James	LB	15	19/12
Hogan, Chris	WR	5	3/3
Hoyer, Brian	QB	9	1/1
Jean Francois, Ricky	DL	9 2 3 6	11/2
Jones, Jonathan	DB	2	3/0
Karras, Ted	G	2	3/0
King, Brandon	DB	3	5/0
Lewis, Dion	RB	6	3/2
Mason, Shaq	OL	3	5/5
McCourty, Devin	DB	8	16/16
Richards, Jordan	DB	3	2/0
Roberts, Elandon	LB	2	3/2
			•

PATRIOTS	PLAYOFF	PARTICIE	ATION
Rowe, Eric	DB	3	3/0
Slater, Matthew	WR	10	17/1
Solder, Nate	T	7	13/13
Thuney, Joe	OL	2	3/3
Van Noy, Kyle	LB	4	4/0
White, James	RB	4	5/1

PATRIOTS ON IR OR PUP WITH PLAYOFF EXPERIENCE (8)

PLAYER	POS	EXP	GP/GS
Bennett, Martellus	TE	10	5/4
Cannon, Marcus	OL	7	15/7
Ebner, Nate	DB	6	12/0
Edelman, Julian	WR	9	15/11
Hightower, Dont'a	LB	6	12/12
McClellin, Shea	LB	6	3/1
Mitchell, Malcolm	WR	2	2/2
Valentine, Vincent	DT	2	3/0

PATRIOTS WHO HAVE NOT PLAYED IN PLAYOFFS (12)

			– (. – ,
PLAYER	POS	EXP	GP/GS
Britt, Kenny	WR	9	0/0
Butler, Adam	DL	R	0/0
Cooks, Brandin	WR	4	0/0
Croston, Cole	OL	R	0/0
Dorsett, Phillip	WR	3	0/0
Gillislee, Mike	RB	5	0/0
Gilmore, Stephon	CB	6	0/0
Grigsby, Nicholas	LB	2	0/0
Hollistér, Jacob	TE	R	0/0
Lee, Eric	DL	1	0/0
Waddle, LaAdrian	OL	5	0/0
Wise, Jr., Deatrich	DL	R	0/0
			,

PATRIOTS PLAYOFF EXPERIENCE

The Patriots have 41 players with postseason experience, the most among all 2017 playoff teams. And the combined 317 postseason games played are also the most. Pittsburgh is second with 40 players with postseason experience, accounting for 207 games.

The Patriots have 14 players with at least 10 postseason games played. That is more such players than the 11 other playoff teams combined [13].





PATRIOTS IN THE PLAYOFFS

The New England Patriots have won five Super Bowls, joining Pittsburgh (6), Dallas (5) and San Francisco (5) as the only teams with at least five Super

The Patriots set six team records in Super Bowl LI: Most first downs (37), Most first downs passing (26), most offensive plays (93), most pass attempts (63), most pass completions (43) and most passing yards (442).

The Patriots have earned a Super Bowl berth nine times in their 57-year history, the most Super Bowl berths in NFL history.

13

The Patriots earned a first-round bye in the 2017 NFL playoffs, and they lead the NFL with 13 first-round byes since the current playoff format was instituted in 1990.

The Patriots reached their 13th Conference Championship game in 2016, fourth, behind Pittsburgh (16), San Francisco (15) and Dallas (14).

The Patriots overcame two 14-point deficits in the 35-31 win over Baltimore [01/10/15] in the Divisional game to become the first team ever to erase a pair of 14-point deficits in a single playoff game.

New England has made the playoffs 25 times in its 58-year history, with 19 of those berths coming in the 24 seasons since Robert Kraft purchased the team in 1994.

The Patriots 25-point comeback in Super Bowl LI is the largest ever in a Super Bowl and the third largest comeback in NFL postseason history.

38

New England's 45-7 victory over Indianapolis in the 2014 AFC title game is the third largest margin of victory in a Conference Championship Game since the merger.

WR Chris Hogan set a franchise postseason record with 180 receiving yards in the AFC Championship Game vs. Pittsburgh on Jan. 22, 2017.

.627

New England's playoff winning percentage of .627 is the second best in NFL history among teams that have played at least 15 playoff games, behind Baltimore .652.

BRADY IN THE PLAYOFFS

Brady was named MVP of the Super Bowl for the fourth time in his career in Super Bowl LI, the most Super Bowl MVP awards of any player.

Brady won his fifth Super Bowl in 2016 to become the only NFL quarterback with five Super Bowl wins.

Brady won his seventh conference title in 2016, the most conference titles by a quarterback. Brady's start in Super Bowl LI moved him out of a tie with DL Mike Lodish for the most Super Bowls played with seven. Lodish played in six (four with Buffalo and two with Denver).

Brady played in his 11th Conference Title game in 2016 to move past the 10 appearances by Gene Upshaw and George Blanda.

The number of 300-yard games that Tom Brady has accumulated in the postseason, the most in NFL history.

Brady set a Super Bowl record with 16 straight pass completions in Super Bowl XLVI vs. the New York Giants.

The number of playoff wins for Tom Brady, the most of any quarterback in NFL history.

The number of playoff starts for Tom Brady, the most of any quarterback in NFL history and any NFL player overall. 63

Brady is first in NFL history with 63 postseason touchdown passes. <u>466</u>

Brady set a Super Bowl record with 466 passing yards in Super Bowl LI, becoming the second player to throw for 400 yards in a Super Bowl (Kurt Warner - 4141.

TEPHEN GOSTKOWSKI IN THE PL

<u>31</u>

Gostkowski has 31 career postseason field goals, the fourth-most in the postseason, behind Adam Vinatieri (56), David Akers (39) and Gary Anderson (32).

160

The number of postseason points for Stephen Gostkowski, third all-time in postseason

BILL BELICHICK IN THE PLAYOFFS

Belichick won his fifth Super Bowl in 2016, the most Super Bowls among all NFL head coaches.

Belichick has seven Super Bowl berths as a head coach, to move past Don Shula (6) for the most all time.

Belichick participated in his 10th Super Bowl overall, including seven as a head coach and three as an assistant coach

Belichick passed Tom Landry (20) for the most postseason wins by a head coach in NFL history with three wins in the 2014 postseason.

ROB GRONKOWSKI IN THE PLAYOFFS

The number of touchdown receptions by Gronkowski, the most touchdown receptions by a tight end in NFL postseason history.

<u>52</u>

Gronkowski has 52 postseason receptions, good for fifth-most all-time, and needs 13 catches in the 2017 posteason to surpass Dallas Clark (64) for the most postseason receptions by a tight end in NFL history.

75.4

Amongst tight ends who have played in at least five postseason contests, Gronkowski has the highest receiving yards-per-game of any tight end in postseason history with an average of 75.4

The number of postseason receiving yards by Gronkowski, the fourth-most in postseason history by a tight end. He needs 94 receiving yards to surpass Dallas Clark [847] for the most receiving yards by a tight end in postseason history.





SERIES HISTORY





The New England Patriots and Tennessee Titans (formerly the Houston Oilers) will play for the 42nd time since the two charter members of the American Football League began play in 1960. The Patriots and Oilers played twice each year from 1960-1969 in the AFL, and have played 21 times since the AFL-NFL merger in 1970. In those 21 post-merger games, the Patriots have a 14-7 record, including a 1-1 mark in playoff games.

The Patriots and the Tennessee franchise met two times in the postseason. In 1978, The Houston Oilers beat New England 31-14 in an AFC Divisional matchup at Foxborough. The Patriots beat the Titans, 17-14, in a 2003 postseason game to advance to the AFC Championship game.

New England leads the overall series, 24-16-1 and owns an 12-3 record against the Titans franchise since 1981.

The last time Tennessee traveled to New England came during the 2015 season when the Patriots beat Tennessee, 33-16, in a game played in the at Gillette Stadium on Dec.. 20, 2015.

REGULAR SEASON - PATRIOTS 23, TITANS/OILERS 15, 1 TIE

Date	Result	Score	H/A	<u>Stadium</u>
11/25/60	L	10-24	H	Boston University Field
12/18/60	L	21-37	Α	Jeppesen Stadium
10/13/61	Т	31-31	Н	Boston University Field
11/12/61	L	15-27	Α	Jeppesen Stadium
09/16/62	W	34-21	Н	Boston University Field
11/18/62	L	17-21	Α	Jeppesen Stadium
11/01/63	W	45-3	Н	Fenway Park
12/08/63	W	46-28	Α	Jeppesen Stadium
11/06/64	W	25-24	Н	Fenway Park
11/29/64	W	34-17	Α	Jeppesen Stadium
09/19/65	L	10-31	Α	Rice Stadium
12/18/65	W	42-14	Н	Fenway Park
11/13/66	W	27-21	Н	Fenway Park
12/11/66	W	38-14	Α	Rice Stadium
11/05/67	W	18-7	Н	Fenway Park
11/26/67	L	6-27	Α	Rice Stadium
10/13/68	L	0-16	Н	Fenway Park
12/15/68	L	17-45	Α	The Astrodome
11/02/69	W	24-0	Н	B.C. Alumni Stadium
12/14/69	L	23-27	Α	The Astrodome
11/07/71	W	28-20	Н	Schaefer Stadium
11/25/73	W	32-0	Α	The Astrodome
09/21/75	L	0-7	Н	Schaefer Stadium
11/12/78	L	23-26	Н	Schaefer Stadium
11/10/80	L	34-38	Α	The Astrodome
10/18/81	W	38-10	Н	Schaefer Stadium
11/28/82	W	29-21	Н	Schaefer Stadium
10/18/87	W	21-7	Α	The Astrodome
09/25/88	L	6-31	Α	The Astrodome
10/08/89	W	23-13	Н	Sullivan Stadium
09/22/91	W	24-20	Н	Foxboro Stadium
10/17/93	L	14-28	Н	Foxboro Stadium
09/20/98	W	27-16	Н	Foxboro Stadium
12/16/02	L	7-24	Α	The Coliseum
10/05/03	W	38-30	Н	Gillette Stadium
12/31/06	W	40-23	Α	The Coliseum
10/18/09	W	59-0	Н	Gillette stadium
09/09/12	W	34-13	Α	LP Field
12/20/15	W	33-16	Н	Gillette Stadium

Notes: Franchise located in Houston from 1960-96, Named Tennessee Oilers from 1997-98.

*AFC Divisional Playoff

PLAYOFFS - PATRIOTS 1,TITANS 1

Date	Result	Score	,	Stadium
12/31/78*	L	14-31	H	Schaefer Stadium
01/10/04*	W	17-14	Н	Gillette Stadium

TALE OF THE TAPE

2015 Regular Season	New England	Tennessee
Record	13-3	9-7
Divisional Standings	1st	2nd
Total Yards Gained	6,307	5,024
Total Offense (Rank)	394.2 (3)	314.0 (23)
Rush Offense	118.1 (27)	114.6 (15)
Pass Offense	276.1 (1)	199.4 (23)
Points Per Game	28.6 (3)	20.9 (19)
Total Yards Allowed	5,856	5,248
Total Defense (Rank)	366.6 (6)	328.0 (13)
Rush Defense	114.8 (10)	88.8 (4)
Pass Defense	251.3 (7)	239.3 (25)
Points Allowed/Game	18.5 (8)	22.3 (17)
Possession Avg.	30:37	29:51
Sacks Allowed/Yards Lost	35/201	35/203
Sacks Made/Yards	42/299	43/272
Total Touchdowns Scored	49	33
Penalties Against/Yards	95/835	85/785
Punts/Avg.	58/40.5	75/49.7
Turnover Differential	+5 (8t)	-4 (23t)

PASSING PERFORMANCES

Tom Brady will face off against the Titans for the second time in the postseason and for the eighth time overall. He has recorded a 6-1 record as a starter against Tennessee and has won each of his last six starts against the Titans including leading the Patriots to a victory from a fourth-quarter tie in the 2003 divisional playoffs and leading his team to a win from a fourth-quarter deficit in the 2003 regular season.

TOM BRADY VS. TENNESSEE (5-1) REGULAR SEASON

<u>Date</u>	A	<u> </u>	Yd	<u>%</u>	<u>TD</u>		Rating	<u> W/L</u>	<u>. Score</u>
12/16/02	29	14	134	.483	0	1	47.2	L	7-24
10/05/03	31	17	219	.548	1	0	88.0	W	38-30
12/31/06	24	15	225	.625	1	0	107.1	W	40-23
10/18/09	34	29	380	.853	6	0	152.8	W	59-0
09/09/12	31	23	236	.742	2	0	117.1	W	34-13
12/20/15	35	23	267	.657	2	0	107.7	W	33-16
TOTALS	184	121	1561	.658	12	1	109.4		5-1

TOM BRADY VS. TENNESSEE (1-0) POSTSEASON

Date	Α	С	Yd	%	TD	- 1	Rating	W/L Score
01/10/04*	41	21	201	.512	1	0	73.3	W 17-14





LAST MEETING: PATRIOTS 33, TITANS 16

December 20, 2015 ★ Gillette Stadium

	1	2	3	4	Finai
Tennessee Titans	0	3	7	6	- 16
New England Patriots	7	17	3	6	- 33

The New England Patriots earned their 12th win of the 2015 season with a 33-16 victory over the Tennessee Titans at Gillette Stadium. It is the sixth straight 12-win season for the Patriots, one shy of the NFL record of seven straight set by the Indianapolis Colts (2003-09). Overall, the Patriots earned their 10th 12-win season, tied with Denver for the third-most, behind San Francisco [13] and Dallas [11].

Tom Brady completed 23-of-35 passes for 267 yards with two touchdowns, a 5-yarder to TE Rob Gronkowski on the first offensive drive of the game and a 30-yard score to RB James White in the second quarter.

The defense registered five sacks and also scored its first touchdown of the season. Tennessee was at their own 26-yard line when DE Chandler Jones forced the ball out of QB Marcus Mariota's hands, allowing DE Akiem Hicks to recover the ball in the end zone for a touchdown for a 14-0 lead.

Tennessee got on the scoreboard in the second quarter after recovering a fumbled punt at the New England 26-yard line to set up a field goal. New England responded after taking advantage of a 75-yard kickoff return by WR Keshawn Martin to the Titans 30-yard line. Two plays later, Brady connected with White on a 30-yard touchdown pass for a 21-3 lead.

Mariota was forced to leave the game in the second quarter with a knee injury, giving way to backup QB Zach Mettenberger, who played the rest of the way. Mettenberger threw two touchdown passes to TE Delanie Walker, but he also was intercepted twice in the fourth quarter. His first pick was by CB Malcolm Butler in the end zone. Later in the fourth quarter, LB Jamie Collins intercepted a pass and returned the pick 51 yards to set up a 32-yard field goal by K Stephen Gostkowski.

A big 15-yard run by rookie RB Joey losefa helped get in position for a 43-yard field goal by Gostkowski with 1:49 left in the first half. Gostkowski missed just his second field goal of the season when his 48-yard attempt with 25 seconds left to play sailed wide right.

The Titans took their first second-half possession and moved to the New England 7-yard line to set up a 7-yard touchdown pass from Mettenberger to Walker to make it 24-10. New England responded with an 11-play, 60-yard drive that resulted in a 38-yard field goal by Gostkowski to make it 27-10 heading in the fourth quarter.

A 57-yard touchdown pass from Mettenberger to Walker in the fourth quarter closed the gap to 27-16 after a failed extra-point attempt. The Patriots closed out the scoring with two field goals on their next two drives for a 33-16 final

CONNECTIONS

NEW ENGLAND TIES

Titans assistant defensive line coach Keith Willis worked at Boston College from 2001-06 as the defensive line coach.

TENNESSEE TIES

- ★ Patriots head coach Bill Belichick was born in Nashville, Tenn.
- Patriots K Stephen Gostkowski attended the University of Memphis from 2002-05 and finished his collegiate career placing 13th in NCAA Division 1-A history with 369 points (a Memphis record) and 14th with 70 successful field goals.
- Patriots DL Adam Butler attended Vanderbilt University in Nashville from 2012-16. He started 36 of 49 games played and registered 109 tackles, 9.5 sacks, one forced fumble, one fumble recovery and five passes defersed.
- Patriots OL Shaq Mason hails from Columbia, Tenn., where he attended Columbia Central and earned all-state and all-district honors in 2009 and 2010.

FORMER PATRIOTS

- ★ Titans general manager Jon Robinson spent 12 years with the Patriots (2002-13) in the personnel department, serving as an area and regional scout and lastly as the director of college scouting (2009-13). During Robinson's tenure, the Patriots won 10 division titles, four AFC crowns and two Super Bowls and drafted several Patriots players that remain on the roster today, including WR Julian Edelman, TE Rob Gronkowski, DB Devin McCourty and T Nate Solder, among others.
- Titans CB Logan Ryan was drafted by the Patriots in the third round (83rd overall) of the 2013 NFL Draft and won two Super Bowls with the team. Ryan spent four seasons at New England, during which time he played in all 64 regular season games and tallied 251 tackles and 13 interceptions (regular season).
- Titans G Josh Kline was originally signed by the Patriots as an undrafted free agent in 2013 and spent three seasons at New England, highlighted by a Super Bowl XLIX championship.
- ★ Titans QB Matt Cassel was drafted by the Patriots in the seventh round (230th overall) of the 2005 NFL Draft. He played at New England for four seasons and started 15 games in 2008 when Tom Brady suffered a season-ending knee injury in the first game of the year, leading the team to an 11-5 record that year.

FORMER TITANS

Patriots WR Kenny Britt was drafted by the Titans in the first round (30th overall) of the 2009 NFL Draft. In his five seasons at Tennessee, he played in 57 games and totaled 157 catches for 2,450 yards and 19 touchdowns.





CONNECTIONS (CONT'D)

FORMER NFL TEAMMATES

- ★ Titans assistant head coach/defensive coordinator Dick LeBeau was the defensive coordinator for the Steelers from 2004-14 and coached Patriots LB James Harrison during that span, with the exception of 2013 when Harrison was with the Bengals. Titans defensive line coach Nick Eason, secondary coach Deshea Townsend and CB Brice McCain were Steelers teammates with Harrison from 2007-10 and 2002-09 and 2014, respectively. Additionally, Titans head coach Mike Mularkey, line-backers coach Lou Spanos and offensive line coach Russ Grimm worked with Harrison at Pittsburgh.
- ★ Patriots offensive coordinator/quarterbacks Josh McDaniels was the head coach at Denver when Titans WR Eric Decker, LB Wesley Woodyard and P Brett Kern played for the Broncos. Titans assistant special teams coach Craig Aukerman was also a defensive assistant on McDaniels' staff at Denver in 2010.
- ★ Titans WR Eric Decker was teammates with Patriots LB David Harris at the New York Jets from 2014-16.
- ★ Patriots QB Brian Hoyer played with Titans QB Brandon Weeden and C Ben Jones at Houston in 2015. Hoyer and Weeden were also teammates at Cleveland in 2013.
- ★ Patriots RB Mike Gillislee and Titans WR Rishard Matthews were teammates at Miami from 2013-14.
- ★ Titans RB DeMarco Murray and Patriots DB Eric Rowe played together at Philadelphia in 2015. Rowe and Patriots RB Dion Lewis were also Eagles teammates with Titans G/T Dennis Kelly in 2015 and 2012, respectively.
- ★ Patriots WR Chris Hogan, CB Stephon Gilmore, DL Alan Branch and Titans S Da'Norris Searcy played together at Buffalo.
- ★ Titans OLB Erik Walden played with Patriots DL Lawrence Guy, DL Ricky Jean Francois, TE Dwayne Allen, RB Dion Lewis and WR Phillip Dorsett at Indianapolis.
- ★ Patriots **DL Ricky Jean Francois** played with Titans **TE Delanie Walker** at San Francisco from 2009-12.

CONNECTIONS (CONT'D)

- ★ Patriots DL Lawrence Guy was Baltimore teammates with Titans S Brynden Trawick in 2014-15 and Titans TE Phillip Supernaw in 2014.
- Patriots defensive line coach Brendan Daly, Titans running backs coach Sylvester Croom and Titans special teams coordinator Steve Hoffman worked together at the St. Louis Rams from 2009-11 in their respective roles. Patriots offensive coordinator/quarterbacks Josh McDaniels also worked for the Rams in 2011 in the same capacity, and Patriots WR Danny Amendola played at St. Louis during that time.
- ★ Titans quarterbacks coach Jason Michael was an assistant on the Chargers coaching staff when Patriots DL Lawrence Guy played at San Diego in 2013 and worked for the 49ers when Patriots DL Ricky Jean Francois was at San Francisco in 2009-10.
- ★ Titans assistant offensive line coach Mike Sullivan worked for the Browns in 2013 when Patriots RB Dion Lewis, QB Brian Hoyer and CB Johnson Bademosi played at Cleveland.

FORMER COLLEGE TEAMMATES

- ★ Titans C Ben Jones and Patriots C David Andrews spent one year together at Georgia (2011). Andrews took over starting center duties for the Bulldogs in 2012 after Jones went on to the NFL.
- ★ Titans CB Logan Ryan was teammates with Patriots DB Devin McCourty (2009) and DB Duron Harmon (2009-12) at Rutgers. The three also anchored the defensive backfield for the Patriots together from 2013-16.
- Patriots DB Jonathan Jones played with Titans LB Daren Bates at Auburn in 2012.
- Patriots DL Geneo Grissom and Titans DL David King played together at Oklahoma.
- Patriots OL Joe Thuney played at North Carolina State when Titans wide receivers coach Frisman Jackson worked for the Wolfpack.
- Patriots special teams coach Joe Judge played at Mississippi State when Titans running backs coach Sylvester Croom was the head coach of the Bulldogs in 2004.



TEAM

IF THE PATRIOTS WIN...

- New England will secure its 33rd playoff victory in team history, fourth most in NFL history. Pittsburgh has the most (36), followed by Dallas (34) and Green Bay (34).
- ★ The Patriots will set a new NFL record for the most consecutive seasons with at least one playoff win. New England is currently tied with the Dallas Cowboys with six straight seasons with at least one playoff win [1991-96 12 total wins]. New England has one at least one playoff win from 2011-16 [11 total wins].
- ★ New England will make its 14th conference championship appearance. That would tie Dallas for third most in NFL history. Pittsburgh is first with 16, followed by San Francisco with 15.
- ★ The Patriots will extend their NFL record with a seventh straight appearance in a conference championship game. Oakland, who appeared in five straight conference championship games from 1973-77, is second.
- ★ The Patriots will earn their 15th Divisional Playoff game victory, tying San Francisco (15) for second place behind Pittsburgh (16).

BILL BELICHICK

IF THE PATRIOTS WIN...

Bill Belichick will extend his NFL record by coaching in his 12th conference championship game. Tom Landry is second, coaching in 10 with Dallas.

WHAT TO WATCH FOR...

- When the Patriots host the Divisional Playoff game, Belichick will set an NFL record for a head coach by coaching in his 37th playoff game, passing Tom Landry and Don Shula for most playoff games by a head coach in NFL history.
- ★ Belichick will coach in his 15th Divisional Playoff game, passing Don Shula for most in NFL history.

TOM BRADY

IF THE PATRIOTS WIN...

Brady will play in his NFL record 12th conference championship game in 16 seasons as a starter. George Blanda and Gene Upshaw previously held the record with 10 conference championship game appearances.

WHAT TO WATCH FOR...

- ★ Tom Brady will play in his 14th Divisional Playoff game, passing Jerry Rice for most Divisional Playoff appearances in NFL history.
- ★ Brady and Joe Montana are tied with nine playoff games with three or more touchdown passes, most in NFL history.

STEPHEN GOSTKOWSKI

- ★ Stephen Gostkowski enters the postseason with 160 playoff points in his career, third-most behind Adam Vinatieri (234) and David Akers (175).
- ★ Gostkowski currently sits in fourth place in playoff field goals with 31, behind Adam Vinatieri [56], David Akers [39] and Gary Anderson [32].

ROB GRONKOWSKI

- ★ Rob Gronkowski's three career 100-yard receiving games in the playoffs are tied for third all time for a tight end behind Vernon Davis (4) and Keith Jackson (4).
- ★ Gronkowski's 52 career playoff receptions are fifth all-time by a tight end behind Dallas Clark (64), Jay Novacek (62), Shannon Sharpe (62) and Brent Jones (60).
- Gronkowski is in fourth place in NFL playoff history for receiving yards by a tight end behind Dallas Clark (847), Keith Jackson (754) and Shannon Sharpe (814).

OTHER

★ Twelve Patriots players will potentially play in their first postseason: WR Kenny Britt, DL Adam Butler, WR Brandin Cooks, OL Cole Croston, WR Phillip Dorsett, RB Mike Gilislee, CB Stephon Gilmore, LB Nicholas Grisgsby, TE Jacob Hollister, DL Eic Lee, OL LaAdrian Waddle and DL Deatrich Wise, Jr.

TEAM NOTES





KRAFT

News & Notes

Since Robert Kraft purchased the team in 1994, the Patriots have experienced one of the most dramatic turnarounds in the history of sports. Now in his 24th season of ownership, Kraft has transformed one of the league's least successful clubs into what observers view as a model NFL franchise. In the five seasons immediately preceding his purchase (1989-93), the Patriots were a moribund team, winning just 19 of 80 games (238 pct.) and logging the worst record in the NFL over that span. When he bought the franchise on Jan. 21, 1994, Kraft announced his intention to bring a championship to New England, a tall order considering the team's



tall order considering the team's previous success rate. But under Kraft's leadership, the Patriots have won more division titles (17), conference crowns [8] and Super Bowl championships [5] than any other NFL team. Additionally, the Patriots have achieved the most winning seasons (21) and are tied for fewest losing seasons (2) since Kraft assumed ownership beginning in 1994. Super Bowl LI was the eighth Super Bowl appearance since Kraft purchased the team, a period during which no other team has appeared in more than four Super Bowls. In Kraft's 24 seasons, the Patriots have qualified for the playoffs 19 times, more than doubling the franchise's accomplishments during its first 34 seasons. In 2017, Kraft earned his 21st winning season in 24 years of owning the franchise.

Pre-Kraft 1960-93	Pre-Kraft 1989-93	Kraft Era 1994-17
225-276-9	19-61	296-129
.450	.238	.696
0	0	5
1	0	8
3	0	17
6	0	19
4-6	_	28-13
1	0	23
0-1	-	20-3
	1960-93 225-276-9 .450 0 1 3 6 4-6 1	1960-93 225-276-9 450 .238 0 0 0 1 0 3 6 0 4-6 - 1 0

A CHAMPIONSHIP TRADITION

MULTIPLE LEAGUE CHAMPIONSHIPS SINCE 2001

MOLINI EL LEAGUE CHAMINI ICHONINI C'ONTOL EGG I					
TEAM	LEAGUE	TITLES			
New England Patriots	NFL	5			
Los Angeles Galaxy	MLS	5			
Los Angeles Lakers	NBA	4			
San Antonio Spurs	NBA	4			
Chicago Blackhawks	NHL	3			
San Francisco Giants	MLB				
HIGHEST WINNING	PERCENTAGE IN MA	JOR PROFESSIONAL			

SPORTS SINCE 1994 (Regular Season)

TEAM	LEAGUE	PCT
New England Patriots	NFL	698
San Antonio Spurs	NBA	
Detroit Red Wings	NHL	
Pittsburgh Steelers	NFL	
Green Bay Packers	NFL	634
	NFL	

261 GAME SELLOUT STREAK

In the early 1990's, the Patriots seemed destined for relocation until Robert Kraft's purchase of the team rejuvenated local interest. In 1991, the season ticket base was just 17,635, barely enough to support the club. Now, the season tickets are capped and more than 50,000 fans are on a season ticket waiting list. The Patriots have sold out 261 consecutive home games, including playoff and preseason games (dating back to the 1994 season opener).

SINCE ROBERT KRAFT PURCHASED THE TEAM IN 1994

Pittsburgh Steelers	245
Green Bay Packers	243
Denver Broncos	229
Indianapolis Colts	225
TOTAL VICTORIES SINCE 1994 (Incl. Postseason)	
New England Patriots	296
Pittsburgh Steelers	265
Green Bay Packers	263
Denver Broncos	243
Indianapolis Colts	239
Philadelphia Eagles	224

MOST HOME VICTORIES SINCE 1994 (Incl. Postseason)

New England Patriots	
Green Bay Packers	155
Pittsburgh Steelers	150
Denver Broncos	143

WINNING PERCENTAGE SINCE 1994 (Incl. Postseason)

TEAM	W	L	Т	PCT.
New England Patriots	296	129	0	.696
Pittsburgh Steelers	265	151	1	.637
Green Bay Packers	263	156	1	.627
Denver Broncos	243	164	0	.597
Indianapolis Colts	239	174	0	.579
Philadelphia Eagles	224	181	2	.553
Baltimore Ravens	205	169	1	.548

SUPER BOWL CHAMPIONSHIPS SINCE 1994

New England Patriots	5
Denver Broncos	
Baltimore Ravens	
Green Bay Packers	
Pittsburgh Steelers	
N.Y. Giants	2

CONFERENCE CHAMPIONSHIPS SINCE 1994

New England Patriots8
Pittsburgh Steelers4
Denver Broncos
Green Bay Packers3
N.Y. Giants
Seattle Seahawks

DIVISION CHAMPIONSHIPS SINCE 1994

5.11.5.5.1 G. # IG.15.1 G G.1152 166 1		
New England Patriots17		
Pittsburgh Steelers		
Green Bay Packers12		
Indianapolis Colts		

PLAYOFF VICTORIES SINCE 1994

ew England Patriots	28
ttsburgh Steelers	20
reen Bay Packers	20
altimore Ravens	15
enver Broncos	14
dianapolis Colts	14
eattle Seahawks	13
an Francisco 49ers	12

PLAYOFF GAMES PLAYED SINCE 1994

New England Patriots	41
Green Bay Packers	36
Pittsburgh Steelers	33
Indianapolis Colts	29
Seattle Seahawks	24
Philadelphia Eagles	23
Baltimore Ravens	23
Denver Broncos	23
San Francisco / Gore	91

PLAYOFF SEASONS SINCE 1994

New England Patriots1	9
Green Bay Packers1	8
Indianapolis Colts 1	6
Pittsburgh Steelers 1	6
Philadelphia Eagles	3
Denver, Minnesota and Seatte	2

PLAYOFF WINNING PERCENTAGE SINCE 1994

TEAM	w	L	PCT.
New England Patriots	28	13	683
Baltimore Ravens	15	8	652
New Orleans Saints		5	615
Denver Broncos	14	9	609
Pittsburgh Steelers	20	13	606
N.Y. Giants	10	7	588
San Francisco 49ers	12	9	





ESTABLISHING A WINNING TRADITION

Kraft's winning percentage with the Patriots (.696) since taking over the team in 1994 is the highest among all owners/ownership groups with at least 200 wins (regular and postseason) with one team. He is just one of five owners with at least 200 wins and a winning percentage over .600.

	J 1	3	
OWNER	TEAM	YEARS	WINNING PCT.
Robert Kraft	Patriots	1994-present	.696
Eddie DeBartalo, Jr.	49ers	1977-1999	.636
Clint Murchison, Jr.	Cowboys	1960-1983	.634
Joe Robbie	Dolphins	1966-1989	.609
Pat Bowlen	Denver	1984-present	.602

ALL-TIME POSTSEASON WINS BY AN OWNER

Robert Kraft has 28 career postseason wins, which are the third-most in NFL history.

WINS	OWNERSHIP
36	The Rooney Family, Pittsburgh (1933-present)
34	Green Bay Packers (1919-present)
28	Robert Kraft, New England (1994-present)
24	The Mara Family, N.Y. Giants (1925-present)
22	Eddie DeBartalo, Jr., San Francisco (1977-1999)
21	Al Davis, Oakland/Los Angeles (1972-2011)
21	Bowlen Family, Denver (1984-present)

MOST CONFERENCE CHAMPIONSHIPS

The 2016 AFC Championship was the eighth conference championship for Robert Kraft as Patriots owner, more than any other owner in NFL history in the Super Bowl Era (since 1966).

MOST CONFERENCE CHAMPIONSHIPS BY AN OWNER IN SUPER BOWL ERA

Owner	Team(s)	Super Bowl Appearance
Robert Kraft	New England	8
Pat Bowlen	Denver	7
Jack Kent Cooke	Washington	5
Al Davis	Oakland/L.A. Raiders	5
Eddie DeBartolo	San Francisco	5
Clint Murchison	Dallas	5
Packers Stockholders	Green Bay	5
Joe Robbie	Miami	5

ROAD WARRIORS

Since the start of the 1994 season when Robert Kraft purchased the team, the Patriots have the best regular season road record in the NFL. New England finished with an 8-0 road record in 2016 for the second time in team history. The 2007 team also finished 8-0 on the road.

TEAM	RECORD	PCT.
New England	121-71	.630
Pittsburgh	108-84	.563
Green Bay	99-93	.516
Indianapolis	99-93	.516

A MODEL OF CONSISTENCY

Since Kraft took ownership of the team in 1994, the Patriots have had just three head coaches - Bill Parcells (1994-1996), Pete Carroll (1997-1999) and current head coach Bill Belichick (2000-present). The only team with fewer head coaches since 1994 is the Pittsburgh Steelers, who have had two - Bill Cowher (1992-2006) and Mike Tomlin (2007-present).

TEAM	HEAD COACHES SINCE 1994	
Pittsburgh	2	
New England	3	
Baltimore Ravens*	3	
* Since 1996		

NFL Average of new head coaches per team since 1994	Patriots
6.4	3

AFC EAST TEAM	HEAD COACHES SINCE 1994	
New England	3	
N.Y. Jets	8	
Buffalo	10	
Miami	11	

MILESTONE WIN FOR KRAFT

The victory over the New York Jets (12/21/14) was the 250th win under Robert Kraft. His 250 wins in his first 368 total games tied Chicago's George Halas for the fastest an owner has reached 250 victories.

CONTINUITY BREEDS SUCCESS

New England is the first team in NFL history to win five Super Bowls with the same owner (Robert Kraft), head coach (Bill Belichick) and quarterback (Tom Brady).

KRAFT SURPASSES ALL OTHER OWNERS

The Patriots have 296 wins overall under Robert Kraft. He has produced more victories than every other Patriots owner combined. Under Kraft, the Patriots are 296-129 overall since he purchased the team in 1994. Kraft's predecessors in the owner's office went 225-276-9 in the 34 years prior to his purchase of the team.

STRONG SECOND HALF

Since Robert Kraft purchased the franchise in 1994, the New England Patriots own the NFL's best record in the second half of the season. The Patriots are the only team with a winning percentage over .700 over that span.

MOST WINS IN THE SECOND HALF SINCE 1994

(REGULAR SEASON UNLY)					
Team	G	W	L	T	Pct
New England	192	141	51	0	.734
Green Bay	192	126	65	1	.659
Pittsburgh	192	125	66	1	.654
Indianapolis	192	115	77	0	.599
Denver	192	110	82	0	.573
Seattle	192	109	83	Ω	568





FOUR PATRIOTS SELECTED TO PRO BOWL; SEVEN PLAYER OF THE WEEK AWARDS & ONE PLAYER OF THE MONTH AWARD; THREE NAMED ALL-PROS



Tom Brady 13th Pro Bowl

Tom Brady has been named to the Pro Bowl for a franchise record 13th time in his 18-year career and this is his ninth consecutive selection to the all-star game. Brady has passed G John Hannah (1978-85) for most consecutive Pro Bowl selections in franchise history. With his 13th Pro Bowl selection, Brady joins Tony Gonzalez (14), Peyton Manning (14), Bruce Matthews (14), Merlin Olsen (14), Ray Lewis (13), Jerry Rice (13) and Reggie White (13) as the only NFL players with at least 13 Pro Bowl berths. Brady also won AFC Player of the Month for November and AFC Player of the Week for his efforts in Weeks 2, 3 and 10.



James Develin 1st Pro Bowl

James Develin has earned his first career Pro Bowl invitation and is the first Patriots fullback to earn a Pro Bowl nod since Sam Cunningham in 1978. An lay League defensive lineman standout at Brown, Develin changed positions to fullback and had stints in the Arena Football League and the United Football League before breaking into the NFL with Cincinnati's practice squad in 2010. He was released by Cincinnati at the end of training camp in 2012 and joined the New England practice squad shortly after and was added to the 53-man roster late in the 2012 season. Though he is utilized mainly on offense as a lead blocker, Develin also plays a role as a core member of the Patriots special teams units.



Rob Gronkowski 5th Pro Bowl

Rob Gronkowski is headed to his fifth career Pro Bowl. The eight-year veteran tight end also earned a Pro Bowl invitation following the 2011, 12, 14 and 15 seasons. This season, Gronkowski joined Tony Gonzalez and Jason Witten as the only tight ends in NFL history with four 1,000-yard seasons. He also moved into the top 10 all-time for receiving yards by a tight end.



Matthew Slater 7th Pro Bowl

Matthew Sater earned his seventh consecutive Pro Bowl selection as a special teams player. Slater's seventh Pro Bowl nod as a special teams player matches Steve Tasker (1987, 90-95) for most special teams Pro Bowl honors in NFL history. The former fifth-round draft pick out of UCLA earned a roster position with the Patriots as a rookie in 2008 with his contributions on special teams. Entering the 2011 season, teammates elected him as their special teams captain. That year, he was also selected to his first Pro Bowl. Since then, he has earned special teams captain honors to start each season and been voted to the Pro Bowl at season's end. He has led the Patriots in special teams tackles for five of his nine seasons.

INDIVIDUAL AWARDS

The Patriots earned seven AFC Player of the Week Awards and one Player of the Month Award in 2017. Additionally, Tom Brady and Rob Gronkowski earned Associated Press All-Pro First Team honors while Matthew Slater was named to the AP All-Pro Second Team for his special teams efforts.

QB TOM BRADY

- Associated Press All-Pro First Team
- AFC Offensive Player of the Week (Week 2) AFC Offensive Player of the Week (Week 3)
- AFC Offensive Player of the Week (Week 10)
- AFC Offensive Player of the Month (November)

K STEPHEN GOSTKOWSKI

- AFC Special Teams Player of the Week (Week 11) TE ROB GRONKOWSKI
 - Associated Press All-Pro First Team
- AFC Offensive Player of the Week (Week 15) **RB DION LEWIS**
- AFC Special Teams Player of the Week (Week 10)
- AFC Offensive Player of the Week (Week 16)

WR MATTHEW SLATER

Associated Press All-Pro Second Team (Specal Teams)

PATRIOTS 2017 CAPTAINS

The Patriots 2017 team captains were elected by their teammates.

OFFENSE

- ★ C David Andrews , QB Tom Brady and TE Rob Gronkowski
- ★ DB Duron Harmon, LB Dont'a Hightower and DB Devin McCourty **SPECIAL TEAMS**
- ★ Matthew Slater

Brady was chosen as a captain for the 16th straight season. Mc-Courty and Slater are captains for the seventh time, while Gronkowski and Hightower were named captains for the second time. Andrews and Harmon were elected captains for the first time.



$\mathbf{E} \mathbf{A}$	M	OF	1	NS	1=

CATEGORY	STAT	LEAGUE/YEAR	RANK
Points	458	NFL in 2017	2nd
Points	458	Team History	7th
First Downs	389	NFL in 2017	1st
First Downs	389	Team History	4th
3rd Down Percentage	40.6	NFL in 2017	10th
Touchdowns	49	NFL in 2017	4th
Total Yards	6,508	NFL in 2017	1st
Total Yards	6,508	Team History	4th
Passing First Downs	232	NFL in 2017	2nd
Passing First Downs	232	Team History	5th
Rushing First Downs	107	NFL in 201 <i>7</i>	6th
Passing Yards	4,619	NFL in 2017	1st
Passing Yards	4,619	Team History	5th
Passer Rating	102.6	NFL in 2017	2nd
Passer Rating	102.6	Team History	5th
Pass Yards Per Completion	11.87	NFL in 2017	8th
Touchdown Passes .	32	NFL in 2017	3rd
Touchdown Passes	32	Team History	T-7th
Completion Percentage	66.3	NFL in 2017	4th
Completion Percentage	66.3	Team History	3rd
25+ Yard Completions	41	NFL in 2017	1st
25+ Yard Completions	41	Team History	2nd
Interception Perecentage	1.4	NFL in 2017	2nd
Interception Percentage	1.4	Team History	4th
Turnovers	12	NFL in 2017	2nd
Turnovers	12	Team History	3rd
Red Zone Scoring Pct.	94.3	NFL in 2017	2nd
Points Per Game	28.6	NFL in 2017	2nd
Points Per Game	28.6	Team History	8th
		,	

TEAM DEFENSE

CATEGORY	STAT	LEAGUE/YEAR	RANK
Rushing TDs Allowed	6	NFL in 2017	2nd
Rushing TDs Allowed	6	Team History	T-2nd
Points Per Game	18.5	NFL in 2017	5th

RYAN ALLEN

CATEGORY	STAT	LEAGUE/YEAR	RANK
Avg. Return Yards Against	4.6	NFL in 2017	4th
Avg. Return Yards Against	4.6	Team History	1st*
Punt Return Yards Against	105	NFL in 2017	3rd
Punt Return Yards Against	105	Team History	2nd*
			*ainea 1070

TO	M	BRADY	
CATEGORY	STAT	LEAGUE/YEAR	RANK
Passer Rating	102.8	NFL in 2017	3rd
Passer Rating	102.8	Team History	5th
Passing Yards	4,577	NFL in 2017	1st
Passing Yards	4,577	Team History	5th
Passing Yards Per Game	286.1	NFL in 2017	1st
Passing Yards Per Game	286.1	Team History	6th
Passing Touchdowns	32	NFL in 2017	3rd
Passing Touchdowns	32	Team History	7th
Completion Percentage	66.3	NFL in 2017	5th
Completion Percentage	66.3	Team History	3rd
25+ Yard Completions	40	NFL in 2017	1st
25+ Yard Completions	40	Team History	T-1st
Passing Yards Per Attempt		NFL in 2017	5th
Passing Yards Per Attempt		Team History	7th
Passing Yards Per Completion	11.9	NFL in 2017	8th
Interception Percentage	1.4	NFL in 2017	3rd
Interception Percentage	1.4	Team History	5th
TD/Int. Ratio	4.00	NFL in 2017	T-3rd
TD/Int. Ratio	4.00	Team History	6th

BRANDIN COOKS

CATEGORY	STAT	LEAGUE/YEAR	RANK
Yards Per Catch	16.6	NFL in 2017	7th
25+ Yard Receptions	15	NFL in 2017	T-3rd
25+ Yard Receptions	15	Team History	2nd

STEPHEN GOSTKOWSKI

CATEGORY	STAT	LEAGUE/YEAR	RANK
Field Goals Made	37	NFL in 2017	4th
Field Goals Made	37	Team History	2nd
Kicking Points	156	NFL in 2017	2nd
Kicking Points	156	Team History	T-2nd
Extra Points Made	45	NFL in 2017	2nd
Avg. Return Yards Against	18.9	NFL in 2017	4th
Avg. Return Yards Against	18.9	Team History	3rd
Field Goal Long	62	NFL in 201 <i>7</i>	1st
Field Goal Long	62	Team History	1st

ROB GRONKOWSKI

CATEGORY	STAT	LEAGUE/YEAR	RANK
Receptions	69	Tight Ends in 2017	5th
Receptions	69	Team History	8th
Receiving Yards	1,084	Tight Ends in 2Ó17	1st
Receiving Yards	1,084	TE/Team History	5th
Receiving Yards	1,084	NFL in 2017	10th
Yards Per Catch	15.7	Tight Ends in 2017	1st
Yards Per Catch	15.7	TE/Team History	5th
Receiving Touchdowns	8	Tight Ends in 2017	T-2nd
Receiving Touchdowns	8	TE/Team History	T-7th
Receiving Touchdowns	8	NFL in 2017	T-8th
Receiving Yards Per Game	77.4	Tight Ends in 2017	1st
Receiving Yards Per Game	77.4	TE/Team History	3rd
25+ Yard Receptions	11	Tight Ends in 2017	1st
25+ Yard Receptions	11	TE/Team History	T-2nd
Yards After Catch	363	Tight Ends in 2017	2nd
Yards After Catch	363	TE/Team History	7th
Receptions Per Game	4.9	Tight Ends in 2017	4th
Receptions Per Game	4.9	TE/Team History	7th
Receiving First Downs	57	Tight Ends in 2017	1st
Receiving First Downs	57	TE/Team History	4th

DION LEWIS

CATEGORY	STAT	LEAGUE/YEAR	RANK
Yards Per Rush	4.98	NFL in 2017	3rd
Yards Per Rush	4.98	Team History	5th
Kickoff Return Average	24.8	NFL in 2017	4th
Kickoff Return Yards	570	NFL in 2017	10th
Kickoff Return Long	103t	NFL in 2017	T-1st
Kickoff Return Long	103t	Team History	T-3rd

JAMES WHITE

CATEGORY	STAT	LEAGUE/YEAR	RANK
Receptions	56	Running Backs in 2017	10th
Receptions	56	RB/Team History	5th
Receptions Per Game	4.0	Running Backs in 2017	6th
Receptions Per Game	4.0	RB/Team History	3rd
Receiving Yards Per Game	30.6	Running Backs in 2017	7th
Receiving Yards Per Game	30.6	RB/Team History	8th
Receiving First Downs	25	Running Backs in 2017	6th
Receiving First Downs	25	RB/Team History	T-2nd
Receiving First Down Percentage	44.6	Running Backs in 2017	7th
Receiving First Down Percentage	44.6	RB/Team History	7th
25+ Yard Receptions	3	Running Backs in 2017	T-7th





DECADE-PLUS OF DOMINANCE

The Patriots record of 220-67 (.767) since the 2002 season is the best in the NFL. Only four NFL teams have posted a winning percentage of .600 or better. The Patriots are the only team over .700.

BEST RECORDS SINCE 2002 (including postseason)

Team	W	L	Т	Pct.	
New England	220	67	0	.767	
Pittsburgh	180	97	1	.649	
Indianapolis	176	103	0	.631	
Green Bay	168	109	1	.606	
Seattle	159	119	1	.572	
Denver	157	113	0	.581	
Philadelphia	157	113	1	.581	
Baltimore	154	119	0	.564	
New Orleans	147	120	0	.551	

DIVISIONAL DOMINANCE

The New England Patriots own a 81-23 (.779) record in regular season AFC East games since the beginning of the 2001 season, compiling the best intra-division record of any team in the NFL.

NFL'S TOP DIVISIONAL RECORDS SINCE 2001

<u>Team</u>	W	L	T	Pct.
New England	81	23	0	.779
Pittsburgh	75	31	0	.708
Indianapolis	72	32	0	.692
Green Bay	71	32	1	.688

AFC EAST DIVISIONAL RECORDS SINCE 2001

Team	W	L	T	Pct.	Div. Titles	Years
New England	81	23	0	.779	15	2001, 03-07, 09-17
N.Y. Jets	47	57	0	.452	1	2002
Miami	43	61	0	.413	1	2008
Buffalo	38	66	0	.365	0	_

The New England Patriots have won 14 division titles and have 14 playoff berths since realignment in 2002, most in the NFL.

MOST DIVISION TITLES SINCE 2002 REALIGNMENT

Team	Division Titles	Playoff Berths
New England	14	14
Green Bay	9	12
Indianapolis	9	12
Pittsburgh	8	11
Seattle	8	11
Philadelphia	7	9

NINE STRAIGHT DIVISION TITLES

The Patriots have won nine straight AFC East titles, the longest streak in NFL history. The Patriots have won 15 of the last 17 AFC East division crowns.

MOST CONSECUTIVE DIVISION TITLES

Team	Division	Titles	Years
New England Patriots	AFC East	9	2009-17
Los Angeles Rams	NFC West	7	1973-79
Pittsburgh Steelers	AFC Central	6	1974-79
Minnesota Vikings	NFC Central	6	1973-78
Dallas Cowboys	NFL Capitol/NFC East	6	1966-71
Cleveland Browns	American/Eastern Conf.	6	1950-55
New England Patriots	AFC East	5	2003-07
Denver Broncos	AFC West	5	2011-15
Indianapolis Colts	AFC South	5	2003-07
Dallas Cowboys	NFC East	5	1992-96
San Francisco 49ers	NFC West	5	1986-90
Chicago Bears	NFC Central	5	1984-88
Oakland Raiders	AFC West	5	1972-76

ROAD WARRIORS II

The Patriots road win streak ended at 14 games with a loss at Miami on Dec. 11, 2017. The 14-game road streak is a team record, breaking the old mark of 12 straight road wins from Dec. 24, 2006 through Oct. 5, 2008. The 14-game streak is second in NFL history to the 18 road game win streak by the San Francisco 49ers [1988-90].

WINNING THE CLOSE ONES

Since 2001, the New England Patriots own the NFL's best record (including postseason) in games decided by three points or fewer. The Patriots are the only team with a winning percentage above .700 in those games. New England is 7-2 in those close games in the playoffs. The only defeats are a 17-14 loss to the N.Y. Giants in Super Bowl XLII and a 20-18 loss in the 2015 AFC Championship game at Denver.

BEST RECORD IN GAMES DECIDED BY 3 POINTS OR FEWER (SINCE 2001; Playoffs Included)

Team	W	L	T	Win Pct
New England Patriots	41	17	0	.702
Indianapolis Colts	42	23	0	.646
Atlanta Falcons	38	30	1	.558
Denver Broncos	37	26	0	.587
Seattle Seahawks	37	29	1	.560
Chicago Bears	31	26	0	.544

1ST AFL TEAM TO REACH 500

The Patriots have the most overall wins among the original eight AFL teams. They are the first original AFL team to reach 500 victories.

OVERALL VICTORY TOTAL OF ORIGINAL AFL TEAMS (REGULAR AND POSTSEASON)

W	L	<u></u>
521	405	9
493	423	10
487	430	11
466	433	12
446	455	11
437	475	6
423	483	8
409	492	8
	521 493 487 466 446 437 423	521 405 493 423 487 430 466 433 446 455 437 475 423 483

BETTER THAN AVERAGE

The Patriots win against Oakland on Nov. 19, 2017 gave the team an 8-2 record and guaranteed a finish of .500 or better for the 17th consecutive year. At the conclusion of the 2017 season, the Patriots will be the only NFL team to finish with a record of .500 or better in each of the last 17 years (2001-2017). Each of the other 31 NFL teams has had at least one losing season since 2001. The Patriots are now tied with the Cleveland Browns (1957-73) for the second-longest streak at .500 or better, behind the Dallas Cowboys (1965-85) streak of 21 straight years,

TEAMS WITH THE MOST CONSECUTIVE SEASONS WITH A .500 OR BETTER RECORD

Team	Seasons	Consecutive Seasons at .500 or better
Dallas	1965-85	21
New England	2001-present	17
Cleveland	1957-73	17





13-WIN SEASONS

The Patriots finished the 2017 season with a 13-3 record. The Patriots have now won 13 games in a season seven times, the second most in NFL history.

PATRIOTS 13-WIN SEASONS

Year	Record
2003	14-2
2004	14-2
2007	16-0
2010	14-2
2011	13-3
2016	14-2
2017	13-3

MOST SEASONS WITH 13 OR MORE WINS

Team	13 or more win seasons
San Francisco	9
New England	7
Denver	6
Chicago	5
Green Bay	5
Indianapolis	5

STELLAR INTER-CONFERENCE RECORD

The New England Patriots own a 51-13 (.797) record vs. NFC teams since realignment in 2002, the best inter-conference record in the NFL during that time.

NFL'S BEST INTER-CONFERENCE RECORD SINCE 2002

INI E O DEOL HAI	LIN-OCIAL I	TUTION UP	OUND OIL	IOL EUU
Team	W	L	T	Pct.
New England	51	13	0	.797
Pittsburgh	43	20	1	.680
Indianapolis	40	24	0	.625
Denver Denver	38	26	0	.594
Baltimore	37	27	0	.578
Philadelphia	37	26	1	.586
Cincinnati	36	25	3	.586
Tennessee	36	28	0	.563
Dallas	36	28	0	.563
Atlanta	35	28	1	.555
Green Bay	35	29	0	.547

BOUNCE BACK PATS

Since the beginning of 2003, the Patriots are 45-6 (.882) in regular season games following a loss. They have dropped back-to-back regular season games in 2006, 2009, 2011, 2012 and 2015 (twice). As a starter in his career, Tom Brady is 45-10 in games following a loss.

2018 OPPONENTS DETERMINED

The Patriots 2018 opponents have been determined. In addition to playing each of the other AFC East opponents twice, the Patriots will play one game against each of the AFC South and NFC North teams. As the first-place team in the AFC East, the Patriots will play the first-place team of the AFC West (Kansas City) and AFC North (Pittsburgh).

Home: Buffalo, Miami, NY Jets, Green Bay, Houston, Indianapolis, Kansas City, Minnesota

Away: Buffalo, Miami, NY Jets, Chicago, Detroit, Jacksonville, Pittsburgh, Tennessee

UNDEFEATED MONTHS

The Patriots have 24 undefeated months since 2000 after finishing the month of November with a 3-0 record. It is the most undefeated months since 2000, Indianapolis is second with 15 undefeated months during that time.

PATRIOTS UNDEFEATED MONTHS SINCE THE 2000 SEASON (NOT INCLUDING JANUARY)

2001 - December

2003 - October, November, December

2004 - September, November

2005 - December

2006 - October

2007 - September, October, November, December

2008 - December

2010 - October, December

2011 - December

2012 - November

2013 - September 2014 - October

2015 - September, October

2016 - September, December

2017 - November

SUCCESS WITH BALL SECURIT

The 2017 Patriots had just 12 tunrovers (eight interceptions and four fumbles), the second fewest turnovers in the NFL in 2017 to Kansas City, who had 11 and the third fewest in New England history.

FEWEST GIVEAWAYS IN 16-GAME SEASON

2011	San Francisco	10
2010	New England	10
2016	New England	11
2016	Atlanta	11
2017	Kansas City	11
2017	New England	12
2016	Buffalo	12
2014	Green Bay	13
2014	New England	13
2008	Miami	13
2008	New York Giants	13

PROTECTING

Since 2008, the Patriots lead the NFL with 67 regular season games without turning the ball over. The Patriots are 60-7 in those games.

ZERO TURNOVER GAMES (SINCE 2008) Zero-Turnover Games

		[Oll VOL LOCO]
Rk	Team	Zero-Turnover Games
1. 2. 3. 4. 5.	New England	67
2.	Green Bay	57
3.	Kansas City	54
4.	San Francisco	48
5.	Seattle	46
6t.	Baltimore	45
6t.	Indianapolis	45
8.	Buffalo '	43
8. 9.	Carolina	43 42

DEFENSE

<u>DEFENSE DOMINATES AGAIN</u>

The 2017 Patriots finished fifth in the NFL by allowing 18.5 points per game. It is the 12th time since 2001 that the Patriots have finished a season allowing 20 points or fewer per game, the most in the NFL during that time. The Patriots had a streak of eight straight games in 2017 when they held their opponent to 20 points or less.

SEASONS ALLOWING 20 POINTS PER GAME OR FEWER SINCE 2001

Team	Seasons	<u>Years</u>
New England	12	2001, 2003-04, 2006-10, 2014-17
Baltimore	11	2001, 2003-06, 2008-11, 2014, 2017
Pittsburgh	11	2001, 2004-08, 2010-12, 2015, 2017
Miami	8	2001-03, 2005-06, 2008, 2011-12
Seattle	8	2005, 2007, 2011-16





DEFENSE DENIES I

The Patriots defense held its opponents to 20 points or less in 11 games in 2017, tied for the most under Bill Belichick. The Patriots held their opponents under 20 points 11 times in 2001 and 2006 and 2016. The 2017 Patriots had a streak of eight straight games keeping their opponents under 20 points.

DEFENSE DENIES II

The Patriots were second in the NFL by allowiung just six rushing touchdowns in 2017. Tennessee allowed just five. It is the second season in a row that the Patriots allowed just six rushing touchdowns, which is the second fewest in franchise history.

Fewest Rushing Touchdowns Allowed by the Patriots in a Season

5 - 1991

6 - 2017, 2016, 2014, 2009 and 1999

7 - 2007, 2001, 1966

8 - 2015, 2008, 1998, 1977

SEASON HIGH IN SACKS

The Patriots defense recorded a season-high seven sacks in the win vs. Miami on Nov. 26, 2017, including two sacks each by Trey Flowers and Elandon Roberts. It was the most sacks since the Patriots had eight sacks on Sept. 20, 2015, at Buffalo.

RED ZONE TAKEAWAYS

The Patriots defense led the NFL in 2017 with six takeaways in the red zone. Baltimore was second with five takeaways in the red zone.

PATRIOTS DEFENSEIVE TAKEAWAYS IN THE RED ZONE

- 1. DL Trey Flowers forced a fumble that was recovered by LB Elandon Roberts vs. Carolina [10/1] when the Panthers reached the New England 13-yard line.
- 2. CB Malcom Butler forced a fumble at the 1-yard line that resulted in a touchback at the New York Jets (10/15).
- 3. LB Marquis Flowers forced a fumble that was recovered by DB Patrick Chung at Oakland (11/19) after the Raiders reached the New England 15-yard line.
- 4. CB Stephon Gilmore intercepted a pass in the end zone vs. Miami (11/26) after the Dolphins reached the New England 15-yard line.
- 5. LB Eric Lee intercepted a pass at the 1-yard line at Buffalo (12/3) after the Bills reached the New England 6-yard line.
- 6. DB Duron Harmon intercepted a pass in the end zone at Pittsburgh (12/17) with five seconds to play after the Steelers reached the New England 7-yard line.

Additionally, DB Duron Harmon intercepted a pass in the end zone vs. Houston [9/24] on a pass from Houston 46-yard line, and DB Jonathan Jones intercepted a pass vs. the LA Chargers at the New England 1-yard line on a pass from the 23-yard line.

BLOCK PARTY

The Patriots blocked kicks in three straight weeks in 2017. DL Cassius Marsh blocked a field goal vs. Atlanta (10/22) followed by DL Lawrence Guy blocking a field goal vs. LA Chargers (10/29). Then RB Rex Burkhead blocked a punt at Denver (11/12). It tied for the best stretch of blocked kicks for the Patriots under Bill Belichick. In 2014, they had three straight games with a block. RB Brandon Bolden blocked a punt at San Diego (12/7), LB Jamie Collins blocked a field goal vs. Miami (12/14) and DL Vince Wilfork blocked a field goal at the NY Jets (12/21).

BLOCK PARTY I

The Patriots' record for most kicks blocked in a season sits at six in 1975 (2 extra points, 3 field goals and 1 punt), while they have tallied five in a season on two occasions (2014 and 1973) and four in a season four times (1974, 1977, 1986, 2002).

FOURTH IN BLOCKED KICKS SINCE 2014

MOST BLOCKED KICKS SINCE 2014

Philadelphia Eagles 15 Miami Dolphins 13 Baltimore Ravens 13

New England Patriots 12 (8 FGs, 2 XPs and 2 punt)

Los Angeles Rams 10

FIRST FAKE PUNT SINCE 2004

Nate Ebner took a direct snap on a fake punt play vs. Miami [11/26] that resulted in a first down. It is the first fake punt attempt for the Patriots since the team ran a fake punt vs. Cincinnati on Dec. 12, 2004, when Larry Izzo was stopped for no gain.

MOST FORCED SAFETIES SINCE 2015

MOST SAFETIES SCORED SINCE 2015

New England Patriots	6
Arizona Cardinals	4
Detroit Lions	4
Indianapolis Colts	3
Seattle Seahawks	3
Los Angeles Rams	3

SAFETY DANCE

DB Brandon King tackled Chargers PR Travis Benjamin in the end zone on a punt return for a safety vs. LA Chargers on Oct. 29, 2017. The Patriots recorded the NFL's first safety on a punt since the New Orleans Saints recorded a safety on a punt at Tennessee on Sept. 21, 2003.

It was the Patriots first special teams safety since Dec. 9, 1979, when the Jets fumbled a snap on a punt out of the end zone. It marked the second time in team history that they recorded a safety on a punt return. On Oct. 31, 1965, at the San Diego Chargers. DB Jay Cunningham tackled a Chargers player in the end zone during a punt return. .

DEFENSE NETS THIRD SAFETY

The Patriots set a new franchise mark with three safeties in 2016. The defense registered safeties in back-to-back games – at Cleveland (10/9) when QB Cody Kessler fumbled out of the end zone and when LB Dont'a Hightower registered one in the win vs. Cincinnati (10/16) when he sacked QB Andy Dalton in the end zone. DL Malcom Brown then registered the third safety when he dropped Baltimore RB Kenneth Dixon in the end zone on Dec. 12, 2016. The Patriots had two safeties in a season six previous times (1963, 1965, 1967, 1969, 1978 and 1985). The NFL record for most safeties in a season is four by many teams.





OFFENSE

TAKING CARE OF BALL PAYS OFF

Since 2002, the Patriots are an NFL-best 122-18 when throwing no interceptions

TEAM GAMES WIT	TH O INTS	W-L-T	WIN PCT.
New England	140	122-18-0	.871
Kansas City	126	82-44-0	.651
Green Bay	115	96-18-1	.839
Jacksonville	114	70-44-0	.614
Seattle	114	83-30-1	.732
San Francisco	113	75-37-1	.668
Minnesota	112	75-36-1	.674
Indianapolis	112	90-22-0	.804
Philadelphia	111	81-30-0	.730
Atlanta ·	108	79-28-1	.736
New Orleans	107	83-24-0	.776

RECORD FOR 400-POINT SEASONS

The Patriots extended their NFL record to 11 straight seasons with at least 400 total points (2007-17) after finishing the 2017 season with 458 total points. The 458 points were second in the NFL to the 478 by the Los Angeles Rams

SEASON HIGH IN RUSH

The Patriots rushed for a season high 196 yards vs. Miami (11/26), the highest output since the team had 246 yards rushing at Indianapolis on Nov. 16, 2014.

RUSH GAME ATTACKS AGAIN

The Patriots rushed for 196 yards vs. Miami (11/26) followed by a 191yard rushing performance at Buffalo (12/3). It is the highest two-game effort since the 2012 season when the Patriots tallied 247 rushing yards at Buffalo (9/30/12) followed by 251 yards vs. Denver (10/07/12).

OPENING 2ND HALF STRONG

The Patriots had an NFL-best 57 points on the first drive of the second half., the most in the NFL, while the N.Y. Giants were last with 10 points on their first possession of the second half.

RUSH TO VICTOR

Since 2000, New England is 47-1 in the regular season when a Patriot eclipses 100 yards rushing. The only loss during the Bill Belichick era came at Miami on Dec. 20, 2004, when Corey Dillon rushed for 121 yards on 26 carries and the Patriots lost to the Dolphins, 29-28. Since then, New England is 34-0 with a 100-yard rusher. In 2017, RB Dion Lewis rushed for 112 yards on 15 carries in a Patriots 35-17 win over Miami [11/26/17] and 129 on 24 carries vs. Buffalo [12/24/17].

30 CATCHES, 30 CARRIES

The 2017 New England Patriots became the first team to have three running backs with 30 receptions and 30 carries since 1989 when the Atlanta Falcons and the New York Jets had three such players.

RB Dion Lewis had 180 carries and 32 receptions, RB James White had 43 rushes and 56 receptions and RB Rex Burkhead had 64 rushes and 30 receptions.

FINAL MINUTE SCORING

The Patriots scored in the final minute of the first half for the 11th times in 2017

FINAL MINUTE SCORING

13-yard TD pass with 13 seconds to play at New Orleans [9/17/17] 58-yard field goal with no time remaining vs. Carolina (10/1/17)23-yard field goal with 40 seconds to play at Tampa Bay (10/5/17) 2-yard TD pass with 9 seconds to play at NY Jets (10/15/17) 2-yard TD pass with 21 seconds to play vs. Atlanta (10/22/17) 36-yard field goal with 24 seconds to play vs. L.A. Chargers [10/29/17] 11-yard TD pass with 25 seconds to play at Denver [11/12/17]62-yard field goal with no time remaining at Oakland [11/19/17] 39-yard field goal with 15 seconds to play at Buffalo (12/03/17) 46-yard field goal with two seconds to play at Miami [12/11/17] 5-yard TD pass with 20 seconds to play vs. NY Jets [12/31/17]

PATS SET NEW NFL PICK RECORD

The Patriots set an NFL record by throwing just two interceptions in 2016. The previous NFL record for fewest interceptions thrown in a season by an NFL team since the 1970 merger was five. The 2016 Patriots had just two interceptions in 550 pass attempts.

FEWEST INTERCEPTIONS IN A SEASON

Year	Team	Int.	Pass Attempts
2016	New England	2	550
2010	New England	5	507
2011	San Francisco	5	451
1990	Kansas City	5	449
1990	NY Giants	5	398
1966	Green Bay	5	318
1960	Cleveland	5	264

THREE 1,000-YARD PLAYERS

The Patriots had three players with 1,000-plus yards in scrimmage yards in the same season for the first time in franchise history with WR Brandin Cooks (1,122), TE Rob Gronkowksi (1,084) and RB Dion Lewis (1,110).

WO 1,000-YARD RECEIVERS

Rob Gronkowski (1,084) and Brandin Cooks (1,082) both reached 1,000 yards in 2017. It is the sixth time that the Patriots have had two players reach 1,000 yards in a season. Kansas City and Detroit are the only other teams in 2017 with two 1,000-yard receivers.

2017 - Brandin Cooks (1,082) and Rob Gronkowski (1,084) 2011 – Wes Welker (1,569) and Rob Gronkowski (1,327) 2009 – Wes Welker (1,348) and Randy Moss (1,264) 2008 - Wes Welker (1,165) and Randy Moss (1,008) 2007 - Wes Welker (1,175) and Randy Moss (1,493) 1979 - Harold Jackson (1,013) and Stanley Morgan (1,002)

WO SCORE 2 RECEIVING TDS

The Patriots had two players finish with two receiving touchdowns with WR Chris Hogan and WR Brandin Cooks each scoring on two passes in the win vs. Houston (9/24/17). It is the first time the Patriots have had two players finish with two touchdowns since Oct. 28, 2012, when TE Rob Gronkowski and WR Wes Welker each had two touchdown receptions.

GAMES UNDER TOM BRADY WHERE THE PATRIOTS HAD TWO PLAYERS WITH AT LEAST TWO TOUCHDOWN RECEPTIONS

PLAYERS WITH AT LEAST TWO TOUCHDOWN RECEPTIONS Sept. 24, 2017 vs. Houston Brandin Cooks (2) and Chris Hogan (2) Oct. 28, 2012 at St. Louis Rob Gronkowski (2) and Brandon Lloyd (2) Sept. 25, 2011 at Buffalo Rob Gronkowski (2) and Wes Welker (2) Deion Branch (2) and Wes Welker (2) Nov. 25, 2010 at Detroit Oct. 18, 2009 vs. Tennessee Randy Moss (3) and Wes Welker (2) Oct. 21, 2007 at Miami Randy Moss (2) and Wes Welker (2)



PATRIOTS ARE MOST FREQUENT SUPER BOWL TEAM OVER LAST 33 YEARS

The Patriots have won nine conference championships since the 1984 season and have more conference titles than any other team over the last 33 years (since 1984). Additionally, the Patriots' eight conference titles over the last 28 years are three more than the next closest team and New England's seven conference titles over the last 18 years are more than any other team.

Most Conference Championships

Most Super Bowl Wins in Last 13 Seasons (2004-2016)
New England
Pittsburgh
N.Y. Giants
6 Other Teams
Most Super Bowl Wins in Last 23 Seasons (1994-2016)
New England
Denver
Pittsburgh
Green Bay
N.Y. Giants
Baltimore
7 Other Teams
Most Super Bowl Wins in Last 33 Seasons (1984-2016)
New England
N.Y. Giants
San Francisco
Dallas
Denver
4 Other Teams
6 Other Teams

in Last 10 Seasons (2007-2016)
New England
Denver .2 Pittsburgh .2 N.Y. Giants .2 Seattle .2 7 Other Teams .1
Most Conference Championships in Last 13 Seasons (2004-2016)
New England
Pittsburgh 3 Seattle 3 Denver 2 Indianapolis 2 N.Y. Giants 2 8 Other Teams 1 Most Conference Championships
in Last 18 Seasons (1999-2016)
New England
Pittsburgh .3 N.Y. Giants .3 Seattle .3 5 other teams .2

Most Conference Championships in Last 23 Seasons (1994-2016)
New England
Pittsburgh
Denver
Green Bay
N.Y. Giants
Seattle
5 Other Teams
Most Conference Championships in Last 28 Seasons (1989-2016)
New England
Denver
Buffalo
N.Y. Giants
Pittsburgh
3 Other Teams
Most Conference Championships in Last 33 Seasons (1984-2016)
New England
Denver
N.Y. Giants
San Francisco
Zanais
Pittsburgh
3 Uniter Teams

WHAT HAVE YOU DONE FOR ME LATELY?

Since the 2011 season, the Patriots have maintained their spot atop the NFL in terms of regular season winning percentage and regular season points scored. Since the beginning of the 2011, 2012 and 2013 season, the Patriots have the NFL's highest winning percentage and scored the most points in the NFL.

HIGHEST WINNING PERCENTAGE SINCE 2011

<u>TEAM</u>	w	L	<u> </u>	PCT.	PF	<u>PA</u>
New England	88	24	0	.786	3346	2376
Green Bay	73	38	1	.656	3016	2566
Pittsburgh	73	39	0	.652	2704	2233
Seattle	72	39	1	.647	2687	1946
Denver	72	40	0	.643	2855	2407
Cincinnati	65	45	2	.589	2564	2235
Carolina	64	47	1	.576	2700	2444
New Orleans	63	49	0	.563	3148	2777

HIGHEST WINNING PERCENTAGE SINCE 2012

<u>TEAM</u>	<u>w</u>	L	<u> </u>	PCT.	PF	<u>PA</u>
New England	75	21	0	.781	2833	2034
Seattle	65	30	1	.682	2366	1631
Denver	64	32	0	.667	2546	2017
Pittsburgh	61	35	0	.635	2379	2006
Carolina	58	37	1	.609	2294	2015
Green Bay	58	37	1	.609	2456	2207
Cincinnati	56	38	2	.594	2220	1912
Kansas City	55	41	0	.573	2203	1948

HIGHEST WINNING PERCENTAGE SINCE 2013

TEAM	w	L	<u>T_</u>	PCT.	PF	<u>PA</u>
New England	63	17	0	.788	2276	1703
Seattle	54	25	1	.681	1954	1386
Kansas City	53	27	0	.663	1992	1523
Pittsburgh	53	27	0	.663	2043	1692
Carolina	51	28	1	.644	1937	1652
Denver	51	29	0	.638	2065	1728
Arizona	49	30	1	.619	1891	1715
Green Bay	47	32	1	.594	2023	1871

MOST POINTS SCORED SINCE 2011

Team	Points
New England	. 3346
New Orleans	3148
Green Bay	3016
Denver	2855
Philadelphia	2793
Atlanta	2787
Pittsburgh	2704
Dallas	2701

MOST POINTS SCORED SINCE 2012

Team	Points
Team New England	<mark> 2833</mark>
New Orleans	2601
Denver	2546
Green Bay	2456
Philadelphia	
Atlanta	2385
Pittsburgh	
Seattle	2366

MOST POINTS SCORED SINCE 2013

leam	Points
New England	2276
New Orleans	2140
Philadelphia	2117
Denver	2065
Pittsburgh	2043
Green Bay	2023
Kansas City	1992
Atlanta	1966





THE NUMBERS

The Patriots blocked kicks in three consecutive games with Cassius Marsh blocking a FG vs. Atlanta (10/22/17), Lawrence Guy blocking a FG vs. LA Chargers (10/29/17) and Rex Burkhead blocking a punt at Denver (11/12/17).

Stephen Gostkowski executed a successful onside kick vs. Washington [11/08/15] and vs. Philadelphia [12/06/15]. It was his third [Cleveland -12/08/13) and the fourth in team history. The first came when Jim Lee Hunt recovered a Gino Cappelletti kick at the end of the first half in a 26-10 win vs. the NY Jets [9/27/64].

The 2017 Patriots had four rookie free agents make the 53-man opening day roster - DL Adam Butler, OL Cole Croston, TE Jacob Hollister and LB Harvey Langi. It is the third-most rookie free agents in the Bill Belichick era. The Patriots had six rookie free agents make the team in 2013 and five in 2000.

<u>4.98</u>

RB Dion Lewis finished third in the NFL with a 4.98-yard average.

The 2017 Patriots defense finsihed the 2017 season by not allowing a fourth quarter touchdown in the final five games. They allowed 8 points or less in 14 of 16 games.

6-2

The 2017 Patriots finished with a 6-2 record against teams that had a winning record.

The Patriots defense had six red zone takeaways in 2017, the most in the NFL. Baltimore is second with five.

The Patriots are the only team that has made the playoffs in each of the last nine seasons (2009-17).

The Patriots scored in the final minute of the first half in 11 of 16 games in 2017

14

The Patriots had a streak of 14 straight road wins, second best in NFL history to the 18 straight road wins by San Francisco.

The Patriots have had a rookie free agent make the 53-man opening day roster for 14 straight seasons, the third most, behind the Chargers (21) and Colts [19].

16

The Patriots have 16 first-team All-Pro selections via the draft since 2000, which ranks behind only Carolina (18) and Seattle (17). The Patriots 63 Pro Bowl selections via the draft since 2000 is a league-leading total, followed by Dallas (62).

The Patriots have gone 17 straight seasons without being swept by a division opponent after beating each of the AFC East teams in 2017, extending the longest such streak since the 1970 NFL merger.

17

The Patriots have won nine or more games in 17 straight seasons, the most in the NFL.

The Patriots have scored on the final possession of the first half and the opening possession of the second half 22 times since 2009, first in the NFL. New Orleans is second with 16 such occurrences.

48

The Patriots finsihed tied with Philadelphia for first in the NFL with 48 offensive touchdown drives.

The Patriots are 51-13 (.797) against NFC teams since re-alignment in 2002, the best inter-conference record in the NFL during that time.

<u>62</u>

Stephen Gostkowski kicked a Patriots record 62-yard field goal in Mexico City against Oakland on Nov. 19, 2017. His previous long was from 58 yards earlier this seaosn vs. Carolina (10/1/17).

Rob Gronkowski and Tom Brady have connected on 75 touchdown passes. It is the second most connections between a quarterback and a tight end in NFL history and is fifth overall.

TOM BRADY BY THE NUMBERS

1.0

Tom Brady has the lowest interception percentage since 2015 with a 1.0 percentage. He has thrown just 17 interceptions on 1,637 pass attempts during that time.

TOM BRADY BY THE NUMBERS (continued)

Brady is the only QB with five Super Bowl wins. He joined Hall of Fame DL Charles Haley (5) as the only other NFL player with five Super Bowl wins.

Brady won his seventh conference title in 2016 and moved past DL Mike Lodish for the most Super Bowls played with seven in Super Bowl LI. Lodish played in six (four with Buffalo and two with Denver).

11

Brady played in his 11th conference championship game in 2016 to move past Gene Upshaw and George Blanda (10) for the most conference championship game appearances.

Brady set a Super Bowl record with 16 straight pass completions in Super Bowl XLVI vs. the New York Giants.

<u> 19</u>

The longest streak of consecutive pass completions by Brady in a regular season game (Sept. 10, 2015 vs. Pittsburgh), a team record.

<u>90.2</u>

The percent of quarterback keepers converted by Brady (110 of 122) for first downs (84-of-92 on third-and-2 or less and 26-of-30 on fourth-and-2 or less).

<u>4,577</u>

Brady led the NFL in 2017 with 4,577 yards at age 40 to become the oldest player to lead the NFL. The previous oldest player to lead the league in passing was Fran Tarkenton with 3,468 yards in 1978 at age 38 with Minnesota.

THE KRAFT ERA

The number of Super Bowl championships the Patriots have won since Robert Kraft purchased the team in 1994. That mark is the highest total in the NFL over that span.

The number of conference championships the Patriots have won since Robert Kraft purchased the team in 1994, an NFL record for most conference championships as an owner.

<u>17</u>

The number of division championships won by the Patriots since Kraft purchased the team in 1994.

19

The number of playoff seasons earned by the Patriots in the 24 seasons since Robert Kraft purchased the team.

41

The number of playoff games the Patriots have appeared in since 1994, the most in the NFL. Green Bay has the second most with 36.

261

The number of consecutive home games that have been sold out, including all playoff and preseason games dating back to the 1994 season opener.

296

The number of games the Patriots have won since Robert Kraft purchased the franchise in 1994. Prior to Kraft's ownership, the team had won 225 total games in its entire 34-year history from 1960-93.

BELICHICK ERA

Bill Belichick (276 wins) moved past Tom Landry for third place on the NFL

4

Bill Belichick is the first coach to lead his team to four 500-point seasons (2007, 2010-12).

<u>5</u>

Bill Belichick has won five Super Bowls as a head coach, the most Super Bowl wins by a head coach in NFL history.

The number of 14-win seasons by Bill Belichick, the most among all NFL coaches.

Super Bowl LI was Belichick's 10th Super Bowl overall, including seven as a head coach and three as an assistant coach.





23RD SEASON AS HEAD COACH • 43RD NFL SEASON

 $\textbf{Overall Record: } 276\text{-}128 \text{ (.683)} \bullet \textbf{Regular Season: } 250\text{-}118 \text{ (.679)} \bullet \textbf{Postseason: } 26\text{-}10 \text{ (.722)}$

With Patriots overall (2000-17): 239-83 (.742)

Super Bowl Titles: 7 (86, 90, 01, 03, 04, 14, 16) • **Conf. Titles:** 10 (86, 90, 96, 01, 03, 04, 07, 11, 14, 16) **Division Titles:** 21 (75, 78, 86, 89, 90, 96, 98, 01, 03, 04, 05, 06, 07, 09, 10, 11, 12, 13, 14, 15, 16, 17)

NEW ENGLAND PATRION

Bill Belichick is the only head coach in NFL history to win five Super Bowl titles. He won more regular season games [123] and more games overall [136] during a 10-year stretch [2002-11] than any other coach in NFL history. In the 2007 season, Belichick led the Patriots to the fourth undefeated and untied regular season in NFL history and the first since the NFL established a 16-game schedule in 1978. His 43 consecutive years as an NFL coach are second in NFL history to 45 by Tennessee's Dick LeBeau.



HIGHEST WINNING PCT.

Bill Belichick has recorded 276 career wins, which is third in NFL history. Belichick owns a career winning percentage of .683 which is the highest all-time, in NFL history.

TOP WINNING PERCENTAGE AMONG HEAD COACHES WITH AT LEAST 160 WINS (INCL. POSTSEASON)

HEAD COACH	TEAM(S)	YEARS	W	L	Т	PCT.
BILL BELICHICK	CLE/NE	1991-95,2000-17	276	128	0	.683
George Halas	CHI	1920-29,33-41,46-55,58-67	324	151	31	.682
Don Shula	BAL/MIA	1963-95	347	173	6	.666
Curly Lambeau	GB/CHI/WAS	1921-53	229	134	22	.630

NOTE: Winning percentage calculated using current NFL rules, counting a tie as a half-win, half-loss.

MOVING ON UP

Bill Belichick ranks third all-time in NFL history with 276 career wins.

MOST WINS NFL COACHES

TEAM(S)	YEARS	W	L	Т
BAL/MIA	1963-95	347	173	6
CHI	1920-29, 33-41, 46-55, 58-67	324	151	31
CLE/NE	1991-95,2000-17	276	128	0
DAL	1960-88	270	178	6
GB/CHI/WAS	1921-53	229	134	22
	BAL/MIA CHI CLE/NE DAL	BAL/MIA 1963-95 CHI 1920-29,3341,46-55,58-67 CLE/NE 1991-95,2000-17	BAL/MIA 1963-95 347 CHI 1920-29,3341,4655,5867 324 CLE/NE 1991-95,2000-17 276 DAL 1960-88 270	BAL/MIA 1963-95 347 173 CHI 1920-29, 3341, 4655, 5867 324 151 CLE/NE 1991-95, 2000-17 276 128 DAL 1960-88 270 178

SUPER SUCCESS

Bill Belichick has won five Super Bowls, the most by a head coach.

MOST SUPER BOWL VICTORIES

HEAD CUACH	ICAIVI	IIILES	SEASUNS
Bill Belichick	New England	5	2001, 2003, 2004, 2014, 2016
Chuck Noll	Pittsburgh	4	1974, 1975, 1978, 1979
Joe Gibbs	Washington	3	1982, 1987, 1991
Bill Walsh	San Francisco	3	1981, 1984, 1988
NOTE: Sorted by most recent championship. Super Bowls have determined NFL champion since 1966.			

MOST CONSECUTIVE DIVISION TITLES

Belichick is the first NFL coach to lead his team to nine consecutive division titles after claiming th title in 2017. Paul Brown (1950-55), Tom Landry (1966-71), Bud Grant (1973-78) and Chuck Noll (1974-79) led their teams to six straight titles.

NFL COACHES WITH THE MOST CONSECUTIVE DIVISION TITLES

Head Coach	Teams	Consecutive Division Titles
Bill Belichick	Patriots	9 (2009-2017)
Paul Brown	Cleveland	6 (1950-1955)
Tom Landry	Dallas	6 (1966-1971)
Bud Grant	Minnesota	6 (1973-1978)
Chuck Noll	Pittsburgh	6 (1974-1979)

ELITE COMPANY

Belichick is one of four NFL head coaches to win five or more championships since the league began postseason play in 1933, but the only one to win five Super Bowls. Belichick joined an exclusive club in which each of the four other members has been enshrined in the Pro Football Hall of Fame.

HEAD COACHES WITH FOUR OR MORE NFL TITLES (Listed alphabetically)

HEAD COACHES WITH F	OUR OR MORE NEL TITLES (LISTED Albhabetically)
HEAD COACH	CHAMPIONSHIP TEAM(S)
Bill Belichick	5- Patriots (2001, 03, 04, 14, 16)
Vince Lombardi	5- Green Bay Packers (1961, 62, 65, SB I, II)
George Halas	6- Chicago Bears (1921, 33, 40, 41, 46, 63)
Curly Lambeau	6- Green Bay Packers (1929, 30, 31, 36, 39, 44)

3X COACH OF THE YEAR

The Associated Press named Bill Belichick the NFL's Coach of the Year in 2010, the third time that Belichick earned the honor. He was also named Coach of the Year following the 2003 and 2007 seasons, joining Don Shula [4-time winner] and Chuck Knox as the only three-time winners.





200 WINS WITH PATS

elichick now has 214 career regular season wins with the Patriots, the fifth NFL coach to reach 200 regular season wins with one team.

NFL HEAD COACHES WITH THE MOST WINS WITH ONE TEAM

Coach	Team	W	L	T
George Halas	Chicago	318	148	31
Don Shula	Miami	257	133	2
Tom Landry	Dallas	250	162	6
Bill Belichick	Patriots	214	74	0
Curly Lambeau	Green Bay	209	104	21
Chuck Noll	Pittsburgh	193	148	1

CAREER MILESTONE FOR BELICHICK

Belichick is just the sixth NFL head coach to reach 200 career regular-season victories and his 250 regular season wins are tied with Tom Landry for the third-most regular season wins all-time.

Head Coach	Teams	W	L	<u>T</u>
Don Shula	Colts/Dolphins	328	156	6
George Halas	Bears	318	148	6
Bill Belichick	Browns/Patriots	250	118	0
Tom Landry	Cowboys	250	162	6
Curly Lambeau	Packers/Cardinals/Redskins	226	132	22

BETTER THAN AVERAGE

Belichick has led the Patriots to 17 straight seasons with a winning record (2001-2017), second all-time behind Tom Landry (1966-85), whose Dallas Cowboys accomplished the feat 20 times from 1966-85.

MOST CONSECUTIVE SEASONS WITH A WINNING RECORD

HEAD COACH	TEAM	YEARS
Tom Landry	Dallas	20 - 1966-1985
Bill Belichick	New England	17 - 2001-2017
Curly Lambeau	Green Bay	14 - 1934-1947
Curly Lambeau	Green Bay	12 - 1921-1932
George Halas	Chicago	10 - 1933-1942
John Madden	Oakland	10 - 1969-1978

10-WIN SEASONS

Belichick has coached the Patriots to 15 straight seasons with 10 or more wins after the 2017 Patriots won their 10th game at Buffalo on Dec. 3,, adding to his NFL record streak. In 2011, Belichick became the first coach in NFL history with nine straight seasons with at least 10 victories. George Seifert has the second most consecutive 10-win seasons with eight from 1989-1996 for San Francisco.

11-WIN SEASONS

Belichick extedned his NFL record to fifteen 11-win seasons after the Patriots earned their 11th win of the 2017 season at Pittsburgh on Dec. 17. Belichick has fourteen11-win seasons with New England and one with Cleveland.

NFL HEAD COACHES WITH THE MOST 11-WIN SEASONS

Bill Belichick	15
Don Shula	13
Tom Landry	10

12-WIN SEASONS

Belichick owns the NFL record among head coaches with 11 seasons of 12 or more wins. He owns the record with eight consecutive 11 win seasons (2010-16). Tony Dungy (2003-08) and Tom Landry (1976-81) are second with six straight 11-win seasons.

NFL HEAD COACHES WITH THE MOST 12-WIN SEASONS

Į	Head Coach	Team(s)	12-win Seasons
ı	Bill Belichick	NE	11
I	Don Shula	BAL, MIA	8
-	Tony Dungy	IND	6
•	Tom Landry	DAL	6
I	Marty Schottenheimer	CLE, KC, SD	5
-	Don Shula Tony Dungy Tom Landry	BAL, MIA IND DAL	8 6 6

13-WIN SEASONS

Belichick is the first head coach in NFL history with 13 or more wins in seven different seasons. George Seifert is second with four 13-win seasons.

Year	Record
2003	14-2
2004	14-2
2007	16-0
2010	14-2
2011	13-3
2016	14-2
2017	13-3

FIRST WITH 14 WINS IN 5 SEASONS

Belichick guided the Patriots to an NFL-best 14-2 record in 2016, becoming the first head coach ever to win at least 14 regular-season games in five separate seasons. Only four other coaches — San Francisco's George Seifert (3), Washington's Joe Gibbs (2), Chicago's Mike Ditka (2) and Miami's Don Shula (2) — have more than one 14-win season.

BELICHICK'S DIVISIONAL SUCCESS

HEAD COACHES WITH THE HIGHEST WINNING PERCENTAGE AGAINST DIVISION OPPONENTS

(SINCE 1970 - MINIMUM 60 GAMES)

Head Coach	Teams	W	L	T_	Win Pct.
Mike McCarthy	Green Bay	50	21	1	.701
George Allen	LA Rams/Washington	42	18	2	.700
Bud Grant	Minnesota	69	31	1	.688
Tom Landry	Dallas	101	46	0	.687
Bill Belichick	Cleveland/New England	99	51	0	.666
Marty Schottenhei	mer CLE/KC/SD/WAS	95	51	0	.651

THE HEAD COACHES WITH THE MOST WINS AGAINST DIVISION OPPONENTS SINCE 1970

Head Coach	Teams	Wins vs. Div. Opponents
Don Shula	Miami	132
Tom Landry	Dallas	101
Bill Belichick	CLE/NE	99
Dan Reeves	DEN/NYG/ATL	95
Marty Schottenheimer	CLE/KC/SD/WAS	95

DECEMBERS TO REMEMBER

Belichick is 64-13 (.831) in December with New England, the best record in December among head coaches with one team in NFL history (min. 25 games). George Seifert is second (27-6, .818).





DIVISION TITLES RECORD

Belichick guided the Patriots to the AFC East title in 2017. His 15 division titles are the most by a head coach since the 1970 merger. Don Shula is second with 11 division titles since the merger. Overall, Belichick's 15 division titles are the most in NFL history among NFL head coaches. Shula and Tom Landry are second with 13 titles.

BELICHICK'S PATRIOTS RENAISSANCE

Once head coach Bill Belichick implemented his coaching design on the Patriots, his approach has given him the best record of any NFL head coach who has coached over 40 games since 2001 (including the postseason).

NFL COACHES' RECORDS SINCE 2001

COACH	TEAM	W	L	T_	PCT.
Bill Belichick	New England	234	72	0	.765
Tony Dungy	Tampa Bay/Indianapolis	101	41	0	.711
Jim Harbaugh	San Francisco	49	22	1	.688
Bill Cowher	Pittsburgh	70	35	1	.665
Mike Tomlin	Pittsburgh	124	67	0	.649
Mike McCarthy	Green Bay	131	78	1	.626
Pete Carroll	Seattle	88	53	1	.623
Mike Martz	St. Louis	46	29	0	.613
Bruce Arians	Arizona	50	32	1	.608
Dan Quinn	Atlanta	31	20	0	.608
Andy Reid	PHIL/KC	177	116	1	.604
Sean Payton	New Orleans	112	75	0	.599

ABOVE THE CENTURY MARK

Bill Belichick has an overall record of 276-128. He joins Don Shula and George Halas as the only coaches with $100\ more$ wins than losses.

MOST WINS NFL COACHES

HEAD COACH	TEAM(S)	W	L	T
Don Shula	BAL, MIA	347	173	6
George Halas	Chicago	324	151	31
Bill Belichick	CLE, NE	276	128	0

500+ FOR THREE STRAIGHT YEARS

Belichick is the first head coach in NFL history to lead a team to three straight 500-point seasons (2010-12) and four overall (2007-589, 2010-518, 2011-513 and 2012-557). St. Louis is the only other team to have done it three times (1999-526, 2000-540, 2001-503).

1ST-TIME QBS 6-0 UNDER BELICHICK

Under head coach Bill Belichick, quarterbacks are 6-0 in their first career starts.					
QB	Game	Score			
Todd Philcox	Cleveland at LA Rams (9/20/93)	28-16 (W)			
Eric Zeier	Cleveland at Cincinnati (10/29/95)	29-26 (W)			
Tom Brady	Patriots vs. Indianapolis (9/30/01)	44-13 (W)			
Matt Cassel	Patriots at NY Jets (9/14/08)	19-10 (W)			
Jimmy Garoppolo	Patriots at Arizona (9/11/16)	23-21 (W)			
Jacoby Brissett	Patriots vs. Houston (9/22/16)	27-0 (W)			

POSTSEASON PROWESS

BEST POSTSEASON RECORDS IN NFL HISTORY

COACH	TEAM(S)	W	L	PCT.
Vince Lombardi	GB/WAS	9	1	.900
Tom Flores	Oakland	8	3	.727
Bill Belichick	CLE/NE	26	10	.722
Bill Walsh	San Francisco	10	4	.714
Joe Gibbs	Washington	17	7	.708
Jimmy Johnson	DAL/MIA	9	4	.692

MOST POSTSEASON GAMES AS A HEAD COACH

HEAD COACH	GAMES
Bill Belichick (Cleveland/New England)	36
Tom Landry (Dallas)	36
Don Shula (Baltimore/Miami)	36

PLAYOFF SUCCESS

MOST PLAYOFF WINS BY AN NFL HEAD COACH

HEAD COACH	TEAM(S)	WINS
Bill Belichick	Cleveland Browns, NE Patriots	26
Tom Landry	Dallas Cowboys	20
Don Shula	Baltimore Colts, Miami Dolphins	19
Joe Gibbs	Washington Redskins	17
Chuck Noll	Pittsburgh Steelers	16

TEN SB APPEARANCES ARE A RECORD

Super Bowl LI was Bill Belichick's 10th Super Bowl in his career, the most appearances by an NFL coach in history.

MOST SUPER BOWL APPEARANCES AS A HEAD COACH OR ASSISTANT

. !	<u> HEAD COACH</u>	.SUPER BOWLS
	Bill Belichick	.10 (seven as a head coach)
į	Dan Reeves	. 7 (four as a head coach)
	Don Shula	. 6 (six as head coach)
•	Tom Landry	. 5 (five as a head coach)
(Chuck Noll	. 5 (four as a head coach)
-	Marv Levy	.5 (four as a head coach)

11 CONFERENCE CHAMPIONSHIP GAMES

Belichick reached his 11th conference championship game as a head coach in 2016 to move past Tom Landry (10) for the most since the 1970 merger.

HEAD COACH	CONFERENCE CHAMPIONSHIPS
Bill Belichick	
Tom Landry	10
Don Shula	7
Chuck Noll	7
John Madden	6
Bill Cowher	6

SUPER COMEBACK


Belichick coached the Patriots back from a 25-point deficit to win Super Bowl LI. A comeback of that magnitude is extremely rare. There had been 2,656 games where a team led by 25 points or more in NFL history, including the postseason. Teams leading by 25 have recorded 2,647 wins, 7 losses and 2 ties, a winning percentage of .997.



BRADY NEWS & NOTES

CAREER NOTES

Tom Brady has quarterbacked the Patriots to victories in 196 of his 251 career regular season starts, compiling a .781 winning percentage and giving him the best record of any quarterback in the Super Bowl era (since 1966). Brady's 155 career wins in his first 200 starts are the most in NFL history. Peyton Manning is second with 136 wins in his first 200 career starts.



RECORDING SUCCESS

TOP WINNING PERCENTAGE IN SUPER BOWL ERA (Since 1966, Minimum 50 Starts, Regular Season Only)

PLAYER	TEAM(S)	YEARS	W	L	Т	PCT.
TOM BRADY	NE	2000-17	196	55	0	.781
Roger Staubach	DAL	1969-79	85	29	0	.746
Joe Montana	SF/KC	1979-94	117	47	0	.713

ACTIVE QUARTERBACKS WINNING PERCENTAGE

Minimum 32 Starts (two full seasons), Regular Season Only

Trimin de Course (ave run coucerie), riegular coucer ciny						
TEAM(S)	W	L	Т	PCT.		
NE	196	55	0	.781		
SEA	65	30	1	.682		
PIT	135	63	0	.682		
GB	94	48	0	.662		
IND	43	27	0	.614		
ATL	95	63	0	.601		
BAL	92	62	0	.597		
CIN	63	44	2	.587		
SF/KC	88	62	1	.586		
CAR	62	45	1	.579		
SD/NO	142	106	0	573		
	TEAM(S) NE SEA PIT GB IND ATL BAL CIN SF/KC CAR	TEAM(S) W NE 196 SEA 65 PIT 135 GB 94 IND 43 ATL 95 BAL 92 CIN 63 SF/KC 88 CAR 62	TEAM(S) W L NE 196 55 SEA 65 30 PIT 135 63 GB 94 48 IND 43 27 ATL 95 63 BAL 92 62 CIN 63 44 SF/KC 88 62 CAR 62 45	TEAM(S) W L T NE 196 55 0 SEA 65 30 1 PIT 135 63 0 GB 94 48 0 IND 43 27 0 ATL 95 63 0 BAL 92 62 0 CIN 63 44 2 SF/KC 88 62 1 CAR 62 45 1		

11 AFC CHAMPIONSHIP GAME APPEARANCES

The Patriots have reached 11 conference championship games in the Tom Brady - Bill Belichick era (since 2001 with Brady starting at QB). The Patriots have made 11 title games in the 15 seasons with Brady as the starter.

BRADY ALL-TIME LEADER

MOST CAREER WINS BY A STARTING NFL QUATERBACK (REGULAR SEASON AND POSTSEASON)

Quarterback	Teams	Wins
Tom Brady	NE	221 (196 reg. season/25 postseason)
Peyton Manning	IND/DEN	200 (186 reg. season/14 postseason)
Brett Favre	ATL/GB/NYJ/MIN	199 (186 reg. season/13 postseason)
John Elway	DEN	162 (148 reg. season/14 postseason)

MOST GAMES OVER .500 (INCLUDING PLAYOFFS)

Games Over .500	Quarterback	W	L	<u>T</u>
157	Tom Brady	221	64	0
108	Peyton Manning	200	92	0

SEVEN 30-TD SEASONS

Brady has seven 30-touchdown seasons overall. The only other Patriots quarter-back to have a 30-touchdown season was Vito "Babe" Parilli in 1964 when he led the AFL with 31. Brady is one of four quarterbacks in NFL history to have 30 or more touchdown passes in at least seven seasons and one of six quarterbacks in NFL history with three or more straight seasons with 30 or more touchdowns.

MOST SEASONS WITH 30-PLUS TOUCHDOWN PASSES

TUUCHUUWW PASSES	
Brett Favre	9
Peyton Manning	
Drew Brees	
TOM BRADY	7
Aaron Rodgers	
Philip Rivers	5
Dan Marino	4
Tony Romo	4
Eli Manning	
Kurt Warner	

CONSECUTIVE 30 TOUCHDOWN SEASONS

	20140	
Drew Brees 9		
Brett Favre5	5 (1994-98)	
Peyton Manning5	5 (2009-10, 12-14))
TOM BRADY	3 (2010-2012)	
TOM BRADY 3 Dan Marino 3		
	3 (1984-86)	

PILING UP THE WINS

Most regular season wins by a QB in NFL history (Regular season only)

	()	,,			
RK	NAME	W	L	T_	PCT.
1.	Tom Brady	196	55	0	.781
2t.	Brett Favre	186	112	0	.624
2t.	Peyton Manning	186	79	0	.702
4.	John Elway	148	82	1	.643
5.	Dan Marino	147	93	0	613
6.	Drew Brees	142	106	0	.573
7.	Ben Roethlisberger	135	63	0	.682
8.	Fran Tarkenton	124	109	6	.531
9.	Johnny Unitas	119	64	4	.647
10.	Joe Montana	117	47	0	.713
11.	Eli Manning	111	103	0	.519
12.	Terry Bradshaw	107	51	0	.677
13.	Philip Rivers	106	86	0	.552
14.	Warren Moon	102	101	0	.510

FOUR 35-TD SEASONS

Brady, who led the NFL in 2015 with 36 touchdowns, is one of four NFL quarterbacks with at least 35 touchdowns passes in four different seasons.

C	BS WITH TH	MOST 35+ PASSING TOUCHDOWNS IN NFL HISTORY
	PLAYER	35+ TD SEASONS

PLATER	35+ ID SEASONS
Tom Brady	4 (50-2007, 36-2010, 39-2011, 36-2015)
Peyton Manning	4 (49-2004, 37-2012, 55-2013, 39-2014)
Drew Brees	4 (46-2011, 43-2012, 39-2013, 37-2016)
Aaron Rodgers	4 (45-2011, 39-2012, 38-2014, 40-2016).
Brett Favre	3 (38-1995, 39-1996, 35-1997)





BRADY AVG. 261.5

NFL PLAYERS TO AVG. 250 YARDS PER GAME

	(Minimum 50 Games)	
PLAYER	TEAM	YARDS/GAME
Drew Brees	SD/NO	282.9
	1ĎET	
Peyton Manning	IND/DEN	270.5
	ÁTL	
	NE	
	STL/ARI	
Aaron Rodgers	GB	258.4
	LA CHAR	
	erPITT	
Carson Palmer	CIN/OAK/ARI	254.1
	Miamíi	

ECLIPSING 3K

Brady reached 3,000 passing yards in 2017 for the 15th time.

NFL RECORD FOR MOST 3,000-YARD SEASONS

18	Brett Favre
16	Peyton Manning
15	Tom Brady
15	Drew Brees
13	Dan Marino
13	Eli Manning

BRADY 4,000-YARD SEASONS

Brady (4,577) reached 4,000 yards in 2017 for the ninth time in his career. **ALL-TIME 4,000 YARD PASSING SEASONS**

14 Peyton Manning

12 Dréw Brees

9 Tom Brady Philip Rivers

Matthew Stafford

Matt Ryan 6 Dan Marino

6 Brett Favre

6 Aaron Rodgers

Carson Palmer, Eli Manning

PATRIOTS TOP PASSING YARDS/SEASON

Yards	Player	Year
5,235	Tom Brady	2011
4,827	Tom Brady	2012
4,806	Tom Brady	2007
4,770	Tom Brady	2015
4,577	Tom Brady	2017
4,555	Drew Bledsoe	1994
4,398	Tom Brady	2009
4,343	Tom Brady	2013
4,110	Tom Brady	2005
4,109	Tom Brady	2014
4,086	Drew Bledsoe	1996

Brady has thrown four or more touchdowns in 28 games - 22 four-TD games, four five-TD games and two six-TD games. The Patriots are 27-1 when Brady throws four or more TD passes. He has two 4-TD games in 2017.

MOST GAMES WITH 4+ TOUCHDOWN PASSES

PLAYER	4+ TD GAMES
1. Peyton Manning	35
2. Drew Brees	31
3. Tom Brady	28
4. Brett Favre	23
5. Dan Marino	21
Aspen Dedgene	0.4

Aaron Rodgers 21 MOST GAMES WITH 4+ TDS AND NO INTERCEPTIONS

PLAYER	GAMES
Tom Brady	22
Drew Brees	21
Peyton Manning	18
Aaron Rodgers	16
Brett Favre	12



<mark>65,000 Yar</mark>i

Tom Brady (66,159) became the fourth NFL player to reach 65,000 passing yards and is fourth all-time on the NFL's passing list. He reached 65,000 passing yards in the win at Buffalo on Dec. 3, 2017

Player	Passing vards
1. Peyton Manning	71,940
2. Brétt Favre	71,838
3. Drew Brees	70,445
4. Tom Brady	66,159
5. Dan Marino	61,361
6. Eli Manning	51,682
7. John Elway	51,475
8. Ben Roethlisberger	51,065
9. Philip Rivers	50,348
10. Warren Moon	49,325

Brady ranks first in touchdown-to-interception ratio among quarterbacks with 400 career TD passes. He ranks second in TD-to-INT ratio overall, behind only Aaron Rodgers (4.01).

BRADY TOPS 400 CLUB IN TD/INT RATIO NFL All-Time Rank in Parentheses

<u>Player</u>	Touchdowns	Interceptions	Ratio
Tom Brady	488 (3t)	160 (53t)	3.05 (2)
Peyton Manning	539 (1)	251 (9)	2.15 (7)
Drew Brees	488 (3t)	228 (14t)	2.14 (8)
Dan Marino	420 (5)	252 (8)	1.67 (26)
Brett Favre	508 (2)	336 (1)	1.51 (35)

400-TD CLUB

Tom Brady is one of five NFL players with at least 400 career touchdowns.

MOST CAREER TOUCHDOWN PASSES (regular season only) Bold active players

RANK	NAME	TOUCHDOWNS
1.	Peyton Manning	539
2.	Brett Favre	508
3t.	Tom Brady	488
3t.	Drew Brees	488
5.	Dan Marino	420

ONE OF FOUR WITH 500 TOTAL TDS; HAS RECORD FOR TD PASSES WITH ONE TEAM

Brady is third in NFL history in all-time touchdown passes (regular season and playoffs) and ranks first for most touchdowns with one team.

ALL-TIME TOUCHDOWN PASS LEADERS (INCLUDING PLAYOFFS)

Player	Years	Team(s)	Total TD	Reg. Season	Playoffs
Peyton Manning	1998-2015	IND/DEN	579	539	40
Brett Favre	1991-2010	ATL/GB/NYJ/MIN	l 552	508	44
Tom Brady	2000-Present	NÉ	551	488	63
Drew Brees	2001-present	SD/NO	512	488	24
Dan Marino	1983-1999	MIÁ	452	420	32
Eli Manning	2004-present	NYG	357	339	18
Roethlisberger	2004-present	PITT	354	329	25
Fran Tarkenton	1961-1978	MIN/NYG	353	342	11
Philip Rivers	2004-present	LA Chargers	353	342	11
Aaron Rodgers	2005-present	GB	349	313	36
MOST TOUCH	IDOWN PASSES	S WITH ONE TO	EAM (INCL	UDING PLA	YOFFS)

141001 1000110	01111.70000			10200111012	
Player	Years	Team(s)	Total TD	Reg. Season	Playoffs
Tom Brady	2000-Present	t NE	551	488	63
Brett Favre	1992-2007	GB	481	442	39
Dan Marino	1983-1999	MIA	452	420	32
Drew Brees	2006-present	NO	430	408	22
Peyton Manning	1998-2010	IND	428	399	29





TD PERFORMANCES

Brady has thrown six touchdowns in a game two times and is one of eight NFL players to have thrown at least six touchdowns in a game two times. Brady threw six touchdowns at Miami (10/21/07) and vs. Tennessee (10/18/09).

NFL PLAYERS WITH AT LEAST TWO 6+TD GAMES

AFERS WITH AT LEAST TWO 6+TD GAME
6+TD GAMES
3 (Two 6 TD games and one 7 TD Game)
2 games with 7 touchdowns
2 [1 game with 7 and 1 with 6 TDs)
2 [1 game with 7 and 1 with 6 TDs)
2 games with 6 touchdowns
2 games with 6 touchdowns PLAYER
Peyton Manning George Blanda Y.A. Tittle Drew Brees Tom Brady
Charley Johnson
Ben Roethlisberger Aaron Rodgers

FRANCHISE LEADING PASSER

PATRIOTS ALL-TIME LEADING PASSERS					
PLAYER	YEARS	ATT	COMP	YARDS	
Tom Brady	2000-17	8,805	5,629	66,159	
Drew Bledsoe	1993-01	4,518	2,544	29,657	
Steve Grogan	1975-90	3.593	1.879	26.886	

NFL FRANCHISE WINS LEADER

Brady has 196 career regular season wins with the Patriots, the most by a starting quarterback with one team. Brady set the record with his 161st win in his 208th game, breaking Brett Favre's record of 160 wins with the Packers (253 starts).

MOST WINS AS A STARTING QUARTERBACK FOR ONE TEAM

Player	Wins	<u>Team</u>
Tom Brady	196	New England
Brett Favre	160	Green Bay
John Elway	148	Denver
Dan Marino	147	Miami
Peyton Manning	141	Indianapolis

BRADY NEARING MARK FOR WINS OVERALL

Brady has the most wins by an NFL quarterback with 221 overall career wins. His 220 wins are second all-time amonf NFL players.

MOST WINS BY AN NFL PLAYER (INCLUDING POSTSEASON GAMES)

Player	Wins
Adam Vinatieri	225
Tom Brady	221
George Blanda	218
Jerry Rice	211
Gary Anderson	210
Peyton Manning	201
Brett Favre	201
Morten Andersen	194

BRADY 300-YARD GAMES

Brady has 82 NFL games with 300 or more yards passing and the Patriots are 68-14 in those games. He is one of three players with at least eighty 300yard games.

NFL QUARTERBACK 300-YARD GAMES (*ACTIVE)

PLAYER	300-YARD GAI
Drew Brees*	109
Peyton Manning	93
Tom Brady*	82
Dan Marino	63
Brett Favre	62
Philip Rivers*	57

Brady had a career-best eleven 300-yard games in the 2011 season, tied for third in NFL history behind Drew Brees (13 in 2011) and Peyton Manning (12 in 2013).

NO PLACE LIKE HOME

Brady has the best record at home as a starting QB in NFL history.

PLAYER	TEAM(S)	W	L	Т	PCT.
Tom Brady	NE	124	21	0	.855
Terry Bradshaw	PIT	75	14	0	.843
John Elway	DEN	104	25	0	.806

BRADY'S COMEBACKS

Brady has engineered 53 career game-winning performances to lead his team to a victory from a fourth quarter deficit or tie.

to a victor	to a victory from a fourth quarter deficit or tie.									
				REMAINI			SING			
DATE		OPP.	SCORE	IN REG.	ATT	CMP	YDS	TD	INT	FINAL
12/17/17	at	PIT	16-24	15:00	8	4	75	0	0	27-24
09/24/17		HOU	28-33	2:24	7	5	93	1	0	36-33
02/05/17		ATL**	9-28	15:00	27	21	246	1	0 (ot) 34-28
11/27/16	at	NYJ	13-17	10:17	15	10	132	1	0	22-17
11/15/15	at	NYG	17-23	15:00	18	11	193	1	1	27-26
10/25/15		NYJ	16-17	15:00	17	14	150	2	0	30-23
02/01/15		SEA**	14-24	15:00	15	13	124	2	0	28-24
01/10/15		BAL*	28-28	15:00	8	9	72	1	0	35-31
12/21/14	at	NYJ	10-13	15:00	6	3	26	0	1	17-13
12/07/14	at	SD	13-14	15:00	8	7	112	1	0	23-14
12/08/13		CLE	3-19	15:00	20	16	142	2	0	27-26
12/01/13	at	HOU	21-24	15:00	12	8	87	0	0	34-31
11/24/13		DEN	21-24	15:00	19	12	100	1	0	(ot) 34-31
10/13/13		NO	23-27	1:13	5	7	70	1	0	30-27
09/08/13	at		20-21	4:31	7	7	36	0	0	23-21
10/21/12		NYJ	23-26	1:37	9	13	95	0	0	(ot) 29-26
09/30/12	at	BUF	21-21	15:00	7	4	78	2	0	52-28
01/22/12	uu	BAL*	16-20	15:00	6	3	20	0	1	23-20
12/24/11		MIA	17-17	15:00	11	8	120	0	Ö	27-24
10/16/11		DAL	13-16	5:13	9	11	87	1	0	20-16
		GB	21-27	13:49	6	5	82	1	0	31-27
12/19/10	o+	DET	24-24	15:00	5	5	86	2	0	45-24
11/25/10	аl							1		
10/17/10		BAL	10-20	14:53	24	16	156		1	(ot) 23-20
09/14/09		BUF	13-24	5:32	13	11	112	2	0	25-24
12/29/07	at	NYG	23-28	15:00	12	8	130	1	0	38-35
12/03/07	at	BAL	17-24	14:25	17	7	113	1	0	27-24
11/25/07		PHI	24-28	15:00	16	11	109	0	0	31-28
11/04/07	at	IND	10-20	9:42	10	8	144	2	0	24-20
01/14/07	at	SD*	13-21	8:35	14	9	122	1	1	24-21
12/03/06		DET	13-21	13:07	15	14	101	0	0	28-21
11/26/06		CHI	10-10	14:46	7	6	98	1	0	17-13
09/10/06		BUF	14-17	15:00	6	3	58	0	1	19-17
11/13/05	at	MIA	15-16	2:53	2	2	76	1	0	23-16
10/30/05		BUF	7-16	10:07	4	4	69	0	0	21-16
10/09/05	at	ATL	28-28	3:52	2	2	17	0	0	31-28
09/25/05	at	PIT	10-13	14:19	12	12	167	0	0	23-20
02/06/05		PHI**	14-14	15:00	4	2	33	0	0	24-21
10/03/04	at	BUF	17-17	15:00	4	2	8	1	0	31-17
02/01/04		CAR**	29-29	1:08	5	4	47	0	0	32-29
01/10/04		TEN*	14-14	15:00	11	6	27	0	0	17-14
11/30/03	at	IND	31-31	10:21	6	3	31	1	0	38-34
11/23/03	at	HOU	13-20	3:11	14	10	133	1	0	(ot) 23-20
11/03/03	at	DEN	23-26	2:51	4	5	58	1	0	30-26
10/19/03	at	MIA	13-13	15:00	10	7	147	1	0	(ot) 19-13
10/05/03		TEN	24-27	4:40	1	1	15	0	0	38-30
12/29/02		MIA	13-24	4:59	13	8	69	1	0	(ot) 27-24
11/10/02	at	CHI	19-30	5:16	14	9	116	2	0	33-30
09/22/02		KC	38-38	0:00	5	4	46	0	0	(ot) 41-38
02/03/02		STL**	17-17	1:21	8	5	53	0	0	20-17
01/19/02		OAK*	3-13	15:00	27	20	138	0	0	(ot) 16-13
12/16/01	at	BUF	6-9	5:57	13	9	116	0	0	(ot) 12-9
12/02/01	at	NYJ	14-16	15:00	7	6	56	0	0	17-16
10/14/01		SD	16-26	8:48	18	13	130	1		(ot) 29-26
1-, 1, 5,	,					* D' '				,,

[^]Statistics are from the time noted until the end of the game * Divisional Playoffs ** Super Bowl





ATE GAME

Brady now has eight career games in which he threw a game-winning touchdown pass in the final minute of the game to turn a Patriots deficit into a Patriots win.

*Champaign, III.

11/3/03 at Denver W

The Patriots trailed 26-23 when Brady threw an 18-yard touchdown to David Givens with 30 seconds left to give the Patriots a 30-26 win.

12/3/07 at Baltimore W 27-24
The Patriots trailed 24-20 when Brady threw an 8-yard touchdown to Jabar Gaffney with 44 seconds left to give the Patriots a 27-24 win.

vs. Buffalo W

The Patriots trailed 24-19 when Brady threw a 16-yard touchdown to Ben Watson with 50 seconds left to give the Patriots a 25-24 win.

10/16/11 vs. Dallas

The Patriots trailed 16-13 when Brady threw an 8-yard touchdown pass to Aaron Hernandez with 22 seconds left to give the Patriots a 20-16 win.

10/13/13 vs. New Orleans W 30-27
The Patriots trailed 27-23 when Brady threw a 17-yard touchdown pass to Kenbrell Thompkins with five seconds left to give the Patriots a 30-27 win.

12/08/13 vs. Cleveland W 27-26

The Patriots trailed 26-21 when Brady threw a 1-yard touchdown pass to Danny Amendola with 31 seconds left to give the Patriots a 27-26 win.

09/24/17 vs. Houston W 36-33

The Patriots trailed 33-28 with 2:24 to play when Brady threw a 25-yard touch-down pass to WR Brandin Cooks with 23 seconds to play give the Patriots the lead and then added a two-point play to Cooks for a 36-33 victory.

42 GAME-WINNING DRIVES

Brady has 42 game-winning drives in the fourth quarter or overtime in the regular season.

MOST GAME WINNING DRIVES IN THE FOURTH QUARTER OR OVERTIME (Dogular Season since 1970)

PLAYER	TEAMS	4TH QTR GAME-WINNING DRIVES
1. Peyton Manning	IND/DEN	54
Dan Marino	Miami	47
Brett Favre	GB/NYJ/MIN	43
4. Tom Brady	New England	42
5. Drew Brees	SD/NO	41
John Elway	Denver	40
7. Warren Moon	HOU/MIN/SE	A/KC 35

55 -THREE TD; NO INT

Brady had his 55th game with at least three touchdowns and no interceptions in the win at Oakland (11/19/17) The Patriots are 53-2 (.963) in such games.

PLAYER **GAMES WITH 3+ TD PASSES/0 INT.**

Tom Brady	55
Peyton Manning	51
Drew Brees	42
Aaron Rodgers	41
Brett Favre	36

TOM BRADY'S RECORD AS A START

	REG. SEASON	PLAYOFFS	TOTAL
	196-55		
Home:		17-3.	124-21
Road:		8-6*.	97-43
By Yardage Tota	ıl		
Less than 200:		4-1 .	41-17
200-299:		12-5.	102-30
300 or more:	68-14		77-17
Other Records			
On Artificial Turf:		14-5.	137-24
Temp Below 40:	40-6	13-2.	
Thanksgiving or la	ater: 74-18.	25-9.	99-27
Leading at Halftir			
Leading after 3 G	trs: 164-10.	16-3.	180-13
Overtime:	9-4	2-0.	11-4
Passer rating >1	00.0: 111-7	12-0.	123-7
*-Includes seven Suns	n Dowle at noutnel city	96	

Includes seven Super Bowls at neutral sites

68 DIFFERENT

Brady connected with TE Dwayne Allen on an 11-yard touchdown pass in the second quarter of the win over Denver (11/12/17). Brady has thrown a touchdown pass to 68 different players.

MOST TOUCHDOWN TARGETS BY AN NFL QUARTERBACK

QUARTERBACK	TD TARGET
Vinny Testaverde	70
Tom Brady	68
Steve DeBerg	62
Brett Favre	61

13-WIN SEASONS

Brady has amassed six separate seasons with 13 or more wins, tied with Peyton Manning for most in NFL history. Brady's six are the most with one team, as Manning had four 13-win seasons with Indianapolis and two with Denver.

STARTING QBS WITH THE MOST 13-WIN REGULAR SEASONS IN NFL HISTORY

PLAYER	SEASONS
Tom Brady	6
Peyton Manning	6
Brett Favre	3
Joe Montana	3
Drew Brees	2

12-WIN SEASONS

Since entering the NFL in 2000, Tom Brady's teams have reached 12 regular-season wins in 12 different seasons, the most in NFL history.

STARTING QBS WITH THE MOST 12-WIN REGULAR SEASONS IN NFL HISTORY

PLAYER	SEASON
Tom Brady	12
Peyton Manning	11
Brett Favre	6
John Elway	4
Jim Kelly	4

Tom Brady earned his NFL record 15th division championship in 2017.

QUARTERBACK	CAREER DIVISION TITLES
Tom Brady	15
Peyton Manning	12
Joe Montana	9

DECEMBERS TO REMEMBER

Brady is 58-11 (.841) in December, the second-best winning percentage in December among quarterbacks in the Super Bowl era. Roger Staubach is first (17-3, .850). Brady's 58 December wins are the most in NFL history, followed by 52 by Brett Favre and 49 by Peyton Manning.





WINS IN 200 STARTS

Brady had 155 career regular season wins in his first 200 regular season starts (.775 win pct.). Peyton Manning is second with 136 victories in his first 200 starts.

MOST WINS BY A STARTING QB THROUGH 200 REGULAR SEASON STARTS

Wins Through 200 S
155
136
125
124

FOURTH TO REACH 5,000 COMPLETIONS

Brady now has the fourth-most completions by an NFL quarterback.

MOST PASS COMPLETIONS IN NFL HISTORY

1. Brett Favre	6,300
2. Drew Brees	6,200
3. Peyton Manning	6,125
4. Tom Brady	5,629
5. Dan Marino	4,967

THIRD-BEST **G**B

Brady owns the third-highest QB rating in NFL history			
PLAYER	YEARS	TEAM	RATING
Aaron Rodgers	2005-17	Green Bay	103.8
Russell Wilson	2012-17	Seattle	98.8
Tom Brady	2000-17	New England	97.6
Tony Romo	2004-16	Dallas	97.1
Steve Young	1985-99	TB/SF	96.8
Drew Brees	2001-17	SĎ/NO	96.7
Peyton Manning	1998-15	INĎ/DEN	96.5
Kirk Cousin	2012-17	Washington	94.8

SIX STRAIGHT WITH NO PICKS

Brady ended a streak of six straight games without an interception at Tampa Bay [10/5/17]. To that point he had thrown 264 straight passes without an interception.

BRADY'S MOST CONSECUTIVE STARTS WITHOUT AN INT. 11 Tom Brady (10/24/10-01/02/11)* (NFL Record) 6 Tom Brady (12/18/16-10/05/17)

BRADY CONSECUTIVE PASSES WITHOUT AN INTERCEPTION

358* (NFL Record) 264

201 196

190 183

ROAD WINNER

The win over Denver on Nov. 12, 2017 was Brady's 86th road victory, breaking a tie with Peyton Manning (85) for the most in NFL history. Brady now has 89 road wins, including a 7-1 road record in 2017.

MOST 5 TD PERFORMANCES

MOST CAREER GAMES WITH FIVE TOUCHDOWN PASSES Drew Brees 10

Peyton Manning 9 Tom Brady 6 Dan Marino

BRADY EXTENDS DIVISION TITLE MARK

Brady extended his NFL record by leading the Patriots to their ninth straight division title in 2017.

NFL RECORD FOR MOST CONSECUTIVE DIVISION TITLES BY A STARTING QB

<u> Player</u>	<u>l eam</u>	Consecutive Division Little
Tom Brady	Patriots	9 (2009-2017)
Terry Bradshaw	Steelers	6 (1974-1979)
Fran Tarkenton	Vikings	6 (1973-1978)

NFL RECORD FOR MOST DIVISION TITLES

Player	Career Division Titles
Tom Brady	15
Peyton Manning	12
Joe Montana	9
Brett Favre	8
Terry Bradshaw	7
John Elway	7

MOST TD THROWS COACH/QB TANDEM

Brady has thrown 488 career touchdowns under head coach Bill Belichick, the most touchdowns among any head coach/starting quarterback tandem. MOST TDS/QB TANDEMS (Regular Season Only)

Quarterback/Head Coach	Team	Touchdowns
Tom Brady/Bill Belichick	NE	488
Drew Brees/Sean Payton	NO	365
Dan Marino/Don Shula	MIA	352
Aaron Rodgers/Mike Mccarthy	GB	313

BRADY UNDEFEATED AGAINST

Brady is undefeated against seven teams - Atlanta (5-0), Chicago (4-0), Dallas (4-0), Detroit (4-0), Jacksonville (5-0), Minnesota (4-0) and Tampa Bay (4-0). Brady is most successful against Buffalo, with a 28-3 career record and the non-divisional team he has beaten the most is Indianapolis (10-3).





NO PLACE LIKE HOME

Brady made his 100th career home start against Chicago on Oct. 26, 2014. The win over Chicago gave Brady an 87-13 home record in his first 100 home starts, the best in NFL history since the merger for a quarterback with at least 50 starts.

BEST HOME REGULAR SEASON STARTING RECORDS [MINIMUM 40 STARTS]

Player W L PC1	
Tom Brady 107 18 (.85	6)
Terry Bradshaw 67 12 (.84)	3)
Roger Staubach 49 10 (.83	1)
John Elway 95 23 (.80)	5)
Aaron Rodgers 56 14 (.80)	D)
Joe Flacco 58 19 (.755	3)

BEST HOME REGULAR SEASON STARTING RECORD IN FIRST 100 STARTS

Player	W	L	PCT.
Tom Brady	87	13	(.870)
Brett Favre	82	18	(.820)
John Elway	77	23	(.770)
Peyton Manning	74	26	(.740)

WINNINGEST COACH/QB TANDEM

Bill Belichick and Tom Brady have the best winning percentage and most wins for a head coach/starting quarterback tandem since the 1970 merger.

WINNINGEST COACH/QB TANDEMS SINCE 1970

(Regular Season Only - by winning percentage)

Quarterback/Head Coach	Team	W	L	T	Pct.
Tom Brady/Bill Belichick	NE	196	55	0	.781
Peyton Manning/Tony Dungy	IND	85	27	0	.759
Ken Stabler/John Madden	OAK	60	19	1	.756
Jim McMahon/Mike Ditka	CHI	46	15	0	.754

WINNINGEST COACH/QB TANDEMS SINCE 1970

(Regular Season Only - by victories)

Quarterback/Head Coach	Team	W	L	T	Pct.
Tom Brady/Bill Belichick	NE	196	55	0	.781
Dan Marino/Don Shula	MIA	116	68	0	.630
Terry Bradshaw/Chuck Noll	PIT	107	51	0	.677
Ben Roethlisberger/Mike Tomlin	PIT	106	52	0	.671
Drew Brees/Sean Payton	NO	105	69	0	.603

WINNINGEST COACH/QB TANDEMS

(Notable Combinations)

(
Quarterback/Head Coach	Wins	Playoff Apps	NFL Titles
Tom Brady/Bill Belichick	196	15	5
Dan Marino/Don Shula	116	7	0
Terry Bradshaw/Chuck Noll	107	10	4
Ben Roethlisberger/Mike Tomlin	106	8	1
Drew Brees/Sean Payton	106	6	1
Roger Staubach/Tom Landry	85	10	2
Bart Starr/Vince Lombardi	77	6	5
Joe Montana/Bill Walsh	75	7	3

MOST STARTS UNDER ONE HC

Brady made his 185th career start at Carolina on Nov. 18, 2013, all under Bill Belichick. It is the most starts by a quarterback under one head coach in NFL history. Brady surpassed Dan Marino, who had 184 career starts under head coach Don Shula. Brady now has 251 career starts under Belichick.

HOME FIELD ADVANTAGE

Brady won his 100th regular season at Gillette Stadium on Dec. 24, 2017, when the Patriots beat Buffalo, 37-16. He is the only NFL quarterback with 100 wins in a stadium. He now has 101 wins at Gillette Stadium. John Elway is next with 95 wins at Mile High stadium.

HOME FIELD ADVANTAGE II

Brady is 70-8 overall at home in the regular season since 2007. That is more wins than five teams have (home and away) combined during that span.

Tampa Bay - 68
Oakland - 66
Jacksonville - 63
Los Angeles Rams - 57
Cleveland - 48

HOME COOKIN'

The quarterbacks with the most regular season touchdown passes at a single stadium in NFL history:

Player	Team	Stadium	TD Passes
Drew Brees	New Orleans	Mercedes-Benz Superdome	231
Tom Brady	New England	Gillette Stadium	229
Brett Favre	GB/MIN	Lambeau Field	214

15 GAMES WITH 300 YARDS, 4 TDS & 0 INTS

Brady had his 15th NFL game with 300 yards, four touchdowns and no interceptions vs. Houston (9/24/17), second in NFL history to the 18 such games by Drew Brees.

NFL RECORD FOR ATTEMPTS BETWEEN INTS

Brady attempted 358 consecutive regular-season passes without an interception, a streak spanning from Oct. 17, 2010-Sept. 1, 2011. Brady eclipsed Bernie Kosar's record on Dec. 26, 2010 at Buffalo.

MOST CONSECUTIVE PASS ATTEMPTS WITHOUT AN INTERCEPTION

Att	Quarterback (Teams)	Seasons
358	Tom Brady (Patriots)	2010-11
312	Alex Smith (Kansas City)	2015
308	Bernie Kosar (Cleveland)	1990-91
305	Drew Brees (New Orleans)	2015-16
294	Bart Starr (Green Bay)	1964-65
292	Alex Smith (Kansas City)	2016-17
279	Jeff George (IND/ATL)	1993-94
277	Rich Gannon (Oakland)	2001
272	Matt Ryan (Atlanta)	2011-12

PLAYER OF THE WEEK HONORS

Brady has earned an NFL-record 30 Player of the Week honors after winning the award in Week 2, 3 and 10 of the 2017 season. Brady has earned at least three awards in one season five times (2007, 09, 11, 12 and 17). Brady was named Offensive Player of the Month for November in 2017. It is his 10th Player of the Month award, the most in NFL history. Peyton Manning is second with eight.

CAREER PLAYER OF THE WEEK AWARDS

CAREER PLAYER OF THE WEEK AWARDS			
Player	Career	Team F	POW Awards
Tom Brady	2000-present	Patriots	30
Peyton Manning	1998-present	Colts/Broncos	27
Dan Marino	1983-1999	Dolphins	18
Brett Favre	1991-2010	Packers, Jets, Vikin	gs 16
John Elway	1983-1998	Broncos	15





BEST TD/INT RATIO IN NFL HISTORY

Brady threw 28 touchdown passes and just two interceptions in 2016 for an NFL-best single-season TD/INT ratio 14.0. Brady has 26 touchdown to four interceptions in 2017 for a 6.5 ratio.

(MINIMUM OF 20 TOUCHDOWNS)

PLAYER	TD/INT	RATIO
Tom Brady (NE-2016)	28/2	14.00
Nick Foles (Philadelphia -2013)	27/2	13.50
Tom Brady (NE-2010)	36/4	9.00
Aaron Rodgers (GB-2014)	38/5	7.60
Aaron Rodgers (GB-2011)	45/6	7.50
Tom Brady (NE-2007)	50/8	6.25

MOST GAMES PLAYED AS A PATRIOT

Brady passed Bruce Armstrong at Dallas (10/11/15) with his 213th game played in a Patriot uniform.

Player	Games Playe	
Tom Brady	253	
Bruce Armstrong	212	
Julius Adams	206	

SECOND PATRIOT WITH 200 STARTS

Brady (251) is the second New England Patriots player to start in at least 200 games. Patriots Hall of Fame OL Bruce Armstrong started in 212 games during his career.

200-PLUS STARTS

Brady is one of 10 NFL quarterbacks with at least 200 career starts in the regular season.

MOST NFL STARTS BY AN NFL QUARTERBACK

Player	Starts
Brett Favre	298
Peyton Manning	265
Tom Brady	251
Drew Brees	248
Dan Marino	240
Fran Tarkenton	239
John Elway	231
Vinny Testaverde	214
Eli Manning	214
Warren Moon	203

ELITE COMPANY

Brady (251 starts in the regular season and 34 postseason starts) and Pro Football Hall of Famer Jerry Rice (284 regular season starts and 29 postseason starts) are the only NFL players with at least 200 regular-season starts and at least 25 postseason starts.

40 YEAR-OLD QUARTERBACKS

Brady joined just 12 other quarterbacks since the 1970 merger to start an NFL game past the age of 40. The oldest player to attempt a pass in a game was George Blanda at age 48 as a member of the Oakland Raiders in the final game of his career on Dec. 21, 1975. Blanda finished with one completion on three attempts for 11 yards. Brady is the fourth Patriots player to play at 40, joining Doug Flutie (43 in 2005), Vinny Testaverde (43 in 2006) and Junior Seau (40 in 2009).

40 YEAR OLDS TO START AT QB SINCE 1970

Player	Age at Last Start	Date of Last Start
Steve DeBerg/ATL	44 years, 9 mos.	10/25/1998 at NYJ
Warren Moon/KC	44 years, 0 mos.	11/26/2000 at SD
Vinny Testaverde/CAR	44 years, 0 mos.	12/9/2007 at JAX
Doug Flutie/SD	42 years, 2 mos.	1/2/2005 vs. KC
Earl Morrall/MIA	41 years, 6 mos.	12/1/1975 vs. NE
Brett Favre/MIN	41 years, 2 mos.	12/20/2010 vs. CHI
Len Dawson/KC	40 years, 5 mos.	12/7/1975 vs. SD
Vince Evans/OAK	40 years, 5 mos.	12/3/1995 vs. KC
Johnny Unitas/SD	40 years, 5 mos.	10/7/1973 at PIT
Matt Hasselbeck/IND	40 years, 3 mos.	12/27/2015 at MIA
Sonny Jurgensen/WAS	40 years, 3 mos.	12/15/1974 vs. CHI
Brad Johnson/DAL	40 years, 1 mos.	11/2/2008 at NYG

In NFL history, 13 other QBs aged 40+ have started at least 1 game.

STARTING QUARTERBACKS AT AGE 40-OR-OLDER NFL HISTORY

Player	W-L	TD-INT	Rating
Brett Favre	13-12	36-25	90.2
Tom Brady	13-3	32-8	102.8
Warren Moon	11-14	37-25	80.4
Vinny Testaverde	8-17	24-32	72.3
Matt Hasselbeck	5-3	9-5	84.0
Doug Flutie	3-3	10-4	80.4
Sonny Jurgensen	3-1	11-5	94.5
Charlie Conerly	2-1	7-6	61.8
Earl Morrall	2-0	6-6	74.2
Len Dawson	1-4	5-4	90.0
Vince Evans	1-2	6-8	71.5
Brad Johnson	1-2	2-5	50.5
Johnny Unitas	1-3	3-7	40.0
Steve DeBerg	0-1	3-1	80.4

Brady led the Patriots to their ninth win of the season in the victory over Miami on Nov. 26, 2017, the most ever by a 40-year old quarterback in the Super Bowl era. Brett Favre in 2009 turned 40 on Oct. 10 and led the Vikings to eight wins in their 12-win season after turning 40. Brady threw four touchdowns to push his 2017 total to 26 touchdowns, the most in a single season by a 40-year old quarterback. He moved past Brett Favre (25 in 2009 after he turned 40 in October of that year with Minnesota) and Warren Moon (25 with Seattle in 1997).

Brady led the NFL with 4,577 yards passing in 2017 to become the oldest quarterback to lead the NFL. The previous oldest player to lead the league in passing was Fran Tarkenton with 3,468 yards in 1978 at age 38. Brady moved past Warren Moon (1997 with 3,678) for the most passing yards in a single season by a 40-year old quarterback

MOST PASSING YARDS BY A PLAYER AT AGE 40

Player	Year	Yards
Tom Brady	2017	4,577
Warren Moon	1997	3,678
Vinny Testaverde	2004	3,532
Brett Favre	2009	3,365





BRADY BEATS BUFFALO

Brady owns a 28-3 record against the Buffalo Bills. Brady's 28 wins are most ever by a quarterback against a single team.

MOST WINS BY A STARTING QUARTERBACK AGAINST AN OPPONENT (REGULAR SEASON)

Player	Wins
Tom Brady	28 wins against Buffalo
Brett Favre	26 wins against Detroit
Tom Brady	25 wins against New York Jets
Brett Favre	23 wins against Chicago
Dan Marino	22 wins against Indianapolis

THE BRADY SIX

Brady was the seventh quarterback selected in the 2000 NFL Draft

QUARTERBACKS TAKEN IN THE 2000 NFL DRAFT

Rd	Pick	Player	Taken By
1	18	Chad Pennington	NY Jets
3	65	Giovanni Carmazzi	San Francisco
3	75	Chris Redman	Baltimore
5	163	Tee Martin	Pittsburgh
6	168	Marc Bulger	New Orleans
6	183	Spergon Wynn	Cleveland
6	199	Tom Brady	New England

MOST VALUABLE PLAYERS

MOST ASSOCIATED PRESS NFL MVP AWARDS

MVP Awards	Player	Years
5	Peyton Manning	2003, 04, 08, 09, 13
3	Brett Favre	1995, 96
3	Johnny Unitas	1959, 64, 67
2	Tom Brady*	2007, 10
2	Joe Montana	1989, 90
2	Aaron Rodgers*	2011, 14
2	Kurt Warner	1999, 2001
2	Steve Young	1992, 94
*Active	_	

BRADY SEASON NOTES

BRADY HAS LOW INTERCEPTION PCT.

Brady threw just two interceptions in 432 pass attempts in 2016 for an interception PCT of 0.46, fourth best ever in a single season. Patriots backup QB Brian Hoyer set the NFL record in 2016 by attempting 200 passes without an interception.

NFL INTERCEPTION PERCENTAGE (150 MIN ATTEMPTS)

Rank	Player	Int. Pct.
1.	Brian Hoyer (CHI) 2016 (200-0)	0.00
2.	Damon Huard (KC) 2006 (244-1)	0.41
3.	Josh McCown (CHI) 2013 (224-1)	0.45
4.	Tom Brady (NE) 2016 (432-2)	0.46
5.	David Garrard (JAC) 2005 (168-1)	0.60
6.	Nick Foles (PHI) 2013 (317-2)	0.63
7.	Joe Ferguson (BUF) 1976 (151-1)	0.66
8.	Sam Bradford (MIN) 2016 (519-4)	0.77
9.	Tom Brady (NE) 2010 (492-4)	0.81
10.	Dak Presscott (DAL) 2016 (459-4)	0.87
11t.	Steve DeBerg (KC) 1990 (444-4)	0.90
11t.	Sam Bradford (MIN) 2016 (552-5)	0.90

SINGLE SEASON PASSING LEADERS

Brady owns nine of the eleven 4,000-yard passing seasons in Patriots history.

PATRIUTS TUI	<u> PASSING YARDS/</u>	SEASUN
YARDS	PLAYER	YEAR
5,235	Tom Brady	2011
4,827	Tom Brady	2012
4,806	Tom Brady	2007
4,770	Tom Brady	2015
4,577	Tom Brady	2017
4,555	Drew Bledsoe	1994
4,398	Tom Brady	2009
4,343	Tom Brady	2013
4,110	Tom Brady	2005
4,109	Tom Brady	2014
4,086	Drew Bledsoe	1996

BRADY LEADS LEAGUE IN PASSING

Brady finished first in the NFL with 4,577 passing yards. It marks his third season leading the league in passing yards. He led with 4,110 yards in 2005 and 4,806 yards in 2007.

CAREER HIGH COMPLETIONS

Brady set a career high in completions in 2015 with 402. Brady's previous best was 401 completions in 2011 and 2012. Brady [3] joins Drew Brees [9], Matt Ryan [4] and Peyton Manning [3] for the most seasons with 400 completions.

PASSING YARD PACE

Brady owns one of the nine 5,000-yard passing seasons in NFL history.

MOST PASSING YARDS IN A SEASON

Player	Yards
Peyton Manning (2013)	5,477
Drew Brees (2011)	5,476
Tom Brady (2011)	5,235
Drew Brees (2016)	5,208
Drew Brees (2012)	5,177
Drew Brees (2013)	5,162
Dan Marino (1984)	5,084
Drew Brees (2008)	5,069
Matthew Stafford (2011)	5,038

50 TD PASSES

Brady threw for 50 touchdown passes in 2007.

QUARTERBACKS WITH 40 OR MORE TOUCHDOWN PASSES IN A SEASON

Player	Touchdown Passes
Peyton Manning (2013)	55
Tom Brady (2007)	50
Peyton Manning (2004)	49
Dan Marino (1984)	48
Drew Brees (2011)	46
Aaron Rodgers (2011)	45
Dan Marino (1986)	44
Drew Brees (2012)	43
Matthew Stafford (2011)	41
Kurt Warner (1999)	41
Aaron Rodgers (2016)	40
Andrew Luck (2014)	40





SINGLE GAME NOTES

50-YARD DOUBLE DOWN

Brady has thrown at least two 50-yard passes in the same game 12 times in his career. His career best came in 2009 with three 50-yard strikes in one game.

<u>BRADY'S GAMES WITH AT LEAST TWO 50-YARD PASSES</u>

10/9/05 @ Atlanta

55t (3Q) Bethel Johnson 51 (1Q) Deion Branch

1/14/06 @ Denver *AFC Divisional Playoff Round

73 (4Q) Deion Branch 51 (2Q) Andre' Davis

12/31/06 @ Tennessee

62t (3Q) Reche Caldwell 52 (1Q) Corey Dillon

12/9/07 vs. Pittsburgh

63t (2Q) Randy Moss 56t (3Q) Jabar Gaffney >Flea-flicker w/R. Moss

11/15/09 @ Indianapolis

63t (2Q) Randy Moss 55 (1Q) Randy Moss

12/06/09 @ Miami

58t (1Q) Randy Moss 58 (2Q) Wes Welker 81t (3Q) Sam Aiken

11/22/12 @ NY Jets

83t (2Q) Shane Vereen 56t (2Q) Julian Edelman

11/03/13 vs. Pittsburgh

57 (2Q) Danny Amendola 81t(4Q) Aaron Dobson

11/15/15 at New York Giants

76t (4Q) Rob Gronkowski 54(4Q) Brandon LaFell

10/30/16 at Buffalo

53t (1Q) Chris Hogan 53t(2Q) Rob Gronkowskil

12/04/16 vs. Baltimore

61 (2Q) James White 79t (4Q) Chris Hogan

11/19/17 at Oakland

52 (2Q) Brandin Cooks 64t (3Q) Brandin Cooks

BRADY THROWS FOR SECOND-HIGHEST TOTAL

Tom Brady threw for 466 yards at Buffalo [9/20/15], the second-highest single-game mark of his career and the most ever against Buffalo, eclipsing the 464 yards by George Blanda in 1961.

MOST PASSING YARDS IN A GAME IN PATRIOTS HISTORY

<u>Player</u>	Date	Орр	Att	Cmp	Yds	TD	Int
Tom Brady	9/12/11	MIA	48	32	517	4	1
Tom Brady	9/20/15	BUF	59	38	466	3	0
Tom Brady	9/17/17	NO	39	30	447	3	0
Tom Brady	12/16/12	SF	65	36	443	1	2
Tom Brady	11/03/13	PITT	33	23	432	4	0
Drew Bledsoe	11/13/94	MIN	70	45	426	3	0
Drew Bledsoe	11/23/98	MIA	54	28	423	2	2
Tom Brady	9/18/11	SD	40	31	423	3	0

SPREADING THE WEALTH

Brady completed passes to 10 different receivers in the win at Buffalo (10/12/14). It was the 10th time in his career he has completed passes to 10 different receivers in a game and the first time since 12/8/13 vs. Cleveland.

BRADY HANGS 50

Brady and the Patriots knocked off Jacksonville, 51-17, on Sept. 27, 2015, the eighth time that New England scored at least 50 points in a game started by Brady, the most in NFL history. Pro Football Hall of Famer Len Dawson [6] is second. Brady's eight 50-point games are more than 20 current teams have in their entire history.

Date	Opp	onent	Score
10/28/07	VS.	Washington	52-7
11/18/07	at	Buffalo	56-10
10/18/09	VS.	Tennessee	59-0
09/30/12	at	Buffalo	52-28
11/18/12	VS.	Indianapolis	59-24
11/03/13	VS.	Pittsburgh	55-31
10/26/14	VS.	Chicago	51-23
09/27/15	VS.	Jacksonville	51-17

300 IN A HALF

Brady had his fifth 300-yard half and his second 300-yard first half after throwing for 302 yards in the first half at New Orleans (9-17-17).

YARDS	GAI	ME	HALF
367	VS.	San Francisco (12-16-12)	2nd half
345	VS.	Tennessee (10-18-09)	1st half
323	VS.	Cleveland (12-08-13)	2nd half
306	at	Miami (9-12-11)	2nd half
302	at	New Orleans (9-17-17)	1st half





C DAVID ANDREWS

FOOTBALL FAMILY

David Andrews is the nephew of long-time NFL head coach and player Dan Reeves. Andrews said the bond between the two is still strong and he still seeks Reeves' advice.

"Not many people in my family know what it's like to play in the NFL," he told the *Boston Globe.* "So he's kind of the only one I can bounce things off or someone who might understand what it's like, so it's definitely cool."

RB BRANDON BOLDEN

BETTER THAN AVERAGE

Brandon Bolden's 8.6-yard average at Buffalo (9/30/12) is tied for the third highest all-time in a single game for the Patriots among running backs with at least 15 rushing attempts. Bolden earned the FedEx Ground Player of the Week for his performance.

HIGHEST RUSHING AVERAGE/SINGLE GAME

	(IVIIN. 15 RUSHING ATTEM	ŀ
7/	A	

<u>Player</u>	<u>Average</u>
Curtis Martin	9.6 (17-164 vs. Washington, Oct. 13, 1996)
Tony Collins	9.2 (23-212 vs. N.Y. Jets, Sept. 18, 1983)
Sammy Morris	8.6 (16-138 vs. Denver, Oct. 20, 2008)
Jim Nance	8.6 (17-146 at Houston, Dec. 11, 1966)
Brandon Bolden	8.6 (16-137 at Buffalo, Sept. 30, 2012)
Stevan Ridlev	8.5 (15-127 at St. Louis, Oct. 28, 2012)

BOLDEN FORCES THE ISSUE

RB Brandon Bolden forced a fumble on a kickoff vs. Houston (9/22/16) that was recovered by S Duron Harmon. It was Bolden's third career forced fumble on a kickoff.

He forced a fumble on a kickoff vs. Cincinnati [10/5/14] that was returned 9 yards for a touchdown by DB Kyle Arrington. He also forced a fumble on a kickoff at the New York Giants [11/15/15].

FOOTBALL FAMILY TRADITION

Bolden's grandfather, Frank Pitts, played 10 years in the NFL (1965-74) as a receiver for Kansas City, Cleveland and Oakland. He was with Kansas City for two Super Bowls, losing Super Bowl I and winning Super Bowl IV. Said Bolden about his grandfather, "I remember being six years old, him popping in a highlight film of Super Bowl I and IV. I've seen that tape at least 500 times."

BOLDEN BLOCK PARTY

Brandon Bolden blocked his first NFL punt in the win at San Diego (12/7/14) to give the Patriots a first down at the Chargers 25-yard line. The ensuig drive resulted in a touchdown

RB REX BURKHEAD

A SELFLESS CAUSE

As a junior at the University of Nebraska, Rex formed a close bond with a 5-year old fan of his, Jack Hoffman, who had been diagnosed with brain cancer. During that 2011 season, Rex wore a wristband with the phrase "Team Jack – Pray" which helped bring pediatric brain cancer into the national spotlight. Burkhead hosted Hoffman for a lunch, provided a personal tour of Memorial Stadium and has since joined the board of directors of the "Team Jack Foundation," which has raised more than \$4 million dollars to fight pediatric brain cancer since 2013. Rex recently hosted a fund raiser this past offseason at his high school alma mater that raised roughly \$45,000. In 2013, Jack Hoffman's touchdown run during Nebraska's spring football scrimmage went viral and earned him an ESPY award.

WR BRANDIN COOKS

OVERCOMING ADVERSITY

Brandin Cooks, the youngest of four children, lost his father to a heart attack at the age of six. His mother was forced to pick up a second job at an after school program on top of her regular 3:00 a.m. shift at a local warehouse in order to keep food on the table for the boys. Eager to take some of the burden of raising four boys off his mother, Brandin committed himself to athletics where he excelled at both track and field, as well as football, on his way to earning a scholar-ship to Oregon State University.

COOKS REACHES 1,000

WR Brandin Cooks (1,082) reached 1,000 yards for the third straight season. in 2017. He became the 11th Patriots player to reach 1,000 yards receiving.





TE ROB GRONKOWSKI

GRONK LEADS TIGHT ENDS

Rob Gronkowski finished first among all tight ends with 1,084 receiving yards. It is the fourth time that he has led all tight ends in receiving yards. He led with 1,327 yards in 2011, 1,124 yards in 2014 and 1,176 yards in 2015. Only two tight ends have led in receiving yards at the position more than four times - Ton Gonzalez (7) and Shannon Sharpe (5).

RECEIVING YARDS RECORD

Rob Gronkowski finished the 2011 season with 1,327 receiving yards, surpassing San Diego's Kellen Winslow's 1980 record of 1,290 receiving yards for most receiving yards in a season by a tight end. Gronkowski [1,176] reached 1,000 yards for the third time in 2015 and had 11 touchdowns in 2015 for his fifth season with 10 or more touchdowns. The 1,176 yards led all tight ends in 2015 and is 10th all-time for a tight end in NFL history. He enters the final week of 2017 first among all tight ends with 1,084 yards.

MOST RECEIVING YARDS BY TIGHT END IN THE NFL

Player	Yards	Year
Rob Gronkowski	1,327	2011
Jimmy Graham (NO)	1,310	2011
Kellen Winslow (SD)	1,290	1980
Tony Gonzalez (KC)	1,258	2004
Todd Christensen (Raiders)	1,247	1983
Jimmy Graham (NO)	1,215	2013
Jackie Smith (STL)	1,205	1967
Tony Gonzalez (KC)	1,203	2000
Pete Retzlaff (PHI)	1,190	1965
Rob Gronkowski	1,176	2015

MOST RECEIVING YARDS BY A PATRIOTS TIGHT END

Player	Yards	Year
Rob Gronkowski	1,327	2011
Rob Gronkowski	1,176	2015
Ben Coates	1,174	1994
Rob Gronkowski	1,158	2015
Rob Gronkowski	1,124	2014
Rob Gronkowski	1,084	2017
Ben Coates	915	1995
Aaron Hernandez	910	2011
Marv Cook	808	1991
Don Hasselbeck	808	1981

MOST RECEPTIONS BY A PATRIOTS TIGHT END

Player	Rec.	Year
Ben Coates	96	1994
Rob Gronkowski	90	2011
Ben Coates	84	199
Rob Gronkowski	82	2014
Marv Cook	82	1991

GRONKOWSKI JOINS ELITE

Rob Gronkowski eclipsed 1,000 yards receiving and 10+ touchdowns for the third time in his career in 2015 and is the only tight end in NFL history with three 1,000-yard and double-digit TD seasons. He had 1,084 yards and eight touchdowns in 2017.

TIGHT ENDS WITH TWO 1,000-YARD RECEIVING AT 10+TD SEASONS

Player, Team	Season	Rec. Yards	Touchdowns
Rob Gronkowski, NE	2011	1,327	17
Jimmy Graham, NO	2011	1,310	11
Jimmy Graham, NO	2013	1,215	16
Rob Gronkowski, NE	2015	1,176	11
Rob Gronkowski, NE	2014	1,124	12

SPECIAL CONNECTION

Since Rob Gronkowski entered the NFL in 2010, he and Tom Brady have connected on 75 touchdown passes, the most among any NFL duo.

MOST TOUCHDOWN CONNECTIONS SINCE 2010

Tom Brady and Rob Gronkowski	
Aaron Rodgers and Jordy Nelson 61	
Philip Rivers and Antonio Gates	

MULTI-SCORE GAMES

Gronkowski has had two or more touchdowns in a game 16 times. Gronkowski passed Randy Moss (15) for the franchise record for most games with at least two touchdowns after he scored two touchdowns vs. Miami on Nov. 26, 2017.

PATRIOTS RECORD FOR MOST GAMES WITH MULTIPLE TDS

Rob Gronkowski	16
Randy Moss	15
Corey Dillon	13
Stanley Morgan	11

MOST GAMES WITH MULTIPLE TOUCHDOWNS BY AN NFL TIGHT END

Antonio Gates	21
Tony Gonzalez	18
Rob Gronkowski	16
. limmy Graham	15

GRONKOWSKI DOUBLE-DIGIT

Gronkowski became the first tight end in NFL history to have five seasons with 10 or more touchdowns. Gronkowski finished the 2017 season with 8 TDs. .

NFL TIGHT ENDS WITH MOST 10-PLUS TOUCHDOWN SEASONS

Rob Gronkowski	5 - 2010 (10), 2011 (18), 2012 (11), 2014 (11), 2015 (11
Antonio Gates	4 - 2004 (13), 2005 (10), 2010 (10), 2014 (12)
Jimmy Graham	4 - 2011 (11), 2013 (16), 2014 (10), 2017 (10)
Tony Gonzalez	3 - 1999 (11), 2003 (10), 2008 (10)
Dallás Clark	2 – 2007 (11), 2009 (10)
Vernon Davis	2 – 2009 (13), 2013 (13)
Shannon Sharpe	2 – 1996 (10), 1998 (10)
Wesley Walls	2 – 1996 (10), 1999 (12)
Julius Thomas	2 - 2013 (12), 2013 (12)
	, , , , , , , , , , , , , , , , , , ,

MOST 10-PLUS TOUCHDOWN SEASONS / PATRIOTS HISTORY

5 Rob Gronkowski - 2010-12, 2014-15

- 3 Randy Moss 2007-09 3 Corey Dillon 2004-06
- 2 BenJárvus Green-Ellis 2010-11
- 2 Curtis Martin 1995-96
- 2 Stanley Morgan 1979, 1986



Rob Gronkowski [1,084] reached 1,000 yards in 2017 for the fourth time in his career and joins Tony Gonzalez and Jason Witten as the only tight ends in NFL history with four 1,000-yard seasons.

ALE TIGHT ENDS WITH AT I FAST TWO 1.000-YARD SEASONS

NFL TIGHT ENDS WITH AT I	LEAST TWO 1,000-YARD S
Rob Gronkowski	4 - 2011, 14, 15, 17
Tony Gonzalez	4 - 2000, 04, 07, 08
Jason Witten	4 - 2007, 09, 10, 12
Kellen Winslow, Sr.	3 - 1980, 81, 83
Shannon Sharpe	3 - 1994, 96, 97
Todd Christensen	3 - 1983, 84, 86
Greg Olsen	3 - 2014, 15, 16
Antonio Gates	2 – 2005, 09
Jimmy Graham	2 - 2011, 13
Ozzie Newsome	2 - 1981, 84
Travis Kelce	2 - 2016, 17





TIGHT END TD RECORD

Gronkowski set an NFL record for most touchdowns by a tight end with 18 overall touchdowns in 2011 (17 receiving and 1 rushing).

MOST TOTAL TDs BY A TIGHT END IN A SINGLE NFL SEASON

TDs	Player	Team	Year
18	Rob Gronkowski	NE	2011 (17 rec., 1 rush)
16	Jimmy Graham	NO	2013 (16 rec.)
13	Tyler Éifert	CIN	2015 (13 rec.)
13	Vernon Davis	SF	2013 (13 rec.)
13	Vernon Davis	SF	2009 (13 rec.)
13	Antonio Gates	SD	2004 (13 rec.)

MOST TO RECEPTIONS BY A TIGHT END IN A SINGLE NFL SEASON

<u>TDs</u>	Player	Team	Year
17	Rob Gronkowski	NE	2011
16	Jimmy Graham	NO	2013
13	Tyler Éifert	CIN	2015
13	Vernon Davis	SF	2013
13	Vernon Davis	SF	2009
13	Antonio Gates	SD	2004

TE TD CLUB

Gronkowski now has 76 career touchdown receptions, third all-time by a tight end.

MOST TOUCHDOWN RECEPTIONS BY AN NFL TIGHT END

Player	Total Career TDs
Antonio Gates	114
Tony Gonzalez	111
Rob Gronkowski	76
Jimmy Graham	69
Jason Witten	68
Shannon Sharpe	62
Jerry Smith	60
Vernon Davis	60

BRADY TO GRONK ON REPEAT

THE MOST TD CONI	NECTIONS BETWEEN	A QB AND A	TE IN NFL HISTORY
Quarterback	Tight End	Team T	D Connections
Philip Rivers	Antonio Gates	LA Chargers	87
Tom Brady	Rob Gronkowski	New England	75
Drew Brees	Jimmy Graham	New Orleans	51
Drew Bledsoe	Ben Coates	New England	45
Peyton Manning	Dallas Clark	Indianapolis	44
Sonny Jurgensen	Jerry Smith	Washington	43
Dan Fouts	Kellen Winslow	San Diego	41
John Elway	Shannon Sharpe	Denver	41
Ben Roethlisberger	Heath Miller	Pittsburgh	41

BRADY TO GRONK - 5TH PLACE ALL-TIME

Quarterback	Receiver	Touchdown Connections
Peyton Manning	Marvin Harrison	112
Philip Rivers	Antonio Gates	87
Steve Young	Jerry Rice	85
Dan Marino	Mark Clayton	79
Tom Brady	Rob Gronkowski	75
Drew Brees	Marques Colston	72
Peyton Manning	Reggie Wayne	67
Jim Kelly	Andre Reed	65
Aaron Rodgers	Jordy Nelson	65
Johnny Unitas	Raymond Berry	63
Brett Favre	Antonio Freeman	57

SPECIAL CONNECTION I

Rob Gronkowski and Tom Brady have connected for 7,104 yards, the third-most between a quarterback and a tight end in NFL history.

MOST RECEIVING YARDS BETWEEN A QB AND A TIGHT END IN NFL HISTORY

Quarterback	Tight End	Team	Rec. Yds.
Philip Rivers	Antonio Gates	LA Chargers	8,938
Tony Romo	Jason Witten	Dallas	7,287
Tom Brady	Rob Gronkowsksi	New England	7,104

SPECIAL CONNECTION I

Rob Gronkowski has 7,104 receiving yards from Tom Brady and moved past Wes Welker for the most receiving yards from Brady.

MOST RECEIVING YARDS FROM TOM BRADY

<u>Player</u>	Receiving Yard
Rob Gronkowski	7,104
Wes Welker	6,300
Julian Edelman	4 264

DOUBLE-DIGIT TD SEASONS

Gronkowski is the first tight end in NFL history to have three straight 10-plus touchdown seasons.

CONSECUTIVE 10-PLUS TD SEASON BY A TE/NFL HISTORY

3 Rob Gronkowski 10 in 2010, 18 in 2011, 11 in 20122 Antonio Gates **13 in 2004 and 10 in 2005**

THREE STRAIGHT 10-TD SEASONS

Gronkowski had three straight 10-touchdown seasons (10 in 2010, 18 in 2011 and 11 in 2012). Gronkowski joins Randy Moss (2007, 2008 and 2009) and Corey Dillon (2004, 2005, 2006) as the only Patriots with three straight 10-plus touchdown seasons. He is the first Patriots with five 10-plus touchdown seasons overall after reaching 11 touchdowns in 2015.

CONSECUTIVE 10-PLUS TD SEASONS / PATRIOTS HISTORY

3 Rob Gronkowski - 2010, 2011, 2012

- 3 Randy Moss 2007, 2008, 2009
- 3 Corey Dillon 2004, 2005, 2006
- 2 BenJarvus Green-Ellis 2010, 2011
- 2 Curtis Martin 1995, 1996

MOST 10-PLUS TOUCHDOWN SEASONS / PATRIOTS HISTORY

5 Rob Gronkowski - 2010, 2011, 2012, 2014 and 2015

- 3 Randy Moss 2007, 2008, 2009
- 3 Corey Dillon 2004, 2005, 2006
- 2 BenJarvus Green-Ellis 2010, 2011
- 2 Curtis Martin 1995, 1996
- 2 Stanley Morgan 1979, 1986

GRONK FOURTH FASTEST 70 TD REC.

Rob Gronkowski scored his 70th career touchdown reception on a 5-yard pass from QB Tom Brady vs. Houston (9/24/17) and became the fastest tight end to reach 70 career touchdown receptions, doing so in his 91st career game.

FEWEST GAMES TO REACH 70 TD RECEPTIONS AMONG ALL NFL TIGHT ENDS

Rob Gronkowski 91	
Antonio Gates	
Tony Gonzalez	

FEWEST GAMES TO REACH 70 TD RECEPTIONS OVERALL

Lance Alworth	80
Jerry Rice	81
Don Hutson	85
Randy Moss	89
Rob Gronkowski	91
Marvin Harrison 1	02
Dez Bryant	02

GRONK JOINS ELITE GROUP TO REACH 75 TD RECEPTIONS IN FIRST 100 GAMES

Gronkowski joins an elite group that reached 70 touchdown receptions in their first 100 games.

PLAYER	RECEIVING TOUCHDOWNS THROUGH 100 GAME	ES
Jerry Rice	8	37
Don Hutson	8	36
Randy Moss	8	34
Lancé Alworth	7	78
Rob Gronkowski	7	75





GRONK GOES OVER 100 AGAIN

Gronkowski matched his personal best with five 100-yard games in 2015. He also had five in 2011. The NFL record for most 100-yard games in a season by a tight end is six by Tony Gonzalez (2004 and 2000) and Jimmy Graham (2013). The Patriots record for most 100-yard games in a season is nine by Randy Moss (2007) and Stanley Morgan (1986). Gronkowski had three 100-yard games in 2017.

MOST 100-YARD RECEIVING GAMES IN A SINGLE SEASON BY A TE

Player	Season	100-Yard Games
Tony Gonzalez	2004	6
Tony Gonzalez	2000	6
Jimmy Graham	2013	6
Rob Gronkowski	2015	5
Rob Gronkowski	2011	5

MOST TD CATCHES BY A PATS TE

MOST TO CATCHES IN A SEASON BY A PATRIOTS TE						
<u>Player</u>	Year	Rec	Yds	Avg	Lg	TD
Rob Gronkowski	2011	90	1327	14.7	52t	17
Rob Gronkowski	2014	82	1,124	13.7	46t	12
Rob Gronkowski	2015	72	1,176	16.3	76T	11
Rob Gronkowski	2012	55	790	14.4	41	11
Rob Gronkowski	2010	42	546	13	28	10
Ben Coates	1996	62	682	11	84t	9

Gronkowski finished the 2011 season with 90 receptions, posting the 15th season with 90 or more receptions by a tight end in NFL history

IN GOOD COMPANY

In 2011, Rob Gronkowski joined Dallas Clark, Jimmy Graham, Tony Gonzalez and Todd Christensen, as the only tight ends in NFL history with 90-plus receptions, 1,000-plus yards and 10-plus touchdown receptions in a single season.

TIGHT ENDS WITH 90-PLUS RECEPTIONS, 1,000-PLUS YARDS AND 10-PLUS TOUCHDOWNS IN A SEASON

<u>Player</u>	Rec.	Yards	TDs	Year
Rob Gronkowski (NE)	90	1,327	17	2011
Jimmy Graham (NO)	99	1,310	11	2011
Dallas Clark (IND)	100	1,106	10	2009
Tony Gonzalez (KC)	96	1,058	10	2008
Todd Christensen (LAR)	92	1,247	12	1983

GRONK NETS 26th 100-YD GAME

Gronkowski finished with a career-best 168 yards at Pittsburgh on Dec. 17, 2017 for his 26th 100-yard receiving game, the second most by a tight end in NFL history to the 31 by Tony Gonzalez.

MOST 100-YARD RECEIVING GAMES IN PATRIOTS HISTORY Stanley Morgan 38

Stanley Morgan	38
Wes Welker	28
Rob Gronkowski	26
Randy Moss	18

MOST 100-YARD GAMES BY A PATRIOTS TIGHT END

Player	100-Yard Games
Rob Gronkowski	26
Ben Coates	9

MOST 100-YARD GAMES BY A TIGHT END IN NFL HISTORY

<u>Player</u>	100-Yard Games
Tony Gonzalez	31
Rob Gronkowski	26
Kellen Winslow	24
Jackie Smith	22
Antonio Gates	21
Jason Witten	21
Shannon Sharpe	19

Gronkowski had 168 yards receiving in the win at Pittsburgh on Dec. 17, 2017 and now has seven career games with 140 or more yards, tied with Shannon Sharpe [7] for the most by a tight end in NFL history.

SECOND TO ONE

Gronkowski finished the 2011 season with 18 overall touchdowns (17 receiving, 1 rushing), passing Curtis Martin (17 overall in 1996) for the second highest single season total in Patriots history.

PATRIOTS RECORD BOOK / MOST TOUCHDOWNS IN A SEASON

Player	Season	TD:
Randy Moss	2007	23
Rob Gronkowski	2011	18
LeGarrette Blount	2016	18
Curtis Martin	1996	17

FINDING A WAY TO SCORE

Rob Gronkowski has the second highest touchdown per reception percentage in NFL history among players with at least 200 receptions since the 1970 merger.

Player, Team	Rec	TD	Pct
Mike Quick, Philadelphia	363	61	16.8
Rob Gronkowski, New England	474	76	16.0
Wesley Walker, New York Jets	438	71	16.2
Randy Moss. MIN. OAK. NE. TEN. SF	982	156	15.9

ALL-PURPOSE PLAYER

In 2011, Gronkowski became the second tight end in NFL history to rush for a touchdown, catch a touchdown, record a tackle and return a kickoff in the same season. Bo Scaife was the first to accomplish the feat in 2006 with Tennessee.

END ZONE DOUBLE DOWN

Gronkowski's seven games with two or more touchdowns in 2011 are an NFL record for a tight end. Antonio Gates (San Diego in 2004) and Jerry Smith (Washington in 1967) each had four two-touchdown games. Gronkowski has 15 such games in his NFL career.

MOST GAMES WITH 2+ TD RECEPTIONS/SEASON

8	Randy Moss (Patriots)	2007
7	Rob Gronkowski (Patriots)	2011
7	Cris Carter (Minnesota)	1995
7	Jerry Rice (San Francisco)	1987

LEAGUE

Gronkowski's 76 touchdown receptions since the start of the 2010 season are the most in the NFL. His 77 overall touchdowns, are tied with LeSean McCoy for the most during that time.

MOST TOUCHDOWN RECEPTIONS SINCE 2010

Player.	TOUCHUOWIR
Rob Gronkowski	76
Dez Bryant	73
Jimmy Graham	69
Jordy Nelson	65
Calvin Johnson	62

MOST TO RECEPTIONS BY A TIGHT END SINCE 2010

Player	Touchdowns
Rob Gronkowski	76
Jimmy Graham	69
Antonio Gates	55
Jason Witten	41
Greg Olsen	38
Vernon Davis	38
Kyle Rudolph	37
Július Thomas	36





FOUR 3+ TD GAMES

With his three touchdowns against Pittsburgh (9/10/15), Gronkowski tied the Patriots record for most games with three or more touchdowns (4). His four three-touchdown performances are also most in the NFL since 2010.

MOST GAMES WITH THREE OR MORE TDS (REGULAR SEASON)

4	Rob Gronkowski
4	Randy Moss
2	LeGarrette Blount
2	Billy Lott
2	Curtis Martin
2	Larry Garron
2	Sam Cunningham

MOST THREE-TD GAMES SINCE 2010

Player	Team	Games with three or more Rec. TDs.
Rob Gronkowski	Patriots	3
Doug Baldwin	Seahawks	3
Odell Beckham Jr.	NY Giants	2
Antonio Brown	Pittsburgh	2
Michael Crabtree	Oakland	2
Victor Cruz	NY Giants	2
Vincent Jackson	San Diego	2
Calvin Johnson	Detroit	2
Brandon Marshall	Chicago	2
Jordy Nelson	Green Bay	2
Demaryius Thomas	Denver	2

WR CHRIS HOGAN

UNCONVENTIONAL JOURNEY

Despite a successful three year lacrosse career at Penn State, Hogan, also a standout football player in high school, said that playing college football was always in the back of his mind. Having redshirted his sophomore year of lacrosse, Hogan had an extra year of athletic eligibility following his fourth academic year at Penn State. As the football itch still lurked in the back of his mind, Chris played his final year of eligibility with the Monmouth football team, and at the end of the season joined in on some workouts with teammates who were training for the NFL Combine.

"I honestly didn't know if I had what it took to play in the NFL," Hogan wrote in the Tribune. "Still, it was one of those things where I didn't want to look back in five years and be like, 'Man, I wish I would've tried."

Chris did not get invited to compete in that year's Combine, but turned heads during a Pro Day held at Fordham. Later that summer, he signed with the San Francisco 49ers as an undrafted free agent.

G TED KARRAS

SCHOOL'S NOT OUT

Although he already owns a bachelor's degree in communications and a master's degree in recreation, sport and tourism from his time at University of Illinois, Ted Karras hasn't completely given up his notebook for an NFL play book. Along with teammate Joe Thuney, Karras is pursuing his MBA from Indiana University thanks to an NFLPA program that provides tuition assistance for players while navigating a busy NFL schedule.

"It just seems to be that everyone keeps wanting to pay for my school, so I'm not going to turn it down," Karras told the Boston Globe.

Karras and Thuney began their MBA pursuit two weeks after the Patriots Super Bowl LI victory by taking online classes and Skyping with professors from Indiana University's Kelley School of Business up until training camp.

RR DION LEWIS

LEWIS ECLIPSES 100-YD MARK

RB Dion Lewis finished with 112 rushing yards vs. Miami on Nov. 26, 2017, marking the first 100-yard performance of his career. He also surpassed the century mark for a second time this season vs. Buffalo on Dec. 24, 2017 with a career-high 129 yards. Since 2000, New England is 47-1 when a Patriot eclipses 100 yards rushing. The only loss during the Bill Belichick era came at Miami on Dec. 20, 2004, when Corey Dillon rushed for 121 yards on 26 carries and the Patriots lost to the Dolphins, 29-28. Since then, New England is 34-0 with a 100-yard rusher.

BETTER THAN AVERAGE

Dion Lewis finished the season with a 4.98 rushing average, (180-896) which was third in the NFL in 2017.

Highest Ruhsing Average in 2017

Alvin Kamara (New Orleans) - 6.07 Cam Newton (Carolina) - 5.42 Dion Lewis (Patriots) - 4.98

Mark Ingram (New Orleans) - 4.89

OL SHAO MASON

A FAMOUS NAMESAKE

A noted sports fan and basketball enthusiast, Shag's mother, Alicia McGuire, named him Shaguille Olajuwon Mason in 1993 after her two favorite NBA stars at the time, Shaquille O'Neal and Hakeem Olajuwon. The Tennessee native had the opportunity to meet one of his namesakes at a Memphis Grizzlies game while O'Neal was a member of the Miami Heat, receiving a special meetand-greet and having his jersey signed.

WR MATTHEW SLATER

LIKE FATHER LIKE SON

Matthew Slater is one of 10 sons of Hall of Fame members to be drafted in NFL history.

HALL OF FAME FATHERS WITH SONS DRAFTED IN THE NFL

Jackie Slater (class of 2001) - son, Matthew Slater (NE)

Bobby Bell (class of 1983) - son, Bobby Bell (NYJ)

Tony Dorsett (class of 1994) - son, Anthony Dorsett (HOU)

Bob Griese (class of 1990) - son, Brian Griese (DEN)

Russ Grimm (class of 2010) - son, Cody Grimm (TB)

Howie Long (class of 2000) - son, Chris Long (STL)

son, Kyle Long (CHI)

Bruce Matthews (class of 2007) - son, Jake Matthews (ATL) Don Shula (class of 1997) - son, Mike Shula (TB)

Kellen Winslow (class of 1995) - son, Kellen Winslow (CLE)

Matthew Slater has earned seven Pro Bowl invitations (2011-17) as a special teams player to match Steve Tasker (1987, 1990-95) for the most special teams Pro Bowl honors in NFL history. Slater is the only special teams player to earn seven consecutive Pro Bowls.





ALL-STAR COMBINATION

Matthew Slater has been voted the Pro Bowl for seven straight seasons, mathcing the seven that his father was voted to with the LA Rams. The Slater family's 14 combined Pro Bowls are the second most among father-son contingents to have been voted to at least one Pro Bowl each.

MOST FATHER AND SON PRO BOWL SELECTIONS

Players	Pro Bowls
Archie (2), Peyton (14) and Eli Manning (4)	20
Jackie (7) and Matthew Slater (7)	<mark>14</mark>

ELECTED TEAM LEADER

Patriots wide receiver Matthew Slater has been named to seven straight Pro Bowls (2011-17) for his special teams work, but perhaps more revealing of his value to New England is the fact that he was elected a captain by his teammates for the seventh straight season in 2017.

The special teams ace was willing to share his advice on being a great captain with high school football players in a story published by The Boston Globe. "I think first and foremost, you have to be able to put others before yourself. Being a captain and leadership is about serving, and to me, that means a great deal of sacrifice - putting aside personal agendas for the greater common goal. Leadership is equated with sacrifice. I think you have to be willing to do whatever it takes for the unit to succeed. I think you need to lead by example. A lot of times, it's about what you do, not what you say."

SLATER'S EMERGENCE WAS SPECIAL

Bill Belichick acknowledged Matthew Slater's role as a gunner on special teams: "Matt is one of the best in the league," Belichick said. "Any time the punt return team has to double somebody, that makes it one less guy they can use somewhere else in the return. He almost always draws two guys out there unless they're in an eight-man rush. Most of the time, there's two guys out there fourth-and-short, where they're trying to protect the box - but he draws a lot of double teams, and deservedly so. He does an outstanding job of covering punts."

AI. JOE THUNE

THUNEY DOES HAVE THE SIZE

An Ohio native, Joe Thuney was told he may not have the size to play offensive line in the Big Ten conference for his hometown Ohio State Buckeyes. Settling on North Carolina State, Thuney went on to become a mainstay on the offensive line while also earning his bachelor's degree in accounting in just three years, added an internal affairs degree and also minored in Spanish.

BACK TO SCHOOL

Along with teammate Ted Karras, Joe Thuney has taken advantage of an NFL-PA program that assists its players in earning college degrees. After earning his degree in accounting while also studying international studies at N.C. State, Thuney is now pursuing his MBA through Indiana University's Kelley School of Business.

RB JAMES WHITE

RB James White has the most touchdown receptions by a running back in the NFL since 2015 with 12

RUNNING BACK WITH THE MOST RECEIVING TD SINCE 2015

Player	Team	<u>TDs</u>
James White	Patriots	12
Theo Riddick	Lions	10
David Johnson	Cardinals	8
Chris Thompson	Redskins	8
Danny Woodhead	Chargers/Ravens	7

WHITE HAS CAREER DA'

James White set career regular season highs with 10 receptions and 115 receiving yards vs. Philadelphia (12/6/15). White's 115 receiving yards are the second-highest such total for a Patriots running back since the 1970 AFL-NFL merger, trailing only Shane Vereen's team-record 153 receiving yards vs. Cleveland on Dec. 8, 2013. White tied his career high with 10 receptions vs Carolina on Oct. 1, 2017 and became the second Patriots running back with two regular games with at least 10 receptions.

PATRIOTS HISTORY / MOST RECEIVING YARDS IN A GAME BY A RUNNING BACK

Player	Date	Орр	Rec
Shane Vereen	12/08/13	CLE	153
Dick Christy	11/04/60	OAK	124
Joe Johnson	11/25/60	HOU	123
James White	12/06/15	PHI	115
Larry Garron	12/11/66	HOU	113
Tony Collins	10/27/85	TB	109
Kevin Faulk	11/10/02	CHI	109
Kevin Faulk	11/23/03	HOU	108
Billy Lott	10/22/61	BUF	108

PATRIOTS HISTORY / MOST RECEPTIONS IN A GAME BY A RUNNING BACK

Player	Date	Орр	Rec
Shane Vereen	12/08/13	CLV	12
Tony Collins	11/29/87	PHI	11
Kevin Faulk	09/03/20	TB	11
Leroy Thompson	11/13/94	MIN	11
James White	10/01/17	CAR	10
James White	12/06/15	PHI	10
Tony Collins	11/16/86	LAR	10
Tony Collins	09/28/86	DEN	9
Kevin Faulk	12/29/02	MIA	9

SUPER BOWL RECORD

James White set a Super Bowl record with 14 receptions for 110 yards. The previous high was 13 receptions by WR Demaryius Thomas of Denvér in Super . Bowl XLVII.

MOST RECEPTIONS IN A SUPER BOWL/GAME

14 James White vs. Atlanta - Super Bowl L

- 13 Demaryius Thomas vs. Seattle Super Bowl XLVII
- 11 Dan Ross vs. San Fransisco Super Bowl XVI
- 11 Jerry Rice vs. San Diego Super Bowl XXIX
- 11 Wes Welker vs. N.Y. Giants Super Bowl XLII
- 11 Shane Vereen vs. Seattle Super Bowl XLIX

White also set a Super Bowl record by scoring 20 points with two rushing touchdowns, one touchdown reception and one two-point conversion.

MOST POINTS SCORED IN A SUPER BOWL/GAME

20 James White - Super Bowl Ll 18 Roger Craig - Super Bowl XIX

- 18 Jerry Rice Super Bowl XXIV
- 18 Ricky Watters Super Bowl XXIX
- 18 Terrell Davis Super Bowl XXXII

MOST TOUCHDOWNS IN A SUPER BOWL/GAME

3 James White, Super Bowl LI – [2 rushing and 1 receiving] 3 Roger Craig, Super Bowl XIX – [1 rushing, 2 receiving] 3 Jerry Rice, Super Bowl XXIV – [3 receiving]

- 3 Ricky Watters, Super Bowl XXIX (1 rushing, 2 receiving)
- 3 Terrell Davis, Super Bowl XXXII (3 rushing)

RB James White had 56 catches in 2017. The Patriots record for most receptions by a running back is 77 by Tony Collins in 1986.

MOST RECEPTIONS IN A SEASON BY A PATRIOTS RUNNING BACK

- 77 Tony Collins in 1986 65 Leroy Thompson in 1994
- 60 James White in 2016
- 58 Kevin Faulk in 2008
- 56 James White in 2017





DL ADAM BUTLER

CAREER DEFINING CONTEST

Adam Butler arrived at Vanderbilt as an accomplished high school offensive lineman and spent his freshman season redshirting as a backup at center and guard. During his first offseason, Butler entered a rib eating contest, which judges ruled his team had lost. Butler disagreed and began arguing with the judges. Then Commodore defensive coordinator Bob Shoop was in attendance and witnessed Butler's demeanor and was impressed with his competitive attitude. Shoop convinced then head coach James Franklin to ask Butler to transition to defense.

"Coach Franklin brought me into his office and he asked me what I wanted, and I wanted whatever was best for the team," Butler told *The Tennessean*. "Because we were so short on defensive linemen at that time, that's how it happened."

CB MALCOLM BUTLER

WHAT'S IN A NAME

During his rookie season in 2014, Malcolm Butler was nicknamed "Strap" by former teammate Jamie Collins, alluding to his ability to so closely cover receivers on the field. In 2015, some teammates started calling him "Scrap" for his scrappy style of play, giving Butler two unique, albeit similar-sounding, nicknames.

BUTLER HAS FIRST TWO-PICK GAME

CB Malcolm Butler had his first career two-interception game in the win vs. NY Jets (12/24/16). It is the first time a Patriots player has had two picks in a game since CB Logan Ryan had two interceptions at Baltimore on Dec. 22, 2013.

THE BUTLER DID IT - THREE TIMES

Butler had three total takeaways with two interceptions and a fumble recovery in the second quarter vs. the NY Jets [12/24/16]. It is the first time that a Patriots player has had three takeaways in the same game since Steve Gregory had two fumble recoveries and an interception at N.Y. Jets [11/22/12].

FIRST CAREER SACK

CB Malcolm Butler recorded his first NFL sack when he dropped Buffalo QB Tyrod Taylor for a 13-yard loss in the fourth quarter of the victory vs. Buffalo [12/24/17].

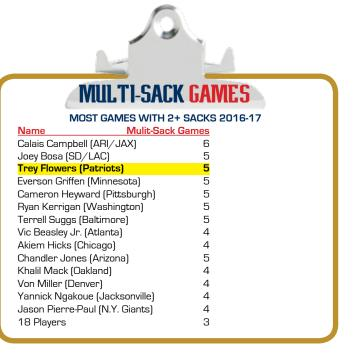
DL TREY FLOWERS

FLOWERS DOUBLES DOWN AGAIN

DL Trey Flowers had three two-sack games in 2016 and in the second-half of last season, he moved into a starting role. In his final eight games of the season he recorded seven sacks, ranking sixth in the NFL during that span.

Most Sacks in Second Half of 2016

Vic Beasley, Jr.	9
Cameron Wake	8.5
Danielle Hunter	8.5
Khalil Mack	8
Oliver Vernon	7.5
Trey Flowers	7



DB DURON HARMON

HARMON SECURES THE WIN

Duron Harmon picked off Pittsburgh QB Ben Roethlisberger in the end zone with five seconds to play to secure a 27-24 win on Dec. 17, 2017. It was the fourth time overall that he has picked off a pass in the end zone to secure a win and the second time he has done so in 2017. He intercpted Houston QB DeShaun Watson in the end zone as time expired to secure the win on Sept. 24, 2017. He picked off Miami QB Ryan Tannehill in the end zone with nine seconds to play to secure the Patriots 31-24 win on Sept. 18, 2016, and Harmon intercepted a Joe Flacco pass in the end zone with 1:39 left to preserve the Patriots 35-31 lead in an AFC Divisional win vs. Baltimore on Jan. 10, 2015. Ten of his career 13 interceptions have been in the fourth quarter.

LB ERIC LEE

LEE MAKES EARLY IMPRESSION

DL Eric Lee started his first NFL game against Buffalo [12/3] and recorded his first NFL interception when he picked off QB Tyrod Taylor at the 1-yard line to end Buffalo's first offensive drive. It was the Patriots' fifth red zone takeaway, as they finished with a league-leading six in 2017. He also added a 4-yard sack in the first quarter and then was credited with a half sack later in the game. The week prior vs. Miami [11/26], Lee played in his first NFL game and recorded his first NFL sack.

DB DEVIN McCOURTY

DOUBLE TROUBLE: DB DEVIN McCOURTY

After being selected by the Patriots in the first round of the 2010 NFL Draft, DB Devin McCourty became part of a select group in league history. McCourty's identical twin brother, Jason, a cornerback now with Cleveland, was selected in the sixth round of the 2009 NFL Draft by Tennessee. The two are the 12th set of twins to play in the NFL. Devin redshirted for the 2005 season and therefore was a year behind his brother in eligibility. According to McCourty's mother, the two can only be told apart by tiny scars on their faces left by chickenpox. The McCourty twins are one of two active sets of twins currently playing in the NFL.

Current Twins Playing in the NFL

Devin (NE) and Jason McCourty (CLE)

Maurkice (PIT) and Mike Pouncey (MIA)

McCOURTY GOES LONG

Devin McCourty had a 104-yard kickoff return for a touchdown vs. N.Y. Jets [10/21/12], the second longest kickoff return in team history. Ellis Hobbs has the longest in team history with a 108-yard return for a touchdown at N.Y. Jets on Sept. 9, 2007. He was named AFC Special Teams Player of the Week for his performance.

Longest Kickoff return in Patriots History

Ellis Hobbs 108TD at New York Jets (9-9-07) **Devin McCourty 104TD vs. New York Jets (10-21-12)**

IN GOOD COMPANY

Devin McCourty earned Associated Press All-Pro Second Team honors at safety in 2013 and 2016. He also earned Second Team All-Pro Honors as a rookie in 2010 when he played cornerback. McCourty joins Pro Football Hall of Famers Rod Woodson and Ronnie Lott as the only NFL players to earn All-Pro honors at both safety and cornerback.

BROTHERS

N ARMS

Devin, along with twin brother and Cleveland Browns defensive back Jason McCourty, has seen first-hand the effects of sickle cell disease. Both their aunt and uncle lived with the disease while their father carried the trait. Devin and Jason partnered with Embrace Kids Foundation to form their own "Tackle Sickle Cell" campaign aiming to educate the public, increase blood donations and raise money and awareness for the fight against sickle cell disease. Devin's work with the local Boston Children's Hospital has helped advance research of the disease with doctors now as close as they've ever been to a cure.

K STEPHEN GOSTKOWSKI

FRANCHISE SCORING LEADER

K Stephen Gostkowski became the Patriots all-time leader in points, passing Adam Vinatieri in 2014 vs. Miami [12/14].

Player	Points
Stephen Gostkowski	1,613
Adam Vinatieri	1,158
Gino Cappelletti	1,130

NFL SCORING LEADER

Gostkowski is the first NFL player with five 150 point seasons. His 156 points in 2017 are tied for the second most of his career and the second most in 2017.

Patriots Record for Most Points in a Season

58 Stephen Gostkowski, 2013

156 Stephen Gostkowski, 2017

156 Stephen Gostkowski, 2014

155 Gino Cappelletti, 1964 (includes 7 TDs)

153 Stephen Gostkowski, 2012

151 Stephen Gostkowski, 2015

148 Stephen Gostkowski, 2008

147 Gino Cappelletti, 1961 <u>NFL Record for Most Points by a Kicker</u>

166 David Akers (SF) in 2011

164 Gary Anderson (MIN) in 1998

163 Jeff Wilkins (STL in 2003

161 Mark Moseley (WAS) in 1983

158 Stephen Gostkowski (NE) in 2013

158 Matt Bryant (ATL) in 2016 158 Greg Zuerlein (LAR) in 2017

157 Mike Vanderjagt (Indianapolis) in 2003

156 Stephen Gostkowski (NE) in 2017

156 Stephen Gostkowski (NE) in 2014

153 Stephen Gostkowski (NE) in 2012 151 Stephen Gostkowski (NE) in 2015

NFL SCORING LEADER

Gostkowski has the 18th most points in NFL history

MOST POINTS / LIFETIME Morten Andersen 2,544 Adam Vinatieri 2,487 Gary Anderson 2,434 2,150 Jasón Hanson 2,062 John Carney Matt Stover 2,004 2,002 George Blanda Jason Elam 1,983 John Kasay 1,970 Phil Dawson 1,817 Sebastian Janikowski 1,799 1,736 Norm Johnson 1,721 David Akers Nick Lowery 1.711 1.699 Jan Stenerud 1.687 Ryan Longwell

Matt Bryant 1,624
Stephen Gostkowski 1,613
Eddie Murray 1,594
Al Del Greco 1,584

GOSTKOWSKI GOES LONG

Gostkowski kicked a franchise record 62-yard field goal against Oakland in Mexico City (11/19/17). Gostkowski had set a team record with a 58-yard field goal in the second quarter vs. Carolina on Oct. 1, 2017. It is the 18th field goal of 60 or more yards in NFL history.

LONGEST FIELD GOALS IN NFL HISTORY

Player	Team	Opponent	Date	Distance
Matt Prater	DEN	vs. TEN	12/08/13	64
Tom Dempsey	NO	vs. DET	11/08/70	63
Jason Elam	DEN	vs. JAX	10/25/98	63
Sebastian Janikowski	OAK	at DEN	09/12/11	63
David Akers	SF	vs. GB	09/09/12	63
Stephen Gostkowski	NE	at OAK	11/19/17	62
Matt Bryant	TB	vs. PHI	10/22/06	62

LONGEST FIELD GOALS IN PATRIOTS HISTORY

Player	Opp	onent	Date	Distance
Stephen Gostkowski	at	OAK	11/19/17	62
Stephen Gostkowski	VS.	CAR	10/01/17	58
Stephen Gostkowski	at	DAL	10/11/15	57
Adam Vinatieri	at	CHI	11/10/02	57
Adam Vinatieri	at	STL	12/13/98	55
Matt Bahr	at	MIA	11/12/95	55



M FG RECOR

Gostkowski moved past Adam Vinatieri (263) to become the Patriots all-time leader with 340 career field goals.

MOST FIELD GOALS IN PATRIOTS HISTORY

Stephen Gostkowski	340
Adam Vinatieri	263
Gino Cappelletti	176
John Smith	128

CONSECUTIVE EXTRA POINT

Stephen Gostkowski set an NFL record for most consecutive extra points made in the regular season.

Most Consecutive (Kicking) PATS

478	Stephen Gostkowski, NE, 2006-2016
422	Matt Stover, BAL, IND1996-2009
371	Jason Elam, DEN, 1993-2002
371	Jeff Wilkins, STL, 1999-2007
360	Jay Feely, ATL, NYG, MIA, NYJ, ARZ, CHI, 2002-14

EVEN STEPHEN

Gostkowski has connected on 87.6 percent of his regular season field goal attempts in his career, the best percentage in Patriots history. Additionally, Gostkowski's 87.6 field goal percentage is third-best among NFL kickers all-time.

PATRIOTS ALL-TIME LEADERS / FIELD GOAL PCT.

(I	Minimum	50	Attempts)
----	---------	----	-----------

Player	Years	FGM	FGA	Pct.
Stephen Gostkowski	2006-17	340	388	.876
Adam Vinatieri	1996-05	263	321	.819
Matt Bahr	1993-95	55	72	.764

NFL ALL-TIME LEADERS / FIELD GOAL PCT.

(Minimum 50 Attempts)

Player	Years	FGM	FGA	Pct.
Justin Tucker	2012-17	202	224	90.2
Dan Bailey	2011-17	186	210	88.6
Stephen Gostkowski	2006-17	340	388	87.6
Steven Hauschka	2008-17	220	252	87.3
Robbie Gould	2005-17	325	374	86.9
Mike Vanderjagt	1998-06	230	266	86.5
Nate Kaeding	2004-12	181	210	86.2
Kai Forbath	2012-17	116	135	85.9
Matt Bryant	2002-17	368	429	85.8
Rob Bironas	2005-13	239	279	85.7
Shayne Graham	2001-15	277	324	85.5

GOSTKOWSKI HAS TEAM MARK

Gostkowski scored at least one point in 142 straight games, a franchise record. He set the new record in a win vs. Denver on Nov. 24, 2013. The record ended in the shutout loss vs. Buffalo on Oct. 2, 2016.

Patriots Record for Most Consecutive Games Scored

142	Stephen Gostkowski (12/17/06 to 10/02/1
101	Adam Vinatieri (11/24/96 to 12/29/02)
101	John Smith (09/28/75 to 10/02/80)

1,000-POINT BENCHMARK

Gostkowski (1,613) reached the 1,000 point mark in only his 119th career game. He is the only kicker in NFL history to reach 1,000 career points in fewer than 120 career games played.

KICKERS TO REACH 1,000 POINTS IN FEWEST GAMES:

Player	Points	Games
Stephen Gostkowski	1,009	119
Mike Vanderjagt	1,004	126
Jason Elam	1,003	132
Ryan Longwell	1,002	136
Jan Stenerud	1,002	136

GOSTKOWSKI PILING ON

Gostkowski is the Patriots' all-time leading scorer in the postseason and is third for the most postseason points all-time.

Most Kicking Points in the Postseason

234	
175	
160	
153	
137	
115	
106	
103	
	175 160 153 137 115 106

MOST FIELD GOALS IN THE POSTSEASON

Adam Vinatieri - 56 David Akers - 39 Gary Anderson - 32 Stephen Gostkowski - 31 Mason Crosby - 26

Most Points in the Postseason

1. Adam Vinatieri	234
2. David Akers	175
3. Stephen Gostkowski	160
4. Gary Anderson	153
5. Mason Crosby	137
6. Jerry Rice	132
7t. Emmitt Smith	126
7t. Thurman Thomas	126
9. George Blanda	115
10. Matt Stover	106
11. Matt Bahr	103
12. Franco Harris	102

FIVE-TIME LEAGUE LEADER

Gostkowski led the NFL in scoring for the fourth straight season in 2015 with 151 points in 2015. He also led the NFL with 156 points in 2014, 158 points in 2013, 153 points in 2012 and 148 points in 2008. He joins Don Hutson and Gino Cappelletti as the only players to lead the NFL in scoring five times.

NFL Record for Most Seasons Leading the League in Scoring 5 Stephen Gostkowski (2008, 2012-15)

- 5 Don Hutson, Green Bay (1940-44) 5 Gino Cappelletti, Patriots (1961, 1963-66) 3 Earl Clark, Portsmouth (1932), Detroit (1935-36)
- 3 Pat Harder, Chicago Cardinals (1947-49)
- 3 Paul Hornung, Green Bay (1959-61)

GOSTKOWSKI GAME WINNERS

Gostkowski has seven career regular season game-winning kicks and one in the playoffs. Those kicks are listed below.

GOSTKOWSKI'S CAREER GAME-WINNING FIELD GOALS

TIME LEFT	DISTANCE	FINAL SCORE	OPP	DATE
3:44 4th	32	23-21	ARI	09/11/2016
0:01 4th	54	27-16	NYG	11/15/2015
3:12 4th	53	34-31	HOU	12/01/2013
1:56, OT	31	34-31	DEN	11/24/2013
0:05, 4th	35	23-21	BUF	09/08/2013
1:56, OT	35	23-20	BAL	10/17/2010
11:02 OT	48	29-26	NYJ	10/21/2012
1:10, 4th	31	24-21	SD	01/14/2007*
*Postseason				, ,

GOSTKOWSKI DRILLS 300TH FG

K Stephen Gostkowski's 29-yard field goal in the first quarter vs. NY Jets (12/24/16) was his 300th career field goal. He is one of 31 NFL players to reach 300 career field goals.

Most Field Goals Among Active NFL Kickers

Stephen Gostkowski	340
Matt Bryant	368
Sebastian Janikowski	414
Phil Dawson	436
Adam Vinatieri	559

GOSTKOWSKI BREAKS HIS OWN TEAM RECORD

Gostkowski set a Patriots franchise record with 38 field goals in 2013 and now owns the top six field goal seasons in team history. He

IVIUST FIELD GUALS IVIAD	E IIV A SEASUN/ PAI	HIUIS
Player	Field Goals	Year
Stephen Gostkowski	38	2013
Stephen Gostkowski	37	2017
Stephen Gostkowski	36	2008
Stephen Gostkowski	36	2017
Stephen Gostkowski	35	2014
Stephen Gostkowski	33	2015
Tony Franklin	32	1986
Adam Vinatieri	31	2004
Adam Vinatieri	31	1998

ON THE MARK

Gostkowski made 92.5 (37-of-40) of his field goals in 2017. He is now tied with Adam Vinatieri for the most seasons at 90 percent in field goals with five.

PATRIOTS BEST FIELD GOAL PCT./SEASON

	(Minimum	30 Attempts)	•	
Player	Years	FGM	FGA	Pct.
Stephen Gostkowski	2014	35	37	.946
Adam Vinatieri	2004	31	33	.939
Stephen Gostkowski	2013	38	41	.927
Stephen Gostkowski	2017	37	40	.925
Stephen Gostkowski	2015	33	36	.917
Stephen Gostkowski	2008	36	40	.900

2002

Adam Vinatieri

GOSTKOWSKI KICKS CAREER-LONG FG

30

.900

Gostkowski connected on a franchise record and the 18th field goal of 60 or more yards in NFL history when he kicked a 62-yarder in Mexico City against Oakland on Nov. 19, 2017. He beat his old mark, a 58-yarder that he had vs. Carolina on Oct. 1, 2017.

MOST 50-YARD FIELD GOALS IN TEAM HISTORY

Gostkowski has the most 50-yard field goals in New England history.

PATRIOTS RECORD FOR MOST 50 YARD FIELD GOALS

Player	Years	FGM	FGA	Pct.
Stephen Gostkow	rski 2006-17	23	30	76.7
Adam Vinatieri	1996-2005	8	17	47.1
Tony Franklin	1984-87	3	6	50.0

30-PLUS FIELD GOAL SEASONS

Stephen Gostkowski is one of three players to make 30 or more field goals in five seasons after reaching 37 field goals in 2017.

MOST 30 FIELD GOAL SEASONS

<u>Player</u>	Team	Years	Seasons
Stephen Gostkowski	NE	2008, 2013-15, 2017	5
John Carney	NYG/NO/SD	1993-94, 1999, 2002, 08	3 5
David Akers	SF/PHI	2002, 2008-11	5
Adam Vinatieri	IND/NE	1998, 2004, 2013-14	4
Jay Feely	ARI/NYJ/NYG/ATL	2002, 05, 09, 13	4
Matt Stover	BAL	2000-01, 03, 05	4
Justin Tucker	BAL	2012-13, 2015-16	4
Robbie Gould	CHI, NYG, SG	2006-07, 2015, 2017	4

FIFTH-MOST FGS IN A SEASON

MOST FIELD GOALS MADE IN A SEASON/NEL

	,	
Player	Field Goals	Year
David Akers (San Francisco)	44	2011
Neil Rackers (Arizona)	40	2005
Olindo Mare (Miami)	39	1999
Robbie Gould (SF)	39	2017
Jeff Wilkins (St. Louis)	39	2003
Harrison Butker (KC)	38	2017
Greg Zuerlein (LA Rams)	38	2017
Stephen Gostkowski (Patriots)	38	2013
Justin Tucker (Baltimore)	38	2016
Justin Tucker (Baltimore)	38	2013

MOST 50-YARD FGS IN A SEASON

Gostkowski was 5-of-6 on 50 yard field goals in 2013, the most by a Patriots player in a single season and was 4-of-5 from 50 yards in 2015. The NFL record for most successful 50-yard field goals in a season is 10 by Blair Walsh in 2012 with Minnesota. Gostkowski was 4-for-4 from 50 yards or more in 2017.

KICKING A CAREER HIGH

Gostkowski made five field goals vs. Cincinnati (10/5/14), setting a new single-game career high. Gostkowski's five field goals tied the second highest single-game total in Patriots history, trailing only Gino Cappelletti's six successful field goals on Oct. 4, 1964. The last time a Patriots player had five field goals in a game was on Nov.14, 2004, when Adam Vinatieri had five field goals vs. Buffalo

TWO FROM 50-PLUS

Gostkowski drilled a 62-yard field goal and a 51-yarder in Mexico City against Oakland on Nov. 19, 2017. It is the third time that he has kicked two 50-yarders in a single game. He drilled a 51-yard field goal and a 53-yarder vs. Arizona (9/16/12) and connected on two 53-yard field goals at Houston on (12/1/13). He is the first Patriots player to have two 50-yard field goals in the same game.

P RYAN ALLEN

ALLEN COMES UP BIG

P Ryan Allen had six of his seven punts downed inside the 20-yard line and helped hold Houston [9/22/16] to no punt return yards. He landed punts at the 11, 10, 10 14, 5 and 4. His only punt that did not land inside the 20, was downed at the 20-yard line. Ryan's previous best was five punts inside the 20-yard line on Oct. 6, 2013, at Cincinnati. He was named AFC Special Teams Player of the Week for his performance.





CONSECUTIVE PLAYOFF SEASONS

The Patriots have made the playoffs for nine consecutive seasons, tied with Dallas and Indianapolis for the most in NFL history.

MOST CONSECUTIVE PLAYOFF SEASONS/NFL HISTORY

9 New England Patriots (2009-17) Dallas Cowboys (1975-83) Indianapolis Colts (2002-10) 8 Green Bay Packers (2009-16) Pittsburgh Steelers (1972-79) Los Angeles Rams (1973-80) Dallas (1966-73) San Francisco (1983-90) 7 Houston Oilers (1987-93) San Francisco 49ers (1992-98)

8 STRAIGH 12-WIN SEASONS

The Patriots have won at least 12 games for an NFL-record eighth straight season. It is the 12th time in team history that the Patriots have won at least 12 games in a season.

CONSECUTIVE 12-WIN SEASONS SINCE 1970 MERGER

New England Patriots	8 (2010-17)
Indianapolis Colts	7 (2003-09)
Dallas Cowboys	4 (1992-95)

12-WIN SEASONS SINCE 1970 MERGER

San Francisco	13
New England	12
Dallas	12
Denver	11
Pittsburgh	10

DIVISIONAL DOMINANCE I

The Patriots have the highest winning percentage vs. division opponents from November until the end of the season since 2002.

Team	W	L	Т	Pct.
New England	42	12	0	.778
Indianapolis	41	15	0	.732
Pittsburgh	46	18	0	.719
Green Bay	41	20	1	.669
Seattle	36	19	0	.665

TOP 10 OFFENSE

Since the 1970 merger, the Patriots offense has finished in the top 10 a total of 22 times, including 12 times under Bill Belichick. The 2017 Patriots finished first in the NFL for the fourth time (1978, 2007, 2012and 2017)

	=	(, ,
Year	Rank	Yards per Game
2017	1	(394.2)
2016	4	(386.3)
2015	6	(374.4)
2013	7	(384.5)
2012	1	(427.9)
2011	2	(428.0)
2010	8	(363.8)
2009	3	(397.3)
2008	5	(365.4)
2007	1	(411.3)
2005	7	(352.0)
2004	7	(411.3)

FORCING THE ISSUE

The Patriots lead the NFL with a +194 turnover margin since the 1994 season.

NFL TURNOVER MARGIN SINCE 1994

Rank	Team	Turnover Margin
1.	New England	+194
2.	Kansas City	+137
3.	Green Bay	+99

STRONG IN THE SECOND HALF

Since 2001, the Patriots have done a remarkable job of finishing the season strong, compiling an NFL-best 103-28 (.786) record in games on or after Thanksgiving.

Ě	ATRIOTS BEFORE AND AFTER	THANKSGIVING SINCE	2001
Season	Pre-Thanksgiving	Post-Thanksgiving	Overal

Season	Pre-I hanksgiving	Post-Thanksgiving	Uverall
2001	5-5 (.500)	9-0 (1.000)	14-5*
2002	6-5 (.545)	3-2 (1.600)	9-7
2003	9-2 (818)	8-0 (1.00Ó)	17-2*
2004	9-1 (1.900)	8-1 (.889)	17-2*
2005	6-4 (.600)	5-3 (.625)	11-7*
2006	7-3 (1.700)	7-2 (.777)	14-5*
2007	10-Ò (1.0ÓO)	8-1 (̀.889)́	18-1*
2008	7-4 (.636)	4-1 (̀.800)́	11-5
2009	7-3 (.700)	3-4 (.429)	10-7*
2010	8-2 (ì.800)	6-1 (1.857)^	14-3*
2011	7-3 (.700)	8-1 (.889)	15-4*
2012	7-3 (.700)	6-2 (.750)^	13-5*
2013	8-3 (.727)	5-2 (.833)	13-5*
2014	9-2 ((.818)	6-2 (.750)	15-4*
2015	10-Ò`(1.0ÓO)	3-5 (1.375)	13-5*
2016	8-2 (.800)	9-0 (1.000)	17-2*
<u>2017</u>	8-2 (<u>.800)</u>	5-1 (.833)	TBD
Totals	131-44 (.749)	103-28 (.786)	221-69

^{*-}Includes playoffs

BEST RECORDS ON OR AFTER THANKSGIVING SINCE 2001 (Includes regular-season and playoff games)

Team	W	L	T	Pct.
New England	103	28	0	.786
Pittsburgh	85	37	0	.697
Green Bay	76	46	0	.623
Indianapolis	72	49	0	.595
Seattle	71	50	0	.587

NFL'S BEST AT HOME

Since Gillette Stadium opened in 2002, the Patriots own the NFL's best record at home overall. The Patriots own an overall record of 107-21 (.836) at home in regular season games and a 123-24 (.837) record including playoffs. The Patriots are an NFL-best 167-48 at home since 1994 when Robert Kraft purchased the team.

BEST HOME RECORDS SINCE 2002

		linciuain	ig piayoπ:	5 j
Team	W	L	Ť	Pct.
New England	123	24	0	.837
Pittsburgh	99	38	1	.721
Seattle	99	40	0	.712
Indianapolis	97	42	0	.698
Baltimore	95	37	0	.720
Green Bay	94	43	1	.685
Denver	91	46	0	.664
Minnesota	84	47	0	.641
Philadelphia	83	54	0	.606
Atlanta .	81	53	0	.604
LA Chargers	81	52	0	.609
Arizona	80	51	1	.610

SHARP AT GILLETTE

The Patriots concluded a 20-game home winning streak with a 24-20 loss to the New York Giants on Nov. 6, 2011. It was the longest home win streak in team history. The Patriots own an overall record of 106-21 (.835) at Gillette Stadium in regular season games. The NFL record for most consecutive home victories is 27, achieved by Miami from 1971-74.

HIGHEST HOME WINNING PCT. SINCE 1970 (MINIMUM 25 GAMES):

. SEASON1

Team	Stadium	W-L-T	WIN PCT.
New England	Gillette Stadium	107-21-0	.836
Miami	Orange Bowl	101-22-1	.819
Minnesota	Metropolitan Stadiur	n 64-23-1	.733
Pittsburgh	Heinz Field	99-36-1	.732
LA Rams	Memorial Coliseum	53-20-2	.726
LONGEST HOME	WINNING STREAK	PATRIOTS H	ISTORY (REG.
Streak	First Win	Last Win	1
20	Dec. 21, 2008	Oct. 16, 2	2011

0: 1	F:	
Streak	First Win	Last Win
20	Dec. 21, 2008	Oct. 16, 2011
18	Dec. 29, 2002	Sept. 8, 2005
16	Dec. 30, 2012	Dec. 28, 2014
12	Nov. 26, 2006	Sept. 7, 2008
10	Sept. 18, 1976	Oct. 30, 1977

[^]Includes games played on Thanksgiving





WHAT'S THE POINT?

During the past 18 seasons, the Patriots defense has always ranked higher in points allowed than in yards allowed except for 2007, when both ranked fourth and in 2015

Year	Avg. Points Allowed	Avg. Yds Allowed
2017	18.5 (5)	366.0 (29)
2016	15.6 (1)	326.4 (8)
2015	19.7 (10)	339.4 (9)
2014	19.5 (8)	344.1 (13)
2013	21.1 (10)	373.1 (26)
2012	20.7 (9t)	373.3 (25)
2011	21.4 (15)	411.1 (31)
2010	19.6 (8)	365.5 (25)
2009	17.8 (5)	320.2 (11)
2008	19.3 (8)	309.0 (10)
2007	17.1 (4)	288.3 (4)
2006	14.8 (2)	294.4 (6)
2005	21.1 (17)	330.2 (26)
2004	16.3 (2t)	310.6 (9)
2003	14.9 (1)	291.6 (7)
2002	21.6 (17)	336.1 (23)
2001	17.0 (6)	334.5 (24)
2000	21.1 (17)	334.6 (20)

TOP OFFENSE

The Patriots had finished in the top 10 in offense for seven straight seasons (2007-13), second only to the 11 straight by New Orleans (2006-16). The NFL record for the most consecutive seasons finishing in the top 10 in offense since the merger in 1970 is the San Francisco 49ers with 15 (1982-96).

IN A RUSH FOR THE END ZONE

Since 2003, the Patriots are the only team to average at least one rushing touchdown per game. The Patriots have 260 rushing touchdowns in 240 games.

RUSHING TOUCHDOWNS SINCE 2003 (REGULAR SEASON)

(REGULAR SEASON)		
New England	260	
Kansas City	237	
Minnesota	228	
Carolina	226	
New Orleans	225	
Philadelphia	221	
LA Chargers	220	
Atlanta	215	

HISTORIC SCORING CLIP

The Patriots had a historic scoring output over a three-game span in October and November 2014. New England tied a team record by scoring 40 or more points in three consecutive games from Oct. 26 to Nov. 16. The Patriots also scored 40 or more in three straight games in 2007. The Patriots have scored 40 or more points 62 times in team history, including 35 times since Bill Belichick became head coach in 2000, and 19 times since 2010.

PATRIOTS HISTORY / MOST CONSECUTIVE GAMES WITH 40+ POINTS

Gm	Year	Game 1	Game 2	Game 3
3	2014	10/26/14 (51-23 v. CHI)	11/02/14 (43-21 v. DEN)	11/16/14 (42-20 @ IND)
3	2007	10/14/07 (48-27 @ DAL)	10/21/07 (49-28 @ MIA)	10/28/07 (52-7 v. WAS)
2	1962	09/21/62 (41-16 v. DEN)	10/06/62 (43-14 @ NYT)	
2	2002	09/15/02 (44-7 @ NYJ)	09/22/02 (41-38 v. KC)	
2	2008	12/14/08 (49-26 @ OAK)	12/21/08 (47-7 v. ARZ)	
2	2010	11/25/10 (45-24 @ DET)	12/06/10 (45-3 v. NYJ)	
2	2012	11/18/12 (59-24 v. IND)	11/22/12 (49-19 @ NÝJ)	
2	2015	09/20/15 (40-32 @ BUF)	09/27/15 (51-17 vs. JAĆK)	

SCORING FLURRY

The Patriots scored three touchdowns in a 57-second span during the final two minutes of the first half against Chicago on Oct. 26, 2014 to turn a 17-7 lead into a 38-7 cushion. It was the fastest three-touchdown flurry in the NFL since the Patriots had three touchdowns in 52 seconds against the New York Jets on Nov. 22, 2012. The Patriots are one of three teams to score three touchdowns in under a minute since the 1970 merger, and are the only team to have achieved the feat twice

NFL TEAMS TO SCORE THREE TDS IN LESS THAN 1 MINUTE

2014 New England Patriots vs. Chicago Bears (10-26-14) 2012 New England Patriots at New York Jets (11-22-12) 2002 Seattle Seahawks vs. Minnesota Vikings (9-29-02) 1998 Atlanta Falcons vs. Carolina Panthers (10-4-98)

HOW THE PATRIOTS SCORED THREE TOUCHDOWNS IN 57 SECONDS:

- Rob Gronkowski got the scoring started by hauling in a 2-yard touchdown pass from Tom Brady with 1:57 left in the first half to make the score 24-7 and cap off a 10-play, 80-yard drive.
- ★ After the Patriots defense forced a quick three-and-out, a 42-yard Julian Edelman punt return gave New England possession at the Chicago 9-yard line, and Brady found Brandon LaFell for a 9-yard touchdown on the next play to give the Patriots a 31-7 lead with 1:07 left in the first half.
- On the Bears' first play following the LaFell touchdown, Zach Moore forced a Jay Cutler fumble that was recovered by Rob Ninkovich and returned for a 15-yard touchdown and a 38-7 Patriots lead with 55 seconds left in the first half

A COMEBACK FOR THE AGES

The Patriots came back from a 24-point deficit to defeat the Broncos, 34-31, in overtime in a Sunday Night Football matchup on Nov. 24, 2013, marking the largest regular season comeback win in team history, after trailing 24-0 at half-time

New England's previous best comeback win was from a 23-0 deficit to win, 38-23, vs. Seattle (9/16/84). The Patriots also came back from 22 points down to win at the New York Giants, 23-22 (12/21/96). The Patriots have come from 21 points down to win four times, most recently vs. Buffalo (1/1/12).





The Patriots Football Network (PFN) is the full portfolio of media offerings from the five-time Super Bowl Champion New England Patriots. PFN provides Patriots content produced both in-house and with media partners spanning print, television, radio and the Internet.

PATRIOTS ALL ACCESS

The Emmy Award-winning "Patriots All-Access" airs weekly throughout the season on WBZ-TV Channel 4 in Boston and regional affiliates in Hartford, Providence, Springfield, Burlington, Portland and Bangor. "Patriots All-Access" features exclusive behind-the-scenes access and in-depth weekly features on Patriots players and personnel. Hosted by WBZ's Steve Burton, the show features weekly sit-downs with Bill Belichick including the popular "Belestrator" segment where the coach breaks down upcoming opponents with Scott Zolak.

"Patriots All-Access" airs Fridays from 7-8 p.m. on WBZ-TV and Sunday from 9-10 a.m. on myTV38 in Boston. Check local listings for airtime.

Check your local listings for airtime.



PATRIOTS THIS WEEK

PATRIOTS THIS WEEK: Insider information. Passionate debate. Timely analysis. That's what "Patriots This Week" delivers. The show, hosted by Bob Socci with former Patriots Scott Zolak and Matt Chatham, is a fastpaced, half-hour of football talk. From breaking down the previous contest to game planning the next opponent, there's no better way to get ready for football than "Patriots This Week" - every Saturday night at 10:30 p.m. on NBC Sports Boston.

PATRIOTS.COM

NEWS

Patriots.com features daily updates and exclusive content from the writers of *Patriots Football Weekly*, offering everything from breaking news to player features and the popular "Ask PFW" postings.

The Patriots offer video ready for any device with a screen. Live video includes every Coach Belichick and Tom Brady press conferences, the Dunkin Donuts pregame and Xbox One postgame shows and other events such as special episodes of Patriots All Access and the Patriots Hall of Fame induction ceremony. On demand video ranges from daily news updates, special features, player interviews, game highlights and Patriots Cheerleaders. Video offerings also include exclusive content such as postgame locker room celebrations and "Belichick Breakdowns" where coach gives his unique insight into opponents and plays. AÚDIO

Live, original radio shows and on demand podcasts produced from the studios at Gillette Stadium are available on Patriots.com, the Patriots app, Tuneln Radio, iTunes and other podcast platforms. The line-up includes "PFW in Progress," the team's flagship show featuring the writers from Patriots Football Weekly, "Patriots Playbook" with John Rooke, The Bob Socci Show, Fantasy Football Champs and the Cover 2 Podcast with Don Banks and Nick Stevens.

Additional audio content includes, every press conference and conference call, player interviews, Training Camp-cast, Patriots Roster Report, Patriots Prospect Reports and special live NFL Draft shows. Wherever there's a speaker, there's Patriots audio, anytime, anywhere. Check Patriots.com for in-season and out-of-season schedules.

PHOTOS

The Patriots in-house photographers produce the largest selection of Patriots game action and behind-the-scenes photos in the world. Hundreds of player and cheerleader galleries will keep you clicking!

LIFESTYLE

The action doesn't stop with the final whistle. That's why the Patriots started its Lifestyle section a few years ago. Find out what the players are doing off the field plus features on fans, fashion, food and fun!

PATRIOTS MONDAY ON WEEL

WEEl Sports Radio broadcasts Patriots Monday each week, offering fans unique insight and analysis from Coach Belichick and Tom Brady in addition to other Patriots players. WEEI will broadcast Patriots Monday live from Gillette Stadium each Monday, kicking off with Kirk & Callahan at 6 a.m.

PATRIOTS FRIDAY ON WAAF

WAAF broadcasts Patriots Friday each week, offering fans a look ahead at the weekend's game, match ups and rivalries. Various Patriots players will be featured on air. WAAF will broadcast Patriots Fridays each week throughout the season with Greg Hill from the Hill-Man Morning Radio Show.

98.5 THE SPORTS HUB PATRIOTS **RADIO NETWORK**

98.5 The Sports Hub is the Patriots' flagship station, broadcasting every Patriots game across its FM radio network and featuring broadcasting duo Bob Socci and Scott Zolak. Three hours prior to kickoff, during halftime and after the game, Marc Bertrand and Chris Gasper will be serving up all the pregame and postgame news and notes, including live sound from the postgame press conferences.



1410 AM

1280 AM

FLAGSHIP STATION			New Hamp	shire
WBZ-FMBoston	98.5 FM	WFNQ		106.3 FM
Maccachuc	otte	WEKO	North Conv	vav103.7 EM

Massachusetts				
WBZ-FMBoston	98.5 FM			
WAQYSpringfield	102.1 FM			
WBEC Pittsfield	1420 AM			
WPKZFitchburg	1280 AM			
WNAWNorth Adams	1230 AM			
WBSM New Bedford	1420 AM			
WPVQGreenfield	95.3 FM			
WSARFall River	1480 AM			
WWFX Worcester	100.1 FM			
WXTK Hyannis	95.1 FM			
WMRC Milford	1490 AM			
Maine				
WBLM Portland	102.9 FM			

Maine	
WBLMPortland	102.9 FM
WEBB Augusta	98.5 FM
WEZQ Bangor	92.9 FM
WEGP Presque Isle	1390 AM

	Connecticu	t
WTIC	Hartford	1080 AM
WINY	Putnam	1350 AM
WMOS .	New London	102.3 FM
WGCH	Greenwich	1490 AM
\/\/INF	Brookfield	940 AM

WSHKPortsmouth/Dove	102.1 FM
Vermont WCPVBurlington WDVTRutland WIKENewport WKVTBrattleboro WRFKBarre/Montpelier WSTJSt. Johnsbury	
Rhode Island WPROProvidence WEANProvidence	630 AM 99.7 FM
New York WINU Albany	104.9 FM

WENU....Glens Falls

WHTK....Rochester