

NEWS RELEASE

ONE COWBOYS WAY 🛧 FRISCO, TEXAS 75034 🛧 P:972.497.4959 ★ WWW.DALLASCOWBOYS.COM

REGULAR SEASON GAME #16 SUNDAY, DECEMBER 31, 2017 Dallas Cowboys at Philadelphia Eagles LINCOLN FINANCIAL FIELD - 12:00 P.M. (CST)

PUBLIC RELATIONS CONTACTS

		rdalrymple@dallascowboys.net
Scott Agulnek97	2-497-4956	sagulnek@dallascowboys.net
Dave Abbruzese 97	2-497-4355	dabbruzese@dallascowboys.net
Emily Robbins97	2-497-4359	erobbins@dallascowboys.net
Whitney Faulkner97	2-497-4955	wfaulkner@dallascowboys.net
Cameron Kelly97	2-497-4252	ckelly@dallascowboys.net
	Scott AguInek97 Joe Trahan97 Dave Abbruzese97 Emily Robbins97 Whitney Faulkner97	

QUICK FACTS:



Dallas Cowboys (8-7)

PHILADELPHIA EAGLES (13-2)

Series Record:

Dallas leads the series 65-52

Last Meeting:

Philadelphia 37, @ Dallas 9, Nov. 19, 2017

Last Meeting in Philadelphia:

Philadelphia 27, Dallas 13, Jan. 1, 2017

Last Cowboys Win:

@ Dallas 29, Philadelphia 23 (OT), Oct. 30, 2016

Series Streak:

Philadelphia has won the last two.

RADIO & TELEVISION

KRLD-FM - 105.3 The Fan

Play-by-Play: Brad Sham Analyst: Babe Laufenberg Sideline Reporter: Kristi Scales

Tune into 105.3 The Fan for pregame and postgame coverage before and after every Dallas Cowboys game.

KMVK-FM 107.5 Mega (Spanish)

tor Villalba Analyst: Luis Perez Compass Media Network (National) Play-by-Play: Victor Villalba Play-by-Play: Kevin Ray Analyst: Danny White

TELEVISION

FOX Sports - KDFW FOX 4 in Dallas/Fort Worth Play-by-Play: Kenny Albert Analyst: Ronde Barber

Sideline Reporter: Kristina Pink Cowboys Special Edition KTVT CBS11 in Dallas/Ft. Worth

11:00 p.m. Saturday night The Jason Garrett Show

KTVT CBS11 in Dallas/Ft. Worth Saturdays at 11:30 p.m.

Dallas Cowboys Postgame Show KTVT CBS11 in Dallas/Ft. Worth 11:00 p.m. following every Cowboys game

Cowboys OT TXA 21 in Dallas/Ft. Worth 7:00 p.m. Game days

Somos Cowboys Telemundo 39 in Dallas/Ft. Worth Saturday 10:30 p.m.

2017 COWBOYS MEDIA GUIDE

Visit the Dallas Cowboys media portal for updated schedules, game notes, game books, flip cards, etc: http://media.dallascowboys.com. To download the Dallas Cowboys 2017 Media Guide in PDF form, go to the following link: http://www.dallascowboys.com/sites/dal-lascowboys.com/files/2017_dallas_cowboys_media_guide.pdf.

COWBOYS & EAGLES

Series Notables:

- Dallas has faced no team more than Philadelphia (117 times) and has defeated them more times (65) than all but one team (Washington - 70)
- Dallas and Philadelphia have met in one Wild Card Playoff Game, two Divisional Playoff Games and an NFC Championship Game.
- The Cowboys won 11 consecutive games over the Eagles from 1967-1972, marking the second-longest win streak over one opponent in club history.
- Dallas and Philadelphia have combined to win 29 of a possible 48 NFC Eastern Division titles.

Cowboys Win Would:

- Give Dallas its 36th season with a winning record. Serve as the Cowboys 200th win in the NFC East and close out the Cowboys 2017 record against their divisional rivals at 5-1, and 200-72 overall.
- Allow Dallas to finish the 2017 season 6-2 on the road.
- Improve the Cowboys record in season-enders to 25-33 and 12-23 on the road.
- Up Dallas' record in season finales against Philadelphia to 3-4 overall and 1-2 on the road.
- Finalize the Cowboys 2017 record in the NFC at 7-5.

THIS WEEK'S SCHEDULE

Tuesday, Dec. 26

No availability

Wednesday, Dec. 27

10:35 a.m. Coach Garrett press conference

11:15 a.m. Practice - first portion open to local media

TBD Coach Pederson conference call

1:45 p.m. Locker room open

Thursday, Dec. 28

10:35 a.m. Coach Garrett press conference

11:15 a.m. Practice - first portion open to local media

1:20 p.m. Coordinators available Locker room open

1:35 p.m. Friday, Dec. 29

10:35 a.m. Coach Garrett press conference

11:25 a.m. Practice - first portion open to local media

12:45 p.m. Locker room open

Saturday, Dec. 30

Team travel to Philadelphia 1:00 p.m.

Sunday, Dec. 31

12:00 p.m. Kickoff at Philadelphia

★ JERRY JONES ★ Owner/President/General Manager, 1989-Present 2017 Pro Football Hall of Fame Inductee

Recognized around the NFL as one of his era's most influential and passionate owners, Jerry Jones was selected for induction to the Pro Football Hall of Fame as a contributor in February of 2017 and completed his trek to Canton with the unveiling of his Hall of Fame bust and induction ceremony on August 5, 2017.

Fame bust and induction ceremony on August 5, 2017.

In addition to becoming the first NFL owner to lead his franchise to three Super Bowl titles (1992, 93 and 95) in a four year period of time, Jones' efforts in the areas of sports marketing, promotion, stadium development, and network television negotiations created a lasting imprint on the landscape of the NFL and the American sports culture.

Since his purchase of the Cowboys in 1989, the team has won 10 division titles, while advancing to the postseason 14 times

and reaching the NFC Championship game four times.

As Dallas' general manager, Jones has overseen personnel efforts that include the acquisition of 47 different players who have combined for a collective total of 142 Pro Bowl appearances. Six Cowboys players from Jones' tenure of ownership have been inducted into the Pro Football Hall of Fame -- Troy Aikman, Michael Irvin, Emmitt Smith, Deion Sanders, Larry Allen and Charles Haley - while Jones has served as the presenter for three of those men: Irvin, Smith and Allen.

The lasting landmarks to Jones' legacy of promoting and protecting the future of the sport of football can be seen in the conception and construction of AT&T Stadium in Arlington, Texas and The Star in Frisco, Texas. The stadium, which opened in 2009, has a capacity of over 100,000 and is the largest and most technologically sound indoor/outdoor stadium in the world. The Star, which serves as the world training headquarters for the Dallas Cowboys, is a state-of-the-art venue that enjoys a first-of-its-kind partnership with its surrounding community in Frisco, Texas, and the young men and women who compete in athletics at the high school and youth sports levels.

On the league level, Jones has served lengthy stints on nearly every significant NFL ownership committee, including the Competition Committee, the Broadcast Committee, the Management Council's Executive Committee, the Health and Safety Advisory Committee, and he is currently the chairman of the NFL Network and Pro Football Hall of Fame Committees.

Born on October 13, 1942, Jones' connections to the game of football go back to his playing days at North Little Rock High School. He then earned a scholarship to play at the University of Arkansas where he was a co-captain of the 1964 Razorbacks' national championship team.

Jones, who became the 15th NFL owner to be selected for induction into the Hall of Fame, is the only man in football history to both play for a collegiate national championship football team and own a Super Bowl winning club.

Jones was born on Oct. 13, 1942 in Los Angeles, Calif.

JONES' ACCOMPLISHMENTS:

- ★ Super Bowl XXVII, XXVIII and XXX Titles
- * A collective total of more than 100 years served on
- ★ 15 different NFL ownership committees (1989-present)
- ★ Opening of AT&T Stadium in Arlington, TX (2009)
- ★ Sports Executive of the Year, SBJ (2009)
- * AT&T Stadium, SBJ's Sports Facility of the Year (2009)

- ★ NFL Executive of the Year, PFWA (2014)
- ★ Opening of The Star in Frisco, TX (2016)
- ★ Lifetime Achievement Award Winner, SBJ (2017)
- ★ Partnership with Salvation Army (1997-present)





Round Up A look at this week's top storylines









DALLAS COWBOYS (8-7) AT PHILADELPHIA EAGLES (13-2) SUNDAY, DEC. 31, 2017 12:00 P.M. CST

Player Spotlight

EZEKIEL ELLIOTT

Ezekiel Elliott has rushed for 2,511 yards in his first two seasons combined, the highest total by any Cowboys player to start a career, topping Emmitt Smith's total of 2,500 (1990-91). Additionally, Elliott has racked up 3,105 scrimmage yards through his first 24 career games, becoming one-of-five players in NFL history to reach the 3,000-yard mark in their first 25 career games:

Rk	Player	From	To	Tm	G	Touch	Rush Yds	Rec. Yds	Scrm. Yds	Avg/Touch
1	Edgerrin James	1999	2000	IND	25	678	2,542	891	3,433	5.06
2	Eric Dickerson	1983	1984	LAR	25	647	2,771	514	3,285	5.08
3	Billy Sims	1980	1981	DET	25	583	2,309	913	3,222	5.53
4	Ezekiel Elliott	2016	2017	DAL	24	592	2,511	594	3,105	5.24
5	Clinton Portis	2002	2003	DEN	25	519	2,407	606	3,013	5.81



Dallas topped 2,000 team rushing yards (2,041) last week to mark the second consecutive season the Cowboys have reached that milestone, and the first since the 1998-99 seasons. Overall, it is tied for the second-longest streak in team history (1992-93; 1998-99), and behind the franchise-record streak of 14 straight seasons from 1968-81.



After rushing for 97 yards and catching four passes for 21 yards against the Seahawks, Elliott posted his 17th game with at least 100 scrimmage yards since he entered the league, tied for the third-most games in a players first 25 career games. It is also the third-highest game total in the last two seasons, behind Le'Veon Bell (20) and LeSean McCoy (18).





- Despite missing six games this season, Ezekiel Elliott has punished defenders on his way to the eighth-most rushing yards-after-contact, racking up 454 of his 880 yards after being contacted by defenders, an average of 2.1 yards-per-carry.
- The Cowboys held the Seattle offensive attack to 60 net passing yards last 60 week, which is the lowest total by an opposing offense since Dallas held Washington to 55 net passing yards on Dec. 14, 2003.
- 100 Sean Lee topped the 100-tackle mark for the third-consecutive season, the longest streak of his career, and the first time a Dallas defender has strung together three consecutive 100-tackle seasons since Barry Church's four (2013-2016).
- 113 The Dallas defense forced 10 negative plays against Seattle last week, bringing its opponent's season total to 113, the second-most in the league in 2017. A lot of that work has come on first down, as the Cowboys have forced 46 negative plays on first downs in 2017, and are holding opposing offenses to 4.4 yards-per-play on first down, the second-lowest figure in the NFL.

2017 RANKINGS AND UPCOMING MILESTONES

With the 2017 season closing out, the following information pertains to the most current team rankings, upcoming milestones, last week's notes and page location in the release for the remainder of the information:

<u> 2017 DALLAS COWBOYS CURRENT TEAM RANKINGS:</u>

The Dallas rushing attack ranks third in the NFL with an average of 136.1 rushing yards-per-game. The Cowboys are also tops in the league with 121 rushing first downs and are tied for second with 18 rushing touchdowns. (RUSHING TO THE TOP - page 15). The Cowboys have 55 big-play runs of 10-or-more yards to place fifth in the league. Dallas also has 11 rushes of 20+ yards to tie for ninth (RUSHING TO THE TOP - page 15). The Dallas offense boasts 28 drives of five-or-more minutes - second-most in the NFL in 2017. The unit also has posted the most touchdowns (13) and points (110) during drives of five-or-more minutes (DRIVE FOR FIVE - page 15). The Cowboys offense has racked up 29 total drives of 10 plays-or-more - tied for seventh in the NFL Additionally, the unit's 13 touchdowns on those drives are tied for second, while their 113 total points are fifth (TEN PLAYS-OR-MORE - page 15). Dallas' offense has scored on 61 of its 160 drives for a 38.1% scoring efficency rate to place 10th in the NFL, while boasting the fifth-highest touchdown efficiency rate (24.4%) and tied for the fifth-most touchdown drives (39) (FINISHING DRIVES WITH SCORES - page 15). The Cowboys have the sixth-highest red zone touchdown effeciency rate in the NFL (60.8), while their 31 touchdowns in the red zone are tied for fifth and 250 total points rank eighth (RED ALERT - page 15). Dallas' offense is fourth in the league with a 43.6 third down percentage (82-of-188) (THIRD-AND-NO PROBLEM - page 15). In the return game, the Cowboys rank third in the NFL in kick return average (25.3). In kick coverage, Dallas is limiting its opponents on punt returns to a 4.3 average, second in the NFL. On kickoffs, the unit is fourth in the NFL against opponents with an average team drive start of 23.6.

2017 DALLAS COWBOYS CURRENT INDIVIDUAL RANKINGS:

QB Dak Prescott is tied for 12th in the NFL in passing touchdowns (21) (DAKOTA THE DUDE - page 10). Prescott's six rushing touchdowns are tied for the most by a quarterback in the NFL in 2017 (RAYNE MAN - page 11). DE DeMarcus Lawrence is tied for second in the NFL with a career-best 14.5 sacks (TANK ON A ROLL - page 21). P Chris Jones is fifth in the NFL with 30 punts downed inside the opponent's 20-yard line (THE PUNT-ISHER - page 23). KR/PR Ryan Switzer ranks second in the NFL with a 25.5 average and is seventh with 586 kickoff return yards - tops amongst rookies. He is also seventh overall in total return yardage (830) - second among rookies (SWITZ BEATZ - page 23).

2017 DALLAS COWBOYS UPCOMING MILESTONES - INDIVIDUAL:

Dez Bryant - WR

* Dez Bryant (currently at 66) needs four receptions to reach 70 catches on the season for the fourth time of his career - first since 2014 - and the third-most 70-reception seasons in team history.

* Bryant (currently at 815) needs 85 yards to reach 900 receiving yards on the season for the fifth time of his career - first since 2014 - and break a tie with Bob Hayes and Tony Hill (both with four) to claim sole possession of the third-most seasons with 900 receiving yards by a Cowbox in franchise history.

yards by a Cowboy in franchise history.

Bryant (currently at 452) needs five points to top Bob Hayes (456) for fifth all-time in total points in team history.

Bryant (currently at 73) needs two touchdowns to become the 34th player in NFL history to reach 75 career receiving touchdowns.

* Ezekiel Elliott (currently at 880) needs 120 yards to reach 1,000 rushing yards on the season.
* By reaching 1,000 yards, it would mark the 28th time in team history that an individual rusher reached that mark, and would be Elliott's second career 1,000-yard season to tie for the third-most in team history.
* By rushing for 1,000 yards, Elliott would become only the second Cowboys rusher to post consecutive 1,000-yard seasons to begin a career (Tony Dorsett, 1977-78). Overall, he would also become the fifth player in franchise history to post back-to-back 1,000-yard seasons while marking the sixth time that a Cowboys rusher had consecutive 1,000-yard seasons, first since DeMarco Murray (2013-14).
* By reaching 1,000 yards in his 10th game of the season, Elliott would tie Tony Dorsett (1981) and Emmitt Smith (1992) for the third-fewest games to 1,000-yards in team history.

Chris Jones - P
Chris Jones (currently at 30) needs one punt downed inside the 20-yard line to surpass his own career-best of 30 set in 2013 and tie Toby Gowin (31 - 1998) for the second-best performance during a single season in team history.
Jones (currently at 143) needs two punts downed inside the opponents' 20-yard line to surpass Danny White (144) for third on the club's all-time career list.

DeMarcus Lawrence - DE

* DeMarcus Lawrence (14.5) needs two sacks to pass DeMarcus Ware (15.5 - 2010) for the third-most sacks in a single season in team history (TANK ON A ROLL - page 21).

* Lawrence (14.5) is currently tied for second with Calais Campbell in the NFL in sacks behind Chandler Jones (15.0). If he finishes the season with league lead in sacks, it will mark the first time a Cowboys defender led the NFL in sacks since DeMarcus Ware in 2010.

Dak Prescott - QB

With a win at Philadelphia, Dak Prescott will notch the 22nd of his career to tie Ben Roethlisberger (2004-05) and Andrew Luck (2012-13) for the second-most wins by a quarterback in his first two seasons. Russell Wilson (2012-13) has the most wins with 24. Prescott (currently at 6.813) needs 187 yards to reach 7,000 career passing yards. Prescott (currently at 44) needs two touchdowns to surpass Eddie LeBaron (45) for seventh on the club's all-time passing touchdowns list (THE DAK KNIGHT RISES - page 12). Prescott (currently at 21) needs three touchdown passes to top his rookie total of 23 in 2016 and establish a career-high. Prescott (currently at 919) needs four attempts to pass Steve Pelluer (922) for seventh in team history (THE DAK KNIGHT RISES - page 12). Prescott (currently at 341) needs three yards to overtake Roger Staubach's 1971 performance (343) for the most rushing yards by a Dallas quarterback in a single season in team history (RAYNE MAN - page 11).

Prescott (currently at six) needs one rushing touchdown to surpass his 2016 total (six) for the most rushing scores by a Cowboys quarterback during a single season in franchise history (RAYNE MAN - page 11).

<u>Jaylon Smith - LB</u>
* Jaylon Smith (currently at 97) needs three tackles to reach 100 on the season (JAYLON'S "CLEAR EYE VIEW" - page 21).

Ryan Switzer - KR/PR
Ryan Switzer (currently at 830) needs 170 total kick return yards to become the 15th player - ninth rookie - to reach 1,000 total kick return yards in a single season, and the first since Dwayne Harris in 2014.

Jason Witten (currently at 543) needs 57 receiving yards to reach 600 yards on the season for the 14th season of his career to become the fifth player - second tight end - in NFL history to reach that mark in at least 14 seasons (600x14 - page 18). Witten (currently at 61) needs nine receptions to give him 70 on the season for his 10th overall season to become the sixth player in NFL history - second tight end - to reach that mark in at least 10 seasons and tie the fourth-most most seasons with 70-plus receptions in league history by any player (70x10 - page 17).

2017 MOST RECENT NOTES - VS SEATTL

2017 DALLAS COWBOYS MOST RECENT NOTES VS SEATTLE (12/24) -

With 128 yards against Seattle (12/24), Dallas topped 2,000 team rushing yards (2,041) on the season to mark the second consecutive year the unit has reached that milestone, and the first such streak since the 1998-99 seasons. Overall, it is tied for the second-longest streak in team history (1992-93; 1998-99), and behind the franchise record of 14 straight seasons from 1968-81 (DALLAS RUN 2K page 15)

The Cowboys are the only team in the NFL to reach 2,000 rushing yards in each of the last two seasons (DALLAS RUN 2K - page 15).

2017 DALLAS COWBOYS MOST RECENT NOTES VS SEATTLE (12/24) - INDIVIDUAL:

Dan Bailey - K

Dan Bailey made four-of-six field goals to mark his 10th career game - second this season (at Denver, 9/17) - with at least four field goals, most by a Cowboy and tied for the sixth-most in the NFL since he entered the league in 2011 (BAILEY'S BOOTS - page 22).

Noah Brown - WR

Noah Brown made his first career start when the team opened the game in a three-receiver set.

Dez Bryant - WR

Dez Bryant caught three passes for 44 yards.

Bryant's 44 yards allowed him to reach 800 receiving yards on the season (815) for the fifth time of his career - first since 2014 - and tied the fifth-most seasons with 800 receiving yards by a Cowboy in franchise history (800 YARDS FOR BRYANT - page 20).

Ezekiel Elliott - RB

* Ezekiel Elliott rushed 24 times for 97 yards and caught four passes for 21 yards.

Elliott's 24 carries gave him 537 for his career and allowed him to pass Dan Reeves (535) for 13th on the club's career rushing attempts list. Elliott's 2,511 rushing yards in the last two years are the most by any Cowboys rusher in franchise history in a player's first two seasons (ZEKE TOPS EMMITT IN 1ST 2 SEASONS - page 13).

It was Elliott's 20th career game with 20-plus rushes to break a tie with Herschel Walker (19) for sole possession of the sixth-most games all-time in team history. He also became the sixth player in team history with 20 career games with at least 20 carries. Elliott's 118 total scrimmage yards allowed him to become the 33rd player in team history to surpass 3,000 career scrimmage yards (3,105).

DeMarcus Lawrence - DE

DeMarcus Lawrence collected one sack to give him 14.5 on the season and pass Jim Jeffcoat (1986) and DeMarcus Ware (2007) both with 14.0 - for the fourth-most sacks in a single season in team history, since 1982 (TANK ON A ROLL - page 21).

It was also the 23.5 sack of his career to break a tie with Leon Lett (22.5) for sole possession of 12th all-time on the club's all-time list.

Sean Lee - LB

Sean Lee reached 800 career tackles.

He also topped 100 tackles on the season for the fifth time of his career - third consecutive season. It is the first time a Cowboys defender has logged at least three straight 100-tackle seasons since Bradie James had a streak of six consecutive seasons (2005-10) (FOLLOW THE LEE-DER - page 21).

Dak Prescott - QB

Dak Prescott completed 21-of-34 passes for 182 yards with no touchdowns and two interceptions.

Prescott's 182 yards allowed him to reach 3,000 passing yards (3,146) on the 2017 season. By doing so, he became the fifth Dallas quarterback to pass for 3,000 yards in at least two seasons, and the fifth quarterback - seventh time - to reach that mark in at least two consecutive seasons (DAK-TÓ-DAK - page 11).

He is also the first quarterback in franchise history to pass for at least 3,000 yards in each of his first two pro seasons, and the 11th signal caller in NFL history to do so (DAK-TO-DAK - page 11).

Prescott attempted 34 passes move past Quincy Carter (902) for eighth in team history (919) (THE DAK KNIGHT RISES - page 12).

Prescott's 21 rushing yards gave him 623 for his career and allowed him to surpass Tony Romo (620) for the fifth-most rushing yards by a Dallas quarterback (RAYNE MAN - page 11).

Terrance Williams - WR

Terrance Williams posted 43 yards on four receptions to pass Terry Glenn (3,337) for 15th on the team's all-time receiving yards list (3,354).

Jason Witten - TE

Jason Witten caught five passes for 39 yards.

Witten's five receptions gave him 60 on the season (61) for his 14th overall season to become the third player in NFL history - second tight end - to reach that mark in at least 14 seasons and serve as the third-most seasons with 60-plus receptions in league history by any player. He also became the second player - second tight end - to post 60 receptions in at least 14 consecutive seasons (60x14 page 17)

www.dallascowboys.com

For breaking news, press releases, historical information, statistics and rosters, visit the official website of the Dallas Cowboys, www. dallascowboys.com. Updated daily, www.dallascowboys.com has the most extensive information on upcoming games, including video of weekly press conferences and audio of weekly conference calls. The Cowboys website is also a great place to find information on the players and coaches, order tickets for upcoming games and order merchandise from the Cowboys Pro Shop.

HEAD COACHES

JASON GARRETT (67-55, 7th Year)

Jason Garrett was named the eighth head coach in Dallas Cowboys history on January 5, 2011. Garrett became the first former Dallas Cowboys player to become the team's head coach. As a backup quarterback during his playing career in Dallas, he started nine-of-23 games played and was a member of teams that won six division titles and three Super Bowl championships.

Garrett was elevated to the Cowboys top job after taking over as the team's interim head coach midway through 2010. He guided the club to a 5-3 mark to finish the season after the team started 1-7. He led Dallas to an 8-8 record, narrowly missing the playoffs and an NFC East Division title in each his first three full seasons as head coach (2011-13). Garrett guided the 2014 squad to an NFL-best tying 12-4 record, the club's 22nd Division title - 18th NFC East title - 31st postseason appearance and 34th playoff win. His team fought through adversity in 2015, especially on the injury front where they endured injuries to Tony Romo, Dez Bryant and Orlando Scandrick amongst others, while slipping to 4-12 on the season. The team bounced back under Garrett in 2016, completing the club's largest one-season turnaround in franchise history with a nine-game difference, finishing with a 13-3 record in 2016. The record included beginning the season 0-1 and going on to win 11 straight games - the longest single-season win streak in team history. Garrett's Cowboys won their second division championship with him at the helm, while earning the NFC's top overall seed and hosting an NFC Divisional Playoff Game for the first time since 2007. He was named AP Coach of the Year for his team's 2016 accomplishments.

From 2007-13, when Garrett was brought oncc as the Cowboys offensive coordinator, the unit finished among the NFL's top-10 in total offense in five of his seven years at the helm: 2013 (10th), 2012 (6th), 2010 (10th), 2009 (2nd) and 2007 (2nd). The team has set single-season records in a handful of categories, including topping 6,000 net yards for the first four times in franchise history (2009-6,390; 2011 - 6,008; 2014 - 6,138 and 2016 - 6,027). Since his arrival in 2007, not only has the team set single-season records in numerous offensive categories, but the club's cumulative numbers for gross passing yards (39,993) and total points (3,919) represent the best totals over a 10-year span in the history of the organization while the club's 58,567 total net yards are second.

DOUG PEDERSON (20-11, 2nd Year)

Doug Pederson was named head coach of the Philadelphia Eagles on January 18, 2016 following a three-year run as the offensive coordinator of the Kansas City Chiefs (2013-15). In his first season with the Eagles, Pederson helped develop rookie quarterback Carson Wentz, who set a team and all-time NFL rookie record with 379 completions. Under Pederson's direction, Wentz also posted franchise rookie records in pass attempts (607), passing yards (3,782) and passing touchdowns (16). During his three seasons as Kansas City's offensive coordinator, the Chiefs ranked first in the NFL in rushing touchdowns (54), third in yards-per-carry (4.64) and seventh in total rushing yards (6,018). In 2015 Pederson helped the Chiefs rebound from a 1-5 start to win a team-record 11 consecutive games, including Kansas City's first playoff victory in 22 years. In 2013 Pederson and the coaching staff helped turn a 2-14 Chiefs team into an 11-5 playoff contender, marking the largest one-year term into all 11-5 playoff contender, marking the largest offe-year turnaround in team history. During Pederson's first two years in Kansas City, Pro Bowl running back Jamaal Charles ranked third amongst NFL running backs in yards-per-carry (4.99) and rushing touchdowns (21), fifth in rushing yards-per-game (77.3) and sixth in total rushing yards (2,320). During his three years in Pederson's offense, Alex Smith notched three consecutive 3,000-yard seasons, threw the second-fewest interceptions among quarterbacks, with more than 1,000 attempts (20) and ranked fourth among all quarterbacks with 1,183 rushing yards. Pederson began his pro coaching career in Philadelphia where he served under Andy Reid as an offensive quality control coach (2009-2010) and quarterbacks coach (2011-12). He helped Michael Vick become the second guarterback in NFL history to top the 3,000-yard passing and 500-yard rushing plateaus in consecutive seasons. In 2011 the Eagles offense recorded the second-most net yards in team history (6,386) and a franchise-record 356 first downs. He enjoyed a 12-year playing career in the NFL with the Packers, Dolphins, Eagles and Browns. As a backup quarterback for the Packers, Pederson was part of a team that won Super Bowl XXXI, captured two NFC Championships (1996 and 1997) and earned eight playoff berths and six division titles. During his playing career, Pederson was coached by three of the most successful coaches in NFL history: Don Shula, Mike Holmgren and Andy Reid.

ALL-TIME WINNING TRADITION

The Dallas Cowboys currently own the league's highest alltime regular season winning percentage by current NFL teams:

Highest Win Pe	rcen	tage - NFL	Reg	ular Seasor
Team	W	L	T	Pct.
Dallas	501	374	6	.573
Green Bay	737	561	37	.567
Chicago	749	578	42	.564
Miami	445	350	4	.560
New England	488	386	9	.558

Dallas' combined winning percentage of .572 in both the regular and postseasons is also tops in the league:

Highest Win Percenta	ge - NI	FL Regula	ar Sea	son & Postseason
Team	W	Ľ	Т	Pct.
Dallas	. 535	401	6	.572
Green Bay	. 771	583	37	.569
Chicago	. 766	596	42	.562
New England	. 520	405	9	.562
Miami		371	4	.556

* Since 1972, ties have been calculated as half-win and half loss. Prior to 1972 tie games were ignored in calculating a team's winning percentage. Ties since 1972: Dallas (0), Miami (1) Chicago (1), Minnesota (3), Green Bay (7).

GETTING TO FIVE HUNDRED

The Dallas Cowboys notched the franchise's 500th regular season win after a victory at the N.Y. Giants (12/10/17). Dallas reached that mark in 879 games, second-fastest all-time in NFL history only to Chicago's league-best 863 games. The win also served as Jerry Jones' 250th regular season win as the Dallas Cowboys Owner, President and General Manager:

Fastest to 500 Wins (Regular Season) - NFL History All-Time

Team	Founded	500th Win	Gms	Win Total
Chicago	1920	11/17/85	863	749-578-42
Dallas		9/28/14	879	501-374-6
San Francisco	1950	10/20/13	929	527-460-14
N.Y. Giants	1925	12/11/94	935	686-585-33
Indianapolis	1953	12/5/16	946	505-453-7
Green Bay	1921	11/13/94	962	737-561-37
LA Rams	1937	11/18/07	969	555-558-21
Washington	1932	9/12/04	979	593-580-28
Pittsburgh	1933	9/16/07	998	613-538-20
Philadelphia.	1933	11/15/10	1,059	563-589-25
Detroit	1930	10/2/11	1,125	552-648-32
Arizona	1920	9/30/12	1,228	549-730-40

500 COMBINED WINS

With the win against New Orleans (9/28/14), the Dallas Cowboys earned their 500th team win (including postseason), becoming the 11th team in NFL history (now at 13 teams) to reach that mark. They did it in 880 games, the second-fastest team to reach that total:

Fastest to 500 Wins (Reg. & Postseason) - NFL History

				All-Tille
Team	Founded	500th Win	Gms	Win Total
Chicago	1920	11/17/85	870	766-596-42
Dallas	1960	9/28/14	880	535-401-6
New Englan	d 1960	12/4/16	911	520-404-9
San Francisc	o1950	10/9/11	937	557-480-14
N.Y. Giants.	1925	10/17/93	941	710-610-33
Indianapolis	1953	9/28/14	951	527-476-7
Green Bay	1921	10/10/93	960	771-583-37
Washingtón	1932	11/20/00	962	616-599-28
LA Rams	1937	12/5/04	964	574-582-21
Pittsburgh	1933	12/18/04	1,002	649-562-20
Philadelphia	1933	12/28/04	1,068	582-610-25
Detroit	1930	12/12/10	1,135	559-661-32
Arizona	1920	12/11/11	1,234	556-739-40
Washington LA Rams Pittsburgh Philadelphia Detroit	1932 1937 1933 1933	11/20/00 12/5/04 12/18/04 12/28/04 12/12/10	962 964 1,002 1,068 1,135	616-599-28 574-582-21 649-562-20 582-610-25 559-661-32

A WINNING TREND

The Dallas Cowboys entered the 2017 season as one-of-12 teams in the league with at least 490 regular season wins. At the N.Y. Giants (12/10), Dallas became just the 12th team with 500 regular season wins with a victory over the Giants. Dallas is currently 12th on the NFL's all-time regular season wins list:

Chicago	749	LA Rams	555
Green Bay	737	Detroit	552
N.Y. Giants	686	Arizona	549
Pittsburgh	613	San Francisco	527
Washington	593	Indianapolis	505
Philadelphia	563	Dallas [']	501

WINNING HEAD COACH

Under Dallas Cowboys Head Coach Jason Garrett's direction, the team secured its second NFC East divisional title with a 13-3 record in 2016, and he was named AP Coach of the Year. He also had an 11-game win streak to establish the longest single-season win streak in franchise history. Garrett won his 50th regular season game at Green Bay (10/16/16) to become only the second head coach in franchise history to reach 50 wins. He tied his personal best with the club's 12th win of the season against Tampa Bay (12/18/16) - tied the second-most wins by a Cowboys head coach. It also marked Garrett's second 12-win season to give him the third-most 12-plus win seasons by a Dallas head coach. He then bettered his personal-best with his 13th win against Detroit (12/26/16), while tying Jimmy Johnson (1992) and Wade Phillips (2007) for the most wins by a Cowboys head coach in a single season.

Garrett wrapped up the 2014 regular season with a record of 12-4 - the fifth coach to reach 12 wins-or-better in a season in team history. He also secured his first NFC East Division title as the head coach. Against the N.Y. Giants (10/19/14), Garrett passed former head coaches Bill Parcells and Phillips (both with 34) with his 35th regular season win to place fourth in team history. He passed Barry Switzer (40) for third with his 41st victory at Washington (12/28/14), then tied Johnson (44) for the second-most victories at Miami (11/22/15), and passed Johnson at Washington (12/7/15).

Including his 8-7 record in the 2017 season, Garrett's current regular season record as the head coach of the Dallas Cowboys stands at 66-53, with the second-most wins all-time in team history:

Most Regular Se					
Coach	Years	Won	Loss	Tied	Pct
Tom Landry	. 1960-88	250	162	6	.605
Jason Garrett*	. 2010-17	66	53		.554
Jimmy Johnson	. 1989-93	44	36	0	.550
Barry Switzer	. 1994-97	40	24	0	.625
Bill Parcells	. 2003-06	34	30	0	.531
Wade Phillips	. 2007-10	34	22	0	.607
Chan Gailey	. 1998-99	18	14	0	.563
Dave Campo	. 2000-02	15	33	0	.313

*Record under Coach Garrett includes games as interim head coach in 2010 (5-3).

THIS IS THE END

Sunday's matchup at the Philadelphia Eagles will mark the conclusion of the 2017 regular season. Overall, Dallas has posted a 24-33 record in season-ending games. Dallas has lost its last two season ending games (2015-16).

Dallas has closed out the season on the road 34 times with a 11-23 record in those games. The Cowboys have faced the Eagles seven times

Cowboys Top Sea- son-Ending Opponents					
Team N.Y. Giants Washington Philadelphia StL Cardinals Detroit San Francisco.	11 7 5 3				

in season finales - third-most against a single opponent. The N.Y. Giants top that list with 12 contests. Against the Eagles, Dallas is 3-4 overall and 1-2 on the road. Of the seven finales against the Eagles, three games were decided by less than 10 points - two Dallas wins, and two were decided by more than three touchdowns - one Dallas win. This is the second consecutive season the Cowboys have faced the Eagles in a season finale, and the second straight season at Philadelphia.

ALL IN THE FAMILY

The Cowboys opened the 2017 season within the division against the N.Y. Giants with a victory at home, then followed that up with an NFC East road victory at Washington in Week 8. They lost at home against the Eagles in Week 11, then earned a win against Washington during Week 13 and at the N.Y. Giants in Week 14. Dallas closes out the season at the Eagles on New Year's Eve this week.

Overall, the Cowboys hold a 199-142-4 record against current NFC East rivals. Below is a look at Dallas' record against the East:

				Long		Cur.
W	L	Т	Pct.	Win Str.	Loss S	Str. Str.
Washington 70	44	2	.612	10	4	W4
NY Giants 64	46	2	.580	12	6	W2
Philadelphia 65	52	0	.556	11	8	L2
Totals 199		4	.582	-	-	W2

FIRST TIME...LAST TIME

The first time these two clubs met, the Cowboys were just two weeks old, and Dallas was unable to claim its first win of the season, falling to the Philadelphia Eagles 25-27 in front of 18,500 fans at the Cotton Bowl on Sept. 30, 1960.

The last time these two clubs was earlier in the 2017 season in Dallas on Nov. 19 on *Sunday Night Football*. The Eagles held the Cowboys to only field goals, as they took a 37-9 victory in front of 93,247 in attendance at AT&T Stadium.

2017 STATISTICAL COMPARISON

(league rar	ıking)	
, ,	Cowboys	Eagles
Record	8-7	13-2
Scoring Avg. (NFL rank)	23.2 (12)	30.5 (2)
Opp. Scoring Avg. (NFL rank)	22.1 (16)	19.3 (6)
Total Off. (NFL rank)	334.1 (14)	375.5 (4)
Rushing Off. (NFL rank)	136.1 (3)	136.3 (2)
Passing Off. (NFL rank)	198.0 (25)	239.2 (12)
Total Def. (NFL rank)	324.7 (11)	306.9 (5)
Rushing Def. (NFL rank)	106.3 (11)	75.9 (1) ´
Passing Def. (NFL rank)		231.0 (20)
Kickoff Return Avg		19.8 (26)
Punt Return Avg	8.8 (16)	9.5 (8)
Turnover Margin	2 (19t)	+12 (4)
Penalties	90`	109 ` ´
Penalty Yards	875	913
Opp. Penalties	100	94
Opp. Penalty Yards	831	853

ALL-TIME STAT COMPARISON

This week's game marks the 114th regular season game be-tween Dallas and Philadelphia. Below is a brief look into the stats of the series:

	IEAM IOIALS	
	<u>Cowboys</u>	<u>Eagles</u>
Wins	62	51
Points	2,437	2,274
Total Net Yards	36,503	34,374
Net Rushing Yards	14,793	12,921
Net Passing Yards	21,710	21,453

SINGLE-GAME TEAM-HIGHS

	C	<u>owboys</u>	<u>⊨a</u>	gles
Points	56	10/9/66	49	11/15/04
Total Net Yards	.652	10/9/66	495	10/30/11
Net Rushing Yards	.286	11/18/73	306	9/3/00
Net Passing Yards		10/9/66	370	12/5/65

SINGLE-GAME INDIVIDUAL HIGHS Cowboys **Eagles**

Passing Yards

394 - D. Meredith 10/9/66 380 - R. Jaworski 10/20/85 **Rushing Yards**

237- E. Smith 10/31/93 201 - D. Staley 9/3/00 **Receiving Yards**

213 - T. Hill 11/12/79 210 - D. Jackson 12/12/10

SERIES HISTORY

Dallas and Philadelphia have squared off 113 times in the regular season with Dallas holding a 62-51 advantage. Along with the four playoff games, Dallas holds a 65-51 record over the Eagles. The Cowboys lost the first three games of the series before logging win streaks of 11 games and nine games over the course of the next 18 years. There have been four playoff games - one Wild Card Game (2009), two Divisional Playoff Games (1992 and 1995) and an NFC Championship Game (1980). Below is a brief look at the last 20 games of the series:

		Dal		1		Dal	
Date	Loc.	W/L	Score	Date	Loc.	W/L	Score
9/15/08	Dal	W	41-37	12/2/12	Dal	W	38-33
12/28/08	Phi	L	6-44	10/20/13	Phi	W	17-3
11/8/09	Phi	W	20-16	12/29/13	Dal	L	22-24
1/3/10	Dal	W	24-0	11/27/14	Dal	L	10-33
1/9/10*	Dal	W	34-14	12/14/14	Phi	W	38-27
12/12/10	Dal	L	27-30	9/20/15	Phi	W	20-10
1/2/11	Phi	W	14-13	11/8/15	Dal	L(OT)	27-33
10/30/11	Phi	L	7-34	10/30/16	Dal	W	29-23
12/24/11	Dal	L	7-20	1/17/17	Phi	L	13-27
11/11/12	Phi	W	38-23	11/19/17	Dal	L	9-37

* NFC Wild Card game

INSIDE THE SERIES HISTORY

All-time including playoffs, Dallas and Philadelphia have faced each other 117 times, and Dallas holds a 65-52 series advantage.

In the 117 games of the series there have been:

- 52 games decided by two-or-more touchdowns 32 games decided by three-or-more touchdowns 44 games decided by a touchdown-or-less

- An 11-game winning streak by Dallas
 An eight-game losing streak by Dallas
 A 49-point win by Dallas biggest Cowboys win (10/9/66)
- A 38-point loss by Dallas biggest Cowboys loss (12/28/06)
- Four shutouts two by Dallas
- Four playoff games one Wild Card, two Divisional Playoffs and one NFC Championship Game
- Three playoff wins by Dallas the Wild Card game and both Divisional Games
- Two overtime game both Dallas losses
- Eleven Monday night games and 11 Sunday night games
 Two Thanksgiving Day games
- Two Saturday games and one Friday game
- Four season openers and six season finales 2,542 points scored by Dallas, 2,329 allowed A 28-27 Cowboys record on the road in Philadelphia

A 37-24 Cowboys record in home games, including a 4-6 record at AT&T Stadium, including playoffs.

PLAYER HIGHLIGHTS VS. EAGLES

Dan Bailey - KPerfect on 17 field goal tries and all 29 PATs. Also has 36 touchbacks on 57 kickoffs. Made all five field goals and three

touchbacks on 57 kickoffs. Made all five field goals and three PATs in the 2016 series.

Cole Beasley - WR
Established career-highs in receptions (nine) and receiving yards (112) and tied his career-best with two touchdowns against Philadelphia (11/8/15). In 11 career games has 39 receptions for 394 yards and two touchdowns. Caught two passes for seven yards in the first game of 2017. yards in the first game of 2017. Dez Bryant - WR

In 12 games caught 61 passes for 951 yards (15.6) and nine touchdowns. Has gone over 100 yards in four contests against the Eagles. Established a career-best three touchdown catches at Philadelphia (12/14/14). Made eight receptions for 63 yards in the first game against Philadelphia (11/19).

Ezekiel Elliott - RB

In one game against Philadelphia (10/00/10).

In one game against Philadelphia (10/30/16), rushed 22 times for 96 yards and caught four passes for 52 yards. Anthony Hitchens - LB

Tallied 45 tackles, two for loss, a sack and three quarterback pressures in seven matchups. Posted a series-high 14 stops against Philadelphia (11/27/14). Made five stops, one for loss, and a pressure in the first game against Philadelphia (11/19).

Byron Jones - S
Has 24 tackles, a tackle for loss and four pass breakups in five games. Made five stops in the first game of the series in 2017.

Chris Jones - P

In nine career games has a 44.2 gross average and a 40.4 net average while limiting Philadelphia returners to 91 total return yards and 23 punts downed inside the 20-yard line on 46 punts with a career-long punt of 66 yards. Punted five times for a 46.8 average, 46.8 net average with no return yards and three punts downed inside the 20-yard line in the first matchup of 2017.

Sean Lee - LB

In eight games has 58 tackles, seven tackles for loss, an interception, two pressures and four pass breakups. Was named NFC Defensive Player of the Week at Philadelphia (9/20/15) after logging a series-high 14 tackles, three tackles for loss, an interception, a pressure and two breakups. Registered a team-best 10 stops including two for loss. stops, including two for loss, in one game in 2016. Alfred Morris - RB

Compiled 685 yards on 182 carries and three touchdowns in 11 games - three with Dallas. Rushed 91 yards on 17 carries in a start in the first game against Philadelphia (11/19) of 2017.

Dak Prescott - QB

Is 1-2 with 469 yards on 41-of-78 passes with two touchdowns and four interceptions in three games. Also rushed 10 times for 157 yards (5.7 yards) and a score. Completed 18 of 31 passes for

57 yards (5.7 avg.) and a score. Completed 18-of-31 passes for 145 yards with no touchdowns and three interceptions in the first matchup of 2017

Orlando Scandrick - CB

Has amassed 49 tackles, one sack, a pressure, eight pass breakups and six tackles for loss in 16 career games.

Ryan Switzer - KR Returned four kickoffs for a career-high 147 yards and a career-long return of 61 yards against Philadelphia (11/19).

Terrance Williams - WR

Has made 27 receptions for 371 yards (13.7 avg.) and three touchdowns in nine career games. Made four grabs for 35 yards in the first matchup against Philadelphia in 2017.

Jason Witten - TE

In 28 games caught 150 passes for 1,625 yards (10.8 avg.) with eight touchdowns. Had four catches for 27 yards in one playoff game. Caught one pass for seven yards in the first game this season.

DATING GAME

This week's game at Philadelphia is being played on Dec. 31. In the 57 years of Cowboys football, there have been three games played on New Year's Eve, including an NFL Championship game and an NFC Championship Game. The Cowboys are 0-3 on Dec. 31. They have faced Green Bay, Washington and Detroit on this day. The first-ever Dec. 31 game was in 1967 - a 21-17 loss to Green Bay in the NFL Championship Game. The last was a 39-31 loss to Detroit in 2006: loss to Detroit in 2006:

Date	Opp/ Loc.	W/L	Score	Date	Opp/ Loc.	W/I	Score
12/31/67 12/31/72	* @GB	L	17-21	12/31/06	DET	L	31-39
12/31/72	^ <i>⋒\</i> Was	a I	3-26				

*indicates NFL Championship Game ^indicates NFC Championship Game

AT&T STADIUM RECORD WHEN...

In 2017, the Dallas Cowboys finished with a 3-5 record at home, and overall, boast a 37-35 regular season record, a 2-1 postseason record, and a 39-36 overall mark inside AT&T Stadium.

The Cowboys finished their eighth regular season in what is now AT&T Stadium with a 7-1 mark in 2016 - including a stadium-record seven-game win streak - to establish the best home record by a Cowboys team since the stadium opened in 2009:

Most Single Season Wins at AT&T Stadium - Dallas Cowboys

Season	Wins	Wins		
2016	7	7	7-1	
2009	6	5	6-2	
2011	5	4	5-3	
2013	5	3	5-3	

Dallas' first game at the venue was on Sept. 20, 2009 - a 31-33 loss to the N.Y. Giants. The club's first win came a week later with a 21-7 decision over Carolina. Overall, Dallas owns a 39-36 record - 2-1 postseason - in AT&T Stadium. Below is a breakdown of the club's record on their home turf:

Regular season	37-35
Postseason	
Overall	39-36

September	Regular 9-5	Post
October November	7-11 13-9	
December January		2-1
Playing at noon Playing at 3:30 Playing in prime time	12-17	1-1 1-0
ThursdaySaturdaySundayMonday	0-2 29-25	1-0 1-1
Fully closed stadium Fully open stadium Roof open, doors closed Roof closed, doors open	7-7 2-4	2-1
Playing against the NFC E Playing against the NFC (Playing against the AFC	non-NFC East)13-14	1-0 1-1

Team-by-team							
Team V	V I	_	Pct	Team	W	L	Pct
Arizona()	1	.000	Minnesota	1	0	1.000
Atlanta	1	1	.500	New Englan	d0	Ž	.000
Baltimore	1 (0	1.000	New Orleans		2	.333
Buffalo		Ó	1.000	N.Y. Giants.	4	5	.444
Carolina		1	.500	N.Y. Jets		1	.000
Chicago	1 :	2	.333	Oakland	2	0	1.000
Cincinnati	1 (0	1.000	Philadelphia	3	6	.333
Cleveland	1 (0	1.000	Pittsburgh	1	0	1.000
Denver()	1	.000	San Francis	co0	1	.000
Detroit2		1	.667	Seattle		2	.500
Green Bay() :	2	.000	Tampa Bay.	2	0	1.000
Houston	1 (0	1.000	Tennessee	0	1	.000
Indianapolis´	1 (0	1.000	Washington	6	3	.667
Jacksonville(1	.000				
Kansas City´	1 (0	1.000	Postseason			
LA/SD Chargers.() :	2	.000	Detroit	1	0	1.000
LA/StL Rams2	2	1	.667	Green Bay	0	1	.000
Miami´	1 ()	1.000	l Philadelphia	1	0	1.000

Dallas recently had an eight-game home win streak from Sept. 25, 2016 through Sept. 10, 2017 that tied the fifth-longest home win streak in franchise history, longest at AT&T Stadium:

Most Consecutive Home Wins - Dallas Cowboys

onsec. Wins Dates 1812/20/98 - 12/12/9	99
119/29/91 - 11/1/92	
1010/11/71 - 11/12/7	2
911/23/75 - 11/25/7	'6
811/18/96 - 11/16/9	7
812/20/98 - 12/12/9	99
89/25/16 - 9/10/17	

ON THE ROAD TO SUCCESS

Since the AFC/NFC merger in 1970, the Dallas Cowboys boast the most road wins (193) and highest win percentage (.520) in the NFL. Dallas is 5-2 in road games in 2017:

Most Road Wins Since 1970

Team W	L	Т	Win%
Dallas193	178	0	.520
Pittsburgh189	182	1	.509
Miami186	186	1	.500
New England 185	187	0	.497
San Francisco 183	187	1	.495

The Cowboys finished the 2014 regular season with an undefeated 8-0 record on the road - the only squad with a perfect mark away from home in the NFL. The Cowboys eight road wins were the most in team history during the regular season since the NFL began a 16-game schedule. They were the second team in franchise history to win all road games in a season, joining the 1968 team, which won all seven of its road games during a 14-game season. In NFL history, they were the sixth team since the 1970 NFL merger to form a perfect 8-0 record on the road, joining the 2007 New England Patriots, the 2001 St. Louis Rams, the 1984, 1989 and the 1990 San Francisco 49ers.

Dallas continued its road victory streak into 2015, winning the first contest away from home at Philadelphia (9/20) before falling to the Saints at New Orleans (10/4) in overtime, ending the road run. Dating back to the Cowboys final road game of the 2013 season at Washington (12/22), Dallas won 10 consecutive regular season road games to tie a franchise-high with both the 2006-07 and 1968-69 squads for the longest road win streak in team history.

On the league level, the 10-game road streak also tied the seventh-longest streak in NFL history:

Most Consecutive Road Wins - NFL History

Team	Consec. Road Wir
San Francisco	18, 1988-1990
New England	12, 2006-08
L.A./SD Chargers	11, 1960-61
San Francisco	11, 1987-88
Pittsburgh	11, 2004-05
Indianapolis	11, 2008-09
Chicago Bears	
Dallas	
New Orleans	10, 1987-88
Dallas	10, 2006-07
Dallas	10, 2013-15

SOLD OUT STADIUMS

The Cowboys have played in front of sold out stadiums in 454 of their last 456 games (including playoffs) and in 256 consecutive games. They played in front of sold out crowds in 153 consecutive games at Texas Stadium (including playoffs) - dating back to Dec. 16, 1990 against Phoenix, their last home non-sellout. Dallas opened what is now named AT&T Stadium with the largest crowd to witness a regular season NFL game with 105,121 tickets distributed and have 75 straight sellouts (including playoffs). The Cowboys have sold out each of their last 226 home games.

On the road, Dallas has played in front of sold out crowds in 127 straight games (including playoffs), dating back to its last road non-sellout - at Arizona (10/20/02).

DAK'S RECORD WHEN...

Since taking over as Dallas' starting quarterback in 2016, Dak Prescott has compiled a 21-10 regular season record in 31 career

starts, and is 0-1 in the postseason.

Below is a look at Prescott's record under several different

circumstances:

Playing at home	:	Reg 10-6 11-4	ular S	Post 0-1		
		11-6		0-1		
Playing against Playing against Playing against	the NFC East the NFC (non the AFC:	:7-4 -NFC East): 8-4 6-2	ļ ļ	0-1		
Playing on artific	cial turf:	12- 9-2	-8	0-1		
Throws for over	300 yards:	:)	0-1 0-1		
Throws only one touchdown:						
Throws no interceptions:						
Sacked one time	e-or-less:	12- 9-7	-3	0-1		
September: 4-2 October: 6-2 November: 6-3 December: 5-2 January: 0-1						
		by-team				
Team W Arizona 1 Atlanta 0 Baltimore 1 Chicago 1 Cincinnati 1 Cleveland 1 Denver 0 Detroit 1 Green Bay 1 Kansas City 1	7 L Pct 0 1.000 1 .000 0 1.000 0 1.000 0 1.000 1 .000 1 .000 1 .500 0 1.000	Team Minnesota N.Y. Giants Oakland Philadelphia Pittsburgh San Francisco. Seattle Tampa Bay Washington	.2 2 .1 0 .1 2 .1 0 .2 0 .0 1 .1 0	Pct 1.000 .500 1.000 .333 1.000 1.000 .000 1.000		
LA Chargers0 LA Rams0	1 .000	Postseason Green Bay	.0 1	.000		

DAKOTA THE DUDE

Dakota "Dak" Prescott's rookie season was an amazement to Dakota "Dak" Prescott's rookie season was an amazement to the league as the first-year NFL signal caller quickly proved that he belonged. At the conclusion of the regular season, he ranked in the top-five amongst league passers, as he was third in quarterback rating (104.9) and fourth in completion percentage (67.8) and yards-per-attempt (7.99).

In 2017 Prescott is currently tied for 12th in passing touchdowns (21), is 13th in completion percentage (63.3), 15th in attempts (460), 16th in completions (291) and passing yards (3,146) and and 18th in quarterback rating (86.7):

2017 NFL P	assing	Leade	rs - TD	S	
Player Att	Cmp	Pct	Yds	TD	Int Rate
Carson Wentz, Phi440	265	60.2	3,296	33	7 101.9
Russell Wilson, Sea524	321	61.3	3,762	32	11 94.7
Tom Brady, NE544	367	67.5	4,387	30	8 104.2
Jared Goff, LAR477	296	62.1	3,804	28	7 100.5
Kirk Cousins, Was503	327	65.0	3,935	27	10 98.5
Ben Roethlisberger532	340	63.9	4.025	26	14 92.2
Alex Smith, KC505	341	67.5	4,042	26	5 104.7
Matt Stafford, Det536	351	65.5	4,123	26	10 97.1
Philip Rivers, LAC538	332	61.7	4,128	25	10 93.2
Drew Brees, NO506	364	71.9	4,089	22	8 103.6
Andy Dalton, Cin452	274	60.6	3,098	22	12 86.3
Dak Prescott, Dal460	291	63.3	3,146	21	13 86.7
Three players			•	21	

PRESCOTT TARGETS

In the midst of his young career, Dak Prescott has completed 602-of-919 passes for 6,813 yards with 44 touchdowns in 31 regular season games played behind center. Below is a breakdown of Dak's targets by position and player:

Position Breakdown						
Comp. WR353 TE142	Yds 4,415 1,390	TD 31 9	Comp. RB98 FB9	Yds 958 50	TD 4 0	
Player Com	Yds	TD	by Completions Player Com		ΤD	
J. Witten 129 D. Bryant 116 C. Beasley 109	1,206 1,611 1,102	7 14 9	K. Smith 8 G. Swaim 7 N. Brown 4	46 86 33	0	
T. William's 93 E. Elliott 55 B. Butler 28 R. Smith 20	1,139 594 483 206	9 3 5 1	G. Escobar3 J. Hanna3 L. Whitehead2 D. McFadden2	23 75 40 6	1 <i>1</i> 0 0	
L. Dunbar 13 A. Morris 9	103 53	0 <i>0</i>	R. Switzer1	7	Ō	

Prescott has thrown 44 touchdown passes - eighth all-time in team history. Below is a look at his individual touchdown totals:

Dez Bryant 14 Terrance Williams 3 Cole Beasley 9 Gavin Escobar 1 Jason Witten 7 James Hanna 1 Brice Butter 5 Rod Smith 1	Player	TDs	Player	TDs
EZEKIEI EIIIOTT	Dez Bryant Cole Beasley Jason Witten	14 9 7	Terrance Williams Gavin Escobar James Hanna	1

*italics indicate current Cowboy

QB 1'S TOUCHDOWN BREAKDOWN

Dak Prescott has thrown 44 touchdown passes. Below is a look at Dak's touchdown totals by quarter, down and distance:

Quarter		
1st Quarter 7	1st Down 16	0-9 Yards16
2nd Quarter 17 3rd Quarter 5	2nd Down 17 3rd Down 11	10-19 Yards12 20-29 Yards9
4th Quarter 14	4th Down0	30-39 Yards2
OT 1		40-49 Yards0
		50+ Yards5

QB'S MULTIPLE TDs

In seven games last season, Dak Prescott tossed at least two touchdown scores to tie for fourth by a rookie in NFL history. After eight multi-touchdown games in 2017, he currently ranks seventh in franchise history for the most career games with at least two touchdown passes:

Multiple-touchdown games - Cowboys Career					
Player ·	Gameš i	Player Craig Morton	Games		
Tony Romo	79	Craig Morton	21		
Roger Staubach	48	Dak Prescott	15		
Danny White	44	Eddie LeBaron	14		
Troy Aikman	43	Drew Bledsoe	8		
Don Meredith	41	Steve Pelluer	8		

Prescott also notched four games with three-plus touchdown passes in 2016 that tied the most by a rookie quarterback in NFL history. It also tied the eighth-most in the NFL in 2016 by any league quarterback.

After four more in 2017, his total currently places him sixth on the team's all-time three-touchdown games list:

Inree-touchdown games - Cowboys Career					
Player		Player	Games		
Tony Romo	40	Don Meredith	14		
Danny White	20	Troy Aikman	10		
Roger Staubach	17	Dak Prescott	8		

This season Prescott had a streak of three consecutive games with at least three touchdowns to tie the longest in team history:

Consecutive Games	With 3-plus TD Pas	ses - Dallas Cowboys
Player	Consec. Games	Dates
Don Meredith	3	10/27/63-11/10/63
Don Meredith	3	12/11/65-9/18/66
Tony Romo	3	11/4/07-11/18/07
Toný Romo		9/28/08-10/12/08
Tony Romo		12/4/14-12/21/14
Dak Prescott		10/1/17-10/22/17

DAK-TO-DAK 3K

Against Seattle (12/24), Dak Prescott reached 3,000 passing yards on the season. By doing so, he became the fifth Dallas quarterback to pass for 3,000 yards in at least two seasons. He also became the fifth quarterback - seventh time - to reach that mark in at least two consecutive seasons in team history:

Most Seasons w/at least 3,00	0 Passing	g Yds - Dallas (Cowboys
Player	Total `		•
Toný Romo	7	4 (2011-14),	3(07-09)
Troý Aikman	5	4 (2011-14), 3 (1995-97),	2 (92-93)
Dańny White	4	2 (1980-81)	,
Roger Staubach	3	2 (1978-79)	
Dak Prescott		2 (2016-17)	

Prescott also became the first quarterback in franchise history to pass for at least 3,000 yards in each of his first two pro seasons, and the 11th signal caller in NFL history to do so.

PRESCOTT RATINGS AT 100.0

Dak Prescott turned in not only one of the finest seasons by an NFL rookie quarterback in 2016, but also by any Dallas Cowboy in franchise history. His 104.9 rating was the second-highest in a single season by a Cowboys signal caller:

Highest QB Rating	by a	Dalla	s Cov	vboy - S	Single	• Sea	ason
					ΤĎ	Int	Rate
Tony Romo (2014)	435	304	69.9	3,705	34	9	113.2
Dak Prescott (2016)	459	311	67.8	3,667	23	4	104.9
Roger Staubach (1971)		126	59.7	1,882	15	4	104.8

He established the most games with a 100.0 rating by any Cowboys quarterback in a single season in team history following his 11th game with a 100.0 rating against Detroit (12/26/16):

Most Games with 100.0 QB	Rating - Dallas	Cowboys Seaso	on
Dlavor	Games	Seasón	
Dak Prescott*	11	2016	
Tony Romo	10	2007	
Tony Romo	10	2014	
	otes rookie		

Prescott has posted five games in 2017, and his 16 games with at least a 100.0 rating are seventh all-time in team history:

Games with 100.0 QB Rating - Cowboys Career					
Player	Games	_l Player	Games		
Tony Romo	67	Craig Morton	24		
Troý Aikman	44	Don Meredith	23		
Roger Staubach	37	Dak Prescott	16		
Roger Staubach Danny White	33				

PASS NO PICK NFL RECORDS

Dak Prescott established numerous records as a rookie last season, including the fewest interceptions thrown to begin a career (176) in NFL history. He has continued as a record-setter during his second pro season, and in 2017 Prescott set the following records:

Dak Prescott QB Records Set - 2017	<i>'</i>
Team Record Set	Total
Fewest INTs First 17 games	4*
Five-or-Fewer INTs in 1st 500 Atts	4*
QB To Reach 25 TDs w/Fewest INTs	4*
Consec. Games w/3-Plus Pass TDs & Rush TD) 2^
Consec. Seasons w/3,000 Pass Yds	2^
*indicates NFL record	
^indicates team record	

Earlier this season Prescott threw an interception in the third quarter at Denver (9/17) to end his streak of passes without an interception at 136 attempts. That was Prescott's third streak of 100-plus attempts without an interception, and the third-longest of his career (176, 171, 136, 126). He then went on a streak of 126 passes without an interception, his fourth such streak, until it ended on his eighth pass against Philadelphia (11/19). In total, Prescott owns two of the top-five longest streaks in team history:

team history:

Most Pass Attempts w/o	IN I - Dallas	Cowboys QB
Player Troy Aikman	Attempts	Season
Trov Aikman	216	1999
Trov Aikman	184	1995
Dak Prescott*	176	2016
Tony Romo	174	2013
Dak Prescott*	171	2016
	es rookie	

RAYNE MAN

Rayne Dakota "Dak" Prescott has proven to be a threat with his feet during his young career, and in his second pro season his six rushing scores are tied for the most by any league quarterback in 2017. Additionally, his 28 first downs are third and his career-high 341 rushing yards are sixth:

2017 NFL Rushing TD Leaders - QB					
Player At	tt Yards	Avg	Long	TD	1st
D. Prescott, Dal5	5 341	6.2	21	6	28
C. Newton, Car12		5.4	69	6	43
D. Kizer, Cle7	1 358	5.0	20	5	25
M. Mariota, Ten5	0 252	5.0	34t	5	18
J. McCown, NYJ3	7 124	3.3	22	5	14

Prescott's six rushing touchdowns in 2017 are tied for the most by a Dallas quarterback during a single season, matching his rookie total from last year. Prescott topped Don Meredith (5-1966) for the most by a Cowboys quarterback in a single season in franchise history last season:

Most Rushing TDs By a Dallas	Cowboys QE	3 - Single Season
Player	Rush ŤD	Season
Dak Prescott	6	2016
Dak Prescott	6	2017
Don Meredith	5	1966

Prescott has scored 12 rushing touchdowns to become only the third Cowboys quarterback - 21st player overall - to top that mark in a career, joining Don Meredith (15) and Roger Staubach (20). He ranks third in rushing touchdown's (12), fifth in rushing yards (623) and eighth in carries (112) amongst Cowboys quarterbacks all-time:

All-Time Dallas Cowboys	QB C	areer Rus	shing	Leader	s - Ya	ards
Player	Att	Yards	Avg	Long	TD	
Roger Staubach	410	2,264	5.5	33	20	
Don Meredith			5.0	28	15	
Troy Aikman	327	1,016	3.1	25	9	
Steve Pelluer	120	709	5.9	27	4	
Dak Prescott		623	5.5	21	12	

He topped his 2016 total and established a single-season career best in rushing yards at the N.Y. Giants (12/10/17) and now boasts the second-highest rushing output by a Cowboys quarterback in a single season in team history:

Most Rushing Yds By a l	Dallas	Cowboys	QB	- Single	Seas	on
Player	Att	Yards	Avg	Long	TD	
Roger Staubach, 1971	41	343	8.3	31	2	
Dak Prescott, 2017	55	341	6.2	21	6	
Roger Staubach, 1974	47	320	6.8	29	3	
Roger Staubach, 1975	55	316	5.7	17	4	
Steve Pelluer, 1988	51	314	6.1	27	2	
Troy Aikman, 1989	38	302	7.9	25	0	
Dak Prescott, 2016		282	4.9	18	6	

As a threat with his arm and his legs, Prescott has posted five career games with at least two passing touchdowns and one rushing touchdown for the second-most such games in team history by a Dallas signal caller:

Most Games w/2-Plus Pass TDs	& 1 Rush TD - Dallas Cowboys
Player	Games
Roger Staubach	6
Dak Prescott	5
Don Meredith	4

On the league level, Prescott's five games with at least two passing scores and at least one rushing score are the most by any quarterback over the last two seasons:

Most Games w/2-Plus Pass TDs &	1 Rush TD - NFL 2016-17
Player	Games
Dak Prescott, Dal	5
Russell Wilson, Sea	4
Cam Newton, Car	3
Aaron Rodgers, GB	3

For his career, Prescott joins Cam Newton as the only two quarterbacks in NFL history to pass for at least 40 touchdowns and rush for at least 10 rushing touchdowns through a player's first two seasons:

QBs w/40 Pass TDs & 10 Ru	ish TDs - 1st 2	2 NFL Seasons
Player	Pass TDs	Rush TDs
C. Newton, Car 2011-1	240	22
D. Prescott, Dal 2016-	-1744	12

IN HIS EARLY TWENTIES

At the N.Y. Giants (12/10/17), Dak Prescott topped 20 passing touchdowns on the season. By doing so, he became the fifth guarterback in team history to post at least two 20-touchdown seasons, and also the fifth - sixth time - to reach that mark in consecutive seasons:

Most Seasons with at least 20 Passing TDs - Dallas Cowboys Total Consec. Tony Romo7 4 (2011-14), 3 (07-09) Danny White.....4 2 (1980-81)

Don Meredith.....3 2 (1965-66) Roger Staubach3 2 (1978-79) Dak Prescott 2 2 (2016-17)

Troy Aikman1 Drew Bledsoe1 Craig Morton.....1

DAK TO THE FUTURE

The Dallas Cowboys selected Rayne Dakota "Dak" Prescott in the fourth round of the 2016 NFL Draft (135th overall). Following injuries at the quarterback position during the preseason to Kellen Moore and Tony Romo that opened the way for him to start, Prescott never looked back, setting multiple franchise rookie quarterback records along the way. He started all 16 games of the 2016 season for Dallas to become the first rookie quarterback drafted in the fourth round-or-later in NFL history to accomplish that feat, while his 13-3 record is the best in franchise history by a rookie and tied the most wins by an NFL rookie in league history.

Amongst league quarterbacks in 2016, Prescott finished the regular season ranked third in quarterback rating (104.9) and fourth in completion percentage (67.8) and yards-per-attempt (7.99), while completing 311-of-459 passes for 3,667 yards with 23 touchdowns and four interceptions. He led all NFL rookies in wins (13), completion percentage, passing touchdowns, rating, rushing touchdowns (six) and rushing yards (282) en route to becoming the first Cowboys quarterback to be named the Associated Press Offensive Rookie of the Year.

Dallas Cowboys Rookie Season Records Established - Dak Prescott Feam Record Set

ream Record Set	iotai
Total QB Wins	13^
Consec. QB Wins	11^
Passing Yards	
Attempts	459
Completions	
Completion %	
Passing TDs	
Fewest INTs Thrown	20 4*^
QB Rating	
Most Pass Attempts. w/o INT	176*
Most Games w/300-plus Pass Yds	170
Consec. Games w/225+ Pass Yds	∠
Games w/100.0 QB Rating	10 11*A
Consec. Games w/100.0 QB Rating	
Games w/70.0 Completion %	
Canada Camada w/70.0 Completion 0/	9 **
Consec. Games w/70.0 Completion %	4
Most Games w/2-plus Pass TDs	/
Consec. Games w/2-plus Pass TDs	5
Most Games w/3-plus Pass TDs	4
Consec. Games w/1 TD pass and no INT	
Consec. Games w/300+ Pass Yds, 2 TDs, 0 II	
Rushing TDs by QB	6^
Rushing Attempts by QB	57

*indicates NFL rookie record ^indicates overall team record

Dallas Cowboys Rookie Records Established - Single Game Record Set Record/Opp./Date

Completions	32, vs. TB, 12/18/16
Attempts	45, vs. NYG, 9/11/16
Long Pass	83t, @ Pit, 11/13/16
Cmp. %	88.9*, vs. TB, 12/18/16
	3, 4 times, last vs. Det, 12/26/16
QB Rating	148.3, vs. Det, 12/26/16

THE DAK KNIGHT RISES

In his second pro season, Dak Prescott continues to ascend the Dallas Cowboys passing charts. All-time he ranks seventh in wins (21), passing yards (6,813) and completions (602) and eighth in passing touchdowns (44) and in attempts (919):

Dallas Cowboys All-Time QB Chart

Bulluo Comboyo Ali Tillio QB Chart			
WINS AS STARTER	PASSING YARDS		
Troy Aikman 94 Roger Staubach 85 Tony Romo 78 Danny White 62	Tony Romo		
Don Meredith47	Don Meredith17,199		
Craig Morton 32	Craig Morton10,279		
Dak Prescott 21	Dak Prescott6,813		
ATTEMPTS Troy Aikman	PASSING TOUCHDOWNS Tony Romo		
	Dan I rescon		
COMPLETIONS Troy Aikman 2,898 Tony Romo 2,829 Danny White 1,761 Roger Staubach 1,685 Don Meredith 1,170 Craig Morton 685 Dak Prescott 581			

DAK ATTACK

Dallas Cowboys fourth round pick Dak Prescott commenced his assault on the Dallas Cowboys rookie record books in 2016. Starting each of the club's 16 games - the only Dallas rookie quarterback to do so - he completed 311-of-459 passes (67.8%) for 3,667 yards with 23 touchdowns and four interceptions for a 104.9 rating while boasting a 13-3 record, allowing him to make his mark as the best performance by a Cowboys rookie quarterback:

Dallas Cowhove Pookio OR Chart

Dallas Cowboys I	
ATTEMPTS Dak Prescott, 2016 459 Troy Aikman, 1989 293 Chad Hutchinson, 2002 250 Steve Walsh, 1989 219 Quincy Carter, 2001 176	QB RATING AS STARTER <i>Dak Prescott, 2016104.9</i> C. Hutchinson, 200266.3 Quincy Carter, 200163.0 Steve Walsh, 198960.5 Troy Aikman, 198955.7
COMPLETIONS Dak Prescott, 2016 311 Troy Aikman, 1989 155 Chad Hutchinson, 2002127 Steve Walsh, 1989 110 Quincy Carter, 2001 90	COMPLETION PCT. Dak Prescott, 2016 67.8 Troy Aikman, 1989 52.9 Quincy Carter, 2001 51.4 Chad Hutchinson, 2002. 50.8 Steve Walsh, 1989 50.2
PASSING YARDS Dak Prescott, 20163,667 Troy Aikman, 19891,749 C. Hutchinson, 20021,555 Steve Walsh, 19891,371 Quincy Carter, 20011,072	TOTAL QB GP/GS Dak Prescott, 201616/16 Troy Aikman, 1989 11/11 Chad Hutchinson, 20029/9 Quincy Carter, 20018/8 Steve Walsh, 19898/5
PASSING TOUCHDOWNS Dak Prescott, 2016 23 Troy Aikman, 1989 9 Chad Hutchinson, 2002 7 Steve Walsh, 1989 5 Quincy Carter, 2001 5	WINS AS STARTER D. Prescott, 201613 (13-3) Q. Carter, 2001 3 (3-5) C. Hutchinson, 2002 2 (2-7) K. Sweeney, 1987 2 (2-0) R. Staubach, 1969 1 (1-0) Steve Walsh, 1989 1 (1-4)

THE BOOK OF EZEKIEL

For only the second time in franchise history, the Dallas Cowboys used a top-five pick on a running back when they chose Ezekiel Elliott out of Ohio State with the fourth overall selection in the 2016 NFL Draft. Dallas selected Tony Dorsett with the second pick in the 1977 NFL Draft.

Elliott led the NFL in yards (1,631), attempts (322) and runs of 10-plus (48), was third in rushing touchdowns (15) - all tops by a rookie rusher - and was sixth in rushing average (5.1) in 2016.

In 2017 Elliott has 215 carries for 880 yards and eight touch-

In his first season, Elliott produced seven 100-yard rushing games - most by a Cowboys rookie, tied for seventh by a league rookie all-time and tied for the most in the NFL in 2016.

In 2017 he has added four more 100-yard outings to give him

11 for his career for fifth all-time in team history.

Dallas is 9-2 when Elliott tops 100 yards on the ground:

Ezekiel Elliott 100-yard Rush Games

p W/L	Date	Yds	Орр	W/L	Date
8 W	12/18/16	134	CIN	W	10/9/16
GB W	10/16/16	116	GB	L	10/8/17
Was W					
		104	NYG	W	9/10/17
SF W	10/2/16				
	GB W Was W SF W	pp W/L Date` 3 W 12/18/16 GB W 10/16/16 Was W 10/29/17 SF W 10/22/17	3 W 12/18/16 134 GB W 10/16/16 116 Was W 10/29/17 114 SF W 10/22/17 107 HI W 9/25/16 104	op W/L Date Yds Opp B W 12/18/16 134CIN GB W 10/16/16 116GB Was W 10/29/17 114@Pit SF W 10/22/17 107@NYG HI W 9/25/16 104NYG	op W/L Date Yds Opp W/L B W 12/18/16 134CIN W GB W 10/16/16 116GB L Was W 10/29/17 114@Pit W SF W 10/22/17 107@NYG L HI W 9/25/16 104NYG W

Most Career 100-Yard Rushing Games - Dallas Cowboys 100-Yard Games

Emmitt Smith	
Tony Dorsett	43
Tony Dorsett DeMarco Murray	19
Calvin Hill	16
Ezekiel Elliott	11

Elliott also set a franchise rookie record with 12 games with 20-

plus carries, which was also the most by any NFL rusher in 2016. He now has 20 career games with 20-plus carries - including eight games in 2017 - and the Cowboys are 15-5 during those contests:

Ezekiel Elliott 20-plus Carry Games (20 total)

Opp	Date	Att	Yds	W/L	Opp	Date	Att	Yds	W/L
@Wa	as.10/19/17	33	150	W	@SF	10/2/16	23	138	W
CHI.	9/25/16	30	140	W	TB	12/18/16	23	159	W
GB	10/8/17	29	116	L	PHI	10/30/16	22	96	W
@GE	310/16/16	28	157	W	@Ari	9/25/17	22	80	W
@SF	10/22/17	26	147	W	@Wa	s.9/18/16	21	83	W
KC	11/5/17	27	93	W	@Pit.	11/13/16	21	114	W
BAL.	11/20/16	25	97	W	LAR.	10/1/17	21	85	L
@NY	G12/11/16	24	107	L	NYG.	9/11/16	20	51	L
ŇYG	9/10/17	24	104	W	WAS	11/20/16	20	97	W
SEA	12/24/17	24	97	L	@Min	12/1/16	20	86	W

KEEP IT '100'

Ezekiel Elliott has topped the 100-yard rushing mark four times in 2017 to tie the fifth-most by an NFL rusher this season:

Most 100-Yard Rushing Games - NFL 2017 Player Games Todd Gurley, LAR.....6 Kareem Hunt, KC.....6 Leonard Fournette, Jac.....5 Jordan Howard, Chi.....5 Ezekiel Elliott, Dal 4 Le'Veon Bell, Pit 4 Mark Ingram, NO 4

Elliott had seven 100-yard rushing games in 2016, and collectively, his 11 over the past two seasons are tied for the second-most in the NFL:

LeSean McCoy, Buf.....4

Most 100-Yard Rushing G	ames - NFL, 2016-17
Player	Games
Jordan Howard, Chi.	12
Ezekiel Elliott, Dal	11
LeSean McCov. Buf.	11

KING ZEKE

Ezekiel Elliott won the NFL's rushing title in 2016 despite only playing in 15 games. Elliott rushed for 1,631 yards and outpaced the second-place rusher, Chicago's Jordan Howard (1,313), by 318 yards. It marked the sixth time that a Cowboy has led the league in rushing, the third overall rusher from Dallas, joining Emmitt Smith (1991-93, 95) and DeMarco Murray (2014), and the first rookie in franchise history to win the NFL rushing title. In NFL history, Elliott became the 16th rookie, sixth in the Super Bowl era - fifth since the NFL merger - and first since Edgerrin James in 1999, to win the league's rushing title:

Dallas Cowboys To Win NFL Rushing Title							
Player	Games	Att	Yards	Avg	TD		
Emmitt Smith, 1991	16	365	1,563	4.3	12		
Emmitt Smith, 1992	16	373	1,713	4.6	18		
Emmitt Smith, 1993	14	283	1,486	5.3	9		
Emmitt Smith, 1995	16	377	1,773	4.7	25		
DeMarco Murray, 2014	16	392	1,845	4.7	13		
Ezekiel Elliott*, 2016	15	322	1,631	5.1	15		
	*indicates rookie						

On the league level, Elliott came close to challenging Eric Dickerson's 33-year old NFL rookie rushing record, but ultimately fell short, finishing with the third-highest total in league history:

Most Yards by an NFL Rookie RB - Single Season							
Player	Season	Atts	Yards	Avg	TD		
Eric Dickerson, LAR	1983	390	1,808	4.6	18		
George Rogers, NO	1981	378	1,674	4.4	13		
Ezekiel Elliott, Dal	2016	322	1,631	5.1	15		

Elliott's totals in 2016 - 322 rushing attempts for 1,631 yards and 15 touchdowns - also placed him amongst the franchise's top-10 rushing season performances. He finished fourth in rushing touchdowns, fifth in rushing yards and 10th in rush attempts - all tops by a rookie:

Most Rush Yards by a Dalla	s Cowbo	ys RB	- Single	Seaso
Player	Games	Atts	Yards	Avg
DeMarco Murray, 2014	16	392	1,845	4.7
Emmitt Smith, 1995	16	377	1,773	4.7
Emmitt Smith, 1992	16	373	1,713	4.5
Tony Dorsett, 1981		342	1,646	4.8
Ezekiel Elliott,* 2016	15	322	1,631	5.1
	ates rooki	е	•	

Along the way, Elliott set numerous team - and league - rookie records:

Dallas Cowboys Rookie Season Records Established - Ezekiel Elliott Team Record Set Total

Most Games w/20-plus Carries 12
Rushing TDs 15

> *indicates NFL rookie record ^indicates overall team record

ZEKE TOPS EMMITT IN 1ST 2 SEASONS

Dallas Cowboys running back Ezekiel Elliott led the league in 2016 with a franchise rookie record 1,631 rushing yards. He has

followed that up with 880 yards in his second season.
Combined, his 2,511 rushing yards are the most by any Cowboys rusher in franchise history in a player's first two seasons:

Most Rush Yards by	a RB - Dallas C	cowboys, 1st Tw	o Seasons
Player		2nd Season	Total
Ezékiel Elliott	. 1,631 (2016)	880 (2017) 1,563 (1991)	2,511
Emmitt Smith	937 (1990)	1,563 (1991)	2,500
Tony Dorsett	. 1,007 (1977)	1,325 (1978)	2,332

ZEKE & DESTROY

Ezekiel Elliott is a focal point of the Dallas Cowboys offense. His 1,111 total scrimmage yards (880 rush; 231 rec.) and 55 total first downs are tops on the team.

Elliott established a career-high with 219 total scrimmage yards (147 rush; 72 receiving) at San Francisco (10/22/17). It was the most yards from scrimmage since DeMarco Murray logged 228 at Chicago (12/4/14). It was Elliott's second game with at

least 200 yards from scrimmage to tie the fourth-most by a player in team history:

Most Games With 200-Plus Scrimmage Yards - Dallas Cowboys

Player	Game
Emmitt Smith	4
DeMarco Murray	4
Herschel Walker	3
Tony Dorsett	2
Julius Jones	2
Ezekiel Elliott	2

On the league level, Elliott is tied for the second-most games with 200-plus scrimmage yards over the last two seasons:

Most Games With 200-Plus Scrimmage Yards - NFL, 2016-17 Player Games

Gaille
3
3 2
2
2
2
2

Elliott compiled 11 games with 100-plus yards from scrimmage in 2016 - tied for third by a rookie in NFL history - and his 17 total games over the last two seasons are the third-most in the NFL during that span:

Most 100-Yard Games from Scrimmage - NFL, 2016-17

Player	Games
Le'Veon Bell, Pit	20
LeSean McCoy, Buf	18
Ezekiel Elliott, Dal	17
Jordan Howard, Chi	
David Johnson, Ari	15

In total, Elliott's 1,994 yards from scrimmage were the thirdhighest by a rookie in NFL history:

Most Yards From Scrimmage by a Rookie - NFL

	Season	Řush	Rec	Total
Eric Dickerson, LA Rams	1983	1,808	404	2,212
Edgerrin James, Ind	1999	1,553	586	2,139
Ezekiel Elliott, Dal		1,631	363	1,994

It was also the fifth-highest by any Dallas Cowboy in a single season in franchise history:

Most Yards From Scrimma	age by a C	owboy -	- Single	Season
Player	Season	Rush	Rec	Total
DeMarco Murray	2014	1,845	416	2,261
Emmitt Smith	1995	1,773	375	2,148
Emmitt Smith	1992	1,713	335	2,048
Herschel Walker	1988	1.514	505	2.019
Ezekiel Elliott*. Dal	2016	1.631	363	1.994

*denotes rookie

EAT, ZEKE, EAT

In 2016 Ezekiel Elliott posted five multi-touchdown games for the Cowboys, the most by a rookie in team history, and tied for second overall by an NFL rookie rusher.

With three multi-touchdown games in 2017 thus far, his eight games are tied for the most multi-score games - most multi-rushing touchdown games (seven) - in the league since last season:

Most Multi-Touchdown Games - NFL, 2016-17 Player Games Ezekiel Elliott, Dal8 David Johnson, Ari8

Elliott has two multi-rushing touchdown games in 2017 to give him seven total for his career for fifth all-time in team history:

At San Francisco (10/22) he recorded his second career game with at least three touchdowns (two rushing; one receiving) to become the 12th player in team history to record at least two career games with at least three touchdowns:

Most Games With 3-Plus TDs - Dallas Cowboys

Player	Game
Emmitt Smith	10
Bob Hayes	3
Calvin Hill	3
Dez Bryant	2
Frank Ćlarke	
Michael Irvin	2
Terrell Owens	2
Drew Pearson	2
Dan Reeves	2
Ron Springs	2
Duane Thomas	
Ezekiel Elliott	2

His two games with at least three scores are tied for the most in the league over the last two seasons (2016-17):

Most Games With 3-Plus TI	Os - NFL, 2016-17
Player	Games
Ezekiel Elliott, Dal	2
Le'Veon Bell, Pit	
Antonio Brown, Pit	
Michael Crabtree, Oak	
Todd Gurley, LAR	
David Johnson, Ari	2

CHOOSE YOUR RUNNER

One of the strengths of the Dallas Cowboys is its depth at the running back position. In Dallas' stable of rushers behind 2016 league rushing champion Ezekiel Elliott is a strong mix, with veteran rusher Alfred Morris, and youth and upside with Rod Smith.

eran rusher Alfred Morris, and youth and upside with Rod Smith.

Morris was signed away from divisional rival Washington in
2016 and has served as Elliott's primary back up this season.

For his career, he has posted three 1,000-yard seasons, including a Redskins rookie record 1,613 rushing yards in 2012. Smith, the brother of Cowboys linebacker Jaylon Smith, was acquired off waivers from Seattle in 2015 and has seen action mainly on special teams in the last three seasons while flashing as a runner in the preseason and limited snaps in 2017.

Below is the 2017 season and career breakdown of each player in the Cowboys group of runners behind Elliott:

2017 Dallas Cow	boys	Rus	hing	Leaders	- RBs	behind	l Elliott
				Yards			TD
A. Morris	. 13	5	113	546	4.8	7Ŏ	1
R. Smith	. 15	1	55	232	4.2	45	4

Career Rushing - Current Dallas Cowboys RBs								
Player	GP	ĞS	Atts	Yards 5,502	Avg	Lng	TD	
A. Morris	91	69	1,260	5,502	4.4	7 0	32	
R. Smith	33	1	57	237	4.2	45	4	

RUSHING TO THE TOP

Over the last few seasons, the Dallas Cowboys have established an identity on offense with their rushing attack, finishing each of the previous three seasons (2014-2nd; 2015-9th; 2016-2nd) in the top-10 in the NFL in rushing. The Cowboys accomplished the same feat in 2016, finishing second in the league by averaging 149.8 yards-per-game.

Dallas continues to turn to its offensive strength in 2017, as the unit is third in the league in rushing yards-per-game (136.1):

2017 NFL Team Rushing Leaders - Yards-Per-Game							
Team	Att	Yards	Avg	TD	1st	Yds/Gm	
Jacksonville	503	2,179	4.3	18	98	145.3	
Philadelphia	455	2,045	4.5	9	102	136.3	
Dallas		2,041	4.5	18	121	136.1	
Carolina		2,015	4.3	15	116	134.3	
New Orleans	418	1,978	4.7	22	103	131.9	

Dallas leads the league in rushing first downs (121):

2017 NFL Team Rushing	Leaders - 1st Downs
Team	1st
Dallas	121
Carolina	116
Baltimore	104
New Orleans	103
Philadelphia	102

The Cowboys are also tied for the second-most rushing touchdowns (18) in the NFL:

The Cowboys 55 runs of 10-plus yards rank fifth in the NFL, and their 11 runs of 20-plus yards are tied for ninth:

2017 Big Rush Plays, Team	10+ Yards - NFL 10+ Yd Runs
Philadelphia	63
LA Rams	58
Seattle	57
Buffalo	56
Dallas	
2017 Big Rush Plays,	20+ Yards - NFL

Big Rush Plays,	20+ Yards - NFL
Team	20+ Yd Runs
Philadelphia	18
New Orleans	
Buffalo	16
Kansas City	14
Minnesota	14
Jacksonville	13
N.Y. Jets	13
Tennessee	12
Dallas	11
Three teams	11

DALLAS RUN 2K

Dallas topped 2,000 team rushing yards (2,041) last week against Seattle (12/24) to mark the second consecutive season the unit has reached that milestone, and the first such streak since the 1998-99 seasons. The Cowboys are the only team in the NFL to reach 2,000 rushing yards in each of the last two seasons.

Overall, it is tied for the second-longest streak in team history (1992, 93; 1998-99), and behind the franchise record of 14 straight seasons from 1968-81:

Most Consec. Seasons w/2,000 Rush	Yards - Dallas Cowboys
Streak	Seasons
14	1968-81
2	1992-93
2	1998-99
2*	2016-17
*indicates current s	treak

DRIVE FOR FIVE

Dallas currently ranks second with 28 total drives of five-ormore minutes. The Cowboys have also posted the most touchdowns (13) and points (110) during drives of five-or-more minutes:

Team	Off	5 Min	5 Min	5 Min	5 Min
	Poss.	Drives	Scores	TDs	Points
Carolina		29	22	9	101
Dallas		28	20	13	110

TEN PLAYS-OR-MORE

Along with the timing of their drives, the Dallas Cowboys offense also consistently put together drives of 10-or-more plays. Dallas' 13 touchdowns on 10-play drives is second in the league, while their 113 total points are fifth and their 29 total drives are tied for seventh in the NFL in 2017:

Team San Fi	rancisco	Off Poss.	10-Play Drives	10-Play Scores 29	10-Play TDs ດ	10-Play Points 131
Tampa	Bay	165	33 32 31	24 24 24	10 14	110 128
Carolii	na	166	30	25 21	11	118 105
Philad	Bay elphia	179	30 30 29	25 21	10 13	114 113
Baltim	oreiants	176	29 29 29	24 17	6 8	96 82

FINISHING DRIVES WITH SCORES

The Dallas offense has scored on 61-of-160 drives for a 38.1% scoring efficency rate to place 10th in the league in 2017:

Highest Scorin	ng_Effeci	ency Rate	- NFL 2017
Team		Scores	
New England	161	81	50.3
LA Ramš		82	46.6
Kansas City	165	75	45.5
New Orleans.	166	74	44.6
Pittsburah	166	73	44.0
Philadelphia	179	77	43.0
Atlanta		62	40.8
Minnesota	172	69	40.1
Carolina		64	38.6
Dallas		61	38.1

Dallas also has the fifth-highest touchdown efficiency rate in the NFL, finishing drives with a touchdown 24.4% (39-of-160) of the time, and is also tied for the fifth-most touchdown drives (39):

Highest TD	Efficiency	Rate - I	NFL 2017
Team	Poss.	TD	TD%
New England. Philadelphia	161	45	28.0
Philadelphia	179	48	26.8
New Orleans	166	44	26.5
LA Rams		44	25.0
Dallas		39	24.4

RED ALERT

The Cowboys have made the most of their opportunities in the redzone in 2017, scoring a touchdown on 31-of-51 trips (60.8%) to place sixth in the league. Additionally, Dallas' 31 touchdowns in the red zone are tied for fifth and 250 points eighth in the NFL:

Red Zone	TD Effe	ciency	Rate	- NFL	Offe	nse 201	17
Team		Pts ´	TD	TD%	FG	Score	s Pct
Philadelphia	55	286	36	65.5	12	48	87.3
Jacksonville			32	65.3	14	46	93.9
Chicago	31	158	20	64.5	7	27	87.1
Oakland		162	20	62.5	7	27	84.4
Green Bay	41	203	25	61.0	10	35	85.4
Dallas		250	31	60.8	12	43	84.3

3RD-AND-NO PROBLEM

The Cowboys offense has been successful on 82-of-188 third downs (43.6%), good for fourth in the NFL in 2017:

Third Down Conversions - NFL Offense 2017 3rd Down 3rd Down 3rd Down				
Team	Att	Conv.	Pct.	
Atlanta	181	82	45.3	
Pittsburgh	199	89	44.7	
Minnesota	203	89	43.8	
Dallas	188	82	43.6	

WITTEN IN HISTORY

After being selected in the third round of the 2003 NFL Draft by the Dallas Cowboys, Jason Witten steadily climbed Dallas' alltime receiving yards charts and is now the club's all-time leader in receptions (1,150) and receiving yards (12,431).

He most recently topped the club's all-time receiving yards list in the 2017 season opener against the N.Y. Giants (9/10), sur-

passing Michael Irvin (11,904) at home:

ΑII	-Time Cowboys	Receiving	Yards List
1.	Jason Witten	12,431	(2003-17)
2.	Michael Irvin	11,904	(1988-99)
3.	Tony Hill	7,988	(1977-86)
4.	Drew Pearson	7,822	(1973-83)
5.	Dez Bryant	7,436	(2010-17)

Among his 12,431 yards are 21 games in which he reached 100 yards - a club tight end record. His 21 100-yard outings are tied for fourth all-time among league tight ends since 1970:

	Cowboys	100-yard	NFL	100-yard
	Tight End	Games	Tight End	Games
1.	Jason Witte	en 21	 Tony Gonzalez 	31
2.	Doug Cosbi	e 4	Rob Gronkowski	26
	Jay Novace	k 4	Kellen Winslow,	Sr24
	•		4. Jason Witten	21
			Antonio Gates	21

In 2012 at Atlanta (11/4) Witten surpassed Michael Irvin for the top spot on Dallas' all-time receptions chart:

All-Time Cowboys Receptions List				
1.	Jason Witten	1,150	(2003-17)	
2.	Michael Irvin	750	(1988-99)	
3.	Dez Bryant	528	(2010-17)	
4.	Drew Pearson	489	(1973-83)	
5	Emmitt Smith	486	(1990-02)	

Among all active NFL tight ends, Witten has caught the most passes (1,150) for the most yards (12,431):

All Active Tight Ends - NFL

Player	Rec.	Player	Yards
Jason Witten 1	,150	Jason Witten	. 12,431
Antonio Gates	923	Antonio Gates	11,462
Greg Olsen	638	Greg Olsen	7,546
Jimmy Graham	553	Rob Gronkowski	i 7,179
Vernon Davis	546	Vernon Davis	7,052

LEADING MAN

Already placing in the top-two in career receptions and receiving yards all-time among league tight ends, Jason Witten is moving up the NFL's all-time receptions and receiving yards charts among all position players. Witten opened 2017 ranked seventh in receptions (1,089) and 27th in receiving yards (11,888).

He surpassed Tim Brown (1,094) for sixth on the league's all-time receptions list against the N.Y. Giants (9/10). At Denver (9/17) Witten moved up to fourth past Cris Carter (1,101) and

Marvin Harrison (1,102).

Amongst league receiving yards leaders, Witten topped Derrick Mason (12,061) and Hines Ward (12,083) for 24th against Green Bay (10/8), Charlie Joiner (12,146) for 23rd at San Francisco (10/22), Brandon Marshall (12,215) for 22nd at Atlanta (11/12) and Jimmy Smith (12,287) for 21st against the LA Chargers (11/23):

NFL Career				
	Receptions Leaders			
1.	Jerry Rice 1,549			
2.	Tony Gonzalez 1,325			
3.	Larry Fitzgerald* 1,226			
4.	Jason Witten* 1.150			

NFL Career Receiving Yards Leaders			
1. 2. 3.	Jerry Rice Terrell Owens	22,895 15,934	
 19	Irving Fryar	12 785	

CLIMBING THE TE CHARTS

Since entering the league in 2003, Jason Witten has provided Dallas with the full package at tight end. In his 15th season, Witten has caught 1,150 passes for 12,431 yards - both franchise bests - and 68 touchdowns. He is the NFL's second all-time leading tight end in career receptions and receiving yards:

		0 ,
	NFL Career Receptions	NFL Career Receiving
	Leaders (TEs)	Yards Leaders (TEs)
	1. Tony Gonzalez 1,325	1. Tony Gonzalez 15,127
	2. Jason Witten*1,150	2. Jason Witten* 12,431
	3. Antonio Gates*923	3. Antonio Gates* 11,462
ı	4. Shannon Sharpe815	4. Shannon Sharpe 10,060
	5. Ozzie Newsome662	5. Ozzie Newsome 7,980
	* indicates	active players

<u>TE's</u> TDs

Jason Witten topped Billy Joe DuPree (41) for the most receiving touchdowns by a Dallas Cowboys tight end against Chicago (10/1) in 2012:

All-Time Cowboys Receiving Touchdown List - Tight Ends

1.	Jason Witten 68	(2003-17)
2.	Billy Joe DuPree41	(1973-83)
3.	Doug Cosbie30	(1979-88)
4.	Jay Novacek22	(1990-95)
5.	Pettis Norman14	(1962-70)

Since then, he has moved up Dallas' all-time receiving touchdowns chart, and he recently surpassed Michael Irvin (65) at San Francisco (10/22) for third amongst all Cowboys receivers:

All-Time Cowboys Receiving Touchdown List

1.	Dez Bryant73	(2010-17)
2.	Bob Hayes71	(1965-74)
	Jason Witten 68	(2003-17)
4.	Michael Irvin65	
5.	Tony Hill51	(1977-86)

MORE TE's TDs

Amongst all NFL tight ends, Jason Witten is fifth on the league's all-time receiving touchdowns list at the position, third amongst active tight ends:

Tight End TDs	Years	Tight End	s Years
Antonio Gates* 114	2003-17	Vernon Davis*6	0 2006-17
Tony Gonzalez 111	1997-13	Wesley Walls5	4 1989-03
R.Gronkowski*76	2010-17	Dallas Clark5	3 2003-13
Jimmy Graham*69		Greg Olsen*5	3 2007-17
Jason Witten*68	2003-17	Dave Casper5	
Shannon Sharpe62	1990-03	Ben Coates5	
Jerry Smith60			

*indicates active player

JASON WITTEN VS. THE NFC EAST

This week, the Dallas Cowboys take on NFC East divisional foe Philadelphia Eagles. Veteran Jason Witten has faced the Eagles 28 times during his career and has tallied 150 receptions - second-most of his career - for 1,625 yards - highest receiving yards tally of his career against any opponent - and eight touchdowns - third-most of his career.

Below are Witten's totals against all NFC East opponents:

Team	GP	Rec	Yds	Avg	TD	
N.Y. Giants	.30	154	1,568	10.2	15	
Philadelphia	.28	150	1,625	10.8	8	
Washington	.30	129	1,446	11.2	9	
Totals		433	4,639	10.7	32	

^{*} indicates active players

THAT'S A BUNCH OF WITT

After coming into the league as Dallas' third round draft pick in 2003, Jason Witten has strung together a Hall of Fame career. He has appeared in the most Pro Bowls by a Cowboys tight end (10, seven consecutive - 2004-10 and three consecutive 2012-14), and is tied for the second-most by any Dallas player in team history, is tops on the club's all-time receptions and receiving yards charts. In 2012 he took the top spot on the club's receptions chart from Michael Irvin at Atlanta (11/4). Witten took 151 games to reach the top of the team's receptions chart which was faster than Irvin (159). When compared to the two other NFL tight ends with at least 750 catches - Tony Gonzalez and Shannon Sharpe - Witten also reached the mark faster - Gonzalez (163 games), Sharpe (169).

He surpassed 1,000 career receptions at Washington (12/7/15) with five catches against the Redskins, reaching that mark in his 203rd game to become the sixth-fastest NFL player to do so, and

the fastest tight end.

In 2012 Witten notched a club-record 18-catch game against the N.Y. Giants (10/28). His 18 receptions tied for third in a game in NFL history and were the most by a tight end in league history:

Single-Game Cowboys Receptions			
Player	No.		
Jason Witten	18	NYG (10/28/12)	
Jason Witten	15	@ Det (12/9/07)	
Jason Witten	14	@ NYG (12/6/09)	
Lance Rentzel	13	Was (11/19/67)	
Jason Witten	13	Chi (10/1/12)	
Dez Bryant	13	@ Bal (10/14/12)	

Single-Game Receptions			
NFL History		NFL History (TEs)	
Player	Rec.	l Player	Rec.
Brandon Marshall	21	Jason Witten	18
Terrell Owens	20	Jason Witten	15
Brandon Marshall	18	Zach Ertz	15
Jason Witten	18	Kellen Winslow	15

Cinale Come Decentions

Witten hauled in 10 passes at Denver (9/17) to mark his 11th career game with 10-or-more receptions - most by a Dallas Cowboy and the second-most by any NFL tight end:

Most Career Games w/10-plus Receptions - Dallas Cowboys			
Player	Games		
Jason Witten	11		
Michael Irvin	7		
Miles Austin	5		
Dez Bryant	4		

40x14

Jason Witten is known to be a reliable source for receptions for a quarterback. Nine games into the 2017 season Witten once again hit the 40-catch mark after seven receptions at Atlanta (11/12). He became the eighth player to post 14 seasons with at least 40 receptions, and with 14 consecutive seasons, he is one of five players - second tight end - to reach that milestone:

Most Consecutive 40-plus Catch Seasons - NFL				
Player	Total	Consec.	Years	
Tony Gonzalez (TE)	16	16	1998-13	
Terrell Owens (WR)	14	14	1997-10	
Anguan Boldin* (WR)	14	14	2003-16	
Larry Fitzgerald* (WR)	14	14	2004-17	
Jason Witten* (TE)	14	14	2004-17	
*indicates current streak				

50x14

With seven catches against the LA Chargers (11/23), Jason Witten topped 50 catches for the 14th season to become the fifth player in NFL history to do so. He also became the fourth player - second tight end (Tony Gonzalez) - in NFL history to post 14 consecutive seasons with 50-or-more receptions:

Most Consecutive 50-Plus Catch Seasons - NFL				
Player	Total	Consec.		
Tony Gonzalez (TE)	16	16		
Anguan Boldin	14	14		
Larry Fitzgerald	14	14		
Larry Fitzgerald Jason Witten (TE)	14	14		

60x14

Against Seattle (12/24), Jason Witten caught five passes to allow him to surpass 60 catches for the year - his 14th overall and 14th consecutive season with 60 receptions.

Witten because the third NFL player - second tight end - in

Witten became the third NFL player - second tight end - in league history with at least 14 60-plus catch seasons. He is also only the second player - second tight end - with 14 straight. Witten is the only Dallas Cowboy with 14 60-catch seasons:

60-Plus Catch	Season	s - NFL
Player		Consec.
Jerry Rice	17	11
Tony Gonzalez	15	15
Jason Witten	14	14

70x9

Jason Witten topped 70 catches against the N.Y. Jets (12/19/15). Witten has nine overall and seven consecutive 70-catch season - both second all-time among league tight ends:

70-Plus Catch Seas	ons by	a Tight End
Tight End		Consec.
Tony Gonzalez	14	11
Jason Witten	9	7
Antonio Gates	6	4
Shannon Sharpe	5	2

80x6

With his nine catches on Thanksgiving Day against Washington (11/22/12), Jason Witten passed 80 catches for the sixth time in his career. Witten's six 80+ catch seasons are second to Tony Gonzalez (eight) for the most by a tight end in league history.

	80+ Catch
Tight End	Seasons
Tony Gonzalez	8
Jason Witten	6
Todd Christensen	4
Jimmy Graham	4
Kellen Winslow, Sr	3
Shannon Sharpe	3

90x4

Jason Witten reached 90 catches in 2012 for the fourth time in his career. Witten's four 90-catch seasons are second to Tony Gonzalez (five) for the most 90-catch seasons by a tight end in league history. Witten had 90-plus catches in 2009 and 2010 to join Gonzalez as the only tight ends with consecutive 90-catch seasons.

90-Catch Seasons (Tight Ends)					
Tight End F	Rec	Year	Tight End	Rec	Year
Jason Witten	110	2012	Jason Witten	94	2009
Tony Gonzalez 1	102	2004	Jason Witten	94	2010
Dallas Clark 1	100	2009	Delanie Walker	94	2015
Tony Gonzalez	. 99	2007	Tony Gonzalez	93	2000
Jimmy Graham	. 99	2011	Tony Gonzalez	93	2012
Ben Coates	96	1994	T. Christensen.	92	1983
Tony Gonzalez	96	2008	Rob Gronkows	ki 90	2011
Jason Witten	96	2007	Martellus Benn	ett . 90	2014
T.Christensen	.95	1986			

100x21

Jason Witten holds the club tight end record with 21 career 100-yard games:

Witten's 100-yard games

Yds Opp Date	Yds Opp Date	Yds Opp Date
167 NYG 10/28/12	121 DEN 10/6/13	110 PHI 9/15/08
156 @NYG12/6/09	117 @Was 12/27/09	110 @NYJ 9/11/11
140 WAS 12/19/10	116 NYG 9/9/07	108 PHI 12/2/12
138 @Det 12/9/07	115 Sea 11/27/08	107 Oak 11/26/09
135 PHI 12/29/13	113 PHI 12/16/07	103 @Buf 10/8/07
134 @Cle 11/6/16	112 @GB 10/24/04	102 @SF 9/18/11
133 PHI 11/15/04	112 CHI 10/1/12	102 MIN 11/3/13

Top-Five Dallas Cowboys Tight End Receiving Days Player Yards Opp Date Jason Witten 167 NYG 10/28/12 Doug Cosbie 159 @Det 9/15/85 Jason Witten 156 @NYG 12/6/09 Jason Witten 140 WAS 12/19/10 Jason Witten 138 @Det 12/9/07

500x14

Jason Witten's 47 yards at Oakland (12/17) put him over the 500-yard mark. The 2017 season was Witten's 14th career and 14th consecutive 500-yard season. He is the fifth NFL player second tight end - with 14 career and 14 straight. He is the only player in team history with 14 500-yard seasons.

NFL Tight End Cowl Player Tot Consec. Tony Gonzalez.... 16 16 Jason W Jason Witten 14 14 Tony Hill.

Cowboys	Hist	ory
Player	Tot	Consec.
Jason Witten.		14
Tony Hill	9	9
Drew Pearson	9	8
Michael Irvin	9	8

600x13

Jason Witten topped 600 yards for the 2016 season with a 51-yard performance against Tampa Bay (12/18/16). Witten has reached the 600-yard mark 13 times overall and consecutively. His 13 overall are second all-time among league tight ends and second for consecutive seasons among the same group. His 13 are the most in team history:

NFL Tight End Cowboys History
Player Tot Consec.
Tony Gonzalez16 16
Jason Witten.......13 13

Michael Irvin9 8
Tony Hill8 4
Bob Hayes7 7
Drew Pearson.....7 6

700x12

Jason Witten had 58 yards against Washington (1/3/16) to put him over 700 yards for the 12th time in his career and 12th consecutive season. He is the second tight end in NFL history to reach 12 seasons, and the first to do it in 12 straight. He also has the most overall and most consecutive 700-plus yard seasons in team history:

700-plus yard seasons NFL Tight End Tot C Cowboys History Tot Consec. Player Player Consec. Jason Witten.. 12 Tony Gonzalez... 14 12 Jason Witten 12 12 Michael Irvin 8 8 Tony Hill.....8 Drew_Pearson...6 6 Dez Bryant...... 6

800x7

With a 135-yard game against Philadelphia (12/29/13), Jason Witten reached the 800-yard mark for the season for the eighth time in his career. He had a streak of seven consecutive 800-plus yard seasons, tying Tony Gonzalez for the most all-time among tight ends. His eight total is good for second:

800-plus yard sea Tight End	sons (N	FL tight end)
Tight End	Total	Consec.
Tony Gonzalez	13	7
Jason Witten	8	7
Antonio Gates	7	4
Shannon Sharpe	6	2

900x6

Jason Witten reached the 900-yard mark in 2012 during Week 15. He has topped 900 yards seven times in his career and in six straight seasons. His seven are second to Tony Gonzalez (nine) while his six straight are tied with Gonzalez':

900-plus yard seas	sons (N	FL tight end)
Player	Total	Consec.
Tony Gonzalez	9	6
Jason Witten	7	6
Antonio Gates	5	4

1,000x4

Jason Witten closed out the 2012 season with 1,039 yards - second on the team and tops among league tight ends. It was his fourth career 1,000-yard season. Witten tied Tony Gonzalez for the most 1,000-yard seasons by a tight end in league history:

1,000-plus yard seaso	ns (NFL tight end)
Tight End	Seasons
Tony Gonzalez	4
Jason Witten	4
Five players	3

CATCH STREAK COMES TO AN END

Dating back to Nov. 16, 2008, Jason Witten made at least one catch in 130 consecutive games, most in franchise history. He passed Michael Irvin (117) with one catch at Buffalo (12/27/15) for the all-time record. The last game that Witten did not have a catch was at the N.Y. Giants (11/2/08), and during that time he posted 678 receptions for 7,236 yards (10.7 avg.) and 39 touchdowns until that streak came to an end at Minnesota (12/1/16) when he failed to make a reception for the first time in 130 games. Dez Bryant also had an 85-game streak that ended at Philadelphia (1/1/17):

ı	Most Consecutive Games, Pass	Reception 8	- Dallas Cowboys
ı	Player	Games	Years
ı	Jason Witten		2008-16
ı	Michael Irvin	117	1990-98
١	Dez Bryant	85	2010-16

I AM IRON MAN

Jason Witten is in his 15th season - all with the Cowboys - to tie Ed Jones (1974-78, 1980-89), Bill Bates (1983-97) and Mark Tuinei (1983-97) for the most seasons played in team history. He has played in a team-record 234 consecutive games out of a possible 238 games in his career, missing just one game due to a broken jaw against Arizona (10/5/03), and it is currently the second-longest streak amongst all active NFL players:

Witten overtook Ed Jones (224) for the most career games played in team history at Denver (9/17/17) and is now at 238:

Most Games Played - Dallas Cowboys Player Games *Jason Witten, 2003-17......238* Ed Jones, 1974-78, 1980-89 ..224 Bill Bates, 1983-97217

Witten also has a current streak of 178 consecutive games started, and it is the second-longest active streak in the NFL:

Most Consecutive Games Started - Dallas Cowboys Player Starts Jason Witten, 2006-17*.....178 Lee Roy Jordan, 1966-76.....154 Cornell Green, 1964-74......145 *indicates current streak

He has made 228 career starts for the most in team history:

Most Games Started - Dallas Cowboys Player Starts Jason Witten, 2003-17......228 Ed Jones, 1974-78, 1980-89..203 Emmitt Smith, 1990-2002.....199

WITTEN AT 700 AND 8,000

In 2012 Jason Witten became the third tight end in league history to reach 700 career receptions (9/16). He did it in 145 career games - the fastest of the previous two.

Tight Ends games to 700 career receptions Player **Games** Jason Witten..... 145 Tony Gonzalez 154 Shannon Sharpe...... 178

Witten then topped 8,000 career yards (10/1) to become the third tight end to reach the mark. He did it in 147 games - the fastest of the previous two. Antonio Gates then bettered Witten's speed to 8,000 yards, reaching the mark in his 137th game on Oct. 15:

Tight Ends games to 8,000 career receiving yards Player Games Antonio Gates137

Jason Witten.....147 Tony Gonzalez149

WITTEN AT 800 AND 9,000

In the 2012 season finale, Jason Witten caught his 800th career pass. He became just the third tight end in league history to reach that figure. He reached 800 in 159 games - faster than the previous two. Witten entered 2013 52 yards shy of 9,000 career yards, and he became the third tight end in NFL history to reach the mark with a touchdown catch in the second quarter of the opener. He again did it faster than the previous two:

Tight Ends games to 800 receptions and 9,000 yards 800 Rec. 9,000 yards

Player	Games	Player	Games
Jason Witten	159	Jason Witten	160
Tony Gonzalez	171	Tony Gonzalez	
Shannon Sharpe	202	Shannon Sharpe	183

WITTEN AT 900 AND 10,000

On a 34-yard catch in the third quarter against Houston (10/5/14), Jason Witten hit 10,000 career receiving yards. By reaching that milestone, he became the third tight end in NFL reaching that milestone, he became the third tight end in NFL history, the 41st overall player in league history and the second Dallas Cowboy (Michael Irvin) to reach that mark. Witten reached the 10,000-yard plateau in his 180th career game to become the second-fastest tight end to get to that point. The very next week at Seattle (10/12), Witten caught two passes to up his career total receptions to 900, becoming only the second tight end in NFL history, first Dallas Cowboy and 16th overall player to do so. He reached that mark in his 181st game, the fastest tight end - and eighth-fastest player overall - in NFL history to reach that mark. Witten also became only the 16th player in NFL history to reach Witten also became only the 16th player in NFL history to reach both 900 career receptions and 10,000 career receiving yards:

Tight Ends games to 900 receptions and 10,000 yards 900 Rec. 10.000 vards

300 IXCC.		10,000 yaras		
Player	Games	Player	Games	
Jason Witten Tony Gonzalez	188	Tony Gonzalez . Jason Witten		
Shannon Sharpe.	203			

WITTEN AT 1,000 AND 11,000

Jason Witten reached 11,000 career receiving yards after posting 36 yards against Carolina (11/26/15). He became only the second tight end in NFL history, 32nd overall player in league history and the second Cowboy (Michael Irvin) to reach that plateau. Witten reached 11,000 career yards in his 202nd game to serve as the second-fastest tight end to get to that mark. In his next game at Washington (12/7/15), Witten crossed the 1,000 career reception mark after hauling in five passes. By doing so, he became the 12th player in NFL history, second tight end and first Cowboy, while becoming the sixth-fastest player - fastest tight end - to reach that mark. He also became the 12th player in NFL history to reach both 1,000 career receiving vards: receiving yards:

1,000 Rec.	es to 1,000 r	eceptions and 11,0 11,000 yard	00 yards ds
Player '	Games	Plaver	Games
Jason Witten	203	Tony Gonzalez	191
Tony Gonzalez		Jason Witten	

WITTEN AT 1,100 AND 12,000

Jason Witten hit more career receiving marks at Denver (9/17/17) with his 1,100 reception and 12,000 receiving yards. He became only the second NFL tight end (Tony Gonzalez – 15,127) to reach 12,000 career receiving yards, the first Dallas Cowboy and the 26th overall player in NFL history. He reached 12,000 career receiving yards in his 225th game - second-fastest by a tight end in NFL history (Gonzalez - 210). He became the fastest tight end in NFL history - second overall to hit that mark - to reach 1,100 receptions - doing it in 225 games compared to Gonzalez's 1229 games. 229 games:

Tight Ends games to 1,100 receptions and 12,000 yards 1,100 Rec. 12,000 vards

Player [']	Games	Player	Games
Jason Witten	225	Tony Gonzalez	210
Tony Gonzalez	229	Jason Witten	225

BY DEZIGN

Dallas traded up in the 2010 NFL Draft to select Dez Bryant in the first round with the 24th overall pick, the Dallas Cowboys have seen nothing but production from the wide receiver. Bryant has earned three Pro Bowl nods (2013-14, 16) during his career. His most successful seasons came in 2012-14. In 2012 he led

his most successful seasons carrie in 2012-14. In 2012 he led the team with 1,382 yards (fourth in club history) and 12 touchdowns (tied for fifth) on 92 catches (seventh), then in 2013 was the team leader in receptions (93) yards (1,233) and touchdowns (13). He continued in 2014 where he left off, leading the team with 88 receptions for 1,320 yards and a franchise-best 16 touchdowns. Bryant leads the team with 66 catches for 815 yards and six

scores in 2017. This season he established a franchise record after hauling in his 72nd touchdown against Washington (11/30).

In his eighth season, Bryant's totals place him in the top-five of the team's career receiving charts with 528 receptions (third) for 7,436 yards (fifth) and a franchise-record 73 touchdowns (first):

Dallas Cowboys All-Time Receiving Leaders

Player (Years)	Rec	l Player (Years)	Yds
Jason Witten (2003-17).		Jason Witten (2003-17	
Michael Irvin (1988-99)	750		
Dez Bryant (2010-17)		Tony Hill (1977-86)	
Drew Pearson (1973-83)	489	Drew Pearson (1973-	83). 7,822
Emmitt Smith (1990-02)	486	Dez Bryant (2010-17	7) 7,436

Touchdowns Player (Years)	TDs
Dez Bryant (2010-17)	73
Bob Hayes (1965-74) Jason Witten (2003-17)	71
Jason Witten (2003-17)	68
Michael Irvin (1988-99)	65
Michael Irvin (1988-99) Tony Hill (1977-86)	51

88, 88, 88

With the selection of Dez Bryant in the first round of the 2010

With the selection of Dez Bryant in the first round of the 2010 NFL Draft, the Dallas Cowboys added to their lineage of homegrown talent at wide receiver. Bryant was issued the jersey number 88 to follow in the footsteps of two of the previous 88s in club history - Drew Pearson (1973-83) and Michael Irvin (1988-99). In Dallas, Bryant has looked to follow in the footsteps of two former great 88's who finished their careers ranking atop the all-time career receiving lists for the Cowboys. Pearson made 489 receptions (fourth) for 7,822 yards (fourth) and 48 touchdowns (seventh) in 156 career games, while Irvin played in 159 games and caught 750 passes (second) for 11,904 yards (second) and 65 touchdowns (fourth).

65 touchdowns (fourth).

In the 2017 season, Bryant has made 66 receptions for 815 yards and six touchdowns. He has 528 receptions (third) for 7,346 yards (fifth) and 73 touchdowns (first) during 112 career games.

Below is a comparison between the Cowboys 88s after 112 games:

	GP	Rec	Yds	Ava	TD
Drew Pearson	112	366	6,126	16. 7	36
Michael Irvin	112	527	8,538	16.2	50
Dez Bryant	112	528	7 436	14 1	73

DEZ-STRUCTIVE

Since entering the league as the Dallas Cowboys first round draft choice in 2010, Dez Bryant has continued his rise each season as arguably one of the league's best receivers. He has reached the century mark in 18 career games, and has steadily improved his output in each season of his early pro career.

He added three 100-yard outings in 2016. To date, Bryant's 18 career 100-yard outings are good for sixth in team history:

Career 100-Yard Receiving Games - Dallas Cowboys Games Michael Irvin 47 Tony Hill 26 Bob Hayes 23 Jason Witten 21 Drew Pearson..... 19

Dez Bryant 100-yard Games (18 total)

Dez Bryant..... 18

Yds Opp	Date `	Yds Opp	Date
224 NO	12/23/12	114 @Phi	12/14/14
158 @Jac		113 PHI	10/30/16
153 GB		110 NYG	10/28/12
151 NYG	10/19/14	110 @Phi	10/20/13
145 CLE	11/18/12	105 CHI	10/1/12
145 WAS	11/22/12	104 @NYG	11/14/10
141 @KC	9/15/13	104PHI	11/8/15
141 DEN	10/6/13	103@Ten	9/14/14
116 @Pit	11/13/16	102 @Was	9/18/16

A GRAND FOR DEZ

With six catches for 82 yards at Chicago (12/4/14), Dez Bryant topped 1,000 yards on the season for the third time in his career. He accomplished the feat in 2012 with 1,382 yards, and had 1,233 in 2013. Bryant's 1,000-yard season in 2014 marked the 31st in franchise history, and he became the 12th different Cowboy to top 1,000 yards in a season. His mark of 1,320 yards in 2014 tied for seventh in a season in team history:

Dallas Cowboys 1,000-yard Seasons

Player	Yards	Year	Player	Yards	Year
Michael Irvin	1.603	1995	Raghib Ismail		1999
Michael Irvin		1991	Drew Pearson.		1974
Michael Irvin	1.396	1992	Tony Hill	1.062	1979
Dez Bryant		2012	Michael Irvin		1998
Terrell Owens .		2007	Tony Hill		1980
Michael Irvin	1.330	1993	Terrell Owens .		2008
Miles Austin		2009	Terry Glenn		2006
Dez Bryant		2014	Frank Clarke		1962
Michael Irvin		1994	Miles Austin	1.041	2009
Dez Bryant	1,233	2013	Jason Witten	1,039	2012
Bob Háyes		1966	Jason Witten	1,030	2009
Michael Irvin	1,180	1997	Drew Pearson.	1,026	1979
Terrell Owens	1,180	2006	Lance Rentzel	1,009	1968
Jason Witten	1,145	2007	Bob Hayes	1,003	1965
Terry Glenn	1,136	2005	Jason Witten	1,002	2010
Toný Hill		1985		•	

FASTEST TO 500

After hauling in six passes against Kansas City (11/5), Dez Bryant moved past the 500 career receptions plateau. By doing so, he became the third player in team history to reach that mark and by doing it in his 105th career game, he became the fastest player in team history to get there:

Fastest to 500 Career Rec	eptions - Dallas Cowboys
Player	Games
Dez Bryant	
Jason Witten	
Michael Irvin	108

88 GOOD FOR 60

Dez Bryant reached 60 receptions on the 2017 season for the fifth time of his career - first since 2014 - at the N.Y. Giants (12/10). His five seasons with 60 catches ranks third all-time in team history:

Plaver	Receptions - Dallas Cowboys Seasons
Jason Witten	14
Michael Irvin	8
Dez Bryant	5

800 YARDS FOR BRYANT

Dez Bryant caught three passes for 44 yards as he hit the 800 receiving yard mark on the season for the fifth time of his career first since 2014 - and tied the fifth-most seasons with 800 receiving yards by a Cowboy in franchise history:

Most Seasons With 800 Rec. Player	Yards - Dallas Cowboys Seasons
Michael Irvin	8
Jason Witten	
Tony Hill Bob Hayes	
Drew Pearson	
Dez Bryant	5

'X' MARKS THE SPOT

At Arizona (9/25) Bryant played in his 100th career game and caught his 69th career touchdown - sixth-most by any NFL receiver all-time during their first 100 games:

Most Receiving TDs at 100 Games Played - NFL Player ` Randy Moss. 84 Lance Alworth 78 Rob Gronkowski 75 Dez Bryant..... 69

In 2014 Dez Bryant found the endzone a franchise-high 16 times to lead the NFL. He finished the 2013 season with 13 scores to tie for third in the league, was third in 2012 with 12 touchdowns. tied for sixth in 2011 with nine and logged six scores in 2010 - third amongst rookies. Bryant led the team in 2016 with eight touchdowns, and he has six in 2017

Since entering the league in 2010, Bryant's 73 scores are the second-most receiving touchdowns - most by a wide receiver - in the NFL during that timespan:

> Most Receiving TDs since 2010 - NFL

DEZZLING PERFORMANCES

Dez Bryant has recorded the most multi-touchdown receiving games in a single season in franchise history with four in both the 2012 and 2014 seasons, while also recording three games in

In 2016 Bryant notched two multi-score games, including the 15th of his career that tied Bob Hayes (15) for the most in franchise history after hauling in two more against Detroit (12/26):

Dallas Cowboys Multi-TD Rec Games Cowboys Season Cowboys Games Year | Player **Cowboys Career Player** Games 2012 2014 1961 Dez Bryant..... 4 Bob Hayes 15 1962 Bob Hayes.....3 Bob Hayes.....3 1965 Michael Irvin......9 1966 Drew Pearson Bob Hayes.....3 1967 Lance Rentzel 6 Bob Hayes......3 Terrell Owens3 L. Robinson3 1970 Terrell Owens6 2007 Dez Bryant..... 3 2013

BRYANT GOES THE DISTANCE

Dez Bryant hauled in a 50-yard touchdown in the second quarter at the N.Y. Giants (12/10/17) to notch his 10th career score to travel over 50 yards. With that catch, he became the fourth Cowboy - tied for the third-most - to post 10-or-more receiving touchdowns over 50 yards in a career:

Most 50-Plus Yard TD Rec	eptions - Dallas Cowboys
Player	Seasons
Bob Hayes	19
Frank Clarke	
Michael Irvin	10
Dez Bryant	10

FOLLOW THE LEE-DER

Dallas Cowboys linebacker Sean Lee was drafted in the second round of the 2010 NFL Draft. Since entering the league, he has posted 100-or-more tackles in five-of-eight seasons, and has led the defense in four of those seasons, including the last three. Lee led the squad with a 156 tackles along with his first career sacks (2.5), a team-high 11 tackles for loss, six pressures, an interception and five pass breakups. He was named to his first Pro Bowl as an injury replacement for Justin Houston (Kansas City). Lee led the 2016 team with 174 tackles and 12 tackles for loss both career-highs - along with four quarterback pressures, two

- both career-highs - along with four quarterback pressures, two pass breakups and a fumble recovery.

In 2017 he leads the team with 105 tackles along with a team-

high 12 tackles for loss, four quarterback pressures and an inter-

Lee notched his fifth career game with at least 20 tackles with 20 stops at the N.Y. Giants (12/10):

Sean Lee 20-plus Tackle Games - Cowboys (coaches film)

Game	ΟI		ΑI		
@ Sea, 9/16/12	. 15	-	6	_	21
@ SD, 9/29/13	. 16	-	5	_	21
vs Was, 11/24/16	. 12	_	8	_	20
@ NYG, 12/11/16	. 17	-	5	_	22
@ NYG, 12/10/17	. 15	-	5	_	20

For his career, he has posted five seasons - three consecutive with 100-plus tackles:

Sean Lee 100-plus Tackle Seasons - Dallas Cowboys

ı c aı			
2011	91	- 40	- 131
2013	95	- 28	- 123
2015	109	- 47	- 156
2016	120	- 54	– 174
2017	79	- 26	- 105

*Lee missed the 2014 season with a knee injury

Known to always be around the ball, Lee has collected 13 interceptions since entering the league as Dallas' 2010 second round draft choice to mark the most on the team and second amongst league linebackers in the NFL during that span. His 13 are also tied for fourth most linebackers in the properties that the beautiful to be a second amongst league. are also tied for fourth among linebackers in team history. Lee has intercepted a career-high four passes twice in a season during his career - leading the team in 2013 and tying for the team lead in 2011 - to tie for sixth in a single-season in team history:

Most INTs by a Cowboys Linebacker - Career

Player	INTs
Lee Roy Jordan, 19	963-76 32
Chuck Howley, 196	1-73 24
Jerry Tubbs, 1960-6	36 15
Dave Edwards, 196	33-75 13
Sean Lee, 2010-17	13

Most INTs by an NFL Linebacker - 2010-17

Luke Kuechly, Car......15 Sean Lee, Dal...... 13

J. SMITH WINS ED BLOCK COURAGE

The Dallas Cowboys took a leap of faith when they drafted Notre Dame linebacker Jaylon Smith with their second round selection (34th overall) of the 2017 NFL Draft. The All-American and

lection (34th overall) of the 2017 NFL Draft. The All-American and Butkus award winner suffered a knee injury in the Fiesta Bowl in his final collegiate game, and subsequently missed his entire rookie season rehabbing the injury on Dallas' Reserve/NFI list.

Smith, through his "Clear Eye View" motto, stayed determined and made a miraculous return to the field during the Cowboys 2017 offseason activities, to his first game action in the preseason and finally making his much anticipated debut during the regular season. For his efforts, he was voted by teammates as the club's 2017 Ed Block Courage Award winner. The award honors those NFL players who exemplify commitments to the principles of sportsmanship and courage. Smith, along with the 31 other recipients, will be honored this spring at the 40th Annual Ed Block Courage Awards in Baltimore, Md.

Smith is second on the Dallas defense with 97 tackles - from

Smith is second on the Dallas defense with 97 tackles - from coaches film - on the 2017 season:

2017 Dallas Cowboys Defensive Leaders - Tackles

Player	SI	ΑI		11	
Sean Lee	.79 -	26	_ 1	105	
Jaylon Smith	.72 -	25	_	97	
Anthony Hitchens	. 68 -	21	_	89	
Jeff Heath	. 59 -	19	_	78	
Byron Jones	. 51 -	18	_	69	

TANK ON A ROLL

Defensive end DeMarcus "Tank" Lawrence opened the 2017 season on an absolute tear and is currently tied for second in the NFL with a career-best 14.5 sacks:

2017 NFL Sack Leaders

Player	Sacks
Chandler Jones, Ari	15.0
Calais Campbell, Jac	14.5
DeMarcus Lawrence, Dal	14.5
Everson Griffen, Min	
Cameron Jordan, NO	12.0
Yannick Ngakoue, Jac	

Lawrence's career-high 14.5 sacks are the fourth-most by a Dallas defender during a single season:

Most Sacks in Single Season, Since 1982 - Dallas Cowboys

Player	Season	Sacks
DeMarcus Ware	2008	20.0
DeMarcus Ware	2011	19.5
DeMarcus Ware	2010	15.5
DeMarcus Lawrence	2017	14.5

With at least one sack in the first seven games of the Cowboys 2017 season to establish a career-long streak, Lawrence became the seventh player, second Dallas Cowboy (DeMarcus Ware -2008), to post a sack in his team's first seven games of a season in NFL history since sacks became official in 1982. It was also the seventh-longest in league history:

Most Consecutive Games With A Sack - NFL, Since 1982

Player	Seasons	Games	
Simon Fletcher, Den	1992-93	10	
DeMarcus Ware, Dal	2007-08	10	
Bruce Smith, Buf	1986-87	9	
Kevin Greene, SF/Car	1997-98	9	
Dwight Freeney, Ind	2008-09	9	
Everson Griffen, Min		8	
DeMarcus Lawrence	2017	7	

SACK ATTACK

Fueled by DeMarcus Lawrence, who is tied for second in the NFL in sacks (14.5), the Dallas Cowboys defense is currently tied for 17th with 35.0 quarterback takedowns in 2017:

NFL Team Sack Leaders - 2017

Team	Sacks
Jacksonville	52.0
Pittsburgh	50.0
Carolina	49.0
LA Rams	48.0
LA Chargers	41.0
Tennessee	
Baltimore	40.0
Chicago	40.0
Cincinnati	40.0
New Orleans	40.0
Washington	40.0
New England	38.0
Seattle	38.0
Atlanta	37.0
Philadelphia	37.0
Minnesota	36.0
Dallas	35.0
Green Bay	35.0

DAN THE MAN

Dan Bailey came to Dallas in 2011 as a rookie free agent and immediately earned his spot as the club's place kicker, finishing the season 32-of-37 (86.5%) on field goals for the second-best field goal percentage by a rookie in franchise history. His 32 field goals made were also a club rookie record. He had a streak of 26 consecutive made which were the most by a rookie in NFL history.

In 2017, Bailey is 15-of-19 on field goals and has made 26

PATs for 71 total points.

For his career, Bailey has converted 186-of-210 tries (88.6%), and his field goals made are the most in team history. Bailey has also hit 276 PAT tries - second in franchise history:

Dallas Cowboy	s Career	Kicking	Chart
d Goals Made	1		Ts MAD

000
388
276
180
131
125
119
118
106
100

MAKING THE POINT

Dan Bailey has been a scoring machine since entering the league in 2011 as the former undrafted free agent has totaled 834 points to rank third in team history:

All-Time Cowbovs Points Leaders

1.	Emmitt Smith, RB	986	(1990-02)
2.	Rafael Septien, K	874	(1978-86)
3.			(2011-17)
4.	Tony Dorsett, RB	516	(1977-87)
5.	Bob Hayes, WR	456	(1965-74)

BAILEY'S BOOTS

For his career, Dan Bailey has recorded 28 games with threeor-more field goals - the most in team history. He also has 10 games with four-or-more field goals - tops in team history.

Dallas Cowboys Career

Games with 3+ FGs Made		Games with 4	+ FGs Made
Players		Players	Games
Dan Bailey	28	Dan Bailey	10
Rafael Septien	21	Chris Boniol	4
Richie Cunningham	11	Richie Cunningh	ıam 3
Chris Boniol		Eddie Murray	
Eddie Murray	7	Five others	
Toni Fritsch			

He has had two games - against the N.Y. Giants (9/10) and against Seattle (12/24) with at least four field goals, and since 2011 has posted the seventh-most games with three-plus field goals and is tied for the sixth-most games with four-plus field goals:

Since 2011 - NFL

Most Games with 3+ FGs		Most Games	with 4+ FGs
Players Ga	ames	Players	Games
S. Ğostkowski, NE	.38	P. Ďawson, Cle	e/SF/Ari12
J. Tucker, Bal		S. Janikowski,	Oak12
M. Bryant, Atl	.32	J. Tucker, Bal.	12
G. Gano, Was/Car	.31	N. Novak, SD/F	lou/LAC . 11
S. Hauschka, Sea/Buf	.29	G. Zuerlein, LA	\R11
A. Vinatieri, Ind	.29	S. Hauschka, S	
D. Bailey, Dal	.28	D. Bailey, Dal.	10

BAILEY FROM 50

For his career, Dan Bailey is 27-of-40 (67.5) from 50-plus yards, and sits atop the club's charts for 50-yarders in a season (six - 2013) and career, while he also boasts a franchise-long 56-yard field goal that he's hit three times, but most recently at Denver (9/17/17). He also boasts the 10th-highest percentage of field goals from this range in NFL history.

Bailey has hit two 50+ field goals in a game five times (three times in 2013), including most recently against Seattle (12/24), to tie Eddie Murray (at Minnesota, 12/12/93) for the most in a single

game

Bailey is three-of-five in 2017 from 50 yards. He tied his career-long with a 56-yarder at Denver (9/17) for the 2017 season.

GAME-WINNING KICKS

In his rookie season, Dan Bailey was called upon six times to win or tie the game with his foot. Four times he came through for Dallas. Bailey's four game-winning field goals were the most by a Dallas Cowboy in a single season and the most by a rookie in NFL history.

In 2012 Bailey had four opportunities to do the same, and he came through in three games including two in overtime. He added one game-winner in 2013 with a 35-yarder at the N.Y. Giants (11/24).

Bailey was one-of-two during the 2014 season.

His only game-winner of the 2015 season came at Washington (12/7) where he nailed a 54-yarder - tied for the second-longest kick of his career, and the longest game-winner of his career.

Bailey had his first game winner in 2017 at Oakland (12/17) when he ran true on a 19-yard go-ahead kick with 1:44 left.

In team history, there have now been 40 instances in which a kicker was true on a game-winning field goal with 2:00-or-less left in the fourth quarter or in overtime.

Bailey has rang true with 11 game-winners - and a franchise-best five in overtime - to serve as the most in team history:

Dallas Cowboys Game-Winning Field Goals

Player	Opp, Date	Yards	Score	Time Left
Greene	PIT, 9/17/61	27	27-24	0:00
Greene	@NYG, 10/29/61	32	17-16	1:23
Villanueva	@Was, 11/13/66	37	31-30	0:19
Fritsch	@StL, 11/7/71	26	16-13	1:53
Fritsch	@Chi, 9/16/73	11	20-17	1:26
Herrera	STL, 11/13/74	20	17-14	0:04
Fritsch	@Phi, 10/26/75	42	20-17	0:01
Herrera	BAL, 9/26/76	32	30-27	0:03
Septien	@StL, 10/15/78	47	24-21	3:28-OT
Septien	@StL, 9/2/79	27	22-21	1:16
Septien	@NYG, 11/4/79	22	16-14	0:03
Septien	TB,10/9/81	42	27-24	4:38-OT
Septien	NO, 10/21/84	41	30-27	3:42-OT
Septien	NE, 11/22/84	23	20-17	0:04
Septien	@Phi, 10/19/86	38	17-14	0:02
Murray	@NYG, 1/2/94	41	16-13	4:16-OT
Bonioĺ	NYG, 12/17/95	35	21-20	0:00
Boniol	@SF, 11/10/96	29	20-17	0:00
Cunningham	WAS, 11/16/97	42	17-14	0:04
Seder	@Car, 10/1/00	24	16-13	11:08-OT
Seder	WAS, 10/15/01	26	9-7	0:00
Cundiff	@StL, 9/29/02	48	13-10	0:00
Cundiff	@NYG, 9/15/03	25	35-32	9:04-OT
Cundiff	PHI, 10/12/03	28	23-21	1:11
Cortez	NYG, 10/16/05	45	16-13	3:47-OT
Gramatica	@NYG, 12/2/06	46	23-20	0:06
Folk	@Buf, 10/8/07	53	25-24	0:02
Buehler	@Ind, 12/5/10	38	38-35	8:01-OT
Buehler	WAS, 12/19/10	39	33-30	0:55
Bailey	@SF, 9/18/11	19	27-24	12:10-OT
Bailey	WAS, 9/26/11	40	18-16	1:52
Bailey	@Was, 11/20/11	39	27-24	5:47-OT
Bailey	MIA, 11/24/11	28	20-19	0:00
Bailey	CLE, 11/18/12	38	23-20	6:07-OT
Bailey	@Cin, 12/9/12	40	20-19	0:00
Bailey	PIT, 12/16/12	21	27-24	13:36-OT
Bailey	@NYG, 11/24/13	35	24-21	0:00
Bailey	HOU, 10/5/14	49	20-17	7:45-OT
Bailey	@Was, 12/7/15	54	19-16	0:09
Bailey	@Oak, 12/17/17	19	20-17	1:44

ACCURATE & DEADLY

After connecting on his first field goal at Seattle (10/12/14), Dan Bailey reached 100 career field goals made. His trek to 100 was made during his 54th career game, allowing him to become the third-fastest kicker in NFL history to get to that milestone:

Fastest to 100 Career Field Goals Made - NFL Player Games Justin Tucker 50 Jan Stenerud..... Dan Bailey 54

By reaching 100 career field goals made, Bailey's stats qualified amongst league record books for accuracy. He is now 186-of-210 on field goals for a connection percentage of 88.6 that makes him the second-most accurate kicker in NFL history:

Player	Years	GP	FGM	FGA	PCT
J. Tucker [^] , Bal		95	200	222	90.1
D. Bailey^, Dal	. 2011-17	107	186	210	88.6
S. Gostkowski [^] , NE	2006-17	183	339	387	87.6
S. Hauschka [^] , Buf	. 2008-17	132	217	249	87.1
R. Gould [^] , SF	. 2005-17	191	323	372	86.8

^indicates active player Against the LA Rams (10/1/17), Bailey played in his 100th game and hit a field goal to give him 177 at the centrury mark of games played to tie for the third-most field goals made:

Most Field Goals Made in First 100 Games Played - NFL Player FGM

i idyci	OI1
Jan Stenerud	 180
Mike Vanderjagt	 179
Dan Carpenter	 177
Dan Bailey	 177

THE PUNT-ISHER

Dallas Cowboys punter Chris Jones serves as a weapon in the kicking game, and for his career he boasts a 45.0 gross average and a net average of 40.7, with 143 punts downed inside the 20-yard line - good for fourth all-time in team history.

In 2017 Jones is fifth in the league with 30 punts downed inside the opponent's 20-yard line:

2017 NFL Punting Le	In 20		
Plaver	Punt	TB	In20
Sam Koch, Bal	76	3	37
Kevin Huber, Cin	80	3	32
Lachlan Edwards, NYJ	87	3	31
Bradley Pinion, SF	73	1	31
Chris Iones Dal	58	3	30

Jones is tops all-time amongst NFL punters in percentage of punts downed inside the 20-yard line (min. 100 punts) with a 41.94 mark:

Punts Downed Inside the Opp 20-Yard Line - NFL History					
Player	Years	Punts	In20	In20% [*]	
Chris Jones*, Dal	2011-17	341	143	41.94	
Jordan Berry [^] . Pit	2015-17	187	77	41.18	
Dustin Colquitt', KC	2005-17	1.026	419	40.84	
Matt Bosher [^] , Atl	2011-17	415	164	39.52	
Johnny Hekker [^] , LAR		492	194	39.43	

^ indicates active player % Min. 100 punts

SWITZ BEATZ

Rookie Ryan Switzer was drafted in the fourth round (133rd overall) of the 2017 NFL Draft to help improve Dallas' return game. Entering Week 17, Switzer is second in the NFL with a 25.5 kickoff return average, seventh with 586 kickoff return yards - both tops amongst all rookies - 11th with 244 punt return yards and tied for 13th with an 8.7 punt return average. Overall, his 830 total return yards place him seventh in the league, second amongst rookies:

2017 NFL Kid	ck/Pu	nt Ret	urn l	Lead	ers -	Total '	Yard	ls
Player PR				KR	Yds	Avg	TD	TotYds
Cooper, LAR30	393	13.1	0	34	932	27.4	1	1,325
Roberts, Atl23	183	8.0	0	38	860	22.6	0	1,043
Lockett, Sea32	198	6.2	0	33	793	24.0	0	991
Davis, GB22	243	11.0	0	28	671	24.0	0	914
Erickson, Cin35	253	7.2	0	31	646	20.8	0	899
Jackson, Ten*30		9.0	0	25	578	23.1	0	849
Switzer, Dal*28	244	8.7	1	23	586	25.5	0	830
		*indica	ites r	ookie	è			

PRO BOWL COWBOYS

Four Dallas Cowboys were selected to the 2017 NFL Pro Bowl set to take place on Jan. 28, 2018 at Camping World Stadium in Orlando, Fla. Three of the four players representing Dallas were from the offensive line, with all making return trips to the league's annual all-star game.

Tackle Tyron Smith headlines the group, as the seventh-year pro made his fifth consecutive trip (2013-17). Alongside him were his linemates center Travis Frederick (2014-17) and guard Zack Martin (2014-17), as both made their fourth consecutive trip.

Defensive end DeMarcus Lawrence, who is currently tied for second in the league, second in the NFC, with a career-high 14.5 sacks, will be making his first career appearance.

2017 Dallas Cowboys Pro Bowlers

Player	Selection
Tyron Smith, T	Fifth
Travis Frederick, C	Fourth
Zack Martin, G	Fourth
DeMarcus Lawrence, DE	First

OH CAPTAIN, MY CAPTAIN

As voted on by the team, the following players were named captains for the 2017 season:

2017 Dallas Cowboys Captains


Position
Kicker
Defensive End
Linebacker
Quarterback
Cornerback
Tight End

2017 DRAFT CLASS

The Dallas Cowboys drafted nine players - seven defensive, two offensive - in the 2017 NFL Draft. It was the fourth consecutive season the team leaned more towards defense, as 24 of the last 35 picks by Dallas in the last four drafts (2014-17) have been on that side of the ball. The new class started off with Dallas' first round choice - defensive end Taco Charlton - who was selected with the 28th overall pick out of Michigan.

Of the nine players chosen by Dallas, six made the final roster entering Week One while one (Marquez White) was signed to the club's practice squad and two released (Jordan Carrell, Joey Ivie). Below is a look at each of Dallas' picks in the 2017 Draft:

Round	#	Player	Position	College				
First	28	Taco Charlton	DE	Michigan				
Second	60	Chidobe Awuzie	CB	Colorado				
Third	92	Jourdan Lewis	CB	Michigan				
Fourth	133	Ryan Switzer	WR	North Carolina				
Sixth	191	Xavier Woods	S	Louisiana Tech				
Sixth	216	Marquez White	CB	Florida State				
Seventh	228	Joey Ivie	DT	Florida				
Seventh	239	Noah Brown	WR	Ohio State				
Seventh	246	Jordan Carrell	DT	Colorado				
*Bold indicates made final roster								



2017 UNOFFICIAL DALLAS COWBOYS DEPTH CHART

Dec. 25, 2017

	OFFENSE										
WR LT LG C RG RT	_ _ _ _	88 77 64 72 70 71	Dez Bryant Tyron Smith Jonathan Cooper Travis Frederick Zack Martin La'el Collins	19 79 79 73 73	Brice Butler Chaz Green Chaz Green Joe Looney Joe Looney Byron Bell	75	Byron Bell				
TE WR WR QB	_ _ _ _	82 11 83 4	Jason Witten Cole Beasley Terrance Williams Dak Prescott	75 84 <u>10</u> <u>85</u> 7	James Hanna Ryan Switzer Noah Brown Cooper Rush	87	Geoff Swaim	<u>89</u>	Blake Jarwin		
RB FB	_ _	-	Ezekiel Elliott Keith Smith	46	Alfred Morris	45	Rod Smith				
					DEFENSI	Ξ					
DE	_	90	DeMarcus Lawrence	93	Benson Mayowa	56	Datone Jones				
	_	96	Maliek Collins	66	Lewis Neal		Datoric dories				
DT DT	_	96 95	Maliek Collins David Irving Tyrone Crawford	66 76	Lewis Neal Richard Ash Taco Charlton	<u>68</u>	Daniel Ross				
DT DT DE SLB MLB WLB CB CB	_ _ _		David Irving Tyrone Crawford Damien Wilson Anthony Hitchens Sean Lee Jourdan Lewis		Richard Ash						
DT DE SLB MLB WLB CB CB	- - - - -	95 98 57 59 50 27 33 32	David Irving Tyrone Crawford Damien Wilson Anthony Hitchens Sean Lee Jourdan Lewis Chidobe Awuzie Orlando Scandrick	76 97 51 54 52 23 30	Richard Ash Taco Charlton Kyle Wilber Jaylon Smith Justin Durant Bené Benwikere Anthony Brown	<u>68</u>	Daniel Ross				

6 Chris Jones K 5 Dan Bailey

LS 91 Louis Philippe Ladouceur

6 Chris Jones Н

KOR -10 Ryan Switzer Jourdan Lewis

11 PR 10 Ryan Switzer Cole Beasley 27 Jourdan Lewis

<u>rookies underlined</u> [injured players]

PRONUNCIATION GUIDE

CHIDOBE AWUZIE	CHID-oh-bay ah-WOOZ-yay	DAYTONE Jones	DAY-tone
BENÉ BENWIKERE	buh-NAY ben WICK-er-ee	Louis-Philippe LADOUCEUR.	.LAH-doo-sahr
LA'EL Collins	—.	Benson MAYOWA	
MALIEK Collins		XAVIER Woods	
KAVON Frazier	.KAY-von	70 WILL WOODS	LON Zuy VCC CI

COACHING STAFF

Head Coach: Jason Garrett

Assistants: Joe Baker (secondary), Brett Bech (asst. strength and conditioning), Rich Bisaccia (asst. head coach/special teams coordinator), Ben Bloom (assistant coach/special projects), Gary Brown (running backs), Stephen Brown (offensive assistant), Marc Colombo (asst. offensive line), Derek Dooley (wide receivers), Matt Eberflus (passing game coordinator/linebackers), Greg Jackson (safeties), Leon Lett (defensive tackles), Scott Linehan (offensive coordinator), Steve Loney (tight ends), Rod Marinelli (defensive coordinator/defensive line), Keith O'Quinn (asst. special teams), Frank Pollack (offensive line), Kendall Smith (asst. strength and conditioning), Kyle Valero (asst. wide receivers), Turner West (defensive assistant), Wade Wilson (quarterbacks), Mike Woicik (strength and conditioning coordinator).

DALLAS COWBOYS 2017 ALPHABETICAL ROSTER (Dec. 25, 2017)

	(Dec. 25, 2017)								
NO	NAME	POS	HGT	WGT	BIRTH- DATE	NFL EXP	COLLEGE	HIGH SCHOOL HOMETOWN	
76	Ash, Richard	DT	6-3	320	8/4/92	1	Western Michigan	Pahokee, Fla.	
33	Awuzie, Chidobe	CB	6-0	202	5/24/95	R	Colorado	San Jose, Calif.	
5	Bailey, Dan	K	6-0	195	1/26/88	7	Oklahoma State	Mustang, Okla.	
11 75	Beasley, Cole	WR T	5-8	180	4/26/89	6	Southern Methodist	Little Elm, Texas	
23	Bell, Byron Benwikere, Bené	CB	6-5 6-0	320 195	1/17/89 9/3/91	7 4	New Mexico San Jose State	Greenville, Texas Fontana, Calif.	
30	Brown, Anthony	CB	5-11	196	12/15/93	2	Purdue	Tampa, Fla.	
85	Brown, Noah	WR	6-2	225	1/6/96	Ŕ	Ohio State	Flanders, N.J.	
88	Bryant, Dez	WR	6-2	220	11/4/88	8	Oklahoma State	Lufkin, Texas	
19	Butler, Brice	WR	6-3	220	1/29/90	5	San Diego State	Norcross, Ga.	
97	Charlton, Taco	DΕ	6-6	270	11/7/94	R	Michigan	Pickerington, Ohio	
71 96	Collins, La'el	T DT	6-4 6-2	320 308	7/26/93 4/8/95	3 2	Louisiana State	Baton Rouge, La.	
90 64	Collins, Maliek Cooper, Jonathan	G	6-2	308	1/19/90	5	Nebraska North Carolina	Kansas City, Mo. Wilmington, N.C.	
98	Crawford, Tyrone	ĎL	6-4	290	11/22/89	6	Boise State	Windsor, Ontario	
52	Durant, Justin	LB	6-1	230	9/21/85	11	Hampton	Florence, S.C.	
21	Elliott, Ezekiel	RB	6-0	228	7/22/95	2	Ohio State	St. Louis, Mo.	
35	Frazier, Kavon	S	6-0	220	8/11/94	2	Central Michigan	Grand Rapids, Mich.	
72	Frederick, Travis	С	6-4	320	3/18/91	5	Wisconsin	Sharon, Wis.	
<u>79</u> 84	Green, Chaz Hanna, James	G/T TE	6-5 6-4	318 260	4/8/92 7/14/89	<u>3</u>	Florida Oklahoma	Tampa, Fla. Flower Mound, Texas	
38	Heath, Jeff	S	6-1	212	5/14/91	5	Saginaw Valley State	Lake Orion, Mich.	
59	Hitchens, Anthony	ĽB	6-0	235	6/10/92	4	lowa	Lorain, Ohio	
95	Irving, David	DL	6-7	290	8/18/93	3	Iowa State	San Jacinto, Calif.	
89	Jarwin, Blake	TE	6-5	260	7/16/94	R	Oklahoma State	Tuttle, Okla.	
31	Jones, Byron	S	6-0	205	9/26/92	3	Connecticut	New Britain, Conn.	
6 56	Jones, Chris	P	6-0	205	7/21/89	6	Carson Newman	Rome, Ga.	
56 91	Jones, Datone Ladouceur, Louis-Philippe	DE LS	6-5 6-5	288 256	7/24/90 3/13/81	5 13	UCLA California	Los Angeles, Calif. Pointe-Claire, Quebec	
90	Lawrence, DeMarcus	DE	6-3	265	4/28/92	4	Boise State	Aiken, S.C.	
50	Lee, Sean	LB	6-2	245	7/22/86	8	Penn State	Pittsburgh, Pa.	
27	Lewis, Jourdan	CB	5-10	195	8/31/95	R	Michigan	Detroit, Mich.	
73	Looney, Joe	C	6-3	315	8/31/90	5	Wake Forest	Lake Worth, Fla.	
53	March-Lillard, Justin	LB	6-0	222	7/5/93	3	Akron	Danville, III.	
<u>70</u> 93	Martin, Zack Mayowa, Benson	G DE	6-4 6-3	315 265	11/20/90 8/3/91	<u>4</u> 5	Notre Dame Idaho	Indianapolis, Ind. Inglewood, Calif.	
46	Morris, Alfred	RB	5-10	222	12/12/88	6	Florida Atlantic	Pensacola, Fla.	
66	Neal, Lewis	DT	6-0	280	5/17/95	Ř	Louisiana State	Wilson, N.C.	
4	Prescott, Dak	QB	6-2	238	7/29/93	2	Mississippi State	Haughton, La.	
68	Ross, Daniel	DT	6-3	305	3/5/93	<u>R</u>	N.E. Mississippi C.C.	Louisville, Ky.	
7	Rush, Cooper	QB	6-3	225	11/21/93	R	Central Michigan	Charlotte, Mich.	
32 54	Scandrick, Orlando Smith, Jaylon	CB LB	5-10 6-2	196 245	2/10/87 6/14/95	10 1	Boise State Notre Dame	Los Alamitos, Calif. Fort Wayne, Ind.	
41	Smith, Keith	FB	6-0	240	4/8/92	4	San Jose State	Covina, Calif.	
45	Smith, Rod	RB	6-3	235	1/10/92	3	Ohio State	Joplin, Mo.	
77	Smith, Tyron	T	6-5	320	12/12/90	7	Southern California	Moreno Valley, Calif.	
87	Swaim, Geoff	TE	6-4	260	9/16/93	3	Texas	Chico, Calif.	
10	Switzer, Ryan	WR	5-8	185	11/4/94	R	North Carolina	Charleston, W.Va.	
51 _83	Wilber, Kyle	LB WR	6-4 6-2	245 210	4/26/89 9/8/89	6 5	Wake Forest	Apopka, Fla. Dallas. Texas	
57	Williams, Terrance Wilson, Damien	LB	6-1	245	5/28/93	3	Baylor Minnesota	Gloster, Miss.	
82	Witten, Jason	TE	6-6	263	5/6/82	15	Tennessee	Elizabethton, Tenn.	
25	Woods, Xavier	S	5-11	202	7/26/95	Ř	Louisiana Tech	Monroe, La.	
	TICE SQUAD	WD	0.0	004	40/00/04	_	Dishasand	Dialogo and Ma	
18 78	Brown, Brian Edwards, Kadeem	WR G	6-0 6-4	204 315	10/22/94 1/24/91	R 1	Richmond Tennessee State	Richmond Va. Sanford, Fla.	
58	Johnson, Tre'von	LB	6-1	235	2/10/95	Ŕ	Weber State	St. Louis, MO	
62	Jones, Jarron	T	6-6	320	3/11/94	Ŕ	Notre Dame	Rochester, N.Y.	
14	Lenoir, Lance	WR	6-0	210	2/9/95	R	Western Illinois	Chicago, III.	
17	Moore, Kellen	QB	6-0	200	7/12/89	6	Boise State	Prosser, Wash.	
28	Showers, Jameill	S	6-2	222	9/6/91	1	Texas-El Paso	Killeen, Texas	
67 39	Vellano, Joe White, Marquez	DT CB	6-2 6-0	300 190	10/30/88 10/29/94	3 R	Maryland Flordia State	Rexford, N.Y. Dothan, Ala.	
34	Williams, Trey	RB	5-7	200	12/11/92	1	Texas A&M	Spring, Texas	
U -1	villariis, ricy	טיו	5 1	200	12/11/02	'	IOAGO / IGIVI	Opining, Toxado	
	RVE/INJURED								
80	Gathers, Rico	TE	6-6	285	1/7/94	1	Baylor	Reserve, La.	
26 55	Thomas, Duke	CB	5-10	192	5/21/94	1	Texas	Middletown, Conn.	
55 92	Paea, Stephen Price, Brian	DT DT	6-1 6-3	295 318	5/11/88 6/24/94	7 1	Oregon State Texas-San Antonio	Auckland, New Zealand Lafayette, Ind.	
92 99	Tapper, Charles	DE	6-3 6-2	270	5/7/93	2	Oklahoma	Baltimore, Md.	
50		-	٠ <u>-</u>	0	330	-	a		

DALLAS COWBOYS 2017 NUMERICAL ROSTER (Dec. 25, 2017)

NO		POS	HGT	WGT	AGE	NFL EXP	COLLEGE	HOW ACQ	2017 GP-GS-DNP-IA
4 5	Dak Prescott Dan Bailey	QB K	6-2 6-0	238 195	24 29	2 7	Mississippi State Oklahoma State	D4b-'16 FA-'11	15 -15 - 0 - 0 11 - 0 - 0 - 4
6	Chris Jones	r P	6-0	205	29 28	6	Carson Newman	FA-'11	15 - 0 - 0 - 4
7	Cooper Rush	QB	6-3	225	24	Ř	Central Michigan	FA-'17	2 - 0 - 8 - 5
10	Ryan Switzer	WR	5-8	185	23	R	North Carolina	D4-'17	15 - 0 - 0 - 0
11	Cole Beasley	WR	5-8	180	28	6	Southern Methodist	FA-'12	15 - 4 - 0 - 0
19 21	Brice Butler Ezekiel Elliott	WR RB	6-3 6-0	220 228	27 22	5 2	San Diego State Ohio State	T(Oak)-'15 D1-'16	12 - 0 - 0 - 3 9 - 9 - 0 - 0
23	Bené Benwikere	CB	6-0	195	26	4	San Jose State	T(Cin)-'17	11 - 0 - 0 - 3
25	Xavier Woods	S	5-11	202	22	Ŕ	Louisiana Tech	D6a-'17	15 - 4 - 0 - 0
27	Jourdan Lewis	СВ	5-10	195	22	R	Michigan	D3-'17	14 - 6 - 0 - 1
30	Anthony Brown	СВ	5-11	196	24	2	Purdue	D6a-'16	15 -10 - 0 - 0
31 32	Byron Jones Orlando Scandrick	S CB	6-0 5-10	205 196	25 30	3 10	Connecticut Boise State	D1-'15 D5-'08	15 -15 - 0 - 0 11 -11 - 0 - 4
33	Chidobe Awuzie	CB	6-0	202	22	Ř	Colorado	D2-'17	9 - 5 - 0 - 6
35	Kavon Frazier	S	6-0	220	23	2	Central Michigan	D6b-'16	14 - 0 - 0 - 1
38	Jeff Heath	S	6-1	212	26	5	Saginaw Valley State	FA-'13	14 -14 - 0 - 1
41	Keith Smith	FB	6-0	240	25	4	San Jose State	FA-'15	15 - 3 - 0 - 0
45 46	Rod Smith Alfred Morris	RB RB	6-3 5-10	235 222	25 29	2 6	Ohio State Florida Atlantic	FA-'15 UFA(Was)-'16	15 - 1 - 0 - 0 13 - 5 - 2 - 0
50	Sean Lee	LB	6-2	245	31	8	Penn State	D2-'10	10 -10 - 0 - 5
51	Kyle Wilber	ĹB	6- 4	245	28	6	Wake Forest	D4a-'12	15 - 0 - 0 - 0
52	Jústin Durant	LB	6-1	230	32	11	Hampton	FA-'16	7 - 3 - 0 - 8
53	Justin March-Lillard	LB	6-0	222	24	3	Akron	FA-'17	9 - 0 - 0 - 3
<u>54</u>	Jaylon Smith	<u>LB</u> DE	6-2 6-5	245 288	22 27	<u>1</u> 5	Notre Dame UCLA	D2-'16 FA-'17	<u>15 - 6 - 0 - 0</u> 6 - 1 - 0 - 1
56 57	Datone Jones Damien Wilson	LB	6-1	245	21 24	3	Minnesota	D4-'15	15 - 8 - 0 - 0
59	Anthony Hitchens	LB	6-0	235	25	4	lowa	D4-'14	11 -11 - 0 - 4
64	Jonathan Cooper	G	6-2	308	27	5	North Carolina	FA-'16	12 -12 - 0 - 3
66	Lewis Neal	DT	6-0	280	22	R	Louisiana State	FA-'17	6 - 0 - 0 - 1
68 70	Daniel Ross	DT G	6-3 6-4	305 315	24 27	R	N.E. Mississippi C.C.	PS(KC)-'17 D1-'14	2 - 0 - 0 - 4 15 -15 - 0 - 0
70 71	Zack Martin La'el Collins	T	6- 4 6-4	320	24	4 3	Notre Dame Louisiana State	FA-'15	15 -15 - 0 - 0
72	Travis Frederick	Ċ	6-4	320	26	5	Wisconsin	D1-'13	15 -15 - 0 - 0
_73	Joe Looney	С	6-3	315	27	5	Wake Forest	UFA(Ten)-'16	15 - 0 - 0 - 0
75	Byron Bell	T	6-5	320	28	7	New Mexico	UFA(Ten)-'17	11 - 1 - 0 - 3
76 77	Richard Ash Tyron Smith	DT T	6-3 6-5	320 320	25 27	1 7	Western Michigan Southern California	FA-'16 D1-'11	9 - 2 - 0 - 1 13 -13 - 0 - 2
79	Chaz Green	Ġ/T	6-5	318	25	3	Florida	D3-'15	13 - 4 - 2 - 0
82	Jason Witten	TÉ.	6-6	263	35	15	Tennessee	D3-'03	15 -15 - 0 - 0
83	Terrance Williams	WR	6-2	210	28	5	Baylor	D3a-'13	15 -14 - 0 - 0
84	James Hanna	TE	6-4	260	28	6	Oklahoma	D6-'12	15 - 7 - 0 - 0
85 87	Noah Brown Geoff Swaim	WR TE	6-2 6-4	225 260	21 24	R 3	Ohio State Texas	D7b-'17 D7c-'15	12 - 1 - 0 - 3 14 - 1 - 0 - 1
88	Dez Bryant	WR	6-2	220	29	8	Oklahoma State	D1-'10	15 -15 - 0 - 0
89	Blake Jarwin	TE	6-5	260	23	Ř	Oklahoma State	FA-'17	1 - 0 - 0 - 7
90	DeMarcus Lawrence	DE	6-3	265	25	4	Boise State	D2-'14	15 -15 - 0 - 0
91	Louis-Philippe Ladouceu	rLS	6-5	256	36	13 5	California	FA-'05	15 - 0 - 0 - 0
93 <u>95</u>	Benson Mayowa David Irving	DE DL	6-3 6-7	265 290	26 24	3 3	Idaho Iowa State	RFA(Oak)-'16 PS(KC)-'15	14 - 2 - 0 - 1 8 - 8 - 0 - 3
96	Maliek Collins	DT	6-2	308	22	2	Nebraska	D3-'16	15 -15 - 0 - 0
97	Taco Charlton	DE	6-6	270	23	R	Michigan	D1-'17	15 - 0 - 0 - 0
98	Tyrone Crawford	DL	6-4	290	28	6	Boise State	D3-'12	15 -13 - 0 - 0
DDAC	TICE SQUAD								
14	Lance Lenoir	WR	6-0	210	22	R	Western Illinois	FA-'17	
17	Kellen Moore	QB	6-0	200	28	6	Boise State	FA-'15	0 - 0 - 5 - 1
18	Brian Brown	WR	6-0	204	23	Ŗ	Richmond	FA-'17	
28	Jameill Showers	S	6-2	222	26	1	Texas-El Paso	FA-'15	
34 39	Trey Williams Marquez White	RB CB	5-7 6-0	200 190	24 23	1 R	Texas A&M Florida State	FA-'17 D6b-'17	
58	Tre'von Johnson	LB	6-1	235	22	R	Weber State	FA-'17	
62	Jarron Jones	T	6-6	320	23	Ŕ	Notre Dame	FA-'17	
67	Joe Vellano	DΤ	6-2	300	29	3	Maryland	FA-'17	
78	Kadeem Edwards	G	6-4	315	26	1	Tennessee State	FA-'16	
RESE	RVE/INJURED								
26	Duke Thomas	СВ	5-10	192	23	1	Texas	FA-'17	
55	Stephen Paea	DT	6-1	295	29	7	Oregon State	UFA(Cle)-'17	4 - 4 - 0 - 1
80	Rico Gathers	TE	6-6	285	23	1	Baylor	D6d-'16	0 0 0 0
92 99	Brian Price Charles Tapper	DT DE	6-3 6-2	318 270	23 24	1 2	Texas-San Antonio Oklahoma	W(GB)-'17 D4a-'16	8 - 0 - 0 - 0
99	опапоз таррет	DL	0-2	210	47	_	Chlanoma	D 1 a- 10	

DALLAS COWBOYS 2017 POSITIONAL ROSTER (Dec. 25, 2017)

NO NAME	POS	HGT	WGT	AGE	NFL EXP	COLLEGE	HOW ACQ
Quarterback (2) 4 Dak Prescott 7 Cooper Rush	QB QB	6-2 6-3	238 225	24 24	2 R	Mississippi State Central Michigan	D4b-'16 FA-'17
Running Back (4) 21 Ezekiel Elliott 41 Keith Smith 45 Rod Smith 46 Alfred Morris	RB FB RB RB	6-0 6-0 6-3 5-10	228 240 235 222	22 25 25 29	2 4 2 6	Ohio State San Jose State Ohio State Florida Atlantic	D1-'16 FA-'15 FA-'15 UFA(Was)-'16
Wide Receiver (6) 10 Ryan Switzer 11 Cole Beasley 19 Brice Butler 83 Terrance Williams 85 Noah Brown 88 Dez Bryant	WR WR WR WR WR	5-8 5-8 6-3 6-2 6-2 6-2	185 180 220 210 225 220	23 28 27 28 21 29	R 6 5 5 R 8	North Carolina Southern Methodist San Diego State Baylor Ohio State Oklahoma State	D4-'17 FA-'12 T(Oak)-'15 D3a-'13 D7b-'17 D1-'10
Tight End (4) 82 Jason Witten 84 James Hanna 87 Geoff Swaim 89 Blake Jarwin	TE TE TE TE	6-6 6-4 6-4 6-5	263 260 260 260	35 28 24 23	15 6 3 R	Tennessee Oklahoma Texas Oklahoma State	D3-'03 D6-'12 D7c-'15 FA-'17
Offensive Line (8) 64 Jonathan Cooper 70 Zack Martin 71 La'el Collins 72 Travis Frederick 73 Joe Looney 75 Byron Bell 77 Tyron Smith 79 Chaz Green	G G T C C T T G/T	6-2 6-4 6-4 6-3 6-5 6-5	308 315 320 320 315 320 320 318	27 27 24 26 27 28 27 25	5 4 3 5 7 7 3	North Carolina Notre Dame Louisiana State Wisconsin Wake Forest New Mexico Southern California Florida	FA-'16 D1-'14 FA-'15 D1-'13 UFA(Ten)-'16 UFA(Ten)17 D1-'11 D3-'15
Defensive Line (10) 56 Datone Jones 66 Lewis Neal 76 Richard Ash 90 DeMarcus Lawrence 93 Benson Mayowa 95 David Irving 96 Maliek Collins 97 Taco Charlton 98 Tyrone Crawford 68 Daniel Ross	DE DT DE DE DL DT DE DL DT DE DL	6-5 6-0 6-3 6-3 6-3 6-7 6-2 6-6 6-4 6-3	288 280 320 265 265 290 308 270 290 305	27 22 25 25 26 24 22 23 28 24	5 R 1 4 5 3 2 R 6 R	UCLA Louisiana State Western Michigan Boise State Idaho Iowa State Nebraska Michigan Boise State N.E. Mississippi C.C.	FA-'17 FA-'16 D2-'14 RFA(Oak)-'16 PS(KC)-'15 D3-'16 D1-'17 D3-'12 PS(KC)-'17
Linebackers (7) 50 Sean Lee 51 Kyle Wilber 52 Justin Durant 53 Justin March-Lillard 54 Jaylon Smith 57 Damien Wilson 59 Anthony Hitchens	LB LB LB LB LB LB	6-2 6-4 6-1 6-0 6-2 6-1 6-0	245 245 230 222 245 245 235	31 28 32 24 22 23 25	8 6 11 3 1 3 4	Penn State Wake Forest Hampton Akron Notre Dame Minnesota Iowa	D2-'10 D4a-'12 FA-'16 FA-'17 D2-'16 D4-'15
Defensive Backs (9) 23 Bené Benwikere 25 Xavier Woods 27 Jourdan Lewis 30 Anthony Brown 31 Byron Jones 32 Orlando Scandrick 33 Chidobe Awuzie 35 Kavon Frazier 38 Jeff Heath	CB S CB CB S CB CB S	6-0 5-11 5-10 5-11 6-0 5-10 6-0 6-0 6-1	195 202 195 196 205 196 202 220 212	25 22 22 24 25 30 22 23 26	4 R R 2 3 10 R 2 5	San Jose State Louisiana Tech Michigan Purdue Connecticut Boise State Colorado Central Michigan Saginaw Valley State	T(Cin)-'17 D6a-'17 D3-'17 D6a-'16 D1-'15 D5-'08 D2-'17 D6b-16 FA-'13
Specialists (3) 5 Dan Bailey 6 Chris Jones 91 Louis-Philippe Ladouceur	K P LS	6-0 6-0 6-5	195 205 256	29 28 36	7 6 13	Oklahoma State Carson Newman California	FA-'11 FA-'11 FA-'05

HOW THE COWBOYS WERE BUILT

FROM THE DRAFT (31):

2003 - Jason Witten (3rd, Tennessee)

2008 - Orlando Scandrick (5th, Boise State)

2010 - Dez Bryant (1st, Oklahoma State) Sean Lee (2nd, Penn State)

2011 - Tyron Smith (1st, Southern California)

2012 - Tyrone Crawford (3rd, Boise State) Kyle Wilber (4th, Wake Forest) James Hanna (6th, Oklahoma)

2013 - Travis Frederick (1st, Wisconsin) Terrance Williams (3rd, Baylor)

2014 - Zack Martin (1st, Notre Dame) DeMarcus Lawrence (2nd, Boise State) Anthony Hitchens (4th, Iowa)

2015 - Byron Jones (1st, Connecticut) Chaz Green (3rd, Florida) Damien Wilson (4th, Minnesota) Geoff Swaim (7th, Texas)

2016 - Ezekiel Elliott (1st, Ohio State)
Jaylon Smith (2nd, Notre Dame)
Maliek Collins (3rd, Nebraska)
Charles Tapper (4th, Oklahoma)^
Dak Prescott (4th, Mississippi State)
Anthony Brown (6th, Purdue)
Kavon Frazier (6th, Central Michigan)
Rico Gathers (6th, Baylor)^

2017 - Taco Charlton (1st, Michigan)
 Chidobe Awuzie (2nd, Colorado)
 Jourdan Lewis (3rd, Michigan)
 Ryan Switzer (4th, North Carolina)
 Xavier Woods (6th, Louisiana Tech)
 Noah Brown (7th, Ohio State)

SIGNED AS FREE AGENTS (18):

2005 - Louis-Philippe Ladouceur (California)

2011 - *Dan Bailey (Oklahoma State) *Chris Jones (Carson Newman)

2012 - *Cole Beasley (Southern Methodist)

2013 - *Jeff Heath (Saginaw Valley State)

2015 - Kellen Moore (Boise State) *La'el Collins (Louisiana State)

2016 - Justin Durant (Hampton) #Joe Looney (Tennessee, Wake Forest) #Alfred Morris (Washington, Florida Atlantic) %Benson Mayowa (Oakland, Idaho)

2017 - #Byron Bell (Tennessee, New Mexico)
Justin March-Lillard (Akron)
Datone Jones (UCLA)
#Stephen Paea (Cleveland, Oregon State)^
Duke Thomas (Texas)^
*Blake Jarwin (Oklahoma State)
*Cooper Rush (Central Michigan)

IN TRADES (2):

2015 - Brice Butler (San Diego State from Oakland)

2017 - Bene' Benwikere (San Jose State from Cincinnati)

WAIVERS (1):

2015 - Brian Price (Texas-San Antonio from Green Bay)^

PRACTICE SQUAD (2):

2015 - David Irving (Iowa State from Kansas City)

2017 - Daniel Ross (N.E. Mississippi C.C. from Kansas City)

- Unrestricted Free Agent

% - Restricted Free Agent

* - Undrafted Free Agent

^ - Reserve/Injured

& - Reserve/PUP or Reserve/NFI


@ - Reserve/Suspended

CONTRACT STATUS Signed Signed Signed **Plaver** Thru **Plaver Plaver** Awuzie, Chidobe...... 2020 Hanna, James 2018 Prescott, Dak......2019 Price, Brian 2017 Bailey, Dan 2020 Heath, Jeff 2019 Hitchens, Anthony......2017 Ross, Daniel 2018 Irving, David......2017 Rush, Cooper 2019 Jones, Chris......2021 Smith, Keith 2017 Jones, Datone2018 Bryant, Dez......2019 Smith, Rod.......2018 Smith, Tyron 2023 Swaim, Geoff 2018 Switzer, Ryan 2020 Butler, Brice 2017 Ladouceur, L.P......2017 Charlton, Taco 2020 Lawrence, DeMarcus......2017 Collins, La'el2020 Lee, Sean 2019 Tapper, Charles2019 Collins, Maliek 2019 Lewis, Jourdan 2020 Cooper, Jonathan 2017 Thomas, Duke 2018 Looney, Joe 2017 Crawford, Tyrone 2020 March-Lillard, Justin 2018 Wilber, Kyle......2017 Martin, Zack......2018 Mayowa, Benson......2018 Fraziér, Kavon 2019 Moore, Kellen 2017 Witten, Jason...... 2020 Frederick, Travis......2023 Morris, Alfred 2017 Woods, Xavier 2020 Gathers, Rico......2019 Neal, Lewis 2018 Green, Chaz 2018 Paea, Stephen......2017

Dallas Cowboys 2017 Season Contracts

	OFFENSE	2017	2018	2019	2020	2021	2022	2023	2024	CONTRACT DETAILS
	Prescott, Dak				UFA					Signed four-year rookie contract in 2016
QB	Moore, Kellen		UFA							Signed one-year contract in 2017
١	Rush, Cooper				RFA	UFA				Signed three-year rookie contract in 2017
	Elliott, Ezekiel*				5th YR OPT	UFA				Signed four-year rookie contract in 2016
m	Morris, Alfred		UFA							Signed two-year contract in 2016
2	Smith, Keith		RFA	UFA						Signed two-year contract in 2016
	Smith, Rod			UFA						Signed two-year contract in 2017
	Beasley, Cole			UFA						Signed four-year contract in 2015
	Bryant, Dez				UFA					Signed five-year contract in 2015
N N	Butler, Brice		UFA							Signed one-year contract in 2017
	Brown, Noah					UFA				Signed four-year rookie contract in 2017
	Switzer, Ryan					UFA				Signed four-year rookie contract in 2017
	Williams, Terrance					UFA				Signed four-year contract in 2017
	Hanna, James			UFA						Signed a three-year contract in 2016
l	Jarwin, Blake				RFA	UFA				Signed a three-year contract in 2017
l#	Gathers, Rico*				RFA	UFA				Signed a three-year contract in 2017
Ι'	Swaim, Geoff			UFA						Signed four-year rookie contract in 2015
	Witten, Jason						UFA			Signed four-year contract extension in 2017
	Bell, Byron		UFA							Signed one-year contract in 2017
	Collins, La'el				UFA					Signed two-year contract extension in 2017
	Cooper, Jonathan		UFA							Signed one-year contract in 2017
با	Frederick, Travis								UFA	Signed six-year contract extension in 2016
0	Green, Chaz			UFA						Signed four-year rookie contract in 2015
	Looney, Joe		UFA							Signed two-year contract in 2016
	Martin, Zack		5th YR OPT	UFA						Signed four-year rookie contract in 2014
	Smith, Tyron								UFA	Signed eight-year contract extension in 2014

	DEFENSE	2017	2018	2019	2020	2021	2022	2023	2024	CONTRACT DETAILS
		2017	2010	2019	2020			2023	2024	
	Charlton, Taco					5th YR OPT	UFA			Signed four-year rookie contract in 2017
	Collins, Maliek				UFA					Signed four-year rookie contract in 2016
	Crawford, Tyrone					UFA				Signed five-year contract extension in 2015
	Irving, David		RFA	UFA						Signed one-year contract in 2017
	Jones, Datone			UFA						Signed a two-year contract in 2017
Ä	Lawrence, DeMarcus		UFA							Signed four-year rookie contract in 2014
	Mayowa, Benson			UFA						Signed three-year contract in 2016
	Neal, Lewis			ERFA	RFA	UFA				Signed a two-year contract in 2017
	Paea, Stephen*		UFA							Signed one-year contract in 2017
	Price, Brian		ERFA	ERFA	RFA	UFA				Signed one-year contract in 2017
	Ross, Daniel			ERFA	RFA	UFA				Signed a two-year contract in 2017
	Tapper, Charles*				UFA					Signed four-year rookie contract in 2016
	Durant, Justin		UFA							Signed one-year contract in 2017
	Hitchens, Anthony		UFA							Signed four-year rookie contract in 2014
	Lee, Sean				UFA					Signed six-year contract extension in 2013
۱щ	March-Lillard, Justin			UFA						Signed a two-year contract in 2017
-	Smith, Jaylon				RFA	UFA				Signed four-year rookie contract in 2016
	Wilber, Kyle		UFA							Re-signed two-year contract in 2016
	Wilson, Damien			UFA						Signed four-year rookie contract in 2015
	Awuzie, Chidobe					UFA				Signed four-year rookie contract in 2017
	Benwikere, Bené		UFA							Signed one-year contract in 2017
	Brown, Anthony				UFA					Signed four-year rookie contract in 2016
	Frazier, Kavon				UFA					Signed four-year rookie contract in 2016
OB	Heath, Jeff				UFA					Signed four-year contract in 2016
-	Jones, Byron			5th YR OPT	UFA					Signed four-year rookie contract in 2015
	Lewis, Jourdan					UFA				Signed four-year rookie contract in 2017
	Scandrick, Orlando				UFA					Signed one-year extension following five-year contract signed in 2013
	Thomas, Duke*			ERFA	RFA	UFA				Signed two-year contract in 2017



Player is under contract for season
Player will be an un-restricted free agent
Player will be a restricted free agent
Player has a fifth-year option available on their rookie contract
Player will be an exclusive rights free agent
* Player is currently on a reserve list

WHEN THE COWBOYS WERE BUILT

Here's a look at when they came to the NFL and the Cowboys

1st Round (9)

[24] Dez Bryant (2010)

[9] Tyron Smith (2011)

[7] Jonathan Cooper (2013-Ari)

[26] Datone Jones (2013-GB)

[31] Travis Frederick (2013)

[16] Zack Martin (2014)

[27] Byron Jones (2015)

[4] Ezekiel Elliott (2016)

[28] Taco Charlton (2017)

2nd Round (6)

[48] Justin Durant (2007-Jac)

[55] Sean Lee (2010)

[53] Stephen Paea (2011-Chi)

[34] DeMarcus Lawrence (2014)

[34] Jaylon Smith (2016)

[60] Chidobe Awuzie (2017)

3rd Round (6)

[69] Jason Witten (2003)

[81] Tyrone Crawford (2012)

[74] Terrance Williams (2013)

[91] Chaz Green (2015)

[67] Maliek Collins (2016)

[92] Jourdan Lewis (2017)

4th Round (7)

[113] Kyle Wilber (2012)

[117] Joe Looney (2012-SF)

[119] Anthony Hitchens (2014)

[127] Damien Wilson (2015)

[101] Charles Tapper (2016) [135] Dak Prescott (2016)

[133] Ryan Switzer (2017)

5th Round (3)

[143] Orlando Scandrick (2008)

[148] Bene' Benwikere (2014-Car)

[191] Xavier Woods (2017)

6th Round (4)

[173] Alfred Morris (2012-Was)

[186] James Hanna (2012)

[189] Anthony Brown (2016)

[212] Kavon Frazier (2016)

7th Round (3)

[209] Brice Butler (2013-Oak)

[246] Geoff Swaim (2015)

[239] Noah Brown (2017)

Undrafted (17)

L.P. Ladouceur (2005-NO)

Dan Bailey (2011)

Byron Bell (2011-Car)

Chris Jones (2011) Cole Beasley (2012)

Kellen Moore (2012-Det)

Loff Hooth (2012)

Jeff Heath (2013)

Benson Mayowa (2013-Sea)

Keith Smith (2014) La'el Collins (2015)

David Irving (2015-KC)

Justin March-Lillard (2015-KC)

Brian Price (2016-GB)

Blake Jarwin (2017) Lewis Neal (2017)

Daniel Ross (2017-Hou)

Cooper Rush (2017)

WHEN THEY GOT TO THE COWBOYS

2003 (1)

Jason Witten, Round 3

2005 (1)

Louis-Philippe Ladouceur, free agent

2008 (1)

Orlando Scandrick, Round 5

2010 (2)

Dez Bryant, Round 1 Sean Lee, Round 2

2011 (3)

Tyron Smith, Round 1
Dan Bailey, undrafted free agent
Chris Jones, undrafted free agent

2012 (4)

Tyrone Crawford, Round 3
Kyle Wilber, Round 4
James Hanna, Round 6
Cole Beasley, undrafted free agent

2013 (3)

Travis Frederick, Round 1 Terrance Williams, Round 3 Jeff Heath, undrafted free agent

2014 (4)

Zack Martin, Round 1

DeMarcus Lawrence, Round 2

Anthony Hitchens, Round 4

Keith Smith, undrafted free agent

2015 (8)

Byron Jones, Round 1
Chaz Green, Round 3
Damien Wilson, Round 4
Geoff Swaim, Round 7
Kellen Moore, free agent
Brice Butler, trade (Oak)
La'el Collins, undrafted free agent
David Irving, practice squad (KC)

2016 (13)

Ezekiel Elliott, Round 1
Jaylon Smith, Round 2
Maliek Collins, Round 3
Charles Tapper, Round 4
Dak Prescott, Round 4
Anthony Brown, Round 6
Kavon Frazier, Round 6
Rico Gathers, Round 6
Jonathan Cooper, free agent
Justin Durant, free agent
Joe Looney, UFA (Ten)
Alfred Morris, UFA (Was)
Benson Mayowa, RFA (Oak)

2017 (17)

Taco Charlton, Round 1 Chidobe Awuzie, Round 2 Jourdan Lewis, Round 3 Ryan Switzer, Round 4 Xavier Woods, Round 6 Noah Brown, Round 7 Byron Bell, UFA (Ten) Datone Jones, FA Justin March-Lillard, FA Stephen Paea, UFA (Cle) Bene' Benwikere, trade (Cin) Brian Price, waivers (GB) Duke Thomas, free agent Blake Jarwin, undrafted free agent Lewis Neal, undrafted free agent Cooper Rush, undrafted free agent Daniel Ross, practice squad (KC)

- 2017 TRANSACTIONS BY DATE Jan. 3 .Signed John Lotulelei as a future. Signed Clay DeBord, Kadeem Edwards, Shaquelle Evans, Jeremiah George, Connor Hamlett, Lenny Jones, Jeremiah McKinnon, Sammy Seamster, Jameill Showers, Rod Smith, Duke Thomas and Zach Wood as futures. Jan. 16 Signed Rico Gathers and Andy Jones as futures.

 Signed Quincy McDuffie and Uzoma Nwachukwu as futures.

 Signed Ryan Seymour.

 Renegotiated Brice Butler.

 Re-signed Terrance Williams.

 Signed Nolan Carroll, Damontre Moore, and Stephen Paea. Jan. 17 Jan. 31. Feb. 15. March 8 March 11 March 13 .Re-signed **Jonathan Cooper** and **Darren McFadden** .Re-signed **Kellen Moore** .Signed **Byron Bell**. March 16 March 20 March 24 March 28 Signed Jason Witten to a contract extension through 2021. Release Tony Romo. Signed David Irving. April 4.. April 12 Placed Ryan Seymour on Reserve/Retired. Signed Robert Blanton.
 Placed Doug Free on Reserve/Retired.
 Signed Sam Irwin-Hill. April 17. April 25 April 26 April 27 May 12 .Waived Shaquelle Evans Signed draft picks Chidobe Awuzie, Noah Brown, Jordan Carrell, Taco Charlton, Joey Ivie, Ryan Switzer, Marquez White and Xavier Woods. Signed Austin Appleby, Woody Baron, Michael Coe, Kennan Gilchrist, Blake Jarwin, Joseph Jones, Levon Myers, Lewis Neal, Cooper Rush, Nate Theaker, Jahad Thomas and Lucas Wacha. . Waived Michael Coe, Jeremiah George and Levon Myers (Injured). Signed Darnell Leslie and M.J. McFarland. May 16 Signed Ruben Carter May 17 May 24 . Waived Quincy McDuffie. Signed Ross Burbank.
 . Waived Austin Appleby and claimed Zac Dysert off waivers from Arizona.
 . Waived M.J. McFarland and signed Lance Lenoir. June 2 June 5 June 13 Signed draft pick Jourdan Lewis. June 29 July 20. July 22. July 24. July 25. July 27. .Waived Jeremiah McKinnon. Signed Justin Durant. .Placed Richard Ash on Active/PUP and Justin Durant on Active/NFI. Waived Lucky Whitehead.
 Signed La'el Collins to a two-year extension.
 Waive/Injured Jahad Thomas and signed Ronnie Hillman. July 29. .Waived/Injured Zac Dysert and signed Javontee Herndon and Luke McCown. Signed Chris Jones to a four-year contract extension.

 Waived/Injured Connor Hamlett and waived Javontee Herndon. Signed M.J. McFarland and Corey Washington. Aug. 9.... Aug. 15.. Aug. 16.. .Waived Ruben Carter and Lucas Wacha. Signed Dejaun Butler and John Green.
 .Waived/Injured John Lotulelei and Corey Washington. Signed Karel Hamilton and Lamar Louis.
 .Placed Leon McFadden on Reserve/Injured. Aug. 25... Aug. 29... Aug. 30... Signed Brandon Brown-Dukes Released Robert Blanton, Emmett Cleary, Ronnie Hillman, Kellen Moore and Luke McCown. Waived Richard Ash, Woody Baron, Brandon Brown-Dukes, Brian Brown, Ross Burbank, Dejaun Butler, Jordan Carrell, Kadeem Edwards, Kennan Gilchrist, John Green, Karel Hamilton, Sam Irwin-Hill, Joey Ivie, Blake Jarwin, Andy Jones, Joseph Jones, Lenny Jones, Lance Lenoir, Darnell Leslie, Lamar Louis, M.J. McFarland, Lewis Neal, Uzoma Nwachukwu, Sammy Seamster, Jameill Showers, Dan Skipper, Nate Theaker, Marquez White and Zach Wood. Injury Settled Clay DeBord. Placed Duke Thomas on Reserve/Injured. Placed David Irving and Damontre' Moore on Reserve/Suspended. Aquired Bene' Benwickere in a trade with Cincinnati. Released Cedric Thronton and waived Mark Nzeocha. Claimed Brian Price off waivers from Green Bay and acquired Jayrone Elliott in a trade with Green Bay. Signed Richard Ash, Brian Brown, Kadeem Edwards, Blake Jarwin, Lance Lenoir, Lewis Neal, Jameill Showers, Dan Skipper, Nate Theaker and Marquez White to the practice squad. Sept. 3.... Signed **Kellen Moore**. Released **Brian Brown** from the practice squad and signed **Mark Nzeocha** to the practice squad. Released **Jameill Showers** from the practice squad and signed **Brian Brown** to the practice squad. Waived **Jayrone Elliott**, released **Nate Theaker** from the practice squad and signed **Jameill Showers** to the practice squad. Sept. 5.... Sept. 12.. Sept. 19.. Sept. 20. Sept. 26. Sept. 27. Activated **Damontre' Moore** from Reserve/Suspended, released **Dan Skipper** from the practice squad and signed **Jarron Jones** to the practice squad. **Mark Nzeocha** signed to San Francisco. Signed **Tre'von Johnson** to the practice squad. Oct. 5 Oct. 7 Placed Charles Tapper on Reserve/Injured with a foot injury. Activated David Irving from Reserve/Suspended. Released Nolan Carroll and signed Justin March-Lillard.
 Placed Stephen Paea on Reserve/Injured with a knee injury.
 Signed Richard Ash to the active roster from the practice squad. Oct. 11. Oct. 13 Oct. 21 Oct. 24 Released Damontre' Moore and signed Mike Nugent. Oct. 25 Oct. 26 Oct. 27 Signed **Stansly Maponga** to the practice squad.

 Released **Kellen Moore** and signed **Blake Jarwin** to the active roster from the practice squad. Signed Kellen Moore to the practice squad. Oct. 31 Nov. 2. Placed **Ezekiel Elliott** on Reserve/Suspended.
 Released **Stansly Maponga** from the practice squad and signed **Trey Williams** to the practice squad.
 Placed **Brian Price** on Reserve/Injured. Signed **Lewis Neal** from the practice squad and signed **Joe Vellano** to the practice squad. Nov. 8 .Signed **Daniel Ross** off Kansas City's practice squad. .Released **Darren McFadden** and **Mike Nugent**. Signed **Datone Jones**. Signed **Trey Williams** from the practice squad and signed **Aaron Green** to the practice Nov. 26..
- Dec. 18......Signed **Trey Williams** and released **Aaron Green** from the practice squad. Moved **Ezekiel Elliott** to Reserve/Exempt. Dec. 20......Signed **Trey Williams** to the practice squad. Dec. 22......Activated **Ezekiel Elliott**.

2017 TRANSACTIONS BY PLAYER

	2017 TRANSACTIONS BY PLAYE	_N
APPLEBY, Austin - QB	GREEN, John - CB	MYERS, Levon
5/12Signed	8/16Signed	5/12Signed
6/5Waived	9/2Waived	5/16Waived/Injured
ASH, Richard - DT	HAMILTON, Karel - WR	NEAL, Lewis - DE
7/22Placed on Active/PUP 7/29Passed physical	8/25Signed	5/12Signed 9/2Waived
9/2Waived	9/2Waived HAMLETT, Connor - TE	9/3Signed to the practice squad
9/3Signed to the practice squad	1/16Signed as a future	11/8Signed
10/21Signed	8/15Waived/Injured	11/8Signed NUGENT, Mike - K
AWUZIE, Chidobe - CB	HERNDON, Javontee - WR	10/24Signed
4/28Drafted in the second round	7/29Signed	11/26Released
5/12Signed	8/15Waived	NWACHUKWU, Uzoma - WR
BARON, Woody - DT 5/12 Signed	HILLMAN, Ronnie - RB	1/31Signed as a future 9/2Waived
5/12Signed 9/2Waived	7/27Signed 9/2Released	NZEOCHA, Mark - LB
BELL, Byron - T	IRVING, David - DE	9/3Waived
3/24Signed	4/12Signed 9/2Reserve/Suspended	9/5Signed to the practice squad 9/26Signed with San Francisco
BENWIKERE, Bene' - CB	9/2Reserve/Suspended	9/26Signed with San Francisco
9/2Acuired in a trade (Cin) for 2019 pick BLANTON, Robert - S	10/7Activated	PAEA, Stephen - DT
4/27Signed	IRWIN-Hill, Sam - P 4/26Signed	3/13Signed as an unrestricted free agent 10/13Placed on Reserve/Injured
9/2Released	I 9/2 Waived	PRICE, Brian - DT
BROWN-DUKES, Brandon - RB	I IVIE. Joev - DT	9/3Claimed off Waivers (GB) 11/8Placed on Reserve/Injured
Aug. 30Signed 9/2Waived	4/29Drafted in the seventh round 5/12Signed 9/2Waived	11/8Placed on Reserve/Injured
9/2Waived	5/12Signed	ROMO, Tony - QB
BROWN, Brian - WR 5/12Signed	JARWIN, Blake - TE	4/4Released ROSS, Daniel - DT
9/2Waived	5/12Signed	11/11 Signed off Kansas City's practice squad
9/3Signed to the practice squad	9/2Waived	11/11Signed off Kansas City's practice squad RUSH, Cooper - QB
9/5Released	9/3Signed to the practice squad	5/12Signed
9/12Signed to the practice squad	10/26Signed to the active roster	I SEAMSTER, Sammy - CB
BROWN, Noah - WR	JOHNSON, Tře'von - LB	1/16Signed as a future
4/29Drafted in the seventh round	9/27Signed to the practice squad JONES, Andy - WR	9/2Waived SEYMOUR, Ryan - G
5/12Signed BURBANK, Ross - G	1/17Signed as a future	2/15Signed
6/2Signed	1/17Signed as a future 9/2Waived	2/15Signed 4/17Reserve/Retired
9/2Waived	JONES, Chris - P	I SHOWERS, Jameill - DB
BUTLER, Brice - WR	8/9Signed a four-year contract extension	1/16Śigned as a future
3/8Renegotiated BUTLER, Dejaun - CB	JONES, Datone - DE	9/2Waived
8/16Signed	11/26Signed JONES, Jarron - T	9/3Signed to the practice squad 9/12Released
9/2Waived	9/20Signed to the practice squad	9/19Signed to the practice squad
CARRELL, Jordan - DT	9/20Signed to the practice squad JONES, Joseph - LB	9/19Signed to the practice squad SKIPPER, Dan - T
4/29Drafted in the seventh round	5/12Signed	5/17Signed
5/12Signed	9/2Wăived	9/2Waived
9/2Waived CARROLL, Nolan - CB	JONES, Lenny - DE 1/16Signed as a future	9/3Signed to the practice squad 9/20Released
3/13Signed as an unrestricted free agent	l 9/2 Waived	SMITH, Rod - FB
10/11Released	LENOIR, Lance - WR	1/16Signed as a future
CARTER, Ruben - G	6/13Signed	1/16Signed as a future SWITZER, Ryan - WR
5/24Signed	9/2Waived	4/29Drafted in the fourth round
8/16Waived	9/3Signed to the practice squad	5/12Signed
CHARLTON, Taco - DE 4/27Drafted in the first round	LESLIE, Darnell - DE 5/16Signed	TAPPER, Charles - DE 10/5Placed on Reserve/Injured
5/12Signed	9/2Waived	THEAKER, Nate - G
CLEARY-Emmett - T	LEWIS, Jourdan - CB	5/12Signed
9/2Released	4/28Drafted in the seventh round	9/2Waived
COE, Michael - C	6/29Signed	9/3Signed to the practice squad
5/12Signed 5/16Waived	LOTULELEI, John - LB	9/19Released THOMAS, Duke - CB
COLLINS, La'el - T	1/3Signed as a future 8/25Waived/Injured	1/16Signed as a future
7/25Signed a two-year extension	LOUIS, Lamar - LB	9/2Reserve/Injured
COOPER, Jonathan - G	8/25Signed	THOMAS, Jahad - RB
3/16Re-signed	9/2Waived	5/12Signed
DeBORD, Clay - G 1/16Signed as a future	MAPONGA, Stansly - DE 10/25Signed to the practice squad	7/27Wăived/Injured THORNTON, Cedric - DT
9/2 Injury Settlement	11/2Released	9/3Waived
9/2Injury Settlement DURANT, Justin - LB	MARCH-LILLARD, Justin - LB	VELLANO, Joe - DT
7/20Signed	10/11Signed McCOWN, Luke - QB	11/8Signed to the practice squad
7/22Placed on Active/NFI	McCOWN, Luke - QB	WACHA, Lucas - LB
DYSERT, Zac - QB 6/5Claimed off Waivers (Ari)	7/29Signed 9/2Released	5/12Signed 8/16Waived
7/29Waived/Injured	McFADDEN, Leon - CB	WASHINGTON, Corey - WR
FDWARDS Kadeem - G	8/29Placed on Reserve/Injured	8/15Signed 8/25Waived/Injured
1/16Signed as a future	McDUFFIE, Quincy - WR	8/25Waived/Injured
9/2Waived	1/31Signed as a future 6/2Waived	WHITE, Marquez - CB
9/3Signed to the practice squad ELLIOTT, Ezekiel - RB	McFADDEN, Darren - RB	4/29Drafted in the sixth round 5/12Signed
10/31 Placed on Reserve/Suspended	3/16Re-signed	9/2Waived
10/31Placed on Reserve/Suspended 12/18Moved to Reserve/Exempt	11/26Released	9/3Signed to the practice squad
12/22Activated	McFADDEN, Leon - CB	I WHITEHEAD, Lucky - WR
ELLIOTT, Jayrone - LB	8/29Placed on Reserve/Injured	7/24Waived
9/3Acquired in a trade (GB) for a 2018 pick 9/19Waived	McFARLAND, M.J TE	WILLIAMS, Terrance - WR
EVANS, Shaquelle - WR	5/16Signed 6/13Waived	3/11Re-signed WILLIAMS, Trey - RB
1/16Signed as a future	8/15Signed	11/2Signed to the practice squad
4/27Waived	9/2Waived	11/2Signed to the practice squad 11/26Signed to the active roster
FREE, Doug - T	McKINNON, Jeremiah - CB	12/18Waived
4/25Řeserve/Retired	1/16Signed as a future	12/20Signed to the practice squad.
GATHERS, Rico - TE 1/17Signed as a future	7/20Waived MOORE, Damontre' - DE	WITTEN, Jason -TE 4/28 Signed to a four-year extension
9/2Placed on Reserve/Injured	3/13Signed as an unrestricted free agent	4/28Signed to a four-year extension WOOD, Zach - LS
GEORGE, Jeremiah - LB	3/13Signed as an unrestricted free agent 9/2Reserve/Suspended	1/16Signed as a future
1/16Signed as a future	9/18Activated	9/2Wāived
5/16Waived	10/24Released	WOODS, Xavier - S
GILCHRIST, Kennan - LB 5/12Signed	MOORE, Kellen - QB 3/20Re-signed	4/29Drafted in the sixth round
9/2Waived	9/2Re-signed	5/12Signed
GREEN, Aaron - RB	9/5 Signed	
11/26Signed to the practice squad	10/26Released	
12/18Released	10/27Signed to the practice squad	I



DALLAS COWBOYS 2017 STATISTICS Game 15

			Ga	me 15									
RESULTS AND ATTENDANCE (8-7)		SCORE BY QU	JARTERS	1 2	3 4	4 OT	Т	FIELD GOALS	3 11-19	20-29	30-39	40-49	50+
W 9/10 N.Y. GIANTS 19-3 93,	183	Cowboys	6	0 128	46 11	4	348	Bailey	1-1	3-3	4-5	4-5	3-5
L 9/17 at Denver 17-42 76,	919	Opponents	4	6 80	97 10	9	332	Nugent	0-0	2-2	2-3	3-4	0-0
W 9/25 at Arizona 28-17 65,	102							Cowboys	1-1	5-5	6-8	7-9	3-5
L 10/1 L.A. RAMS 30-35 91,		RUSHING	ATT	YDS	AVG	LG	TD	Opponents	0-0	5-5	7-12	6-7	1-1
L 10/8 GREEN BAY 31-35 93,		Elliott	215	880	4.1	30	7						
Sun. 10/15 Bye		Morris	113	546	4.8	70	1	Bailey:(21,48,4	2,36);(5	6);();(34);(43);()	:();(24)	
W 10/22 at San Francisco 40-10 70,	133	Prescott	55	341	6.2	21	6	(21,53RU,50WI	3);(45,19	9);(34,5	1,51,39	34WR,	48WR)
W 10/29 at Washington 33-19 78,	720	R. Smith	55	232	4.2	45	4	Nugent: (49Wl	_,36,48,	27,37);	();(38R	U);(48,	27,47)
W 11/5 KANSAS CITY 28-17 93,	_,_,	C. Jones	1	24	24.0	24	0	Opp: (25);(49W					
L 11/12 at Atlanta 7-27 73,	, , , ,	C. Rush	2	13	6.5	15	0	;(22);(42);(38,42	2,36B);(3	38);(50,2	9);(34V	/R);(35\	NR,22)
L 11/19 PHILADELPHIA 9-37 93,		T. Williams	1	6	6.0	6	0	;(39);(39WL,39)	;()				
L 11/23 L.A. CHARGERS 6-28 93,		Switzer	4	5	1.3	3	0	,,,,,,,,,,,,,,,,,,,,,,,,,,,,,,,,,,,,,,,					
W 11/30 WASHINGTON 38-14 91,	/ 12	McFadden	1	-2	-2.0	-2	0	SCORING F	R P	RT 2	FG	PAT S	S TP
W 12/10 at N.Y. Giants 30-10 78,		D. Bryant	1	-4	-4.0	-4	0	Bailey	0 0	0 (15/19	26/27 (71
W 12/17 at Oakland 20-17 55,	372	Cowboys		2,041	4.6	70	18	Elliott	7 2	0 0	0/0	0/0 (54
L 12/24 SEATTLE 12-21 92,	150	Opponents	385	1,594	4.1	71	7	Bryant	0 6	0 0	0/0	0/0 (36
Sun. 12/31 @ Philadelphia 12:00 p.m.								Prescott	6 0	0 0	0/0	0/0 (36
·		RECEIVING	REC			LG	TD	R. Smith	4 1	0 0	0/0	0/0 (30
TEAM STATISTICS DALLAS		Bryant	66	815		50t	6	Witten	0 5	0 0	0/0	0/0 (30
First Downs298	.3()()	Witten	61	543		28t	5	Nugent	0 0	0 0	7/9	8/8 (29
Rushing121	90	T. Williams	51	563		56	0	Beasley	0 4	0 (0/0	0/0 (24
Passing153	176	Beasley	36	314		54	4	,	0 2	0 0	0/0	0/0 (12
Penalty24	34	Elliott	23	231		72t	2		0 1	0 0	0/0	0/0 (
Third Down-Made/Att82/188 88/	/100	R. Smith	19	202		81t	1	B. Jones	0 0	1# 0	0/0	0/0 (6
Third Down Efficiency43.6% 44	20/	Butler	13	267		53	2	Morris	1 0	0 0	0/0	0/0 (6
Fourth Down-Made/Att10/18	4/11	Morris	7	45		13	0	Switzer	0 0	1\$ 0	0/0	0/0 (6
Total Net Yards 5,011 4,	970	K. Smith	5	26 33		12 14	0		0 0		0/0		2
Avg. Per Game334.1	247	N. Brown	4	აა 75		31	1	Dal. Tot. 1	8 21	2 (22/28	36/38 (348
Total Plays942	045	Hanna	3 2	75 25		اد 18	0		7 28		19/25	29/35 (332
Avg. Per Play5.3	E 0 '	Swaim Switzer	2	25 9		7	0	-					
Net Yards Rushing2,041 1,	FO4 '	Prescott	0	0		3	0	*A. Talib 103 II	NT retur	n (at De	en 9/17)	
Avg. Per Game	200	Cowboys	292	3,148		81t	21	*D. Randall 21		`		,	
Total Rushes448	005	Opponents	348	3,573		56t	28	*N. Bradham 3		`		,	
Avg. Per Rush4.6		Opponents	340	3,373	10.5	301	20	*D. King 90 IN		,		,	
Net Yards Passing2,9703,		INTERCEPTION	ONE NO	YDS	AVG	1.6	TD	*J. Coleman 30					
Avg. Per Game198.0		J. Heath	3	20		14	0	#B. Jones 21 I					
Sacked/Yards Lost31/178 35/	`	A. Brown	2	16		16	0	\$R. Switzer 83		`		,	
Gross Yards3,1483	'	J. Lewis	1	25		25	0	ψ σ Ξσ. σσ	p a			,	
Attempts/Completions 463/292 525/		B. Jones	1	21		21t	1	2-pt Conversion	ns [.] Dal	las 0/3	Oppon	ents 3/	5
Pct. of Completions63.1		S Lee	1	9		9	Ó	_ pr co			орро	00 0,	
Had Intercepted13		X. Woods	1	7		7	0	Sacks: Lawren	ce 14 5	· Irvina	7 0· T	Crawfo	rd
Punts/Average58/44.0 63/4		Cowboys	9	98		25	- 1	4.0; T. Charlton					
Net Punting Average41.9		Opponents	13	298			4	Tapper 1.0; Ma					
Punt Return/Avg 30/8.8 15		Орропольз	10	200	22.5	1001	7	rappor 1.0, ma	yowa i.	, v i i i c	,,, ,,,,,,,,,,,,,,,,,,,,,,,,,,,,,,,,,,	· Otal. (,0.0
Kickoff Return/Avg24/25.3 34/2		PUNTING	NO YDS	AVG 1	TB 20 I	G BI	NFT	Fumbles: Pres	cott 4. F	=rederic	k 2. Br	vant 1	Flliott
Interception Return/Avg9/10.9 13/2		C. Jones	58 2,552				41.9	1; Switzer 1; W	,		,	yant i,	Lillott
Penalties/Yards90/875 100/		Cowboys	58 2,552				41.9	1,00002011,00			. •		
Fumbles/Ball Lost		Opps	63 2,850		5 19			Fumbles Lost:	Presco	tt 3: Bru	ant 1 ·	Elliott 1	
Touchdowns41		- 1212-0	JU _,000		2 .0 .	0	20.0	Frederick 1; S		, ,	,		,
Rushing18		PUNT RETU	RNS NO	O YDS	AVG F	C LG	TD	1.134011010 1, 01		, ,,,,,,,,,,,,,,,,,,,,,,,,,,,,,,,,,,,,,	50		
Passing21	••••	Switzer	28			8 831		Opp. Fum. Rec	overies	· I awro	nce 2.	M Colli	ns 2·
Returns2	. 20	Beasley				5 15		Benwikere 1; 7					2,
Extra Points/Attempts36/3829		Cowboys	30			3 831		Ladouceur 1; \		,		,	
Two Point Conversion/Att0/3	3,00	Opponents	1:		4.3 2			Ladouccui I, V	10003	. iotai	. 10		
Field Cools (Atta	2/05	F F	•				-						

					AVG		PCT		PCT				
PASSING	ATT	COMP	YDS	PCT	ATT	TD	TD	INT	INT	LG	SKS/YDS	RATING	
Prescott	460	291	3,146	63.3	6.8	21	4.6	13	2.8	81t	31/178	86.7	
Rush	3	1	2	33.3	0.7	0	0.0	0	0.0	2	0/0	42.4	
Cowboys	463	292	3,148	63.1	6.8	21	4.5	13	2.8	81t	31/178	86.7	
Opponents	525	348	3,573	66.3	6.8	28	5.3	9	1.7	56t	35/297	96.3	

YDS

23

24

34

586 20 606

741

AVG

25.5 20.0 25.3 21.8

LG TD

0 61

61 0

20

66 0

KICKOFF RETURNS NO

Switzer

R. Smith Cowboys Opponents

 Two Point Conversion/Att.
 0/3
 3/5

 Field Goals/Atts.
 22/28
 19/25

Avg. Time of Possession30:13 29:47

	DALLAS COWBOYS 2017 DEFENSIVE STATISTICS											
	(from coaching film)											
			1	ackle	es		`	´ Tkl/	QB		Pass	Fumbles
	Player	Solo				Total	Sacks	Loss	Pres	Int	Def	ForRec.
1.	Lee, Sean	79		26		105		12(-35)	4	1	1	
2.	Smith, Jaylon	72	-	25		97	1.0(-13)	3(-5)	4		2	2-0
3.	Hitchens, Anthony	68	-	21		89	` ,	8(-13)	4		2	1-0
4.	Heath, Jeff	59	-	19		78		Ì(-3)	1	3	5	2-0
5.	Jones, Byron	51	-	18		69		3(-3)	3	1	6	
6.	Brown, Anthony	40	-			51		2(-3)	1	2	10	2-0
7.	Lewis, Jourdan	38	-	8		46		2(-5)		1	11	
8.	Lawrence, DeMarcus	24	-	18		42	14.5(-160)	6(-11)	47		1	4-2
9.	Woods, Xavier	27	-	13		40	, ,	Ì(-2)	4	1	4	0-1
10.	Scandrick, Orlando	32	-	7		39		3(-7)			7	
11.	Wilson, Damien	23	-	15		38	1.0(-1)	•	5		1	
12.	Crawford, Tyrone	18	-	16		34	4.0(-30)	2(-4)	25		2	1-1
13.	Frazier, Kavon	26	-	4		30	, ,	2(-7)				1-0
14.	Awuzie, Chidobe	18	-	6		24					6	1-0
<u>15.</u>	Mayowa, Benson	10	-	12		22	1.0(-7)	3(-11)	15			
16.	Collins, Maliek	12	-	5		17	2.5(-15)	3(-6)	24			0-2
17.	Charlton, Taco	12	-	4		16	3.0(-14)	1(-1)	10		1	1-0
18.	Durant, Justin		-	4		14		3(-9)	1			
19.	Ash, Richard		-	7		14		2(-5)	4		1	
20.	Irving, David Neal, Lewis	6	-	6		12	7.0(-51)	3(-7)	19		6	1-0
21.	Neal, Lewis	1	-	8		9		1(-2)	3			
22.	Price, Brian		-	6		8			3			
23.	Carroll, Nolan	4	-	3		7						
	Moore, Damontre'		-	3		7			4			
25.	Jones, Datone	2	-	5		7		2(-7)	1			
26.	Paea, Stephen	1	-	6		7		2(-4)	1			
27.	Wilber, Kyle	2	-	2		4			1			1-0
28.	Tapper, Charles		-	2		3	1.0(-9)					
29.	Ross, Daniel	0	-	1		1	•		1			
30.	Benwikere, Bené											0-1
31.	Smith, Keith											2-0

SACKS	
1. Lawrence, DeMarcus	14.5(-160)
2. Irving, David,	7.0 (-51)
3. Crawford, Tyrone	4.0 (-30)
4. Charlton, Taco	3.0 (-14)
2. Irving, David,	2.5 (-15)

FUMBLE RECOVERIES

1.	Collins, Maliek	.2
	Lawrence, DeMarcus	.2
3.	Benwikere, Bené	.1
	Crawford, Tyrone	.1
	Woods, Xavier	

PASSES DEFENSED 1. Lewis, Jourdan 11 2. Brown, Anthony 10 3. Scandrick, Orlando 7 4. Awuzie, Chidobe 6 Irving, David 6 Jones, Byron 6

INTERCEPTIONS	
1. Heath, Jeff3	
2. Brown, Anthony2	
3. Jones, Byron1	
Lee, Sean1	
Lewis, Jourdan1	
Woods, Xavier1	

TACKLES/LOSS

1. Lee, Sean12	(-35)
2. Hitchens, Anthony8	(-13)
3. Lawrence, DeMarcus6	(-11)
4. Seven Tied3	(-)

FORCED FUMBLES

1.	Lawrence, DeMar	cus	.4
2.	Heath, Jeff		.2
	Smith, Jaylon		
4	Ten tied		1

QB PRESSURES

1. Lawrence, DeMarcus47	
2. Crawford, Tyrone25	
3. Collins, Maliek24	
4. Irving, David19	
5 Mayowa Benson 15	

SPECIAL TEAMS												
(1	(from coaching film)											
Tackles Fumbles Block												
Player Solo	-	Ast.		Total	ForRec.	Kick						
1. Jones, Byron9	-	1		10								
2. Frazier, Kavon7	-	3		10	1-0							
3. Smith, Keith 6	-	3		9	2-0							
4. Wilber, Kyle5	-	4		9	1-0							
5. Heath, Jeff5	-	2		7	1-0							
6. Wilson, Damien 6	-	0		6								
7. Smith, Rod5	-	0		5								
8. March-Lillard, Justin 2	-	3		5								
9. Brown, Anthony 3	-	0		3	1-0							
10. Hanna, James 2	-	0		2		_						
Woods, Xavier 2	-	0		2	0-1							
12. Lewis, Jourdan 1	-	0		1								
13. Ladouceur, L.P 0	-	1		1	0-1							
Swaim, Geoff 0	-	1		1								
15. Benwikere, Bené					0-1							

2017 TEAM STATS

•	ാറ	1AI	n /	$\neg \mathbf{v}$	•

			FIRS	T DOW	/NS	TOT	AL OFF.	RUS	HING		PASS	SING			IN	T BY D	AL.	PUNTS	PU	INT RE	TURNS	K	O RETUR	NS	PE	EN.	FUM.				sco	RING			
		Т	R	Pa	Pe	YDS	PLYS	YDS	ATT	YDS	SK/YD	ATT	COM	- 1	NO	YDS	TD	NO-AVG	NO	YDS	FC TI) NC	YDS	TD	NO-	YDS	NO/LT	TD	TDr	TDp	TDrt	PAT	2-PT	FG	T.O.P.
9/10	N.Y. Giants	22	9	12	1	392	71	129	31	263	1 / 5	29	24	0	1	0	0	4-34.8	1	0	2 0	2	42	0	5 -	50	0/0	1	0	1	0	1/1	0/0	4/4	34:14
9/17	@ Denver	16	1	12	3	268	66	40	14	228	2 / 10	50	30	2	1	25	0	5-49.8	1	19	0 0	0	0	0	8 -	69	0/0	2	0	2	0	2/2	0/0	1/1	26:10
9/25	@ Arizona	15	6	7	2	273	45	99	26	174	1 / 9	18	13	0	0	0	0	7-44.4	4	43	1 0	1	18	0	9 -	76	0/0	4	2	2	0	4/4	0/0	0/0	23:45
10/1	L.A. RAMS	22	9	12	1	440	65	189	27	252	2 / 1	36	20	1	0	0	0	3-47.0	1	0	0 0	3	78	0	4 -	45	1/1	4	1	3	0	3/3	0/1	1/1	29:28
10/8	GREEN BAY	26	10	15	1	408	72	163	35	246	1 / 6	36	25	1	0	0	0	1-38.0	1	-1	1 0	1	25	0	7 -	70	3/2	4	1	3	0	4/4	0/0	1/1	35:06
10/22	@ San Francisco	27	14	12	1	501	70	265	43	26	0 / 0	27	17	0	0	0	0	3-47.3	1	0	1 0	0	0	0	5 -	36	0/0	6	3	3	0	4/5	0/1	0/0	32:50
10/29	@ Washington	18	8	9	1	307	63	169	39	138	2/5	22	14	0	1	21	1	3-45.7	2	19	0 0	1	6	0	8 -	89	1/1	3	2	0	1	3/3	0/0	4/5	33:19
11/5	KANSAS CITY	24	10	13	1	375	65	131	31	244	1 / 5	33	21	0	0	0	0	5-39.0	2	1	2 0	0	0	0	5 -	65	0/0	4	2	2	0	4/4	0/0	0/0	31:17
11/12	@ Atlanta	18	9	9	0	233	59	107	21	126	8 / 50	30	20	0	1	7	0	4-42.8	1	11	0 0	2	51	0	5 -	54	2/2	1	1	0	0	1/1	0/0	0/1	27:54
11/19	PHILADELPHIA	14	6	7	1	225	63	112	27	113	4 / 32	32	18	3	0	0	0	5-46.8	3	0	1 0	5	167	0	2 -	10	1/1	0	0	0	0	0/0	0/0	3/3	30:31
11/23	L.A. CHARGERS	14	4	8	2	247	49	79	20	168	2 / 11	27	20	2	0	0	0	5-41.6	0	0	0 0	4	102	0	7 -	60	1/0	1	1	0	0	0/0	0/1	0/0	23:55
11/30	WASHINGTON	21	13	6	2	275	65	182	42	93	1 / 9	22	11	0	2	30	0	5-42.2	2	88	3 1	0	0	0	3 -	25	0/0	5	2	2	1	5/5	0/0	1/1	32:28
12/10	@ N.Y. Giants	19	6	12	1	454	61	122	31	332	0 / 0	30	20	0	2	12	0	4-47.5	4	36	1 0	2	50	0	8 -	51	0/0	4	1	3	0	3/4	0/0	1/3	27:07
12/17	@ Oakland	21	9	9	3	330	60	126	31	204	2/8	27	18	2	0	0	0	2-43.0	2	15	1 0	1	22	0	7 -	100	0/0	2	2	0	0	2/2	0/0	2/2	32:20
12/24	SEATTLE	21	7	10	4	283	68	128	30	155	4 / 27	34	21	2	0	0	0	2-50.0	5	32	0 0	2	45	0	7 -	75	1/1	0	0	0	0	0/0	0/0	4/6	32:50
12/31	@ Philadelphia																																		
	2017 Totals	298	121	153	24	5,011	942	2,041	448	2,762	31 / 178	453	292	13	8	95	1	58-44.0	30	263	13 1	24	606	0	90 -	875	10/8	41	18	21	2	36/38	0/3	22/28	30:13
	-																																		

3rd DOWN EFFICIENCY

9/10 N.Y. GIANTS	8/15 53.3	3%
9/17 @ Denver	3/14 21.4	1%
9/25 @ Arizona	2/9 22.2	2%
10/1 L.A. RAMS	7/14 50.0)%

10/8 GREEN BAY	7/12 58.3%
10/22 @ San Francisco	7/11 63.6%
10/29 @ Washington	5/14 35.7%
11/5 KANSAS CITY	7/12 58.3%

11/12 @ Atlanta	5/11 45.5%
11/19 PHILADELPHIA	3/14 21.4%
11/23 L.A. CHARGERS	6/11 54.5%
11/30 WASHINGTON	7/14 50.0%

OPPONENTS

300 90 176 34 4,870 945 1,594 385 3,276 35 / 297 515 348 9 13 298 4 63-45.2 13 64 20 0 34 741 0 100 - 831 23/10 40 7 28 5 29/35 3/5 19/25 29:47

12/10 @ N.Y. Giants	7/14 50.0%
12/17 @ Oakland	2/10 20.0%
12/24 SEATTLE	6/13 46.2%
12/31 @ Philadelpiha	

SEASON	TOTAL
82 / 188	43.6%

			FIRST	L DON	VNS	TOT.	AL OFF.	RUS	HING		PAS	SING			IN ⁻	BY OF	P	PUNTS	PUN	NT RE	TURNS	KC	RETUR	NS	PEN.	FUM.				SCO	RING			d II
		Т	R	Pa	Pe	YDS	PLYS	YDS	ATT	YDS	SK/YD	ATT	COM	- 1	NO	YDS	TD	NO-AVG	NO	YDS	FC TD	NO	YDS	TD	NO-YDS	NO/LT	TD	TDr	TDp	TDrt	PAT	2-PT	FG	T.O.P.
9/10	N.Y. Giants	13	2	10	1	233	53	35	12	198	3 / 22	28	29	1	0	0	0	6-44.8	1	1	3 0	2	42	0	6 - 55	1/0	0	0	0	0	0/0	0/0	1/1	25:46
9/17	@ Denver	26	11	12	3	380	73	178	39	202	2 / 29	32	22	1	2	126	1	3-43.0	2	20	0 0	1	25	0	8 - 61	2/1	6	1	4	1	6/6	0/0	0/1	33:50
9/25	@ Arizona	22	2	15	5	332	75	49	21	283	6 / 42	48	29	0	0	0	0	6-45.21	1	4	2 0	2	40	0	6 - 50	0/0	2	0	2	0	2/2	0/0	1/2	36:15
10/1	L.A. RAMS	24	9	14	1	412	68	168	31	244	1 / 11	36	21	0	1	4	0	2-54.0	3	20	0 0	4	123	0	7 - 41	1/0	2	0	2	0	2/2	0/0	7/7	30:32
10/8	GREEN BAY	25	9	13	3	342	58	160	25	182	4 / 39	29	19	0	1	21	1	2-48.5	0	0	0 0	1	17	0	6 - 38	1/1	5	1	3	1	2/4	0/1	1/1	24:54
10/22	@ San Francisco	23	9	12	2	290	65	103	22	187	5 / 48	38	22	0	0	0	0	4-45.0	1	10	1 0	4	63	0	2 - 22	4/3	1	1	0	0	1/1	0/0	1/1	27:10
10/29	@ Washington	16	3	11	2	285	58	49	15	236	4 / 27	39	26	1	0	0	0	3-46.7	1	-1	1 0	3	61	0	5 - 32	4/2	2	1	1	0	1/2	0/0	2/3	26:41
11/5	KANSAS CITY	17	4	12	1	323	55	68	19	255	2/8	34	25	1	0	0	0	5-46.2	1	0	3 0	3	81	0	8 - 52	0/0	2	0	2	0	2/2	0/0	1/1	28:43
11/12	@ Atlanta	22	7	13	2	336	64	132	34	204	1 / 11	29	22	1	0	0	0	2-42.5	0	0	1 0	1	26	0	5 - 35	0/0	3	1	2	0	3/3	0/0	2/2	32:06
11/19	PHILADELPHIA	17	8	9	0	383	60	215	33	168	0/0	27	14	0	3	18	0	6-45.8	0	0	4 0	1	22	0	3 - 30	0/0	5	2	2	1	1/1	3/4	0/1	29:29
11/23	L.A. CHARGERS	25	4	17	4	515	66	81	33	434	0/0	33	27	0	2	90	1	0-0.0	0	0	2 0	1	16	0	5 - 56	1/0	4	0	3	1	1/4	0/0	1/2	36:05
11/30	WASHINGTON	15	4	10	1	280	60	56	19	224	4 / 27	37	26	2	0	0	0	5-42.6	1	4	2 0	3	54	0	7 - 43	3/2	2	0	2	0	2/2	0/0	0/0	27:32
12/10	@ N.Y. Giants	21	6	11	4	330	75	102	29	228	0/0	46	31	2	0	0	0	8-43.4	1	-3	0 0	4	68	0	7 - 69	1/0	1	0	1	0	1/1	0/0	1/1	32:53
12/17	@ Oakland	19	7	10	2	293	61	122	23	171	0/0	38	21	0	2	8	0	4-45.5	0	0	1 0	4	103	0	14 - 105	4/1	2	0	2	0	2/2	0/0	1/2	27:40
12/24	SEATTI E	15	5	7	3	136	54	76	30	60	3/33	21	1/	n l	2	31	1	7-46 1	1	a	0 0	0	Ω	n II	11 - 1/12	1/0	2	Λ	2	1	3/3	0/0	0/0	27:10

2017 Totals

3rd DOWN
EFFICIENCY

@ Philadelphia

12/31

9/10 N.Y. GIANTS	4/12	33.3%
9/17 @ Denver	9/15	60.0%
9/25 @ Arizona	8/18	44.4%
10/1 L.A. RAMS	5/13	38.5%

10/8 GREEN BAY	3/7	42.9%
10/22 @ San Francisco	6/13	46.2%
10/29 @ Washington	4/13	30.8%
11/5 KANSAS CITY	4/11	36.4%

11/12 @ Atlanta	7/13 53.8%
11/19 PHILADELPHIA	5/14 35.7%
11/23 L.A. CHARGERS	9/14 64.3%
11/30 WASHINGTON	6/14 42.9%

12/10 @ N.Y. Giants	6/16	37.5%
12/17 @ Oakland	8/15	53.3%
12/24 SEATTLE	4/11	36.4%
12/31 @ Philadelpiha		

0540011	
SEASON	IOIAL
88 / 199	44.2%

2017 TEAM SCORING

				Cow	boys					Oppo	nents		
		1ST	2ND	3RD	4TH	OT	TOTAL	1ST	2ND	3RD	4TH	OT	TOTAL
9/10	N.Y. Giants	3	13	0	3	-	19	0	0	3	0	-	3
9/17	@ Denver	0	10	0	7	-	17	7	14	14	7	-	42
9/25	@ Arizona	0	7	7	14	-	28	7	0	7	3	-	17
10/1	L.A. RAMS	3	21	0	6	-	30	3	13	10	9	-	35
10/8	GREEN BAY	7	14	0	10	-	31	6	6	3	20	-	35
10/22	@ San Francisco	14	6	13	7	-	40	3	0	0	7	-	10
10/29	@ Washington	7	7	9	10	-	33	10	3	0	6	-	19
11/5	KANSAS CITY	7	7	7	7	-	28	0	10	7	0	-	17
11/12	@ Atlanta	7	0	0	0	-	7	3	7	7	10	-	27
11/19	PHILADELPHIA	6	3	0	0	-	9	7	0	16	14	-	37
11/23	L.A. CHARGERS	0	0	0	6	-	6	0	3	13	12	-	28
11/30	WASHINGTON	0	17	0	21	-	38	0	7	0	7	-	14
12/10	@ N.Y. Giants	0	10	0	20	-	30	0	10	0	0	-	10
12/17	@ Oakland	3	7	7	3	-	20	0	0	10	7	-	17
12/24	SEATTLE	0	9	3	0	-	12	0	7	7	7	-	21
12/31	@ Philadelphia												
	2017 Totals	57	131	46	114	-	348	46	80	97	109	0	332

2017 INDIVIDUAL RUSHING

			Ezel	kiel El	liott			Alfr	ed Mo	rris			Ro	d Sm	ith			Dak	Preso	ott	
		NO.	YDS	AVG	LG	TD	NO.	YDS	AVG	LG	TD	NO.	YDS	AVG	LG	TD	NO.	YDS	AVG	LG	TD
9/10	N.Y. Giants	24	104	4.3	10	0	4	1	0.3	4	0						3	24	8.0	17	0
9/17	@ Denver	9	8	0.9	5	0						2	8	4.0	8	0	3	24	8.0	11	0
9/25	@ Arizona	22	80	3.6	30	1		DID	NOT P	LAY							3	16	5.3	10t	1
10/1	L.A. RAMS	21	85	4.0	16	1	2	76	38.0	70	0						3	25	8.3	12	0
10/8	GREEN BAY	29	116	4.0	25	0	2	10	5.0	5	0						4	37	9.3	21	1
10/22	@ San Francisco	26	147	5.7	25t	2	2	15	7.5	14	0	8	61	7.6	45	0	4	26	6.5	13	1
10/29	@ Washington	33	150	4.5	14	2	3	3	1.0	4	0						3	16	5.3	10	0
11/5	KANSAS CITY	27	93	3.4	11	1	1	11	11.0	11	0						3	27	9.0	13	1
11/12	@ Atlanta	R	ESERV	E/SUS	PENDE	D	11	53	4.8	20	0	3	14	4.7	8	0	6	42	7.0	12	1
11/19	PHILADELPHIA	R	ESERV	E/SUS	PENDE	D	17	91	5.4	22	0	8	11	1.4	5	0	2	10	5.0	11	0
11/23	L.A. CHARGERS	R	ESERV	E/SUS	PENDE	D	9	36	4.0	6	0	9	41	4.6	9	1					
11/30	WASHINGTON	R	ESERV	E/SUS	PENDE	D	27	127	4.7	15	1	10	27	2.7	10	1	5	28	5.6	13	0
12/10	@ N.Y. Giants	R	ESERV	E/SUS	PENDE	D	19	62	3.3	9	0	6	47	7.8	15t	1	6	13	2.2	8	0
12/17	@ Oakland	R	ESERV	E/SUS	PENDE	D	16	61	3.8	16	0	7	13	1.9	6	1	6	32	5.3	17	1
12/24	SEATTLE	24	97	4.0	9	0		DID	NOT P	LAY		2	10	5.0	5	0	4	21	5.3	13	0
12/31	@ Philadelphia																				
	2017 Totals	215	880	4.1	30	7	113	546	4.8	70	1	55	232	4.2	45	4	55	341	6.2	21	6
	Career Totals	537	2,511	4.7	60t	22	1,260	5,502	4.4	70	32	57	237	4.2	45	4	112	623	5.6	21	12

			Darren McFadden . YDS AVG LG TD NO					Rya	n Swi	tzer			Coc	per R	ush		Ī	Terran	ce Wi	lliams	;
		NO.	YDS	AVG	LG	TD	NO.	YDS	AVG	LG	TD	NO.	YDS	AVG	LG	TD	NO.	YDS	AVG	LG	TD
9/10	N.Y. Giants		IN	IACTIV	E								11	NACTIV	E						
9/17	@ Denver		IN	IACTIV	E								11	NACTIV	E						
9/25	@ Arizona		IN	IACTIV	E		1	3	3.0	3	0		11	NACTIV	E						
10/1	L.A. RAMS		IN	IACTIV	E		1	3	3.0	3	0		11	NACTIV	E						
10/8	GREEN BAY		IN	IACTIV	E								11	NACTIV	E						
10/22	@ San Francisco		IN	IACTIV	E		1	3	3.0	3	0	2	13	6.5	15	0					
10/29	@ Washington		IN	IACTIV	E								DID	NOT P	LAY						
11/5	KANSAS CITY		IN	IACTIV	E								DID	NOT P	LAY						
11/12	@ Atlanta	1	-2	-2.0	-2	0							DID	NOT P	LAY						
11/19	PHILADELPHIA		IN	IACTIV	E																
11/23	L.A. CHARGERS		IN	IACTIV	E		1	-4	-4.0	-4	0		DID	NOT P	LAY		1	6	6.0	6	0
11/30	WASHINGTON		RELE	ASED '	11/26								DID	NOT P	LAY						
12/10	@ N.Y. Giants												DID	NOT P	LAY						
12/17	@ Oakland												DID	NOT P	LAY						
12/24	SEATTLE												DID	NOT P	LAY						
12/31	@ Philadelphia																				
	2017 Totals	1	-2	-2.0	-2	0	4	5	1.3	3	0	2	13	6.5	15	0	1	6	6.0	6	0
	Career Totals	1,302	5,421	4.2	70t	28	4	5	1.3	3	0	2	13	6.5	15	0	4	10	2.5	6	0

2017 INDIVIDUAL RECEIVING

			De	z Brya	nt			Terran	ce Will	iams			Cole	Beas	ley			Jaso	n Wit	ten	
		NO.	YDS	AVG	LG	TD	NO.	YDS	AVG	LG	TD	NO.	YDS	AVG	LG	TD	NO.	YDS	AVG	LG	TD
9/10	N.Y. Giants	2	43	21.5	35	0	6	68	11.3	23	0	3	32	10.7	13	0	7	59	8.4	12t	1
9/17	@ Denver	7	59	8.4	15	1	4	17	4.3	6	0	4	33	8.3	10	0	10	97	9.7	28t	1
9/25	@ Arizona	2	12	6.0	15t	1	3	47	15.7	22	0	1	4	4.0	4	0	1	3	3.0	3	0
10/1	L.A. RAMS	5	98	19.6	36	0	4	34	8.5	13	0	3	17	5.7	12	0	1	9	9.0	9	0
10/8	GREEN BAY	5	52	10.4	15	1	2	14	7.0	10	0	4	23	5.8	12	2	8	61	7.6	14	0
10/22	@ San Francisco	7	63	9.0	27	1						1	24	24.0	24	0	4	54	13.5	18t	1
10/29	@ Washington	4	39	9.8	18	0	2	36	18.0	25	0	2	8	4.0	4	0	3	31	10.3	16	0
11/5	KANSAS CITY	6	73	12.2	21	0	9	141	15.7	56	0	4	24	6.0	7t	2	1	5	5.0	5	0
11/12	@ Atlanta	4	39	9.8	15	0	1	9	9.0	9	0	2	23	11.5	17	0	7	59	8.4	21	0
11/19	PHILADELPHIA	8	63	7.9	17	0	4	35	8.8	19	0	2	7	3.5	4	0	1	7	7.0	7	0
11/23	L.A. CHARGERS	3	37	12.3	18	0	4	54	13.5	38	0	2	19	9.5	12	0	7	44	6.3	8	0
11/30	WASHINGTON	5	61	12.2	24	1	2	21	10.5	11	0	2	14	7.0	8	0	1	8	8.0	8t	1
12/10	@ N.Y. Giants	3	73	24.3	50t	1	3	25	8.3	10	0	3	59	19.7	54	0	1	20	20.0	20t	1
12/17	@ Oakland	2	59	29.5	40	0	3	19	6.3	8	0	1	15	15.0	15	0	4	47	11.8	18	0
12/24	SEATTLE	3	44	14.7	33	0	4	43	10.8	17	0	2	12	6.0	6	0	5	39	7.8	11	0
12/31	@ Philadelphia																				
	2017 Totals	66	815	12.3	50t	6	51	563	11.0	56	0	36	314	8.7	54	4	61	543	8.9	28t	5
	Career Totals	528	7,436	14.1	85t	73	228	3,354	14.7	82t	20	254	2,599	10.2	54	20	1,150	12,431	10.8	69	68

			Brie	ce But	ler			Ezel	ciel Elli	iott			Noa	h Brov	vn			Jam	es Har	nna	
		NO.	YDS	AVG	LG	TD	NO.	YDS	AVG	LG	TD	NO.	YDS	AVG	LG	TD	NO.	YDS	AVG	LG	TD
9/10	N.Y. Giants	1	30	30.0	30	0	5	36	7.2	30	0		IN	IACTIVE							
9/17	@ Denver	1	18	18.0	18	0	4	14	3.5	9	0										ļ
9/25	@ Arizona	2	90	45.0	53	1	3	14	4.7	10	0	1	13	13.0	13	0					ļ
10/1	L.A. RAMS	2	12	6.0	10t	1	4	54	13.5	31	1						1	28	28.0	28t	1
10/8	GREEN BAY	2	57	28.5	49	0	1	16	16.0	20	0										
10/22	@ San Francisco						1	72	72.0	72t	1										
10/29	@ Washington						1	4	4.0	4	0										ļ
11/5	KANSAS CITY	1	6	6.0	6	0							NACTIVE	/INJURE	D-Thig	h					
11/12	@ Atlanta	1	30	30.0	30	0		RESERV	E/SUSPI	ENDED											
11/19	PHILADELPHIA	2	19	9.5	12	0		RESERV	E/SUSPI	ENDED		1	14	14.0	14	0					ļ
11/23	L.A. CHARGERS	1	5	5.0	5	0		RESERV	E/SUSPI	ENDED											ļ
11/30	WASHINGTON							RESERV	E/SUSPI	ENDED		1	-2	-2.0	-2	0					
12/10	@ N.Y. Giants		INACTIVE	=/INJURI	ED-Foo	t		RESERV	E/SUSPI	ENDED							1	16	16.0	16	0
12/17	@ Oakland		INACTIVE	E/INJURI	ED-Foo	t	RESERVE/SUSPENDED						8	8.0	8	0	1	31	31.0	31	0
12/24	SEATTLE		INACTIVE	E/INJURI	ED-Foo	t	4 21 5.3 9 0														
12/31	@ Philadelphia																				
	2017 Totals	13	267	20.5	53	2	23	231	10.0	72t	2	4	33	8.3	14	0	3	75	25.0	31	1
	Career Totals	71	1,127	15.9	67	7	55	594	10.8	83t	3	4	33	8.3	14	0	36	361	10.0	31	1

			Kei	th Smi	th			Ro	d Smit	h			Dak	Presc	ott			Alfr	ed Mor	ris	
		NO.	YDS	AVG	LG	TD	NO.	YDS	AVG	LG	TD	NO.	YDS	AVG	LG	TD	NO.	YDS	AVG	LG	TD
9/10	N.Y. Giants																				
9/17	@ Denver																				
9/25	@ Arizona																	DID	NOT PL	AY	
10/1	L.A. RAMS																				
10/8	GREEN BAY	2	10	5.0	6	0	1	18	18.0	18	0	0	0	0.0	3	0					
10/22	@ San Francisco						1	5	5.0	5	0						1	9	9.0	9	0
10/29	@ Washington																				
11/5	KANSAS CITY																				
11/12	@ Atlanta	1	1	1.0	1	0	4	15	3.8	8	0										
11/19	PHILADELPHIA																				
11/23	L.A. CHARGERS						2	7	3.5	4	0						1	13	13.0	13	0
11/30	WASHINGTON																				
12/10	@ N.Y. Giants	1	3	3.0	3	0	5	113	22.6	81t	1						3	23	7.7	11	0
12/17	@ Oakland	1	12	12.0	12	0	3	21	7.0	10	0						2	0	0.0	1	0
12/24	SEATTLE						3	23	7.7	10	0							DID	NOT PL	AY	
12/31	@ Philadelphia																				
	2017 Totals	5	26	5.2	12	0	19	202	10.6	81t	1	0	0	0.0	3	0	7	45	6.4	13	0
	Career Totals	8	46	5.8	14	0	21	212	10.1	81t	1	0	0	0.0	3	0	57	421	7.4	26	0

									•		
			Geo	ff Swa	im			Rya	n Switz	zer	
		NO.	YDS	AVG	LG	TD	NO.	YDS	AVG	LG	TD
9/10	N.Y. Giants										
9/17	@ Denver										
9/25	@ Arizona										
10/1	L.A. RAMS										
10/8	GREEN BAY										
10/22	@ San Francisco	1	7	7.0	7	0	1	2	2.0	2	0
10/29	@ Washington	1	18	18.0	18	0	1	7	7.0	7	0
11/5	KANSAS CITY										
11/12	@ Atlanta										
11/19	PHILADELPHIA										
11/23	L.A. CHARGERS										
11/30	WASHINGTON										
12/10	@ N.Y. Giants										
12/17	@ Oakland										
12/24	SEATTLE										
12/31	@ Philadelphia										
	2017 Totals	2	25	12.5	18	0	2	9	4.5	7	0
	Career Totals	9	94	10.4	28	0	2	9	4.5	7	0

2017 INDIVIDUAL PASSING

	i					Dak Pre	ecott									Cellen M	oore				
		ATT	00110	\/D0	рот					0.4.01/.0	DATINO	ATT	OOMB	VDO	_			IN IT		04010	DATING
0/40		ATT	COMP	YDS	PCT	YDS/ATT	TD	INT	LG	SACKS	RATING	ATT	COMP	YDS	PCT	YDS/ATT		INT	LG	SACKS	RATING
9/10	N.Y. Giants	39	24	268	61.5%	6.9	1	0	35	1 / 5	90.5					DID NOT F	PLAY				
9/17	@ Denver	50	30	238	60.0%	4.8	2	2	28t	2 / 10	68.6					DID NOT F	PLAY				
9/25	@ Arizona	18	13	183	72.2%	10.2	2	0	53	1 / 9	141.7					DID NOT F	PLAY				
10/1	L.A. RAMS	36	20	252	55.6%	7.0	3	1	36	2 / 1	93.8					DID NOT F	PLAY				
10/8	GREEN BAY	36	25	251	69.4%	7.0	3	1	49	1 / 6	105.2					DID NOT F	PLAY				
10/22	@ San Francisco	25	16	234	64.0%	9.4	3	0	72t	0/0	134.0			/E							
10/29	@ Washington	22	14	143	63.6%	6.5	0	0	25	2/5	82.2				QUAD						
11/5	KANSAS CITY	33	21	249	63.6%	7.5	2	0	56	1 / 5	106.8										
11/12	@ Atlanta	30	20	176	66.7%	5.9	0	0	30	8 / 50	82.1				PF	RACTICE S	QUAD				
11/19	PHILADELPHIA	31	18	145	58.1%	4.7	0	3	19	4 / 32	30.4				PF	RACTICE S	QUAD				
11/23	L.A. CHARGERS	27	20	179	74.1%	6.6	0	2	38	2 / 11	60.6				PF	RACTICE S	QUAD				
11/30	WASHINGTON	22	11	102	50.0%	4.6	2	0	24	1 / 9	93.4				PF	RACTICE S	QUAD				
12/10	@ N.Y. Giants	30	20	332	66.7%	11.1	3	0	81t	0 / 0	137.1				PF	RACTICE S	QUAD				
12/17	@ Oakland	27	18	212	66.7%	7.9	0	2	40	2/8	59.5	9.5 PRACTICE SQUAD									
12/24	SEATTLE	34	21	182	61.8%	5.4	0	2	33	4 / 27	51.3	1.3 PRACTICE SQUAD									
12/31	@ Philadelphia																				
	2017 Totals	460	291	3,146	63.3%	6.8	21	13	81t	31 / 178	86.7										
	Career Totals	919	602	6,813	65.5%	7.4	44	17	83t	56 / 321	95.8	104	61	779	58.7%	7.5	4	6	36	5 / 23	71.0

						Cooper	Rush				
		ATT	COMP	YDS	PCT	YDS/ATT	TD	INT	LG	SACKS	RATING
9/10	N.Y. Giants					INACT	IVE				
9/17	@ Denver					INACT	IVE				
9/25	@ Arizona					INACT	IVE				
10/1	L.A. RAMS					INACT	IVE				
10/8	GREEN BAY					INACT	IVE				
10/22	@ San Francisco	2	1	2	50.0%	1.0	0	0	2	0/0	56.3
10/29	@ Washington					DID NOT	PLAY				
11/5	KANSAS CITY					DID NOT	PLAY				
11/12	@ Atlanta					DID NOT	PLAY				
11/19	PHILADELPHIA	1	0	0	0.0%	0.0	0	0	0	0/0	39.6
11/23	L.A. CHARGERS					DID NOT	PLAY				
11/30	WASHINGTON					DID NOT	PLAY				
12/10	@ N.Y. Giants					DID NOT	PLAY				
12/17	@ Oakland					DID NOT	PLAY				
12/24	SEATTLE					DID NOT	PLAY				
12/31	@ Philadelphia										
	2017 Totals	3	1	2	33.3%	0.7	0	0	2	0/0	42.4
	Career Totals	3	1	2	0	0.7	0	0	2	0/0	42.4

2017 INDIVIDUAL KICKING

PUNTING

						Chris	Jone	s			
									OPP	RET	
		NO.	YDS	AVG	TB	IN20	LG	BL	RET	YDS	NET
9/10	N.Y. Giants	4	139	34.8	0	4	40	0	1	1	34.5
9/17	@ Denver	5	249	49.8	1	2	62	0	2	20	41.8
9/25	@ Arizona	7	311	44.4	0	4	56	0	2	4	43.9
10/1	L.A. RAMS	3	141	47.0	0	1	55	0	3	20	40.3
10/8	GREEN BAY	1	38	38.0	0	1	38	0	0	0	38.0
10/22	@ San Francisco	3	142	47.3	0	1	56	0	1	10	44.0
10/29	@ Washington	3	137	45.7	0	1	51	0	1	-1	46.0
11/5	KANSAS CITY	5	195	39.0	0	4	50	0	2	0	39.0
11/12	@ Atlanta	4	171	42.8	1	2	58	0	0	0	37.8
11/19	PHILADELPHIA	5	234	46.8	0	3	61	0	0	0	46.8
11/23	L.A. CHARGERS	5	208	41.6	0	4	57	0	0	0	41.6
11/30	WASHINGTON	5	211	42.2	0	1	45	0	1	4	41.4
12/10	@ N.Y. Giants	4	190	47.5	1	1	58	0	1	-3	43.3
12/17	@ Oakland	2	86	43.0	0	0	43	0	0	0	43.0
12/24	SEATTLE	2	100	50.0	0	1	51	0	1	9	45.5
12/31	@ Philadelphia										
	2017 Totals	58	2,552	44.0	3	30	62	0	15	64	41.9
	Career Totals	341	15,351	45.0	17	143	66	3	131	1,020	40.7

KICKING

									·····						
			CO	WBO	YS					OPPO	NENTS	3			
		FIELD GOALS	11-19	20-29	30-39	40-49	50+	TOTAL	FIELD GOALS	11-19	20-29	30-39	40-49	50+	TOTAL
9/10	N.Y. Giants	Bailey (21,48,42,36)	0-0	1-1	1-1	2-2	0-0	4-4	Rosas (25)	0-0	1-1	0-0	0-0	0-0	1-1
9/17	@ Denver	Bailey (56)	0-0	0-0	0-0	0-0	1-1	1-1	McManus (49M)	0-0	0-0	0-0	0-1	0-0	0-1
9/25	@ Arizona								Dawson (36M,37)	0-0	0-0	1-2	0-0	0-0	1-2
10/1	L.A. RAMS	Bailey (34)	0-0	0-0	1-1	0-0	0-0	1-1	Zuerlein (49,44,44,30,28,43,33)	0-0	1-1	2-2	4-4	0-0	7-7
10/8	GREEN BAY	Bailey (43)	0-0	0-0	0-0	1-1	0-0	1-1	Crosby (22)	0-0	1-1	0-0	0-0	0-0	1-1
10/22	@ San Francisco								Gould (42)	0-0	0-0	0-0	1-1	0-0	1-1
10/29	@ Washington	Nugent (49M,36,48,27,37)	0-0	1-1	2-2	1-2	0-0	4-5	Rose (38,42,36B)	0-0	0-0	1-2	1-1	0-0	2-3
11/5	KANSAS CITY								Butker (38)	0-0	0-0	1-1	0-0	0-0	1-1
11/12	@ Atlanta	Nugent (38M)	0-0	0-0	0-1	0-0	0-0	0-1	Bryant (50,29)	0-0	1-1	0-0	0-0	1-1	2-2
11/19	PHILADELPHIA	Nugent (48,27,47)	0-0	1-1	0-0	2-2	0-0	3-3	Elliott (34M)	0-0	0-0	0-1	0-0	0-0	0-1
11/23	L.A. CHARGERS								Novak (35M,22)	0-0	1-1	0-1	0-0	0-0	1-2
11/30	WASHINGTON	Bailey (24)	0-0	1-1	0-0	0-0	0-0	1-1							
12/10	@ N.Y. Giants	Bailey (21,53M,50M)	0-0	1-1	0-0	0-0	0-2	1-3	Rosas (39)	0-0	0-0	1-1	0-0	0-0	1-1
12/17	@ Oakland	Bailey (45,19)	1-1	0-0	0-0	1-1	0-0	2-2	Tavecchio (39M,39)	0-0	0-0	1-2	0-0	0-0	1-2
12/24	SEATTLE	Bailey (34,51,51,39,34M,48M)	0-0	0-0	2-3	0-1	2-2	4-6							
12/31	@ Philadelphia														
	2017 Totals		1-1	5-5	6-8	7-9	3-5	22-28		0-0	5-5	7-12	6-7	1-1	19-25

2017 INDIVIDUAL PUNT RETURNS

			R	yan S	witze	er			С	ole B	easle	У	
		NO.	YDS	AVG	FC	LG	TD	NO.	YDS	AVG	FC	LG	TD
9/10	N.Y. Giants	1	0	0.0	2	0	0						
9/17	@ Denver	1	19	19.0	0	19	0						
9/25	@ Arizona	4	43	10.8	1	21	0						
10/1	L.A. RAMS	1	0	0.0	0	0	0						
10/8	GREEN BAY	1	-1	-1.0	1	-1	0						
10/22	@ San Francisco	1	0	0.0	1	0	0						
10/29	@ Washington	2	19	9.5	0	11	0						
11/5	KANSAS CITY	2	1	0.5	1	1	0	0	0	0.0	1	0	0
11/12	@ Atlanta	1	11	11.0	0	11	0						
11/19	PHILADELPHIA	3	0	0.0	0	2	0	0	0	0.0	1	0	0
11/23	L.A. CHARGERS												
11/30	WASHINGTON	2	88	44.0	0	83t	1	0	0	0.0	3	0	0
12/10	@ N.Y. Giants	2	17	8.5	1	10	0	2	19	9.5	0	15	0
12/17	@ Oakland	2	15	7.5	1	8	0						
12/24	SEATTLE	5	32	6.4	0	11	0						
12/31	@ Philadelphia												
	2017 Totals	28	244	8.7	8	83t	1	2	19	9.5	5	15	0
	Career Totals	28	244	8.7	8	83t	1	27	159	5.9	34	22	0

2016 INDIVIDUAL KICKOFF RETURNS

			Rya	n Swi	tzer			Ro	d Sm	ith	
		NO.	YDS	AVG	LG	TD	NO.	YDS	AVG	LG	TD
9/10	N.Y. Giants	2	42	21.0	25	0					
9/17	@ Denver										
9/25	@ Arizona	1	18	18.0	18	0					
10/1	L.A. RAMS	3	78	26.0	28	0					
10/8	GREEN BAY	1	25	25.0	25	0					
10/22	@ San Francisco	1	6	6.0	6	0					
10/29	@ Washington										
11/5	KANSAS CITY										
11/12	@ Atlanta	2	51	25.5	33	0					
11/19	PHILADELPHIA	4	147	36.8	61	0	1	20	20.0	20	0
11/23	L.A. CHARGERS	4	102	25.5	33	0					
11/30	WASHINGTON										
12/10	@ N.Y. Giants	2	50	25.0	28	0					
12/17	@ Oakland	1	22	22.0	22	0					
12/24	SEATTLE	2	45	22.5	27	0					
12/31	@ Philadelphia										
	2017 Totals	23	586	25.5	61	0	1	20	20.0	20	0
	Career Totals	23	586	25.5	61	0	4	56	14.0	20	0

2017 INDIVIDUAL INTERCEPTION RETURNS

			Anth	ony B	rown		Jourdan Lewis						Byr	on Jo	nes			Je	ff Hea	th	
		NO.	YDS	AVG	LG	TD	NO.	YDS	AVG	LG	TD	NO.	YDS	AVG	LG	TD	NO.	YDS	AVG	LG	TD
9/10	N.Y. Giants	1	0	0.0	0	0	INAC	CTIVE/I	NJUREI	D-Ham	string										
9/17	@ Denver						1	25	25.0	25	0										
9/25	@ Arizona																				
10/1	L.A. RAMS																				
10/8	GREEN BAY																				
10/22	@ San Francisco											1	21	21.0	21t	1					
10/29	@ Washington																				
11/5	KANSAS CITY																1	3	3.0	3	0
11/12	@ Atlanta																				
11/19	PHILADELPHIA																INAC [*]	TIVE/IN	JURED	-Concu	ussion
11/23	L.A. CHARGERS																				
11/30	WASHINGTON	1	16	16	16	0											1	14	14.0	14	0
12/10	@ N.Y. Giants																1	3	3.0	3	0
12/17	@ Oakland																				
12/24	SEATTLE																				
12/31	@ Philadelphia																				
	2017 Totals	2	16	8.0	16	0	1	25	25.0	25	0	1	21	21.0	21t	1	3	20	6.7	14	0
	Career Totals	3	16	5.3	16	0	2	25	12.5	25	0	2	21	21.0	21t	1	7	58	8.3	19	0

			Xavi	er Wo	ods			S	ean Le	e	
		NO.	YDS	AVG	LG	TD	NO.	YDS	AVG	LG	TD
9/10	N.Y. Giants										
9/17	@ Denver										
9/25	@ Arizona										
10/1	L.A. RAMS						INAC	CTIVE/II	NJUREI	D-Ham	string
10/8	GREEN BAY						INAC	CTIVE/II	NJUREI	D-Ham	string
10/22	@ San Francisco										
10/29	@ Washington										
11/5	KANSAS CITY										
11/12	@ Atlanta	1	7	7.0	7	0					
11/19	PHILADELPHIA						INAC	CTIVE/II	NJUREI	D-Ham	string
11/23	L.A. CHARGERS						INAC	TIVE/II	NJUREI	D-Ham	string
11/30	WASHINGTON						INAC	CTIVE/II	NJUREI	D-Ham	string
12/10	@ N.Y. Giants						1	9	9.0	9	0
12/17	@ Oakland										
12/24	SEATTLE										
12/31	@ Philadelphia										
	2017 Totals	1	7	7.0	7	0	1	9	9.0	9	0
	Career Totals	1	7	7.0	7	0	13	314	24.2	74	2

2017 INDIVIDUAL FUMBLE RECOVERIES

			Mali	ek Co	llins			Xavi	er Wo	ods		De	eMarc	us La	wren	се		Tyron	e Cra	wford	
		NO.	YDS	AVG	LG	TD	NO.	YDS	AVG	LG	TD	NO.	YDS	AVG	LG	TD	NO.	YDS	AVG	LG	TD
9/10	N.Y. Giants																				
9/17	@ Denver	1	6	6.0	6	0															
9/25	@ Arizona																				
10/1	L.A. RAMS																				
10/8	GREEN BAY																				
10/22	@ San Francisco						1	6	6.0	6	0	1	0	0.0	0	0	1	0	0.0	0	0
10/29	@ Washington											1	0	0.0	0	0					
11/5	KANSAS CITY																				
11/12	@ Atlanta																				
11/19	PHILADELPHIA																				
11/23	L.A. CHARGERS																				
11/30	WASHINGTON	1	0	0.0	0	0															
12/10	@ N.Y. Giants																				
12/17	@ Oakland																				
12/24	SEATTLE																				
12/31	@ Philadelphia																				
	2017 Totals	2	6	3.0	6	0	1	6	6.0	6	0	2	0	0.0	0	0	1	0	0.0	0	0
	Career Totals	3	6	2.0	6	0	1	6	6.0	6	0	2	0	0.0	0	0	3	0	0.0	0	0

			Bené	Benw	ikere		Loui	s-Phil	ippe L	.adou	ceur
		NO.	YDS	AVG	LG	TD	NO.	YDS	AVG	LG	TD
9/10	N.Y. Giants		11	NACTIV	E						
9/17	@ Denver		11	NACTIV	E						
9/25	@ Arizona										
10/1	L.A. RAMS										
10/8	GREEN BAY										
10/22	@ San Francisco										
10/29	@ Washington	1	0	0.0	0	0					
11/5	KANSAS CITY										
11/12	@ Atlanta										
11/19	PHILADELPHIA										
11/23	L.A. CHARGERS										
11/30	WASHINGTON						1	0	0.0	0	0
12/10	@ N.Y. Giants										
12/17	@ Oakland										
12/24	SEATTLE										
12/31	@ Philadelphia	I									
	2017 Totals	1	0	0.0	0	0	1	0	0.0	0	0
	Career Totals	2	0	0.0	0	0	2	0	0.0	0	0

							Richard A	sh								Chid	obe Awu	zie			
			TA	CKLE	S			TKL/	QB	PASS	FOR		TA	CKLE	S			TKL/	QB	PASS	FOR
		SOLO) - A	ASST.	'	TOTAL	SKS	LOSS	PRES	DEF.	FUM.	SOLO	- A	SST.		TOTAL	SKS	LOSS	PRES	DEF.	FUM.
9/10	N.Y. Giants					PF	RACTICE SC	QUAD				4	-	0		4					
9/17	@ Denver					PF	RACTICE SC	QUAD													
9/25	@ Arizona					PF	RACTICE SC	QUAD								INACTIVE/I	NJURED-H	lamstring			
10/1	L.A. RAMS					PF	RACTICE SC	QUAD								INACTIVE/I	NJURED-H	lamstring			
10/8	GREEN BAY						SIGNED 10/	/21				2	-	0		2					
10/22	@ San Francisco	0	-	1		1			1	1						INACTIVE/I	NJURED-H	lamstring			
10/29	@ Washington	1	-	0		1		1(-3)								INACTIVE/I	NJURED-H	lamstring			
11/5	KANSAS CITY								1							INACTIVE/I	NJURED-H	lamstring			
11/12	@ Atlanta	1	-	1		2										INACTIVE/I	NJURED-H	lamstring			
11/19	PHILADELPHIA	1	-	0		1		1(-2)	1												
11/23	L.A. CHARGERS	1	-	1		2															
11/30	WASHINGTON	1	-	1		2						2	-	1		3				3	
12/10	@ N.Y. Giants	2	-	2		4						3	-	1		4				2	
12/17	@ Oakland	0	-	1		1			1			4	-	2		6				1	1
12/24	SEATTLE					INACTI	VE/INJURE	D-Shoulder	r			3	-	2		5					
12/31	@ Philadelphia																				
	2017 Totals	7	-	7		14		2(-5)	4	1		18	-	6		24				6	1
	Career Totals	9	-	10		19		3(-6)	4	1		18	-	6		24			,	6	1

			Ве	né Benwik	ere								Antl	nony Brov	wn			
		TACKLES			TKL/	QB	PASS	FOR		TA	CKL	ΞS		•	TKL/	QB	PASS	FOR
		SOLO - ASST	- TOTAL	SKS	LOSS	PRES	DEF.	FUM.	SOLO	- /	ASST		TOTAL	SKS	LOSS	PRES	DEF.	FUM.
9/10	N.Y. Giants			INACTIVE					0	-	1		1				1	
9/17	@ Denver			INACTIVE					7	-	0		7				1	
9/25	@ Arizona								1	-	2		3					
10/1	L.A. RAMS								3	-	2		5		1(-2)		1	
10/8	GREEN BAY								4	-	0		4					
10/22	@ San Francisco								6	-	0		6					
10/29	@ Washington								3	-	1		4					
11/5	KANSAS CITY								4	-	0		4		1(-1)			
11/12	@ Atlanta								4	-	0		4				2	
11/19	PHILADELPHIA								3	-	0		3			1	1	
11/23	L.A. CHARGERS			INACTIVE					2	-	0		2					
11/30	WASHINGTON			INACTIVE					1	-	0		1				1	
12/10	@ N.Y. Giants								1	-	0		1					
12/17	@ Oakland								1	-	3		4				3	1
12/24	SEATTLE								0	-	2		2					
12/31	@ Philadelphia																	
	2017 Totals								40	-	11		51		2(-3)	1	10	1
	Career Totals	89 - 20 -	- 109	1.0(-9)	4(-9)	2	21	2	76	-	31		107		4(-12)	1	18	2

						T	aco Charl	ton								Ma	liek Collir	ıs			
			TΑ	CKL	ΞS			TKL/	QB	PASS	FOR		TA	CKL	ES			TKL/	QB	PASS	FOR
		SOLO) - /	ASST	·	TOTAL	SKS	LOSS	PRES	DEF.	FUM.	SOLO	- /	ASST	·	TOTAL	SKS	LOSS	PRES	DEF.	FUM.
9/10	N.Y. Giants											0	-	1		1			1		
9/17	@ Denver	0	-	1		1		1(-1)	1			2	-	0		2	0.5(-3)		1		
9/25	@ Arizona	1	-	0		1						2	-	1		3	2.0(-12)		2		
10/1	L.A. RAMS	0	-	1		1						1	-	0		1		1(-1)	1		
10/8	GREEN BAY											1	-	0		1					
10/22	@ San Francisco								2	1		2	-	1		3			3		
10/29	@ Washington	1	-	0		1						0	-	1		1			3		
11/5	KANSAS CITY	0	-	1		1	1.0(-3)												1		
11/12	@ Atlanta	1	-	0		1													1		
11/19	PHILADELPHIA	3	-	1		4													2		
11/23	L.A. CHARGERS											1	-	1		2			4		
11/30	WASHINGTON	2	-	0		2	1.0(-7)				1								1		
12/10	@ N.Y. Giants	3	-	0		3			2												
12/17	@ Oakland								3									1(-3)	2		
12/24	SEATTLE	1	-	0		1	1.0(-4)		2			3	-	0		3		1(-2)	2		
12/31	@ Philadelphia																				
	2017 Totals	12	-	4		16	3.0(-14)	1(-1)	10	1	1	12	-	5		17	2.5(-15)	3(-6)	24		,
	Career Totals	12	-	4		16	3.0(-14)	1(-1)	10	1	1	30	-	18		48	7.5(-51)	4(-9)	38		1

						T	rone Craw	ford								J	ustin Durar	nt			
			TΑ	CKL	ES			TKL/	QB	PASS	FOR		TΑ	CKL	ES			TKL/	QB	PASS	FOR
		SOLC	- /	ASST		TOTAL	SKS	LOSS	PRES	DEF.	FUM.	SOLO	- /	ASST		TOTAL	SKS	LOSS	PRES	DEF.	FUM.
9/10	N.Y. Giants	2	-	0		2			1			1	-	0		1					
9/17	@ Denver	0	-	3		3			1												
9/25	@ Arizona	1	-	2		3	1.0(-6)		4			1	-	1		2			1		
10/1	L.A. RAMS	1	-	0		1		1(-1)	3			1	-	1		2		1(-4)			
10/8	GREEN BAY	1	-	1		2	1.0(-8)		1			0	-	1		1					
10/22	@ San Francisco	1	-	2		3	1.0(-8)		2							INACT	TIVE/INJURED	-Groin			
10/29	@ Washington	2	-	1		3	1.0(-8)		1		1					INACT	TIVE/INJURED	-Groin			
11/5	KANSAS CITY								3								INACTIVE				
11/12	@ Atlanta	1	-	1		2			1								INACTIVE				
11/19	PHILADELPHIA	0	-	1		1			3			2	-	0		2		1(-2)			
11/23	L.A. CHARGERS	1	-	0		1			1			5	-	1		6		1(-3)			
11/30	WASHINGTON	2	-	2		4			3	1						INACTIVE	E/INJURED-Co	oncussion			
12/10	@ N.Y. Giants	2	-	0		2			1						INA	CTIVE/IN	IJURED-Concu	ussion/IIIne	ess		
12/17	@ Oakland	2	-	1		3										INACTIVE	E/INJURED-Co	oncussion			
12/24	SEATTLE	2	-	2		4		1(-3)		1							INACTIVE				
12/31	@ Philadelphia																				
	2017 Totals	18	-	16		34	4.0(-30)	2(-4)	25	2	1	10	-	4		14	•	3(-9)	1		
	Career Totals	92	-	77		169	16.5(-111)	14(-26)	103	4	2	586	-	237		823	4.5(-18)	35(-85)	22	23	4

						K	(avon Frazi									Jeff Heath				
				CKL				TKL/		PASS	FOR			CKL			TKL/		PASS	
		SOLO) - <i>[</i>	ASST	· '	TOTAL	SKS	LOSS	PRES	DEF.	FUM.	SOLO	- /	ASST	 TOTAL	SKS	LOSS	PRES	DEF.	FUM.
9/10	N.Y. Giants	2	-	0		2						3	-	2	 5					
9/17	@ Denver	3	-	0		3						4	-	1	 5				1	1
9/25	@ Arizona	1	-	0		1						4	-	1	 5					
10/1	L.A. RAMS	3	-	0		3						8	-	0	 8					
10/8	GREEN BAY						INACTIVE					3	-	2	 5					
10/22	@ San Francisco	1	-	0		1					1	6	-	3	 9		1(-3)			
10/29	@ Washington											3	-	0	 3					
11/5	KANSAS CITY											1	-	0	 1				1	
11/12	@ Atlanta	1	-	0		1						5	-	1	 6			1		
11/19	PHILADELPHIA														INACTIVE	/INJURED-Co	oncussion			
11/23	L.A. CHARGERS											5	-	2	 7					
11/30	WASHINGTON	6	-	1		7		1(-3)				2	-	3	 5				1	
12/10	@ N.Y. Giants	3	-	1		4						8	-	1	 9				1	
12/17	@ Oakland	5	-	2		7		1(-4)				4	-	3	 7				1	1
12/24	SEATTLE	1	-	0		1						3	-	0	 3					
12/31	@ Philadelphia																			
	2017 Totals	26	-	4		30		2(-7)			1	59	-	19	 78		1(-3)	1	5	2
	Career Totals	26	-	6		32		2(-7)			1	141	-	59	 200		1(-3)	2	13	3

						Ant	hony Hite	chens									avid Irvino	1			
			TA	CKLE	ΞS	,		TKL/	QB	PASS	FOR		TA	CKL	ES			TKL/	QB	PASS	FOR
		SOLC) - /	ASST	:	TOTAL	SKS	LOSS	PRES	DEF.	FUM.	SOLO	- /	ASST		TOTAL	SKS	LOSS	PRES	DEF.	FUM.
9/10	N.Y. Giants					INACT	TIVE/INJURI	ED-Knee								RESE	RVE/SUSPEN	NDED			
9/17	@ Denver					INACT	TIVE/INJURI	ED-Knee								RESE	RVE/SUSPEN	NDED			
9/25	@ Arizona					INACT	IVE/INJURI	ED-Knee								RESE	RVE/SUSPEN	NDED			
10/1	L.A. RAMS					INACT	IVE/INJURI	ED-Knee								RESE	RVE/SUSPEN	NDED			
10/8	GREEN BAY	6	-	2		8				1		1	-	1		2	2.0(-15)		3	1	
10/22	@ San Francisco	4	-	1		5		3(-8)	1			1	-	0		1	1.0(-12)		1		1
10/29	@ Washington	4	-	0		4											2.0(-11)	1(-2)	3	1	
11/5	KANSAS CITY	4	-	3		7						2	-	0		2	1.0(-5)		1	1	
11/12	@ Atlanta	10	-	2		12		2(-2)				2	-	1		3		2(-5)			
11/19	PHILADELPHIA	5	-	0		5		1(-1)	1			0	-	1		1			1	1	
11/23	L.A. CHARGERS	8	-	1		9			1			0	-	3		3			6		
11/30	WASHINGTON	12	-	3		15		2(-2)									1.0(-8)		4	2	
12/10	@ N.Y. Giants	10	-	4		14				1	1					INACTIVE	/INJURED-Co	oncussion			
12/17	@ Oakland	3	-	3		6										INACTIVE	/INJURED-Co	oncussion			
12/24	SEATTLE	2	-	2		4			1							INACTIVE	/INJURED-Co	oncussion			
12/31	@ Philadelphia																				
	2017 Totals	68	-	21		89		8(-13)	4	2	1	6	-	6		12	7.0(-51)	3(-7)	19	6	1
	Career Totals	255	-	123		378	3.5(-26)	18(-37)	19	9	2	18	-	19		37	11.5(-84)	10(-27)	59	11	5

							Byron Jon	es								Datone Jone	s			
			TΑ	CKLE	S		-	TKL/	QB	PASS	FOR		TAC	KLES			TKL/	QB	PASS	FOR
		SOLC) - A	SST.		TOTAL	SKS	LOSS	PRES	DEF.	FUM.	SOLO	- AS	ST	TOTAL	SKS	LOSS	PRES	DEF.	FUM.
9/10	N.Y. Giants	2	-	0		2														
9/17	@ Denver	3	-	0		3				1										
9/25	@ Arizona	3	-	0		3				2										
10/1	L.A. RAMS	5	-	1		6		1(-1)	1	1										
10/8	GREEN BAY	2	-	4		6			1											
10/22	@ San Francisco	6	-	0		6			1											
10/29	@ Washington	2	-	1		3				1										
11/5	KANSAS CITY	5	-	1		6														
11/12	@ Atlanta	8	-	0		8		2(-2)												
11/19	PHILADELPHIA	4	-	1		5														
11/23	L.A. CHARGERS	4	-	2		6										SIGNED 11/26				
11/30	WASHINGTON	2	-	2		4										INACTIVE				
12/10	@ N.Y. Giants	2	-	5		7						1	-	2	3		1(-2)			
12/17	@ Oakland	1	-	1		2				1		1	-	1	2					
12/24	SEATTLE	2	-	0		2						0	-	2	2		1(-5)	1		
12/31	@ Philadelphia																			
	2017 Totals	51	-	18		69		3(-3)	3	6		5		8	13		2(-7)	1		
	Career Totals	184	-	63		247		8(-13)	3	28	1	59	- 2	27	86	9.0(-58)	9(-26)	36	6	

						DeM	arcus Lav	rence									Sean Lee				
			TΑ	CKLE	ES			TKL/	QB	PASS	FOR		TA	ACKLI	ΞS			TKL/	QB	PASS	FOR
		SOLC) - <i>F</i>	ASST		TOTAL	SKS	LOSS	PRES	DEF.	FUM.	SOLO	- ,	ASST		TOTAL	SKS	LOSS	PRES	DEF.	FUM.
9/10	N.Y. Giants	1	-	1		2	1.5(-10)	1(-1)	2			9	-	1		10		1(-2)			
9/17	@ Denver	3	-	2		5	2.0(-29)		4		1	9	-	2		11		1(-2)	1		
9/25	@ Arizona	2	-	0		2	3.0(-24)		7			9	-	2		11		1(-1)			
10/1	L.A. RAMS	2	-	2		4	1.0(-11)	1(-4)	2		1					INACTIVI	E/INJURED-H	lamstring			
10/8	GREEN BAY	0	-	1		1	1.0(-16)	1(-1)	1							INACTIVI	E/INJURED-H	lamstring			
10/22	@ San Francisco	1	-	2		3	1.0(-14)		1		1	4	-	4		8		2(-2)			
10/29	@ Washington						1.0(-11)		3			6	-	1		7			1		
11/5	KANSAS CITY	1	-	1		2			4			12	-	2		14		2(-6)			
11/12	@ Atlanta	3	-	2		5	1.0(-11)		3			1	-	0		1			1		
11/19	PHILADELPHIA	2	-	1		3		1(-2)	2	1						INACTIVI	E/INJURED-H	lamstring			
11/23	L.A. CHARGERS	1	-	3		4		1(-1)								INACTIVI	E/INJURED-H	lamstring			
11/30	WASHINGTON	2	-	0		2	2.0(-12)	1(-2)	5		1					INACTIVI	E/INJURED-H	lamstring			
12/10	@ N.Y. Giants	4	-	1		5			5			15	-	5		20		1(-9)		1	
12/17	@ Oakland	1	-	2		3			6			8	-	2		10		2(-4)	1		
12/24	SEATTLE	1	-	0		1	1.0(-22)		2			6	-	7		13		2(-9)			
12/31	@ Philadelphia																				
	2017 Totals	24	-	18		42	14.5(-160)	6(-11)	47	1	4	79	-	26		105		12(-35)	4	1	
	Career Totals	63	-	54		117	23.5(-239)	18(-46)	97	1	6	577	-	234		811	2.5(-16)	53(-131)	30	26	2

						Jo	ourdan Le							Justi	n March-Li	llard			
				CKL				TKL/		PASS			TACKL			TKL/	QB		FOR
		SOLO) - F	ASST	·	TOTAL	SKS	LOSS	PRES	DEF.	FUM.	SOLO	- ASST	 TOTAL	SKS	LOSS	PRES	DEF.	FUM.
9/10	N.Y. Giants					INACTIV	/E/INJURED	-Hamstrin	g										
9/17	@ Denver	3	-	0		3				1									
9/25	@ Arizona	5	-	1		6		1(-4)		1									
10/1	L.A. RAMS	2	-	0		2		1(-1)											
10/8	GREEN BAY	5	-	3		8				3					SIGNED 10/11				
10/22	@ San Francisco	4	-	0		4													
10/29	@ Washington														INACTIVE				
11/5	KANSAS CITY	2	-	1		3													
11/12	@ Atlanta									1					INACTIVE				
11/19	PHILADELPHIA	2	-	0		2													
11/23	L.A. CHARGERS	1	-	0		1				1					INACTIVE				
11/30	WASHINGTON	3	-	0		3													
12/10	@ N.Y. Giants	5	-	1		6				3									
12/17	@ Oakland	5	-	2		7				1									
12/24	SEATTLE	1	-	0		1									INACTIVE				
12/31	@ Philadelphia	1																	
	2017 Totals	38	-	8		46		2(-5)		11									
	Career Totals	38	-	8		46		2(-5)		11		15	- 7	 22		1(-2)		2	

					Be	enson May									Lewis Neal				
				ICKL			TKL/		PASS				CKLES			TKL/		PASS	
		SOL) - C	ASST	 TOTAL	SKS	LOSS	PRES	DEF.	FUM.	SOLO	- A	SST.	TOT.	AL SKS	LOSS	PRES	DEF.	FUM.
9/10	N.Y. Giants							2											
9/17	@ Denver	1	-	1	 2			1											
9/25	@ Arizona						1(-3)	1											
10/1	L.A. RAMS	1	-	1	 2			2											
10/8	GREEN BAY							1											
10/22	@ San Francisco					INACTIVE													
10/29	@ Washington	1	-	0	 1														
11/5	KANSAS CITY	0	-	1	 1								;	SIGNED 7	TO THE ACTIVE I	ROSTER '	11/8		
11/12	@ Atlanta	0	-	3	 3		1(-5)	1									1		
11/19	PHILADELPHIA	0	-	2	 2						0	-	4	4					
11/23	L.A. CHARGERS	0	-	2	 2			1			0	-	1	1		1(-2)	1		
11/30	WASHINGTON	3	-	1	 4			2			1	-	0	1			1		
12/10	@ N.Y. Giants	3	-	1	 4			2			0	-	2	2					
12/17	@ Oakland	1	-	0	 1										INACTIVE				
12/24	SEATTLE					1.0(-7)	1(-3)	2			0	-	1	1					
12/31	@ Philadelphia																		
	2017 Totals	10	-	12	 22	1.0(-7)	3(-11)	15			1	-	8	9		1(-2)	3		
	Career Totals	38	-	34	 72	9.0(-53)	14(-36)	30	1	2	1	-	8	9		1(-2)	3		

							Brian Pri	ice							Daniel Ross				
			TA	CKLE	S			TKL/	QB	PASS	FOR		TACKLES	;		TKL/	QB	PASS	FOR
		SOLO	- A	SST.		TOTAL	SKS	LOSS			FUM.	SOLO	- ASST	- TOTA	L SKS	LOSS	PRES		
9/10	N.Y. Giants								1										
9/17	@ Denver	0	-	2		2													
9/25	@ Arizona	2	-	2		4													
10/1	L.A. RAMS								1										
10/8	GREEN BAY								1										
10/22	@ San Francisco																		
10/29	@ Washington	0	-	1		1													
11/5	KANSAS CITY	0	-	1		1									SIGNED 11/11				
11/12	@ Atlanta					RES	ERVE/INJUR	RED-Knee							INACTIVE				
11/19	PHILADELPHIA														INACTIVE				
11/23	L.A. CHARGERS														INACTIVE				
11/30	WASHINGTON														INACTIVE				
12/10	@ N.Y. Giants														INACTIVE				
12/17	@ Oakland											0	- 1	1			1		
12/24	SEATTLE																		
12/31	@ Philadelphia																		
	2017 Totals	2	-	6		8	•		3	,		0	- 1	1	•	,	1		
	Career Totals	2	-	6		8			3			0	- 1	1			1		

						Orla	ndo Sca	ndrick								Ja	ylon Smit	h			
			TAC	CKLE	ES			TKL/	QB	PASS	FOR		TA	CKL	ES		,	TKL/	QB	PASS	FOR
		SOLO) - A	SST.		TOTAL	SKS	LOSS	PRES	DEF.	FUM.	SOLO	- /	ASST		TOTAL	SKS	LOSS	PRES	DEF.	FUM.
9/10	N.Y. Giants	1	-	0		1				1		6	-	3		9					1
9/17	@ Denver					INACT	ΓΙVΕ/INJURI	ED-Hand				10	-	4		14					
9/25	@ Arizona	4	-	0		4				1		6	-	3		9					
10/1	L.A. RAMS	2	-	2		4		1(-2)				11	-	2		13			1		
10/8	GREEN BAY	3	-	1		4				1		6	-	3		9					
10/22	@ San Francisco	1	-	1		2				2		5	-	2		7	1.0(-13)				1
10/29	@ Washington	6	-	1		7		2(-5)		1		2	-	1		3			1	1	
11/5	KANSAS CITY	6	-	0		6						3	-	0		3			1		
11/12	@ Atlanta	5	-	0		5				1		2	-	0		2		1(-1)	1		
11/19	PHILADELPHIA	2	-	0		2						3	-	1		4		1(-2)			
11/23	L.A. CHARGERS	2	-	2		4						6	-	0		6		1(-2)		1	
11/30	WASHINGTON											6	-	3		9					
12/10	@ N.Y. Giants					INAC	TIVE/INJUR	ED-Back				5	-	1		6					
12/17	@ Oakland					INAC	TIVE/INJUR	ED-Back				1	-	1		2					
12/24	SEATTLE					INAC	TIVE/INJUR	ED-Back				0	-	1		1					
12/31	@ Philadelphia																				
	2017 Totals	32	-	7		39		3(-7)		7		72	-	25		97	1.0(-13)	3(-5)	4	2	2
	Career Totals	336	-	86		422	11.5(-69)	18(-42)	6	73	8	72	-	25		97	1.0(-13)	3(-5)	4	2	2

																	
			(Charles Tap									Kyle Wilber				
		TACKL			TKL/		PASS				KLES			TKL/		PASS	
		SOLO - ASST	Γ TOTAL	SKS	LOSS	PRES	DEF.	FUM.	SOLO	- A	SST	TOTAL	SKS	LOSS	PRES	DEF.	FUM.
9/10	N.Y. Giants	0 - 1	1	1.0(-9)													
9/17	@ Denver	1 - 1	2						1	-	1	2					
9/25	@ Arizona			INACTIVE													
10/1	L.A. RAMS			INACTIVE													
10/8	GREEN BAY		RES	ERVE/INJUR	ED-Foot				0	-	1	1					
10/22	@ San Francisco								1	-	0	1			1		
10/29	@ Washington																
11/5	KANSAS CITY																
11/12	@ Atlanta																
11/19	PHILADELPHIA																
11/23	L.A. CHARGERS																
11/30	WASHINGTON																1
12/10	@ N.Y. Giants																
12/17	@ Oakland																
12/24	SEATTLE																
12/31	@ Philadelphia																
	2017 Totals	1 - 2	3	1.0(-9)					2	-	2	4			1		1
	Career Totals	1 - 2	3	1.0(-9)					69	-	35	104	3.5(-25)	3(-11)	20	1	3

						Da	mien Wil	son								Xav	ier Wood	s			
			TAC	CKLE	S			TKL/	QB	PASS	FOR		TA	CKLE	S			TKL/	QB	PASS	FOR
		SOLO	- A	SST.	'	TOTAL	SKS	LOSS	PRES	DEF.	FUM.	SOLO	- /	ASST.		TOTAL	SKS	LOSS	PRES	DEF.	FUM.
9/10	N.Y. Giants	4	-	0		4															
9/17	@ Denver	1	-	1		2						0	-	1		1					
9/25	@ Arizona	2	-	0		2				1		3	-	0		3				1	
10/1	L.A. RAMS	2	-	3		5			1			2	-	0		2				1	
10/8	GREEN BAY	2	-	0		2						1	-	0		1					
10/22	@ San Francisco	0	-	1		1	1.0(-1)		1										1		
10/29	@ Washington	1	-	1		2			1			4	-	0		4					
11/5	KANSAS CITY	4	-	1		5						2	-	0		2				1	
11/12	@ Atlanta	1	-	2		3						2	-	2		4					
11/19	PHILADELPHIA	0	-	1		1			1			4	-	1		5					
11/23	L.A. CHARGERS	1	-	0		1			1			2	-	0		2					
11/30	WASHINGTON	0	-	1		1						2	-	2		4			2		
12/10	@ N.Y. Giants	2	-	2		4						0	-	4		4		1(-2)	1	1	
12/17	@ Oakland	2	-	0		2						3	-	3		6					
12/24	SEATTLE	1	-	2		3						2	-	0		2					
12/31	@ Philadelphia																				
	2017 Totals	23	-	15		38	1.0(-1)		5	1	ĺ	27	-	13		40		1(-2)	4	4	ĺ
	Career Totals	53	-	27		80	1.5(-5)	6(-14)	9	2		27	-	13		40	•	1(-2)	4	4	

2017 SPECIAL TEAMS TACKLES

		Bené	Benw	ikere			Ar	itho	ny E	rown			Ka	von	Fra	zier			Jar	nes l	lanna	
		TACKLES	3	FUM	Blk			KLES	-	FUM	Blk		TACK	LES		FUM	Blk	-	TACKL	ES	FUM	Blk
		Solo - Ast -	Tot	For-Rec	Kck	Solo	- A	st	Tot	For-Rec	Kck	Solo	- Ast	T	ot F	or-Rec	Kck	Solo	- Ast	To	t For-Re	c Kck
9/10	N.Y. Giants	IN	ACTIV	E								1	- 1		2							
9/17	@ Denver	IN	ACTIV	E								1	- 1		2							
9/25	@ Arizona					1	- (0	- 1			1	- 0		1							
10/1	L.A. RAMS											1	- 0		1			1	- 0	1		
10/8	GREEN BAY													INAC	TIVE	Ε						
10/22	@ San Francisco											1	- 0		1	1 - 0						
10/29	@ Washington			0 - 1		1	- (0	1			1	- 1		2							
11/5	KANSAS CITY											1	- 0		1			1	- 0	1		
11/12	@ Atlanta																					
11/19	PHILADELPHIA																					
11/23	L.A. CHARGERS																					
11/30	WASHINGTON	IN	ACTIV	E																		
12/10	@ N.Y. Giants																					
12/17	@ Oakland					1	- (0	1	1 - 0												
12/24	SEATTLE																					
12/31	@ Philadelphia																					
	2017 Totals		-	0 - 1		3	- (0	3	1 - 0		7	- 3	1	10	1 - 0		2	- 0	2		
	Career Totals	•				5	:	2	7	1 - 0		11	- 3	1	14	1 - 0		23	- 10	33	3	

		Jeff Heath		Ву	ror	ı Jo	nes		L.P. L	ado	uceur		Jourdan Lewis
		TACKLES FUM BIK		TACKI	ES		FUM	Blk	TACKLES	;	FUM	Blk	TACKLES FUM BIK
		Solo - Ast Tot For-Rec Kck	Solo	- Ast		Tot	For-Rec	Kck	Solo - Ast	Tot	For-Rec I	Ck	Solo - Ast Tot For-Rec Kck
9/10	N.Y. Giants	0 - 1 1	2	- 0		2							INACTIVE/INJURED-Hamstring
9/17	@ Denver	1 - 0 1 1-0											
9/25	@ Arizona												
10/1	L.A. RAMS		2	- 1		3			0 - 1	1			
10/8	GREEN BAY												
10/22	@ San Francisco												
10/29	@ Washington		1	- 0		1							1 - 0 1
11/5	KANSAS CITY		1	- 0		1							
11/12	@ Atlanta	1 - 0 1											
11/19	PHILADELPHIA	INACTIVE/INJURED-Concussion											
11/23	L.A. CHARGERS												
11/30	WASHINGTON	2 - 0 2									0 - 1		
12/10	@ N.Y. Giants	1 - 0 1	3	- 0		3							
12/17	@ Oakland												
12/24	SEATTLE	0 - 1 1											
12/31	@ Philadelphia												
	2017 Totals	5 - 2 7 1-0	9	- 1		10			0 - 1	1	0 - 1		1 - 0 1
	Career Totals	33 - 11 44 2-0	13	- 3		16			14 - 15	26	0 - 1		1 - 0 1

		Justin Ma	arch-Lillard		K	eith	Sn	nith			F	Rod	Sm	nith			Ge	off S	Swa	im	
		TACKLES	FUM BIk		TACK	LES		FUM	Blk		TACK	LES		FUM	Blk		TACKL	ES		FUM	Blk
		Solo - Ast	Tot For-Rec Kck	Solo	- As	t	Tot	For-Rec	Kck	Solo	- Ast		Tot	For-Rec	Kck	Solo	- Ast	T	ot F	or-Rec	Kck
9/10	N.Y. Giants			0	- 1		1														
9/17	@ Denver									1	- 0		1								
9/25	@ Arizona			1	- 0		1			1	- 0		1								
10/1	L.A. RAMS			1	- 0		1			1	- 0		1								
10/8	GREEN BAY	SIGNE	O OCT. 11	1	- 0		1														
10/22	@ San Francisco	0 - 2	2																		
10/29	@ Washington	INA	CTIVE	1	- 0		1	1 - 0													
11/5	KANSAS CITY									2	- 0		2								
11/12	@ Atlanta	INA	CTIVE																		
11/19	PHILADELPHIA			1	- 0		1														
11/23	L.A. CHARGERS																				
11/30	WASHINGTON	0 - 1	1																		
12/10	@ N.Y. Giants	2 - 0	2	0	- 2		2														
12/17	@ Oakland			1	- 0		1	1 - 0													
12/24	SEATTLE	INA	CTIVE													0	- 1		1		
12/31	@ Philadelphia																				
	2017 Totals	2 - 3	5	6	- 3		9	2 - 0		5	- 0		5			0	- 1		1		
	Career Totals	2 - 3	5	13	- 7		20	2 0		7	- 3		10			0	- 1		1		

				Κy	/le	Wil	ber			[Dan	nie	n W	ilson			Х	avi	er W	oods	
			TΑ	CKĽ	ES		FUM	Blk		TΑ	CKL	ES		FUM	Blk		TAC	(LES	;	FUM	Blk
		Solo	-	Ast		Tot	For-Rec	Kck	Solo	-	Ast		Tot	For-Rec	Kck	Solo	- As	st	Tot	For-Rec	Kck
9/10	N.Y. Giants																				
9/17	@ Denver	1	-	1		2															
9/25	@ Arizona																				
10/1	L.A. RAMS	0	-	1		1			2	-	0		2								
10/8	GREEN BAY																				
10/22	@ San Francisco	1	-	1		2			2	-	0		2			1	- 0		1	0 - 1	
10/29	@ Washington																				
11/5	KANSAS CITY																				
11/12	@ Atlanta																				
11/19	PHILADELPHIA																				
11/23	L.A. CHARGERS	1	-	0		1															
11/30	WASHINGTON	2	-	1		3	1 - 0														
12/10	@ N.Y. Giants																				
12/17	@ Oakland								2	-	0		2								
12/24	SEATTLE																				
12/31	@ Philadelphia																				
	2017 Totals	5	-	4		9	1 - 0		6	-	0		6			1	- 0	-	1	0 - 1	
	Career Totals	21	-	14		35	2 - 1		13	-	8		21			1	- 0	_	1	0 - 1	

2017 SNAP COUNT

		9/10	9/17	9/25	10/1	10/8	10/22	10/29	11/5	11/12	11/19	11/23	11/30	12/10	12/17	12/24	12/31	Total S	inaps	Pct. S	naps
	OFFENSE	NYG	@ Den	@ Ari	LAR	GB	@ SF	@ Was	кс	@ Atl	PHI	LAC	WAS	@ NYG		SEA	@ Phi	Off.	ST	Off.	ST
	Total Plays-Off/ST	74 - 24	71 - 30		71 - 33		75 - 24	68 - 33	67 - 25	63 - 22	63 - 26	55 - 19	68 - 28	63 - 30	65 - 24	76 - 29		1,000	405	0.00/	0.00/
В	Moore, Kellen Prescott, Dak	0 - 0	0 - 0	0 - 0	0 - 0 71 - 0	0 - 0 74 - 0	0 - 0	60 0	67 0	62 0	60 0		68 0	62 0	65 0	76 0		0	0	0.0%	0.0%
Ø	Rush, Cooper	74 - 0 0 - 0	71 - 0	47 - 0 0 - 0	0 - 0	0 - 0	12 - 0 63 - 0	68 0 0 - 0	67 0 0 - 0	63 0	60 0 3 - 0	55 0 0 - 0	0 - 0	63 0	65 0 0 - 0	76 0 0 - 0		934 66	0	93.4% 6.6%	0.0%
	Elliott, Ezekiel	60 - 0	63 - 0	43 - 0	64 - 0	64 - 0	50 - 1	58 - 1	62 - 0	0 - 0	0 - 0	0 - 0	0 - 0	0 - 0	0 - 0	68 - 0		532	2	53.2%	0.5%
	McFadden, Darren	0 - 0	0 - 0	0 - 0	0 - 0	0 - 0	0 - 0	0 - 0	0 - 0	1 - 0	0 - 0	0 - 0				-		1	0	0.1%	0.0%
m	Morris, Alfred	8 - 0	1 - 0	0 - 0	3 - 0	5 - 0	9 - 0	6 - 0	1 - 0	l .		20 - 0	36 0	33 - 0	27 0	0 - 0		196	0	19.6%	0.0%
2	Smith, Keith	2 - 6	2 - 14	5 - 17	7 - 18	13 - 16	13 - 14	11 - 17	11 - 14	l .	1 - 19		7 - 17	9 - 17	10 13	16 - 13		116	223	11.6%	55.1%
	Smith, Rod	2 - 17	4 - 19	3 - 23	1 - 20	3 - 16	13 - 16	3 - 19	1 - 17	38 - 15	30 - 19	34 - 13	27 - 16	29 - 18	35 - 16	7 - 17		230	261	23.0%	64.4%
	Williams, Trey												0 - 0	0 - 0	0 - 0			0	0	0.0%	0.0%
	Beasley, Cole	52 - 0	57 - 0	25 - 0	31 - 0	37 - 0	34 - 1	27 - 0	45 - 2	41 - 0	32 - 2	42 - 0	38 - 3	29 - 3	41 - 0	45 - 1		576	12	57.6%	3.0%
	Brown, Noah	0 - 0	5 - 11	8 - 6	7 - 9	0 - 0	19 - 7	5 - 7	0 - 0	7 - 8		7 - 6	16 - 6	24 - 10	18 - 8	11 - 14		136	102	13.6%	25.2%
\mathbb{R}	Bryant, Dez	67 - 0	66 - 0	l	58 - 0	66 - 0	54 - 1	60 - 1	l	l		49 - 0		49 - 0	58 - 0	64 - 0		840	2	84.0%	0.5%
>	Butler, Brice	35 - 0	22 - 2		22 - 0	22 - 0	23 - 1	18 - 0	27 - 1	22 - 0		16 - 0	12 - 0	0 - 0	0 - 0	0 - 0		244	4	24.4%	1.0%
	Switzer, Ryan	2 - 8	6 - 10	2 - 11	8 - 11	3 - 10		12 - 9	0 - 6	6 - 8	4 - 10	l	0 - 5	2 - 8	4 - 8	3 - 11		65	127	6.5%	31.4%
	Williams, Terrance	38 - 0	49 - 0	33 - 0	47 - 0	55 - 0	41 - 0	41 - 0	55 - 0	45 - 0		32 - 0	47 - 0	35 - 0	41 - 0	59 - 0		658	0	65.8%	0.0%
	Hanna, James	21 - 6	9 - 16	14 - 11	30 - 12		23 - 6	14 - 8	10 - 8	10 - 11	32 - 11	7 - 11	19 - 8	20 - 7	12 - 7	10 - 6		251	141	25.1%	34.8%
쁘	Jarwin, Blake	0 - 0	0 - 0	0 - 0	0 - 0	0 - 0	0 - 0	0 - 0	0 - 0	4 - 9	0 - 0	0 - 0	0 - 0	0 - 0	0 - 0	0 - 0		4	9	0.4%	2.2%
-	Swaim, Geoff	9 - 12	0 - 15	7 - 18	4 - 14		22 - 10	17 - 12	10 - 12	l .	10 - 15				12 - 11	21 - 13		160	178	16.0%	44.0%
	Witten, Jason	74 - 5	71 - 3	47 - 4	71 - 4	73 - 5	63 - 6	68 - 9	66 - 4	62 - 2 17 - 2	60 - 3 63 - 3	55 - 0	68 - 6	63 - 7	65 - 4	76 - 7		982	69	98.2%	17.0%
	Bell, Byron Collins, La'el	0 - 5 74 - 5	0 - 3 71 - 3	47 - 4	0 - 4 71 - 4	0 - 5 74 - 5	0 - 0 75 - 5	0 - 0 68 - 8	0 - 0 67 - 4	17 - 2 63 - 2		0 - 0 55 - 0	0 - 6 68 - 0	0 - 7 63 - 0	24 - 4 65 - 2	73 - 7 76 - 7		1,000	50 52	17.7% 100.0%	12.3% 12.8%
	Cooper, Jonathan	0 - 0	0 - 0		71 - 4	74 - 4	75 - 5		67 - 4	l .		55 - 0	68 - 6	63 - 7	65 - 4	76 - 7		808	54	80.8%	13.3%
	Frederick, Travis	74 - 5	71 - 3	l	71 - 4	74 - 5	75 - 5	68 - 8	67 - 4	l		55 - 0	68 - 5	63 - 7	65 - 4	76 - 7		1,000	66	100.0%	
ᅙ	Green, Chaz	74 - 5	71 - 3	47 - 4	0 - 0	0 - 1	12 - 5	0 - 8	6 - 4	46 - 2	0 - 3	0 - 0	0 - 6	0 - 7	0 - 4	0 - 7		256	59	25.6%	14.6%
	Looney, Joe	0 - 5	0 - 3	0 - 4	2 - 4	0 - 5	12 - 5	0 - 8	1 - 4	0 - 2		36 - 0	3 - 6	0 - 7	2 - 4	0 - 7		56	67	5.6%	16.5%
	Martin, Zack	74 - 5	71 - 3	47 - 4	71 - 4	74 - 5	63 - 5	l	67 - 4	l		20 - 0	68 - 6	63 - 7	65 - 4	76 - 7		953	67	95.3%	16.5%
	Smith, Tyron	74 - 5	71 - 3	47 - 4	71 - 4	74 - 5	63 - 5	68 - 8	61 - 4	0 - 0	0 - 0	55 - 0	68 - 6	63 - 7	41 - 2	3 - 0		759	53	75.9%	13.1%
				•					•												
		9/10	9/17	9/25	10/1	10/8	10/22	10/29	11/5	11/12	11/19	11/23	11/30	12/10	12/17	12/24	12/31	Total S	naps	Pct. S	naps
	Defense	NYG	@ Den	@ Ari	LAR	GB	@ SF	@ Was	кс	@ Atl	PHI	LAC	WAS	@ NYG	@ Oak	SEA	@ Phi	Def	ST	Def	ST
	Total Plays-Def/ST	56 - 24		81 - 31	69 - 33		66 - 24	l	57 - 25	l		68 - 19		1	70 - 24	57 - 29		989	405		
	Ash, Richard	0 - 0	0 - 0	0 - 0	0 - 0	0 - 0	27 - 0	24 - 0	12 - 0	l		26 - 0	20 - 0	42 - 4	24 - 4	0 - 0		221	10	22.3%	2.5%
	Charlton, Taco	26 - 0			22 - 0	8 - 0	37 - 0	22 - 0		l		22 - 0		25 - 0	36 - 0	22 - 1		365	3	36.9%	0.7%
	Collins, Maliek	50 - 1		60 - 4 51 - 4	49 - 9 40 - 9	34 - 5 37 - 5	40 - 2 40 - 2	31 - 1 36 - 5	40 - 1 40 - 4	l .		39 - 6 32 - 6	37 - 4 35 - 2	57 - 3 46 - 3	61 - 4	44 - 3		661	58	66.1% 60.4%	14.3%
	Crawford, Tyrone Irving, David	23 - 1	37 - 8 0 - 0	0 - 0	0 - 0	45 - 5	36 - 2	36 - 5 36 - 5	l	l .		48 - 6	41 - 4	0 - 0	59 - 4	41 - 4 0 - 0		597 337	66 35	34.1%	16.3% 8.6%
	Jones, Datone	0 - 0	0 - 0	0 - 0	0 - 0	40 - 0	30 - 2	30 - 3	44 - 4	47 - 3	40 - 4	40 - 0	0 - 0	21 - 0	27 - 0	36 - 4		84	4	8.5%	1.0%
	Lawrence, DeMarcus	34 - 1	45 - 7	56 - 4	48 - 9	49 - 5	52 - 2	37 - 5	42 - 4	42 - 5	39 - 4	46 - 6	35 - 3	59 - 4	57 - 4	34 - 3		675	66	67.5%	16.3%
۲	Mayowa, Benson	29 - 0	40 - 0		35 - 0	23 - 0	0 - 0	27 - 0	19 - 0	l		36 - 0	26 - 2	41 - 1	4 - 0	22 - 0		383	3	38.3%	0.7%
	Moore, Damontre'	0 - 0	0 - 0	26 - 10		11 - 11	0 - 0		" "		20 0							58	32	5.8%	7.9%
	Neal, Lewis	0 - 0	0 - 0	0 - 0	0 - 0	0 - 0	0 - 0	0 - 0	0 - 0	18 - 0	24 - 0	19 - 0	19 - 0	27 - 1	0 - 0	4 - 0		111	1	11.1%	0.2%
	Paea, Stephen	39 - 1	46 - 8	31 - 0	29 - 1	0 - 0	0 - 0	0 - 0	0 - 0	0 - 0	0 - 0	0 - 0	0 - 0	0 - 0	0 - 0	0 - 0		145	10	14.5%	2.5%
	Price, Brian	10 - 0	33 - 0	17 - 4	21 - 8	14 - 0	25 - 0	20 - 4	9 - 3	0 - 0	0 - 0	0 - 0	0 - 0	0 - 0	0 - 0	0 - 0		149	19	14.9%	4.7%
	Ross, Daniel									0 - 0	0 - 0	0 - 0	0 - 0	0 - 0	9 - 0	18 - 1		27	1	2.7%	0.2%
	Tapper, Charles	11 - 2	25 - 7	0 - 0	0 - 0	0 - 0	0 - 0	0 - 0	0 - 0	0 - 0	0 - 0	0 - 0	0 - 0	0 - 0	0 - 0	0 - 0		36	9	3.6%	2.2%
	Durant, Justin	2 - 0	1 - 0	32 - 0	48 - 0	27 - 1	0 - 0	0 - 0	0 - 0	0 - 0	25 - 0	24 - 0	0 - 0	0 - 0	0 - 0	0 - 0		159	1	15.9%	0.2%
	Hitchens, Anthony	0 - 0	0 0	0 - 0	0 - 0	50 - 4	41 - 1	26 - 0	28 - 1	62 - 10	49 - 4	66 - 6	57 - 4	59 - 2	34 - 0	40 - 0		512	32	51.2%	7.9%
m	Lee, Sean	56 - 1	77 8	75 - 4	0 - 0	0 - 0	49 - 1	57 - 6	54 - 3	8 - 0	0 - 0	0 - 0	0 - 0	66 - 2	70 - 4	57 - 4		569	33	56.9%	8.1%
∣⊐	March-Lillard, Justin	0 - 0	0 - 0	0 - 0	0 - 0	0 - 0	0 - 5	0 - 0	0 - 7	0 - 0	0 - 5	0 - 0	0 - 7	0 - 10	0 - 9	0 - 0		0	43	0.0%	10.6%
	Smith, Jaylon Wilber, Kyle	36 - 0 0 - 19	68 0 3 27		69 - 9 2 - 29	33 - 0 13 - 22	32 - 0 7 - 18	l	17 - 0	50 - 0 4 - 20		38 - 0		30 - 0 0 - 22	22 - 0 1 - 20	14 - 0 0 - 22		560 39	10 335	56.0% 3.9%	2.5% 82.7%
	Wilson, Damien	17 - 19	23 - 27		27 - 29					l .				21 - 23	l .			314	337	31.4%	
	Awuzie, Chidobe	38 - 13	5 - 2	0 - 0	0 - 0	9 - 1	0 - 0	0 - 0	0 - 0	0 - 0		5 - 9			57 - 1			281	49	28.1%	12.1%
	Benwikere, Bené	0 - 0	0 - 0		0 - 8			l	l	0 - 10			l .	1	0 - 9			4	137	0.4%	33.8%
	Brown, Anthony	50 - 11	77 - 15	81 - 16	69 - 17									27 - 10				801	176	80.1%	43.5%
	Frazier, Kavon	18 - 18	10 19	22 23	22 19	0 0	6 - 16	1 - 19	1 - 17	13 - 15	11 - 19	0 - 13	21 - 18	35 - 19	29 - 15	18 - 18		207	248	20.7%	61.2%
8	Heath, Jeff	56 - 17	76 20	78 22	55 20	49 22	59 - 19	43 - 20	47 - 17	45 - 9	0 - 0	60 - 13	56 - 17	77 - 16	69 - 15	52 - 16		822	243	82.2%	60.0%
_	Jones, Byron	56 - 14	76 12	81 17	61 16	60 13	62 - 14	56 - 15	57 - 10	58 - 6	64 - 8	56 - 8	45 - 14	48 - 20	42 - 17	43 - 22		865	206	86.5%	50.9%
	Lewis, Jourdan	0 - 0		l	56 0									78 - 1				696	36	69.6%	8.9%
	Scandrick, Orlando	9 - 1		l .				l	l .	l			l .	0 - 0	l			613	42	61.3%	
	Woods, Xavier	0 - 13	34 17	43 14	16 20	21 17	15 - 11	37 - 19	24 - 15	32 - 15	64 - 16	27 - 12	46 - 16	63 - 6	54 - 5	28 - 5		504	201	50.4%	49.6%
		9/11	9/18	9/25	10/2	10/9	10/16	10/30	11/6	11/13	11/20	11/24	12/1	12/11	12/18	12/26	1/1/17	Total S	naps	Pct. S	naps
	Specialists	NYG	@ Den	@ Ari	LAR	GB	@ SF	@ Was	кс	@ Atl	PHI	LAC	WAS	@ NYG	@ Oak	SEA	@ Phi	S	-	s	Т
	Total Plays	24	30	31	33	27	24	33	25	l	26	19	28	30	24	40		37	- 1		00/
ည	Bailey, Dan	11	7	9	9	11	4	0	0	0	0	2	13	13	9	12		10	- 1	26.	
SPE(Jones, Chris Ladouceur, L.P.	9	8	11 11	8 7	6	8	11 11	9	7	8	5	11 11	11 11	7	9		12	- 1	34. 33.	
0)	Nugent, Mike	ð		l''	l	"	۱	16	9	4	7	0	["	l''	l	,		36	- 1	9.6	
				1		1		1				1 -	1	1		1		, ,	- 1	0.0	

2017 INDIVIDUAL PARTICIPATION

Player	9/10 NYG	9/17 @ Den	9/25 @ Ari	10/1 LAR	10/8 GB	10/22 @ SF	10/29 @ Was	11/5 KC	11/12 @ Atl	11/19 PHI	11/23 LAC	11/30 WAS	12/10 @ NYG	12/17 @ Oak	12/24 SEA	12/31 @ Phi	2017 GP - GS - DNP -
Ash, Richard	PS	PS	PS	PS	PS	Р.	P	P	P	Р.	P	P	DT	DT	I	@ 1 III	9 - 2 - 0 -
Awuzie, Chidobe	P	CB	ı	ı	P	i i	i	i	i	P	P	CB	CB	CB	P		9 - 4 - 0 -
Bailey, Dan	Р	Р	Р	Р	Р	Р	- 1	- 1	- 1	- 1	Р	Р	Р	Р	Р		11 - 0 - 0 -
Beasley, Cole	Р	WR	Р	Р	Р	WR	WR	Р	Р	WR	Р	Р	Р	Р	Р		15 - 4 - 0 -
Bell, Byron	Р	Р	Р	Р	Р	D	D	D	Р	LT	N	Р	Р	Р	Р		11 - 1 - 1 -
Benwikere, Bené	D	D	Р	Р	Р	Р	Р	Р	Р	Р	D	D	Р	Р	Р		11 - 0 - 0 -
Brown, Anthony	Р	CB	CB	CB	CB	CB	CB	CB	CB	CB	CB	Р	Р	Р	Р		15 - 10 - 0 -
Brown, Brian	Α	PS	PS	PS	PS	PS	PS	PS	PS	PS	PS	PS	PS	PS	PS		0 - 0 - 0 -
Brown, Noah	D	Р	Р	Р	D	Р	Р	- 1	Р	Р	Р	Р	Р	Р	WR		12 - 1 - 0 -
Bryant, Dez	WR	WR	WR	WR	WR	WR	WR	WR	WR	WR	WR	WR	WR	WR	WR		15 - 15 - 0 -
Butler, Brice	Р	Р	Р	Р	Р	Р	Р	Р	Р	Р	Р	Р	1	1	- 1		12 - 0 - 0 -
Carroll, Nolan	CB	CB	- 1	1	D	Α	Α	Α	Α	Α	Α	Α	Α	Α	Α		2 - 2 - 0 -
Charlton, Taco	Р	Р	Р	Р	Р	Р	Р	Р	Р	Р	Р	Р	Р	Р	Р		15 - 0 - 0 -
Collins, La'el	RT	RT	RT	RT	RT	RT	RT	RT	RT	RT	RT	RT	RT	RT	RT		15 - 15 - 0 -
Collins, Maliek	DT	DT	DT	DT	DT	DT	DT	DT	DT	DT	DT	DT	DT	DT	DT		15 - 15 - 0 -
Cooper, Jonathan	D	D	D	LG	LG	LG	LG	LG	LG	LG	LG	LG	LG	LG	LG		12 - 12 - 0 -
Crawford, Tyrone	Р	Р	DE	DE	DE	DE	DE	DE	DE	DE	DE	DE	DE	DE	DE		15 - 13 - 0 -
Durant, Justin	Р	Р	Р	WLB	Р	- 1	1	D	D	MLB	MLB	- 1	1	- 1	D		7 - 3 - 0 -
Edwards, Kadeem	PS	PS	PS	PS	PS	PS	PS	PS	PS	PS	PS	PS	PS	PS	PS		0 - 0 - 0 -
Elliott, Ezekiel	RB	RB	RB	RB	RB	RB	RB	RB	RES	RES	RES	RES	RES	RES	RB		9 - 9 - 0 -
Elliott, Jayrone	P	D	A	A	A	A	A	A	Α	A	A	Α	A	A	A		1 - 0 - 0 -
Frazier, Kavon	P	P	P	Р	ï	Р	Р	Р	Р	Р	Р	Р	Р	Р	P		14 - 0 - 0 -
Frederick, Travis	C	C	C	C	Ċ	C	C	C	C	C	C	C	C	C	C		15 - 15 - 0 -
Gathers, Rico	IR	IR	IR	IR	IR	IR	IR	IR	IR	IR	IR	IR	IR	IR	IR		0 - 0 - 0 -
Green, Aaron	Α	Α	A	A	Α	A	Α	Α	Α	A	Α	PS	PS	PS	Α		0 - 0 - 0 -
Green, Chaz	LG	LG	LG	N	P	P	P	P	LT	P	N	P	P	P	P		13 - 4 - 2 -
Hanna, James	TE	P	TE	TE	P.	Р	Р	TE	TE.	Р	P	TE.	Р	ΤE	P.		15 - 7 - 0 -
Heath, Jeff	SS	SS	SS	SS	SS	SS	SS	SS	SS	i i	SS	SS	SS	SS	SS		14 - 14 - 0 -
Hitchens, Anthony	I	I	I	I	MLB	MLB	MLB	MLB	MLB	SLB	SLB	MLB	MLB	MLB	MLB		11 - 11 - 0 -
Irving, David	RES	RES	RES	RES	DT	DT	DT	DT	DT	DT	DT	DT	1	1	1		8 - 8 - 0 -
Jarwin, Blake	PS	PS	PS	PS	PS	PS	D	D	P	D	D	D	D	D	D		1 - 0 - 0 -
Johnson, Tre'von	Α	Α	A	PS	PS	PS	PS	PS	PS	PS	PS	PS	PS	PS	PS		0 - 0 - 0 -
Jones, Byron	FS	FS	FS	FS	FS	FS	FS	FS	FS	FS	FS	FS	FS	FS	FS		15 - 15 - 0 -
Jones, Chris	P	P	P	P	Р	P	P	P	P	P	P	P	P	P	P		15 - 0 - 0 -
Jones, Datone	Α	A	A	Α	A	Α	A	A	A	A	A	D.	Р	Р	DT		6 - 1 - 0 -
Jones, Jarron	A	A	PS	PS	PS	PS	PS	PS	PS	PS	PS	PS	PS	PS	PS		0 - 0 - 0 -
Ladouceur, Louis-Philippe	P	P	P	P	Р	P	P	P	P	P	P	P	P	P	P		15 - 0 - 0 -
Lawrence, DeMarcus	DE	DE	DE	DE	DE	DE	DE	DE	DE	DE	DE	DE	DE	DE	DE		15 - 15 - 0 -
Lee. Sean	WLB	WLB	WLB	I	I	WLB	WLB	WLB	WLB	I	I	I	WLB	WLB	WLB		10 - 10 - 0 -
Lenoir, Lance	PS	PS	PS	PS	PS	PS	PS	PS	PS	PS	PS	PS	PS	PS	PS		0 - 0 - 0 -
Lewis, Jourdan	10	P	P	P	CB	P	P	CB	P	P P	P	P	CB	CB	CB		14 - 5 - 0 -
Looney, Joe	P	P	P	P	Р	P	P	P	P	P	P	P	P	P	P		15 - 0 - 0 -
Maponga, Stansly	A	A	A	A	A	A	PS	A	A	A	A	A	A	A	A		0 - 0 - 0 -
March-Lillard, Justin	A	A	A	A	A	P	D	P	D	P	Ď	P	P	P	Ď		6 - 0 - 0 -
Martin, Zack	RG	RG	RG	RG	RG	RG	RG	RG	RG	RG	RG	RG	RG	RG	RG		15 - 15 - 0 -
Mayowa, Benson	DE	DE	P	P	P	D	P	P	P	P	P	P	P	P	P		14 - 2 - 0 -
McFadden, Darren	D	D	D	D	D	D	D	D	P	D	D	Ā	A	A	A		1 - 0 - 0 -
Moore, Damontre'	RES	RES	P	P	P	D	A	A	A	A	A	A	A	A	A		3 - 0 - 0 -
Moore, Kellen	N	N	N	N	N	D	PS	PS	PS	PS	PS	PS	PS	PS	PS		0 - 0 - 5 -
Morris, Alfred	P	P	N	P	P	P	P	P	RB	RB	RB	RB	RB	RB	N		13 - 6 - 2 -
	PS	PS	PS	PS	PS	PS	PS	PS	P	P	P	P	P	D	P		
Neal, Lewis	PS	PS	PS												A		6 - 0 - 0 -
Nzeocha, Mark	DT	DT	DT	A DT	A	A IR	A IR	A IR	A	A IR	A	A	A IR	A IR	IR		4 - 4 - 0 -
Paea, Stephen									IR OB		IR OB	IR OB					
Price Price	QB P	QB P	QB P	QB P	QB P	QB P	QB P	QB P	QB	QB	QB	QB	QB	QB	QB		15 - 15 - 0 -
Price, Brian									IR D	IR D	IR D	IR D	IR D	IR P	IR P		2 - 0 - 0 -
Ross, Daniel	A	A	A	A	A	A	A	A	D	D P	D	D	D				1
Rush, Cooper	D	D	D	D	D	P	N CB	N	N		N	N	N	N	N		2 - 0 - 8 -
Scandrick, Orlando	CB	I	CB	CB	CB	CB	CB	CB	CB	CB	CB	CB	I	I DC	ı		11 - 11 - 0 -
Showers, Jameill	PS	A	PS	PS	PS	PS	PS	PS	PS	PS	PS	PS	PS	PS	PS		0 - 0 - 0 -
Skipper, Dan	PS	PS	A	A	A	<u>A</u>	A	<u>A</u>	A	A	A	A CLD	<u>A</u>	A	<u>A</u>		0 - 0 - 0 -
Smith, Jaylon	MLB	MLB	MLB	MLB	SLB	Р	Р	Р	Р	Р	P	SLB	P	Р	Р		15 - 6 - 0 -
	Р	P	Р	Р	FB	Р	Р	Р	Р	Р	FB	Р	FB	Р	P		15 - 3 - 0 -
	Р	P	P	P	Р	P	P	P	P	P	P	P	P	P	P		15 - 0 - 0 -
Smith, Rod			LT	LT	LT	LT	LT	LT	!	I	LT	LT	LT	LT	LT		13 - 13 - 0 -
Smith, Rod Smith, Tyron	LT	LT		Р	Р	Р	P	P		P	P	P	P	TE	P		14 - 1 - 0 -
Smith, Rod Smith, Tyron Swaim, Geoff	LT P	Р	P		-		Р	Р	Р	Р	Р	Р	Р	Р	Р		15 - 0 - 0 -
Smith, Rod Smith, Tyron Swaim, Geoff Switzer, Ryan	LT P	P P	Р	Р	Р	Р								100			
Smith, Rod Smith, Tyron Swaim, Geoff Switzer, Ryan Tapper, Charles	LT P P P	P P P	P D	P D	IR	IR	IR	IR	IR	IR.	IR.	IR.	IR.	IR.	IR		2 - 0 - 0 -
Smith, Rod Smith, Tyron Swaim, Geoff Switzer, Ryan Tapper, Charles Theaker, Nate	P P P PS	P P P PS	P D A	P D A	IR A	IR A	IR A	Α	Α	Α	Α	Α	Α	Α	IR A		2 - 0 - 0 - 0 - 0 -
Smith, Rod Smith, Tyron Swaim, Geoff Switzer, Ryan Tapper, Charles Theaker, Nate Thomas, Duke	P P P PS IR	P P P PS IR	P D A IR	P D A IR	IR A IR	IR A IR	IR A IR	A IR	A IR	A IR	A IR	A IR	A IR	A IR	IR A IR		2 - 0 - 0 - 0 - 0 - 0 - 0 - 0 - 0 -
Smith, Rod Smith, Tyron Swaim, Geoff Switzer, Ryan Tapper, Charles Theaker, Nate Thomas, Duke Vellano, Joe	P P P PS IR A	P P P PS IR A	P D A IR A	P D A IR A	IR A IR A	IR A IR A	IR A IR A	A IR A	A IR PS	A IR PS	A IR PS	A IR PS	A IR PS	A IR PS	IR A IR PS		2 - 0 - 0 - 0 - 0 - 0 - 0 - 0 - 0 - 0 - 0 -
Smith, Rod Smith, Tyron Swaim, Geoff Switzer, Ryan Tapper, Charles Theaker, Nate Thomas, Duke Vellano, Joe White, Marquez	P P PS IR A PS	P P PS IR A PS	P D A IR A PS	P D A IR A PS	IR A IR A PS	IR A IR A PS	IR A IR A PS	A IR A PS	A IR PS PS	A IR PS PS	A IR PS PS	A IR PS PS	A IR PS PS	A IR PS PS	IR A IR PS PS		2 - 0 - 0 - 0 - 0 - 0 - 0 - 0 - 0 - 0 - 0 -
Smith, Rod Smith, Tyron Swaim, Geoff Switzer, Ryan Tapper, Charles Theaker, Nate Thomas, Duke Vellano, Joe White, Marquez Wilber, Kyle	P P PS IR A PS P	P P PS IR A PS P	P D A IR A PS P	P D A IR A PS P	IR A IR A PS P	IR A IR A PS P	IR A IR A PS P	A IR A PS P	A IR PS PS P	A IR PS PS P	A IR PS PS P	A IR PS PS P	A IR PS PS P	A IR PS PS P	IR A IR PS PS P		2 - 0 - 0 - 0 - 0 - 0 - 0 - 0 - 0 - 0 - 0 -
Smith, Keith Smith, Rod Smith, Tyon Swaim, Geoff Switzer, Ryan Tapper, Charles Theaker, Nate Thomas, Duke Vellano, Joe White, Marquez Wilber, Kyle Williams, Teray	P P PS IR A PS P WR	P P PS IR A PS P WR	P D A IR A PS P WR	P D A IR A PS P WR	IR A IR A PS P WR	IR A IR A PS P WR	IR A IR A PS P WR	A IR A PS P WR	A IR PS PS P WR	A IR PS PS P WR	A IR PS PS P WR	A IR PS PS P WR	A IR PS PS P WR	A IR PS PS P	IR A IR PS PS P WR		2 - 0 - 0 - 0 - 0 - 0 - 0 - 0 - 0 - 0 - 0 -
Smith, Rod Smith, Tyron Swaim, Geoff Switzer, Ryan Tapper, Charles Theaker, Nate Thomas, Duke Vellano, Joe Wilte, Marquez Wilber, Kyle Williams, Terrance Williams, Trey	P P PS IR A PS P WR A	P P PS IR A PS P WR A	P D A IR A PS P WR A	P D A IR A PS P WR A	IR A IR A PS P WR A	IR A IR A PS P WR A	IR A IR A PS P WR A	A IR A PS P WR PS	A IR PS PS P WR PS	A IR PS PS P WR PS	A IR PS PS P WR PS	A IR PS PS P WR D	A IR PS PS P WR D	A IR PS PS P P D	IR A IR PS PS P WR PS		2 - 0 - 0 - 0 - 0 - 0 - 0 - 0 - 0 - 0 - 0 -
Smith, Rod Smith, Tyron Swaim, Geoff Switzer, Ryan Tapper, Charles Theaker, Nate Thomas, Duke Vellano, Joe White, Marquez Wilber, Kyle Williams, Terrance	P P PS IR A PS P WR	P P PS IR A PS P WR	P D A IR A PS P WR	P D A IR A PS P WR	IR A IR A PS P WR	IR A IR A PS P WR	IR A IR A PS P WR	A IR A PS P WR	A IR PS PS P WR	A IR PS PS P WR	A IR PS PS P WR	A IR PS PS P WR	A IR PS PS P WR	A IR PS PS P	IR A IR PS PS P WR		2 - 0 - 0 - 0 - 0 - 0 - 0 - 0 - 0 - 0 - 0 -

Position abbreviation indicates start

P - Played, N - Did Not Play, D - Deactivated, I - Deactivated/Injured, IR - Reserve/Injured, IRR - Reserve/Injured-Return, RET - Reserve/Retired, RE - Reserve/Exempt
PUP - Reserve/Physically Unable to Perform, PS - Practice Squad, A - Not on Roster, RES - Reserve/Suspended, NFI - Reserve/Non-Football Injury/Illness, DNR - Reserve/Did Not Report

GAME-BY-GAME STARTERS AND INACTIVES

|--|

Date	Opponent	WR	LT	LG	С	RG	RT	WR	QB	RB	TE	WR
9/10	NYG	Bryant	Smith	Green	Frederick	Martin	L. Collins	Williams	Prescott	E. Elliott	Witten	Hanna [^]
9/17	@ Den	Bryant	Smith	Green	Frederick	Martin	L. Collins	Williams	Prescott	E. Elliott	Witten	Beasley%
9/25	@ Ari	Bryant	Smith	Green	Frederick	Martin	L. Collins	Williams	Prescott	E. Elliott	Witten	Hanna [^]
10/1	LAR	Bryant	Smith	Cooper	Frederick	Martin	L. Collins	Williams	Prescott	E. Elliott	Witten	Hanna [^]
10/8	GB	Bryant	Smith	Cooper	Frederick	Martin	L. Collins	Williams	Prescott	E. Elliott	Witten	K. Smith@
10/22	@ SF	Bryant	Smith	Cooper	Frederick	Martin	L. Collins	Williams	Prescott	E. Elliott	Witten	Beasley%
10/29	@ Was	Bryant	Smith	Cooper	Frederick	Martin	L. Collins	Williams	Prescott	E. Elliott	Witten	Beasley%
11/5	KC	Bryant	Smith	Cooper	Frederick	Martin	L. Collins	Williams	Prescott	E. Elliott	Witten	Hanna [^]
11/12	@ Atl	Bryant	Green	Cooper	Frederick	Martin	L. Collins	Williams	Prescott	Morris	Witten	Hanna [^]
11/19	PHI	Bryant	Bell	Coooper	Frederick	Martin	L. Collins	Williams	Prescott	R. Smith	Witten	Beasley%
11/23	LAC	Bryant	Smith	Coooper	Frederick	Martin	L. Collins	Williams	Prescott	Morris	Witten	K. Smith@
11/30	WAS	Bryant	Smith	Cooper	Frederick	Martin	L. Collins	Williams	Prescott	Morris	Witten	Hanna [^]
12/10	@ NYG	Bryant	Smith	Cooper	Frederick	Martin	L. Collins	Williams	Prescott	Morris	Witten	K. Smith@
12/17	@ Oak	Bryant	Smith	Cooper	Frederick	Martin	L. Collins	Swaim&	Prescott	Morris	Witten	Hanna
12/24	SEA	Bryant	Smith	Cooper	Frederick	Martin	L. Collins	Williams	Prescott	E. Elliott	Witten	N. Brown%
12/31	@ Phi											

DEFENSE

Date	Opponent	DE	DT	DT	DE	SLB	MLB	WLB	СВ	СВ	SS	FS
9/10	NYG	Lawrence	M. Collins	Paea	Mayowa	Wilson	J. Smith	Lee	Carroll	Scandrick	Heath	B. Jones
9/17	@ Den	Lawrence	M. Collins	Paea	Mayowa	Awuzie*	J. Smith	Lee	Carroll	Brown	Heath	B. Jones
9/25	@ Ari	Lawrence	M. Collins	Paea	T. Crawford	Lewis*	J. Smith	Lee	Brown	Scandrick	Heath	B. Jones
10/1	LAR	Lawrence	M. Collins	Paea	T. Crawford	Wilson	J. Smith	Durant	Brown	Scandrick	Heath	B. Jones
10/8	GB	Lawrence	M. Collins	Irving	T. Crawford	Lewis*	J. Smith	Hitchens	Brown	Scandrick	Heath	B. Jones
10/22	@ SF	Lawrence	M. Collins	Irving	T. Crawford	Wilson	Hitchens	Lee	Brown	Scandrick	Heath	B. Jones
10/29	@ Was	Lawrence	M. Collins	Irving	T. Crawford	Wilson	Hitchens	Lee	Brown	Scandrick	Heath	B. Jones
11/5	KC	Lawrence	M. Collins	Irving	T. Crawford	Lewis*	Hitchens	Lee	Brown	Scandrick	Heath	B. Jones
11/12	@ Atl	Lawrence	M. Collins	Irving	T. Crawford	Wilson	Hitchens	Lee	Brown	Scandrick	Heath	B. Jones
11/19	PHI	Lawrence	M. Collins	Irving	T. Crawford	Hitchens	Durant	Wilson	Brown	Scandrick	Woods	B. Jones
11/23	LAC	Lawrence	M. Collins	Irving	T. Crawford	Hitchens	Durant	Wilson	Brown	Scandrick	Heath	B. Jones
11/30	WAS	Lawrence	M. Collins	Irving	T. Crawford	J. Smith	Hitchens	Woods*	Awuzie	Scandrick	Heath	B. Jones
12/10	@ NYG	Lawrence	M. Collins	Ash	T. Crawford	Woods*	Hitchens	Lee	<u>Lewis</u>	<u>Awuzie</u>	Heath	B. Jones
12/17	@ Oak	Lawrence	M. Collins	Ash	T. Crawford	Wilson	Hitchens	Lee	Lewis	<u>Awuzie</u>	Heath	B. Jones
12/24	SEA	Lawrence	M. Collins	D. Jones	T. Crawford	Woods*	Hitchens	Lee	<u>Lewis</u>	<u>Awuzie</u>	Heath	B. Jones
12/31	@ Phi											

INACTIVES

Date	Opponent							
9/10	NYG	Rush	McFadden	Benwikere	Lewis - I	Hitchens - I	Cooper	N. Brown
9/17	@ Den	Rush	McFadden	Benwikere	Scandrick-I	Hitchens - I	Cooper	J. Elliott
9/25	@ Ari	Rush	McFadden	Carroll - I	Awuzie - I	Hitchens - I	Cooper	Tapper
10/1	LAR	Rush	McFadden	Carroll - I	Awuzie - I	Hitchens - I	Lee - I	Tapper
10/8	GB	Rush	McFadden	Carroll - I	Frazier	Paea - I	Lee - I	N. Brown
10/22	@ SF	K. Moore	McFadden	Durant - I	Awuzie - I	D. Moore	Bell	Mayowa
10/29	@ Was	Bailey - I	McFadden	Durant - I	Awuzie - I	March-Lillard	Bell	<u>Jarwin</u>
11/5	KC	Bailey - I	McFadden	Durant	Awuzie - I	N. Brown - I	Bell	<u>Jarwin</u>
11/12	@ Atl	Bailey - I	T. Smith - I	Durant	Awuzie	March-Lillard	Swaim - I	Ross
11/19	PHI	Bailey - I	T. Smith - I	McFadden	Lee - I	Heath - I	<u>Jarwin</u>	Ross
11/23	LAC	Nugent	McFadden	Benwikere	Lee - I	March-Lillard	<u>Jarwin</u>	Ross
11/30	WAS	Tr. Williams	Durant - I	Benwikere	Lee - I	D. Jones	<u>Jarwin</u>	Ross
12/10	@ NYG	Tr. Williams	Durant - I	Scandrick - I	Butler - I	Irving - I	<u>Jarwin</u>	Ross
12/17	@ Oak	Tr. Williams	Durant - I	Scandrick - I	Butler - I	Irving - I	<u>Jarwin</u>	Neal
12/24	SEA	Ash	Durant - I	Scandrick - I	Butler - I	Irving - I	<u>Jarwin</u>	March-Lillard
12/31	@ Phi							

Rookies Underlined
I - Inactive due to injury

BIG PLAYS - RECEIVING

						20-PL	US YARI	PASSI	NG PLAY	s					
<u>Date</u> 9/10	<u>Opp.</u> NYG	Qtr 1 2 3 4	Prescott Prescott Prescott Prescott Prescott	Receiver Butler Williams Bryant E. Elliott	Yds 30 23 35 30	Down- Distance 2-7 NYG 33 3-6 Dal 25 2-8 Dal 20 2-7 Dal 34	Drive Result FG Punt Punt Punt	<u>Date</u> 9/10	<u>Opp.</u> NYG	<u>Qtr</u> 3 4	Passer Manning Manning	Receiver Lewis Engram	<u>Yds</u> 22 31	Down- Distance 3-11 NYG 24 1-10 NYG 10	Drive Result FG INT
9/17	@ Den	4	Prescott	Witten	28	2-13 Den 26	TD	9/17	@ Den	1 1	Siemian Siemian	D. Thomas E. Sanders	27 25	3-4 Den 28 2-10 Dal 45	TD TD
9/25	@ Ari	3 4 4	Prescott Prescott Prescott	Williams Butler Butler	22 37 53	2-10 Dal 25 2-8 Ari 37 1-10 Dal 25	Punt TD TD	9/25	@ Ari	1 1 1 3 4 4 4	Palmer Palmer Palmer Palmer Palmer Palmer Palmer Palmer	Gresham Ellington Ja. Brown Fitzgerald Fitzgerald Fitzgerald Golden	20 20 25 37 24 24 21	1-10 Ari 18 2-7 Dal 44 3-11 Da 25 1-10 Ari 46 3-18 Ari 33 1-5 Ari 18 2-17 Dal 31	TD TD TD TD FG Downs Downs
10/1	LAR	1 2 4	Prescott Prescott Prescott	Bryant E. Elliott Hanna	36 31 28	1-10 Dal 20 3-3 LA 47 1-10 LA 28	FG TD TD	10/1	LAR	1 3 4	Goff Goff Goff	Higbee Gurley Kupp	29 53 24	1-10 LA 27 1-10 LA 47 2-14 Dal 34	FG TD FG
10/8	GB	1 4	Prescott Prescott	Butler Multiple	49 28	3-13 Dal 22 2-10 Dal 25	TD Game	10/8	GB	1 3	Rodgers Rodgers	Kendricks Bennett	24 33	2-4 Dal 36 2-3 GB 32	TD FG
10/22	@ SF	1 2 3	Prescott Prescott Prescott	Beasley Bryant E. Elliott	24 27 72	1-10 Dal 25 2-7 SF 48 1-10 Dal 20	Punt TD TD	10/22	@ SF	1	Beathard	Goodwin	48	1-10 SF 10	Punt
10/29	@ Was	1	Prescott	Williams	25	2-2 Was 38	TD	10/29	@ Was	1 2 2 3	Cousins Cousins Cousins	Crowder Crowder Thompson Grant	41 26 26 25	2-7 Dal 45 2-4 Was 33 2-13 Dal 44 3-7 Was 24	TD BFG BFG Fumble
11/5	KC	1 2 2	Prescott Prescott Prescott	Williams Bryant Williams	27 21 56	2-15 KC 33 3-15 Dal 13 1-10 Dal 34	TD TD TD	11/5	KC	2 2 2	Smith Smith Smith	Kelce Thomas Hill	22 22 56	1-10 KC 36 1-10 KC 18 2-4 KC 43	TD Punt TD
11/12	@ Atl	2 4	Prescott Prescott	Butler Witten	30 21	3-10 Dal 31 2-12 Dal 15	Punt Downs	11/12	@ Atl	3 3	Ryan Ryan	Gabriel J. Jones	34 24	3-5 Atl 33 1-10 Atl 42	TD TD
11/19	PHI							11/19	PHI	1 1 3	Wentz Wentz Wentz	Barner Jeffery Celek	22 22 28	1-10 Dal 26 2-4 Phi 29 3-1 Phi 34	TD Punt TD
11/23	LAC	4	Prescott	Williams	38	2-3 Dal 32	INT	11/23	LAC	1 1 1 2 3 3 3 4	Rivers Rivers Rivers Rivers Rivers Rivers Rivers Rivers	Benjamin Allen Henry Henry Ekeler T. Williams T. Williams Allen	46 32 27 22 38 31 27 42	3-10 LAC 30 2-14 LAC 15 1-10 LAC 47 3-4 Dal 29 3-2 LAC 42 3-11 LAC 29 1-10 LAC 27 3-6 Dal 42	MFG Downs Downs FG TD TD TD
11/30	WAS	3	Prescott	Bryant	24	3-6 Was 42	TD	11/30	WAS	2 2 3	Cousins Cousins Cousins	Crowder Grant Grant	33 20 24	3-6 Was 40 3-3 Dal 20 3-16 Was 24	TD TD Punt
12/10	@ NYG	2 4 4 4	Prescott Prescott Prescott Prescott	Bryant Beasley Witten R. Smith	50 54 20 81	2-6 50 3-2 Dal 26 1-10 NYG 20 3-3 Dal 19	TD TD TD TD	12/10	@ NYG	2	Manning	Engram	35	1-10 NYG 44	TD
12/17		1	Prescott Prescott	Hanna Bryant	31 40	1-10 Dal 48 2-7 Oak 45	TD FG	12/17			Carr	Roberts	28	3-9 Oak 48	
12/24	SEA	3	Prescott	Bryant	33	1-10 Dal 44	INT	12/24	SEA	3	Wilson	Baldwin	20	3-7 Sea 25	TD
12/31	@ Phi				•			12/31	@ Phi				_		
			Total	31				I			Total	43	J		

bold indicates play resulted in a touchdown

BIG PLAYS - RUSHING

				DALLAS		10-PL	US YARI	RUSH	NG PLAY	s		OPPONENT			
<u>Date</u> 9/10	<u>Opp.</u> NYG	Qtr 2 2	Rusher E. Elliott Prescott	<u></u>	<u>Yds</u> 10 17	Down- <u>Distance</u> 1-10 Dal 35 1-10 Dal 49	Drive Result TD FG	<u>Date</u> 9/10	<u>Opp.</u> NYG	<u>Qtr</u> 2	Rusher Darkwa	<u> </u>	<u>Yds</u> 12	Down- <u>Distance</u> 1-10 NYG 9	Drive <u>Result</u> Punt
9/17	@ Den	4	Prescott		11	3-14 Den 18	Downs	9/17	@ Den	1 2 3	Anderson Charles Anderson		28 14 23	2-10 Den 33 2-4 Dal 45 2-10 Dal 23	MFG TD TD
9/25	@ Ari	2 2 3	E. Elliott Prescott E. Elliott		30 10 20	3-1 Dal 15 1-10 Ari 10 1-10 Ari 35	Punt TD TD	9/25	@ Ari		NONE				
10/1	LAR	1 1 2 3 3 4	E. Elliott E. Elliott Morris E. Elliott Prescott Prescott		15 10 70 16 12 12	2-1 LA 35 2-8 LA 23 1-10 Dal 25 2-10 Dal 14 2-8 Dal 27 3-10 Dal 40	FG TD TD Punt Punt Downs	10/1	LAR	1 3 3 3 4 4 4	Gurley Austin Austin Gurley Gurley Gurley Gurley Austin		11 14 14 17 16 12 11	1-10 LA 16 2-21 LA 10 2-5 LA 39 1-10 Dal 47 1-10 LA 10 2-8 Dal 43 1-10 Dal 31 2-16 Dal 26	FG Punt FG FG TD FG FG
10/8	GB	2 4 4 4	Prescott E. Elliott E. Elliott Prescott		21 25 11 11	3-5 Dal 48 1-10 Dal 25 1-10 50 3-2 GB 11	TD FG FG TD	10/8	GB	1 3 3 4 4	A. Jones A. Jones A. Jones A. Jones A. Jones A. Rodgers		13 13 22 10 15 18	2-3 GB 32 1-10 Dal 16 1-10 GB 17 4-1 GB 48 2-10 Dal 47 3-8 Dal 30	TD FG TD TD TD TD
10/22	@ SF	1 1 1 2 3 3 4 4 4	E. Elliott E. Elliott Prescott E. Elliott Morris E. Elliott E. Elliott Rush R. Smith		14 25 13 13 14 14 10 15 45	1-10 SF 20 1-10 SF 25 2-10 Dal 14 1-10 Dal 32 2-15 Dal 34 1-10 SF 45 2-6 SF 25 3-3 Dal 26 1-10 Dal 41	TD TD TD Half TD TD TD Downs Downs	10/22	@ SF	1 1 2 2 4	Hyde Beathard Hyde Hyde Hyde		12 16 12 16 14	1-10 SF 23 3-1 Dal 42 2-10 SF 40 1-10 Dal 23 2-12 SF 23	FG FG Fumble Fumble TD
10/29	@ Was	1 3 3 4	E. Elliott E. Elliott E. Elliott Prescott		13 12 14 10	1-10 Was 13 2-10 Was 45 1-10 Was 46 3-1 Dal 46		10/29	@ Was	2	Thompson Kelley		16 10	2-5 Dal 42 1-10 Was 25	BFG Game
11/5	KC	1 2 3 3 4	E. Elliott Prescott E. Elliott Prescott Morris		10 10 11 13 11	3-1 Dal 34 3-10 KC 10 2-3 Dal 42 2-10 KC 29 2-10 Dal 41	Punt TD TD TD TD TD	11/5	KC	1	Hill Hunt		12 19	2-10 KC 43 1-10 KC 49	FG TD
11/12	@ Atl	1 2 2 3 3 3	Prescott Prescott Prescott Morris Morris Morris		11 12 10 14 20 11	1-10 Atl 11 2-10 Dal 25 2-8 Dal 39 1-10 Dal 30 1-10 Dal 44 1-10 Atl 23	TD Fumble Fumble MFG MFG MFG	11/12	@ Atl	2 2 3 3 4 4	Coleman Gabriel Coleman Coleman Coleman Ward		19 15 17 18 13	2-10 Atl 35 1-10 Atl 20 1-10 Atl 25 1-10 Dal 33 2-6 Atl 47 2-2 Dal 32	TD Half TD TD FG FG
11/19	PHI	1 1 3 3	Morris Prescott Morris Morris		22 11 12 20	2-10 Dal 26 2-6 Phi 23 1-10 Dal 29 1-10 Dal 41	FG FG Punt Punt	11/19	PHI	3 3 4 4	Clement Ajayi Blount Clement		11 71 30 17	2-2 Dal 11 2-6 Phi 41 1-10 Phi 48 2-12 Phi 8	TD TD TD Punt
11/23	LAC		NONE					11/23	LAC	3	Gordon		11	1-10 LAC 41	TD
11/30	WAS	1 4 4 4	Prescott Morris Morris R. Smith		13 15 11 10	3-5 Dal 46 1-10 Dal 40 1-10 Was 45 1-10 Was 11		11/30	WAS	1	Perine		15	2-9 Was 34	Punt
12/10	@ NYG	4 4	R. Smith R. Smith		15 15	1-10 Dal 22 3-4 NYG 15	Punt TD	12/10	@ NYG	3 4	Gallman Gallman		13 10	1-10 NYG 22 3-4 NYG 42	Punt Punt
12/17	@ Oak	1 1 3 3	Morris Morris C. Jones Prescott		16 12 24 17	2-15 Dal 31 1-10 Oak 41 4-11 Dal 24 2-1 Oak 25	INT FG TD TD	12/17	@ Oak	3 3 3	Lynch Carr Lynch		11 32 19	1-10 Oak 21 3-6 Oak 47 2-10 Dal 21	TD TD TD
12/24	SEA	2	Prescott		13	2-4 Dal 37	FG	12/24	SEA	2 3 4	Wilson Wilson Rawls		14 10 15	2-4 Dal 25 3-9 Sea 22 2-2 Dal 37	TD TD TD
12/31	@ Phi							12/31	@ Phi				-		
			Total	55		bold indi	cates play	resulted	in a touchd	own	Total	47	J		

BIG PLAYS - RETURNS

30-PLUS YARD KICK RETURNS/10-PLUS YARD PUNT	RETURNS/10-PLUS BLOCKED KICK RETURNS
DALLAS	OPPONENT

				DALLAS							<u>s</u>	JPPONENT .			
<u>Date</u> 9/10	<u>Opp.</u> NYG	Qtr	KO/Punt NONE	Returner	Yds	Drive Start	Drive <u>Result</u>	<u>Date</u> 9/10	<u>Opp.</u> NYG	<u>Qtr</u>	KO/Punt NONE	Returner	<u>Yds</u>	Drive <u>Start</u>	Drive <u>Result</u>
9/17	@ Den	4	Punt	Switzer	19	Den 37	INT	9/17	@ Den	2	Punt	McKenzie	20	Den 49	TD
9/25	@ Ari	2	Punt	Switzer	21	Ari 33	TD	9/25	@ Ari		NONE				
10/1	LAR		NONE					10/1	LAR	2	ко	Cooper	66	Dal 35	FG
10/8	GB		NONE					10/8	GB		NONE				
10/22	@ SF		NONE					10/22	@ SF	1	Punt	Taylor	10	SF 24	Fumble
10/29	@ Was	2 4	Blocked FG Punt	Scandrick Switzer	86 11	Was 4 Dal 37	TD FG	10/29	@ Was		NONE				
11/5	KC		NONE					11/5	KC	3	КО	Thomas	30	KC 38	TD
11/12	@ Atl	2	KO Punt	Switzer Switzer	33 11	Dal 31 Dal 37	Punt Punt	11/12	@ Atl		NONE				
11/19	PHI	1 4	KO KO	Switzer Switzer	61 32	Phi 37 Dal 34	FG INT	11/19	PHI		NONE				
11/23	LAC	2	KO KO	Switzer Switzer	33 32	Dal 33 Dal 34	Punt Punt	11/23	LAC		NONE				
11/30	WAS	2	Punt	Switzer	83		TD	11/30	WAS		NONE				
12/10	@ NYG	3 4	Punt Punt	Beasley Switzer	15 10	Dal 26 Dal 28	Punt TD	12/10	@ NYG		NONE				
12/17	@ Oak		NONE					12/17	@ Oak	3	КО	Patterson	44	Oak 47	TD
12/24	SEA	2	Punt Punt	Switzer Switzer	10 11	Dal 37 Dal 31	FG INT	12/24	SEA		NONE				
12/31	@ Phi							12/31	@ Phi						
			Total	15							Total	5			
			Total	.0							Total	J			

	BIG PLAYS - RETURNS														
				20-	PLUS YAF	RD INTERO	Drive	OR 10-P	LUS YAR	D FL	IMBLE RET	JRN <u>OPPONENT</u>		Drive	Drive
<u>Date</u> 9/10	<u>Opp.</u> NYG	Qtr	INT/FUM NONE	Returner	<u>Yds</u>	Start	Result	<u>Date</u> 9/10	<u>Opp.</u> NYG	Qtr	INT/FUM NONE	Returner	<u>Yds</u>	Start	Result
9/17	@ Den	3	INT	J. Lewis	25	Den 39	TD	9/17	@ Den	3 4	INT INT	C. Harris A. Talib	23 103	Dal 23	TD TD
9/25	@ Ari		NONE					9/25	@ Ari		NONE				
10/1	LAR		NONE					10/1	LAR		NONE				
10/8	GB		NONE					10/8	GB	4	INT	D. Randall	21		TD
10/22	@ SF		NONE					10/22	@ SF		NONE				
10/29	@ Was	4	INT	B. Jones	21		TD	10/29	@ Was		NONE				
11/5	KC		NONE					11/5	KC		NONE				
11/12	@ Atl		NONE					11/12	@ Atl		NONE				
11/19	PHI		NONE					11/19	PHI	4	FUM	N. Bradham	37		TD
11/23	LAC		NONE					11/23	LAC	4	INT	D. King	90		TD
11/30	WAS		NONE					11/30	WAS		NONE				
12/10	@ NYG		NONE					12/10	@ NYG		NONE				
12/17	@ Oak		NONE					12/17	@ Oak		NONE				
12/24	SEA		NONE					12/24	SEA		INT	J. Coleman	30		TD
12/31	@ Phi							12/31	@ Phi						
			Total	2							Total	6			

SCORING PLAYS

					SCOR	ING PLAY					
			Clock	DALLAS Scoring Play	Score	I	<u>u</u>		Clock	OPPONENT Scoring Play	Score
<u>Date</u> 9/10	<u>Opp.</u> NYG	1 2 2 2 4	Time 6:25	(Plays-Net Yards, Time) Bailey 21 FG (9-51, 2:58) Bailey 48 FG (14-41, 7:38) Witten 12 pass from Prescott (Bailey kick) (6-65, 2:07) Bailey 42 FG (7-51, 1:14)	3-0 3-0 6-0 13-0 16-0 19-3	<u>Date</u> 9/10	<u>Opp.</u> NYG	<u>Qtr</u> 3	Time		<u>Dal - Opp</u> 16-3
9/17	@ Den	2 2 4	0:02	Bryant 3 pass from Prescott (Bailey kick) (2-3, 0:46) Bailey 56 FG (8-37, 1:36) Witten 28 pass from Prescott (Bailey kick) (6-39, 2:35)	7-7 10-21 17-35	9/17	@ Den	1 2 2 3 3 4	5:54 1:38 7:56	E. Sanders 10 pass from Siemian (McManus kick) (8-78, 3:45) C. Anderson 16 pass from Siemian (McManus kick) (14-81, 6:45 E. Sanders 6 pass from Siemian (McManus kick) (8-51, 2:42) Green 2 pass from Siemian (McManus kick) (15-75, 7:04) Anderson 23 run (McManus kick) (2-23, 0:14) Talib 103 interception return (McManus kick)	0-7 7-14 7-21 10-28 10-35 17-42
9/25	@ Ari	2 3 4 4	8:31 11:52	Prescott 10 run (Bailey kick) (3-33, 1:10) Bryant 15 pass from Prescott (Bailey kick) (4-46, 1:58) Butler 37 pass from Prescott (Bailey kick) (5-50, 2:53) Elliott 8 run (Bailey kick) (4-75, 1:38)	7-7 14-7 21-14 28-17	9/25	@ Ari	1 3 4	3:13	Ja. Brown 25 pass from Palmer (Dawson kick) (8-82, 5:01) Fitzgerald 15 pass from Palmer (Dawson kick) (3-54, 1:32) Dawson 37 FG (5-50, 2:53)	0-7 14-14 21-17
10/1	LAR	1 2 2 2 4	14:05 10:53 1:51	Bailey 34 FG (7-64, 3:30) E. Elliott 10 pass from Prescott (Bailey kick) (15-81, 8:02) E. Elliott 1 run (Bailey kick) (4-75, 1:46) Butler 10 pass from Prescott (Bailey kick) (9-75, 4:42) Hanna 28 pass from Prescott (pass failed) (5-75, 2:30)	3-0 10-3 17-6 24-13 30-32	10/1	LAR	1 2 2 2 3 3 4 4 4	12:39 6:33 0:00 7:26 2:59 11:56 9:41	Zuerlein 49 FG (9-53, 4:23) Zuerlein 44 FG (5-9, 1:26) Kupp 7 pass from Goff (Zuerlein kick) (5-18, 1:56) Zuerlein 44 FG (8-49, 1:51) Zuerlein 30 FG (8-54, 3:15) Gurley 53 pass from Goff (Zuerlein kick) (4-90, 1:59) Zuerlein 28 FG (11-78, 4:26) Zuerlein 28 FG (11-78, 4:26) Zuerlein 33 FG (12-68, 5:16)	3-3 10-6 17-13 24-16 24-19 24-26 24-29 24-32 30-35
10/8	GB	1 2 2 4 4	13:37 6:10	Beasley 2 pass from Prescott (Bailey kick) (13-75, 6:36) Beasley 5 pass from Prescott (Bailey kick) (11-75, 5:24) Bryant 10 pass from Prescott (Bailey kick) (10-57, 5:56) Bailey 43 FG (8-50, 3:09) Prescott 11 run (Bailey kick) (11-79, 8:43)	7-0 14-6 21-6 24-22 31-28	10/8	GB	1 2 3 4 4 4	0:54 11:09 14:54 9:56	D. Adams 10 pass from Rodgers (Missed PAT) (8-75, 4:23) A. Jones 7 run (Missed PAT) (13-75, 5:16) Crosby 22 FG (9-71, 3:51) Nelson 10 pass from Rodgers (Crosby kick) (14-88, 7:43) Randall 21 interception return (pass failed) D. Adams 12 pass from Rodgers (Crosby kick) (9-75, 1:02)	7-6 21-12 21-15 21-22 24-28 31-35
10/22	@ SF	1 1 2 3 3 4	7:56 10:26 10:58 0:43	E. Elliott 1 run (Bailey kick) (3-20, 1:18) E. Elliott 25 run (Bailey kick) (7-74, 3:28) Witten 18 pass from Prescott (pass failed) E. Elliott 72 pass from Prescott (Heath kick) (1-72, 0:14) Prescott 2 run (Missed PAT) (13-80, 7:44) Bryant 2 pass from Prescott (Heath kick) (8-29, 4:11)	7-0 14-0 20-3 27-3 33-3 40-3	10/22	@ SF	1 4		Gould 42 FG (9-53, 3:28) Beathard 4 run (Gould kick) (12-75, 4:35)	14-3 40-10
10/29	@ Was	1 2 3 3 3 4 4	2:20 8:39	E. Elliott 13 run (Nugent kick) (5-75, 2:41) E. Elliott 1 run (Nugent kick) (2-2, 0:39) Nugent 36 FG (9-27, 3:44) Nugent 48 FG (4-4, 2:08) Nugent 27 FG (10-48, 4:01) Nugent 27 FG (10-48, 4:01) Nugent 37 FG (9-44, 4:53) B. Jones 21 interception return (Nugent kick)	7-3 14-13 17-13 20-13 23-13 26-13 33-19	10/29	@ Was	1 1 2 4	6:36 10:04	Rose 38 FG (4-9, 1:39) Kelley 1 run (Rose kick) (7-75, 3:56) Rose 42 FG (7-38, 2:53) Doctson 1 pass from Cousins (Missed PAT)	0-3 7-10 7-13 26-19
11/5	KC	1 2 3 4	2:36 0:13 3:29 8:58	Beasley 6 pass from Prescott (Nugent kick) (7-61, 3:58) Prescott 10 run (Nugent kick) (7-82, 1:31) E. Elliott 2 run (Nugent kick) (12-75, 5:37) Beasley 7 pass from Prescott (Nugent kick) (13-87, 6:46)	7-0 14-3 21-17 28-17	11/5	KC	2 2 3	0:00	Butker 38 FG (9-44, 5:08) Hill 56 pass from Smith (Butker kick) (2-63, 0:13) Kelce 2 pass from Smith (Butker kick) (9-62, 5:54)	7-3 14-10 17-14
11/12	@ Atl	1	6:19	Prescott 11 run (Nugent kick) (4-21, 1:30)	7-0	11/12	@ Atl	1 2 3 4 4	1:31 8:26 13:48	Bryant 50 FG (11-45, 6:19) Coleman 1 run (Bryant kick) (9-80, 3:25 Hardy 3 pass from Ryan (Bryant kick) (11-75, 6:34) Hooper 1 pass from Ryan (Bryant kick) (7-72, 3:41) Bryant 29 FG (8-46, 3:55)	7-3 7-10 7-17 7-24 7-27
11/19	PHI	1 1 2	3:16	Nugent 48 FG (4-7, 1:38) Nugent 27 FG (11-65, 5:47) Nugent 47 FG (15-59, 7:19)	3-0 6-7 9-7	11/19	PHI	1 3 3 4 4	10:56 5:40 12:02	Barner 4 run (Elliott kick) (8-75, 4:19) Clement 11 run (Wentz-Clement) T. Smith 11 pass from Wentz (Wentz-Jeffery) Jeffrey 17 pass from Wentz (pass failed) Bradham 37 fumble return (Wentz-Burton)	3-7 9-15 9-23 9-29 9-37
11/23	LAC	4	12:48	R. Smith 2 run (pass failed)	6-16	11/23	LAC	2 2 3 4 4	8:59 1:46 9:58	Novak 22 FG (14-66, 6:59) Henry 3 pass from Rivers (Missed PAT) (10-77, 6:01) T. Williams 27 pass from Rivers (Kaser kick) (8-92, 3:59) Allen 42 pass from Rivers (Missed PAT) (6-75, 2:50) King 90 interception return (Missed PAT)	0-3 0-9 0-16 6-22 6-28
11/30	WAS	2 2 2 4 4 4	5:29 3:46		7-0 10-0 17-0 24-7 31-14 38-14	11/30	WAS	2		Grant 20 pass from Cousins (Rose kick) (9-75, 2:47) Doctson 14 pass from Cousins (Rose kick) (9-87, 3:25)	17-7 24-14
12/10	@ NYG	1 2 4 4 4	7:14 1:38 7:38 4:08 2:57	Bailey 21 FG (16-73, 7:46) Bryant 50 pass from Prescott (Bailey kick) (4-75, 0:29) Witten 20 pass from Prescott (Bailey kick) (4-82, 1:51) R. Smith 81 pass from Prescott (Missed PAT) (3-88, 0:25) R. Smith 15 run (Bailey kick) (3-21, 0:18)	3-0 10-10 17-10 23-10 30-10	12/10	@ NYG	2		Rosas 39 FG (17-62, 9:24) Ellison 1 pass from Manning (Rosas kick) (8-68, 4:17)	3-3 3-10
12/17	@ Oak	1 2 3 4	4:56 14:04 0:45 1:44	Bailey 45 FG (9-41, 4:08) R. Smith 1 run (Bailey kick) (8-65, 4:45) Prescott 5 run (Bailey kick) (11-75, 5:29) Bailey 19 FG (11-69, 4:46)	3-0 10-0 17-10 20-17	12/17	@ Oak	3 3 4	6:14	Crabtree 2 pass from Carr (Tavecchio kick) (11-90, 6:57) Tavecchio 39 FG (4-1, 1:00) Crabtree 2 pass from Carr (Tavecchio kick) (10-53, 5:10)	10-7 10-10
12/24	SEA	2 2 2 3	5:48 0:03	Bailey 34 FG (11-42, 5:50) Bailey 51 FG (8-30, 5:24) Bailey 51 FG (8-49, 1:35) Bailey 31 FG (5-44, 2:43)	3-0 6-0 9-7 12-14	12/24	SEA	2 3 4	11:19	Graham 3 pass from Wilson (Walsh kick) (5-43, 2:24) Coleman 30 interception return (Walsh kick) Baldwin 6 pass from Wilson (Walsh kick) (13-79, 6:25)	6-7 9-14 12-21
12/31	@ Phi					12/31	@ Phi				

			TAKEAWAYS		Org. Line of	
<u>Date</u> 9/10	<u>Opp</u> NYG	<u>W/L</u> W	<u>Takeaway</u> A. Brown intercepted an E. Manning pass at Dal 49	QTR 4	Scrimmage NYG 41	Result FG
9/17	@ Den	L	M. Collins recovered a T. Siemian fumble at Den 9 returned to Den 3 J. Lewis intercepted a T. Siemian pass at Dal 36 returned to Den 39	2 3	Den 25 Den 42	TD TD
9/25	@ Ari	W	NONE			
10/1	LAR	L	NONE			
10/8	GB	L	T. Frederick recovered a N. Perry fumble at GB 49 returned GB 38	4	Dal 25	Game
10/22	@ SF	W	X. Woods recovered a T. Taylor fumble at SF 26 returned to SF 20 D. Lawrence recovered a C. Beathard fumble at Dal 19 T. Crawford recovered a C. Beathard fumble at SF 29	1 2 3	Dal 30 Dal 5 SF 42	TD Half TD
10/29	@ Was	W	D. Lawrence recovered a K. Cousins fumble at Was 45 returned to Was 45 B. Benwikere recovered a C. Thompson fumble at Was 26 B. Jones intercepted a K. Cousins pass at Was 21 returned for TD	3 3 4	50 Dal 35 Was 16	FG FG TD
11/5	KC	W	J. Heath intercepted an A. Smith pass at Dal 36 returned to Dal 39	4	Dal 43	Punt
11/12	@ Atl	L	X. Woods intercepted a M. Ryan pass at Atl 28 returned to Atl 21	1	Atl 13	TD
11/19	PHI	L	NONE			
11/23	LAC	W	NONE			
11/30	WAS	W	J. Heath intercepted a K. Cousins pass at Dal 2 returned to Dal 16 L.P. Ladouceur recovered a J. Crowder fumble at Was 43 M. Collins recovered a K. Cousins fumble at Was 19 A. Brown intercepted a K. Cousins pass at Was 38 returned to Was 22	1 1 2 4	Dal 16 Dal 25 Was 24 Was 25	Punt Punt FG TD
12/10	@ NYG	W	S. Lee intercepted an E. Manning pass at NYG 30 returned to NYG 21 J. Heath intercepted an E. Manning pass at NYG 17 returned to NYG 20	4 4	NYG 24 NYG 49	TD Game
12/17	@ Oak	W	D. Carr fumble out of bounds in end zone for touchback	4	Dal 8	Game
12/24	SEA	L	NONE			
12/31	@ Phi					

			TURNOVERS			
<u>Date</u> 9/10	<u>Opp</u> NYG	<u>W/L</u> W	Takeaway NONE	QTR	Org. Line of Scrimmage	Resul
9/17	@ Den	L	D. Prescott pass intercepted by C. Harris at Dal 46 returned to Dal 23 D. Prescott pass intercepted by A. Talib at Den -3 returned for TD	3 4	Dal 35 Den 6	TD TD
9/25	@ Ari	W	NONE			
10/1	LAR	L	R. Switzer fumble recovered by T. Hill at Dal 18 D. Prescott pass intercepted by M. Barron at Dal 33 returned to Dal 29	2 4	LA 37 Dal 22	TD FG
10/8	GB	L	D. Prescott pass intercepted by D. Randall at Dal 21 returned for TD J. Witten fumble recovered by N. Perry at GB 47 T. Frederick fumble recovered by Q. Rollins at GB 42	4 4 4	Dal 15 Dal 25 Dal 25	TD Game Game
10/22	@ SF	W	NONE			
10/29	@ Was	W	E. Elliott fumble recovered by J. Norman at Dal 29	1	Dal 25	FG
11/5	KC	W	NONE			
11/12	@ Atl	L	D. Prescott fumble recovered by A. Clayborn at Atl 44 D. Prescott fumble recovered by T. McKinley at Dal 27	2 4	Atl 39 Dal 35	Half Downs
11/19	PHI	L	D. Prescott pass intercepted by R. McLeod at Dal 28 returned to Dal 15 D. Prescott pass intercepted by R. Darby at Phi 49 returned to Dal 46 D. Prescott fumble recovered by N. Bradham returned for TD D. Prescott pass intercepted by M. Jenkins at Phi -5	1 2 4 4	Dal 20 Dal 18 Dal 45 Phi 11	MFG Punt TD Punt
11/23	LAC	L	D. Prescott pass intercepted by D. King at LAC 10 returned for TD D. Prescott pass intercepted by C. Hayward at LAC 43	4	LAC 13 Dal 39	TD Game
11/30	WAS	W	NONE			
12/10	@ NYG	W	NONE			
12/17	@ Oak	W	D. Prescott pass intercepted by S. Smith at Oak 22 returned to Oak 30 D. Prescott pass intercepted by S. Smith at Dal 22	1 3	Oak 35 Dal 16	Punt FG
12/24	SEA	L	D. Bryant fumble recovered by K. Wright at Dal 43 D. Prescott pass intercepted by J. Coleman returned for TD D. Prescott pass intercepted by K. Wright at Seat 20 returned to Sea 20	2 3 3	Dal 35 Dal 29 Sea 25	TD TD TD
12/31	@ Phi					

FUMBLES

Regular Season

<u>Player</u>	<u>Fumb</u>	les	-Lost
Prescott	4	-	3
Frederick	2	-	1
Bryant	1	-	1
E. Elliott	1	-	1
Switzer	1	-	1
Witten	1	-	1
Total	10	-	8
Opponent	23	-	10

PLUS/MINUS TURNOVER RATIO

Regular Season

Totals	19 Takeawavs	21 Turnovers	-2
Second Half	12 Takeaways	14 Turnovers	-2
Overtime	0 Takeaways	0 Turnovers	E
Fourth Quarter	8 Takeaways	10 Turnovers	-2
Third Quarter	4 Takeaways	4 Turnovers	Е
First Half	7 Takeaways	7 Turnovers	Е
Second Quarter	3 Takeaways	4 Turnovers	-1
First Quarter	4 Takeaways	3 Turnovers	1

TAKE-AWAY BREAKDOWN

Regular Season

		TAKE-AW	<u>AYS</u>		POIN'	<u>IS OFF TA</u>	KE-AW	<u>AYS</u>	
	INTs	Fumbles	Total	I TDe	FGs	Tot. Scores	Tot. Pts	Scoring Pct.	Pts./ Take-away
	11413	i uilibies	iotai	103	1 03	ocores	1 13	ı cı.	ranc-away
Cowboys	9	10	19	8	4	12	68	63.2%	3.6
Opponents	13	8	21	9	3	12	72	57.1%	3.4

FIRST DOWNS EARNED

Total First Downs (First downs on third and fourth downs)

Regu	lar Season	
------	------------	--

		. togulai oca	00	
<u>Player</u>	Rushing	Receiving	<u>Passing</u>	<u>Total</u>
Prescott	28 (13)		153 (55)	181 (68)
E. Elliott	50 (14)	5 (4)		55 (18)
Bryant		42 (14)		42 (14)
Williams	1 (1)	31 (8)		32 (9)
Morris	25	1		26
Witten		26 (8)		26 (8)
R. Smith	15 (7)	9 (6)		24 (13)
Beasley		20 (9)		20 (9)
Butler		8 (3)		8 (3)
N. Brown		3		3
Hanna		3		3
Swaim		2 (1)		2 (1)
K. Smith		2 (1)		2 (1)
Rush	1 (1)			1 (1)
Switzer		1 (1)		1 (1)
C. Jones	1 (1)			1 (1)

Note - One awarded to the passer and receiver on a pass completion

153 (55)

153 (55)

427 --

121 (37)

THIRD DOWN EFFICIENCY

						DALLAS						
Date	Орр	3rd & 1	3rd & 2	3rd & 3	3rd &4	3rd & 5	3rd & 6	3rd & 7	3rd & 8	3rd & 9	3rd & 10+	Total
9/10	NYG	2/2	0 / 1	1 / 3	2/2	0 / 0	2 / 2	0 / 0	0 / 1	0 / 0	1 / 4	8 / 15
9/17	@ Den	1 / 1	0 / 0	0 / 1	1/3	0/0	1 / 4	0 / 0	0/0	0 / 1	0 / 4	3 / 14
9/25	@ Ari	1 / 1	0 / 0	1 / 1	0/0	0 / 1	0 / 1	0 / 0	0/0	0/0	0 / 5	2/9
10/1	LAR	1/1	0 / 0	1 / 1	1 / 1	0 / 1	0 / 1	3 / 5	0/0	0 / 1	1 / 3	7 / 14
10/8	GB	1/2	1 / 2	1 / 1	1 / 1	1 / 2	1 / 1	0 / 0	0 / 1	0 / 0	1 / 2	7 / 12
10/22	@ SF	2/2	2/2	1 / 1	1 / 1	1 / 2	0 / 0	0 / 1	0/0	0 / 1	0 / 1	7 / 11
10/29	@ Was	2/2	0 / 0	1 / 2	1 / 1	0 / 2	1 / 3	0 / 1	0/0	0/0	0/3	5 / 14
11/5	KC	2/3	1 / 1	1 / 2	1 / 1	0/0	0 / 0	0 / 2	0/0	0/0	2/3	7 / 12
11/12	@ Atl	0/0	1 / 1	0/0	0/0	1 / 1	0 / 1	1 / 1	0 / 1	0 / 1	2 / 5	5 / 11
11/19	PHI	0 /:0	1 / 2	0 / 1	1 / 2	1 / 2	0 / 1	0 / 1	0 / 1	0/0	0 / 4	3 / 14
11/23	LAC	3 /:3	1 / 1	0/0	0/0	0/0	1 / 1	1 / 1	0 / 0	0/3	0 / 2	6 / 11
11/30	WAS	2/2	0 / 2	1 / 1	0/0	2/2	1 / 2	0 / 2	1 / 1	0 / 1	0 / 1	7 / 14
12/10	@ NYG	1/1	1 / 1	2/3	1 / 1	0 / 4	0 / 1	1 / 1	1 / 1	0 / 0	0 / 1	7 / 14
12/17	@ Oak	0 / 1	0 / 0	0/0	0/0	1 / 1	0 / 0	0/0	0 / 1	0 / 2	1 / 5	2 / 10
12/24	SEA	2/2	0 / 0	1 / 2	0/0	2/2	0 / 1	1 / 1	0 / 1	0/0	0 / 4	6 / 13
12/31	@ Phi											
	Totals	20 / 23 87.0%	8 / 13 61.5%	11 / 19 57.9%	10 / 13 76.9%	9 / 20 45.0%	7 / 19 36.8%	7 / 16 43.8%	2 / 8 25.0%	0 / 10 0.0%	8 / 47 17.0%	82 / 188 43.6%

 3rd & 1-3
 3rd & 4-6
 3rd & 7-10+

 39 / 55
 26 / 52
 17 / 81

 70.9%
 50.0%
 21.0%

					_							
Date	Орр	3rd & 1	3rd & 2	3rd & 3		PPONENT 3rd & 5	3rd & 6	3rd & 7	3rd & 8	3rd & 9	3rd & 10+	Total
9/10	NYG	2/2	0 / 1	1 / 1	0 / 2	0 / 1	0 / 0	0 / 0	0/0	0 / 0	1 / 5	4 / 12
9/17	@ Den	0/0	2/3	1/2	2/2	1/3	1/1	0 / 0	0/0	1/2	1 / 2	9 / 15
9/25	@ Ari	2/4	0/0	0/0	0/0	2 / 4	0/0	0 / 2	0 / 1	1 / 1	3 / 6	8 / 18
10/1	LAR	1 / 1	0/0	0/0	0 / 1	1 / 1	1 / 2	0 / 2	1 / 1	0 / 1	1 / 4	5 / 13
10/8	GB	0 / 1	0 / 0	0/0	0 / 1	1 / 1	0 / 1	0 / 0	1 / 1	1 / 1	0 / 1	3 / 7
10/22	@ SF	3/3	0 / 0	0 / 1	0/0	2/3	0 / 0	0 / 0	0 / 1	0 / 1	1 / 4	6 / 13
10/29	@ Was	0/0	0 / 0	1 / 1	0/0	1 / 1	1 / 3	1 / 3	0/0	0 / 1	0 / 4	4 / 13
11/5	KC	1 / 1	2/2	0/0	1 / 2	0 / 1	0 / 0	0/3	0/0	0/0	0 / 2	4 / 11
11/12	@ Atl	0/0	1 / 1	2/2	0 / 0	1 / 1	2/3	0 / 1	1 / 2	0 / 0	0 / 3	7 / 13
11/19	PHI	2/2	1 / 1	0 / 1	0/0	0 / 2	1 / 1	0 / 0	0 / 2	1 / 1	0 / 4	5 / 14
11/23	LAC	0/0	2/2	1/3	2/2	1 / 2	1 / 1	0 / 0	0/0	0 / 1	2/3	9 / 14
11/30	WAS	1 / 1	0 / 1	2/2	0 / 1	1 / 2	1 / 1	0 / 2	0 / 1	0/0	1 / 3	6 / 14
12/10	@ NYG	1/1	1 / 4	0/0	4 / 4	0 / 1	0 / 0	0 / 0	0 / 1	0 / 2	0 / 3	6 / 16
12/17	@ Oak	1 / 1	1 / 1	1/3	0 / 1	1 / 2	1 / 1	1 / 1	0 / 1	2/3	0 / 1	8 / 15
12/24	SEA	0/0	0 / 0	0 / 1	0/0	0 / 1	0 / 0	1 / 1	1 / 1	2/2	0 / 5	4 / 11
12/31	@ Phi											
	Totals	14 / 17 82.4%	10 / 16 62.5%	9 / 17 52.9%	9 / 16 56.3%	12 / 26 46.2%	9 / 14 64.3%	3 / 15 20.0%	4 / 12 33.3%	8 / 16 50.0%	10 / 50 20.0%	88 / 199 44.2%

 3rd & 1-3
 3rd & 4-6
 3rd & 7-10+

 33 / 50
 30 / 56
 25 / 93

 66.0%
 53.6%
 26.9%

				FC	URTH	DOWN	EFFIC	IENCY					
				DAL	LAS						OPPONENT		
Date	Орр	4th & 1	4th & 2	4th & 3	4th &4	4th & 5+	Total	4th & 1	4th & 2	4th & 3	4th &4	4th & 5+	Total
9/10	NYG	0 / 0	0 / 0	0/0	0 / 0	0 / 0	0 / 0	0 / 0	0 / 0	0/0	0/0	1/1	1 / 1
9/17	@ Den	1 / 1	0 / 0	0 / 1	1 / 2	0 / 1	2 / 5	0 / 0	0/0	0/0	0/0	0/0	0 / 0
9/25	@ Ari	0/0	0 / 0	0/0	0/0	0/0	0 / 0	0 / 0	0 / 1	0/0	0/0	0/0	0 / 1
10/1	LAR	1/1	0 / 0	0/0	0/0	0 / 1	1 / 2	0/0	0/0	0/0	0/0	0/0	0 / 0
10/8	GB	3 / 3	0 / 0	0 / 0	0 / 0	0 / 0	3 / 3	1 / 1	0 / 0	0 / 0	0 / 0	0/0	1 / 1
10/22	@ SF	0/0	0 / 0	0/0	0/0	0 / 1	0 / 1	0 / 1	0/0	0/0	0 / 1	0/0	0 / 2
10/29	@ Was	1 1	0 / 0	0/0	0/0	0/0	1 / 1	0/0	0/0	0/0	0/0	1/1	1 / 1
11/5	KC	0/0	0 / 0	0/0	0/0	0/0	0/0	0 / 0	0/0	0/0	0/0	0 / 1	0 / 1
11/12	@ Atl	0/0	0 / 0	0/0	0 / 0	0 / 1	0 / 1	0 / 0	0 / 0	0/0	0 / 0	0 / 1	0 / 1
11/19	PHI	0/0	0 / 0	0/0	0/0	0 / 1	0 / 1	0/0	0/0	0/0	0/0	1/1	1 / 1
11/23	LAC	0/0	0 / 0	0/0	0/0	0/0	0/0	0/0	0/0	0/0	0/0	0 / 1	0 / 1
11/30	WAS	0/0	0 / 1	0/0	0/0	0/0	0 / 1	0/0	0/0	0/0	0/0	0 / 1	0 / 1
12/10	@ NYG	0 / 0	0 / 0	0/0	0 / 0	0 / 0	0 / 0	0 / 0	0 / 0	0/0	0 / 0	0/0	0 / 0
12/17	@ Oak	1 / 1	0 / 0	0/0	0/0	1 / 1	2/2	0 / 0	0/0	0/0	0/0	0/0	0 / 0
12/24	SEA	1/1	0 / 0	0/0	0/0	0/0	1 / 1	0 / 0	0/0	0/0	0/0	0/0	0 / 0
12/31	@ Phi												İ
	-	0 / 0	0 / 1	0 / 4	4 / 0	4 / 6		4 / 6	0 / 4	010	• • •	A / =	4 / 44

TIME SPENT

	Opponent	Time Tied	Pct Tied	Time Lead	Pct Lead	Time Behind	Pct Behind	Tot Time
9/10	N.Y. GIANTS	8:35	14.3	51:25	85.7	0:00	0.0	60:00
9/17	@ Denver	12:20	20.6	0:00	0.0	47:40	79.4	60:00
9/25	@ Arizona	20:56	34.9	17:10	28.6	21:54	36.5	60:00
10/1	L.A. RAMS	11:32	19.2	30:29	50.8	17:59	30.0	60:00
10/8	GREEN BAY	6:36	11.0	41:21	68.9	12:03	20.1	60:00
10/22	@ San Francisco	2:18	3.8	57:42	96.2	0:00	0.0	60:00
10/29	@ Washington	1:47	3.0	36:16	60.4	21:57	36.6	60:00
11/5	KANSAS CITY	12:24	20.7	41:59	70.0	5:37	9.4	60:00
11/12	@ Atlanta	8:41	14.5	19:48	33.0	31:31	52.5	60:00
11/19	PHILADELPHIA	1:38	2.7	9:18	15.5	49:04	81.8	60:00
11/23	L.A. CHARGERS	28:04	46.8	0:00	0.0	31:56	53.2	60:00
11/30	WASHINGTON	20:17	33.8	39:43	66.2	0:00	0.0	60:00
12/10	@ N.Y. Giants	42:29	70.8	17:02	28.4	0:29	0.8	60:00
12/17	@ Oakland	24:24	40.7	35:36	59.3	0:00	0.0	60:00
12/24	SEATTLE	15:49	26.4	16:17	27.1	27:54	46.5	60:00
12/31	@ Philadelphia							
	Total Average	217:50	24.2	414:06	46.0	268:04	29.8	900:00
	Average/Game	14:	31	27:	36	17	:52	900:00
			Pos	stseason				

QUARTERBACK DRIVE CHART

	Tot. Drives	TD	FG	Miss FG	Blk FG	Punt	Blk Punt	Downs	Fum	Int	Safety	Game/ Half	Tot Pts.	Score Pct	Pts/ Poss
D. Prescott	157	39	22	6	0	57	0	5	6	13	0	9	300	38.9	2.2
C. Rush	3	0	0	0	0	1	0	1	0	0	0	1	0	0.0	0.0
Cowboys Tot.	160	39	22	6	0	58	0	6	6	13	0	10	300	38.1	2.1
Opp. Totals	159	35	19	5	1	63	0	5	7	9	0	15	267	34.0	1.9

cf c frr

Italics include 2-pt conversion

DRIVE RESULTS

								WBOYS				ا، ما					
	Tot.			Miss	Block		Block					Game/	Tot	Score	Pts/		First Drive
Opponent	Drives	TD	FG	FG	FG	Punt	Punt	Downs	Fum	INT	Safety	Half	Pts.	Pct.	Poss.	Start	Result
N.Y. GIANTS	9	1	4	0	0	4	0	0	0	0	0	0	19	55.6	2.1	29	Punt
@ Denver	13	2	1	0	0	5	0	2	0	2	0	1	17	23.1	1.3	38	Punt
@ Arizona	12	4	0	0	0	7	0	0	0	0	0	1	28	33.3	2.3	29	Punt
L.A. RAMS	10	4	1	0	0	3	0	1	0	1	0	0	30	50.0	3.0	22	FG
GREEN BAY	9	4	1	0	0	1	0	0	1	1	0	1	31	55.6	3.4	26	TD
@ San Francisco	12	6	0	0	0	3	0	1	0	0	0	2	40	50.0	3.3	34	Punt
@ Washington	11	2	4	1	0	3	0	0	1	0	0	0	26	54.5	2.4	39	Fumble
KANSAS CITY	9	4	0	0	0	5	0	0	0	0	0	0	28	44.4	3.1	27	Punt
@ Atlanta	10	1	0	1	0	4	0	1	2	0	0	1	7	10.0	0.7	33	Punt
PHILADELPHIA	13	0	3	0	0	5	0	0	1	3	0	1	9	23.1	0.7	29	FG
L.A. CHARGERS	8	1	0	0	0	5	0	0	0	2	0	0	6	12.5	0.8	23	Punt
WASHINGTON	11	4	1	0	0	5	0	1	0	0	0	0	31	45.5	2.8	36	Punt
@ N.Y. Giants	13	4	1	2	0	4	0	0	0	0	0	2	30	38.5	2.3	25	FG
@ Oakland	9	2	2	0	0	2	0	0	0	2	0	1	20	44.4	2.2	26	INT
SEATTLE	11	0	4	2	0	2	0	0	1	2	0	0	12	36.4	1.1	29	Punt
@ Philadelphia																	ĺ
TOTALS	160	39	22	6	0	58	0	6	6	13	0	10	334	38.1	2.1	Dal 30.0	

							OPF	ONENT									
	Tot.			Miss	Block	1	Block			1		Game/	Tot	Score	Pts/	Avg. Drive	First Drive
Opponent	Drives	TD	FG	FG	FG	Punt	Punt	Downs	Fum	INT	Safety	Half	Pts.	Pct.	Poss.	Start	Result
N.Y. GIANTS	10	0	1	0	0	6	0	0	0	1	0	2	3	10.0	0.3	16	Punt
@ Denver	12	5	0	1	0	3	0	0	1	1	0	1	35	41.7	2.9	27	TD
@ Arizona	12	2	1	1	0	6	0	1	0	0	0	1	17	25.0	1.4	22	TD
L.A. RAMS	12	2	7	0	0	2	0	0	0	0	0	1	35	75.0	2.9	35	FG
GREEN BAY	7	4	1	0	0	2	0	0	0	0	0	0	29	71.4	4.1	22	TD
@ San Francisco	10	1	1	0	0	4	0	2	2	0	0	0	10	20.0	1.0	23	Punt
@ Washington	13	2	2	0	1	3	0	0	2	1	0	2	20	30.8	1.5	30	FG
KANSAS CITY	10	2	1	0	0	5	0	0	0	1	0	1	17	30.0	1.7	23	Punt
@ Atlanta	10	3	2	0	0	2	0	1	0	1	0	1	27	50.0	2.7	30	INT
PHILADELPHIA	12	4	0	1	0	6	0	0	0	0	0	1	29	33.3	2.4	27	TD
L.A. CHARGERS	8	3	1	1	0	0	0	1	0	0	0	2	22	50.0	2.8	21	Miss FG
WASHINGTON	11	2	0	0	0	5	0	0	1	2	0	1	14	18.2	1.3	25	Punt
@ N.Y. Giants	12	1	1	0	0	8	0	0	0	2	0	0	10	16.7	0.8	24	FG
@ Oakland	9	2	1	1	0	4	0	0	1	0	0	0	17	33.3	1.9	29	Punt
SEATTLE	11	2	0	0	0	7	0	0	0	0	0	2	14	18.2	1.3	27	Punt
@ Philadelphia																	
TOTALS	159	35	19	5	1	63	0	5	7	9	0	15	299	34.0	1.9	Opp 25.7	

OPENING DRIVES

				DALLAS	S COWBO	YS						OPPO	NENTS			
		FIRST	HALF			SECON	ID HALF			FIRST	HALF			SECO	ND HAL	F
Opponent	Plays	Yards	Time	Result	Plays	Yards	Time	Result	Plays	Yards	Time	Result	Plays	Yards	Time	Result
N.Y. GIANTS	8	33	3:53	Punt	5	40	3:38	Punt	3	-1	1:44	Punt	16	68	9:44	FG
@ Denver	3	9	1:50	Punt	2	10	1:28	INT	8	78	3:45	TD	15	75	7:04	TD
@ Arizona	3	3	1:54	Punt	5	26	2:45	Punt	8	82	5:01	TD	3	4	1:46	Punt
L.A. RAMS	7	64	3:30	FG	5	15	2:09	Punt	9	53	4:23	FG	3	3	1:50	Punt
GREEN BAY	12	72	6:36	TD	6	20	3:32	Punt	8	75	4:23	TD	9	71	3:51	FG
@ San Francisco	3	5	1:00	Punt	1	72	0:14	TD	3	1	1:18	Punt	9	47	3:48	Downs
@ Washington	1	4	0:08	Fumble	9	27	3:44	FG	4	9	1:39	FG	6	24	2:37	Fumble
KANSAS CITY	6	28	3:16	Punt	12	75	5:37	TD	3	1	1:39	Punt	9	62	5:54	TD
@ Atlanta	9	33	5:51	Punt	10	50	5:57	Miss FG	3	3	1:20	INT	11	75	6:34	TD
PHILADELPHIA	4	7	1:38	FG	5	32	:48	Punt	8	75	4:19	TD	8	75	4:04	TD
L.A. CHARGERS	3	9	2:02	Punt	7	22	3:14	Punt	8	70	4:00	Miss FG	10	77	6:01	TD
WASHINGTON	3	4	1:36	Punt	5	18	1:56	Punt	5	24	3:14	Punt	6	21	2:59	Punt
@ N.Y. Giants	16	73	7:46	FG	3	5	1:37	Punt	17	62	9:24	FG	8	37	3:58	Punt
@ Oakland	8	40	4:20	INT	3	1	0:49	INT	3	5	1:36	Punt	11	90	6:57	TD
SEATTLE	3	2	0:54	Punt	2	3	0:00	INT	8	22	3:31	Punt	5	9	3:01	Punt
@ Philadelphia																

SCORING D	RIVE	LEN	GTH
-----------	------	-----	-----

															<u></u>	ALL	AS																	
	<10 \	fard	s	10-1	19 Ya	rds	20	-29 Ya	ards	30	-39 Ya	ards	40	-49 Y	ards	50	-59 \	ards/		60-69	9 Yar	ds	70-	79 Y	ards	80	-89 Y	ards	90	+ Ya	rds		TOTA	L
Opponent	TD F	G	Tot	TD	FG	Tot	TD	FG	Tot	TD	FG	Tot	TD	FG	Tot	TD	FG	i To	ot T	D F	FG	Tot	TD	FG	Tot	TD	FG	Tot	TD	FG	Tot	TD	FG	Tot
N.Y. GIANTS	0 - 0	0 -	0	0 -	0 -	- 0	0	- 0	- 0	0	- 1	- 1	0	- 1	- 1	0	- 2	- 2	2 /	-	0 -	1	0 -	- 0	- 0	0	- 0	- 0	0 -	- 0	- 0	1	- 4	- 5
@ Denver	1 - (0 -	1	0 -	0 -	- 0	0	- 0	- 0	1	- 1	- 2	0	- 0	- 0	0	- 0	- () () -	0 -	0	0 -	- 0	- 0	0	- 0	- 0	0 -	- 0	- 0	2	- 1	- 3
@ Arizona	0 - 0	0 -	0	0 -	0 -	- 0	0	- 0	- 0	1	- 0	- 1	1	- 0	- 1	1	- 0	- 1	1 0) -	0	0	1 -	- 0	- 1	0	- 0	- 0	0 -	- 0	- 0	4	- 0	- 4
L.A. RAMS	0 - 0) -	0	0 -	0 -	- 0	0	- 0	- 0	0	- 0	- 0	0	- 0	- 0	0	- 0	- () () -	1 -	1	3 -	- 0	- 3	1	- 0	- 1	0 -	- 0	- 0	4	- 1	- 5
GREEN BAY	0 - 0	0 -	0	0 -	0 -	- 0	0	- 0	- 0	0	- 0	- 0	0	- 0	- 0	1	- 1	- 2	2 () -	0 -	0	3 -	- 0	- 3	0	- 0	- 0	0 -	- 0	- 0	4	- 1	- 5
@ San Francisco	0 - 0	0 -	0	0 -	0 -	- 0	2	- 0	- 2	0	- 0	- 0	0	- 0	- 0	0	- 0	- () 2	2 -	0 -	2	0 -	- 0	- 0	2	- 0	- 2	0 -	- 0	- 0	6	- 0	- 6
@ Washington	1 -	1 -	2	0 -	0 -	- 0	0	- 1	- 1	0	- 0	- 0	0	- 2	- 2	0	- 0	- () () -	0 -	0	1 -	- 0	- 1	0	- 0	- 0	0 -	- 0	- 0	2	- 4	- 6
KANSAS CITY	0 - 0	0 -	0	0 -	0 -	- 0	0	- 0	- 0	0	- 0	- 0	0	- 0	- 0	0	- 0	- () -	-	0 -	1	1 -	- 0	- 1	2	- 0	- 2	0 -	- 0	- 0	4	- 0	- 4
@ Atlanta	0 - 0	0 -	0	0 -	0 -	- 0	1	- 0	- 1	0	- 0	- 0	0	- 0	- 0	0	- 0	- () () -	0 -	0	0 -	- 0	- 0	0	- 0	- 0	0 -	- 0	- 0	1	- 0	- 1
PHILADELPHIA	0 -	1 -	1	0 -	0 -	- 0	0	- 0	- 0	0	- 0	- 0	0	- 0	- 0	0	- 0	- () () -	1 -	1	0 -	- 1	- 1	0	- 0	- 0	0 -	- 0	- 0	0	- 3	- 3
L.A. CHARGERS	0 - 0	0 -	0	0 -	0 -	- 0	0	- 0	- 0	0	- 0	- 0	0	- 0	- 0	0	- 0	- () () -	0 -	0	0 -	- 0	- 0	1	- 0	- 1	0 -	- 0	- 0	1	- 0	- 1
WASHINGTON	0 - 0	0 -	0	1 -	1 -	- 2	0	- 0	- 0	0	- 0	- 0	0	- 0	- 0	1	- 0	- 1	1 0) -	0 -	0	1 -	- 0	- 1	1	- 0	- 1	0 -	- 0	- 0	4	- 1	- 5
@ N.Y. Giants	0 - 0	0 -	0	0 -	0 -	- 0	1	- 0	- 1	0	- 0	- 0	0	- 0	- 0	0	- 0	- () () -	0 -	0	1 -	- 1	- 2	2	- 0	- 2	0 -	- 0	- 0	4	- 1	- 5
@ Oakland	0 - 0	0 -	0	0 -	0 -	- 0	0	- 0	- 0	0	- 0	- 0	0	- 1	- 1	0	- 0	- () -	- 1	1 -	2	1 -	- 0	- 1	0	- 0	- 0	0 -	- 0	- 0	2	- 2	- 4
SEATTLE	0 - 0	0 -	0	0 -	0 -	- 0	0	- 0	- 0	0	- 1	- 1	0	- 3	- 3	0	- 0	- () () -	0 -	0	0 -	- 0	- 0	0	- 0	- 0	0 -	- 0	- 0	0	- 4	- 4
@ Philadelphia																																		
TOTALS	2 - 2	2 -	4	1 -	1	- 2	4	- 1	- 5	2	- 3	- 5	1	- 7	- 8	3	- 3	- (3 5	5 -	3 -	8	12 -	- 2	- 14	9	- 0	- 9	0 -	- 0	- 0	39	- 22	- 61

OPPONENTS

	<	10 Ya	ards	3	10	-19`	Yard	ds	20	-29 Y	ards	3	0-39	9 Yaı	ds	4	0-49	Yar	ds	50	-59	Yar	ds	60	-69 Y	ards	s	70-	79 Ya	ırds	80	-89 Y	ards	90	+ Yar	ds		TOTA	\L
Opponent	TD	FG	1	Tot	TD	FC	3	Tot	TD	FC	To	t TE)	FG	Tot	TD	F	G	Tot	TD	F	G	Tot	TD	FG	; T	ot	TD	FG	Tot	TD	FG	Tot	TD	FG	Tot	TD	FG	Tot
N.Y. GIANTS	0	- 0	-	0	0	- 0	-	0	0	- 0	- 0	0	-	0 -	0	0	-	0 -	0	0	- () -	0	0	- 1	-	1	0 -	0	- 0	0	- 0	- 0	0 -	- 0	- 0	0	- 1	- 1
@ Denver	0	- 0	-	0	0	- 0	-	0	1	- 0	- 1	0	-	0 -	0	0	-	0 -	0	1	- () -	1	0	- 0	-	0	2 -	0	- 2	1	- 0	- 1	0 -	- 0	- 0	5	- 0	- 5
@ Arizona	0	- 0	-	0	0	- 0	-	0	0	- 0	- 0	0	-	0 -	0	0	-	0 -	0	1	- '	1 -	2	0	- 0	-	0	0 -	0	- 0	1	- 0	- 1	0 -	- 0	- 0	2	- 1	- 3
L.A. RAMS	0	- 2	-	2	1	- 0	-	1	0	- 0	- 0	0	-	0 -	0	0	-	1 -	1	0	- 2	2 -	2	0	- 1	-	1	0 -	1	- 1	0	- 0	- 0	1 -	- 0	- 1	2	- 7	- 9
GREEN BAY	0	- 0	-	0	0	- 0	-	0	0	- 0	- 0	0	-	0 -	0	0	-	0 -	0	0	- () -	0	0	- 0	-	0	3 -	1	- 4	1	- 0	- 1	0 -	- 0	- 0	4	- 1	- 5
@ San Francisco	0	- 0	-	0	0	- 0	-	0	0	- 0	- 0	0	-	0 -	0	0	-	0 -	0	0	- '	1 -	1	0	- 0	-	0	1 -	0	- 1	0	- 0	- 0	0 -	- 0	- 0	1	- 1	- 2
@ Washington	0	- 1	-	1	0	- 0	-	0	0	- 0	- 0	0	-	1 -	1	0	-	0 -	0	0	- () -	0	0	- 0	-	0	2 -	0	- 2	0	- 0	- 0	0 -	- 0	- 0	2	- 2	- 4
KANSAS CITY	0	- 0	-	0	0	- 0	-	0	0	- 0	- 0	0	-	0 -	0	0	-	1 -	1	0	- () -	0	2	- 0	-	2	0 -	0	- 0	0	- 0	- 0	0 -	- 0	- 0	2	- 1	- 3
@ Atlanta	0	- 0	-	0	0	- 0	-	0	0	- 0	- 0	0	-	0 -	0	0	-	2 -	2	0	- () -	0	0	- 0	-	0	2 -	0	- 2	1	- 0	- 1	0 -	- 0	- 0	3	- 2	- 5
PHILADELPHIA	0	- 0	-	0	0	- 0	-	0	0	- 0	- 0	0	-	0 -	0	0	-	0 -	0	0	- () -	0	0	- 0	-	0	2 -	0	- 2	1	- 0	- 1	1 -	- 0	- 1	4	- 0	- 4
L.A. CHARGERS	0	- 0	-	0	0	- 0	-	0	0	- 0	- 0	0	-	0 -	0	0	-	0 -	0	0	- () -	0	0	- 1		1	2 -	0	- 2	0	- 0	- 0	1 -	- 0	- 1	3	- 1	- 4
WASHINGTON	0	- 0	-	0	0	- 0	-	0	0	- 0	- 0	0	-	0 -	. 0	0	-	0 -	0	0	- () -	0	0	- 0	-	0	1 -	0	- 1	1	- 0	- 1		- 0	- 0	2	- 0	- 2
@ N.Y. Giants	0	- 0	-	0	0	- 0	-	0	0	- 0	- 0	0	-	0 -	0	0	-	0 -	0	0	- () -	0	1	- 1	-	2	0 -	0	- 0	0	- 0	- 0	0 -	- 0	- 0	1	- 1	- 2
@ Oakland	0	- 0	-	0	0	- 0	-	0	0	- 0	- 0	0	-	0 -	0	0	-	0 -	0	0	- '	1 -	1	0	- 0	-	0	0 -	0	- 0	1	- 0	- 1	1 -	- 0	- 1	2	- 1	- 3
SEATTLE	0	- 0	-	0	0	- 0	-	0	0	- 0	- 0	0	-	0 -	0	1	-	0 -	1	0	- () -	0	0	- 0	-	0	1 -	0	- 1	0	- 0	- 0	0 -	- 0	- 0	2	- 0	- 2
@ Philadelphia																																							
TOTALS	0	- 3	-	3	1	- 0	-	1	1	- 0	- 1	0	-	1 -	. 1	1	-	4 -	- 5	2	- !	5 -	7	3	- 4	-	7 T	16 -	2	- 18	7	- 0	- 7	4 .	- 0	- 4	35	- 19	- 54

WEEK-BY-WEEK NFL RANKINGS

			OFF	ENSE					DEF	ENSE		
		NFC Rank			NFL Rank			NFC Rank			NFL Rank	
	Total	Rush	Pass									
N.Y. GIANTS	2	1t	9	4	6t	10	4	1	6	7	1	14
@ Denver	8	9	7	14	19	10	7	10	7	14	18	12t
@ Arizona	12	12	12	19	22	18	5	9	9	10	13	18
L.A. RAMS	10	7	12	12	14	15	10	11	10	18	16	20
GREEN BAY	7	3	9	9	8	13	10	12	8	21	22	16
@ San Francisco	4	1	9	6	2	13	8	12	7	17	21	14
@ Washington	6	1	11	8	2	17	6	9	8	13	15	15
KANSAS CITY	6	1	11	8	2	17	7	6	8	14	12	15
@ Atlanta	7	1	13	11	2	20	9	7	8	15	12	14
PHILADELPHIA	9	3	15	14	4	26	8	13	7	15	22	13
L.A. CHARGERS	10	3	15	16	4	27	11	10	11	22	17	21
WASHINGTON	10t	3	15	18t	4	29	11	6	12	21	12	21
@ N.Y. Giants	9t	2	14	15t	3	25	9	6	12	17	11	23
@ Oakland	10	2	14	15	3	24	10	7	10	18	12	18
SEATTLE	9	2	14	14	3	25	7	7	7	11	11	13
@ Philadelphia												

INSIDE 20 EFFICIENCY

					Miss		COWI Blk/Miss								Score	6
Opponent	Pos	TD	PAT	2-Pt.	PAT	FG	MFG	INT	Fum	Dwns	Half	Game	Pts	TD%	Pct.	P
N.Y. GIANTS	4	1	1	0	0	3	0	0	0	0	0	0	16	25.0	100.0	
@ Denver	3	1	1	0	0	0	0	1	0	1	0	0	7	33.3	33.3	
@ Arizona	3	3	3	0	0	0	0	0	0	0	0	0	21	100.0	100.0	
L.A. Rams	4	3	3	0	0	1	0	0	0	0	0	0	24	75.0	100.0	
GREEN BAY	4	4	4	0	0	0	0	0	0	0	0	0	28	100.0	100.0	
@ San Francisco	6	4	2	0	1	0	0	0	0	1	0	1	26	66.7	66.7	
@ Washington	5	2	2	0	0	3	0	0	0	0	0	0	23	40.0	100.0	
KANSAS CITY	4	4	4	0	0	0	0	0	0	0	0	0	28	100.0	100.0	
@ Atlanta	2	1	1	0	0	0	1	0	0	0	0	0	7	50.0	50.0	П
PHILADELPHIA	2	0	0	0	0	1	0	1	0	0	0	0	3	0.0	50.0	
L.A. CHARGERS	2	1	0	0	0	0	0	1	0	0	0	0	6	50.0	50.0	
WASHINGTON	5	4	4	0	0	1	0	0	0	0	0	0	31	80.0	100.0	
@ N.Y. Giants	2	1	1	0	0	1	0	0	0	0	0	0	10	50.0	100.0	
@ Oakland	3	2	2	0	0	1	0	0	0	0	0	0	17	66.7	100.0	
SEATTLE	2	0	0	0	0	1	1	0	0	0	0	0	3	0.0	50.0	
@ Philadelphia																
TOTALS	51	31	28	0	1	12	2	3	0	2	0	1	250	60.8	84.3	

							OPPO	NENT								
					Miss		Blk/Miss	;							Score	Pts/
Opponent	Pos	TD	PAT	2-Pt.	PAT	FG	FG	INT	Fum	Dwns	Half	Game	Pts	TD%	Pct.	Poss
N.Y. GIANTS	1	0	0	0	0	1	0	0	0	0	0	0	3	0.0	100.0	3.0
@ Denver	4	4	4	0	0	0	0	0	0	0	0	0	28	100.0	100.0	7.0
@ Arizona	4	2	2	0	0	0	1	0	0	1	0	0	14	50.0	50.0	3.5
L.A. Rams	4	1	1	0	0	3	0	0	0	0	0	0	16	25.0	100.0	4.0
GREEN BAY	5	4	2	0	2	1	0	0	0	0	0	0	29	80.0	100.0	5.8
@ San Francisco	2	1	1	0	0	0	0	0	1	0	0	0	7	50.0	50.0	3.5
@ Washington	3	2	1	0	1	0	1	0	0	0	0	0	13	66.7	66.7	4.3
KANSAS CITY	2	1	1	0	0	1	0	0	0	0	0	0	10	50.0	100.0	5.0
@ Atlanta	4	3	3	0	0	1	0	0	0	0	0	0	24	75.0	100.0	6.0
PHILADELPHIA	5	4	1	2	0	0	1	0	0	0	0	0	29	80.0	80.0	5.8
L.A. CHARGERS	5	1	0	0	1	1	1	0	0	1	0	1	9	20.0	40.0	1.8
WASHINGTON	2	1	1	0	0	0	0	1	0	0	0	0	7	50.0	50.0	3.5
@ N.Y. Giants	2	1	1	0	0	1	0	0	0	0	0	0	10	50.0	100.0	5.0
@ Oakland	4	2	2	0	0	0	1	0	1	0	0	0	14	50.0	50.0	3.5
SEATTLE	2	2	2	0	0	0	0	0	0	0	0	0	14	100.0	100.0	7.0
@ Philadelphia																
TOTALS	49	29	22	2	4	9	5	1	2	2	0	1	227	59.2	77.6	4.6

							COW	BOYS								
					Miss										Score	Pts
Opponent	Pos	TD	PAT	2-Pt.	PAT	FG	MFG	INT	Fum	Dwns	Half	Game	Pts	TD%	Pct.	Pos
N.Y. GIANTS	1	0	0	0	0	1	0	0	0	0	0	0	3	0.0	100.0	3.0
@ Denver	2	1	1	0	0	0	0	1	0	0	0	0	7	50.0	50.0	3.5
@ Arizona	2	2	2	0	0	0	0	0	0	0	0	0	14	100.0	100.0	7.0
L.A. Rams	1	1	1	0	0	0	0	0	0	0	0	0	7	100.0	100.0	7.0
GREEN BAY	3	3	3	0	0	0	0	0	0	0	0	0	21	100.0	100.0	7.0
@ San Francisco	3	3	2	0	1	0	0	0	0	0	0	0	20	100.0	100.0	6.7
@ Washington	1	1	1	0	0	0	0	0	0	0	0	0	7	100.0	100.0	7.0
KANSAS CITY	4	4	4	0	0	0	0	0	0	0	0	0	28	100.0	100.0	7.0
@ Atlanta	0	0	0	0	0	0	0	0	0	0	0	0	0	0.0	0.0	0.0
PHILADELPHIA	0	0	0	0	0	0	0	0	0	0	0	0	0	0.0	0.0	0.0
L.A. CHARGERS	1	1	0	0	0	0	0	0	0	0	0	0	6	100.0	100.0	6.0
WASHINGTON	3	2	2	0	0	1	0	0	0	0	0	0	17	66.7	100.0	5.7
@ N.Y. Giants	1	0	0	0	0	1	0	0	0	0	0	0	3	0.0	100.0	3.0
@ Oakland	3	2	2	0	0	1	0	0	0	0	0	0	17	66.7	100.0	5.7
SEATTLE	1	0	0	0	0	0	1	0	0	0	0	0	0	0.0	0.0	0.0
@ Philadelphia																
TOTALS	26	20	18	0	1	4	1	0	0	0	0	0	150	76.9	92.3	5.8

					Miss	ı	<u>OPPO</u>	NENT							Score	Pts/
Opponent	Pos	TD	PAT	2-Pt.	PAT	FG	MFG	INT	Fum	Dwns	Half	Game	Pts	TD%	Pct.	Pos
N.Y. GIANTS	1	0	0	0	0	1	0	0	0	0	0	0	3	0.0	100.0	3.0
@ Denver	3	3	3	0	0	0	0	0	0	0	0	0	21	100.0	100.0	7.0
@ Arizona	1	0	0	0	0	0	0	0	0	1	0	0	0	0.0	0.0	0.0
L.A. Rams	2	1	1	0	0	1	0	0	0	0	0	0	10	50.0	100.0	5.0
GREEN BAY	3	2	1	0	1	1	0	0	0	0	0	0	16	66.7	100.0	5.3
@ San Francisco	2	1	1	0	0	0	0	0	1	0	0	0	7	50.0	50.0	3.5
@ Washington	2	2	1	0	1	0	0	0	0	0	0	0	13	100.0	100.0	6.5
KANSAS CITY	1	1	1	0	0	0	0	0	0	0	0	0	7	100.0	100.0	7.0
@ Atlanta	3	3	3	0	0	0	0	0	0	0	0	0	21	100.0	100.0	7.0
PHILADELPHIA	0	0	0	0	0	0	0	0	0	0	0	0	0	0.0	0.0	0.0
L.A. CHARGERS	3	1	0	0	1	1	0	0	0	0	0	1	9	33.3	66.7	3.0
WASHINGTON	0	0	0	0	0	0	0	0	0	0	0	0	0	0.0	0.0	0.0
@ N.Y. Giants	1	1	1	0	0	0	0	0	0	0	0	0	7	100.0	100.0	7.0
@ Oakland	2	2	2	0	0	0	0	0	0	0	0	0	14	100.0	100.0	7.0
SEATTLE	2	2	2	0	0	0	0	0	0	0	0	0	14	100.0	100.0	7.0
@ Philadelphia																
TOTALS	26	19	16	0	3	4	0	0	1	1	0	1	142	73.1	88.5	5.5

QUARTER BY QUARTER ANALYSIS

<u>DALLAS</u> <u>OPPONENT</u>

										1st	Quarte	er										
					1st		3rd Do	own		Pena	alties					1st		3rd Do	wn		Pena	Ities
	Pts	Yds	Rush	Pass	Dwns	Md	Att	Pct	TOP	No.	Yds	Pts	Yds	Rush	Pass	Dwns	Md	Att	Pct	TOP	No.	Yds
NYG	3	136	40	96	8	4	6	66.7%	12:14	0	0	0	4	3	1	0	0	2	0.0%	2:46	0	0
@ Den	0	51	12	39	2	1	4	25.0%	7:16	1	5	7	141	49	92	7	1	2	50.0%	7:44	0	0
@ Ari	0	3	0	3	0	0	1	0.0%	1:54	2	12	7	140	5	135	8	3	4	75.0%	13:06	0	0
LAR	3	127	45	82	7	1	3	33.3%	10:37	0	0	3	53	14	39	3	1	2	50.0%	4:23	1	5
GB	7	122	24	98	8	2	3	66.7%	10:37	0	0	6	75	23	52	4	0	0	0.0%	4:23	1	3
@ SF	14	125	76	49	8	0	2	0.0%	8:28	0	0	3	89	38	51	4	1	4	25.0%	6:32	1	17
@ Was	7	134	48	86	8	1	2	50.0%	9:25	3	30	10	69	8	61	4	1	2	50.0%	5:35	1	5
KC	7	99	23	76	5	1	3	33.3%	8:42	1	10	0	38	18	20	2	0	2	0.0%	6:18	1	5
@ Atl	7	49	19	30	5	1	2	50.0%	7:21	0	0	3	48	-3	51	3	2	4	50.0%	7:39	1	5
PHI	6	77	44	33	4	0	2	0.0%	7:52	2	10	7	101	30	71	7	0	2	0.0%	7:08	3	30
LAC	0	33	26	7	2	2	4	50.0%	7:14	1	13	0	148	3	145	6	1	2	50.0%	7:46	2	10
WAS	0	26	29	-3	1	1	5	20.0%	7:22	1	15	0	50	21	29	3	0	3	0.0%	7:38	2	0
@ NYG	3	58	30	28	6	2	3	66.7%	7:46	2	11	0	59	27	32	5	3	3	100.0%	7:14	2	25
@ Oak	3	148	57	91	9	1	3	33.3%	12:17	2	15	0	7	3	4	0	0	2	0.0%	2:43	1	10
SEA	0	85	58	27	6	2	4	50.0%	10:24	1	10	0	22	8	14	2	1	3	33.3%	4:36	0	0
@ Phi																						
Totals	60	1273	531	742	79	19	47	40.4	8:38	16	131	46	1044	247	797	58	14	37	37.8	6:22	16	115

										2nd	l Quart	er										
					1st		3rd Do	own	1	Pen	alties					1st		3rd Do	wn		Pena	Ities
	Pts	Yds	Rush	Pass	Dwns	Md	Att	Pct	TOP	No.	Yds	Pts	Yds	Rush	Pass	Dwns	Md	Att	Pct	TOP	No.	Yds
NYG	13	129	47	82	8	1	3	33.3%	8:19	2	20	0	45	20	25	2	0	3	0.0%	6:41	3	36
@ Den	10	46	0	46	3	0	2	0.0%	4:08	2	25	14	105	47	58	10	3	5	60.0%	10:52	0	0
@ Ari	7	54	41	13	5	1	3	33.3%	7:47	2	10	0	12	15	-3	2	1	4	25.0%	7:13	5	40
LAR	21	160	88	72	7	4	4	100.0%	7:23	2	10	13	78	34	44	7	2	4	50.0%	7:37	1	3
GB	14	101	37	64	8	2	3	66.7%	8:13	2	25	6	44	12	32	6	2	3	66.7%	6:47	1	5
@ SF	6	109	38	71	6	1	2	50.0%	6:43	2	16	0	69	30	39	6	2	3	66.7%	8:17	1	5
@ Was	7	32	17	15	1	0	3	0.0%	5:26	3	27	3	103	24	79	5	0	3	0.0%	9:34	1	2
KC	7	113	26	87	5	3	5	60.0%	6:56	2	30	10	150	2	148	5	0	3	0.0%	8:04	3	15
@ Atl	0	77	24	53	4	2	4	50.0%	7:25	5	54	7	76	44	32	8	2	3	66.7%	7:35	1	5
PHI	3	49	25	24	4	3	7	42.9%	10:37	0	0	0	14	5	9	0	0	4	0.0%	4:23	1	5
LAC	0	51	23	28	3	0	2	0.0%	6:13	2	14	3	80	6	74	4	2	5	40.0%	8:47	1	5
WAS	17	77	39	38	6	2	4	50.0%	9:30	1	5	7	79	12	67	3	3	5	60.0%	5:30	1	6
@ NYG	7	115	23	92	5	1	3	33.3%	5:21	3	15	10	106	21	85	7	0	3	0.0%	9:39	2	10
@ Oak	7	16	8	8	4	1	2	50.0%	6:00	1	5	0	98	28	70	7	3	4	75.0%	9:00	6	35
SEA	9	94	45	49	6	0	2	0.0%	7:56	3	40	7	22	34	-12	5	0	2	0.0%	7:04	2	10
@ Phi																						
Totals	128	1223	481	742	75	21	49	42.9	7:12	32	296	80	1081	334	747	77	20	54	37.0	7:48	29	182

	3rd Quarter																					
	1				1st		3rd Do	own		Pena	alties					1st		3rd Do	wn		Pena	Ities
	Pts	Yds	Rush	Pass	Dwns	Md	Att	Pct	TOP	No.	Yds	Pts	Yds	Rush	Pass	Dwns	Md	Att	Pct	TOP	No.	Yds
NYG	0	40	6	34	1	0	1	0.0%	3:38	0	0	3	81	14	67	6	3	4	75.0%	11:22	1	5
@ Den	0	42	9	33	4	1	4	25.0%	7:31	3	20	14	98	53	45	7	5	5	100.0%	7:29	3	30
@ Ari	7	95	31	64	5	0	3	0.0%	7:51	2	10	7	78	16	62	3	1	3	33.3%	7:09	0	0
LAR	0	41	32	9	2	0	3	0.0%	6:34	0	0	10	151	77	74	6	0	2	0.0%	8:26	3	23
GB	0	20	1	19	1	1	2	50.0%	3:32	2	20	3	134	86	48	9	0	2	0.0%	11:28	2	10
@ SF	13	162	50	112	7	2	2	100.0%	7:58	1	10	0	58	13	45	5	2	4	50.0%	7:02	0	0
@ Was	9	81	49	32	5	2	5	40.0%	9:54	1	10	0	21	7	14	1	1	3	33.3%	5:06	2	10
KC	7	69	53	16	7	1	1	100.0%	6:21	2	25	7	54	37	17	5	2	3	66.7%	8:39	3	27
@ Atl	0	50	50	0	4	1	2	50.0%	5:57	0	0	7	142	36	106	7	3	3	100.0%	9:03	2	15
PHI	0	52	48	4	3	0	2	0.0%	5:38	1	5	16	188	125	63	6	4	4	100.0%	9:22	0	0
LAC	0	53	18	35	3	2	3	66.7%	5:00	2	20	13	169	32	137	8	4	4	100.0%	10:00	0	0
WAS	0	89	54	35	5	1	2	50.0%	7:17	0	0	0	52	8	44	3	1	3	33.3%	7:43	1	5
@ NYG	0	68	14	54	3	1	3	33.3%	7:46	1	10	0	72	36	36	4	1	4	25.0%	7:14	1	10
@ Oak	7	81	58	23	5	0	2	0.0%	6:18	1	10	10	97	65	32	6	2	3	66.7%	8:42	3	20
SEA	3	38	15	23	3	1	2	50.0%	6:30	0	0	7	57	22	35	3	2	4	50.0%	8:30	5	73
@ Phi																						
Totals	46	981	488	493	58	13	37	35.1	6:31	16	140	97	1452	627	825	79	31	51	60.8	8:29	26	228

										4th C	Quarter	/ОТ										
	ı				1st		3rd Do	own	I	Pen	alties	l				1st		3rd Do	wn	ı	Pena	alties
	Pts	Yds	Rush	Pass	Dwns	Md	Att	Pct	TOP	No.	Yds	Pts	Yds	Rush	Pass	Dwns	Md	Att	Pct	TOP	No.	Yds
NYG	3	87	36	51	5	3	5	60.0%	10:03	3	30	0	103	-2	105	5	1	3	33.3%	4:57	2	14
@ Den	7	129	19	110	7	1	4	25.0%	7:15	2	19	7	36	29	7	2	0	3	0.0%	7:45	5	31
@ Ari	14	121	27	94	5	1	2	50.0%	6:13	3	44	3	102	13	89	9	3	7	42.9%	8:47	1	10
LAR	6	112	24	88	6	2	4	50.0%	4:54	2	35	9	130	43	87	8	2	5	40.0%	10:06	2	10
GB	10	165	101	64	9	2	4	50.0%	12:44	3	25	20	89	39	50	6	1	2	50.0%	2:16	2	20
@ SF	7	105	101	4	6	4	5	80.0%	9:41	2	10	7	74	22	52	8	1	2	50.0%	5:19	0	0
@ Was	10	60	55	5	4	2	4	50.0%	8:34	1	22	6	92	10	82	6	2	5	40.0%	6:26	1	15
КC	7	94	29	65	7	2	3	66.7%	9:18	0	0	0	81	11	70	5	2	3	66.7%	5:42	1	5
@ Atl	0	57	14	43	5	1	3	33.3%	7:11	0	0	10	70	55	15	4	0	3	0.0%	7:49	1	10
PHI	0	47	-5	52	3	0	3	0.0%	6:24	0	0	14	80	55	25	4	1	4	25.0%	8:36	2	25
LAC	6	110	12	98	6	2	2	100.0%	5:28	2	13	12	118	40	78	7	2	3	66.7%	9:32	2	41
WAS	21	83	60	23	9	3	3	100.0%	8:19	1	5	7	99	15	84	6	2	3	66.7%	6:41	3	32
@ NYG	20	213	55	158	5	3	5	60.0%	6:14	2	15	0	93	18	75	5	2	6	33.3%	8:46	2	24
@ Oak	3	85	3	82	3	0	3	0.0%	7:45	3	70	7	91	26	65	6	3	6	50.0%	7:15	4	40
SEA	0	66	10	56	6	3	5	60.0%	8:00	3	25	7	35	12	23	5	1	2	50.0%	7:00	4	59
@ Phi																						
Totals	114	1534	541	993	86	29	55	52.7	7:52	27	313	109	1293	386	907	86	23	57	40.4	7:08	32	336

HALF BY HALF ANALYSIS

<u>DALLAS</u> <u>OPPONENT</u>

										1s	t Half											
	Pts	Yds	Rush	Pass	1st Dwns	3 Md	rd Dov Att	vn Pct	ТОР	Pen No.	alties Yds	Pts	Yds	Rush	Pass	1st Dwns	Md	rd Dow	n Pct	тор	Pena No.	lties Yds
NYG	16	265	87	178	16	5	9	55.6	20:33	2	20	0	49	23	26	2	0	5	0.0	9:27	3	36
@ Den	10	97	12	85	5	1	6	16.7	11:24	3	30	21	246	96	150	17	4	7	57.1	18:36	0	0
@ Ari	7	57	41	16	5	1	4	25.0	9:41	4	22	7	152	20	132	10	4	8	50.0	20:19	5	40
LAR	24	287	133	154	14	5	7	71.4	18:00	2	10	16	131	48	83	10	3	6	50.0	12:00	2	8
GB	21	223	61	162	16	4	6	66.7	18:50	2	25	12	119	35	84	10	2	3	66.7	11:10	2	8
@ SF	20	234	114	120	14	1	4	25.0	15:11	2	16	3	158	68	90	10	3	7	42.9	14:49	2	22
@ Was	14	166	65	101	9	1	5	20.0	14:51	6	57	13	172	32	140	9	1	5	20.0	15:09	2	7
KC	14	212	49	163	10	4	8	50.0	15:38	3	40	10	188	20	168	7	0	5	0.0	14:22	4	20
@ Atl	7	126	43	83	9	3	6	50.0	14:46	5	54	10	124	41	83	11	4	7	57.1	15:14	2	10
PHI	9	126	69	57	8	3	9	33.3	18:29	2	10	7	115	35	80	7	0	6	0.0	11:31	4	35
LAC	0	84	49	35	5	2	6	33.3	13:27	3	27	3	228	9	219	10	3	7	42.9	16:33	3	15
WAS	17	103	68	35	7	3	9	33.3	16:52	2	20	7	129	33	96	6	3	8	37.5	13:08	3	6
@ NYG	10	173	53	120	11	3	6	50.0	13:07	5	26	10	165	48	117	12	3	6	50.0	16:53	4	35
@ Oak	10	164	65	99	13	2	5	40.0	18:17	3	20	0	105	31	74	7	3	6	50.0	11:43	7	45
SEA	9	179	103	76	12	2	6	33.3	18:20	4	50	7	44	42	2	7	1	5	20.0	11:40	2	10
@ Phi																						
Totals	188	2496	1012	1484	154	40	96	41.7	15:50	48	427	126	2125	581	1544	135	34	91	37.4	14:10	45	297

										2nd	Half/OT											
					1st	3	rd Dov	vn		Pen	alties					1st	3	rd Dow	n		Pena	ılties
	Pts	Yds	Rush	Pass	Dwns	Md	Att	Pct	TOP	No.	Yds	Pts	Yds	Rush	Pass	Dwns	Md	Att	Pct	TOP	No.	Yds
NYG	3	127	42	85	6	3	6	50.0	13:41	3	30	3	184	12	172	11	4	7	57.1	16:19	3	19
@ Den	10	88	9	79	7	1	6	16.7	14:46	5	45	28	203	100	103	17	8	10	80.0	15:14	8	61
@ Ari	14	149	72	77	10	1	6	16.7	14:04	4	20	7	90	31	59	5	2	7	28.6	15:56	5	40
LAR	21	201	120	81	9	4	7	57.1	11:28	2	10	23	229	111	118	13	2	6	33.3	18:32	4	26
GB	14	121	38	83	9	3	5	60.0	16:16	4	45	9	178	98	80	15	2	5	40.0	13:44	3	15
@ SF	19	271	88	183	13	3	4	75.0	17:39	3	26	0	127	43	84	11	4	7	57.1	12:21	1	5
@ Was	16	113	66	47	6	2	8	25.0	18:28	4	37	3	124	31	93	6	1	6	16.7	11:32	3	12
KC	14	182	79	103	12	4	6	66.7	15:39	4	55	17	204	39	165	10	2	6	33.3	14:21	6	42
@ Atl	0	127	74	53	8	3	6	50.0	13:08	5	54	14	218	80	138	15	5	6	83.3	16:52	3	20
PHI	3	101	73	28	7	3	9	33.3	12:02	1	5	16	202	130	72	6	4	8	50.0	17:58	1	5
LAC	0	104	41	63	6	2	5	40.0	10:28	4	34	16	249	38	211	12	6	9	66.7	19:32	1	5
WAS	17	166	93	73	11	3	6	50.0	15:36	1	5	7	131	20	111	6	4	8	50.0	14:24	2	11
@ NYG	7	183	37	146	8	2	6	33.3	14:00	4	25	10	178	57	121	11	1	7	14.3	16:00	3	20
@ Oak	14	97	66	31	9	1	4	25.0	14:03	2	15	10	195	93	102	13	5	7	71.4	15:57	9	55
SEA	12	132	60	72	9	1	4	25.0	14:30	3	40	14	79	56	23	8	2	6	33.3	15:30	7	83
@ Phi																						
Totals	174	2204	969	1235	133	34	86	39.5	14:23	48	436	177	2533	961	1572	156	51	105	48.6	15:37	55	410

YARDS GAINED BY DOWN

		1st Dov	wn	:	2nd Dow	/n		3rd Do	wn		4th Dov	/n		1st Dow	/n	:	2nd Do	wn		3rd Dov	vn	4	th Dov	vn
	Att	Yds	Avg	Att	Yds	Avg	Att	Yds	Avg	Att	Yds	Avg	Att	Yds	Avg	Att	Yds	Avg	Att	Yds	Avg	Att	Yds	Avg
NYG	30	134	4.5	26	166	6.4	15	92	6.1	0	0	0.0	21	85	4.0	19	87	4.6	12	55	4.6	1	6	6.0
@ Den	27	100	3.7	20	105	5.3	13	49	3.8	5	14	2.8	32	125	3.9	26	176	6.8	15	79	5.3	0	0	0.0
@ Ari	23	165	7.2	13	74	5.7	9	34	3.8	0	0	0.0	30	110	3.7	26	132	5.1	18	90	5.0	1	0	0.0
LAR	28	224	8.0	21	92	4.4	14	111	7.9	2	13	6.5	32	195	6.1	23	167	7.3	13	51	3.9	0	0	0.0
GB	31	135	4.4	26	136	5.2	12	132	11.0	3	5	1.7	28	130	4.6	22	172	7.8	7	30	4.3	1	10	10.0
@ SF	34	290	8.5	24	167	7.0	11	44	4.0	1	0	0.0	30	188	6.3	20	53	2.7	13	49	3.8	2	0	0.0
@ Was	27	147	5.4	20	107	5.4	15	49	3.3	1	4	4.0	24	57	2.4	20	135	6.8	13	82	6.3	1	11	11.0
КС	29	161	5.6	24	155	6.5	12	59	4.9	0	0	0.0	25	133	5.3	18	173	9.6	11	17	1.5	1	0	0.0
@ Atl	26	84	3.2	21	107	5.1	11	53	4.8	1	-11	-11.0	28	137	4.9	21	102	4.9	14	92	6.6	1	5	5.0
PHI	27	106	3.9	21	98	4.7	14	21	1.5	1	0	0.0	25	128	5.1	20	158	7.9	14	80	5.7	1	17	17.0
LAC	21	96	4.6	17	88	5.2	11	63	5.7	0	0	0.0	29	133	4.6	22	144	6.5	14	226	16.1	1	12	12.0
WAS	28	132	4.7	22	68	3.1	14	75	5.4	1	0	0.0	24	76	3.2	21	97	4.6	14	107	7.6	1	0	0.0
@ NYG	27	154	5.7	20	105	5.3	14	195	13.9	0	0	0.0	32	174	5.4	27	88	3.3	16	68	4.3	0	0	0.0
@ Oak	28	129	4.6	20	131	6.6	10	45	4.5	2	25	12.5	26	92	3.5	20	89	4.5	15	112	7.5	0	0	0.0
SEA	29	132	4.6	25	84	3.4	13	61	4.7	1	6	6.0	23	50	2.2	20	60	3.0	11	26	2.4	0	0	0.0
@ Phi																								
Totals	415	2.189	5.3	320	1.683	5.3	188	1.083	5.8	18	56	3.1	409	1.813	4.4	325	1.833	5.6	200	1.164	5.8	11	61	5.5

PENALTY BREAKDOWN

DALLAS	OPPONENT

	Off.			Pen.	Spec.		Tot	Tot.	Off.	Pen.	Def.	Pen.		. Tms	Tot	Tot
	Pen		Pen.	Yds	Pen.	Yds	Pen	Yds.	Pen	Yds	Pen.	Yds	Pen.	Yds	Pen	Yds
NYG	3	25	1	15	1	10	5	50	4	24	1	21	1	10	6	55
@ Den	5	30	2	24	1	15	8	69	3	25	4	30	1	6	8	61
@ Ari	5	27	4	49	0	0	9	76	2	20	4	30	0	0	6	50
LAR	1	10	3	35	0	0	4	45	2	10	3	13	2	18	7	41
GB	1	10	3	35	3	25	7	70	1	5	3	23	2	10	6	38
@ SF	2	20	2	10	1	6	5	36	0	0	2	22	0	0	2	22
@ Was	6	52	2	37	0	0	8	89	1	5	2	20	2	7	5	32
кc	1	10	1	12	3	43	5	65	7	35	1	17	0	0	8	52
@ Atl	2	20	2	24	1	10	5	54	2	20	1	5	2	10	5	3
PHI	0	0	2	10	0	0	2	10	0	0	2	15	1	15	3	30
LAC	3	30	4	30	0	0	7	60	3	15	2	41	0	0	5	50
WAS	2	10	1	15	0	0	3	25	2	11	4	32	1	0	7	4
@ NYG	1	10	6	31	1	10	8	51	3	30	1	15	3	24	7	69
@ Oak	3	30	4	70	0	0	7	100	6	42	3	13	5	50	14	10
SEA	2	25	3	25	2	25	7	75	1	10	7	107	3	25	11	14
@ Phi																
Totals	37	309	40	422	13	144	90	875	37	252	40	404	23	175	100	83

KICKOFF ANALYSIS

		Орр.		Opp. Return	Opp. Avg.	Opp. Avg. Starting	Opp. Starts	Opp. Returns
	Total	Returns	ТВ	Yards	Return	Yard Line	Inside 10	over 20 yards
Bailey	54	23	31	535	23.3	24.1	0	13
Nugent	19	8	11	190	23.8	24.7	0	7
Heath	5	3	2	50	16.7	23.4	0	1
Tot.	78	34	44	775	22.8	27.0	0	21
Opp. Tot.	71	24	47	606	25.3	25.5	0	17

Does not include squibb, pooch and onside kicks

REPLAY CHALLENGES

		ILI LAI OHALLI	LINGLO		
		Dallas (1-4)			
Game	Situation	Play	Challenge	Decision	Drive Result
@ Ari	3-18 Ari 33	Palmer pass to Fitzgerald for 24 yards	Incomplete pass	Upheld	FG
GB	4-1 GB 20	Elliott 0 run	Spot of ball	Reversed	TD
Was	1-10 Was 25	Cousins pass to J. Crowder for 5 yards	Down by contact	Upheld	TD
@ Oak	3-9 Oak 48	Carr pass to Roberts for 28 yards	Incomplete pass	Upheld	FG
Sea	3-9 Sea 25	Wilson pass to Richardson for 10 yards	Spot of ball	Upheld	Punt
		Opponent			
		(3-4)			
Game	Situation	Play	Challenge	Decision	Drive Result
@ Ari	2-18 Ari 33	Palmer pass incomplete to J. Nelson	Completed pass	Upheld	FG
LAR	1-10 Dal 25	Morris 71 run	Fumble	Upheld	TD
LAR	1-7 Dal 7	Goff pass incomplete to Woods	Completed pass	Upheld	TD
GB	3-5 GB 24	Prescott pass to Beasley for 5 yards	Spot of ball	Reversed	TD
@ SF	1-10 Dal 14	Prescott pass to Bryant for 17 yards	Incomplete pass	Reversed	TD
@ Atl	3-7 Atl 18	Prescott pass to R. Smith for 7 yards	Spot of ball	Upheld	TD
@ Oak	3-10 Dal 30	Prescott pass to J. Witten for 10 yards	Spot of ball	Reversed	FG
		Overturned Booth Review			
Game	Situation	Play	Challenge	Decision	Drive Result
@ Ari	1-10 Dal 25	Prescott pass to Butler for 75 yard touchdown	Down by contact	Reversed	TD
LAR	1-2 LA 2	Elliott 2 run for touchdown	Down by contact	Reversed	TD
LAR	1-10 Dal 46	Goff pass incomplete to Higbee	Completed pass	Reversed	FG
@ Was	1-10 Dal 23	K. Cousins pass intercepted by J. Smith	Incomplete pass	Reversed	TD
Phi	3-3 Dal 15	Wenz pass to Agholor for 15-yard touchdown	Down by contact	Reversed	TD
@ Oak	3-9 Dal 16	Prescott pass intercepted by S. Smith intercepted and returned for $$	Down by contact	Reversed	FG

2017 RECORD WHEN

Regular Season Record (8-7)

		• • • • • • • • • • • • • • • • • • • •	,		
Home	3-5	On Fox	3-5	Plus Turnover Ratio	6-0
Away	5-2	Joe Buck, Troy Aikman, Erin Andrews	0-4	Even Turnover Ratio	1-1
On Turf	4-6	Thom Brennaman, Troy Aikman, Erin Andrews	2-0	Minus Turnover Ratio	1-6
On Grass	4-1	Kevin Burkhardt, Charles Davis, Pam Oilver	1-0		
In Dome	3-5	Chris Myers, Daryl Johnston, Laura Okmin	0-1	Cowboys +300 Yards	6-2
Outside	5-2	On CBS	1-1	Cowboys -300 Yards	2-5
		On NBC	3-1		
Noon Kickoff	1-1	On ESPN	1-0	Opponent +300 Yards	3-6
3:00 Kickoff	3-5			Opponent -300 Yards	5-1
Prime Time Kickoff	4-1				
		Ahead at Half	6-4	Cowboys 25+ rushes	8-4
vs. NFC	6-5	Tied at Half	2-0	Cowboys -25 Rushes	0-3
vs. NFC East	4-1	Behind at Half	0-3		
vs. Non-NFC East	4-6	Ahead after 3 Qtrs	6-1	Cowboys 150+ Rushing	3-2
vs. AFC West	2-2	Tied after 3 Qtrs.	2-0	Cowboys -150 Rushing	5-5
		Behind after 3 Qtrs.	0-6		
Won Toss	4-4			Opponent RB 100+ Rush	0-3
Lost Toss	4-3	Outcome 7 pts. or Less	1-2	Opponent RB -100 Rush	8-4
		Outcome 3 pts. or Less	1-0		
September	2-1	In Overtime	0-0	Cowboys 250+ Passing	2-1
October	2-2			Cowboys -250 Passing	6-6
November	2-3	Score 20 or more pts.	7-2	,	
December	2-1	Hold opp. 20 or less pts.	8-0	Opponent 250+ Passing	2-1
		Score on 1st drive	1-3	Opponent -250 Passing	6-6
		Opp. score on 1st drive	3-4		
		Score first	6-4		
		Opp. Score first	2-3		

The Last Time...

-- OFFENSE --

400 YARDS TOTAL OFFENSE

By Cowboys - 454, vs. NYG, 12/10/17 Playoffs - 414, vs. GB 1/15/17 By Opponents - 412, vs. LAR, 10/1/17 Playoffs - 429, vs. GB 1/15/17

500 YARDS TOTAL OFFENSE

By Cowboys - 501, at SF, 10/22/17

Playoffs - 528, vs. LA Rams, 12/28/80 By Opponents - 515, vs. LAC 11/23/17 Playoffs - Has never happened

-- PASSING --

300 YARDS PASSING BY A PLAYER

By Cowboys - Dak Prescott, 332, at NYG, 12/10/17 Playoffs - Dak Prescott, 302, vs. GB 1/15/17 By Opponents - Brian Hoyer, 317, vs. Chi, 9/25/16 Playoffs - Aaron Rodgers, 356, vs. GB 1/15/17

400 YARDS PASSING BY A PLAYER

By Cowboys - Kellen Moore, 435, vs. Wash, 1/3/16 Playoffs - Has never happened By Opponents - Phillip Rivers, 434, vs. LAC, 11/23/17 Playoffs - Has never happened

PASS PLAY OF 60-OR-MORE YARDS - All TDs

By Cowboys - Dak Prescott-to-Ezekiel Elliott, 72 yards, at SF, 10/22/17 Playoffs - Tony Romo-to-Terrance Williams, 76 yards, vs. Det 1/4/15 By Opponents - Eli Manning-to-Odell Beckham, 61 yards, at N.Y. Giants, 12/11/16 Playoffs - Michael Vick-to-Jeremy Maclin, 76 yards, vs. Phi, 1/9/10

PASS PLAY OF 80-OR-MORE YARDS - All TDs

By Cowboys - Dak Prescott-to-Rod Smith, 81 yards, at NYG, 12/10/17 Playoffs - Troy Aikman-to-Alvin Harper, 94 yards, vs. GB, 1/8/95 By Opponents - Drew Brees-to-C.J. Spiller, 80 yards, at NO, 10/4/15 Playoffs - Michael Vick-to-Jeremy Maclin, 76 yards, vs. Phi, 1/9/10

40-OR-MORE PASS ATTEMPTS BY A PLAYER
By Cowboys - Dak Prescott, 45, vs. NYG, 9/11/16
Playoffs - Troy Aikman, 49, vs. Ari, 1/2/99
By Opponents - Eli Manning, 46, at NYG, 12/10/17 Playoffs - Aaron Rodgers, 43, vs. GB 1/15/17

50-OR-MORE PASS ATTEMPTS BY A PLAYER

By Cowboys - Dak Prescott, 50, at Den, 9/17/17 Playoffs - Troy Aikman, 53, at SF, 1/15/95 By Opponents - Kirk Cousins, 53, vs. Was, 11/24/16 Playoffs - Jim Kelly, 50, vs. Buf, 1/30/94, SB XXVIII

25-OR-MORE PASS COMPLETIONS BY A PLAYER

By Cowboys - Dak Prescott, 25, vs. GB, 10/8/17 Playoffs - Troy Aikman, 30, at SF, 1/15/95 By Opponents - Kirk Cousins, 26, vs. Was, 11/30/17 Playoffs - Aaron Rodgers, 28, vs. GB 1/15/17

30-OR-MORE PASS COMPLETIONS BY A PLAYER

By Cowboys - Dak Prescott, 30, at Den, 9/17/17 Playoffs - Troy Aikman, 30, at SF, 1/15/95 By Opponents - Eli Manning, 31, at NYG, 12/10/17 Playoffs - Jim Kelly, 31, vs. Buf, 1/30/94, SB XXVIII

4 TOUCHDOWN PASSES BY A PLAYER

By Cowboys - Tony Romo, 4, vs. Ind, 12/21/14
Playoffs - Troy Aikman, vs. Buf, 1/31/93, SB XXVII
By Opponents - Matt Flynn, 4, vs. GB, 12/15/13
Playoffs - Brett Favre, at Min, 1/17/10

-- RUSHING --

200-OR-MORE NET YARDS RUSHING

By Cowboys - 265, at SF, 10/22/17 Playoffs - 255, vs. Min, 12/28/96 By Opponents - 215, vs. Phi, 11/19/17 Playoffs - 269, LARams, 1/4/86

300-OR-MORE NET YARDS RUSHINGBy Cowboys - 354, at Bal, 12/6/81
Playoffs - 338, vs. LARams, 12/28/80 By Opponents - 306, vs. Phi, 9/3/00 Playoffs - Has never happened

100 YARDS RUSHING BY A PLAYER

By Cowboys - Alfred Morris, 127, vs. Was, 11/30/17 Playoffs - Ezekiel Elliott, 125, vs. GB 1/15/17 By Opponents - Aaron Jones, 125, vs. GB, 10/8/17 Playoffs - Eddie Lacy, 101, at GB, 1/11/15

200 YARDS RUSHING BY A PLAYER

By Cowboys - DeMarco Murray, 253, vs StL, 10/23/11 Playoffs - Has never happened By Opponents - Alfred Morris, 200, at Wash, 12/30/12 Playoffs - Eric Dickerson, 248, at LARams, 1/4/86

TWO 100-YARD RUSHERS

By Cowboys - Emmitt Smith, 122, Chris Warren, 104, at Was, 10/4/98 Playoffs - Has never happened By Opponents - Le'Ron McClain, 139, Willis McGahee, 108, vs. Bal, 12/20/08 Playoffs - Has never happened

3 TOUCHDOWNS RUSHING BY A PLAYER

By Cowboys - Joseph Randle (37,1,1), vs. Atl, 9/27/15 Playoffs - Emmitt Smith (1, 5, 16), vs. GB, 1/14/96 By Opponents - Devonta Freeman (3, 2, 7), vs. Atl, 9/27/15 Playoffs - Larry Schreiber (1, 1, 1), at SF, 12/23/72

3 DIFFERENT PLAYERS WITH A RUSHING TOUCHDOWN

By Cowboys - Lance Dunbar, Dak Prescott, Alfred Morris, vs. Chi, 9/25/16 Playoffs-Tony Dorsett, James Jones, Timmy Newsome, Ron Springs, vs. TB, 1/2/82 By Opponents - Mark Ingram, Darren Sproles, Pierre Thomas, at NO, 11/10/13 Playoffs - Has never happened

-- RECEIVING --

10-OR-MORE RECEPTIONS BY A PLAYER

By Cowboys - Jason Witten, 10, at Den, 9/17/17
Playoffs - Jason Witten, 10, at Min, 1/17/10
By Opponents - Keenan Allen, 11, vs. LAC, 11/23/17
Playoffs - Andre Hastings, 10, vs. Pit, 1/28/96, SB XXX

100 YARDS RECEIVING BY A PLAYER

By Cowboys - Rod Smith, 113, at NYG, 12/10/17
Playoffs - Dez Bryant, 132, vs. GB 1/15/17
By Opponents - Jamison Crowder, 123, at Was, 10/30/17
Playoffs - Jared Cook, 104, vs. GB 1/15/17

150 YARDS RECEIVING BY A PLAYER

By Cowboys - Terrance Williams, 173, vs. Wash, 1/3/16 Playoffs - Raghib Ismail, 163, at Min, 1/9/00 By Opponents - Keenan Allen, 172, vs. LAC, 11/23/17 Playoffs - Andre Reed, 152, vs. Buf, 1/31/93, SB XXVII

TWO 100-YARD RECEIVERS

By Cowboys-Cole Beasley, 112, Dez Bryant, 104, vs. Phi 11/8/15 Playoffs - Michael Irvin, 111, Alvin Harper, 108, Jay Novacek, 104, vs. GB, 1/8/95 By Opponents - Victor Cruz, 118, Hakeem Nicks, 114, Rueben Randle, 101, vs. N.Y. Giants, 9/8/13 Playoffs - DaVonte Adams, 117; Randall Cobb, 116, at GB, 1/11/15

3 TOUCHDOWN CATCHES BY A PLAYER

By Cowboys - Dez Bryant (4, 26, 25), at Phi, 12/14/14 Playoffs - Preston Pearson (18, 15, 19), at LA Rams, 1/14/76
By Opponents - Victor Cruz (70, 18, 10), vs. N.Y. Giants, 9/8/13
Playoffs - Sidney Rice, (47, 16, 45), at Min, 1/17/10

100-YARD RUSHER AND 100-YARD RECEIVER IN A GAME

By Cowboys - Ezekiel Elliott, 114, Dez Bryant, 116, at Pit, 11/13/16 Playoffs - Ezekiel Elliott, 125, Dez Bryant, 132, vs. GB 1/15/17 By Opponents - Alfred Morris, 100, Jamison Crowder, 109, vs. Wash, 1/3/16 Playoffs - Eddie Lacy, 101, DaVonte Adams, 117, Randall Cobb, 116, at GB, 1/11/15

100-YARD RUSHER, 100-YARD RECEIVER, 300-YARD PASSER
By Cowboys - Ezekiel Elliott, 114, Dez Bryant, 116, Dak Prescott, 319, at Pit, 11/13/16
Playoffs - Ezekiel Elliott, 125, Dez Bryant, 132, Dak Prescott, 203, vs. GB 1/15/17
By Opponents - Matt Forte, 102, Brandon Marshall, 100, Josh McCown, 348, at Chi, 12/9/13
Playoffs - Eddie Lacy, 101, DaVonte Adams, 117, Randall Cobb, 116, Aaron
Rodgers, 316, at GB, 1/11/15

-- TOUCHDOWNS --

3 TOUCHDOWNS BY A PLAYER
By Cowboys - Ezekiel Elliott (2 rush, 1 rec) at SF, 10/22/17 Playoffs - Emmitt Smith (3 rush), vs. GB, 1/14/96 By Opponents - Devonta Freeman (3 rush), vs. Atl, 9/27/15 Playoffs - Sidney Rice (3 rec.), at Min, 1/17/10

4 TOUCHDOWNS BY A PLAYER

By Cowboys - Terrell Owens (4 rec.), vs. Was, 11/18/07 Playoffs - Has never happened

By Opponents - Sterling Sharpe (4 rec.), vs. GB, 11/24/94 Playoffs - Has never happened

ONE RUSHING AND ONE RECEIVING TOUCHDOWN BY A PLAYER

By Cowboys - Rod Smith (1 rush, 1 rec.), at NYG, 12/10/17 Playoffs - Emmitt Smith (1 rush, 1 rec.), vs. SF, 1/23/94 By Opponents -C.J. Anderson (1 rush, 1 rec.), at Den, 9/17/17 Playoffs - James Lofton (1 rush, 1 rec.) at GB, 1/16/83

ONE RUSH, ONE REC. AND ONE PASS TOUCHDOWN BY A PLAYER

By Cowboys - Dan Reeves (1 rush, 1 rec., 1 pass), vs. Phi, 12/10/67 Playoffs - Has never happened By Opponents - Has never happened

Playoffs - Has never happened

-- TURNOVERS --

2 INTERCEPTIONS BY A PLAYER

By Cowboys - Jeff Heath, at TB, 11/15/15 Playoffs - Larry Brown, vs. Pit, 1/28/96 By Opponents - Sean Smith, at Oak, 12/17/17 Playoffs - Aeneas Williams, vs. Ari, 1/2/99

3 INTERCEPTIONS BY A PLAYER

By Cowboys - Terence Newman, at Was, 12/14/03 Playoffs - Dennis Thurman, vs. GB, 1/16/83 By Opponents - Adrian Wilson, at Ari, 10/20/02 Playoffs - Has never happened

NO TURNOVERS

By Cowboys - Dal 30, NYG 10, 12/10/17 Playoffs - Dal 27, Pit 17, 1/28/96, SB XXX By Opponents - Dal 6, LAC 28, 11/23/17 Playoffs - Dal 3, at Min 34, 1/17/10

3-PLUS TAKEAWAYS

By Cowboys - Dal 38, Was 14, 11/30/17 (four)
Playoffs - Dal 24, vs. Det 20, 1/4/15 (three)
By Opponents - Dal 12, vs. Sea 21, 12/24/17 (three)
Playoffs - Dal 3, at Min 34, 1/17/10 (three)

-- DEFENSE --

HELD OPPONENT UNDER 200 YARDS TOTAL OFFENSE

By Cowboys - 136, vs. Sea, 12/24/17 Playoffs - 178, vs. Phi, 1/10/93 By Opponents - 195, at Phi, 1/1/17 Playoffs - 153, vs. Min, 12/30/73

HELD OPPONENT UNDER 300 YARDS TOTAL OFFENSE

By Cowboys - 285, at Was, 10/30/17 Playoffs - 230, vs. N.Y. Giants, 1/13/08 By Opponents - 283, vs. Sea, 12/24/17 Playoffs - 248, at Min, 1/17/10

-- PASSING DEFENSE --

HELD OPPONENT UNDER 100 YARDS PASSING

By Cowboys - 60, vs. Sea, 12/24/17 Playoffs - 47, at LA Rams, 1/4/86 By Opponents - 93, vs. Was, 11/30/17 Playoffs - 63, vs. Min, 12/30/73

HELD OPPONENT UNDER 150 YARDS PASSING

By Cowboys - 140, at Mia, 11/22/15 Playoffs - 140, vs. N.Y. Giants, 1/13/08 By Opponents - 112, vs Phi, 11/19/17 Playoffs - 132, at Car, 1/3/04

-- RUSHING DEFENSE --

HELD OPPONENT UNDER 50 YARDS RUSHING

By Cowboys - 49, at Was, 10/30/17 Playoffs - 48, vs. GB, 1/14/96 By Opponents - 40, at Den, 9/17/17 Playoffs - Has never happened

HELD OPPONENT UNDER 100 YARDS RUSHING

By Cowboys - 76, vs. Sea 12/24/17 Playoffs - 87, vs. GB 1/15/17 By Opponents - 79, vs. LAC, 11/23/17 Playoffs - 73, vs. Det 1/4/15

--SACKS--

FIVE-OR-MORE SACKS

By Cowboys - 5, at SF, 10/22/17 Playoffs - 5, vs. Phi, 1/7/96 By Opponents - 8, at ATL, 11/12/17 Playoffs - 6, vs. Det 1/4/15

MULTIPLE SACK GAME BY A PLAYER

By Cowboys - DeMarcus Lawrence, 2.0, vs. Was 11/30/17 Playoffs - DeMarcus Ware, 2.0, vs. Phi, 1/9/10 By Opponents - Khalil Mack, 2.0, at Oak, 12/17/17 Playoffs - Ndamukong Suh, 2.0, vs. Det, 1/4/15

INTERCEPTION RETURNED FOR A TOUCHDOWN

By Cowboys - Byron Jones, 21 yards, at Was, 10/30/17 Playoffs - George Teague, 29 yards, vs. Min, 12/28/96 By Opponents - J. Coleman, 30 yards, vs. Sea, 12/24/17 Playoffs - Eric Davis, 44 yards, at SF, 1/15/95

FUMBLE RETURNED FOR A TOUCHDOWN

By Cowboys - Anthony Spencer, 5 yards, at Was, 12/28/14 Playoffs - James Was, 46 yards, vs. Buf, 1/30/94, SB XXVIII By Opponents - Nigel Bradham, 37 yards, vs. Phi, 11/19/17 Playoffs - Hugh Green, 60 yards, TB, 1/9/83

-- SPECIAL TEAMS --

PUNT RETURNED FOR A TOUCHDOWN

By Cowboys - Ryan Switzer, 83 yards, vs. Was, 11/30/17 Playoffs - Golden Richards, 63 yards, vs. Min, 12/30/73 By Opponents - Damaris Johnson, 98 yards, vs. Phi, 12/2/12 Playoffs - Has never happened

KICKOFF RETURNED FOR A TOUCHDOWN

By Cowboys - Felix Jones, 98 yards, vs. Phi, 9/15/08 Playoffs - Miles Austin, 93 yards, at Sea, 1/6/07 By Opponents - Dwayne Harris, 100 yards, at NYG, 10/25/15 Playoffs - Vic Was, 97 yards, at SF, 12/23/72

PUNT BLOCKED

By Cowboys - Danny McCray, at Phi, 9/20/15 Playoffs - Darrick Brownlow, at Chi, 12/29/91 By Opponents - Steven Means, at Phi, 1/1/17 Playoffs - Bernardo Harris, vs. GB, 1/14/96

PUNT BLOCKED FOR A TOUCHDOWN

By Cowboys - Danny McCray, at Phi, (Kyle Wilber 26 yards), 9/20/15 Playoffs - Has never happened

By Opponents - Doug Baldwin, at Sea, (Mike Morgan, 25 yards), 10/12/14 Playoffs - Has never happened

PUNT BLOCKED FOR A SAFETY

By Cowboys - Carlos Polk punt blocked out of the end zone, vs. SF, 11/23/08 Playoffs - Has never happened By Opponents - Ron McGovern, at KC, 10/22/89 Playoffs - Reggie Harrison, vs. Pit, 1/18/76, SB X

FIELD GOAL BLOCKED

By Cowboys - Tyrone Crawford, at Was, 10/30/17 Playoffs - Aaron Mitchell, at Phi, 1/11/81 By Opponents - Chris Clemons, at Jax, 11/9/14 Playoffs - Datone Jones, at GB, 1/11/15

BLOCKED FIELD GOAL RETURNED FOR A TOUCHDOWN

By Cowboys - Patrick Watkins, vs. Min, 68 yards, (Chris Canty blk), 10/21/07 Playoffs - Has never happened By Opponents - William White, at Det, 55 yards, (Marc Spindler blk), 10/27/91 Playoffs - Has never happened

PAT KICK MISSED

By Cowboys - Dan Bailey, at NYG, 12/10/17
Playoffs - Lin Elliott, at SF, 1/17/93
By Opponents - Nick Novak, Drew Kaser (two) vs. LAC, 11/23/17
Playoffs - Jan Stenerud, vs. GB, 1/16/83

PAT KICK BLOCKED

By Cowboys - Barry Church, at Chi, 12/4/14 Playoffs - Rod Hill, vs. GB, 1/16/83 By Opponents - Barry Cofield, at NYG, 11/14/10 Playoffs - Carl Eller, vs. Min, 1/1/78

ONSIDE KICK ATTEMPTED

By Cowboys - at Was, 9/18/16 By Opponents - at Min, 12/1/16

ONSIDE KICK SUCCESSFUL

By Cowboys - at Was, 12/28/14, Barry Church recovered By Opponents - at Chi, 12/4/14, Dante Rosario recovered

-- SCORING --

SAFETY SCORED

By Cowboys - Alfred Morris tackled in end zone, vs. Wash, 1/3/16 Playoffs - Snap over Rohn Stark's head out of end zone, at Car, 1/5/97 By Opponents - Wilber holding in end zone (punt), at Jac, 11/9/14 Playoffs - Reggie Harrison punt blocked out of end zone, vs. Pit 1/18/76, SB X

TWO POINT ATTEMPT MADE

By Cowboys - Darren McFadden pass from Matt Cassel, vs. Car, 11/26/15 Playoffs - Dak Prescott rush, vs. GB 1/15/17 By Opponents - T. Burton pass from Carson Wentz, vs. Phi, 11/19/17

Playoffs - Cris Carter pass from Brad Johnson, vs. Min, 12/28/96

TWO POINT ATTEMPT FAILED

By Cowboys - Dak Prescott pass incomplete, vs. LAC, 11/23/17 Playoffs - Troy Aikman pass incomplete, at Car, 1/5/97 By Opponents - Carson Wentz pass incomplete, vs. Phi, 11/19/17 Playoffs - Aaron Rodgers pass incomplete, at GB, 1/11/15

50 POINTS SCORED

By Cowboys - Dal 51, vs. Sea, 7, 11/27/80 Playoffs - Dal 52, Buf 17, 1/30/92, SB XXVII By Opponents - Den 51, vs. Dal, 48, 10/6/13 Playoffs - Has never happened

40 POINTS SCORED

By Cowboys - Dal 40, SF 10, 10/22/17 Playoffs - Dal 40, vs. Min 15, 12/28/96 By Opponents - at Den 42, Dal, 17, 9/17/17 Playoffs - Has never happened

WON BY 20-OR-MORE POINTS

By Cowboys - Dal 30, NYG 10, 12/10/17 Playoffs - at Dal 34, Phi 14, 1/9/10 By Opponents - Dal 6, LAC 28, 11/23/17 Playoffs - Dal 3, at Min 34, 1/17/10

SCORED 20-OR-MORE POINTS IN A QUARTER

By Cowboys - 20 points, 4th quarter, at NYG, 12/10/17 Playoffs - 27 points, 2nd quarter, vs. Phi, 1/9/10 By Opponents - 20 points, 4th quarter, vs. GB, 10/8/17 Playoffs - 21 points, 1st quarter, at SF, 1/15/95

SCORED 20-OR-MORE POINTS IN A HALF

By Cowboys - 20 points, 2nd half, at NYG 12/10/17 Playoffs - 27 points, 1st half, vs. Phi, 1/9/10 By Opponents - 25 points, 2nd half, vs. LAC 11/23/17 Playoffs - 21 points, 1st half, vs. GB 1/15/17

TOUCHDOWN DRIVE OF 10-OR-MORE PLAYS

By Cowboys - 11 plays at Oak, 12/17/17 Playoffs - 11 plays, vs. GB 1/15/17 By Opponents - 13 plays, vs. Sea, 12/24/17 Playoffs - 13 plays, vs. GB 1/15/17

TOUCHDOWN DRIVE OF 80-OR-MORE YARDS

By Cowboys - 80 yards, at Oak, 12/17/17
Playoffs - 80 yards, vs. GB 1/15/17
By Opponents - 95 yards, at Oak, 12/17/17
Playoffs - 90 yards, vs. GB 1/15/17

TOUCHDOWN DRIVE OF FIVE-OR-MORE MINUTES

By Cowboys - 5:29 at Oak 12/17/17 Playoffs - 5:06, vs. GB 1/15/17 By Opponents - 6:25, vs. Sea 12/24/17 Playoffs - 5:24, vs. GB 1/15/17

TOUCHDOWNS SCORED BY OFFENSE AND DEFENSE

By Cowboys - 2 offense, 1 defense at Was, 10/30/17 Playoffs - 3 offense, 1 defense, at Min, 12/28/96 By Opponents - 2 offense, 1 defense, vs. Sea, 12/24/17 Playoffs - 4 offense, 1 defense, at SF, 1/15/95

TOUCHDOWNS SCORED BY OFFENSE, DEFENSE AND SPECIAL TEAMS

By Cowboys - 2 offense, 1 defense, 1 special teams, at Phi, 11/11/12 Playoffs - Has never happened By Opponents - 1 offense, 1 defense, 1 special teams, at NYG, 10/25/15 Playoffs - Has never happened

HELD OPPONENT WITHOUT A TOUCHDOWN

By Cowboys - Dal 19, vs. NYG 3, 9/10/17 Playoffs - Dal 38, vs. TB 0, 1/2/82 By Opponents - Dal 12, vs. Sea 21, 12/24/17 Playoffs - Dal 3, at Min 34, 1/17/10

SHUTOUT AN OPPONENT

By Cowboys - Dal 24, vs. Phi 0, 1/3/10 Playoffs - Dal 38, vs. TB 0, 1/2/82 By Opponents - Dal 0, at NE 12, 11/16/03 Playoffs - at LARams 20, Dal 0, 1/4/86

WON IN OVERTIME

By Cowboys - at Dal 29, Phi 23, 10/30/16 Playoffs - Has never happened By Opponents - Dal 27, Phi 33 OT, 11/8/15 Playoffs - Has never happened

SCORED A TOUCHDOWN ON FIRST DRIVE OF THE FIRST HALF

By Cowboys - at Dal 31, GB 35, 10/8/17 Playoffs - at Dal 40, Min 15, 12/28/96 By Opponents - Dal 9, vs. Phi 37, 11/19/17 Playoffs - at Dal 31, GB 34, 1/15/17

SCORED A TOUCHDOWN ON FIRST DRIVE OF THE SECOND HALF

By Cowboys - at Dal 28, KC 17, 11/5/17 Playoffs - Dal 28, at SF 38, 1/15/95 By Opponents - Dal 6, LAC 28, 11/23/17 Playoffs - at Dal 31, GB 34, 1/15/17

SCORED A TOUCHDOWN ON FIRST DRIVE OF BOTH HALVES

By Cowboys - at Dal 42, Det 21, 12/26/16
Playoffs - Dal 34, vs. Phil 10, 1/10/93
By Opponents - Dal 20, vs. Oak 17, 12/17/17
Playoffs - at Dal 31, GB 34, 1/15/17

SCORED A TD AND/OR FG ON FIRST DRIVE OF EITHER HALF

By Cowboys - Dal 30, at GB, 16, 10/16/16 - Td 1st, FG 2nd Playoffs - Dal 30, Buf 13, 1/30/94 - FG 1st, TD 2nd (SB XXVIII) By Opponents - Dal 9, Phi 37, 11/19/17 - TD 1st, TD 2nd Playoffs - Dal 20, at Sea 21, 1/6/07 - FG 1st, TD 2nd

15 GAME STATISTICAL COMPARISON 2017/2016

bold indicates Cowboys improvement

COWBOYS OFFENSE	2017	2016	Difference
Wins	8	13	-5
Losses	7	2	5
Points Scored	348	408	-60
Touchdowns	41	48	-7
Field Goals Made	22	25	-3
Field Goals Attempted	28	30	-2
Field Goal Percentage	78.6%	83.3%	-4.8%
Third Down Efficiency	43.6%	42.4%	1.2%
Net Yards per Game	334.1	388.8	-54.7
NFL Rank Net Yds. per Game	14	4	10
Average Plays per Game	62.8	63.8	-1.0
Average Yards per Play	5.3	6.1	-0.8
Rushing Yards per Game	136.1	155.1	-19.1
NFL Rank Rush Yds. per Game	3	2	1
Average Yards per Rush	4.6	4.9	-0.3
Rushing Attempts per Game	29.9	31.9	-2.0
Rushing Touchdowns	18	24	-6
Net Passing Yards per Game	198.0	233.7	-35.7
NFL Rank Net Pass Yds. per Game	25	19	6
Yards per Pass Attempt	6.80	8.04	-1.24
Passing Attempts	463	454	9
Passing Completions	292	309	-17
Completion Percentage	63.1%	68.1%	-5.0%
Passing Touchdowns	21	24	-3
Interceptions Thrown	13	4	9
Sacks Allowed	31	25	6
Fumbles	10	21	-11
Fumbles Lost	8	9	-1
Penalties	90	100	-10
Penalty Yards	875	844	31
Gross Punting Average	44.0	45.7	-1.7
Net Punting Average	41.9	40.6	1.3
Punt Return Average	8.8	7.0	1.8
Kickoff Return Average	25.3	21.3	4.0

COWBOYS DEFENSE/OPPONENT	2016	2016	Difference
Points Allowed	332	279	53
Total Touchdowns Allowed	40	31	9
Field Goals Made	19	23	-4
Field Goals Attempted	25	29	-4
Field Goal Percentage	76.0%	79.3%	-3.3%
Third Down Efficiency	44.2%	38.8%	5.4%
Net Yards per Game	324.7	343.8	-19.1
NFL Rank Net Yds. per Game	11	12	-1
Average Plays per Game	63.0	62.3	0.7
Average Yards per Play	5.2	5.5	-0.4
Rushing Yards per Game	106.3	81.5	24.8
NFL Rank Rush Yds. per Game	11	1	10
Average Yards per Rush	4.1	3.9	0.2
Rushing Attempts per Game	25.7	20.7	5.0
Rushing Touchdowns Allowed	7	8	-1
Net Passing Yards per Game	198.0	262.3	-64.3
NFL Rank Net Pass Yds. per Game	13	27	-14
Yards per Pass Attempt	6.00	7.00	-1.01
Passing Attempts	525	590	-65
Passing Completions	348	398	-50
Completion Percentage	66.3%	67.5%	-1.2%
Passing Touchdowns Allowed	28	23	5
Interceptions	9	9	0
Sacks	35	34	1
Fumbles Caused	23	28	-5
Fumbles Recovered	10	11	-1
Penalties	100	86	14
Penalty Yards	831	723	108
Gross Punting Average	45.2	43.2	2.0
Net Punting Average	39.5	39.0	0.5
Punt Return Average	4.3	7.1	-2.8
Kickoff Return Average	21.8	23.9	-2.1

2017 Top Game Performances

LONGEST DRIVE

Most Plays (Dallas): Most Plays (Opponent):	17 vs. Green Bay Packers (10/8) 17 at N. Y. Giants (12/10)	79 yards, 8:43 62 yards, 9:24
Most Yards (Dallas):	88 at N. Y. Giants (12/10) 92 vs. L.A. Chargers (11/23)	3 plays, 0:25 8 plays, 3:59

Most Time (Dallas):8:43 vs. Green Bay Packers (10/8)17 plays, 79 yardsMost Time (Opponent):9:44 vs. N.Y. Giants (9/10)16 plays, 68 yards

LONGEST TOUCHDOWN DRIVE

Most Plays (Dallas): 17 vs. Green Bay Packers (10/8) Most Plays (Opponent): 15 at Denver Broncos (9/17)	79 yards, 8:43 75 yards, 7:04
Most Yards (Dallas):	3 plays, 0:25 8 plays, 3:59
Most Time (Dallas): 8:43 vs. Green Bay Packers (10/8) Most Time (Opponent): 7:43 vs. Green Bay Packers (10/8)	17 plays, 79 yard 14 plays, 88 yard

LONGEST FIELD GOAL DRIVE

Most Plays (Dallas):	73 yards, 7:46 62 yards, 9:24
Most Yards (Dallas):	16 plays, 7:46 11 plays, 4:26
Most Time (Dallas):	16 plays, 73 yar 16 plays, 68 yar

SHORTEST TOUCHDOWN DRIVE

Fewest Plays (Dallas):	72 yards, 0:14 23 yards, 0:14 63 yards, 0:13
Fewest Yards (Dallas):	2 plays, 0:39 2 plays, 0:14
Fewest Time (Dallas):	1 play, 72 yards 2 plays, 63 yards

SHORTEST FIELD GOAL DRIVE

Fewest Plays (Dallas): 4 vs. Philadelphia (11/19) Fewest Plays (Opponent): 4 vs. L.A. Rams (10/1) 4 at Washington (10/29) 4 at Oakland (12/17)	7 yards, 1:38 4 yards, 1:19 9 yards, 1:39 1 yard, 1:00
Fewest Yards (Dallas):7 vs. Philadelphia (11/19) Fewest Yards (Opponents):1 at Oakland (12/17)	4 plays, 1:38 4 plays, 1:00
Fewest Time (Dallas): 1:14 vs. N.Y. Giants (9/10) Fewest Time (Opponent): 1:00 at Oakland (12/17)	7 plays, 51 yards 4 plays, 1 yard

LONGEST PLAYS FROM SCRIMMAGE

Rushing (Dallas):

70.....A. Morris vs. L.A. Rams (10/1) 45.....R. Smith at San Francisco (10/22)

30 E. Elliott at Arizona (9/25)

25 E. Elliott vs. Green Bay (10/8)

25 E. Elliott at San Francisco (10/22)

Rushing (Opponent):
71 J. Ajayi vs. Philadelphia (11/19)
32 D. Carr at Oakland (12/17)

30L. Blount vs. Philadelphia (11/19)

28.....C. Anderson at Denver (9/17)

23 C. Anderson at Denver (9/17)

Pass Plays (Dallas):
81 D. Prescott-to-R. Smith at N.Y. Giants (12/10)
72 D. Prescott-to-E. Elliott at San Francisco (10/22)
56 D. Prescott-to-T. Williams vs. Kansas City (11/5)
54 D. Prescott-to-C. Beasley at N.Y. Giants (12/10)
53 D. Prescott-to-B. Butler at Arizona (9/25)

Pass Plays (Opponent):
56 A. Smith-to-T. Hill vs. Kansas City (11/5)
53 J. Goff-to-T. Gurley vs. L.A. Rams (10/1)
48 C. Beathard-to-M. Goodwin at San Francisco (10/22)

46.....P. Rivers-to-T. Benjamin vs. L.A. Chargers (11/23) 42.....P. Rivers-to-K. Allen vs. L.A. Chargers (11/23)

RUSHING

Yards (Dallas): 150 E. Elliott at Washington (10/29) 147 E. Elliott at San Francisco (10/22) 127 A. Morris vs. Washington (11/30)

Yards (Opponent):

125 T. Gurley vs. L.A. Rams (10/1) 121 T. Gurley vs. L.A. Rams (10/1) 118 C. Anderson at Denver (9/17)

Carries (Dallas):

33 E. Elliott at Washington (10/29)
29 E. Elliott vs. Green Bay (10/8)
27 Twice, last A. Morris vs. Washington (11/30)

Carries (Opponent):
25 C. Anderson at Denver (9/17)
23 T. Gurley vs. L.A. Rams (10/1)
21 M. Gordon vs. L.A. Chargers (11/23)

Average - min. 10 attempts (Dallas):
5.7 E. Elliott at San Francisco (10/22)
5.4 A. Morris vs. Philadelphia (11/19)
4.8 A. Morris at Atlanta (11/12)

Average - min. 10 attempts (Opponent): 6.6.....A. Jones vs. Green Bay (10/8) 5.3.....T. Gurley vs. L.A. Rams (10/1)

4.9 Twice, last W. Gallman at N.Y. Giants (12/10)

RECEIVING

Yards (Dallas):
141 T. Williams vs. Kansas City (11/5)
113 R. Smith at N.Y. Giants (12/10)
98 D. Bryant vs. L.A. Rams (10/1)

Yards (Opponent): 172 K. Allen vs. L.A. Chargers (11/23) 149 L. Fitzgerald at Arizona (9/25)

123 J. Crowder at Washington (10/29)

Receptions (Dallas):
10.....J. Witten at Denver (9/17)
9.....T. Williams vs. Kansas City (11/5)
8.....Twice, last D. Bryant vs. Philadelphia (11/19)

Receptions (Opponent):

13 L. Fitzgerald at Arizona (9/25) 11 K. Allen vs. L.A. Chargers (11/23) 9Twice, last J. Crowder at Washington (10/29)

PASSING

Yards (Dallas):

332 D. Prescott at N.Y. Giants (12/10), 20-of-30, 3 TD,0 INT 268 D. Prescott vs. N.Y. Giants (9/10), 24-of-39, 1 TD, 0 INT 252 D. Prescott vs. L.A. Rams (10/1), 20-of-36, 3 TD, 1 INT

Yards (Opponent):

434 P. Rivers vs. L.A. Chargers (11/23), 27-of-33, 3 TD, 0 INT 325 C. Palmer at Arizona (9/25), 29-of-48, 2 TD, 0 INT 263 K. Cousins at Washington (10/29), 26-of-39, 1 TD, 1 INT

Attempts (Dallas):
50.....D. Prescott at Denver (9/17), 30 com, 238 yds, 2 TD, 2 INT 39.....D. Prescott vs. N.Y. Giants (9/10), 24 com, 268 yds, 1 TD, 0 INT 36....D. Prescott vs. L.A. Rams (10/1), 20 com, 252 yds, 3 TD, 1 INT

36 D. Prescott vs. Green Bay (10/8), 25 com, 251 yds, 3 TD, 1 INT

Attempts (Opponent):

48 C. Palmer at Arizona (9/25), 29 com, 325 yds, 2 TD, 0 INT 46 E. Manning at N.Y. Giants (12/10), 31 com, 228 yds, 1 TD, 2 INT 39 K. Cousins at Washington (10/29), 26 com, 263 yds, 1 TD, 1 INT

Completions (Dallas):

30.... D. Prescott at Denver (9/17), 50 att, 238 yds, 2 TD, 2 INT 25..... D. Prescott vs. Green Bay (10/8), 36 att, 251 yds, 3 TD, 1 INT 24..... D. Prescott vs. N.Y. Giants (9/10), 39 att, 268 yds, 1 TD, 0 INT

Completions (Opponent):
31E. Manning at N.Y. Giants (12/10), 46 att, 228 yds, 1 TD, 2 INT 29C. Palmer at Arizona (9/25), 48 att, 325 yds, 2 TD, 0 INT 29E. Manning vs. N.Y. Giants (9/10), 38 att, 220 yds, 0 TD, 1 INT

RETURNS

Long Kickoff Returns (Dallas):
61 R. Switzer vs. Philadelphia (11/19)
33 R. Switzer vs. L.A. Chargers (11/23)
32 R. Switzer vs. Philadelphia (11/19)

Long Kickoff Returns (Opponents): 66.....P. Cooper vs. L.A. Rams (10/1) 44.....C. Patterson at Oakland (12/17)

30 D. Thomas vs. Kansas City (11/5)

Long Punt Returns (Dallas):
83 R. Switzer vs. Washington (11/30)
21 R. Switzer at Arizona (9/25)

Long Punt Returns (Opponents): 20.....1. McKenzie at Denver (9/17) 10.....T. Taylor at San Francisco (10/22)

SPECIAL TEAMS TACKLES

3.....B. Jones vs. L.A. Rams (10/1) 3.....K. Wilber vs. Washington (11/30) 3....B. Jones at N.Y. Giants (12/10) 2.....14 times, last D. Wilson at Oakland (12/17)

TACKLES

20 S. Lee at N.Y. Giants (12/10)

13.....S. Lee vs. Seattle (12/24) 11 Twice, last S. Lee at Arizona (9/25)

SACKS

3.0 D. Lawrence at Arizona (9/25)

2.0 D. Lawrence vs. N.Y. Giants (9/20) 2.0 M. Collins at Arizona (9/25) 2.0 D. Irving vs. Green Bay (10/8) 2.0 D. Irving at Washington (10/29) 2.0 D. Lawrence vs. Washington (11/30)

GAME-BY-GAME TACKLE LEADERS

(based on coaches film)

vs. N.Y. Giants (9/10) 10 - S. Lee	9 - J. Smith	6 - N. Carroll	5 - J. Heath	4 - C. Awuzie; D. Wilson
at Denver (9/17)14 - J. Smith	11 - S. Lee	7 - A. Brown	5 - J. Heath	5 - D. Lawrence
at Arizona (9/25) 11 - S. Lee	9 - J. Smith	6 - J. Lewis	5 - J. Heath	4 - B. Price; O. Scandrick
vs. LA Rams (10/1)13 - J. Smith	8 - J. Heath	6 - B. Jones	5 - A. Brown, D. M	oore, D. Wilson
vs. Green Bay (10/8) 9 - J. Smith	8 - A. Hitchens	8 - J. Lewis	6 - B. Jones	5 - J. Heath
at San Francisco (10/22) 9 - J. Heath	8 - S. Lee	7 - J. Smith	6 - A. Brown	6 - B. Jones
at Washington (10/29) 7 - S. Lee	7 - O. Scandrick	4 - A. Brown	4 - A. Hitchens	4 - X. Woods
vs. Kansas City (11/5) 14 - S. Lee	7 - A. Hitchens	6 - B. Jones	6 - O. Scandrick	5 - D. Wilson
at Atlanta (11/12) 12 - A. Hitchens	8 - B. Jones	6 - J. Heath	5 - O. Scandrick	5 - D. Lawrence
vs. Philadelphia (11/19) 5 - A. Hitchens	5 - D. Lawrence	5 - X. Woods	5 - B. Jones	4 - J. Smith;T. Charlton
vs. LA Chargers (11/23) 9 - A. Hitchens	7 - J. Heath	6 - J. Durant	6 - B. Jones	6 - J. Smith
vs. Washington (11/30) 15 - A. Hitchens	9 - J. Smith	7 - K. Frazier	5 - J. Heath	4 - T. Crawford, B. Jones, X Woods
at N.Y. Giants (12/10) 20 - S. Lee	14 - A. Hitchens	9 - J. Heath	7 - B. Jones	6 - J. Smith
at Oakland (10/17) 10 - S. Lee	7 - K. Frazier	7 - J. Heath	7 - J. Lewis	6 - C. Awuzie; A. Hitchens; X. Woods
vs. Seattle (12/24) 13 - S. Lee	5 - C. Awuzie	4 - T. Crawford	4 - A Hitchens	3 - M. Collins; J. Heath; D. Wilson
at Philadelphia (12/31)				, ,

GAME-BY-GAME SPECIAL TEAMS TACKLE LEADERS

(based on coaches film)

2- B. Jones	1 - J. Heath	1 - K. Smith		
2 - K. Wilber	1 - J. Heath	1 - R. Smith		
1 - J. Heath	1 - K. Smith	1 - R. Smith		
2 - D. Wilson	1 - K. Frazier, J. Ha	nna, L.P. Ladouceur,	K Smith, R. Smith,	K. Wilber
2K. Wilber	2 - D. Wilson	1 - K. Frazier	1 - X. Woods	
1 - A. Brown	1 - B. Jones	1 - J. Lewis	1 - K. Smith	1 - X. Woods
1 - K. Frazier	1 - J. Hanna	1 - B. Jones		
2 - J. Heath	1 - J. March-Lillard			
2 - J. March-Lillard	2 - K. Smith	1 - J. Heath		
1 - A. Brown	1 - K. Smith			
1 - G. Swaim				
	2 - K. Wilber 1 - J. Heath 2 - D. Wilson 2K. Wilber 1 - A. Brown 1 - K. Frazier 2 - J. Heath 2 - J. March-Lillard 1 - A. Brown	2 - K. Wilber 1 - J. Heath 1 - J. Heath 1 - K. Smith 2 - D. Wilson 1 - K. Frazier, J. Ha 2K. Wilber 2 - D. Wilson 1 - A. Brown 1 - B. Jones 1 - K. Frazier 1 - J. Hanna 2 - J. Heath 2 - J. March-Lillard 2 - J. March-Lillard 2 - K. Smith 1 - A. Brown 1 - K. Smith	2 - K. Wilber 1 - J. Heath 1 - R. Smith 1 - J. Heath 1 - R. Smith 2 - D. Wilson 1 - K. Frazier, J. Hanna, L.P. Ladouceur, 2K. Wilber 2 - D. Wilson 1 - K. Frazier 1 - A. Brown 1 - B. Jones 1 - J. Lewis 1 - K. Frazier 1 - J. Hanna 1 - B. Jones 2 - J. Heath 1 - J. March-Lillard 2 - J. March-Lillard 2 - K. Smith 1 - J. Heath 1 - A. Brown 1 - K. Smith	2 - K. Wilber 1 - J. Heath 1 - R. Smith 1 - J. Heath 1 - R. Smith 2 - D. Wilson 1 - K. Frazier, J. Hanna, L.P. Ladouceur, K Smith, R. Smith, 2K. Wilber 2 - D. Wilson 1 - K. Frazier 1 - X. Woods 1 - A. Brown 1 - B. Jones 1 - J. Lewis 1 - K. Smith 1 - K. Frazier 1 - J. Hanna 1 - B. Jones 2 - J. Heath 1 - J. March-Lillard 2 - J. March-Lillard 2 - K. Smith 1 - J. Heath 1 - A. Brown 1 - K. Smith

TOP TEAM PERFORMANCES

Offensive Yards Gained: 501 ... at San Francisco (10/22) 454 ... at N.Y. Giants (12/10) 440 ... vs. L.A. Rams (10/1)

Points Scored:

40...at San Francisco (10/22) 38...vs. Washington (11/30) 33...at Washington (10/29)

Net Rush Yards Gained:

265 ... at San Francisco (10/22) 189...vs. L.A. Rams (10/1) 182...vs. Washington (11/30)

Net Pass Yards Gained:

332...at N.Y. Giants (12/10) 263...vs. N.Y. Giants (9/10) 251 ... vs. L.A. Rams (10/1)

Yards-Per-Play: 7.4...at N.Y. Giants (12/10) 7.2...at San Francisco (10/22) 6.8...vs. L.A. Rams (10/1)

<u>Time of Possession:</u> 35:06...vs. Green By (10/8) 34:14...vs. N.Y. Giants (9/10) 33:19...at Washington (10/29)

<u>Turnovers</u>

0...Six times, last at N.Y. Giants (12/10) 1....at Washington (10/29) 2....Four times, last at Oakland (12/17) **Defensive Yards Allowed:**

136...vs. Seattle (12/24) 233...vs. N.Y. Giants (9/10) 280...vs. Washington (11/30)

Points Allowed: 3...vs. N.Y. Giants (9/10) 10...at San Francisco (10/22) 10...at N.Y. Giants (12/10)

Net Rush Yards Allowed: 35...vs. N.Y. Giants (9/10) 49...at Arizona (9/25) 56...vs. Washington (11/30)

Net Pass Yards Allowed:

60...vs. Seattle (12/24) 168...vs. Philadelphia (11/19) 171 ... at Oakland (12/17)

Yards-Per-Play Allowed:

2.5...vs. Seattle (12/24) 4.4... at Arizona (9/25) 4.4...vs. N.Y. Giants (9/10)

<u>Time of Possession:</u> 24:54...vs. Green By (10/8) 25:46...vs. N.Y. Giants (9/10) 26:41 ... at Washington (10/29)

Takeaways:

4...vs. Washington (11/30) 3...at San Francisco (10/22) 3...at Washington (10/29)

DALLAS COWBOYS 2017 100-YARD RUSHING/RECEIVING AND 300-YARD PASSING GAMES

100-YARD RUSHING GAMES											
CC	OWBOYS					OPPONE	NTS				
Game Play	yer Att.	Yds.	Avg.	Lg	TD	Game Player	Att.	Yds.	Avg.	Lg	TD
vs. N.Y. Giants (9/10) E. E	Iliott 24	104	4.3	10	0	vs. N.Y. Giants (9/10)None					
at Denver (9/17)Non	е					at Denver (9/17)	25	118	4.7	28	1
at Arizona (9/25) Non	е					at Arizona (9/25)None					
vs. LA Rams (10/1)Non	е					vs. LA Rams (10/1)T. Gurley	23	121	5.3	17	0
vs. Green Bay (10/8) E. E	Iliott 29	116	4.0	26	0	vs. Green Bay (10/8) A. Jones	19	125	6.6	22	1
at San Francisco (10/22) E. E	Iliott 26	147	5.7	25t	2	at San Francisco (10/22) None					
at Washington (10/29) E. E	Iliott 33	150	4.5	14	2	at Washington (10/29) None					
vs. Kansas City (11/5) Non	е					vs. Kansas City (11/5)None					
at Atlanta (11/12)Non	е					at Atlanta (11/12) None					
vs. Philadelphia (11/19) Non	е					vs. Philadelphia (11/19) None					
vs. LA Chargers (11/23) Non	е					vs. LA Chargers (11/23) None					
vs. Washington (11/30) A. M	Morris 27	127	4.7	15	1	vs. Washington (11/30)None					
at N.Y. Giants (12/10) Non	е					at N.Y. Giants (12/10) None					
at Oakland (10/17)Non	е					at Oakland (10/17)None					
vs. Seattle (12/24) Non	е					vs. Seattle (12/24) None					

at Philadelphia (12/31).....

	100-IARD RECEIVING GAMES												
	COWBO	/S					OPPONENTS						
Game	Player	Rec.	Yds.	Avg.	Lg	TD	Game	Player	Rec.	Yds.	Avg.	Lg	TD
vs. N.Y. Giants (9/1	0) None						vs. N.Y. Giants	s (9/10) None					
at Denver (9/17)	None						at Denver (9/1	7) None					
at Arizona (9/25)	None						at Arizona (9/2	5)L. Fitzgerald	13	149	11.5	37	1
vs. LA Rams (10/1)	None						vs. LA Rams (10/1) None					
vs. Green Bay (10/8	3) None						vs. Green Bay	(10/8) None					
at San Francisco (1	0/22) None						at San Francis	co (10/22) None					
at Washington (10/2	29) None						at Washington	(10/29) J. Crowder	9	123	13.7	41	0
vs. Kansas City (11	/5) T. Williams	9	141	15.7	56	0	vs. Kansas Cit	y (11/5) None					
at Atlanta (11/12)	None						at Atlanta (11/	12) None					
vs. Philadelphia (11	/19) None						vs. Philadelphi	a (11/19) None					
vs. LA Chargers (11	I/23) None						vs. LA Charge	rs (11/23) K. Allen	11	172	15.6	42t	1
vs. Washington (11/	/30) None						vs. Washington	n (11/30) None					
at N.Y. Giants (12/1	0) R. Smith	5	113	22.6	81t	1	at N.Y. Giants	(12/10) None					
at Oakland (10/17).	None						at Oakland (10	0/17) None					
vs. Seattle (12/24) .	None						vs. Seattle (12	/24) None					
at Philadelphia (12/	(31)						l at Philadelphia	a (12/31)					

300-YARD PASSING GAMES											
CO		OPPONE	ENTS								
Game Player	Com-Att	Yds	TD	Int Rate	Game	Player	Com-Att	Yds	TD	Int	Rate
vs. N.Y. Giants (9/10) None					vs. N.Y. Giants (9/10) None					
at Denver (9/17)None	Э				at Denver (9/17)	None					
at Arizona (9/25) None	Э				at Arizona (9/25)	C. Palmer	29-48	325	2	0	94.5
vs. LA Rams (10/1)None	Э				vs. LA Rams (10)/1) None					
vs. Green Bay (10/8) None	Э				vs. Green Bay (1	10/8) None					
at San Francisco (10/22) None	e				at San Francisco	o (10/22) None					
at Washington (10/29) None	e				at Washington (1	10/29) None					
vs. Kansas City (11/5) None	e				vs. Kansas City	(11/5) None					
at Atlanta (11/12) None	Э				at Atlanta (11/12) None					
vs. Philadelphia (11/19) None	Э				vs. Philadelphia	(11/19) None					
vs. LA Chargers (11/23) None	Э				vs. LA Chargers	(11/23) P. Rivers	27-33	434	3	0	149.1
vs. Washington (11/30) None	Э				vs. Washington	(11/30) None					
at N.Y. Giants (12/10) D.Pr	escott 20-30	332	3	0 137.1	at N.Y. Giants (1	2/10) None					
at Oakland (10/17)None	Э				at Oakland (10/1	7) None					
vs. Seattle (12/24) None	Э				vs. Seattle (12/2	4) None					
at Philadelphia (12/31)					at Philadelphia (12/31)					

TOP-THREE RECEVING

	Reception	Yards											
Game Pla	ıyer .	Rec.	Yds.	Avg.	Lg	TD	Game	Player	Rec.	Yds.	Avg.	Lg	TD
vs. N.Y. Giants (9/10) J. V	Vitten	7	59	8.4	12t	1	vs. N.Y. Giants (9/10)			68	11.3	23t	0
T. V	Villiams	6	68	11.3	23	0		J. Witten	7	59		12t	1
	Elliott		36	7.2	30	0		D. Bryant	2	43		35	0
` '	Vitten		97	9.7	28t	1	at Denver (9/17)			97	9.7	28t	1
	Bryant		59	8.4	15	1		D. Bryant		59		15	1
	sley/Elliott/William							Beasley		33		10	0
	Villiams		47	15.7	22	0	at Arizona (9/25)			90	45.0	53	1
I .	Elliott		14	4.7	10	0		T. Williams		47	15.7	22	0
l .	er/Bryant			<u>-</u>	-	-		E. Elliott		14	4.7	10	0
vs. LA Rams (10/1) D. E	•		98	19.6	36	0	vs. LA Rams (10/1)			98	19.6	36	0
l .	Elliott		54	13.5	31	1		E. Elliott		54	13.5	31	1
	Villiams		34	8.5	13	0		T. Williams		34	8.5	13	0
vs. Green Bay (10/8) J. W			61	7.6	14	0	vs. Green Bay (10/8)			61	7.6	14	0
I .	Bryant		52	10.4	15	1		B. Butler		57	28.5	49	0
	Beasley		23	5.8	12	2		D. Bryant		52	10.4	15	1
at San Francisco (10/22) D. E			63	9.0	27	1	at San Francisco (10/22)			72	72.0	72t	1
	Vitten		54	13.5	18t	1		D. Bryant		63	9.0	27	1
	tied		-	-		-		J. Witten		54	13.5	18t	1
, ,	Bryant		39	9.8	18	0	at Washington (10/29)			39	9.8	18	0
l .	Vitten		31	10.3	16	0		T. Williams		36	18.0	25	0
	ams/Beasley .		-	-	-	-	L	J. Witten		31	10.3	16	0
vs. Kansas City (11/5) T. W			141	15.7	56	0	vs. Kansas City (11/5)			141	15.7	56	0
	Bryant		73	12.2	21	0		D. Bryant		73	12.2	21	0
I .	Beasley		24	6.0	7t	2		C. Beasley		24	6.0	7t	2
` ′	Vitten		59	8.4	21	0	at Atlanta (11/12)			59	8.4	21	0
	Bryant		39	9.8	15	0		D. Bryant		39	9.8	15	0
	Smith		15	3.8	8	0	District to be 2 (44 (40)	B. Butler		30	30.0	30	0
vs. Philadelphia (11/19) D. E			63	7.9	17	0	vs. Philadelphia (11/19)			63	7.9	17	0
I .	Villiams		35	8.8	19	0		T. Williams		35	8.8	19	0
l .	ler/Beasley		-	-	-	-	I A Charmana (44/00)	B. Butler		19	9.5	12	0
vs. LA Chargers (11/23) J. W			44	6.3	8	0	vs. LA Chargers (11/23)			54	13.5	38	0
	Villiams		54	13.5	38	0		J. Witten		44	6.3	8	0
	Bryant		37	12.3	18	0		D. Bryant		37		18	0
vs. Washington (11/30) D. E			61	12.2	24	1	vs. Washington (11/30)	•		61	12.2		1
l .	Villiams		21	10.5	11	0		T. Williams		21		11	0
	Beasley		14	7.0	8	0		C. Beasley		14	7.0	8	0
at N.Y. Giants (12/10) R. S			113	22.6	81t	1	at N.Y. Giants (12/10)			113		81t	1
	t/Beasley/Williams/Mo		-	-	-	-		D. Bryant		73		50t	1
	n/Hanna/K. Smith		-	-	-	-		C. Beasley		59	19.7		0
at Oakland (12/17)J. W			47		18	0	at Oakland (12/17)			59		40	0
	Smith		21		10	0		J. Witten		47	11.8		0
	Villiams		19	6.3		0	0	J, Hanna		31	31.0		0
vs. Seattle (12/24) J. W			39		11	0	vs. Seattle (12/24)	•		44	14.7		0
	Villiams		43		17	0		T. Williams		43		17	0
	Elliott	4	21	5.3	9	0	-+ Dbile delete (40/04)	J. Witten	5	39	7.8	11	0
at Philadelphia (12/31)							at Philadelphia (12/31)	-					

TOP-THREE RUSHING

	Rushes		Yards									
Game	Player	Yds.	Avg.	Lg	TD	Game	Player		Yds.	Avg.	Lg	TD
vs. N.Y. Giants (9/10)		104	4.3	10	0	vs. N.Y. Giants (9/10)			104	4.3	10	0
	A. Morris	1	0.3	4	0		D. Prescott		24	8.0		0
(0/47)	D. Prescott	24	8.0	17	0		A. Morris		1	0.3	4	0
at Denver (9/17)		8	0.9	8	0	at Denver (9/17)			24	8.0	11	0
	D. Prescott	24	8.0	11	0		E. Elliott		8	0.9	5	0
at Asinone (0/05)	R. Smith	8	4.0	8	0	at Arizona (9/25)	R. Smith		8	4.0	8	0
at Arizona (9/25)		80	3.6	30	1	at Arizona (9/25)	E. Elliott		80	3.6	30	1
	D. Prescott R. Switzer	16 3	5.3	10t 3	1 0		D. Prescott R. Switzer		16	5.3 3.0	10t 3	1 0
vs. LA Rams (10/1)		85	3.0	ა 16	1	vs. LA Rams (10/1)			3 85	3.0 4.0		1
VS. LA hailis (10/1)	D. Prescott	25	4.0 8.3	12	0	VS. LA Hallis (10/1)	A. Morris		76	38.0	16 70	0
	A. Morris		38.0	70	0		D. Prescott		76 25	8.3	12	0
vs. Green Bay (10/8)		116	4.0	70 25	0	vs. Green Bay (10/8)			25 116	6.3 4.0	25	0
vs. Green bay (10/6)	D. Prescott	37	9.3	21	1	vs. Green bay (10/6)	D. Prescott		37	9.3	21	1
	A. Morris	10	9.3 5.0	5	0		A. Morris		10	5.0	5	0
at San Francisco (10/22)		147	5.7	25t	2	at San Francisco (10/22)			147	5.7	25t	2
at Sail Francisco (10/22)	R. Smith	61	7.6	45	0	at Sail Hailcisco (10/22)	R. Smith		61	7.6	45	0
	D. Prescott	26	6.5	13	1		D. Prescott		26	6.5	13	1
at Washington (10/29)		150	4.5	14	2	at Washington (10/29)			150	4.5	14	2
at washington (10/29)	D. Prescott	16	5.3	10	0	at washington (10/29)	D. Prescott		16	5.3	10	0
	A. Morris	3	1.0	4	0		A. Morris		3	1.0	4	0
vs. Kansas City (11/5)		93	3.4	11	1	vs. Kansas City (11/5)			93	3.4	11	1
Vs. Ransas Oity (11/5)	D. Prescott	27	9.0	13	1	vs. Ransas Oity (11/5)	D. Prescott		27	9.0	13	1
	A. Morris	11	11.0	11	Ö		A. Morris		11	11.0	11	Ö
at Atlanta (11/12)		53	4.8	20	0	at Atlanta (11/12)			53	4.8	20	0
at / tilanta (11/12)	D. Prescott	42	7.0	12	1	at / than ta (11/12)	D. Prescott		42	7.0	12	1
	R. Smith	14	4.7	8	0		R. Smith		14	4.7	8	Ö
vs. Philadelphia (11/19)		91	5.4	22	0	vs. Philadelphia (11/19)			91	5.4	22	0
(17, 10)	R. Smith	11	1.4	5	0		R. Smith		11	1.4	5	0
	D. Prescott	10	5.0	11	0		D. Prescott		10	5.0	11	0
vs. LA Chargers (11/23)		41	4.6	9	1	vs. LA Chargers (11/23)			41	4.6	9	1
	A. Morris	36	4.0	6	0	vo. 2, vona.goro (11,20)	A. Morris		36	4.0	6	0
	Williams/Switzer.	-	-	-	-		Williams		6	6.0	6	0
vs. Washington (11/30)		127	4.7	15	1	vs. Washington (11/30)			127	4.7	15	1
Vo. VVasimigton (11700)	R. Smith	27	2.7		1	vo. vvaoriington (17700)	D. Prescott		28		13	0
	D. Prescott	28		13	0		R. Smith		27	2.7		1
at N.Y. Giants (12/10)		62	3.3	9	0	at N.Y. Giants (12/10)			62	3.3	9	Ö
at 11:1: Glarito (12:10)	R. Smith	47		15t	1	at 11:1: Giarite (12, 10)	R. Smith		47	7.8		1
	D. Prescott	13	2.2	8	0		D. Prescott		13	2.2	8	0
at Oakland (12/17)		61		16	0	at Oakland (12/17)			61	3.8		0
(12,17,1	R. Smith	13	1.9	6	1	(12/1/)	D. Prescott		32		17	1
	D. Prescott	32		17	i		C. Jones		24	24.0		0
vs. Seattle (12/24)		97	4.0	9	0	vs. Seattle (12/24)			97	4.0	9	0
	D. Prescott	21		13	0	10. 000 (12.2.1)	D. Prescott		21	5.3	13	0
	R. Smith	10	5.0	5	0		R. Smith		10	5.0	5	0
at Philadelphia (12/31)		 . •		-	-	at Philadelphia (12/31)			. •	•	-	•
(-2.0.)						1						

The 2017 Season at a Glance

Dallas 19, New York 3 AT&T Stadium, September 10, 2017 Attendance: 93.183

	1	2	3	4	Final
Giants	Ō	Ō	3	Ó	3
Cowboys	3	13	0	3	19

DAL -- FG Bailey 21
DAL -- FG Bailey 48
DAL -- Witten 12 pass from Prescott (Bailey kick)

DAL -- FG Bailey 42 NYG -- FG Rosas 25 DAL -- FG Bailey 36

First Downs		Cowboys
Total Net Yards		
Net Yards Rushing	35	129
Net Yards Passing	198	263
Atts-Comps		
Sacked/Yards	3-22	1-5
Had Intercepted	1	0
Punts-Average		
Fumbles-Lost		
Penalties-Yards		
Time of Possession	25:46	34:14

Rushing

Giants – Perkins, 7 for 16; Darkwa, 3 for 14; Shepard, 1 for 6; Manning, 1 for –1. **Cowboys** – Elliott, 24 for 104; Prescott, 3 for 24; Morris, 4 for 1.

Giants - Manning, 29-of-38, 220 yards, 0 TD 1 INT. **Cowboys** – Prescott, 24-of-39, 268 yards, 1 TD, 0 INT.

Receiving

Giants - Vereen, 9 for 51; Shepard, 7 for 44; Lewis, 4 for 54; Engraml, 4 for 44; Perkins. 2 for 9; Marshall, 1 for 10; Ellison, 1 for 9; Darkwa, 1 for -1. **Cowboys** — Witten, 7 for 59, 1 TD; Williams, 6 for 68; Elliot, 5 for 36; Beasley, 3 for 32; Bryant, 2 for 43; Butler, 1 for 30.

Dallas 17, Denver 42 Sports Authority Field at Mile High, September 17, 2017 Attendance: 76,919

	1	2	3	4	Final
Cowboys	0	10	0	7	17
Broncos	7	14	14	7	42

Sanders 10 pass from Siemian (McManus kick) Bryant 3 pass from Prescott (Bailey kick) Anderson 16 pass from Siemian (McManus kick) DFN DAI DEN Sanders 6 pass from Siemian (McManus kick) DEN DAL FG Bailey 56

DEN Green 2 pass from Siemian (McManus kick) DEN Anderson 23 run (McManus kick)

DAL Witten 28 pass from Prescott (McManus kick) Talib 103 interception return (McManus kick)

DEN IGNO TOO THE		
	Cowboys	Broncos
First Downs	16	26
Total Net Yards	268	380
Net Yards Rushing		
Net Yards Passing		
Atts-Comps		
Sacked/Yards	2-10	2-29
Had Intercepted	2	
Punts-Average	5-49.8	3-43.0
Fumbles-Lost		
Penalties-Yards	8-69	8-61
Time of Possession	26:10	33:50

Rushing

Cowboys – Prescott, 3 for 24; Elliott, 9 for 8; R. Smith, 2 for 8. Broncos – Anderson, 25 for 118, 1 TD; Charles, 9 for 46; Siemian, 5 for 14.

Passing
Cowboys - Prescott, 30-of-50, 238 yards, 2 TD, 2 INT.
Broncos - Siemian, 22-of-32, 231 yards, 4 TD, 1 INT.

Receiving Cowboys – Witten, 10 for 97, 1 TD; Bryant, 7 for 59, 1 TD; Beasley, 4 for 33; Williams, 4 for 17; Elliott, 4 for 14; Butler, 1 for 18. **Broncos** – Thomas, 6 for 71; Sanders, 6 for 62, 2 TD; Anderson, 3 for 36, 1 TD; Latimer, 2

for 22; Green, 2 for 11, 1 TD; Heuerman, 1 for 15; Fowler, 1 for 8; Charles, 1 for 6.

Dallas 28, Arizona 17 University of Phoenix Stadium, September 26, 2017 Attendance: 65,102

Cowboys	0	2	<u>3</u> 7	14 14	Final 28
Cardinals	7	0	7	3	17

ARZ -- Ja. Brown 25 pass from Palmer (Dawson kick)
DAL -- Prescott 10 run (Bailey kick)
DAL -- Bryant 15 pass from Prescott (Bailey kick)
ARZ -- Fitzgerald 15 pass from Palmer (Dawson kick)
DAL -- Butler 37 pass from Prescott (Bailey kick)
ARZ -- FG Dawson 37
DAL -- Elliott 8 run (Bailey kick)

First Downs	Cowboys	Cardinals
Total Net Yards	273	332
Net Yards Rushing	99	49
Net Yards Passing	174	283
Atts-Comps	18-13	48-29
Sacked/Yards		
Had Intercepted	0	0
Punts-Average	7-44.4	6-45.2
Fumbles-Lost		
Penalties-Yards	9-70 22:45	5-50 36:15

Rushing

Cowboys - Elliott, 22 for 80, 1 TD; Prescott, 3 for 16, 1 TD; Switzer, 1 for 3

Cardinals – Ellington, 5 for 22; Johnson, 12 for 17; Palmer, 3 for 7; Williams, 1 for 3.

Passing
Cowboys – Prescott, 13-of-18, 183 yards, 2 TD, 0 INT.
Cardinals – Palmer, 29-of-48, 325 yards, 2 TD, 0 INT.

Receiving

Cowboys – Williams, 3 for 47; Elliott, 3 for 14; Butler, 2 for 90, 1 TD; Bryant, 2 for 12, 1 TD; Brown, 1 for 13; Beasly, 1 for 4; Witten, 1 for 3. Cardinals – Fitzgerald, 13 for 149, 1 TD; Ellington, 5 for 59; Gresham, 5 for 47; Ja. Brown, 2 for 27, 1 TD; Golden, 1 for 21; Niklas, 1 for 10; Williams, 1 for 8; Johnson, 1 for 4.

Los Angeles 35, Dallas 30 AT&T Stadium, October 1, 2017 Attendance: 91,869

Final 1 3 3 10 Rams 21 6 Cowboys 0

FG Bailey 34
FG Zuerlein 49
Elliott 10 pass from Prescott (Bailey kick)
FG Zuerlein 44
Elliott 1 run (Bailey kick)
Kupp 7 pass from Goff (Zuerlein kick)
Butler 10 pass from Prescott (Bailey kick)
FG Zuerlein 44
FG Zuerlein 30
Gurley 53 pass from Goff (Zuerlein kick)
FG Zuerlein 28
FG Zuerlein 28
FG Zuerlein 43
Hanna 28 pass from Prescott (pass failed)
FG Zuerlein 33

Rams

LATT TO Zuchem 66	Rame	Cowhove
First Downs	24	22 22
Total Net Yards	412	440
Total Net Yards Net Yards Rushing	168	189
Net Yards Passing Atts-Comps	244	251
Atts-Comps	36-21	36-20
Sacked/Yards	1/11	2/1
Had Intercepted	0	1
Punts-Average Fumbles-Lost	2-54.Q	3-47.0
Fumbles-Lost	<u>.</u> 1 <u>-</u> 0	
Penalties-Yards Time of Possession	/-41	4-45
TITTLE OF POSSESSION	30.32	29:28

Rushing Rams — Gurley, 23 for 121; Austin, 6 for 48; Brown, 1 for 0; Goff, 1 for -1. **Cowboys** — Efliott, 21 for 85, 1 TD; Morris, 2 for 76; Prescott, 3 for 25; Switzer, 1 for 3.

Passing Rams — Goff, 21-of-36, 255 yards, 2 TD, 0 INT. **Cowboys** — Prescott, 20-of-36, 252 yards, 3 TD, 1 INT.

Rams — Gurley, 7 for 94, 1 TD; Kupp, 5 for 60, 1 TD; Higbee, 3 for 47; Woods, 2 for 17; Watkins, 1 for 17; Brown, 1 for 14; Everett, 1 for 8; Austin, 1 for -2.

Cowboys — Bryant, 5 for 98; Elliott, 4 for 54, 1 TD; Williams, 4 for 34; Beasley, 3 for 17; Butler, 2 for 12, 1 TD; Hanna, 1 for 28, 1 TD; Witten, 1 for 9.

Green Bay 35, Dallas 31 AT&T Stadium, October 8, 2017 Attendance: 93,329

Final 2 6 4 20 6 **Packers** Cowboys 7 14 n 10

Beasley 2 pass from Prescott (Bailey kick) Adams 10 pass from Rodgers (Crosby kick failed) Beasley 5 pass form Prescott (Bailey kick) Bryant 10 pass from Prescott (Bailey kick) Jones 7 run (Crosby kick failed)

DAL --GB --

ĞB FG Crosby 22

GB DAL --

GB

Nelson 10 pass from Rodgers (Crosby kick) FG Bailey 43 Randall 21 Int ret (Rodgers pass att. failed) Prescott 11 run (Bailey kick) Adams 12 pass from Rodgers (Crosby kick)

		Cowboys
First Downs	25	26
Total Net Yards		
Net Yards Rushing	160	163
Net Yards Passing		
Atts-Comps		
Sacked/Yards	4-39	1-6
Had Intercepted	0	1
Punts-Average	2-48.5	1-38.0
Fumbles-Lost	1-1	3-2
Penalties-Yards		
Time of Possession	24:54	35:06

RushingPackers – Jones, 19 for 125, 1 TD; Rodgers, 4 for 32; Ripkowski, 1 for 2; Williams, 1 for 1.
Cowboys – Elliott, 29 for 116; Prescott, 4 for 37, 1 TD; Morris, 2 for 10.

Passing Packers – Rodgers, 19-of-29, 221 yards, 3 TD, 0 INT. Cowboys – Prescott, 25-of-36, 251 yards, 3 TD, 1 INT.

Receiving Packers – Adams, 7 for 66, 2 TD; Cobb, 4 for 29; Bennett, 3 for 53; Nelson, 2 for 24; 1 TD; Kendricks, 1 for 24; R. Rodgers, 1 for 16; Jones, 1 for 9. **Cowboys** — Witten, 8 for 61; Bryant, 5 for 52, 1 TD; Beasley, 4 for 23, 2 TD; Butler, 2 for 57; Williams, 2 for 14; K. Smith, 2 for 10; R. Smith, 1 for 18; Elliott, 1 for 16.

Dallas 33, Redskins 19 FedEx Field, October 30, 2017 Attendance: 78,428

Final 2 7 4 10 Cowboys 33 Redskins 10 3 0 6 19

WAS -- FG Rose 38

DAL -- Elliott 13 run (Nugent kick) WAS -- Kelley 1 run (Rose kick)

WAS -- FG Rose 42

DAL -- Elliott 1 run (Nugent kick) DAL -- FG Nugent 36

DAL -- FG Nugent 48 DAL -- FG Nugent 27 DAL -- FG Nugent 37

WAS -- Doctson 1 pass from Cousins (kick failed)

DAL -- Jones 21 Int return (Nugent kick)

First Downs	Cowboys	Redskins
First Downs		16
Total Net Yards	307	285
Net Yards Rushing	169	49
Net Yards Passing		
Atts-Comps	22-14	39-26
Sacked/Yards	2-5	4-27
Had Intercepted	0	1
Punts-Average		
Fumbles-Lost		
Penalties-Yards	8-89	5-32
Time of Possession	33:19	26:41

Rushing

Cowboys – Elliott, 33 for 150, 2 TD; Prescott, 3 for 16; Morris, 3 for 3.

Redskins – Kelley, 8 for 19, 1 TD; Thompson, 4 for 18; Crowder, 2 for 12.

Passing

Cowboys - Prescott, 14-of-22, 143 yards, 0 TD, 0 INT. **Redskins** — Cousins, 26-of-39, 263 yards, 1 TD, 1 INT.

Receiving

Cowboys – Bryant, 4 for 39; Witten, 3 for 31; Williams, 2 for 36; Beasley, 2 for 8; Swaim, 1

for 18; Switzer, 1 for 7; Elliott, 1 for 4.

Redskins – Crowder, 9 for 123; Thompson, 8 for 76; Grant, 5 for 38; Davis, 2 for 20; Reed, 1 for 5; Doctson, 1 for 1, 1 TD.

Dallas 40, San Francisco 10 Levi's Stadium, October 22, 2017 Attendance: 70,133

Final 13 6 14 Cowboys 49ers

DAL --SF --

-- Elliott 1 run (Bailey kick)
-- Elliott 25 run (Bailey kick)
-- FG Gould 42
-- Witten 18 pass from Prescott (pass failed)
-- Elliott 72 pass from Prescott (Heath kick)
-- Prescott 2 run (Heath kick failed)
-- Bryant 2 pass from Prescott (Heath kick)
-- Beathard 4 run (Gould kick) ĎAL --DAL --

DAL --SF --

First Downs		49ers
Total Net Yards	501	290
Net Yards Rushing	265	103
Net Yards Passing	236	187
Atts-Comps	27-17	38-22
Sacked/Yards	0/0	5/48
Had Intercepted Punts-Average	0	0
Punts-Average	3-47.3	4-45.0
Fumbles-Lost	0-0	4-3
Penalties-Yards	5-36	2-22
Time of Possession	32:50	27:10

Rushing Cowboys — Elliott, 26 for 147, 2 TD; Smith, 8 for 61; Prescott, 4 for 26, 1 TD; Morris, 2 for 15; Rush, 2 for 13; Switzer, 1 for 3. **49ers** — Hyde, 14 for 68; Beathard, 5 for 30, 1 TD; Breida, 3 for 5.

Passing Cowboys – Prescott, 16-of-25, 234 yards, 3 TD, 0 INT; Rush, 1-of-2, 2 yards. **49ers** – Beathard, 22-of-38, 235 yards, 0 TD, 0 INT.

Receiving Cowboys — Bryant, 7 for 63, 1 TD; Witten, 4 for 54, 1 TD; Elliott, 1 for 72, 1 TD; Beasley, 1 for 24; Morris, 1 for 9; Swaim, 1 for 7; Smith, 1 for 5; Switzer, 1 for 2. **49ers** — Garcon, 5 for 49; Taylor, 5 for 39; Goodwin, 4 for 80; Hyde, 4 for 20; Kittle, 1 for 16; Robinson, 1 for 15; Celek, 1 for 11; Hikutini, 1 for 5.

Dallas 28, Chiefs 17 AT&T Stadium, November 5, 2017 Attendance: 93,273

Final 10 Chiefs 0 0 Cowboys 7 7 7 28 7

DAL -- Beasley 6 pass from Prescott (Nugent kick)

KC -- FG Butker 38

DAL -- Prescott 10 run (Nugent kick) KC -- Hill 56 pass from Smith (Butker kick) -- Kelce 2 pass from Smith (Butker kick)

DAL -- Elliott 2 run (Nugent kick)

DAL -- Beasley 7 pass from Prescott (Nugent kick)

	00.0	Cowboys
First Downs	17	24
Total Net Yards	323	375
Net Yards Rushing	68	131
Net Yards Passing		
Atts-Comps		
Sacked/Yards		
Had Intercepted	1	0
Punts-Average		
Fumbles-Lost	0-0	0-0
Penalties-Yards	8-52	5-65
Time of Possession	28:43	31:17

Rushing

Chiefs — Hunt, 9 for 37; Smith, 5 for 19; Hill, 4 for 9; West, 1 for 3. Cowboys — Elliott, 27 for 93, 1 TD; Prescott, 3 for 27, 1 TD, Morris, 1 for 11.

Passing

Chiefs - Smith, 25-of-34, 263 yards, 2 TD, 1 INT. **Cowboys** — Prescott, 21-of-33, 249 yards, 2 TD, 0 INT.

Receiving

Chiefs - Kelce, 7 for 73, 1 TD; West, 5 for 30; Hunt, 4 for 24; Thomas, 3 for 41; Hill, 2 for 64, 1 TD; Robinson, 2 for 18, Chesson, 1 for 10; Travis, 1 for 3.

Cowboys – Williams, 9 for 141; Bryant, 6 for 73; Beasley, 4 for 24, 2 TD; Butler, 1 for 6; Witten, 1

Dallas 7, Atlanta 27 Mercedes-Benz Stadium, November 12, 2017 Attendance: 73.761

Final Cowboys Falcons 7 10

DAL -- Prescott 11 run (Nugent kick)

ATL -- FG Bryant 50 ATL -- Coleman 1 run (Bryant kick)

ATL -- Hardy 3 pass from Ryan (Bryant kick)
ATL -- Hooper 1 pass from Ryan (Bryant kick)

ATL -- FG Bryant 29

	Cowboys	Falcons
First Downs		
Total Net Yards	233	336
Net Yards Rushing		
Net Yards Passing		
Atts-Comps		
Sacked/Yards		
Had Intercepted	0	1
Punts-Average	4-42.8	2-42.5
Fumbles-Lost		
Penalties-Yards	5-54	5-35
Time of Possession		

Rushing Cowboys — Morris, 11 for 53; Prescott, 6 for 42, 1 TD; R. Smith, 3 for 14; McFadden, 1 for

Falcons – T. Coleman, 20 for 83, 1 TD; Ward, 9 for 23; Gabriel, 1 for 15; D. Coleman, 2 for 8; Freeman, 2 for 3.

Passing Cowboys – Prescott, 20-of-30, 176 yards, 0 TD, 0 INT. Falcons – Roethlisberger, 22-of-29, 215 yards, 2 TD, 1 INT.

Receiving

Cowboys - Witten, 7 for 59; Bryant, 4 for 39; R. Smith, 4 for 15; Beasley, 2 for 23; Butler, 1

for 30; Williams, 1 for 9; K. Smith, 1 for 1. **Falcons**—Jones, 6 for 57; Hooper, 6 for 49, 1 TD; Gabriel, 3 for 58; Sanu, 3 for 29; Hardy, 2 for 7, 1 TD; Toilolo, 1 for 10; Coleman, 1 for 5.

Dallas 6, Los Angeles 28 AT&T Stadium, November 23, 2017 Attendance: 93,012

	1	2	3	4	Finai
Chargers	0	3	13	12	28
Cowboys	0	0	0	6	6

LAC -- FG Novak 22

LAC -- Henry 3 pass from Rivers (kick failed)

LAC -- Ty. Williams 27 pass from Rivers (Kaser kick)

DAL -- R. Smith 2 run (pass failed)

LAC -- Allen 42 pass from Rivers (kick failed)

LAC -- King 90 Int return (kick failed)

	Chargers	Cowboys
First Downs	25	14 -
Total Net Yards	515	247
Net Yards Rushing	81	79
Net Yards Passing		
Atts-Comps		
Sacked/Yards		
Had Intercepted	0	2
Punts-Average		
Fumbles-Lost	0-0	0-0
Penalties-Yards		
Time of Possession		

Rushing

Chargers – Gordon, 21 for 65; Ekeler, 6 for 15; Benjamin, 1 for 6; Rivers, 5 for -5. **Cowboys** — R. Smith, 9 for 41, 1 TD; Morris, 9 for 36; Williams, 1 for 6; Switzer, 1 for -4.

Passing

Chargers – Rivers, 27-of-33, 434 yards, 3 TD, 0 INT. Cowboys - Prescott, 20-of-27, 179 yards, 0 TD, 2 INT.

Receiving

Chargers – Allen, 11 for 172, 1 TD; Henry, 5 for 76, 1 TD; Ekeler, 3 for 55; Benjamin, 3 for 50; Gordon, 3 for 23; Ty. Williams, 2 for 58, 1 TD.

Cowboys - Witten, 7 for 44; Williams, 4 for 54; Bryant, 3 for 37; Beasley, 2 for 19; R. Smith, 2 for 7; Morris, 1 for 13; Butler, 1 for 5.

Dallas 9, Philadelphia 37 AT&T Stadium, November 19, 2017 Attendance: 93,247

	1	2	3	4	Final
Eagles	7	Ō	16	14	37
Cowbovs	6	3	0	0	9

FG Nugent 48 Barner 4 run (Elliott kick)

DAL

FG Nugent 27
FG Nugent 47
Clement 11 run (run good)
Smith 11 pass from Wentz (pass good)
Jeffery 17 pass from Wentz (pass failed)
Bradham 37 fumble return (pass good) PHI PHI

First Downs		Cowboys
Total Net Yards	383	225
Net Yards Rushing Net Yards Passing	215 168	112 113
Atts-Comps	27-14	32-18
Sacked/Yards Had Intercepted		
Punts-Average Fumbles-Lost	6-45.8	5-46.8
Penalties-Yards	3-30	2-10
Time of Possession	29:29	30:31

Rushing Eagles — Ajayi, 7 for 91; Blount, 13 for 57; Clement, 6 for 50, 1 TD; Wentz, 6 for 13; Barner, 1 for 4, 1 TD. _ .

Cowboys – Morris, 17 for 91; R. Smith, 8 for 11; Prescott, 2 for 10.

Passing Eagles – Flacco, 14-of-27, 168 yards, 2 TD, 0 INT. **Cowboys** – Prescott, 18-of-31, 145 yards, 0 TD, 3 INT; Rush, 0-of-1, 0 yards, 0 TD, 0 INT.

Receiving

Eagles — Jeffery, 4 for 67, 1 TD; Smith, 3 for 28, 1 TD; Ertz, 2 for 8; Celek, 1 for 28; Barner, 1 for 22; Ajayi, 1 for 10; Hollins, 1 for 7; Agholor, 1 for -2.

Cowboys — Bryant, 8 for 63; Williams, 4 for 35; Butler, 2 for 19; Beasley, 2 for 7; Brown, 1 for 14; Witten, 1 for 7.

Dallas 38, Washington 14 AT&T Stadium, November 30, 2017

Attendance: 91.712 3 Final

2 Redskins Ò n 14 Cowboys 0 17 0 21 38

DAL -- Witten 8 pass from Prescott (Bailey kick)

DAL -- FG Bailey 24

DAL -- Switzer 83 punt return (Bailey kick)
WAS -- Grant 20 pass from Cousins (Rose kick)
DAL -- Bryant 13 pass from Prescott (Bailey kick) WAS -- Doctson 14 pass from Cousins (Rose kick)

DAL -- Morris 1 run (Bailey kick)

DAL -- R. Smith 1 run (Bailey kick)

	Redskins	Cowboys
First Downs	15	21
Total Net Yards	280	275
Net Yards Rushing		
Net Yards Passing	224	93
Atts-Comps	37-26	22-11
Sacked/Yards		
Had Intercepted	2	0
Punts-Average	5-42.6	5-42.2
Fumbles-Lost		
Penalties-Yards	7-43	3-25
Time of Possession		

Rushing
Redskins – Perine, 12 for 38; Marshall, 4 for 12; Cousins, 3 for 6.

Cowboys – Morris, 27 for 127, 1 TD; Prescott, 5 for 28; R. Smith, 10 for 27, 1 TD.

Passing Redskins – Cousins, 26-of-37, 251 yards, 2 TD, 2 INT. Cowboys - Prescott, 11-of-22, 102 yards, 2 TD, 0 INT.

Receiving

Redskins – Grant, 5 for 76, 1 TD; Crowder, 5 for 67; Marshall, 5 for 24; Perine, 3 for 31; Doctson, 3 for 26, 1 TD; Paul, 3 for 12; Davis, 2 for 15. **Cowboys** – Bryant, 5 for 61, 1 TD; Williams, 2 for 21; Beasley, 2 for 14; Witten, 1 for 8, 1

TD; Brown, 1 for -2.

Dallas 30, N.Y. Giants 10 MetLife Stadium, December 10, 2017 Attendance: 78,125

	1	2	3	4	Final
Cowboys	3	7	0	20	30
Giants	0	10	0	0	10

DAL -- FG Bailey 21 NYG -- FG Rosas 39

NYG -- Ellison 1 pass from Manning (Rosas kick) DAL -- Bryant 50 pass from Prescott (Bailey kick) DAL -- Witten 20 pass from Prescott (Bailey kick)

DAL -- R. Smith 81 pass from Prescott (Bailey kick failed)

DAL -- R. Smith 15 run (Bailey kick)

	Cowboys	Giants
First Downs	19	21
Total Net Yards	454	330
Net Yards Rushing	122	102
Net Yards Passing	332	228
Atts-Comps	30-20	46-31
Sacked/Yards	0/0	0/0
Had Intercepted	0	2
Punts-Average	4-47.5	8-43.4
Fumbles-Lost	0-0	1-0
Penalties-Yards	8-51	7-69
Time of Possession	27:07	32:53

Rushing

Cowboys - Morris, 19 for 62; R. Smith, 6 for 47, 1 TD; Prescott, 6 for 13. Giants - Gallman, 12 for 59; Darkwa, 10 for 29; Vereen, 6 for 23; Shepard, 1 for -9.

Passing

Cowboys - Prescott, 20-of-30, 332 yards, 3 TD, 0 INT Giants - Manning, 31-of-46, 228 yards, 1 TD, 2 INT

Receiving

Cowboys – R. Smith, 5 for 113, 1 TD; Bryant, 3 for 73, 1 TD; Beasley, 3 for 59; Williams, 3 for 25; Morris, 3 for 23; Witten, 1 for 20, 1 TD; Hanna, 1 for 16; K. Smith, 1 for 3.

Giants - Lewis, 7 for 46; Gallman, 7 for 40; Engram, 4 for 54; Ellison, 4 for 20, 1 TD; Vereen, 3 for 24;

Shepard, 2 for 16: Darkwa, 2 for 15: Powe, 2 for 13.

Dallas 12, Seattle 21 AT&T Stadium, December 24, 2017 Attendance: 92,150

	1	2	3	4	Final
Seahawks	Ŏ	7	7	7	21
Cowboys	0	9	3	0	12

DAL -- FG Bailey 34
DAL -- FG Bailey 51
SEA -- Graham 3 pass from Wilson (Walsh kick)
DAL -- FG Bailey 51
SEA -- Coleman 30 Int return
DAL -- FG Bailey 39
SEA -- Baldwin 6 pass from Wilson (Walsh kick)

	Seahawks	Cowboys
First Downs	15	21
Total Net Yards	136	283
Net Yards Rushing	76	128
Net Yards Passing	60	155
Atts-Comps		
Sacked/Yards	3-33	4-27
Had Intercepted	0	2
Punts-Average	7-46.1	2-50.0
Fumbles-Lost	1-0	1-1
Penalties-Yards	11-142	7-75
Time of Possession		

Rushing Seahawks — Wilson, 9 for 29; Davis, 15 for 25; Rawls, 5 for 20; Lockett, 1 for 2. **Cowboys** — Elliott, 24 for 97; Prescott, 4 for 21; R. Smith, 2 for 10.

Seahawks— Wilson, 14-of-21, 93 yards, 2 TD, 0 INT. Cowboys— Prescott, 21-of-34, 182 yards, 0 TD, 2 INT.

Receiving

Seahawks — Baldwin, 4 for 35, 1 TD; Davis, 4 for 18; Richardson, 2 for 21; L. Wilson, 2 for 9; Lockett, 1 for 7; Graham, 1 for 3, 1 TD.

Cowboys — Witten, 5 for 39; Williams, 4 for 43; Elliott, 4 for 21; Bryant, 3 for 44; R. Smith, 3 for 23; Beasley, 2 for 12.

Dallas 20, Oakland 17

Oakland Alameda-County Coliseum, December 17, 2017 Attendance: 55,372

Final Cowboys 20 17 Raiders 0 0 10

DAL -- FG Bailey 45
DAL -- R. Smith 1 run (Bailey kick)
OAK -- Crabtree 2 pass from Carr (Bailey kick)
OAK -- FG Tavecchio 39
DAL -- Prescott 5 run (Bailey kick)
OAK -- Crabtree 2 pass from Carr (Tavecchio kick)
DAL -- FG Bailey 19

First Downs	Cowboys	Raiders
First Downs	21	19
Total Net Yards		
Net Yards Rushing	126	122
Net Yards Passing	204	171
Atts-Comps	27-18	38-21
Sacked/Yards	2-8	0-0
Had Intercepted		
Punts-Average	2-43.0	4-45.5
Fumbles-Lost		
Penalties-Yards		
Time of Possession		

Rushing Cowboys — Morris, 16 for 61; Prescott, 6 for 32, 1 TD; C. Jones, 1 for 24; R. Smith, 7 for 13, 1 TD; Bryant, 1 for -4. **Raider** — Lynch, 16 for 76; Carr, 4 for 47; Washington, 2 for 3; Patterson, 1 for -4.

Passing Cowboys – Prescott, 18-of-27, 212 yards, 0 TD, 2 INT. **Raiders** – Carr, 21-of-38, 171 yards, 2 TD, 0 INT.

Receiving Cowboys – Witten, 4 for 47; R. Smith, 3 for 21; Williams, 3 for 19; Bryant, 2 for 59; Hanna, 1 for 31; Beasley, 1 for 15; K. Smith, 1 for 12; Brown, 1 for 8. **Raiders** – Crabtree, 7 for 39, 2 TD; Roberts, 3 for 52; Lynch, 3 for 16; Richard, 2 for 21; Cook, 2 for 17; Washington, 2 for 16; Patterson, 1 for 7; L.Smith, 1 for 3.

						20	17 SE	ASON	DRIV	E CH	IART	S					
Drive	Time Start	Time End	Elapsed Time	How Ball Obtained	Start Yd. Line	Plays/ Yards	Last Yd. Line	Result	Drive	Time Start	Time End	Elapsed Time	How Ball Obtained	Start Yd. Line	Plays/ Yards	Last Yd. Line	Result
1	15:00	11:07	3:53	Kickoff	DAL 24	8/33	NYG 43	Punt	1	11:07	9:23	1:44	Punt	NYG 6	3/-1	NYG 5	Punt
2 3	9:23 5:23	6:25 12:45	2:58 7:38	Punt Punt	DAL 46 DAL 29	9/51 14/51	NYG 3 NYG 30	FG FG	3	6:25 12:45	5:23 9:27	1:02 3:18	Kickoff Kickoff	NYG 25 NYG 11	3/5 5/23	NYG 30 NYG 34	Punt Punt
4	9:27	6:44	2:43	Punt	DAL 21	6/35	NYG 44	Punt	4 5	6:44	3:48	2:56	Punt	NYG 9	4/15	NYG 19	Punt
5 6	3:48 1:19	1:41 :05	2:07 1:14	Punt Punt	DAL 35 DAL 24	6/44 7/51	NYG 12 NYG 25	TD FG	6	1:41 0:05	1:19 0:00	0:22 0:05	Kickoff Kickoff	NYG 25 NYG 25	3/8 1/-1	NYG 33 NYG 25	Punt Half
7	5:16	1:38	3:38	Kickoff	DAL 18	5/40	NYG 42	Punt	7	15:00	5:16	9:44	Kickoff	NYG 25	16/68	DAL 7	FG
8 a	12:36 7:48	8:26 1:55	4:10 5:53	Punt INT	DAL 20 DAL 48	9/48 11/39	NYG 42 NYG 18	Punt FG	8 9	1:38 8:26	12:36 7:48	4:02 0:38	Punt Punt	NYG 10 NYG 10	8/25 2/31	NYG 45 NYG 41	Punt INT
	7.40	1.00	0.00	1141	DAL 40	11/00	141010	10	10	1:55	0:00	1:55	Kickoff	NYG 14	9/60	DAL 35	Game
				COWE	OVE								BRONG	202			
1	15:00	13:10	1:50	Kickoff	DAL 25	3/9	DAL 34	Punt	1	13:10	9:25	3:45	Punt	DEN 22	8/78	DAL 10	TD
2 3	9:25 2:24	6:23 14:48	3:02 2:36	Kickoff Miss FG	DAL 25 DAL 39	4/15 6/22	DAL 40 DEN 39	Punt Punt	3	6:23 14:48	2:24 13:25	3:59 1:23	Punt Punt	DEN 6 DEN 20	10/63 3/-11	DAL 31 DEN 25	Miss FG Fumble
4	13:25	12:39	0:46	Fumble	DEN 3	2/3	DEN 3	TD	4	12:39	5:54	6:45	Kickoff	DEN 19	14/81	DAL 16	TD
5	5:54 1:38	4:20 0:02	1:34 1:36	Kickoff	DAL 25 DAL 25	3/-4 8/37	DAL 21 DEN 38	Punt FG	5 6	4:20 0:02	1:38 0:00	2:42 0:02	Punt Kickoff	DEN 49 DEN 25	8/51 1/-1	DAL 6 DEN 25	TD Half
7	7:56	6:28	1:28	Kickoff Kickoff	DAL 25	2/10	DEN 36	INT	7	15:00	7:56	7:04	Kickoff	DEN 25	15/75	DEN 25	TD
8	6:14	2:10	4:04	Kickoff	DAL 25	11/33	DEN 42	Downs	8	6:28	6:14	0:14	INT	DAL 23	2/23	DAL 23	TD
9 10	1:59 12:23	14:24 11:33	2:35 0:50	INT Punt	DEN 39 DAL 19	6/39 3/7	DEN 28 DAL 26	TD Punt	9 10	2:10 14:24	1:59 12:23	0:11 2:01	Downs Kickoff	DEN 42 DEN 25	1/0 3/8	DEN 42 DEN 33	INT Punt
11	6:13	3:46	2:27	Punt	DAL 35	8/58	DEN 7	Downs	11	11:33	6:13	5:20	Punt	DEN 6	6/24	DEN 30	Punt
12 13	3:22 0:53	0:53 0:00	2:29 0:53	Punt Kickoff	DEN 37 DAL 25	9/31 2/8	DEN 6 DAL 33	INT Game	12	3:46	3:22	0:24	Downs	DEN 7	3/3	DEN 10	Punt
			0.00														
1	9:59	8:05	1:54	COWE Kickoff	DAL 25	3/3	DAL 28	Punt	1	15:00	9:59	5:01	CARDIN Kickoff	ALS ARZ 18	8/82	DAL 25	TD
2	14:07	12:34	1:33	Miss FG	DAL 26	3/1	DAL 27	Punt	2	8:05	14:07	8:58	Punt	ARZ 20	15/62	DAL 18	Miss FG
3 ⊿	9:28 2:21	4:24 1:11	5:04 1:10	Punt Punt	DAL 6 ARZ 33	7/45 3/33	ARZ 49 ARZ10	Punt TD	3 4	12:34 4:24	9:28 2:21	3:06 2:03	Punt Punt	ARZ 44 ARZ 10	6/15 3/-5	DAL 41 ARZ 5	Punt Punt
5	15:00	12:15	2:45	Kickoff	DAL 25	5/16	ARZ 49	Punt	5	1:11	0:00	1:11	Kickoff	ARZ 25	2/5	ARZ 24	Half
6	10:29	8:31	1:58	Punt	ARZ 46	4/46	ARZ 15	TD	6	12:15	10:29	1:46	Punt	ARZ 7	3/4	ARZ 11	Punt
7 8	5:45 3:13	4:45 1:05	1:00 2:08	Punt Kickoff	DAL 11 DAL 23	3/0 4/23	DAL 11 DAL 46	Punt Punt	7 8	8:31 4:45	5:45 3:13	2:46 1:32	Kickoff Punt	ARZ 22 ARZ 46	6/16 3/54	ARZ 38 DAL 15	Punt TD
9	14:45	11:52	2:53	Punt	50	5/50	ARZ 37	TD	9	1:05	14:45	1:20	Punt	ARZ 4	3/9	ARZ 13	Punt
10 11	6:35 4:03	4:57 2:57	1:38 1:06	Kickoff Punt	DAL 25 DAL 38	4/75 3/-3	ARZ 8 DAL 35	TD Punt	10 11	11:52 4:57	6:35 4:03	5:17 0:54	Kickoff Kickoff	ARZ 25 ARZ 25	16/56 3/-5	DAL 19 ARZ 20	FG Punt
12	0:36	0:00	0:36	Downs	DAL 3	1/-1	DAL 3	Game	12	2:57	0:36	2:21	Punt	ARZ 13	9/85	DAL 2	Downs
				COWE	BOYS								RAM	S			
1	15:00	11:30	3:30	Kickoff	DAL 20	7/64	LA 16 LA 10	FG	1	11:30	7:07 12:39	4:23	Kickoff	LA 16	9/53	DAL 31	FG
3	7:07 12:39	14:05 10:53	8:02 1:46	Kickoff Kickoff	DAL 19 DAL 25	15/81 4/75	LA 10	TD TD	2	14:05 10:53	8:29	1:26 2:24	Kickoff Kickoff	DAL 35 LA 25	5/9 5/12	DAL 26 LA 37	FG Punt
4	6:33	1:51	4:42	Kickoff	DAL 25	9/75	LA 10	TD	4	8:29	6:33	1:56	Muffed Punt		5/18	DAL 7	TD
5 6	13:10 7:26	10:41 4:58	2:29 2:28	Punt Kickoff	DAL 14 DAL 25	5/15 5/22	DAL 29 DAL 47	Punt Punt	<u>5</u>	1:51 15:00	0:00 13:10	1:51 1:50	Kickoff Kickoff	LA 25 LA 21	8/49 3/3	DAL 26 LA 24	FG Punt
7	2:59	1:22	1:37	Kickoff	DAL 25	3/4	DAL 29	Punt	7	10:41	7:26	3:15	Punt	LA 34	8/54	DAL 12	FG
8 9	11:56 9:41	11:00 7:11	0:56 2:30	Kickoff Kickoff	DAL 21 DAL 25	3/1 5/75	DAL 22 LA 28	INT TD	8	4:58 1:22	2:59 11:56	1:59 4:26	Punt Punt	LA 10 LA 12	4/90 11/78	LA 47 DAL 10	TD FG
10	1:55	0:27	1:28	Kickoff	DAL 25		LA 48	Downs	10	11:00	9:41	1:19	INT	DAL 29	4/4	DAL 25	FG
									11 12	7:11 0:27	5:16 0:00	5:16 0:27	Kickoff Downs	LA 17 LA 39	12/68 1/-1	DAL 15 LA 39	FG Game
										0.27	0.00	U.LI			., .	Littoo	Cume
1	15:00	8:24	6:36	COWE Kickoff	DAL 25	12/75	GB 2	TD	1	8:24	4:01	4:23	PACKE Kickoff	RS GB 25	8/75	DAL 10	TD
2	4:01	13:37	5:24	Kickoff	DAL 25	11/75	GB 5	TD	2	13:37	12:06	1:31	Kickoff	GB 25	3/-16	GB 9	Punt
3 4	12:06 0:54	6:10 0:00	5:56 0:54	Punt Kickoff	DAL 43 DAL 25	10/57 5/19	GB 10 50	TD Half	<u>3</u>	6:10 15:00	0:54 11:09	5:16 3:51	Kickoff Kickoff	GB 25 GB 25	13/75 9/71	DAL 7 DAL 4	TD FG
5	11:09	7:37	3:32	Kickoff	DAL 25	6/20	50	Punt	5	7:37	14:54	7:43	Punt	GB 25 GB 12	14/88	DAL 4 DAL 10	TD
6	14:54	11:45	3:09	Kickoff	DAL 25	8/50	GB 25	FG	6	11:45	10:37	1:08	Kickoff	GB 19	3/9	GB 28	Punt
, 8	10:37 9:56	9:56 1:13	0:41 8:43	Punt Kickoff	DAL 12 DAL 21	2/3 17/79	DAL 15 GB 11	INT TD	7	1:13	0:11	1:02	Kickoff	GB 25	9/75	DAL 12	TD
9	0:11	0:00	0:11	Kickoff	DAL 25	2/28	DAL 25	Fumble									
				COWE	BOYS								49ER	S			
1	15:00	14:00	1:00	Kickoff	DAL 25	3/5	DAL 30	Punt	1	12:42	11:24	1:18	Kickoff	SF 25	3/1	SF 26	Punt
'	14:00 11:24	12:42 7:56	1:18 3:28	Fumble Punt	SF 20 DAL 26	3/20 7/74	SF 1 SF 25	TD TD	2	7:56 2:15	4:28 0:29	3:28 1:46	Kickoff Punt	SF 23 SF 10	9/53 4/35	DAL 24 SF 45	FG Punt
3	4:28	2:15	2:13	Kickoff	DAL 25	4/30	SF 45	Punt	4	10:26	5:49	4:37	Kickoff	SF 14	7/28	SF 42	Punt
3 4	0.20	10:26	5:03 1:33	Punt Punt	DAL 14 DAL 6	12/86 3/3	SF 18 DAL 9	TD Punt	<u>5</u>	4:16 15:00	0:36 11:12	3:40 3:48	Punt Kickoff	SF 40 SF 25	9/41 9/47	DAL 5 DAL 28	Fumble Downs
3 4 5 6	0:29 5:49	4:16															
3 4 5 6 7	5:49 0:36	4:16 0:00	0:36	Fumble	DAL 19	4/28	DAL 45	Half	7	10:58	8:27	2:31	Kickoff	SF 28	6/7	SF 35	Punt
3 4 5 6 7	5:49 0:36 11:12	0:00 10:58	0:36 0:14	Fumble Downs	DAL 19 DAL 28	1/72	DAL 28	TD	8	0:43	0:00	0:43	Kickoff	SF 25	3/4	SF 42	Fumble
3 4 5 6 7 8 9	5:49 0:36	0:00	0:36	Fumble	DAL 19												

2017 SEASON DRIVE CHARTS, cont.

	Time	Time	Elapsed	How Ball	Start	Plays/	Last	L		Time	Time		How Ball	Start	Plays/	Last	
Drive	Start	End	Time	Obtained COWB	Yd. Line	Yards	Yd. Line	Result	Drive	Start	End	Time	Obtained REDS#	Yd. Line	Yards	Yd. Line	Result
1	15:00	14:52	0:08	Kickoff	DAL 25	1/4	DAL 25	Fumble	1	14:52	13:13	1:39	Fumble	DAL 29	4/9	DAL 20	FG
2	13:13	10:32	2:41	Kickoff	DAL 25	5/75	WAS 13	TD	2	10:32	6:36	3:56	Kickoff	WAS 25	7/75	DAL 1	TD
3 4	6:36 10:04	12:57 8:00	8:39 2:04	Kickoff Kickoff	DAL 25 DAL 25	14/44 3/-3	WAS 31 DAL 22	MISS FG Punt	3	12:57 8:00	10:04 2:59	2:53 5:01	Missed FG Punt	WAS 39 WAS 27	7/38 8/55	DAL 23 DAL 18	FG BLK FG
5	2:59	2:20	0:39			2/2	WAS 1	TD	5	2:20	0:59	1:21	Kickoff	WAS 25	5/17	WAS 42	Punt
6	0:59	0:19	0:40	Punt	DAL 9	3/7	DAL 16	Punt	6	0:19	0:00	0:19	Kickoff	WAS 40	1/-7	WAS 40	Half
7	12:23	8:39	3:44	Fumble	WAS 45	9/27	WAS 18	FG	7	15:00	12:23	2:37	Punt	WAS 21	6/24	50	Fumble
8 9	8:31 4:40	6:23 0:38	2:08 4:02	Fumble Punt	WAS 26 DAL 43	4/-4 10/48	WAS 30 WAS 9	FG FG	8 9	8:39 6:23	8:31 4:40	0:08 1:43	Kickoff Kickoff	WAS 21	0/0 3/-2	WAS 19	Fumble Punt
10	13:36	8:43	4:53	Punt	DAL 37	9/44	WAS 19	FG	10	0:38	13:36	2:02	Kickoff	WAS 25	3/4	WAS 29	Punt
11	4:35	0:54	3:41	Kickoff	DAL 14	8/31	DAL 45	Punt	11	8:43	4:35	4:08	Kickoff	WAS 25	14/75	DAL 1	TD
									12 13	0:54 0:21	0:21 0:00	0:33 0:21	Punt	WAS 12	2/4 1/10	WAS 16	INT
									13	0.21	0.00	0.21	Kickoff	WAS 25	1/10	WAS 25	Game
				COWB	OYS								CHIE	FS			
1	15:00	11:44	3:16	Kickoff	DAL 25	6/28	KC 47	Punt	1	11:44	10:05	1:39	Punt	KC 13	3/1	KC 14	Punt
3	10:05 6:34	8:37 2:36	1:28 3:58	Punt Punt	DAL 37 DAL 39	3/0 7/61	DAL 37 KC 6	Punt TD	<u>2</u> 3	8:37 2:36	6:34 13:53	2:03 3:43	Punt Kickoff	KC 13 KC 25	3/2 7/33	KC 15 DAL 42	Punt Punt
4	13:53	12:27	1:26	Punt	DAL 20	3/3	DAL 23	Punt	4	12:27	7:19	5:08	Punt	KC 36	9/44	DAL 20	FG
5	7:19	3:20	3:59	Klckoff	DAL 25	8/28	KC 47	Punt	5	3:20	1:44	1:36	Punt	KC 18	4/25	KC 43	Punt
<u>ნ</u> 7	1:44 9:06	0:13 3:29	1:31 5:37	Punt	DAL 18 DAL 25	7/82 12/75	KC 10	TD TD	6	0:13 15:00	0:00 9:06	0:13 5:54	Kickoff Klckoff	KC 37	2/63 9/62	DAL 2	TD TD
8	0:44	8:58	6:46	Kickoff Punt	DAL 25	13/87	KC 7	TD	8	3:29	0:44	2:45	Kickoff	KC 38 KC 25	9/62 3/-6	KC 19	Punt
9	5:05	1:49	3:16	INT	DAL 39	6/18	KC 43	Punt	9	8:58	5:05	3:53	Kickoff	KC 22	10/35	DAL 43	INT
									10	1:49	0:00	1:49	Punt	KC 2	6/41	KC 35	Game
				COWB	OVE								FALCO	ONC.			
1	15:00	9:09	5:51	Kickoff	DAL 25	9/33	ATL 42	Punt	1	9:09	7:49	1:20	FALCO Punt	ATL 10	3/3	ATL 13	INT
2	7:49	6:19	1:30	Int	ATL 21	4/21	ATL 11	TD	2	6:19	0:00	6:19	Kickoff	ATL 23	11/45	DAL 32	FG
3	15:00	10:57	4:03	Kickoff	DAL 31	6/27	ATL 42	Punt	3	10:57	6:55	4:02	Punt	ATL 2	7/20	ATL 22	Punt
4 5	6:55 1:31	4:56 0:08	1:59 1:23	Punt Kickoff	DAL 48 DAL 25	3/-6 8/31	DAL 42 ATL 39	Punt Fumble	4 5	4:56 0:08	1:31 0:00	3:25 0:08	Punt Fumble	ATL 20 ATL 44	9/80 2/0	DAL 1 ATL 44	TD Half
6	8:26	2:29	5:57	Kickoff	DAL 30	10/50	ATL 20	MISS FG	6	15:00	8:26	6:34	Kickoff	ATL 25	11/75	DAL 3	TD
7	13:48	12:23	1:25	Kickoff	DAL 25	3/-9	DAL 16	Punt	7	2:29	13:48	3:41	MISS FG	ATL 28	7/72	DAL 1	TD
8 9	8:28	4:11	4:17	Kickoff	DAL 17		ATL 20	Downs	8 9	12:23	8:28	3:55	Punt	ATL 43	8/46	DAL 11	FG
9 10	3:48 1:01	3:20 0:00	0:28	Punt	DAL 27	2/0	DAL 35	Fumble	9	4:11	3:48	0:23	Downs	ATL 31	3/-2	ATL 29	Punt
			1:01	Downs	DAL 26	2/14	DAL 34	Game	10	3:20	1:01	2:19	Fumble	DAL 27	5/1	DAL 31	Downs
10	1.01	0.00	1:01	Downs	DAL 26	2/14	DAL 34	Game	10	3:20	1:01	2:19	Fumble	DAL 27	5/1	DAL 31	Downs
1				COWB	OYS								EAGL	.ES			
1 2	15:00 9:03	13:22	1:38	COWB	OYS PHI 37	4/7	PHI 30	FG	1	3:20 13:22 3:16	9:03	4:19	EAGL Kickoff	.ES PHI 25	5/1 8/75 5/32	DAL 4	Downs TD Punt
1 2 3	15:00 9:03 1:21	13:22 3:16 1:07	1:38 5:47 0:14	COWBO Kickoff Kickoff Punt	OYS PHI 37 DAL 26 DAL 20	4/7 11/65 2/0	PHI 30 PHI 9 DAL 20	FG FG INT	1 2 3	13:22 3:16 1:07	9:03 1:21 0:13	4:19 1:55 0:54	EAGL Kickoff Kickoff INT	.ES PHI 25 PHI 23 DAL 15	8/75 5/32 4/-1	DAL 4 DAL 45 DAL 16	TD Punt MISS FG
1 2 3 4	15:00 9:03 1:21 0:13	13:22 3:16 1:07 14:14	1:38 5:47 0:14 0:59	COWB Kickoff Kickoff Punt MISS FG	OYS PHI 37 DAL 26 DAL 20 DAL 24	4/7 11/65 2/0 3/6	PHI 30 PHI 9 DAL 20 DAL 30	FG FG INT Punt	1 2 3 4	13:22 3:16 1:07 14:14	9:03 1:21 0:13 13:11	4:19 1:55 0:54 1:03	EAGL Kickoff Kickoff INT Punt	PHI 25 PHI 23 DAL 15 PHI 22	8/75 5/32 4/-1 3/5	DAL 4 DAL 45 DAL 16 PHI 27	TD Punt MISS FG Punt
1 2 3 4 5	15:00 9:03 1:21 0:13 13:11	13:22 3:16 1:07 14:14 12:14	1:38 5:47 0:14 0:59 0:57	COWBO Kickoff Kickoff Punt MISS FG Punt	OYS PHI 37 DAL 26 DAL 20 DAL 24 DAL 28	4/7 11/65 2/0 3/6 3/2	PHI 30 PHI 9 DAL 20 DAL 30 DAL 30	FG FG INT Punt Punt	1 2 3 4 5	13:22 3:16 1:07 14:14 12:14	9:03 1:21 0:13 13:11 10:37	4:19 1:55 0:54 1:03 1:37	EAGL Kickoff Kickoff INT Punt Punt	PHI 25 PHI 23 DAL 15 PHI 22 PHI 9	8/75 5/32 4/-1 3/5 3/5	DAL 4 DAL 45 DAL 16 PHI 27 PHI 14	TD Punt MISS FG Punt Punt
1 2 3 4 5 6 7	15:00 9:03 1:21 0:13	13:22 3:16 1:07 14:14	1:38 5:47 0:14 0:59	COWB Kickoff Kickoff Punt MISS FG	OYS PHI 37 DAL 26 DAL 20 DAL 24	4/7 11/65 2/0 3/6	PHI 30 PHI 9 DAL 20 DAL 30	FG FG INT Punt	1 2 3 4	13:22 3:16 1:07 14:14	9:03 1:21 0:13 13:11	4:19 1:55 0:54 1:03	EAGL Kickoff Kickoff INT Punt	PHI 25 PHI 23 DAL 15 PHI 22	8/75 5/32 4/-1 3/5	DAL 4 DAL 45 DAL 16 PHI 27	TD Punt MISS FG Punt
1 2 3 4 5 6 7	15:00 9:03 1:21 0:13 13:11 10:37 8:14 0:02	13:22 3:16 1:07 14:14 12:14 9:04 0:55 0:00	1:38 5:47 0:14 0:59 0:57 1:33 7:19 0:02	Kickoff Kickoff Punt MISS FG Punt Punt Punt Punt Punt Punt Punt	PHI 37 DAL 26 DAL 20 DAL 24 DAL 28 DAL 25 DAL 12 DAL 26	4/7 11/65 2/0 3/6 3/2 3/-7 15/59 1/-1	PHI 30 PHI 9 DAL 20 DAL 30 DAL 30 DAL 18 PHI 29 DAL 26	FG FG INT Punt Punt INT FG Half	1 2 3 4 5 6 7	13:22 3:16 1:07 14:14 12:14 9:04 0:55 15:00	9:03 1:21 0:13 13:11 10:37 8:14 0:02	4:19 1:55 0:54 1:03 1:37 0:50 0:53 4:04	EAGL Kickoff Kickoff INT Punt Punt INT Kickoff Kickoff	PHI 25 PHI 23 DAL 15 PHI 22 PHI 9 DAL 46 PHI 25	8/75 5/32 4/-1 3/5 3/5 3/2 3/2 8/75	DAL 4 DAL 45 DAL 16 PHI 27 PHI 14 DAL 44 PHI 27 DAL 11	TD Punt MISS FG Punt Punt Punt Punt TD
1 2 3 4 5 6 7 8	15:00 9:03 1:21 0:13 13:11 10:37 8:14 0:02	13:22 3:16 1:07 14:14 12:14 9:04 0:55 0:00 8:08	1:38 5:47 0:14 0:59 0:57 1:33 7:19 0:02	Kickoff Kickoff Punt MISS FG Punt Punt Punt Punt Punt Kickoff	OYS PHI 37 DAL 26 DAL 20 DAL 24 DAL 28 DAL 25 DAL 12 DAL 26 DAL 29	4/7 11/65 2/0 3/6 3/2 3/-7 15/59 1/-1 5/32	PHI 30 PHI 9 DAL 20 DAL 30 DAL 30 DAL 18 PHI 29 DAL 26 PHI 39	FG FG INT Punt Punt INT FG Half	1 2 3 4 5 6 7	13:22 3:16 1:07 14:14 12:14 9:04 0:55 15:00 8:08	9:03 1:21 0:13 13:11 10:37 8:14 0:02 10:56 5:40	4:19 1:55 0:54 1:03 1:37 0:50 0:53 4:04 2:28	EAGL Kickoff Kickoff INT Punt Punt INT Kickoff Kickoff	PHI 25 PHI 23 DAL 15 PHI 22 PHI 9 DAL 46 PHI 25 PHI 25 PHI 10	8/75 5/32 4/-1 3/5 3/5 3/2 3/2 8/75 5/90	DAL 4 DAL 45 DAL 16 PHI 27 PHI 14 DAL 44 PHI 27 DAL 11 DAL 11	TD Punt MISS FG Punt Punt Punt Punt TD TD
1 2 3 4 5 6 7 8 9	15:00 9:03 1:21 0:13 13:11 10:37 8:14 0:02 10:56 5:40	13:22 3:16 1:07 14:14 12:14 9:04 0:55 0:00 8:08 2:50	1:38 5:47 0:14 0:59 0:57 1:33 7:19 0:02 2:48 2:50	COWBO Kickoff Kickoff Punt MISS FG Punt Punt Punt Punt Kickoff Kickoff	PHI 37 DAL 26 DAL 20 DAL 24 DAL 28 DAL 25 DAL 12 DAL 26 DAL 29 DAL 25	4/7 11/65 2/0 3/6 3/2 3/-7 15/59 1/-1 5/32 5/20	PHI 30 PHI 9 DAL 20 DAL 30 DAL 30 DAL 18 PHI 29 DAL 26 PHI 39 DAL 45	FG INT Punt Punt INT FG Half Punt	1 2 3 4 5 6 7 8 9	13:22 3:16 1:07 14:14 12:14 9:04 0:55 15:00 8:08 2:50	9:03 1:21 0:13 13:11 10:37 8:14 0:02 10:56 5:40 12:02	4:19 1:55 0:54 1:03 1:37 0:50 0:53 4:04 2:28 5:48	EAGL Kickoff Kickoff Kickoff INT Punt Punt INT Kickoff Kickoff Punt Punt	PHI 25 PHI 23 DAL 15 PHI 22 PHI 9 DAL 46 PHI 25 PHI 25 PHI 10 PHI 15	8/75 5/32 4/-1 3/5 3/5 3/2 3/2 8/75 5/90 11/85	DAL 4 DAL 45 DAL 16 PHI 27 PHI 14 DAL 44 PHI 27 DAL 11 DAL 11	TD Punt MISS FG Punt Punt Punt Punt TD TD TD
1 2 3 4 5 6 7 8	15:00 9:03 1:21 0:13 13:11 10:37 8:14 0:02	13:22 3:16 1:07 14:14 12:14 9:04 0:55 0:00 8:08	1:38 5:47 0:14 0:59 0:57 1:33 7:19 0:02	Kickoff Kickoff Punt MISS FG Punt Punt Punt Punt Punt Kickoff	PHI 37 DAL 26 DAL 20 DAL 24 DAL 28 DAL 25 DAL 12 DAL 26 DAL 29 DAL 25 DAL 30 DAL 31	4/7 11/65 2/0 3/6 3/2 3/-7 15/59 1/-1 5/32	PHI 30 PHI 9 DAL 20 DAL 30 DAL 30 DAL 18 PHI 29 DAL 26 PHI 39	FG FG INT Punt Punt INT FG Half	1 2 3 4 5 6 7	13:22 3:16 1:07 14:14 12:14 9:04 0:55 15:00 8:08	9:03 1:21 0:13 13:11 10:37 8:14 0:02 10:56 5:40	4:19 1:55 0:54 1:03 1:37 0:50 0:53 4:04 2:28	EAGL Kickoff Kickoff INT Punt Punt INT Kickoff Kickoff	PHI 25 PHI 23 DAL 15 PHI 22 PHI 9 DAL 46 PHI 25 PHI 25 PHI 10	8/75 5/32 4/-1 3/5 3/5 3/2 3/2 8/75 5/90	DAL 4 DAL 45 DAL 16 PHI 27 PHI 14 DAL 44 PHI 27 DAL 11 DAL 11	TD Punt MISS FG Punt Punt Punt Punt TD TD
1 2 3 4 5 6 7 8 9 10	15:00 9:03 1:21 0:13 13:11 10:37 8:14 0:02 10:56 5:40 12:02	13:22 3:16 1:07 14:14 12:14 9:04 0:55 0:00 8:08 2:50 10:43	1:38 5:47 0:14 0:59 0:57 1:33 7:19 0:02 2:48 2:50 1:19	COWBI Kickoff Kickoff Punt MISS FG Punt Punt Punt Punt Kickoff Kickoff Kickoff	PHI 37 DAL 26 DAL 20 DAL 24 DAL 28 DAL 25 DAL 12 DAL 26 DAL 29 DAL 25 DAL 40	4/7 11/65 2/0 3/6 3/2 3/-7 15/59 1/-1 5/32 5/20 3/-3	PHI 30 PHI 9 DAL 20 DAL 30 DAL 30 DAL 18 PHI 29 DAL 26 PHI 39 DAL 45 DAL 45	FG FG INT Punt Punt INT FG Half Punt Punt Funt Funt Funt	1 2 3 4 5 6 7 8 9	13:22 3:16 1:07 14:14 12:14 9:04 0:55 15:00 8:08 2:50 7:01	9:03 1:21 0:13 13:11 10:37 8:14 0:02 10:56 5:40 12:02 3:14	4:19 1:55 0:54 1:03 1:37 0:50 0:53 4:04 2:28 5:48 3:47	EAGL Kickoff Kickoff INT Punt Punt INT Kickoff Kickoff Funt Punt INT KICKOFF PUNT INT	PHI 25 PHI 23 DAL 15 PHI 22 PHI 9 DAL 46 PHI 25 PHI 25 PHI 10 PHI 15 PHI 10	8/75 5/32 4/-1 3/5 3/5 3/2 3/2 8/75 5/90 11/85 5/21	DAL 4 DAL 45 DAL 16 PHI 27 PHI 14 DAL 44 PHI 27 DAL 11 DAL 11 DAL 17 PHI 31	TD Punt MISS FG Punt Punt Punt Punt TD TD TD Punt
1 2 3 4 5 6 7 8 9 10 11 12	15:00 9:03 1:21 0:13 13:11 10:37 8:14 0:02 10:56 5:40 12:02 10:43	13:22 3:16 1:07 14:14 12:14 9:04 0:55 0:00 8:08 2:50 10:43 7:01	1:38 5:47 0:14 0:59 0:57 1:33 7:19 0:02 2:48 2:50 1:19 3:42	COWBI Kickoff Kickoff Punt MISS FG Punt Punt Punt Kickoff Kickoff Kickoff Kickoff Funt Kickoff Kickoff Kickoff Funt	PHI 37 DAL 26 DAL 20 DAL 24 DAL 25 DAL 12 DAL 26 DAL 25 DAL 12 DAL 26 DAL 29 DAL 25 DAL 34 DAL 34 DAL 24	4/7 11/65 2/0 3/6 3/2 3/-7 15/59 1/-1 5/32 5/20 3/-3 8/55	PHI 30 PHI 9 DAL 20 DAL 30 DAL 30 DAL 18 PHI 29 DAL 26 PHI 39 DAL 45 DAL 45 PHI 11	FG FG INT Punt Punt INT FG Half Punt Punt Fumble INT	1 2 3 4 5 6 7 8 9	13:22 3:16 1:07 14:14 12:14 9:04 0:55 15:00 8:08 2:50 7:01	9:03 1:21 0:13 13:11 10:37 8:14 0:02 10:56 5:40 12:02 3:14	4:19 1:55 0:54 1:03 1:37 0:50 0:53 4:04 2:28 5:48 3:47	EAGL Kickoff Kickoff INT Punt Punt INT Kickoff Kickoff Funt Punt INT Funt Punt Punt INT Punt	PHI 25 PHI 23 DAL 15 PHI 22 PHI 9 DAL 45 PHI 9 DAL 45 PHI 10 PHI 15 PHI 10 PHI 15	8/75 5/32 4/-1 3/5 3/5 3/2 3/2 8/75 5/90 11/85 5/21	DAL 4 DAL 45 DAL 16 PHI 27 PHI 14 DAL 44 PHI 27 DAL 11 DAL 11 DAL 17 PHI 31	TD Punt MISS FG Punt Punt Punt Punt TD TD TD Punt
1 2 3 4 5 6 7 8 9 10 11 12	15:00 9:03 1:21 0:13 13:11 10:37 8:14 0:02 10:56 5:40 12:02 10:43	13:22 3:16 1:07 14:14 12:14 9:04 0:55 0:00 8:08 2:50 10:43 7:01	1:38 5:47 0:14 0:59 0:57 1:33 7:19 0:02 2:48 2:50 1:19 3:42	COWBI Kickoff Kickoff Punt MISS FG Punt Punt Punt Kickoff Kickoff Kickoff Kickoff Kickoff Kickoff Kickoff COWBI	PHI 37 DAL 26 DAL 20 DAL 24 DAL 25 DAL 12 DAL 26 DAL 25 DAL 12 DAL 26 DAL 29 DAL 25 DAL 34 DAL 34 DAL 24	4/7 11/65 2/0 3/6 3/2 3/-7 15/59 1/-1 5/32 5/20 3/-3 8/55	PHI 30 PHI 9 DAL 20 DAL 30 DAL 30 DAL 18 PHI 29 DAL 26 PHI 39 DAL 45 DAL 45 PHI 11	FG FG INT Punt Punt INT FG Half Punt Punt Fumble INT	1 2 3 4 5 6 7 8 9	13:22 3:16 1:07 14:14 12:14 9:04 0:55 15:00 8:08 2:50 7:01	9:03 1:21 0:13 13:11 10:37 8:14 0:02 10:56 5:40 12:02 3:14	4:19 1:55 0:54 1:03 1:37 0:50 0:53 4:04 2:28 5:48 3:47	EAGL Kickoff Kickoff INT Punt Punt INT Kickoff Kickoff Funt Punt INT KICKOFF PUNT INT	PHI 25 PHI 23 DAL 15 PHI 22 PHI 9 DAL 45 PHI 9 DAL 45 PHI 10 PHI 15 PHI 10 PHI 15	8/75 5/32 4/-1 3/5 3/5 3/2 3/2 8/75 5/90 11/85 5/21	DAL 4 DAL 45 DAL 16 PHI 27 PHI 14 DAL 44 PHI 27 DAL 11 DAL 11 DAL 17 PHI 31	TD Punt MISS FG Punt Punt Punt Punt TD TD TD Punt
1 2 3 4 5 6 7 8 9 10 11 12	15:00 9:03 1:21 0:13 13:11 10:37 8:14 0:02 10:56 5:40 12:02 10:43 3:14	13:22 3:16 1:07 14:14 12:14 9:04 0:55 0:00 8:08 2:50 10:43 7:01 1:51	1:38 5:47 0:14 0:59 0:57 1:33 7:19 0:02 2:48 2:50 1:19 3:42 1:23	COWBI Kickoff Punt MISS FG Punt Punt Punt Punt Kickoff Kickoff Kickoff Kickoff Kickoff Kickoff Kickoff Miss FG	PHI 37 DAL 26 DAL 20 DAL 24 DAL 25 DAL 12 DAL 26 DAL 25 DAL 12 DAL 26 DAL 29 DAL 25 DAL 25 DAL 34 DAL 34 DAL 24	4/7 11/65 2/0 3/6 3/2 3/-7 15/59 1/-1 5/32 5/20 3/-3 8/55 3/-5	PHI 30 PHI 9 DAL 20 DAL 30 DAL 18 PHI 29 DAL 26 PHI 39 DAL 45 PHI 11 DAL 19	FG FG INT Punt INT FG Half Punt Fumble INT Punt Punt Punt Punt	1 2 3 4 5 6 6 7 8 9 10 11 12 12	13:22 3:16 1:07 14:14 12:14 9:04 0:55 15:00 8:08 2:50 7:01 1:51	9:03 1:21 0:13 13:11 10:37 8:14 0:02 10:56 5:40 12:02 3:14 0:00	4:19 1:55 0:54 1:03 1:37 0:50 0:53 4:04 2:28 5:48 3:47 1:51	EAGL Kickoff Kickoff INT Punt Punt INT Kickoff Kickoff Punt Punt Punt Punt Punt Punt Punt Punt	PHI 25 PHI 23 DAL 15 PHI 22 PHI 9 DAL 46 PHI 25 PHI 10 PHI 15 PHI 10 PHI 25 BERS LAC 13 LAC 7	8/75 5/32 4/-1 3/5 3/5 3/2 3/2 8/75 5/90 11/85 5/21 3/-3	DAL 4 DAL 45 DAL 16 PHI 27 PHI 14 DAL 11 DAL 11 DAL 11 DAL 17 PHI 23	TD Punt MISS FG Punt Punt Punt TD TD TD TD Funt Game MISS FG Downs
1 2 3 4 5 6 7 8 9 10 11 12	15:00 9:03 1:21 0:13 13:11 10:37 8:14 0:02 10:56 5:40 12:02 10:43 3:14	13:22 3:16 1:07 14:14 12:14 9:04 0:55 0:00 8:08 2:50 10:43 7:01 1:51	1:38 5:47 0:14 0:59 0:57 1:33 0:02 2:48 2:50 1:19 2:22 1:23	COWBI Kickoff Kickoff Punt MISS FG Punt Punt Punt Kickoff Kickoff Kickoff Kickoff Funt COWBI Kickoff MISS FG Downs	PHI 37 DAL 26 DAL 20 DAL 24 DAL 25 DAL 25 DAL 26 DAL 26 DAL 25 DAL 26 DAL 29 DAL 25 DAL 40 DAL 34 DAL 24 OYS DAL 21 DAL 25 DAL 21 DAL 25 DAL 41	4/7 11/65 2/0 3/6 3/2 3/-7 15/59 1/-1 5/32 5/20 3/-3 8/55 3/-5	PHI 30 PHI 9 DAL 20 DAL 30 DAL 18 PHI 29 DAL 26 PHI 39 DAL 45 DAL 45 DAL 45 DAL 49	FG FG INT Punt Punt INT FG Half Punt Fumble INT Punt Punt Punt Punt	1 2 3 4 5 6 6 7 8 9 10 11 12 12 2 3	13:22 3:16 1:07 14:14 12:14 9:05 15:00 8:08 2:50 7:01 1:51	9:03 1:21 0:13 13:11 10:37 8:14 0:02 10:56 5:40 12:02 3:14 0:00	4:19 1:55 0:54 1:03 1:37 0:53 4:04 2:28 5:48 3:47 1:51 4:00 5:18 6:59	EAGL Kickoff Kickoff INT Punt Punt INT Kickoff Kickoff Vunt Punt INT Punt Punt Punt Punt Punt Punt Punt	PHI 25 PHI 27 PHI 27 PHI 27 PHI 22 PHI 9 DAL 46 PHI 25 PHI 25 PHI 10 PHI 15 PHI 10 PHI 25 PHI 10 PHI 25	8/75 5/32 4/-1 3/5 3/5 3/2 8/75 5/90 11/85 5/21 3/-3	DAL 4 DAL 45 DAL 16 PHI 27 PHI 14 DAL 42 DAL 11 DAL 11 DAL 11 DAL 17 PHI 31 DAL 17 DAL 16 DAL 4	TD Punt MISS FG Punt Punt Punt TD TD TD TD Game MISS FG Downs FG
1 2 3 4 5 6 7 8 9 10 11 12	15:00 9:03 1:21 0:13 13:11 10:37 8:14 0:02 10:56 5:40 12:02 10:43 3:14 15:00 8:58 13:28 1:56	13:22 3:16 1:07 14:14 12:14 9:04 0:55 0:00 8:08 2:50 10:43 7:01 1:51 12:58 3:46 8:55 0:16	1:38 5:47 0:14 0:59 0:57 1:33 7:19 0:02 2:48 2:50 1:19 3:42 1:23	COWBI Kickoff Funt MISS FG Punt Punt Punt Kickoff Kickoff Kickoff Kickoff Kickoff Kickoff Kickoff Dunt COWBI Kickoff MISS FG Downs Kickoff	PHI 37 DAL 26 DAL 20 DAL 24 DAL 25 DAL 12 DAL 25 DAL 29 DAL 25 DAL 40 DAL 34 DAL 24 OYS DAL 21 DAL 21 DAL 24	4/7 11/65 2/0 3/6 3/2 3/-7 15/59 1/-1 5/32 5/20 3/-3 8/55 3/-5	PHI 30 PHI 9 DAL 20 DAL 30 DAL 18 PHI 29 DAL 26 PHI 39 DAL 45 DAL 45 DAL 45 DAL 45 DAL 45 DAL 32 DAL 32 DAL 32 DAL 32	FG FG INT Punt Punt INT FG Half Punt Funt Fumble INT Punt Punt Punt Punt Punt Punt Punt Punt	1 2 3 4 5 6 7 8 9 10 11 12	13:22 3:16 1:07 14:14 12:14 12:14 0:55 15:00 8:08 2:50 7:01 1:51	9:03 1:21 0:13 13:11 10:37 8:14 0:02 10:56 5:40 12:02 3:14 0:00 8:58 13:28 1:56 0:00	4:19 1:55 0:54 1:03 1:37 0:50 0:53 4:04 2:28 3:47 1:51 4:00 5:18 6:59 0:16	Kickoff Kickoff INT Punt Punt INT Kickoff Kickoff Kickoff Funt Punt INT Punt INT Punt INT Punt INT Punt INT Punt Punt Punt Punt Punt	PHI 25 PHI 23 DAL 15 PHI 22 PHI 92 PHI 95 PHI 95 PHI 95 PHI 15 PHI 10 PHI 15 PHI 10 PHI 25 LAC 13 LAC 7 LAC 30 LAC 16	8/75 5/32 4/-1 3/5 3/5 3/2 3/2 3/2 8/75 5/90 11/85 5/21 3/-3	DAL 4 DAL 45 DAL 16 PHI 27 PHI 14 DAL 44 PHI 27 DAL 11 DAL 11 DAL 17 PHI 31 PHI 23 DAL 17 DAL 16 DAL 17 DAL 16	TD Punt MISS FG Punt Punt Punt TD TD TD TD Punt Game MISS FG Downs FG Half
1 2 3 4 5 6 7 8 9 10 11 12	15:00 9:03 1:21 0:13 13:11 10:37 8:14 0:02 10:56 5:40 12:02 10:43 3:14	13:22 3:16 1:07 14:14 12:14 9:04 0:55 0:00 8:08 2:50 10:43 7:01 1:51	1:38 5:47 0:14 0:59 0:57 1:33 0:02 2:48 2:50 1:19 2:22 1:23	COWBI Kickoff Kickoff Punt MISS FG Punt Punt Punt Kickoff Kickoff Kickoff Kickoff Funt COWBI Kickoff MISS FG Downs	PHI 37 DAL 26 DAL 20 DAL 24 DAL 25 DAL 25 DAL 26 DAL 26 DAL 25 DAL 26 DAL 29 DAL 25 DAL 40 DAL 34 DAL 24 OYS DAL 21 DAL 25 DAL 21 DAL 25 DAL 41	4/7 11/65 2/0 3/6 3/2 3/-7 15/59 1/-1 5/32 5/20 3/-3 8/55 3/-5	PHI 30 PHI 9 DAL 20 DAL 30 DAL 18 PHI 29 DAL 26 PHI 39 DAL 45 DAL 45 DAL 45 DAL 49	FG FG INT Punt Punt INT FG Half Punt Fumble INT Punt Punt Punt	1 2 3 4 5 6 6 7 8 9 10 11 12 12 2 3	13:22 3:16 1:07 14:14 12:14 9:05 15:00 8:08 2:50 7:01 1:51	9:03 1:21 0:13 13:11 10:37 8:14 0:02 10:56 5:40 12:02 3:14 0:00	4:19 1:55 0:54 1:03 1:37 0:53 4:04 2:28 5:48 3:47 1:51 4:00 5:18 6:59	EAGL Kickoff Kickoff INT Punt Punt INT Kickoff Kickoff Vunt Punt INT Punt Punt Punt Punt Punt Punt Punt	PHI 25 PHI 27 PHI 27 PHI 27 PHI 22 PHI 9 DAL 46 PHI 25 PHI 25 PHI 10 PHI 15 PHI 10 PHI 25 PHI 10 PHI 25	8/75 5/32 4/-1 3/5 3/5 3/2 8/75 5/90 11/85 5/21 3/-3	DAL 4 DAL 45 DAL 16 PHI 27 PHI 14 DAL 42 DAL 11 DAL 11 DAL 11 DAL 17 PHI 31 DAL 17 DAL 16 DAL 4	TD Punt MISS FG Punt Punt Punt TD TD TD TD Game MISS FG Downs FG
1 2 3 4 5 6 7 8 9 10 11 12 13	15:00 9:03 1:21 0:13 13:11 10:37 10:56 5:40 12:02 10:43 3:14 15:00 8:58 13:28 1:56 8:59 1:46 9:58	13:22 3:16 1:07 14:14 12:14 9:04 0:55 0:00 8:08 2:50 10:43 7:01 1:51 12:58 3:46 8:55 0:16 5:45 12:48 7:41	1:38 5:47 0:14 0:59 0:57 1:33 7:39 0:02 2:48 2:50 1:19 3:42 1:23 2:02 5:12 4:33 1:40 3:18 3:58 2:17	COWBI Kickoff Punt MISS FG Punt Punt Punt Punt Kickoff Kickoff Kickoff Kickoff Miss FG Downs Kickoff Kickoff Miss FG Kickoff	PHI 37 DAL 26 DAL 20 DAL 24 DAL 25 DAL 12 DAL 26 DAL 25 DAL 34 DAL 24 OYS DAL 21 DAL 25 DAL 4 DAL 33 DAL 34 DAL 35	4/7 11/65 2/0 3/6 3/2 3/-7 15/59 1/-1 5/32 5/20 3/-3 8/55 3/-5 3/-5 9/24 7/28 5/18 7/22 9/81 6/62	PHI 30 PHI 9 DAL 20 DAL 30 DAL 18 PHI 29 DAL 26 PHI 39 DAL 45 PHI 11 DAL 19 DAL 45 PHI 11 DAL 19	FG FG INT Punt Punt FG Half Punt Punt Punt Punt Punt Punt Punt Punt	1 2 3 4 5 6 7 8 9 10 11 12 1 2 3 4 4 5 6 7 7	13:22 3:16 1:07 14:14 12:14 9:04 0:55 15:00 8:08 2:50 7:01 1:51 12:58 3:46 8:55 0:16 15:05 15:45 12:48	9:03 1:21 0:13 13:11 10:37 8:14 0:02 10:56 5:40 12:02 3:14 0:00 8:58 13:28 1:56 0:00 8:59 1:46 9:58	4:19 1:55 0:54 1:03 1:37 0:50 0:53 4:04 2:28 5:48 3:47 1:51 4:00 5:18 6:59 0:16 6:01 3:59 2:50	EAGL Kickoff Kickoff INT Punt Punt INT Kickoff Kickoff Punt Punt INT Punt Punt INT Punt CHARG Punt Punt Punt Funt Punt Funt Punt Kickoff Funt Kickoff Funt Funt Funt Funt Kickoff Funt Kickoff	PHI 25 PHI 27 PHI 27 PHI 27 PHI 22 PHI 25 PHI 25 PHI 25 PHI 25 PHI 25 PHI 10 PHI 25 PHI 15 PHI 15 PHI 15 PHI 16 PHI 25 EERS LAC 13 LAC 7 LAC 30 LAC 16 LAC 23 LAC 28 LAC 28 LAC 25	8/75 5/32 4/-1 3/5 3/5 3/2 8/75 5/90 11/85 5/21 3/-3 8/70 9/89 14/66 1/-1 10/77 8/92 6/75	DAL 4 DAL 45 DAL 16 PHI 27 PHI 14 DAL 11 DAL 11 DAL 11 DAL 17 PHI 23 DAL 17 DAL 16 DAL 4 LAC 16 DAL 4 LAC 16 DAL 4 DAL 27 DAL 42	Punt MISS FG Punt Punt Punt Punt TD TD TD Game MISS FG Downs FG Half TD
1 2 3 4 5 6 7 8 9 10 11 12 13	15:00 9:03 1:21 0:13 13:11 10:37 8:14 0:02 10:56 5:40 12:02 10:43 3:14 15:00 8:58 13:28 1:56 1:59 1:46	13:22 3:16 1:07 14:14 12:14 9:04 0:55 0:00 8:08 2:50 10:43 7:01 1:51 12:58 3:46 8:55 0:16 5:45	1:38 5:47 0:14 0:59 0:57 1:33 7:19 0:02 2:48 2:50 1:19 3:42 1:23 2:02 5:12 4:33 1:44 3:58	COWBI Kickoff Punt MISS FG Punt Punt Punt Punt Kickoff Kickoff Kickoff Kickoff Kickoff Miss FG Downs Kickoff Kickoff Miss FG Kickoff	OYS PHI 37 DAL 26 DAL 20 DAL 24 DAL 28 DAL 25 DAL 12 DAL 26 DAL 29 DAL 25 DAL 40 DAL 34 DAL 24 OYS DAL 21 DAL 25 DAL 40 DAL 34 DAL 34 DAL 33 DAL 34 DAL 34	4/7 11/65 2/0 3/6 3/2 3/-7 15/59 1/-1 5/32 5/20 3/-3 8/55 3/-5 3/-5 9/24 7/28 5/12 9/81	PHI 30 PHI 9 DAL 20 DAL 30 DAL 30 DAL 18 PHI 29 DAL 26 PHI 39 DAL 45 DAL 45 DAL 45 DAL 49 DAL 30 DAL 49 DAL 32 LAC 44 LAC 2	FG FG INT Punt Punt INT FG Half Punt Fumble INT Punt Punt Punt Punt Punt Punt Punt Punt	1 2 3 4 5 6 6 7 8 9 10 11 12 2 3 4 4 5 6 6	13:22 3:16 1:07 14:14 12:14 12:55 15:00 8:08 2:50 7:01 1:51 12:58 3:46 8:55 0:16 15:00 5:45	9:03 1:21 0:13 13:11 10:37 8:14 0:02 10:56 5:40 12:02 3:14 0:00 8:58 13:28 1:56 0:00 8:59 1:46	4:19 1:55 0:54 1:03 1:37 0:50 0:53 4:04 2:28 5:48 3:47 1:51	EAGL Kickoff Kickoff INT Punt Punt INT Kickoff Kickoff Punt Punt Punt Punt Punt Punt Funt Punt Funt Punt Punt Punt Punt Punt Punt Punt P	PHI 25 PHI 27 PHI 22 PHI 22 PHI 25 PHI 25 PHI 25 PHI 25 PHI 25 PHI 10 PHI 15 PHI 15 PHI 15 PHI 25 LAC 13 LAC 7 LAC 30 LAC 16 LAC 23 LAC 8	8/75 5/32 4/-1 3/5 3/5 3/2 3/2 8/75 5/90 11/85 5/21 3/-3 8/70 9/89 14/66 1/-1 10/77 8/92	DAL 4 DAL 45 DAL 16 PHI 27 PHI 14 DAL 11 DAL 11 DAL 11 DAL 17 PHI 23 DAL 17 DAL 16 DAL 4 LAC 16 DAL 4 LAC 16 DAL 27	Punt MISS FG Punt Punt Punt Punt TD TD TD Funt Game MISS FG Downs FG Half TD
1 2 3 4 5 6 7 8 9 10 11 12 13	15:00 9:03 1:21 0:13 13:11 10:37 10:56 5:40 12:02 10:43 3:14 15:00 8:58 13:28 1:56 8:59 1:46 9:58	13:22 3:16 1:07 14:14 12:14 9:04 0:55 0:00 8:08 2:50 10:43 7:01 1:51 12:58 3:46 8:55 0:16 5:45 12:48 7:41	1:38 5:47 0:14 0:59 0:57 1:33 7:39 0:02 2:48 2:50 1:19 3:42 1:23 2:02 5:12 4:33 1:40 3:18 3:58 2:17	COWBI Kickoff Punt MISS FG Punt Punt Punt Punt Kickoff Kickoff Kickoff Kickoff Miss FG Downs Kickoff Kickoff Miss FG Kickoff	OYS PHI 37 DAL 26 DAL 20 DAL 24 DAL 28 DAL 25 DAL 12 DAL 26 DAL 25 DAL 40 DAL 34 DAL 24 OYS DAL 21 DAL 25 DAL 41 DAL 25 DAL 21 DAL 25 DAL 42 DAL 25 DAL 25 DAL 21 DAL 25 DAL 25 DAL 21 DAL 25 DAL 4 DAL 25	4/7 11/65 2/0 3/6 3/2 3/-7 15/59 1/-1 5/32 5/20 3/-3 8/55 3/-5 3/-5 9/24 7/28 5/18 7/22 9/81 6/62	PHI 30 PHI 9 DAL 20 DAL 30 DAL 18 PHI 29 DAL 26 PHI 39 DAL 45 PHI 11 DAL 19 DAL 45 PHI 11 DAL 19	FG FG INT Punt Punt FG Half Punt Punt Punt Punt Punt Punt Punt Punt	1 2 3 4 5 6 7 8 9 10 11 12 1 2 3 4 4 5 6 7 7	13:22 3:16 1:07 14:14 12:14 9:04 0:55 15:00 8:08 2:50 7:01 1:51 12:58 3:46 8:55 0:16 15:05 15:45 12:48	9:03 1:21 0:13 13:11 10:37 8:14 0:02 10:56 5:40 12:02 3:14 0:00 8:58 13:28 1:56 0:00 8:59 1:46 9:58	4:19 1:55 0:54 1:03 1:37 0:50 0:53 4:04 2:28 5:48 3:47 1:51 4:00 5:18 6:59 0:16 6:01 3:59 2:50	EAGL Kickoff Kickoff INT Punt Punt INT Kickoff Kickoff Punt Punt INT Punt Punt INT Punt CHARG Punt Punt Punt Funt Punt Funt Punt Kickoff Funt Kickoff Funt Funt Funt Funt Kickoff Funt Kickoff	PHI 25 PHI 27 PHI 27 PHI 29 PHI 29 PHI 29 PHI 25 PHI 25 PHI 25 PHI 25 PHI 10 PHI 25 PHI 10 PHI 25 PHI 10 PHI 25 LAC 13 LAC 7 LAC 30 LAC 16 LAC 23 LAC 8 LAC 23 LAC 43	8/75 5/32 4/-1 3/5 3/5 3/2 8/75 5/90 11/85 5/21 3/-3 8/70 9/89 14/66 1/-1 10/77 8/92 6/75	DAL 4 DAL 45 DAL 16 PHI 27 PHI 14 DAL 11 DAL 11 DAL 11 DAL 17 PHI 23 DAL 17 DAL 16 DAL 4 LAC 16 DAL 4 LAC 16 DAL 4 DAL 27 DAL 42	Punt MISS FG Punt Punt Punt Punt TD TD TD Game MISS FG Downs FG Half TD
1 2 3 4 5 6 7 8 9 10 11 12 13	15:00 9:03 1:21 0:13 13:11 10:02 10:56 5:40 12:02 10:43 3:14 15:00 8:58 13:28 1:56 8:59 7:41 15:00	13:22 3:16 1:07 14:14 12:14 9:04 0:55 0:00 8:08 2:50 10:43 7:01 1:51 12:58 3:46 8:55 0:16 5:45 12:48 7:41 6:42	1:38 5:47 0:14 0:59 0:57 1:33 7:19 0:02 2:48 2:50 1:19 3:42 1:23 2:02 5:12 4:33 1:40 3:14 3:58 2:17 0:59	COWBI Kickoff Punt MISS FG Punt Punt Punt Punt Kickoff Kickoff Kickoff Kickoff Kickoff Miss FG Downs Kickoff Kickoff Kickoff Miss FG COWBI Kickoff	OYS PHI 37 DAL 26 DAL 20 DAL 24 DAL 28 DAL 25 DAL 12 DAL 26 DAL 29 DAL 25 DAL 25 DAL 25 DAL 40 DAL 34 DAL 24 OYS DAL 21 DAL 25 DAL 4 DAL 25 DAL 25 DAL 4 DAL 25	4/7 11/65 2/0 3/6 3/2 3/-7 15/59 1/-1 5/32 5/20 3/-3 8/55 3/-5 3/9 9/24 7/28 5/18 7/22 9/81 6/62 3/14	PHI 30 PHI 9 DAL 20 DAL 30 DAL 18 PHI 29 DAL 26 PHI 39 DAL 45 PHI 11 DAL 19 DAL 30 DAL 49 DAL 32 LAC 49 LAC 42 LAC 13 DAL 39	FG FG INT Punt Punt INT FG Half Punt Fumble INT Punt Punt Punt Punt Punt Punt Punt Punt	1 2 3 4 5 6 7 8 9 10 11 12 2 3 4 5 6 7 8 8 9 11 1 1 1 1 1 1 1 1 1 1 1 1 1 1 1	13:22 3:16 1:07 14:14 12:14 9:04 9:05 15:00 8:08 2:50 7:01 1:51 12:58 3:46 8:55 0:16 15:00 5:45 12:48 6:42	9:03 1:21 0:13 13:11 10:37 8:14 0:02 10:56 5:40 12:02 3:14 0:00 8:58 13:28 1:56 0:00 8:59 1:46 9:58 0:00	4:19 1:55 0:54 1:03 1:37 0:50 0:53 4:04 2:28 5:48 3:47 1:51 4:00 5:18 6:59 0:16 6:01 3:59 2:50 6:42	EAGL Kickoff Kickoff INT Punt Punt INT Kickoff Kickoff Punt Punt Punt Punt Punt Punt Funt Punt Punt Punt Punt Punt Punt Punt P	PHI 25 PHI 27 PHI 27 PHI 28 PHI 29 PHI 29 PHI 26 PHI 25 PHI 25 PHI 10 PHI 15 PHI 10 PHI 25 PH	8/75 5/32 4/-1 3/5 3/5 3/2 3/2 8/75 5/90 11/85 5/21 3/-3 8/70 9/89 14/66 1/-1 10/77 8/92 6/75 12/51	DAL 4 DAL 45 DAL 16 PHI 27 PHI 14 DAL 17 DAL 11 DAL 17 PHI 23 DAL 17 DAL 16 DAL 4 LAC 16 DAL 4 LAC 16 DAL 4 LAC 16 DAL 5 DAL 17 DAL 16 DAL 17 DAL 16 DAL 5 DAL 27 DAL 15 DAL 15 DAL 16 DAL 4 LAC 16 DAL 5 DAL 42 DAL 5	Punt TD Punt Punt Punt Punt Punt TD TD TD Funt Game MISS FG Downs FG Half TD
1 1 2 2 3 4 5 6 6 7 8 9 9 10 11 12 13 4 5 6 6 7 7 8	15:00 9:03 1:21 0:13 13:11 10:37 8:14 0:02 10:56 5:40 12:02 10:43 3:14 15:00 8:59 1:46 9:58 7:41	13:22 3:16 1:07 14:14 12:14 9:04 0:55 0:00 8:08 2:50 10:43 7:01 1:51 12:58 3:46 8:55 0:16 5:45 12:48 7:41 6:42	1:38 5:47 0:14 0:59 0:57 1:33 7:19 0:02 2:48 2:50 1:19 3:42 1:23 2:02 5:12 4:33 1:40 3:14 3:58 2:17 0:59	COWBI Kickoff Funt MISS FG Punt Punt Punt Punt Kickoff	OYS PHI 37 DAL 26 DAL 20 DAL 24 DAL 25 DAL 12 DAL 25 DAL 25 DAL 40 DAL 24 DAL 24 DAL 25 DAL 40 DAL 34 DAL 24 OYS DAL 21 DAL 25 DAL 41 DAL 25 DAL 42 DAL 25 DAL 41 DAL 25 DAL 41 DAL 25 DAL 4 DAL 33	4/7 11/65 2/0 3/6 3/2 3/-7 15/59 1/-1 5/32 5/20 3/-3 8/55 3/-5 3/9 9/24 5/18 7/22 9/81 6/62 3/14	PHI 30 PHI 9 DAL 20 DAL 30 DAL 30 DAL 18 PHI 29 DAL 26 PHI 39 DAL 45 DAL 45 DAL 45 PHI 11 DAL 19 DAL 30 DAL 30 DAL 32 LAC 49 LAC 2 LAC 13 DAL 39	FG FG INT Punt Punt INT FG Half Punt Fumble INT Punt Punt Punt Punt Punt Punt Punt Punt	1 2 3 4 5 6 7 8 9 10 11 12 1 2 3 4 5 6 7 7 8 9 10 11 12 12 12 13 14 15 16 17 17 18 18 18 18 18 18 18 18 18 18 18 18 18	13:22 3:16 1:07 14:14 12:14 9:04 0:55 15:00 8:08 2:50 7:01 1:51 12:58 3:46 8:55 0:16 15:00 5:45 12:48 6:42	9:03 1:21 0:13 13:11 10:37 8:14 0:02 10:56 5:40 12:02 3:14 0:00 8:58 13:28 1:56 0:00 8:59 1:46 9:58 0:00	4:19 1:55 0:54 1:03 1:37 0:50 0:53 4:04 2:28 3:47 1:51 4:00 5:18 6:59 0:16 6:01 3:59 0:16 6:42	EAGL Kickoff Kickoff INT Punt Punt INT Kickoff Kickoff Punt Punt INT Punt Punt Punt Punt Punt Punt Punt Punt	PHI 25 PHI 27 PHI 27 PHI 28 PHI 29 PHI 29 PHI 25 PHI 25 PHI 25 PHI 25 PHI 10 PHI 15 PHI 10 PHI 25 LAC 13 LAC 7 LAC 30 LAC 16 LAC 23 LAC 43 CINS WAS 33 DAL 49	8/75 5/32 4/-1 3/5 3/5 3/2 3/2 8/75 5/90 11/85 5/21 3/-3 8/70 9/89 14/66 1/-1 10/77 8/92 6/75 12/51	DAL 4 DAL 45 DAL 16 PHI 27 PHI 14 DAL 14 DAL 11 DAL 11 DAL 11 DAL 17 PHI 31 PHI 23 DAL 17 DAL 16 DAL 3 DAL 2 DAL 5 DAL 5	TD Punt MISS FG Punt Punt Punt TD TD TD TD Punt Game MISS FG Downs FG Half TD
1 2 3 4 5 6 7 8 9 10 11 12 13	15:00 9:03 1:21 0:13 13:11 10:37 8:14 0:02 10:56 5:40 12:02 10:43 3:14 15:00 8:58 13:28 1:56 8:59 1:46 9:58 7:41 15:00 10:10 6:01	13:22 3:16 1:07 14:14 12:14 9:04 0:55 0:00 8:08 2:50 10:43 7:01 1:51 12:58 3:46 8:55 0:16 5:45 12:48 7:41 6:42	1:38 5:47 0:14 0:59 0:57 1:33 7:19 0:02 2:48 2:50 1:19 3:42 1:23 2:02 5:12 4:33 1:40 3:14 3:58 2:17 0:59	COWBI Kickoff Punt MISS FG Punt Punt Punt Punt Kickoff Funt Kickoff	OYS PHI 37 DAL 26 DAL 20 DAL 24 DAL 28 DAL 25 DAL 12 DAL 26 DAL 29 DAL 25 DAL 40 DAL 34 DAL 24 OYS DAL 21 DAL 25 DAL 40 DAL 25 DAL 25 DAL 40 DAL 25 DAL 25 DAL 25 DAL 40 DAL 25 DAL 25 DAL 25 DAL 40 DAL 25 DAL 25 DAL 10 DAL 16	4/7 11/65 2/0 3/6 3/2 3/-7 15/59 1/-1 5/32 5/20 3/-3 8/55 3/-5 3/9 9/24 7/28 5/18 7/22 9/81 6/62 3/14	PHI 30 PHI 9 DAL 20 DAL 30 DAL 30 DAL 18 PHI 29 DAL 26 PHI 39 DAL 45 PHI 11 DAL 19 DAL 45 PLI 29 DAL 32 LAC 44 LAC 2 LAC 13 DAL 39 DAL 39 DAL 39 DAL 39	FG FG INT Punt Punt INT FG Half Punt Fumble INT Punt Punt Punt Punt Punt Punt Punt Punt	1 2 3 4 5 6 6 7 8 9 10 11 12 2 3 4 4 5 6 6 7 8 8 1 2 2 3	13:22 3:16 1:07 14:14 12:14 9:04 0:55 15:00 8:08 2:50 7:01 1:51 12:58 3:46 8:55 0:16 15:00 5:45 12:48 6:42	9:03 1:21 0:13 13:11 10:37 8:14 0:02 10:56 5:40 12:02 3:14 0:00 8:58 13:28 1:56 0:00 8:59 1:46 9:58 0:00	4:19 1:55 0:54 1:03 1:37 0:50 0:53 4:04 2:28 5:48 3:47 1:51 4:00 5:18 6:59 2:50 6:42	EAGL Kickoff Kickoff INT Punt Punt INT Kickoff Kickoff Funt Punt INT Punt INT Punt INT Funt Funt Funt Funt Funt Funt Funt Funt	PHI 25 PHI 27 PHI 27 PHI 27 PHI 29 PHI 29 PHI 25 PHI 25 PHI 25 PHI 25 PHI 25 PHI 10 PHI 25 PHI 10 PHI 25 PHI 10 PHI 25 LAC 13 LAC 7 LAC 30 LAC 16 LAC 23 LAC 8 LAC 25 LAC 48 LAC 25 LAC 49 WAS 1	8/75 5/32 4/-1 3/5 3/5 3/2 3/2 3/2 8/75 5/90 11/85 5/21 3/-3 8/70 9/89 14/66 1/-1 10/77 8/92 6/75 12/51	DAL 4 DAL 45 DAL 16 PHI 27 PHI 14 PHI 27 DAL 11 DAL 11 DAL 17 PHI 31 PHI 23 DAL 16 DAL 16 DAL 16 DAL 16 DAL 17 DAL 16 DAL 17 DAL 16 DAL 27 DAL 27 DAL 27 DAL 5 DAL 5	MISS FG Downs FG Half TD TD Funt Game MISS FG Downs FG Half TD
1 1 2 2 3 4 5 6 6 7 8 9 9 10 11 12 13 4 5 6 6 7 7 8	15:00 9:03 1:21 0:13 13:11 10:37 8:14 0:02 10:56 5:40 12:02 10:43 3:14 15:00 8:58 13:28 1:56 8:59 1:46 7:41 15:00 10:10 6:01 4:25 1:52	13:22 3:16 1:07 14:14 12:14 9:04 0:55 0:00 8:08 2:50 10:43 7:01 1:51 12:58 3:46 8:55 0:16 5:45 12:48 7:41 6:42	1:38 5:47 0:14 0:59 0:57 1:33 7:19 0:02 2:48 2:50 1:19 3:42 1:23 2:02 5:12 4:33 1:40 3:14 3:14 3:15 1:36 1:36 1:36 1:36 1:00 6:09	COWBI Kickoff Punt MISS FG Punt Punt Punt Kickoff Funt INT Fumble Punt	OYS PHI 37 DAL 26 DAL 20 DAL 24 DAL 28 DAL 25 DAL 12 DAL 25 DAL 40 DAL 24 OYS DAL 21 DAL 25 DAL 41 DAL 25 DAL 41 DAL 25 DAL 41 DAL 33 DAL 34 DAL 25 DAL 4 DAL 33 DAL 34 DAL 25 DAL 4 DAL 33 DAL 34 DAL 19 DAL 25 DAL 4 DAL 35 DAL 4 DAL 36 DAL 37 DAL 38 DAL 39 DAL 31 DAL 34 DAL 39 DAL 35 DAL 40 DAL 36 DAL 36 DAL 37 DAL 37 DAL 38 DAL 38 DAL 39 DAL 35 DAL 36 DAL 36 DAL 36 DAL 37 DAL 37 DAL 37 DAL 38 DAL 38 DAL 38 DAL 39 DAL 35 DAL 36 DAL 36 DAL 36 DAL 37 DAL 37 DAL 37 DAL 38 DA	4/7 11/65 2/0 3/6 3/2 3/-7 15/59 1/-1 5/32 5/20 3/-3 8/55 3/-5 3/-5 3/-9 9/24 7/28 5/18 7/22 9/81 6/62 3/14	PHI 30 PHI 9 DAL 20 DAL 30 DAL 18 PHI 29 DAL 26 DAL 45 DAL 45 PHI 11 DAL 19 DAL 30 DAL 49 DAL 32 LAC 49 LAC 44 LAC 24 UAC 32 DAL 39 DAL 39	FG FG INT Punt Punt INT FG Half Punt Fumble INT Punt Punt Punt Punt Punt Punt Punt Punt	1 2 3 4 5 6 7 8 9 10 11 12 2 3 4 5 6 7 8 9	13:22 3:16 1:07 14:14 12:14 9:04 0:55 15:00 8:08 8:08 2:50 7:01 1:51 12:58 3:46 8:55 0:16 15:00 5:45 12:48 6:42	9:03 1:21 0:13 13:11 10:37 8:14 0:02 10:56 5:40 12:02 3:14 0:00 8:58 13:28 13:28 13:28 13:66 0:00 8:59 1:46 0:00	4:19 1:55 0:54 1:03 1:37 0:50 0:53 4:04 2:28 3:47 1:51 4:00 5:18 6:59 0:16 6:01 3:59 0:16 6:01 3:14 2:51 1:33 1:00 1:43	EAGL Kickoff Kickoff INT Punt Punt Punt Kickoff Funt Punt INT Punt Funt Funt Funt Punt Punt Funt Punt Punt Funt Punt Funt Punt Funt Funt Funt Funt Funt Funt Kickoff INT Funt Funt Kickoff INT Funt Funt Funt Kickoff INT	PHI 25 PHI 27 PHI 27 PHI 27 PHI 29 PHI 29 PHI 25 PHI 25 PHI 25 PHI 25 PHI 25 PHI 10 PHI 10 PHI 15 PHI 10 PHI 25 LAC 13 LAC 7 LAC 16 LAC 23 LAC 43 WAS 33 DAL 49 WAS 1 WAS 18 WAS 25	8/75 5/32 4/-1 3/5 3/5 3/2 3/2 8/75 5/90 11/85 5/21 3/-3 8/70 9/89 14/66 1/-1 10/77 8/92 6/75 12/51	DAL 4 DAL 45 DAL 16 PHI 27 PHI 14 DAL 44 PHI 27 DAL 11 DAL 11 DAL 17 PHI 31 PHI 23 DAL 17 DAL 16 DAL 17 DAL 16 DAL 17 DAL 16 DAL 3 DAL 20 DAL 5 DAL 42 DAL 5 DAL 44 WAS 24 WAS 28	TD Punt MISS FG Punt Punt Punt TD TD TD TD Punt Game MISS FG Downs FG Half TD
1 2 3 4 5 6 6 7 8 9 10 11 12 13 13 1 2 3 4 4 5 6 6 7 8 8 1 1 2 3 3 4 4 1 1 2 3 3 4 4 1 1 2 1 3 1 1 2 1 3 1 1 2 1 3 1 1 2 1 3 1 1 2 1 3 1 1 1 2 1 3 1 1 1 1	15:00 9:03 1:21 0:13 13:11 10:37 8:14 0:02 10:56 5:40 12:02 10:43 3:14 15:00 8:59 1:46 9:58 7:41 15:00 10:10 6:01 4:25 9:43	13:22 3:16 1:07 14:14 12:14 9:04 0:55 0:00 8:08 2:50 10:43 7:01 1:51 12:58 3:46 8:55 0:16 5:45 12:48 7:41 6:42	1:38 5:47 0:14 0:59 0:57 1:33 7:19 0:02 2:48 2:50 1:19 3:42 1:23 2:02 5:12 4:33 3:14 3:58 2:17 0:59	COWBI Kickoff Punt MISS FG Punt Punt Punt Punt Kickoff Funt COWBI Kickoff Kickoff Funt Fumble	OYS PHI 37 DAL 26 DAL 20 DAL 24 DAL 28 DAL 25 DAL 12 DAL 25 DAL 40 DAL 34 DAL 24 OYS DAL 21 DAL 25 DAL 21 DAL 25 DAL 21 DAL 25 DAL 40 DAL 25 DAL 21 DAL 25 DAL 41 DAL 33 DAL 34 DAL 34 DAL 35 DAL 4 DAL 25 DAL 41 DAL 16 WAS 43 DAL 41 WAS 19	4/7 11/65 2/0 3/6 3/2 3/-7 15/59 1/-1 5/32 5/20 3/-3 8/55 3/-5 3/9 9/24 7/28 5/18 7/22 9/81 6/62 3/14	PHI 30 PHI 9 DAL 20 DAL 30 DAL 30 DAL 18 PHI 29 DAL 26 PHI 39 DAL 45 DAL 45 DAL 45 PHI 11 DAL 19 DAL 30 DAL 42 LAC 2 LAC 44 LAC 2 LAC 13 DAL 39 DAL 39 DAL 25 WAS 42 WAS 6	FG FG INT Punt Punt INT FG Half Punt Fumble INT Punt Punt Punt Punt Punt Punt Punt Punt	1 2 3 4 5 6 6 7 8 8 9 10 11 12 2 3 4 4 5 6 6 7 8 8 9 10 11 12 1 2 3 3 4 5 6 6 7 8 8 1 1 2 2 3 3 4 5 5 6 6 1 1 2 2 3 3 4 5 5 6 6 1 1 1 1 1 1 1 1 1 1 1 1 1 1 1 1	13:22 3:16 1:07 14:14 12:14 9:04 0:55 15:00 8:08 2:50 7:01 1:51 12:58 3:46 8:55 0:16 15:00 5:45 12:48 6:42 13:24 8:52 3:25 10:43 5:29 3:46	9:03 1:21 0:13 13:11 10:37 8:14 0:02 10:56 5:40 12:02 3:14 0:00 8:58 13:28 1:56 0:00 8:59 1:46 9:58 0:00	4:19 1:55 0:54 1:03 1:37 0:50 0:53 4:04 2:28 5:48 3:47 1:51 4:00 5:18 6:59 0:16 6:01 3:59 6:42 3:14 2:51 1:33 1:00 1:43 2:47	EAGL Kickoff Kickoff INT Punt Punt INT Kickoff Kickoff Punt Punt INT Punt INT Punt INT Punt INT Punt INT Punt CHARG Punt Punt Punt Punt Funt Funt Funt Funt Kickoff INT REDSi Kickoff	PHI 25 PHI 27 PHI 27 PHI 28 PHI 29 PHI 29 PHI 29 PHI 25 PHI 25 PHI 10 PHI 25 PHI 10 PHI 25 PHI 10 PHI 25 PHI 10 PHI 25 LAC 13 LAC 7 LAC 30 LAC 16 LAC 23 LAC 8 LAC 23 LAC 43 WAS 33 DAL 49 WAS 1 WAS 18 WAS 25 WAS 25	8/75 5/32 4/-1 3/5 3/5 3/2 3/2 8/75 5/90 11/85 5/21 3/-3 8/70 9/89 14/66 1/-1 10/77 8/92 6/75 12/51	DAL 4 DAL 45 DAL 16 PHI 27 PHI 14 DAL 11 DAL 11 DAL 11 DAL 17 PHI 31 PHI 23 DAL 16 DAL 3 DAL 26 DAL 3 DAL 5 DAL 5	MISS FG Punt Punt Punt Punt TD TD TD TD Punt Game MISS FG Half TD
1 2 3 4 5 6 6 7 8 9 10 11 12 13 13 1 2 3 4 4 5 6 6 7 8 8 1 1 2 3 3 4 4 1 1 2 3 3 4 4 1 1 2 1 3 1 1 2 1 3 1 1 2 1 3 1 1 2 1 3 1 1 2 1 3 1 1 1 2 1 3 1 1 1 1	15:00 9:03 1:21 0:13 13:11 10:37 8:14 0:02 10:56 5:40 12:02 10:43 3:14 15:00 8:58 13:28 1:56 8:59 1:46 9:58 7:41 15:00 10:10 6:01 4:25 1:59	13:22 3:16 1:07 14:14 12:14 9:04 0:55 0:00 8:08 2:50 10:43 7:01 1:51 12:58 3:46 8:55 0:16 5:45 12:48 7:41 6:42 13:24 8:52 4:25 3:25 10:43	1:38 5:47 0:14 0:59 0:57 1:33 7:19 0:02 2:48 2:50 1:19 3:42 1:23 2:02 5:12 4:33 1:40 3:14 3:58 2:17 0:59	COWBI Kickoff Punt MISS FG Punt Punt Punt Punt Kickoff	OYS PHI 37 DAL 26 DAL 20 DAL 24 DAL 28 DAL 25 DAL 12 DAL 26 DAL 29 DAL 25 DAL 40 DAL 34 DAL 24 OYS DAL 21 DAL 25 DAL 21 DAL 25 DAL 40 DAL 34 DAL 24	4/7 11/65 2/0 3/6 3/2 3/-7 15/59 1/-1 5/32 5/20 3/-3 8/55 3/-5 3/9 9/24 7/28 5/18 7/22 9/81 6/62 3/14	PHI 30 PHI 9 DAL 20 DAL 30 DAL 30 DAL 18 PHI 29 DAL 26 PHI 39 DAL 45 PHI 11 DAL 19 DAL 30 DAL 49 DAL 32 LAC 44 LAC 2 LAC 13 DAL 39 DAL 49 DAL 29 DAL 4 DAL 25 WAS 8 WAS 6 DAL 49	FG FG INT Punt Punt INT FG Half Punt Fumble INT Punt Punt Punt Punt Punt Punt Punt Punt	1 2 3 4 5 6 7 8 9 10 11 12 1 2 3 4 4 5 6 6 7 8 8 1 2 2 3 4 4 5 6 6 7	13:22 3:16 1:07 14:14 12:14 9:04 0:55 15:00 8:08 2:50 7:01 1:51 12:58 3:46 8:55 0:16 15:00 5:45 12:48 6:42 13:24 8:52 3:25 10:43 5:29 3:46 15:00	8:58 1:26 0:00 10:10 8:58 10:00 8:59 1:46 9:58 0:00 8:59 1:46 9:58 0:00	4:19 1:55 0:54 1:03 1:37 0:50 0:53 4:04 2:28 5:48 3:47 1:51 4:00 5:18 6:59 0:16 6:01 3:59 2:50 6:42	EAGL Kickoff Kickoff INT Punt Punt INT Kickoff Kickoff Punt Punt INT Punt INT Punt INT Punt INT Punt Funt Punt Funt Punt Funt Punt Funt Funt Funt Kickoff Funt Kickoff Funt Kickoff Kickoff Kickoff Kickoff Kickoff Kickoff	PHI 25 PHI 27 PHI 27 PHI 27 PHI 29 PHI 29 PHI 25 PHI 25 PHI 25 PHI 25 PHI 25 PHI 25 PHI 10 PHI 25 PHI 10 PHI 25 PHI 10 PHI 25 LAC 13 LAC 7 LAC 30 LAC 16 LAC 23 LAC 8 LAC 23 LAC 8 LAC 23 LAC 43 WAS 33 DAL 49 WAS 1 WAS 18 WAS 25 WAS 30	8/75 5/32 4/-1 3/5 3/5 3/2 3/2 3/2 8/75 5/90 11/85 5/21 3/-3 8/70 9/89 14/66 1/-1 10/77 8/92 6/75 12/51	DAL 4 DAL 45 DAL 16 PHI 27 PHI 14 PHI 27 DAL 11 DAL 11 DAL 11 DAL 17 PHI 31 PHI 23 DAL 16 DAL 3 DAL 27 DAL 42 DAL 5 DAL 43 DAL 16 WAS 9 WAS 24 WAS 28 DAL 49 DAL 49	MISS FG Downs FG Half TD TD Funt Game MISS FG Downs FG Half TD
1 2 3 4 5 6 6 7 8 9 10 11 12 13 13 1 2 3 4 4 5 6 6 7 8 8 1 1 2 3 3 4 4 1 1 2 3 3 4 4 1 1 2 1 3 1 1 2 1 3 1 1 2 1 3 1 1 2 1 3 1 1 2 1 3 1 1 1 2 1 3 1 1 1 1	15:00 9:03 1:21 0:13 13:11 10:37 8:14 0:02 10:56 5:40 12:02 10:43 3:14 15:00 8:58 13:28 1:56 8:59 1:46 9:58 7:41 15:00 6:01 4:25 1:52 9:43 0:02 10:43 10:43 10:46 10:40	13:22 3:16 1:07 14:14 12:14 9:04 0:55 0:00 8:08 2:50 10:43 7:01 1:51 12:58 3:46 8:55 0:16 5:45 12:48 7:41 6:42 13:24 8:52 3:25 10:43 5:29 0:00 10:43	1:38 5:47 0:14 0:59 0:57 1:33 7:19 0:02 2:48 2:50 1:19 3:42 1:23 2:02 5:12 4:33 1:40 3:14 3:58 2:17 0:59	COWBI Kickoff Punt MISS FG Punt Punt Punt Punt Kickoff MISS FG Downs Kickoff Kickoff Kickoff Kickoff Kickoff Kickoff Kickoff Fickoff Kickoff Kickoff Fickoff Kickoff Fickoff Kickoff Fickoff Fickoff Punt Fumble Fumble Kickoff Punt Fumble Funt Fumble Funt	OYS PHI 37 DAL 26 DAL 20 DAL 24 DAL 28 DAL 25 DAL 12 DAL 26 DAL 29 DAL 25 DAL 40 DAL 34 DAL 25 DAL 25 DAL 34 DAL 25 DAL 25 DAL 25 DAL 26 DAL 27 DAL 25 DAL 26 DAL 27 DAL 25 DAL 26 DAL 26 DAL 27 DAL 25 DAL 26 DAL 26 DAL 27 DAL 26 DAL 33 DAL 34 DAL 39 DAL 25 DAL 25 DAL 25 DAL 25 DAL 10 DAL 16 WAS 43 DAL 41 WAS 19 DAL 25 DAL 11 WAS 19 DAL 25 DAL 13	4/7 11/65 2/0 3/6 3/2 3/-7 15/59 1/-1 5/32 5/20 3/-3 8/55 3/-5 3/9 9/24 7/28 5/18 7/22 9/81 6/62 3/14 3/4 3/-6 3/9 3/1 11/59 7/13 6/24 5/18	PHI 30 PHI 9 DAL 20 DAL 30 DAL 30 DAL 18 PHI 29 DAL 26 PHI 39 DAL 45 DAL 45 PHI 11 DAL 19 DAL 30 DAL 40 DAL 42 UAC 41 LAC 2 LAC 41 LAC 2 LAC 13 DAL 39 DAL 39 DAL 39 DAL 39 DAL 39 DAL 40 DAL 40 DAL 41 DAL 41 DAL 41 DAL 42 DAL 42 DAL 44 DAL 45 DAL 44 DAL 45 DAL 46 DAL 47 DAL 49	FG FG INT Punt Punt INT FG Half Punt Punt Fumble INT Punt Punt Punt Punt Punt Punt Punt Punt	1 2 3 4 5 6 6 7 8 8 1 2 3 4 5 6 6 7 8 8 1 2 3 4 5 6 6 7 8 8 1 7 8 8 1 7	13:22 3:16 1:07 14:14 12:14 9:04 0:55 15:00 8:08 2:50 7:01 1:51 12:58 3:46 8:55 0:16 15:00 5:45 12:48 6:42 13:24 8:52 10:43 5:29 3:46	9:03 1:21 0:13 13:11 10:37 8:14 0:02 10:56 5:40 12:02 3:14 0:00 8:58 13:28 1:56 0:00 8:59 1:46 9:58 0:00 10:10 6:01 1:52 9:43 3:46 0:59 12:01 5:21	4:19 1:55 0:54 1:03 1:37 0:50 0:53 4:04 2:28 5:48 3:47 1:51 4:00 5:18 6:59 0:16 6:01 3:59 2:50 6:42 3:14 2:51 1:33 1:00 1:43 2:47 2:59 4:44	EAGL Kickoff Kickoff INT Punt Punt Punt Kickoff Kickoff Funt Punt INT Punt Kickoff Funt Punt Funt Funt Punt Punt Funt Funt Funt Funt Funt Kickoff Funt Kickoff Funt Kickoff Kickoff Kickoff Funt Funt Funt Funt Kickoff Funt Funt Funt Funt Funt Funt Funt Funt	ES PHI 25 PHI 27 PHI 22 PHI 29 PHI 25 PHI 25 PHI 25 PHI 25 PHI 25 PHI 10 PHI 25 PHI 25 PHI 10 PHI 25	8/75 5/32 4/-1 3/5 3/5 3/2 3/2 8/75 5/90 11/85 5/21 3/-3 8/70 9/89 14/66 1/-1 10/77 8/92 6/75 12/51 5/24 7/33 3/8 3/1 3/3 9/75 6/21 7/26	DAL 4 DAL 45 DAL 16 PHI 27 PHI 14 PHI 27 DAL 11 DAL 11 DAL 11 PHI 31 PHI 23 DAL 16 DAL 4 DAL 16 DAL 17 DAL 16 DAL 16 DAL 4 DAL 5 DAL 42 DAL 5 DAL 43 DAL 5 DAL 43 DAL 44 DAL 5 DAL 44 DAL 5 DAL 49 50	MISS FG Downs FG Half TD TD Funt Game MISS FG Downs FG Downs FG Half TD
1 2 3 4 5 6 6 7 8 9 10 11 12 13 13 1 2 3 4 4 5 6 6 7 8 8 1 1 2 3 3 4 4 1 1 2 3 3 4 4 1 1 2 1 3 1 1 2 1 3 1 1 2 1 3 1 1 2 1 3 1 1 2 1 3 1 1 1 2 1 3 1 1 1 1	15:00 9:03 1:21 0:13 13:11 10:37 8:14 0:02 10:56 5:40 12:02 10:43 3:14 15:00 8:58 13:28 1:56 8:59 1:46 9:58 7:41 15:00 10:10 6:01 4:25 1:59	13:22 3:16 1:07 14:14 12:14 9:04 0:55 0:00 8:08 2:50 10:43 7:01 1:51 12:58 3:46 8:55 0:16 5:45 12:48 7:41 6:42 13:24 8:52 4:25 3:25 10:43	1:38 5:47 0:14 0:59 0:57 1:33 7:19 0:02 2:48 2:50 1:19 3:42 1:23 2:02 5:12 4:33 3:14 3:58 2:17 0:59	COWBI Kickoff Punt MISS FG Punt Punt Punt Punt Kickoff	OYS PHI 37 DAL 26 DAL 20 DAL 24 DAL 28 DAL 25 DAL 12 DAL 26 DAL 29 DAL 25 DAL 40 DAL 34 DAL 24 OYS DAL 21 DAL 25 DAL 21 DAL 25 DAL 40 DAL 34 DAL 24	4/7 11/65 2/0 3/6 3/2 3/-7 15/59 1/-1 5/32 5/20 3/-3 8/55 3/-5 3/-5 3/9 9/24 7/28 5/18 7/22 9/81 6/62 3/14	PHI 30 PHI 9 DAL 20 DAL 30 DAL 30 DAL 18 PHI 29 DAL 26 PHI 39 DAL 45 PHI 11 DAL 19 DAL 30 DAL 49 DAL 32 LAC 44 LAC 2 LAC 13 DAL 39 DAL 49 DAL 29 DAL 4 DAL 25 WAS 8 WAS 6 DAL 49	FG FG INT Punt Punt FG Half Punt Fumble INT Punt Punt Punt Punt Punt Punt Punt Punt	1 2 3 4 5 6 7 8 9 10 11 12 3 3 4 4 5 6 6 7 8 8 9 10 10 10 10 10 10 10 10 10 10 10 10 10	13:22 3:16 1:07 14:14 12:14 9:04 0:55 15:00 8:08 2:50 7:01 1:51 12:58 3:46 8:55 0:16 15:00 5:45 12:48 6:42 13:24 8:52 3:25 10:43 5:29 3:46 15:00	8:58 1:26 0:00 10:10 8:58 10:00 8:59 1:46 9:58 0:00 8:59 1:46 9:58 0:00	4:19 1:55 0:54 1:03 1:37 0:50 0:53 4:04 2:28 5:48 3:47 1:51 4:00 5:18 6:59 0:16 6:01 3:59 2:50 6:42	EAGL Kickoff Kickoff INT Punt Punt INT Kickoff Kickoff Punt Punt INT Punt INT Punt INT Punt INT Punt Funt Punt Funt Punt Funt Punt Funt Funt Funt Kickoff Funt Kickoff Funt Kickoff Kickoff Kickoff Kickoff Kickoff Kickoff	PHI 25 PHI 27 PHI 27 PHI 27 PHI 29 PHI 29 PHI 25 PHI 25 PHI 25 PHI 25 PHI 25 PHI 25 PHI 10 PHI 25 PHI 10 PHI 25 PHI 10 PHI 25 LAC 13 LAC 7 LAC 30 LAC 16 LAC 23 LAC 8 LAC 23 LAC 8 LAC 23 LAC 43 WAS 33 DAL 49 WAS 1 WAS 18 WAS 25 WAS 30	8/75 5/32 4/-1 3/5 3/5 3/2 3/2 3/2 8/75 5/90 11/85 5/21 3/-3 8/70 9/89 14/66 1/-1 10/77 8/92 6/75 12/51	DAL 4 DAL 45 DAL 16 PHI 27 PHI 14 PHI 27 DAL 11 DAL 11 DAL 11 DAL 17 PHI 31 PHI 23 DAL 16 DAL 3 DAL 27 DAL 42 DAL 5 DAL 43 DAL 16 WAS 9 WAS 24 WAS 28 DAL 49 DAL 49	MISS FG Downs FG Half TD TD Funt Game MISS FG Downs FG Half TD
1 1 2 2 3 4 4 5 6 6 7 7 8 8 9 9 1 1 1 2 2 3 3 4 4 5 6 6 7 7 8 8 9 9 1 1 2 3 3 4 4 5 6 6 7 7 8 8 9 9 1 1 1 2 3 3 4 4 5 6 6 7 7 8 8 9 9 1 1 1 2 3 3 4 4 5 6 6 7 7 8 8 9 9 9 9 1 1 1 1 1 1 1 1 1 1 1 1 1 1	15:00 9:03 1:21 0:13 13:11 10:37 8:14 0:02 10:56 5:40 12:02 10:43 3:14 15:00 8:58 13:28 1:56 8:59 1:46 8:59 1:41 15:00 10:10 6:01 4:25 1:52 9:43 0:59 12:01 5:21	13:22 3:16 1:07 14:14 12:14 9:04 0:55 0:00 8:08 2:50 10:43 7:01 1:51 12:58 3:46 8:55 0:16 5:45 12:48 7:41 6:42 13:24 8:52 4:25 3:25 10:43 5:29 0:00 10:05 14:53	1:38 5:47 0:14 0:59 0:57 1:33 7:19 0:02 2:48 2:50 1:19 3:42 1:23 2:02 5:12 4:33 1:40 3:14 3:14 3:14 3:15 1:36 1:36 1:36 1:36 1:36 1:56 5:28	COWBI Kickoff Punt MISS FG Punt Punt Punt Kickoff MISS FG Downs Kickoff Kickoff Kickoff Kickoff Kickoff Kickoff Funt INT Fumble Punt Fumble Punt Punt	OYS PHI 37 DAL 26 DAL 20 DAL 24 DAL 28 DAL 25 DAL 12 DAL 25 DAL 40 DAL 24 OYS DAL 21 DAL 25 DAL 21 DAL 25 DAL 33 DAL 34 DAL 25 DAL 40 DAL 35 DAL 31 DAL 25 DAL 41 DAL 33 DAL 34 DAL 25 DAL 41 DAL 25 DAL 10 DAL 16 DAL 13 DAL 113 DAL 16	4/7 11/65 2/0 3/6 3/2 3/-7 15/59 1/-1 5/32 5/20 3/-3 8/55 3/-5 3/9 9/24 7/28 5/18 7/22 9/81 6/62 3/14 3/4 3/-6 3/9 3/1 11/59 7/13 6/24 5/18	PHI 30 PHI 9 DAL 20 DAL 30 DAL 18 PHI 29 DAL 25 DAL 45 DAL 45 PHI 11 DAL 19 DAL 32 LAC 49 LAC 44 LAC 24 LAC 13 DAL 39 DAL 45 DAL 32 LAC 49 LAC 44 VAS 8 WAS 6 DAL 43 WAS 13	FG FG INT Punt Punt INT FG Half Punt Punt Fumble INT Punt Punt Punt Punt Punt Punt Punt TD INT INT INT INT FG D D D S FG FG D S FG	1 2 3 4 5 6 7 8 9 10 11 12 2 3 4 4 5 6 7 8 8 9 10 7 8 8 9 10 10 10 10 10 10 10 10 10 10 10 10 10	13:22 3:16 1:07 14:14 12:14 9:04 0:55 15:00 8:08 8:08 2:50 7:01 1:51 12:58 3:46 15:00 5:45 12:48 6:42 13:24 8:52 3:25 10:43 10:43 10:05 10	9:03 1:21 0:13 13:11 10:37 10:02 10:56 5:40 12:02 3:14 0:00 8:58 13:28 13:28 13:28 13:66 0:00 8:59 1:46 0:00 10:10 6:01 1:58 0:00	4:19 1:55 0:54 1:03 1:37 0:50 0:53 4:04 2:28 3:47 1:51 4:00 5:18 6:59 0:16 6:01 3:59 0:16 6:01 3:59 0:16 1:43 2:47 2:51 1:33 1:00 1:43 2:47 2:59 4:44 3:25	EAGL Kickoff Kickoff INT Punt Punt Punt Kickoff Punt Punt Punt INT Punt CHARG Punt Punt Punt Punt Punt Funt Punt Funt Punt Kickoff INT REDSP Punt Punt Kickoff	PHI 25 PHI 27 PHI 27 PHI 27 PHI 27 PHI 27 PHI 25 PHI 25 PHI 25 PHI 25 PHI 25 PHI 10 PHI 10 PHI 15 PHI 10 PHI 25 LAC 13 LAC 7 LAC 30 LAC 16 LAC 23 LAC 43 WAS 33 DAL 49 WAS 1 WAS 18 WAS 25 WAS 26 WAS 26 WAS 26 WAS 26 WAS 21 WAS 13	8/75 5/32 4/-1 3/5 3/5 3/2 3/2 8/75 5/90 11/85 5/21 3/-3 8/70 9/89 14/66 1/-1 10/77 8/92 6/75 12/51 5/24 7/33 3/8 3/1 3/3 9/75 6/21 6/26 9/87	DAL 4 DAL 45 DAL 16 PHI 27 PHI 14 DAL 14 DAL 11 DAL 11 DAL 17 PHI 31 PHI 23 DAL 17 DAL 16 DAL 6 DAL 17 DAL 16 DAL 16 DAL 16 DAL 3 DAL 16 WAS 24 WAS 24 WAS 28 DAL 20 DAL 49 50 DAL 14	TD Punt Punt TD

						2017	SEAS	ON DR	۷	E C	HAR	TS, c	ont.					
D : .	Time	Time	Elapsed	How Ball	Start	Plays/		D "		Б.	Time	Time		How Ball	Start	Plays/	Last	D "
Drive	Start	End	Time	Obtained COWE	Yd. Line	Yards	Yd. Line	Result		Drive	Start	End	Time	Obtained GIAN	Yd. Line	Yards	Yd. Line	Result
1	15:00	7:14	7:46	Kickoff	DAL 24	16/73	NYG 3	FG	ľ	1	7:14	12:50	9:24	Kickoff	NYG 17	17/62	DAL 21	FG
2	12:50	9:41	3:09	Kickoff	DAL 30	8/35	NYG 35	MISS FG		2	9:41	7:52	1:49	MISS FG	NYG 43	4/20	DAL 37	Punt
3	7:52	6:24	1:28	Punt	DAL 20	3/6	DAL 26	Punt		3	6:24	2:07	4:17	Punt	NYG 32	8/68	DAL 1	TD
4	2:07	1:38	0:29	Kickoff	DAL 25	4/75	50	TD		4	1:38	0:15	1:23	Kickoff	NYG 24	5/21	NYG 45	Punt
5	0:15	0:00	0:15	Punt	DAL 15	1/-1	DAL 15	Half		5	15:00	11:02	3:58	Kickoff	NYG 10	8/37	NYG 47	Punt
6	11:02	9:25	1:37	Punt	DAL 26	3/5	DAL 31	Punt		6	9:25	7:27	1:58	Punt	NYG 18	6/27	NYG 45	Punt
7	7:27	2:12	5:15	Punt	DAL 20	10/48	NYG 32	MISS FG		7	2:12	0:54	1:18	MISS FG	NYG 40	3/8	NYG 48	Punt
8	0:54	14:03	1:51	Punt	DAL 18	3/9	DAL 27	Punt		8	14:03	12:33	1:30	Punt	NYG 31	3/8	NYG 39	Punt
9	12:33	11:05	1:28	Punt	DAL 22	4/20	DAL 42	Punt		9	11:05	9:29	1:36	Punt	NYG 20	3/7	NYG 27	Punt
10	9:29	7:38	1:51	Punt	DAL 18	4/82	NYG 20	TD		10	7:38	4:33	3:05	Kickoff	NYG 25	8/29	DAL 46	Punt
11	4:33	4:08	0:25	Punt	DAL 12	3/88	DAL 19	TD		11	4:08	3:16	0:52	Kickoff	NYG 9	3/15	NYG 24	INT
12	3:16	2:57	0:19	INT	NYG 21	3/21	NYG 15	TD		12	2:57	1:14	1:43	Kickoff	NYG 25	8/24	NYG 49	INT
13	1:14	0:00	1:14	INT	DAL 20	2/-2	DAL 19	Game										
				COW										RAIDI				
1	15:00	10:40	4:20	Kickoff	DAL 25	8/40	OAK 35	INT		1	10:40	9:04	1:36	INT	OAK 30	3/5	OAK 35	Punt
2	9:04	4:56	4:08	Punt	DAL 32	9/41	OAK 27	FG		2	4:56	3:49	1:07	Kickoff	OAK 25	3/7	OAK 32	Punt
3	3:49	14:04	4:45	Punt	DAL 35	8/65	OAK 1	TD		3	14:04	8:12	5:52	Kickoff	OAK 10	9/38	OAK 48	Punt
5	8:12	3:08	5:04	Punt	DAL 10	8/16	DAL 26	Punt		4	3:08	0:00	3:08	Punt	OAK 31	12/48	DAL 21	MISS FG
-	8:03	7:14	0:49	Kickoff	DAL 15	3/1	DAL 16	INT		5	15:00	8:03	6:57	Kickoff	OAK 10	11/90	DAL 2	TD
6	6:14 10:35	0:45 8:07	5:29 2:28	Kickoff Kickoff	DAL 25 DAL 25	11/75 3/7	OAK 5 DAL 32	TD Punt		6 7	7:14 0:45	6:14 10:35	1:00 5:10	INT Kickoff	DAL 22 OAK 47	4/1 10/53	DAL 21	FG TD
8	6:30	1:44	2.20 4:46	Punt	DAL 25 DAL 30	11/69	OAK 1	FG		8	8:07	6:30	1:37	Punt	OAK 47 OAK 15	3/6	OAK 21	Punt
9	0:31	0:00	0:31	Fumble	DAL 30 DAL 35	1/-1	DAL 35	Game		9	1:44	0:31	1:13	Kickoff	OAK 15	8/88	DAL 8	Fumble
5	0.01	0.00	0.01	Turrbic	DAL 00	17-1	DAL 33	Carric	H	3	1.77	0.01	1.10	RICKOII	OARTI	0/00	DALO	Turrbic
				COW	BOYS									SEAHA	WKS			
1	15:00	14:06	0:54	Kickoff	DAL 25	3/2	DAL 27	Punt	ľ	1	14:06	10:35	3:31	Punt	SEA 31	8/22	DAL 47	Punt
2	10:35	6:06	4:29	Punt	DAL 7	10/43	50	Punt		2	6:06	5:01	1:05	Punt	SEA 1	3/0	SEA 1	Punt
3	5:01	14:11	5:50	Punt	DAL 42	11/42	SEA 16	FG		3	14:11	11:12	2:59	Kickoff	SEA 25	5/6	SEA 31	Punt
4	11:12	5:48	5:24	Punt	DAL 37	8/30	SEA 33	FG		4	5:48	4:10	1:38	Kickoff	SEA 25	3/-17	SEA8	Punt
5	4:10	4:02	0:08	Punt	DAL 35	1/8	DAL 35	Fumble		5	4:02	1:38	2:24	Fumble	DAL 43	5/43	DAL 3	TD
6	1:38	0:03	1:35	Kickoff	DAL 18	8/49	SEA 33	FG		6	0:03	0:00	0:03	Kickoff	SEA 25	1/-2	SEA 25	Half
7	11:59	11:19	0:40	Punt	DAL 26	2/3	DAL 29	INT		7	15:00	11:59	3:01	Kickoff	SEA 25	5/9	SEA 34	Punt
8	11:19	8:36	2:43	Kickoff	DAL 35	5/44	SEA 21	FG		8	8:36	6:31	2:05	Kickoff	SEA 25	3/1	SEA 26	Punt
9	6:31	3:24	3:07	Punt	DAL 31	6/44	SEA 25	INT		9	3:24	11:59	6:25	INT	SEA 21	13/79	DAL 6	TD
10	11:59	5:39	6:20	Kickoff	DAL 25	12/59	SEA 16	MISS FG		10	5:39	2:40	2:59	MISS FG	SEA 24	6/5	SEA 29	Punt
11	2:40	1:00	1:40	Punt	DAL 39	8/31	SEA 30	MISS FG		11	1:00	0:00	1:00	MISS FG	SEA 38	2/-2	SEA 37	Game





2017 NON-MEDIA GUIDE BIOS



PRO: The Cowboys traded for Bené Benwikere before the start of the 2017 regular season in order to bolster a secondary that saw an influx of youth in the offseason. A fourth-year player, Benwikere was originally drafted by Carolina in the fifth round (148th overall) of the 2014 NFL Draft. He brings 27 games of NFL experience to the Cowboys defensive backfield, and has career totals of 109 tackles, two interceptions, 21 pass breakups, three fumble recoveries and one sack. After playing two-plus seasons with the Panthers, Benwikere was waived on Oct. 7, 2016 and acquired by Miami. He was inactive for three games and then waived by the Dolphins before signing to Miami's practice squad. Benwikere signed with Cincinnati in the 2017 offseason and spent the entire training camp with the Bengals. His zone coverage skills and experience should give him a chance to contribute immediately in the Dallas secondary.

TRANSACTION SUMMARY:

1. Traded to Dallas for a 2019 draft selection.

Traded to Dallas for a 2019 draft selection.

9/2/17: 2/15/17: 11/8/16: 10/7/16: Signed with Cincinnati.

Waived by Miami and signed to Miami's practice squad (11/10). Waived by Carolina and acquired by Miami (10/10). Drafted in the fifth round (148th overall) by Carolina. 5/10/14:

2017 (Cincinnati):

 Signed with Cincinnati as a free agent and spent the entire offseason and training camp with the Bengals before being traded to Dallas. 2016 (Carolina/Miami):

Played in four games for Carolina, totaling 10 tackles, one interception and four pass breakups.

Was released on Oct. 7 and acquired off waivers by the Dolphins, where he was a healthy scratch for three games before being released and added to Miami's practice squad for the remainder of the season.

Intercepted a Trevor Siemian pass in third quarter at Denver (9/8)

Recorded four tackles and a pass defensed against San Francisco (9/18). Tallied four tackles and two passes defensed at Atlanta (10/2).

2015 (Carolina):

2015 (Carolina):
Started four-of-13 games played for the Panthers and registered career-bests in tackles (61), sacks (one) and passes defensed (10) despite missing three games towards the end of the season with a leg injury.
Recorded eight tackles and two pass breakups in the season opener at Jacksonville (9/13).
Registered six tackles and a season-best three passes defensed against Green Bay (11/8).
Made five tackles and recorded his lone-career sack, taking down Kirk Cousins and forcing a fumble, which he recovered, against Washington (11/22).
Was placed on Passon delivered that forcities the forcities and the forcities of th

- Was placed on Reserve/Injured (leg) for the final three games of the regular season, forcing him to miss the Panthers postseason Super Bowl run. **2014 (Carolina):**
- Finished his rookie season with 38 tackles, two fumble recoveries, seven pass breakups and an interception, despite missing six games with an ankle injury

Recorded five tackles, one pass breakup and recovered a fumble in the season opener at Tampa Bay (9/7).
Returned to the filed after missing six games due to an ankle injury and made three tackles and a pass breakup at Minnesota (11/30).
Had his lone interception of the year the following week at New Orleans (12/7) to go along with six tackles.
Started both postseason games for the Panthers, recording three tackles and a pass defensed.

COLLEGE:

Played in 47 games with 30 starts at San Jose State, finishing his career tied for first in school history with 14 interceptions as a two-time All-Conference selection at cornerback with 214 tackles, 22 pass breakups and three forced fumbles on his career resume. First-team All-Mountain West Conference choice as a senior in 2013, starting 11 games and pacing the Spartans with five interceptions and 11

passes defensed. First-team All-Western Athletic Conference selection as a junior in 2012, finishing first in the conference and tied for second in the nation with seven interceptions to go along with four passes defensed and 67 tackles.

Played in 10 games with two starts as a sophomore in 2011, notching 18 tackles, one interception and three passes defensed. As a freshman in 2010, played in 13 games with nine starts and compiled 74 tackles, one interception, four passes defensed and two forced furthers.

- PERSONAL: Attended Serra High School in Gardena, Calif., where he finished first-team all-state and was credited with 65 tackles, five pass break-ups and five interceptions as a senior in 2009.

Three-sport letterwinner played basketball and was a sprinter and jumper in track and field. Majored in sociology at San Jose State.

				Е	BENW	KEF	RE'S	NFL	TOT	ALS								
				DEFENS Sks-	SE Tkl/	QB				INT	TERCEP	TIONS	3		FU	MBLES	REC	
Year Team GP-GS	ST	AT	TT	Yds	ĹŚ	Prs	PBU	FF	No	Yds	Avg	Lg	TD	No	Yds	Avg	Lg	TD
2014 Carolina 10-6	28	10 -	38	0.0(0)	0(0)	2	7	1	1	0	$0.\check{0}$	0	0	2	6	3.0	6	0
2015 Carolina 13-4	52	9 -	61	1.0(-9)	3(-8)	0	10	1	0	0	0.0	0	0	1	0	0.0	0	0
2016 Carolina 4-4	9	1 -	10	0.0(0)	1(-1)	0	4	0	1	1	1.0	1	0	0	0	0.0	0	0
Miami0-0	0	0 -	0	0.0(0)	Ò(O)	0	0	0	0	0	0.0	0	0	0	0	0.0	0	0_
Totals27-14	89	20 -	109	1.0(-9)	4(-9)	2	21	2	2	1	0.5	1	0	3	6	2.0	6	0
Playoffs 2014 Carolina2-2	2	1 -	3	0.0(0)	0(0)	0	1	0	0	0	0.0	0	0	0	0	0.0	0	0

					NIKER	E'S C	AREER G	AME-BY-GAME						
Game	ST		4 (C TT	arolina) Sks- Yds	Tkl/ Ls	QB Prs	PBU	Game	ST	2015 (Card	olina) cont Sks- Yds	t. Tkl/ Ls	QB Prs	PBU
W-@ TB 9/7 W-Det 9/14 L-Pit 9/21 L-@ Bal 9/28 W-Chi 10/5 T-@ Cin 10/12	5 0 3 0 2	0 - 1 - 1 - 2 - 1 - INA	5 1 4 2 3 CTIV	e/Injured	-Ankle	1 1	1 2	W-@ Dal 11/26 W- @ NO 12/6 W- Atl 12/13 W-@ NYG 12/20 L-@Atl 12/27 . W- TB 1/3	5 4 4	0 - 5 1 - 5 0 - 4 RESERVI RESERVI RESERVI	E/INJURED E/INJURED E/INJURED	1(-1) -LEG -LEG -LEG		1
L-@ GB 10/19 L-Sea 10/26 L-NO 10/30 L-@ Phi 11/10 L-Atl 11/16 L-@ Min 11/30 W-@ NO 12/7	2 4	INA INA INA	CTIV CTIV CTIV	E/INJURED E/INJURED E/INJURED E/INJURED E/INJURED	-Ankle -Ankle -Ankle		1	Totals Playoffs W- Sea 1/17/16 W-Ari 1/28/16 L-@Den 2/7/16 Totals	52	RESERVI	E/INJURED E/INJURED E/INJURED	-LEG		10
W- TB 12/14 W-Cle 12/21 W-@ Atl 12/28 Totals	4 3 5	0 – 0 – 2 –	3 7 38			2	2 1 7	Game L-@ Den 9/8	ST 2 3	2016 (C AT TT 0 - 2	arolina) Sks- Yds	Tkl/ Ls	QB Prs	PBU
Playoffs W- Ari 1/3/14 . L-@ Sea 1/10/14 Totals	1 4 1 2	0 - 1 - 1 -	1 2 3				1 1	W-SF 9/18 L- Min 9/25 L-@ Atl 10/2 Totals	3 0 4 9	$ \begin{array}{rrr} 1 - & 4 \\ 0 - & 0 \\ 0 - & 4 \\ \hline 1 - & 10 \end{array} $		1(-1)		1 2 4
Game W-@ Jac 9/13 W-Hou 9/20 W-NO 9/27 W-@ TB 10/4. W-@ Sea 10/18 W-Phi 10/25 W-Ind 11/2 W- GB 11/8 W-@ Ten 11/15 W-Was 11/22 .	ST 7 5 4 1 2 3 6 3 3 5	201 AT 1 - 1 - 0 - 0 - 0 - 2 - 3 - 0 - 0 -	TT 8651238635	arolina) Sks- Yds	Tkl/ Ls 1(-3)	QB Prs	PBU 2 1 1 2 3	W- Pit 10/16 W- Buf 10/23 W- NYJ 11/6 W-@SD 11/13 W-@ LA 11/20 W-SF 11/27 L-@ Bal 12/4 W-Ari 12/11 W-@ NYJ 12/17 W-@ Buf 12/24 L-NE 1/1		PRACTIC PRACTIC PRACTIC PRACTIC PRACTIC PRACTIC	TIVE ´ TIVE			



PRO: The Dallas Cowboys brought back veteran linebacker Justin Durant to infuse some leadership and add depth at the second level of their defense in 2017. The Cowboys originally landed Justin Durant through free agency in 2013. Durant, an 11th-year pro, first came to Dallas after starting 68 of his 79 career games, playing in both Jacksonville (2007-10) and Detroit (2011-12). He started six of the 10 games he played in 2013, missing five games with a hamstring injury that landed him on Reserve/Injured, and tallied 30 tackles. He was named a team captain for Dallas in 2014 but was injured and only played in six games, making 59 tackles and four tackles for loss. Durant signed with Atlanta in 2015, and was a solid presence in their defense, playing in 13 games and tallying 82 tackles. He returned to Dallas in 2016 and put up good numbers on defense, posting 54 tackles, six pressures and a sack. A former second round draft pick (48th overall) by Jacksonville in 2007, Durant has started 92-of-121 games played and has recorded 809 tackles, 4.5 sacks, 32 tackles for loss, 23 pass breakups and three interceptions over his career. his career.

TRANSACTION SUMMARY:

7/20/17: 7/18/16: 2/8/16: Signed a one-year contract with Dallas. Signed a one-year contract with Dallas. Released by Atlanta.

3/10/15: 10/29/14: 12/17/13: Signed with Atlanta as an unrestricted free agent. Placed on Reserve/Injured with an elbow injury. Placed on Reserve/Injured with a hamstring injury

3/27/13: 7/29/11: Signed with Dallas as an unrestricted free agent through 2014.

Signed with Detroit as an unrestricted free agent.

4/28/07: Drafted in the second round (48th overall) by Jacksonville.

2016 (Dallas):

Played in 13 games for the Cowboys, tallying 54 tackles, six pressures, one sack and a tackle for loss. In his return to the Cowboys, was third on the defense with eight stops against the N.Y. Giants (9/11). Einished third on the defense with nine tackles with a pair of hurries at Green Bay (10/16).

Topped 800 career tackles, finishing with three along with a pressure and a breakup against Baltimore (11/20). Logged one tackle in the playoff game against Green Bay (1/15/17).

Played in 13 games and started 12, tallying 77 tackles, three pass breakups and three tackles for loss for the Falcons. Recorded eight tackles and forced a fumble in the season-opening win over Philadelphia (9/14), then racked up a season-high 10 tackles with a pass breakup at the N.Y. Giants (9/21). Picked up nine tackles against Dallas in Week 3 (9/27). Recorded eight tackles in back-to-back weeks at Carolino (10/10).

Recorded eight tackles in back-to-back weeks at Carolina (12/13) and at Jacksonville (12/20). Finished with five tackles in the season finale against New Orleans (1/3/16).

2014 (Dallas):

Finished sixth on the team with 59 tackles, but only appeared in six games before being placed on Reserve/Injured with an elbow injury. Finished second on the defense with 11 tackles along with a quarterback hurry and a breakup against San Francisco (9/7).

Led the team with nine tackles, an interception, a forced fumble and two pass breakups at New Orleans (9/28). Posted a team-high 11 tackles, a tackle for loss, a quarterback hurry and a pass deflection at Seattle (10/12).

Tied the team lead with eight tackles along with a team-high three stops for losses before injuring his arm in the second half against Washington (10/27). 2013 (Dallas):

Started six of the 10 games he played in his first year in Dallas and posted 30 tackles, two for losses, two pressures, a breakup, one forced fumble and a fumble recovery.

Made his Cowboys debut in the season-opening win against the N.Y. Giants (9/8) and finished with three stops.

Posted six tackles and forced a fumble that was recovered by Sean Lee as a part of a defense that held St. Louis (9/22) to 18 first half yards.

Had one tackle and recovered a fumble for a return of five yards in his return to Detroit (10/27).

- Tallied seven tackles, one for a loss and a breakup before an injured hamstring sidelined him in the third quarter at New Orleans (11/10).
- Tallied seven tackles, one for a loss and a breakup before an injured hamstring sidelined him in the third quarter at New Orleans (11/10). Returned to action after missing three games (hamstring) and tallied two tackles, one for a loss, before re-injuring his hamstring in the second quarter against Green Bay (12/15). Did not return and landed on Reserve/Injured two days later.

 2012 (Detroit):

 Started 14-of-16 games and was second on the defense with 103 tackles to go with a half sack, seven tackles for losses and three breakups. In the home-opening win over St. Louis (9/9), led the team with a season-best 12 tackles, one for a loss.

 Was third on the squad at San Francisco (9/16) with seven stops before posting four solo stops at Tennessee (9/23). Led the Lions for the second time with eight tackles, one for a loss, in the overtime win at Philadelphia (10/14). Second on the team with seven tackles while notching his half sack and a pass breakup at Chicago (10/22). Had seven tackles (second on the team) against Seattle (10/28) before leading the unit for consecutive games with seven tackles against Jacksonville (11/4) and nine at Minnesota (11/11).

 On Thanksgiving Day against Houston (11/22), posted eight stops, one for a loss, and a deflection.

 2011 (Detroit):

 Started 12 of the 13 games he played, missing three games with a concussion, and finished with 68 tackles, one sack, a forced fumble and

Started 12 of the 13 games he played, missing three games with a concussion, and finished with 68 tackles, one sack, a forced fumble and

a pass breakup.

- Part of a defense that gave up 56 rushing yards a season-low road rushing total at Tampa Bay (9/11). In the home opener against Kansas City (9/18), led the defense with 11 tackles. Added six tackles in Detroit's overtime win at Minnesota (9/25). Was inactive with a concussion at Dallas (10/2), against Chicago (10/10) and against San Francisco (10/16). Returned to the starting lineup against Atlanta (10/23) and notched four tackles and a pass breakup. At Denver (10/30) had two tackles while limiting the Broncos to just 117 net passing yards.

Led the defense with seven tackles, with one for a loss, at Chicago (11/30). Posted his first sack of the season to go with three tackles against Green Bay (11/24).

Forced a fumble and tallied seven stops at Oakland (12/18).

Justin Durant, cont.

- Added his second sack of the season with a team-best 11 tackles against San Diego (12/24).
 In the season-finale at Green Bay (1/1/12), led the defense with nine stops.
- In a wild card game at New Orleans (1/7/12), finished with nine tackles.

2010 (Jacksonville):

 Started nine of the 10 games he played, missing six with ankle and groin injuries, and finished the season third on the defense with 99 tackles along with five tackles for losses, three breakups and a fumble recovery.

Tied for the team-high with 11 tackles, with one for a loss, in the opener against Denver (9/12) before posting three tackles, one for a loss, in

11 plays at San Diego (9/19).

Sprained his ankle at the Chargers and missed the next three games but returned against Tennessee (10/18) with 13 tackles. Recovered a fumble to help the Jaguars to the win against Houston (11/14).

 Had his fifth double-digit tackle game of the season with 10 tackles against Cleveland (11/21).
 Suffered a groin injury after posting nine tackles against Oakland (12/12) and was inactive for the remaining three games of the season.
 2009 (Jacksonville):

 Moved from outside linebacker to the middle and started and started for the career-high 13 games, missing three starts due to injury and finished second and the club with 135 tackles posting double digit tackles for the career high 13 games, missing three starts due to injury and finished second and the club with 135 tackles against 10 tackles against Cleveland (11/21). on the club with 135 tackles, posting double-digit tackle figures five times.

Added one sack, an interception, two tackles for losses, three pressures and a forced fumble.

Led the team in the season opener at Indianapolis (9/13) with 14 tackles, then bettered that total the next week with a team-high 15 stops with a forced fumble against Arizona (9/20).

Posted a team-best 10 tackles at Houston (9/27) before finishing the contest against Tennessee (10/4) with nine stops.

- Was inactive at Seattle (10/11) and against St. Louis (10/18) with a hip injury but returned at Tennessee with a career best 17 tackles, playing all 67 snaps.
- Had consecutive nine-tackle games against Kansas City (11/8) and at the N.Y. Jets (11/15) but was inactive against Buffalo (11/22) after suffering a concussion in the Jets game.

 Played at San Francisco (11/29) and tallied eight tackles before adding eight tackles, a sack, an interception and two pressures against Hous-

ton (12/6) to earn AFC Defensive Player of the Week.

Surpassed 100 tackles for the second straight season after racking up 13 stops against Miami (12/13) then finished the season with seven-tackle games at New England (12/27) and at Cleveland (1/3/10).

2008 (Jacksonville):

Started 12-of-14 games played and placed third on the team with 113 tackles. Led the team with seven tackles for lost yardage along with six passes defensed and a pressure. Added three special teams stops.

Named to the USA Today All-Joe Team.

Posted eight stops in the opener at Tennessee (9/7).

Injured his groin in a start against Buffalo (9/14) and missed games at Indianapolis (9/21) and against Houston (9/28). Returned to the field against Pittsburgh (10/5) and notched 10 stops and a pass breakup.

- Started at Denver (10/12) to finish with six tackles, one for a loss, and a breakup.

 Had 11 tackles in a start against Cleveland (10/26) then played all snaps with 12 tackles at Detroit (11/9).

 Posted nine tackles and two special teams stops against Tennessee (11/16) before leading the team with two tackles for losses against Minnesota (11/23).
- Added six tackles and a pressure against Green Bay (12/14) before racking up 10 tackles and a breakup against Indianapolis (12/18). Played the entire game and tallied a season-best 14 tackles in the finale at Baltimore (12/28).

2007 (Jacksonville):

After being selected in the second round (48th overall) in the NFL Draft, started eight of the 13 games he played and recorded 71 tackles, three stops for losses, one sack, and an interception.

Led the team in two postseason starts with 31 tackles.

Led the team in two postseason starts with 31 tackles.

Made his NFL debut as a reserve in the opener against Tennessee (9/9) and notched a pair of special teams tackles.

Earned his first career start against Atlanta (9/16) and had his first six defensive stops.

Took over as the full-time starter against Buffalo (11/25) when Mike Peterson suffered a season-ending injury prior to the game and intercepted his first career pass while leading the team with 11 tackles.

Tallied 11 tackles at Indianapolis (12/2) before posting a then career-best 13 stops at Pittsburgh (12/16).

Had his first career sack, along with a team-best 12 tackles against Oakland (12/23).

Started a wild card playoff game at Pittsburgh (1/5/08) and led the team with 17 tackles - second in team playoff history.

In the AFC Divisional Playoff Game at New England (1/12/08) finished second on the defense with 14 stops.

COLLEGE:

Became the first student/athlete in Mid-Eastern Athletic Conference history to earn MEAC Defensive Player of the Year honors three times Started 39 of the 43 games he played at middle linebacker for Hampton and left second in school history with 353 tackles while adding 10.0

sacks, three fumble recoveries and four interceptions.

PERSONAL:

- Lettered four years in football at Wilson Bay High School in Florence, S.C.
- Member of the all-state team and twice named to the all-area squad as well as a member of the school's national honor society.

Majored in sports management at Hampton.

COMMUNITY:

- 2013 Taste of the NFL: The Ultimate Cowboys Tailgate Party benefiting North Texas Food Bank. 2013-14 Dallas Cowboys U High School Camp.

- Annual Team Holiday Hospital Visits.

 Make-A-Wish Foundation of North Texas.
- Kick Off Luncheon.

DURANT'S NFL TOTALS

				DEFEN		OB				IN [*]	TERCEP	TIONS			FU	MBLES	REC	
Year Team GP-GS	ST	AT	TT	Sks- Yds	Tkl/ Ls	QB Prs	PBU	FF	No	Yds	Avg	Lg	TD	No	Yds	Avg	Lg	TD
2007 Jacksonville 13-8	51	20 -	71	1.0(-6)	3(-7)	5	2	0	1	2	2.0	2	0	0	0	0.0	0	0
2008 Jacksonville 14-12	81	32 –	113	0.0(0)	7(-21)	1	6	0	0	0	0.0	0	0	0	0	0.0	0	0
2009 Jacksonville 13-13	90	45 —	135	1.0(-6)	2(-6)	3	1	1	1	27	27.0	27	0	0	0	0.0	0	0
2010 Jacksonville 10-9	71	28 –	99	0.0(0)	5(-7)	0	3	0	0	0	0.0	0	0	1	0	0.0	0	0
2011 Detroit 13-12	53	15 —	68	1.0(0)	5(-12)	2	1	1	0	0	0.0	0	0	0	0	0.0	0	0
2012 Detroit 16-14	82	21 –	103	0.5(-4)	7(-14)	2	3	0	0	0	0.0	0	0	0	0	0.0	0	0
2013 Dallas10-6	20	10 -	30	0.0(0)	2(-8)	2	1	1	0	0	0.0	0	0	1	5	5.0	5	0
2014 Dallas6-6	40	19 -	59	0.0(0)	4(-6)	2	4	2	1	1	1.0	1	0	1	0	0.0	0	0
2015 Atlanta13-12	55	22 –	77	0.0(0)	Ò(0)	0	2	1	0	0	0.0	0	0	0	0	0.0	0	0
2016 Dallas13-0	33	21 –	54	1.0(-2)	1(-1)	6	4	0	0	0	0.0	0	0	0	0	0.0	0	0
Totals 121-92	576	233 -	809	4.5(-18)	32(-76)	21	23	4	3	30	10.0	27	0	3	5	1.7	5	0
Playoffs																		
2007 Jacksonville 2-2	23	8 –	31	0.0(0)	4(-6)	-	1	0	0	0	0.0	0	0	0	0	0.0	0	0
2011 Detroit 1-1	6	3 -	9	0.0(0)	Ò(-)	-	0	0	0	0	0.0	0	0	2	0	0.0	0	0
2014 Dallas0-0		R	ESERV	E/INJURÉ	D-ELBÒŴ					RES	ERVE/IN	JURED			RES	SERVE/IN	JURED)
2016 Dallas1-0	1	0 -	1	0.0(0)	0(0)	-	0	0	0	0	0.0	0	0	0	0	0.0	0	0
Totals 4-3	30	11 -	41	0.0(0)	4(-6)	-	1	0	0	0	0.0	0	0	2	0	0.0	0	0

			DI	IRANT	'S CA	REER G
			Sks-	t) Tkl/	QB	
ST	AT	TT	Yds	Ls	Prs	PBU
2	4 – 0 –	6		1(-1)		
	ĪN.	ACTI\	/E/INJURED)-Knee		
-	•	_			2	
'		Ĭ		DED	۷	
Ω			L/SUSI LIV			
	2 –	11		1(-4)	2	1
	1 -	13	1.0/.6)	1(0)	4	
6	<u>1 – </u>	7			1	
51	20 –	/1	1.U(-b)	3(-7)	5	2
12	5 –	17		2(-3)		
23	8 –	31		4(-6)		
23	-		cksonville)		
ST	2008 AT	3 (Jac	cksonville Sks- Yds	` '	QB Prs	PBU
	2008 AT 0 - 1 -	3 (Jac TT	Sks- Yds) Tki/ Ls		PBU
ST 8 2	2008 AT 0 - 1 - IN	TT 8 3 ACTIV	Sks-	Tkl/ Ls		
ST 8 2	2008 AT 0 - 1 - IN. 5 -	TT 8 3 ACTIV	Sks- Yds /e/injured	Tkl/ Ls)-Groin)-Groin 1(-9)		PBU
ST 8 2	2008 AT 0 - 1 - IN IN 5 - 0 - 6 - 1 -	TT 8 3 ACTIN ACTIN 10 6 11	Sks- Yds /e/injured	Tkl/ Ls)-Groin)-Groin 1(-9)		
ST 8 2	2008 AT 0 - 1 - IN IN 5 - 0 - 6 - 1 -	TT 8 3 ACTIN ACTIN 10 6 11 9 12	Sks- Yds /e/injured	Tkl/ Ls)-Groin)-Groin 1(-9)		1
ST 8 2	2008 AT 0 - 1 - IN IN 5 - 0 - 6 - 1 -	8 (Jac TT 8 3 ACTIN ACTIN 10 6 11 9 12 9 7	Sks- Yds /e/injured	Tkl/ Ls)-Groin)-Groin 1(-9)		1
ST 8 2	2008 AT 0 - 1 - IN IN 5 - 0 - 6 - 1 -	TT 8 3 ACTIN ACTIN 10 6 11 9 12	Sks- Yds /e/injured	Tkl/ Ls)-Groin)-Groin 1(-9)		1
ST 8 2	2008 AT 0 - 1 - IN IN 5 - 0 - 6 - 1 -	B (Jac TT 8 3 ACTIN ACTIN 10 6 11 9 12 9 7 4 4	Sks- Yds /e/injured	Tkl/ Ls)-Groin)-Groin 1(-9)	Prs	1 1 2 1
ST 8 2 5 6 5 8 8 8 5 2 4 4 7	2008 AT 0 - 1 - IN.IN. 5 - 6 - 1 - 2 - 2 - 3 - 5 - 5 - 6 - 1 - 2 - 3 - 5 - 6 - 6 - 7 - 8 - 8 - 9 - 9 - 9 - 9 - 9 - 9 - 9 - 9	8 (Jac TT 8 3 ACTIN ACTIN 10 6 11 9 12 9 7 4 4 6 10	Sks- Yds /E/INJUREI /E/INJUREI	Tkl/ Ls)-Groin)-Groin 1(-9)	Prs	1 1
ST 8 2 5 6 5 8 8 8 5 2 4 4 7 9	2008 AT 0 - 1 - IN IN IN IN 5 - 6 - 1 - 2 - 2 - 2 - 3 - 3 - 32 - 32 - 32	8 (Jac TT 8 3 ACTIN 10 6 11 9 12 9 7 4 4 6 10 14 113	Sks- Yds /E/INJURED /E/INJURED	7(-21)	Prs 1	1 1 2 1 1 1
ST 82 5658885244779 81	2008 AT 0 - 1 - IN. IN. 5 - 0 - 1 - 2 - 2 - 2 - 2 - 3 - 2 - 3 - 2 - 2 - 2	3 (Jac TT 8 3 ACTIV ACTIV 10 6 11 9 12 9 7 4 4 6 10 14 1113 O (Jac	Sks- Yds /E/INJUREI /E/INJUREI	Tkl/ Ls D-Groin 1(-9) 1(-1) 1(-3) 1(-2) 1(-3) 2(-3)	Prs 1	1 1 2 1 1 1
ST 82 56588885244479 81 113	2008 AT 0 - 1 - IN. IN. 5 - 0 - 1 - 2 - 2 - 2 - 2 - 3 - 2 - 3 - 2 - 2 - 2	3 (Jac TT 8 3 ACTIN 10 6 11 9 77 4 4 6 6 10 14 113 9 (Jac TT 14 15	Sks- Yds /E/INJURED /E/INJURED Cksonville Sks-) Tkl/ Ls)-Groin)-Groin 1(-9) 1(-1) 1(-3) 1(-2) 1(-3) 2(-3) 7(-21)) Tkl/	Prs 1 QB	1 1 2 1 1 6
ST 82 56588885244779 81	2008 AT 0 - 1 - IN IN IN 5 1 - 2 - 2 - 2 - 2 - 3 - 2 - 2 - 2 - 3 - 2 - 2	8 (Jac 8 3 ACTIN 10 6 11 9 12 9 7 4 4 6 10 14 113 9 (Jac 11 15 10 9	Sks- Yds /E/INJURED /E/INJURED Cksonville Sks- Yds	7(-21) Tkl/Ls D-Groin 1(-9) 1(-1) 1(-3) 1(-2) 1(-3) 2(-3)	Prs 1 QB	1 1 2 1 1 6
ST 82 5658885244479 81 1138	2008 AT 0 - 1 IN IN 5 - 0 - 1 - 2 - 2 - 2 - 3 - 2 - 2 - 2 - 3 - 1 IN	3 (Jac 8 3 ACTIN 10 6 11 9 12 9 7 4 4 6 10 14 113 13 O (Jac 10 9 14 15 10 9 10 ACTIN	Sks- Yds /E/INJURED /E/INJURED Cksonville Sks-	7(-21) Tkl/Ls D-Groin 1(-9) 1(-1) 1(-3) 1(-2) 1(-3) 2(-3)	Prs 1 QB	1 1 2 1 1 6
	51 12 11	ST AT 2 4 - 2 0 - IN. 1 1 - 1 2 - RE 8 3 - 9 2 - 2 2 - 12 1 - 8 4 - 6 1 - 5 51 20 - 11 3 - 11 3 -	ST AT TT 2 4 - 6 2 0 - 2 INACTIN 1 1 - 2 1 2 - 3 RESERV 8 3 - 11 9 2 - 11 2 2 - 4 12 1 - 13 8 4 - 12 6 1 - 7 51 20 - 71 12 5 - 17 11 3 - 14	2007 (Jacksonville Sks- SKS- SKS- AT TT Yds 2 4 - 6 2 0 - 2	ST AT TT Yds Ls 2 4 - 6 1 (-1) 1 (-1) 1 1 - 2 1 (-1) 1 1 - 2 1 (-1) 1 2 - 3 1 (-1) 1 2 - 3 1 (-1) 1 2 - 3 1 (-2) 2 2 - 1 1 (-4) 9 2 - 11 1 (-4) 9 2 - 11 1 (-4) 9 2 - 14 1 (-4) 12 1 - 13 1 (-2) 6 1 - 7 1 (-6) 1 (-2) 6 1 - 7 1 (-6) 3 (-7) 12 5 - 17 2 (-3) 11 3 - 14 2 (-3)	ST AT TT Sks- Tkl/ QB Ls Prs 2 4 - 6 2 0 - 2 1(-1) INACTIVE/INJURED-Knee 1 1 - 2 1 2 - 3 2 INACTIVE RESERVE/SUSPENDED 8 3 - 11 1(-4) 9 2 - 11 2 2 2 - 4 12 1 - 13 8 4 - 12 1.0(-6) 1(-2) 1 6 1 - 7 1 51 20 - 71 1.0(-6) 3(-7) 5

ME-BY-GAME DEFENSE 2009 (Jacksonville) cont.											
Game	ST	AT	ŢŢ	Sks-' Yds	Tkl/ Ls	QB Prs	PBU				
W-@ NYJ 11/15 W-Buf 11/22 L-@ SF 11/29 W-Hou 12/6 L-Mia 12/13	3 6 8	5 – 2 – 5 –	8 8 13	JURED-Co 1.0(-6)	1(-2)	2	1				
L-Ind 12/17 L-@ NE 12/27 L-@ Cle 1/3/10	6 3 1	3 – 4 – 6 –	9 7 7		1(-4)	1					
Totals	90	45 –	135	1.0(-6)	2(-6)	3	1				
		2010) (Ja	cksonville Sks-	e) Tkl/	QB					
Game W-Den 9/12 L-@ SD 9/19 L-Phi 9/26 W-Ind 10/3 W-@ Buf 10/10 L-Ten 10/18 L-@ KC 10/24 W-@ Dal 10/31 W-Hou 11/14.	5T 6 3 10 11 16 4	5 - 0 - IN, IN, 3 - 4 - 1 - 4 -	ACTI\ ACTI\ 13 15 17 8	Yds /E/INJURE /E/INJURE /E/INJURE	Ls 1(-1) 1(-1) D-Ankle D-Ankle D-Ankle 1(-1) 1(-2) 1(-1)	Prs	PBU				
W-Cle 11/21 L-@ NYG 11/28 W-@ Ten 12/5 W-Oak 12/12 L-@ Ind 12/19 L-Was 12/26 L-@ Hou 1/2/11 Totals	9 6 3 3	IN. IN.	ΑÇΙΙ\	/E/INJURE /E/INJURE /E/INJURE	D-Groin		2 1				
		20	011 (Detroit)	` ,						
Game	SŢ		щ	Sks- Yds	Tki/ Ls	QB Prs	PBU				
W-@ TB 9/11. W-KC 9/18 W-@ Min 9/25 W-@ Dal 10/2 W-Chi 10/10 L-SF 10/16 L-Atl 10/23	 	NACTIV	/E/INJ /E/INJ	JURED-Coi JURED-Coi JURED-Coi	ncussion		1				
W-@ Den 10/30 L-@ Chi 11/13 W-Car 11/20 L-GB 11/24	2 7 2 1 2 0	0 – 0 – 0 –	4 7 2 3 2 0	1 0/0)	1(-3)		'				
L-GB 11/24 L-@ NO 12/4 . W-Min 12/11 W-@ Oak 12/18 W-SD 12/24	2 0 5 8	2 - 0 - 0 - 2 - 3 -	2 0 7 11	1.0(0)	1(-1)						
L-@ GB 1/1/12 Totals	53	3 – 15 –	68	1.0(0)	` '		1				
Playoffs	-			5(5)	-(/		•				
L-@ NO 1/7/12	6	3 –	9								

Justin Durant, cont.

			40 (5				usuii Du	· · · · · · · · · · · · · · · · · · ·	
		20	12 (L	Detroit)	TLI/	ΩD		2014 (Dallas) cont. Sks Tkl/ QB	
Game	ST	AT	TT	Sks- Yds	Tki/ Ls	QB Prs	PBU	Sks Tkl/ QB Game ST AT TT Yds Ls Prs	PBU
W-StL 9/9	7	5 –	12		1(-2)		. 50	W-@ Phi 12/14 RESERVE/INJURED-Elbow	. 50
L-@ SF 9/16	6	1 –	7					W-Ind 12/21 RESERVE/INJURED-Elbow	
L-@ Ten 9/23.	4	0 –	4		1(-5)			W-@ Was 12/28 RESERVE/INJURED-Elbow	
L-Min 9/30 W-@ Phi 10/14	5	1 – 0 –	6		2(-2) 1(-2)			Totals 40 19 – 59 4(-6) 2	4
L-@ Chi 10/22	8 5 7	0 – 2 –	8 7	0.5(-4)	1(-2)		1	Playoffs	
W-Sea 10/28	7	0 –	7	0.5(4)			'	W-Det 1/4/15 . RESERVE/INJURED-Elbow	
W-@ Jac 11/4	7	Ŏ —	7					L-@ GB 1/11/15 RESERVE/INJURED-Elbow	
L-@ Min 11/11	6	3 –	9 5					Totals	
L-GB 11/18	4 7 2 3 2 5	1 -	5		1(-2) 1(-1)		4	0045 (8414-)	
L-Hou 11/22 L-Ind 12/2	7	1 – 0 –	8 2		1(-1)		1 1	2015 (Atlanta) Sks- Tkl/ QB	
L-@ GB 12/9	3	1 –	4				'	Sks- Tkl/ QB Game ST AT TT Yds Ls Prs	PBU
L-@ Ari 12/16	2	i –	3					W-Phi 9/14 4 0 – 4	1 00
L-Atl 12/22		3 –	8					W-@ NÝG 9/20 9 1 – 10	
<u>L-Chi 12/30</u>	4	2 –	6	0.5(.4)	7/ 44\			W-@ Dal 9/27 8 1 - 9	
Totals	82	21 –	103	0.5(-4)	7(-14)		3	W-Hou 10/4 1 0 – 1	
		20	13 (Г	Dallas)				W-Was 10/11 . INACTIVE/INJURED-Elbow L-@ NO 10/15 INACTIVE/INJURED-Elbow	
			., (.	Sks-	Tkl/	QB		W-@ Ten 10/25 6 2 – 8	
Game		AT	TT	Yds	Ls	Prs	PBU	L-TB 11/1 2 2 – 4	1
W-NYG 9/8	2	1 –	3					L-@ SF 11/8 INACTIVE/INJURED-Calf	
L-@ KC 9/15	3	1 –	4					L-Ind 11/22 7 2 – 9	
W-StL 9/22 L-@SD 9/29	4 1	2 – 1 –	6 2					L-Min 11/29 1 1 – 2 L-@ TB 12/6 4 1 – 5	
L-@SD 9/29 L-Den 10/6	ı	I —	∆CŢI\/	/E/INJURE	D-Groin			L-@ Car 12/13 3 5 - 8	
W-Was 10/13.		11 1/	10111	L/ II VOOI IL	D GIOIII	1		L-@ Car 12/13 3 5 – 8 W-@ Jac 12/20 6 1 – 7	
W-@ Phi 10/20							1	W-Car 12/27 2 3 – 5	1
L-@ Det 10/27	1	0 –	1						
W-Min 11/3	4	1 –	5						
I @ NO 11/10	- 1				1/ 0\		4	Totals 55 22 - 77	2
L-@ NO 11/10 W-@ NYG 11/24	4 1	3 -	7	/F/IN.II IRF	1(-2) D-Hamst	rina	1		2
W-@ NYG 11/24	4	3 – IN/ IN/	7 ACTIV ACTIV	/E/INJURE /F/INJURF	D-Hàmst D-Hamst	rina	1	2016 (Dallas)	2
L-@ NO 11/10 W-@ NYG 11/24 W-Oak 11/28 L-@ Chi 12/9.	4	3 – IN/ IN/	7 ACTIV ACTIV	/E/INJURE /E/INJURE /E/INJURE	D-Hàmst D-Hamst	rina	1		_
W-@ NYG 11/24 W-Oak 11/28 L-@ Chi 12/9. L-GB 12/15	1	3 – IN/ IN/ 1 –	7 ACTIV ACTIV ACTIV 2	/E/INJURE /E/INJURE	D-Hamst D-Hamst D-Hamst 1(-6)	ring ring	1	2016 (Dallas) Sks- Tkl/ QB Game ST AT TT Yds Ls Prs L-NYG 9/11 4 4 - 8	PBU
W-@ NYG 11/24 W-Oak 11/28 L-@ Chi 12/9. L-GB 12/15 W-@ Was12/22	1	3 – IN/ IN/ IN/ 1 – RE	7 ACTIV ACTIV ACTIV 2 SERV	/E/INJURE /E/INJURE 'E/INJURE	D-Hàmśt D-Hamst D-Hamst 1(-6) D-Hamstr	ring ring rina	1	2016 (Dallas) Sks- Game ST AT TT Yds Ls Prs L-NYG 9/11 4 4 - 8 W-@ Was 9/18 1 3 - 4	_
W-@ NYG 11/24 W-Oak 11/28 L-@ Chi 12/9. L-GB 12/15 W-@ Was12/22 L-Phi 12/29	1	3 – IN/ IN/ 1 – RE RE	7 ACTIV ACTIV ACTIV 2 SERV SERV	/E/INJURE /E/INJURE	D-Hàmśt D-Hamst D-Hamst 1(-6) D-Hamstr D-Hamstr	ring ring ring ring	·	2016 (Dallas) Sks- Tkl/ QB	PBU
W-@ NYG 11/24 W-Oak 11/28 L-@ Chi 12/9. L-GB 12/15 W-@ Was12/22	1	3 – IN/ IN/ IN/ 1 – RE	7 ACTIV ACTIV ACTIV 2 SERV SERV	/E/INJURE /E/INJURE 'E/INJURE	D-Hàmśt D-Hamst D-Hamst 1(-6) D-Hamstr	ring ring rina	1	2016 (Dallas) Sks- Tkl/ QB	PBU
W-@ NYG 11/24 W-Oak 11/28 L-@ Chi 12/9. L-GB 12/15 W-@ Was12/22 L-Phi 12/29	1	3 – IN/ IN/ 1 – RE RE	7 ACTIV ACTIV 2 SERV SERV 30	/E/INJURE /E/INJURE /E/INJURE /E/INJURE	D-Hàmśt D-Hamst D-Hamst 1(-6) D-Hamstr D-Hamstr	ring ring ring ring	·	2016 (Dallas) Sks- Tkl/ QB	PBU
W-@ NYG 11/24 W-Oak 11/28 L-@ Chi 12/9. L-GB 12/15 W-@ Was12/22 L-Phi 12/29	1	3 – IN/ IN/ 1 – RE RE	7 ACTIV ACTIV 2 SERV SERV 30	/E/INJURE /E/INJURE 'E/INJURE	D-Hàmśt D-Hamst D-Hamst 1(-6) D-Hamstr D-Hamstr	ring ring ring ring	1	2016 (Dallas) Sks- Tkl/ QB Sks- Tkl/ QB Sks-	PBU
W-@ NYG 11/24 W-Oak 11/28 L-@ Chi 12/9. L-GB 12/15 W-@ Was12/22 L-Phi 12/29 Totals	1 20 ST	3 - IN/ IN/ 1 - RE RE 10 - 20	7 ACTIV ACTIV 2 SERV 30 14 (E	/E/INJURE /E/INJURE /E/INJURE <u>E/INJURE</u> Dallas)	D-Hàmst D-Hamst D-Hamst 1(-6) D-Hamstr D-Hamstr 2(-8)	ring ring ring 2 QB Prs	1 PBU	2016 (Dallas) Game ST AT TT Yds Ls Prs L-NYG 9/11 4 4 - 8 4 1 <	PBU
W-@ NYG 11/24 W-Oak 11/28 L-@ Chi 12/9. L-GB 12/15 W-@ Was12/22 L-Phi 12/29 Totals	1 20	3 - IN/ IN/ IN/ IN/ IN/ 1 - RE RE TO - 20 AT 3 -	7 ACTIV ACTIV 2 SERV 30 14 (E TT	/E/INJURE /E/INJURE E/INJURE E/INJURE Dallas) Sks Yds	D-Hàmst D-Hamst D-Hamst 1(-6) D-Hamstr D-Hamstr 2(-8) Tkl/ Ls	ring ring ring ring 2	1	Color Colo	PBU
W-@ NYG 11/24 W-Oak 11/28 L-@ Chi 12/9 L-GB 12/15 W-@ Was12/22 L-Phi 12/29 Totals Game L-SF 9/7 W-@ Ten 9/14	1 20 ST	3 - IN/ IN/ IN/ IN/ IN/ IN/ IN/ IN/ T - RE RE TO - 20 AT 3 - IN/	7 ACTIV ACTIV 2 SERV SERV 30 114 (E TT 11 ACTIV	/E/INJURE /E/INJURE /E/INJURE Dallas) Sks Yds	D-Hàmst D-Hamst D-Hamst 1(-6) D-Hamstr D-Hamstr 2(-8) Tkl/ Ls	ring ring ring 2 QB Prs	1 PBU	Color Colo	PBU
W-@ NYG 11/24 W-Oak 11/28 L-@ Chi 12/9 L-GB 12/15 W-@ Was12/22 L-Phi 12/29 Totals Game L-SF 9/7 W-@ Ten 9/14 W-@ StL 9/21	1 20 ST 8	3 - IN/	7 ACTIV ACTIV 2 SERV SERV 30 14 (I TT 11 ACTIV ACTIV	/E/INJURE /E/INJURE E/INJURE E/INJURE Dallas) Sks Yds	D-Hàmst D-Hamst D-Hamst 1(-6) D-Hamstr D-Hamstr 2(-8) Tkl/ Ls	ring ring ring 2 QB Prs	1 PBU	Color Colo	PBU
W-@ NYG 11/24 W-Oak 11/28 L-@ Chi 12/9 L-GB 12/15 W-@ Was 12/22 L-Phi 12/29 Totals Game L-SF 9/7 W-@ Ten 9/14 W-@ StL 9/21 W-NO 9/28 W-Hou 10/5	1 20 ST 8	3 - IN/	7 ACTIV ACTIV 2 SERV SERV 30 114 (E TT 11 ACTIV	/E/INJURE /E/INJURE /E/INJURE Dallas) Sks Yds	D-Hàmst D-Hamst D-Hamst 1(-6) D-Hamstr D-Hamstr 2(-8) Tkl/ Ls	ring ring ring 2 QB Prs	1 PBU	Company Comp	PBU
W-@ NYG 11/24 W-Oak 11/28 L-@ Chi 12/9 L-GB 12/15 W-@ Was 12/22 L-Phi 12/29 Totals Game L-SF 9/7 W-@ Ten 9/14 W-@ StL 9/21 W-NO 9/28 W-Hou 10/5 W-@ Sea 10/12	1 20 ST 8	3 - IN/	7 ACTIV ACTIV 2 SERVY 30 114 (I TT 11 ACTIV 9 10 11	/E/INJURE /E/INJURE /E/INJURE Dallas) Sks Yds	D-Hàmst D-Hamst D-Hamst 1(-6) D-Hamstr D-Hamstr 2(-8) Tkl/ Ls	ring ring ring 2 QB Prs	1 PBU	Company	PBU 1
W-@ NYG 11/24 W-Oak 11/28 L-@ Chi 12/9 L-GB 12/15 W-@ Was12/22 L-Phi 12/29 Totals Game L-SF 9/7 W-@ Ten 9/14 W-@ StL 9/21 W-NO 9/28 W-Hou 10/5 W-@ Sea 10/12 W-NYG 10/19.	20 ST 8	3 - IN/IN/IN/IN/IN/IN/IN/IN/IN/IN/IN/IN/IN/I	7 ACTIV ACTIV 2 SERV 30 114 (E TT 11 ACTIV 9 10 11 10	/E/INJURE /E/INJURE /E/INJURE Dallas) Sks Yds	D-Hämst D-Hamst D-Hamst 1(-6) D-Hamstr 2(-8) Tkl/ Ls D-Groin D-Groin	ring ring ring 2 2 QB Prs 1	PBU 1 2	Company	PBU 1 1
W-@ NYG 11/24 W-Oak 11/28 L-@ Chi 12/9 L-GB 12/15 W-@ Was12/22 L-Phi 12/29 Totals Game L-SF 9/7 W-@ Ten 9/14 W-@ StL 9/21 W-NO 9/28 W-Hou 10/5 W-@ Sea 10/12 W-NYG 10/19. L-Was 10/27	1 20 ST 8	3 - IN/IN/IN/IN/IN/IN/IN/IN/IN/IN/IN/IN/IN/I	7 ACTIV ACTIV 2 SERV 30 114 (E TT 11 ACTIV 9 10 11 10 8	(E/INJURE (E/INJURE E/INJURE (E/INJURE (Dallas) Sks Yds (E/INJURE (E/INJURE	D-Hämst D-Hamst D-Hamst 1(-6) D-Hamstr 2(-8) Tkl/ Ls D-Groin D-Groin	ring ring ring 2 2 QB Prs 1	PBU 1 2	Company	PBU 1 1 1 1
W-@ NYG 11/24 W-Oak 11/28 L-@ Chi 12/9 L-GB 12/15 W-@ Was12/22 L-Phi 12/29 Totals Game L-SF 9/7 W-@ Ten 9/14 W-@ StL 9/21 W-N0 9/28 W-Hou 10/5 W-@ Sea 10/12 W-NYG 10/19. L-Was 10/27 L-Ari 11/2	20 ST 8 8 8 6 5	3 - INA	7 ACTIV ACTIV ACTIV 2 SERV 30 114 (E TT 11 ACTIV 9 10 11 10 8 SERV	/E/INJURE /E/INJURE E/INJURE E/INJURE Dallas) Sks Yds /E/INJURE	D-Hämst D-Hamst D-Hamst 1(-6) D-Hamst D-Hamstr 2(-8) Tkl/ Ls D-Groin D-Groin 1(-2) 3(-4) D-Elbow	ring ring ring 2 2 QB Prs 1	PBU 1 2	Company	PBU 1 1
W-@ NYG 11/24 W-Oak 11/28 L-@ Chi 12/9 L-GB 12/15 W-@ Was12/22 L-Phi 12/29 Totals Game L-SF 9/7 W-@ Ten 9/14 W-@ StL 9/21 W-NO 9/28 W-Hou 10/5 W-@ Sea 10/12 W-NYG 10/19. L-Was 10/27 L-Ari 11/2 W-@ Jac (Lon) 1	20 ST 8 8 8 6 6 5	3 - INN INN INN INN INN INN INN INN INN I	7 ACTIVACTIV 2 SERVY 30 114 (E TT 11 ACTIV 9 10 110 11 8 SERV SERV SERV	/E/INJURE /E/INJURE /E/INJURE /E/INJURE /Dallas) Sks Yds /E/INJURE /E/INJURE	D-Hämst D-Hamst D-Hamst 1(-6) D-Hamstr 2(-8) Tkl/ Ls D-Groin D-Groin 1(-2) 3(-4) D-Elbow D-Elbow D-Elbow	ring ring ring 2 2 QB Prs 1	PBU 1 2	Company	PBU 1 1 1 1
W-@ NYG 11/24 W-Oak 11/28 L-@ Chi 12/9 L-GB 12/15 W-@ Was12/22 L-Phi 12/29 Totals Game L-SF 9/7 W-@ Ten 9/14 W-@ StL 9/21 W-NO 9/28 W-Hou 10/5 W-W Sea 10/12 W-NYG 10/19. L-Was 10/27 L-Ari 11/2 W-@ Jac (Lon) 1 W-@ NYG 11/23 L-Phi 11/27	20 ST 8 8 8 6 6 5	3 - INN INN INN INN INN INN INN INN INN I	7 ACTIV ACTIV 2 SERV 30 14 (I TT 11 ACTIV 9 10 11 10 8 SERV SERV SERV SERV SERV SERV SERV	/E/INJURE /E/INJURE /E/INJURE /E/INJURE /BASS /BASS /BASS /E/INJURE /E/INJURE /E/INJURE /E/INJURE /E/INJURE	D-Hämst D-Hamst D-Hamst 1(-6) D-Hamstr 2(-8) Tkl/ Ls D-Groin D-Groin 1(-2) 3(-4) D-Elbow D-Elbow D-Elbow D-Elbow D-Elbow	ring ring ring 2 2 QB Prs 1	PBU 1 2	Company	PBU 1 1 1 1
W-@ NYG 11/24 W-Oak 11/28 L-@ Chi 12/9 L-GB 12/15 W-@ Was 12/22 L-Phi 12/29 Totals Game L-SF 9/7 W-@ Ten 9/14 W-@ StL 9/21 W-NO 9/28 W-Hou 10/5 W-@ Sea 10/12 W-NYG 10/19. L-Was 10/27 L-Ari 11/2 W-@ Jac (Lon) 1 W-@ NYG 11/23	20 ST 8 8 8 6 6 5	3 - INN INN INN INN INN INN INN INN INN I	7 ACTIV ACTIV 2 SERV 30 14 (I TT 11 ACTIV 9 10 11 10 8 SERV SERV SERV SERV SERV SERV SERV	/E/INJURE /E/INJURE /E/INJURE /E/INJURE /Dallas) Sks Yds /E/INJURE /E/INJURE	D-Hämst D-Hamst D-Hamst 1(-6) D-Hamstr 2(-8) Tkl/ Ls D-Groin D-Groin 1(-2) 3(-4) D-Elbow D-Elbow D-Elbow D-Elbow D-Elbow	ring ring ring 2 2 QB Prs 1	PBU 1 2	Company	PBU 1 1 1 1



PRO: Datone Jones entered the NFL as a first round draft pick (26th overall) of the Green Bay Packers in 2013. He played in 59 games over four season for the Packers, and totaled 73 tackles with nine sacks and an interception. Green Bay declined to pick up Jones' fifth-year option on his rookie contract, and Jones signed with Minnesota to start the 2017 offseason. He was released before the first regular season game, and signed briefly with Detroit before joining San Francisco for three games, tallying six tackles for the 49ers. He comes to Dallas as a big body on the defensive line that can rotate at both defensive end and tackle under Rod Marinelli's defensive scheme. His ability to contribute on special teams, with two blocked field goals and a blocked PAT in his career, will be heavily valued as well.

TRANSACTION SUMMARY:

11/26/17: 10/24/17: 10/10/17: 3/14/17:

TRANSACTION SUMMARY:

1.1/26/17: Signed with Dallas.

1.0/24/17: Signed with San Francisco and released (11/21).

1.0/10/17: Signed with Detroit and released (10/18).

1.0/10/17: Signed with Detroit and released (9/8).

1.0/10/17: Signed with Minnesota and released (9/8).

1.0/10/17: Signed with Minnesota and released (9/8).

1.0/10/18: Drafted in first round (26th overall) by the Green Bay Packers.

1.0/18: Drafted in first round (26th overall) by the Green Bay Packers.

2.017 (Minnesota/Detroit/San Francisco):

2.016 (Green Bay):

2.016 (Green Bay):

2.016 (Green Bay):

2.017 (Winnesota/Detroit/San Francisco):

2.018 (Green Bay):

2.019 (Green Bay):

3.019 (Green Bay):

4.019 (Green Bay):

5.020
Blocked a field goal against St. Louis (10/11) in the regular season and in an NFC wild card game against Dallas (1/11/15).

2013 (Green Bay):

Appeared in all 16 games, totaling a career-best 3.5 sacks and 10 tackles with his lone career fumble recovery. Had a career-best 2.0 sacks against Philadelphia (11/10).

Blocked a PAT at Cincinnati (9/22).

COLLEGE:

A four-time letterman and three-year starter who appeared in 51 games with 43 starts during his career for the Bruins and finished with 148 tackles, 36.5 tackles for a loss, 13.5 sacks, five passes defensed, four forced fumbles and a fumble recovery.

Named second-team All-PAC 12 and Bruins Most Improved Player as a senior after leading the defensive line with 62 tackles and posting 6.5

Started all 14 contests, seeing time at end and tackle and led the team in sacks (3.0) and tackles for a loss (6.5) while leading the Bruins defensive line with 41 tackles in 2011 after redshirting one year.

Started all 13 games and earned Sophomore All-America honorable mention from CollegeFootballNews.com, finishing third on the team with 4.0

sacks and fourth on the squad with 11 tackles for a loss in 2009.

Appeared in 10 contests with two starts as a true freshman and was named to the Pac-10 All-Freshman Team by Rivals.com after registering 15 tackles on the season.

PERSONAL: Registered 91 tackles, 7.0 sacks, two fumble recoveries, nine quarterback hurries and three passes defensed as a senior at Compton, Calif., High School and was named second-team all-state by Cal-Hi Sports and a SuperPrep All-American.

As a junior, registered 60 tackles and four sacks

Also lettered four years in track and three years in basketball.

Earned his degree in history from UCLA.

JONES' NFL TOTALS **DEFENSE INTERCEPTIONS FUMBLES REC** Sks-QB TkI/ **GP-GS** Prs PBU AT TT **Lg** 0 TD **Year Team** ST Yds Ls FF No Yds TD No Yds Avg Avg Lg $0.\tilde{0}$ 0 2013 Green Bay...... 16-0 3 10 3.5(-16)0(0)7 0 0 0 0 $0.\tilde{0}$ 0 1 0 0 2 0 0 0 1(-2) 4(-7) 0 0 2014 Green Bay...... 13-3 16 5 _ 21 1.5(-7)4 1 18 18.0 18 0 0.0 2015 Green Bay...... 15-0 14 6 -20 3.0(-32)12 0 0 0 0.0 0 0 0 0 0.0 0 0 2016 Green Bay...... 15-4 17 5 22 1.0(-3) 2(-10) 12 2 0 0 0 0.0 0 0 0 0 0.0 0 0 2017 San Francisco 0.0(0)0(0 0 0.0 Totals62-7 22 79 9.0(-58) 7(-19) 6 0 18 18.0 18 0 0 0.0 0 Plavoffs 2013 Green Bay..... 1-0 0 0 0 0.0(0)0(0)0 0 0 0 0 0.0 0 0 0 0 0.0 N 0 _ 2014 Green Bay...... 2-0 3 1 _ 4 0.5(-2)0(0)2 0 0 0 0 0.0 0 0 0 0.0 0 0 1 1 0.0(0)1 2015 Green Bay......2-0 0 _ 1 0(0)0 0 0 0 0.0 0 0 0 0 0.0 0 0 3-0 2016 Green Bay..... 0(0)0.0 0 0 Totals 8 0.5(-2)0(0) 0 0.0 0 0 0 0.0



PRO: Justin March-Lillard originally signed with the Kansas City Chiefs as a rookie free agent following the 2015 NFL Draft. He injured his knee in the preseason of his rookie year and was placed on inured reserve, but came back strong in 2016 and was named a starter for Chiefs defense. He started the first five games on 2016, tallying 22 tackles and two pass breakups before breaking his hand and again going on the Reserve/Injured list. He was waived by Kansas City during final cuts in 2017, and was claimed by the Miami Dolphins, where he played in two games without recording any stats. Seattle claimed him off waivers, and he appeared in one game for the Seahawks earlier this season in a reserve role. A good athlete with quickness and the ability to read and diagnose plays, March-Lillard will be counted on to play in special teams packages and as a reserve linebacker for the Cowboys.

TRANSACTION SUMMARY:

10/11/17: Signed with Dallas.
10/7/17: Waived by Seattle.
9/26/17: Waived by Miami and acquired off waivers by Seattle (9/27).
9/2/17: Waived by Kansas City and acquired off waivers by Miami (9/3).
5/11/15: Signed with Kansas City as rookie free agent.
2017 (Kansas City/Miami/Seattle):

* Released by Kansas City during final cuts and was claimed off waivers by Miami, where he played in two games without tallying any stats for the Dolphins.

Released by Miami at the end of September and claimed by Seattle. Played in one game for the Seahawks without recording any stats. Signed with Dallas after his release from Seattle.

2016 (Kansas City):

Started five games for the Chiefs after winning a linebacker job in training camp, recording 22 tackles, one tackle for loss and two pass breakups before a broken hand landed him Reserve/Injured for the second straight season.

Tallied a career-best nine tackles against San Diego (9/11), before recording eight take downs and a tackle for loss at Houston (9/18) the

following week.

2015 (Kansas City):

 Signed with Kansas City as a rookie free agent but tore his meniscus in a preseason game and spent the year on Reserve/Injured.
 COLLEGE:
 Played in 46 games with 35 starts, recording 250 tackles, including 3.5 sacks and 14 tackles for loss in four seasons at Akron.
 Also had four interceptions, 14 pass breakups and two forced fumbles.
 Named a team captain as a senior and saw action in 11 games with 10 starts, finishing second on the team with 72 tackles, six tackles for Named a team captain as a serior and saw action in 11 games with 10 starts, informing second on the team in tackles with 80 and tied loss, eight breakups, two sacks, and two forced fumbles. Started all 12 games his junior campaign in 2013 and was named third-team All-MAC, finishing second on the team in tackles with 80 and tied for the team lead with three interceptions with 4.5 tackles for loss and one sack. Started 11 games and closed out the season third on the team in tackles, with 62, to go along with two tackles for loss and an interception as a sophomore in 2012. Played in all 12 games with two starts at linebacker as a freshman, registering 36 tackles.

PERSONAL:

PERSONAL:

Four-year letterwinner at Danville, Ill., High School where he earned first-team all-conference and all-area honors and was named all-area player of the year as a senior after he recorded 153 tackles.
 Also was a three-year letterwinner in basketball and a two-year letter-winner in baseball.

Earned his degree from Akron.

	MARCH-LILLARD'S NFL TOTALS																	
		DEFENSE					INTERCEPTIONS				FUMBLES REC							
v				Sks-	Tkl/	QB	DD11							١	w.,	_		TD
Year Team GP-GS	ST	AT	- 11	Yds	Ls	Prs	PBU	FF	No	Yds	Avg	Lg	TD	No	Yds	Avg	Lg	TD
2016 Kansas City 5-5	15	7 -	22	0.0(0)	1(-2)	0	2	0	0	0	$0.\overline{0}$	Ō	0	0	0	$0.\overline{0}$	Õ	0
2017 Miami2-0	0	0 -	0	0.0(0)	0(0)	0	0	0	0	0	0.0	0	0	0	0	0.0	0	0
Seattle 1-0	0	0 -	0	0.0(0)	0(0)	0	0	0	0	0	0.0	0	0	0	0	0.0	0	0
Totals 8-5	15	7 -	22	0.0(0)	1(-2)	0	2	0	0	0	0.0	0	0	0	0	0.0	0	0



PRO: Brian Price originally signed with the Green Bay Packers as a rookie free agent following the 2016 NFL Draft. He spent the majority of his rookie season on the Packers practice squad, except for a two-game stint on their active roster, where he appeared in one game. The Cowboys acquired Price off waivers following the final cuts of 2017. He will come in and look to plug a hole in the Dallas defensive line as a run-stopping nose tackle.

TRANSACTION SUMMARY:

Acquired off waivers by Dallas.
Waived by Green Bay.
Activated from the practice squad, waived (10/15) and signed to Green Bay's practice squad (10/18).

/2/17: /22/16: /3/16: Waived by Green Bay and signed to Green Bay's practice squad (9/4). Signed with Green Bay as a rookie free agent.

5/6/16:

2017 (Green Bay):

• Re-signed with Green Bay as a free agent and spent the entire offseason and training camp with the Packers before being waived at the final

Claimed off waivers by Dallas Sept. 3.

2016 (Green Bay):


Signed with the Packers as a rookie free agent but released on the final cut date. Added to the Packers practice squad for the first few weeks of the season before signing to the active roster for two games. Made his NFL debut against Detroit (9/25) and was released two weeks later. Re-signed to the Packers practice squad where he spent the remainder of the season.

COLLEGE:
Played three seasons at Texas-San Antonio on the defensive line starting 13-of-31 contests and accumulated 81 tackles, six tackles for loss,

- Played three seasons at Texas-San Antonio on the defensive line statistics.
 Started all 10 games played as a senior in 2015, totaling 33 tackles, two stops for losses and a sack.
 Played nine games with one start as a junior in 2014, recording 23 tackles, three for losses, two sacks and three quarterback hits.
 Appeared in all 12 games and made two starts as a sophomore in 2013, posting 25 tackles.
 Ranked second on the team as a true freshman at Hancock Junior Colleg in Santa Maria, Calif., with 61 tackles, including four for a loss, and a half sack, on his way to earning second-team All-Northern Conference honors.

 PERSONAL:
 Where he played defensive tackle and center and earned all-state, all-area and all-conference.
- ence honors as a junior and senior...
- Earned two letters in track and field in shot put and discus.
- Earned his degree in communications from Texas-San Antonio.

						PRI	CE'S	S NF	L TO	TAL	S								
DEFENSE Sks- Tki/ QB								IN	TERCEP	TIONS	3		FU	MBLES	REC				
Year Team 2016 Green Bay	GP-GS 1-0	ST 0	AT 0 -	TT 0	Yds 0.0(0)	Ls 0(0)	Prs 0	PBU 0	FF 0	No 0	Yds 0	Avg 0.0	Lg 0	TD 0	No 0	Yds 0	Avg 0.0	Lg 0	TD 0



PRO: Daniel Ross originally signed with the Houston Texans as a college free agent in the 2017 offseason after spending two seasons in the CFL. Ross played for the Edmonton Eskimos in 2014 before missing the 2015 season with an injury. He returned to Edmonton in 2016 but played in only one game with the team. Houston signed Ross following the 2017 draft, but he was released at the conclusion of training camp. He signed with Houston's practice squad and then to the Detroit Lions practice squad before landing with Kansas City's practice squad. Ross is a big body at defensive tackle and will provide Dallas with another option in their d-line rotation.

TRANSACTION SUMMARY:

Attended Jefferstontown High School in Louisville, Ky., where he began playing football as a sophomore.
Was also a standout basketball player, and at one time was ranked as the No. 2 forward/center prep prospect in the state of Kentucky.





ONE COWBOYS WAY 🛪 FRISCO, TEXAS 75034 🖈 P:972.497.4959 🖈 WWW.DALLASCOWBOYS.COM

2017 PLAYER BIO UPDATES Week 17 at Philadelphia Eagles

76 Richard Ash, DT Tackles Sks/ TkI/ QB Prs PBU FF-FR Solo Asst -Tot 2bY Loss Last Week INACTIVE/INJURED-Shoulder 2017..... 2(-5) 3(-6) 14 10 19 Career 9 • Signed to the active roster Oct. 21. at San Francisco (10/22) Played in the line rotation and had one tackle, one pressure and a breakup. at Washington (10/29) Had one tackle and one for a loss. vs. Kansas City (11/5) Added a pressure. at Atlanta (11/12) Had a pair of tackles. vs. Philadelphia (11/19) Notched two tackles, one for a loss, and vs. L.A. Chargers (11/23) Logged two tackles. vs. Washington (11/30) Added two tackles. at N.Y. Giants (12/10) Started his first career game with David Irving (concussion) inactive and had a season-high four tackles.

- at Oakland (12/17) Started in place of Irving and assisted on a tackle and had one pressure. vs. Seattle (12/24) Inactive/Injured-Shoulder
- Spent the first six weeks of the 2017 season on Dallas' practice Signed with Dallas at the end of 2016 off Jacksonville's practice
- squad and played in the season finale. Signed with Jacksonville as a rookie free agent following the 2015
- NFL Draft and spent a majority of his rookie season on the practice squad.

33 Chidobe Awuzie, CB Tackles Solo Tot **PBU** FF-FR Asst -Prs Last Week 5 24 **2017**......18

- vs. N.Y. Giants (9/10) Made his NFL debut on defense and special teams and had four tackles. at Denver (9/17) Made his first career start but suffered a hamstring
- injury early that sidelined him for a majority of the contest
- at Arizona (9/25) and vs. L.A. Rams (10/1) Inactive/Injured-Hamstring. vs. Green Bay (10/8) Saw time at safety and finished with two stops. at San Francisco (10/22), at Washington (10/29), vs. Kansas City (11/5) and at Atlanta (11/12) Inactive/Injured-hamstring. vs. Phaesial teams
- on special teams
- vs. Washington (11/30) Started at corner and notched three tackles and his first three career pass breakups. at N.Y. Giants (12/10) Started at corner and had four tackles with
- two breakups, one resulting in a Sean Lee interception to seal the win. at Oakland (12/17) Logged six tackles, one breakup and forced his
- first career fumble in the start.
- vs. Seattle (12/24) Added five tackles.
- Drafted in the second round (60th overall) in 2017 by Dallas.
- Played all defensive back positions for the Colorado Buffaloes.
- Started 41-of-47 collegiate games played.

5 Dan Bailey, K											
	Scorin	g			Ki	-	Ret				
PAT Last Week0-0 201726-27 Career276-277	FG 4-6 15-19 186-210	Lng 51 56 56	Pts 12 71 834	No 5 54 547	Yds 325 3,480 35,368	TB 5 31 295	Opp Ret 0 23 251	Yds 0 501 5,501			
Field Goals 11-19 Last Week	20-29 0-0 3-3 42-43		2-3 4-5 60-63	40-49 0-1 4-5 52-59	50 + 2-2 3-5 27-4		Total 4-6 15-19 86-210	Pct 66.7 78.9 88.6			
Solo Career 9		- T	cial Tea ot 4		FR B	P	BFG	ВХР			

Selected as a team captain for the 2017 season.

vs. N.Y. Giants (9/10) Hit four field goals for the ninth time in his career - the most in team history and tied for fourth since 2011. It was his 27th game with at least three field goals made - the most in team history and fourth by a kicker since 2011. Hit his lone PAT try and had four touchbacks on six kickoffs.

at **Denver** (9/17) Tied his career long with a 56-yard field goal. at **Arizona** (9/25) Hit all four PATs.

vs. L.A. Rams (10/1) Played in his 100th career game and hit all three PAT tries and one field goal attempt (34 yards). His 177 field goals made are tied for third by an NFL kicker through 100 games. vs. Green Bay (10/8) Hit four PATs and his lone field goal try (43). at San Francisco (10/22) Hit two PATs before a groin injury sidelined him for the game Pacame the third Dallac Courbox, second kicker

him for the game. Became the third Dallas Cowboy - second kicker - to reach 800 career points.

at Washington (10/29), vs. Kansas City (11/5), at Atlanta (11/12) and vs. Philadelphia (11/19) lnactive/injured-groin.

vs. L.A. Chargers (11/23) Kicked off twice with one touchback. vs. Washington (11/30) Hit all five PATs, his lone field goal try (24) and had four touchbacks on seven kickoffs.

at N.Y. Giants (12/10) Went one-of-three on field goals, making from 21 and missing from 53 and 50. Also missed his first career PAT try, snapping a streak of 273 made

at Oakland (12/17) Had two field goals (45 and 19) and two PATs.

vs. Seattle (12/24) Went four-of-six on field goals, making from 34, 51, 51 and 39, while missing from 34 and 48. Also had touchbacks and the kills of the seatch. on all five kickoffs.

Is the second on the NFL's all-time field goal percentage list:

Player	FGM	FGA	Pct.
Justin Tucker (2012-17)	200	222	90.1
Dan Bailev (2011-17)	186	210	88.6
Stephen Gostkowski (2006-17)	339	387	87.6
Stephen Hauschka (2008-17)		249	87.1
Robbie Gould (2005-17)		372	86.8
Robbie Gould (2005-17)	323	372	86.8

 Has the club record for field goals made (186): All-Time Dallas Cowboys Field Goals

<u>Player</u>	<u>FGM</u>	FGA	Pct.
Dan Bailey	186	210	88.6
Rafael Septien	162	226	71.7
Chris Boniol	81	93	87.1
Richie Cunningham	75	94	79.8
Mike Clark	69	119	58.8

Dan Bailey, cont.

• Is third on the Cowboys all-time scoring chart:

All-Time Dallas Cowboys Points Scored

Points <u>Player</u> <u>Years</u> Emmitt Smith986 Rafael Septien874 1990-02 1978-86 Dan Bailey...... 834 2011-17 Tony Dorsett.....516 1977-87

In his first 100 games, made 177 field goals - tied for third by a kicker through his first 100 games:

Player	FGM	FGA	Pct.
Jan Stenerud (1967-74)	180	273	65.9
Mike Vanderjägt (1998-04)	179	205	87.3
Dan Carpenter (2006-17)	177	210	84.3
Dan Bailey (2011-17)	177	197	89.8

 Led the team in scoring for the sixth overall and sixth consecutive season, finishing 2016 with 127 points.

Elected as a team captain for the 2016 season. His 30 field goals made in 2015 are fourth in a season in team history and second in his career and his 93.8 field goal percentage (30-of-32) is tops in his career, second in team history. Tied with Josh Brown for the lead in field goal percentage in 2015. Selected to his first career Pro Bowl in 2015.

- Selected as a team captain for the 2015 season. Selected to the PFWA All-NFC Team. Hit 56 PATs in 2014 to tie Danny Villanueva (1966) for third in a season in team history.
- Selected as a team captain for the 2014 season
- Signed a seven-year contract extension through 2020.

- Chosen as a team captain for the 2013 season.
 Converted 93.3% (28-of-30) of his field goal tries in 2013, setting
- Went 29-of-31 on field goals in 2012 then second in team history and tied for second in the NFL in 2012 in field goal percentage (93.5). Selected to the All-Rookie team by Pro Football Writers of America.
- Connected on 32-of-37 field goals as a rookie, setting a club rookie record for most field goals made in a season and tying Chris Boniol for second all-time in team history. His 37 attempts tied Richie Cun-

Made six field goals in a game (vs. Washington, 9/26/11) - a single-game club rookie record for field goals and second all-time (behind Popilar accord)

hind Boniol's seven).

 In 2011 had streak of 26 consecutive field goals made to tie for second in Cowboy history - tops among rookies. From 2013-14 established the club record with 30 straight field goals made. Then had a streak of 21 straight from 2014-15:

Consecutive Fig	eld Goals by a (Cowboy
<u>Player</u>		
Dan Bailey	30	2013-14
Chris Boniol	27	
Chris Boniol	26	1995
Dan Bailey*	26	2011
Dan Bailey	21	2012-13
Dan Bailey	21	2014-15
Richie Cunningha	ım*18	1997
Nick Folk	16	2008-09
* ind	licates rookie	

 One-of-four rookie free agents to make the team in 2011, along with LB Alex Albright, C/G Kevin Kowalski and RB Phillip Tanner.

Was an individual state champion golfer at Southwest Covenant in Mustang, Okla.

		11	Cole	В	ea	sle	y, WF	?			
Last Week 2017 Career	2 36	Yds. 12 314	eceivin Avg. 6.0 8.7 10.2	ي Lg	!	TD 0 4 20	Att.	Rus Yds.	J	Lg 7	TD
Last Week	No.	Pu	nt Retu Avg.		Lg	TD	No.	Kickoff Yds.		ıs	TD
2017 Career		19 159	9.5 5.9	5 34	15 22	0	1	11	11.0	11	0
Career	Att 1	Com 0	Yds 0	P	ssing ct).0	TD	Int 0	Lng O	Sk/Yd		tng 39.6

• Third on the team with four touchdown catches. **vs. N.Y. Giants (9/10)** Caught three passes for 32 yards - all three converting first downs, including two on third down.

at Denver (9/17) Caught four passes for 33 yards.
at Arizona (9/25) Caught one pass for four yards.
vs. L.A. Rams (10/1) Had three receptions for 17 yards.
vs. Green Bay (10/8) Logged his fifth career multi-touchdown game, catching two on four receptions for 23 yards.
at San Francisco (10/22) Caught one pass for 24 yards.
at Washington (10/29) Had eight yards on two receptions.
vs. Kansas City (11/5) Caught four passes for 24 yards with two touchdowns - sixth career multi-receiving touchdown of his career.

touchdowns - sixth career multi-receiving touchdown of his career, second this season

second this season.

at Atlanta (11/12) Caught two passes for 23 yards.

vs. Philadelphia (11/19) Had two receptions for seven yards.

vs. L.A. Chargers (11/23) Caught two balls for 19 yards.

vs. Washington (11/30) Had a pair of catches for 14 yards.

at N.Y. Giants (12/10) Caught three passes for 59 yards, including a career-long 54-yarder that set up Dallas' go-ahead touchdown. Also returned two punts for 19 yards.

at Oakland (12/17) Had a 15-yard reception.

vs. Seattle (12/24) Caught two passes for 12 yards.

• In 2016 led the team with career-highs in catches (75) and receiving

 In 2016 led the team with career-highs in catches (75) and receiving yards (833). Second with five receiving scores, tying his carer-best. Also tops, fourth in the NFL, with 51 receiving first downs.

Had then career-highs in receptions (52 - tied for second), yards

(536 - third) and touchdowns (five - team-high) in 2015.
Set then career-highs with 420 yards and four touchdowns in 2014.
Saw extended playing time in 2013, rotating as the team's third receiver and started the first three games of his career, catching 39 passes for 368 yards with a pair of touchdowns.

Finished his rookie season with 15 catches for 128 yards.

Was the only rookie free agent to make the active roster out of training camp in 2012.

Played four years at Southern Methodist University in Dallas, Texas.

75 Byron Bell, T

vs. N.Y. Giants (9/10) Made his Cowboys debut playing on field goal

at Denver (9/17), at Arizona (9/25) vs. L.A. Rams (10/1) and vs. Green Bay (10/8) Played on field goal units. at San Francisco (10/22), at Washington (10/29) and vs. Kansas City (11/5) Inctanced in at left tookle in the fourth quantum the contract of the

at Atlanta (11/12) Stepped in at left tackle in the fourth quarter with

Chaz Green struggling.

vs. Philadelphia (11/19) Had his first start as a Cowboy, starting in place of Tyron Smith (groin). Helped Alfred Morris rush for 91 yards on 17 carries (5.4)

vs. L.A. Chargers (11/23) Did not play.
vs. Washington (11/30), at N.Y. Giants (12/10) and at Oakland
(12/17) Played on the field goal unit, and stepped in for Smith (knée) in the second half of the Raiders game.

vs. Seattle (12/24) Stepped in for Smith (knee) early in the first quarter and finished the game, helping Dallas rush for a 4.3-yard

average.

Signed a one-year contract as an unrestricted free agent with Dallas for 2017

Spent 2015-16 in Tennessee, starting all 16 games in 2015 and

spending 2016 on IR with an ankle injury.
Played in 62 games with the Panthers, starting 56 and had three starts in three playoff games in four years (2011-14)

Signed with Carolina as a rookie free agent in 2011.

	23 Bené Benwikere, CB												
Last Week	Solo	Tackles Asst –	Tot	Sks/ Yds	Tkl/ Loss	QB Prs	PBU	FF-FR					
2017 Career	89	20 –	109	1.0(-9)	4(-9)	2	21	0-1 2-4					

		Inte	rception	18		Fumble Recoveries					
	No.	Yds.	Ävg.	Lg	TD	No.	Yds.	Avg.	Lg	TD	
Last Game											
2017						1	0	0.0	0	0	
Career	2	1	0.5	1	Ω	4	6	15	6	Ω	

vs. N.Y. Giants (9/10) and at Denver (9/17) Inactive. at Arizona (9/25) Made his Cowboys debut on special teams. vs. L.A. Rams (10/1) and vs. Green Bay (10/8) Played on special

at San Francisco (10/22) Played on defense and special teams. at Washington (10/29) Recovered a fumble on kick coverage.

vs. Kansas City (11/5), at Atlanta (11/12) and vs. Philadelphia

(11/19) Played on special teams.

vs. L.A. Chargers (11/23) and vs. Washington (11/30) Inactive.
at N.Y. Giants (12/10), at Oakland (12/17) and vs. Seattle
(12/24) Played on special teams.

Acquired by Dallas in a 2017 trade with Cincinnati on the final cut date for a 2019 draft pick.

Signed with Cincinnati in 2017 after spending the first three years of his career in Carolina.

Tallied 109 tackles, one sack, 21 breakups, two interceptions, three fumble recoveries and two forced fumbles, starting 14-of-27 games for the Panthers

Selected in the fifth round (148th overall) by Carolina in 2014.

30 Anthony Brown, CB										
	Solo		Tot	Y	ks/ ds	Tkl/ Loss	QB Prs	PBU	FF-FR	
Last Week 2017 Career	40	2 – 11 – 31 –				2(-3) 4(-12)	1	10 18	1-0 2-0	
Interceptions Fumble Recoveries No. Yds. Avg. Lg TD No. Yds. Avg. Lg TD										
Last Week 2017 Career	2	16 16	8.0 5.3		0					
Special Teams Solo - Asst – Tot FF FR BP BFG BXP										
Last Week 2017 Career			_ _	3 7	1					

• Second on the team with 10 breakups. **vs. N.Y. Giants (9/10)** Saw time in nickel packages and took over for Orlando Scandrick (hand), finishing with one tackle and the first

takeaway of the season for Dallas (interception).

at Denver (9/17) Logged seven tackles and a breakup.

at Arizona (9/25) Had three stops on defense and one on special teams.

vs. L.A. Rams (10/1) Notched five tackles, one for a loss and a

vs. **Green Bay (10/8)** Added four tackles.

at **San Francisco (10/22)** Notched six tackles.

at **Washington (10/29)** Had four tackles with one on special teams.

vs. **Kansas City (11/5)** Logged four stops.

at **Atlanta (11/12)** Notched four tackles and two breakups, including one that was intercepted by Xavier Woods.

vs. Philadelphia (11/19) Had three tackles, a breakup and a hurry.
vs. L.A. Chargers (11/23) Added a pair of tackles.
vs. Washington (11/30) Played as a reserve and notched his 100th

career tackle, finishing with one, along with a breakup and an inter-

ception.

at N.Y. Giants (12/10) Added one tackle and a breakup.

at Oakland (12/17) Had four tackles, three breakups and forced a fumble on special teams. vs. Seattle (12/24) Assisted on a pair of tackles.

Finished his rookie season sixth on the team with 56 tackles and fourth with eight breakups

Drafted in the sixth round (189th overall) of the 2016 NFL Draft. Started each of his final 34 games at Purdue.

85 Noah Brown, WR

						,			
	Rec.		ceiving Avg.		TD	Att.	shing Avg.	Lq	TD
Last Week			•	٠			•	•	
2017	1	33	83	1/	Λ				

vs. N.Y. Giants (9/10) Inactive. at Denver (9/17) Made his NFL debut on offense and special teams. at Arizona (9/25) Had his first career catch - a 13-yarder. vs. L.A. Rams (10/1) Played on offense and special teams. vs. Green Bay (10/8) Inactive. at San Francisco (10/22) and at Washington (10/29) Played on offense and special teams.

vs. Kansas City (11/5) Inactive/Injured-Thigh.
at Atlanta (11/12) Saw time on offense and special teams.
vs. Philadelphia (11/19) Caught one pass for 14 yards.
vs. L.A. Chargers (11/23) Played on offense and special teams.
vs. Washington (11/30) Had a catch for -2 yards.
at N.Y. Giants (12/10) Played on offense and special teams.

at Oakland (12/17) Caught an eight-yard pass. vs. Seattle (12/24) Had his first career start as the team opened with three receivers.

Drafted in the seventh round (239th overall) in 2017 by Dallas.

Played just two years at Ohio State, missing one year with a broken leg. Started 12 of the 24 games he played and caught 33 passes for 411 yards with seven touchdowns.

		88	B Dez	Br	yant,	WF	?			
Last Week 2017 Career	66		eceiving Avg. 14.7 12.3 14.1	Lg 33 50t 85t	TD 0 6 73	Att. 1 6	Yds.	Avg. -4.0 -0.5	Lg -4 6	TD 0 0
Career	No. 42		nt Returi Avg. 9.1	FC L	.g TD 3t 2	No. 15	Kickoff Yds. 348		Lg 43	TD 0
Career	Att	Com 1	Yds 10	Pass Pct 100.0	ΤD	Int O	Lng 10t	Sk/Yd		tng 47.9

· Leads the team with 66 catches, 815 yards and six touchdown receptions.

Became the club's leader in career touchdown receptions in the game against Washington (11/30).
vs. N.Y. Giants (9/10) Caught two passes for 43 yards.
at Denver (9/17) Caught seven passes for 59 yards - both second on the team - with a touchdown.
at Arizona (9/25) Played in his 100th career game, catching two passes for 13 yards and a touchdown.

passes for 12 yards and a touchdown. Has the sixth-most receiving touchdowns (69) through a player's first 100 games in NFL history.

vs. L.A. Rams (10/1) Led the team with 5 catches for 98 yards.

vs. Green Bay (10/8) Had five catches for 52 yards and a touchdown. Moved into fifth in team history in receptions and became the

second Dallas Cowboy with 70 career touchdown catches. at San Francisco (10/22) Moved into third in team history with 490 career catches, finishing with a team-best seven receptions for 63 yards (second) and a touchdown. Tied Bob Hayes (71) for the most

yards (second) and a touchdown. Hed Bob Hayes (71) for the most receiving touchdowns in team history.

at Washington (10/29) Had four receptions (team-high) for 39 yards.

vs. Kansas City (11/5) Reached 500 career catches (third Dallas Cowboy) and 7,000 career receiving yards (sixth Dallas Cowboy), finishing with six receptions for 73 yards. Reached 500 catches in 105 career games - fastest Cowboy to 500.

at Atlanta (11/12) Caught four passes for 39 yards.

vs. Philadelphia (11/19) Had team-highs for catches (eight) and yards (63)

vs. L.A. Chargers (11/23) Caught three passes for 37 yards.
vs. Washington (11/30) Caught five passes for 61 yards with a touchdown to pass Bob Hayes (71) for the top spot on the club's

career touchdown receptions list.

at N.Y. Giants (12/10) Caught three passes for 73 yards, including a 50-yard scoring catch-and-run. It was his 10th touchdown catch of at least 50 yards - fourth in team history. Moved into fifth in team history in receiving yards, passing Bob Hayes (7,295).

at Oakland (12/17) Caught two passes for 59 yards and had a rush

for -4 yards

vs. Seattle (12/24) Caught three passes for 44 yards.

In 2016 led the team with eight touchdown catches, was second with 796 yards and third with 50 catches.

Named to his third Pro Bowl as a replacement for Julio Jones

NFL Receiving Leade Touchdowns Since 2012	ers
Player 1. Dez Bryant	<u>TDs</u> 58 57
Jimmy Graham A.J. Green Demaryius Thomas	50

 Was limited to nine games in 2015 after breaking a bone in his foot in Week 1 and caught 31 passes for 401 yards with three scores.

• Underwent surgery to repair the bone in his foot on Sept. 14, missed the next five games, returned for eight then landed on Reserve/Injured on Dec. 30.

Demaryius Thomas50

■ Led the team in receptions (88 - 12th in the league), receiving yards (1,320 - eighth) and touchdowns (16 - career-high, club record and tops in the NFL) in 2014.

Was named to the PFWA All-NFL and All-NFC teams

Was voted to the 2014 AP All-Pro team.

Earned his second consecutive trip to the Pro Bowl in 2014.

Established a single-season club record with 16 touchdown catches:

Dez Brvant, cont.

Cowboys Receivers 10-plus TDs (Season)

<u>Player</u>	<u>TDs</u>	<u>Year</u>	<u>Player</u>	<u>TDs</u>	<u>Year</u>
Dez Bryant	16	2014	Bob Hayes	12	1965
Terrell Owens	15	2007	Lance Kentzel	12	1969
Frank Clarke	14	1962	Dez Bryant	12	2012
Bob Hayes	13	1966	Miles Áustin	11	2009
Terrell Ówens	13	2006	Laurent Robinson	11	2011
Dez Bryant	13	2013			

• In 2014 topped 1,000 yards for the third time overall (tied for third

in team history) and consecutive (second).

• Also reached 10 touchdowns - his third straight - to tie Terrell Owens

for second in team history.

• Earned his first trip to the Pro Bowl in 2013, finishing with team and career-highs in receptions (93) and touchdowns (13) with a team-high 1,233 yards.

Led the team with 1,382 receiving yards with 12 touchdown receptions while his 92 catches were second on the team in 2012.

Is third in team history in receptions (528):

Player	Rec	Year	Player	Rec	Year
Jason Witten	1,150	2003-17	Emmitt Smith	486	1990-02
Michael Irvin	750	1988-99	Tony Hill	479	1977-86
Dez Bryant	. 528	2010-17	Tony Dorsett	382	1977-87
Drew Pearson		1973-83	Bob Hayes	365	1965-74

 Reached his 400th catch in his 80th career game - the fastest of the previous five Cowboys to the mark:

<u> </u>	Games
Deź Bryant	80
Jason Witten	91
Michael Irvin	93
Tony Hill	118
Drew Pearson	
Emmitt Smith	

Reached his 500th catch in his 105th career game - the fastest of the previous three Cowboys to the mark:

Player	Games
Deż Bryant	105
Jason Witten	107
Michael Irvin	108

His 224 receiving yards against New Orleans (12/23/12) established a single-game career-high, were fourth in team history and fifth in the NFL in 2012:

<u>Player</u>	<u>Yards</u>	Opp(Date)
Miles Austin	250	@KC (10/11/09)
Bob Hayes	246	@Was (11/13/66)
Frank Clarke	241	WAS (9/16/62)
Dez Bryant	224	NO (12/23/12)
Lance Rentzel	223	WAS (11/19/67)

 Ranks fourth, tied for seventh and 10th in team history for single-season receiving vards - 1.382 (2012), 1.320 (2014) and 1.233 (2013):

OUT TOOUTH	- Julius - 1	JOE (EUI)	_,, _,	i, ana <u>1,</u> 200	(-010)
Player		Year	Player	Yards	Year
Michael Irvin	1,603	1995	Miles Austin	1,320	2009
Michael Irvin	1,523	1991	Dez Bryant	1,320	2014
Michael Irvin	1,396	1992	Michael Irvin	1,241	1994
Dez Bryant	1,382	2012	Dez Bryant	1,233	2013
Terrell Owens	1,355	2007	Bob Hayes	1,232	1966
Michael Irvin	1,330	1993	,		

First in team history with 73 career receiving touchdowns.

<u>Player</u>	<u>TDs</u>	<u>Years</u>	<u>Player</u>	<u>TDs</u>	<u>Years</u>
Dez Bryant		2010-17	Frank Clarke	50	1960-67
Bob Hayes	71	1965-74	Drew Pearson		1973-83
Jason Witten	68	2003-16	B. Joe DuPree		1973-83
Michael Irvin	65	1988-99	Terrell Owens		2006-08
Tony Hill	51	1977-86	Miles Austin	34	2006-13

 Reached 50 career touchdowns in 70 career games, second in team history and seventh in league history.

Dai	ias cuwbuys			NFL	
<u>Player</u>	Years	<u>Games</u>	<u>Player</u>		Games
Bob Hayes	1965-74	66	Lance Alworth	1962-72	54
Dez Bryant	2010-14	70	Randy Moss	1998-2012	59
Frank Clarke	1960-67	93	R. Gronkowski	2010-14	59
Michael Irvin	1988-99	109	Jerry Rice	1985-04	61
Tony Hill	1977-86	129	T. McDonald	1957-68	63
Jason Witten	2003-14	170	Bob Hayes	1965-75	66
			Dez Brvant	2010-14	70

 For his career, has 18 100-yard receiving games, with his last coming at Pittsburgh (11/13/16) with 116 yards:

Yards	Opp.	Date	Yards	Opp.	Date
224	vs. NO	12/23/12	114	at Phi	12/14/14
158	at Jac	11/9/14	113	vs. Phi	10/30/16
153	vs. GB	12/15/13	110	vs. NYG	10/28/12
151	vs. NYG	10/19/14	110	at Phi	10/20/13
145	vs. Cle	11/18/12	105	vs. Chi	10/1/12
145	vs. Was	11/22/12	104	at NYG	11/14/10
141	at KC	9/15/13	104	vs. Phi	11/8/15
141	vs. Den	10/6/13	103	at Tenn	9/14/14
116	at Pit	11/16/16	102	at Was	9/18/16

 Reached 5,000 career yards with 73 against Philadelphia (11/27/14). Did it in 71 games - the third-fastest Cowboy to 5,000 yards:

Player	Game
Bob Haves	65
Michael Irvin	70
Dez Bryant	71

Finished second on the team in receptions (63), receiving yards (928) and touchdowns (seven) in 2011.

Recorded 45 catches (good for fourth on the team) for 561 yards (third) and six receiving touchdowns (third) while playing in only 12 games as a rookie in 2010.
His 45 catches were second among rookies in club history while his

touchdown catches were third and his receiving yards fifth.

Had two punt returns for touchdowns, finishing with a 14.3 average

on 15 returns as a rookie. Became the fifth club rookie with a punt return for a touchdown, just the second with two and the fifth overall with more than one in a season.

Was placed on Reserve/Injured on December 8, 2010 after fracturing the fibula in his right leg at Indianapolis and undergoing surgery on December 6.

Drafted in the first round (24th overall) of the 2010 NFL Draft out of Oklahoma State.

 Dallas traded their 27th overall pick along with their third round choice to New England to land the receiver and a fourth round pick.

19 Brice Butler, WR

	Receiving					Rushing			
Rec	. Yds.	Avg.	Lg	TD	Att.	Yds.	Avg.	Lg	TD
Last Week		ا آ	NAČTI	VE/INJU	RED-Foot		-	•	
2017 13	267	20.5	53	2					
Career 71	1,127	15.9	67	7					

vs. N.Y. Giants (9/10) Caught a 30-yard pass to set up a field goal. at Denver (9/17) Played in his 50th career game and caught a pass for 18 yards.

at Arizona (9/25) Caught two balls for a career-high 90 yards with a 37-yard touchdown catch.

vs. L.A. Rams (10/1) Caught two passes for 12 yards with a 10-yard touchdown. Topped 1,000 yards for his career.
vs. Green Bay (10/8) Had 57 yards on two catches. at San Francisco (10/22) and at Washington (10/29) Played on

offense with no catches

vs. Kansas City (11/5) Caught one pass for six yards. at Atlanta (11/12) Had a 30-yard reception. vs. Philadelphia (11/19) Nabbed two passes for 19 yards.

vs. L.A. Chargers (11/23) Had one catch for five yards. vs. Washington (11/30) Played on offense. at N.Y. Giants (12/10) and at Oakland (12/17) Inactive/Injured-Foot.

vs. Seattle (12/24) Inactive/Injured-Foot.
Played in all 16 games for the first time in his career in 2016 and caught 16 passes for 219 yards and three scores.

Played in seven games with two starts in 2015, catching 12 passes for 258 yards.

Traded from Oakland on Sept. 16, 2015 for 2016 draft picks.

Played in 15 games for Oakland in 2014 and caught 21 passes for 280 yards with two scores.

In 10 games with two starts as a rookie in 2013, caught nine passes for 103 yards.

Played his final collegiate year at San Diego State after transferring from USC.

Drafted in the seventh round (209th overall) of the 2013 Draft by Oakland.

97 Taco Charlton, DE

Solo	Tackles Asst –	Tot	Sks/ Yds	Tkl/ Loss	QB Prs	PBU	FF-FR
Last Week1	0 –	1	1.0(-4)		2		
2017 12	4 –	16	3.0(-14)	1(-1)	10	1	1-0

vs. N.Y. Giants (9/10) Made his NFL debut in the line rotation. at Denver (9/17) Had his first career stats - a tackle, one tackle for at Deriver (9/17) Had his first career stats - a tackie, one tack a loss and a pressure.

at Arizona (9/25) Logged a tackle.

vs. L.A. Rams (10/1) Assisted on a tackle.

vs. Green Bay (10/8) Played on defense.

at San Francisco (10/22) Had two pressures and a breakup.

at Washington (10/29) Posted one tackle.

vs. Kansas City (11/5) Logged the first sack of his career to go with one tackle

at Atlanta (11/12) Had one tackle.

vs. Philadelphia (11/19) Logged four tackles.

vs. L.A. Chargers (11/23) Played on defense.

vs. Washington (11/30) Posted two tackles, one sack and forced his first career fumble

at N.Y. Giants (12/10) Notched three tackles with two hurries.
at Oakland (12/17) Logged three pressures.
vs. Seattle (12/24) Had a tackle, one sack and two hurries.

• Drafted in the first round (28th overall) by Dallas in 2017.

Started 15 of the 46 games he played at Michigan and tallied 18.5 sacks, 27.5 tackles for losses, 94 tackles and 16 hurries.

71 La'el Collins, T

vs. N.Y. Giants (9/10) Made his first career pro start at right tackle after playing the previous two seasons at left guard. Helped Ezekiel Elliott rush for 104 yards on 24 carries as Dak Prescott was sacked just once on 40 drop backs. The offense controlled the clock for 34:14 and was eight-of-15 (53.3%) on third down.

at Denver (9/17) The offense struggled as Elliott rushed for eight yards on nine runs and Prescott attempted a career-high 50 passes. at Arizona (9/25) The offense rushed 26 times for 99 yards with two

touchdowns (Prescott 10 yards and Elliott eight) while giving up one sack on 19 drop backs

vs. L.A. Rams (10/1) Blocked for a run game that averaged 7.0 yards-per-carry (27 for 189) with one score as Prescott was sacked

twice on 38 drop-backs, throwing three touchdowns on 36 attempts.

vs. Green Bay (10/8) The ground game finished with 163 yards on 35 carries (4.7) as Elliott had his second 100-yard game of the season (116). Prescott was sacked just once on 37 drop backs and the team had the ball for 35:06.

at San Francisco (10/22) Dallas put up 501 yards of offense (265 on the ground) for the most since totaling 512 against Washington (1/3/16). It was the 20th time in team history the team reached 500 yards. Elliott rushed for a season-high 147 yards with two scores as Prescott added a third rushing score. The line also did not yield a sack on 27 pass attempts, including two by Cooper Rush, who made his NFL debut in the fourth quarter.

at Washington (10/29) Blocked for Elliott's career-high 33 carries for 150 yards with two touchdowns as the offense rushed 39 times

for 169 yards (4.3)

vs. Kansas City (11/5) Blocked for 131 rushing yards and two touchdowns as Prescott threw for 249 yards with a pair of scores. The offense reached 28 points for the sixth straight games - the second six-game streak in club history. at Atlanta (11/12) Blocked for Alfred Morris' 4.8 yard-per-carry av-

erage and Prescott's 42 rushing yards and a rushing score as the quarterback was also sacked a career-high eight times.

vs. Philadelphia (11/19) Helped Morris average 5.4 yards-per-carry

vs. L.A. Chargers (11/23) The running game averaged 4.0 yardsper-carry (20 for 79) with one touchdown and Prescott completed 74.1% (20-of-27) with two sacks and two interceptions.

vs. Washington (11/30) Helped block for Morris' 14th career 100-yard game (127 yards - fourth in his career) as the club averaged 4.3 yards-per-carry (42 for 182). The offense allowed just one sack

23 dropbacks at N.Y. Giants (12/10) Blocked for Prescott's career-high 332 yards with three touchdowns on 20-of-30 passing. The offense did not yield a sack as Prescott had three touchdowns of 20-plus yards and two of 50-or-more (50, 81).

at Oakland (12/17) Helped block for a pair of rushing touchdowns

as the club rushed 31 times for 126 yards (4.1) and had the ball for

vs. Seattle (12/24) Helped the offense rush for a 4.3-yard average.

In 2016 placed on Reserve/Injured with a toe injury on Oct. 5.
As a rookie in 2015, earned the starting left guard job in Week 6 and started 11 of the 12 games he played.
One of just two rookie free agents (Lucky Whitehead) to make the active roster out of 2015 training camp.
Started at left guard (sophomore) then at left tackle (junior and second for a left suited State).

nior) for Louisiana State.

Played in 45 games with 38 starts through his collegiate career.

	96 Maliek Collins, DT											
Last Week	Solo	Tackles Asst –	Tot		ks/ ds	Tkl/ Loss	QB Prs 2	PBU	F	F-FR		
2017 Career	12	5 – 18 –	17 48	2.5(7.5(-15) -51)	1(-2) 3(-6) 4(-9)	24 38			0-2 1-3		
Last Week	No.	Interd Yds.	eption Avg.	ıs Lg	TD	F No.	umble F Yds.	Recove Avg.		TD		
2017 Career						2	6 6	3.0 2.0	6 6	0		

• Third on the defense with 24 pressures and fifth with 2.5 sacks. vs. N.Y. Giants (9/10) Had one tackle, a pressure and a half sack. at Denver (9/17) Recovered a fumble that led to a touchdown while adding two tackles and a pressure.

adding two tackles and a pressure.

at Arizona (9/25) Logged three tackles, two sacks - his second career multi-sack game - with two pressures.

vs. L.A. Rams (10/1) Posted one tackle, one for a loss and a hurry.

vs. Green Bay (10/8) Had a tackle.

at San Francisco (10/22) Logged three tackles and three hurries.

at Washington (10/29) Had one tackle and three pressures.

vs. Kansas City (11/5) and at Atlanta (11/12) Had one hurry.

vs. Philadelphia (11/19) Added two tackles and four pressures.

vs. L.A. Chargers (11/23) Notched two tackles and four hurries.

vs. Washington (11/30) Had one pressure and a fumble recovery.

at N.Y. Giants (12/10) Played on defense.

at Oakland (12/17) Had a tackle for a loss and two hurries.

vs. Seattle (12/24) Notched three tackles, one for a loss and two pressures.

pressures. Finished 2016 second on the team, fourth among league rookies,

with 5.0 sacks and third with 14 pressures. Drafted in the third round (67th overall) of the 2016 NFL Draft.

Two-time All-Big Ten selection and team captain in 2015.

64 Jonathan Cooper, G

vs. N.Y. Giants (9/10), at Denver (9/17) and at Arizona (9/25)

vs. L.A. Rams (10/1) Made his Cowboys debut, starting at left guard in place of Chaz Green (did not play) and blocked for a ground game that averaged 7.0 yards-per-carry (27 for 189) with a touchdown as Prescott was sacked twice on 38 drop backs, throwing three touchdowns on 36 total attempts.

vs. Green Bay (10/8) The ground game finished with 163 yards on 35 carries (4.7) as Elliott had his second 100-yard game of the season (116). Prescott was sacked just once on 37 drop backs and the

team had the ball for 35:06.

at San Francisco (10/22) Dallas put up 501 yards of offense (265 on the ground) for the most since totaling 512 against Washington (1/3/16). It was the 20th time in team history the team reached 500 yards. Elliott rushed for a season-high 147 yards with two scores as Prescott added a third rushing score. The line also did not yield a sack on 27 pass attempts, including two by Cooper Rush, who made his NFL debut in the fourth quarter.

at Washington (10/29) Blocked for Elliott's career-high 33 carries for 150 yards with two touchdowns as the offense rushed 39 times

for 169 yards (4.3).

vs. Kansas City (11/5) Blocked for 131 rushing yards and two touchdowns as Prescott threw for 249 yards with a pair of scores. The offense reached 28 points for the sixth straight games - the second six-game streak in club history.

at Atlanta (11/12) Blocked for Alfred Morris' 4.8 yard-per-carry average and Prescott's 42 rushing yards and a rushing score as the

quarterback was also sacked a career-high eight times. **vs. Philadelphia (11/19)** Helped Morris average 5.4 yards-per-carry

vs. L.A. Chargers (11/23) The running game averaged 4.0 yardsper-carry (20 for 79) with one touchdown and Prescott completed 74.1% (20-of-27) with two sacks and two interceptions.

Jonathan Cooper, cont.

vs. Washington (11/30) Helped block for Morris' 14th career 100-yard game (127 yards - fourth in his career) as the club averaged 4.3 yards-per-carry (42 for 182). The offense allowed just one sack

on 23 dropbacks. **at N.Y. Giants (12/10)** Blocked for Prescott's career-high 332 yards with three touchdowns on 20-of-30 passing. The offense did not yield a sack as Prescott had three touchdowns of 20-plus yards and

two of 50-or-more (50, 81).

at Oakland (12/17) Helped block for a pair of rushing touchdowns as the club rushed 31 times for 126 yards (4.1) and had the ball for

vs. Seattle (12/24) Helped the offense rush for a 4.3-yard average. Signed with Dallas on Jan. 4, 2017 to provide depth at guard through the postseason

Started three of the five games he played for the Browns before his release on Dec. 27, 2016

Spent 2015 with Arizona, starting nine-of-14 games played after starting two of the 10 games he played in 2014 for the Cardinals. Drafted in the first round (seventh overall) of the 2013 NFL Draft by

Arizona but spent his rookie season on Reserve/Injured.

98 Tyrone Crawford, DT											
Solo Last Week2 201718 Career92	Tackles Asst – 2 – 16 –		Sks/ Yds 4.0(-30)	Tkl/ Loss 1(-3) 2(-4)	QB Prs 25 103	PBU 1 2 4	FF-FR 1-0 2-2				
Career	77 – Interc Yds.	eptio	ns		Fumble I		ies				
Career	olo - Asst	Sp	ecial Team Tot FF	2 s	BP	0.0 BFG	BXP				
Last Game											

- Second on the team with 25 pressures and third with 4.0 sacks.
- Named NFC Special Teams Player of the Week (at Washington). Selected as a team captain for the 2017 season.

2017.....

Career

- vs. N.Y. Giants (9/10) Had a pair of tackles and a pressure, playing in the line rotation.
- at Denver (9/17) Assisted on three tackles with one pressure. at Arizona (9/25) Had three tackles, four hurries and a sack. vs. L.A. Rams (10/1) Added a tackle, one for a loss and led the offense with three hurries.

vs. Green Bay (10/8) Logged a pair of tackles, one sack and a hurry. at San Francisco (10/22) Posted three tackles, a sack and two hurries. Had a sack in consecutive games for the first time in his career. at **Washington** (10/29) Logged a sack in his third straight game -

longest streak of his career - to go with three tackles, one pressure, a forced fumble and a blocked field goal. Named NFC Special Teams Player of the Week for his blocked field goal.

- vs. Kansas City (11/5) Had three hurries. at Atlanta (11/12) Notched two tackles and one pressure. vs. Philadelphia (11/19) Posted one tackle and three hurries.
 vs. L.A. Chargers (11/23) Logged one tackle and one hurry.
 vs. Washington (11/30) Added four tackles, three pressures and a
- breakup

at N.Y. Giants (12/10) Posted two tackles and a hurry.
at Oakland (12/17) Notched three tackles.
vs. Seattle (12/24) Had four tackles, one for a loss and a breakup.
Completed 2016 third on the team with 4.5 sacks and second with

17 pressures and six tackles for losses. Finished 2015 third on the team with 27 pressures and a career-high 5.0 sacks and posted a career-best 44 tackles.

Signed a five-year contract extension on Sept. 12, 2015.

Was second on the defense with 29 pressures and tied for third with 3.0 sacks in 2014.

Was named the team's 2014 Ed Block Courage Award winner.

Placed on Reserve/Injured August 27, 2013 after rupturing his Achilles during training camp practice.

Drafted in the third round (81st overall) of the 2012 NFL Draft out of Boise State.

 Finished his two-year career at Boise State with 76 tackles, 13.5 sacks, 27.5 tackles for loss, two quarterback pressures, four forced fumbles and three fumble recoveries.

Played his first two years at Bakersfield Junior College.

Attended Catholic Central High School in Windsor, Ontario, Canada.

	52 Justin Durant, LB												
Last Week	Solo	Tackle Asst			Sks/ Yds active	I	Tkl/ Loss	QB Prs	PBU	F	F-FR		
2017 Career		4 237	- 1 - 82				3(-9) (-85)	1 22	23		4-3		
Career	No. 3	Fumbl Yds. 5	le Rec Avg 1.7	overi . L	es g T	D	No. 3		eptions Avg. 10.0	Lg	TD 0		

vs. N.Y. Giants (9/10) Added one tackle. at Denver (9/17) Played just one snap. at Arizona (9/25) Saw time on third downs and had two tackles and

a hurry vs. L.A. Rams (10/1) Started in place of Sean Lee (hamstring) and had two tackles, one for a loss. vs. Green Bay (10/8) Posted a tackle.

at San Francisco (10/22) and at Washington (10/29) Inactive/

Injured-groin.

vs. Kansas City (11/5) and at Atlanta (11/12) Inactive

vs. Philadelphia (11/19) Started in the middle as Lee (hamstring)

was inactive and had two tackles with one for a loss.

vs. L.A. Chargers (11/23) Logged six stops with one for a loss. vs. Washington (11/30), at N.Y. Giants (12/10) and at Oakland

(12/17) Inactive/Injured-Concussion.

vs. Seattle (12/24) Inactive.

Re-signed with Dallas just before training camp in 2017 to provide linebacker depth.

Finished 2016 seventh on the defense with 54 tackles.

- Signed with Atlanta in 2015 as an unrestricted free agent and started 12 of the 13 games he played, posting 77 tackles Placed on Reserve/Injured on Oct. 29, 2014 with an elbow injury. Elected as a team captain for the 2014 season.

- Started six-of-10 games played in his first season in Dallas before landing on Reserve/Injured (hamstring) on Dec. 17, 2013.
- Signed with Dallas as an unrestricted free agent on March 27, 2013. Finished second on the Lions team in 2012 with 103 tackles starting

14-of-16 games.

Played the first four years of his career with Jacksonville after being drafted by the Jaguars in the second round (48th overall) of the 2007 Draft out of Hampton.

21 Ezekiel Elliott, RB

Rushing					Receiving				
Att.	Yds.	Avg.	Lg	TD	Rec.	Yds.	Avg.	Lg	TD
Last Week 24	97	4.0	9	0	4	21	5.3	9	0
2017 215	880	4.1	30	7	23	231	10.0	72t	2
Career 537	2,511	4.7	60t	22	55	594	10.8	83t	3

Served a six-game suspension from Nov. 12-Dec.17

Served a six-game suspension from Nov. 12-Dec.17
 vs. N.Y. Giants (9/10) Rushed 24 times for 104 yards, his eighth career 100-yard game. It was his 13th game with 20+ carries. Caught five passes for 36 yards. It was his 12th 100 scrimmage yard game, making him one of three NFL players with 12 in his first 16 career games - Eric Dickerson, 13 and Edgerrin James, 12
 at Denver (9/17) Rushed nine times for eight yards and caught four passes for 14.
 at Arizona (9/25) Rushed 22 times for 80 yards (long of 30) and a touchdown while catching three passes for 14 yards

touchdown while catching three passes for 14 yards. vs. L.A. Rams (10/1) Rushed 21 times for 85 yards (4.0) and a

touchdown and caught four passes for 54 yards with a score.

vs. Green Bay (10/8) Rushed for 116 yards on 29 carries and topped 2,000 career yards (15th Dallas Cowboy). Caught one pass for 16 yards.

at San Francisco (10/22) Rushed 26 times for 147 yards and two scores and caught one pass for a 72-yard touchdown. Had a career-high 219 scrimmage yards, and his 147 rushing yards are third in his career. It was his 10th career 100-yard outing and his sixth career multi-rushing touchdown game. With his receiving touchdown,

it was his second career three-score game. **at Washington** (10/29) Rushed a career-high 33 times for 150 yards (third in his career and third consecutive 100-yard game) with two touchdowns - his second straight, seventh career, multiple rushing touchdown game. Reached 20 career rushing touchdowns - 13th Dallas Cowboy to the mark - and did it in 22 career games, tying the

third-fastest rusher to 20 touchdowns in league history. vs. Kansas City (11/5) Rushed 27 times for 93 yards and a touchdown - his third straight game with a rushing score for the longest

streak in his career to date.

Ezekiel Elliott, cont.

vs. Seattle (12/24) Rushed 24 times for 97 yards (4.0) and caught four passes for 21 yards in his return from suspension. For his career, has 11 100-yard rushing games, with his last coming

at Washington (10/29/17) with 150 yards:

Yards	Att.	Opp.	Date	Yards	Att.	Opp.	Date
159	23	vs. TB	12/18/16	134	15	Cin	10/9/16
157	28	at GB	10/16/16	116	29	GB	10/8/17
150	33	at Was	10/22/17	114	21	at Pit	11/13/16
147	26	at SF	10/22/17	107	24	at NYG	12/11/16
140	30	Chi	9/25/16	104	24	NYG	9/10/17
138	23	at SF	10/2/16				

Tops in the NFL in rushing yards (1,631) and attempts (322), third with 15 touchdowns and third in scoring (96 points) in 2016. Became the fifth rookie since the 1970 merger to lead the NFL in

rushing, joining Earl Campbell, George Rogers, Eric Dickerson and Edgerrin James

Second in the NFL - third by a rookie in league history, with 1,994

total scrimmage yards.

Earned his first Pro Bowl selection and was named All-Pro first-team.

Along with Dak Prescott, they were the first rookie duo with at least 3,500 passing yards and at least 1,500 rushing yards. Also first pair in NFL history with 20-plus passing touchdowns and 15-plus rushing. Became the club's all-time leading rookie rusher in the first quarter

against Baltimore (11/20).

Earned NFC Offensive Player of the Week following his performance at Pittsburgh (11/13).
Earned NFC Rookie of the Month (October).
His 1,631 yards are third all-time among NFL rookies and tops

among Dallas rookies:

NFL KOOKI	e Kusn	ına yaras	(season)	
Player, Year	Att	Yds	`Avg.	TD
Eric Dickerson, 1983	390	1,808	4.6	18
George Rogers, 1981	378	1,674	4.4	13
Ezekiel Elliott, 2016	. 322	1,631	5.1	15
Alfred Morris, 2012	335	1,613	4.8	13
Ottis Anderson, 1979	331	1,605	4.8	8
D II O I O'				., .

Dallas Cowboys Si	ngle-Sea	ason Rooki	e Rushin	g Yards
Player, Year	Att	Yds	Avg.	ŢD
Ezekiel Elliott, 2016 .	322	1,631	5.1	15
Tony Dorsett, 1977	208	1,007	4.8	12
Calvin Hill, 1969	204	942	4.6	8
Emmitt Smith, 1990	241	937	3.9	11
DeMarco Murray, 2011	164	897	5.4	2

Rushed for 159 yards - fourth in a game by a Cowboys rookie and 157 yards (fifth):

Cowboys Rookie Rushing Yards Opp (Date) Player Yards vs. St. Louis, 10/23/11 vs. Philadelphia, 12/4/77 DeMarco Murray 253 Tony Dorsett 206 at Seattle, 12/6/04

For Vision Works and the Composition of the Composi <u>Total</u> **@Pit (11/13/16)** @Sea (12/6/04) **209** Ezékiel Elliott 114 95 198 Julius Jones

His 83-yard scoring catch-and-run at Pittsburgh (11/13/16) is the second-longest catch by a rookie and fifth-longest by a running back:

Longest Reception (Dallas Cowboys rookie) Opp(Date) <u>Player</u> Herschel Walker vs. Phi (12/14/86) **at Pit (11/13/16)** vs. Phi (10/10/65) 84t **Ezekiel Elliott** 83t **Bob Hayes** 82t

Terrance Williams vs. Den (10/6/13) 82t

Drafted in the first round (fourth overall) of the 2016 NFL Draft.

Just the second running back in team history selected with a top-five pick (Tony Dorsett, 2nd overall 1977). Second in Ohio State history with 3,961 rushing yards.

	35 Kavon Frazier, S											
Solo Last Week1	Tackles Asst –	Tot	Sks/ Yds	Tkl/ Loss	QB Prs	PBU	FF-FR					
2017	4 – 6 –	30 32		1(-4) 2(-7)			1-0 1-0					
	olo - Asst		cial Team Tot FF		ВР	BFG	ВХР					
Last Week 2017 Career	 7 - 3 11 - 3	_	10 1 14 1									

Second on the team with 10 special teams tackles.

vs. N.Y. Giants (9/10) Had two tackles on defense and a pair of special teams stops.

at Denver (9/17) Had three tackles on defense and two on special

at Arizona (9/25) Added one tackle on defense and one on special teams.

vs. L.A. Rams (10/1) Had three tackles, one on special teams. vs. Green Bay (10/8) Inactive.

at San Francisco (10/22) Contributed one tackle on defense with one tackle and a forcéd fumble - that led to a touchdown - on special teams

teams
at Washington (10/29) Added a pair of special teams tackles.
vs. Kansas City (11/5) Had a special teams stop.
at Atlanta (11/12) Logged one tackle on defense.
vs. Philadelphia (11/19) Played on defense and special teams.
vs. L.A. Chargers (11/23) Played on special teams.
vs. Washington (11/30) Saw extended time on defense and tallied seven tackles with his first career tackle for a loss.
at N.Y. Giants (12/10) Had four tackles on defense.
at Oakland (12/17) Notched seven tackles with one for a loss.
vs. Seattle (12/24) Added a tackle on defense.
Played in nine games, mostly on special teams as a rookie.

Played in nine games, mostly on special teams as a rookie. Selected in the sixth round (212th overall) of the 2016 NFL Draft.

Totaled 269 tackles in four seasons at Central Michigan.

72 Travis Frederick, C

vs. N.Y. Giants (9/10) Helped Ezekiel Elliott rush for 104 yards on 24 carries as Dak Prescott was sacked just once on 40 drop backs. The offense controlled the clock for 34:14 and was eight-of-15

(53.3%) on third down. **at Denver (9/17)** The offense struggled as Elliott rushed for eight yards on mer runs and Prescott attempted a career-high 50 passes. **at Arizona (9/25)** The offense rushed 26 times for 99 yards with two touchdowns (Prescott 10 yards and Elliott eight) while giving up one

sack on 19 drop backs.

vs. L.A. Rams (10/1) Blocked for a ground game that averaged 7.0 yards-per-carry (27 for 189) with a touchdown as Prescott was sacked twice on 38 drop backs, throwing three touchdowns on 36 total attempts

vs. Green Bay (10/8) The ground game finished with 163 yards on 35 carries (4.7) as Elliott had his second 100-yard game of the season (116). Prescott was sacked just once on 37 drop backs and the team had the ball for 35:06.

at San Francisco (10/22) Dallas put up 501 yards of offense (265 on the ground) for the most since totaling 512 against Washington (1/3/16). It was the 20th time in team history the team reached 500 yards. Elliott rushed for a season-high 147 yards with two scores as Prescott added a third rushing score. The line also did not yield a sack on 27 pass attempts, including two by Cooper Rush, who made his NFL debut in the fourth quarter. **at Washington (10/29)** Blocked for Elliott's career-high 33 carries

for 150 yards with two touchdowns as the offense rushed 39 times

for 169 yards (4.3)

vs. Kansas City (11/5) Blocked for 131 rushing yards and two touchdowns as Prescott threw for 249 yards with a pair of scores. The offense reached 28 points for the sixth straight games - the second six-game streak in club history. at Atlanta (11/12) Blocked for Alfred Morris' 4.8 yard-per-carry av-

erage and Prescott's 42 rushing yards and a rushing score as the

quarterback was also sacked a career-high eight times. vs. Philadelphia (11/19) Helped Morris average 5.4 yards-per-carry

(17 for 91).

Travis Frederick, cont.

vs. L.A. Chargers (11/23) The running game averaged 4.0 yardsper-carry (20 for 79) with one touchdown and Prescott completed 74.1% (20-of-27) with two sacks and two interceptions.

vs. Washington (11/30) Helped block for Morris' 14th career 100-yard game (127 yards - fourth in his career) as the club averaged 4.3 yards-per-carry (42 for 182). The offense allowed just one sack on 23 dropbacks

at N.Y. Giants (12/10) Blocked for Prescott's career-high 332 yards with three touchdowns on 20-of-30 passing. The offense did not yield a sack as Prescott had three touchdowns of 20-plus yards and two of 50-or-more (50, 81).

at Oakland (12/17) Helped block for a pair of rushing touchdowns as the club rushed 31 times for 126 yards (4.1) and had the ball for

vs. Seattle (12/24) Helped the offense rush for a 4.3-yard average. Earned his third Pro Bowl selection and was named first-team All-Pro.

Elected as a team captain for the 2016 season.

Earned his second straight Pro Bowl selection after starting all 16 games for the third consecutive season in 2015.
 Named to the 2014 PFWA All-NFL and All-NFC Teams.

Started all 16 games for the second consecutive season in 2014 and selected to his first career Pro Bowl, the fifth center in team history to make the all-star game.

Started all 16 games as a rookie in 2013, becoming the first rookie to start a game at center for Dallas since Al Johnson (2004) and the first to start a season opener since Andre Gurode (2002).

Helped block for the first 1,000-yard rusher since Julius Jones in 2006.

Named to the 2013 PFWA All-Rookie Team.

Was the club's first round draft choice (31st overall) in the 2013 NFL Draft out of Wisconsin.

Started 31-of-32 games played for the Badgers making school history as the first true freshman to start on the offensive line in the season opener, starting at center against Northern Illinois in 2009.

Redshirted in 2010 due to depth along the line, but started all 13 games in 2011 and 14 games in 2012.

Earned his degree in engineering mechanics with an emphasis in

computer engineering.

80 Rico Gathers, TE

- Placed on Reserve/Injured-Concussion on Sept. 3.
- Spent his entire rookie season on Dallas' practice squad.
- Drafted in the sixth round (217th overall) in 2016.

Played collegiate basketball at Baylor.

79 Chaz Green, G/T

vs. N.Y. Giants (9/10) Moved to left guard and made his first start at the position after spending the previous two seasons as a swing tackle. Helped Ezekiel Elliott rush for 104 yards on 24 carries as Dak Prescott was sacked just once on 40 drop backs. The offense controlled the clock for 34:14 and was eight-of-15 (53.3%) on third down. **at Denver (9/17)** The offense struggled as Elliott rushed for eight yards on nine carries while Prescott attempted a career-high 50

at Arizona (9/25) The offense rushed 26 times for 99 yards with two touchdowns (Prescott 10 yards and Elliott eight) while giving up one sack on 19 drop backs

vs. L.A. Rams (10/1) Did not play (hip).
vs. Green Bay (10/8) Played on special teams.
at San Francisco (10/22) Stepped in at left tackle late in the fourth quarter for Cooper Rush's NFL debut.
at Washington (10/29) Played on field goal units.
vs. Kansas City (11/5) Played on field goal units and stepped in for

Tyron Smith late in the fourth quarter.

at Atlanta (11/12) Blocked for Alfred Morris' 4.8 yard-per-carry average and Prescott's 42 rushing yards and a rushing score as the quarterback was also sacked a career-high eight times. Replaced by

Byron Bell in the fourth quarter.

vs. Philadelphia (11/19) Played on special teams.

vs. L.A. Chargers (11/23) Did not play.

vs. Washington (11/30), at N.Y. Giants (12/10), at Oakland (12/17) and vs. Seattle (12/24) Played on the field goal unit.

Placed on Reserve/Injured on Dec. 17, 2016 with a back injury.

Started his rookie season on Reserve/PUP, activated on Dec. 2,

2015 and was inactive for the final nine games of the season. Placed on Reserve/PUP on Sept. 1 after suffering a hip injury in the

offseason Started 30-of-31 games played at Florida, seeing time at both tackle Originally drafted in the third round (91st overall) by Dallas in 2015.

84 James Hanna, TE

	Receiving								
	Rec.	Yds.	Avg.	Lg	TD				
Last Week			•	-					
2017		75	25.0	31	1				
Career	36	361	10.0	31	1				

				S	pecial	Teams				
	Solo	-	Asst	-	Tot	FF	FR	BP	BFG	BXP
Last Week										
2017	1	-	0	_	2					
Career	23	-	10	_	33					

vs. N.Y. Giants (9/10) Started the game as the second tight end, helping Ezekiel Elliott rush for 104 yards on 24 carries. at Denver (9/17) Played on offense and special teams. at Arizona (9/25) Started the game as the second tight end.

vs. L.A. Rams (10/1) Started as the second tight end and caught one pass for a 28-yard touchdown - the first score of his career. Added a special teams tackle.

vs. Green Bay (10/8) Helped block for Elliott's 116 yards. at San Francisco (10/22) Helped block for 501 yards of total offense - 265 on the ground (147 by Elliott) - with six total touchdowns

(three receiving, three rushing).
 at Washington (10/29) Helped Elliott rack up 150 yards rushing on a career-high 33 carries with two scores.
 vs. Kansas City (11/5) Blocked for 131 rushing yards and two scores with one key tackle on special teams.
 at Atlanta (11/12) Started as the second tight end as Alfred Morris averaged 4.8 yards-per-carry.
 philadalphia (11/19) Aided Morris to a 5.4 yard-per-carry average.

vs. Philadelphia (11/19) Aided Morris to a 5.4 yard-per-carry average (17 for 91).

vs. L.A. Chargers (11/23) Played on offense and special teams.
vs. Washington (11/30) Started as the second tight end and helped
Morris to his 14th career 100-yard game (127 - fourth in his career).

at N.Y. Giants (12/10) Caught one pass for 16 yards while blocking

for 122 rush yards and a touchdown on 31 runs. **at Oakland** (12/17) Had a career-long 31-yard catch. **vs. Seattle** (12/24) Helped block for a 4.3-yard rushing average.

• Placed on Reserve/PUP (knee) for the entire 2016 season.

• Started eight of the 16 games he played in 2013 and caught 12 passes for 73 yards, registered three special teams tackles and helped block for the first 1.000 yard rushor since block fo block for the first 1,000-yard rusher since Julius Jones in 2006. His 10 special tackles were fifth on the team in 2012.

Drafted in the sixth round (186th overall) of the 2012 NFL Draft out of Oklahoma.

Played locally at Flower Mound, Texas, High School.

	38 Jeff Heath, S											
	Solo	Tackle Asst		Tot	Sks/ Yds	Tkl/ Loss	QB Prs	PBU	FF-FR			
Last Week 2017 Career	. 59	0 19 59		3 78 200		1(-3) 1(-3)	1 2	5 12	2-0 3-1			

	Interceptions						Fumble Recoveries			
Last Wook	No.	Yds.	Avg.	Lg	TD	No.	Yds.	Avg.	Lg	TD
Last Week 2017 Career	3	20 58	6.7 8.3	14 19	0	1	50	50.0	50t	1

	S010 -	Asst –	lot	FF	FK	BP	BFG	RXL
Last Week	1 -	0 –	1					
2017	5 -	1 –	7	1				
Career	34 -	10 –	44	2				
	9	Scorina 2				Kickof	fe	

Special Teams

		Scoring				Kickotts			
2017	PAT 2-3	FG 0-0	Lng ()	Pts 2	No 5	Yds 308	TB 2	Ret 3	Yds 50
	= 0	0 0	•	_	•	000	_	•	

 Fourth on the defense with 78 tackles and leads with three interceptions

vs. N.Y. Giants (9/10) Had five tackles as a starting safety and add-

ed a special teams stop.

at Denver (9/17) Posted five tackles and a breakup while adding a stop on special teams.

at Arizona (9/25) Logged five tackles.

vs. L.A. Rams (10/1) Second on the team with eight tackles.

vs. Green Bay (10/8) Posted five tackles.

Jeff Heath, cont.

at San Francisco (10/22) Led the defense with nine tackles along with his first career tackle for a loss. Stepped in at place kicker after Dan Bailey suffered a groin injury in the first quarter. Finished twoof-three on PATs and had two touchbacks on five kickoffs. Became the first Dallas Cowboy non-kicker to score kicking points in a game since Dick Bielski in 1961. Heath was the first NFL positional player to do it since Wes Welker in 2010.

at Washington (10/29) Notched three tackles.

vs. Kansas City (11/5) Had one tackle and intercepted a pass late in the fourth cuprtor to and an complace attempt. It was the first pick

the fourth quarter to end an comeback attempt. It was the first pick thrown by Alex Smith on the season.

at Atlanta (11/12) Had six tackles, one breakup and a stop on special teams before a concussion forced him from the game.

vs. Philadelphia (11/19) Inactive/Injured-Concussion vs. L.A. Chargers (11/23) Logged seven tackles. vs. Washington (11/30) Posted five tackles, a breakup and an inter-

at N.Y. Giants (12/10) Led the secondary (third on the team) with nine tackles along with a breakup and an interception - his second straight game with a pick. Added a special teams tackle.

at Oakland (12/17) Had seven tackles, one breakup and forced a

fumble that went through the end zone, resulting in a touchback to allow Dallas to run out the clock.

vs. Seattle (12/24) Logged his 200th career tackle finishing with three along with one on special teams.

Third with seven special teams tackles while posting 20 tackles and

two breakups on defense in 2016. Led the team with two interceptions and tied for the team high with

nine special teams tackles in 2015.

Only undrafted rookie free agent to make the team out of training camp in 2013

Replaced J.J. Wilcox as a starting safety, finishing with nine starts in all 16 games played and placing sixth on the defense with 60 tackles while leading special teams coverage units with 13 stops.

Finished sixth on the team in preseason play with 14 tackles.

59 Anthony Hitchens, LB									
Last Week	Solo	Tackles Asst – 2 –		Sks/ Yds	Tkl/ Loss	QB Prs	PBU	FF-FR	
2017 Career	68	21 –	89	3.5(-26)	8(-13) 18(-37)	4 19	2 9	1-0 2-0	
Career	No. 1		eption Avg. 8.0		No.		Recover Avg.		
Career	Sc	olo - Ass i		ecial Team Tot FF	is FR	ВР	BFG	вхр	

- · Third on the defense with 89 tackles and second with eight stops for
- vs. N.Y. Giants (9/10), at Denver (9/17), at Arizona (9/25) and vs. L.A. Rams (10/1) Inactive/Injured-Knee. vs. Green Bay (10/8) Made his season debut, starting at linebacker and logged eight tackles with one breakup. at San Francisco (10/22) Played in his 50th career game and topped 300 careor tackles. finishing with five and three stops for losses.

300 career tackles, finishing with five and three stops for losses. at Washington (10/29) Posted four tackles. vs. Kansas City (11/5) Notched seven tackles. at Atlanta (11/12) Led the defense with a season-high 12 tackles

along with a pair of stops for losses.

vs. Philadelphia (11/19) Starting on the strongside, logged five

tackles, one for a loss, and a pressure. vs. L.A. Chargers (11/23) Had a team-high nine tackles with one

pressure, starting at strongside. vs. Washington (11/30) Tied his single-game career-high with 12 solo tackles, finishing with 15 total - second in his career - with a pair of stops for losses.

at N.Y. Giants (12/10) Second on the team with 14 tackles with one breakup and a forced fumble. at Oakland (12/17) Notched six tackles.

vs. Seattle (12/24) Had four tackles and a hurry.

Started all 16 games in the middle and logged his second career 100-tackle season in 2016 and third on the team with 104 tackles.

Fourth on the team with 85 tackles and tied for sixth with 2.0 sacks in 2015.

Finished with 100 tackles in 2014 - the first rookie since Roy Williams in 2002 to reach triple-digits.

Drafted in the fourth round (119th overall) of the 2014 NFL Draft.

Finished his lowa career with 270 tackles, playing all four seasons with 24 starts in 42 games played.

Played linebacker, running back, kick and punter return at Clearview High School in Lorain, Ohio.

95 David Irving, DE										
Last Week	Solo	Tackles Asst –	Tot	Sks/ Yds Nactive/I		QB Prs oncussion	PBU	FF-FR		
2017 Career		6 – 19 –					6 11	1-0 5-1		
Career	No.			ns Lg T	D No.	Fumble Yds.		Lg TD		
	٠.	olo - Ass		ecial Tea	ms F FR	ВР	BFG	ВХР		

Second on the team with 7.0 sacks and fourth with 19 pressures.

Reserve/Suspended for the first four games of 2017

vs. Green Bay (10/8) Made his season debut and had two sacks, two tackles, three hurries and a pass breakup.

at San Francisco (10/22) Had one tackle, one sack, three pres-

sures, a breakup and a forced fumble.

at Washington (10/29) Had two sacks for his third straight game with a sack - the longest streak of his career - with one stop for a loss, three pressures and a pass breakup that was snagged by Byron Jones and returned 21 yards for a touchdown.

vs. Kansas City (11/5) Extended his career-long sack streak to four

games to go with two tackles, a pressure and a breakup.

at Atlanta (11/12) Logged three tackles with two for losses.

vs. Philadelphia (11/19) Notched one tackle, one hurry and a breakup.

vs. L.A. Chargers (11/23) Had three tackles and a team-best six pressures

vs. Washington (11/30) Had one sack, four pressures and two

breakups with one leading to an interception.

at N.Y. Giants (12/10), at Oakland (12/17) and vs. Seattle (12/24) Inactive/Injured-Concussion.

• Led the team with 26 pressures and four forced fumbles in 2016

and named NFC Defensive Player of the Week (six).
Played in 12 games with 14 tackles, a half sack, two tackles for losses and 14 pressures before a wrist injury landed him on Reserve/Injured on Dec. 30, 2015.
Claimed off the Kansas City Chiefs practice squad on Sept. 29.

Signed as a rookie free agent with Kansas City following the 2015 NFL Draft.

Played in 32 games with eight starts at lowa State.

89 Blake Jarwin, TE

Receiving Rec. Yds. Avg. INACTIVE Lg Last Week 2017...

• Signed to the active roster Oct. 26 at Washington (10/29) and vs. Kansas City (11/5) Inactive. at Atlanta (11/12) Made his NFL debut in the three-tight end package and on special teams.

vs. Philadelphia (11/19), vs. L.A. Chargers (11/23), vs. Washington (11/30), at N.Y. Giants (12/10), at Oakland (12/17) and vs. Seattle (12/24) Inactive.

Spent the first seven weeks of the season on Dallas' practice squad.

Signed with Dallas as a rookie free agent following the 2017 NFL Draft.

Played four years at Oklahoma State.

31 Byron Jones, S										
Last Week	Solo	Tackles Asst – 0 –	Tot 2		ks/ ds	Tkl/ Loss	QB Prs	PBU	FF-FR	
2017 Career	51	18 – 63 –	69			3(-3) 8(-13)	3	6 28	1-0	
Interceptions Fumble Recoveries No. Yds. Avg. Lg TD No. Yds. Avg. Lg TD Last Week										
2017 Career	1	21 28	21.0 14.0	21t 21t	1 1					
Special Teams Solo - Asst – Tot FF FR BP BFG BXP										
Last Week 2017 Career		.9 - 1	_ _	10 16						

 Fifth on the defense with 69 tackles and leads the team with 10 special teams tackles

vs. N.Y. Giants (9/10) Had two stops on defense and two on special

at Denver (9/17) Notched three tackles with a pass breakup. at Arizona (9/25) Posted six tackles and broke up two passes.

vs. L.A. Rams (10/1) Logged six tackles, one for a loss, one pressure and a breakup. Added a team-best three special teams stops. vs. Green Bay (10/8) Logged six tackles and a pressure. at San Francisco (10/22) Added six tackles and a hurry. at Washington (10/29) Returned an interception 21 yards for a taughdown his second carper pick first taughdown, and notched

touchdown - his second career pick, first touchdown - and notched three tackles, one breakup and a stop on special teams.

vs. Kansas City (11/5) Had six tackles and one on special teams at Atlanta (11/12) Second on the team with eight tackles along with two for losse

two for losses.

vs. Philadelphia (11/19) Posted five tackles.
vs. L.A. Chargers (11/23) Added six stops.
vs. Washington (11/30) Notched four tackles.
at N.Y. Giants (12/10) In on seven tackles.
at Oakland (12/17) Had two tackles and a breakup.
vs. Seattle (12/24) Posted a pair of tackles.

• Topped 100 tackles for the first time in his career in 2016, placing fourth on the team with 102 tackles, tops with 10 special teams tackles and tied for the lead with 10 deflections.
• Led the team with 12 breakups and fifth with 76 tackles in 2015.
• Set a world record with his 12'3" broad jump at the NFL Combine.
• Started all four seasons at Connecticut at both cornerback and safety and had eight interceptions, 223 tackles and 18 pass breakups.
• Drafted by Dallas in the first round (27th overall) of the 2015 NFL Draft.

56 Datone Jones, DE									
Solo Last Week0	Tackles Asst – 2 –	Tot 2	Sks/ Yds	TkI/ Loss 1(-5)	QB Prs 1	PBU	FF-FR		
2017	8 – 27 –	13 86	9.0(-58)	2(-7) 9(-26)	1 36	6	0-1		
No. Career1		eption Avg. 18.0	S Lg TD 18 0	F No. 1	umble l Yds. ()	Recoveri Avg. 0.0	es Lg TD		

• Signed with Dallas on Nov. 26. vs. Washington (11/30) Inactive. at N.Y. Giants (12/10) Made his Cowboys debut in the defensive line rotation and had three tackles with one for a loss.

at Oakland (12/17) Logged two tackles.

vs. Seattle (12/24) Started at one of the tackle spots and had two

assists, one stop for a loss and a pressure.

Signed with San Francisco to start 2017 and played in three games for the 49ers.

Spent the first four years of his career with the Packers, starting seven of the 59 games he played.

Drafted in the first round (26th overall) by Green Bay in 2013.

	•	5 Cr	ırıs	Jor	ies,	, P			
No Last Week2 201758 Career341	Yds 100 2,552 15,351	Avg 50.0 44.0 45.0	P TB 0 3 17	unting IN20 1 30 143	Lg 51 62 66	Bik 0 0 3	Ret 1 14 131	RetYds 9 64 1,020	Net 45.5 41.9 40.7
Career	Solo - A 2 -		Spec To	ial Tear It F	ns F	FR	ВР	BFG	ВХР

	Kusiiiig								
Att.	Yds.	Avg.	Lg	TD					
Last Week		-	-						
2017 1	24	24.0	24	0					
Career 2	54	27.0	30	0					

vs. N.Y. Giants (9/10) Dropped all four of his punts inside the 20yard line, while limiting return man Dwayne Harris to just one yard. It was his fourth game with at least four punts downed inside the 20. at Denver (9/17) Punted five times for a 49.8 gross, a 41.8 net with two downed inside the 20 and one touchback.

at Arizona (9/25) Punted seven times with a gross of 44.4, net of

43.9 and four downed inside the 20 while limiting Patrick Peterson

to just four yards on two returns. **vs. L.A. Rams (10/1)** Punted three times with a gross of 47.0 yards, a net of 40.3 and one downed inside the 20

vs. Green Bay (10/8) Punted once for a 38-yard gross and net. at San Francisco (10/22) Averaged 47.3 yards with a net off 44.0

at Washington (10/29) Punted three times for an average of 45.7

and net of 46.0 vs. Kansas City (11/5) Punted five times for a 39.0 gross and net

average with four downed inside the 20.

at Atlanta (11/12) Punted four times for a 42.8 average with one touchback and a 37.8 net.

vs. Philadelphia (11/19) Punted five times with a gross and net of 46.8 yards with three downed inside the 20 and a long of 61. vs. L.A. Chargers (11/23) Had five punts with a 41.6 net and gross

and four downed inside the 20.

vs. Washington (11/30) Punted five times witha 42.2 gross, a 41.4 net and one downed inside the 20.

at N.Y. Giants (12/10) Punted four times for a 47.5-yard gross average with one touchback, one downed inside the 20 and a 43.3 net. at Oakland (12/17) Punted twice for a 43.0 gross and net average.

Also had a 24-yard run on a fake punt that set up Dallas near midfield and resulted in the go-ahead touchdown.

vs. Seattle (12/24) Punted twice for a 50.0 gross, a 45.5 net with one downed inside the 20.

• Had a career-high 45.9-yard gross average with a career-long 66-yard

punt in 2016.

Second in the NFC, third in the NFL with a career-best net average of 42.5 in 2015.

Has the Dallas Cowboys all-time highest percentage of punts downed inside opponents' 20-yard line with 41.9% (143-of-341): Inside 20 Percentage, Dallas Cowboys

Player	Years	G	Punts	TB	In20	In20 Pct	TB Pct
Chris Jones .	2011-17	85	341	17	143	41.9	5.0
Mat McBriar	2004-11	116	494	54	175	35.4	10.9
John Jett	1993-96	64	253	22	87	34.4	8.7
Toby Gowin	1997-03	64	338	41	106	31.4	12.1
Mike Saxon	1985-92	124	591	68	166	28.1	11.5

 Played in all 16 games in 2013 for the first time in his career and averaged 45.0 yards-per-punt with a net of 39.1 and 30 downed inside the 20 (third in a season in club history).

Placed on Reserve/Injured on October 24, 2012 with a knee injury. Filled in for Mat McBriar for two games in 2011, where he had 42.6 gross, 40.5 net and four punts downed inside the 20-yard line.

 Attended 2011 training camp with Dallas as an undrafted rookie free agent out of Carson Newman.

91 Louis-Philippe Ladouceur, LS

Special Teams											
	Solo -	Asst	_	Tot	FF	FR	BP	BFG	BXP		
Last Week											
2017	0 -	1	_	1		1					
Career	14 -	15	_	29		1					

vs. N.Y. Giants (9/10) Clean snaps on four FGs, four punts and a PAT. at Denver (9/17) Had snaps on five punts, two PATs and a field goal. at Arizona (9/25) Provided clean snaps on seven punts and four PATs. vs. L.A. Rams (10/1) Snapped cleanly on three punts, three PATs and a field goal. Assisted on a special teams tackle.

vs. Green Bay (10/8) Cleanly snapped on four PATs, one field goal

and one punt.

at San Francisco (10/22) Snapped cleanly on five PATs and three

at Washington (10/29) Snapped for new place kicker Mike Nugent's five field goals (four-of-five), three PATs and three punts.

vs. Kansas City (11/5) Perfect on five punts and four PATs.

at Atlanta (11/12) Was good on four punts, one PAT and one field

vs. Philadelphia (11/19) Was clean on five punts and three field goals.

vs. L.A. Chargers (11/23) Snapped cleanly on five punts. vs. Washington (11/30) Snapped cleanly on five punts, five PATs and one field goal while recovering a fumble on punt coverage.

at N.Y. Giants (12/10) Had clean snaps on four punts, four PATs and three field goals

at Oakland (12/17) Snapped clean on two field goals, two punts and two PATs

vs. Seattle (12/24) Snapped on six field goal tries and two punts.
Earned his first trip to the Pro Bowl in 2014 as a "need" player, designated by John Harbaugh and the Ravens coaching staff. Signed a five-year contract on February 28, 2013, keeping him in

Dallas through 2017.

Has snapped cleanly on 891 punts, 561 PATs and 402 field goals in his regular season and postseason career.

Originally went to camp with New Orleans as a rookie free agent out

of California in 2005.

Signed with Dallas in Week Four of the 2005 season.

Born in Montreal and grew up in Quebec. Speaks fluent French.

90 DeMarcus Lawrence, DE Tackles Sks/ TkI/ OB **PBU** FF-FR Solo Asst -Tot Yds Prs Loss 1 1.0(-22) 42 14.5(-160) 117 23.5(-239) Last Week 0 18 18(-46) 6-2 Career 63 97 Interceptions **Fumble Recoveries** Lg No. TD No. TD Yds. Avg. Yds. Avg. Lg Last Week 0 2017..... 0 0.0 0 Career 0.0 0

- Tied for second in the NFL with 14.5 sacks and leads the team with

Named NFC Defensive Player of the Month (September).
Named NFC Defensive Player of the Week at Arizona (9/25).

vs. N.Y. Giants (9/10) Had two tackles, two sacks - his second ca-

reer multi-sack game - a tackle for a loss and two pressures.

at Denver (9/17) Had his third career - second consecutive - multi-sack game, finishing with two along with five tackles and four hurries. Forced a fumble on one sack that was recovered by Maliek Collins and led to a Dallas touchdown. He is one-of-five Cowboys to have logged at least 4.0 sacks in the first two games of a season.

at Arizona (9/25) Had a career-best three sacks and seven hurries with four tackles. It was his fourth overall - third consecutive - multisack game and the first time a Cowboy had three sacks in a game since DeMarcus Ware (4.0, at Philadelphia, 10/30/11). Became the third NFL defender to post three straight multi-sack games to open a season, joining Mark Gastineau (1984) and Kevin Greene (4, 1998). Also is the first Cowboy to have three straight multi-sack games since Ware in 2011-12.

vs. L.A. Rams (10/1) Logged four tackles, one sack, one tackle for

loss, two pressures and a forced fumble.

vs. Green Bay (10/8) Logged a sack in his fifth straight game - the longest streak by a Cowboy since DeMarcus Ware had eight straight in 2012. Established a career-high with 8.5 sacks.

at San Francisco (10/22) Had a sack in his sixth straight game, extending his career-long streak, and becoming the ninth NFL de-

fender (10th time) to record a sack in each of the first six games of a season. He also forced a fumble that he recovered on the sack to

go with three tackles and a pressure.

at Washington (10/29) Had a sack in his seventh straight game becoming the second Cowboy, seventh NFL player with a sack in each of the first seven games of a season. Topped 10.0 sacks on the year - the 11th player for the 25th time in club history. **vs. Kansas City (11/5)** Notched a team-best four hurries to go with

two tackles

at Atlanta (11/12) Had five tackles, three hurries and a sack.
vs. Philadelphia (11/19) Topped 100 career tackles, finishing with two along with one for a loss, two pressures and a breakup.
vs. L.A. Chargers (11/23) Posted four tackles with one for a loss.
vs. Washington (11/30) Logged his fifth career multi-sack game, finishing with the latest tackles. ishing with two, along with two tackles, one for a loss, five pressures and a forced fumble that was recovered by Maliek Collins.

at N.Y. Giants (12/10) Had five tackles and tied his season-high with

five pressures

at Oakland (12/17) Notched three tackles and six hurries.

vs. Seattle (12/24) Had one tackle, two hurries and a sack, giving him 14.5 for the season - fourth in team history.

Played in just nine games in 2016 and logged eight tackles, a sack, three tackles for losses, 13 pressures and a forced fumble.

Led the team with 8.0 sacks, second with 31 hurries, third with eight stops for losses and eighth with 56 tackles in 2015.

Broke his foot in a training camp practice, underwent surgery and missed the first part of his rookie season after the club placed him on Reserve/Injured-Returnable on Sept. 2.

Activated from Reserve/Injured on Nov. 1

Drafted in the second round (34th overall) out of Boise State.

Started all 34 games through his last three collegiate seasons - including one at Butler Community College - and tallied 189 tackles and 32 sacks with 55 stops for losses.

		50) Se	ean	Lee	e, LB				
Last Week 2017	79	7 – 26 –		Ŷ	ks/ ds	Tkl/ Loss 2(-9) 12(-35)		PBU	F	F-FR
Career	577	234 –			(-16)	53(-131)	30	26		2-4
Last Week	No.	Yds.	eptio Avg.		TD		umble F Yds.	tecovei Avg.		TD
2017 Career		9 314	9.0 24.2	9 74	0 2	4	10	2.5	10	0
Career	_	olo - Ass i 13 - 4		ecial Tot 17	Team FF		ВР	BFG		ВХР

Leads the team with 105 tackles and 12 tackles for losses.

Selected as a team captain for the 2017 season.

vs. N.Y. Giants (9/10) Led the team with 10 tackles along with a tackle for a los

at Denver (9/17) Second on the team with 11 tackles along with one

stop for a loss and a pressure. at Arizona (9/25) Led the team with 11 tackles with one for a loss. vs. L.A. Rams (10/1) and vs. Green Bay (10/8) Inactive/In-

at San Francisco (10/22) Had eight tackles with two for losses.
at Washington (10/29) Tied for the team lead with seven tackles.
vs. Kansas City (11/5) Had a season-best and team-high 14 tackles with a pair of stops for losses.
at Atlanta (11/12) Notched a tackle and a hurry before a hamstring injury forced him from the game.

injury forced him from the game.

vs. Philadelphia (11/19), vs. L.A. Chargers (11/23) and vs. Washington (11/30) Inactive/Injured-Groin.

at N.Y. Giants (12/10) Led the defense with 20 tackles along with one for a loss, a breakup and an interception to seal the win.

at Oakland (12/17) Led the team with 10 tackles and two tackles for loss along with a pressure.

loss along with a pressure.

vs. Seattle (12/24) Topped 100 tackles on the season - fifth time in his career, third consecutive - and 800 career tackles, finishing with 13 along with two for losses

Led the team with 174 tackles and 12 tackles for losses in 2016 and named to the All-Pro first-team and second straight Pro Bowl.

Topped 100 tackles - his third consecutive and fourth time overall.

Elected as a team captain for the 2016 season.

Earned his first career Pro Bowl nod as an injury replacement for Justin Houston (Kansas City) in 2015, leading the team with a career-high 156 tackles and 11 stops for losses.

Sean Lee, cont.

Reached 100 tackles for the third time in his career.

Named NFC Defensive Player of the Week (Week 2 at Philadelphia) his third Player of the Week award.

Named a team captain for the 2015 season.
Suffered a season-ending knee injury in the club's first OTA practice in the spring of 2014 that landed him on Reserve/Injured.

In the spring of 2014 that landed him on Reserve/Injured. In 2013 earned NFC Defensive Player of the Month (Oct.), leading the team in tackles (52 - coaching film), tackles for loss (three) and interceptions (three) while adding two hurries and four breakups. Posted double-digit tackles in all four games, including an 18-tackle game. It was his second career Defensive Player of the Month award. Missed two games in 2013 with a hamstring injury, returned at Chicago (12/9) but suffered a neck injury and missed the final three games. Signed an contract extension on August 22, 2013, keeping him in Dallas through 2019

Dallas through 2019.

Placed on Reserve/Injured on October 24, 2012 with a toe injury.

Finished the season fourth on the team with 77 tackles. Chosen a team captain for the 2012 season. Led the team in tackles with 131 stops and tied for the team lead with eight tackles for losses and four interceptions in 2011. Named NFC Defensive Player of the Month for his play in September 2011 becoming the first Cowboy player to earn the honor since the inception of the award in 1986. Recorded a combined 22 tackles at the N.Y. Giants (12/11/16) for the most in team history.

the most in team history:

	Cowboys Sing	ie-game lackie lotais
22	Sean Lee	at N.Y. Giants, 12/11/16
21	Lee Roy Jordan	vs Philadelphia, 9/26/71
21	Sean Lee	at Seattle, 9/16/12
21	Sean Lee	at San Diego, 9/29/13
20	Fred Strickland	at N.Y. Giants, 11/24/96
20	Sean Lee	vs. Washington, 11/24/16
00	0 I	-1 N V Oi1- 40/40/4

and set a club record:

Last Week ...

	ooorar	_
(Cowboys Single-Game	Solo Tackles
		at N.Y. Giants, 12/11/16
16	Eugene Lockhart	vs Phoenix, 10/29/89
16	Sean Lee	at San Diego, 9/29/13
	Dexter Coakley	
15	Dexter Coakley	at Arizona, 10/20/02
15	Sean Lee	at New England, 10/16/11
	Sean Lee	
15	Sean Lee	vs. Denver, 10/6/13
15	Sean Lee	at N.Y. Giants, 12/10/17
		vs Philadelphia, 9/26/71
		at Green Bay, 11/23/97
14	Sean Lee	at N.Y. Giants, 9/5/12
		vs Chicago, 10/1/12
	-Li-m- in 2011 in 2	0010 4:44/4-4/446

His four interceptions in 2011 and in 2013 are tied for fourth among linebackers in a season in franchise history:

Dallas Cowboys Interceptions, Season, Linebacker

Player	INIS	Season
Lee Roy Jordan	6	1973
Lee Roy Jordan	6	1975
Chuck Howley	5	1971
Dexter Coakley	4	1999
Sean Lee	4	2011
Sean Lee	4	2013

 His four interceptions in 2011 and in 2013 are tied with eight others for fifth among all active linebackers in a single season:

 Played in 14 games as a rookie in 2010 and finished 11th on the team with 45 tackles while placing fifth with three tackles for losses and tied for third with two interceptions - one returned for a touchdown.

Was the club's second round (55th overall) draft choice in the 2010 NFL Draft out of Penn State.

27 Jo	urda	an Le	wis, C	;B
Tackles	Tot	Sks/	Tkl/	QB
Asst –		Yds	Loss	Prs

No Last Week		rceptions Avg. Lg	TD		decoveries Avg. Lg	TE
2017 38	8 -	- 46	2	(-5)	11	

0 -

2017 1	2	25	25.0	25	0						
Special Teams Solo - Asst – Tot FF FR BP BFG BXP											
Solo Last Week	-	Asst	-	Tot	FF	FR	BP	BFG	BXP		
2017 1	-	0	_	1							

• Leads the team with 11 pass breakups.

vs. N.Y. Giants (9/10) Inactive/Injured-Hamstring.

at Denver (9/17) Made his NFL debut and had his first career interception along with his first career breakup and the three tackles.

at Arizona (9/25) Had a secondary-best six tackles with his first career tackles.

reer tackle for a loss and a breakup, making his first career start as Nolan Carroll (concussion) was inactive.

vs. L.A. Rams (10/1) Had two tackles, one for a loss.
vs. Green Bay (10/8) Broke up three passes and had eight tackles.
at San Francisco (10/22) Notched four tackles.
at Washington (10/29) Logged his first career special teams stop.
vs. Kansas City (11/5) Notched three tackles.
at Atlanta (11/12) Broke up one pass.
vs. Philadelphia (11/19) Added a pair of tackles.
vs. L.A. Chargers (11/23) Had one tackle and a breakup.
vs. Washington (11/30) Played on defense and special teams.
at N.Y. Giants (12/10) Notched six tackles and three breakups.
at Oakland (12/17) Had seven tackles and a breakup.
vs. Seattle (12/24) Added one tackle.

• Drafted in the third round (92nd overall) by Dallas in 2017.
• Started 30-of-48 games at Michigan and had 133 tackles and six reer tackle for a loss and a breakup, making his first career start as

Started 30-of-48 games at Michigan and had 133 tackles and six interceptions with 45 breakups.

College teammate of Cowboys 2017 first round pick Taco Charlton.

73 Joe Looney, C

vs. N.Y. Giants (9/10), at Denver (9/17) and at Arizona (9/25) Saw time on field goal units.

vs. L.A. Rams (10/1) Saw time on offense and field goal units.

vs. Green Bay (10/8) Saw time on special teams.

at San Francisco (10/22) Played on special teams and saw time at

right guard late in the fourth quarter for Cooper Rush's NFL debut. at **Washington** (10/29) In his 50th career game, played on special

vs. Kansas City (11/5) Played mainly on special teams. at Atlanta (11/12) and vs. Philadelphia (11/19) Played on special

vs. L.A. Chargers (11/23) Stepped in at right guard in place of Zack Martin (concussion) in the second quarter and helped the running game average 4.0 yards-per-carry (20 for 79) with one touchdown and Prescott complete 74.1% (20-of-27) of his passes with two scales and two interceptions sacks and two interceptions.

vs. Washington (11/30) Played in the jumbo package and on the

field goal unit.

at N.Y. Giants (12/10) Played on special teams.

at Oakland (12/17) Played in the jumbo package and on special

vs. Seattle (12/24) Played on special teams.
Signed with Dallas as an unrestricted free agent in 2016.

Started six-of-eight games played in Tennessee in 2015. Played two years with San Francisco (2013-14) and started four of

the 19 games he played.

• Drafted in the fourth round (117th overall) by San Francisco in 2012.

53 Justin March-Lillard, LB

Solo	Tackles Asst –	Tot	Sks/ Yds	Tkl/ Loss	QB Prs	PBU	FF-FR
Last Week 2017	7	00	INACTIVE	4/0)		0	
Career 15	7 -	22		1(-2)		2	

Special Teams

RΡ

RFG

BXP

Solo - Asst -FR Tot

3 -

played in three games with no stats.

PRII

FF-FR

Justin March-Lillard, cont.

 Originally signed with Kansas City as a rookie free agent in 2015, and spent the majority of his first two seasons on Reserve/Injured.

70 Zack Martin, G

vs. N.Y. Giants (9/10) Helped Ezekiel Elliott rush for 104 yards on 24 carries as Dak Prescott was sacked just once on 40 drop backs. The offense controlled the clock for 34:14 and was eight-of-15 (53.3%) on third down.

at Denver (9/17) Played in and started his 50th career game as the offense struggled as Elliott rushed for eight yards on nine carries while Prescott attempted a career-high 50 passes.

at Arizona (9/25) The offense rushed 26 times for 99 yards with two

touchdowns (Prescott 10 yards and Elliott eight) while giving up one sack on 19 drop backs

vs. L.A. Rams (10/1) Blocked for a run game that averaged 7.0 yards-per-carry (27 for 189) with a score as Prescott was sacked twice on 38 drop backs, throwing three touchdowns on 36 passes.

vs. **Green Bay (10/8)** The ground game finished with 163 yards on 35 carries (4.7) as Elliott had his second 100-yard game of the season (116). Prescott was sacked just once on 37 drop backs and the team had the ball for 35:06. **at San Francisco (10/22)** Dallas put up 501 yards of offense (265 on the ground) for the most since totaling 512 against Washington (1/3/16). It was the 20th time in team history the team reached 500

(1/3/16). It was the 20th time in team history the team reached 500 yards. Elliott rushed for a season-high 147 yards with two scores as Prescott added a third rushing score. The line also did not yield a sack on 27 pass attempts, including two by Cooper Rush, who made his NFL debut in the fourth quarter. at Washington (10/29) Blocked for Elliott's career-high 33 carries

for 150 yards with two touchdowns as the offense rushed 39 times

for 169 yards (4.3)

vs. Kansas City (11/5) Blocked for 131 rushing yards and two touchdowns as Prescott threw for 249 yards with a pair of scores. The offense reached 28 points for the sixth straight games - the second six-game streak in club history.

at Atlanta (11/12) Blocked for Alfred Morris' 4.8 yard-per-carry average and Prescott's 42 rushing yards and a rushing score as the

quarterback was also sacked a career-high eight times.

vs. Philadelphia (11/19) Helped Morris average 5.4 yards-per-carry

vs. L.A. Chargers (11/23) The running game averaged 4.0 yards-per-carry (20 for 79) with one touchdown and Prescott completed 74.1% (20-of-27) with two sacks and two interceptions. Suffered a concussion in the second quarter and sat out the remainder of the game.

vs. Washington (11/30) Helped block for Morris' 14th career 100-yard game (127 yards - fourth in his career) as the club averaged 4.3 yards-per-carry (42 for 182). The offense allowed just one sack

on 23 dropbacks

at N.Y. Giants (12/10) Blocked for Prescott's career-high 332 yards with three touchdowns on 20-of-30 passing. The offense did not yield a sack as Prescott had three touchdowns of 20-plus yards and two of 50-or-more (50, 81). at Oakland (12/17) Helped block for a pair of rushing touchdowns

as the club rushed 31 times for 126 yards (4.1) and had the ball for

vs. Seattle (12/24) Helped the offense rush for a 4.3-yard average. Earned his third Pro Bowl selection and was named All-Pro first-team

Earned his second straight Pro Bowl selection in 2015 after starting

all 16 games for the second consecutive season. Started all 16 games in 2014, becoming the first rookie in club histo-

ry to start every game at right guard, the fourth offensive line rookie and 14th overall rookie to notch starts in every game of a season. Was named to the AP All-Pro team - the only rookie in the NFL in 2014 and the third rookie in club history to receive the honor. Named to the PFWA All-NFC team.

Earned a trip to the Pro Bowl - the only offensive rookie in the NFL in 2014 to make the team and the first rookie offensive lineman in

team history to make the game. Selected in the first round (16th overall) of the 2014 NFL Draft.

Started all 52 games he played at Notre Dame - the longest tenured starter in school history - and was elected team captain twice. Started at both left tackle (50 games) and right (two), but can play

any position on the offensive line.

	93 Benson Mayowa, DE											
Last Week	Solo	Tackles Asst –	Tot	Sks/ Yds 1.0(-7)	Tkl/ Loss 1(-3)	QB Prs 2	PBU	FF-FR				
2017 Career	10	12 – 34 –	22 72		3(-11)	15 20	1	2-3				
	No.	Interc Yds.	eption Avg.	ıs Lg TD		Fumble I Yds.		ies Lg TD				

0.0

Career

vs. N.Y. Giants (9/10) Had two pressures as a starting end. at Denver (9/17) Logged two tackles and a hurry. at Arizona (9/25) Had a tackle for a loss and a pressure. vs. L.A. Rams (10/1) Posted two tackles and two hurries. vs. Green Bay (10/8) Logged one pressure. at San Francisco (10/22) Inactive. at Washington (10/29) Had one tackle. vs. Kansas City (11/5) Added one stop. at Atlanta (11/12) Notched three tackles, one for a loss and a hurry. vs. Philadelphia (11/19) and vs. L.A. Chargers (11/23) Assisted vs. Philadelphia (11/19) and vs. L.A. Chargers (11/23) Assisted on two tackles.

vs. Washington (11/30) Notched four tackles and two pressures. at N.Y. Giants (12/10) Added four tackles and two pressures. at Oakland (12/17) Had one tackle before a back injury in the first

half sidelined him for the remainder of the game.

vs. Seattle (12/24) Had a sack, a tackle for a loss and two hurries..

• Led the team with 6.0 sacks and tied for third with five stops for losses

in 2016

Signed with Dallas as a restricted free agent in 2016. Acquired by Oakland off waivers in 2014 and started three of the 28 games he played for the Raiders.
Played in only two games as a rookie in 2013.
Signed with Seattle as a rookie free agent in 2013.

	17 Kellen Moore, QB												
Last Week 2017	Att	Com	Yds PR	Passii Pct ACTICE	TD Squad	Int	Lng	Sk/Yds	Rtng				
Career	104	61	779	58.7	4	6	36	5/23	71.0				
Career	Att. 2		ushing Avg. -0.5	Lg 0	TD 0								

Released Oct. 26 and re-signed to practice squad Oct. 27
 vs. N.Y. Giants (9/10), at Denver (9/17), at Arizona (9/25), vs. L.A. Rams (10/1) vs. Green Bay (10/8) Did Not Play. at San Francisco (10/22) Inactive.

Placed on Reserve/Injured on Aug. 30, 2016 with an ankle injury.

Signed to Dallas' practice squad following his release from the Lions on Sept. 8 and spent time between Dallas' active roster and practice squad before seeing his first career action, including a start in the final two weeks of the season.

Was a rookie free agent with Detroit in 2012, spending each of his three previous NFL seasons as the Lions third quarterback, inactive

for all 48 regular season games.

	46	Alfre	d I	Morris	s, RE	3			
	R	ushing				Rec	eiving		
Att.	Yds.	Avg.	Lg	TD DID NOT	Rec.	Yds.	Avg.	Lg	TD
2017 113 Career 1,260	546 5,502	4.8 4.4	70 70	1 32	7 75	45 421	6.4 7.4	13 26	0

Kickoff Returns Yds. TD No. Avg. Career

vs. N.Y. Giants (9/10) Rushed four times for one yard. at Denver (9/17) Saw limited time on offense. at Arizona (9/25) Did not play. vs. L.A. Rams (10/1) Topped 5,000 career rushing yards after running twice for 76 yards, including a career-long 70-yard jaunt.

Alfred Morris, cont. vs. Green Bay (10/8) Rushed twice for 10 yards.

at San Francisco (10/22) Rushed twice for 15 yards and caught one pass for nine

at Washington (10/29) Rushed three times for three yards.
vs. Kansas City (11/5) Had one 11-yard run.
at Atlanta (11/12) Started in place of Ezekiel Elliott (suspended) and rushed for 53 yards on 11 carries (4.8 avg.).

vs. Philadelphia (11/19) Rushed 17 times for 91 yards (5.4). vs. L.A. Chargers (11/23) Rushed nine times for 36 yards and caught one pass for 1

vs. Washington (11/30) Rushed for 127 yards (fourth in his career) on 27 carries (4.7 avg.) with one touchdown. It was his 14th career 100-yard outing - first as a Cowboy.

at N.Y. Giants (12/10) Rushed 19 times for 62 yards and caught three passes for 23.

at Oakland (12/17) Rushed 16 times for 61 yards and caught two

- at Oakland (12/17) Rushed 16 times for 61 yards and caught two passes for 0 yards.
 vs. Seattle (12/24) Did not play.
 Signed with Dallas as an unrestricted free agent in 2016 and played in 14 games, rushing 69 times for 243 yards and two touchdowns.
 Rushed for at least 1,000 yards in each of his first three seasons.
 Started all 16 games for the Redskins as a rookie and established team rookie records in carries (335), yards (1,613) and touchdowns (13).
 Drafted in the sixth round (173rd overall) by Washington in 2012.

66	Lewis	Neal.	DT
		i i oui,	

Solo	Tackles Asst -	Tot	Sks/ Yds	Tki/ Loss	QB Prs	PBU	FF-FR
	กงงเ –	101	i uə	LUJJ	113	יטע ו	11-111
Last Week 0	1 –	1					
2017 1	8 –	9		1(-2)	3		

- Signed to the active roster from the practice squad on Nov. 8. at Atlanta (11/12) Made his NFL debut and logged a pressure.
- vs. Philadelphia (11/19) Notched his first career tackles (four as-
- vs. L.A. Chargers (11/23) Had one tackle, one for a loss and a pressure.
- vs. Washington (11/30) Totaled one tackle and one hurry. at N.Y. Giants (12/10) Assisted on two tackles. at Oakland (12/17) Inactive. vs. Seattle (12/24) Assisted on a tackle.

- Signed with Dallas as a rookie free agent following the 2017 NFL Draft.
- Spent the first nine weeks of the season on Dallas' practice squad.

4 Dak Prescott, QB

Passing										
Att	Com	Yds	Pct	Yds/Att	TD	Int	Lng	Sk/Yds	Rtng	
Last Week34	21	182	61.8	5.4	0	2	33	4/27	51.3	
2017 460						13	81t	31/178	86.7	
Career 919	602	6,813	65.5	7.4	44	17	83t	56/321	95.8	

	Rushing						Rece	eiving		
	Att.	Yds.	Avg.	Lg	TD	Rec.	Yds.	Avg.	Lg	TD
Last Week	4	21	5.3	13	0			-	•	
2017	55	341	6.2	21	6	0	0	0.0	3	0
Career	112	623	5.6	21	12	0	0	0.0	3	0

 Selected as a team captain for the 2017 season.
 vs. N.Y. Giants (9/10) Completed 24-of-39 passes (61.5%) for 268 yards with one touchdown. Added three runs for 24 yards. The 39

attempts tied for second in a game in his career.

at Denver (9/17) Became the first quarterback in NFL history to have five-or-less interceptions in his first 500 career attempts. Attempted a career-high 50 passes, completing 30 (second in his career) for 238 yards, two touchdowns and two interceptions. Became the 11th Courboy to the 1000 career passing yards and the 12th to reach Cowboy to top 4,000 career passing yards and the 12th to reach 500 attempts. He is only the third Dallas quarterback to attempt at least 50 passes in game. His first interception ended a streak of 136

passes without an interception - third in his career. **at Arizona (9/25)** Completed 13-of-18 passes (72.2) for 183 yards with touchdowns. It was his 10th career game completing 70.0%-ormore of his passes. Also rushed for a touchdown on three runs for 16 yards to give him seven career rushing scores - fifth by a Cowboy.

vs. L.A. Rams (10/1) Completed 20-of-36 passes (55.6) for 252

yards with a career-high tying three touchdowns and an interception. Rushed three times for 25 yards.

vs. Green Bay (10/8) Threw for 251 yards with three touchdowns and one interception on 25-of-36 passing. Logged consecutive three-touchdown games for the first time in his career. Rushed four times for 37 yards with one touchdown. times for 37 yards with one touchdown

at San Francisco (10/22) Completed 16-of-25 passes for 234 yards with three touchdowns and a 134.0 rating. Added four runs for 26 yards and a touchdown. Became the 10th Cowboy to reach 5,000 career passing yards. Logged his third straight game with three touchdown throws - the third Cowboy and the sixth time the feat has been accomplished in team history

at Washington (10/29) Threw for 143 yards on 14-of-22 passing with no touchdown's and no interceptions for an 82.2 rating. Moved

into 10th in team history in career attempts.

vs. Kansas City (11/5) Went 21-of-33 passing for 249 yards with two touchdowns and a 106.8 rating. Rushed three times for 27 yards with a 10-yard touchdown. Became the third Cowboys quarterback to rush for 10 scores and became the second NFL passer (Cam Newton) with at least 35 passing touchdowns and 10 rushing touchdowns in a player's first two seasons. at Atlanta (11/12) Went 20-of-30 for 176 yards while being sacked

a career-high eight times. Also rushed six times for 42 yards with a score. Joined Dan Marino, Daunte Culpepper and Kurt Warner as the

only four quarterbacks in NFL history with 50 combined (passing and rushing) touchdowns in the first 25 games of a career.

vs. Philadelphia (11/19) Threw three interceptions and no touchdowns on 18-of-31 passing with a career-low 30.4 rating. Rushed two times for 10 yards

vs. L.A. Chargers (11/23) Completed 20-of-27 passes for 179

yards with two interceptions.

yards with two interceptions.

vs. Washington (11/30) Went 11-of-22 (50.0) for 102 yards with two touchdowns and no interceptions. Rushed five times for 28 yards. at N.Y. Giants (12/10) Threw for a career-high 332 yards with three touchdowns and a 137.1 rating (fourth in his career) on 20-of-30 passing. All three of his scoring throws were over 20 yards, including two for 50-or-more (50, 81). His 13 rushing yards gave him 288 yards this season, topping his total from 2016 (282).

at Oakland (12/17) Went 18-of-27 passing for 212 yards with no touchdowns and two intercentions. Rushed six times for 32 yards.

touchdowns and two interceptions. Rushed six times for 32 yards and a score. Topped 300 rushing yards on the season to become the fourth quarterback in team history to accomplish the feat.

vs. Seattle (12/24) Completed 61.8% of his passes (21-of-34) for

182 yards with two interceptions. Rushed four times for 21 yards. Became the fifth Cowboys passer to throw for 3,000 passing yards in at least two seasons, and the fifth different one to do it in consecutive seasons. He is the first in team history - 11th in NFL history - to top 3,000 passing yards in each of his first two seasons. The first Dallas quarterback to be named AP Offensive Rookie of the

Established NFL rookie records with a 104.9 rating and a 67.8 completion rate.

Became the second player, first rookie, with 3,500-plus pass yards and less than five interceptions (Tom Brady, 2010 and 2016).

Became the first rookie quarterback drafted in the fourth round-or-

later to start all 16 games of an NFL season. Tied for second in the NFL in interceptions (four), third in passer

rating (104.9), fourth in completion percentage (67.8) and yards-perattempt (8.0).

Earned his first Pro Bowl selection - first Dallas rookie guarterback. Along with Elliott, they are the first rookie duo with at least 3,500 passing yards and at least 1,500 rushing yards. Also first pair in NFL history with 20-plus passing touchdowns and 15-plus rushing.

Finished the season tops in team history by a rookie in passing yards (3,667, sixth in the NFL among rookies), touchdowns (23, tied for third), completions (311, seventh) and attempts (459, 15th):

Dallas Cowboys Rookie Quarterbacks - Season (yards) Year Att Comp. Yds Pct. TD Int Player, Year Rate **3,667** 1,749 **23** 9 7 67.8 104.9 311 52.9 18 155 55.7 66.3 60.5 Hutchinson, 2002250 1,555 50.8 8 9 7 Walsh, 1989.....219 1.371 50.2 5 110 Q. Carter, 2001.....176 51.1 63.0 1,072

Dak Prescott, cont.

 Attempted 176 passes before throwing his first interception to establish an NFL record for a player beginning his career:
Consecutive Pass Attempts/No Picks (to start a career)

Player, Team Yards Year Dak Prescott, Dal.. 176 2016* 2000-01

Tom Brady, N.E.162 Carson Wentz, Phi134 2016* Warren Moon, Hou.....131 1984* *indicates rookie

Two times strung together five consecutive games with a rating of 100.0-or-better - tied for second in team history:

Consecutive 100.0 Rating Games (Cowboys history)

Player Season Games Tony Romo Roger Staubach......1976 5 Tony Romo.....2014-15 Dak Prescott2016

5 (twice) Had 11 100.0-rating games - most by a rookie in NFL history - and

tops in team history

100.0 Kating Games (Rookie, NFL history) Player, Team Games Season Dak Prescott, Dal...... 11 2016 Russell Wilson, Sea.....9 2012 Robert Griffin III, Was 8 2012
Ben Roethlisberger, Pit 8 2004
Cowboys Single-Season 100.0-or-more Passer Rating Games

Dak Prescott, 2016 ...11

Tony Romo, 2004......10 Tony Romo, 2014.....10 Tony Romo, 2009.....9 Tony Romo, 2011..... Troy Aikman, 1993.....8 Troy Aikman, 1995.....7 Tony Romo, 2008......

Had nine games in 2016 with a completion percentage at 70.0-or-bet-

ter, the single-season club record:
70.0 Completion Percentage (single-season club history)

Player Gàmes Season Dak Prescott, 9 2016 Troy Aikman.....8 1993 8.... 2012 Tony Romo ..

Drafted in the fourth round (135th overall) of the 2016 NFL Draft.

Went 23-10 as a starter at Mississippi State and set 38 school records. Set Bulldogs records for passing yards (9,376), touchdowns (70), completions (734) and winning percentage (.697), to name a few.

92 Brian Price, DT

Sol	۱۵	Tackles Asst -	Tot	Sks/ Yds	Tkl/	QB Prs	PBU	FF-FR
	U	ASSI -	101	Tus	Loss	FIS	PDU	FF-FN
2017 2	-	6 –	8			3		
Career 2	2	6 –	8			3		

Placed on Reserve/Injured with a knee injury on Nov. 8.

Placed on Reserve/Injured with a knee injury on Nov. 8.
 vs. N.Y. Giants (9/10) Made his Cowboys debut in the line rotation and logged his first career stat - a quarterback pressure.
 at Denver (9/17) Logged his first career tackles, assisting on two. at Arizona (9/25) Had four tackles.
 vs. L.A. Rams (10/1) and vs. Green Bay (10/8) Had one hurry.
 at San Francisco (10/22) Played in the line rotation without any stats.
 at Washington (10/29) Assisted on a tackle.
 vs. Kansas City (11/5) Assisted on a tackle then left the game with a knee injury in the fourth quarter.

vs. Washington (11/30)

• Acquired by Dallas off waivers from Green Bay in 2017.

Spent a majority of his rookie season on Green Bay's practice squad,

but played in one game.
Signed with the Packers as a rookie free agent in 2016.

68 Daniel Ross, DT

Solo	Tackles Asst –	Tot	Sks/ Yds	Tki/ Loss	QB Prs	PBU	FF-FR
2017 0	1 -	1			1		

• Signed off Kansas City's practice squad on Nov. 11. at Atlanta (11/12), vs. Philadelphia (11/19), vs. L.A. Chargers (11/23), vs. Washington (11/30) and at N.Y. Giants (12/10)

at Oakland (12/17) Made his NFL debut and had one tackle and a

vs. Seattle (12/24) Played on defense.
Signed with Houston as a rookie free agent following the 2017 NFL Draft.

Spent time in the CFL (Edmonton Eskimos, 2014, 2016 and Saskatchewan Roughriders, 2016). Played two seasons at N.E. Mississippi Community College.

7 Cooper Rush, QB

Passing										
Att	Com	Yds	Pct	Yds/Att	TD	Int	Lng	Sk/Yds	Rtng	
Last Week				DID NOT P	LAY		-		_	
2017 3	1	2	33.3	0.7	0	0	2	0/0	42.4	

Rushing Att. Yds. TD Avg. Last Week 2017.... 13 6.5 15

vs. N.Y. Giants (9/10), at Denver (9/17), at Arizona (9/25) vs. L.A. Rams (10/1) and vs. Green Bay (10/8) Inactive. at San Francisco (10/22) Made his NFL debut, late in the fourth

guarter and went one-of-two for two yards. Rushed twice for 13 vards.

at Washington (10/29), vs. Kansas City (11/5) and at Atlanta (11/12) Did not play.

The only rookie free agent to make the club's roster out of camp.

vs. Philadelphia (11/19) Played late in the fourth quarter and had one incomplete pass

vs. L.A. Chargers (11/23), vs. Washington (11/30), at N.Y. Giants (12/10), at Oakland (12/17) and vs. Seattle (12/24) Did

A four-year starter at Central Michigan, completing 1,022-of-1,648 passes (62.0%) for 12,894 yards with 90 touchdowns and 55 interceptions.

32 Orlando Scandrick, CB

Solo Last Week	Tackles Asst –	Tot	Sks/ Yds Nactive/in.	TkI/ Loss Jured-Back	QB Prs	PBU	FF-FR
2017 32 Career 336		39		3(-7)	6	7 73	8-1

	Interceptions				Fı	ımble F	lecove:	ries		
N	0.	Yds.	Ävg.	Lg	TD	No.		Avg.		TD
Career	8	42	5.3	40t	1	1	15	15.0	15	0

		Kick	urns			Special 1	eams	ns Tot		
	No.	Yds.	Avg.	Lg	TD	Solo	-	Asst	-	Tot
Career	4	81	20.3	25	0	15	-	4	_	19

Third on the team with seven pass breakups.

• Selected as a team captain for the 2017 season. vs. N.Y. Giants (9/10) Had a tackle and a breakup before a hand

vs. N.Y. Giants (9/10) Had a tackle and a breakup before a hand injury took him from the game in the first half.

at Denver (9/17) inactive/injured-Hand.

at Arizona (9/25) Made four tackles and broke up one pass.

vs. L.A. Rams (10/1) Logged four stops with one for a loss.

vs. Green Bay (10/8) Had four tackles and a breakup.

at San Francisco (10/22) Had two tackles and two deflections.

at Washington (10/29) Topped 400 career tackles, finishing with seven and two for losses with one breakup. Returned a blocked field goal 86 yards, setting Dallas up at the two-yard line.

vs. Kansas City (11/5) Added six tackles.

at Atlanta (11/12) Had five tackles and a breakup.

vs. Philadelphia (11/19) Added two tackles.

vs. L.A. Chargers (11/23) Had four stops.

vs. Washington (11/30) Suffered a back injury early, but finished the game.

the game.

at N.Y. Giants (12/10), at Oakland (12/17) and vs. Seattle
(12/24) Inactive/Injured-Back.

• Started 10 of the 12 games he played in 2016 and had 36 tackles,

and five breakups.

Missed the 2015 season after tearing an ACL in a training camp practice.

Was third with 11 breakups and eighth with 54 stops in 2014.
Had career-highs in 2013 in tackles (70), pass breakups (15) and interceptions (two), starting a career-high 15 games.
Placed on Reserve/Injured on December 8, 2012 with a hand injury.
Finished 2010 with 50 tackles, a pressure, and career-bests in sacks (2.5), tackles for losses (five) and pass breakups (eight).
Had 54 tackles in 2009 seeing most of his action as the nickel back.
Finished fifth on the team in 2008 with 12 special teams tackles.

Orlando Scandrick, cont.

Signed a five-year contract extension on August 25, 2011.
Fifth round draft choice (143rd overall) in 2008 out of Boise State.

Holds the school record with seven career blocked kicks, including the school's single-season record with four blocked kicks in 2007.

54 Jaylon Smith, LB											
Solo	Tackles Asst –	Tot	Sks/ Yds	Tkl/ Loss	QB Prs	PBU	FF-FR				
Last Week0	1 -	1									
2017 72	25 –	97	1.0(-13)	3(-5)	4	2	2-0				

• Second on the team with 97 tackles. vs. N.Y. Giants (9/10) Made his NFL debut starting in the middle in place of Anthony Hitchens (knee) and finished second on the team with nine tackles along with a forced fumble.

at Denver (9/17) Led the team with 14 tackles. at Arizona (9/25) Nine seven tackles.

vs. L.A. Rams (10/1) Was the team leader with 13 stops with his first career hurry

vs. Green Bay (10/8) Paced the team with nine stops. at San Francisco (10/22) Tallied seven tackles, his first career sack on which he also forced a fumble.

at Washington (10/29) Posted three tackles, one hurry and a break-

vs. Kansas City (11/5) Had three tackles and a pressure. at Atlanta (11/12) Had two tackles, one for a loss and a pressure. vs. Philadelphia (11/19) Notched four tackles and one for a loss.

vs. L.A. Chargers (11/23) Had six tackles, one for a loss and a pass breakup

Tackles

Solo Asst – 5 1 –

Career

vs. Washington (11/30) Second on the team with nine stops.
at N.Y. Giants (12/10) Added six stops.
at Oakland (12/17) Had two tackles.
vs. Seattle (12/24) Assisted on a tackle.
• Placed on Reserve/NFI to start the 2016 season, continuing his rehab from a knee injury suffered in the Fiesta Bowl.

Selected in the second round (34th overall) of the 2016 NFL Draft.

All-American and Butkus Award winner in his last year at Notre Dame.

Tallied 293 tackles, 24.5 for losses and 4.5 sacks through his collegiate career.

Brother, Rod, is a running back for the Cowboys.

Att.	Yd			Lg	TD	No.			Lg	TD
		5	2.5	3	0	5 8	26 46	5.2 5.8	12 14	0
	0 -	Asst				FR	ВР	BFG	E	3XP
	-	3	_	9	1					
	 2 Sol	2 Solo -	Att. Yds2 5 Solo - Asst	 2 5 2.5 Solo - Asst —	Att. Yds. Avg. Lg2 5 2.5 3 Special Solo - Asst — Tot	Att. Yds. Avg. Lg TD2 5 2.5 3 0 Special Teams Solo - Asst — Tot FF	Att. Yds. Avg. Lg TD No 52 5 2.5 3 0 8 Special Teams Solo - Asst – Tot FF FR	Att. Yds. Avg. Lg TD No. Yds. 5 26 5 26 8 46 Special Teams Solo - Asst - Tot FF FR BP	Att. Yds. Avg. Lg TD No. Yds. Avg. 5 26 5.2 2 5 2.5 3 0 8 46 5.8 Special Teams Solo - Asst - Tot FF FR BP BFG	Att. Yds. Avg. Lg TD No. Yds. Avg. Lg 5 26 5.2 12 2 5 2.5 3 0 8 46 5.8 14 Special Teams Solo - Asst — Tot FF FR BP BFG I

vs. N.Y. Giants (9/10) Saw most of his time on special teams, post-

Tot

Sks/

Yds

TkI/

Loss

QB

Prs

PBU

FF-FR

ing one stop. at **Denver (9/17)** and at **Arizona (9/25)** Played mainly on special

teams, logging one tackle against the Cardinals. vs. L.A. Rams (10/1) Saw time on offense as a lead blocker while

also playing on special teams, posting one tackle. vs. Green Bay (10/8) Caught two passes for 10 yards and had one

tackle on special teams at San Francisco (10/22) Helped block for 501 yards of total offense - 265 on the ground (147 by Elliott) - with six total touchdowns

(three receiving, three rushing). at **Washington** (10/29) Blocked for Elliott's 150 yards on a career-high 30 carries with two touchdowns. Had a tackle and forced

fumble on kick coverage.

vs. Kansas City (11/5) Helped lead the way for 131 rush yards and two scores

at Atlanta (11/12) Had a one-yard reception.

vs. Philadelphia (11/19) Made on tackle on special teams.

vs. L.A. Chargers (11/23) Saw time on offense and special teams.

vs. Washington (11/30) Helped Alfred Morris to his 14th career 100-yard game (127 - fourth in his career).

at N.Y. Giants (12/10) Had one catch for three yards while blocking for 122 rush yards and a touchdown on 31 runs.
 at Oakland (12/17) Had a 12-yard catch along with a special teams

tackle.

vs. Seattle (12/24) Played on offense and special teams.

Made the switch to fullback from linebacker in 2016 and helped open holes for the league's rushing leader.

Spent 2015 between the active roster and practice squad, playing in five games mainly on special teams.

Rookie free agent linebacker who spent his first season in 2014 between Dallas' practice squad and active roster.

Played in 10 games as a rookie. Started 45 of the 49 games he played at San Jose State, compiling 476 tackles - second in school history.

	4	5 Ro	d S	mith	, RB				
Att Last Week	. Yds. 10 232	Rushing Avg . 5.0 4.2 4.2		TD 0 4 4	No. 3 19 21	Rec Yds. 23 202 212	eiving Avg. 7.7 10.6 10.1	Lg 10 81t 81t	TD 0 1
No. Last Week		off Ret Avg.	urns Lg	TD	Spe Solo		eams sst		es Tot
2017 1 Career 4	20 56	20.0 14.0	20 26	0	5 7	-	0	- -	5 10

vs. N.Y. Giants (9/10) Saw most of his time on special teams. at Denver (9/17) Rushed two times for eight yards late in the fourth quarter and had a tackle on special teams. at Arizona (9/25) Had a special teams tackle.

vs. L.A. Rams (10/1) Played on offense and special teams, logging

one special teams stop.

vs. Green Bay (10/8) Caught one pass for 18 yards.

at San Francisco (10/22) Saw extended time in the fourth quarter and rushed eight time. Caught one pass for five yards.

West in the 120 (20) Placed mainly on special teams.

at Washington (10/29) Played mainly on special teams.

vs. Kansas City (11/5) Had two stops on special teams.

at Atlanta (11/12) Rushed three times for 14 yards and caught four passes for 15

vs. Philadelphia (11/19) Had his first career start and rushed eight times for 11 yards and returned one kickoff for 20 yards.

vs. L.A. Chargers (11/23) Had his first career touchdown on a twoyard run, finishing with nine carries for 41 yards and the score. Added two catches for seven yards.

vs. Washington (11/30) Rushed 10 times for 27 yards with a touch-

down - his second straight game with a rushing score. at N.Y. Giants (12/10) Led the team, becoming the fourth different club running back (14th time) to top 100 receiving yards, finishing with 113 on a team-high five catches with an 81-yard touchdown catch. Also had six runs for 47 yards with a 15-yard touchdown - his third straight game with a rushing touchdown. Is the only player in NFL history with an 80-plus yard receiving touchdown and a rushing score in the fourth quarter of a single game. at Oakland (12/17) Rushed seven times for 13 yards with a touch-

down - his fourth straight game with a rushing score - the longest streak by a Cowboy since DeMarco Murray did it twice in 2014. Also

caught three passes for 21 yards.

vs. Seattle (12/24) Rushed twice for 10 yards and caught three passes for 23.

Moving back to running back after transitioning to fullback in 2016.

Played in seven games in 2016 then spent the remainder of the season on Dallas' practice squad.

Signed with Seattle as a rookie free agent in 2015, played in one

game and was waived. Claimed off waivers by Dallas and played in 10 games, mainly on special teams (2015).

77 Tyron Smith, T

vs. N.Y. Giants (9/10) Helped Ezekiel Elliott rush for 104 yards on 24 carries as Dak Prescott was sacked just once on 40 drop backs. The offense controlled the clock for 34:14 and was eight-of-15 (53.3%) on third down.

at Denver (9/17) The offense struggled as Elliott rushed for eight yards on nine runs while Prescott attempted a career-high 50 passes. at Arizona (9/25) The offense rushed 26 times for 99 yards with two

touchdowns (Prescott 10 yards and Elliott eight) while giving up one sack on 19 drop backs.

Tyron Smith, cont.

vs. L.A. Rams (10/1) Blocked for a ground game that averaged 7.0 yards-per-carry (27 for 189) with a touchdown as Prescott was sacked twice on 38 drop backs, throwing three touchdowns on 36 total attempts

vs. Green Bay (10/8) The ground game finished with 163 yards on 35 carries (4.7) as Elliott had his second 100-yard game of the season (116). Prescott was sacked just once on 37 drop backs and the team had the ball for 35:06.

at San Francisco (10/22) Dallas put up 501 yards of offense (265 on the ground) for the most since totaling 512 against Washington (1/3/16). It was the 20th time in team history the team reached 500 yards. Elliott rushed for a season-high 147 yards with two scores as Prescott added a third rushing score. The line also did not yield a sack on 27 pass attempts, including two by Cooper Rush, who made his NFL debut in the fourth quarter.

at Washington (10/29) Blocked for Elliott's career-high 33 carries for 150 yards with two touchdowns as the offense rushed 39 times

for 169 yards (4.3).

- vs. Kansas City (11/5) Blocked for 131 rushing yards and two touchdowns as Prescott threw for 249 yards with a pair of scores. The offense reached 28 points for the sixth straight games - the second six-game streak in club history. Injured his groin late in the fourth. at Atlanta (11/12) and vs. Philadelphia (11/19) Inactive/In-
- vs. L.A. Chargers (11/23) Returned to start at left tackle as the running game averaged 4.0 yards-per-carry (20 for 79) with one touchdown and Prescott completed 74.1% (20-of-27) with two sacks and two interceptions

vs. Washington (11/30) Helped block for Morris' 14th career 100-yard game (127 yards - fourth in his career) as the club averaged 4.3 yards-per-carry (42 for 182). The offense allowed just one sack on 23 dropbacks.

at N.Y. Giants (12/10) Blocked for Prescott's career-high 332 yards with three touchdowns on 20-of-30 passing. The offense did not yield a sack as Prescott had three touchdowns of 20-plus yards and two of 50-or-more (50, 81).

at Oakland (12/17) Helped block for a pair of rushing touchdowns as the club rushed 31 times for 126 yards (4.1) and had the ball for 32:20. Injured his knee in the second half and did not return.

- vs. Seattle (12/24) Played just three plays before leaving the game
- Earned his fourth Pro Bowl trip and named All-Pro first team in 2016.
- Earned his third straight Pro Bowl selection in 2015 after playing in all 16 games for the third consecutive season, fourth overall. Named to the PFWA All-NFL and All-NFC Teams. Named to the 2014 AP All-Pro team.

Earned his second straight trip to the Pro Bowl in 2014. Was named Offensive Player of the Week (Week 6) after the offensive line's performance at Seattle. Murray rushed for 115 yards and a touchdown on 29 carries and Romo was 21-of-32 for 250 yards with two touchdowns. The offense controlled the ball for 37:39 and converted eight-of 14 (57.1) third downs.

Started all 16 games at left tackle in 2013 and earned his first career trip to the Pro Bowl.

Was rewarded for his consistent play during the team's 2014 training camp, signing an eight-year contract extension, keeping him in Dallas through 2023.

 Moved to left tackle in 2012 and started all 15 games he played, missing one game with an ankle injury. Helped offense rack up 5,994 net yards - third in a season in team history, as Romo threw for a career-high and club record 4,903 yards. Selected to the 2011 All-Rookie team by PFWA.

- Started all 16 games at right tackle as a rookie becoming the first rookie to start all 16 games along the offensive line since Rob Petitti in 2005 and third overall - as the offense racked up 6,008 yards on the season, good for the second-most in franchise history (6,390 in 2009).
- Drafted in the first round (ninth overall) of the 2011 Draft out of USC. The fourth time in team history, and first time since 1981, the Cow-
- boys selected an offensive lineman in the first round of the draft. Became the second-highest offensive lineman drafted in Dallas history behind John Niland, who was selected fifth in the 1966 Draft.
- Started the final 24 games of his career at USC at right tackle.

87 Geoff Swaim, TE

							Spe	cial Tea	ms	
	Rec.	Yds.	Avg.	Lg	TD	Solo	-	Asst	-	Tot
Last Week						0	-	1	_	1
2017	2	25	12.5	18	0	0	-	1	_	1
Career	9	94	10.4	28	0	0	-	1	_	1

vs. N.Y. Giants (9/10) Saw time as the third tight end, helping Ezekiel Elliott to 104 rushing yards on 24 carries. at Denver (9/17) and at Arizona (9/25) Played on special teams. vs. L.A. Rams (10/1) Played ashe third tight end and on special teams. vs. Green Bay (10/8) Helped block for a 4.7 yard-per-carry average (25 for 162)

at San Francisco (10/22) Helped block for 501 yards of total offense - 265 on the ground (147 by Elliott) - with six total touchdowns (three

receiving, three rushing). Also caught one pass for seven yards. **at Washington** (10/29) Had an 18-yard reception and helped block for Elliott's 150 yards and two touchdowns on 33 carries.

vs. Kansas City (11/5) Helped lead the way for 131 rush yards and two scores

at Atlanta (11/12) Inactive/Injured-Knee

vs. Philadelphia (11/19) Helped Alfred Morris average 5.4 yardsper-carry (17 for 91

vs. L.A. Chargers (11/23) Played on offense and special teams. vs. Washington (11/30) Helped Alfred Morris to his 14th career 100-yard game (127 - fourth in his career).

at N.Y. Giants (12/10) Helped block for 122 rush yards and a touch-

- down on 31 runs.

 at Oakland (12/17) Started as the third tight end.

 vs. Seattle (12/24) Helped the offense rush for a 4.0-yard average.

 Placed on Reserve/Injured with a pectoral injury on Nov. 16, 2016.
- Played in four games with one start as a rookie in 2015, seeing time in multiple tight end sets.

- Began at Butte College, playing two years before transferring. Finished his collegiate career at Texas, starting all 13 games as a
- senior and nine-of-13 as a junior. In four seasons, caught 27 passes for 195 yards and four scores. Dallas traded a 2016 draft pick for another seventh round pick to draft Swaim (246th overall).

10 Ryan Switzer, WR

		Re	ceiving			Rushing				
l and Wards	Rec.	Yds.	ceiving Avg.	Lg	TD	Att.	Yds.	Avg.	Lg	TD
Last Week 2017		9	4.5	7	0	4	5	1.3	3	0

		KICH	cott Ket	urns		Punt Keturns						
	No.	Yds.	Avg.	Lg	TD	No.	Yds.	Avg.	FC	Lg	TD	
Last Week	2	45	22.5	27	0	5	32	6.4	0	11	0	
2017	.23	586	25.5	61	0	28	244	8.7	7	83t	1	

Second in the league - first among rookies - averaging 25.8 yardsper-kick return

vs. N.Y. Giants (9/10) Made his NFL debut as the team's return man, finishing with one punt return for no yards and two kickoff returns for 42 yards

at Denver (9/17) Returned a punt 19 yards. at Arizona (9/25) Had a rush for three yards, four punt returns for 43 with a long of 21 and one kickoff return for 18.

vs. L.A. Rams (10/1) Rushed once for three yards, returned three kicks 78 and lost a fumble on a punt return.

vs. Green Bay (10/8) Returned one kickoff 25 yards and one punt for -1 vard.

at San Francisco (10/22) Caught his first career pass (on Cooper Rush's first career completion) for two yards.

at Washington (10/29) Caught one pass for seven yards, returned a short kickoff six and had two punt returns for 19 yards.

vs. Kansas City (11/5) Returned two punts for one yard.
at Atlanta (11/12) Had an 11-yard punt return and took a pair of kickoffs 51 yards.

vs. Philadelphia (11/19) Returned four kickoffs 147 yards (career-high) with a long of 61. It was the most return yards by a Cowboy since Miles Austin had 148 against New Orleans (12/10/06). vs. L.A. Chargers (11/23) Had four kickoff returns for 102 yards

and one rush for -4 yards.

vs. Washington (11/30) Had his first career score, taking a punt return 83 yards to mark the first Cowboys rookie to return a punt for a score since 2010, and first by any Cowboy since 2013. It was the seventh-longest punt return in club history - fourth-longest by a rookie. **at N.Y. Giants (12/10)** Returned two kickoffs 50 yards and two punts 17 with one fair catch.

at Oakland (12/17) Returned a kickoff 22 yards and two punts 15. vs. Seattle (12/24) Returned a pair of kickoffs 45 yards and five punts 32 yards.

Drafted in the fourth round (133rd overall) by Dallas in 2017.

Had a conference record with seven career punt returns for touchdowns, including an NCAA record five in one year while playing at North Carolina.

Rvan Switzer, cont.

 Set school marks for receptions (244), receiving yards (2,907) and punt return yards (1,082)

99 Charles Tapper, DE								
2017 Career			Tot 3 3	Sks/ Yds 1.0(-9) 1.0(-9)	Tkl/ Loss	QB Prs	PBU	FF-FR
 Placed or 	Rese	rve/Iniure	d with	a foot ini	iury on (oct 5	2017	

vs. N.Y. Giants (9/10) Made his NFL debut in the line rotation and logged his first career sack and his first career tackle. at Denver (9/17) Notched two tackles.

at Arizona (9/25) and vs. L.A. Rams (10/1) Inactive.
Placed on Reserve/Injured with a back injury on Sept. 28, 2016.
Selected in the fourth round (101st overall) of the 2016 NFL Draft.

Played all four years at Oklahoma and posted 138 tackles, 15.5 sacks and 27 tackles for losses.

Was a standout basketball player for Nike Baltimore Elite.

		51 I	Kyle	: Wilbe	er, LB	}		
	Solo	Tackles Asst –	Tot	Sks/ Yds	Tkl/ Loss	QB Prs	PBU	FF-FR
Last Week 2017 Career		2 – 35 –		3.5(-25)	3(-11)	1 20	1	2-5

Career	No.			eptio Avg.		TD	Fi No. 3	Yds.	decoverion Avg. 1	
	0.1					Teams			DEO	DVD
Last Week	201	0 -	ASSI	-	IOT	FF	FR	BP	BFG	BXP
2017	5		4	_	9	1				
Career	21	-	14	_	35	2	1			

vs. N.Y. Giants (9/10) Played on special teams.

at Denver (9/17) Had two tackles on defense and two on special teams.

at Arizona (9/25) Played on defense and special teams. vs. L.A. Rams (10/1) Had a special teams tackle. vs. Green Bay (10/8) Made one tackle on defense.

at San Francisco (10/22) Made one tackle and a hurry on defense

while adding two stops on special teams. at Washington (10/29) and vs. Kansas City (11/5) Played mainly on special team

at Atlanta (11/12) and vs. Philadelphia (11/19) Played on defense and special teams

vs. L.A. Chargers (11/23) Had one tackle on special teams.
vs. Washington (11/30) On special teams, notched three tackles and forced a fumble that was recovered by L.P. Ladouceur.

at N.Y. Giants (12/10) Played on special teams. at Oakland (12/17) Played on defense and special teams. vs. Seattle (12/24) Played on special teams.

Plays both linebacker and defensive end.

Tied for the team lead with nine special teams stops in 2015.

Played in all 16 games with the first six starts of his career in 2013, finishing with 42 tackles, two sacks, 14 pressures, a forced fumble and two fumble recoveries.

Saw time as both a defensive end and linebacker in 2013, earning his first career start at end in place of DeMarcus Ware (quad) at

Philadelphia (10/20).

Moved to linebacker for the remainder of the season for the game at the N.Y. Giants (11/24).

Appeared in 10 games as a rookie in 2012.

Played in the first preseason game before suffering a thumb injury which required surgery.

Drafted in the fourth round (113th overall) of the 2012 NFL Draft out of Wake Forest.

83 Terrance Williams, WR

		R	eceivin	q			Rus	hing		
	Rec.		Avg.	Ľg	TD	Att.	Yds.	Avg.	Lg	TD
Last Week	4	43	10.8	17	0					
2017	51	563	11.0	56	0	1	6	6.0	6	0
Career	228	3,354	14.7	82t	20	4	10	2.5	6	0
		Kick	off Retu	ırns			Specia	l Team	S	
	No.	Yds.	Avg.	Lg 32	TD	Solo	- Assi	-	To	t
Career	7	151	21.6	32	0	0	- 2	_	2	2

Second on the team with 543 receiving yards and third with 51 re-

ceptions. vs. N.Y. Giants (9/10) Led the team with 68 yards and finished second with six catches. Five catches went for a first down, including three on third down.

at Denver (9/17) Caught four passes for 17 yards.
at Arizona (9/25) Had three receptions for 47 yards.
vs. L.A. Rams (10/1) Caught four balls for 34 yards.
vs. Green Bay (10/8) Caught a pair of passes for 14 yards.
at San Francisco (10/22) Did not have a catch.
at Washington (10/29) Became the 18th player in club history to

top 3,000 career receiving yards, going for 36 on two receptions. **vs. Kansas City (11/5)** Led the team with a career-high nine recep-

tions and 141 yards (third in his career).

at Atlanta (11/12) Caught one pass for nine yards.

vs. Philadelphia (11/19) Had four receptions for 35 yards.

vs. L.A. Chargers (11/23) Caught four passes for 54 yards (tops on the team) and rushed once for six yards.

the team) and rushed once for six yards.

vs. Washington (11/30) Caught two balls for 21 yards.
at N.Y. Giants (12/10) Had three catches for 25 yards.
at Oakland (12/17) Caught three passes for 19 yards.
vs. Seattle (12/24) Had four receptions for 43 yards.

• Finished fourth on the team in 2016 with 44 catches and 594 yards and was third with four touchdown catches.

• Led the team with a career-high 840 yards, tied for second with 52 catches and three touchdowns in 2015.

• Finished second on the team with eight touchdowns, third with 621 yards and tied for fourth with 37 catches in 2014.

• Started eight games (of 16 played) in multiple receiver sets as a rookie in 2013 and caught 44 passes (tied for fourth among club rookies) for 736 yards (fourth) and five touchdowns (tied for fourth).

• Had 151 receiving yards against Denver (10/6) - the most by a Cowboys rookie since Antonio Bryant's 170 at Washington (12/29/02) and the sixth-most by a rookie in franchise history.

and the sixth-most by a rookie in franchise history.

His first career touchdown catch came on an 82-yard catch-and-run

against Denver (10/6) – it was the fourth-longest catch in recent team history and tied for the third-longest by a club rookie.

Drafted in the third round (74th overall) of the 2013 Draft by Dallas.. Finished his college career with 202 receptions for 3,334 yards (16.5 avg.) and 27 touchdowns while amassing 4,693 all-purpose yards, setting a Baylor school career-record.

Starred at W.T. White High School in Dallas, Texas.

57 Damien Wilson, LB

	Solo		st –	Tot		KS/ ds	Loss	Prs	PBU	FF-FR
Last Week 2017 Career	1 23 53) –) –	38 80	1.0 1.1.1)(-1) 5(-5)	6(-14)	5 9	1 2	1-0 1-0
Last Week	Sc	ılo -	Asst		pecial Tot	Teams FF	FR	ВР	BFG	ВХР
2017 Career	1	 6 - 3 -	0 8	_	6 21	1				

vs. N.Y. Giants (9/10) Had four tackles as a starting linebacker. at Denver (9/17) Contributed two tackles. at Arizona (9/25) Broke up one pass and had two tackles.

vs. L.A. Rams (10/1) Had one hurry and five tackles to go with a pair of special teams stops.

Damien Wilson, cont.

vs. Green Bay (10/8) Added two tackles.
at San Francisco (10/22) Had one tackle, a pressure and his first career full sack while adding two special teams stops.
at Washington (10/29) Notched two tackles.
vs. Kansas City (11/5) Posted five tackles.
at Atlanta (11/12) Added three tackles.
vs. Philadelphia (11/19) Was in on one tackle with a hurry.
vs. L.A. Chargers (11/23) Had one tackle and a hurry.
vs. Washington (11/30) Added one tackle.
at N.Y. Giants (12/10) Notched four tackles.
at Oakland (12/17) Had two tackles on defense with two tackles an a forced fumble on special teams.

a forced fumble on special teams. vs. Seattle (12/24) Tallied three tackles.

Had the first six starts of his career in 2016 and had 35 tackles, four for losses, three pressures a breakup and a half sack.

Had six special teams tackles in 2016.

Third on the team with nine special teams stops in 2015.

As a senior at Minnesota, led the team with 119 tackles, posting 197 in two years

Transferred to UM from Jones County Junior College as a junior after starting at Alcorn State as a freshman.

Drafted in the fourth round (127th overall) by Dallas in 2015.

	82	Jasc	on V	Vitte	n, TE				
Rec		ceiving Avg.	Lg	TD	Solo	Spec -	ial Tea Asst		Tot
Last Week	39 543	7.8 8.9	11 28t	0 5	_				
Career 1,150	12,431	10.8	69	68	2	-	0	_	2
Att Career1	Com 1	Yds 42	Passi Pct 100.0	TD	Int 0	Lng 42	Sk/ \		Rtng 118.8

 Second on the team with 61 catches, third with 543 yards and second with five touchdown catches.

Selected as a team captain for the 2017 season.

vs. N.Y. Giants (9/10) Became the team's all-time receiving yards leader, passing Michael Irvin (11,904) on an 11-yard catch in the second quarter. Led the team with seven catches for 59 yards (second). Tied Ed Jones (224) for the most games played in franchise history. Also passed Tim Brown (1,094) for sixth on the NFL's receptions list. at **Denver (9/17)** Played in his club record 225th career game and led the team with 10 catches - his 11th career double-digit catch

game - and 97 yards with a touchdown. Became the second NFL tight end to reach 12,000 career yards and the 26th player. Moved into fourth on the NFL's all-time receptions list.

at Arizona (9/25) Caught one pass for three yards.

vs. L.A. Rams (10/1) Had one reception for nine yards.

vs. Green Bay (10/8) Led the team with eight catches and 61 yards.

at San Francisco (10/22) Caught four passes for 54 yards with an 18-yard one-handed touchdown catch. Claimed sole possession of third place in carror touchdown catches (66) in team history. third place in career touchdown catches (66) in team history. **at Washington (10/29)** Caught three passes for 31 yards. **vs. Kansas City (11/5)** Had one reception for five yards. **at Atlanta (11/12)** Led the team in receptions (seven) and yards (59).

Reached 40 catches on the season for the 14th time overall (tied for third and the eighth player with at least 14) and 14th consecutive

season (fifth player, second tight end).

vs. Philadelphia (11/19) Had a seven-yard reception.

vs. L.A. Chargers (11/23) Led the team with seven catches for 44 yards. Topped 50 catches on the season for the 14th overall and 14th consecutive season.

vs. Washington (11/30) Caught one pass for an eight-yard score. at N.Y. Giants (12/10) Hauled in a 20-yarder for a touchdown. at Oakland (12/17) Caught four passes for 47 yards. Topped 500 yards for the 14th time in his career - 10th player, second tight end in history to accomplish the feat. Also became the fifth player - second tight end to do it in 14 straight seasons.

ond tight end - to do it in 14 straight seasons.

vs. Seattle (12/24) Had five receptions for 39 yards to give him 61 catches on the season - his 14th overall and consecutive 60-catch season. Is the third player - second tight end - in NFL history with 14 total 60-catch seasons, and he is the second player (second tight

end) to do it in 14 consecutive.

Has played in the most games (238) with the most career (228) and

consecutive (178) starts in team history.
Has played in 234 consecutive regular season games - the second-longest active streak in the NFL (Shane Lechler, 253) and has started 178 consecutive regular season games - gest active streak in the NFL (Philip Rivers, 191). the second-lon-

All-Time Dallas Cowboys Receiving Leaders

	Rece	otions	
2 3. 4.	Jason Witten Michael Irvin Dez Bryant Drew Pearson Emmitt Smith	750 528 489	(2003-17) (1988-99) (2010-17) (1973-83) (1990-02)
	Receiving Jason Witten		(2003-17) (1988-99)
	Tony Hill		(1977-86)

5. Dez Bryant.

 Second on the team in 2016 with 69 catches, third with 673 yards and fourth with three touchdowns

Elected as a team captain for

the 2016 season. Led the team in receptions for

the eighth time in his career, finishing with 77, was second with 713 yards and tied for second with

three receiving scores in 2015.

• Selected by his teammates as a captain for the 2015 season. Hit 60 touchdown catches, becoming the third Cowboy and sixth NFL tight end to the mark.

For his career, 632 of his 1,150 receptions have resulted in a first

(1973-83)

..7,436 (2010-17)

down, including 224 that converted a third down or fourth down. Owns the team-record with a catch in 131 consecutive regular season games, which ended at Minnesota (12/1/16). He has caught a

pass in 230-of-236 career regular-season games. Has a streak of 115 straight home games with a catch - the second-longest streak among NFL tight ends in league history. Earned his 10th trip to the Pro Bowl as an injury replacement for Julius Thomas (Denver). Tied with Mel Renfro and Larry Allen for the second-most Pro Bowl selections in team history.

Selected by his teammates as a team captain for the 2014 season.

Had a reception in 76 consecutive regular season games - a streak that ended at NY Giants (11/2/08).

Earned his ninth Pro Bowl trip (as a replacement for Julius Thomas) in 2013 after catching 73 passes for 851 yards and eight touchdowns.

Chosen as a team captain for the 2013 NFL season.

Led the team with 110 catches and was second on the team with

1,039 receiving yards. Third in the NFC and fifth in the NFL in receptions (110), while his 1,039 receiving yards were 12th in the NFC and 20th in the NFL - all are tops among tight ends.

Was selected to his eighth career Pro Bowl in 2012 tying Emmitt Smith for the fifth-most appearances in franchise history.

Suffered a lacerated spleen in the first preseason game at Oakland (8/13/12) causing him to miss the rest of the preseason.

Chosen a team captain for the 2012 NFL season.
Led the team in receptions (79) - for the fifth straight season and sixth overall - and receiving yards (942) while finishing fourth with five touchdown receptions.

His 79 catches marked his sixth season with 75-or-more receptions, the second-most among tight ends in NFL history and his fifth consecutive season, the most by a tight end in league history. Tied for 11th in the NFC (fourth among tight ends) and tied for 15th in the NFL (fifth) with 79 receptions.

His team-high 942 receiving yards is good for 16th in the NFC (second among tight ends) and 29th in the NFL (third). Chosen a team captain for the 2011 NFL season.

Signed a five-year contract extension on September 10, 2011 that

will keep him with the Cowboys through 2017.

Was selected to his seventh consecutive Pro Bowl appearance, in 2010, marking the most appearances by a tight end and the sixthmost overall in club history.

• Led the team in receptions for the fourth straight season with his 94

catches for 1,002 receiving yards - topping 1,000 yards for the third time in his career - and nine touchdowns, establishing a career-high, in 2010. Finished second in the NFC and third in the NFL with 94 receptions

tops among tight ends in 2010

His 1,002 receiving yards were 10th in the NFC and 17th in the NFL, tops among tight ends.

His nine touchdowns also tied Billy Joe DuPree (1978) for the club season mark in touchdown catches by a tight end.

Voted a team captain by his teammates for the 2010 season.

Named to his sixth consecutive Pro Bowl in 2009.

His 1,030 receiving yards were good for 10th in the NFC, tops among tight ends, and 21st in the NFL, third among tight ends. His 94 receptions were third in the NFC, tops among tight ends, and

ninth in the NFL - second among tight ends.

Led the team with 84 receptions and was second with 1,030 yards.

Named to fifth consecutive Pro Bowl - second as a starter - in 2008. Selected as an NFL Alumni 2008 Player of the Year honoree; oneof-10 current players selected by former players.
Was named second-team All-Pro after the 2008 season.

Named to his fifth consecutive Pro Bowl in 2008, joining Jay Novacek (five times) as the only two tight ends in team history to make five appearances.

Jason Witten,cont.

One of four club tight ends - Novacek, Doug Cosbie (three) and Billy Joe DuPree (three) - to make multiple appearances in the Pro Bowl. Was one-of-13 Cowboys selected in 2007 - a team and NFL record.

Named to the All-NFL Team by the Pro Football Writers in 2007.

Third in the NFC in 2007 (first among tight ends) - 10th in the league (second among tight ends) with 96 receptions.

In 2007 ranked 14th in the league with 1,145 receiving yards - second among tight ends.

ond among tight ends

His 110 catches in 2012 are good for the most in season in club history while his 1,145 receiving yards from 2007 were the most in club history by a tight end. Now owns the top-nine single-season marks for receptions and receiving yards by a tight end in club history.

Single-Season	Cowboys	Tight End	Receiving Records
Receptions	•	•	Receiving Yards
1400 0040	440		1 11/11 0007

	110000110110		mooditing raido
1.	Jason Witten, 2012110	1.	Jason Witten, 20071,145
2.	Jason Witten, 200796	2.	Jason Witten, 20121,039
3.	Jason Witten, 200994	3.	Jason Witten, 20091,030
	Jason Witten, 201094	4.	Jason Witten, 20101,002
5.	Jason Witten, 200487	5.	Jason Witten, 2004980
6.	Jason Witten, 200881	6.	Jason Witten, 2008952
7.	Jason Witten, 201179	7.	Jason Witten, 2011942
8.	Jason Witten, 201577	8.	Jason Witten, 2013851
9.	Jason Witten, 201373	9.	Doug Cosbie, 1985793
10.	Jason Witten, 2013, 201669	10.	Doug Cosbie, 1984789
12.	Jay Novacek, 199268	11.	Jason Witten, 2005757
13.	Jason Witten, 199266	12.	Jason Witten, 2006754
14.	Doug Cosbie, 198564		
	Jason Witten, 2006, 201464		

Tight ends through 100 career games (receptions):

Player	Rec.	Yards	`Avg.'	TD '
Kellen Winslow	497	6,330	12.7	43
Jason Witten	457	5,194	11.4	26
Ozzie Newsome	410	5,258	12.8	32
Tony Gonzalez	410	4,869	11.9	39
Shannon Sharpe	367	4,551	12.4	28
Frank Wycheck	328	3,408	10.4	16

Tight ends through 200 career games (receptions):

Player	Rec.	Yards	`Avg.	TD´
Jason Witten	992	10.947	11.0	59
Tony Gonzalez	968	11,523	11.9	81
Shannon Sharpe		9,836	12.3	61
Jackie Smith		7,918	16.5	40
Pete Metzelaars	349	3,396	9.7	29

Reached 1,000 career receptions at Washington (12/7/15) to make him the second tight end - 12th player - in league history to reach 1,000 career receptions. Witten did it in 203 games – the fastest of the two tight ends and the sixth-fastest:

Player Games to

Games to 1,000 Rec. Jason Witten.....203

Tony Gonzalez......207 His 110 receptions in 2012 established a single-season record by a

tight end in NFL history surpassing Tony Gonzalez - 102.
With his 40-plus catches in 2017, Witten is second among tight ends - tied for third overall - with 14 seasons of 40-or-more catches:

Tight Ends Career 40+ Catch Seasons

Tight Ends Career 40+ Catch Seasons

16..... Tony Gonzalez, 1998-2013 **14... Jason Witten, 2004-17** 11..... Shannon Sharpe, 1992-98, 2000-03 11..... Antonio Gates, 2004-14

....Jeremy Shockey, 2002-10

NFL Pass Catchers 40+ Catch Seasons (overall and consecutive)

16..... Tony Gonzalez, 1998-2013

14..... Terrell Owens, 1997-2010

13..... Hines Ward, 1999-2011

13..... Anquan Boldin, 2003-16

14..... Larry Fitzgerald, 2004-17

14.... Jason Witten, 2004-17

• With his 50-plus catches in 2017, Witten is second among tight ends - tied for third overall - with 14 seasons of 50-or-more catches:

NFL Pass Catchers 50+ Catch Seasons (overall and consecutive)

16..... Tony Gonzalez, 1998-2013

15..... Anquan Boldin, 2003-16

14..... Larry Fitzgerald, 2004-17

14.... Jason Witten, 2004-17

• With his 60-plus catches in 2017, Witten is second among tight ends - third overall - with 14 season of 60-or-more catches:

NFL Pass Catchers 60+ Catch Seasons

Player Overall Consecutive

Overall Consecutive Player Jerry Rice17

Tony Gonzalez......15 15 Jason Witten... 14 14 With his 70-plus catches in 2015, second among tight ends in NFL history with nine career. He is also the second tight end with seven consecutive seasons of 70-or-more catches:

Tight Ends Career 70+ Catch Seasons

Player Consecutive Total Tony Gonzalez9

With 94 receptions in 2009 and 2010, 81 receptions in 2008, 96 in 2007 and 87 in 2004, became just the third player in club history to record at least 80 catches in a season. Witten's 87 in 2004 marked just the fifth time a Cowboy had at least 80 catches in a season.

Cowboys Single-Season Reception Record

111 – Michael Irvin, 1995

110 – Jason Witten, 2012

96 – Jason Witten, 2007

87 – Jason Witten, 2007

87 – Jason Witten 92 – Dez Bryant, 2012 88 – Michael Irvin, 1993 87 – Jason Witten, 2004 85 – Terrell Owens, 2006 81 – Terrell Owens, 2007 94 -- Jason Witten, 2009 94 – Jason Witten, 2010 93 - Michael Irvin, 1991 81 -- Jason Witten, 2008 93 - Dez Bryant, 2013 80 - Raghib Ismail, 1999

Recorded his fourth career 90-plus catch season in 2012, with 92, marking the most 90-plus catch seasons in team history with four. His four are also tied for sixth all-time in NFL history. His 18 receptions against NY Giants (10/28/12) established a single-game team record for receptions:

Jason Witten, at N.Y. Giants, 12/6/09 Lance Rentzel, vs. Washington, 11/19/67 Jason Witten, vs. Chicago, 10/1/12 Dez Bryant, at Baltimore, 10/14/12 13

Tied with four others - Irvin, two times (93 and 96), E. Smith (92) and D. Bryant (2012)

His nine touchdown receptions in 2010 are tied for the most among

club tight ends in a season:

Cowboys Tight End Touchdown Leaders - season

Billy Joe Dupree, 1978 Jason Witten, 2010 Jason Witten, 2013

7 Billy Joe Dupree, 1980
7 David LaFleur, 1999
7 Jason Witten, 2007

Reached 800 receiving yards vs Philadelphia (12/29/13) to record his eighth season with 800-yards-or-more is second all-time among tight ends. He now has seven consecutive seasons, tied with Tony Gonzalez.

800-plus yard seasons by a Tight End

Player Totál Tony Gonzalez.....11

Jason Witten.....8 Shannon Sharpe......6 Antonio Gates'.

Among all-time club pass catchers, Witten's eight 800-yard seasons and his seven consecutive are good for second.

800-plus yard seasons -Dallas Cowboys

Player lotal	Consecutive
Michael Irvin11	8 (1991-98)
Jason Witten8	7 (2007-13)
Tony Hill7	4 (1978-81)
Bob Hayes6	4 (1965-68)

Reached 8,000 career receiving yards against Chicago (10/1/12) to become just the second Dallas Cowboy:

Dallas Cowboys 8,000-yard club

Michael Irvin (1988-99 Jason Witten (2003-12

 Also joined the following NFL tight ends to reach 8,000 career receiving yards:

NFL Tight End 8,000-yard club1. Tony Gonzalez (1997-12)..... 13,603
2. Shannon Sharpe (1990-03)... 10,060

league tight ends

NFL Tight End 8,000-yard club by games

1. Jason Witten (2003-12).......147

2. Tony Gonzalez (1997-12).....149

3. Shannon Sharpe (1990-03)...178

• Reached 9,000 career receiving yards against N.Y. Giants (9/8/13) to become just the second Dallas Cowboy:

Dallas Cowboys 9,000-yard club1. Michael Irvin (1988-99) .. 11,904
2. Jason Witten (2003-14)..... 9,018

Also joined the following NFL tight ends to reach 9,000 career receiving yards:

Josep Witten cont
Jason Witten, cont.
NFL Tight End 9,000-yard club 1. Tony Gonzalez (1997-13) 15,127
2. Shannon Sharpe (1990-03) 10,060
3. Jason Witten (2003-14) 9,018
• Witten reached 9,000 yards in 160 games, the fastest among
league tight ends:
NFL Tight End 9,000-yard club by games
1. Jason Witten (2003-13) 160
2. Tony Gonzależ (1997-12) 163
3. Shannon Sharpe (1990-03) 183
• Reached 10,000 career receiving yards against Houston (10/5/14)
to become just the second Dallas Cowboy to 10,000 yards.
• Joined the following NFL tight ends to reach 10,000 receiving yards:
NFL Tight End 10,000-yard club 1. Tony Gonzalez (1997-13)15,127
2. Jason Witten (2003-17)12,431
3. Shannon Sharpe (1990-03) 10,060
• Witten reached 10,000 yards in 180 games, the second-fastest
among league tight ends:
NFL Tight End 10,000-yard club by games
1. Tony Gonzalez (1997-12) 177
2. Jason Witten (2003-14) 180
3. Shannon Sharpe (1990-03) 203 • Has the club tight end record with 21 career 100-yard receiving games.
• Has the club tight end record with 21 career 100-yard receiving games.
Career 100-yard Receiving Games By Dallas Tight End 1. Jason Witten 21 (2003-17)
2. Doug Cosbie
Jay Novacek4 (1990-96)
• First in club record books with 12,431 career receiving yards and
tops among Dallas tight ends.
All Time Cowboys Receiving Yards List
1. Jason Witten12.431 (2003-17)
2. Michael Irvin11,904 (1988-99)
3. Tony Hill
4. Drew Pearson
5. Dez Bryant
 Is the Cowboys all-time career receptions leader with 1,150 - sur- passing Irvin at Atlanta (11/4/12).
All-Time Cowboys Receptions List
1. Jason Witten1,150 (2003-17)
2. Michael Irvin
3. Dez Bryant528 (2010-17)
4. Drew Pearson489 (1973-83)
 Third on the club's all-time touchdown receptions list with 68.
All-Time Cowboys Touchdown Receptions List
1. Dez Bryant
2. Bob Hayes
<i>3. Jason witten 68 (2003-17)</i> 4. Michael Irvin
5. Tony Hill51 (1986-99)
3. Tony till (1011 00)

25 Xavier Woods, S								
Solo Last Week2		Tot 2		ks/ ds	Tkl/ Loss	QB Prs	PBU	FF-FR
2017 27	13 –	40			1(-2)	4	4	0-1
Interceptions Fumble Recoveries								
No. Last Week1	Yds. 7			TD 0	No.	Yds.	Avg.	Lg TD
20171		7.0		Ő	1	6	6.0	6 0
Special Teams								
	lo - Assi				FR	BP	BFG	BXP
Last Week 2017		_	2		1			
vs. N.Y. Giants (9/10) Made his NFL debut on special teams. at Denver (9/17) Had his first career stat - an assisted tackle. at Arizona (9/25) Posted three tackles with one pass breakup.								
vs. L.A. Rams (1 vs. Green Bay (1	. 0/1) Ha	ad a p	oair o	f tack	des and	a brea	akup.	

at San Francisco (10/22) Had one pressure and his first career special teams stats - a tackle and a fumble recovery.
at Washington (10/29) Had four tackles on defense and one stop

on special teams.

vs. Kansas City (11/5) Added two tackles and a breakup.

at Atlanta (11/12) Notched four tackles and had his first career in-

terception.

vs. Philadelphia (11/19) Had his first career start with Jeff Heath (concussion) inactive and notched five tackles.

vs. L.A. Chargers (11/23) Added two tackles.

vs. Washington (11/30) Had four tackles along with a pair of quarterback hurries.

at N.Y. Giants (12/10) Had four tackles, his first career for lost yardage, one pressure and a breakup.

at Oakland (12/17) Had a season-high six tackles.

vs. Seattle (12/24) Added two tackles.

• Drafted in the sixth round (191st overall) by Dallas in 2016.

• Had 14 career picks while at Louisiana Tech. Added 277 tackles, 18 breakups, six forced fumbles, starting 51-of-53 games.