BALTIMORE RAVENS PRESS RELEASE

UNDER ARMOUR PERFORMANCE CENTER | 1 WINNING DRIVE | OWINGS MILLS, MD 21117
PH: 410-701-4000 | BALTIMORERAVENS.COM | TWITTER: @RAVENS

TWO-TIME WORLD CHAMPIONS: SUPER BOWL XXXV (2000) & SUPER BOWL XLVII (2012)

CINCINNATI BENGALS vs. ... BALTIMORE RAVENS

9) WEEK 17 — SUNDAY, DEC. 31, 2017 (9-6) 4:25 p.m. ET — M&T BANK STADIUM (71,008)

JUST THE FACTS

- Win, and they're definitely in for the seventh time in head coach **John Harbaugh**'s 10-year tenure.
- The Baltimore Ravens (9-6), looking to also capture their eighth playoff berth in 12 seasons, host the Cincinnati Bengals (6-9) to close out regular season play. Kickoff for this AFC North battle is set for 4:25 p.m. from M&T Bank Stadium. With a victory over the Bengals, Baltimore, which has won five of its past six games, will return to the postseason for the first time since 2014.
- The Ravens lead the all-time series, 22-21, vs. the Bengals, including a 20-0 victory in Week 1 at Cincinnati. In that game, Baltimore forced 5 turnovers (4 INTs and 1 FR) and posted 5 sacks, including 2 from **OLB Terrell Suggs**. The Ravens' ground game was also stout, with Baltimore rushing 42 times for 157 yards.
- Last Saturday in a 23-16 home win over Indianapolis, **QB Joe Flacco** was 29-of-38 for 237 yards, 2 TDs and 0 INTs to lead the Ravens' charge. Baltimore's defense, which thwarted a late comeback by the Colts when **CB Maurice Canady** broke up a fourth-down pass deep in Ravens' territory to seal the game, allowed 296 yards and posted 2 sacks (**DT Willie Henry** and **OLB Za'Darius Smith.**) **K Justin Tucker** nailed all 3 of his FG attempts and extended his consecutive kicks made streak to 17, also surpassing 800 points for his career.
- The Ravens have earned a playoff berth in six of the past nine full seasons. Since **John Harbaugh**'s arrival in 2008, Baltimore has posted the NFL's fourth-most total victories (104), won the league's second-most playoff games (10), advanced to three AFC Championship contests, and in 2012, captured the World Championship in SB XLVII.

WEEKLY SCHEDULE

Wed.	Dec. 27:	12:40 p.m Key Players at Podium 1:55 p.m Practice / Media Viewing 3:40 p.m Open Locker Room
Thur.	Dec. 28:	12:40 p.m Three Coordinators at Podium 1:55 p.m Practice / Media Viewing 3:40 p.m Open Locker Room
Fri.	Dec. 29:	11:15 a.m Practice / Media Viewing

WEDNESDAY CONFERENCE CALLS •

12:45 p.m...... Coach Harbaugh & Open Locker Room

Bengals: Marvin Lewis at 12:15 p.m. ET **Ravens**: John Harbaugh at 1 p.m. ET

CALLING THE ACTION =

Television: CBS / WJZ Ch. 13 (Baltimore)

- Ian Eagle (PBP) - Dan Fouts (analyst) - Evan Washburn (sideline)

- Mark Wolff (producer) - Bob Fishman (director)

Local Radio: WBAL (1090 AM) & 98Rock (97.9 FM)

- Gerry Sandusky (PBP) - Stan White / Jarret Johnson (analysts)

COACH HARBAUGH SAYS

JOHN HARBAUGH ON WHAT'S AT STAKE IN WEEK 17'S GAME VS. CINCINNATI:

"We have to put everything we have into this game. Everything we've done from the beginning, right down until today – you go all the way back to training camp and OTAs – it all comes down to one game. That's what the National Football League can be sometimes, and that's what it is for us. What could be better – at home, in front of our fans, with everything that we've worked for on the line? We can't wait to kick off on Sunday."

INJURY UPDATE


Starters on Injured Reserve include Pro Bowl RG Marshal Yanda (ankle), CB Jimmy Smith (Achilles), LG Alex Lewis (shoulder), DE Brent Urban (foot) and CB Tavon Young (knee). WR Jeremy Maclin (knee) missed last Saturday's game vs. Indianapolis. Against the Colts, CB Jaylen Hill (knee) suffered a season-ending knee injury.

NOTE THE QUOTE

OLB TERRELL SUGGS ON WEEK 17 AND STRIVING FOR THE PLAYOFFS:

"We have to handle our business; we all have a job to do. We just have to put together one good game – one good game, and we are in [the playoffs]. If we win, we are in. Everybody knows that in that 'second season,' we become a different team – a special team. 'January Joe' [Flacco], we are all looking forward to seeing him, right? Absolutely. If we put in one good game, we win, and we are in."

WHAT'S GOING ON?



2017 RAVENS INFORMATION

2017 SCHEDULE & RESULTS (9-6)

Date		Opponent	Res	sult/Time
Sun.	Sept. 10	at Cincinnati Bengals	W	20-0
Sun.	Sept. 17	CLEVELAND BROWNS	W	24-10
Sun.	Sept. 24	at Jacksonville Jaguars	L	7-44
Sun.	Oct. 1	PITTSBURGH STEELERS	L	9-26
Sun.	Oct. 8	at Oakland Raiders	W	30-17
Sun.	Oct. 15	CHICAGO BEARS	L	24-27 (OT)
Sun.	Oct. 22	at Minnesota Vikings	L	16-24
Thurs.	Oct. 26	MIAMI DOLPHINS	W	40-0
Sun.	Nov. 5	at Tennessee Titans	L	20-23
Sun.	Nov. 12	BYE		
Sun.	Nov. 19	at Green Bay Packers	W	23-0
Mon.	Nov. 27	HOUSTON TEXANS	W	23-16
Sun.	Dec. 3	DETROIT LIONS	W	44-20
Sun.	Dec. 10	at Pittsburgh Steelers	L	38-39
Sun.	Dec. 17	at Cleveland Browns	W	27-10
Sat.	Dec. 23	INDIANAPOLIS COLTS	W	23-16
Sun.	Dec. 31	CINCINNATI BENGALS	4:2	5 p.m.
	Hom	e Games in CAPS All Tim	es Fas	tern

SPOTLIGHT: K JUSTIN TUCKER



Ht: 6-1 Wt: 183 Exp. (NFL/Ravens): 6/6 College: Texas Hometown: Austin, TX

Do you have New Year's Eve traditions? "I always come up with a New Year's resolution. For 2018, my resolution will probably be taking my shoes off at the garage door and making sure I put my laundry away in a timely manner. My wife will appreciate those."

What is the most memorable kick of yours? "In college it would be my senior year on Thanksgiving night, when I hit the game-winner at Texas A&M. As far as in the last six years, I can come up with a good handful, but the 38-yarder with a few minutes left in the Super Bowl to put us ahead by five points changed the dynamic of the game. Making that is one I really feel good about. If it goes the other way, the game is completely different, and we might not all have rings."

If you were to create a kicker using three traits, how would you build the kicker? "When you are talking about the clutch factor, you have to include Adam Vinatieri in that conversation. In regards to leg strength or just a guy that sticks out as a pure ball striker, it would be Stephen Gostkowski. A guy who is known for being crazy accurate, you have to talk about Dan Bailey. If you combine those traits with those particular guys, you are looking at a pretty solid NFL kicker."

How would your son describe your job? "Well, he is still pretty little, so it would be difficult. It would probably be four words that he knows very, very well: 'Raven,' 'Poe,' 'daddy,' and 'kick.'"

What was your mindset going into a rookie tryout with the Ravens in 2012? "As with my entire career, I have always tried to take everything one kick at a time. Whatever opportunities I got to kick a ball in front of someone with some sort of pull, I was going to do everything I could. The thought process to me was, 'Do everything you can to make that one kick.' When you get another opportunity, do everything you can to make that one kick."

What are your favorite traits of John Harbaugh? "It has to be his enthusiasm and passion for football, and then, his appreciation of the details and the finer points. As a specialist, that is something I can relate to. Having an appreciation for the finer details, the intricacies and nuance that comes with NFL football, that stands out to me."

How would you describe the Ravens' locker room? "We have an excellent balance with a lot of personalities and backgrounds. Guys know how to have a good time, but we also know how to work and buckle down when it is time to be serious. I think we do it in a unique way here, because everyone feels free to let their personality shine all within something that is bigger than themselves."

TOPS IN TURNOVER MARGIN

The Ravens own the NFL's No. 1 turnover differential (+17) in 2017. Baltimore has also registered the NFL's most takeaways (33).

2017 TURNOVER DIFFERENTIAL	2017 TURNOVERS FORCED
1. Baltimore +17	1. Baltimore 33
2. Kansas City+14	2. Jacksonville 32
3. Jacksonville +13	3. Philadelphia 30

LIMITING THE MISTAKES

If the Ravens do not commit a turnover vs. Cincinnati, Baltimore will tie its single-season franchise record for fewest turnovers in a season (16 in 2012). The Ravens can also set a single-season franchise record for fewest penalties (currently have 86).

FEWEST GIVEAWAYS (Ravens Single-Season History)	FEWEST PENALTIES (Ravens Single-Season History)		
1. 2012	1. 2017 86		
201716	2. 2001 89		
3. 2010 & 2014 20	3. 2010 90		

STOP & SCORE

Over the past eight games (since Week 8), when the Ravens have posted a 6-2 record, Baltimore ranks No. 3 in the NFL in points per game (29.8). Additionally, the Ravens' points differential (+114) stands No. 2 in the league during this span.

POINTS DIFFERENTIAL (Since Week 8 / Past 8 Games)	MOST POINTS PER GAME (Since Week 8 / Past 8 Games)
1. Philadelphia +115 2. Baltimore +114 3. New England +113	1. Philadelphia 32.3 2. Los Angeles Rams . 31.6 3. Baltimore 29.8

HOME NUMBERS TO RAVE ABOUT

4

Consecutive home games the Ravens have won. Since **John Harbaugh**'s Baltimore arrival (in 2008), the Ravens have produced the NFL's second-best home record at 59-20. (NE is first at 66-12.)

13

Victories by the Ravens in their past 14 home season finales, including three straight games.

14

Seasons the Ravens have produced at least 6 wins at home. Against Cincy, Baltimore aims for its sixth victory at M&T Bank Stadium this year, which would give the Ravens 15 six-plus-win home seasons in their 22-year existence.

16.4

Points per game the Ravens have allowed at home this season (outscoring foes 187-115), ranking as the NFL's third-best defensive home mark.

2017 AFC NORTH STANDINGS									
<u>Teams</u>	<u>w</u>	L	Ι	<u>Home</u>	Road	Div.	Con.	<u>PF</u>	<u>PA</u>
Pittsburgh	12	3	0	5-2	7-1	5-0	9-2	378	284
Baltimore	9	6	0	5-2	4-4	3-2	7-4	368	272
Cincinnati	6	9	0	4-4	2-5	2-3	5-6	259	322
Cleveland	0	15	0	0-8	0-7	0-5	0-11	210	382

3

QUOTH THE RAVENS

LB C.J. Mosley on needing a win in Week 17 to make the playoffs:

"It feels good to be back in that position. After all of the hard losses, the tough wins, it's crazy how many games you play in a season, and it seems to always come down to the last few weeks of the season. We had our chance last year, and [we were] one play away. Now, it's all in our hands right now. For the older guys and the vets that have been in the playoffs with the Ravens, we've got to make sure we keep the younger guys focused. When you think about it, the guys from last year or two years ago, they haven't been in a playoff game before. So, it's been a while. We've got to make sure we have everyone focused. You definitely don't look past the Bengals; you always know that's a tough game, and we've got to make sure we start fast."

QB Joe Flacco on how it feels now with everything coming down to one game:

"We've been in this situation a bunch of times. I keep saying that I think we're a very excited and very confident football team. We'll be itching to get back out there on Sunday and to get the game underway. But we've got to go about our business the right way, continue to do what we've been doing, and I think we'll be all right. But it's a tough team we've got coming in here next week. We all know that."

S Eric Weddle on the Ravens' late-season playoff run:

"I think that we are really coming into our own. We're playing the style and game that we envisioned at the beginning of the season. Our offensive line has been together for six or seven games in a row, and we got 'Woody' [Danny Woodhead] back. Defensively, we have continued to get better. Obviously, Pittsburgh was a tough game for us, but we've rebounded in the last couple of weeks. With the game on the line, having to stop [the Colts], it shows a lot of character about what we are as a team and what we are as a defense. We are playing well, winning five out of six. We are a team with momentum, and we have to get one more."

DT Brandon Williams on the Ravens battling to earn a tough victory last Saturday vs. the Colts:

"It shows heart, it shows soul, it shows how hard we fight. You look left and right and see your brothers, and they're going to do whatever it takes to win. They are going to fight for you and with you. That's what the Ravens are all about."

WR Mike Wallace on what the outsiders say about the Ravens' receiving group and passing game:

"We don't listen to the outside noise. When you're with someone 6-7 months every day, you know what type of person and player they are. It might not go your way every week, but sometimes that's through some fault of your own. That's just the way the game goes. We know people are quick to write somebody off, 'They didn't do that; they don't do this.' People can say whatever they want, but that's what makes this game great. We take all those comments and use it as fuel and we just keep grinding it. And then you see the outcome."

OLB Terrell Suggs on if close games sharpen a team when moving forward in a playoff push:

"It means you are battle-tested. We have been in every type of situation this year. You do not make the same mistakes, you make new ones. Mistakes are for learning. Everything that we busted or made a mistake on in the first 16 weeks, we have to look at that and nip it in the bud so we can play lights out this week. It is going to take a phenomenal effort on our part. We are putting all our eggs in one basket. Everything is on the line to play a division foe. They are going to come in and be ready, and we have to do everything with our job to make sure we are ready."

S Tony Jefferson on the team's confidence:

"We know what's ahead of us, and we know what's at stake. We're excited about the opportunity. It is always good when your future is in your own hands. You don't have to depend on anyone else. We just have to go out and get this one last win, and we are in The Dance."

QB Joe Flacco on being a battle-tested team, such as winning a close game against Indianapolis last Saturday:

"A lot of the games we've won this year, I feel like we've won by a decent margin, but at the same time, we've dealt with tough losses. We've had a couple of tough victories, and I think those are always huge. They really are – they really test the character of a football team, and you can really find out a lot about what you have. Our goal's to get to the playoffs, and once you get to those games, you can't rely on winning those games by 20 or 30 points. You have to rely on being able to play 60 minutes and being able to have the nerve and everything else that goes along with that. Winning the game on the last drive and stopping the team on the last drive – a lot of things go into that. So, the fact that we've had to deal with this is definitely a positive."

DT Willie Henry on preparing for Cincinnati this week:

"It is going to be very focused, understanding that we have a goal, and that is to get to the playoffs. I do not see anything less than coming in with a work week, a work mindset, knowing that we have to get ready for this opponent that is not going to come in here and give us a 'W.'"



RAVENS / OPPONENT INFORMATION

	<i>2017</i>	RANKIN	GS .				
DEFENSE							
	RavensBengals						
<u>Category</u>	<u>Stats</u>	<u>Rank</u>	<u>Stats</u>	<u>Rank</u>			
Total Defense	322.8	9	340.9	20			
Rush Defense	108.9	14	128.5	31			
Pass Defense	213.9	10	212.3	7			
Points Per Game	18.1	4	21.5	15			
3rd-Down Def. %	37.2	9	41.5	25			
4th-Down Def. %	33.3	7t	47.1	18			
Red Zone Def. (TD%)	47.6	9	44.2	4			

	0	FFENSE		
	ens	Bengals		
<u>Category</u>	<u>Stats</u>	<u>Rank</u>	<u>Stats</u>	<u>Rank</u>
Total Offense	304.9	26	275.3	32
Rush Offense	115.9	15	81.3	31
Pass Offense	189.1	29	193.9	28
Points Per Game	24.5	9	17.3	28
3rd-Down Off. %	34.5	27	33.7	29
4th-Down Off. %	64.3	4	36.4	24t
Red Zone Off. (TD%)	56.3	10t	55.0	15

٦	ΓΕΑΜ			
Rav	ens	Bengals		
<u>Stats</u>	<u>Rank</u>	<u>Stats</u>	<u>Rank</u>	
+17	1	-9	27	
86	3	104	20	
702	3	967	28	
	Rav <u>Stats</u> +17 86	+17 1 86 3	RavensBeng <u>Stats Rank Stats</u> +17 1 -9 86 3 104	

SERIES HISTORY

• Overall Series: Ravens lead, 22-21. • In Baltimore: Ravens are 14-7. • In Cincinnati: Ravens are 8-14.

• Under John Harbaugh: Ravens are 9-10 vs. Cincinnati.

RAVENS-BENGALS SERIES HISTORY SINCE 2008 / JOHN HARBAUGH ERA Result

<u>Date</u>	Location	<u>Result</u>	Attendance		
09/07/08	Baltimore	Ravens, 17-10	70,978		
11/30/08	Cincinnati	Ravens, 34-3	63,871		
10/11/09	Baltimore	Bengals, 17-14	71,161		
11/08/09	Cincinnati	Bengals, 17-7	64,313		
09/19/10	Cincinnati	Bengals, 15-10	64,071		
01/02/11	Baltimore	Ravens, 13-7	71,088		
11/20/11	Baltimore	Ravens, 31-24	71,320		
01/01/12	Cincinnati	Ravens, 24-16	63,439		
09/10/12	Baltimore	Ravens, 44-13	71,064		
12/30/12	Cincinnati	Bengals, 23-17	61,565		
11/10/13	Baltimore	Ravens, 20-17 OT	70,992		
12/29/13	Cincinnati	Bengals, 34-17	62,406		
09/07/14	Baltimore	Bengals, 23-16	70,925		
10/26/14	Cincinnati	Bengals, 27-24	55,711		
09/27/15	Baltimore	Bengals, 28-24	70,970		
01/03/16	Cincinnati	Bengals, 24-16	57,254		
11/27/16	Baltimore	Ravens, 19-14	70,903		
01/01/17	Cincinnati	Bengals, 27-10	54,944		
09/10/17	Cincinnati	Ravens, 20-0	55,254		
All-Time Series Results are on Page 306 of the Ravens' Media Guide.					

2017 RAVENS-RENGALS LEADERS

2017 RAVENS-BENGALS LEADERS					
PASSING YARD Joe Flacco 2,938 (16/12) Ryan Mallett 56 (2/0)	DS (TDs/INTs) Andy Dalton 3,098 (22/12) AJ McCarron 66 (0/0)				
RUSHING Y Alex Collins	YARDS (YPC) Joe Mixon 530 (3.3) Giovani Bernard 406 (4.3)				
Mike Wallace 708 (47) Benjamin Watson 461 (54) Jeremy Maclin 440 (40)	RDS (CATCHES) A.J. Green 1,061 (73) Brandon LaFell 513 (50) Giovani Bernard 371 (37)				
POI	NTS				
Justin Tucker. 132 Javorius Allen. 36 Alex Collins. 30	Randy Bullock				
INTERCEPTIONS (YARDS)					
Eric Weddle 6 (85) Brandon Carr 4 (57) Jimmy Smith (IR) 3 (58)	10 Players 1 (n/a) n/a				
SACKS	(YARDS)				
Terrell Suggs11 (-71.5) Matthew Judon 7 (-61)	Geno Atkins				
TACKLES	s (solo)				
C.J. Mosley	Darqueze Dennard82 (58) Nick Vigil (IR) 77 (43) Vincent Rey 74 (44)				
GROSS PUN	NTING (NET)				
Sam Koch 45.2 (40.5)	Kevin Huber 47.0 (41.1)				
FIELD GO Justin Tucker 32/35 (91.4)	ALS (PCT.) Randy Bullock 17/19 (89.5)				
	I YARDS (AVG.)				
M. Campanaro 249 (11.9)	Alex Erickson 253 (7.2)				
KICKOFF RETURN YARDS (AVG.)					

necolu	9-0	0-9
Current Streak	Won 2	Won 1
Points Scored	368	259
TDs Scored	39	30
Rushing TDs Scored	13	6
Passing TDs Scored		
TDs on Returns		
Points Against	272	322
TDs Allowed		
Rushing TDs Allowed		
Passing TDs Allowed		
TDs on Returns Allowed		
Time of Poss. Avg	30:35	27:06
KOR Avg. For		
KOR Avg. Against		
PR Avg. For		
PR Avg. Against		
Sacks		
Sacks Allowed	26	39

2017 TALE OF THE TAPE

<u>Ravens</u>

Alex Erickson 646 (20.8)

Bengals

Bobby Rainey (NOR). .338 (30.7)

Category

3-01-

RAVENS / OPPONENT INFORMATION

RAVENS-BENGALS CONNECTIONS

PRO CONNECTIONS

- Bengals head coach **Marvin Lewis** served as Baltimore's defensive coordinator from 1996-2001, helping the Ravens claim Super Bowl XXXV in the 2000 season.
- In 1998, Bengals ST coordinator **Darrin Simmons** was Baltimore's assistant ST & assistant strength and conditioning coach. ... Bengals assistant strength & conditioning coach **Jeff Friday** was the Ravens' head strength & conditioning coach from 1999-2007. ... Bengals strength and conditioning coach **Chip Morton** (1999-2001) served as the assistant strength coach for Baltimore. ... D-line coach **Jacob Burney** served as the Ravens' D-line coach from 1996-98.
- Cincinnati **CB Tony McRae** played in five games for Baltimore earlier this season.
- Bengals **RB Cedric Peerman** (Injured Reserve) was Baltimore's sixth-round draft pick in 2009.

COLLEGE CONNECTIONS

- Ravens head coach **John Harbaugh** was the special teams coordinator, TEs, OLBs, RBs coach from 1989-94 and assistant head coach in 1995-96 at the University of Cincinnati.
- Ravens special teams coordinator/associate head coach Jerry Rosburg was the Bearcats' LBs, special teams and secondary coach (1992-95). ... In 1996, Ravens LBs coach Don Martindale was Cincinnati's DEs coach, and LBs coach and special teams coordinator in 1997-98, while Ravens offensive assistant/QBs coach Craig Ver Steeg led the Bearcats' QBs and WRs (1990-93). ... Ravens secondary coach Chris Hewitt was a four-year letterman at Cincinnati (1992-96).
- Several members of the Ravens' coaching staff attended Ohio colleges: John Harbaugh (Miami), Dean Pees (Bowling Green), Chris Hewitt (Cincinnati), Greg Roman (John Carroll) and Don Martindale (Defiance).
- Bengals defensive coordinator **Paul Guenther** was an assistant coach (1994-95) at the former Western Maryland College, now McDaniel College, in Westminster, MD. ... Cincinnati secondary coach **Kevin Coyle** was the defensive coordinator at Maryland from 1994-96.
- Ravens WR/RS Chris Moore played at Cincinnati from 2011-15.

HOMETOWN/HIGH SCHOOL CONNECTIONS

• Ravens **DT Brandon Williams** attended Harmony Prep in Cincinnati in 2007.

STANDOUTS VS. BENGALS

CB BRANDON CARR

G TT Solo AS INT TDs FF FR Sk-Yds PD 5 17 14 3 2-57 0 0 0 0 0-0 4

 Carr has produced 2 INTs in five-career games vs. Cincy, including 1 returned 20 yards in Week 1's 20-0 shutout win this season.

QB JOE FLACCO

Record Att. Cmp. Pct. <u>Yds</u> **TDs** INT **Rate** 9-9 595 362 60.8 3,658 17 22 72.5

- In Week 1's 20-0 win at Cincy, Flacco completed 9 of 17 passes for 121 yards, 1 TD and 1 INT.
- On 9/27/15 vs. Cin., Flacco was 32-of-49 for 362 yards, 2 TDs and 1 INT. He hit WR Steve Smith Sr. for a 50-yard TD in the game.

WR JEREMY MACLIN G Rec. Yds Avg. LG TD 1st 25+ 3 17 277 16.3 48t 1 8 4

• Maclin posted 2 catches for 56 yards, including a 48-yard TD, in Week 1's 20-0 victory at Cincy.

LB C.J. MOSLEY

<u>AS</u> <u>PD</u> <u>TT</u> <u>Solo</u> <u>INT</u> <u>TDs</u> <u>FF</u> <u>FR</u> Sk-Yds 61 29 32 2-36 0 0 1 1-7 6

- Mosley returned an INT 31 yards and registered 8 total tackles in the Ravens' 20-0 shutout win at Cincy in Week 1.
- Mosley returned a strip-sack fumble (OLB Elvis Dumervil) 41 yards for a TD in Week 3 of the 2015 season.

OLB TERRELL SUGGS <u>Solo</u> INT **TDs** <u>FR</u> Sk-Yds <u>PD</u> TT <u>AS</u> <u>FF</u> 25 58 33 0-0 5 1 12.5-75

• Suggs' 12.5 career sacks vs. Cincinnati, including 2 in Week 1's 20-0 win this season, stand as his third most against any team.

WR MIKE WALLACE

 G
 Rec.
 Yds
 Avg.
 LG
 TD
 1st
 25+

 12
 50
 643
 12.9
 51
 3
 30
 6

Wallace has two 100-yard receiving games vs. Cincy (102 in 2009 & 110 in 2010), both coming when he played for Pittsburgh.

S ERIC WEDDLE

<u>G</u> **Solo** AS **TDs** Sk-Yds PD <u>TT</u> <u>INT</u> <u>FR</u> 8 56 39 17 1-21 0 0 1 0-0 4

• In 2016's 19-14 win over Cincy, Weddle had 7 tackles and 1 PD.

WEEK 16 RECAP: RAVENS 23, COLTS 16

The Ravens won for the fifth time in six games when they survived strong winds and pouring rain in a 23-16 victory over the Colts at M&T Bank Stadium. To earn the playoffs, the Ravens have to beat the visiting Bengals on Sunday (12/31). This game was in doubt until CB Maurice Canady knocked the ball away from WR T.Y. Hilton on a fourth-and-10 at the Baltimore 17-vard line with 1:43 left in the battle. Despite the conditions, neither team turned the ball over, but the Ravens dominated time of possession, 35:48 to 24:12. QB Joe Flacco directed 5 scoring drives of at least 10 plays, the best the Ravens' offense produced since the 2011 season. After a three-and-out by the Colts to open the contest, the Ravens made a 14-play, 52-yard series that ended with a 30-yard K Justin Tucker FG. The Ravens made it 10-0 in the second quarter on a 6-yard Flacco-to-WR Michael Campanaro TD (10 plays, 71 yards). As they did all game, the Colts bounced back, getting to within 3 (10-7) after a QB Jacoby Brissett 14-yard TD throw to RB Frank Gore. Tucker made it 13-7 at the half with a 39-yard FG. Baltimore opened the second half with another long drive (11 plays, 57 yards), and Tucker converted a 36-yard FG to take a 16-7 lead. Indianapolis responded with a pair of K Adam Vinatieri FGs (48 and 38 yards) to bring the Colts within 3, 16-13, after three quarters. The Ravens then ate clock and jumped to a 23-13 advantage when Flacco found TE Maxx Williams for a 4-yard TD at the end of a 14-play drive that started the fourth quarter. Vinatieri's 30-yard FG put the Colts within a TD (23-16) with 4:33 left in the game. Indy then made it dramatic when LB Anthony Walker blocked a P Sam Koch punt that was recovered at the Ravens' 27-yard line with 2:36 left in the contest. The Colts moved to the 10 before a 7-yard sack by OLB Za'Darius Smith set up Canady's important pass defense on the fourth down. Flacco finished with 29 completions on 38 passes for 237 yards. TE Benjamin Watson and RB Danny Woodhead each caught 5 for 40 and 33 yards, respectively. Brissett was 16-of-33 for 215 yards, including 6 to Hilton for 100 yards, while Gore added 68 rushing yards. **S Tony Jefferson** blocked a Vinatieri FG attempt in the first quarter.

RAVENS WINNING WAYS

TOP FRANCHISES / SINCE 2000 |

IUIAL WINS
1. New England Patriots 238
2. Pittsburgh Steelers 202
3. Indianapolis Colts 191
4. Green Bay Packers 190
5. Philadelphia Eagles 182
6. BALTIMORE RAVENS 181

WINNING SEASONS	
1. New England Patriots	17
2. Green Bay, Pittsburgh	14
4. Indianapolis Colts	13
5. Baltimore Ravens	. 12
Philadelphia, Seattle	12

SUPER BOWL BERTHS	
1. New England Patriots :	,
2. New York Giants	-
Pittsburgh Steelers	-
Seattle Seahawks 3	
5. BALTIMORE RAVENS	
Car., Den., Ind	2

PLAYOFF BERTHS
1. New England Patriots 15
2. Green Bay, Indianapolis 13
4. Pittsburgh Steelers 12
5. Philadelphia, Seattle 11
7. BALTIMORE RAVENS10

PLAYOFF GAMES
1. New England Patriots 34
2. Green Bay Packers 24
Indianapolis Colts 24
Pittsburgh Steelers 24
5. BALTIMORE, Seattle 23

CONF. TITLE GAMES
1. New England Patriots 11
2. Pittsburgh Steelers 6
3. Philadelphia Eagles 5
4. BALTIMORE RAVENS 4
Green Bay Packers 4
Indianapolis Colts 4

PLAYOFF WINS	
1. New England Patriots 2	_
1. New Eligianu Patriots 2)
2. Dayringone Dayring 1	-
2. BALTIMORE RAVENS 1	5
	_
Pittsburgh Steelers 1	5
o .	
4. Seattle Seahawks 1	3
	_
Green Bay, Indianapolis 1	2
J. dieen bay, indianapolis 1	_

SUPER BOWL CHAMPIONS



LB Ray Lewis - 2000 Super Bowl XXXV MVP

In a magnificent effort showcasing thrilling performances by their defense, offense and special teams units, the Baltimore Ravens won Super Bowl XXXV with a 34-7 victory over the New York Giants. Allowing the Giants a meager 152 total net yards, New York's attack crossed midfield just twice, while Baltimore's "D" posted 4 INTs. LB Ray Lewis was named the game's MVP, capping an accolade-filled season in which he was also tabbed the NFL's Defensive Player of the Year.



QB Joe Flacco - 2012 Super Bowl XLVII MVP

Baltimore defeated San Francisco, 34-31, in Super Bowl XLVII, capturing the franchise's second World Championship. After an amazing firsthalf performance, the Ravens took a commanding 28-6 lead. But following a bizarre, 34-minute power outage that halted play, the 49ers stormed back into contention. Clinging to a 34-29 edge late in the game, the Ravens stood firm on a pivotal goal-line stand, jamming SF on four-straight plays inside the 7-yard line. QB Joe Flacco was named the game's MVP.

JOHN HARBAUGH ERA 1 (SINCE 2008)

" The way	(Sinc)
Sept . 10 1	PLAYOFF BERTHS
ast some	1. New England Patriots 9
	2. Green Bay Packers 8
	3. Pittsburgh Steelers 7
	4. BALTIMORE RAVENS 6
	Cincinnati Bengals 6
ANYTON OF THE PARTY OF THE PART	Indianapolis Colts6
	Seattle Seahawks 6
	PLAYOFF WINS
1000	4 No. Evolved Bardara 44

I LATUIT WING	
1. New England Patriots :	11
2. BALTIMORE RAVENS	10
3. Green Bay Packers	9
Seattle Seahawks	. 9
5. Pittsburgh Steelers	. 8

5. New Orleans Saints 1006. Denver Broncos 98
PLAYOFF GAMES
1. New England Patriots 17 2. Green Bay Packers 16

TOTAL WINS

1. New England Patriots . . 133

2. Pittsburgh Steelers. . . . 113 3. Green Bay Packers 109

4. BALTIMORE RAVENS... 104

2. BALTIMORE RAVENS	10
3. Green Bay Packers	. 9
Seattle Seahawks	. 9
5. Pittsburgh Steelers	. 8
AFC TITLE GAMES	

2. Green Bay Packers 16
3. BALTIMORE RAVENS 15
4. Seattle Seahawks 14
5. Pittsburgh Steelers 13
PLAYOFF ROAD WINS

AFC TITLE GAMES
1. New England Patriots 6
2. BALTIMORE RAVENS 3
Pittsburgh Steelers 3
4. Denver Broncos 2
Indianapolis Colts 2
New York Jets 2

PLAYOFF ROAD WINS	
1. BALTIMORE RAVENS	7
2. Green Bay Packers	. 5
3. New York Jets	. 4
4. San Francisco 49ers	. 3
5. NY Giants, Philadelphia	. 2
Pittsburgh, Seattle	. 2

PLAYUFF PERFURMERS
YOFF WINNING PERCENTAGE
(Since 1970 Merger)

<u>Rk.</u>	<u>Team</u>	Record	Pct.
	BALTIMORE RAVENS**	15-8	.652
2.	New England Patriots****	31-18	.633
	New York Giants****	20-12	.625
	San Francisco 49ers****	30-19	.612
5.	Pittsburgh Steelers*****	36-23	.610
* 1	Number of Super Bowl Titles		

REG. SEASON WINS

1. New England Patriots 122
2. Pittsburgh Steelers 105
3. Green Bay Packers 100
4. New Orleans Saints 95
5. BALTIMORE RAVENS 94
Atlanta Falcons 94
7. Denver Broncos 92

DEG	OFICAL	11088	- 11/11/10
RHG	SEASON	-111111111	- WINS
HLL.	OLAUUN		- MAIIAO

TILG. CLACOIT HOME WING
1. New England Patriots 67
2. BALTIMORE RAVENS 59
Green Bay Packers 59
4. Pittsburgh Steelers 57
5. New Orleans Saints 55
6. Minnesota Vikings 53
Seattle Seahawks 53

SUPER BOWL SUCCESS

The Baltimore Ravens are one of four franchises (New England, NY Giants and Pittsburgh) to win multiple Super Bowls since 2000.

3 = 3

HEAD COACH JOHN HARBAUGH

ALL-TIME RAVENS COACHING RECORDS

John Harbaugh is the third head coach in Baltimore Ravens history. He is the franchise's all-time winningest coach (104 total victories), with Brian Billick (85) ranking second.

<u>Coach</u>	<u>Seasons</u>	Reg. Season	<u>Playoffs</u>	<u>Total</u>
John Harbaugh	2008-17	94-65	10-5	104-70
Brian Billick	1999-2007	80-64	5-3	85-67
Ted Marchibroda	1996-98	16-31-1	n/a	16-31-1

HARBAUGH HEAD COACHING RECORDS (2008-17)

Overall Career Record 104-70	• vs. Cincinnati 9-10
• Regular Season Record 94-65	• vs. NFC 23-17
• at Home 59-20	• Playoffs Record 10-5
• on Road	• Home Playoff Games 2-0
• vs. AFC 71-48	• Road Playoff Games 7-5
• vs. AFC North 37-22	• Super Bowl Record 1-0



SEASONS

RAVENS: 10TH

RAVENS WINS UNDER HARBAUGH

Including playoffs (10-5), the Ravens are 104-70 since **John Harbaugh** became head coach in 2008, producing the NFL's fourth-most total victories. "Harbs" has led the Ravens to 94 regular season wins, tying (Atl.) for fifth most since 2008.

TOTAL NFL WINS / INCLUDING PLAYOFFS (Since Harbaugh's 2008 Baltimore Arrival)

<u>Rk.</u>	<u>Team</u>	Total Wins
1.	New England Patriots	133
2.	Pittsburgh Steelers	113
3.	Green Bay Packers	109
4.	Baltimore Ravens	104
5.	New Orleans Saints	100

HARBAUGH SEASON -BY-SEASON

<u>Year</u>	Record	Playoffs (Result)
2017	9-6	TBD
2016	8-8	No Playoff Berth
2015	5-11	No Playoff Berth
2014	10-6	1-1 (Advanced to Divisional Round)
2013	8-8	No Playoff Berth
2012	10-6	4-0 (won Super Bowl XLVII)
2011	12-4	1-1 (Advanced to AFC Championship)
2010	12-4	1-1 (Advanced to Divisional Round)
2009	9-7	1-1 (Advanced to Divisional Round)
2008	11-5	2-1 (Advanced to AFC Championship)

HARBS IS HISTORICALLY GOOD

MOST PLAYOFF WINS BY A COACH / FIRST NINE SEASONS (Since 1970 Merger)

Coach (Team)	Playoff Wins	<u>Seasons</u>
Joe Gibbs (Was.)	11	1981-89
John Harbaugh (Bal.)	10	2008-16
George Seifert (SF, Car.)	10	1989-96, '99

THE HARBAUGH FILE

John Harbaugh has led the Ravens to a playoff berth in six (2008-12 & 2014) of his nine full seasons in Baltimore, and in 2012, captured the franchise's second Super Bowl title. Under his guidance, the Ravens have secured an appearance in three AFC Championships (2008, 2011 & 2012).

Here are several Harbaugh quick hits:

- The Ravens are one of seven teams with at least six playoff berths in the past nine seasons (2008-16): GB (8), NE (8), Bal. (6), Cin. (6), Ind. (6), Pit. (6) & Sea. (6).
- The Ravens' 10 playoff wins since 2008 rank second only to New England's 11.
- "Harbs" is the only head coach in NFL history to win a playoff game in each of his first four and five seasons.
- John and his brother, Jim (formerly of the 49ers), are the only head coaches to advance to three conference title games in the first five years as NFL bosses.
- Harbaugh is the only coach in NFL history to win a playoff game in six of the first seven seasons of a coaching career.
- In 2012, Harbaugh became the third coach (with Bill Cowher & Chuck Knox) since the 1970 merger to guide his team to the playoffs in each of his first five seasons.
- Harbaugh owns the second-most playoff wins (10, tied) by a coach in his first nine seasons (since the 1970 merger).
- With the Ravens' 2014 playoff berth, Harbaugh became one of eight coaches in NFL history to make the postseason in six of their first seven seasons coaching.
- For coaches to make the playoffs in at least six of their first nine years, "Harbs" is one of five active coaches to do so (Pete Carroll, Mike McCarthy, Andy Reid & Mike Tomlin).
- Harbaugh, Tom Landry (Dal.) and Tom Coughlin (Jax./NYG) own the most road playoff wins (7) by a HC in NFL history.

3-0-3

HEAD COACH JOHN HARBAUGH

ACTIVE HEAD COACH WINNING PERCENTAGE

John Harbaugh owns the sixth-best winning percentage (.598) among active coaches, compiling a 104-70 record (including playoffs). For coaches who've coached a minimum of 90 games, Harbaugh's record is fifth best.

ACTIVE HEAD COACHES / CAREER WINNING PERCENTAGE (Totals Include Regular Season and Playoff Games / Min. 50 Games)

<u>Rk.</u>	<u>Coach</u>	<u>Team</u>	<u>Seasons</u>	Record	Pct.
1.	Bill Belichick	Cle./NE	1991-95, 2000-17	275-128	.682
2.	Mike Tomlin	Steelers	2007-17	123-66	.651
3.	Mike McCarthy	Packers	2006-17	131-77-1	.629
4.	Bruce Arians	Cardinals	2013-17	49-32	.601
5.	Sean Payton	Saints	2006-17	111-74	.600
6.	John Harbaugh	Ravens	2008-17	104-70	.598
7.	Andy Reid	Phi./KC	1999-2017	193-132-1	.594
8.	Pete Carroll	NYJ/NE/Sea.	'94, '97-99, '10-17	122-85-1	.589

TRENDS UNDER HARBS

On grass
Artificial turf
September22-11
October
November
December
January
Leading at halftime75-17
Leading After 3 quarters83-15
When scoring first70-20
Positive or even turnover ratio 75-26
Scoring 20 or more points
Scoring 30 or more points35-5
Totaling 350 or more net yards 49-23
Rushing for 150 or more yards 28-6
Holding opp. under 250 net yards 32-6
Holding opp. under 21 points77-14
Holding opp. under 15 points56-6

POSTSEASON SUCCESS: ACTIVE COACHES

PLAYOFFS WIN PERCENTAGE		SUPER BOWL TITLES	
Rk. Coach	Rec. I	Pct.	1. Bill Belichick5
 Bill Belichick 	26-10 .7	722	2. John Harbaugh 1
2. John Harbaugh	10-5 .6	667	Pete Carroll 1
Dan Quinn	2-1 .6	667	Mike McCarthy 1
4. Sean Payton	6-4 .6	600	Sean Payton1
5. Pete Carroll	10-7 .5	588	Mike Tomlin1

HARBAUGH'S PATH TO THE NFL

<u>Team</u>	<u>Position</u>	<u>Years</u>
Baltimore Ravens	Head Coach	2008-17
Philadelphia Eagles	Secondary	2007
Philadelphia Eagles	Special Teams Coord.	1998-2006
Indiana University	DBs/Special Teams Coord.	1997
University of Cincinnati	Assistant Head Coach	1995-96
University of Cincinnati	TEs/OLBs/RBs/Special Teams	1989-94
Morehead State	DBs/ST Coord./S&C Coach	1988
University of Pittsburgh	Tight Ends	1987
Western Michigan	Graduate Assistant	1984-86

RAVENS UNDER HARBAUGH: SINCE 2008







ROAD PLAYOFF WINS (NFL High)




PLAYOFF WINS (2nd Most, NE - 11)



WINS AT HOME (2nd Most, tied)



TOTAL VICTORIES (4th Most)



"John is the best coach I know, the best I've ever come across or competed against. I'm envious of the grasp he has of the entire game. I think offensively and with quarterback play, I'm right there with him. But I've got a ways to go in terms of special teams and understanding defense the way he does. I'm half as good as John is, but I'm trying."

- Jim Harbaugh on his brother, John

JERRY ROSBURG & SPECIAL TEAMS NOTES



ROSBURG LEADS RAVENS SPECIALISTS

SEASONS RAVENS: 10TH NFL: 17TH Special teams coordinator/associate head coach **Jerry Rosburg** has guided a stellar special teams group since arriving in Baltimore in 2008. Below are several standout notes about the coach and his successful group of specialists:

SIX PRO BOWLERS

• Six Ravens have earned eight combined Pro Bowl honors while playing for Rosburg: ST Brendon Ayanbadejo (2008), K Billy Cundiff (2010), RS Jacoby Jones (2012), K Justin Tucker (2013 & 2016), LS Morgan Cox (2015 & 2016) and P Sam Koch (2015).

PRIME KICKER & PUNTER

• Two-time Pro Bowl **K Justin Tucker**, who Rosburg scouted and helped sign as a rookie free agent, owns the NFL's most FGs (200) since entering the NFL in 2012. With an 90.1% career success mark, "Tuck" is the most accurate kicker in league history (200-of-222 on FGAs). Earning his first Pro Bowl nod in 2015, **P Sam Koch**'s 46.7 gross average ranked No. 9 in the NFL that season, while his 42.9 net average was No. 2. In 2014, Koch posted the NFL's No. 3 gross (47.4) and No. 1 net (43.3) averages, both career highs and Ravens records.

RAVENS' BIG RETURNS

• Led by Pro Bowl RS Jacoby Jones in the 2012 Super Bowl season, Baltimore ranked first in the NFL in KOR average (27.3). Jones, who became the first player ever to record dual KORs of at least 105 yards in a career, tied for a league-leading 3 kick return TDs (2 KORs & 1 PR). He also tied an NFL record for longest KOR in a Super Bowl with his 108-yard KOR-TD. (In 2014's game at Pit., he added another 108-yarder to his resume, marking 4 total KOR-TDs over 100 yards in his career.)

2017: RAVENS RETURN GAMES SOARS IN WEEK 6 VS. CHICAGO

• In Week 6 vs. Chicago, for the first time in franchise history, the Ravens returned a kickoff and punt return for a TD in the same game. RB Bobby Rainey Jr. posted a 96-yard KOR-TD, while **WR Michael Campanaro** registered a 77-yard PR-TD. The Ravens are the first NFL team to have KOR and PR touchdowns in the same game since 2013, when Detroit and Kansas City each accomplished the feat on 12/8/13.

BALTIMORE BLOCK PARTY

Since 2014, the Ravens have produced the NFL's second-most blocked kicks (13, tied), including an NFL-high (tied) 4 in 2016.

MOST BLOCKED KICKS
(Since 2014)

<u>Rk.</u>	<u>Team</u>	<u>Block</u>
1.	Philadelphia	. 15
	Baltimore	
	Miami	. 13

MOST BLOCKED KICKS (2016 Season)

<u>Rk.</u>	<u>Team</u>	Blocks
1.	Baltimore	4
	Miami	4
3.	Five Teams	3

RAVENS' 13 BLOCKS: BREAKDOWN (SINCE 2014)

Total Blocks 13	1st Qtr 3	When Losing 8
FG Blocks 7	2nd Qtr 1	When Winning 3
PAT Blocks 3	3rd Qtr 3	When Tied 2
Punt Blocks 3	4th Qtr 6	Record w/ Block 8-5







J. Tucker Points Scored NFL's Second Most Since 2012



J. Tucker Career FG % Best in NFL History





Ravens Total Kick Return TDs NFL's Second Most (tied, KC) Since 2011

FIVE STRAIGHT IN THE TOP 5

In the past five full seasons (2012-16), the Ravens' special teams units have consistently been acknowledged as one of the league's best. In the annual special teams report from senior NFL writer Rick Gosselin, Baltimore has ranked in the NFL's Top 5 for five-straight seasons. (Gosselin's report is recognized by NFL teams as a special teams measuring stick.)

RAVENS SPECIAL TEAMS RANKINGS IN RICK GOSSELIN'S ANNUAL REPORT (Past Five Full Seasons)

<u>Season</u>	<u>Rankin</u>
2016	 5th
2015	 1st
2014	 5th
2013	 5th
2012	2nd

No other NFL team has been in the Top 5 in each of the past five full seasons.

TOP KOR AVERAGE

Since 2008, when **Jerry Rosburg** became the Ravens' ST coordinator, Baltimore owns the NFL's No. 1 KOR average (25.3).

NFL KICKOFF RETURN AVERAGE (Since 2008 / Rosburg's Baltimore Tenure)

<u>Rk.</u>	<u>Team</u>	<u>KOR</u>	<u>Yards</u>	Avg.	Long	<u>TDs</u>
1.	Baltimore Ravens	438	11,066	25.3	108t	7
2.	Minnesota Vikings	497	12,198	24.5	109t	10
3.	Atlanta Falcons	376	9,023	24.0	102t	1
4.	New York Jets	493	11,708	23.7	107t	6
	Seattle Seahawks	455	10,767	23.7	105t	5

MARTY MORNHINWEG & OFFENSIVE NOTES

MARTY MANS THE OFFENSE

Marty Mornhinweg was elevated to offensive coordinator on Oct. 10, 2016. A 23-year NFL coaching veteran, Mornhinweg, who joined Baltimore as QBs coach in 2015, is a former head coach of the Lions (2001-02). He has also served as offensive coordinator for the New York Jets (2013-14), Philadelphia Eagles (2004-12) and San Francisco 49ers (1997-2000).

FIVE PRO BOWLERS

• Throughout his NFL coaching career, five quarterbacks have earned Pro Bowl honors under Mornhinweg's direction: Michael Vick, Donovan McNabb, Steve Young, Jeff Garcia and Brett Favre.



MARTY'S NFL COORDINATOR ROLES

1997-2000: 49ers - Offensive Coordinator/QBs Coach

- During this span, SF offense ranked third in total net yards (364.6 ypg), including third in rushing (131.4 ypg) and fifth in passing (233.2 ypg).
- In 1999, the 49ers boasted the NFL's No. 1 rush offense (130.9 ypg).
- In 1998, SF offense ranked No. 1 in the NFL (425.0 ypg), including first in rushing (159.0 ypg) and second in passing (266.0 ypg).

2004-12: Eagles - Offensive Coordinator/Asst. Head Coach

- Under Mornhinweg, 10 offensive players earned a total of 17 Pro Bowl honors. Philly set a then-franchise best with 6,386 total net yards in 2011.
- In his first season (2004) guiding the offense, Philadelphia advanced to Super Bowl XXXIX.

2013-14: NY Jets - Offensive Coordinator

- Jets ranked third in the NFL rush offense (138.7 ypg) during this span.
- In 2014, helped guide a rushing attack that finished third in the NFL (142.5 ypg) behind RBs Chris Ivory and Chris Johnson.

2016: Baltimore Ravens - Offensive Coordinator

• QB Joe Flacco threw for a franchise-record 4,317 yards.

TOP "O" UNDER HARBAUGH

The Ravens' Top 6 all-time single-game offensive outputs have come during the John Harbaugh/QB Joe Flacco Era, including a 496-yard performance vs. Miami with Marty Mornhinweg as O.C. in 2016.

RAVENS TOP TOTAL NET YARDS (Single-Game History)

<u>Yards</u>	Game/Date	<u>Results</u>
553	09/25/11 at STL	W, 37-7
548	12/13/09 vs. Det.	W, 48-3
533	12/23/12 vs. NYG	W, 33-14
503	09/23/12 vs. NE	W, 31-30
501	09/13/09 vs. KC	W, 38-24
496	12/04/16 vs. Mia.	W, 38-6

BALTIMORE RAVENS MOST TOTAL YARDS (Since 2012 / Past Six Years)

12/23/12 vs. NYG 533 09/23/12 vs. NE 503 12/04/16 vs. Mia. 496

09/20/15 at Oak. 493 10/12/14 at TB 475 09/28/14 vs. Car. 454

RUN GAME QUICK HITS

- ✓ Under John Harbaugh (since 2008), the Ravens have averaged the NFL's 13th-most rushing yards per game (115.3).
- ✓ Since 2008, the Ravens' 139 rushing TDs rank eighth in the NFL.
- ✓ Under Harbaugh, when rushing for at least 125 yards in a game, the Ravens have produced a 49-10 record. Baltimore is 28-6 when rushing for at least 150 yards during the Harbaugh Era.

RAVENS' BEST MARKS

With Marty Mornhinweg as a member of the Ravens' coaching staff (QBs coach in 2015 & O.C. for much of 2016), Baltimore tallied the Top 2 net passing yards seasons in team history. (The Ravens also posted the second-most net yards in team history in 2015.)

RAVENS "O" OUTPUT / SINGLE-SEASON HISTORY

NET PASSING YARDS		TOTAL NET YARDS	
<u>Year</u>	<u>Yards</u>	<u>Year</u>	<u>Yards</u>
2015	4,271	2014	5,838
2016	4,100	2015	5,749
1996	3,978	1996	5,723

PRIME PROTECTION

Since 2014 (a 63-game span), Baltimore's 102 sacks permitted rank as the NFL's second fewest. The Ravens have allowed zero sacks in 15 games since 2014, a mark that stands as the NFL's third most.

NFL'S FEWEST SACKS ALLOWED / SINCE 2014

<u>Rk.</u>	<u>Team</u>	<u>Sack</u>
1.	Oakland Raiders	101
2.	Baltimore Ravens	102
3.	New Orleans	107

ZERO SACKS ALLOWED / GAMES / SINCE 2014

New York Giants
Oakland Raiders
Baltimore Ravens 15
Minnesota/Pittsburgh14

RB Alex Collins' YPC

Rushing Average (No. 9 in 2017 among RBs)



Rushing Yards by RB Alex Collins (NFL's 10th best)



Points Per Game by Ravens since Week 8 (No. 3 in NFL)



2017 Games w/ at **Least 135 Rushing Yards** (5-1 record)



Rush Yards Per Game by Ravens in 2017 (NFL's 15th best)



Giveaways by Ravens since Week 8 (NFL's fewest)

3

DEAN PEES & DEFENSIVE NOTES

PEES A PREMIER DEFENSIVE COORDINATOR

Defensive coordinator **Dean Pees** led the Ravens' seventh-ranked defense (322.1 ypg) in 2016, marking the sixth time a defense has finished in the NFL's Top 10 with Pees at the helm (despite only nine years of D.C. experience). Dating back to 1990 (the past 27 seasons), Pees ranks first (tied, Jim Bates) in percentage of Top 10 finishes (.667) as a defensive coordinator.

PERCENTAGE OF TOP 10 FINISHES AS A DEFENSIVE COORDINATOR / SINCE 1990 (Minimum Six Years of Coordinator Experience)

<u>Rk.</u>	<u>Defensive Coordinator (Teams)</u>	Pct. of Top	10 Finishes
1.	Dean Pees (NE/Bal.)	.667	(6 of 9)
	Jim Bates (Atl./Mia./GB/Den./TB)	.667	(6 of 9)
3.	Monte Kiffin (Min./NO/TB/Dal.)	.647	(11 of 17)
4.	Dave Campo (Dal./Cle.)	.571	(4 of 7)
	Marvin Lewis (Bal./Was.)	.571	(4 of 7)
	Tim Lewis (Pit./NYG)	.571	(4 of 7)



DEFENSIVE QUICK HITS

- ✓ The Ravens are one of three teams (Denver & Seattle) to finish in the Top 10 on defense in each of the past three full seasons.
- ✓ Ranking seventh overall (322.1 ypg) in 2016, it marked the 12th time in the past 14 seasons that Baltimore boasted a Top 10 unit.
- ✓ In 2016, Baltimore extended its NFL record to 21-consecutive seasons of not permitting over 4.0 yards per carry (3.7 average).

SHUT 'EM DOWN

The Ravens have posted an NFL-high 13 shutouts since their 1996 inception, a mark that includes three opponent "blankings" this season. Baltimore is the fifth team — and first since 2003 (NE) — in the past 30 years to record at least three shutouts in a season.

MOST SHUTOUTS (Since 1996 / Ravens' Inception)			
<u>Rk.</u>	<u>Team</u>	Shutouts	
1.	Baltimore Ravens.	13	
2.	San Francisco 49ers	· 11	
	Seattle Seahawks	11	
4.	New England Patric	ts10	
5.	Pittsburgh Steelers	10	

MOST SHUTOUTS IN A SEASON (Past 30 Years)

<u>Rk.</u>	<u>Team</u>	Shutouts
1.	Baltimore (2000)	4
2.	Baltimore (2017)	3
	New England (2003)	3
	San Francisco (2001) 3
	Washington (1991)	3

GET 'EM OUT

Since **Dean Pees** was named "D" coordinator in 2012, Baltimore has forced the NFL's fifth-most three-&-outs (283).

DEFENSIVE THREE-AND-OUTS / SINCE 2012

Rk. Team	3-&-Out Drives
 Denver Broncos 	322
Houston Texans	289
3. Arizona Cardinals	288
4. New York Jets	285
5. Baltimore Ravens	283

TOPS IN TURNOVER MARGIN

The Ravens own the NFL's No. 1 turnover differential (+17) in 2017. Baltimore has also registered the NFL's most takeaways (33).

2017 TURNOVER DIFFERENTIAL

1. Baltimore	+17
2. Kansas City	.+14
3. Jacksonville	.+13

2017 TURNOVERS FOR	₹CE
1. Baltimore	. 33
2. Jacksonville	. 32
3. Philadelphia	. 30





RAVENS "D" UNDER HARBAUGH

Dean Pees leads a defensive unit that, during the **John Harbaugh** Era (2008-17), has been superb.


POINTS PER GAME ALLOWED **TOUCHDOWNS ALLOWED** 1. Pittsburgh 18.8 1. Baltimore 318 2. Baltimore. 19.1 2. Pittsburgh 321 3. New England. . . . 19.4 3. Seattle. 333 TOTAL NET YARDS ALLOWED OPPONENT PASSER RATING 1. Pittsburgh 306.6 1. Baltimore79.1 2. Baltimore. 317.5 2. Cincinnati 80.5 3. Buffalo..... 80.7 3. NY Jets..... 318.3 **RUSHING YARDS ALLOWED** THIRD-DOWN DEFENSE 1. Pittsburgh 93.6 1. Houston 35.6 2. Baltimore. 97.9 2. Denver. 36.1 3. NY Jets..... 100.8 3. Baltimore36.2

DEFENSIVE TOUCHDOWNS / 2017

<u>Rk.</u>	<u>Team</u>	D-TDs	<u>INTs</u>	<u>FRs</u>
1.	Jacksonville Jaguars	6	2	4
2.	Baltimore Ravens	5	3	2
	Detroit Lions	5	3	2
	Philadelphia Eagles	5	1	4

Former Ravens LB Ray Lewis on the Ravens' defense (Nov. 29, 2017):

OZZIE NEWSOME / PERSONNEL NOTES



THE WIZARDRY OF OZ

Ozzie Newsome's legacy is unlike any the game has seen. Known throughout all of sports as a premier leader, Newsome is a Hall of Fame player, the architect of Baltimore's 2000 and 2012 Super Bowl championship teams and an elite personnel evaluator who became the NFL's first African American GM.

OZZIE NEWSOME CAREER SNAPSHOT

- NFL's first African American General Manager (promoted in 2002)
- Architect of Ravens 2000 & 2012 Super Bowl Championship Teams
- NFL Executive of the Year (2000)
- Pro Football Hall of Fame (class of 1999)
- State of Alabama Hall of Fame (class of 1995)
- National Football Foundation College Hall of Fame and NCAA Hall of Fame (class of 1994)
- 13-Year NFL Tight End with Cleveland Browns (1978-90)
- Three-Time Pro Bowler (1981, 1984-85)
- Four-Time Cleveland Touchdown Club Offensive Player of the Year
- Current Member of Two Major NFL Policy-Making Groups:
 Competition Committee and Player Care Foundation Board

FIRST-ROUND FINDS

Led by **Ozzie Newsome**, the Ravens have selected 22 players in the NFL Draft's first round. These picks have earned 60 combined Pro Bowls, many All-Rookie honors, multiple Defensive Player of the Year Awards and two Super Bowl MVP honors.

RAVENS ALL-TIME FIRST-ROUND DRAFT PICKS

<u>Year</u>	<u>Name</u>	<u>Pick</u>	Pro Bowls
1996	T Jonathan Ogden*	4	11
1996	LB Ray Lewis* ++ ~	26	13
1997	LB Peter Boulware*	4	4
1998	CB Duane Starks*	10	
1999	CB Chris McAlister*	10	3
2000	RB Jamal Lewis*=	5	1
2000	WR Travis Taylor	10	
2001	TE Todd Heap*	31	2
2002	S Ed Reed* +	24	9
2003	OLB Terrell Suggs* +	10	7
2003	QB Kyle Boller	19	
2005	WR Mark Clayton*	22	
2006	DT Haloti Ngata*	12	5
2007	G Ben Grubbs*	29	2
2008	QB Joe Flacco^ ~	18	
2009	T Michael Oher*	23	
2011	CB Jimmy Smith	27	
2013	S Matt Elam	32	
2014	LB C.J. Mosley*	17	3
2015	WR Breshad Perriman	26	
2016	T Ronnie Stanley	6	
2017	CB Marlon Humphrey	16	

- * All-Rookie Team ^ Rookie of the Year (*NFL.com* Fan Vote)
- ~ Super Bowl MVP + Defensive Player of the Year Awards
- = Offensive Player of the Year Award

HOMEGROWN PRO BOWLERS

Year Drafted (Rd.)	<u>Name</u>	Pro Bowls
1996 (1st)	LB Ray Lewis	13
1996 (1st)	T Jonathan Ogden	11
2002 (1st)	S Ed Reed	9
2003 (1st)	OLB Terrell Suggs	7
2007 (3rd)	G Marshal Yanda	6
2006 (1st)	DT Haloti Ngata	5
1997 (1st)	OLB Peter Boulware	4
1999 (1st)	CB Chris McAlister	3
2008 (2nd)	RB Ray Rice	3
2015 (RFA)	LS Morgan Cox #	2
2001 (1st)	TE Todd Heap	2
1996 (5th)	WR/RS Jermaine Lewis	2
2007 (4th)	FB Le'Ron McClain	2
2014 (1st)	LB C.J. Mosley	3
2000 (6th)	OLB Adalius Thomas	2
2012 (RFA)	K Justin Tucker #	2
2007 (1st)	G Ben Grubbs	1
2013 (4th)	FB Kyle Juszczyk	1
2006 (6th)	P Sam Koch	1
2000 (1st)	RB Jamal Lewis	1
2002 (RFA)	LB Bart Scott #	1

Undrafted rookie free agent

Bold indicates 2017 Pro Bowler



PLAYERS



To Earn Pro Bowls



"Really, Ozzie is an ambassador for the NFL, period. I think about three 'C's' when I think about Ozzie: classy, consistency and championships. That's what I think about. We're all chasing Ozzie Newsome, man. He doesn't talk about it, but go in his office, he's got skins on the wall. He doesn't have to talk about it. His resume says it all for him." — Jerry Reese, former Giants GM

3

OZZIE NEWSOME / PERSONNEL NOTES

AN ELITE CLUB

The Baltimore Ravens have won two Super Bowl titles during their 21-year history, capturing the Lombardi Trophy in 2000 and 2012. Baltimore is just one of four NFL franchises to win multiple World Championships since 2000.



MOST SUPER BOWL CHAMPIONSHIPS (Since 2000 Season)

<u>tles</u>	<u>Team</u>	<u>Seasons</u>
5	New England Patriots	2001, '03-04, '14, '16
2	Baltimore Ravens	2000, '12
2	New York Giants	2007, '11
2	Pittsburgh Steelers	2005. '08

CONSISTENT CONTENDERS

The Baltimore Ravens have earned 10 playoff berths in their history (2014, 2012, 2011, 2010, 2009, 2008, 2006, 2003, 2001, 2000). Baltimore's 10 berths from 2000-16 rank fourth in the AFC and tie (Philadelphia) for sixth overall in the NFL.

MOST NFL PLAYOFF BERTHS (2000-16 / Past 17 Full Seasons)

AFC	<u>NFC</u>
14 - New England	13 - Green Bay
13 - Indianapolis	11 - Seattle
11 - Pittsburgh	10 - Philadelphia
10 - Baltimore	8 - NY Giants

PLAYOFFS SINCE 2008

Baltimore is one of seven teams to earn a playoff berth six of the past nine full seasons. In each of those respective playoff years, the Ravens won at least one playoff games.

MOST PLAYOFF BERTHS/ 2008-16 / PAST NINE FULL SEASONS

<u> 3erths</u>	<u>Team</u>	<u>Seasons</u>
8	Green Bay Packers	2009-16
8	New England Patriots	2009-16
6	Baltimore Ravens	2008-12, 2014
6	Cincinnati Bengals	2009, 2011-15
6	Indianapolis Colts	2008-10, 2012-14
6	Pittsburgh Steelers	2008, 2010-11, 2014-16
6	Seattle Seahawks	2010, 2012-16

RAVENS "20/20" CLUB

The Ravens' "20/20 Club" includes members of the team's personnel staff who started with the Ravens as young assistants and grew into evaluators with more input. The term "20/20" refers to hiring 20-year-olds for \$20,000. But according to **Ozzie Newsome**: "The guys actually started when they were a little older than 20 and for more than \$20,000, but that's what we call them."

RAVENS "20/20 CLUB" GRADUATES / CURRENT SCOUTS

<u>Name</u>	Joined Ravens	<u>Current Title</u>
George Kokinis (Cle.	1991	Senior Personnel Assistant
Eric DeCosta	1996	Assistant General Manager
Joe Hortiz	1998	Director of College Scouting
Chad Alexander	1999	Asst. Dir. of Pro Personnel
Mark Azevedo	2005	Northeast Area Scout
David Blackburn	2007	West Area Scout
Andrew Raphael	2013	Southeast Area Scout
Brandon Berning	2015	Midwest/SW Area Scout

UNDRAFTED GEMS

Undrafted rookie free agents LB Bam Bradley, CB Jaylen Hill, FB/DL Patrick Ricard made the Ravens' 2017 Week 1 roster. Their statuses marked the 14th-straight season a RFA has made Baltimore's roster, tying for the NFL's second-longest active streak.

CONSECUTIVE SEASONS W/ ROOKIE FA ON WEEK 1 ROSTER (Current NFL Streaks)

<u>Rk.</u>	<u>Team</u>	<u>Seasons</u>
1.	Indianapolis Colts	18
2.	Baltimore Ravens	14
	Denver, New England	14

ROOKIE FREE AGENTS

The Ravens have a history of unearthing rookie free agent gems. On their Week 17 roster, Baltimore has 14 players who entered the NFL as RFAs. Of those, nine were originally signed by the Ravens.

ORIGINAL RAVENS ROOKIE FA SIGNINGS / WEEK 17 ROSTER

2010: LS Morgan Cox*	2016: G/C Matt Skura*
2012: K Justin Tucker*	2017: WR Quincy Adeboyejo
2014: T James Hurst*	2017: FB/DL Patrick Ricard
2016: LB Patrick Onwuasor*	2017: G Maurquice Shakir
2016: DT Michael Pierce*	* starter in 2017

RAVENS SUCCESS ACROSS THE DRAFT BOARD

1st→	Jonathan Ogden ('96), Ray Lewis ('96), Peter Boulware ('97), Chris McAlister ('99), Jamal Lewis ('00), Todd Heap ('01), Ed Reed ('02), Terrell Suggs ('03), Haloti Ngata ('06), Joe Flacco ('08), Jimmy Smith ('11), C.J. Mosley ('14), Ronnie Stanley ('16)
	Jamie Sharper ('97), Ray Rice ('08), Torrey Smith ('11), Courtney Upshaw ('12), Kelechi Osemele ('12), Timmy Jernigan ('14)
3rd-	Casey Rabach ('01), Marshal Yanda ('07), Lardarius Webb ('09), Brandon Williams ('13), Crockett Gillmore ('14)
4th -	Edwin Mulitalo ('99), Jarret Johnson ('03), Le'Ron McClain ('07), Dennis Pitta ('10), Kyle Juszczyk ('13), Alex Lewis ('16), Tavon Young ('16)

5th — Jermaine Lewis ('96), Dawan Landry ('06), Arthur Jones ('10), Pernell McPhee ('11), Rick Wagner ('13), John Urschel ('14)

Adalius Thomas ('00), Chester Taylor ('02), Sam Koch ('06), Haruki Nakamura ('08), Tyrod Taylor ('11)

7th — DeAngelo Tyson ('12), Michael Campanaro ('14)

Mike Flynn ('97), Priest Holmes ('97), Will Demps ('02), Bart Scott ('02), Ma'ake Kemoeatu ('02), Jameel McClain ('08), Dannell Ellerbe ('09), Morgan Cox ('10), Justin Tucker ('12), Zach Orr ('14), Michael Pierce ('16)

3 = 3

IRONMEN & TURNOVER NOTES

NFL IRONMEN

Among active NFL players, Ravens **P Sam Koch** (191) & **CB Brandon Carr** (159) each rank third and second at their respective positions for current streaks of most consecutive games played. Koch's streak also ranks as the longest in Ravens history.

CONSECUTIVE GAMES PLAYED / CURRENT NFL STREAKS

PUNTERS	CORNERBACKS
1. Shane Lechler (Hou.) 253	1. William Gay (Pit.)175
2. Donnie Jones (Phi.) 207	2. Brandon Carr (Bal.) 159
3. Sam Koch (Bal.) 191	3. Patrick Peterson (Ari.) 111
4. Brett Kern (Ten.) 159	4. Justin Bethel (Ari.) 95

CARR IS THE IRON HORSE

Ravens **CB Brandon Carr**'s 159-consecutive *starts* rank as the NFL's longest active streak among defensive players, and it stands third overall among all NFL position players.

NFL CONSECUTIVE GAMES STARTED / CURRENT STREAKS

<u>Rk.</u>	<u>Player</u>	<u>Games</u>
1.	Philip Rivers (LAC)	191
2.	Jason Witten (Dal.)	178
3.	Brandon Carr (Bal.)	159*
4.	Glover Quin (Det.)	131
5.	Matt Ryan (Atl.)	130
6.	Three Players	111

* longest streak among NFL defenders

RAVENS IRONMEN

RAVENS CONSECUTIVE GAMES PLAYED / CURRENT STREAKS

<u>Rk.</u>	<u>Player</u>	Games
	Sam Koch	191
2.	Justin Tucker	95
3.	Anthony Levine Sr.	79

RAVENS CONSECUTIVE GAMES PLAYED / ALL-TIME STREAKS

<u>Rk.</u>	<u>Player</u>	<u>Games</u>	<u>Years</u>
1.	Sam Koch	191	2006-present
2.	Jarret Johnson	129	2003-11
3.	Joe Flacco	122	2008-2015
4.	Peter Boulware	111	1997-2003
5.	Matt Stover	110	2002-08

BALTIMORE RAVENS MOST ALL-TIME GAMES PLAYED

<u>Rk.</u>	<u>Player</u>	<u>Games</u>	<u>Years</u>
1.	Ray Lewis	228	1996-2012
2.	Terrell Suggs	212	2003-present
3.	Matt Stover	207	1996-2008
4.	Sam Koch	191	2006-present
5.	Jonathan Ogden	177	1996-2007
6.	Ed Reed	160	2002-12
7.	Joe Flacco	153	2008-present
8.	Marshal Yanda	146	2007-present
9.	Jarret Johnson	143	2003-11
10.	Chris McAlister	135	1999-2008
	Haloti Ngata	135	2006-14
12.	Kelly Gregg	134	2001-10
13.	Mike Flynn	133	1998-2007
	Todd Heap	133	2001-10

TURNOVER MARGIN SINCE 2008

<u>Rk.</u>	<u>Team</u>	<u>Takeaways</u>	Giveaways	Turnover Diff.
1.	New England	279	156	+123
2.	Green Bay	279	182	+97
3.	Kansas City	254	206	+48
4.	Baltimore*	265	219	+46
5.	Seattle	256	214	+42
6.	Carolina	281	241	+40
7.	San Francisco	245	210	+35
8.	Atlanta	244	212	+32

^{*} Ravens (+17) rank No. 1 in the NFL in 2017.

2017 TURNOVER DIFFERENTIAL

- The Ravens' +17 turnover ratio ranks No. 1 in the NFL. Baltimore's 33 total takeaways (22 INTs & 11 FRs) also rank No. 1, entering Week 17 of the season.
- Baltimore's +14 turnover margin since Week 8 (past eight games) is the NFL's best mark (Carolina is second at +11).
- The Ravens' 22 interceptions rank No. 1 in the NFL, entering Week 17. (Jaguars are second with 21.)
- After registering a +4 turnover ratio in Week 1 at Cincy, the Ravens followed up that performance with a +3 outing vs. Cleveland. In each game, Baltimore produced 5 takeaways, marking the first time in franchise history the Ravens have boasted back-to-back games forcing 5 turnovers.

TURNOVER TABLE SINCE 2000

<u>Year</u>	TA/TO	Plus/Minus	<u>Record</u>
2017	33/16	+17	9-6
2016	28/23	+5	8-8
2015	14/28	-14	5-11
2014	22/20	+2	10-6
2013	24/29	-5	8-8
2012	25/16	+9	10-6
2011	26/24	+2	12-4
2010	27/20	+7	12-4
2009	32/22	+10	9-7
2008	34/21	+13	11-5
2007	23/40	-17	5-11
2006	40/23	+17	13-3
2005	26/36	-10	6-10
2004	34/23	+11	9-7
2003	41/38	+3	10-6
2002	31/32	-1	7-9
2001	28/36	-8	10-6
2000	49/26	+23	12-4
Total	537/473	+64	166-121

RAVENS ARE...

Since 2000, here are the Ravens' records in a	game:
When turnover ratio is +2 or better	76-5
When turnover ratio is +1 or better	108-16
When turnover ratio is even	. 30-21
When turnover ratio is negative	. 27-82

Note: Since 2000, the Ravens own a 76-5 record when posting at least a +2 turnover margin in a game, with the only losses coming in 2010 (23-20 OT at NE), 2012 (24-23 at Phi.), 2014 (34-33 vs. SD) and twice in 2016 (27-23 at NYG & 30-23 at NE).

THAT M&T MAGIC



AT HOME UNDER HARBAUGH

Under **John Harbaugh** (since 2008) the Ravens own the NFL's second-best home winning pct. (.747), going 59-20 at M&T Bank Stadium.

NFL'S BEST REGULAR SEASON HOME RECORDS (John Harbaugh Era / Since 2008)

<u>Rk.</u>	<u>Team</u>	Record	Pct.
1.	New England Patriots	67-12	.848
2.	Baltimore Ravens	59-20	.747
3.	Green Bay Packers	59-20-1	.744
4.	Pittsburgh Steelers	57-22	.722
5	New Orleans Saints	55-25	688

RAVENS DOMINATE AT HOME

Simply put, the Ravens have been dominant at home since the day they arrived in Baltimore. Below are the Ravens' respective home records and corresponding NFL rankings during several periods.

RAVENS HOME RECORDS / NFL RANKINGS

Time Period (Milestone)	<u>Record</u>	NFL Rank
Since 2010 (Past Eight Seasons)	47-16	3t
Since 2008 (John Harbaugh's Arrival)	59-20	2
Since 2000 (First Super Bowl Season)	105-38	2
Since 1998 (M&T Bank Stadium Opened)	113-46	3
Since 1996 (Team's Inception)	120-54-1	5

TOP "D" AT HOME

Baltimore has permitted an NFL-best 16.4 ppg at home during the **John Harbaugh** Era. Under "Harbs," the Ravens are 29-0 at home when allowing 10 points or fewer. In 18 of those games, the Ravens gave up no more than 7 points.

FEWEST POINTS/GAME ALLOWED AT HOME (Since 2008)

<u>Rk.</u>	<u>Team</u>	<u>PPG</u>
1.	Baltimore	16.4
2.	Seattle	18.0
3.	Pittsburgh	18.3

AT HOME, RAVENS ARE...

- Under **John Harbaugh**, the Ravens are 18-3 in November home games, producing the NFL's best record. The Ravens have won 16 of their past 18 home games during the month.
- Under Harbaugh, the Ravens are 15-2 in September home games. The Ravens have won 18 of their past 20 home games in the month of September.
- The Ravens are 16-7 at home in the month of December under Harbaugh and 36-15 in such games during their history.
- Under coach Harbaugh, the Ravens are 21-8 in home games played against AFC North foes.
- Baltimore has won 16 of its last 21 home games vs. AFC North foes.
- Baltimore has won 19 of its last 23 home games vs. NFC teams.
- The Ravens are 12-3 at home all time against teams from the *West Coast* (Oak. 5-1, SD 3-1, SF 2-0 and Sea. 2-1).
- In the Ravens' history, Baltimore has hosted 17 games when the temperature was below 40 degrees. Impressively, the Ravens are 15-2 in these contests, winning 15 of the past 16.

RAVENS DEFENSE AT HOME (SINCE 2008)



Game Allowed (NFL's Fewest)



Opponent Passer Rating (NFL's Best)



Yards Per Game Allowed (NFL's Best)

M&T BANK STADIUM FAST FACTS

✓ Dating back to 2008, the Ravens have outscored opponents 1,961 to 1,296 at home. In their 59 wins during this span, the margin of victory has been a strong 14.1 points per game.

QUITE THE HOME HISTORY

The Ravens' "D" has been stout at home for many seasons. Since 2003, Baltimore ranks first in fewest points allowed per game (16.3) among home teams. The Ravens have also registered the top mark in terms of fewest yards allowed per game (292.6).

BEST NFL DEFENSES AT HOME / SINCE 2003

POINTS PER GAME **TOTAL DEFENSE** (Fewest Allowed) (Fewest Yards Allowed) 1. Baltimore 16.3 1. Baltimore 292.6 2. New England 17.2 2. Pittsburgh 296.2 3. Seattle.....17.7 3. NY Jets306.3 INTERCEPTIONS **SACKS** (Most in NFL) (Most in NFL) 1. Baltimore150 1. Minnesota 327 2. Cincinnati 146 2. Baltimore......319 3. Seattle. 309 Green Bay..... 146

4. LA Rams 308

4. New England 145

✓ In 2017, the Ravens boast the NFL's No. 4 scoring defense at home, allowing just 16.4 points per game.



<u>Team</u>

ALL-TIME RESULTS / TRENDS

RAVENS ALL-TIME RECORDS				
Overall	Overall Record	<u>Home</u>	<u>Away</u>	
In M&T Bank Stadium (since 1998)				
Coached by Ted Marchibroda				
Coached by Brian Billick	ου εν	EO 22	20 42	
Coached by John Harbaugh	04.65		25 /15	
vs. AFC Teams	147 124	Ω2 49	5. 76	
vs. AFC North				
vs. AFC Central (1996-2001)				
vs. AFC East				
vs. AFC South				
vs. AFC West				
vs. NFC Teams				
vs. NFC North				
vs. NFC Central (1996-2001)				
vs. NFC East			5-7	
vs. NFC South				
vs. NFC West				
On Monday Night Football - ABC/ESPN				
On NBC/ESPN - Sunday Night or Thursday Night			4-9	
On NFL Network	7-2		2-2	
In Overtime				
Ravens Shutout Wins		6-0	7-0	
In Season Openers	10-11		4-7	
Indoors		n/a	6-15	
Note: Baltimore has played in Houston's Reliant/NRC Three of those games at Reliant Stadium (12/13/10,	10/21/12 & 12/21/14) came wh	's Lucas Oil Stadium twice (0-2) and Dallas' Texa nen the roof was closed, meaning those games	s Stadium once (1-0). were "indoors," while	
the other games listed are considered "outdoors" du	ie to open roofs.			
In August			0-0	
In September	45-29		16-22	
In October				
In November				
In December	50-39	36-15	14-24	

RAVENS RESULTS WHEN...

<u>2017</u>

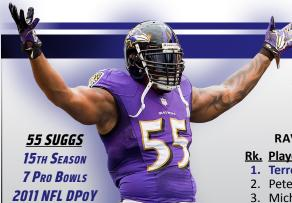
Since 2008

Record	166-121	94-65 9-6
vs. AFC North (since 2002)	55-40	37-22 3-2
vs. AFC		
vs. NFC		
Home	105-38	59-20 5-2
Away		
On grass		
Artificial turf		
Outdoors	161-109	88-57 9-5
Indoors		
September	37-22	22-11 2-1
October		
November	50-26	30-12 2-1
December	42-32	23-18 3-1
January	5-3	3-2 0-0
Leading at halftime	130-23	75-17 9-0
Trailing at halftime	27-85	14-43 0-6
Tied at halftime		
Tied after 3 quarters	3-6	1-2 0-0
Leading After 3 quarters	141-17	83-15 9-1
Trailing after 3 quarters		
Decided by 7 points or less	70-66	39-42 2-3
Decided by 3 points or less		
When scoring first	116-35	70-20 8-1
When not scoring first	51-86	24-45 1-5
Positive or even turnover ratio		
Negative turnover ratio	27-83	19-39 0-5
Winning penalty ratio		
Losing penalty ratio		
Overtime		
When returning a KOP for a TD	E 2	E 2 0 1

Since 2000

<u>Offense</u>	Since 2000	Since 2008	<u>2017</u>
Scoring 20 or more points	128-42	77-27	. 9-3
Scoring 30 or more points	55-7	35-5	. 3-1
Having 20 or more first downs	73-45	51-26	. 4-2
Totaling 350 or more net yards	74-38	49-23	. 3-1
At least 35 minutes time of poss	41-7	21-5	. 2-0
Rushing for 150 or more yards	53-14	28-6	. 2-1
When not throwing an INT	92-20	54-13	. 6-1
With a 100-yard rusher	52-21	24-8	. 1-1
Without a 100-yard rusher	. 114-100	70-57	. 8-5
With a 100-yard receiver	37-22	24-15	. 2-0
Without a 100-yard receiver	129-99	70-50	. 7-6
With a 300-yard passer	21-18	18-13	. 0-0
Without a 300-yard passer	. 145-103	76-52	. 9-6
<u>Defense</u>	Since 2000	Since 2008	<u>2017</u>
<u>Defense</u> When scoring a defensive TD			
	42-7	20-5	. 4-0
When scoring a defensive TD	42-7	20-5	. 4-0
When scoring a defensive TD When returning an INT for a TD	33-3	20-5 15-2	. 4-0
When scoring a defensive TD When returning an INT for a TD When returning a fumble for a TD	42-733-39-4	20-5 15-2 5-3 44-23	. 4-0 . 2-0 2-0 6-3
When scoring a defensive TD When returning an INT for a TD When returning a fumble for a TD Recording 3 or more sacks		20-5 15-2 5-3 44-23 32-6	. 4-0 . 2-0 . 2-0 . 6-3 . 3-0
When scoring a defensive TD When returning an INT for a TD When returning a fumble for a TD Recording 3 or more sacks Holding opp. under 250 net yards		20-5 15-2 5-3 44-23 32-6 77-14	. 4-0 . 2-0 . 2-0 . 6-3 . 3-0 . 9-0
When scoring a defensive TD When returning an INT for a TD When returning a fumble for a TD Recording 3 or more sacks Holding opp. under 250 net yards Holding opp. under 21 points		20-5 15-2 5-3 44-23 32-6 77-14	. 4-0 . 2-0 . 2-0 . 6-3 . 3-0 . 9-0
When scoring a defensive TD When returning an INT for a TD When returning a fumble for a TD Recording 3 or more sacks Holding opp. under 250 net yards Holding opp. under 21 points Holding opp. under 15 points Allowing a 100-yard rusher Not allowing a 100-yard rusher			. 4-0 . 2-0 . 2-0 . 6-3 . 3-0 . 9-0 . 5-0 . 0-3 . 9-3
When scoring a defensive TD When returning an INT for a TD When returning a fumble for a TD Recording 3 or more sacks Holding opp. under 250 net yards Holding opp. under 21 points Holding opp. under 15 points Allowing a 100-yard rusher			. 4-0 . 2-0 . 2-0 . 6-3 . 3-0 . 9-0 . 5-0 . 0-3 . 9-3
When scoring a defensive TD When returning an INT for a TD When returning a fumble for a TD Recording 3 or more sacks Holding opp. under 250 net yards Holding opp. under 21 points Holding opp. under 15 points Allowing a 100-yard rusher Not allowing a 100-yard rusher			
When scoring a defensive TD When returning an INT for a TD When returning a fumble for a TD Recording 3 or more sacks Holding opp. under 250 net yards Holding opp. under 21 points Holding opp. under 15 points Allowing a 100-yard rusher Not allowing a 100-yard receiver Allowing a 100-yard receiver			4-0 2-0 2-0 6-3 3-0 9-0 5-0 0-3 9-3 3-1

TERRELL SUGGS NOTES



6-3, 265 Outside Linebacker

SUGGS SIZZLES

OLB Terrell Suggs, the 2011 Defensive Player of the Year and Ravens' all-time sacks leader (125.5), owns 6.5 QB drops in his last seven games, and for the season, has produced a team-high 11 sacks (his seventh year with double-digit totals). "Sizzle" also ranks No. 2 in career Ravens tackles (904).

RAVENS ALL-TIME SACKS

Rk.	Player (Years)	<u>Sacks</u>
1.	Terrell Suggs (2003-17)	125.5
2.	Peter Boulware (1997-2005)	70.0
3.	Michael McCrary (1997-2002)	51.0
4.	Ray Lewis (1996-2012)	41.5
5	Adalius Thomas (2000-06)	38 5

RAVENS ALL-TIME TACKLES

<u>Rk.</u>	Player (Years)	<u>Tackles</u>
1.	Ray Lewis (1996-2012)	2,643
	Terrell Suggs (2003-17)	904
	Kelly Gregg (2001-10)	721
	Ed Reed (2002-12)	661
5.	Haloti Ngata (2006-14)	528

"Man, he's a Hall of Famer to me. The guy is ridiculous. I have the utmost respect for him. I loved him when he was in college.

I love watching him play in the NFL. He's one of the best to ever do it." — Derek Carr, Raiders QB

SUGGS' STANDINGS

SUGGS' CAREER SACKS RAVENS SACKS LEADERS RAVENS SACKS LEADERS (Most vs. a Single Team) (2017 Season) (Single-Season Records) 1. Cleveland Browns18 1. Elvis Dumervil (2014).....17 2. Peter Boulware (2001) 15 2. Pittsburgh Steelers. 15 2. Matthew Judon 7 3. Michael McCrary (1998). . 14.5 3. Cincinnati Bengals ... 12.5 3. Willie Henry 3.5 4. Terrell Suggs (2011) 14 4. Miami Dolphins 8.5 Za'Darius Smith 3.5 5. Trevor Prvce (2006) 13 Note: Including playoffs, Suggs has 5. Tyus Bowser 3 6. Terrell Suggs (2014, 2003).. 12 totaled 20 sacks vs. Pittsburgh. Anthony Levine Sr..... 3

RAVENS FORCED FUMBLES (Career Leaders)

(00.00. 200.00)	
1. Terrell Suggs	36
2. Ray Lewis	20
3. Adalius Thomas	17
4. Peter Boulware	13
5. Ed Reed	11
6. Jarret Johnson	. 9

212

ACTIVE NFL SACK LEADERS

OLB Terrell Suggs' 125.5 career sacks tie (Dwight Freeney) for second among active players. Suggs had a team-, career- and AFC-high 14 sacks in 2011. He posted 10 QB drops during the 2013 campaign, 12 in 2014, 8 in 2016 and has 11 in 2017.

NEL SACKS LEADERS / ACTIVE PLAYERS

	NFL SACKS LEADERS / ACTIVE PLAYERS					
<u>Rk.</u>	<u>Player</u>	<u>Sacks</u>	<u>Yards</u>			
1.	Julius Peppers (Car.)	154.5	934.5			
2.	Terrell Suggs (Bal.)	125.5	893.5			
	Dwight Freeney (Det.)	125.5	953.5			
4.	Elvis Dumervil (SF)	104.5	678.5			
5.	Cameron Wake (Mia.)	90.5	567.0			
6.	Tamba Hali (KC)	89.5	591.5			
7.	Von Miller (Den.)	83.5	525.5			
8.	James Harrison (FA)	82.5	526.5			
9.	Clay Matthews (GB)	80.0	506.0			
10.	J.J. Watt (Hou.)	76.0	519.0			

SUGGS FAST FACTS

- ✓ The Ravens are 72-30 all time when Suggs records at least a halfsack and 20-1 when he tallies 2-or-more sacks.
- ✓ The Ravens are 5-0 when he posts 3 sacks.
- ✓ Suggs is the only active NFL player with 900 tackles, 100 sacks & 30 FFs.

A PLAYOFF PERFORMER

OLB Terrell Suggs has posted 12.5 sacks in the playoffs, producing a mark that ranks third in all-time NFL postseason history.

NFL POSTSEASON SACKS LEADERS / ALL TIME

Rk. Player	Sacks	Yards
 Willie McGinest 	16.0	113.5
Bruce Smith	14.5	109.5
3. Terrell Suggs	12.5	79.0

SUGGS SURPASSES 200

MOST REGULAR SEASON GAMES PLAYED / ACTIVE DEFENDERS				
<u>Rk.</u>	Player (Year Entered NFL)	<u>Games</u>		
1.	DE Julius Peppers (2002)	249		
2.	CB Terence Newman (2003)	220		
3.	DE Dwight Freeney (2002)	217		

SUGGS A STRIP-SACK ARTIST

MOST CAREER STRIP-SACKS / ACTIVE NFL PLAYERS

<u>Rk.</u>	<u>Players</u>	Strip-Sacks
1.	Julius Peppers (Car.)	37
2.	Dwight Freeney (Det.)	35
3.	Terrell Suggs (Bal.)	30

Note: Suggs has tallied 4 strip-sacks in 2017.

4. OLB Terrell Suggs (2003)

JOE FLACCO NOTES



THE FRANCHISE QUARTERBACK

Last Saturday in the 23-16 win over Indy, **QB Joe Flacco** was 29-of-38 for 237 yards, 2 TDs and 0 INTs. Over the past four games (Ravens are 3-1), Flacco has completed 64.9% of his passes, averaging 265.8 yards per game while throwing 7 TDs and just 1 INT. Additionally, Flacco is now 15-5 at home in December, producing the second-best winning pct. (.750) among active QBs (min. 15 starts) at home during the month. Tom Brady (.886) is first at 31-4.

RAVENS CAREER PASSING LEADERS

<u>Rk.</u>	<u>Player</u>	<u>G</u>	<u>Att</u>	<u>Cmp</u>	<u>Pct</u>	<u>Yards</u>	<u>TDs</u>	<u>INTs</u>	<u>Rate</u>
1.	Joe Flacco	153	5,244	3,242	61.8	35,577	198	129	84.2
2.	Kyle Boller	53	1,311	746	56.9	7,846	45	44	71.9
3.	V. Testaverde	29	1,019	596	58.5	7,148	51	34	82.8

PLAYOFF PERFECTION

Super Bowl XLVII MVP **QB Joe Flacco** was masterful during the Ravens' 2012 playoff run, completing 73 of 126 passes for 1,140 yards, 11 TDs and 0 INTs to produce a 117.2 passer rating. Flacco joined Hall of Fame QB Joe Montana (1989) as the only players to produce 11 TDs and 0 INTs during an NFL postseason.

JOE FLACCO STATISTICS / 2012 PLAYOFFS

Game (Opp./Rd.)	Cmp-Att	Pct.	<u>Yards</u>	<u>TDs</u>	<u>INTs</u>	<u>Rate</u>
1/06/13 vs. Ind. (WC)	12-23	52.2	282	2	0	125.6
1/12/13 at Den. (Div.)	18-34	52.9	331	3	0	116.2
1/20/13 at NE (AFC)	21-36	58.3	240	3	0	106.3
2/03/13 at SF (SB)	22-33	66.6	287	3	0	124.2
Totals (Record: 4-0)	73-126	57.9	1,140	11	0	117.2

FLACCO POSTSEASON QUICK HITS

- ✓ Flacco, Joe Montana (1989) and Kurt Warner (2008) are the only QBs in NFL history to throw 11 TDs in a single postseason. Neither Flacco nor Montana threw an INT.
- ✓ In the Ravens' last 10 playoff games (since the 2010 season), Flacco is 196-of-327 for 2,563 yards, 24 TDs and 4 INTs (104.1 rating). He has led the Ravens to a 7-3 record in these contests.
- ✓ In Baltimore's last six playoff games (5-1 record), Flacco has thrown 17 TDs and 2 INTs. Completing 119 of 200 passes for 1,691 yards, he owns a magnificent 111.1 QB rating.
- ✓ Flacco has thrown at least 2 TDs in eight-straight playoff games, marking the longest streak in NFL postseason history.

QUARTERBACK WINS

MOST TOTAL WINS BY QBs (Includes Playoffs / Since 2008)

<u>Rk.</u>	<u>Player</u>	Record		
1.	Tom Brady	120-37		
2.	Ben Roethlisberger	104-52		
3.	Aaron Rodgers	103-55		
4.	Joe Flacco	102-66		
5.	Drew Brees	100-65		
MOST REGULAR SEASON WINS BY QBS				

MOST REGULAR SEASON WINS BY QBS (First SEVEN Seasons / NFL History)

<u>nn.</u>	<u>riayei</u>	VVIIIS
1.	Joe Flacco (2008-14)	. 72
	Tom Brady (2000-06)	
	Ben Roethlisberger (2004-10).	

MOST REGULAR SEASON WINS BY QBs (First EIGHT Seasons / NFL History)

Rk. Player	Wins
1. Tom Brady (2000-07)	86
2. Ben Roethlisberger (2004-11)	
Peyton Manning (1998-2005)	80
4. Jim Kelly (1986-93)	76

(First NINE Seasons / NFL History)

		<u>Wins</u>
	Peyton Manning (1998-2006).	
2.	Tom Brady (2000-08)	. 87
	Ben Roethlisberger (2004-12).	. 87
4.	Matt Ryan (2008-16)	. 85
5.	Joe Flacco (2008-16)	
	Jim Kelly (1986-94)	. 83

QB PLAYOFF VICTORIES

PLAYOFF WINS (ACTIVE QBs / SINCE 2008) 1. Tom Brady......11

ROAD PLAYOFF WINS (By QBs / NFL HISTORY)

1. Joe Flacco 7	,
2. E. Manning, A. Rodgers 5	5
B. Roethlisberger 5	,
5. L. Dawson, J. Delhomme 4	
M Sanchez R Staubach /	ı

QB/HC DUOS

MOST REGULAR SEASON STARTS BY A QUARTERBACK / ENTIRE CAREER WITH SAME HEAD COACH (NFL History)

<u>Rk.</u>	Quarterback/Head Coach (Years)	<u>Starts</u>
1.	Tom Brady/Bill Belichick (2001-present)	250
2.	Terry Bradshaw/Chuck Knoll (1970-83)	158
3.	Joe Flacco/John Harbaugh (2008-present)	153

3 = 3

JOE FLACCO NOTES

JOE'S RAVENS PASSING RECORDS

300-YARD PASSING GAMES (Ravens Single Seasons)

<u>Rk.</u>	Player (Year)	<u>Games</u>
1.	Joe Flacco (2015)	5
	Joe Flacco (2014)	5
	Joe Flacco (2012)	5
	Vinny Testaverde (1996)	5
4	loe Flacco (2016, 2011)	4

300-YARD PASSING GAMES (Ravens Career History)

<u>Rk.</u>	Player (Year)	<u>Games</u>
1.	Joe Flacco (2008-17)	30
2.	V. Testaverde (1996-97)	
3.		
	Jeff Blake (2002)	2
	Eric Zeier (1996-97)	2

MOST PASSES WITHOUT AN INT (Ravens History)

<u>Rk.</u>	Player (Year)	Passes
1.	Joe Flacco (2016)	176
	Eric Zeier (1997-98)	
3.	Steve McNair (2006)	162
4.	Joe Flacco (2010)	137
5.	Joe Flacco (2014, 2012)	126

MORE RAVENS RECORDS

RAVENS SINGLE-GAME PASSING YARDS				
<u>Yards</u>	<u>Player</u>	(Opp./Date)		
429	Vinny Testaverde	vs. STL, 10/27/96		
389	Joe Flacco	at STL, 9/25/11		
385	Joe Flacco	at Min., 10/18/09		
384	Joe Flacco	at Oak., 9/20/15		
382	Joe Flacco	vs. NE, 9/23/12		

RAVENS SINGLE-SEASON PASSING YARDS

Rk. Player (Year)	Cmp-Att	Pct.	<u>Yards</u>	<u>TD</u>	<u>INT</u>	<u>Rate</u>
1. Joe Flacco ('16)	436-672	64.9	4,317	20	15	83.5
2. V. Testaverde ('96)	325-549	59.2	4,177	33	19	88.7
3. Joe Flacco ('14)	344-554	62.0	3,986	27	12	91.0
4. Joe Flacco ('13)	362-614	59.0	3,912	19	22	73.1
5. Joe Flacco ('12)	317-531	59.7	3,817	22	10	87.7



2016 Passing Yards

Seventh in NFL, Second in AFC



Passing Yards Since 2011, Ninth in NFL

QUARTERBACK IRONMAN

Prior to his knee injury in 2015, **QB Joe Flacco** made 122-straight regular season starts, the sixth-longest streak in NFL history.

MOST CONSECUTIVE STARTS / QUARTERBACKS / NFL HISTORY

<u>Rk.</u>	<u>Player (Years)</u>	Games
1.	Brett Favre (1992-2010)	297
2.	Eli Manning (2004-2017)	210
3.	Peyton Manning (1998-2011)	208
4.	Philip Rivers (2006-present)	191
5.	Matt Ryan (2009-present)	130
6.	Joe Flacco (2008-15)	122

RAVENS RECORD & FLACCO...

With 300 passing yards	18-12
With 3-or-more TD passes	13-3
When not throwing an INT	54-14
With at least 4 comps. 25+ yards.	9-4
With at least a 100 QB rating.	40-6
With at least a 110 QB rating.	22-3
When not sacked	18-6
Playing in < 40 degree weather	12-7

vs. AFC North	35-21
vs. AFC	69-45
vs. NFC	23-16
In September	22-11
In October	16-22
In November	29-12
In December/January	25-16
In season's final four games	22-13

GAME-WINNING DRIVES: 26 (24 REGULAR SEASON & 2 PLAYOFFS)

GAME-WINNING DRIVES IN FOURTH QUARTER OR OVERTIME (26 TOTAL)					
<u>Date/Opp.</u> 11/02/08 at Cle. 01/10/09 at Ten. (Div.)	Drive Length 5 plays, 59 yards in 1:54 9 plays, 51 yards in 3:30	Scoring Play Stover 22-yard field goal Stover 43-yard field goal	Time Left 5:36 0:53	Score 30-27 13-10	
09/13/09 vs. KC	8 plays, 74 yards in 3:15	Clayton 31-yard pass from Flacco	2:06	38-24	
11/29/09 vs. Pit.	6 plays, 17 yards in 3:23	Cundiff 29-yard field goal	6:42 (OT)	20-17	
09/26/10 vs. Cle.	10 plays, 69 yards in 5:41	Boldin 27-yard pass from Flacco	9:13	21-17	
10/03/10 at Pit.	4 plays, 40 yards in 0:36	Houshmandzadeh 18-yard pass from Flacco	0:32	17-14	
10/24/10 vs. Buf.	4 plays, 9 yards in 1:58	Cundiff 38-yard field goal	10:54 (OT)	37-34	
12/19/10 vs. NO	5 plays, 66 yards in 1:31	Cundiff 32-yard field goal	10:03	27-24 (30-24 final)	
10/30/11 vs. Ari.	5 plays, 37 yards in 0:52	Cundiff 25-yard field goal	0:00	30-27	
11/06/11 at Pit.	13 plays, 92 yards in 2:16	T. Smith 26-yard pass from Flacco	0:08	23-20	
11/24/11 vs. SF	16 plays, 76 yards in 7:34	Pitta 8-yard pass from Flacco	14:56	13-6 (16-6 final)	
09/23/12 vs. NE 11/04/12 at Cle. 11/25/12 at SD 01/12/13 at Den. (Div.)	7 plays, 70 yards in 1:55 9 plays, 81 yards in 4:22 12 plays, 40 yards in 3:09 12 plays, 69 yards in 3:49 3 plays, 77 yards in :38 6 plays, 16 yards in 2:33	Tucker 27-yard field goal T. Smith 19-yard pass from Flacco Tucker 38-yard field goal Tucker 38-yard field goal J. Jones 70-yard pass from Flacco Tucker 47-yard field goal	0:00 4:26 0:00 1:07 (OT) 0:31 13:18 (20T)	31-30 22-15 (25-15 final) 13-13 16-13 35-35 38-35	
10/06/13 at Mia.	7 plays, 34 yards in 2:25	Tucker 44-yard field goal	1:42	26-23	
11/10/13 vs. Cin.	8 plays, 28 yards in 4:34	Tucker 46-yard field goal	5:27 (OT)	20-17	
12/08/13 vs. Min.	5 plays, 80 yards in 0:41	M. Brown 9-yard pass from Flacco	0:04	29-26	
12/16/13 at Det.	7 plays, 24 yards in 1:43	Tucker 61-yard field goal	0:38	18-16	
09/21/14 at Cle.	6 plays, 37 yards in 1:58	Tucker 32-yard field goal	0:00	23-21	
12/28/14 vs. Cle.	2 plays, 69 yards in :50	T. Smith 16-yard pass from Flacco	7:33	13-10 (20-10 final)	
10/01/15 at Pit. 11/01/15 vs. SD 11/22/15 vs. STL	7 plays, 45 yards in :58 8 plays, 32 yards in 4:33 9 plays, 59 yards in 2:27 5 plays, 12 yards in :54	J. Tucker 42-yard field goal J. Tucker 52-yard field goal J. Tucker 39-yard field goal J. Tucker 47-yard field goal	0:03 5:08 (OT) 0:00 0:00	20-20 23-20 29-26 16-13	
09/18/16 at Cle.	5 plays, 27 yards in 2:35	J. Tucker 49-yard field goal	11:19	22-20 (25-20 final)	
09/25/16 at Jax.	8 plays, 22 yards in 1:57	J. Tucker 54-yard field goal	1:02	19-17	

MIKE WALLACE NOTES



"You bring him here to an organization like the Ravens — the culture here, the toughness, the kind of guys we have in our locker room and just the men of character we have throughout the building — I think he has thrived in that environment."

- Bobby Engram, Ravens WRs Coach

CLUB 95

In 2016's win vs. Pittsburgh, **WR Mike Wallace** became the third player in NFL history to post 2 TD catches of 95-or-more yards when he produced the longest offensive play in Ravens regular season history with a 95-yard catch and sprint.

PLAYERS WITH TWO-CAREER 95-PLUS-YARD TOUCHDOWN RECEPTIONS / NFL HISTORY

 Player
 Lengths/Years

 John Taylor (SF)
 95 in 1989 & 97 in 1991

 Gus Tinsley (Chi.)
 97 in 1937 & 98 in 1938

 Mike Wallace (Pit./Bal.)
 95 in both 2011 & 2016

LONG BALL LOVE

50-YARD RECEPTIONS (Since 2016)

1.	Mike Wallace	8
2.	Brandin Cooks	6
	Marquise Goodwin	6
	Tyreek Hill	6

50-YARD RECEPTIONS (Since 2009)

1. DeSean Jackson	36
2. Mike Wallace	26
3. Jordy Nelson	22
A.J. Green	22

A SELECT GROUP

WR Mike Wallace and A.J. Green are the only active NFL players to produce at least 500 catches, 50 receiving TDs and sport a 14.5 ypc average in their careers. (Wallace has an impressive 56 TDs, including 3 in 2017, 533 catches and a 15.1 average.)

ACTIVE PLAYERS WITH 500 CATCHES, 50 RECEIVING TDS & A 14.5 YARDS-PER-CATCH AVERAGE

<u>Player</u>	Rec.	<u>Yards</u>	Avg.	<u>LG</u>	<u>TDs</u>
Mike Wallace (Bal.)	533	8,032	15.1	95t	56
A.J. Green (Cin.)	554	8,196	14.8	82t	57

WALLACE QUICK HITS

- ✓ In Week 5's 30-17 win at Oakland, Wallace set a Ravens' single-game receiving yards-per-catch average (44.3) when he posted 133 yards on 3 receptions. On the day, Wallace reeled in 27-, 54-, 52-yard bombs from QB Joe Flacco.
- ✓ In 2016, Wallace tallied a team-high 1,017 receiving yards and 4 TDs on 72 receptions, posting the third 1K campaign of his career.
- ✓ Wallace's 95-yard TD catch and run on 11/6 vs. Pittsburgh is the longest offensive play in Ravens regular season history and was the NFL's second-longest play from scrimmage in 2016.



Catches of 50+ Yards
NFL's Most
Since 2016



YPC Avg.
Ninth Among
Active Players



Catches of 50+ Yards Second Among Active Players Since 2009



Receiving First Downs Ravens' Most in 2017



Catches of 25+ Yards Sixth (tied) Among Active Players Since 2009



Receiving Yards Ravens' Team High in 2017

RAVENS LONGEST PLAYS

LONGEST OFFENSIVE PLAYS / RAVENS HISTORY

Yards 95t	Players Involved Joe Flacco to Mike Wallace	Game 11/6/16 vs. Pit.
92	Eric Zeier to Derrick Alexander	12/7/97 vs. Sea.
87t	Steve McNair to Mark Clayton	12/10/06 at KC

8.000 MILESTONE

- ✓ In last Saturday's 23-16 win over Indy, WR Mike Wallace surpassed 8,000-career receiving yards, becoming the 10th active player to achieve the feat.
- ✓ Wallace finished the game with 4 receptions for 60 yards, helping Baltimore win for its fifth time in six games.

C.J. MOSLEY NOTES

MOSLEY MANS THE MIDDLE

NFL DEFENDERS W/ 450 TACKLES, 5 INTS & 5 SACKS (Since 2014)

<u>Player (Team)</u>	<u>Tackles</u>	<u>INTs</u>	<u>Sacks</u>
Luke Kuechly (Car.)	488	9	7.0
C.J. Mosley (Bal.)	463	8	8.0

C.J.'s STOPS

LB C.J. Mosley, Baltimore's 2014 first-round draft pick and a three-time Pro Bowler (including in 2017), owns the NFL's fifthmost total tackles (463) over the past four seasons.

NFL'S TACKLE LEADERS (Since 2014)

<u>Rk.</u>	Player (Team)	<u>Tackles</u>
1.	Bobby Wagner (Sea.)	515
2.	Preston Brown (Buf.)	491
3.	Luke Kuechly (Car.)	488
4.	Lavonte David (TB)	475
5.	C.J. Mosley (Bal.)	463
6.	K.J. Wright (Sea.)	448
7.	Lawrence Timmons (Mia.)	443
8.	Telvin Smith (Jax.)	438
9.	Demario Davis (NYJ)	427
10.	Karlos Dansby (Ari.)	404



A TACKLE MACHINE

Three-time Pro Bowler **LB C.J. Mosley** ranks eighth in the NFL in total tackles (126). He has tallied 10 TFL, 2 INTs (1 for a 63-yard TD), 1 sack, 3 FRs and 2 FFs, earning 2017 NFL All-Star honors.

NFL'S TACKLES LEADERS / 2017 SEASON

<u>Rk.</u>	<u>Player</u>	Total Tackles	<u>Solo</u>	
1.	Blake Martinez (GB)	136	90	
2.	Christian Kirksey (Cle.)	132	82	
3.	Preston Brown (Buf.)	131	75	
4.	Joe Schobert (Cle.)	130	77	
	Bobby Wagner (Sea.)	130	94	
6.	Deion Jones (Atl.)	128	86	
7.	Zach Brown (Was.)	127	84	
8.	C.I. Mosley (Bal.)	126	91	

MOSLEY QUICK HITS

- ✓ In 2016, Mosley tallied 92 stops, 5 TFL, 4 INTs, 8 PD and 1 FF, earning the second Pro Bowl honor of his career.
- ✓ Mosley was the NFL's only player with at least 125 tackles, 3 sacks and 2 INTs in 2014, when he finished second to DT Aaron Donald in the 2014 NFL Defensive Rookie of the Year voting.
- ✓ Mosley (2014), Daryl Smith (2013) & Ray Lewis (1998, 1999, 2000 & 2001) are the only Raven defenders to register at least 115 tackles, 3 sacks and 2 INTs in a single season.
- ✓ Mosley is the first-ever Ravens rookie to earn Pro Bowl honors (2014).



Total Tackles NFL's 5th Most Since 2014



w/ 120 tackles, 10 TFL, 2 INTs & 1 sack (Mosley & Bobby Wagner)



Total Tackles
Ravens Most in 2017
(Eighth in NFL)



Pro Bowls for Mosley in Just Four Seasons

'BACKER THEFTS

LB C.J. Mosley has produced the NFL's second-most INTs by an LB (8) since Mosley entered the NFL in 2014. Mosley has 2 thefts in 2017, including a 63-yard pick-6 in Week 8 vs. the Dolphins.

INTS / NFL LINEBACKERS (Since 2014)

1. Luke Kuechly (Car.)
2. C.J. Mosley (Bal.) 8
3. Thomas Davis (Car.) 7
Jordan Hicks (Phi.) 7
Ryan Shazier (Pit.) 7
-1 · · · · · · · · · · · · · ·
Telvin Smith (Jax.) 7

INTS / RAVENS LINEBACKERS (All-Time Career Leaders)

(All-Time Career Leaders	5)
1. Ray Lewis	31
2. C.J. Mosley	. 8
3. Terrell Suggs	.7
4. Adalius Thomas	.6
5. Daryl Smith	.5

INTS / RAVENS LINEBACKERS (Single-Season History)

(,,
1. Ray Lewis (2003) 6
2. C.J. Mosley (2016) 4
3. Zachary Orr (2016) 3
Ray Lewis (3 times) 3
Daryl Smith (2013) 3

YANDA, B. WILLIAMS & JUDON NOTES



"Of the many traits that have marked Yanda as a great player over the years, one is his ability to shift positions without losing effectiveness. That versatility is a product of his intelligence and his underappreciated athleticism. He's also a straight-up tough dude, much like Terrell Suggs on the other side of the ball. Only the elite of the elite guards earn serious Hall of Fame consideration. Yanda belongs in that realm." — Childs Walker, The Baltimore Sun

PERENNIAL PRO BOWLER

- ✓ 2016 marked the sixth-straight Pro Bowl invite for G Marshal Yanda.
- ✓ The 11-year veteran has played in 146 games (135 starts) during his career, ranking as the second-most games played among offensive linemen in Ravens history (Jonathan Ogden 177).
- ✓ Prior to the 2015 campaign, Ravens' season ticket holders voted Yanda as one of the Top 10 players in the franchise's 20-year existence.

MOST PRO BOWLS / ACTIVE OFFENSIVE LINEMEN

Rk. Player (Team)	Pro Bowls
 T Joe Thomas (Cle.) 	10
T Jason Peters (Phi.)	9
3. G Marshal Yanda (Bal.)	6
G Jahri Evans (GB)	6
C Maurkice Pouncey (Pit.)	6
T Trent Williams (Was.)	6



WILLIAMS ANCHORS RUN "D"

DT Brandon Williams continues to be a powerful force in the trenches, even though he missed Weeks 3-6 (four games) with a toe injury. During that time, Baltimore struggled to stop the run. Over the past eight games, however, with Williams at full strength, the Ravens have been stout battling opposing ground games.

RUSHING YPG ALLOWED (Since Week 8 / Past 8 Games)

1. Arizona Cardinals 74.0
2. Baltimore Ravens . . . 77.1
3. Tennessee Titans 79.5
4. Philadelphia Eagles . . . 83.6

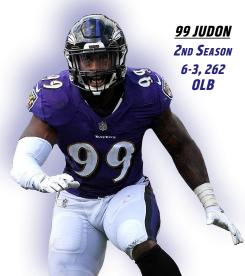
RUSHING AVG. YPC ALLOWED (Since Week 8 / Past 8 Games)

- 1. Arizona Cardinals. 3.3 2. Denver Broncos 3.4 3. Tennessee Titans 3.5
- 4. Baltimore, Cleveland ... 3.6





Tackles for Loss Most on the Team & Tied for Fifth in NFL



ALL-AROUND DEFENDER

NFL DEFENDERS / 2017 SEASON (w/ at Least 55 Tackles, 15 TFL, 5 Sacks, 2 FFs & 1 FR)

<u>Defender</u>	Tackles	<u>TFL</u>	Sacks	<u>FFs</u>	FRs
Matthew Judon (Bal.)	55	16	7.0	2	1
Von Miller (Den.)	57	17	8.5	2	1

Note: Judon's 16 TFL tie OLB Terrell Suggs (2014) for fourth in Ravens single-season history (since stat began being tracked in 2008). The record is 20 set by Suggs in 2011, while he also had 19 (2008) & 18 (2010).

JEFFERSON, WOODHEAD & CARR NOTES



DROPPIN' FOR LOSS

In 2016, S Tony Jefferson's 13 tackles for loss led all NFL defensive backs. The 13 TFL rank as the NFL's most by a DB in a season since the stat began being tracked in 2008. Since 2015, Jefferson leads the NFL in TFL by a DB, with 24 such stops.

MOST TACKLES FOR LOSS / NFL DEFENSIVE BACKS / SINCE 2015

<u>Rk.</u>	<u>Player</u>	Tackles for Lo
1.	Tony Jefferson (Bal.)	24
2.	Tyrann Mathieu (Ari.)	20
3.	Reshad Jones (Mia.)	19
4.	Kenny Vaccaro (NO)	18
5.	Two Players	17

"No disrespect to any of the guys I've played with, but it's nice not to have to explain why I do certain things or why I'm doing this in this coverage. From Day One, [Jefferson] already had a feel for how I play and how to work off me. ... It frees me up a lot more mentally. I don't have to tell him after each play why I did this or, before the snap, say, 'Let's do this.' He already knows. That is just light years ahead of most guys I've played with. I've loved every guy I've played with, but he's just on another level."

- Eric Weddle, Ravens Safety



NFL Safeties in 2017







JEFFERSON MAKES HIS MARK

MOST SINGLE-SEASON TACKLES FOR LOSS / NFL DBs / SINCE 2008

<u>Rk.</u>	<u>Player</u>	<u>Year</u>	Tackles for Loss
1.	Tony Jefferson (Ari.)	2016	13
2.	Antoine Winfield (Min.)	2008	12
3.	Six Players	n/a	11



Since entering the NFL in 2009, RB Danny Woodhead is one of six players (Jamaal Charles, Matt Forte, Frank Gore, LeSean McCoy & Darren Sproles) to produce at least 15 rushing TDs and 15 receiving TDs. (He has 15 rushing & 17 receiving scores.)

SINCE 2009 / NFL PLAYERS WITH AT LEAST **15 RUSHING & 15 RECEIVING TOUCHDOWNS**

✓ Danny Woodhead ✓ Jamaal Charles ✓ Matt Forte ✔ Frank Gore ✓ LeSean McCoy ✓ Darren Sproles



CARR A STEADY VETERAN

NFL INTERCEPTIONS

(2017 Season)			(2017 Season)	
Rk. Player	<u>INTs</u>	Rk.	<u>Team</u>	<u>INTs</u>
1. Eric Weddle	6	1.	Baltimore	22
2. Brandon Carr	4	2.	Jacksonville	. 21
3. Jimmy Smith	3	3.	Philadelphia	. 19
4. C.J. Mosley	2	4.	Buf., Det., LAC, NO	. 17
L. Webb, M. Humphi	ey2	8.	LA Rams	. 16

RAVENS INTERCEPTIONS

Quick Hit: Brandon Carr's 10 PD rank No. 1 on the team in 2017.

SAM KOCH NOTES

SOARING WITH SAM

Pro Bowl **P Sam Koch** owns a 45.2 career gross average and 39.5 career net, both marks that rank first in Ravens history. In 2014, Koch posted a career-high and Ravens franchise-record 47.4-yard gross and 43.3-yard net average.

CAREER GROSS PUNTING AVG. (Ravens History)

<u>Rk.</u>	<u>Player</u>	Avg.
1.	Sam Koch	45.2
2.	Greg Montgomery	43.2
3.	Dave Zastudil	41.6

CAREER NET PUNTING AVG. (Ravens History)

<u> Rk.</u>	Player	Avg.
1.	Sam Koch	39.5
2.	Greg Montgomery	37.2
3.	Kyle Richardson	35.4



KOCH DOMINATES

No punter in 2017 has been more successful at pinning opponents deep in their own territory than **P Sam Koch**.

PUNTS INSIDE 20	PUNTS INSIDE 10	PUNTS INSIDE 5
1. Sam Koch 37	1. Sam Koch 16	1. Andy Lee 6
2. Kevin Huber32	2. Four Players13	2. Sam Koch 5
3. Two Players 31		Three Others5

"He is composed, he is resilient, and he's not easily rattled. People don't really expect it from a punter, but I definitely think Sam Koch carries that special Raven persona."

- Terrell Suggs, Ravens Outside Linebacker

SAM IN THE 20

P Sam Koch is the Ravens' all-time leader in punts inside the 20. In 2010, he posted a career-high 39 boots inside the 20, which were the NFL's second most and tie for 11th all time in league history.

* In 2017, Koch's 37 punts inside the 20 rank No. 1 in the NFL. *

(Ravens All-Time History)					
<u>Rk.</u>	<u>Player</u>	<u>In 20</u>			
1.	Sam Koch	354			
2.	Kyle Richardson	128			
3.	Dave Zastudil	89			

PUNTS INSIDE THE 20

PUNTS INSIDE THE 20 (Ravens Single Seasons)

	- layer (lear)	
1.	Sam Koch (2010)	. 39
	Kyle Richardson (1999) .	. 39

3. Sam Koch (2016/2017) . . 37

RAVENS IRONMAN

RAVENS CONSECUTIVE GAMES PLAYED / ALL-TIME STREAKS

Rk. Player	<u>Games</u>	<u>Years</u>
1. Sam Koch	191	2006-present
Jarret Johnson	129	2003-11
Joe Flacco	122	2008-2015

BALTIMORE RAVENS MOST ALL-TIME GAMES PLAYED

Rk.	<u>Player</u>	<u>Games</u>	<u>Years</u>
	Ray Lewis	228	1996-2012
2.	Terrell Suggs	211	2003-present
3.	Matt Stover	207	1996-2008
4.	Sam Koch	191	2006-present
5.	Jonathan Ogden	177	1996-2007

PINNING 'EM DEEP

Dating back to 2006, when he entered the NFL, **P Sam Koch**'s 354 punts inside the 20 rank second in the NFL.

NFL PUNTS INSIDE THE 20 / SINCE 2006

<u>Rk.</u>	<u>Player</u>	<u>In 20</u>
1.	Dustin Colquitt (KC)	392
2.	Sam Koch (Bal.)	354
3.	Andy Lee (Ari.)	332

This season, Koch has twice earned AFC Special Teams Player of the Week honors (Week 12 vs. Hou. & Week 15 at Cle.). He is the first punter to win multiple POW awards in a single season since Buffalo's Brian Moorman in 2006.

PRO BOWL PUNTER



In his 10th season (2015), **P Sam Koch** was finally named to his first Pro Bowl, as the standout punter's net average (42.9) ranked No. 2 in the NFL, while his gross average (46.7) was ninth. Koch also dominated the league in 2014, producing the No. 1 net (43.3) and No. 3 gross (47.4) averages.

NOTE THE QUOTE

ESPN.com's Kevin Seifert on Sam Koch's arsenal of punts:

"Some are designed to hook toward the sideline with maximum hang time. Others use an intentionally low trajectory to aid coverage teams. He has a knuckler and one kick that drops, from the returner's perspective, roughly in the shape of the letter "S." He's debuted a "boomerang" punt that does just what you would imagine it might. Most, but not all, of these punts are intended to discourage a clean catch and minimize the return.

"It's not unusual for NFL punters to develop a "changeup" of sorts, but no one has ever had multiple options at the ready. ... The NFL changes every day, but there are only a few moments in each generation when it transforms. This is one of them. In plain sight, Sam Koch and the Ravens have introduced a new way to punt."



Punts In 20 NFL's Fourth Most Since 2014



Net Punt Average NFL's Fourth Best Since 2014



Gross Punt Average NFL's 11th Best Since 2014

3-01-

JUSTIN TUCKER NOTES

TUCKER THE ALL-TIME BEST

K Justin Tucker is the NFL's most accurate kicker of all time, hitting on 200 of 222 FGAs to produce a 90.1 success rate. This season, he has made 32 of 35 attempts (including 17 straight), with his misses coming from 58, 62 and 46 (blocked) yards.

BEST CAREER FIELD GOAL PERCENTAGE (NFL History / Min. 100 Att.)

<u>Rk.</u>	Player	FGM-FGA	Pct.
1.	Justin Tucker	200-222	90.1
2.	Dan Bailey	186-210	88.6
3.	Stephen Gostkowski	339-387	87.6
4.	Stephen Hauschka	217-249	87.1
5.	Robbie Gould	323-372	86.8



In Week 16 vs. the Colts, Tucker (802 points) became the fastest pure kicker in league history to reach the 800 milestone, doing so in his 95th game. Of overall players, only Gino Cappelletti (a WR/kicker combo from 1960-70) did it faster (93 games).

TUCKER'S CAREER STATS										
<u>Year</u>	<u>1-19</u>	<u> 20-29</u>	<u>30-39</u>	<u>40-49</u>	<u>50+</u>	<u>Total</u>	Pct.	<u>LG</u>	<u>PAT</u>	<u>Pts</u>
2012	0-0	8-8	8-8	10-13	4-4	30-33	90.9	56	42-42	132
2013	0-0	10-10	12-13	10-11	6-7	38-41	92.7	61	26-26	140
2014	0-0	10-10	11-11	4-4	4-9	29-34	85.3	55	42-42	129
2015	0-0	10-10	9-9	10-11	4-10	33-40	82.5	52	29-29	128
2016	0-0	4-4	10-11	14-14	10-10	38-39	97.4	57	27-27	141
2017	0-0	7-7	10-10	10-11	5-7	32-35	91.4	57	36-36	132
Totals	0-0	49-49	60-62	58-64	33-47	200-222	90.1	61	202-202	802

A TREMENDOUS 2016

In 2016, All-Pro **K Justin Tucker** connected on 38 of 39 FGAs (lone miss was a block), posting the fifth-best percentage in NFL single-season history. In addition to making 35-straight FGs at one point (tied for fifth-best streak ever), here are several facts about his remarkable season, which is arguably the best ever by a kicker:

- ✓ Tucker's 38 FGs made ranked No. 1 in the NFL. He was also 27-of-27 on PATs. An NFL single-season record 24 of Tucker's 38 FGs made in 2016 came from 40 yards or beyond.
- ✓ Tucker's 10 FGs of 50-plus yards are a Ravens' single-season record. They tie (Blair Walsh, 2012) for the most in NFL history. (Tucker was a perfect 10-for-10 from 50 yards and out during the 2016 season.)
- ✓ Tucker's 141 points ranked second in the league only behind Atlanta's Matt Bryant (158).
- ✓ In Week 12 vs. Cincy, Tucker became just the ninth kicker in league history to make 3 FGs of 50-plus yards in a single game (52, 57 & 54). He is also the first kicker in NFL history to make 3 FGs of 50-plus yards in the first half of a game. (These feats earned him AFC ST POW honors.)

BEST FG PERCENTAGE / NFL SINGLE-SEASON HISTORY

<u>Rk.</u>	<u>Player (Team)</u>	FGM-FGA	<u>Pct.</u>
1.	Gary Anderson (1998)	35-35	100.0
	Mike Vanderjagt (2003)	37-37	100.0
	Jeff Wilkins (2000)	17-17	100.0
	Tony Zendejas (1991)	17-17	100.0
5.	Justin Tucker (2016)	38-39	97.4



TUCKER TIDBITS

Since 2012

Since 2012

- ✓ Since PATs were moved back in 2015, Tucker (92-of-92) is the only kicker yet to miss.
- ✓ Tucker is a four-time AFC Special Teams Player of the Month, which ranks one more than legends S Ed Reed & K Matt Stover for the most POM awards in Ravens history. (Tucker has also earned seven AFC Special Teams Player of the Week honors.) "Tuck" earned his fourth POM award in Nov. 2017, going 8-for-8 on FGAs and 6-for-6 on PATs.
- ✓ Tucker's 6 FGs on 12/16/13 at Det. set a team record and a single-game NFL high in 2013. Against the Lions, he became the first NFL kicker ever to connect from the 20-, 30-, 40-, 50- & 60-yard range in a game.
- ✓ Tucker's 93.6 career FG% when kicking on grass (102-of-109) ranks as the NFL's best of all time. (The next best is Dan Bailey at 88.1%.)
- ✓ Tucker's 92.4 career FG% (97-of-105) in the second half/overtime ranks as the NFL's best second half/OT mark of all time.



JUSTIN TUCKER & ERIC WEDDLE NOTES

TUCK'S CHART TALK

MOST NFL POINTS / SINCE 2012

MOST FIELD GOALS MADE / SINCE 2012

<u>Rk.</u>	Player (Team)	<u>FGM</u>
1.	Justin Tucker (Bal.)	200
2.	Stephen Gostkowski (NE)	198
3.	Stephen Hauschka (Buf.)	176
4.	Adam Vinatieri (Ind.)	170
5.	Matt Bryant (Atl.)	163

<u>Point</u>
895
802
756
728
727

CONSECUTIVE FIELD GOALS MADE (All-Time NFL Streaks)

Rk.	Kicker (Years)	FGs Made
1.	Adam Vinatieri (2015-16)	44
2.	Mike Vanderjagt (2002-04)	42
3.	Gary Anderson (1997-98)	40
4.	Matt Stover (2005-06)	36
5.	Justin Tucker (2015-16)	35
	Adam Vinatieri (2013-14)	35

BEST NFL FIELD GOAL PERCENTAGE (2016 Season)

	(2010 Season)								
<u>Rk.</u>	Player (Team)	FGM-FGA	Pct.						
1.	Justin Tucker (Bal.)	38-39	97.4						
2.	Matt Bryant (Atl.)	34-37	91.9						
3.	Ryan Succop (Ten.)	22-24	91.7						
4.	Stephen Hauschka (Sea.	.) 33-37	89.2						
5.	Cairo Santos (KC)	31-35	88.6						
6.	Two Players	27-31	87.1						

BEST FIELD GOAL PERCENTAGE / ROOKIES (NFL History)

<u>Rk.</u>	Player (Year)	FGM-FGA	Pct.
1.		35-38	92.1
2.	Justin Tucker (2012)	30-33	90.9
3.	Cody Parkey (2014)	32-36	88.9
	Alex Henery (2011)	24-27	88.9
5.	Chandler Catanzaro (2014	1) 29-33	87.9
6.	Dan Bailey (2011)	32-37	86.5

BEST FIELD GOAL PERCENTAGE (Ravens Single-Season History)

Rk. Pla	<u>iyer (Year)</u>	FGM-FGA	Pct.
1. Jus	stin Tucker (2016)	38-39	97.4
2. Ma	att Stover (2006)	28-30	93.3
3. Jus	stin Tucker (2013)	38-41	92.7
4. Jus	stin Tucker (2017)	32-35	91.4
5. Jus	stin Tucker (2012)	30-33	90.9
	(min 16 a	#)	

TUCKER'S GAME-WINNERS

Career game-winning FGs by K Justin Tucker:

- 2016: Week 3 at Jax., 53 yards
- 2016: Week 2 at Cle., 49 yards
- 2015: Week 11 vs. STL, 47 yards
- 2015: Week 8 vs. SD, 39 yards
- 2015: Week 4 at Pit., 52 yards OT
- 2014: Week 3 at Cle., 32 yards
- 2013: Week 15 at Det., 61 yards
- 2013: Week 10 vs. Cin., 46 yards OT
- 2013: Week 5 at Mia., 44 yards
- 2012: Div. at Den., 47 yards 20T
- 2012: Week 12 at SD, 38 yards OT
- 2012: Week 3 vs. NE, 27 yards

"He's very valuable. I'm a Justin Tucker guy, along with Morgan [Cox, snapper] and Sam [Koch, holder]. It's a team effort in there with the protection, and those guys do a good job. But when it's all said and done, the kicker is key. He's the guy that's going to knock it through the uprights, and there's nobody better than Justin Tucker."

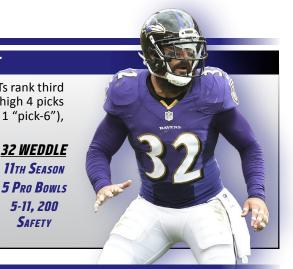
- John Harbaugh, Ravens Head Coach

THE SECONDARY'S SERGEANT

A five-time Pro Bowler (including two as a Raven), S Eric Weddle's 29-career INTs rank third among active safeties. In his first year (2016) as a Raven, he produced a team-high 4 picks (tied, C.J. Mosley) and 89 tackles. This season, he has posted 6 INTs (including 1 "pick-6"), ranking as a team best and tying (two players) for second overall in the NFL.

NFL INTERCEPTIONS LEADERS / ACTIVE NFL SAFFTIES

114	INTERCEPTIONS LEADERS / ACTIVE NEL SAFETIES									
<u> Rk.</u>	Player (Team)	<u>INTs</u>	<u>Yards</u>	<u>TDs</u>	11th Season					
1.	DeAngelo Hall (Was.)	43	838	5	5 Pro Bowls					
2.	Reggie Nelson (Oak.)	36	486	1	<i>5-11, 200</i>					
3.	Eric Weddle (Bal.)	29	467	4	SAFETY					
4.	Mike Adams (Car.)	27	326	2	JAFETT					



INTERCEPTIONS LEADERS / SAFETIES / SINCE 2016

<u>Rk.</u>	Player (Team)	<u>INTs</u>	Yards	<u>TDs</u>
1.	Eric Weddle (Bal.)	10	177	1
2.	Ha Ha Clinton-Dix (GB)	8	80	0
	Micah Hyde (Buf.)	8	75	0
4.	Landon Collins (NYG)	7	93	1
	D.J. Swearinger (Was.)	7	45	0



(Weddle) w/ at least 900 tackles, 25 INTs & 5 sacks



(Weddle, D. Hall & R. Nelson) w/ 25 INTs & 85 PD



Team-Leading INTs in 2017

(10 total as a Raven)

3-01-

RAVENS IN OUR COMMUNITY

WALTER PAYTON MAN OF THE YEAR AWARD

The Baltimore Ravens have selected **TE Benjamin Watson** as their recipient for the 2017 Walter Payton Man of the Year Award. Benjamin, his wife, Kirsten, and their five children assist countless individuals both in the Baltimore community and internationally throuth their One More Foundation. In June, Benjamin and Kirsten wife traveled to the Dominican Republic to help fight human sex trafficking and slavery alongside the International Justice Mission (IJM). Watson also visited Lebanon during a three-day trip in April, when he visited with Syrian refugees. As part of his local efforts, Watson also hosts an annual Thanksgiving Turkey Drop by donating 50 turkeys to families in need, as well as his Big BENefit shopping spree, which provides 25 deserving families with the opportunity to purchase gifts for their children during the holiday season. Outside of his foundation, Watson has also been very active in local Baltimore schools, working to better the education of students in underserved areas. Three finalists for the award will each receive \$100,000 for their respective charitable organizations, and the winner will be announced on Feb. 3, prior to Super Bowl LII.







TOYS FOR TOTS

On Tuesday, Dec. 19, Ravens **DT Carl Davis, CB Marlon Humphrey, DB/LB Anthony Levine Sr.** and **S Tony Jefferson** participated in the Jimmy's Seafood Ninth Annual Toys for Tots Gala to help collect toys for underserved youth in the Baltimore community. The players greeted fans while signing autographs and taking photos throughout the evening. All proceeds from the event beneffited Toys for Tots and Make-A-Wish Mid Atlantic.



BIG BENEFIT

Ravens **TE Benjamin Watson** hosted his annual Big BENefit shopping event on Monday, Dec. 11 at the Walmart in Randallstown. Watson and his One More Foundation surprised 25 families from Building Families for Children with a Christmas shopping extravaganza. **OLB Tyus Bowser**, **TE Nick Boyle**, **CB Brandon Carr**, **DT Carl Davis**, **G/T James Hurst** and **RB Danny Woodhead** were all in attendance to help the parents select holiday gifts for their children.



ADOPT A FAMILY

This holiday season, the group of Ravens running backs adopted a family through the United Way of Central Maryland. These seven players took it upon themselves to purchase presents for parents and children from the Baltimore community who otherwise would not have received gifts this holiday season. The family of eight was carefully selected based on its current needs and circumstances. RB Javorius Allen, RB Alex Collins and RB John Crockett met with the family at their home on Thursday, Dec. 22 to personally deliver the presents and wish the family a happy holidays.





ALPHABETICAL ROSTER

						A 7 (8)	THE RESERVE	
No.	Name	Pos.	Ht.	Wt.	Birthdate	Exp.	College	Hometown
16	Adeboyejo, Quincy	WR	6-3	197	5/26/95	R	Mississippi	Cedar Hill, TX
37	Allen, Javorius	RB	6-0	222	8/27/91	3	Southern California	Miccosukee, FL
61	Bowanko, Luke	C/G	6-6	300	6/13/91	4	Virginia	Clifton, VA
	· · · · · · · · · · · · · · · · · · ·	•						
54	Bowser, Tyus	OLB	6-3	240	5/23/95	R	Houston	Tyler, TX
86	Boyle, Nick	TE	6-4	270	2/17/93	3	Delaware	Sussex, NJ
12	Campanaro, Michael	WR/RS	5-9	191	1/25/91	4	Wake Forest	Clarksville, MD
26	Canady, Maurice	CB	6-1	193	5/26/94	2	Virginia	Richmond, VA
24	Carr, Brandon	CB	6-0	210	5/19/86	10	Grand Valley State	Flint, MI
36	Clark, Chuck	S	6-0	210	4/19/95	R	Virginia Tech	Suffolk, VA
34	Collins, Alex	RB	5-10	210	8/26/94	2	Arkansas	Ft. Lauderdale, FL
51	Correa, Kamalei	LB	6-3	241	4/27/94	2	Boise State	Honolulu, HI
46	Cox, Morgan	LS	6-4	235	4/26/86	8	Tennessee	Collierville, TN
		DT			**	3		
94	Davis, Carl		6-5	321	3/2/92		lowa	Detroit, MI
70	Donnal, Andrew	G/T	6-6	310	3/3/92	3	lowa	Monclova, OH
71	Eluemunor, Jermaine	G/T	6-4	338	12/13/94	R	Texas A&M	London, England
5	Flacco, Joe	QB	6-6	245	1/16/85	10	Delaware	Audubon, NJ
69	Henry, Willie	DT	6-3	308	3/20/94	2	Michigan	Cleveland, OH
77	Howard, Austin	T	6-7	330	3/22/87	8	Northern Iowa	Davenport, IA
29	Humphrey, Marlon	CB	6-0	197	7/8/96	R	Alabama	Hoover, AL
74	Hurst, James	G/T	6-5	317	12/17/91	4	North Carolina	Plainfield, IN
38	Jean-Baptiste, Stanley	CB	6-3	218	4/12/90	3	Nebraska	Miami, FL
23	Jefferson, Tony	S	5-11	215	1/27/92	5	Oklahoma	Chula Vista, CA
			-					•
66	Jensen, Ryan	G/C	6-4	319	5/27/91	4	Colorado State-Pueblo	Fort Morgan, CO
58	Johnson, Steven	ILB	6-1	237	3/28/88	6	Kansas	Wallingford, PA
99	Judon, Matthew	OLB	6-3	263	8/15/92	2	Grand Valley State	West Bloomfield, MI
92	Kaufusi, Bronson	DE	6-6	285	7/6/91	2	BYU	Provo, UT
4	Koch, Sam	Р	6-1	222	8/13/82	12	Nebraska	Seward, NE
41	Levine Sr., Anthony	DB/LB	5-11	209	3/27/87	6	Tennessee State	Winston-Salem, NC
18	Maclin, Jeremy	WŔ	6-0	198	5/11/88	9	Missouri	Kirkwood, MO
15	Mallett, Ryan	QB	6-6	250	6/5/88	7	Arkansas	Texarkana, TX
88	Mayle, Vince	TE/WR	6-2	247	6/12/91	2	Washington State	Sacramento, CA
10		• .		204	6/16/93	2		
	Moore, Chris	WR/RS	6-1				Cincinnati	Tampa, FL
57	Mosley, C.J.	ILB	6-2	250	6/19/92	4	Alabama	Mobile, AL
48	Onwuasor, Patrick	ILB	6-0	227	8/22/92	2	Portland State	Inglewood, CA
11	Perriman, Breshad	WR	6-2	215	9/10/93	3	Central Florida	Lithonia, GA
97	Pierce, Michael	DT	6-0	340	11/6/92	2	Samford	Daphne, AL
42	Ricard, Patrick	DL/FB	6-3	304	5/27/94	R	Maine	Spencer, MA
76	Shakir, Maurquice	G .	6-4	313	10/14/93	R	Middle Tennessee State	Los Angeles, CA
68	Skura, Matt	G/C	6-3	313	2/17/93	1	Duke	Columbus, OH
90	Smith, Za'Darius	OLB	6-4	275	9/8/92	3	Kentucky	Greenville, AL
79	Stanley, Ronnie	T	6-6	320	3/18/94	2	Notre Dame	Las Vegas, NV
55	Suggs, Terrell	OLB	6-3	265	10/11/82	15	Arizona State	Chandler, AZ
9	Tucker, Justin	K	6-1	183	11/21/89	6	Texas	Austin, TX
17	Wallace, Mike	WR	6-0	200	8/1/86	9	Mississippi	New Orleans, LA
82	Watson, Benjamin	TE	6-3	251	12/18/80	14	Georgia	Rock Hill, SC
21	Webb, Lardarius	DB/RS	5-10	185	10/12/85	9	Nicholls State	Opelika, AL
32	Weddle, Eric	S	5-11	200	1/4/85	11	Utah	Alta Loma, CA
28	West, Terrance	RB	5-10	225	1/28/91	4	Towson	Baltimore, MD
98	Williams, Brandon	DT	6-1	340	2/21/89	5	Missouri Southern St.	Kirkwood, MO
87	Williams, Maxx	TE	6-4	257	4/12/94	3	Minnesota	Waconia, MN
56	Williams, Tim	OLB	6-3	260	11/12/93	R	Alabama	Baton Rouge, LA
39	Woodhead, Danny	RB	5-8	204	1/25/85	9	Chadron State	North Platte, NE
93		DE	6-5	300		R	Michigan	
33	Wormley, Chris	DE	0-3	300	10/25/93	N	Michigan	Toledo, OH
Prac	tice Squad							
85	Bell, Kenny	WR	6-1	188	2/25/92	2	Nebraska	Boulder, CO
45	Crockett, John	RB	6-0	215	2/16/92	2	North Dakota State	Minneapolis, MN
31	Daniel, Robertson	CB	6-1	205	10/1/91	1	BYU	San Jose, CA
78	Joseph, Dieugot	T	6-6	300	3/21/94	R	Florida International	Orlando, FL
95	Lewis-Moore, Kapron	DT	6-4	315	1/24/90	4	Notre Dame	Weatherford, TX
62	Moore, Steven	T	6-6	303	9/28/93	R	California	Elk Grove, CA
33	Nelson Jr., Robert	CB	5-9	175	2/16/90	3	Arizona State	Suwanee, GA
44	Ortiz, Ricky	FB	6-0	233	4/15/94	R	Oregon State	Corona, CA
59	Sankey, Darnell	ILB	6-2	250	10/11/94	1	Sacramento State	Sacramento, CA
7	Woodrum, Josh	QB	6-3	231	11/7/92	1	Liberty	Roanoke, VÁ
	•				, , -		,	,
Inju	red Reserve							
35	Boykin, Brandon	CB	5-10	173	7/13/90	6	Georgia	Fayetteville, GA
53	Bradley, Bam	ILB	5-11	237	6/26/94	R	Pittsburgh	Trotwood, OH
30	Dixon, Kenneth	RB	5-10	223	1/21/94	2	Louisiana Tech	Strong, AR
80	Gillmore, Crockett	TE	6-6	266	11/16/91	4	Colorado State	Bushland, TX
43	Hill, Jaylen	CB	5-10	178	5/26/94	R	Jacksonville State	Marietta, GA
60	Kublanow, Brandon	C	6-2	300	4/5/95	R	Georgia	Atlanta, GA
72	Lewis, Alex	G/T	6-6	315	4/21/92	2	Nebraska	Tempe, AZ
50	McClellan, Albert	LB T	6-2	250	6/4/86	7	Marshall	Lakeland, FL
67	Nembot, Stephane	T	6-6	320	12/7/91	2	Colorado	Douala, Cameroon
65	Siragusa, Nico	G	6-4	320	5/10/94	R	San Diego State	San Diego, CA
22	Smith, Jimmy	CB	6-2	210	7/26/88	7	Colorado	Colton, CA
96	Urban, Brent	DE	6-7	300	5/5/91	4	Virginia	Mississauga, ON, CAN
6	White, Tim	WR	5-10	181	7/15/94	R	Arizona State	Los Angeles, CA
73	Yanda, Marshal	G/T	6-3	305	9/15/84	11	lowa	Anamosa, IA
25	Young, Tavon	CB	5-9	177	3/14/94	2	Temple	Oxon Hill, MD
	. 5	25	J J		5, 1, 57	-		, ITID





										- 2017	Games -	OI DEC. 20
No.	Name	Pos.	Ht.	Wt.	Birthdate	Exp.	College	How Acq.	Р	- 2017 S	DNP	INA
4	Sam Koch	P	6-1	222	8/13/82	12	Nebraska	D6a '06	15	0	0	0
5 9	Joe Flacco Justin Tucker	QB K	6-6 6-1	245 183	1/16/85 11/21/89	10 6	Delaware Texas	D1 '08 FA '12	15 15	15 0	0 0	0 0
10	Chris Moore	WR/RS	6-1	204	6/16/93	2	Cincinnati	D4b '16	12	3	0	3
11	Breshad Perriman	WR	6-2	215	9/10/93	3	Central Florida	D1 '15	11	3	Ō	4
12	Michael Campanaro	WR/RS	5-9	191	1/25/91	4	Wake Forest	D7 '14	12	0	0	3
15	Ryan Mallett	QB	6-6	250	6/5/88	7	Arkansas	FA '15	2	0	13	0
16 17	Quincy Adeboyejo Mike Wallace	WR WR	6-3 6-0	197 200	5/26/95 8/1/86	R 9	Mississippi Mississippi	FA '17 FA '16	0 14	0 13	0 0	0 1
18	Jeremy Maclin	WR	6-0	198	5/1/88	9	Missouri	FA '17	12	12	0	3
21	Lardarius Webb	DB/RS	5-10	185	10/12/85	9	Nicholls State	D3 '09	15	2	Ō	Ō
23	Tony Jefferson	S	5-11	215	1/27/92	5	Oklahoma	UFA (ARI) '17	15	15	0	0
24	Brandon Carr	CB	6-0	210	5/19/86	10	Grand Valley State	UFA (DAL) '17	15 7	15 1	0	0
26 28	Maurice Canady Terrance West	CB RB	6-1 5-10	193 225	5/26/94 1/28/91	2 4	Virginia Towson	D6b '16 FA '15	6	4	0 0	0 9
29	Marlon Humphrey	CB	6-0	197	7/8/96	R	Alabama	D1 '17	15	4	0	Ő
32	Eric Weddle	S	5-11	200	1/4/85	11	Utah	UFA (SD) '16	15	15	0	0
34	Alex Collins	RB	5-10	210	8/26/94	2	Arkansas	FA '17	14	11	0	0
36 37	Chuck Clark Javorius Allen	S RB	6-0 6-0	210 222	4/19/95 8/27/91	R 3	Virginia Tech Southern California	D6 '17 D4b '15	14 15	0 0	0 0	1 0
38	Stanley Jean-Baptiste	CB	6-3	218	4/12/90	3	Nebraska	FA '17	0	0	0	3
39	Danny Woodhead	RB	5-8	204	1/25/85	9	Chadron State	UFA (SD) '17	7	Ö	Ö	Ö
41	Anthony Levine Sr.	DB/LB	5-11	209	3/27/87	6	Tennessee State	FA '12	15	0	0	0
42	Patrick Ricard	FB/DL	6-3	304	5/27/94	R	Maine	FA '17	15	0	0	0
46 48	Morgan Cox Patrick Onwuasor	LS ILB	6-4 6-0	235 227	4/26/86 8/22/92	8 2	Tennessee Portland State	FA '10 FA '16	15 15	0 12	0 0	0 0
51	Kamalei Correa	LB	6-3	241	4/27/94	2	Boise State	D2 '16	15	3	0	0
54	Tyus Bowser	OLB	6-3	240	5/23/95	R	Houston	D2 '17	15	Ö	Ö	Ö
55	Terrell Suggs	OLB	6-3	265	10/11/82	15	Arizona State	D1a '03	15	15	0	0
56	Tim Williams	OLB	6-3	260	11/12/93	R	Alabama	D3b '17	8	0	0	7
57 58	C.J. Mosley Steven Johnson	ILB ILB	6-2 6-1	250 237	6/19/92 3/28/88	4 6	Alabama Kansas	D1 '14 FA '17	15 10	15 0	0 0	0 0
61	Luke Bowanko	C/G	6-6	300	6/13/91	4	Virginia	TR (JAX) '17	15	1	0	0
66	Ryan Jensen	G/C	6-4	319	5/27/91	4	Colorado State-Pueblo		15	15	Ö	Ö
68	Matt Skura	G/C	6-3	313	2/17/93	1	Duke	FA '16	11	11	0	2
69	Willie Henry	DT C/T	6-3	308	3/20/94	2	Michigan	D4d '16	13	2	0	2
70 71	Andrew Donnal Jermaine Eluemunor	G/T G/T	6-6 6-4	310 338	3/3/92 12/13/94	3 R	Iowa Texas A&M	WAV (LAR) '17 D5 '17	5 9	0 2	1 0	8 6
74	James Hurst	G/T	6-5	317	12/13/91	4	North Carolina	FA '14	15	15	0	0
76	Maurquice Shakir	Ġ [´]	6-4	313	10/14/93	R	Middle Tennessee State		0	0	Ō	7
77	Austin Howard	T	6-7	330	3/22/87	8	Northern Iowa	FA '17	15	15	0	0
79 82	Ronnie Stanley Benjamin Watson	T TE	6-6	320	3/18/94	2	Notre Dame	D1 '16	14 15	14 12	0 0	1 0
86	Nick Boyle	TE	6-3 6-4	251 270	12/18/80 2/17/93	14 3	Georgia Delaware	UFA (NO) '16 D5a '15	14	10	0	1
87	Maxx Williams	TE	6-4	257	4/12/94	3	Minnesota	D2 '15	10	7	Ö	5
88	Vince Mayle	TE/WR	6-2	247	6/12/91	2	Washington State	WAV (DAL) '16		0	0	0
90	Za'Darius Smith	OLB	6-4	275	9/8/92	3	Kentucky	D4a '15	15	3	0	2
92 93	Bronson Kaufusi Chris Wormley	DE DE	6-6 6-5	285 300	7/6/91 10/25/93	2 R	BYU Michigan	D3 '16 D3a '17	3 6	1 2	0 0	12 9
94	Carl Davis	DT	6-5	321	3/2/92	3	lowa	D3 '15	14	9	0	1
97	Michael Pierce	DT	6-0	340	11/6/92	2	Samford	FA '16	15	13	0	0
98	Brandon Williams	DT	6-1	340	2/21/89	5	Missouri Southern St.		11	11	0	4
99	Matthew Judon	OLB	6-3	263	8/15/92	2	Grand Valley State	D5 '16	15	12	0	0
Pract	ice Squad											
7	Josh Woodrum	QB	6-3	231	11/7/92	1	Liberty	FA '17	0	0	0	0
31	Robertson Daniel	CB	6-1	205	10/1/91	1	BYU Arizona Stata	FA '16	0	0	0	0
33 44	Robert Nelson Jr. Ricky Ortiz	CB FB	5-9 6-0	175 233	2/16/90 4/15/94	3 R	Arizona State Oregon State	FA '17 FA '17	0 0	0 0	0 0	0 0
45	John Crockett	RB	6-0	215	2/16/92	2	North Dakota State	FA '17	0	0	0	0
59	Darnell Sankey	ILB	6-2	250	10/11/94	1	Sacramento State	FA '17	0	0	0	0
62	Steven Moore	T	6-6	303	9/28/93	R	California	FA '17	0	0	0	0
78 85	Dieugot Joseph Kenny Bell	T WR	6-6 6-1	300	3/21/94 2/25/92	R	Florida International Nebraska	FA '17 FA '16	0 0	0 0	0 0	1 0
95	Kapron Lewis-Moore	DT	6-1 6-4	188 315	1/24/90	2 4	Notre Dame	FA '17	0	0	0	0
	•		•	010	2,2.,50	•		,	Ū	ŭ	Ü	Ū
Injure 6	ed Reserve Tim White	WR	5-10	181	7/15/94	R	Arizona State	FA '17	0	0	0	0
22	Jimmy Smith	CB	6-2	210	7/26/88	7	Colorado	D1 '11	12	12	0	0
25	Tavon Young	CB	5-9	177	3/14/94	2	Temple	D4a '16	0	0	Ö	Ö
30	Kenneth Dixon	RB	5-10	223	1/21/94	2	Louisiana Tech	D4e '16	0	0	0	0
35	Brandon Boykin	CB	5-10	173	7/13/90	6	Georgia	UFA (CHI) '17	0	0	0	0
43 50	Jaylen Hill Albert McClellan	CB LB	5-10 6-2	178 250	5/26/94 6/4/86	R 7	Jacksonville State Marshall	FA '17 FA '10	6 0	0 0	0 0	9 0
53	Bam Bradley	ILB	5-11	237	6/26/94	, R	Pittsburgh	FA '17	2	0	0	0
60	Brandon Kublanow	С	6-2	300	4/5/95	R	Georgia	FA '17	0	0	Ö	0
65	Nico Siragusa	G	6-4	320	5/10/94	R	San Diego State	D4 '17	0	0	0	0
67 72	Stephane Nembot	T G/T	6-6	320 315	12/7/91 4/21/92	2 2	Colorado	FA '16 D4c '16	0 0	0 0	0 0	0
72 73	Alex Lewis Marshal Yanda	G/T	6-6 6-3	305	4/21/92 9/15/84	2 11	Nebraska Iowa	D4c 16 D3b '07	2	2	0	0
80	Crockett Gillmore	TE	6-6	266	11/16/91	4	Colorado State	D3b '14	0	0	0	Ö
96	Brent Urban	DE	6-7	300	5/5/91	4	Virginia	D4a '14	3	3	0	0



QU	ARTERBACKS (2)	LIN	EBACKERS (9)
5	Flacco, Joe QB	48	Onwuasor, Patrick
15	Mallett, Ryan QB	51	Correa, Kamalei LB
	•	54	Bowser, Tyus OLB
WII	DE RECEIVERS (6)	55	Suggs, Terrell OLB
10	Moore, Chris WR/RS	56	Williams, Tim OLB
11	Perriman, Breshad WR	57	Mosley, C.J
12	Campanaro, Michael WR/RS	58	Johnson, Steven
16	Adeboyejo, Quincy WR	90	Smith, Za'Darius OLB
17	Wallace, Mike WR	99	Judon, Matthew OLB
18	Maclin, Jeremy WR	33	Jacon, Matthew 1
10	Wideling Screenly	DEI	FENSIVE LINE (7)
RUI	NNING BACKS (4)	<u>42</u>	Ricard, Patrick DL/FB
28	West, Terrance RB	69	Henry, Willie DT
34	Collins, Alex	92	Kaufusi, Bronson DE
37	Allen, Javorius	93	Wormley, Chris
39	Woodhead, Danny RB	94	Davis, Carl
33	Woodilead, Daility	97	Pierce, Michael DT
TIG	HT ENDS (A)	98	Williams, Brandon DT
82	HT ENDS (4) Watson, Benjamin TE	90	Williams, Brandon
86		DD.	ACTICE SQUAD (10)
87	Boyle, Nick TE Williams, Maxx TE	7	Woodrum, Josh QB
88	Mayle, Vince TE	31	Robertson Daniel
00	iviayie, vilice	_	
055	TENICINE LINE (O)	33	Nelson Jr., Robert
	FENSIVE LINE (9)	44	Ortiz, Ricky
61	Bowanko, Luke	45	Crockett, John
66	Jensen, Ryan	59	Sankey, Darnell
68	Skura, Matt	62	Moore, Steven
70	Donnal, Andrew G/T	78	Joseph, Dieugot
71	Eluemunor, Jermaine	85	Bell, Kenny WR
74	Hurst, James G/T	95	Lewis-Moore, Kapron DT
76	Shakir, Maurquice		
77	Howard, Austin		SERVE / INJURED (15)
79	Stanley, Ronnie	6	White, Tim WR
		22	Smith, Jimmy CB
	CONDARY (9)	25	Young, Tavon CB
21	Webb, Lardarius DB/RS	30	Dixon, Kenneth RB
23	Jefferson, Tony S	35	Boykin, Brandon CB
24	Carr, Brandon CB	43	Hill, Jaylen CB
26	Canady, Maurice CB	50	McClellan, Albert LB
29	Humphrey, Marlon CB	53	Bradley, Bam
32	Weddle, Eric	60	Kublanow, Brandon
36	Clark, Chuck	65	Siragusa, Nico G
38	Jean-Baptiste, Stanley CB	67	Nembot, Stephane
41	Levine Sr., Anthony DB/LB	72	Lewis, Alex G/T
	·	73	Yanda, Marshal G/T
<u>SP</u> E	CIALISTS (3)	80	Gillmore, Crockett TE
4	Koch, Sam	96	Urban, Brent DE
9	Tucker, Justin		•
46	Cox, Morgan LS		

2017 COACHING STAFF

	John Harbaugh	Head Coach
l	Jerry Rosburg Special Teams Coordinator	/ Associate Head Coach
l	Marty Mornhinweg Offensive Coordinator	r / Quarterbacks Coach
l	Dean Pees	Defensive Coordinator
l	Richard AnguloAs	ssistant Offensive Line
ı	Juney Barnett Strength	& Conditioning Coach
ı	Andy Bischoff	Offensive Assistant
ı	Randy Brown	Specialists Coach
	Joe Cullen	Defensive Line Coach
	Joe D'Alessandris	Offensive Line Coach
I	Bobby Engram'	Wide Receivers Coach



DEPTH CHART

Updated by Ravens PR staff on Dec. 26

0	F	F	Е	N	S	l

WR	10	Chris Moore	12	Michael Campanaro				
WR	17	Mike Wallace	11	Breshad Perriman				
WR	18	Jeremy Maclin*	16	Quincy Adeboyejo				
LT	79	Ronnie Stanley	74	James Hurst				
LG	74	James Hurst	61	Luke Bowanko	70	Andrew Donnal		
С	66	Ryan Jensen	61	Luke Bowanko				
RG	68	Matt Skura	61	Luke Bowanko	<u>71</u>	Jermaine Eluemunor		
RT	77	Austin Howard	74	James Hurst	<u>76</u>	Maurquice Shakir		
TE	82	Benjamin Watson	86	Nick Boyle	87	Maxx Williams	88	Vince Mayle
QB	5	Joe Flacco	15	Ryan Mallett				
RB	34	Alex Collins	39	Danny Woodhead	37	Javorius Allen	28	Terrance West
							<u>42</u>	Patrick Ricard (FB)

DEFENSE

DT	98	Brandon Williams	69	Willie Henry		
NT	97	Michael Pierce	<u>93</u>	Chris Wormley	<u>42</u>	Patrick Ricard
DE	94	Carl Davis	92	Bronson Kaufusi		
RUSH	55	Terrell Suggs	90	Za'Darius Smith	<u>56</u>	<u>Tim Williams</u>
MLB	57	C.J. Mosley	58	Steven Johnson		
WLB	48	Patrick Onwuasor	51	Kamalei Correa		
SLB	99	Matthew Judon	<u>54</u>	Tyus Bowser		
LCB	24	Brandon Carr	38	Stanley Jean-Baptiste		
SS	23	Tony Jefferson	41	Anthony Levine Sr.		
FS	32	Eric Weddle	21	Lardarius Webb	<u>36</u>	Chuck Clark
RCB	<u>29</u>	Marlon Humphrey	26	Maurice Canady		

SPECIAL TEAMS

Р	4	Sam Koch		
K	9	Justin Tucker		
Н	4	Sam Koch		
LS	46	Morgan Cox		
KOR	10	Chris Moore	12	Michael Campanaro
PR	12	Michael Campanaro	21	Lardarius Webb

21 Lardarius Webb

Injured* **Rookies Underlined**

PRONUNCIATION GUIDE

34 Alex Collins

PLAYERS: Quincy Adeboyejo (add-ah-BOY-joe); Javorius Allen (juh-VAR-us); Luke Bowanko (boh-WAIN-koh); Michael Campanaro (camp-ah-NAIR-oh); Maurice Canady (CAN-uh-dee); Kamalei Correa (KAH-mah-lay, corr-A-uh); Jermaine Eluemunor (EE-lew-mun-or); Dieugot Joseph (jeh-GO); Matthew Judon (JOO-don); Bronson Kaufusi (cow-FOO-see); Sam Koch (Cook); Anthony Levine Sr. (luh-VEEN); Vince Mayle (MAY-lee); Stephane Nembot (steff-ON, NAME-bot); Patrick Onwuasor (o-WAH-so); Za'Darius Smith (zuh-DARE-ee-us); Lardarius Webb (lahr-DARE-eeus); Marshal Yanda (YAWN-da); Tavon Young (TAY-von); COACHES: Richard Angulo (an-GOO-low); Andy Bischoff (BISH-off); Joe D'Alessandris (dell-ah-SAN-dress); Marty Mornhinweg (MORNING-wig); Craig Ver Steeg (ver-STEGG)



HOW THE RAVENS ARE BUILT

PAVER		BY YEAR SIGNED		BY DRAF	T ROUND	
P. Sum Kuch Go.	YEAR	PLAYER	ACQ.	1st ROUND (8)	TEAM	YEAR
P.Sam Kock P.S	2003	OLB Terrell Suggs	D1a			
Martin Machin Middle Mid	2006	P Sam Koch	D6a			
2006 GB In Fisco D In Landarius Webb D I				T		
2010 Di Lardarius Webb		• • • • • • • • • • • • • • • • • • • •		CB Jimmy Smith [Injured Reserve]		
2010 E. Morgani Cox Part	2008	QB Joe Flacco	D1			
2010 LS Morgan Cox	2009	DB Lardarius Webb	D3			
1.5 Albert McCelon Injured Reserve 0.01 1.0	2010	LS Morgan Cox	RFA			
2012 2018 Anthony Levine S: F.A. Cit Stanley Learn-laplists New Orleans 2014 Cit Stanley Learn-laplists New Orleans 2017 Cit Stanley Learn-laplists New Orleans 2018 Cit S		LB Albert McClellan [Injured Reserve]	RFA			, ,
2012 Self-lik Anthony Levine Sc. F.A. Stanley Jean-Haghstee Revo Orieans 2014	2011	CB Jimmy Smith [Injured Reserve]	D1		Can Diago	2007
March Marc	2012	DR/IR Anthony Levine Sr	FΛ			
2015 OF Ryan Henen	2012	· · · · · · · · · · · · · · · · · · ·				
Discrimed no Williams	2012					
2014 Part Condert Gilmore Injured Reserve	2013	• •		OLB Tyus Bowser	Baitimore	2017
Teacher Collmare (Injured Reserve)	2014			3rd ROUND (9)		
Dispute Hurst BFA Cliffs Lardarius Webb Baltimore 2010 DE Brent Urbon [Injured Reserve] D4	2014	·				
B. C.J. Mosley D1						
DE Brent Virbon Injured Reserve 0-46 7						
2015 RB Invortius Allen		•				
TE Nick Boyle	2015	• • • • • •	D4h			2014
DT Carl Davis	2015					
QB Ryan Mallett		·				
WR Breshad Perriman						
RB Terrance West		• •				
TE Max Williams		OLB Za'Darius Smith	D4a			
2016 C. Maurice Canady		RB Terrance West	FA		01:11-1-1-1:1-	2012
2015 CB Maurice Canady		TE Maxx Williams	D2			
OLB Kamlele Correa D.2 G/T Andrew Donnal St. Louis 2015 RB Kenneth Dixon Injured Reserve D4d D4d D1d D2d D2d D7 Willie Henry D4d D8 Andthew Judon D5 D7 Willie Henry D4d D8 Andthew Judon D5 D7 Willie Henry Baltimore 2016 D7 Willie Willie Willie D7 Willie Willie D7 Willie	2016	CB Maurice Canady	D6b			
Discription		·		G/T Andrew Donnal	St. Louis	
DT Willie Henry		RB Kenneth Dixon [Injured Reserve]	D4e			
Biltimore 2016 Biltimore 2016 G/T Alex Lewis Injured Reserve Boltimore 2016 G/T Alex Lewis Injured Reserve WAV (DA) CB Town Young Injured Reserve Boltimore 2016 CB Town Young Injured Reserve Boltimore 2017 CB Benadon Carr Kansas City 2008 CB Brandon Carr CB Brando		•				
DE Bronson Kaufus G/T Alex Lewis [Injured Reserve]						
TE Vince Mayle				G/T Alex Lewis [Injured Reserve]		
WR Chris Moore						
T. Stephane Nembot [Injured Reserve]		•				
ILB Patrick Onwusor RFA Sth ROUND (5) Thicked Pierce RFA FA FA FA FA FA FA F				G Wico Sirugusu [injureu Keserve]	Duitimore	2017
DT Michael Pierce				5th ROUND (5)		
Seattle Colins						
Trick Minime Stanley Minime Wallace FA Factor		G/C Matt Skura	FA			
WR Mike Wallace FA TE Benjamin Watson UFA (ND) S Eric Weddle UFA (SD) S Eric Weddle UFA (SD) CB Tavon Young [injured Reserve] D4a D4a D4a D1a		•				
S Eric Weddle						
2017 WR Quincy Adeboyejo RFA C Luke Bowanko TR (Jax.) C Luke Bowanko TR (Jax.) C Luke Bowanko TR (Jax.) C B Brandon Boykin [Injured Reserve] UFA (Chi.) LB Bam Bradley [Injured Reserve] WFA (Chi.) S Chuck Clark D6 G T Andrew Donnal WAV (LAR) G J Javien Hill [Injured Reserve] RFA CB Javien Hill [Injured Reserve] RFA CB Maurice Canady Baltimore 2016 CB Warnice Canady Baltimore 2016 CB Maurice Can			, ,	(-)		
WR Quincy Adeboyejo C Luke Bowanko C Baltimore C 2016 C Marlon Homphrey C B Brandon Carr C B Brandon Carr C B Brandon Carr C B Brandon Carr C B C C C C C C C C C C C C C C C C C C				, ,	Paltimoro	2006
2017 WR Quincy Adeboyejo CLuke Bowanko OLB Tyus Bowser OLB Time Wall Injured Reserve OLB Time Wall Injured Reserve OLB Marlon Humphrey OLB Time Walliams OLB Tyus Bowser OLB Time Walliams OLB Tyus Bowser OLB Time Walliams OLB Tyus Bowser OLB Time Walliams OLI Walliams OLI Ke Bowanko C Luke Bowanko C B Maurice Canady Baltimore OLI Walliams OLI Ke B Maurice Canady Baltimore OLI Walliams O						
OLB Tyus Bowser CB Brandon Boykin [Injured Reserve] LB Bam Bradley [Injured Reserve] CB Brandon Carr CB CHuck Clark	2017			,		
CB Brandon Boykin [Injured Reserve] LB Barn Bradley [Injured Reserve] CB Brandon Carr SChuck Clark CB RB Alex Collins GJ FA GJT Andrew Donnal GJ Jermaine Eluemunor CB Joylen Hill [Injured Reserve] CB Marlon Humphrey CB Stanley Jean-Baptiste ST Tony Jefferson LB Steven Johnson LB Steven Johnson CJ CB Tony Jefferson CJ CB Marlon Humphrey CJ CB Stanley Jean-Baptiste CJ CB Jean-Baptiste CJ CB Stanley Jean-Baptiste CJ CB Jaylen Hill [Injured Reserve] CJ Jaylen Hill [Injured Reserve				,		
The Nound (1) The Nound (1		•		S Chuck Clark	Baltimore	2017
CB Brandon Carr S Chuck Clark S Chuck Clark RB Alex Collins G/T Andrew Donnal G Jermaine Eluemunor G Jermaine Eluemunor CB Jaylen Hill [Injured Reserve] CB Stanley Jean-Baptiste S Tony Jefferson JUFA (Ari.) ILB Steven Johnson G/C Brandon Kublanow [Injured Reserve] WR/ARS Michael Campanaro Baltimore 2014 WR/RS Michael Campanaro Baltimore WR/PS Michael Campanaro WR/PS Michael Campanaro Baltimore WR/PS Michael Campanary WR/PS Michael Campanaro WR/PS Michael Campanary WR/PS Michael				7th ROUND (1)		
S Chuck Clark RB Alex Collins RB Alex Collins G/T Andrew Donnal G Jermaine Eluemunor G Jermaine Eluemunor CB Jaylen Hill [Injured Reserve] T Austin Howard CB Marlon Humphrey CB Stanley Jean-Baptiste S Tony Jefferson G/C Brandon Kublanow [Injured Reserve] WR Jeremy Maclin FB/DL Patrick Ricard G Maurquice Shakir G Nice Siragusa [Injured Reserve] WR Danny Woodhead NY Jets 2009 LB Mannony Levine Sr. Green Bay 2010 DB Anthony Levine Sr. Green Bay 2010 LB Althony Levine Sr. Green Bay 2010 LB Steven Johnson Denver 2012 LS Tony Jefferson Arizona 2013 OL James Hurst DI Michael Pierce Baltimore 2016 LB Patrick Onwuasor Baltimore 2016 G/C Matt Skura Baltimore 2017 WR Tim White [Injured Reserve] Baltimore 2017 CB Jaylen Hill [Inj					Baltimore	2014
RB Alex Collins G/T Andrew Donnal G/T Andrew Donnal G Jermaine Eluemunor D5 CB Jaylen Hill [Injured Reserve] T Austin Howard CB Marlon Humphrey D1 CB Stanley Jean-Baptiste S Tony Jefferson ILB Steven Johnson G/C Brandon Kublanow [Injured Reserve] WR Jeremy Maclin FB/DL Patrick Ricard G Maurquice Shakir G Maurquice Shakir RB Danny Woodhead NY Jets 2009 RB Danny Woodhead NY Jets 2010 RB Danny Woodhead						
G/T Andrew Donnal G Jermaine Eluemunor G Jermaine Eluemunor CB Jaylen Hill [Injured Reserve] RFA T Austin Howard CB Marlon Humphrey D1 CB Stanley Jean-Baptiste S Tony Jefferson ILB Steven Johnson G/C Brandon Kublanow [Injured Reserve] WR Jeremy Maclin FB/DL Patrick Ricard G Maurquice Shakir G Maurquice Shakir G Mac Siragusa [Injured Reserve] WR Tim White [Injured Reserve] WR Danny Woodhead UFA (SD) RB Danny Woodhead WAV (LAR) D5 D5 BAnthony Levine Sr. Green Bay 2010 DB Anthony Levine Sr. Green Bay 2010 DB Athony Levine Sr. Green Bay 2010 DB Anthony Levine Sr. Gren Bay 2010 DB Anthony Levine Sp. Coll Daltimore Coll				` '	NIV Lote	2000
G Jermaine Eluemunor CB Jaylen Hill [Injured Reserve] T Austin Howard CB Marlon Humphrey CB Stanley Jean-Baptiste S Tony Jefferson ILB Steven Johnson G/C Brandon Kublanow [Injured Reserve] WR Jeremy Maclin FB/DL Patrick Ricard G Maurquice Shakir G Maurquice Shakir G Maurquice Shakir WR Tim White [Injured Reserve] WR Tim White [Injured Reserve] WR Danny Woodhead D DB Anthony Levine Sr. Green Bay 2010 T Austin Howard Philadelphia 2010 ILB Albert McClellan [Injured Reserve] Baltimore 2016 G/C Matt Skura Baltimore 2017 WR Quincy Adeboyejo Baltimore 2017 G/C Brandon Kublanow [Injured Reserve] Baltimore 2017 G/C Brandon Kublanow [Injured Reserve] Baltimore 2017 G/C Brandon K		G/T Andrew Donnal	WAV (LAR)			
T Austin Howard CB Marlon Humphrey CB Stanley Jean-Baptiste S Tony Jefferson LLB Steven Johnson LLB Steven Johnson G/C Brandon Kublanow [Injured Reserve] WR Jeremy Maclin FB/DL Patrick Ricard G Maurquice Shakir G Nice Siragusa [Injured Reserve] WR Tim White [Injured Reserve] WR Tim White [Injured Reserve] WR Danny Woodhead LB Albert McClellan [Injured Reserve] LB Albert McClellan [Injured Reserve] Baltimore 2010 K Justin Tucker Baltimore 2013 OL James Hurst Baltimore 2016 LLB Patrick Onwuasor Baltimore 2016 G/C Matt Skura Baltimore 2016 WR Quincy Adeboyejo Baltimore 2017 CB Jaylen Hill [Injured Reserve] Baltimore 2017 CB Jayl		G Jermaine Eluemunor				
CB Marlon Humphrey CB Stanley Jean-Baptiste S Tony Jefferson UB Steven Johnson UFA (Ari.) ILB Steven Johnson FA G/C Brandon Kublanow [Injured Reserve] WR Jeremy Maclin FB/DL Patrick Ricard G Maurquice Shakir G Maurquice Shakir G Mice Siragusa [Injured Reserve] WR Tim White [Injured Reserve] WR Tim White [Injured Reserve] RB Danny Woodhead UFA (SD) ILB Steven Johnson Denver 2012 K Justin Tucker B Baltimore 2013 OL James Hurst T Stephane Nembot [Injured Reserve] B Baltimore 2016 ILB Patrick Onwuasor B Baltimore 2016 G/C Matt Skura B Baltimore 2017 CB Jaylen Hill [Injured Reserve] B Baltimore 2017 G Maurquice Shakir B Baltimore 2017 G Maurquice Shakir B Baltimore 2017 G Maurquice Shakir B Danny Woodhead UFA (SD) G Maurquice Shakir B Danny Woodhead UFA (SD) G Maurquice Shakir B Baltimore 2017		CB Jaylen Hill [Injured Reserve]	RFA		Philadelphia	
CB Stanley Jean-Baptiste S Tony Jefferson UFA (Ari.) ILB Steven Johnson G/C Brandon Kublanow [Injured Reserve] WR Jeremy Maclin FB/DL Patrick Ricard G Maurquice Shakir G Maurquice Shakir G Nice Siragusa [Injured Reserve] WR Tim White [Injured Reserve] WR Tim White [Injured Reserve] WR Tim White [Injured Reserve] RB Danny Woodhead WS Jean-Baptiste FA K Justin Tucker S Tony Jefferson Arizona 2013 OL James Hurst T Stephane Nembot [Injured Reserve] Baltimore 2016 ILB Patrick Onwuasor Baltimore 2016 G/C Matt Skura Baltimore 2017 WR Quincy Adeboyejo Baltimore 2017 CB Jaylen Hill [Injured Reserve] Baltimore 2017 G/C Brandon Kublanow [Injured Reserve] Baltimore 2017						
S Tony Jefferson ILB Steven Johnson G/C Brandon Kublanow [Injured Reserve] WR Jeremy Maclin FB HZ G Maurquice Shakir G Nice Siragusa [Injured Reserve] WR Tim White [Injured Reserve] OLB Tim Williams RB Danny Woodhead WIFA (SD) S Tony Jefferson Arizona 2013 OL James Hurst Baltimore 2016 ILB Patrick Onwuasor Baltimore 2016 G/C Matt Skura Baltimore 2016 WR Quincy Adeboyejo Baltimore 2017 CB Jaylen Hill [Injured Reserve] Baltimore 2017 G/C Brandon Kublanow [Injured Reserve] Baltimore 2017		· ·				
ILB Steven Johnson G/C Brandon Kublanow [Injured Reserve] WR Jeremy Maclin FB PA Patrick Ricard G Maurquice Shakir G Nice Siragusa [Injured Reserve] WR Tim White [Injured Reserve] WR Tim White [Injured Reserve] OL James Hurst T Stephane Nembot [Injured Reserve] Baltimore 2016 DT Michael Pierce Baltimore 2016 G/C Matt Skura Baltimore 2016 WR Quincy Adeboyejo Baltimore 2017 WR Quincy Adeboyejo Baltimore 2017 CB Jaylen Hill [Injured Reserve] Baltimore 2017 CB Jaylen Hurst CB Jaylen Hurs						
A continue Continu		•		OL James Hurst	Baltimore	2014
WR Jeremy Maclin FA FB/DL Patrick Ricard FB/DL Patr						
FB/DL Patrick Ricard RFA G/C Matt Skura Baltimore 2016 G Maurquice Shakir RFA G WR Quincy Adeboyejo Baltimore 2017 G Nice Siragusa [Injured Reserve] D4 LB Bam Bradley [Injured Reserve] Baltimore 2017 WR Tim White [Injured Reserve] RFA OLB Tim Williams D3b RB Danny Woodhead UFA (SD) RB Danny Woodhead UFA (SD) G/C Matt Skura Baltimore 2017 CB Jaylen Hill [Injured Reserve] Baltimore 2017 G/C Brandon Kublanow [Injured Reserve] Baltimore 2017 G/C Maurquice Shakir Baltimore 2017 G Maurquice Shakir Baltimore 2017						
G Maurquice Shakir G Nice Siragusa [Injured Reserve] WR Tim White [Injured Reserve] OLB Tim Williams RB Danny Woodhead UFA (SD) G Maurquice Shakir RFA WR Quincy Adeboyejo Baltimore 2017 LB Bam Bradley [Injured Reserve] Baltimore 2017 CB Jaylen Hill [Injured Reserve] Baltimore 2017 G/C Brandon Kublanow [Injured Reserve] Baltimore 2017		•				
G Nice Siragusa [Injured Reserve] WR Tim White [Injured Reserve] OLB Tim Williams D3b RB Danny Woodhead UFA (SD) RB Danny Woodhead UFA (SD) G Nice Siragusa [Injured Reserve] RFA CB Jaylen Hill [Injured Reserve] Baltimore 2017 G/C Brandon Kublanow [Injured Reserve] Baltimore 2017 FB/DL Patrick Ricard G Maurquice Shakir Baltimore 2017				WR Quincy Adeboyejo		
WR Tim White [Injured Reserve] RFA OLB Tim Williams D3b RB Danny Woodhead UFA (SD) G Maurquice Shakir Baltimore 2017 G Maurquice Shakir Baltimore 2017		· · · · · · · · · · · · · · · · · · ·		LB Bam Bradley [Injured Reserve]	Baltimore	2017
RB Danny Woodhead UFA (SD) FB/DL Patrick Ricard Baltimore 2017 G Maurquice Shakir Baltimore 2017			RFA			
RB Danny Woodnead UFA (SD) G Maurquice Shakir Baltimore 2017						
		· · · · · · · · · · · · · · · · · · ·				
		DE Chris Wormley	D3a			2017



PARTICIPATION CHART

			*	_		ij	ė	<u>.ei</u>			on.				ΰ	غ	REC	ULAF TOT	SEAS	ON
	at Cin.	vs. Cle.	at Jax.*	vs. Pit.	at Oak	10/15 vs. Chi	at Min.	vs. Mia	at Ten	at GB	vs. Hou	vs. Det.	12/10 at Pit.	12/17 at Cle.	12/23 vs. Ind.	vs. Cin.	ED	Ω.		TIVE
Player	9/10 8	9/17 \	9/24 a	10/1	10/8	10/15	10/22	10/26 vs.	11/5	11/19 at	11/27	12/3 \	12/10	12/17	12/23	12/31 vs.	GAMES	GAMES	DID NOT PLAY	INACTIVE
Adeboyejo, Quincy Allen, Javorius	PS X	PS X	PS X	PS X	PS X	PS X	PS X	PS X	PS X	PS X	PS X	PS X	PS X	PS X	PS X		0 15	0	0	0
Bell, Kenny	NOR	NOR	NOR	NOR	NOR	NOR	NOR	PS	PS	PS	PS	PS	PS	PS	PS		0	0	0	0
Bergstrom, Tony Bowanko, Luke	X	X	INA X	INA X	INA X	X	X	NOR X	NOR X	NOR LG	NOR X	NOR X	NOR X	NOR X	NOR X		4 15	1	0	<u>3</u>
Bowser, Tyus	Χ	Χ	Х	Х	Х	Χ	Х	Х	Χ	Х	Χ	Χ	Χ	Χ	Χ		15	0	0	0
Boykin, Brandon Boyle, Nick	IR TE	IR X	IR TE	IR TE	IR TE	IR TE	IR TE	IR TE	IR INA	IR TE	IR X	IR TE	IR X	IR TE	IR TE		0 14	0 11	0	0 1
Bradley, Bam Campanaro, Michael	X	X	IR X	IR X	IR X	IR X	IR X	IR INA	IR INA	IR X	IR INA	IR X	IR X	IR X	IR X		12	0	0	3
Canady, Maurice	IR	IR	IR	IR	IR	IR	IR	IR	Χ	CB	Χ	Χ	Χ	Χ	Χ		7	1	0	0
Carr, Brandon Clark, Chuck	LCB X	LCB X	LCB X	LCB X	LCB X	LCB X	LCB X	LCB X	LCB INA	LCB X	LCB X	LCB X	LCB X	LCB X	LCB X		15 14	15 0	0	1
Collins, Alex Correa, Kamalei	PS WLB	X WLB	X	RB WLB	X	RB X	RB X	RB X	RB X	RB X	RB X	RB X	RB X	RB X	RB X		14 15	11 3	0	0
Cox, Morgan	Χ	Χ	Х	Х	Х	Х	Х	Х	Х	Х	Χ	Χ	Χ	Χ	Χ		15	0	0	0
Crockett, John Daniel, Robertson	NOR NOR	NOR NOR	PS NOR	PS NOR	PS NOR	PS NOR	PS NOR	PS NOR	PS NOR	PS NOR	PS NOR	PS NOR	PS PS	PS PS	PS PS		0	0	0	0
Davis, Carl	Х	Χ	Χ	DT	DT	INA	Х	DE	DE	Х	DE	DE	DE	DE	DE		14	9	0	1
Dixon, Kenneth Donnal, Andrew	IR NOR	IR NOR	IR NOR	IR NOR	IR NOR	IR NOR	IR NOR	IR NOR	IR NOR	IR DNP	IR X	IR X	IR X	IR X	IR X		<u>0</u>	0	0 1	0
Escobar, Gavin Eluemunor, Jermaine	NOR INA	NOR INA	NOR X	NOR X	NOR X	NOR RG	NOR RG	X	X	NOR X	NOR INA	NOR INA	NOR INA	NOR INA	NOR INA		2 8	0	0	7
Flacco, Joe	QB	QB	QB	QB	QB	QB	QB	QB	QB	QB	QB	QB	QB	QB	QB		15	15	0	0
Freeny, Jonathan Gillmore, Crockett	NOR IR	NOR IR	NOR IR	X IR	X IR	X IR	NOR IR	NOR IR	NOR IR	NOR IR	NOR IR	NOR IR	NOR IR	NOR IR	NOR IR		3 0	0	0	0
Grigsby, Nicholas	NOR	NOR	PS	PS	PS	PS	PS	PS	PS	PS	PS	NOR	NOR	NOR	NOR		0	0	0	0
Henry, Willie Hill, Jaylen	INA	INA	INA	X INA	X INA	DT INA	X	X	X	DT INA	INA	INA	X	X	X		13 6	0	0	9
Holmes, Gabe Howard, Austin	NOR RT	NOR RT	NOR RT	NOR RT	PS RT	PS RT	PS RT	NOR RT	NOR RT	NOR RT	NOR RT	NOR RT	NOR RT	NOR RT	NOR RT		0 15	0 15	0	0
Humphrey, Marlon	Χ	Χ	Χ	Χ	DB	Χ	Х	Х	Х	Χ	Χ	Χ	RCB	RCB	RCB		15	4	0	0
Hurst, James Jean-Baptiste, Stanley	LG NOR	LG NOR	LG NOR	LG NOR	LG PS	LG PS	LG PS	LG PS	LG PS	LT PS	LG PS	LG PS	LG INA	LG INA	LG INA		15 0	15 0	0	3
Jefferson, Tony	SS	SS	SS	SS	SS C	SS	SS	SS	SS	SS	SS	SS	SS	SS	SS		15	15	0	0
Jensen, Ryan Johnson, Steven	C NOR	C NOR	C NOR	C NOR	NOR	C NOR	C X	C X	C X	C X	X	X	X	C X	X		15 9	15 0	0	0
Joseph, Dieugot Judon, Matthew	NOR SLB	NOR SLB	INA X	INA SLB	INA X	PS SLB	PS SLB	PS SLB	PS SLB	PS X	PS SLB	PS SLB	PS SLB	PS SLB	PS SLB		0 15	12	0	3 0
Kaufusi, Bronson	INA	INA	INA	DE	INA	Х	Х	INA	INA	INA	INA	INA	INA	INA	INA		3	1	0	12
King, Jason Koch, Sam	NOR X	NOR X	NOR X	NOR X	NOR X	NOR X	NOR X	NOR X	PS X	NOR X	NOR X	NOR X	NOR X	NOR X	NOR X		0 15	0	0	0
Kouandjio, Arie Kublanow, Brandon	NOR IR	NOR IR	PS IR	PS IR	PS IR	PS IR	PS IR	PS IR	NOR IR	NOR IR	NOR IR	NOR IR	NOR IR	NOR IR	NOR IR		0	0	0	0
Langford, Jeremy	PS	NOR	IR	NOR	NOR	NOR	NOR	NOR	NOR	NOR	NOR	NOR	NOR	NOR	NOR		0	0	0	0
Levine Sr., Anthony Lewis, Alex	X IR	X IR	X IR	X IR	X IR	X IR	X IR	X IR	X IR	X IR	X IR	X IR	X IR	X IR	X IR		15 0	0	0	0
Lewis-Moore, Kapron	NOR	NOR	NOR PS	NOR	NOR NOR	PS NOR	PS NOR	PS NOR	PS NOR	PS NOR	PS NOR	PS NOR	PS NOR	PS NOR	PS NOR		0	0	0	0
Lokombo, Boseko Maclin, Jeremy	PS WR	PS WR	WR	NOR WR	WR	INA	INA	WR	WR	WR	WR	WR	WR	WR	INA		12	12	0	3
Malleck, Ryan Mallett, Ryan	PS DNP	NOR DNP	NOR X	PS DNP	PS DNP	NOR DNP	NOR DNP	NOR X	NOR DNP	NOR DNP	NOR DNP	NOR DNP	NOR DNP	NOR DNP	NOR DNP		2	0	13	0
Martin, Ronald	NOR	NOR	PS	PS	PS	NOR	NOR	NOR	NOR	NOR	NOR	NOR	NOR	NOR	NOR		0	0	0	0
Matthews, Chris Mayle, Vince	X	X	X	X	X	X	INA X	INA X	IR X	IR X	IR X	IR X	IR X	IR X	IR X		6 15	0	0	0
McClellan, Albert McRae, Tony	IR PS	IR X	IR X	IR X	IR X	IR X	IR NOR	IR NOR	IR NOR	IR NOR	IR NOR	IR NOR	IR NOR	IR NOR	IR NOR		0 5	0	0	0
Moore, Chris	Х	INA	Χ	INA	INA	Х	WR	Х	Х	Х	WR	Χ	Χ	Χ	WR		12	3	0	3
Moore, Steven Mosley, C.J.	NOR MLB	NOR MLB	NOR MLB	NOR MLB	NOR MLB	NOR MLB	NOR MLB	NOR MLB	PS MLB	PS MLB	PS MLB	PS MLB	PS MLB	PS MLB	PS MLB		0 15	0 15	0	0
Nembot, Stephane	IR	IR	IR	IR	IR	IR	IR	IR	IR	IR	IR	IR	IR	IR	IR		0	0	0	0
Onwuasor, Patrick Ortiz, Ricky	X PS	X PS	WLB PS	X PS	WLB NOR	WLB NOR	WLB NOR	WLB NOR	WLB NOR	WLB PS	WLB PS	WLB PS	WLB PS	WLB PS	WLB PS		15 0	12 0	0	0
Perriman, Breshad Pierce, Michael	X NT	X	X DT	X NT	X NT	WR NT	INA NT	WR NT	X NT	INA X	X NT	INA NT	INA NT	X NT	WR NT		11 15	3 13	0	4
Porter, Reggie	PS	PS	NOR	NOR	NOR	NOR	NOR	NOR	NOR	NOR	NOR	NOR	NOR	NOR	NOR		0	0	0	0
Price, Sheldon Rainey, Bobby	INA NOR	IR NOR	IR NOR	IR NOR	IR NOR	IR X	NOR X	NOR X	NOR X	NOR NOR	NOR NOR	NOR NOR	NOR NOR	NOR NOR	NOR NOR		0 4	0	0	1 0
Ricard, Patrick Sankey, Darnell	X NOR	X NOR	X NOR	X NOR	X NOR	X NOR	X NOR	X NOR	X NOR	X NOR	X NOR	X PS	X PS	X PS	X PS		15 0	0	0	0
Shakir, Maurquice		INUK				PS	PS	PS	INA	INA	INA	INA	INA	INA	INA		0	0	0	7
	PS	PS	PS	PS	PS									IR	IR		0			0
Siragusa, Nico Skura, Matt		PS IR PS	PS IR RG	IR RG	IR RG	IR INA	IR INA	IR RG	IR RG	IR RG	IR RG	IR RG	IR RG	RG	RG		11	11	0	2
Siragusa, Nico Skura, Matt Smith, Jimmy	PS IR PS RCB	IR PS RCB	IR RG RCB	IR RG RCB	IR RG RCB	IR INA RCB	IR INA RCB	IR RG RCB	RG RCB	IR RG RCB	IR RG RCB	RG RCB	RG IR	RG IR	RG IR		11 12	11 12	0	2 0
Siragusa, Nico Skura, Matt Smith, Jimmy Smith, Za'Darius Stanley, Ronnie	PS IR PS RCB X LT	IR PS RCB INA LT	IR RG RCB SLB LT	IR RG RCB X LT	IR RG RCB SLB LT	IR INA RCB X LT	IR INA RCB X LT	IR RG RCB X LT	RG RCB X LT	IR RG RCB SLB INA	IR RG RCB X LT	RG RCB X LT	RG IR INA LT	RG IR X LT	RG IR X LT		11 12 13 14	11 12 3 14	0 0 0	2 0 2
Siragusa, Nico Skura, Matt Smith, Jimmy Smith, Za'Darius Stanley, Ronnie Suggs, Terrell	PS IR PS RCB X LT RUSH	IR PS RCB INA LT RUSH	IR RG RCB SLB LT RUSH	IR RG RCB X LT RUSH	IR RG RCB SLB LT RUSH	IR INA RCB X LT RUSH	IR INA RCB X LT RUSH	IR RG RCB X LT RUSH	RG RCB X LT RUSH	IR RG RCB SLB INA RUSH	IR RG RCB X LT RUSH	RG RCB X LT RUSH	RG IR INA LT RUSH	RG IR X LT RUSH	RG IR X LT RUSH		11 12 13 14 15	11 12 3 14 15	0 0 0 0	2 0 2 1
Siragusa, Nico Skura, Matt Smith, Jimmy Smith, Za'Darius Stanley, Ronnie Suggs, Terrell Tucker, Justin Thornton, Josh	PS IR PS RCB X LT RUSH X NOR	IR PS RCB INA LT RUSH X NOR	IR RG RCB SLB LT RUSH X PS	IR RG RCB X LT RUSH X PS	IR RG RCB SLB LT RUSH X NOR	IR INA RCB X LT RUSH X NOR	IR INA RCB X LT RUSH X NOR	IR RG RCB X LT RUSH X NOR	RG RCB X LT RUSH X NOR	IR RG RCB SLB INA RUSH X NOR	IR RG RCB X LT RUSH X NOR	RG RCB X LT RUSH X NOR	RG IR INA LT RUSH X NOR	RG IR X LT RUSH X NOR	RG IR X LT RUSH X NOR		11 12 13 14 15 15	11 12 3 14 15 0	0 0 0 0 0	2 0 2 1 0 0
Siragusa, Nico Skura, Matt Smith, Jimmy Smith, Za'Darius Stanley, Ronnie Suggs, Terrell Tucker, Justin	PS IR PS RCB X LT RUSH X	IR PS RCB INA LT RUSH	IR RG RCB SLB LT RUSH	IR RG RCB X LT RUSH	IR RG RCB SLB LT RUSH	IR INA RCB X LT RUSH	IR INA RCB X LT RUSH	IR RG RCB X LT RUSH	RG RCB X LT RUSH X	IR RG RCB SLB INA RUSH	IR RG RCB X LT RUSH	RG RCB X LT RUSH X	RG IR INA LT RUSH X	RG IR X LT RUSH X	RG IR X LT RUSH X		11 12 13 14 15	11 12 3 14 15 0	0 0 0 0	2 0 2 1 0
Siragusa, Nico Skura, Matt Smith, Jimmy Smith, Za'Darius Stanley, Ronnie Suggs, Terrell Tucker, Justin Thornton, Josh Urban, Brent Wallace, Mike Watson, Benjamin	PS IR PS RCB X LT RUSH X NOR DE X TE	IR PS RCB INA LT RUSH X NOR DE WR TE	IR RG RCB SLB LT RUSH X PS DE WR TE	IR RG RCB X LT RUSH X PS IR WR TE	IR RG RCB SLB LT RUSH X NOR IR WR	IR INA RCB X LT RUSH X NOR IR WR	IR INA RCB X LT RUSH X NOR IR WR	IR RG RCB X LT RUSH X NOR IR INA TE	RG RCB X LT RUSH X NOR IR WR	IR RG RCB SLB INA RUSH X NOR IR WR	IR RG RCB X LT RUSH X NOR IR WR TE	RG RCB X LT RUSH X NOR IR WR	RG IR INA LT RUSH X NOR IR WR TE	RG IR X LT RUSH X NOR IR WR X	RG IR X LT RUSH X NOR IR WR TE		11 12 13 14 15 15 0 3 14 14	11 12 3 14 15 0 0 3 13	0 0 0 0 0 0	2 0 2 1 0 0 0 0 1 1 0
Siragusa, Nico Skura, Matt Smith, Jimmy Smith, Za'Darius Stanley, Ronnie Suggs, Terrell Tucker, Justin Thornton, Josh Urban, Brent Wallace, Mike Watson, Benjamin Webb, Lardarius Weddle, Eric	PS IR PS RCB X LT RUSH X NOR DE X TE X FS	IR PS RCB INA LT RUSH X NOR DE WR TE DB FS	IR RG RCB SLB LT RUSH X PS DE WR TE DB FS	IR RG RCB X LT RUSH X PS IR WR TE X FS	IR RG RCB SLB LT RUSH X NOR IR WR TE X FS	IR INA RCB X LT RUSH X NOR IR WR TE X FS	IR INA RCB X LT RUSH X NOR IR WR TE X FS	IR RG RCB X LT RUSH X NOR IR INA TE X FS	RG RCB X LT RUSH X NOR IR WR TE X FS	IR RG RCB SLB INA RUSH X NOR IR WR X X FS	IR RG RCB X LT RUSH X NOR IR WR TE X FS	RG RCB X LT RUSH X NOR IR WR X X FS	RG IR INA LT RUSH X NOR IR WR TE X FS	RG IR X LT RUSH X NOR IR WR X X FS	RG IR X LT RUSH X NOR IR WR TE X FS		11 12 13 14 15 15 0 3 14 15 15	11 12 3 14 15 0 0 3 13 12 2	0 0 0 0 0 0 0	2 0 2 1 0 0 0 0 0 0 0 0 0 0 0 0 0 0 0 0
Siragusa, Nico Skura, Matt Smith, Jimmy Smith, Za'Darius Stanley, Ronnie Suggs, Terrell Tucker, Justin Thornton, Josh Urban, Brent Wallace, Mike Watson, Benjamin Webb, Lardarius Weddle, Eric West, Terrance	PS IR PS RCB X LT RUSH X NOR DE X TE X FS RB	IR PS RCB INA LT RUSH X NOR DE WR TE DB FS RB	IR RG RCB SLB LT RUSH X PS DE WR TE DB FS RB	IR RG RCB X LT RUSH X PS IR WR TE X FS X	IR RG RCB SLB LT RUSH X NOR IR WR TE X FS	IR INA RCB X LT RUSH X NOR IR VR TE X FS INA	IR INA RCB X LT RUSH X NOR IR VR TE X FS INA	IR RG RCB X LT RUSH X NOR IR INA TE X FS	RG RCB X LT RUSH X NOR IR WR TE X FS	IR RG RCB SLB INA RUSH X NOR IR WR X T INA X INA	IR RG RCB X LT RUSH X NOR IR WR H X FS	RG RCB X LT RUSH X NOR IR WR X FS	RG IR INA LT RUSH X NOR IR WR TE X FS INA	RG IR X LT RUSH X NOR IR WR X X FS	RG IR X LT RUSH X NOR IR WR TE X FS		11 12 13 14 15 15 0 3 14 15 15 15 6	11 12 3 14 15 0 0 3 13 12 2 15	0 0 0 0 0 0 0 0	2 0 2 1 0 0 0 0 0 1 0 0 0 0 0 0 0 0 0 0
Siragusa, Nico Skura, Matt Smith, Jimmy Smith, Za'Darius Stanley, Ronnie Suggs, Terrell Tucker, Justin Thornton, Josh Urban, Brent Wallace, Mike Watson, Benjamin Webb, Lardarius Weddle, Efic West, Terrance Whalen, Griff White, Tim	PS RCB X LT RUSH X NOR DE X FS RB NOR	IR PS RCB INA LT RUSH X NOR DE WR TE DB FS RB NOR IR	IR RG RCB SLB LT RUSH X PS DE WR TE DB FS RB NOR	IR RG RCB X LT RUSH X PS IR WR TE X FS X NOR	IR RG RCB SLB LT RUSH X NOR IR YR TE X FS RB NOR IR	IR INA RCB X LT RUSH X NOR IR VR TE X FS INA NOR	IR INA RCB X LT RUSH X NOR IR VR TE X FS INA X IR	IR RG RCB X LT RUSH X NOR IR INA TE X FS INA X IR	RG RCB X LT RUSH X NOR IR VR TE X FS INA NOR IR	IR RG RCB SLB IINA RUSH X NOR IR X X IR X IR IR IR INA IR	RG RCB X LT RUSH X NOR IR YE X FS EA NOR IR	RG RCB X LT RUSH X NOR IR WR X FS INA NOR IR	RG IR INA LT RUSH X NOR IR WR FS INA NOR IR R FS INA NOR IR R INA INA IR R INA	RG IR X LT RUSH X NOR IR WR X X FS INA NOR IR	RG R X LT RUSH X NOR IR WR TE X FS X NOR IR		11 12 13 14 15 0 3 14 15 15 0 0 2 0	11 12 3 14 15 0 0 3 13 12 2 15 4 0	0 0 0 0 0 0 0 0 0	2 0 0 0 0 0 0 0 0 0 0 0 0 0 0 0 0 0 0 0
Siragusa, Nico Skura, Matt Smith, Jimmy Smith, Za'Darius Stanley, Ronnie Suggs, Terrell Tucker, Justin Thornton, Josh Urban, Brent Wallace, Mike Watson, Benjamin Webb, Lardarius Weddle, Eric Whalen, Griff	PS IR PS RCB X LT RUSH X NOR DE X TE X FS RB NOR	IR PS RCB INA LT RUSH X NOR DE WR TE DB FS RB NOR	IR RG RCB SLB LT RUSH X PS DE WR TE DB FS RB NOR	IR RG RCB X LT RUSH X PS IR WR TE X FS X NOR	IR RG RCB SLB LT RUSH X NOR IR VR TE X FS RB NOR	IR INA RCB X LT RUSH X NOR IR VR TE X FS INA NOR	IR INA RCB X LT RUSH X NOR IR VR TE X FS INA X	IR RG RCB X LT RUSH X NOR IR INA TE X FS INA X	RG RCB X LT RUSH X NOR IR VR TE X FS INA NOR	IR RG RCB SLB INA RUSH X NOR IR WR X X INA NOR INA NOR	RG RCB X LT RUSH X NOR IR X FS INA NOR	RG RCB X LT RUSH X NOR IR WR X FS INA NOR	RG IR INA LT RUSH X NOR IR WR TE X FS INA NOR	RG IR X LT RUSH X NOR IR WR X X FS INA NOR	RG IR X LT RUSH X NOR IR WR TE X FS X NOR		11 12 13 14 15 0 3 14 15 15 0 0 3 14 15 15 15 0 2	11 12 3 14 15 0 0 3 13 12 2 15 4	0 0 0 0 0 0 0 0 0	2 0 2 1 0 0 0 0 0 0 0 0 0 0 0 0 0 0 0 0
Siragusa, Nico Skura, Matt Smith, Jimmy Smith, Za'Darius Stanley, Ronnie Suggs, Terrell Tucker, Justin Thornton, Josh Urban, Brent Wallace, Mike Watson, Benjamin Webb, Lardarius Weddle, Eric West, Terrance Whalen, Griff White, Tim Williams, Brandon Williams, Brandon Williams, Maxx Williams, Tim	PS RCB X LT RUSH X NOR DE X FS RB NOR E DT TE INA	IR PS RCB INA LT RUSH X NOR DE WR TE DB FS RB NOR IR DT TE X	IR RG RCB SLB LT RUSH X PS DE WR TE DB FS RB NOR IR INA INA X	IR RG RCB X LT RUSH X PS IR WR TE X FS X NOR IR INA INA X	IR RG RCB SLB LT RUSH X NOR IR WR TE X FS RB NOR IR INA INA X	IR INA RCB X LT RUSH X NOR IR VR TE S INA NOR IR INA INA	IR INA RCB X LT RUSH X NOR IR WR TE X INA IR INA	IR RG RCB X LT RUSH X NOR IR INA TE X FS INA X IR DT INA INA	RG RCB X LT RUSH X NOR IR VR TE X FS INA NOR IR IR INA IR IR INA	IR RG RCB SLB INA RUSH X NOR IR WR X X INA TE INA IR IR INA IR IR INA IR	R	RG RCB X LT RST X NOR IR WX X X FS EX SOR IR LT ST	RG R R R R X R R R R R R R R R R R R R R	RG IR X LT RUSH X NOR IR WR X X FS INA NOR IR IR INA IR INA	RG R X LT RSH X NOR R W H X F X NOR S F W H X F NOR S F NOR S F NOR S F NOR S NOR NOR NOR NOR NOR NOR NOR NOR NOR NOR		11 12 13 14 15 15 0 3 14 15 15 15 15 2 0 0 11 11 10 8	11 12 3 14 15 0 0 3 13 12 2 15 4 0 0		22 22 22 22 22 23 20 00 00 00 00 00 00 00 00 00 00 00 00
Siragusa, Nico Skura, Matt Smith, Jimmy Smith, Za'Darius Stanley, Ronnie Suggs, Terrell Tucker, Justin Thornton, Josh Urban, Brent Wallace, Mike Watson, Benjamin Webb, Lardarius Weddle, Eric Whete, Tirm White, Tim Williams, Brandon Williams, Brandon	PS IR PS RCB X LT RUSH X NOR DE X FS RB NOR IR DT IE	IR PS RCB INA LT RUSH X NOR DE WR TE DB FS RB NOR IR DT TE	IR RG RCB SLB LT RUSH X PS DE WR TE DB FS RB NOR IR INA	IR RG RCB X LT RUSH X X PS IR WR TE X FS NOR IR INA INA IR PS	IR RG RCB SLB LT RUSH X NOR IR VR TE X FS RB NOR IR INA	IR INA RCB X LT RUSH NOR IR WR TE X FS INA NOR IR INA X INA IR PS	IR INA RCB X LT RUSH INA NOR IR WR TE X FS INA X IR IR INA IR IR PS	IR RG RCB X LT RUSH X NOR IR INA TE S INA X IR DT INA	RG RCB X LT RUSH X NOR IR VR TE X FS INA NOR IR TE TE TE	IR RG RCB SLB INA RUSH X NOR IR WR X IR INA TE	RGRCB X LT RUSH X NOR IR WR TE X FS INA NOR IR IR TE X FS INA NOR IR IR TE X FS INA NOR IR IR TE X FS IR TE X FS IR TE X FS IR TE X FS IR TE	RG RCB X LT RUSH X NOR IR S NOR IS NO	RG R S S S S S S S S S	RG IR X LT RUSH X NOR IR WR X X FS INA NOR IR TE	RG IR X LT RUSH X NOR IR WR H X FS X NOR IR X FS X NOR IR X FS X NOR IR X X X X X X X X X X X X X X X X X X		11 12 13 14 15 15 0 3 14 15 15 15 6 2 0 11 11 10 8	111 122 3 3 144 155 0 0 0 3 3 13 122 2 2 155 4 4 0 0 0 0 0 0 0 0 0 0 0 0 0 0 0 0 0 0		22 00 00 00 00 00 00 00 00 00 00 00 00 0
Siragusa, Nico Skura, Matt Smith, Jimmy Smith, Za'Darius Stanley, Ronnie Suggs, Terrell Tucker, Justin Thomton, Josh Urban, Brent Wallace, Mike Watson, Benjamin Webb, Lardarius Weddle, Eric West, Terrance Whalen, Griff White, Tim Williams, Brandon Williams, Brandon Williams, Tim Woodhead, Danny	PS RCB X LT LT RUSH X NOR DE X TE X FS RB NOR IR IR INA X X	IR PS RCB INA LT RUSH X NOR DE WR TE DB FS RB NOR IR DT TE X IR	IR RG RCB SLB LT RUSH X PS DE WR TE DB FS RB NOR IR INA X IR	IR RG RCB X LT RUSH X PS IR WR TE X FS X NOR IR INA INA X IR	IR RG RCB SLB LT RUSH X NOR IR WR TE TE NOR IR INA INA IR	IR INA RCB X LT RUSH X NOR IR X NOR IR X FS INA NOR IR INA INA IR	IR INA RCB X LT RUSH X NOR IR VR TE X FS INA X IR INA IR INA	IR RG RCB X LT RUSH X NOR IR INA TE X FS INA X IR IT INA IR INA IR	RG RCB X LT RUSH X NOR IR VR TE X S INA NOR IR IR INA IR	IR RG RCB SLB INA RUSH X X NOR IR X X FS INA NOR IR INA NOR IR X X X FS INA X X X X X X X X X X X X X X X X X X X	RG RCB X LT SH RCS	RG RCB X LT RST X NOR IR SK X X FS EA SOR IF X X X FS EA SOR IF X X X FS EA SOR IF X X X	RG R RA LT RS X NOR R R R R R R R R R R R R R R R R R R	RG IR X LT RUSH X NOR IR WR X X FS INA NOR IR DT TE INA X	RG R X LT R SH X NOR R WR H X F X NOR R WR H X F X NOR R X X X X X X X X X X X X X X X X X X		11 12 13 14 15 15 0 3 14 15 15 15 15 6 2 0 11 10 8	11 12 3 14 15 0 0 3 13 12 2 15 4 0 0 11 7		22 00 00 00 00 00 00 00 00 00 00 00 00 0

GAME-BY-GAME STARTERS

OFFENSE

GAME	WR	5	PC	ပ	RG	RT	2	WR	QB	RB	WB	OTER
Sept. 10 at Cincinnati	Maclin	Stanley Hurst	Hurst	Jensen	Yanda	Howard	Watson	n/a	Flacco	West	Boyle (TE)	M. Williams (TE)
Sept. 17 vs. Cleveland Maclin	Maclin	Stanley	Hurst	Jensen	Yanda	Howard	Watson	Wallace	Flacco	West	n/a	M. Williams (TE)
Sept. 24 at Jacksonville Maclin	Maclin	Stanley	Hurst	Jensen	Skura	Howard	Watson	Wallace	Flacco	West	n/a	Boyle (TE)
Oct. 1 vs. Pittsburgh	Maclin	Stanley	Hurst	Jensen	Skura	Howard	Watson	Wallace	Flacco	Collins	n/a	Boyle (TE)
Oct. 8 at Oakland	Maclin	Stanley	Hurst	Jensen	Skura	Howard	Watson	Wallace	Flacco	West	n/a	Boyle (TE)
Oct. 15 vs. Chicago	Perriman	Stanley	Hurst	Jensen	Eluemunc	Eluemunor Howard	Watson	Wallace	Flacco	Collins	n/a	Boyle (TE)
Oct. 22 at Minnesota	Moore	Stanley	Hurst	Jensen	Eluemuno	Eluemunor Howard	Watson	Wallace	Flacco	Collins	n/a	Boyle (TE)
Oct. 26 vs. Miami	Maclin	Stanley	Hurst	Jensen	Skura	Howard	Watson	Perriman	Flacco	Collins	n/a	Boyle (TE)
Nov. 5 at Tennessee	Maclin	Stanley	Hurst	Jensen	Skura	Howard	Watson	Wallace	Flacco	Collins	n/a	M. Williams (TE)
Nov. 19 at Green Bay	Maclin	Hurst	Bowank	ko Jensen	Skura	Howard	Boyle	Wallace	Flacco	Collins	n/a	M. Williams (TE)
Nov. 27 vs. Houston	Maclin	Stanley	Hurst	Jensen	Skura	Howard	Watson	Wallace	Flacco	Collins	Moore	n/a
Dec. 3 vs. Detroit	Maclin	Stanley	Hurst	Jensen	Skura	Howard	Boyle	Wallace	Flacco	Collins	n/a	M. Williams (TE)
Dec. 10 at Pittsburgh	Maclin	Stanley	Hurst	Jensen	Skura	Howard	Watson	Wallace	Flacco	Collins	n/a	M. Williams (TE)
Dec. 17 at Cleveland	Maclin	Stanley	Hurst	Jensen	Skura	Howard	Boyle	Wallace	Flacco	Collins	n/a	M. Williams (TE)
Dec. 23 vs. Indianapolis Perriman	Perriman	Stanley	Hurst	Jensen	Skura	Howard	Watson	Wallace	Flacco	Collins	Moore	n/a
Dec. 31 vs. Cincinnati												

DEFENSE

GAME	ТО	DE	¥	SAM	MIKE	WILL	RUSH		LCB	SS	FS	ОТНЕВ
Sept. 10 at. Cincinnati	B. Williams Urban	Urban	Pierce	Judon	Mosley	Correa	Suggs	J. Smith	Carr	Jefferson	Weddle	
Sept. 17 vs. Cleveland	B. Williams Urban	Urban	n/a	Judon	Mosley	Correa		J. Smith	Carr	Jefferson	Weddle	Webb (DB)
Sept. 24 at Jacksonville Pierce	Pierce	Urban	n/a	_	Mosley	Onwuasor		J. Smith	Carr	Jefferson	Weddle	Webb (DB)
Oct. 1 vs. Pittsburgh	Davis	Kaufusi Pierce	i Pierce		Mosley	Correa	Suggs		Carr	Jefferson	Weddle	n/a
Oct. 8 at Oakland	Davis	n/a	Pierce	Z. Smith	Mosley	Onwuasor	Suggs		Carr	Jefferson	Weddle	Humphrey (CB)
Oct. 15 vs. Chicago	Henry	Wormley	Wormley Pierce		Mosley	Onwuasor		J. Smith	Carr	Jefferson	Weddle	n/a
Oct. 22 at Minnesota	B. Williams Wormley Pierce	Wormley	, Pierce		Mosley	Onwuasor		J. Smith	Carr	Jefferson	Weddle	n/a
Oct. 26 vs. Miami	B. Williams Davis	Davis	Pierce		Mosley	Onwuasor	Suggs	J. Smith	Carr	Jefferson	Weddle	n/a
Nov. 5 at Tennessee	B. Williams Davis	Davis	Pierce		Mosley		Suggs	J. Smith	Carr	Jefferson	Weddle	n/a
Nov. 19 at Green Bay	B. Williams Henry	Henry	n/a		Mosley			J. Smith	Carr	Jefferson	Weddle	Canady (DB)
Nov. 27 vs. Houston	B. Williams Davis	Davis	Pierce		Mosley			J. Smith	Carr	Jefferson	Weddle	
Dec. 3 vs. Detroit	B. Williams Davis	Davis	Pierce		Mosley	Onwuasor		J. Smith	Carr	Jefferson	Weddle	
Dec. 10 at Pittsburgh	B. Williams Davis	Davis	Pierce	Judon	Mosley	Onwuasor		Humphrey Carr	Carr	Jefferson	Weddle	
Dec. 17 at Cleveland	B. Williams Davis	Davis	Pierce	Judon	Mosley	Onwuasor	Suggs	Humphrey Carr	Carr	Jefferson	Weddle	
Dec. 23 vs. Indianapolis B. Williams Davis	B. Williams	Davis	Pierce	Judon	Mosley	Onwuasor	Suggs	Humphrey Carr	Carr	Jefferson	Weddle	
Dec. 31 vs. Cincinnati												

2017 TRANSACTIONS



- Jan. 4: Signed CB Robertson Daniel to a reserve future contract.
- Jan. 31: Signed DB Otha Foster and LB Boseko Lokombo to reserve future contracts.
- March 7: Terminated the contracts of vested veterans S Kendrick Lewis and CB Shareece Wright.
- March 8: Terminated the contract of vested veteran OLB Elvis Dumervil.
- March 10: Terminated the contract of vested veteran DB Lardarius Webb;
 Signed UFAs S Tony Jefferson and RB Danny Woodhead.
- Marh 13: Re-signed unrestricted free agents DB/LB Anthony Levine Sr. and NT Brandon Williams.
- March 15: Re-signed unrestricted free agent QB Ryan Mallett; Traded C Jeremy Zuttah and a 2017 sixth-round pick (198th overall) to San Francisco in exchange for a for a 2017 sixth-round choice (186th overall).
- March 20: Signed unrestricted free agent CB Brandon Carr.
- April 4: Traded DT Timmy Jernigan and the 99th-overall selection (a thirdround compensatory choice) in the 2017 NFL Draft to the Philadelphia Eagles in exchange for the 74th pick in the 2017 draft.
- April 6: Re-signed restricted free agent WR/RS Michael Campanaro.
- April 11: Re-signed free agent DB Lardarius Webb.
- April 19: Re-signed restricted free agents T James Hurst and G/C Ryan Jensen; Re-signed exclusive rights free agent WR Chris Matthews.
- April 25: Re-signed exclusive rights free agent OLB Brennen Beyer.
- April 26: Re-signed exclusive rights free agents WR/RS Keenan Reynolds and G De'Ondre Wesley.
- May: 2 Waived LB Cavellis Luckett; Signed 2017 NFL Draft choices OLB Tyus Bowser, S Chuck Clark, G/T Jermaine Eluemunor, CB Marlon Humphrey and G Nico Siragusa; Signed rookie free agents P Kenny Allen, WR Quincy Adeboyejo, WR C.J. Board, ILB Bam Bradley, DE Omarius Bryant, CB Carlos Davis, S Daniel Henry, C Brandon Kublanow, RB Taquan Mizzell, FB Ricky Ortiz, WR Tim Patrick, ILB Donald Payne, DE Patrick Ricard, G Maurquice Shakir, QB Zach Terrell and WR Tim White.
- May 8: Re-signed restricted free agent RB Terrance West and exclusive rights free agent CB Sheldon Price; Waived DE Omarius Bryant, RB Stephen Houston and QB Zach Terrell.
- May 9: Re-signed exclusive rights free agent LB Patrick Onwuasor.
- May 12: Re-signed exclusive rights free agent LB Lamar Louis.
- May 15: Signed undrafted rookie free agents LB Randy Allen, WR Aaron Bailey, CB Jaylen Hill and T Roubbens Joseph.
- May 18: Signed 2017 NFL Draft choices OLB Tim Williams and DE Chris Wormley.
- June 5: Terminated the contract of vested veteran (failed physical) CB Kyle Arrington; Signed free agent CB Brandon Boykin and Al-Hajj Shabazz.
- June 6: Waived (injured) CB Carlos Davis, who reverted to Injured Reserve;
 Signed free agent TE Ryan Malleck.
- June 7: Terminated the contract of vested veteran TE Dennis Pitta (injury waiver); Signed free agent TE Barrett Burns.
- June 8: Waived (injury settlement) CB Carlos Davis.
- June 13: Waived TE Barrett Burns; Signed free agent WR Jeremy Maclin
- July 19: Placed WR Aaron Bailey and DE Patrick Ricard on Active/Physically Unable to Perform; Waived (injured) DB Daniel Henry, who reverted to Injured Reserve
- July 21: Placed WR/RS Michael Campanaro and CB Tavon Young on Active/ Physically Unable to Perform; Waived (injured) WR Aaron Bailey, who reverted to Injured Reserve; Signed free agents CB Reggie Porter and WR Griff Whalen
- July 24: Waived (injury settlement) DB Daniel Henry.
- July 26: Signed free agent RB Bobby Rainey; Activated DE Patrick Ricard from Active/Physically Unable to Perform.
- July 28: Placed G/C John Urschel on the Exempt/Left Squad list; Signed free agent QB David Olson; Waived (injury settlement) WR Aaron Bailey.
- July 30: Waived WR Tim Patrick and signed free agent TE Larry Donnell.
- July 31: Waived QB David Olson and signed free agent QB Josh Woodrum; Activated WR/RS Michael Campanaro from Active PUP.
- Aug. 4: Waived (injured) C Brandon Kublanow and signed rookie free agent C
 Derrick Nelson; Waived (injured) TE Crockett Gillmore and signed free agent
 T Austin Howard; Gillmore and Kublanow both reverted to Injured Reserve.
- Aug. 7: Waived (injured) CB Al-Hajj Shabazz, who reverted to Injured Reserve but then reached an injury settlement, and signed free agent CB Trevin Wade
- Aug. 14: Waived QB Dustin Vaughn and signed QB Thaddeus Lewis.
- Aug. 18: Waived (injured) WR Kenny Bell, who later reached an injury settlement, and re-signed G/C Jeremy Zuttah.
- Aug. 20: Waived LB Lamar Louis.
- Aug. 28: Signed LS Taybor Pepper.
- Sept. 1: Waived the following players: P/K Kenny Allen, LB Randy Allen, WR
 C.J. Board, G Jarrell Broxton, DB Otha Foster, T Roubbens Joseph, C Derrick
 Nelson, LS Taybor Pepper, G Jarrod Pughsley, WR/RS Keenan Reynolds, FB/
 RB Lorenzo Taliaferro and G/T De'Ondre Wesley; Terminated the contracts of
 vested veterans: TE Larry Donnell, QB Thaddeus Lewis, RB Bobby Rainey CB
 Trevin Wade, WR Griff Whalen and G/C Jeremy Zuttah; Placed RB Kenneth

- Dixon, G/T Alex Lewis, LB Albert McClellan, G Nico Siragusa, WR Tim White and CB Tavon Young on Injured Reserve; Traded a 2018 conditional seventh-round pick to Arizona in exchange for G/C Tony Bergstrom.
- Sept. 2: Waived the following players: WR Quincy Adeboyejo, LB Boseko Lokombo, TE Ryan Malleck, WR Chris Matthews, RB Taquan Mizzell, FB Ricky Ortiz, ILB Donald Payne, CB Reggie Porter, G Maurquice Shakir, G/C Matt Skura and QB Josh Woodrum; Waived (injured) OLB Brennen Beyer, CB Robertson Daniel and T Stephane Nembot (who all revertd to Injured Reserve); Placed CB Brandon Boykin on Injured Reserve; Traded an undisclosed draft pick to Jacksonville in exchange for C Luke Bowanko.
- Sept. 3: Signed the following players to the practice sqaud: WR Quincy Adeboyejo, LB Boseko Lokombo, TE Ryan Malleck, FB Ricky Ortiz, CB Reggie Porter and G Maurquice Shakir.
- Sept. 4: Placed CB Maurice Canady on Injured Reserve; Re-signed WR Chris Matthews.
- Sept. 5: Signed RB Alex Collins, CB Tony McRae and G/C Matt Skura to the practice squad.
- Sept. 6: Reached an injury settlement with OLB Brennen Beyer.
- Sept. 7 Reached an injury settlement with CB Robertson Daniel.
- Sept. 12: Waived TE Ryan Malleck from the practice squad and re-signed QB Josh Woodrum to the practice squad.
- Sept. 14: Placed RB Danny Woodhead on Injured Reserve and signed RB Jeremy Langford from the practice squad to the active roster.
- Sept. 17: Placed CB Sheldon Price on Injured Reserve and waived RB Jeremy Langford; Signed Alex Collins and CB Tony McRae from the practice sqaud to the 53-man roster.
- Sept. 18: Signed S Ronald Martin to the practice squad.
- Sept. 19: Placed LB Bam Bradley and G Marshal Yanda on Injured Reserve; Signed G/C Matt Skura from the practice sqaud and T Dieugot Joseph off Chicago's practice squad to the 53-man roster; Re-signed RB Jeremy Langford to the practice squad; Signed LB Nicholas Grigsby and G Arie Kouandjio to the practice squad.
- Sept. 20: Signed CB Josh Thornton to the practice squad after CB Reggie Porter was signed to Cleveland's active roster.
- Sept. 21: Placed RB Jeremy Langford on Practice Squad Injured Reserve and signed RB John Crockett to the practice squad.
- Sept. 26: Waived OLB Boseko Lokombo from the practice squad.
- Sept. 27: Reached an injury settlement with RB Jeremy Langford; Re-signed TE Ryan Malleck to the practice squad; Placed DE Brent Urban on Injured Reserve and signed LB Jonathan Freeny to the 53-man roster.
- Oct. 3: Placed FB Ricky Ortiz on practice squad Injured Reserve and waived CB Josh Thornton from the practice squad; Signed TE Gabe Holmes and CB Stanley Jean-Baptiste to the practice squad. (The team later reached an injury settlement with Ortiz.)
- Oct. 10: Terminated the practice squad contracts of TE Ryan Malleck and CB Ronald Martin; Waived T Dieugot Joseph; Signed DT Kapron Lewis-Moore and C Derrick Nelson to the practice squad and re-signed RB Bobby Rainey to the active roster
- Oct. 12: Terminated the practice squad contract of C Derrick Nelson and resigned T Dieugot Joseph to the practice squad.
- Oct. 17: Terminated the contract of LB Jonathan Freeny and signed free agent LB Steven Johnson.
- Oct. 19: Terminated the contract of vested veteran G Tony Bergstrom and resigned WR Griff Whalen; Terminated CB Sheldon Price from Injured Reserve.
- Oct. 21: Waived CB Tony McRae and re-signed G Tony Bergstrom to the active roster.
- Oct. 23: Terminated the contract of vested veteran G Tony Bergstrom and signed TE Gavin Escobar to the active roster.
- Oct. 24: Waived TE Gabe Holmes from the practice squad and re-signed WR Kenny Bell to the practice squad.
- Oct. 31: Terminated the contract of vested veteran WR Griff Whalen; Signed G
 Maurquice Shakir from the practice squad to the active roster; Signed G Jason
 King and T Steven Moore to the practice squad following the Shakir move and
 T Arie Kouandijo being signed to Washington's active roster on Oct. 28.
- Nov. 3: Waived (injured) WR Chris Matthews, who reverted to Injured Reserve but then reached an injury settlement, and activated CB Maurice Canady from Injured Reserve-Designated for Return.
- Nov. 13: Waived veteran RB Bobby Rainey after being awarded G/T Andrew Donnal off waivers from the LA Rams.
- Nov. 14: Waived G Jason King from the practice squad and re-signed FB Ricky Ortiz to the practice squad.
- Nov. 18: Waived TE Gavin Escobar and activated RB Danny Woodhead from Injured Reserve - Designated for Return.
- Nov. 29: Signed ILB Darnell Sankey to the practice squad after ILB Nicholas Grigsby was signed to New England's active roster.
- Dec. 5: Placed CB Jimmy Smith on Injured Reserve; Activated CB Stanley Jean-Baptiste from the practice squad to the 53-man roster and re-signed CB Robertson Daniel to the practice squad.
- Dec. 26: Placed CB Jaylen Hill on Injured Reserve; Elevated WR Quincy Adeboyejo from the practice squad to the 53-man roster; Signed CB Robert Nelson Jr. to the practice squad.

(Bold denotes first time player has joined the Ravens.)

2017 STATISTICS

		April 1990		
WON 9, LOST 6			* RUSHING	No. Yds Avg Long TD
	incinnati	55,254	Collins	192 895 4.7 50 5
	eland	70,605	Allen	148 554 3.7 37 4
,	acksonville		West	39 138 3.5 13 2
	sburgh	71,126	Flacco	25 54 2.2 25 1
	akland	54,980	Woodhead	13 53 4.1 10 0
10/08 W 30-17 at 0		70,616		5 42 8.4 19 0
	_	•	Campanaro	
	innesota	66,751	M. Williams	
10/26 W 40- 0 Miam		70,408	Wallace	1 4 4.0 4 0
	ennessee	67,322	Mayle	2 2 1.0 2t 1
	reen Bay	77,945	Rainey	1 2 2.0 2 0
11/27 W 23-16 Hous	ton	70,357	Mallett	4 -38 0 0
12/03 W 44-20 Detr	oit	70,500	C. Moore	2 -9 -4.5 -4 0
12/10 L 38-39 at P	ittsburgh	60,069	TEAM	434 1738 4.0 50 13
12/17 W 27-10 at C	leveland	56,434	OPPONENTS	405 1634 4.0 59 12
12/23 W 23-16 Indi	anapolis	70,590	* RECEIVING	No. Yds Avg Long TD
12/31 Cinc	innati		Watson	54 461 8.5 33t 4
	Balt.	Opp.	Wallace	47 708 15.1 66 3
TOTAL FIRST DOWNS	292	274	Allen	46 250 5.4 20 2
Rushing	104	82	Maclin	40 440 11.0 48t 3
Passing	157	165	Woodhead	29 184 6.3 22 0
_		27		
Penalty	31		Boyle	
3rd Down: Made/Att	71/206	77/207	Collins	21 169 8.0 37 0
3rd Down Pct.	34.5	37.2	C. Moore	17 242 14.2 30t 2
4th Down: Made/Att	9/14	5/15	Campanaro	16 137 8.6 18 1
4th Down Pct.	64.3	33.3	M. Williams	15 86 5.7 17 1
POSSESSION AVG.	30:35	29:25	Perriman	10 77 7.7 14 0
TOTAL NET YARDS	4574	4842	Rainey	5 18 3.6 12 0
Avg. Per Game	304.9	322.8	Whalen	4 23 5.8 9 0
Total Plays	980	970	Matthews	3 25 8.3 12 0
Avg. Per Play	4.7	5.0	Ricard	3 10 3.3 6t 2
NET YARDS RUSHING	1738	1634	West	2 23 11.5 15 0
Avg. Per Game	115.9	108.9	TEAM	338 3032 9.0 66 18
Total Rushes	434	405	OPPONENTS	310 3479 11.2 57 15
NET YARDS PASSING	2836	3208	* INTERCEPTIONS	No. Yds Avg Long TD
				-
Avg. Per Game	189.1	213.9	Weddle	6 85 14.2 45t 1
Sacked/Yards Lost	26/196	40/271	Carr	4 57 14.3 33 0
Gross Yards	3032	3479	J. Smith	3 58 19.3 50t 1
Att./Completions	520/338	525/310	Mosley	2 94 47.0 63t 1
Completion Pct.	65.0	59.0	Humphrey	2 33 16.5 18 0
Had Intercepted	12	22	Webb	2 10 5.0 10 0
PUNTS/AVERAGE	77/44.6	69/44.9	Bowser	1 27 27.0 27 0
NET PUNTING AVG.	77/40.5	69/40.5	Jefferson	1 13 13.0 13 0
PENALTIES/YARDS	86/702	90/747	Levine	1 8 8.0 8 0
FUMBLES/BALL LOST	19/4	20/11	TEAM	22 385 17.5 63t 3
TOUCHDOWNS	39	28	OPPONENTS	12 251 20.9 90t 1
Rushing	13	12	* PUNTING NO	o. Yds Avg Net TB In Lg B
Passing	18	15	Koch 76	5 3432 45.2 40.5 3 37 67 1
Returns	8	1	TEAM 75	7 3432 44.6 40.5 3 37 67 1
* SCORE BY PERIODS	Q1 Q2 Q3	Q4 OT PTS	OPPONENTS 69	9 3096 44.9 40.5 1 12 67 0
TEAM	46 138 59	125 0 368	* PUNT RETURNS	Ret FC Yds Avg Long TD
OPPONENTS	43 98 62	66 3 272	Campanaro	21 17 249 11.9 77t 1
	Pa-Rt K-PAT		_	2 0 22 11.0 13 0
Tucker 0 0		32/35 0 132	-	2 8 7 3.5 7 0
Allen 6 4	2 0		Whalen	1 1 2 2.0 2 0
Collins 5 5	0 0		TEAM	26 26 280 10.8 77t 1
	4 0		OPPONENTS	29 15 252 8.7 46 0
Maclin 3 0	3 0	0 18		No. Yds Avg Long TD
C. Moore 3 0	2 1		Rainey	11 338 30.7 96t 1
Wallace 3 0	3 0	0 18	C. Moore	10 222 22.2 35 0
				3 86 28.7 40 0
Campanaro 2 0	1 1		Campanaro	
Ricard 2 0	2 0	0 12	Collins	2 50 25.0 27 0
Ricard 2 0 J. Smith 2 0	2 0 0 2	0 12 0 12	Collins Mayle	2 50 25.0 27 0 2 43 21.5 29 0
Ricard 2 0	2 0	0 12 0 12	Collins	2 50 25.0 27 0
Ricard 2 0 J. Smith 2 0	2 0 0 2	0 12 0 12 0 12	Collins Mayle	2 50 25.0 27 0 2 43 21.5 29 0
Ricard 2 0 J. Smith 2 0 West 2 2	2 0 0 2 0 0	0 12 0 12 0 12	Collins Mayle TEAM OPPONENTS	2 50 25.0 27 0 2 43 21.5 29 0 28 739 26.4 96t 1
Ricard 2 0 J. Smith 2 0 West 2 2 Flacco 1 1 Mayle 1 1	2 0 0 2 0 0 0 0	0 12 0 12 0 12 0 6	Collins Mayle TEAM OPPONENTS * FIELD GOALS	2 50 25.0 27 0 2 43 21.5 29 0 28 739 26.4 96t 1 31 598 19.3 37 0
Ricard 2 0 J. Smith 2 0 West 2 2 Flacco 1 1 Mayle 1 1 Mosley 1 0	2 0 0 2 0 0 0 0 0 0 0 0	0 12 0 12 0 12 0 6 0 6	Collins Mayle TEAM OPPONENTS FIELD GOALS Tucker	2 50 25.0 27 0 2 43 21.5 29 0 28 739 26.4 96t 1 31 598 19.3 37 0 1-19 20-29 30-39 40-49 50+
Ricard 2 0 J. Smith 2 0 West 2 2 Flacco 1 1 Mayle 1 1 Mosley 1 0 Rainey 1 0	2 0 0 2 0 0 0 0 0 0 0 0 0 1	0 12 0 12 0 12 0 6 0 6 0 6	Collins Mayle TEAM OPPONENTS * FIELD GOALS Tucker TEAM	2 50 25.0 27 0 2 43 21.5 29 0 28 739 26.4 96t 1 31 598 19.3 37 0 1-19 20-29 30-39 40-49 50+ 30 7/7 10/10 10/11 5/7 30/0 7/7 10/10 10/11 5/7
Ricard 2 0 J. Smith 2 0 West 2 2 Flacco 1 1 Mayle 1 0 Rainey 1 0 Weddle 1 0	2 0 0 2 0 0 0 0 0 0 0 1 0 1	0 12 0 12 0 12 0 6 0 6 0 6	Collins Mayle TEAM OPPONENTS TUCKET TUCKET OPPONENTS TO TUCKET OPPONENTS	2 50 25.0 27 0 2 43 21.5 29 0 28 739 26.4 96t 1 31 598 19.3 37 0 1-19 20-29 30-39 40-49 50+ 0/0 7/7 10/10 10/11 5/7 0/0 5/5 9/10 10/12 3/5
Ricard 2 0 J. Smith 2 0 West 2 2 Flacco 1 1 Mayle 1 0 Mosley 1 0 Rainey 1 0 Weddle 1 0 B. Williams 1 0	2 0 0 2 0 0 0 0 0 0 0 1 0 1 0 1	0 12 0 12 0 12 0 6 0 6 0 6 0 6	Collins Mayle TEAM OPPONENTS * FIELD GOALS TUCKET TEAM OPPONENTS TOPPONENTS TOPPONENTS TUCKET: (25G,25G)(58h	2 50 25.0 27 0 2 43 21.5 29 0 28 739 26.4 96t 1 31 598 19.3 37 0 1-19 20-29 30-39 40-49 50+ 0/0 7/7 10/10 10/11 5/7 0/0 5/5 9/10 10/12 3/5 N,28G)()(62N,42G)(22G,21G,
Ricard 2 0 J. Smith 2 0 West 2 2 Flacco 1 1 Mayle 1 1 Mosley 1 0 Rainey 1 0 Weddle 1 0 B. Williams 1 0 M. Williams 1 0	2 0 0 2 0 0 0 0 0 0 0 1 0 1 0 1 0 1 1 0	0 12 0 12 0 12 0 6 0 6 0 6 0 6	Collins Mayle TEAM OPPONENTS * FIELD GOALS Tucker COPPONENTS Tucker COPPONENTS Tucker COPPONENTS Tucker: (25G,25G)(588) 44G)(27G,31G,50G)(486)	2 50 25.0 27 0 2 43 21.5 29 0 28 739 26.4 96t 1 31 598 19.3 37 0 1-19 20-29 30-39 40-49 50+ 0/0 7/7 10/10 10/11 5/7 0/0 5/5 9/10 10/12 3/5 N,28G)()(62N,42G)(22G,21G, G,57G,47G)(55G,48G,46B)(30G,
Ricard 2 0 J. Smith 2 0 West 2 2 Flacco 1 1 Mayle 1 1 Mosley 1 0 Rainey 1 0 Weddle 1 0 B. Williams 1 0 Boyle 0 0	2 0 0 2 0 0 0 0 0 0 0 1 0 1 0 1 0 1 1 0 0	0 12 0 12 0 12 0 6 0 6 0 6 0 6 0 6 0 6	Collins Mayle TEAM OPPONENTS * FIELD GOALS Tucker OPPONENTS Tucker Tucker TEAM OPPONENTS TUCKER: (25G,25G)(58N) 44G)(27G,31G,50G)(48C) 49G)(32G,39G,23G)(53C)	2 50 25.0 27 0 2 43 21.5 29 0 28 739 26.4 96t 1 31 598 19.3 37 0 1-19 20-29 30-39 40-49 50+ 0/0 7/7 10/10 10/11 5/7 0/0 5/5 9/10 10/12 3/5 N,28G)()(62N,42G)(22G,21G, 3,57G,47G)(55G,48G,46B)(30G, G,31G,49G)(38G,46G,51G)(47G)
Ricard 2 0 J. Smith 2 0 West 2 2 Flacco 1 1 Mayle 1 1 Mosley 1 0 Rainey 1 0 Weddle 1 0 B. Williams 1 0 M. Williams 1 0 Boyle 0 0 TEAM 39 13	2 0 0 2 0 0 0 0 0 0 0 1 0 1 0 1 1 0 1 1 0 0 1 8 36/36	0 12 0 12 0 12 0 6 0 6 0 6 0 6 0 6 0 6 32/35 0 368	Collins Mayle TEAM OPPONENTS * FIELD GOALS Tucker TEAM OPPONENTS Tucker: (25G,25G)(58K 44G)(27G,31G,50G)(48K 49G)(32G,39G,23G)(53G)(31G,43G)(30G,39G,36G)	2 50 25.0 27 0 2 43 21.5 29 0 28 739 26.4 96t 1 31 598 19.3 37 0 1-19 20-29 30-39 40-49 50+ 20/0 7/7 10/10 10/11 5/7 20/0 5/5 9/10 10/12 3/5 20/0 5/5 9/10 10/12 3/5
Ricard 2 0 J. Smith 2 0 West 2 2 Flacco 1 1 Mayle 1 1 Mosley 1 0 Rainey 1 0 Weddle 1 0 B. Williams 1 0 M. Williams 1 0 Boyle 0 0 TEAM 39 13 OPPONENTS 28 12	2 0 0 2 0 0 0 0 0 0 0 1 0 1 0 1 1 0 0 1 1 0 0 1 23/26	0 12 0 12 0 12 0 6 0 6 0 6 0 6 0 6 32/35 0 368 27/32 0 272	Collins Mayle TEAM OPPONENTS TUCKET (25G,25G)(58K 44G)(27G,31G,50G)(48K (31G,43G)(30G,39G,36K OPP: ()(38G)(23G,45G,	2 50 25.0 27 0 2 43 21.5 29 0 28 739 26.4 96t 1 31 598 19.3 37 0 1-19 20-29 30-39 40-49 50+ 30 7/7 10/10 10/11 5/7 30/0 7/7 10/10 10/11 5/7 30/0 5/5 9/10 10/12 3/5 30,286)()(62N,42G)(22G,21G,375,47G)(55G,48G,46B)(30G,31G,49G)(38G,46G,51G)(47G) 30,29G)(31G,49G,44N)(32G)(24G,37G,47G)(31G,49G,44N)(32G)(24G,47G)
Ricard 2 0 J. Smith 2 0 West 2 2 Flacco 1 1 Mayle 1 1 Mosley 1 0 Rainey 1 0 Weddle 1 0 Weddle 1 0 M. Williams 1 0 M. Williams 1 0 Boyle 0 0 TEAM 39 13 OPPONENTS 28 12 2-Pt Conv: Boyle, TEA	2 0 0 2 0 0 0 0 0 0 0 1 0 1 0 1 1 0 0 0 1 1 2 3 1 23/26 M 1-3, OPPO	0 12 0 12 0 0 6 0 6 0 6 0 6 0 6 0 6 232/35 0 272 NENTS 0-2	Collins Mayle TEAM OPPONENTS * FIELD GOALS Tucker TEAM OPPONENTS Tucker (5 OPPONENTS Tucker: (25G,25G)(58N 44G)(27G,31G,50G)(48C 44G)(32G,39G,23G)(53C (31G,43G)(30G,39G,36C OPP: ()(38G)(23G,45G,40G)(52G,51G,43G,43G,43G,43G,43G,43G,43G,43G,43G,43	2 50 25.0 27 0 2 43 21.5 29 0 28 739 26.4 96t 1 31 598 19.3 37 0 1-19 20-29 30-39 40-49 50+ 0/0 7/7 10/10 10/11 5/7 0/0 5/5 9/10 10/12 3/5 0/, 28G) () (62N, 42G) (22G, 21G, 3, 57G, 47G) (55G, 48G, 46B) (30G, 3, 31G, 49G) (38G, 46G, 51G) (47G) 3) 0/99G) (31G, 49G, 44N) (32G) (24G, 3, 34G, 32G) (50N) (48G) () (25G,
Ricard 2 0 J. Smith 2 0 West 2 2 Flacco 1 1 Mayle 1 1 Mosley 1 0 Rainey 1 0 Weddle 1 0 B. Williams 1 0 M. Williams 1 0 Boyle 0 0 TEAM 39 13 OPPONENTS 28 12 2-Pt Conv: Boyle, TEA SACKS: Suggs 11, Judo	2 0 0 2 0 0 0 0 0 0 0 0 1 0 1 0 1 1 0 0 0 18 8 36/36 15 1 23/26 M 1-3, OPPO n 7, Henry	0 12 0 12 0 12 0 6 0 6 0 6 0 6 0 2 32/35 0 368 27/32 0 272 NENTS 0-2	Collins Mayle TEAM OPPONENTS FIELD GOALS Tucker TEAM OPPONENTS Tucker TEAM OPPONENTS Tucker: (25G,25G)(58N 44G)(27G,31G,50G)(48C 49G)(32G,39G,23G)(53C (31G,43G)(30G,39G,36C 0PP: ()(38G)(23G,45G,43G)(52G,51G,43G,43G,36G,37G)(43N)(52G,43C)	2 50 25.0 27 0 2 43 21.5 29 0 28 739 26.4 96t 1 31 598 19.3 37 0 1-19 20-29 30-39 40-49 50+ 30 7/7 10/10 10/11 5/7 30/0 7/7 10/10 10/11 5/7 30/0 5/5 9/10 10/12 3/5 30,286)()(62N,42G)(22G,21G,375,47G)(55G,48G,46B)(30G,31G,49G)(38G,46G,51G)(47G) 30,29G)(31G,49G,44N)(32G)(24G,37G,47G)(31G,49G,44N)(32G)(24G,47G)
Ricard 2 0 J. Smith 2 0 West 2 2 Flacco 1 1 Mayle 1 1 Mosley 1 0 Rainey 1 0 Weddle 1 0 B. Williams 1 0 Boyle 0 0 TEAM 39 13 OPPONENTS 28 12 2-pt Conv: Boyle, TEA SACKS: Suggs 11, Judo Z. Smith 3.5, Bowser	2 0 0 2 0 0 0 0 0 0 1 0 1 0 1 0 1 1 0 0 0 18 8 36/36 15 1 23/26 M 1-3, OPPO n 7, Henry 3, Levine 3	0 12 0 12 0 12 0 6 0 6 0 6 0 6 0 2 32/35 0 368 27/32 0 272 NZ/TS 0-2 3.5,	Collins Mayle TEAM OPPONENTS * FIELD GOALS Tucker Tucker Tucker: (25G,25G)(58H 44G)(27G,31G,50G)(48C 49G)(32G,39G,23G)(53G 31G,43G)(30G,39G,36C OPP: ()(38G)(23G,45G,40G)(52G,51G,43G,43G,36G,37G)(43N)(52G,43G,36G,37G)(43N)(52G,43G,36G,37G)(43N)(52G,43G,36G,37G)(43N)(52G,43G,36G,37G)(43N)(52G,43G,36G,37G)(43N)(52G,43G,33G,30G)	2 50 25.0 27 0 2 43 21.5 29 0 28 739 26.4 96t 1 31 598 19.3 37 0 1-19 20-29 30-39 40-49 50+ 0/0 7/7 10/10 10/11 5/7 0/0 5/5 9/10 10/12 3/5 0/, 28G) () (62N, 42G) (22G, 21G, 3, 31G, 49G) (38G, 46G, 51G) (47G) 3) 0/, 29G) (31G, 49G, 44N) (32G) (24G, 34G, 34G, 32G) (50N) (48G) () (25G,
Ricard 2 0 J. Smith 2 0 West 2 2 Flacco 1 1 Mayle 1 1 Mosley 1 0 Rainey 1 0 Weddle 1 0 B. Williams 1 0 Boyle 0 0 TEAM 39 13 OPPONENTS 28 12 2-Pt Conv: Boyle, TEA SACKS: Suggs 11, Judo Z. Smith 3.5, Bowser Jefferson 2.5, Webb 2	2 0 0 2 0 0 0 0 0 0 0 0 1 0 1 0 1 1 0 0 1 1 0 0 1 1 23/26 M 1-3, OPPO 7, Henry 3, Levine 3	0 12 0 12 0 12 0 6 0 6 0 6 0 6 0 6 0 6 232/35 0 368 27/32 0 272 NENTS 0-2 3.5, 0 0 0 0 0 0 0 0 0 0 0 0 0 0 0 0 0 0 0	Collins Mayle TEAM OPPONENTS * FIELD GOALS Tucker TEAM OPPONENTS Tucker: (25G,25G)(58K 44G)(27G,31G,50G)(48K 49G)(32G,39G,23G)(53G (31G,43G)(30G,39G,36G COPP: ()(38G)(23G,45G,40G)(52G,51G,43G,43G,33G,37G)(43N)(52G,43G,33G,37G)(43N)(52G,43G,33G,30G)	2 50 25.0 27 0 2 43 21.5 29 0 28 739 26.4 96t 1 31 598 19.3 37 0 1-19 20-29 30-39 40-49 50+ 0/0 7/7 10/10 10/11 5/7 0/0 5/5 9/10 10/12 3/5 0/, 28G) () (62N, 42G) (22G, 21G, 3, 31G, 49G) (38G, 46G, 51G) (47G) 3) 0/, 29G) (31G, 49G, 44N) (32G) (24G, 34G, 34G, 32G) (50N) (48G) () (25G,
Ricard 2 0 J. Smith 2 0 West 2 2 Flacco 1 1 Mayle 1 1 Mosley 1 0 Rainey 1 0 Weddle 1 0 B. Williams 1 0 Boyle 0 0 TEAM 39 13 OPPONENTS 28 12 2-pt Conv: Boyle, TEA SACKS: Suggs 11, Judo Z. Smith 3.5, Bowser	2 0 0 2 0 0 0 0 0 0 0 0 1 0 1 0 1 1 0 0 1 1 0 0 1 1 23/26 M 1-3, OPPO 7, Henry 3, Levine 3	0 12 0 12 0 12 0 6 0 6 0 6 0 6 0 6 0 6 232/35 0 368 27/32 0 272 NENTS 0-2 3.5, 0 0 0 0 0 0 0 0 0 0 0 0 0 0 0 0 0 0 0	Collins Mayle TEAM OPPONENTS * FIELD GOALS Tucker TEAM OPPONENTS Tucker: (25G,25G)(58K 44G)(27G,31G,50G)(48K 49G)(32G,39G,23G)(53G (31G,43G)(30G,39G,36G COPP: ()(38G)(23G,45G,40G)(52G,51G,43G,43G,33G,37G)(43N)(52G,43G,33G,37G)(43N)(52G,43G,33G,30G)	2 50 25.0 27 0 2 43 21.5 29 0 28 739 26.4 96t 1 31 598 19.3 37 0 1-19 20-29 30-39 40-49 50+ 0/0 7/7 10/10 10/11 5/7 0/0 5/5 9/10 10/12 3/5 0/, 28G) () (62N, 42G) (22G, 21G, 3, 31G, 49G) (38G, 46G, 51G) (47G) 3) 0/, 29G) (31G, 49G, 44N) (32G) (24G, 34G, 34G, 32G) (50N) (48G) () (25G,

* PASSING	Att	Cmp	Yds	Cmp%	Yds/Att	TD	TD%	Int	Int%	Long	SK/Lost	Rating
Flacco	502	327	2938	65.1	5.85	16	3.2	12	2.4	66	26/196	81.4
Mallett	16	9	56	56.3	3.50	2	12.5	0	0.0	12	0/0	103.1
Koch	2	2	38	100.0	19.00	0	0.0	0	0.0	22	0/0	118.8
TEAM	520	338	3032	65.0	5.83	18	3.5	12	2.3	66	26/196	82.5
OPPONENTS	525	310	3479	59.0	6.63	15	2.9	22	4.2	57	40/271	71.0



2017 DEFENSIVE STATISTICS

from Press Box Stats

Name	Total	Solo	Assists	Sacks	Yds.	INT	Yds.	PD	FF	FR
Mosley, C.J.	126	91	35	1	13	2	94	7	2	3
Onwuasor, Patrick	82	60	22	1	1	0	0	2	1	1
Jefferson, Tony	74	51	23	2.5	13.5	1	13	2	1	0
Weddle, Eric	62	48	14	1	7	6	85	8	2	0
Judon, Matthew	55	47	8	7	61	0	0	2	2	1
Carr, Brandon	53	47	6	0	0	4	57	10	0	0
Pierce, Michael	47	31	16	1	5	0	0	0	0	2
Suggs, Terrell	46	35	11	11	71.5	0	0	4	4	0
Webb, Lardarius	37	35	2	2	13	2	10	4	1	0
Henry, Willie	32	23	9	3.5	23	0	0	5	0	1
Humphrey, Marlon	31	27	4	0	0	2	33	9	0	0
Smith, Jimmy	28	26	2	0	0	3	58	9	0	1
Williams, Brandon	24	15	9	0	0	0	0	1	0	1
Smith, Za'Darius	22	14	8	3.5	22	0	0	1	1	0
Levine Sr., Anthony	20	18	2	3	21	1	8	3	0	1
Davis, Carl	17	11	6	0.5	7	0	0	1	0	0
Canady, Maurice	16	12	4	0	0	0	0	1	0	0
Bowser, Tyus	9	7	2	3	13	1	27	3	0	0
Correa, Kamalei	8	6	2	0	0	0	0	1	0	0
Williams, Tim	6	5	1	0	0	0	0	0	0	0
Ricard, Patrick	5	3	2	0	0	0	0	0	0	0
Wormley, Chris	5	5	0	0	0	0	0	0	0	0
Kaufusi, Bronson	4	1	3	0	0	0	0	0	0	0
Urban, Brent	4	3	1	0	0	0	0	1	0	0
Clark, Chuck	3	3	0	0	0	0	0	1	0	0
Hill, Jaylen	1	1	0	0	0	0	0	1	0	0
Totals	817	625	192	40	271	22	385	76	14	11



2017 SPECIAL TEAMS TACKLES

Plackad

from Press Box Stats

						вюскеа
Name	Total	Solo	Assists	FF	FR	Kicks
Levine Sr., Anthony	10	6	4	0	0	0
Allen, Javorius	7	6	1	0	0	0
Clark, Chuck	7	6	1	0	0	0
Correa, Kamalei	7	4	3	0	0	0
Mayle, Vince	7	7	0	0	0	0
Matthews, Chris	4	4	0	0	0	0
Canady, Maurice	3	3	0	0	0	0
Johnson, Steven	3	2	1	0	0	0
Judon, Matthew	3	1	2	0	0	0
Tucker, Justin	3	3	0	0	0	0
Bowser, Tyus	2	2	0	0	0	0
Freeny, Jonathan	2	2	0	0	0	0
Hill, Jaylen	2	1	1	0	0	0
Onwuasor, Patrick	2	2	0	0	0	0
Webb, Lardarius	2	2	0	0	0	0
Cox, Morgan	1	1	0	0	0	0
Henry, Willie	1	1	0	0	0	0
Kaufusi, Bronson	1	1	0	0	0	0
McRae, Tony	1	1	0	0	0	0
Moore, Chris	1	1	0	0	0	0
Jefferson, Tony	0	0	0	0	0	1
Totals	69	56	13	0	0	1



2017 SINGLE-GAME BESTS

Tackles: 14 by C.J. Mosley at Pit. (12/10)

Sacks: 2 by three different players; last by Terrell Suggs vs. Hou. (11/27)

Interceptions: 1 by nine different players; last by Brandon Carr and Eric Weddle at Cle. (12/17)

Passes Defensed: 4 by Brandon Carr vs. Cle. (9/17)

Forced Fumbles: 1 by eight different players; last by Tony Jefferson and Za'Darius Smith at Cle. (12/17)

Fumble Recoveries: 1 by eight different players; last by Anthony Levine Sr. and Brandon Williams at Cle. (12/17)

Special Teams Tackles: 3 by Javorius Allen at Pit. (12/10) and Chris Matthews vs. Chi. (10/15)

BALTIMORE RAVENS 2017 REGULAR SEASON GAME BY GAME OFFENSIVE STATISTICS																
Game	9/10 at Cin.	9/17 vs. Cle.	9/24 at Jax.	10/1 vs. Pit.	10/8 at Oak.	10/15 vs. Chi.	10/22 at Min.	10/26 vs. Mia.	11/5 at Ten.	11/19 at GB	11/27 vs. Hou.	12/3 vs. Det.	12/10 at Pit.	12/17 at Cle.	12/23 vs. Ind.	12/31 vs. Ci
	20	24	7	9	30	24	16	40	20	23	23	44	38	27	23	
Points			·	_												
1st Qtr	3	7	0	0	14	0	3	7	3	0	0	3	0	3	3	
2nd Qtr	14	14	0	0	10	3	3	13	3	6	17	17	14	14	10	
3rd Qtr	3	0	0	9	0	7	3	0	0	7	0	0	17	10	3	
4th Qtr	0	3	7	0	6	14	7	20	14	10		24	7	0	7	
Overtime	0	0	0	0	0	0	0	0	0	0		0	0	0	0	
TDs (Ru-P-Ret)	1-1-0	1-2-0	0-1-0	0-1-0	2-0-1	0-0-2	0-1-0	0-2-3	0-2-0	1-1-0	2-0-0	2-2-1	3-2-0	1-1-1	0-2-0	
PATs (M/A)	2/2	3/3	1/1	0/0	3/3	1/1	1/1	4/4	2/2	2/2	2/2	5/5	5/5	3/3	2/2	
2PT Convs (M/A)	0/0	0/0	0/0	0/1	0/0	1/1	0/0	0/1	0/0	0/0	0/0	0/0	0/0	0/0	0/0	
FGs (M/A)	2/2	1/2	0/0	1/2	3/3	3/3	3/3	2/3	2/2	3/3	3/3	3/3	1/1	2/2	3/3	
Safeties	0	0	0	0	0	0	0	0	0	0	0	0	0	0	0	
First Downs	17	24	12	18	19	16	16	19	24	14	17	24	26	23	23	
Rushing	8	7	6	4	11	5	4	9	4	4	7	8	9	10	8	
Passing	5	16	4	14	8	9	10	7	19	7	7	13	13	12	13	
Penalty	4	1	2	0	0	2	2	3	1	3	3	3	4	1	2	
3rd Down Conv (M/A)	6/14	4/11	3/11	5/13	7/14	3/18	6/16	3/13	6/16	3/14	3/14	5/12	4/10	7/16	6/14	
3rd Down Conv Pct	43%	36%	27%	39%	50%	17%	38%	23%	38%	21%	21%	42%	40%	44%	43%	
4th Down Conv (M/A)	0-0	0/0	0/1	0/2	0/0	1/1	1/1	0/0	3/4	1/1	2/2	0/0	0/0	0/1	1/1	
4th Down Conv Pct	0%	0%	0%	0%	0%	100%	100%	0%	75%	100%	100%	0%	0%	0%	100%	
Total Net Yards	268	337	186	288	365	291	208	295	341	219	294	370	413	376	323	
Total Off. Plays	60	68	54	68	65	70	64	62	77	57	65	63	62	74	71	
Avg. Gain Per Play	4.5	5.0	3.4	4.2	5.6	4.2	3.3	4.8	4.4	3.8	4.5	5.9	6.7	5.1	4.5	
Net Yards Rushing	157	136	134	82	143	125	64	174	73	58	139	101	152	97	103	
Total Rushing Plays	42	32	25	15	39	26	20	40	22	26	31	27	26	31	32	
Avg. Gain Per Rush	3.7	4.3	5.4	5.5	3.7	4.8	3.2	4.4	3.3	2.2	4.5	3.7	5.8	3.1	3.2	
Net Yards Passing	111	201	52	206	222	166	144	121	268	161	155	269	261	279	220	
Times Sacked	1	2	2	4	0	3	5	0	2	3	1	0	1	1	1	
Yards Lost on Sacks	10	16	12	29	0	14	42	0	9	22	8	0	8	9	17	
Gross Yards Passing	121	217	64	235	222	180	186	121	277	183	163	269	269	288	237	
Pass Attempts	17	34	27	49	26	41	39	22	53	28	33	36	35	42	38	
Pass Completions	9	25	14	31	19	24	27	13	35	22	21	23	20	26	29	
•	52.9%	73.5%	51.9%	63.3%	73.1%	58.5%	69.2%	59.1%	66.0%	78.6%	63.6%	63.9%	57.1%	61.9%	76.3%	
Completion Pct	6.2	5.6	1.8	3.9	8.5	3.8	3.3	5.5	4.9	5.2	4.6	7.5	7.3	6.5	5.6	
Avg. Gain Per Pass	1	1	2	2	0.0	2	0.0	0.0	2	1	0	0	1	0.0	0.0	
Interceptions	1/0	1/1	1/1	3/1	1/0	1/1	3/0	1/0	1/0	1/0		1/0	2/0	0/0	2/0	
Fumbles / Fum. Lost	110	7	10	6	1/0	8	3/0	5	6	3	7	2	5	7	5	
Penalties	85	45	88	55	5	69	15	40	39	30	89	25	35	57	25	
Penalty Yards		45	7	55	3	7	6		4	7	6	5	35	57	3	
Punts	6							5								
Gross Punting Average	41.7	47.0	44.4	44.4	39	55.0	48.2	45.0	45.0	41.4	51.3	41.8	41.7	43.0	23.7	
Touchbacks	0	1	1	0	0	0	0	0	0	1	0	0	0	0	0	
Inside20	2	4	1	2	1	2	1	4	2	5	5	2	2	4	0	
Punts Blocked	0	0	0	0	0	0	0	0	0	0		0		0	0	
Net Punting Average	39.3	43	41.3	41.4	36.7	48.9	34.3		39.5	37.3		39.0	42.3	40.8		
Punt Returns	3	3	0	1	2	5	0		2			3		1	1	
Punt Return Yards	23	19	0	0	19	132	0	9	22	28		28	0	0		
Punt Return Avg.	7.7	6.3	0.0	0.0	9.5	26.4	0.0		11.0	28.0		9.3	0.0	0.0		
Fair Catches	1	1	2	1	1	2	1		1	4		2		2		
Kickoff Returns	0	0	0	4	0	5	5		1	1		3	6	0		
Kickoff Return Yards	0	0	0	96	0	191	113	26	22	35	50	80	126	0	0	
Kickoff Return Avg.	0.0	0.0	0.0	24.0	0.0	38.2	22.6	26.0	22.0	35.0	25.0	26.7	21.0	0.0	0.0	
Time of Possession	34:00	33:24	25:57	24:31	33:43	31:09	27:59	31:14	32:22	30:03	29:44	29:51	26:10	36:48	35:48	

BALTIMORE RAVENS 2017 REGULAR SEASON GAME BY GAME DEFENSIVE STATISTICS

Game	9/10 @ Cin.	9/17 vs. Cle.	9/24 @ Jax.	10/1 vs. Pit.	10/8 @ Oak.	10/15 vs. Chi.	10/22 @ Min.	10/26 vs. Mia.	11/5 vs. Ten.	11/19 @ GB	11/27 vs. Hou.	12/3 vs. Det.	12/10 @ Pit.	12/17 @ Cle.	12/23 vs. Ind.	12/31 vs. Cin.
Points	0	10	44	26	17	27	24	0	23	0	16	20	39	10	16	
1st Qtr	0	0	10	3	3	0	3	0	10	0	7	0	7	0	0	
2nd Qtr	0	7	13	16	7	10	6	0	6	0	3	0	13	10	7	
3rd Qtr	0	3	14	0	7	7	9	0	0	0	3	13	0	0	6	
4th Qtr	0	0	7	7	0	7	6	0	7	0	3	7	19	0	3	
Overtime	0	0	0	0	0	3	0	0	0	0	0	0	0	0	0	
TDs (Ru-P-Ret)	0-0-0	0-1-0	1-4-0	2-1-0	1-1-0	0-2-1	1-0-0	0-0-0	1-2-0	0-0-0	1-0-0	2-1-0	2-2-0	1-0-0	0-1-0	
PATs (M/A)	0-0	1-1	5-5	2-2	2-2	3-3	0-1	0-0	2-3	0-0	1-1	2-3	3-3	1-1	1-1	
2PT Convs (M/A)	0-0	0-0	0-0	0-1	0-0	0-0	0-0	0-0	0-0	0-0	0-0	0-0	0-1	0-0	0-0	
FGs (M/A)	0-0	1-1	3-3	2-3	1-1	2-2	6-6	0-1	1-1	0-0	3-3	0-1	4-4	1-1	3-5	
Safeties	0	0	0	0	0	0	0	0-0	0	0	0	0	0	0	0	
First Downs	14	20	24	22	15	18	17	13	14	16	20	18	31	15	17	
Rushing	3	6	7	10	7	10	5	3	3	5	4	3	6	5	5	
Passing	8	12	13	10	8	5	11	9	10	11	11	14	23	8	12	
Penalty	3	2	4	2	0	3	1	1	1	0	5	1	2	2	0	
3rd Down Conv (M/A)	4-13	2-12	3-12	7-15	6-12	5-17	7-15	4-15	3-11	4-13	6-14	4-13	12-18	5-14	5-13	
3rd Down Conv Pct	30.8%	16.7%	25%	47%	50%	29%	47%	27%	27%	31%	43%	31%	67%	36%	38%	
4th Down Conv (M/A)	0-1	1-2	2-2	0-0	0-1	0-0	0-0	0-2	0-0	1-4	0-0	0-0	0-0	0-1	1-2	
4th Down Conv Pct	0%	50%	100%	0%	0%	0%	0%	0%	0%	25%	0%	0%	0%	0%	50%	
Total Net Yards	221	386	410	381	245	342	357	196	257	265	303	372	545	266	296	
Total Off. Plays	58	66	68	73	54	75	64	66	52	67	64	61	85	58	59	
Avg. Gain Per Play	3.8	5.8	6.0	5.2	4.5	4.6	5.6	3.0	4.9	4.0	4.7	6.1	6.4	4.6	5.0	
Net Yards Rushing	77	93	166	173	108	231	169	45	71	75	66	78	59	130	93	
Total Rushing Plays	22	21	35	42	25	54	33	19	21	25	25	24	16	19	24	
Avg. Gain Per Rush	3.5	4.4	4.7	4.1	4.3	4.3	5.1	2.4	3.4	3.0	2.6	3.3	3.7	6.8	3.9	
Net Yards Passing	144	293	244	208	137	111	188	151	186	190	237	294	486	136	203	
Times Sacked	5	3	0	1	3	4	0	3	3	6	2	3	3	2	2	
Yards Lost on Sacks	26	7	0	8	22	23	0	25	32	49	15	22	20	10	12	
Gross Yards Passing	170	300	244	216	159	134	188	176	218	239	252	316	506	146	215	
Pass Attempts	31	42	33	30	26	17	31	44	28	36	37	34	66	37	33	
Pass Completions	16	20	20	18	13	9	20	25	19	21	22	27	44	20	16	
Completion Pct	51.6%	47.6%	60.6%	60.0%	50.0%	52.9%	64.5%	56.8%	67.9%	58.3%	59.5%	79.4%	66.7%	54.1%	48.5%	
Avg. Gain Per Pass	4.0	6.5	7.4	6.7	4.7	5.3	6.1	3.2	6.0	4.5	6.1	7.9	7.0	3.5	5.8	
Interceptions	4	4	0	1	0	0	1	2	1	3	2	2	0	2	0	
Fumbles / Fum. Lost	1-1	2-1	0-0	1-0	1-1	4-2	0-0	0-0	0-0	4-2	2-1	2-1	1-0	2-2	0-0	
Penalties	9	11	9	8	3	5	4	7	3	5	6	6	6	6	2	
Penalty Yards	66	65	70	60	24	44	47	43	39	53	36	45	101	35	19	
Punts	5	4	3	4	4	9	2	8	5	5	4	6	3	5	2	
Gross Punting Average	42.4	52.3	50.0	37.5	49.3	46.7	46.0	41.0	51.2	40.4	43.5	45.8	47.0	43.2	37.0	
Touchbacks	0	0	0	0	1	0	0	0	0	0	0	0	0	0	0	
Inside20	1	0	1	1	0	3	0	0	3	1	1	1	0	0	0	
Punts Blocked	0	0	0	0	0	0	0	0	0	0	0	0	0	0	0	
Net Punting Average	37.8	47.5	50.0	37.5	39.5	32.0	46.0	39.9	46.8	34.8	43.5	41.2	47.0	43.2	37.0	
Punt Returns	3	1	2	2	1	4	3	2	2	2	2	2	1	1	1	
Punt Return Yards	14	0	2	15	7	43	83	5	22	9	21	14	-2	11	8	
Punt Return Avg.	4.7	0.0	1.0	7.5	7.0	10.8	27.7	2.5	11.0	4.5	10.5	7.0	-2.0	11.0	8.0	
Fair Catches	2	1	1	1	0	0	0	0	1	2	3	2	1	1	0	
Kickoff Returns	1	1	1	2	1	5	1	1	1	2	3	2	6	3	1	
Kickoff Return Yards	11	18	12	36	31	105	20	15	4	48	67	42	78	77	34	
Kickoff Return Avg.	11.0	18.0	12.0	18.0	31.0	21.0	20.0	15.0	4.0	24.0	22.3	21.0	13.0	25.7	34.0	
Time of Possession	26:00	26:36	34:03	35:29	26:17	36:45	32:01	28:46	27:38	29:57	30:16	30:09	33:50	23:12	24:12	