WEEK 17 GAME RELEASE #AZvsSEA

Chris Melvin -Director, Media Relations Mike Helm - Manager, Media Relations Imani Suber - Media Relations Coordinator Chase Russell - Media Relations Coordinator



ARIZONA CARDINALS (7-8)

SEATTLE SEAHAWKS (9-6) CenturyLink Field | December 31, 2017 | 2:25 PM



THIS WEEK'S PREVIEW

Arizona wraps up the 2017 season this week with a road trip against division rival Seattle. It will be the second time in the last three years – and fourth time overall (2008, 2011 and 2015) - in which the Cardinals and Seahawks have met in a season finale.

The Cardinals need a victory to even their record at 8-8, and will look to play the spoiler as the Seahawks face elimination from postseason play with a defeat. Dating back to 2013, Seattle has established one of the league's best homefield advantages, compiling the second highest home win percentage in the NFL (.769) - behind only New England (.846).

During that time, the Seahawks have lost just nine home games, a total tha includes three to the Cardinals. Seattle suffered its only home defeat of the 2016 campaign to Arizona, which has a two-game road winning streak against the Seahawks and a 3-1 record at CenturyLink Field under Head Coach Bruce Arians. The Cardinals have fared well away from home under Arians, whose 20 road wins are a franchise record. Since taking over in 2013, Arians' Cardinals own the NFL's ninth best regular season road winning percentage (.513)

With a win, the Cardinals would match the longest road win streak in series history and hand Seahawks Head Coach Pete Carroll the first three-game home losing streak against a single opponent during his eight-year (2010-2017) tenure. A victory would also tilt the all-time series record - currently knotted at 18-18-1 - in the Cardinals favor and even their road record against the Seahawks at 10-10.

Arizona claimed a 23-0 victory over the Giants in Week 16, marking the first shutout by a Cardinals defense since the 1992 season - also against the Giants - while also earning the 49th victory of Arians' tenure (including playoffs). He is now tied with Ken Whisenhunt for the most wins in franchise history and would claim the record outright with his 50th win this week in Seattle.

WR Larry Fitzgerald – now the oldest player in NFL history with 100 receptions in a season – has played in 26 of Arizona's 37 all-time games against Seattle and has 155 career receptions for 1,903 yards and 11 TDs in those contests. No player in NFL history has more catches or receiving yards against Seattle. With 97 yards on Sunday, Fitzgerald would have 2,000 against the Seahawks and join Hall of Fame WR Jerry Rice (Atl, StL and NO) as the only players in NFL history with 2,000+ receiving yards against three different teams (SF and StL/LA).

LB Chandler Jones needs 2.0 sacks to break the Cardinals single-season franchise record (16.5), while a sack on Sunday would also mark the 13th game this season in which Jones has at least one sack. Since individual sacks became an official stat in 1982, only Demarcus Ware (14 in 2008) and Justin Houston (13 in 2014) have accomplished that feat.

Seattle enters the game needing a win and a Falcons loss/tie OR a tie and a Falcons loss to earn a spot in the postseason

GAME RELEASE INDEX

Page 2-3 4 5-6 7 8 9-12	Contents Cardinals-Seahawks Series Info
4	Last Week's Game / Highlights from Week 16 win over Giants
5-6	Season Info / Injury Breakdown
17	LB Chandler Jones Highlights From 2017 & Sack Breakdown
8 4 2	By The Numbers / What To Look For / NFL Week 17 Schedule
9-12	Larry Fitzgerald career / Offensive Highlights
13 14	Cardinals Leadership / Michael Bidwill / Steve Keim
14	Bruce Arians & Cardinals Coaching Staff
15-17	Defensive Highlights / Peterson / Dansby / Mathieu / Baker
17	Special Teams Highlights / Phil Dawson / Andy Lee
18-21	Individual Player Notes / Transactions
22-45	Rosters / Depth Chart / 2017 Season Stats / NFL Standings

ARIZONA CARDINALS - 2017 SCHEDULE

<u>Date</u>	<u>Opponent</u>	<u>Location</u>	AZ Time
Sep. 10	@ Detroit	Ford Field	L, 23-35
Sep. 17	@ Indianapolis	Lucas Oil Stadium	W, 16-13 (OT)
Sep. 25	DALLAS^	Univ. of Phoenix Stadium	L, 17-28
Oct. 1	SAN FRANCISCO	Univ. of Phoenix Stadium	W, 18-15 (OT)
Oct. 8	@ Philadelphia	Lincoln Financial Field	L, 7-34
Oct. 15	TAMPA BAY	Univ. of Phoenix Stadium	W, 38-33
Oct. 22	@ L.A. Rams#	Twickehham Stadium	L, 0-33
BYE			
Nov. 5	@ San Francisco	Levi's Stadium	W, 20-10
Nov. 9	SEATTLE+	Univ. of Phoenix Stadium	L, 16-22
Nov. 19	@ Houston	NRG Stadium	L, 21-31
Nov. 26	JACKSONVILLE	Univ. of Phoenix Stadium	W, 27-24
Dec. 3	L.A. RAMS	Univ. of Phoenix Stadium	L, 16-32
Dec. 10	TENNESSEE	Univ. of Phoenix Stadium	W, 12-7
Dec. 17	@ Washington	FedEx Field	L, 15-20
Dec. 24	N.Y. GIANTS	Univ. of Phoenix Stadium	W, 23-0
Dec. 31	@ Seattle	CenturyLink Field	2:25 PM

- + Thursday Night on NBC/NFL Network
- ^ ESPN Monday Night Football #International Series-London
- * Subject to flexible scheduling decisions

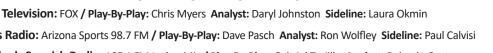
THIS WEEK'S HIGHLIGHTS

- --The Cardinals bring a two-game winning streak at CenturyLink Field into this week's game in Seattle and will look to match their longest road win streak against the Seahawks (Cards won three straight between 1976 and 1993) with a win on Sunday.
- -The NFL's two oldest head coaches Pete Carroll (66 years old) and Bruce Arians (65 years old) - square off for the 10th time as coaches of these division rivals.
- --Last week against the Giants, the Arizona defense pitched its first shutout in 25 years as the Cardinals earned a 23-0 victory over New York. Prior to last week, Arizona's last shutout came in Week 15 of the 1992 season - also against the Giants.
- --Arizona's victory over New York last week was the 49th win for Arians as head coach of the Cardinals, tying him with Ken Whisenhunt for most wins by a head coach in franchise history (postseason included).
- --Cardinals WR Larry Fitzgerald now the oldest player in NFL history with 100 catches in a season - enters the final week of the regular season with 101 catches, just two receptions behind the NFL leader: Miami's Jarvis Landry (103). Fitzgerald has led the league in receptions twice (2005, 2016).
- -The NFL leader in both sacks (15.0) and tackles for loss (25) in 2017, LB Chandler Jones enters the final week of the regular season needing two sacks to establish a new franchise single-season record. Simeon Rice (16.5 in 1999) holds the current mark.
- --Arizona has held its last three opponents to just 139 combined rushing yards on 62 attempts an average of just 46.3 yards/game and 2.2 yards/carry.
- --S Antoine Bethea recorded his fourth and fifth INTs of the season last week. Bethea's five INTs in 2017 represent a new career high for a single season.

BROADCAST INFORMATION

Cardinals Radio: Arizona Sports 98.7 FM / Play-By-Play: Dave Pasch Analyst: Ron Wolfley Sideline: Paul Calvisi

Cardinals Spanish Radio: 105.1 FM Latino Mix / Play-By-Play: Gabriel Trujillo Analyst: Rolando Cantu





CARDS-SEAHAWKS CONNECTIONS

Washington Connections

Cardinals S Budda Baker was born and raised in Bellevue and played three years 2014-16 at the University of Washington, where he was a consensus NCAA All-American in 2016. At Bellevue High School, he won three consecutive 3A state championships, was the Associated Press and The Seattle Times State Player of the Year in 2013 and earned The Seattle Times Male Athlete of the Year in 2013-14.

Cardinals \$LB Deone Bucannon played at Washington State from 2010-13, appearing in 49 games and totaling 384 tackles and 15 INTs, which ranked third in school history. He was a first-team All-American and a semifinalist for the Jim Thorpe Award as a senior in 2013.

Cardinals T Khalif Barnes played at Washington (2001-04), where he was a team captain and All-Pac-10 honorable mention selection as a junior at left tackle.

Cardinals College Scouting Coordinator Debbie Pollom is from Auburn, WA and attended Evergreen State College in Olympia, WA.

<u>Seahawks Connections</u> Cardinals TE **Gabe Holmes** spent Weeks 2-3 on Seattle's practice squad earlier this season.

Cardinals Area Scout **Josh Scobey** played for the Seahawks from 2005-07 and was part of team that played in Super Bowl XL.

Cardinals Western Regional Scout Chris Culmer is from West Richland, WA, graduated from Washington State University and resides in Seattle. He worked for the Seahawks for nine seasons as a scouting assistant (2000-03) and pro scout (2004-08) prior to joining the Cardinals.

<u>Arizona Connections</u>
Seahawks Offensive Coordinator <u>Darrell Bevell</u> is a native of Yuma, AZ and played football at Chaparral High School in Scottsdale. He also spent one year at Northern Arizona University before transferring to Wisconsin after a two-year Mormon mission.

Seahawks WR Tanner McEvoy played at Arizona Western College in 2012 before transferring to Wisconsin.

Cardinals DL Frostee Rucker (2003-05) played for Seahawks Head Coach Pete Carroll (2001-09) at USC, where they won back-to-back national titles during the 2003-04 seasons.

Cardinals RB Kerwynn Williams played at Utah State with Seahawks LB Bobby Wagner from 2009-11.

From 2001-03, Cardinals Head Coach Bruce Arians and Assistant O-Line coach Larry Zierlein coached for the Browns with Seahawks QBs coach Carl Smith. Arians and Smith also coached together with the Saints in 1996.

Cardinals D-Line coach **Brentson Buckner** (2001-05) played for the Panthers with Seahawks Director of Pro Personnel **Dan Morgan** (2001-07) and Assistant DBs coach **Ricky Manning Jr.** (2003-05). All three started for Carolina in Super Bowl XXXVIII.

Seahawks Assistant D-Line coach Dwaine Board coached Cardinals DL Frostee Rucker (2012) in Cleveland and D-Line coach Brenston Buckner (1998-2000) in San Francisco.

Cardinals DL **Josh Mauro** (2009-13) played with Seahawks WR **Doug Baldwin** (2007-10), where they won the Orange Bowl and finished #4 in the country after the 2010 season.

Cardinals LB Chandler Jones and RB D.J. Foster (2016) played for the Patriots with Seahawks CB Justin Coleman (2015-16).

Cardinals G **Alex Boone** (2010-15), K **Phil Dawson** (2013-16), QB **Blaine Gabbert** (2014-16) and P **Andy Lee** (2004-14) played for the 49ers with Seahawks RB **Mike Davis** (2015-16) and LB **Michael Wilhoite** (2012-16).

Cardinals CB **Tramon Williams** (2007-14) played for the Packers with Seahawks RB **Eddie Lacy** (2013-16) and P Jon Ryan (2006-07).

Cardinals C/G Evan Boehm (2012-15) and QB Blaine Gabbert (2008-10) played at Missouri with Seahawks C Justin Britt (2010-13) and DT Sheldon Richardson (2011-12).

Cardinals ILBs coach Larry Foote played for the Steelers with Seahawks LB Terence Garvin in 2013.

Cardinals LB Josh Bynes (2007-10) played with Seahawks CB Neiko Thorpe (2008-11) at Auburn.

Cardinals LB Karlos Dansby, P Andy Lee and CB Tramon Williams played for the Browns with Seahawks WR Austin Davis in 2015.

Cardinals TE Troy Niklas played with Seahawks RB C.J. Prosise at Notre Dame in 2013.

Cardinals QB Blaine Gabbert played for the Jaguars with Seahawks G/T Luke Joeckel in 2013.

Cardinals WR Jaron Brown (2009-12) played at Clemson with Seahawks CB Byron Maxwell (2007-10).

SERIES BREAKDOWN

The matchup between the Cardinals and Seahawks this week represents the 38th all-time meeting between the division rivals. The all-time series between the two teams is deadlocked at 18-18-1. Since division realignment in 2002, the Seahawks hold a 17-13-1 advantage in the series.

Arizona has a 9-10 record on the road against the Seahawks, but has won three of its last four at CenturyLink Field, including two straight entering this week.

With a victory this week, Arizona would match its longest road win streak in the history of the series. The Cardinals won their first three road games against the Seahawks, which occurred between 1976 and 1993.

Seattle won the first meeting between the two teams in Week 10 earlier this season. With a Cardinals win this week, the teams would split the season series for the fifth time in the last seven years - and for the ninth time since the division realignment in 2002.

CARDS-SEAHAWKS REGULAR SEASON SERIES

- **Overall Regular Season Series:** 18-18-1
- Cardinals on the road at SEA: 9-10
- First Meeting: 9/12/76 @ Seattle, W, 30-24 Last Meeting: 11/9/17 vs. Seattle, L, 16-22
- Last Cards Road Win at SEA: 12/24/16 @ Seattle, W, 34-31

2017 SEASON STATISTICS

Statistic	Cards	Rank	Seahawks Rank
Points Scored/Game	17.9	25	22.8 13
Points Allowed/Game	22.5	17	20.4 13
TDs Scored	27	28t	40 8
TDs Allowed	38	19t	32 6t
Rushing TDs	5	29t	4 31
Passing TDs	20	21t	32 2
Return TDs	2	18t	4 6t
Rushing TDs Allowed	12	16t	13 23t
Passing TDs Allowed	22	17t	18 7t
Return TDs Allowed	4	22t	1 3t
Sacked/Yards Lost	51/337	30	40/296 22
Fumbles/Lost	18/7	13t	16/5 6t
Field Goals Made	28/36	13t	20/27 23t
Total Yards/Game	317.8	22	332.7 16
Opp. Total Yards/Game	311.9	6	327.5 13
Rushing Yards/Game	84.7	30	101.9 21
Opp. Rushing Yards/Game	88.9	4	113.9 18
Passing Yards/Game	233.1	14	230.8 15
Opp. Passing Yards/Game	223.1	15	213.7 9
Turnover Ratio	-3	22	+7 7
Average Time of Possession	30:42	9	29:26 22t

THE COACHES

Bruce Arians



58-35-1* 122-85-1 Overall Record 57-33-1 Regular Season Record 112-78-1 Playoff Record 10-7 5th Years as NFL Head Coach 12th 5th Years with Team



*Includes record as interim head coach. Arians posted a 9-3 record as interim HC with the Colts in 2012, winning NFL Coach of the Year honors.

This week, the NFL's two oldest head coaches - Pete Carroll (66 years old) and Bruce Arians (65 years old) - square off for the 10th time as coaches of these division rivals. In addition to being the oldest head coaches in the NFL, the duo are also among the winningest head coaches in the NFL the last six years.

Including his tenure as interim head coach with Indy in 2012, Arians has posted a 57-33-1 regular season record as head coach. Among active NFL head coaches, only Bill Belichick (72), Carroll (63) and Mike Tomlin (58) have more wins in their last 91 games.

A two-time NFL Coach of the Year (2012, 2014), Arians is in his fifth season in Arizona and 25th season coaching in the NFL. Arians became an NFL head coach for the first time when the Cardinals hired him on January 17, 2013. Arizona has posted a 49-31-1 record under Arians, including posteason, and his 49 wins are tied with Ken Whisenhunt for the most in franchise history.

Hired as the eighth head coach in franchise history on January 11, 2010, Carroll has accumulated a 78-47-1 record in the regular season with Seattle. Now in his eighth season with the team, his tenure with the Seahawks has included six postseason appearances, five division titles and back-to-back Super Bowl appearances, including a win in Super Bowl XLVIII. Carroll has led Seattle to five consecutive seasons of 10+ wins and a 9-6 record so far in 2017.

WHAT TO KEEP AN EYE ON THIS WEEK

WR Larry Fitzgerald enters the final week of the regular season tied for second in the NFL with 101 receptions - trailing on Miami's Jarvis Landry.

NFL Leaders - Receptions (2017) Player (Team)
Jarvis Landry (Mia)
Larry Fitzgerald (AZ)
Antonio Brown (Pit)
Michael Thomas (NO)
Danadro Hopkins (HO) Rec 103 **101** Rnk Week 17 vs. Buffalo @ Seattle Żt 101 98 96 Injured @ Tampa Bay @ Indianapolis 2.25 PM 11:00 AM DeAndre Hopkins (Hou)

LB Chandler Jones leads the NFL in sacks and needs 2.0 sacks on Sunday to establish a new franchise single-season record. No Cardinals player has ever led the NFL in sacks in a season.

I NFL L	.eaders - Sacks (2017)			
Rnk	Player (Team)	Sack	Week 17	Time (MST)
1	LB Chandler Jones (AZ)	15.0	@ Seattle	2:25 PM
2t 2t	DE Calais Campbell (Jax)	14.5	@ Tennessee	2:25 PM
2t	DE Demarcus Lawrence (Dal)	14.5	@ Philadelphia	11:00 AM
4	DE Everson Griffen (Min)	13.0	vs. Chicago	11:00 AM
5t 5t	DE Cameron Jordan (NO)	12.0	@ Tampă Bay	2:25 PM
5t	DE Yannick Ngakoue (Jax)	12.0	@ Tennesseé	2:25 PM
5t	DE Cameron Heyward (Pit)	12.0	vs. Cleveland	11:00 AM

Arizona enters Week 17 with the NFL's #6 ranked defense, allowing an average of just 311.9 yards per game. The Cards defense ranked #2 overall in 2015 and #5 overall in 2015. Dating back to the 1970 NFL-AFL merger, Arizona has never had a top-5 defense in three consecutive seasons and has never had a top-10 defense in three straight seasons.

NFL Leaders - Total Defense (2017) Time (MST) 11:00 AM 2:25 PM 2:25 PM 11:00 AM 11:00 AM <u>Team</u> Minnesota **YPG** 280.9 284.1 Week 17 vs. Chicago vs. Kansas City <u>Rnk</u> Denver 289.7 302.4 306.9 Jacksonville @ Tennessee 345**6**78 Pittsburgh Philadelphia vs. Cleveland vs. Dallas Arizona @ Seattle @ Atlanta @ Minnesota 2:25 PM 2:25 PM 311.9 Carolina Chicago 11:00 AM 9 10 2:25 PM 2:25 PM Baltimore .8 vs. Cincinnati Atlanta 323.1 vs. Carolina

GOING FOR 3 STRAIGHT AT CENTURYLINK

CenturyLink Field has a reputation as one of the toughest venues in the NFL for visiting teams. Over the last five seasons, Seattle is tied for the second-best home win percentage in the NFL (.769) behind only New England (.842). The Seahawks have lost just nine home games dating back to 2013 - but three of those losses have come to Arizona.



The Cardinals enter this week's season finale with a two-game win streak at CenturyLink Field. In 2016, Arizona handed Seattle its only home loss of the season. The Seahawks are 1-3 at home against the Cardinals dating back to 2013 - and have a 29-6 home record against the rest of the NFL during that span.

Since Pete Carroll took over as head coach in Seattle in 2010, no opposing team has won three consecutive games at CenturyLink Field. That is a feat the Cardinals could accomplish with a win this week.

SACKING SEATTLE

The Cardinals defense has applied a lot of pressure to Seahawks QB Russell Wilson in the last few meetings. In the Cardinals Week 16 game at Seattle in 2016 and in their matchup in Week 10 earlier this year, Arizona's defense totaled 11 sacks of Wilson while adding 21 QB hits.



In five games vs. Wilson in Seattle, the Cards defense has totaled 20 total sacks, averaging four per game.

In their Week 10 matchup earlier this season, the Cardinals defense totaled five sacks - with five different Arizona defenders each collecting a full sack in the contest.

JONES HAS A SACK STREAK VS. SEATTLE

LB Chandler Jones has faced the Seahawks four times in his career, collected 5.5 sacks in those four contests. He has at least one sack in all four games. Jones has 3.5 sacks in two career games at CenturyLink Field.

In four games against the Seahawks, Jones has 18 tackles, 5.5 sacks, nine QB hits, three tackles for loss and two forced fumbles.

Jones Career Games vs. Seattle								
Date	Sacks	Tkl	QBH	TFL	<u>FF</u>			
11/9/17 vs. Sea	1.0	3	1	1	0			
12/24/16 @ Sea	1.5	3	2	1	0			
10/23/16 vs. Sea 10/14/12 @ Sea	1.0	3	3	0	1			
10/14/12 @ Sea	2.0	9	3	1	1			

FITZ VS. THE SEAHAWKS

WR Larry Fitzgerald enters this week's game with 155 receptions for 1,903 yards and 11 TDs in his career vs. Seattle. He has more receptions and receiving yards against the Seahawks than any other player in NFL history. Only Hall of Fame WR Tim Brown (14) has more receiving TDs.

All-Time – Receptions vs. Seattle					
Rnk	Player (Years)	Rec			
1	Larry Fitzgerald (2004-17)	155			
2	Tim Brown (1988-04)	114			
3	Anguan Boldin (2003-15)	94			
4	Torry Holt (2000-09)	91			
5	Anthony Miller (1988-96)	76			

	, , ,						
All-Ti	All-Time – Receiving Yards vs. Seattle						
Rnk		Yds					
1	Larry Fitzgerald (2004-17)	1,903					
2	Tim Brown (1988-04)	1,686					
3	Torry Holt (1999-09)	1,247					
4	Anguan Boldin (2003-15)	1,211					
5	Anthony Miller (1988-96)	1,064					

All-Time – TD Receptions vs. Seattle					
Rnk	Player (Years)	TDs			
1	Tim Brown (1988-04)	14			
2	Larry Fitzgerald (2004-17)	11			
3	John Jefferson (1978-84)	9			
4t	Torry Holt (2000-09)	8			
4t	Charlie Joiner (1977-86)	8			
4t	Carlos Carson (1980-89)	8			



Fitzgerald's reception totals against the Rams (176), 49ers (163) and Seahawks (155) rank as three of the five best totals in NFL history against a single opponent.

NFL	History – Recepti	ons vs.	. Single Oppo	onent
Rnk	Player	Rec	Opponent	Gms
1	Larry Fitzgerald	176	Rams	28
2	Jerry Rice	175	Falcons	30
3	Jerry Rice	166	Rams	32
4	Larry Fitzgerald	163	49ers	28
5	Larry Fitzgerald	155	Seattle	26

Fitzgerald enters this week's game needing 97 yards to join Hall of Fame WR Jerry Rice as the only players in NFL history with 2,000+ receiving yards against three different teams.

NFL	NFL History – Receiving Yards vs. Single Opponent							
Rnk	Player	Yds	Opponent	Gms				
1	Jerry Rice	2,731	Atlanta	30				
2	Jerry Rice	2,551	St. Louis	32				
3	Larry Fitzgerald	2,169	San Francisco	28				
4	Reggie Wayne	2,028	Jacksonville	25				
5	Jerry Rice	2,025	New Orleans	29				
6	Tim Brown	2,021	Kansas City	27				
7	Larry Fitzgerald	2,017	St. Louis/LA	28				
8	Isaac Bruce	1,925	San Francisco	26				
9	Larry Fitzgerald	1,903	Seattle	26				
10	Tim Brown	1,826	Denver	29				

When the two teams met earlier this season, in Week 10, Fitzgerald posted 10 receptions for 113 yards against the Seahawks. It was his seventh career 100-yard outing against Seattle and his fourth with 10+ receptions.

Fitzgerald has had 10+ receptions in a game three times playing at CenturyLink Field. $\begin{tabular}{ll} \hline \end{tabular}$

MISCELLANEOUS NOTES ON THE SERIES

LONGEST TD CATCH BY AN OPPONENT AT CENTURYLINK FIELD

In the second quarter of the Cardinals victory over the Seahawks in Week 16 last year, QB Carson Palmer connected with WR J.J. Nelson on an 80yard TD pass to give the Cardinals a 14-0 lead.

It was the longest TD pass ever by a Seahawks opponent at CenturyLink Field (which opened in 2002). It was the longest pass play against the Seahawks since 1989, when Chiefs QB Rich Gannon connected with Andre Rison for 80 yards.

Longest Opponent TD Passes at CenturyLink Field (2002-17)

0		, , ,	/-	,
<u>Rnk</u>	Quarterback	Receiver	Dist	Opponent
1	Carson Palmer	J.J. Nelson	80	12/24/16 vs. AZ
2	Troy Smith	Derrick Mason	79	12/23/07 vs. Bal
3t	Deshaun Watson	DeAndre Hopkins	72	10/29/17 vs. Hou
3t	Joey Harrington	Scotty Anderson	72	11/16/03 vs. Det
5	Ben Roethlisberger	Markus Wheaton	69	11/29/15 vs. Pit

<u>SLIM MARGINS IN SEATTLE</u> Three of the last four and four of the last six games between the Cardinals and Seahawks at CenturyLink Field have been decided by seven points or fewer. Under head coach Bruce Arians, Arizona has victories of 7, 7 and 3 points at Seattle.

LAST WEEK'S GAME

CARDINALS 23, Giants 0 December 24, 2017 - University of Phoenix Stadium (63,850)

In their final home game of the regular season, the Cardinals recorded their first shutout in 25 years and came away with a 23-0 win over the Giants. While the defense kept the visitors off the scoreboard, WR Larry Fitzgerald again led the way offensively. Days after being selected to his 11th career Pro Bowl, he finished with 9 catches for 119 yards with a TD and also completed his first career pass on a 21-yarder to Jaron Brown in the 2nd quarter. His receiving totals pushed him past 100 catches and 1,000 yards on the season, becoming the first player in NFL history to do so in a season he began at age 34 or older. Throwing to him was QB Drew Stanton, who returned to the starting lineup after backing up for the previous five games. Defensively, AZ limited the Giants to just 43 rushing yards on 20 attempts, held them to 1-14 on 3rd down and benefitted from a pair of interceptions from S Antoine Bethea, his 4th and 5th of the season. The victory was Bruce Arians' 49th as Cardinals head coach, matching Ken Whisenhunt for most in franchise history. It moved AZ to 7-8 on the season while the Giants dropped to 2-13.

Arizona opened the scoring with a FG on its 2nd drive of the afternoon. The offense reached the NY3 thanks largely to 3 Fitzgerald catches for 42 yards and Phil Dawson's 21-yarder made it 3-0. Late in the 1st, Bethea halted a Giants drive with his INT off Eli Manning at the AZ25. Two possessions later, they advanced to the AZ15 and had a chance to tie the game but Aldrick Rosas' 33-yard try missed wide left. In the closing minutes of the 1st half, the Cards moved 79 yards in 9 plays and Stanton found Fitzgerald for a 13-yard TD pass across the middle that was Arizona's 1st TD in 12 quarters. The TD was Fitzgerald's 100th reception of the year and made him the oldest player in NFL history with a 100-catch season. It put AZ up 10-0 with 1:01 to go before halftime but the Giants quickly moved to the AZ36

with 24 ticks on the clock. However, Bethea again ended the threat when he picked off his 2nd Manning pass of the day.

On the opening drive of the 3rd quarter, Stanton again led a lengthy drive, this one covering 75 yards in 11 plays that ended on his 15-yard TD pass to John Brown. The Cards led 16-0 after the PAT was unsuccessful. The Cardinals were on the move again late in the 3rd and reached the NY25 but Stanton's pass into the end zone was intercepted by Giants CB Ross Cockrell. But three plays later on 3rd-n-2 from the NY28, Deone Bucannon sacked Manning forcing a fumble that DL Robert Nkemdiche recovered and returned 21 yards for a touchdown. That score put AZ up 23-0 with 14:50 remaining and they were able to hold off the Giants the rest of the way.

	Giant CARD	s INALS	0	0 7	0 7	0 7	0 23		
Team CARDS CARDS CARDS CARDS	Qtr. 1 2 3 4	5:29 1:01 9:25	Scoring Play Dawson 21- Fitzgerald 1 JoBrown 15 Nkemdiche	yard FG 3-yard pa: -vard pass	s from Stai	nton (kick	failed) '	Drive 9-46, 5:16 9-79, 2:04 11-75, 5:35	Score 0-3 0-10 0-16 0-23

STATISTICS

		NYG	<u>AZ</u> 19
	First Downs	12	
	3rd Down Eff. (Pct)	1-14 (7)	5-14 (36)
	Total Plays	67	64
	Avg. Gaiń	4.4	4.5
	Rushes-Yards	20-43	27-74
	Net Passing Yards	250	215
	Total Net Yards	293	289
	Passing (A-C-I)	45-27-2	35-21-2
	Sacked by Opp.	2-13	2-15
	Punts-Average	6-43.8	7-47.0
	Fumbles-Lost	2-1	1-0
	Penalties	10-101	6-45
	Time of Possession	26:47	33:13
ı		_0.17	00.20

Weather: Sunny & clear, 71 degrees, Humidity 14%, Winds SE 3 mph.

RUSHING

Giants: Gallman 10-18; Darkwa 6-10; Perkins 3-10; Manning 1-5. CARDS: KWilliams 16-51; Penny 8-24; Stanton 2-1; Hill 1-(-2).

PASSING

Giants: Manning 27-45, 263 yds, 0 TD, 2 INT. CARDS: Stanton 20-34, 209 yds, 2 TD, 2 INT; Fitzgerald 1-1, 21 yds, 0 TD, 0 INT.

RECEIVING

Giants: Gallman 6-44; Shepard 5-45; Ellison 4-60; Lewis 4-40; Adams 4-31; Sharp 2-25; Engram 1-12; Rudolph 1-6. CARDS: Fitzgerald 9-119, TD; Foster 3-24; Jo-Brown 2-28, TD; JaBrown 2-27; KWilliams 2-14; Penny 2-14; Gresham 1-4.

INTERCEPTIONS

Giants: Cockrell 2-1. CARDS: Bethea 2-14.

ARIANS TIES FRANCHISE WINS RECORD

The Cardinals win over the Giants last week marked the 49th victory for **Bruce Arians** – including postseason. He <u>is now tied with Ken Whisenhunt for the most victories</u> by a head coach in franchise history.

Team Record - Wins By Head Coach (Including Postseason) Rnk Coach (Years) Wins Bruce Arians (2013-17) 49 1t Ken Whisenhunt (2007-12) 49 1t Don Corvell (1973-77) 3 42 Jim Hanifan (1980-85) 4 39 Charley Winner (1966-70) 5t 35 5t Jimmy Conzelman (1940-42, 46-48) 35



Last week's victory over the Giants was the 48th regular season win for Arians during his time in Arizona. That is three more than any other head coach in team history.

Team Record – Regular Season Wins						
Rnk	Coach (Years)	Wins				
1	Bruce Arians (2013-17)	48				
2	Ken Whisenhunt (2007-12)	45				
3	Don Coryell (1973-77)	42				
4	Jim Hanifan (1980-85)	39				
5	Charley Winner (1966-70)	35				

CARDS SHUT OUT THE GIANTS - 25 YEARS LATER

Arizona shut out the Giants 23-0 last week, giving the Cardinals their first shutout in 25 years. Prior to last Sunday, the last time the Cardinals held an opponent scoreless was on 12/12/92 when the then-Phoenix Cardinals shut out the New York Giants 19-0 at Sun Devil Stadium.

The Cardinals played exactly 400 regular season games between their last

Arizona's shutout of the Giants was one of two that occurred in Week 16 (Minnesota blanked Green Bay 16-0) and was the 10th shutout in the NFL

The Cardinals managed to shut out the Giants despite the fact that New York started three drives inside Arizona territory. That included a fourth quarter drive that began at the AZ 26-yard line.

A MILESTONE GAME IN A MILESTONE SEASON

WR Larry Fitzgerald caught nine passes for 119 yards and a TD against the Giants last week, giving him 101 receptions for 1,101 yards in 2017. Fitzgerald is the oldest player in NFL history to post 100+ receptions in a season.

The 2017 season marks Fitzgerald's fifth with 100+ receptions - and third in a row. Fitzgerald is one of just five players in NFL history with at least five seasons of 100+ catches. In NFL history, only Brandon Marshall (6) has more seasons with 100+ catches than Fitzgerald.



His 100th catch of the 2017 season came on a 13-yard TD reception in the second quarter. 11 400 D

NFL Record – Seasons with 100+ Receptions						
<u>Rnk</u> 1	Player (Years)	100+	<u>Years</u>			
1	Brandon Marshall (2006-17)	6	2007, 2008, 2009, 2012, 2013, 2015			
2t	Larry Fitzgerald (2004-17)	5	2005, 2007, 2015, 2016, 2017			
2t	Antonio Brown (2010-17)	5	2013, 2014, 2015, 2016, 2017			
2t	Andre Johnson (2003-16)	5	2006, 2008, 2009, 2012, 2013			
2t	Wes Welker (2004-15)	5	2007, 2008, 2009, 2011, 2012			

Fitzgerald's 101 receptions in 2017 lead the NFC and are tied for second in the NFL behind only Miami's Jarvis Landry (103).

The average age of the four other WRs in the top-5 in receptions this season is 25.7 years old.

NFL Leaders – Receptions (2017)					
Rnk	Player (Team)	Rec	<u>Age</u> 25		
1	Jarvis Landry (Mia)	103	25		
2t	Larry Fitzgerald (AZ)	101	34		
2t	Antonio Brown (Pit)	101	29		
4 5	Michael Thomas (NO)	98	24		
5	DeAndre Hopkins (Hou)	96	25		

Should Fitzgerald lead the NFL in receptions in 2017, it would mark the third time in his career he would have done so (2005, 2016). Only two players in NFL history have led the NFL in catches in more than three seasons: Don Hutson (8) and Lionel Taylor (5).

FITZ DOES MORE THAN JUST CATCH THE BALL In addition to his receiving totals in last Sunday's game, Fitzgerald also had his first career pass completion. In the second quarter, Fitzgerald completed a 21-yard pass to WR Jaron Brown.

Fitzgerald had 1,221 career receptions before he completed his first pass in the NFL. He now joins Atlanta's Mohamed Sanu (51-yard TD pass vs. Tampa Bay on 11/26/17) as the only WRs in the NFL with a pass completion in 2017.

INJURIES CONTINUE TO TAKE A TOLL

In the last three weeks, Arizona has lost LT Jared Veldheer (ankle), WR/PR Brittan Golden (arm) and S Antoine Bethea (chest) to IR and also lost starting RG Earl Watford to a high ankle sprain. The Cards also saw RB Adrian Peterson (neck) land on IR.

Bethea - who leads the team with a career-high five INTs in 2017 - was placed on IR on Tuesday with a chest injury suffered in last week's victory over the Giants.

Arizona now has 15 players on the injured reserve list, including seven Week 1 starters. The Cardinals have lost their starting QB (Carson Palmer), their first-team All-Pro RB (David Johnson), future Hall of Fame RB Adrian Peterson (neck), a Pro Bowl LG (Mike lupati), both of their starting OTs (Veldheer and D.J. Humphries), the team's leading tackler/starting S (Tyvon Branch), their 2016 sack leader (Markus Golden), their INT leader in 2017 (Bethea) and their top two kickoff/punt returners (T.J. Logan and Brittan Golden) to IR this season.

Of the 44 players who played in the season opener at Detroit, only 28 of them played last week vs. the Giants. Only six of the offensive starters who began the season against the Lions played in last week's game.

Arizona has had 30 different players (18 offensive; 11 defensive; 1 special teams) miss a total of 163 games so far this season. Six of the team's Week 1 starters on offense have combined to miss 56 total games. This week in Seattle Bethea will become the 31st different player to miss time due to injury.

Players Lost To Injury in 2017

Players Lost To Injury in 2017					
Player	<u>Injury</u>	<u>Gms</u>			
RB T.J. Logan	Wrist (IR)	15			
CB Ronald Zamort	Knee (IR)	15			
G Mike Iupati	Triceps (IR)	14			
RB David Johnson	Wrist (IR)	14			
LB Markus Golden	Knee (IR)	11			
T D.J. Humphries	Knee (IR)	10			
LS Aaron Brewer	Wrist (IR-Return)	8			
G Daniel Munyer	Toe (IR)	8			
QB Carson Palmer	Arm (IR)	8			
WR John Brown	Quadricep/Toe	6			
S Tyvon Branch	Knee (IR)	6			
TE Ifeanyi Momah	Leg (IR)	8 8 6 6 6 5 4			
S Rudy Ford	Knee (IR)	5			
\$LB Deone Bucannon	Ankle				
DL Robert Nkemdiche	Calf	4			
DL Corey Peters	Ankle	4			
RB Adrian Peterson	Neck (IR)	4 2 2 2 2 2 2 2 2 2 1			
G Alex Boone	Chest	2			
TE Jermaine Gresham	Ribs/Illness	2			
QB Drew Stanton	Knee	2			
WR Brittan Golden	Groin/Arm (IR)	2			
LB Gabe Martin	Hamstring	2			
G Earl Watford	Ankle	2			
WR Chad Williams	Back/Illness	2			
T Jared Veldheer	Ankle (IR)	2			
LB Josh Bynes	Ankle	1			
RB Andre Ellington	Quadricep	1			
DL Josh Mauro	Ankle	1			
TE Troy Niklas	Ankle	1			
DL Olsen Pierre	Ankle	1			
S Antoine Bethea	Knee (IR)	162			
Total		163			



OPPONENTS SET FOR 2018

Below is a look at Arizona's scheduled opponents for the 2018 season and where they currently sit in 2017.

<u>Home</u>	<u> 17 Rec</u>	Away	'17 Rec
L.A. Rams	11-4	L.A. Rams	11-4
San Francisco	5-10	San Francisco	5-10
Seattle	9-6	Seattle	9-6
Chicago	5-10	Green Bay	7-8
Detroit	8-7	Minnesota	12-3
Denver	5-10	Kansas City	9-6
Oakland	6-9	L.A. Chargers	8-7
Washington*	7-8	Atlanta*	9-6
- ~	(* 1 * * * 1		

*Teams that will finish in the same spot as Arizona in their division

The Cards take on the AFC West (Denver, Kansas City, L.A. Chargers, Oakland) and NFC North (Chicago, Detroit, Green Bay, Minnesota) in 2018.

In addition to facing the NFC North and AFC West in 2018, Arizona will host the host the team from the NFC East that finishes the 2017 season in third place in the division (Washington), the same finish as the Cardinals in the NFC West. The Cardinals will travel to face the Falcons, who will finish third in the NFC South in 2017.

Arizona last faced both the AFC West in 2014 and last faced the NFC North in 2015.

FOUR CARDS MAKE THE PRO BOWL

Last week, it was announced that four Cardinals players — special teamer **Budda Baker**, WR **Larry Fitzgerald**, LB **Chandler Jones** and CB **Patrick Peterson** — were selected to represent the NFC at the 2018 Pro Bowl.

In addition, S **Tyrann Mathieu** and RB **Adrian Peterson** were selected as alternates.

WR Larry Fitzgerald

- Fitzgerald has now been named to the Pro Bowl 11 times (2005, 07-13, 15-17), the most by any player in franchise history.
- His 11 Pro Bowl selections are the second-most in NFL history by a wide receiver. Only Hall of Famer Jerry Rice (13) has more.
- Among active players, only Patriots QB Tom Brady (13) has earned more Pro Bowl selections than Fitzgerald.
- In NFL history, only eight players have been selected to more Pro Bowls with a single team than Fitzgerald has with the Cardinals: Bruce Matthews (14-Oilers), Merlin Olsen (14-Rams), Ray Lewis (13- Ravens), Tom Brady

(13-Patriots), Jerry Rice (12-49ers), Jim Otto (12-Raiders), Junior Seau (12-Chargers), Will Shields (12-Chiefs).

- Fitzgerald now has seven more Pro Bowl selections than any other WR in franchise history. Mel Gray and Sonny Randle were each selected to four Pro Bowls.
- Fitzgerald has now been selected to more Pro Bowls (11) than any other University of Pittsburgh alumnus. Fitzgerald was tied with former Panther LB Joe Schmidt, who was named to the Pro Bowl 10 times as a member of the Detroit Linns

CB Patrick Peterson

- Peterson was selected to his seventh consecutive Pro Bowl and sixth straight as a cornerback after being chosen as a kick returner as a rookie in 2011.
- Peterson joins Hall of Famers Jim Brown and Barry Sanders as the only players in NFL history to be named to the Pro Bowl seven times before their 28th birthday.
- Peterson is the only player in franchise history to be selected to the Pro Bowl in each of his first seven NFL seasons and he ties teammate Larry Fitzgerald's franchise record of seven consecutive selections (2007-13).
- Among active defenders, only Carolina DE Julius Peppers (9) has more total Pro Bowl selections than Peppers (9)

terson (7). He is the only active NFL defender with seven consecutive Pro Bowl selections.

- In franchise history, the only defensive player named to the Pro Bowl more times than Peterson (7) is Hall of Famer Larry Wilson (8).
- Peterson (7) joins WR Larry Fitzgerald (11) and Hall of Fame DBs Larry Wilson (8) and Roger Wehrli (7) as the only players in franchise history to be named to the Pro Bowl at least seven times.

LB Chandler Jones

- This is Jones' second career Pro Bowl selection, his first with the Cardinals and first as a linebacker. He was previously selected to the Pro Bowl as a defensive end with the Patriots in 2015.
- Jones is the 10th linebacker in franchise history to be named to the Pro Bowl and the first since John Abraham in 2013.
- Jones led Pro Bowl voting among fans for outside linebackers in the NFC.
- Jones is the NFL leader in both sacks (15.0) and tackles for loss (25) in 2017.
- Since joining the Cardinals in 2016, Jones leads the NFL with 26.0 sacks and 40 tackles for loss.

ST Budda Baker

tackles since Bethel in 2012.

- Baker was selected to his first Pro Bowl and becomes the first rookie since Patrick Peterson in 2011 to make the Pro Bowl.
- He is the fifth Cardinals rookie since the 1970 merger to earn Pro Bowl honors and the 13th in franchise history overall.
- Baker is one of just four Cardinals ever selected as a Pro Bowl special teamer, joining Justin Bethel (3, 2013-15), Sean Morey (2008) and current radio analyst Ron Wolfley (4, 1986-89).
- Baker is one of four rookies to be selected to the Pro Bowl.
- Baker led Pro Bowl voting among fans for special teams players in the NFC.
 Baker leads the team and ranks third in the NFL with 16 special teams tackles this season, the first time a rookie has led the Cardinals in special teams

The 2018 Pro Bowl will be played at Camping World Stadium in Orlando, Florida on Sunday, January 28 at 1:00 PM MST and will be televised live on ESPN and simulcast on ABC. The NFL is the only sports league that combines voting by fans, coaches and players to determine its all-star teams.





5TH STRAIGHT WITH WINNING RECORD AT HOME

After defeating the NY Giants 23-0 last week, the Cardinals finished their 2017 home slate with a 5-3 record. In doing so, the Cardinals posted their eighth season with a winning record at home since beginning play at University of



Phoenix Stadium in 2006. Arizona posted a winning record just four times in its 18 seasons (1988-2005) at Sun Devil Stadium.

Arizona has now posted a winning record at home in five consecutive seasons, all under head coach Bruce Arians. The Cardinals five consecutive seasons with a winning record at home represent the longest such streak in franchise history. Arizona entered last week's game having already secured its 11th straight season with at least four home wins.

Cardinals Home Record (2006-17)

Year	Record	Year	Record
2017	5-3	2011	6-2
2016	4-3-1	2010	4-4
2015	6-2 (1-0 in playoffs)	2009	4-4 (1-0 in playoffs)
2014	7-1`'''	2008	4-4 (1-0 in playoffs) 6-2 (2-0 in playoffs)
2013	6-2	2007	6-2
2012	4-4	2006	3-5

Below is a look at the organization's success at University of Phoenix Stadium compared to 18 seasons at Sun Devil Stadium.

Overall Comparison Statistic	11+ seasons at UoP Stadium	18 seasons at SD Stadium
Sellouts	124	12
Regular Season Record	98-92-1	100-188
Regular Season Win %	.516	.347
Regular Season Home Record	61-34-1	64-80
Home Win %	.640	.444
Postseason Record	5-4	1-1
Postseason Home Record	4-0	0-0
Seasons with Winning Record	5	1
Postseason Berths	4	1
Division Titles	3	0
Conference Championship Games	Ž	Ō
Super Bowl Appearances	1	Ŏ

CARDS GET HOME WIN OVER THE GIANTS

After defeating the Giants last Sunday, the Cardinals now have a home win against 29 of the 31 other NFL franchises since beginning play at University of Phoenix Stadium in 2006. The only teams Arizona has never defeated there are Chicago and New England.

In its final four home games this season, Arizona defeated two teams (Jacksonville, Tennessee) who made their first-ever appearance at University of Phoenix Stadium and got its first home win against the Giants since the 2004

<u>WINNING AT HOME UNDER ARIANS</u>
Dating back to the beginning of the 2013 season, the Cardinals have posted a 28-11-1 record at home under head coach **Bruce Arians**. Their .713 win percentage in that span ranks seventh in the NFL.

NFL Leaders - Home Win Percentage (2013-17							
Rnk 1	<u>Team</u> New England	<u>Pct.</u> .846	<u>w</u> 33	<u>L</u> 6	<u>T</u>		
2t 2t 4t	Seattle Denver	.769 .769	33 30 30 29	9	0		
4t	Carolina Kansas City	.725 .725	29 29	11 11	Ŏ O		
4t 6 7	Pittsburgh Arizona	.718 . 713	28 28	11 11	0 1		
8 9 10	Cincinnati Minnesota	.700	27 27 27	11 12	2		
10	Green Bay	.692 .688	27	12	1		

12 CONSECUTIVE SEASONS OF SELLOUTS

Last week's game against the Giants marked the 124th consecutive sellout at University of Phoenix Stadium. Arizona has sold out every game played in 12 seasons at its home stadium since beginning play there in 2006.

IT GETS LOUD IN THERE

Having a sellout crowd on hand at University of Phoenix Stadium has given the Cardinals one of the NFL's most distinct advantages.

Dating back to the inaugural year at the stadium in 2006, Cardinals opponents have accumulated 158 accepted false start penalties in the regular season, the most for any home team in the NFL during that span.



NFL Leaders - Opponent False Start Penalties (2006-Present) Rnk Home Team FS <u>Stadium</u>

1	Cardinals	158	University of Phoenix Stadium
2	Vikings	140	U.S. Bank Stadium/Metrodome/TCF Bank
3	Seahawks	139	CenturyLink Field
4	Lions	138	Ford Field
5	Eagles	132	Lincoln Financial Field
	_		

DEFENSE CONTINUES TO SHINE

The Cardinals defense - under Defensive Coordinator James Bettcher - has been one of the best in the NFL over the last seven weeks, culminating in a dominant shutout performance last week against the Giants.

Arizona entered Week 10 of the 2017 season with the NFL's #24 ranked defense, allowing 349.8 total yards per game. After holding the Giants to 293 total net yards last week, including just 43 yards rushing, the Cardinals enter Week 17 with the NFL's (#6) ranked defense - allowing an average of just 311.9 yards per game.

Arizona has had one of the NFL's top-ranked defenses in a host of categories dating back to Week 10:



Following its performance vs. NY last week, Arizona's defense has now held:

5 of the last 7 opponents under 300 total net yards 7 of the last 8 opponents under 100 rushing yards 3 of the last 5 opponents under 200 net passing yards 6 of the last 7 opponents under 230 net passing yards 6 of the last 8 opponents under 30% conv. on 3rd down 6 of the last 8 opponents under 5.0 yards per play

ON TRACK FOR THIRD STRAIGHT SEASON WITH TOP-10 DEFENSE

The Cardinals defense ranked #2 overall in 2015, #5 overall in 2015 and currently ranks #6 overall in 2017. Dating back to the 1970 NFL-AFL merger, Arizona has never had a top-5 defense in three consecutive seasons and has never even had a top-10 defense in three straight seasons. If Arizona finishes in the top-5 this year, they will join Denver as the only teams to finish in the top-5 each of the last three seasons.

In three seasons under Bettcher, Arizona has allowed an average of 313.0 yards per game. Arizona has the NFL's #3 ranked defense overall during that span.

Rnk 1 2 3	Team Denver Seattle Arizona	Defense (2015-17) YPG 294.6 312.3 313.0	IN THE TOP 10 If the Cardinals finish with a top-10 defense in 2017, they would join the Broncos and Ravens as the only teams to do so in each of the last
4	Minnesota	314.0	three seasons.
5	Houston	320.9	tillee seasons.

FOCUSED ON STOPPING THE RUN UNDER BETTCHER

Dating back to 2015, Arizona's defense has allowed an average of 3.65 yards per rush attempt (4,311 yards on 1,181 attempts). That represents the lowest total in the NFL during that span.

Dating back to 2015, only Carolina (90.0 rushing yards/game) has allowed fewer rushing yards per game than Arizona (91.7).

NFL Leaders - Run Defense (2015-17)			NFL Leaders - Rushing Avg. (2015-17)		
Rnk Team YPG `			Rnk	Team	Avg.
1	Carolina	90.0	1	Arizona	3.65
2	Arizona	91.7	2	Denver	3.67
3	Seattle	95.7	3	Seattle	3.68
4	Tennessee	96.7	4	NY Jets	3.79
5	Pittsburgh	97.3	5	Tennessee	3.81

The Cardinals have held their last three opponents to just 139 combined rushing yards on 62 attempts. Arizona's opponents have averaged 46.3 yards per game and 2.2 yards per carry over that three-game span.

According to ProFootballReference.com, prior to their current three-game stretch, the last time the Cards held three straight opponents to 65 rushing yards or fewer in three consecutive games was in Games 9-11 of the 1966 season.

REMARKABLE FEAT IN THIRD DOWN DEFENSE

The Cardinals defense forced the Giants into a 1-for-14 performance (7%) on third down in last Sunday's game. According to STATS, Inc., it marked the first time since at least 1950 that a Cardinals opponent had one third down conversion or fewer in a game they had at least 14 attempts.

DEFENSE SCORES AGAIN

Arizona scored its second defensive TD of the season last week when DL Robert Nkemdiche picked up an Eli Manning fumble in the fourth quarter and returned it 21 yards for a score. Dating back to 2013, it marks the Cardinals 20th defensive TD. Only Kansas City (21) has more during that span.

_	, ,	(/ 0				
NFL Team Leaders - Defensive TDs (2013-17)						
Rnk	Team	Touchdowns (Type)				
1	Kansas City	21 (14 INT, 7 Fumble)				
2	Arizona '	20 (14 INŤ, 6 Fumble)				
3̄t	Denver	17 (12 INT, 5 Fumble)				
3t	Philadelphia	17 (10 INT, 7 Fumble)				
5	Tamna Ray	16 (12 INT 4 Fumble)				



Under defensive coordinator James Bettcher (2015-17), the Cardinals defense has now posted 11 total TDs (7 INT, 4 FR). Only Kansas City (13) and Denver (12) have more defensive TDs over that span.

JONES TWO SACKS AWAY FROM THE RECORD DURING CAREER SEASON

Since being acquired by the Cardinals in 2016 in a trade with the New England Patriots, LB Chandler Jones leads the NFL in sacks (26.0) and tackles for loss (40) during that span.

Jones has 15.0 sacks and 25 tackles for loss in 2017. Both totals lead the NFL. Jones is also tied with Jacksonville's Calais Campbell for the NFL lead with 30 QB hits in 2017.

NFL Rnk 1 2t 2t 4 5t 5t	Leaders - Sacks (2017) Player (Team) LB Chandler Jones (AZ) DE Calais Campbell (Jax) DE Demarcus Lawrence (Dal) DE Everson Griffen (Min) DE Cameron Jordan (NO) DE Yannick Ngakoue (Jax)	Sack 15.0 14.5 14.5 13.0 12.0 12.0
	Leaders – Tackles for Loss (201 <u>Player (Team)</u> <u>Chandler Jones (AZ)</u> Jadeveon Clowney (Hou) Melvin Ingram (LAC) Von Miller (Den)	7) <u>TFL</u> 25 21 17 17

Cameron Jordan (NO) Matt Judon (Bal)

3t 3t 5t 5t



Since STATS, Inc. began to track tackles for loss in 2008, there have been just four players who have recorded 15.0+ sacks and 25+ tackles for loss through the first 16 weeks of a

Players with 15+ Sacks/25+ TFL Thru Week 16 (2008-17)

<u> [eam)</u>	Sack	TFL
r Jones (AZ)	15.0	25
	17.5	25
er (Den)	17.5	26
(Hou)	20.5	35
us Ware (Dal)	20.0	26
	r Jones (AZ) (Hou) (er (Den) (Hou) (was Ware (Dal)	r Jones (AZ) 15.0 (Hou) 17.5 (er (Den) 17.5 (Hou) 20.5

MOST-EVER THROUGH 15 GAMES - AND TWO FROM THE RECORD

Jones' 15.0 sacks in 2017 are the most in team history through 15 games.

Franchise Record – Sacks Through 15 Games (1982-2017)

Rnk		Sacks
1	Chandler Jones (2017)	15.0
2	Simeon Rice (1999)	14.5
3t	Curtis Greer (1984)	13.0
3t	Freddie Joe Nunn (1988)	13.0
5t	Bertrand Berry (2004)	12.5
5t	Simeon Rice (1996)	12.5

Jones is just the third player in franchise history to record 15.0+ sacks in a season – and the first to do so since Simeon Rice (16.5) in 1999.

Franchise Record - Sacks in a Season

Rnk	Player (Year)	Sacks
1	Simeon Rice (1999)	16.5
2 3	Curtis Greer (1983)	16.0
3	Chandler Jones (2017)	15.0
4	Bertrand Berry (2004)	14.5
4 5t	Freddie Joe Núnn (1988)	14.0
5t	Curtis Greer (1984)	14.0

Jones has at least one sack in 12 of 15 games played this season. He is the first player in franchise history to have at least one sack in at least 12 games in a single season. Since individual sacks became an official statistic in 1982, only two players in NFL history had a sack in more games in a season than Jones has in 2017: Demarcus Ware (14 in 2008) and Justin Houston (13 in 2014).

Franchise Record – Games with 1.0+ Sack (Season)

Rnk	Player (Year)	Games `
1	Chandler Jones (2017)	12
2	Curtis Greer (1984)	11
3t	Simeon Rice (1999)	10
3t	Freddie Joe Nunn (1988)	10
5t	Chandler Jones (2016)	9
5t 5t	Markus Golden (2016)	9
5t	Bertrand Berry (2004)	9
5t	Simeon Rice (1996)	9

AMONG THE ELITE AT SACKING THE QB

Dating back to the beginning of the 2015 season, Jones leads all NFL players with 38.5 sacks.

NFL Leaders - Sacks (2015-17)

Rnk	Player (Team)	Sacks
1	Chandler Jones (AZ)	38.5
2	Khalil Mack (Oak)	36.5
3	Von Miller (Den)	34.5
4t	Everson Griffen (Min)	31.5
4t	Rvan Kerrigan (Was) ´	31.5

Dating back to 2013, only Houston's J.J. Watt (16) has more games with multiple sacks (1.5+) than Jones (15).

NFL Leaders – Multi-Sack Games (2013-17)

Rnk	Player (Team)	Ğms
1	J.J. Watt (Hou)	16
2t	Chandler Jones (AZ/NE)	15
2t	Justin Houston (KC)	15
4	Elvis Dumervil (Bal/SF)	13
5t	Cameron Wake (Mia) ´	12

JONES - SACKS BY GAME IN 2017

Jones has at least one sack in 12 of 15 games played so far this season. Below is a look at his sacks by game:

<u>#</u> 1	Week	Орр	<u>Yds</u>	<u>Quarterback</u>	Qtr
1	1	@ Detroit	7	Matthew Stafford	1
2	2	@ Indianapolis	8	Jacoby Brissett	2
3	2	@ Indianapolis	9	Jacoby Brissett	4
4	3	Dallas	9	Dak Prescott	2
5	3	@ Philadelphia	7	Carson Wentz	1
6	6	Tampa Bay	5	Ryan Fitzpatrick	3
7	6	Tampa Bay	2	Ryan Fitzpatrick	4
8	7	@ LA Rams	7	Jared Goff	2
9	9	@ San Francisco	4	C.J. Beathard	4
10	10	Seattle	5	Russell Wilson	3
11	12	Jacksonville	10	Blake Bortles	2
12	12	Jacksonville	10	Blake Borltes	2
13	13	LA Rams	7	Jared Goff	4
14	14	Tennessee	6	Marcus Mariota	2
15	15	@ Washington	9	Kirk Cousins	2

JONES IN 2017 VS. RICE IN 199 - SIDE-BY-SIDE





	Jones i	Rice in	1999	
Week	<u>Sacks</u>	<u>Total</u>	Sacks	<u>Total</u>
1	1.0	1.0	2.0	2.0
2	2.0	3.0	0.0	2.0
2 3	1.0	4.0	1.0	3.0
4	0.0	4.0	0.0	3.0
4 5	1.0	5.0	2.0	5.0
6 7 8	2.0	7.0	0.0	5.0
7	1.0	8.0	Bye	5.0
8	Bye	8.0	2.0	7.0
9	1.0	9.0	2.0	9.0
10	1.0	10.0	1.0	10.0
11	0.0	10.0	0.0	10.0
12	2.0	12.0	2.0	12.0
13	1.0	13.0	1.0	13.0
14	1.0	14.0	0.5	13.5
15	1.0	15.0	1.0	14.5
16	0.0	15.0	0.0	14.5
17			2.0	16.5

SACK SPLITS - JONES IN 2017 VS. RICE IN 1999

Sacks By Qua	arter		Sacks By Location		
Quarter	<u>Jones</u>	Rice	Location	<u>Jones</u>	Rice
1st	2.0	1.0	Home	8.0	8.0
2nd	7.0	7.5	Away	7.0	8.5
3rd	2.0	4.0	•		
4th	4.0	4.0			

Sacks By Down			Sacks By Game		
Down	<u>Jones</u>	Rice	Games	<u>Jones</u>	Rice
1st	3.0	7.0	1-8	9.0	9.0
2nd	6.0	4.0	9-16	6.0	7.5
3rd	6.0	5.5			

Sacks By Month

Month '	<u>Jones</u>	Rice
September	4.0	3.0
October	4.0	4.0
November	4.0	5.0
December	3.0	2.5
lanuary	N/A	2.0

JONES HAS OPPONENTS AT A LOSS
Jones' 15.0 sacks have totaled 104 total yards lost for opponents this season. His 104 total yards lost rank second in franchise history for a single season.

Franchise Record - Sack Yardage (Season)

Rnk	Player (Team)	Yds `
1	Simeon Rice (1999)	105.5
2	Chandler Jones (2017)	104.0
3	John Abraham (2011)	99.5
4	Markus Golden (2016)	96.5
5	Bertrand Berry (2004)	95.0

Between his sacks and tackles for loss this season, Jones has accounted for 128 yards in losses by Cardinals opponents in 2017.

BY THE NUMBERS

Consecutive sellouts for the Cardinals at University of Phoenix Stadium. Arizona has sold out every game (preseason and postseason included) in 12 seasons at the venue since it opened in 2006.

Consecutive seasons the Cardinals have finished with a winning record at home, all under head coach Bruce Arians. Arizona's current streak of five consecutive seasons with a winning home record is the longest such streak in franchise history.

Wins for head coach Bruce Arians during his tenure in Arizona, including postseason. That ties Ken Whisenhunt for the most victories by a head coach in franchise history.

Cardinals record at CenturyLink Field under Arians. Arizona enters this week's game having won two straight on the Seahawks home field.

n

Points allowed by the Cardinals in their victory over the Giants last week. Arizona earned its first shutout in 25 years, having last held a team without a point on 12/12/92 vs. the NY Giants.

101

Receptions for WR Larry Fitzgerald this season. He became the oldest player in NFL history to reach 100+ catches in a season. The 2017 season marks Fitzgerald fifth career 100-catch campaign. Fitzgerald's 101 receptions in 2017 are also tied for the second-highest total in the NFL behind only Miami's Jarvis Landry (103).

210

Consecutive games that Fitzgerald has at least one reception. With a catch in this week's finale at Seattle, Fitzgerald will tie Tony Gonzalez (211) for the second-longest reception streak in NFL history behind Jerry Rice (274).

163

Total games missed by a combined 30 different Cardinals players this season. Arizona has lost its starting QB (Carson Palmer), its first-team All-Pro RB (David Johnson) and future Hall of Fame RB (Adrian Peterson), a Pro Bowl LG (Mike Iupati), both of its starting OTs (D.J. Humphries and Jared Veldheer), its starting S and the team's leading tackler (Tyvon Branch), their INT leader in 2017 (Antoine Bethea), its 2016 sack leader (Markus Golden) and its top two kickoff/punt returners (T.J. Logan and Brittan Golden) to IR this season.

Average net yards allowed per game by the Cardinals defense dating back to Week 10. That total ranks #1 in the NFL during that span.

Rushing yards for the Cardinals last three opponents combined: Titans (65), Redskins (31) and Giants (43). Arizona has held three consecutive opponents to 65 rushing yards or fewer for the first time since 1966.

20

Defensive TDs for the Cardinals dating back to the beginning of the 2013 season. Only Kansas City (21) has more during that span. Arizona scored its second defensive TD of the season last week when DL Robert Nkemdiche picked up a fumble by fellow University of Mississippi alum Eli Manning and returned it 21 yards for a score.

38.5

Sacks for LB Chandler Jones dating back to the beginning of the 2015 season. That is the highest total in the NFL during that span.

15.0

Sacks for Jones in 2017, the most in the NFL.

INTs for S Antoine Bethea in last week's win over the Giants. It was the first career multi-INT game for the 12-year vet. Bethea established a new career high with five INTs in 2017.

1,803

Career points for K Phil Dawson. In last week's game, Dawson moved past K Sebastian Janikowski (1,799) into 10th place on the NFL's all-time scoring list.

Average yards per punt for Andy Lee so far in 2017. The Cardinals franchise single-season record for punting average is 47.0 (Ben Graham, 2009).

Tackles for LB Karlos Dansby this season. The 2017 season represents Dansby's 10th career 100-tackle campaign. He has posted 100+ tackles in six of his eight seasons with the Cardinals, and in each of his last five (2007-09; 2013; 2017).

MILESTONES WITHIN REACH

• With a win Bruce Arians would have 50 total wins as head coach in Arizona - including postseason. He would establish a new franchise record for wins by a head coach.

• With a win, the Cardinals would improve to 4-1 at CenturyLink Field during Arians' ténure in Arizona.

WR Larry Fitzgerald

 With a reception, Fitzgerald would have at least one reception in 211 consecutive games, tying Tony Gonzalez for the second-longest reception streak in NFL history.

• With nine receptions, Fitzgerald would have 110 catches in 2017. That would establish a new franchise single-season record, surpassing his total from the 2015 season (109).

• With a TD reception, Fitzgerald would tie Tony Gonzalez (111) for seventh place on the NFL's all-time TD receptions list.
• With 97 receiving yards, Fitzgrald would join Hall of Fame WR Jerry Rice as the only players in NFL history with 2,000+ receiving yards against three different teams (Rams, 49ers, Seahawks).

• With a sack, Jones would become just the third player in franchise history with 16.0+ sacks in a season - and the first since Simeon Rice (16.5) in 1999.

• With a sack, Jones would join Justin Houston (13 in 2014) and Demarcus Ware (14 in 2008) as the only players with at least one sack in 13 games in a single season.

• With two sacks, Jones would pass Rice (16.5 in 1999) and establish a new franchise record for sacks in a season with 17.0.

DL Xavier Williams

• With two FGs, Dawson would become just the fourth player in franchise history with 30+ FGs in a season.

CARDINALS PRONUNCIATIONS

T Khalif Barnes kuh-LEEF G/C Evan Boehm BAME (like Name) WR Jaron Brown juh-RON SLB Deone Bucannon dav-OWN

S Tyrann Mathieu TY-run (like Byron) / Matthew MORE-oh DL Josh Mauro DL Robert Nkemdiche kim-DEE-chee LB Haason Reddick HUH-sahn C Max Tuerk Turk **CB Tramon Williams** truh-MON

NFL SCHEDULE - WEEK 17

ex-ZAVE-yer

Below is a look at the NFL schedule for Week 17 of the regular season.

Sunday. December 31
Cleveland Browns at Pittsburgh Steelers - 11:00 AM (CBS)
Green Bay Packers at Detroit Lions - 11:00 AM (FOX)
Houston Texans at Indianapolis Colts - 11:00 AM (FOX)
Houston Texans at Indianapolis Colts - 11:00 AM (FOX)
New York Jets at New England Patriots - 11:00 AM (FOX)
New York Jets at New England Patriots - 11:00 AM (FOX)
Dallas Cowboys at Philadelphia Eagles - 11:00 AM (FOX)
Dallas Cowboys at Philadelphia Eagles - 11:00 AM (FOX)
Carolina Panthers at Atlanta Falcons - 2:25 PM (FOX)
Carolina Bengals at Baltimore Ravens - 2:25 PM (CBS)
Jacksonville Jaguars at Tennessee Titans - 2:25 PM (CBS)
Buffalo Bills at Miami Dolphins - 2:25 PM (CBS)
Cakland Raiders at Los Angeles Chargers - 2:25 PM (CBS)
Kansas City Chiefs at Denver Broncos - 2:25 PM (CBS)
San Francisco 49ers at Los Angeles Rams - 2:25 PM (FOX)

MEDIA SCHEDULE - WEEK 17

San Francisco 49ers at Los Angeles Rams - 2:25 PM (FOX)

The Cardinals practice and media schedule for this week is listed below. Practice is open each day for approximately the first 20 minutes and the locker room will be open for 45 minutes. All requests for assistant coach availability need to be made in advance through the Cardinals Media Relations staff.

Wed, 12/27 11:20 AM - Practice

Seahawks Conference Call

TBD - Head Coach Pete Carroll

HC Bruce Arians and QB Drew Stanton available at approx. 1:20 PM and players available in locker room

Thur, 12/28 11:10 AM - Practice

Coordinators James Bettcher (Defense), Harold Goodwin (Offense) and Amos Jones (Special Teams) available following practice at approx. 1:00 PM and players available in locker room

Fri, 12/29 11:00 AM - Practice

Head coach Bruce Arians available at approx. 12:30 PM and players available in locker room

Sun, 12/31 Cardinals vs. Seahawks, 2:25 PM - CenturyLink Field

9TH SEASON WITH 1,000

With 119 receiving yards last week against the Giants, WR Larry Fitzgerald reached 1,101 receiving yards this season. The 2017 season marks the ninth time in his career he has had 1,000+ receiving yards. In NFL history, just two players have more: Jerry Rice (14) and Randy Moss (10).

NFL Record - Seasons with 1,000+ Receiving Yards

Rnk	Player	(Years)		1,00
1	Jerry Ri	ce (1985-0)4)+	14
2	Randv	Moss (199	8-12)	10
3t	Larry Fi	itzgerald (2	2004-17)*	9
3t	Tim Bro	own (1988	-04)+	9
3t	Terrell (Owens (19	96-10)	9
3t	Jimmy :	Smith (199	92-05)	9
+Hall	of Fame	Inductee	*Aćtive	Player

His nine seasons with 1,000+ receiving yards are four more than any other player in franchise history. WR Anquan Boldin ranks second with five.

Fitzgerald has posted 90+ receptions in a season eight times. That represents the highest total in NFL history.

NFL History – Seasons with 90+ Receptions

171117	i layer (rears)	20
1	Larry Fitzgerald (2004-17)*	8
2t	Marvin Harrison (1996-08)+	6
2t	Jerry Rice (1985-04)+ '	6
2t	Torry Holt (1999-09)	6
2t	Brandon Marshall (2006-17)*	6
+Hall	of Fame Inductee *Active Play	er

LARRY CONTINUES CLIMB IN 2017

WR Larry Fitzgerald has continued his climb up the NFL's all-time receiving lists this season. His most recent move came in Week 14 vs. the Titans.

With 44 receiving yards against Tennessee, Fitzger-ald passed 2018 Hall of Fame Semi-finalist WR Randy Moss (15.292) and moved into third place on the NFL's all-time receiving yardage list. Fitzgerald has moved up six spots (9th to 3rd) on the all-time receiving yardage list this season.

Fitzgerald ranks third in NFL history for both receptions (1,226) and receiving yards (15,490). Fitzgerald and WR Jerry Rice (1st in receptions & yards) are the only players that rank in the top-5 in NFL history in both receptions and

receivina vards.

NFL All-Time Receiving Yardage Leaders Yds					
	<u>Yards</u>	Player	<u>Years</u>	To Pass	
1		Jerry Rice+	1985-2004	7,406	
2	15,934	Terrell Owens	1996-2010	445	
3	15,490	Larry Fitzgerald*	2004-	-	
4	15,292	Randy Moss	1998-2012	-	
5	15,208	Isaac Bruce	1994-2009	-	
+Hal	l of Fame	Inductee *Active	in 2017		

In Week 13 vs. the Rams, Fitzgerald became just the third player in NFL history to reach 1,200+ career receptions. He ranks third in NFL history with 1,226 receptions in his career.

NFL	NFL All-Time Receptions Leaders Rec					
Rnk	Rec	<u>Player</u>	<u>Years</u>	To Pass		
	1,549	Jerry Rice+	1985-2004	324		
2		Tony Gonzalez	1997-2013	100		
3	1,226	Larry Fitzgerald*	2004-	-		
4	1,150	Jason Witten*	2003-	-		
5	1,102	Marvin Harrison+	1996-2008	-		
+Ha	+Hall of Fame Inductee *Active in 2017					

2ND ALL-TIME IN RECEPTIONS AND RECEIVING YARDS WITH ONE TEAM In NFL history, only Jerry Rice (1,281 receptions for 19,247 yards with San Francisco) has more receptions and receiving yards with a single team that Fitzger-ald (1,226 receptions for 15,490 yards) has with Arizona.

NFL History - Receptions with One Team

<u>Rnk</u>	<u>Player</u>	Rec	<u>Team</u>
1	Jerry Rice	1,281	San Francisco
2	Larry Fitzgerald	1,226	Arizona
3	Jason Witten	1,150	Dallas
4	Marvin Harrison	1,102	Indianapolis
5t	Reggie Wayne	1,070	Indianapolis
5t	Tim Brown	1,070	LA/Oakland

NFL History – Receiving Yards with One Team Rnk Player Yards Team

1	Jerry Rice	19,247	San Francisco
2	Larry Fitzgerald	15,490	Arizona
3	Tim Brown	14,734	L.A./Oakland Raiders
4	Marvin Harrison	14,580	Indianapolis
5	Reggie Wayne	14,345	Indianapolis

210 AND COUNTING

Fitzgerald has at least one catch in 210 consecutive games, the third-longest streak in NFL history. With catch this week in Seattle, Fitzgerald will tie Tony Gonzalez (211) for the second-longest streak in league annals.

NFL Record - Consecutive Games with a Reception Rnk Player (Years) Games <u>Rnk</u>

Jerry Rice (1985-2004)	274
Toný Gonzalez (2000-2013)	211
Larry Fitzgerald (2004-)	210
Marvin Harrison (1996-2008)	190
Hines Ward (1998-2010) '	186
	Jerry Rice (1985-2004) Tony Gonzalez (2000-2013) Larry Fitzgerald (2004-) Marvin Harrison (1996-2008)



A Look at Fitzgerald's Reception Streak

--Fitzgerald has at least one catch in 216 of 217 career games played. His current streak dates back to the final nine games of his rookie season in 2004. The streak is over 13 years old.

--Among active players, only Dallas TE Jason Witten (232) has a reception in more total games than Fitzgerald (216).

--Fitzgerald's streak of 210 consecutive games with a reception in the secondlongest in NFL history for a player with a single team (Jerry Rice, 225 straight

--In Fitzgerald's current 210-game streak, he has had multiple receptions in 203 of those contests. He has an on-going streak of 60 consecutive games with mutliple receptions.

--Fitzgerald has at least one reception in all 40 different stadiums he has played in during his NFL career. In Week 7 the Cardinals played at Twickenham Stadium in London, which became the 40th different venue in which Fitzgerald has at least one catch.

THRILLING THE HOME FANS

In his eight games at University of Phoenix Stadium this season, Fitzgerald recorded 64 receptions <u>for 705 yards and five TDs.</u> No player in the NFL has more receptions at home this season than Fitzgerald.

Fitzgerald has been thrilling fans at University of Phoenix Stadium since the venue opened in 2006. In his 12 seasons at the stadium, he has 561 total receptions. In NFL history, only Jerry Rice (646 at Candlestick Park) had more receptions in any stadium than Fitzgerald has at University of Phoenix Stadium.



NFL History - Receptions By Stadium

141 -	WE THIS COLY RECEPTIONS BY Stadium					
Rnk	Player (Team)	Rec	<u>Gms</u>	<u>Stadium</u>	To Pass	
1	Jerry Rice (SF)	646	119	Candlestick Park	86	
2	Larry Fitzgerald (AZ)	561	94	Univ. of Phoenix Stadium	-	
3	Andre Johnson (Hou)	560	88	NRG Stadium	-	
4	Cris Carter (Min)	531	96	Mall of America	-	
5	Marvin Harrison (Ind)	515	87	RCA Dome	-	

Fitzgerald has 7,052 career receiving yards at University of Phoenix Stadium. That total ranks fourth in NFL history for a single stadium.

NFL History – Receiving Yards By Stadium

Rnk	Player (Team)	Yds	Gms	<u>Stadium</u>	To Pass
1	Jerry Rice (SF)	9,403	119	Candlestick Park	2,352
2	Andre Johnson (Hou)	7,776	88	NRG Stadium	725
3	Marvin Harrison (Ind)	7,189	87	RCA Dome	138
4	Larry Fitzgerald (AZ)	7,052	94	Univ. of Phoenix Stadium	-
5	Steve Largent (Sea)	6,822	101	Kingdome	-

TYING A CAREER-HIGH ON MONDAY NIGHT

In Week 3 vs. Dallas on Monday Night Football, Fitzgerald tied his careerhigh with 13 receptions against the Cowboys. <u>It marked the third time in his career - and first time since the 2009 season (10/18/09 @ Seattle) that</u> he recorded 13 receptions in a game.

With his performance vs. the Cowboys on Monday Night Football, Fitzgerald became just the third player in NFL history - 34 years old or older - to post 13+ receptions and 140+ receiving yards in a game.

Players with 13+ Receptions/140+ Receiving Yards (Age 34 or older)

<u>Player</u> Larry Fitzgerald	<u>Rec</u> 13	<u>Yds</u> 149	Opponent 9/25/17 vs. Dallas	Age 34 years, 25 days
Steve Smith	13	186	9/27/15 vs. Cincinnati	36 years, 138 days
Tim Brown	13	144	10/27/02 @ Kansas City	36 years, 97 days

AN OVERTIME GAME-WINNER VS. THE 49ERS
The Cardinals victory over the 49ers in Week 4 was won on Fitzgerald's 19yard TD reception in OT. It was his first career overtime TD in the regular season. <u>Combined with his OT game-winning TD against the Packers in the</u> 2015 Divisional matchup, he became the first player in NFL history with an OT TD reception in both the regular season and the postseason.

FITZGERALD AT 110 TOUCHDOWNS IN HIS CAREER

Fitzgerald reached 100 career TD catches in the 2016 season opener. Since then, he has been building on that total and continuing his climb up the NFL's all-time list for career TD catches. Fitzgerald's 13-yard TD catch last week against the NY Giants - his sixth TD of 2017 - was the 110th of his career.

NFL Career Leaders—Touchdown Receptions

<u>Rnk</u>	<u>TDs</u>	Player (Years)
1	197	WR Jerry Rice (1985-04)+
2	156	WR Randy Moss (1998-12)
3	153	WR Terrell Owens (1996-10)
4	130	WR Cris Carter (1987-02)+
5	128	WR Marvin Harrison (1996-08)
6	114	TE Antonio Gates (2003-)#
7	111	TE Tony Gonzalez (1997-14)
8	110	WR Larry Fitzgerald (2004-)#
9t	100	WR Steve Largent (1976-89)+
9t	100	WR Tim Brown (1988-04)+
+Hall	of Fam	ne Inductee #Active Players



Fitzgerald is one of just six players in NFL history to score 100+ receiving TDs with a single team. He and Chargers TE Antonio Gates are the only active players to have done so. The other four are all in the Pro Football Hall of Fame.

NFL Players to Score 100+ TD with One Team

<u>Player</u>	<u>Team</u>	<u>TDs</u>
Jerry Rice+	San Francisco	176
Marvin Harrison+	Indianapolis	128
Antonio Gates#	L.A. Chargers	114
Larry Fitzgerald#	Arizona	110
Cris Carter+	Minnesota	110
Steve Largent+	Seattle	100
+Hall of Fame Indu	ctee #Active F	layers

TD By Season

Season

Including postseason, Fitzgerald's 120 career TD receptions represent the sixth-best total in NFL history behind Jerry Rice (219), Randy Moss (166), Terrell Owens (158), Cris Carter (138) and Marvin Harrison (130).

FITZGERALD TOUCHDOWN SPLITS

TD Ro TDS 18 17 11 85 55 44 33 33 32 22 22 21 11	ec. By Opponent Opponent Los Angeles/St. Louis San Francisco Seattle Philadelphia Chicago	<u>TDs</u> 39 28 12 7 5	ec. By Quarterback Quarterback Kurt Warner Carson Palmer Josh McCown John Skelton Kevin Kolb	TD B TDs 31 25 22 18 9	4-9 ya 10-19 20-29 3 or fe 30-59	ice rds yards yards wer yards yards
ב	Detroit	2	Matt Leinart	Э	60+ ya	irus
2	Tampa Bay	4	Derek Anderson	T	/NI.	TD- 4:
4	Houston	3	Drew Stanton			TDs Against
3	Green Bay	5 4 3 2 1	Blaine Gabbert Max Hall	Tear	_	<u>Games</u>
2	Indianapolis Jacksonville	1	Richard Bartel		more	3 3 3 3
2			John Navarre	Den NY J		3 2
2	New England Buffalo	1 1 1	Shaun King			3 2
3	Washington	1	Brian St. Pierre	PILLS	burgh	5
2	Carolina	1	bilaii St. Fierre			
2	Cincinnati	TDs I	By Quarters			
2	Dallas	TDs	<u>Quarter</u>			
2	Kansas City	40	2 nd			
2	Miami	32	4 th			
2	NY Giants	24	3 rd			
1	Atlanta	13	1 st			
1	Cleveland	1	ŌT			
1	Minnesota					
	New Orleans	TD B	y Days			
1 1	Oakland	TDs	<u>Ďaý</u>			
1	San Diego	102	Sunday			
1	Tennessee	4	Thursday			

Saturday Monday

NOTES	ON	THE	110

–Fitzgerald has 40 TD receptions in the 2^{nd} quarter and 32 in the 4^{th} quarter. He has more TDs - of any kind - in both the 2^{nd} and 4^{th} quarters than any other active player in the NFL. His 24 TDs in the 3^{rd} quarter are also the most in the NFL among active players.

--Fitzgerald also has 33 career go-ahead TD receptions. Among active NFL players, only Antonio Gates (38) has more.

--Gates (114), Fitzgerald (110) and Cardinals teammate RB **Adrian Peterson** (104) are the only active players in the NFL with at least 100 TDs.

A chronological loo	k at even	y one of Fit	zgerald	's 110	TD receptio	ns.

	onological look	at every on	e oi ri	
#	Date 10/10/2004	Opp @ SF @ SEA @ MIA @ CAR STL @ SEA @ SEA	Yds 24 25 21 8 4 29 29	Quarterback Josh McCown Josh McCown Josh McCown Shaun King Josh McCown Josh McCown Josh McCown Kurt Warner Josh McCown Josh McCown Josh McCown Josh McCown Josh McCown
1 5	T0/T0/2004 10/24/2004 11/7/2004 11/71/2004 12/19/2004 12/19/2004 12/26/2004	[™] SF _Δ	55	Josh McCown
3	11/7/2004	@ MiA	2	Josh McCown
4	11/24/2004 12/19/2004 12/19/2004 12/26/2004 12/26/2005 10/2/2005 10/2/2005 10/23/2005 11/23/2005 11/20/2005 11/20/2005 11/20/2005 11/20/2005 11/20/2005 11/20/2005 11/20/2005 11/20/2005	@ CAR	21	Shaun King
5	12/,19/,2004	- <u>ST</u> L	8	Josh McCown
9	12/,19/,2004	ŞİĻ	40	Josh McCown
2	12/26/2004	@ ŠĖĀ @ SEA @ NYG	29	Josh McCown
9	9/11/2005	@ NYG	1	Kurt Warner
10	1072/2005	SF	17	Josh McCown
11	10/2/2005 10/9/2005 10/23/2005	CAR	26	Josh McCown
12	10/,23/,2005	TEN	34	Josh McCown
13	11/13/2005	@ DET @ STL	ş	Kurt Warner
12	11/57/5005	W SIL	4	Kurt Warner
16	10/2/2005 10/9/2005 10/9/2005 11/23/2005 11/13/2005 11/20/2005 11/27/2005 12/18/2005 12/24/2005	© NYG SF CAR TEN DET Ø DET JAX Ø HOU PHI	12	Kurt Warner Kurt Warner Kurt Warner John Navarre
17	12/24/2005	PHI	25	
18	12/24/2005 1/1/2006 9/24/2006 10/8/2006 12/3/2006 12/10/2006 12/24/2006 12/34/2006	(a) [N]]	25	Josh McCown
19	9/24/2006	SIL	ĘΖ	Kurt Warner
51	12/3/2006	@ STL	ر 11	Matt Leinart
22	12/1072006	ŠĖĀ	5	Matt Leinart
23	12/24/2006	@ ŠF ` @ SD	6	Matt Leinart
24	12/31/2006	STL KAN @ STL SEA @ SF @ SD @ STL	9	Matt Leinart Matt Leinart Matt Leinart Matt Leinart Matt Leinart Kurt Warner
35	11/11/2007	@ <u>\$1</u> L	1	Kurt Warner Kurt Warner Kurt Warner Kurt Warner
57	11/11/2007	DET	ว้ด	Kurt Warner
28	11/18/2007	ത വ്വ	5	Kurt Warner
29	11/,25/,2007	SE	28	Kurt Warner
3U	10/8/2006 12/3/2006 12/10/2006 12/24/2006 12/31/2006 10/7/2007 11/11/2007 11/11/2007 11/15/2007 11/25/2007 11/25/2007 12/30/2007 12/30/2007	۵ <u>۲</u> ۲ ۲	48	Kurt Warner Kurt Warner Kurt Warner
37	15/1672007	@ SEA @ NO	拉	Kurt Warner Kurt Warner
33	12/30/2007	ŠŤĬ	21	Kuri vvarner
<u>34</u>	<u>12/30/2</u> 007	SF SF @ SEA @ NO STL STL	6	<u>Kurt Warner</u>
35	9/7/2008		1	Kurt Warner Kurt Warner
35	9/2172008 1075/2008	@ WAS	92	Kurt Warner
$\# 123456789 \\ 91111111111111111111111111111111111$	9/1-/2005 10/2/2005 10/2/2005 10/2/2005 11/23/2005 11/23/2005 11/23/2005 11/24/2005 12/18/2006 12/24/2006 12/24/2006 12/3/2006 12/3/2006 12/3/2006 12/3/2006 12/3/2006 12/3/2006 12/3/2006 12/3/2006 12/3/2006 12/3/2006 12/3/2006 12/3/2006 12/3/2006 12/3/2007 11/15/2007 11/15/2007 11/25/2007 12/30/2007 12/30/2007 12/30/2007 12/30/2008 10/5/2008 10/5/2008 11/27/2008 11/27/2008 11/27/2008 11/27/2008 11/27/2008 11/27/2008 11/27/2008 11/27/2008 11/27/2008 11/27/2008 11/27/2008 11/27/2008 11/27/2008 11/27/2008 11/27/2008 11/27/2008 11/27/2008 11/27/2008 11/27/2008	WAS BUF BUF DAL SF PHI @ PHI STL	1 1 1 1 1 1 1 1 1 1 1 1 1 1 1 1 1 1 1	Kurt Warner Kurt Warner Kurt Warner Kurt Warner Kurt Warner Kurt Warner
39	10/1272008	ĎĂĹ	2	Kurt Warner
40	11/,10/,2008	ŞF.	5	Kurt Warner
41	11/27/2008	@ PHI @ PHI	1	Kurt Warner
42	12/7/2008	@ PHI	12	Kurt Warner
43	15/2172008	@ NE	78	Kurt Warner Kurt Warner Kurt Warner Matt Leinart Kurt Warner
45	12/28/2008	@ NE SEA SEA	5°	Kurt Warner
46	12/28/2008	SEA	38	
4/	9/13/2009 9/20/2009	SFO	5,	Kurt Warner
49	9/13/2009 9/20/2009 10/11/2009 10/11/2009 10/18/2009 11/8/2009 11/8/2009 11/15/2009 11/25/2009 12/6/2009 12/20/2009	SFO @ JAX HOU HOU @ SEA @ CHI @ SEA @ STL	52 926 117 18 1134 110	Kurt Warner
50	1071172009 10/11/2009	HŎŬ	26	Kurt Warner
51	10/18/2009 11/8/2009 11/8/2009	@ SEA @ CHI @ CHI	2	Kurt Warner
날	11/8/3009	@ CHI	11	igui i vyarrici
54	11/15/2009	SFA	18	Kurt Warner Kurt Warner
55	11/22/2009	@ ŠŦĹ`	11	Kurt warner
56	12/6/2009	MIN	34	Kurt Warner
57	12/20/2009	@ DET STL	1	Kurt Warner Kurt Warner Kurt Warner
58	1/3/2010	GNB	- 10	Kurt Warner
60	14/28/2008 9/13/2009 10/11/2009 10/11/2009 10/11/2009 11/18/2009 11/18/2009 11/18/2009 11/15/2009 11/2/2009 12/20/2009 12/20/2009 12/20/2009 12/20/2010 9/12/2010 10/31/2010 10/31/2010 10/31/2010 10/31/2010 10/31/2011 11/13/2011 11/13/2011 11/13/2011 11/13/2011 11/13/2011 11/13/2011 11/13/2011 11/13/2011 11/13/2011 12/12/21/2010	@ STI	3 21 8 3 5 3 10 73 12 13	Kurt Warner Brian St. Pierre Derek Anderson Derek Anderson Max Hall Derek Anderson Derek Anderson John Skelton Kevin Kolb John Skelton John Skelton
61	9/12/2010 9/26/2010 10/31/2010 10/31/2010	OAK TB TB @ KC @ SF @ WAS @ SEA @ PHI	8	Derek Anderson
62	10/31/2010	ŢB	3	Max Hall
64	10/31/2010 11/21/2010	⊚ KC I B	2	Derek Anderson
65	1/2/2010	<u>@ KC</u> @ SF @ WAS @ <u>SE</u> A	10	John Skelton
66	9/1872011 9/25/2011	@ WAS	73	Kevin Kolb
67	9/25/2011	@ <u>ŞE</u> A	12	Kevin Kolb
60	1176/2011 11/13/2011	@ PHI	12	John Skelton
70	11/13/5N11	# FIII	1 0	John Skelton
ŹĬ	11/13/2011 11/20/2011 12/11/2011 12/24/2011	@ PHI @ SE	23	Richard Bartel
72	12/,11/,2011	SF	46	John Skelton
/3	12/24/2011	<u> @ CIN</u>	30	John Skelton
144	9/23/2012	MIΔ	3/	Kevin Kolb
76	9/23/2012 9/30/2012 10/14/2012	BÜF	ğ	Kevin Kolb
<u>77</u>	11/4/2012	@ GB	31	John Skelton Richard Bartel John Skelton John Skelton Kevin Kolb Kevin Kolb Kevin Kolb John Skelton
/ŏ	9/8/2013 9/8/2013 9/29/2013 10/13/2013 11/17/2013 11/124/2013 11/24/2013 12/1/2013	PH PFF A PFF	7360 337 33931 421350 14463 7104 463 7	Carson Laimer
8ŏ	9/2972013	ã ŤB ¯	13	Carson Palmer
81	10/13/2013	@ \$ <u>F</u>	75	Carson Palmer
82	10/,47/,2013	© Y\rac{\text{Y}}	<u> 10</u>	Carson Palmer
87 87	11/1/1/2013	@ JÁX IND	14 /	Carson Palmer
85	11/24/2013	iйК	26	Carson Palmer
86	12/1/2013	@ <u>PH</u> I	<u>4</u> 3	Carson Palmer
87	12/8/2013	STL	7	Carson Palmer
δŏ	11/13/2011 11/13/2011 11/20/2011 12/11/2011 12/24/2011 9/23/2012 9/30/2012 9/30/2012 9/8/2013 9/8/2013 9/8/2013 9/29/2013 10/13/2013 10/13/2013 11/24/2013 11/24/2013 11/24/2013 11/24/2013 11/24/2013 11/24/2013 11/24/2013 10/12/2014 10/26/2014	WAS	24 80	Carson Palmer
90	9/20/2015	@ CHI	8	Carson Palmer
91	9/20/2015 9/20/2015 9/20/2015 9/27/2015 9/27/2015 10/11/2015 11/1/2015	@ CHI @ CHI @ CHI SF SF	28	Carson Palmer
92	9/,20/,2015	@ ČHi	9	Carson Palmer
93	3//5///5015	ջ늗	4	Carson Palmer
95	16711778 d 2 c	@ DET	9	Carson Palmer
96	9/20/2015 9/20/2015 9/20/2015 9/27/2015 9/27/2015 10/11/2015 11/11/2015 12/27/2015	@ DET @ CLE	6	Carson Palmer
97	11/1/2015 12/27/2015 1/3/2016	© CLE GB SEA NE NE TB GSF QSF QB LA	3_	Carson Palmer
98	1/3/2016	SEA NIE	1 /	Carson Palmer
100	1/3/2016 9/11/2016 9/11/2016 9/18/2016 10/6/2016 10/6/2016 1/1/2017	ΝĒ	ر 1	Carson Palmer
ĮŎĬ	9//18//2016	ŢĔ	4	Carson Palmer
102	10/6/2016	@ SF	21	Drew Stanton
103	19/9/2016	@ \$F @ \$F @ LA	~9	Drew Stanton
104	\$/;5\5\5\\\\\\\\\\\\\\\\\\\\\\\\\\\\\\\\	ω LA DΔI	<u>ع</u> 15	Carson Palmer
106	1071/2017	DAL SF TB	19	Çarson Palmer
77777777890 8812388888889 9912334567 110034 110034 110034 110034 110034 110034 110034	10/12/014 10/726/2014 10/726/2014 9/20/2015 9/20/2015 9/22/2015 9/27/2015 9/27/2015 10/11/2015 11/12016 9/11/2016 9/11/2016 9/11/2016 10/6/2016 10/6/2016 10/6/2016 10/12/17 10/12/17 10/12/17 10/12/17	TB	240 829 48263 7 31 4225 11205 113	Carson Palmer Carson Palmer Carson Palmer Blaine Gabbert Blaine Gabbert Blaine Gabbert
108	1 5/57/5/	@ Hou LAR	45	Blaine Gabbert
110	12/24717	ŇŶĠ	1 3	Drew Stanton
-	, .,			

#11 HAS HALL OF FAME CREDENTIALS

Below is a look at the career of Larry Fitzgerald through his first 217 career games compared to the 25 modern era WRs currently in the HOF and where they stood at that point in their career.

At this point in his career, Fitzgerald has more receptions (1,226) than all of the receivers enshrined in Canton had through 217 games. Fitzgerald also has more receiving yards (15,490) than all HOF receivers through 217 games played except Jerry Rice (18,025).

Fitzgerald Vs. Modern Era WRs in the Hall of Fame (216 Games)								
Player, HOF Year	<u>Years</u>	<u>G</u>	Rec	<u>Yds</u>	Avg.	Y/G	TD	Yd G
Larry Fitzgerald	2004-	217	1,226	15,490	12.6	71.4	110	46
Jerry Rice, '10	1985-04	217	1,182	18,025	15.2	83.1	166	64
Marvin Harrison, '16	1996-08	190	1,102	14,580	13.2	76.7	128	59
Cris Carter, '13	1987-02	217	1,043	13,276	12.7	61.2	126	41
Tim Brown, '15	1988-04	217	987	13,811	14.0	63.6	97	42
Andre Reed, '14	1985-00	217	930	12,990	14.0	59.9	86	36
Art Monk, '08	1980-95	217	925	12,500	13.5	57.6	67	33
Steve Largent, '95	1976-89	200	819	13,089	16.0	65.4	100	40
Michael Irvin, '07	1988-99	159	750	11,904	15.9	74.9	65	47
James Lofton, '03	1978-93	217	735	13,593	18.5	62.6	75	43
Charlie Joiner, '96	1969-86	217	700	11,418	16.3	52.6	61	27
Charley Taylor, 84	1964-77	165	649	9,110	14.0	55.2	79	21
Don Maynard, '87	1958, 60-73	186	633	11,834	18.7	63.6	88	50
Raymond Berry, '73	1955-67	154	631	9,275	14.7	60.2	68	23
Fred Biletnikoff, '88	1965-78	190	589	8,974	15.2	47.2	76	21
Lance Alworth, '78	1962-72	136	542	10,266	18.9	75.5	85	41
John Stallworth, '02	1974-87	165	537	8,723	16.2	52.9	63	25
Bobby Mitchell, '83	1958-68	148	521	7,954	15.3	53.7	65	25
Tommy McDonald, '98	1957-68	152	495	8,410	17.0	55.3	84	24
Paul Warfield, '83	1964-77	157	427	8,565	20.1	54.6	85	22
Tom Fears, '70	1948-56	87	400	5,397	13.5	62.0	38	15
Elroy "Crazy Legs" Hirsch, '68	1946-57	127	387	7,029	18.2	55.3	60	-
Dante Lavelli, '75	1946-56	123	386	6,488	16.8	52.7	62	-
Pete Pihos, '70	1947-55	107	373	5,619	15.1	52.5	61	14
Bob Hayes, '09	1965-75	132	371	7,414	20.0	56.2	71	23
Lynn Swann, '01	1974-87	116	336	5,462	16.3	47.1	51	11



In fact, Fitzgerald's career numbers already surpass those of but one receiver currently in the HOF. He has more career receptions than 24 of the 25 receivers in the HOF: Swann (336), Hayes (371), Pihos (373), Lavelli (386), Hirsch (387), Fears (400), Warfield (427), McDonald (495), Mitchell (521), Stallworth (537), Alworth (542), Biletnikoff (589), Berry (631), Maynard (633), Taylor (649), Irvin (750), Joiner (750), Lofton (764), Largent (819), Monk (940), Reed (951), Brown (1,094), Carter (1,101) and Harrison (1,102).

He has more career receiving yards than 24 of the 25 receivers in the HOF: Fears (5,397), Swann (5,462), Pihos (5,619), Lavelli (6,488), Hirsch (7,029), Hayes (7,414), Mitchell (7,954), McDonald (8,410), Warfield (8,565), Stallworth (8,723), Biletnikoff (8,974), Taylor (9,110), Berry (9,275), Alworth (10,266), Maynard (11,834), Irvin (11,904), Joiner (12,146), Monk (12,721), Largent (13,089), Reed (13,198), Carter (13,899), Lofton (14,004), Brown (14,934) and Harrison (14,580).

A Career Full of Accomplishments:

- Franchise career leader in receptions (1,226), receiving yards (15,490), receiving TDs (110), total TDs (110) and 100-yard receiving games (46). His nine 1,000-yard seasons are also a franchise record.
- •Led the NFL with 107 receptions in 2016, marking the second time in his career (103 in 2005; tied with Steve Smith) he had done so. He became the first player in NFL history to lead the NFL in receptions at least 11 years apart. Prior to Fitzgerald, the longest span between leading the league in receptions was six by Jerry Rice (1990, 1996).
- Fitzgerald (11) joins Hall of Famer Jerry Rice (13) as the only wide receivers in NFL history to be named to the Pro Bowl at least 11 times.
- •Fitzgerald had more receptions in his first 200 career games (1,116) than any player in NFL history.
- •One of just five players in NFL history to record at least 1,400 receiving yards in a season four times in their career: Jerry Rice (6), Randy Moss (4), Marvin Harrison (4) and Andre Johnson (4).
- •At 28 years, 74 days old, he became the third-youngest player in NFL history to reach 70 career receiving TDs behind only Randy Moss (26 years, 269 days old) and Hall of Famer Jerry Rice (28 years, one day old).
- •At 32 years, 97 days old, he became the youngest player in NFL history to reach 1,000 career receptions.
- •At 31 years, 102 days old, he became the youngest player in NFL history to reach 900 career receptions.
- •At 30 years, 57 days old, he became the youngest player in NFL history to reach 800 career receptions.
- •At 30 years, 85 days old, he became the youngest player in NFL history to reach 11,000 receiving yards.
- •In 2010, he became the first player in NFL history to record 90+ receptions five times in their first seven seasons.
- •During the 2008 postseason, he broke virtually every major playoff receiving record, establishing new single-season marks for receptions (30), receiving yards (546) and TDs (7). His four 100-yard receiving games in the postseason established a new NFL record for consecutive games with 100 yards receiving.
- His 10 TD receptions in nine career postseason games are an NFL record for a player in their first nine career playoff contests.
- •With a then franchise-record 103 receptions during the 2005 season, he became the youngest player in NFL history to record a 100-catch campaign when he reached the mark at 22 years, 123 days old.
- •Led the NFL in receiving TDs in both the 2008 (12) and 2009 (13) seasons. In addition to his 10 receiving TDs in 2007, he became the first player in franchise history to record at least 10 TDs in three consecutive seasons.
- •At 29 years, 44 days old, joined Randy Moss (28 years, 314 days) as the only players in NFL history to reach 10,000 career receiving yards before the age of 30.
- One of just five players in NFL history to record 15,000+ receiving yards and 100+ TD receptions in their career.

NELSON A BIG PLAY THREAT

Third-year WR J.J. Nelson - the fastest player at the 2015 NFL Combine (4.28 seconds in 40-yard dash) - has 73 receptions for 1,357 yards in his career. Dating back to the beginning of his rookie season in 2015, his average of 18.6 yards per reception is the highest in the NFL (min. 50 receptions).



Rnk	Player (Team)	Avg.	Rec	Yds
1	J.J. Nelson (AZ)	18.6	73	1,357
2	Rob Gronkowski (NE)	16.9	166	2,800
3	Markus Wheaton (Chi)	16.7	51	851
4	T.Y. Hilton (Ind)	16.5	214	3,524
5	Marquise Goodwin (SF)	16.3	85	1,389



Of Nelson's 11 career TD receptions, five have covered 30+ yards - including three of 50+ yards. His 80-yard TD catch at Seattle in Week 16 last season was the longest TD reception ever by a Seahawks opponent at CenturyLink Field (which opened in 2002).

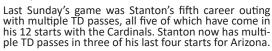
His lone reception in Week 15 at Washington went for 46 yards. It was his seventh career reception of 40+ yards - and his second this season.

In Week 14 of the '16 season at Miami, Nelson had a 56-yard TD run and an eight-yard TD catch, becoming the first Cards WR since Mal Kutner (10/24/48 vs. Boston) with a rushing and receiving TD in the same game.

Nelson caught five passes for 120 yards (24.0 avg.) and a TD in an OT victory over the Colts in Week 2. <u>That performance earned Nelson NFC Offensive Player of the Week honors for the first time in his career.</u>

STANTON RETURNING THE LINEUP

QB **Drew Stanton** completed 20 of 34 pass attempts for 209 yards and 2 TDs in leading the Cardinals to a shutout victory over the Giants last week. *In doing so, he improved to 8-4 as a starter for Arizona. He also improved* to 4-1 at University of Phoenix Stadium as a starter in that span.





Making his first start in 396 days, Stanton led the Cardinals to a 20-10 victory over the 49ers in Week 9. It was his first start since Week 5 of the 2016

Stanton had won four consecutive starts dating back to the 2014 season before the Cardinals dropped a 22-16 decision to the Seahawks in Week 10. Stanton suffered a knee injury in that game the kept him out for two weeks. He then served as backup for three games behind Blaine Gabbert.

In 12 career starts with the Cardinals, Stanton has completed 199-of-374 pass attempts for 2,433 yards, 13 TDs, 8 INTs and a 76.2 passer rating.

GABBERT SEES TIME AS STARTER IN AZ

After injuries to Carson Palmer and Drew Stanton pressed him into action, QB Blaine Gabbert made five consecutive starts for Arizona, posting a 2-3 record.

Making his second consecutive start for Arizona in Week 12, Gabbert led the Cardinals to a 27-24 victory over the Jaguars – the team that selected him with the 10th overall selection in the 2011 NFL Draft.



Facing the NFL's #1 ranked overall defense, #1 pass defense and #1 scoring defense, Gabbert completed 22-of-38 pass attempts for 241 yards, 2 TDs, an INT and an 83.3 passer rating.

In leading Arizona to a game-winning FG vs. Jacksonville, Gabbert posted the fourth game-winning drive of his career. He had two during the 2015 season with San Francisco and one in 2012 with Jacksonville.

In Week 14, Gabbert earned his second win of the season when he led the Cardinals to a victory over the Tennessee Titans.

Gabbert Career Snapshot

- --Drafted 10th overall by Jacksonville in 2011, has played in 48 games (45 starts) with the Jaguars (2011-13), 49ers (2014-16) and Cardinals (2017).
- --With three TD passes at Houston in Week 11 and two TDs in Week 12 vs. the Jaguars, Gabbert had multiple TD passes in consecutive games for the second time in his career. As a rookie in 2011, Gabbert had two TD passes in backto-back games against the Chargers (12/5/11) and Buccaneers (12/11/11).
- --His longest pass completion is an 80-yard TD pass while his longest run went for a 44-yard TD. Joins Carolina QB Cam Newton as the only active QBs in the NFL with a TD pass of 80+ yards and TD run of 40+ yards.

A WIDEOUT BREAKS OUT AT TIGHT END

He is a rookie, so the performance of Cardinals TE Ricky Seals-Jones in the last six weeks won't quite land him a spot in the Hall of Fame alongside his famous cousin - former Rams RB Eric Dickerson.

However, after starting the season on the practice squad and then being inactive in four games, Seals-Jones entered the Cardinals contest at Houston in Week 11 without a reception in his career. In the six games since, he has gotten noticed, hauling in 12 receptions for 201 yards and three TDs.

After recording his first three career receptions

reception in Week 14 vs. Tennessee.

at Houston – including two TD catches – the undrafted rookie caught four passes for a game-high 72 yards against the Jaguars in Week 12. That total included a 29-yard TD catch from QB Blaine Gabbert in the second quarter. Seals-Jones added a pair of catches for 44 yards against the Rams and had a crucial 20-yard

Seals-Jones has three TD receptions in 2017. He is just the third rookie TE in franchise history with at least three TD receptions in a season, joining Robert Awalt (6 in 1987) and Doug Marsh (4 in 1980).

Only a trio of 2017 first round draft picks - Evan Engram (NYG), O.J. Howard (TB) and David Nkoku (Cle) - have more TD receptions than Seals-Jones

NFL Leaders - TD Receptions by Rookie TE (2017)

Rnk	Player (Team)	TDs	Draft
1t	Evan Engram (NYG)	6	1st Round, 23rd overall
1t	O.J. Howard (TB)	6	1st Round, 19th overall
3	David Njoku (Cle)	4	1st Round, 29th overall
4t	Ricky Seals-Jones (AZ)	3	Undrafted Free Agent
4t	Adam Shaheen (Chi)	3	2nd Round, 45th overall
5t	Gerald Everett (LAR)	2	2nd Round, 44th overall
5t	Jonnu Smith (Ten)	2	3rd Round, 100th overall

A Few Notes on Rookie TEs

Against Houston, Seals-Jones became just the second rookie TE in franchise history to record multiple TD receptions in a game, joining Hall of Famer Jackie Smith - who had two TD receptions vs. Pittsburgh on 10/13/63.

Seals-Jones and Buccaneers rookie O.J. Howard (19th overall selection in 2017 NFL Draft) are the only rookie TEs in the last four seasons (2014-17) with multiple TD receptions in a game. Howard had two TD catches at Buffalo on 10/22/17.

Seals-Jones Makes the Switch to TE

An Army All-American and five-star recruit at Sealy (TX) High School,
Seals-Jones attended Texas A&M, where he started 31 games and hauled
in 123 receptions for 1,442 yards as a WR. It wasn't until he arrived in Arizona that he made the switch to TE.

JARON HAVING CAREER YEAR

Fifth-year WR Jaron Brown - coming off a 2016 campaign that ended with a significant knee injury - is having the best season of his NFL career in 2017.

He is tied for third on the team in receptions (30), ranks third in receiving yards (452) and is tied for second in receiving TDs (3).

Last week against the Giants, Brown finished with two receptions. His first catch of the day was significant, as it was the first career pass completion for WR Larry Fitzgerald. Brown caught a 21-yard pass from Fitzgerald in the second quarter.



Brown had one reception against the Jaguars in Week 12, and it came at a crucial time. After Jacksonville took its first lead of the game (17-16) in the fourth quarter, Brown hauled in a career-long 52-yard TD reception on the next possession to give Arizona the lead back.

It was Brown's third TD reception of the season and it served as a continuation of the year he is having in 2017. Below is a look at Brown's performance in '17 compared to his first four NFL seasons.

Statistic	2017	Career High
Receptions	30	30 (previous was 22 in 2014)
Receiving Yds	452	452 (previous was 229 in 2014)
Receiving Yds/Game	30.1	30.1 (previous was 26.7 in 2016)
Receiving TDs	3	3 (previous was 2 in 2014)
1st Downs Rec.	22	22 (previous was 14 in 2014)
Receptions of 25+ Yds	4	4 (previous was 2 in 2016)
Long Reception	52 (TD)	52 (previous was 51-yard TD in 2016)
Starts	8	8 (previous was 3 in 2014)

A rookie free agent signing out of Clemson in 2013, Brown has appeared in 70 games (13 starts) with the Cardinals and has totaled 85 receptions for 1.152 yards and eight TDs.

A key special teams performer, he has also recorded 24 special teams tackles in his career.

ELEVATING THE FRANCHISE

The 2017 season is the 11th since **Michael Bidwill** took over as team President in 2007. During that time, his leadership has transformed the franchise – both on and off the field.

Arizona's on-field accomplishments during Bidwill's tenure include a four-year stretch (2013-16) that saw the team win more games (41) than in any other four-year span in the franchise's long history.

Highlights of Bidwill's tenure as team President

• The Cardinals have gone .500 or better in seven of 10 seasons (just twice in previous 20 years) and post-

ed four double-digit win seasons (none in previous 20). The team has a 98-85-1 record under Bidwill, including the postseason.

- Of the team's seven all-time postseason wins, five have come during Bidwill's 10 years as team president. Arizona has played in nine postseason contests since Bidwill took over in 2007. The Cardinals played just seven total playoff games in their entire history prior to his tenure.
- Arizona has appeared in the NFC Championship Game twice in Bidwill's time as president (2008, 2015), including a victory in the 2008 conference title game that led to the franchise's first-ever Super Bowl appearance (Super Bowl XLIII).
- The 2015 season was a banner year for the organization as the team won the NFC West, set a franchise record for wins in the regular season (13) and earned the first postseason bye in team history.

Cardinals Under Michael Bidwill (2007-Present)

Statistic	Totals
Regular Season Record	93-81-1
Postseason Record	5-4
Overall Record	98-85-1
Regular Season Win Pct.	.534
Win Pct. – NFL Rank	t-12th
Avg. Wins Per Season (2007-16)	8.6
Regular Season Home Record	58-29-1
Postseason Home Record	4-0
Overall Home Record (RS+post)	62-29-1
Regular Season Home Win Pct.	.665
Home Win Pct. – NFL Rank	7th
Seasons with .500 Record or Better	7
Seasons with 9+ Wins	5
Seasons with 10+ Wins	4
Best Regular Season Record	13-3
Postseason Berths	4
Division Titles	3
Conference Championship Games	2
Super Bowl Appearances	1
Pro Bowl Selections	43
Primetime Games	24

MICHAEL HONORED AT MUSIAL AWARDS

On November 18, Cardinals team President **Michael Bidwill** was honored at the Musial Awards at the Peabody Opera House in St. Louis for his role in helping the local chapter of the National Football Foundation.

The St. Louis Tom Lombardo chapter of the NFF faced a shortage in funding and needed help with its signature event, an annual dinner at which it awards scholarship money to 11 area scholar-athletes and honors the top 25 high school players



and honors the top 25 high school players in the area. Bidwill responded with a check for \$10,000.

"Michael Bidwill's actions embody the goodness and decency we seek to celebrate with the Musial Awards," said Frank Viverito, president of the St. Louis Sports Commission. "This was something he certainly did not have to do and did not seek credit for. In light of everything, he sets a perfect example of what it means to be a 'good sport."

Held annually in St. Louis since 2005, the Musial Awards recognize the year's greatest moments of sportsmanship in North America and honor the sports figures who personify its virtues. The awards are named after Stan Musial, the legendary baseball player for the St. Louis Cardinals.

Past award recipients include Arnold Palmer, baseball hall of famers Joe Torre and Cal Ripken Jr., women's basketball star Tamika Catchings, U.S. tennis player Jack Sock, Little League World Series sensation Mo'ne Davis, sportscaster Ernie Johnson and Olympian Jackie Joyner-Kersee.

Bidwill is a member of the NFF Hall of Fame. In January of 2016, he and Arizona Governor Doug Ducey were inducted into the NFF Hall of Fame for their roles in helping shape the economic future of the state.

KEIM'S SUCCESSFUL RUN AS GM

Steve Keim was promoted to General Manager on January 8, 2013 after 14 seasons in the Cardinals organization. In four-plus seasons since his promotion, the Cardinals have posted a 48-30-1 record, and Keim has developed into one of the league's most highly respected GMs.

Named the 2014 Sporting News NFL Executive of the Year in a vote of NFL coaches and team executives, Keim also earned back-to-back NFL Executive of the Year honors from the editors of Pro Football Talk (2013-14).

The teams put together by Keim during his time as GM have been some of the most successful in franchise his-

tory. In 2014 the team tied the franchise record for wins in a season (11) before setting a new mark in 2015 when the Cardinals won 13 games and earned its first-ever postseason bye.



GM STEVE KEIM - BY THE NUMBERS

.614 Cards win percentage under Keim, 7th best in the NFL since '13

Wins in Keim's 1st 4 seasons – most in any 4-year span in team history

Players – on Cards current 53-man roster – brought in by Keim

819 Roster moves by Cardinals during Keim's 1st 48 months as GM

Seasons AZ finished year with top-10 defense (#2 in 2016)

2 Seasons AZ finished year with top-10 offense (#1 in 2015)

DEALING WITH CHANGES

3

When he took over as GM in 2013, Keim inherited a team that won five games the previous year and assembled a roster that doubled that win total (10-6) in his inaugural season, equaling the best single-season turnaround in franchise history in a 16-game season.

Keim has worked tirelessly to build the Cardinals roster, most notably when the team has been hit hard by injuries. During his first four seasons as GM, Arizona made 819 total roster moves. That total includes a high of 227 in 2016 as the team had 32 different players combine to miss 157 games due to injury, including seven Week 1 starters who landed on IR.

Arizona has 15 players on IR this season, including seven of the team's Week 1 starters.

PUTTING TOGETHER AN ACCOMPLISHED ROSTER

- •The rosters Keim put together over the last four years produced one of the NFL's top-10 defenses three times and one of the top-10 offenses twice. <u>Arizona and New England are the only two teams in the NFL that finished the past two seasons (2015-16) with both a top-10 offense and top-10 defense.</u>
- •During Keim's tenure, Arizona has established franchise records for wins in a season (13 in 2015), points in a season (489 in 2015), led the NFL in total offense for the first time in team history (#1 in 2015) and led the NFL in sacks for the second time ever (48.0 in 2016).

MR. B GOES INTO AZ SPORTS HALL OF FAME

On November 1, Cardinals owner **Bill Bidwill** joined former Coyotes captain Shane Doan, Grand Canyon basketball coach and former Phoenix Suns star Dan Marjerle, ASU Wrestler Anthony Robles and journalist Paola Boivin in being inducted into the Arizona Sports Hall of Fame as part of its 2017 class.

The Arizona Sports Hall of Fame honors athletes, coaches, administrators and others who have made significant contributions to Arizona sports.

Bidwill's association with the Cardinals began as a child bll boy and he is in his eighth different decade with the country's oldest continuously operated



professional football franchise. Under Bidwill's leadership, the Cardinals have won three NFC West titles and the 2008 NFC Championship.

Long noted for his philanthropy, "Mr. B" has quietly but consistently impacted Arizona by supporting numerous local charities since the team's arrival in the desert in 1988. He also directed the formation of Cardinals Charities, the team's philanthropic arm dedicated to supporting Arizona causes.

As Cardinals owner, Bidwill has long been at the forefront in providing opportunities to individuals regardless of race or gender. In 1978, Adele Harris became the first African American female executive in the NFL when she was hired as the Cardinals director of community relations. In 1981, Bidwill hired attorney Bob Wallace, making him the first African American to handle contract negotiations for an NFL club. Arizona was also the first NFL team with an African American GM/head coach tandem (Rod Graves/Dennis Green, 2004).

"He saw men that were capable of doing the job and wanted them to be a part of his organization," WR Larry Fitzgerald said of Bidwill's hiring of Green and Graves in 2004, the same year Fitzgerald was drafted. "That is how it should be. He set that standard. It makes you proud because now you see the Rooney Rule and things like that, but he was one of the people that spearheaded that."

ARIANS' WINNING WAYS

Arians is 18 games over .500 as the Cardinals head coach (48-30-1) in the regular season. Including his 9-3 record as an interim head coach with Indy in 2012, he is 24 games over .500 as an NFL head coach (57-33-1). Among active head coaches, only Bill Belichick (72), Pete Carroll (63) and Mike Tomlin (58) have more wins than Arians (57) in his last 91 games.

NFL Head Coaches In Their Last 91 Games W-L

Coach (Team)
Bill Belichick (New England)
Pete Carroll (Seattle)
Mike Tomlin (Pittsburgh) 72-19 63-27-1

58-33-0

Bruce Arians (Arizona/Indianapolis) Ron Rivera (Carolina) Mike McCarthy (Green Bay) 57-33-1

57-33-1 56-34-1

Andy Reid (Kansas City/Philadelphia) 53-38

52-37-2 Marvin Lewis (Cincinnati)



Arians as an NFL Head Coach Team (Year) **W-L** 9-3 Indianapolis (2012) .750 Arizona (2013) Arizona (2014) 10-6 .625 11-5 .688 Arizona (2015) 13-3 .813 Arizona (2016) 7-8-1 .469 Arizona (2017) 7-8 .467

CARDS WIN AWAY FROM HOME UNDER B.A.

Arizona has a 20-21 record on the road under Arians, including postseason. His 20 wins on the road are the highest total in team history.

Franchise Record - Road Wins By Head Coach

Rnk	<u>Coach</u>	Win
1	Bruce Arians	20
2t	Don Coryell	19
2t	Jimmy Conzelman	19
4	Jim Hanifan	18
5	Wally Lemm	16

A GLANCE AT THE COACHING STAFF

Arizona's coaching staff features a few new faces in 2017 - and a few familiar faces in new positions.

Former NFL QB Byron Leftwich, an intern with the Cardinals last season, took over as QBs coach. Freddie Kitchens, the team's QBs coach the last four seasons, coaches RBs. An offensive assistant the last four seasons, Kevin Garver was promoted to Assisant WRs coach.

Former Pro Bowl RB Terry Allen joined the staff through the Bill Bidwill Fellowship.

Combined Coaching Experience

NFL	College
24	18
38	13
	9
	9
10	9 9 21
-	2
	-
	-
	-
	33
13	21
2	-
4	6
	1
	<u>1</u> 0
11	7
-	-
	19
	4
	7
-	32
	-
	22
	21
229	255
	24

COACHES BY DECADE OF BIRTH

Bruce Arians' 24-member coaching staff features coaches born in each decade from the 1930s through the 1980s.

The staff's most senior coach -78-year old Tom Moore - and its youngest coach - 30-year old Kevin Garver - are seperated by 48 years.

<u>1930s</u> Tom Pratt, 1935 Tom Moore, 1938

1940s

Larry Zierlein, 1945

1950s

Bruce Arians, 1952 Rick Christophel, 1952 Bob Sanders, 1953 Nick Rapone, 1956 Darryl Drake, 1956 Buddy Morris, 1957 Amos Jones, 1959

1960s

Kevin Ross, 1962 Roger Kingdom, 1962 Terry Allen, 1968 Mike Chiurco, 1968

1970s

Brentson Buckner, 1971 Harold Goodwin, 1973 Freddie Kitchens, 1974 Anthony Blevins, 1976 Steve Heiden, 1976 James Bettcher, 1978

1980s

Larry Foote, 1980 Byron Leftwich, 1980 Anthony Piroli, 1985 Kevin Garver, 1987

CARDS UNDER ARIANS

- •His 41 wins between 2013-16 were more than any head coach in Cardinals history through any four-year span.
- •In 2014, became just the second coach in franchise history (Don Coryell, 1974) to be named the Associated Press Coach of the Year.
- •In 2015, Arians led the Cards to their first division title since 2009, their first-ever postseason by and their second-ever appearance in the NFC Championship Game.
- •Under Arians, the Cardinals tied the then-franchise record with 11 wins in 2014 before establishing a new franchise record for wins (13) in 2015.
- •In 2015, the Cardinals established a new franchise single-season record with seven road wins. In 2014, Arizona finished the regular season with a 7-1 record at home, the most home wins for the franchise in a season since 1925 (11).
- •In the previous two seasons (2015-16) the Cardinals posted the #1 (489 in 2015) and #4 (418 in 2016) single-season point totals in franchise history.

IN THE ARIANS ERA

Below is a breakdown of the Cardinals regular season win-loss record during Bruce Arians' tenure at the helm:

At Home On the Road Primetime Games Indoors Vs. NFC Vs. AFC When Winning Turnover Battle When Scored First Out-Rush Opponent Cardinals Have 100-Yard Rusher Scoring 20 Points or More Allowing 20 Points or Fewer Scoring 30 Points or Fewer Scoring 30 Points or More Led at Halftime Led After 3rd Quarter Won the Coin Toss Lost the Coin Toss	48-30-1 28-11-1 20-19 9-5-1 26-14-1 34-24-1 14-6 29-2 31-10-1 39-6-1 11-1-1 38-14 37-4-1 20-1 30-4-1 38-5-1 28-16 20-14-1
---	--

TWO-TIME COACH OF THE YEAR

Bruce Arians was named the Associated Press 2014 NFL Coach of the Year after leading the Cardinals to an 11-5 record and a postseason berth.

It marked the second time in three years Arians was awarded NFL Coach of the Year honors (Indianapolis, 2012). He became the first coach in NFL history to be named Coach of the Year multiple times in a three-year span with multiple teams.

Arians is one of 12 coaches in NFL history to win the award multiple times and the sixth to be honored with multiple teams. He is also one of just six coaches in NFL history to earn AP Coach of the Year honors twice in a three-vear span.

Multiple Coach of the Year Award Winners
COY
Coach (Teams and Years)
Don Shula (1972 Miami, 1968, 1967*, 1964 Baltimore)
Bill Belichick (2010, 2007, 2003 New England)
Chuck Knox (1984 Seattle, 1980 Buffalo, 1973 LA Rams)
Bruce Arians (2014 Arizona, 2012 Indianapolis)
Ron Rivera (2015, 2013 Carolina)
Dan Reeves (1998 Atlanta, 1993 NY Giants)
Bill Parcells (1994 New England, 1986 NY Giants)
Mike Ditka (1988, 1985 Chicago)
Joe Gibbs (1983, 1982 Washington)
George Allen (1971 Washington, 1967* LA Rams)
George Halas (1965, 1963 Chicago)
Allie Sherman (1962, 1961 NY Giants)
*1967 co-winners Shula and Allen Multiple Coach of the Year Award Winners
COY
Coach (Teams and Years)
Don Shula (1972 Miami, 1968, 1967*, 196
Bill Belichick (2010, 2007, 2003 New Engla
Chuck Knox (1984 Seattle, 1980 Buffalo, 1
Bruce Arians (2014 Arizona, 2012 Indiana)
Ron Rivera (2015, 2013 Carolina)
Dan Reeves (1998 Atlanta, 1993 NY Giant:
Bill Parcells (1994 New England, 1986 NY)
Mike Ditka (1988, 1985 Chicago)
Joe Gibbs (1983, 1982 Washington)
George Allen (1971 Washington, 1967* LA
George Halas (1965, 1963 Chicago)
Allie Sherman (1962, 1961 NY Giants)
*1967 co-winners Shula and Allen
+Coaches in bold have won with multiple teams

In 2012, Arians was named NFL Coach of the Year after serving 12 games as the Colts interim head coach while Chuck Pagano was treated for leu-kemia. He led the Colts to a 9-3 record and a playoff berth while tying the NFL record for the most wins ever by an interim coach.

NFC coaches, including four straight by Arians and Panthers Ron Rivera (2012-15), have combined to win the last six AP Coach of the Year awards.

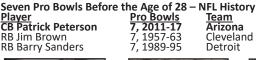
Recent AP NFL Coach of the Year Winners Coach (Team)
2016
2015
2015
2014
2014
Bruce Arians (Arizona)
2012
2012
Bruce Arians (Indianapolis)
2011
Jim Harbaugh (San Francisco)
2010
Bill Belichick (New England)

A PRO BOWL TALENT

In 2017. CB Patrick Peterson earned his seventh Pro Bowl selection and sixth at cornerback (Kick Returner, 2011; Cornerback, 2012-16). In 2015, he was also named first-team All-Pro at corner for the second time in his career (2013, '15).

Peterson joins RBs Jim Brown and Barry Sanders as the only players in NFL history to be chosen to seven Pro Bowls before their 28th birthday. He is the only defensive player in NFL history to earn that distinction.

Player CB Patrick Peterson RB Jim Brown **RB Barry Sanders**









21 GETS INTERCEPTION #21

"By far just one of the best in the game, hands down. He's going to follow you from your house to his house, from the sideline to the cricket field and back."

- NY Giants All-Pro WR Odell Beckham, Jr. on CB Patrick Peterson

"I think Patrick Peterson definitely is my number one corner in my book. You know if you're playing the Cardinals and if you're the best receiver on your team, you know 21 is going to be lining up across from you." - Steelers All-Pro WR Antonio Brown

The Cardinals selected CB Patrick Peterson with the fifth overall pick in the 2011 NFL Draft, and in his first seven NFL seasons, he has earned seven Pro Bowl selections and was named first-team All-Pro three times. He has proven to be one of the most unique talents in NFL history. His most important role has been as a shutdown CB in the Arizona secondary.

In Week 12 at Houston against one of the NFL's top WRs in DeAndre Hopkins, Peterson recorded his 21st career INT. That is tied for fourth in the NFL among active players dating back to his rookie season in 2011.

Active NFL Leaders - Interceptions (2011-17) <u>INTs</u> 32 27

Rnk Player (Team)
1 Richard Sherman (Sea)
2 Reggie Nelson (Cin/Oak)
3 Eric Weddle (SD/Bal) Patrick Peterson (AZ) Glover Quin (Hou/Det) 4t Brent Grimes (Atl/Mia/TB) 4t

Only eight players in franchise history have

more in is than Peterson.				
Franchise Career Interception Leaders				
Rnk		INT		
1	Larry Wilson (1960-72)+	52		
2	Aeneas Williams (1991-2000)+	46		
3	Roger Wehrli (1969-82)+	40		
4	Night Train Lane (1954-59)+	30		
5	Pat Fischer (1961-67)	29		
6	Adrian Wilson (2001-12)	27		
7	Kwamie Lassiter (1995-2002)	24		
8	Norm Thompson (1971-76)	22		
9t	Patrick Peterson (2011-)	21		
9t	Jerry Davis (1948-51)	21		
9t	Ray Ramsey (1950-53)	21		



PETERSON AT 111 IN A ROW

Peterson appeared in his 100th career game in Week 4 vs. San Francisco and his 111th career game (all starts) last week vs. the Giants. He has never missed a game in his career and among NFL DBs only Ravens CB Brandon Carr (159) and Lions S Glover Quin (131) have longer active starts streaks than Peterson (111).

Consecutive Starts by DB (Active) Rnk

+Hall of Fame Inductee

Player (Team)
CB Brandon Carr (Bal)
S Glover Quin (Det)
CB Patrick Peterson (AZ) 111 S Reggie Nelson (Oak) 75 S Malcolm Jenkins (Phi)

According to the Elias Sports Bureau, Peterson became the first Cardinals player since at least the 1970 NFL-AFL merger to start 100+ consecutive games to <u>begin his career.</u>

ARIZONA'S MAN OF THE YEAR

Earlier this month, CB Patrick Peterson was named the "Arizona Cardinals/Walter Payton NFL Man of the Year" for the second time in his career (2015).

The award recognizes an NFL player for outstanding community service activities off the field as well as excellence on the field. Peterson received a \$50,000 donation to the charity of his choice and another \$50,000 do-nation in his name to expand the United Way Character Playbook program in Arizona.

Peterson is one of 32 NFL "Man of the Year" winners to qualify for the league's national 2017 "Walter Payton NFL Man of the Year" award. As part of a new element



implemented this year, Peterson and all of the other "Man of the Year" nominees received a helmet decal to wear beginning in Week 14 through the end of the season to recognize their accomplishments on and off

Peterson created his "Foundation for Success" in 2013 which aims to provide lowincome and inner city youth with opportunities and resources to reach their full potential. He hosts an annual "Shop with a Jock" event each year at Walmart for 50 low-income and at-risk inner city families. Peterson has also hosted "Celebrity Golf Challenge" events at Topgolf in Arizona and has his annual "Show and Tell" car shows each April to benefit his foundation.

In January of 2015, Peterson unveiled the first "Patrick's Corner" of his foundation for students and families at Nevitt Elementary School in Phoenix. "Patrick's Corner" provides access to books and a safe environment to read with friends and family for at-risk students. Peterson has already opened 12 "Patrick's Corners" in Arizona with plans to open more in the future.

BETHEA'S CAREER SEASON

S Antoine Bethea recorded his fourth and fifth INTs of the season when he picked off two Eli Manning passes in the first half last week.

Now in his 12th year in the NFL, Bethea's five INTs in 2017 represent a new career high for a single season. He had four INTs in 2014 with the 49ers, and four INTs in both 2007 and 2009 with the Colts.

Last Sunday's game also marks Bethea's first career game with multiple INTs. He had played 176 career games entering last week.

Bethea is one of just four Arizona safeties in the last 10 years who have recorded at least five INTs in a season, joining Tyrann Mathieu (5 in 2015), Rashad Johnson (5 in 2015) and Adrian Wilson (5 in 2009).

Bethea now has 24 INTs in his career. Only five active safeties have more career INTs than Bethea.

NFL Leaders – INTs by Safety (Active)

Rnk	Player (Team)	INT
1	Reggie Nelson (Oak)	36
2	Eric Weddle (Bal)	29
3	Mike Adams (Car)	27
4t	Jairus Byrd (Car)	25
4t	Earl Thomas (Sea)	25
6t	Antoine Bethea (AZ)	24
6t	Glover Quin (Det)	24

Among all NFL safeties, only two have more INTs than Bethea in 2017.

NFL Leaders - Interceptions (2017)

	iti E Ecuació Initerceptions (201			
Rnk	Player (Team)	. IN		
1t	Kevin Byard (Ten)	6		
1t	Eric Weddle (Bal)	6		
3t	Antoine Bethea (AZ)	5		
3t	Micah Hyde (Buf)	5		
3t	Harrison Smith (Min)	5		

Earlier this season, Bethea had an INT in three consecutive games (Games 4-6) for the first time in his 12-year career. He became the first Cardinals player with an INT in three consecutive games since CB Patrick Peterson had one in four straight games during the 2012 season.

Bethea had 58 tackles, a sack, a team-high five INTs, seven passes defensed, a forced fumble, a QB pressure and a QB hit in 2017 but was placed on IR earlier this week with a chest injury.

NFL's Leading Tackler Among Defensive Backs

In 177 career games (168 starts), Bethea has totaled 1,101 tackles according to Stats INC., which leads all active DBs and ranks fifth overall.

Active NFL Leaders - Tackles (by DBs)

Rnk	Player (Team)	Tackles
1	Antoine Bethea (Ind/SF/AZ)	1,101
2	Eric Weddle (SD/Bal)	964
3	Terence Newman (Dal/Cin/Min)	872
4	DeAngelo Hall (Atl/Was)	809
5	Mike Adams (SF/Cle/Den/Ind)	787

BUDDA'S FIRST START A MEMORABLE ONE

Making his first career start in Week 11 at Houston, rookie S **Budda Baker** – the team's 2nd round selection (36th overall) in the 2017 NFL Draft - finished the game with 12 tackles, a sack, a tackle for loss, two forced fumbles, a fumble recovery, a pass defensed and a QB hit against the Texans. He also added a tackle on special teams.

It is pretty rare for an NFL player to record at least 10 tackles, a sack and two forced fumbles in a game. Below are a few notes on the performance:

- According to STATS, Inc., Baker became the first Arizona player ever to accomplish the feat.
- <u>He is just the second player in the last six seasons (2012-17) to do so.</u> Current Redskins LB Zach Brown did it last season with the Bills on 10/2/16.
- Baker became the first rookie to accomplish the feat since Dolphins LB Derrick Rodgers on 8/31/97 vs. Indy. Rodgers was taken 32nd overall by the Dolphins that year out of Arizona State.

A SOLID ROOKIE SEASON IN THE WORKS
Despite having started only six games this season, Baker has recorded 58 tackles, three tackles for loss, a sack, six passes defensed, two forced fumbles, a fumble recovery and two QB hits in 15 games played.

NOW A PRO BOWLER, BAKER AMONG NFL LEADERS ON SPECIAL TEAMS
Baker - recently named to the Pro Bowl as a special teamer - has 16 total special teams tackles in 2017. That is the third-highest total in the NFL.

NFL Leaders - Special Teams Tackles (2017)

<u>Rnk</u>	Player (Team)	STT
1	LB Nick Dzubnar (LAC)	20
2	RB Austin Ekeler (LAC)	17
3	S Budda Baker (AZ)	16
4	RB Derrick Coleman (Atl)	15
5	RB C.J. Ham (Min)	14


TRAMON AMONG ACTIVE INT LEADERS

CB Tramon Williams recorded his second INT of the season when he picked off a Marcus Mariota pass in the third quarter in Week 14 vs. Tennessee.

A former rookie free agent who originally entered the league in 2006, Williams has $32\,\text{INTs}$ in his career - which is tied for sixth among all active NFL players.

Active NFI. Leaders - Career Interceptions

Active NFL Leaders – Career interception			
Rnk	Player (1st NFL Season)	INTS	
1	DeAngelo Hall (2004)	43	
2	Terence Newman (2003)	42	
3	Reggie Nelson (2007)	36	
4	Aqib Talib (2008)	34	
5	Brent Grimes (2007)	33	
6t	Tramon Williams (2007)	32	
6t	Richard Sherman (2011)	32	



Williams - who has played in 166 games (129 starts) in his NFL career - finished the win over the Titans with two tackles, an INT and three passes defensed. It was his third career game with an INT and at least three passes defensed – with the other two coming during the 2009 season.

BUC BACK IN THE LINEUP

Having \$LB Deone Bucannon - the team's leading tackler the last two seasons - on the field makes a huge difference. Bucannon, who missed the first three games this season due to offseason ankle surgery, had 60 tackles, an INT and a forced fumble in his first seven games back in the lineup.

He was injured again in Week 12 vs. Jacksonville and missed Week 13 game against the Rams. He returned to action vs. the Titans and led the team with eight tackles vs. the Redskins in Week 15.



Bucannon finished last week's game against the Giants with eight tackles, a sack, a QB hit, a pass defensed and a forced fumble. His sack came in the fourth quarter when he took down Eli Manning, forcing a fumble on the play. The ball was picked up by Robert Nkemdiche and returned 21 yards for a TD.

When the Cardinals selected Bucannon in the first round (27th overall) of the 2014 NFL Draft, he became just the second safety ever selected by the team in the first round - and first since 1978. However, Bucannon played just one season at safety for the Cardinals. As a rookie in 2014, he was named the PFWA's All-Rookie team at safety after recording 75 tackles, 2.0 sacks, a forced fumble and a fumble recovery.

Bucannon displayed such a unique skill set as a rookie - with his ability to play inside the box - that the Cardinals created an entirely new position for their valuable defender: the dollar linebacker.

ANOTHER CLUTCH OUTING FOR #32

With the game tied 24-24 with under four minutes remaining in regulation vs. the Jaguars in Week 12, Jacksonville intercepted a Cardinals pass and began a drive near midfield. After the Jaguars reached the AZ 38-yard line with under three minutes remaining, S Tyrann Mathieu made the biggest defensive play of the game, intercepting Jags QB Blake Bortles and ending Jacksonville's scoring opportunity.

Mathieu's final line was four tackles, a season-high three passes defensed, an INT and a tackle for loss. He became the first Cardinals player since Adrian Wilson on 12/14/09 at San Francisco to post at least three passes defensed, an INT and a tackle for loss in a game.



Through 15 games, Mathieu has 72 tackles, six tackles for loss, two INTs, a sack, five passes defensed and a forced fumble.

He is one of just eight players in the NFL – and one of only two defensive backs – who have 70+ tackles, 5+ tackles for loss, 2+ INTs and a sack this season.

NFL DBs with 50+ Tackles/2+ INTs/5+ TFL/1+ Sack (2017)					
Rnk	Player (Team)	Tackle	INT	TFL	Sack
1	S Harrison Smith (Min)	72	5	7	1.5
2	S Tyrann Mathieu (AZ)	70	2	6	1.0

The Cardinals third-round pick (69th overall) in the 2013 NFL Draft, Mathieu has developed into one of the NFL's top defenders.

He has appeared in 65 games (56 starts) in his career, totaling 299 tackles, 4.0 sacks, 11 INTs (1 returned for TD), 43 passes defensed, a fumble recovery and four forced fumbles in his career.

MATHIEU'S OT INTERCEPTION IN WEEK 2

In the Cardinals Week 2 victory against the Colts, Mathieu picked off Colts QB Jacoby Brissett on the Colts' first offensive play of the overtime period. Mathieu's INT was the fifth overtime INT for the Cardinals dating back to 1988, and Arizona has won all five of those games.

DANSBY IN ELITE COMPANY

Two days after celebrating his 36th birthday, LB Karlos Dansby made history when he intercepted a C.J. Beathard pass in the fourth quarter of Arizona's Week 9 win over San Francisco.

It was the 20th INT of his career, and combined with his 43.0 career sacks he became just the fifth player in NFL history with 40+ sacks and 20+ INTs in their career.

NFL History - Players with 40-	- Sacks/2	20+ IN
Player (Years)	Sacks	INT
LB Seth Joyner (1986-98)	52.0	24
LB Ray Lewis (1996-2012)	41.5	31
LB Wilber Marshall (1984-95)	45.0	23
LB Brian Urlacher (2000-12)	41.5	22
LB Karlos Dansby (2004-)	43.0	20



NFL'S LEADING TACKLER BACK IN AZ

When the Cardinals signed **Dansby**, their 2004 second-round draft pick (33rd overall), to a one-year deal on March 10, he became the first player in franchise history to have three separate stints with the team - 2004-09 and 2013 before returning in 2017.

Now in his eighth season as a Cardinal, Dansby has totaled 858 tackles, 33.0 sacks, 15 INTs (four returned for TDs), 13 forced fumbles and 11 fumble recoveries in 121 games (113 starts) with the team.



According to Stats, INC., no active NFL player has more tackles than Dansby, who has totaled 1,406 in 211 games (192 starts) throughout his 13+ year career.

Active NFL Leaders – Total Tackles				
Rnk	Player (Team)	Tackles		
1	Karlos Dansby (Ari/Mia/Cle/Cin) Paul Posluszny (Buf/Jax)	1,406		
2	Paul Posluszný (Buf/Jax)	1,207		
3	Derrick Johnson (KC)	1,146		
4	David Harris (NYJ/NÉ)	1 103		
5	David Harris (NYJ/NÉ) Antoine Bethea (Ind/SF/Ari)	1,101		

Dansby recorded 10 tackles and a tackle for loss last week vs. the Giants. He entered the game with 90 tackles in 2017 and reached 100+ tackles for the 10th time in 14 NFL seasons.

Dansby has posted 100+ tackles in six of his eight seasons with the Cardinals, and each of his last five (2007-09; 2013; 2017).

DAWSON 10TH ON ALL-TIME SCORING LIST

K Phil Dawson totaled five points in last Sunday's game against the Giants (FG, 2 PATs). With his 21-yard FG in the first quarter, Dawson (1,803) passed K Sebastian Janikowski (1,799) and moved into 10th place on the NFL's all-time scoring list. Dawson entered last week's game with 1,798 career points, and needed two to pass Janikowski.

NFL's Rnk	All-Time Scoring Lea	aders (Career) Points	Points to Pass
1	Morten Andersen#	2,544	742
2	Adam Vinatieri*	2,479	677
3 4 5 6	Gary Anderson	2,434	632
4	Jason Hanson	2,150	348
5	John Carney	2,062	260
6	Matt Stover	2.004	202
7	George Blanda#	2,002	200
8	Jason Elam	1,983	181
8 9	John Kasay	1,970	168
10	Phil Dawson*	1,803	-
#Hall	of Fame Inductee	*Active Player	



Dawson has made 432 career FGs, the 9th-highest total in NFL history.

NFL's Rnk	All-Time FGs Made Player	Leaders (C) to Pass
1 2 3 4 5 6 7 8	Morten Andersen#		134	
2	Adam Vinatieri*	557	126	
3	Gary Anderson	538	107	
4	Jason Hanson	495	64	
5	John Carney	478	47	
6	Matt Stover	471	40	
7	John Kasay	461	30	
8	Jason Elam	436	5	
9	Phil Dawson*	432	-	
10	Sebastian Janikows	ki+ 414	-	
#Hall	of Fame Inductee	*Active Pla	ayer	+Active

With 28 FGs in 2017, Dawson needs just two more to become just the fourth player in franchise history with 30+ FGs in a season.

Franchise Record - Field Goals (Season) Player (Year) Neil Rackers (2005) Jay Feely (2013) Greg Davis (1995) Chandler Catanzaro (2014) <u>Ŗnk</u> <u>FGs</u> 40 2t 2t 30 30 28 Phil Dawson (2017) 5t Chandler Catanzaro (2015) 5t

PHIL GOES FIVE FOR FIVE

K Phil Dawson made all five of his FG attempts in the Cardinals game at Washington in Week 15, becoming just the fifth different player in franchise history to make at least five EGs in a game

	to make at least live i as in a game.					
Franc	Franchise Record - Field Goals Made (Game)					
Rnk	Player (Opponent)	FG:				
1	Jim Bakken (9/14/67 @ Pit)	7				
2t	Neil Rackers (10/2/05 vs. SF)	6				
2t	Jim Bakken (12/7/73 @ Atl)	6				
4t	Jim Bakken (12/7/73 @ Atl) / Phil Dawson (12/17/17 @ Was)	5				
4t	Chandler Catanzaro (10/4/15 @ StL)	5				
4t	Jay Feely (12/12/10 vs. Den)	5				
4t	Jay Feely (12/12/10 vs. Den) Jim Bakken (9/29/76 @ GB)	5				
4t	Jim Bakken (12/13/64 vs. Phi)	5				



4t

4t 4t

4t

It marked the sixth time in his career that Dawson has made at least five FGs in a game. Only three players in NFL history have made at least five FGs in a game more times than Dawson.

NFL Record - Games with 5+ FGs (Career)				
Rnk	Player (Years)	<u>Gms</u>		
1	John Carney (1988-2010)	11		
2	Morten Andersen (1982-2007)	9		
3	Gary Anderson (1982-2004)	7		
4	Phil Dawson (1999-2017)	6		
5t	Kris Brown (1999-2010)	5		
5t	Steve Christie (1990-2004)	5		
5t	Steve Christie (1990-2004) Sebastian Janikowski (2000-2016)	5		
5t 5t 5t	Matt Stover (1991-2009)	5		

The performance vs. Washington marked the fourth time this season - and third time in four games - that Dawson has made four FGs in a game. <u>Dawson joins Neil Rackers (4 in 2005) as the only players in franchise history to make at</u> <u>least four FGs in game four times in a single season.</u>

In NFL history, only seven players have more career games with four or more FGs than Dawson (21).

NFL	Record - Games with 4+ FGs (Career)	_
Rnk	Player (Years) ` ` ´	Gms
1	John Carney (1988-2010)	29
2t	Jason Hanson (1992-2012)	27
2t 2t	Matt Stover (1991-2009)	27
4	Adam Vinatieri (1996-2017)	24
5	David Akers (1998-2013)	23
Ğ+	David Akers (1998-2013) Gary Anderson (1982-2004)	23 22
Οt	Cabaction Invitation (2000)	
bτ	Sebástian Janikowski (2000-2016)	22
8t	Phil Dawson (1999-2017)	21
8ť	Phil Dawson (1999-2017) Morten Anderson (1982-2007)	$\overline{2}\overline{1}$
5 6t 6t 8t 8t 8t	Jan Stenerud (1967-1985)	21

DAWSON SEALS IT WITH A CAREER KICK

K Phil Dawson made all four FG attempts (32, 42, 48 and 57 yards) and his lone PAT in the Cardinals victory over the Jaguars in Week 12. His biggest kick was a 57-yard FG with 0:01 remaining in regulation that gave Arizona the three-point victory.

The 42-year old Dawson entered the contest having played in 289 career games, with 497 career FG attempts. He had never made one as long as his 57-yard game-winner against the Jaguars.

In addition to being the longest FG of his career, Dawson's 57-yarder was the longest game-winning FG in Cardinals history. It was also the thirdlongest FG in franchise history overall.

Franchise Record - Longest Field Goals

Rnk	Player	Dist	<u>Opponent</u>
1	Jay Feely	61	10/14/12 vs. Buffalo
2	Chandler Catanzaro	60	9/25/16 at Buffalo
3	Phil Dawson	57	11/26/17 vs. Jacksonville
4	Chandler Catanzaro	56	12/11/16 @ Miami
4t	Jay Feely	55	12/12/10 vs. Denver
4t	Néil Rackers	55	10/24/04 vs. Seattle (2x)
4t	Greg Davis	55	9/17/95 at Detroit \(\)
4t	Greg Davis	55	12/19/93 at Seattle

The performance earned Dawson NFC Special Teams Player of the Week honors. The 57-yarder vs. Jacksonville FG was the 19th game-winning kick of Dawson's career and second with Arizona. He had a 30-yard FG in OT to beat the Colts in Week 2 earlier this season.

<u>Dawson connected on four FGs in Week 14 against the Titans and five</u> FGs in Week 15 against the Redskins. He has now made four or more FGs in 21 career games.

LEE AMONG THE BEST THERE IS

Just prior to the season opener, the Cardinals signed P Andy Lee to a two-year deal, bringing in a three-time Pro Bowler who is in his 14th NFL season in 2017. Through 15 games, Lee has punted 82 times for 3,840 yards, an average of 46.8 yards per punt. Should that average hold, it would be the second-highest season average in team history behind only Ben Graham (47.0 in 2009).

In Week 11 at Houston, Lee matched a single-game franchise record with a career-high six punts downed inside the 20-yard line, and in Week 12 against the Jaguars, he dropped four of his six punts inside the 20. His 22 punts inside the 20-yard line since Week 9 lead the NFL in that span.

NFL Leaders - Single Game Punts Inside the 20 (2017)

Rnk Player (Team) In20 Opponent

1 Matt Haack (Mia) 7 12/3/17 vs. De

2t Andy Lee (AZ) 6 11/19/17 @ F

2t Kevin Huber (Cin) 6 9/14/17 vs. He

4t Matt Haack (Mia) 5 10/9/17 vs. He Opponent
12/3/17 vs. Denver
11/19/17 @ Houston
9/14/17 vs. Houston
10/8/17 vs. Indianapolis
11/19/17 @ Green Bay 4t 4t

Matt Haack (Mia) Johnny Hekker (LAR) Sam Koch (Bal) Sam Koch (Bal) Shane Lechler (Hou) Brad Nortman (Jax) 11/27/17 vs. Houston 11/5/17 vs. Indianapolis 10/1/17 @ NY Jets 5 5 5 Jon Ryan (Sea) 10/22/17 @ NY Giants

Lee has appeared in 216 games with 1,129 punts for 52,347 yards (46.4-yard avg.) and has a 39.5 net average and 372 punts landed inside the 20-yard line.

Lee has finished in the top 10 in the NFL in gross average in 10 of his 13 seasons, and is tied for seventh in NFL history in gross punting average (46.4 yards).

NFL History - Highest Career Gross Punting Average

matory inglication	cci Giossi alle
Player (Seasons)	Avg.
Shane Lechler*	47.5
Johnny Hekker*	47.0
Thomás Morstead*	47.0
Marquette King*	46.9
Brandon Fields	46.7
Sam Martin*	46.5
Pat McAfee	46.4
Andy Lee*	46.4
Bryan Anger*	46.3
Tréss Way*	46.1
ive Player'	
	Player (Seasons) Shane Lechler* Johnny Hekker* Thomas Morstead* Marquette King* Brandon Fields Sam Martin*



Lee ranks eighth in NFL history for punts inside the 20 (372).

U	, ,	
History - Punts In Player (Seasons	side the 20-Ya	rd Line In20
Jeff Feagles		554
Shane Lechler*		465
Brad Maynard		439
Dustin Cólauitt*		419
Craig Hentrich		399
Sean Landeta		381
Matt Turk		373
Andy Lee*		372
Donnie Jones*		360
Sam Koch*		354
ive Plaver		
	History - Punts In Player (Seasons Jeff Feagles Shane Lechler* Brad Maynard Dustin Colquitt* Craig Hentrich Sean Landeta Matt Turk Andy Lee* Donnie Jones* Sam Koch* ive Player	History - Punts Inside the 20-Ya Player (Seasons) Jeff Feagles Shane Lechler* Brad Maynard Dustin Colquitt* Craig Hentrich Sean Landeta Matt Turk Andy Lee* Donnie Jones* Sam Koch* ive Player

CARDINALS PLAYER NOTES - OFFENSE

QUARTERBACKS

QB Matt Barkley – Rejoined the Cardinals in Week 11 after playing a career-high seven games (six starts) and setting career bests in all passing categories with 1,611 yards and eight TDs on 129-of-216 passing with the Bears in 2016. Served as the Cardinals No. 3 QB during the 2015 season.

QB Blaine Gabbert – Arizona became the NFL's first team to start three QBs in 2017 when Gabbert made his Cardinals debut against the Texans in Week 11. Completed 95-of-171 passes for 1,086 yards, six TDs, six INTs and a 71.9 passer rating in five starts this season. Totaled 7,351 yards and 38 TDs on 686-of-1,226 passing in 43 games (40 starts) with the Jacksonville Jaguars (2011-13) and San Francisco 49ers (2014-16).

QB Drew Stanton – 10-6 as a starting QB in the NFL, including a 8-4 mark with Arizona. Stanton has won five of his last six starts with the Cardinals, throwing for 1,155 yards, eight TDs and three INTs on 97-of-189 passing.

RUNNING BACKS

RB Bronson Hill – Re-signed with the Cardinals on 12/19 after being released on 12/16. Originally joined Arizona's practice squad on 11/20. Spent time with the Bills, Bears, Dolphins, Saints, Bengals, Jaguars and Vikings before joining the Cardinals.

RB D.J. Foster – Arizona State product has 132 scrimmage yards (16 rushing and 116 receiving) in six games for the Cardinals. Two-time All-Pac-12 honoree became the fifth NCAA Division I player to rush and receive for more than 2,000 yards.

RB Elijhaa Penny – Had career highs in carries (10) and rushing yards (45) in Week 15 against the Redskins. Scored his first NFL TD on a one-yard run in Week 13 against the Rams, his first TD since scoring two in his last college game against Texas State (11/28/15). Signed with Arizona as a rookie free agent out of Idaho. Has 11 special teams tackles on the season.

RB Kerwynn Williams – Posted the most productive four-game stretch of his career in Weeks 13-16, rushing for 282 yards on 69 attempts (4.1-yard average). Has 21 punt returns for 137 yards and 16 kickoff returns for 326 yards this season, which are all career highs. Has 896 yards on 195 carries and 120 yards on 14 receptions 36 games (five starts) as a Cardinal.

WIDE RECEIVERS

WR Jaron Brown – Has career highs in every receiving category this season: 30 receptions for 452 yards, a 52-yard long gain and three TDs. Beat the Jaguars No. 1 pass defense for a critical 52-yard TD reception to regain the lead during the Cardinals Week 12 win.

WR John Brown – Caught his first TD pass since Week 6 in his first game since Week 11 during the Week 16 win over the Giants. Pittsburgh State product endured a year that included sickle cell trait diagnosis and a spine cyst in 2016 after becoming the 13th player in franchise history with a 1,000-yard receiving season in 2015.

WR Larry Fitzgerald – His 11 Pro Bowl selections are the most by any player in franchise history and trail only Hall of Fame WR Jerry Rice (13) for the most by a receiver in NFL history. Oldest player in NFL history with 100+catches and 1,000+receiving yards in a season and fastest player in NFL history to reach 1,200 receptions (214 games). Passed 2018 Hall of Fame semifinalist Randy Moss (15,292) for third on the NFL's all-time receiving yards chart in Week 14.

WR J.J. Nelson – 2015 fifth-round pick has 73 receptions for 1,357 yard and 10 TDs in 41 games (12 starts) for the Cardinals, and his 18.6-yards-per-catch average during his career is the NFL's best since he entered the league (minimum 40 receptions).

WR Chad Williams – Cardinals third-round pick (98th overall) became the first Grambling State player selected since 2006. Has three receptions for 31 yards and two carries for 33 yards in five games (one start) this season.

TIGHT ENDS

TE Jermaine Gresham – Two-time Pro Bowler agreed to a four-year contact in March. Had TD catches in consecutive games (Weeks 9-10) for the sixth time in his career and has 30 catches for 298 yards and two TDs this season

TE Gabe Holmes – Made his NFL debut in Week 15 against the Redskins. Joined the Cardinals practice squad on 11/30 and was elevated to the active roster on 12/16. Originally signed with the Raiders as a rookie free agent out of Purdue in 2014 and spent time with the Ravens and Seahawks in 2017.

TE Troy Niklas – Had career highs in receptions (three) and receiving yards (41), adding a career-long 21-yard catch, in Week 15 against the Redskins. Cardinals second-round pick (52nd overall) has 19 receptions for 203 yards and three TDs in 40 career games (17 starts).

TE Ricky Seals-Jones – Became the third rookie TE in franchise history with at least three TD receptions – Robert Awalt (6 in 1987) and Doug Marsh (4 in 1980). Only three first round draft picks – Evan Engram (NYG), O.J. Howard (TB) and David Njoku (Cle) – have more TD catches than Seals-Jones among rookie TEs. Cousin is Pro Football Hall of Fame RB Eric Dickerson.

OFFENSIVE LINE

G/C Evan Boehm – Fourth-round pick from Missouri has played 30 games (eight starts) in his first two seasons with the Cardinals. Filled in at RG for an injured Earl Watford in Weeks 15-16 and helped the Cardinals rush for 141 yards on 34 carries (4.15-yard average) against the Redskins.

T Khalif Barnes – Joined the Cardinals in Week 15 after playing 151 games (117 starts) for the Jaguars (2005-08) and Raiders (2009-15). Has blocked for three 1,000-yard rushers – RB Fred Taylor (2006-07), Darren McFadden (2010) and Latavius Murray (2015) – during his career.

G Alex Boone – Played in 91 games (73 starts) for San Francisco (2010-15) and Minnesota (2016) after entering the league as a rookie free agent with the 49ers in 2009. Has helped Arizona rush for 117.3 yards per game since Adrian Peterson suffered a season-ending neck injury in Week 12.

T Will Holden – Filled in at LT for an injured Jared Veldheer in Weeks 15-16 and helped the Cardinals rush for 141 yards on 34 carries (4.15-yard average) against the Redskins. Has played six games (four starts) for Arizona.

T/G Vinston Painter – Has appeared in 13 games with Cleveland (2014), Washington (2016) and Arizona (2017) during his five-year NFL career. Has been elevated to the Cardinals active roster three times this season after originally joining the practice squad on 9/14.

C A.Q. Shipley – Has played every offensive snap at center this season and was the only Cardinals offensive lineman to start every game last year. Has helped Arizona rush for 117.3 yards per game since Adrian Peterson suffered a season-ending neck injury in Week 12.

C Max Tuerk – Joined the Cardinals off the Chargers practice squad in Week 10 and made his NFL debut in Week 16 against the Giants. USC product started 38 games (18 at center, 14 at LG, five at LT and one at RT) for the Trojans, garnering consensus first-team All-Pac-12 accolades as a junior in 2014.

T/G Earl Watford – Arizona's fourth-round pick (116th overall) in 2013 has played 42 games (20 starts) for the Cardinals, including one playoff appearance. Started at RG for an offensive line that helped Kerwynn Williams gain 170 yards on 36 carries (4.7-yard average) against the Rams and Titans in Weeks 13-14.

T/G John Wetzel – Has played in all 15 games (10 starts) this season and saw action in all 16 with eight starts at three different positions (five at LT, two at RG, one at RT) in 2016. Has helped Arizona rush for 117.3 yards per game since Adrian Peterson suffered a season-ending neck injury in Week 12.

CARDINALS PLAYER NOTES - DEFENSE

DEFENSIVE LINE

- **DL Rodney Gunter** Fourth-round pick from Delaware State has 23 tackles (nine solo), 1.0 sack and four QB hits in 2017. Has totaled 75 tackles, 3.5 sacks, one fumble recovery and a blocked FG in 47 games (15 starts) during his NFL career.
- **DL Josh Mauro** Started 13 of 15 games played in 2016 and had a careerhigh 42 tackles, 13 tackles for loss, five QB pressures, four QB hits and one pass defensed. Has appeared in 46 games (26 starts) since signing with the Cardinals from the Steelers practice squad in 2014.
- **DL Robert Nkemdiche** Returned an Eli Manning fumble 21 yards for his first career TD in the Week 12 shutout win over the Giants. Has 13 tackles and one pass defensed in 16 NFL games. Two-time first-team All-SEC selection and a two-time second-team All-America pick while at Mississippi.
- **DL Corey Peters** Has 30 tackles (21 solo), eight for loss, one pass defensed, 1.0 sack and five QB hits in 10 games this year (missed Weeks 11-14 with an ankle injury). Signed a three-year extension to remain with the Cardinals through the 2020 season on 12/1.
- **DL Olsen Pierre** Has 28 tackles, eight tackles for loss, 4.5 sacks and two passes defensed in 13 games (six starts) this year.
- **DL Frostee Rucker** 12th-year pro has started every game this season with 33 tackles, 1.5 sacks and two passes defensed. Has totaled 347 tackles, 21.5 sacks, one INT, 12 passes defensed, eight forced fumbles and four fumble recoveries in 141 career games (72 starts).
- **DL Xavier Williams** Matched a career-high four tackles and forced a fumble in Week 11 against Houston. Made the team as an undrafted free agent in 2015 and has played in 23 career games (two start) with 40 tackles, a half-sack and a forced fumble.

LINEBACKERS

- **LB Bryson Albright** Miami (OH) product entered the league as a rookie free agent with the Bills in 2016 and finished his rookie campaign on the Bengals practice squad. Has played six games after being elevated to the Cardinals active roster from the practice squad on 10/30.
- **\$LB Deone Bucannon** Has 84 tackles, 1.0 sack, one INT, three pass defensed and two forced fumbles in 11 games this season (missed Weeks 1-3 and 13 with an ankle injury). Collected a team-high 100 tackles in 13 games last year and has 386 tackles, 6.0 sacks, two INTs (one returned for a TD), 13 passes defensed, four fumble recoveries and six forced fumbles in 56 games (49 starts).
- **LB Josh Bynes** Secured a fourth-quarter INT in the Week 14 win over Tennessee and collected 20 tackles and three passes defensed in Weeks 12-13. Played 64 games (28 starts) for the Lions (2014-16) and Ravens (2011-13) before joining the Cardinals in 2017.
- **LB Karlos Dansby** Cardinals second-round pick (33rd overall) in 2004, became the first player in franchise history to have three separate stints with the team. Became the fifth player in NFL history with 40+ sacks and 20+ INTs after securing his 20th career INT in the Week 9 win over the 49ers.
- **LB Chandler Jones** His 15.0 sacks and 25 tackles for loss lead the league this season, and he is 2.0 sacks from a new franchise record 16.5 by Simeon Rice in 1999. Leads the NFL in sacks (38.5) and multi-sack performances (10) since 2015.
- **LB Gabe Martin** Entered the NFL as a rookie free agent with the Cardinals in 2015 and has four tackles in 10 games with Arizona.
- **LB Kareem Martin** Secured his first-career INT in Week 13 against the Rams, collected a career-high six tackles in Week 15 against the Redskins and posted a strip-sack of Eli Manning in Week 16 against the Giants. Has career highs in tackles (32) and starts (nine) in 2017.
- **LB Haason Reddick** Led the team with 10 tackles in Weeks 1-2. Dropped Titans QB Marcus Mariota for a fourth-quarter sack in Week 14. Began his college career as a walk-on cornerback at Temple, where he earned first-team All-AAC honors and a Senior Bowl invite as a defensive end.

- **LB Edmond Robinson** Joined the Cardinals practice squad on 12/22 and was elevated to the active roster on 12/26. Totaled nine tackles, one pass defensed and 12 special teams tackles in 22 games (two starts) with the Vikings (2015-16) and Jets (2017) prior to his Arizona arrival.
- **LB Scooby Wright III** Has three tackles on defense and five on special teams in 12 games for the Cardinals. Drafted by the Browns in the seventh round (250th overall) in the 2016 NFL Draft.

DEFENSIVE BACKS

- **S Budda Baker** Became the first Cardinals rookie since Patrick Peterson (2011) to be selected to the Pro Bowl and the fourth player in franchise history to be selected as a special teamer. Has 46 tackles, 1.0 sack, five passes defensed, one fumble recovery, two forced fumbles and three special teams stops in six starts since Tyvon Branch was lost for the season to a knee injury. Given first name is Bishard, nicknamed Budda by his mother and aunt.
- **CB Justin Bethel** Returned an INT 82 yards for a TD (third of his career) on the Lions first possession in Week 1. Became the first Cardinal with INT-TDs in consecutive games (1/1/17 @ LAR) since Marcus Turner (1990). Three-time Pro Bowl special teamer has four blocked kicks (three FG and one PAT) and four return TDs (three INT and one blocked FG) in his career.
- **CB C.J. Goodwin** Made his Cardinals debut on special teams in week 16 against the Giants. Appeared in 26 games (one start) with the Falcons (2016-17) before the Cardinals acquired him via waivers on 12/15. Signed with the Steelers as a rookie free agent in 2014.
- **S Tyrann Mathieu** Setup game-winning FGs with a fourth-quarter INT in Week 12 against the Jaguars and an OT INT in Week 2 against the Colts. 2015 first-team All-Pro is one of just two NFL safeties with 70+ tackles, five+ tackles for loss, two+ INTs and 1.0+ sacks this season.
- **S Harlan Miller** Spent Weeks 1-10 on the practice squad and saw his first game action in Week 12 against the Jaguars, recovering a fumble on a kickoff in the game's final play to secure the win. Released on 11/28, re-signed to the practice squad on 11/30 and elevated to the active roster on 12/7.
- **CB Patrick Peterson** Fifth overall selection in the 2011 NFL Draft has been chosen to seven straight Pro Bowls, joining HOF RBs Jim Brown and Barry Sanders as only players with six Pro Bowls prior to age 27. Only eight players in franchise history have more INTs than Peterson (21).
- **CB Brandon Williams** Cardinals 2016 third-round pick has 23 tackles, four passes defensed and five special teams tackles in 28 games. Entered his third season playing CB in 2017 after converting from RB at Texas A&M.
- **CB Tramon Williams** Has 40 tackles, two INTs, 12 passes defensed and a fumble recovery in 12 games (nine starts) this season. 11-year NFL veteran entered the league as a rookie free agent in 2006 and now ranks tied for sixth among active players with 32 INTs. Played the past two seasons with Cleveland (2015-16) after playing eight seasons with Green Bay (2007-14).

SPECIALISTS

- **LS Aaron Brewer** Placed on IR with a wrist injury on 10/9 and was activated on 12/15. Snapped on five FGs and five punts in Week 15 against the Redskins, his first action since Week 5 against the Eagles.
- K Phil Dawson Passed K Sebastian Janikowski (1,799) for 10th place on the NFL's all-time scoring list with five points in Week 16 against the Giants. Among qualified kickers (min. 16 FGAs), his 88.9 percent success rate (16-of-18) since Week 10 is the NFL's fourth best mark. Signed with Arizona after 18 years with Cleveland (1999-2012) and San Francisco (2013-16).
- **P Andy Lee** Three-time Pro Bowl (2007, 2009 and 2011) and four-time All-Pro (2007, 2009, 2011 and 2012) selection ranks eighth in NFL history in gross average (46.4) and punts inside the 20-yard line (372). His 22 punts downed inside the 20-yard line since Week 9 lead the NFL.

ARIZONA CARDINALS 2017 TRANSACTIONS

- Tue., Dec. 26 Placed S Antoine Bethea (pectoral) on injured reserve and elevated LB Edmond Robinson to the active roster from the practice squad
- Fri., Dec. 22 Placed WR Carlton Agudosi (hamstring) on practice squad injured reserve and signed LB Edmond Robinson to the practice squad
- Tue., Dec. 19 Re-signed RB Bronson Hill and placed WR Brittan Golden (arm) on injured reserve. Signed LB Vontarrius Dora and WR Rashad Ross to practice squad and released LB Kevin Snyder from the practice squad
- Sat., Dec. 16 Elevated TE Gabe Holmes to the active roster from the practice squad and released RB Bronson Hill
- Fri., Dec. 15 Placed RB Adrian Peterson (neck) on injured reserve, activated LS Aaron Brewer from the IR/Designated for Return list and claimed CB C.J. Goodwin off of waivers from Atlanta
- Wed., Dec. 13 Re-signed WR Carlton Agudosi to the practice squad
- Tue., Dec. 12 Signed T Khalif Barnes and placed T Jared Veldheer (ankle) on injured reserve
- Mon., Dec. 11 Elevated T/G Vinston Painter to the active roster from the practice squad and released WR Carlton Agudosi and LS Justin Drescher
- **Thu., Dec. 7** Elevated S Harlan Miller to the active roster from the practice squad and placed S Rudy Ford (knee) on injured reserve. Signed S K.J. Dillon to the practice squad
- Fri., Dec. 1 Signed DL Corey Peters to a three-year contract extension that keeps him under contract through the 2020 season
- Thu., Nov. 30 Signed TE Gabe Holmes, S Harlan Miller and T/G Vinston Painter to the practice squad, placed TE Anthony Denham, Jr. (knee) on practice squad injured reserve and released QB Mike Bercovici and T/G Vinston Painter from the practice squad
- Wed., Nov. 29 Elevated RB Bronson Hill to the active roster from the practice squad and signed RB Darius Victor to the practice squad
- Tue., Nov. 28 Signed LB Gabe Martin from the New Orleans Saints practice squad and released S Harlan Miller and T/G Vinston Painter
- Mon., Nov. 27 Signed LB Kevin Snyder to the practice squad and released LB Connor Harris from the practice squad
- Wed., Nov. 22 Elevated WR Carlton Agudosi to the active roster from the practice squad and signed WR Alonzo Russell to the practice squad
- Mon., Nov. 20 Released RB Andre Ellington and signed RB Bronson Hill to the practice squad
- Fri., Nov. 17 Signed WR Larry Fitzgerald to a one-year contract extension through the 2018 season
- Thu., Nov. 16 Elevated T/G Vinston Painter to the active roster from the practice squad
- Mon., Nov. 13 Signed QB Matt Barkley and elevated S Harlan Miller to the active roster from the practice squad. Placed S Tyvon Branch (knee), T D.J. Humphries (knee) and TE Ifeanyi Momah (ankle) on injured reserve. Signed CB Jarell Carter to the practice squad
- Mon., Nov. 6 Signed C Max Tuerk from the Los Angeles Chargers practice squad and placed C Daniel Munyer (toe) on injured reserve. Signed T Storm Norton to the practice squad and released T Javarius Leamon from the practice squad
- Mon., Oct. 30 Elevated LB Bryson Albright to the active roster from the practice squad and signed T Javanius Leamon to the practice squad
- Thu., Oct. 26 Placed QB Carson Palmer (arm) on injured reserve
- Tue., Oct. 24 Signed QB Mike Bercovici to the practice squad and released T Givens Price from the practice squad
- Mon., Oct. 16 Signed DL Peli Anau to the practice squad and released LB Vontarrius Dora from the practice squad
- Wed., Oct. 11 Re-signed T Givens Price to the practice squad
- Tue., Oct. 10 Acquired RB Adrian Peterson from the Saints for an undisclosed 2018 draft choice. Released RB Chris Johnson, placed LS Aaron Brewer (wrist) on injured reserve and signed LS Justin Drescher
- Wed., Oct. 4 Signed LB Vontarrius Dora to the practice squad
- Tue., Oct. 3 Elevated LB Scooby Wright III to the active roster from the practice squad and signed LB Connor Harris and T/G Vinston Painter to the practice squad
- Mon., Oct. 2 Placed LB Markus Golden (knee) on injured reserve, signed T/G Earl Watford and released T/G Vinston Painter
- Sat., Sep. 30 Placed G Mike lupati (tricep) on injured reserve and elevated T/G Vinston Painter to the active roster from the practice squad
- Tue., Sep. 26 Signed TE Anthony Denham, Jr. and LB Earl Okine to the practice squad
- Mon., Sep. 25 Elevated TE Ricky Seals-Jones to the active roster from the practice squad and released LB Philip Wheeler
- Wed., Sep. 20 Re-signed LB Philip Wheeler
- Tue., Sep. 19 Released TE Jim Dray
- Fri., Sep. 15 Signed TE Jim Dray and released LB Philip Wheeler
- Thu., Sep. 14 Signed T Ulrick John and T Vinston Painter to the practice squad and released T Givens Price from the practice squad
- Wed., Sep. 13 Re-signed LB Scooby Wright III to the practice squad
- Tue., Sep. 12 Placed RB David Johnson (wrist) on injured reserve, released T Ulrick John, re-signed CB Chris Johnson and signed RB D.J. Foster from New England's practice squad. Also re-signed T Givens Price to the practice squad and released CB Ryan Lewis and RB James Summers from the practice squad
- Mon., Sep. 11 Re-signed LB Philip Wheeler and released LB Scooby Wright III
- Fri., Sep. 8 Elevated LB Scooby Wright III to the active roster from the practice squad and released LB Philip Wheeler
- Tue., Sep. 5 Agreed to terms with G Alex Boone on a one-year contract
- Mon., Sep. 4 Signed P Andy Lee to a two-year contract and released P Matt Wile. Placed RB T.J. Logan (wrist) on injured reserve and signed LB Bryson Albright and LB Obum Gwachum to the practice squad
- Sun. Sep. 3 Re-signed WR Carlton Agudosi, G Dorian Johnson, CB Ryan Lewis, S/CB Harlan Miller, TE Ricky Seals-Jones, RB James Summers, DT Pasoni Tasini and LB Scooby Wright III to the practice squad

ARIZONA CARDINALS 2017 TRANSACTIONS (CONTINUED)

- Sat., Sep. 2

 Placed WR Aaron Dobson (hamstring) on injured reserve, waived/injured DT Ed Stinson (hamstring) and reached injury settlements with LB Tre'Von Johnson (concussion) and LB Jarvis Jones (back). Released WR Carlton Agudosi, DT Peli Anau, LB Alex Bazzie, LB Cap Capi, CB Jarell Carter, TE Gerald Christian, S Ironhead Gallon, LB Zaviar Gooden, CB Gump Hayes, WR Krishawn Hogan, WR Chris Hubert, RB Chris Johnson, G Dorian Johnson, G Kaleb Johnson, QB Trevor Knight, LB Ryan Langford, P Richie Leone, CB Ryan Lewis, T Jonathan McLaughlin, CB/S Harlan Miller, DT David Moala, T Givens Price, WR Jeremy Ross, TE Ricky Seals-Jones, CB Sojourn Shelton, RB James Summers, DT Pasoni Tasini, G Cole Toner, TE Hakeem Valles, LB Terence Waugh, LB Scooby Wright III
- Fri., Sep. 1 Traded C/G Tony Bergrstrom to Baltimore for a conditional seventh-round selection in the 2018 NFL Draft
- Thu., Aug. 24 Released CB Daniel Gray
- Tue., Aug. 22 Activated \$LB Deone Bucannon (ankle) from the PUP list
- Thu., Aug. 17 Signed LB Ryan Langford and waived WR Marquis Bundy
- Sat., Aug. 5 Signed LB Josh Bynes and LB Terence Waugh, waived WR Larry Clark and waived/injured LB Gabe Martin (achilles)
- Tue., Aug. 1 Signed DT Peli Anau and DT David Moala and reached an injury settlement with CB Elie Bouka (ankle)
- Mon., July 31 Signed CB Jarell Carter and waived/injured LB Alani Fua (knee) and CB Ronald Zamort (knee)
- Sun., July 30 Agreed to terms with CB Tramon Williams on a one-year contract
- Thu., July 27 Signed LB Philip Wheeler and TE Gerald Christian to one-year contracts, released TE Steven Wroblewski and reached injury settlements with CB Jumal Rolle and LB Tevin Floyd
- Sat., July 22 Signed LB Tevin Floyd and released C Lucas Crowley
- Fri., July 21 Placed \$LB Deone Bucannon (ankle) on PUP and LB Jarvis Jones (quad) on NFI
- Thu., July 20 Re-signed RB Chris Johnson to a one-year contract
- Thu., June 8 Signed LB Haason Reddick (first round) to a four-year contract
- Tue., June 6 Re-signed WR Chris Hubert and signed LB Alex Bazzie and CB Daniel Gray. Waived LB Mikey Bart
- Fri., June 2 Released QB Zac Dysert, S Drico Johnson and S Cyril Noland-Lewis
- Thu., May 25 Signed S Budda Baker (second round) to a four-year contract
- Fri., May 19 Signed G Dorian Johnson (fourth round) to a four-year contract
- Thu., May 18 Signed WR Chad Williams (third round) to a four-year contract
- Wed., May 17 Signed LB Mikey Bart and waived/left squad DT Collin Bevins
- Tue., May 16 Hired Terry Allen as the Bill Bidwill Fellowship/RB's coach
- Mon., May 15 Signed WR Larry Clark
- Sat., May 13 Signed T Will Holden (5th round), RB T.J. Logan (5th round), and CB Rudy Ford (6th round) to four-year contracts
- Thu., May 11 Released LB Daryl Washington and S Christian Bryant. Signed QB Blaine Gabbert to a one-year contract
- Wed., May 10 Released WR Harvey Binford, WR Marvin Hall, CB/S Trevon Hartfield and WR Chris Hubert
- Tue., May 9 Signed CB Jumal Rolle to a one-year contract
- Wed., May 3 Signed C/G Tony Bergstrom to a one-year contract
- Tue., May 2 Agreed to terms with 17 rookie free agents: WR Carlton Agudosi, DT Collin Bevins, C Lucas Crowley, S Ironhead Gallon, CB Gump Hayes, WR Krishawn Hogan, S Drico Johnson, LB Tre'Von Johnson, QB Trevor Knight, CB Ryan Lewis, T Jonathan McLaughlin, S Cyril Noland-Lewis, TE Ricky Seals-Jones, CB Sojourn Shelton, RB James Summers, DT Pasoni Tasini, TE Steven Wroblewski. Released CB Brian Dixon
- Tue., Apr. 18 DT Olsen Pierre and G/T John Wetzel signed their one-year contract tenders for the 2017 season
- Wed., Mar. 29 Signed WR Harvey Binford
- Fri., Mar. 17 Re-signed DT Frostee Rucker to a one-year contract
- Tue., Mar. 14 Signed LB Jarvis Jones to a one-year contract
- Mon., Mar. 13 Re-signed RB Andre Ellington to a one-year contract
- Fri., Mar. 10 Agreed to terms with LB Chandler Jones (five years), LB Karlos Dansby (one year) and K Phil Dawson (two years)
- Thu., Mar. 9 Agreed to terms with S Antoine Bethea (three years) and C A.Q. Shipley (two years)
- Tue., Mar. 7 Agreed to terms on a four-year contract with TE Jermaine Gresham. Re-signed QB Zac Dysert to a one-year contract and extended tender offers to exclusive rights free agents DT Olsen Pierre and G/T John Wetzel
- Mon., Feb. 27 Re-signed WR Jeremy Ross and LB Gabe Martin to one-year contracts. Placed the non-exclusive franchise tag on LB Chandler Jones
- Fri., Jan. 27 Freddie Kitchens switches from quarterbacks coach to running backs coach and Byron Leftwich hired as quarterbacks coach
- Thu., Jan. 12 Re-signed DT Josh Mauro to a two-year contract
- Thu., Jan. 5 Signed WR Aaron Dobson and P Richie Leone to future contracts for the 2017 season
- Tue., Jan. 3 Re-signed LB Cap Capi, WR Marvin Hall, WR Chris Hubert, G Kaleb Johnson, C/G Daniel Munyer, RB Elijhaa Penny, and RB Ronald Zamort to future contracts for the 2017 season

Game 1 Lions 35, CARDINALS 23 September 10, 2017 - Ford Field (60,957)

The Cards opened the regular season at Detroit where they took advantage of early Lions mistakes to take an initial 10-0 lead. However, the hosts responded with 26 straight points in the 2nd half to earn the 35-23 victory. Detroit enjoyed a 4-1 edge in takeaways and converted 3 of them into TDs.

Detroit safety Tavon Wilson's INT off Carson Palmer on the game's opening drive set his offense up at

the AZ26. However, 2 plays later Lions signal-caller Matthew Stafford returned the favor with a pass that Cards CB Justin Bethel picked off and returned 82 yards for a TD. Midway thru the 1st quarter, the Lions were backed up deep in their own territory when punter Kasey Redfern mishandled a snap in the end were backed up deep in their own territory when punter Kasey Redfern mishandled a snap in the end zone, allowing the Cards to take over at the DET13. The Cards could only convert it into a 24-yard Phil Dawson FG that made it 10-0 after one. Early in the 2nd quarter, the Cards were threatening before Lions safety Glover Quin INT'd Palmer and returned it to the AZ42. Detroit capitalized 11 plays later when Marvin Jones hauled in a 6-yard TD pass from Stafford that made it 10-6 after the PAT try failed. It remained that way until late in the half when the Cards advanced deep into Lions territory but Dawson's 32-yard FG try bounced off the left upright with :39 remaining before intermission. That was enough time for the Lions to move into position for a 58-yard Matt Prater FG that made it 10-9 as the half expired. On its opening drive of the 2nd half, AZ's offense moved 94 yards in 12 plays thanks largely to Palmer completing 6 of 8 passes for 69 yards, the biggest of which was a 24-yarder to David Johnson to the DET3. On the next play, RB Kerwynn Williams ran it in to give AZ a 17-9 lead. After a Lions 3-n-out, the Cards took over at their own 21 but on the 1st play Johnson fumbled and DET took over at the AZ10; the play would also be Johnson's last as he exited the game with a wrist injury that ultimately landed him on IR. The Lions again cashed in on a turnover when RB Theo Riddick caught a 7-yard TD pass from Stafford that trimmed the AZ lead to 2 at 17-15 late in the 3rd. On their next series, DET took its 1st lead of the game with 9:27 left thanks to a 10-yard Stafford TD pass to rookie WR Kenny Golladay. The two struck

game with 9:27 left thanks to a 10-yard Stafford TD pass to rookie WR Kenny Golladay. The two struck again on the next series with a 45-yard TD hook-up that made it 28-17. The misfortune continued on the next play from scrimmage when Palmer's pass to RB Andre Ellington bounced right off the RB and into the hands of LB Miles Killebrew who took it 35 yards for a TD. A late TD pass from Palmer to WR JJ Nelson provided the game's final points.

6

23

Lions		0	9	6	20	35		
Team	Qtr.	Time	Scoring Play				Drive	Score
CARDS	1	11:14	Bethel 82-yard IN	T return (Dawson kid	ck)		7-0
CARDS	1	2:40	Dawson 24-yard F	-G		•	7-7, 3:32	10-0
Lions	2	4:22	MJones 6-yard pa	iss from S	Stafford (rui	n failed)	11-42, 6:16	10-6
Lions	2	0:00	Prater 58-yard FG	ì	`	,	8-38, 0:39	10-9
CARDS	3	5:37	KWilliams 3-yard	run (Daw	son kick)		12-94, 5:49	17-9
Lions	3	3:07	Riddick 7-yard page	ss from S	tafford (pas	ss failed)	2-10, 0:45	17-15
Lions	4	9:27	Golladay 10-yard	pass fron	n Stafford (pass failed)	10-67, 4:49	17-21
Lions	4	4:13	Golladay 45-yard	pass fron	n Stafford (Prater kick)	10-67, 5-72, 2:	55 17-28
Lions	4	4:03	Killebrew 35-yard	INT retur	n (Prater k	ick) ´		17-35
CARDS	4	1:33	Nelson 1-yard pas	ss from P	almer (pas	s fáiled)	10-75, 2:30	23-35

10

CARDINALS

Game 2 CARDINALS 16, Colts 13 (OT) September 17, 2017 - Lucas Oil Stadium (63,137)

The Cards made their first-ever appearance at Lucas Oil Stadium where they allowed Indy to jump out to an early 10-point lead. They trailed by that same margin approaching the midway point of the 4th quarter. Staring down the barrel of an 0-2 start to the season, AZ rallied to score 3 times the rest of the

way and emerged with a 16-13 OT victory.

Both squads entered the contest undermanned. AZ was without 5 injured starters while Indy's list of missing players was headlined by QB Andrew Luck. Starting in his place was recently-acquired Jacoby Brissett who led Indy to scores on its first 2 offensive drives. The initial one appeared to end with an Adam Vinatieri FG but Cards DL Rodney Gunter was flagged for "leverage" on the try; 2 plays later Indy added a TD instead thanks to a 5-yard Frank Gore run. The Colts went up 10-0 on their next drive via Vinatieri's 46yard FG. AZ responded on the next play from scrimmage with a 46-yard Carson Palmer pass to TE Ifeanyi Momah that took it to the Indy 29. AZ would reach the 1 and went for it on 4th-n-goal from there but Palmer's fade pass to Larry Fitzgerald fell incomplete. After the Cards D forced a 3-n-out, AZ again threatened. A 9-yard Palmer pass to WR JJ Nelson was initially ruled a TD but reversed after replay and a

threatened. A 9-yard Palmer pass to WR JJ Nelson was initially ruled a TD but reversed after replay and a 27-yard Phil Dawson FG made it 10-3. With under 2 minutes to play in the half, the Cards reached the Indy 26 but Palmer's 1st down throw was picked off by S Malik Hooker.

Neither team scored or generated much offense in the 3rd but with 11:42 remaining, Vinatieri's 29-yard FG made it a 2-score game at 13-3. The next series saw Palmer pick-up a key 1st down on 3rd-n-1 when he fumbled the snap but recovered and ran up the middle for 4. Two plays later AZ faced a 3rd-n-20 from its own 18 when Palmer picked up 22 on a pass to WR Jaron Brown and an additional 15 thanks to a roughing the passer call that moved it to the Indy 45. On the next snap, Palmer hit Nelson between 2 defenders down the deep middle for a 45-yard TD that made it 13-10. The AZ offense got the ball back after a Colts 3-n-out and on the 2nd play thereafter, Palmer and Nelson again connected, this time on a 31-yarder to the Indy 28. The catch would lead to a 40-yard Dawson FG that tied the game at 13 with 3:28 to play. On the final play of regulation Dawson had a chance to end it with a 42-yard FG. His initial attempt play. On the final play of regulation Dawson had a chance to end it with a 42-yard FG. His initial attempt was good but negated by a Colts timeout and the following try was wide right sending the game to OT.

The Colts won the toss to open the extra period and elected to receive but on their 1st play, S Tyrann Mathieu picked off Brissett and returned the INT 15 yards to the Indy 21. Four plays later, Dawson hit it right down the middle from 30 yards to claim the victory.

C	ARDINALS	0	3	0	10	3	16	
C	olts	10	0	0	3	0	13	
Team	Qtr. Time	Scoring Play				Drive	•	Score
Colts Colts CARDS Colts CARDS CARDS CARDS	1 7:38 1 1:27 2 5:56 4 11:42 4 7:38 4 3:25 OT 8:02	Gore 5-yard run (V Vinatieri 46-yard Fo Dawson 27-yard Fo Vinatieri 29-yard Fo Nelson 45-yard pa Dawson 40-yard Fo Dawson 30-yard Fo	G G G ss from G	,	wson kick)	8-32, 15-54	1, 5:49 6, 9:18 4:04 2:09	0-7 0-10 3-10 3-13 10-13 13-13 16-13

STATISTICS

	AZ	DET
First Downs	24	18
3 rd Down Eff. (Pct)	6-15 (40)	8-16 (50)
Total Plays	67	69
Avg. Gain	4.6	5.3
Rushes-Yards	18-45	27-82
Net Passing Yards	264	285
Total Net Yards	309	367
Passing (A-C-I)	48-27-3	41-29-1
Sacked by Opp.	1-5	1-7
Punts-Average	4-46.0	5-37.8
Fumbles-Lost	2-1	1-0
Penalties	6-55	10-100
Time of Possession	27:58	32:02

Weather: Indoors

RUSHING

CARDS: DJohnson 11-23; Williams 5-10, TD; JoBrown 1-10; Palmer 1-2. Lions: Abdullah 15-30; Washington 6-22; Stafford 2-14; Redfern 1-10; Tate 2-7; Riddick 1-(-1).

PASSING

CARDS: Palmer 27-49, 269 yds, 1 TD, 3 INT.

Lions: Stafford 29-41, 292 yds, 4 TD, 1 INT.

CARDS: Fitzgerald 6-74; DJohnson 6-68; Nelson 5-43, TD; JoBrown 4-32; Gresham 3-15: Ellington 2-35: Williams 1-2. Lions: Tate 10-107; Riddick 6-27, TD; Golladay 4-69, 2 TD; Abdullah 3-11; MJones 2-37, TD; TJones 2-32; Ebron 2-9

INTERCEPTIONS

CARDS: Bethel 1-81, TD.

Lions: Killebrew 1-35, TD; Quin 1-25; Wilson 1-23.

STATISTICS

	ΑZ	IND
First Downs	17	18
3 rd Down Eff. (Pct)	6-15 (40)	8-18 (44)
Total Plays	65	70
Avg. Gain	3.3	2.6
Rushes-Yards	25-83	29-76
Net Passing Yards	306	190
Total Net Yards	389	266
Passing (A-C-I)	36-19-1	37-20-1
Sacked by Opp.	4-26	4-26
Punts-Average	5-46.4	7-43.3
Fumbles-Lost	1-0	3-0
Penalties	6-41	8-70
Time of Possession	28:49	33:09

Weather: Indoors

RUSHING

CARDS: CJohnson 11-44; KWilliams 9-22; Ellington 2-11; Palmer 3-6. Colts: Gore 14-46, TD; Brissett 6-22; Turbin

3-11; Mack 6-(-3).

PASSING

CARDS: Palmer 19-36, 332 yds, 1 TD, 1

Colts: Brissett 20-37, 216 yds, 0 TD, 1 INT.

RECEIVING

CARDS: Nelson 5-120, TD; JaBrown 4-73; Ellington 3-12; Momah 1-46; Golden 1-29; Niklas 1-16; CWilliams 1-15.

Colts: Doyle 8-79; Hilton 4-45; Aiken 3-31; Moncrief 2-18; BWilliams 1-20; Mack 1-11; Turbin 1-8.

INTERCEPTIONS

CARDS: Mathieu 1-15. Colts: Hooker 1-32.

Game 3 Cowboys 28, CARDINALS 17 September 25, 2017 - University of Phoenix Stadium (65,102)

After opening the regular season with back-to-back road games, the Cards made their University of After opening the regular season with back-to-back road games, the Cards made their University of Phoenix Stadium debut with a nationally-televised Monday night tilt against the Cowboys. Arizona came out of the gates fast as Carson Palmer completed his first 11 passes and was 15-18 passing for 145 yards and a TD in a 1st half that the Cards dominated statistically. On the scoreboard, however, the teams were tied at 7 at intermission. Dallas would outscore AZ 21-10 in the 2nd half behind the playmaking of QB Dak Prescott and emerged with the victory that improved the Cowboys to 2-1 while dropping the Cards to 1-2. Overshadowed by the outcome was a magnificent outing from WR Larry Fitzgerald who had 13 catches for 149 yards and a TD.

The Cardinals took the game's opening kickoff 82 yards in 8 plays and Palmer capped the drive with a 25-yard scoring strike to WR Jaron Brown. Their next drive also went deep into Dallas territory but an apparent 10-yard TD pass to Brown was negated by penalty and the subsequent FG try of 36 yards by Phil Dawson was wide right. The AZ defense meanwhile forced 3-n-outs on the first 2 Cowboy drives but

the field position would gradually shifted in Dallas' favor. After taking over at the AZ22 with 2:21 left in the 1st half, Prescott ran it in from 10 yards out and flipped into the end zone to tie the game.

On its 2nd drive of the 3rd quarter, Dallas took over at the AZ46 and 4 plays later Prescott found Dez Bryant with a 15-yard TD pass. Later in that quarter a 37-yard Fitzgerald pass from Palmer took it to the Bryant with a 15-yard TD pass. Later in that quarter a 37-yard Fitzgerald pass from Palmer took it to the DAL17 and 2 plays later the two connected on a 15-yard TD pass in the back right corner of the end zone to again tie the game. With just under 12 minutes remaining, Prescott kept a 2nd down play alive by scrambling to his right before lofting a pass to the end zone that WR Brice Butler hauled in for a 37-yard TD. Down 21-14, Palmer drove the Cards to the DAL19 thanks in large part to a 24-yard gain on an acrobatic Fitzgerald sideline grab. That ultimately led to a 37-yard Dawson FG that trimmed the deficit to 21-17 with 6:40 remaining. On the next play from scrimmage, Prescott hit Butler with a 53-yard completion to the AZ22 and 3 plays later RB Ezekiel Elliott ran it in from 8 yards out to make it 21-17.

The MNF contest ended a weekend of NFL action in which every game featured some sort of response to critical comments of the league by President Donald Trump. During the anthem, Cardinals players, coaches and ownership locked arms while standing shoulder to shoulder in the end zone in a show of unity while the Cowboys opted to take a collective knee before the anthem was played.

Cowboys	U	1	1	14	28	
CARDINALS	7	0	7	3	17	
Team Qtr. Time	Scoring Play				Drive	Score
CARDS 1 9:59	JaBrown 25-yard	pass fron	n Palmer (D	awson kicł	() 8-82, 5:01	0-7
Cowboys 2 1:11	Prescott 10-yard r	un (Baile	y kick) `		3-33, 1:10	7-7
Cowboys 3 8:31	Bryant 15-yard pa	ss from F	rescott (Ba	ailey kick)	4-46, 1:58	14-7
CARDS 3 3:13	Fitzgerald 15-yard	pass fro	m Palmer (Dawson kid	ck) 3-54, 1:32	14-14
Cowboys 4 11:52	Butler 37-yard pas	ss from P	rescott (Ba	iley kick)	5-50, 2:53	21-14
CARDŚ 4 6:35	Dawson 37-yard F	-G	,	,	16-56, 5:17	21-17
Cowboys 4 4:57	Elliott 8-yard run (Bailey kid	k)		4-75, 1:38	28-17

Game 4 CARDINALS 18, 49ers 15 (OT) October 1, 2017 - University of Phoenix Stadium (64,121)

This week 4 showdown between the Niners & Cards was a classic NFC West battle. Neither team allowed a TD in regulation but there were plenty of field goals, an NFL-record tying 9 in all. The last of them was a 23-yarder by San Fran's Robbie Gould that capped the 49ers' OT-opening drive of 17 plays and 73 yards. In addition to putting the visitors up 15-12, it also consumed 7:36 of the 10-minute extra period leaving AZ with just over 2 minutes to answer.

But answer they did. After taking over at his own 25 with 2:24 remaining, Carson Palmer completed 4 straight passes for 50 yards to move it to the SF25. The last 2 went to WR Jaron Brown who finished with 8 catches for 105 yards, both career-highs. On the next play WR John Brown came down with a pass in the back right corner of the end zone but he was ruled out of bounds and after a replay review, referee Tony Corrente announced that the original call would stand. A holding penalty backed up the AZ offense but a defensive pass interference was followed by an 8-yard completion to RB Andre Ellington, taking the

but a defensive pass interference was followed by an 8-yard completion to RB Andre Ellington, taking the Cards to the SF19 with :38 left. On the next snap, Palmer tossed it to the right side of the end zone where Larry Fitzgerald lept high, snatched the ball with both hands and landed in the end zone with the gamewinning TD. It was Arizona's first lead of the day and secured the Cards' 5th straight win over San Fran. While the OT-game-winner was the game's only TD, the Cards looked like they'd get one on the day's opening series. They reached the SF4 but LB Ray-Ray Armstrong caught a tipped ball in the end zone for an INT. After a 49-yard Gould FG late in the 1st gave the 49ers a 3-0 lead, Ellington caught a 12-yard pass at the corner of the end zone that was ruled a TD; however, after replay review Corrente surprisingly announced that the call was reversed. AZ instead had to settle for a game-tying FG from Phil Dawson, the first of 4 FGs he would have on the day. After another Gould FG put SF up 6-3, an INT by S Antoine Bethea set the Cards offense up at the SF30; that led to a Dawson 43-yarder that knotted it at 6 going into halftime

The first three drives of the 3rd quarter resulted in FGs – two for Gould, and a 50-yarder for Dawson – and SF led 12-9 heading into the 4th. Midway through that final quarter, Dawson tied it with his 4th FG in as many tries. While each team would get two more possessions in regulation, neither could generate a scoring opportunity and the game went to OT where SF won the coin flip but the Cards ultimately won the game. It was Arizona's 2nd OT victory in 3 weeks and the franchise's 26th all-time, 2nd most in NFL history behind only Denver's 28.

49	ers	3	3	ь	U	3	15		
С	ARDINALS	0	6	3	3	6	18		
Team 49ers CARDS 49ers CARDS 49ers CARDS 49ers CARDS 49ers CARDS	Qtr. Time 1 2:05 2 13:07 2 7:16 2 1:24 3 10:34 3 6:50 3 2:22 4 7:41 OT 2:24 OT 0:32	Scoring Play Gould 49-yard FG Dawson 29-yard FG Gould 39-yard FG Dawson 43-yard FG Gould 47-yard FG Dawson 50-yard FG Gould 48-yard FG Dawson 32-yard FG Gould 23-yard FG Fitzgerald 19-yard pa		rom Palmer		9-63, 12-64 4-5, 0 9-46, 7-43, 11-45	5, 3:45 3:58 4, 5:51 3:30 4:26 3:44 5, 4:28 0, 6:07 8, 7:36	3-0 3-3 6-3 6-6 9-6 9-9 12-9 12-12 15-12	

STATISTICS

First Downs 3 rd Down Eff. (Pct) Total Plays Avg. Gain Rushes-Yards Net Passing Yards Total Net Yards Passing (A-C-I) Sacked by Opp. Punts-Average Fumbles-Lost	DAL 15 2-9 (22) 45 6.1 26-99 174 273 18-13-0 1-9 7-44.4 0-0	AZ 22 8-18 (44) 75 4.4 21-49 283 332 48-29-0 6-42 6-45.2 0-0
Penalties Time of Possession	0-0 9-76 28:49	0-0 6-50 33:09

Weather: Indoors

RUSHING

Cowboys: Elliott 22-80, TD; Prescott 3-16, TD; Switzer 1-3.

CARDS: Ellington 5-22; CJohnson 12-17; Palmer 3-7; KWilliams 1-3.

Cowboys: Prescott 13-18, 183 yds, 2 TD, 0

CARDS: Palmer 29-48, 325 yds, 2 TD, 0

RECEIVING

Cowboys: TWilliams 3-47; Elliott 3-14; Butler 2-90, TD; Bryant 2-12, TD; Brown 1-13; Beasley 1-4; Witten 1-3.

CARDS: Fitzgerald 13-149, TD; Ellington 5-59; Gresham 5-47; Ja Brown 2-27, TD; Golden 1-21; Niklas 1-10; CWilliams 1-8; CJohnson 1-4.

INTERCEPTIONS

Cowboys: None. CARDS: None.

STATISTICS

79 3.9 27-95 210 305 49-24-1 3-24 7-50.1 1-0 13-113	AZ 25 5-15 (31) 79 4.7 22-51 317 368 51-33-1 6-40 6-48.8 0-0 10-80
33:13	36:15
	20 5-19 (26) 79 3.9 27-95 210 305 49-24-1 3-24 7-50.1 1-0 13-113

Weather: Indoors

RUSHING

49ers: Hyde 16-68; Breida 9-16; Jusczyk 1-8; Hoyer 1-3.

CARDS: CJohnson 13-32; Ellington 5-18; Palmer 2-1; Penny 1-1; KWilliams 1-(-1).

PASSING

49ers: Hoyer 24-49, 234 yds, 0 TD, 1 INT. CARDS: Palmer 33-51, 357 yds, 1 TD, 1

RECEIVING

49ers: Taylor 5-47; Hyde 5-27; Garcon 4-36; Juszczyk 3-15; Kittle 2-35; Goodwin 1-18; Breida 1-4.

CARDS: Ellington 9-86; JaBrown 8-105; Fitzgerald 4-32, TD; JoBrown 3-47; Nelson 3-34; CJohnson 3-31; Gresham 2-12; KWilliams 1-10.

INTERCEPTIONS

49ers: Armstrong 1-0. CARDS: Bethea 1-16.

Game 5 Eagles 34, CARDINALS 7 October 8, 2017 - Lincoln Financial Field (69,596)

On a humid October afternoon in Philadelphia, the Eagles jumped out to a 21-0 lead after QB Carson

On a humid October afternoon in Philadelphia, the Lagles jumped out to a 21-0 lead after QB Carson Wentz threw TD passes on the team's first 3 offensive possessions. The Cardinals would get to within 14 points after a TD early in the 2nd quarter but never closer as Philly scored the game's final 13 points en route to a 34-7 victory. It dropped AZ to 2-3 on the season while the Eagles improved to 4-1.

Philly finished the game 9-14 on 3rd down and that efficiency was on display on the game's opening possession when they Eagles converted 3 times including a pair of 3rd-n-11's. Those conversions extended a drive that ultimately ended on Wentz's 15-yard TD pass to TE Trey Burton. Their next series started at the AZ15 thanks to a 76-yard Kenjon Barner punt return. Three plays later Wentz found another TE – this time Zach Ertz – with an 11-yard scoring strike. Late in the 1st, Philly faced a 3rd-n-6 from its own 41 when Wentz hit Torrey Smith crossing the deep middle and the WR took it the distance for a 59-yard TD Arizona answered with its best drive of the day, a 10-play, 75-yard series that concluded with a 13-play and the total properties that concluded with a 13-play and the total properties that concluded with a 13-play and the total properties that concluded with a 13-play and the total properties that concluded with a 13-play and the total properties that concluded with a 13-play and the total properties that concluded with a 13-play and the total properties that concluded with a 13-play and the properties that concluded with a 13-play and the total properties that the properties that th TD. Arizona answered with its best drive of the day, a 10-play, 75-yard series that concluded with a 13-yard TD pass from Carson Palmer to John Brown. AZ stopped the Eagles on their next 3 drives forcing a pair of punts and ending the 3rd with an Antoine Bethea interception in the end zone with :40 left in the half. It was Bethea's 2nd INT in as many games for Arizona. After the takeaway, the Cards moved into position for a 51-yard Phil Dawson FG attempt that would've made it 21-10 but the try was blocked due in part by

the fact that long-snapper Aaron Brewer was lost earlier in the game with a broken wrist.

The Eagles added a 36-yard Jake Elliott FG on the opening drive of the 2nd half that made it 24-7. On the 3rd play of their next series they faced a 3rd-n-19 at their own 28. AZ brought the house but Wentz beat the blitz with a deep pass that Nelson Agholor hauled in for a 72-yard TD that effectively provided the game's knockout blow. Elliott would add a 28-yard FG late to make it 34-7. Cards WR JJ Nelson was awarded a diving TD in the game's final minute but replay reversed it saying that he lost possession before crossing the goal line.

WR Larry Fitzgerald extended his streak of games with at least one reception to 200 and finished with 6 catches in all. The Cards again had to shuffle their offensive line due to injuries and started back-ups at both LT and LG against Philly's formidable front.

7

_			-		-				
E	agle	s	21	0	10	3	34		
Team	Qtr	. Time	Scoring Play				D	rive	Score
Eagles	1	8:19	Burton 15-yard pass	from	Wentz (Elliott	kick)	10	0-54, 5:26	0-7
Eagles	1	3:52	Ertz 11-yard pass fro	om W	/entz (Elliott kid	k) ´	3.	-15, 1:30	0-14
Eagles	1	0:43	T.Smith 59-yard pas	s from	m Wentz (Elliot	t kick)	3.	-64, 1:33	0-21
CARDS	2	11:42	Jo. Brown 13-yard p	ass f	rom Palmer (D	awson	kick) 1	0-75, 4:01	7-21
Eagles	3	9:18	Elliott 36-yard FG		`		´ 1	1-57, 5:42	7-24
Eagles	3	6:16	Agholor 72-yard pas	s from	m Wentz (Elliot	t kick)	3.	-63, 1:01	7-31
Eagles	4	2:00	Elliott 28-vard FG		,	,	13	3-58. 9:14	7-34

CARDINALS

Game 6 CARDINALS 38, Buccaneers 33 October 15, 2017 - University of Phoenix Stadium (63,999)

The Cardinals evened their record at 3-3 with a home victory over the Buccaneers, who entered the game at 2-2. They scored TDs on each of their first 3 offensive possessions and took a 24-0 halftime lead that grew to 31-0 early in the 3rd. The offensive explosion coincided with the arrival of RB Adrian Peterson, who AZ picked up in trade with the Saints on Tuesday. In his Cards debut, the 32-year old All-Pro was sensational finishing with 134 rushing yards on 26 carries with 2 TDs. The ground success opened things up for the passing game where Carson Palmer completed his first 14 passes that included 3 TDs. His primary target was Larry Fitzgerald who had a game-high 10 catches for 138 yards a TD. As it turned out, the Cards would need every bit of that offensive production as the Bucs clawed back to make it a game with 33 second half points, including 27 in the 4th. They did with back-up QB Ryan Fitzpatrick who took over in the 2TM quarter after starter Jameis Winston injured his shoulder on a hit from Chandler Jones. In the other parts of the starter starter starter before the late barrage and emerge with an important 5-point the end, the Cards cushion was enough to weather the late barrage and emerge with an important 5-point

over In the 2nd quarter after starter James willston injured his shoulder on a his flow of the end, the Cards cushion was enough to weather the late barrage and emerge with an important 5-point victory.

Peterson's impact was evident from the start. AZ took the opening kickoff and moved 75 yards in 7 plays; 4 of them were Peterson runs that gained 54 yards including a 27-yard TD jaunt. The next Cards series also ended with 7, this time when Palmer finished the 7-play, 86-yard drive with a 14-yard scoring pass to TE Troy Niklas. After a TB 3-n-out, the lead grew to 21-0 when Palmer's 11-yard TD to Fitzgerald capped a 75-yard scoring drive. With 5:31 to go in the 2nd, Phil Dawson's 28-yard FG made it 24-0 and Winston had been knocked from the game. In his 1nd series of action, Fitzpatrick led the Bucs to the AZ5 but the Cards turned them away on both 3nd and 4nd downs to secure the 1nd half shut out.

On the 2nd play of the 3nd quarter, S Antoine Bethea notched his 3nd INT in as many games and returned the pick 21 yards to the TB 33. Four plays later, Palmer hit WR John Brown with a 17-yard TD pass that made it 31-0. Midway thru the 3nd, Fitzpatrick and DeSean Jackson connected on a 4-yard TD to begin a string of 20 unanswered points for the Bucs. A 10-yard TD catch by TE Cameron Brate was followed :36 later by a defensive score; LB Lavonte David scooped up a Fitzgerald fumble and his 21-yard return made it 31-21 with about 13 minutes left. AZ's next possession ended on an Andy Lee punt that rookie Budda Baker downed at the 1. On the next play, Cards CB Tramon Williams came up with a huge INT when he wrestled a pass from WR Mike Evans, giving the ball back to the offense at the TB1. On the next snap, Peterson punched it in from there and the Cards led 38-20 with 7:17 left. But the Bucs would get 2 more TDs in that span – a 1-yard Doug Martin run and a 37-yard Evans TD catch – to make it a 5-point game with 2:02 remaining. However, when Fitzgerald recovered the on-side kick attempt, the Cards w

Buccan	eers	0	0	6	27	33	
CARDIN	NALS	14	10	7	7	38	
CARDS 1 CARDS 2 CARDS 3 Bucs 3 Bucs 4 1 Bucs 4 CARDS 4 Bucs 4 Bucs 4	1:52 5:24 2:04 5:31 1:58 8:27 3:32 2:56 7:17 3:02	Scoring Play APeterson 27-yard Niklas 14-yard pass Fitzgerald 11-yard passon 28-yard Fo Dawson 28-yard po Dackson 4-yard p Brate 10-yard pass David 21-yard fumb APeterson 1-yard r Martin 1-yard run (p Evans 37-yard pass	s from Pa bass from ass from ass from from Fitz ble return un (Daws bass faile	almer (Daw n Palmer (I Palmer (D Fitzpatrick zpatrick (pa TD (Martii son kick)	Dawson kid awson kicl (run failed ass failed) n run)	10-60, 6:02 4-33, 2;11 8-75, 3:31 6-63, 2:50 1-1; 0:05 11-70, 4:15	0-7 0-14 0-21 0-24 0-31 6-31 12-31 20-31 20-38 26-38 33-38

STATISTICS

First Downs 3 rd Down Eff. (Pct) Total Plays Avg. Gain Rushes-Yards Net Passing Yards Total Net Yards Passing (A-C-I) Sacked by Opp. Punts-Average Fumbles-Lost	AZ 16 4-14 (29) 60 5.1 14-31 276 307 44-28-0 2-15 7-49.6 1-1	64 6.5 33-122 297 419 30-21-1 1-7 3-43.0 0-0
Fumbles-Lost	1-1	0-0
Penalties	7-61	5-60
Time of Possession	24:13	35:47

Weather: Partly cloudy & humid with intermittent rain, 77 degrees, 91% humidity, winds SSW 10 mph.

RUSHING

CARDS: CJohnson 9-21; Nelson 1-14; KWilliams 3-(-2); Ellington 1-(-2). Eagles: Blount 14-74; Barner 5-23; Clement 7-17; Wentz 6-11; TSmith 1-(-3).

PASSING

CARDS: Palmer 28-44, 291 yds, 1 TD, 0 INT.

Eagles: Wentz 21-30, 304 yds, 4 TD, 1 INT.

RECEIVING

CARDS: Ellington 9-65; Fitzgerald 6-51; Nelson 4-80; JaBrown 3-39; JoBrown 2-26, TD; Gresham 2-16; CJohnson 1-8; Penny 1-6.

Eagles: Ertz 6-61, TD; Agholor 4-93, TD; TSmith 3-70, TD; Jeffery 3-31; Burton 2-16, TD, Clement 1-22; Johnson 1-6; Celek 1-5.

INTERCEPTIONS

CARDS: Bethea 1-0. Eagles: None.

STATISTICS

	ТВ	ΑZ
First Downs	21	23
3 rd Down Eff. (Pct)	7-14 (50)	4-9 (44)
Total Plays	64	59
Avg. Gain	6.5	7.3
Rushes-Yards	21-68	35-160
Net Passing Yards	346	272
Total Net Yards	414	432
Passing (A-C-I)	42-27-2	22-18-1
Sacked by Opp.	1-5	2-11
Punts-Average	4-38.5	2-46.5
Fumbles-Lost	0-0	3-1
Penalties	9-49	7-61
Time of Possession	27:37	32:23

Weather: Indoors

RUSHING

Bucs: Martin 14-53, TD; Fitzpatrick 3-10; Reedy 1-4; Rodgers 3-1. CARDS: APeterson 26-134, 2 TD; Nelson 1-16; KWilliams 3-14; Palmer 5-(-4).

PASSING

Bucs: Fitzpatrick 22-32, 290, 3 TD, 2 INT; Winston 5-10, 61 yds, 0 TD, 0 INT. CARDS: Palmer 18-22, 283 yds, 3 TD, 1 INT.

RECEIVING

Bucs: Brate 6-76, TD; Humphries 6-51; Sims 4-45; Evans 3-95, TD; DJackson 3-38. TD; Howard 1-15; Martin 1-11; Godwin 1-9; Rodgers 1-6; Stocker 1-5. CARDS: Fitzgerald 10-138, TD; JoBrown 3-63, TD; Gresham 2-32; Niklas 2-20, TD; JaBrown 1-30.

INTERCEPTIONS

Bucs: Grimes 1-39

Cards: Bethea 1-21; TWilliams 1-0.

Game 7 Rams 33, CARDINALS 0

October 22, 2017 - Twickenham Stadium, London (73,736)

The 3-3 Cardinals traveled to London to take on the 4-2 Rams in a key divisional showdown at Twickenham Stadium. After a promising game-opening drive, Arizona would be outplayed by LA in all three phases of the game the rest of the way. In addition to suffering a 33-0 defeat, the Cards lost QB Carson Palmer late in the 1st half with a fractured left forearm that would require surgery and land him on IR. The most damage was done in the 2nd quarter when the Rams scored 20 points in all and 17 in the final 5:25. LA enjoyed a near two-to-one advantage in time of possession and outgained AZ 425-193 in total offensive yards. The Cards were hampered by 10 penalties, including 5 neutral zone infractions on defense and allowed the Rams to convert 13 of their 19 third down attempts (68%).

On the game's opening drive, Palmer completed 4 of 5 passes for 62 yards and moved AZ to the LA14 bit Daylore 22 yards are there were visual visual to the AZ5 where

but Phil Dawson's 32-yard try from there was wide left. The Rams then moved 73 yards to the AZ5 where Greg Zuerlein's 23-yard FG made it 3-0. Zuerlein doubled the LA lead early in the 2nd with a 33-yarder that capped an 8-play, 51-yard drive. With 5:48 remaining before halftime and trailing 6-0, the Cards took over at their own 18 when disaster struck. On the drive's first play, LB Alec Ogletree hit Palmer while he was throwing; it caused the ball to flutter and led to a Lamarcus Joyner INT that he returned 29 yards to the AZ18. The play would be Palmer's last as he exited with a fractured left forearm suffered on the play and provide the play and t AZ18. The play would be Palmer's last as he exited with a fractured left forearm suffered on the play and Drew Stanton came on at QB the rest of the way. On the next snap after the turnover, Todd Gurley ran for an 18-yard TD that made it 13-0. With 1:22 to go before halfftime, the Rams were again threatening at the AZ32 when Goff's pass was nearly INT'd by S Antoine Bethea but he could not hold on. Instead, the LA drive continued and ultimately ended when Goff ran it in himself from 9 yards out to put the Rams up 20-0 with :41 remaining before intermission. On the next play from scrimmage, Stanton was picked off by LB Mark Barron and that led to a 53-yard Zuerlein FG as the half expired.

Zuerlein would add a 34-yarder on the opening drive of the 3rd quarter to make it 26-0. The next Rams drive reached the AZ21 but Cards \$LB Deone Bucannon ended it with an INT off Goff that he returned 39 yards to the LA47. The Cards could not capitalize on their last best change for points and only a late Goff

yards to the LA47. The Cards could not capitalize on their last best chance for points and only a late Goff

yards to the LA47. The Cards could not capitalize on their last best chance for points and only a late Goff pass to WR Cooper Kupp remained to provide the game's final margin.

Larry Fitzgerald extended his streak of games with at least one reception to 202 and Twickenham Stadium became the 40th different NFL venue at which he recorded a regular season catch. RB Adrian Peterson made his 2nd appearance as a Cardinal and his 2nd appearance of the month in the UK; prior to being traded to AZ, he played at Wembley Stadium with the Saints on October 1 and became the 1st in NFL history to play 2 London games in the same season.

	CARDIN	ALS	U	U	U	U	U	
ı	Rams		3	20	3	7	33	
Team Rams Rams Rams Rams Rams	2 11 2 5 2 0	1:14 1:13 5:25 0:41 0:00	Scoring Play Zuerlein 23-yard F Zuerlein 33-yard F Gurley 18-yard rur Goff 9-yard run (Z Zuerlein 53-yard F	G n (Zuerleir uerlein kid G			Drive 14-73, 5:50 8-51, 3:38 1-18, 0:10 8-88, 1:23 4(-7), 0:33	9-3 0-6 0-13 0-20 0-23
Rams Rams	3 10 4 3):53 3:46	Zuerlein 34-yard F Cupp 18-yard pas		off (Zuerlei	n kick)	10-63, 4:07 16-80, 10:10	0-26 0-33

CADDINIALC

Game 8 CARDINALS 20, 49ers 10 November 5, 2017 - Levi's Stadium (70,133)

The Cardinals evened their record at 4-4 and posted their 6th straight win over the Niners thanks to a 10-point road victory. RB Adrian Peterson shouldered much of the load in his 3rd game with the team,

The Cardinals evened their record at 4-4 and posted their 6th straight win over the Niners thanks to a 10-point road victory. RB Adrian Peterson shouldered much of the load in his 3rd game with the team, gaining 159 yards on a career-high 37 rushing attempts. The carry total was a franchise record and most ever by an NFL player in his 30's. Starting for the 1st time in over a year in place of Carson Palmer, who fractured his arm in the previous game against the Rams in London, QB Drew Stanton turned in a solid and efficient performance. He threw a pair of 1st half TDs and was not sacked once. His San Fran counterpart C.J. Beathard was not as fortunate as the Arizona D recorded 5 sacks and another 16 QB hits. On the game's 1st play from scrimmage Stanton connected with WR John Brown on a 52-yard pass play down the right sideline that took it to the SF28. However, the Cards came away pointless after Phil Dawson's 38-yard FG try hit the right upright. The 49ers offense then advanced to midfield but a completion to FB Kyle Juszczyk was ripped away by S Tyrann Mathieu. CB Patrick Peterson scooped up the loose ball – Arizona's 1st fumble recovery of the season - and returned it 47 yards to the SF 6. Three plays later, Stanton kept a 3rd down play alive by scrambling to his right and then found WR Jaron Brown in the end zone to give AZ a 7-0 lead. It remained that way until late in the 1st quarter when San Fran WR Marquise Goodwin hauled in a 55-yard deep ball from Beathard to put the Niners at the AZ27. That gain set-up a 42-yard Robbie Gould FG on the 1st play of the 2rd quarter that made it 7-3. On the ensuing series, AZ moved 75 yards in 7 plays and went up 14-3 when Stanton hit TE Jermaine Gresham on an 11-yard TD pass. On that drive, Peterson ran 4 times for 37 yards and Stanton was 3-3 for 38 yards including the TD. Later in the 2rd quarter, the Cards were in position to add to their lead after marching to the SF14 but Stanton's pass to Gresham in the end zone was intercepted by 49ers S Er

(Simeon Rice, 1999).

CARDIN	NALS	1	1	U	ь	20	
49ers		0	3	7	0	10	
49ers 2 1 CARDS 2 1 49ers 3 CARDS 4 1	0:15 4:55 1:04 9:43 3:31 5:33	Scoring Play JaBrown 3-yard pas Gould 42-yard FG Gresham 11-yard p Beathard 1-yard rui Dawson 25-yard FG Dawson 32-yard FG	ass fro (Goul	` m Stanton ([6-58, 1:43	7-0 7-3 14-3 14-10 17-10 20-10

STATISTICS

	AZ	LA
First Downs	10	28
3 rd Down Eff. (Pct)	3-12 (25)	13-19 (68)
Total Plays	47	78
Avg. Gain	4.1	5.4
Rushes-Yards	12-25	40-197
Net Passing Yards	168	228
Total Net Yards	193	425
Passing (A-C-I)	32-15-2	37-22-1
Sacked by Opp.	3-16	1-7
Punts-Average	6-43.8	2-59.5
Fumbles-Lost	1-0	0-0
Penalties	10-65	6-45
Time of Possession	20:59	39:01

Weather: Cloudy, 54 degrees, Humidity 72%, Winds W 10 mph

RUSHING

CARDS: APeterson 11-21; Stanton 1-4. Rams: Gurley 22-106, TD; MBrown 11-48; Austin 3-27; Goff 2-13, TD; Woods 1-4; Mannion 1-(-1).

PASSING

CARDS: Palmer 10-18, 122 yds, 0 TD, 1 INT; Stanton 5-14, 62 yds, 0 TD, 1 INT. Rams: Goff 22-37, 235 yds, 1 TD, 1 INT.

RECEIVING

CARDS: Fitzgerald 3-29; Golden 3-20; JaBrown 2-37; Nelson 2-35; KWilliams 2-Gresham 1-18; APeterson JoBrown 1-6.

Rams: Woods 5-59; Kupp 4-51, TD; Gurley 4-48; Watkins 3-42; Higbee 3-13; Austin 2-15: MBrown 1-7.

INTERCEPTIONS

Cards: Bucannon 1-39.

Rams: Joyner 1-29; Barron 1-10.

STATISTICS

	AZ	SF
First Downs	20	17
3 rd Down Eff. (Pct)	7-16 (44)	6-17 (35)
Total Plays	73	73
Avg. Gain	5.0	4.5
Rushes-Yards	43-167	17-63
Net Passing Yards	201	266
Total Net Yards	368	329
Passing (A-C-I)	30-15-1	51-24-1
Sacked by Opp.	0-0	5-28
Punts-Average	6-45.0	8-44.0
Fumbles-Lost	1-1	1-1
Penalties	2-25	8-53
Time of Possession	36:22	23:38

Weather: Sunny & clear, 61 degrees, Humidity 48%, Winds NW 8 mph

RUSHING

CARDS: APeterson 37-159; KWilliams 2-6; Stanton 4-2 49ers: Hyde 12-41; Beathard 3-16, TD; Juszczyk 1-5; Breida 1-1.

PASSING

CARDS: Stanton 15-30, 201 yds, 2 TD, 1 INT.

49ers: Beathard 24-51, 294 yds, 0 TD, 1

RECEIVING

CARDS: Fitzgerald 5-70; Gresham 2-23, TD; Ellington 2-14; Peterson 2-8; JoBrown 1-52; Niklas 1-16; Nelson 1-15; JaBrown 1-

49ers: Hyde 9-84; Kittle 3-27; Goodwin 2-68; Bourne 2-39; Taylor 2-22; Robinson 2-18; Breida 2-18; Celek 1-13; Juszczyk 1-5.

INTERCEPTIONS

CARDS: Dansby 1-4. 49ers: Reid 1-0.

Game 9 Seahawks 22, CARDINALS 16 November 9, 2017 – University of Phoenix Stadium (64,639)

On a Thursday night in AZ, the Cards fell to 4-5 after suffering a 6-point divisional defeat at the hands of the Seahawks. Said head coach Bruce Arians afterwards, "We knew this would come down to a game of big plays and we didn't make enough. Obviously Russell (Wilson) made a great one...and that was probably the deciding factor in the game." The Cards had chances throughout the contest but were hurt by dropped passes and other missed opportunities. And the big play from the Seattle signal-caller that Arians alluded to came early in the 4th with Seattle leading 15-10. On 2nd-n-21 from his own 44, Wilson couldn't find an open receiver but bought time by scrambling and circling in the backfield to elude the AZ defenders. He ultimately tossed it toward the left sideline where WR Doug Baldwin came down with it and took it 54 yards to the AZ2. On the next snap, Jimmy Graham caught his 2nd TD pass of the night that made in 22-10 with 12:49 left and seriously wounded Arizona's chances. The Cards would score in the final minute to close the gap but their fate was sealed when Seattle recovered the ensuing on-side kick.

The game started promisingly for AZ when a Seahawks 3-n-out and punt set the Cards offense up at the SEA48 for their first offensive snap. On it, however, RB Adrian Peterson fumbled and Seattle took

The game started promisingly for AZ when a Seahawks 3-n-out and punt set the Cards offense up at the SEA48 for their first offensive snap. On it, however, RB Adrian Peterson fumbled and Seattle took over. It was the start of a stifling evening of run defense that saw the Seahawks hold Peterson to 29 yards on 21 carries. Late in the 1st, Seattle went up 7-0 when Wilson and Graham capped a 51-yard drive with a 6-yard TD connection. QB Drew Stanton, who made his 2nd straight start in place of injured Carson Palmer, then led AZ on a 9-play, 75-yard game-tying TD drive aided by 4 Seattle penalties that resulted in 1st downs. The score came on a 14-yard TD pass to TE Jermaine Gresham. The next Cards offensive series started at their own 2 following a punt and penalty; on the 1st play, Peterson was tackled in the end zone for a safety that made it 9-7. After Seattle made it 12-7 on a Blair Walsh FG with 1:52 to go in the 1st half, AZ advanced into Seahawks territory. It ended however when the Cards went for it on 4th-n-9 from the SEA38 but didn't pick it up. On the next play, WR Paul Richardson hauled in a 43-yard pass at the AZ19 and that led to another Walsh, FG, this one a 43-yarder that made it 15-7 at intermission.

half, AZ advanced into Seahawks territory. It ended however when the Cards went for it on 4"-n-9 from the SEA38 but didn't pick it up. On the next play, WR Paul Richardson hauled in a 43-yard pass at the AZ19 and that led to another Walsh FG, this one a 43-yarder that made it 15-7 at intermission.

The only points of the 3"d quarter came on its 1st drive. Phil Dawson's 43-yard FG capped an 11-play, 51-yard drive that pulled AZ to within 5. But the aforementioned Seattle TD early in the 4th pushed it back up to 12 with 12:49 remaining. With 4:20 to go, the Cards were at the SEA15 and faced a 4th-n-8 but couldn't pick it up. They'd get the ball back and added a TD with :20 remaining on a 1-yard Andre Ellington TD but would get no closer. Individually, Larry Fitzgerald led all receivers with 10 catches for 113 yards and eclipsed 15,000 career receiving yards. LB Chandler Jones recorded his 10th sack of the year, giving him double-digits for the 2nd straight year. But the game was costly for both sides. AZ lost a pair of starters - LT DJ Humphries and S Tyvon Branch - to knee injuries and back-up TE Ifeanyi Momah to a broken ankle. Seattle also saw a number of players injured, most notably CB Richard Sherman (Achilles).

Sear	nav	vks	7	8	0	7		22	
CAR	DII	NALS	0	7	3	6		16	
Team Q1	tr.	Time	Scoring Play					Drive	Score
Seahawks	1	5:07	Graham 6-yard pa	ss from	Wilson (Wals	sh kick)		9-51, 4:00	7-0
CARDS	2	14:53	Gresham 14-yard	pass fro	m Stanton ([Dawsoń I	kick)	9-75, 5:14	7-7
Seahawks	2	10:53	Peterson tackled in	n end zo	one for a safe	ety			9-7
Seahawks	2		Walsh 33-yard FG			•		11-76, 5:45	12-7
Seahawks	2	0:02	Walsh 43-yard FG					5-37, 0:44	15-7
CARDS	3	8:32	Dawson 43-yard F	G				11-51, 6:28	15-10
Seahawks	4	12:49	Graham 2-yard pa	ss from	Wilson (Wals	sh kick)		7-80, 3:54	22-10
CARDS	4	0:20	Ellington 1-yard ru	n (kick l	olocked)	,		11-61, 2:08	22-16

<u>Game 10</u> Texans 31, CARDINALS 21 November 19, 2017 – NRG Stadium (71,680)

In week 11 at Houston, the Cards led 21-17 after three quarters but surrendered a pair of 4th quarter TD runs to fall 31-21. A key sequence came on consecutive plays in the fourth quarter. Trailing by 3 with 6:30 to play, the Cardinals went for it on 4th-n-1 from their own 35 but were stopped short and on the next snap, Houston ran for a TD that made it a 10-point game. The outcome left each team with a 4-6 record with 6 games to play. Arizona started its 3rd different QB of the season as Blaine Gabbert saw his 1st action in a Cardinals uniform. He was a solid 22-34 for 257 yards and a career-high 3 TDs. Two of those scores came on TD passes to rookie TE Ricky Seals-Jones, an undrafted free agent who entered the game with zero career catches. Gabbert's other TD was to WR Larry Fitzgerald who led all receivers with 9 catches for 91 yards. He also moved past Tony Gonzalez into 5th place on the NFL's all-time receiving yardage list. Rookie safety Budda Baker made his 1st career start in place of Tyvon Branch who was lost for the season the week before. The 2nd round draft pick was outstanding, collecting 12 tackles, a sack, two forced fumbles and a fumble recovery.

the week before. The 2 Tourid Graft plot was calculation, consisting, consisting the property of the part of the property.

The game began with a scoreless opening quarter but the teams combined for 24 in the 2nd. Houston struck first when Tom Savage's 7-yard TD pass to RB Lamar Miller made it 7-0. Midway through the quarter, Baker delivered one of his several big plays on the afternoon. Coming on a blitz, he knocked the ball from Savage and recovered it himself at the HOU17. Two plays later, Fitzgerald hauled in a 20-yard pass from Gabbert to tie the game at 7. Five minutes later, the AZ defense set up another score. CB Patrick Peterson snatched a tipped pass along the sideline for his 21st career INT and returned it 22 yards to the HOU16. Two plays later, Gabbert threw an 11-yard dart to Seals-Jones that made it 14-7 with 4:41 left in the 1st half. That was enough time for the Houston offense to move into position for a 34-yard Ka'imi Fairbairn FG just before intermission that trimmed the AZ lead to 14-10 going into the halftime locker room.

left in the 1st half. That was enough time for the Houston offense to move into position for a 34-yard Ka'imi Fairbairn FG just before intermission that trimmed the AZ lead to 14-10 going into the halftime locker room.

The Texans got the ball first to open the 2nd half and moved 74 yards in 7 plays, taking the lead on a 28-yard Savage pass to WR DeAndre Hopkins. With 4:41 remaining in the 3nd, Seals-Jones put the Cards back on top when he caught a pass between two defenders and continued on for a 28-yard TD. The Texans answered with another long drive, this one a 12-play, 75-yard effort that ended on a 3-yard scoring run from rookie RB D'Onta Foreman. That TD put Houston up 24-21 with 13:13 left. It remained that way until the Cards faced that pivotal 4th-n-1 decision from their own 35. Adrian Peterson was stopped on a run short of the first down marker. On the next play from scrimmage, Foreman raced 34 yards for a backbreaking TD that put Houston up 10 with 6:19 to play. The next two AZ drives ended on interceptions to end any Arizona comeback hopes.

	MIL	JINALS	U	14	,	U	4 I	
Texans		าร	0	10	7	14	31	
Team	Qtr	. Time	Scoring Play				Drive	Score
Texans	2	14:12	L.Miller 7-yard pa	ss from Sa	avage (Fai	rbairn kick)	12-89, 6:58	0-7
CARDS	2	7:20	Fitzgerald 20-yard	d pass froi	m Gabbert	(Dawson k	ick) 2-17; 0:47	7-7
CARDS	2	1:53	Seals-Jones 11-ya	rd pass fro	m Gabbert	(Dawson ki	ck) 2-15, 0:29	14-7
Texans	2	0:05	Fairbairn 34-yard	FĠ		•	8-59, 1:48	14-10
Texans	3	11:02	Hopkins 28-yard	bass from	Savage (F	airbairn kic	k) 7-74, 3:58	14-17
CARDS	3	4:41	Seals-Jones 28-ya	rd pass fro	m Gabbert	(Dawson ki	ck) 7-51, 3:45	21-17
Texans	4	13:13	Foreman 3-yard r	un (Fairba	airn kick)	•	12-75, 6:28	21-24
Texans	4	6:19	Foreman 34-vard	run (Fairb	pairn kick)		1-34. 0:07	21-31

CADDINALS

STATISTICS

	SEA	AZ
First Downs	14	24
3 rd Down Eff. (Pct)	3-13 (23)	6-15 (40)
Total Plays	60	73
Avg. Gain	4.8	4.0
Rushes-Yards	23-75	24-34
Net Passing Yards	212	256
Total Net Yards	287	290
Passing (A-C-I)	32-22-0	47-24-0
Sacked by Opp.	5-26	2-17
Punts-Average	8-49.8	5-46.0
Fumbles-Lost	1-0	1-1
Penalties	12-108	9-68
Time of Possession	30:53	29:07

Weather: Clear, 79 degrees, Humidity 32%, Winds 0 mph

RUSHING

Seahawks: Rawls 10-27; McKissic 5-26; Wilson 5-19; Prosise 3-3. CARDS: Peterson 21-29; Ellington 2-4, TD; Stanton 1-1.

PASSING

Seahawks: Wilson 22-32, 238 yds, 2 TD, 0

CARDS: Stanton 24-47, 273 yds, 1 TD, 0 INT.

RECEIVING

Seahawks: Graham 6-27, 2 TD; Baldwin 5-95; McKissic 4-20; Vannett 2-22; Rawls 2-12; Richardson 1-43; Lockett 1-16; Darboh 1-3.

CARDS: Fitzgerald 10-113; Gresham 5-64, TD; Ellington 3-26; JoBrown 2-27; JaBrown 2-13; Nelson 1-17; Peterson 1-13.

INTERCEPTIONS

Seahawks: None CARDS: None

STATISTICS

	AZ	HOU
First Downs	17	22
3 rd Down Eff. (Pct)	3-10 (30)	8-15 (53)
Total Plays	54	67
Avg. Gain	5.4	5.3
Rushes-Yards	18-48	34-134
Net Passing Yards	244	223
Total Net Yards	292	357
Passing (A-C-I)	34-22-2	32-22-1
Sacked by Opp.	2-13	1-7
Punts-Average	6-46.5	6-46.8
Fumbles-Lost	1-0	4-1
Penalties	10-90	6-42
Time of Possession	26:14	33:462

Weather: Indoors

RUSHING

CARDS: APeterson 14-26; Gabbert 3-13; KWilliams 1-9.

Texans: Foreman 10-65, 2 TD; LMiller 22-61; Ellington 1-5; Savage 1-3.

PASSING

CARDS: Gabbert 22-34, 257 yds, 3 TD, 2 INT.

Texans: Savage 22-32, 230 yds, 2 TD, 1 INT.

RECEIVING

CARDS: Fitzgerald 9-91, TD; Seals-Jones 3-54, 2 TD; JoBrown 3-18; Foster 2-26; JaBrown 1-22; Nelson 1-14; APeterson 1-13; Gresham 1-10; KWilliams 1-9. Texans: Ellington 6-63; Hopkins 4-76, TD; LMiller 4-22, TD; Foreman 3-15; Fiedorowicz 2-18; BMiller 2-14; Anderson

INTERCEPTIONS

1-22.

CARDS: PPeterson 1-22. Texans: Hal 1-7; Pleasant 1-0.

Game 11 CARDINALS 27, Jaguars 24 November 26, 2017 - University of Phoenix Stadium (63,891)

Phil Dawson made the longest FG of his 19-year career - a 57-yarder with :01 remaining - and QB Blaine Gabbert threw two TD passes against the team that drafted him 10th overall in 2011, lifting Arizona to a 3-point victory over AFC South-leading Jacksonville. Riding a 4-game win streak, the Jags came to AZ with a 7-3 record and a defense that ranked #1 in the NFL in many key categories, including fewest points (14.1), total yards (275.6) and passing yards (162.0) per game. The Gabbert-led Cards offense would score 27 while gaining 344 total net yards & 236 passing. Led by Chandler Jones' 2.0 sacks and 5 tackles for losses, the Arizona defense held the Jags #1 ranked run game almost 70 yards beneath its season average of 160.6. The home victory improved the Cards' season record to 5-6.

or 160.6. The home victory improved the Cards' season record to 5-6.

Arizona jumped out to a 13-0 first-half lead thanks to a pair of Dawson FGs and a 29-yard Gabbert TD pass to Ricky Seals-Jones, the 3rd in 2 games for the undrafted rookie TE. Twice in the 1St half, the Cards needed replay reversals to correct key calls from Clete Blakeman's crew. A down-by-contact ruling on a Chris Ivory fumble was reversed to a fumble following an AZ challenge and a Kerwynn Williams turnover was changed to a non-fumble after another replay review. Just before halftime, the Jags got on the board with a 43-yard Josh Lambo FG that made it 13-3.

Dawson's 3rd FG of the game, a 48-yarder on the opening drive of the 3rd made it 16-3. Jags QB Blake Bortles then led a 7 play 75 part drive the formula of the plane in 16-3.

Dama

Dawson's 3rd FG of the game, a 48-yarder on the opening drive of the 3rd made it 16-3. Jags QB Blake Bortles then led a 7-play, 75-yard drive that he ended with a 1-yard TD run on 4th-n-goal to make it 16-10 Arizona. That score remained until early in the 4th. On 3rd-n-10 from the AZ15, Gabbert was sacked from behind by DE Yannick Ngakoue forcing a fumble that former Cardinal Calais Campbell returned 10 yards for a go-ahead score. The Cards responded with a 52-yard TD pass to WR Jaron Brown, on which Gabbert for a go-ahead score. The Cards responded with a 52-yard TD pass to WR Jaron Brown, on which Gabbert stepped up in the pocket to avoid Campbell before throwing the ball some 45 yards in the air. That play along with a Larry Fitzgerald completion on the 2-point try put AZ up 24-17. But Corey Grant returned the ensuing kickoff 68 yards to the AZ38 and 4 plays later Bortles scored on a 17-yard run to tie the game midway thru the 4th. With 3:38 to play, S Barry Church intercepted Gabbert setting the Jags up at their own 42. A minute later, Jacksonville was at the AZ38 facing a 3rd-n-8 when S Tyrann Mathieu picked off a Bortles pass attempt to give AZ possession at its own 41 with 2:42 remaining. Facing a 4th-n-1 at midfield, the Cards punted and Andy Lee pinned the Jags at their own 10 with 1:14 to go. A 2rd down pass break-up by Mathieu was key to a Jax 3-n-out after which the Cards took over at their own 39 with 16 left and no timeouts. A 10-yard completion to RB Kerwynn Williams was followed by a brilliant toe-tapping sideling sideling. timeouts. A 10-yard completion to RB Kerwynn Williams was followed by a brilliant, toe-tapping sideline catch by RB D.J. Foster. The crucial 12-yard gain moved it to the Jax39 to set-up Dawson's 57-yarder that had plenty of room to spare.

Jaguars		0	3	7	14	24		
С	ARD	INALS	3	10	3	11	27	
Team CARDS CARDS CARDS Jaguars CARDS Jaguars		8:22 9:00 4:44 0:15 11:29 7:33	Scoring Play Dawson 34-yard F Dawson 42-yard F Seals-Jones 29-yar Lambo 43-yard FG Dawson 48-yard FG Bortles 1-yard run (G d pass fro		(Dawson k	Drive 9-51, 4:51 5-36, 2:08 ick) 4-41, 2:07 8-31, 1:45 8-45, 3:31 7-75, 3:56	9-3 0-6 0-13 3-13 3-16 10-16
Jaguars CARDS Jaguars CARDS	4 4 4 4	12:10 9:07 7:26 0:01	Campbell 10-yard for JaBrown 17-yard run Bortles 17-yard run Dawson 57-yard FO	umble retu n (Gabbe (Lambo k	ırn (Lambo rt-Fitzgerald		6-75, 3:03 4-38, 1:41 3-22, 0:15	17-16 17-24 24-24 24-27

Game 12 Rams 32, CARDINALS 16 December 3, 2017 - University of Phoenix Stadium (63,986)

Arizona endured a rough start that saw the visiting Rams jump out to a 16-0 opening quarter lead but came back to narrow it to 19-13 by halftime. However, LA outscored the Cards 13-3 in the 2^{nd} half and emerged with a 32-16 victory that improved the Rams to 9-3 and dropped AZ to 5-7. Offensively, RB Todd Gurley led the way for LA with 168 yards from scrimmage (74 rushing and 84 receiving) while the defense Gurley led the way for LA with 168 yards from scrimmage (74 rushing and 84 receiving) while the defense recorded 6 sacks and 2 INTs, both of which led to TDs. Arizona's offense was without injured RB Adrian Peterson (neck) but in his place Kerwynn Williams ran 16 times for 97 yards despite entering the game with cracked ribs. Larry Fitzgerald again led the way with 10 catches for 98 yards and a TD while also eclipsing a number of career milestones; most notably he moved past Isaac Bruce into 4th place in career receiving yards and recorded his 12,000th career catch, doing so in the fewest games in NFL history (214).

The Rams struck first with a 56-yard Greg Zuerlein FG on the game's opening drive. On the next play from scrimmage, Blaine Gabbert's deep throw to JJ Nelson was picked off by S Lamarcus Joyner who returned it 46 yards to the AZ23. The Rams advanced to the 1 in 6 plays and on 4th-n-goal from there, Jared Coff bit TE Garald Everett on a stant for a 90 lead after the PAT failed Cards IB Karpem Martin gaye AZ

Goff hit TE Gerald Everett on a slant for a 9-0 lead after the PAT failed. Cards LB Kareem Martin gave AZ a spark when he halted the next LA drive with an INT to set the offense up at its own 40. Three plays later though, LB Alec Ogletree stepped in front of Gabbert's 3rd-n-9 pass and returned the INT 41 yards for a score that made it 16-0 late in the 1st. Early in the 2nd Kerwynn Williams brought the AZ offense to life; his 5 runs for 47 yards moved the Cards downfield and set up a 1-yard TD run by fellow RB Elijhaa Penny. After a 3-n-out from LA, the Cards took over at their own 30 with 5:33 remaining in the 1st half. A 25-yard Williams run took it to the LA45 and 26-yard completion to Nelson moved it to the 16. One play later, Gabbert hit Fitzgerald with a 15-yard TD. After the PAT was blocked, the Rams lead was just 16-13 with 3:35 left. However a combination of Gurley runs and catches gained 75 to set up a FG as the half expired.

The only points of the 3rd quarter came when LA's special teams units gave the Rams possession at the AZ30 and 6 plays later, Sammy Watkins scored on an 11-yard pass from Goff to make it 26-13 thru 3. Early in the 4th, Phil Dawson's 54-yard FG made it a 10-point game. With 11 minutes to go, AZ had a chance to cut it to 7 on its next possession but Dawson's 45-yard FG try was blocked up the middle by DT Michael Brockers. LA would cash in with a 24-yard Zuerlein FG and a later one from 41 yards out made the final score 32-13.

I K	anis		10	3	1	0	32	
С	ARD	INALS	0	13	0	3	16	
Team	Qtr	. Time	Scoring Play	-0			Drive	Score
Rams	1	11:41	Zuerlein 56-yard F				6-31, 3:19	3-0
Rams	1	7:51	Everett 1-yard pas	ss from Go	off (kick fai	led)	7-23, 3:30	9-0
Rams	1	2:45	Ogletree 41-yard	INT return	(Zuerlein	kick)		16-0
CARDS	2	7:38	Penny 1-yard run			,	9-67, 6:07	16-7
CARDS	2	3:25	Fitzgerald 15-yard	pass fror	n Gabbert	(kick block	cked) 6-70, 2:28	16-13
Rams	2	0:00	Zuerlein 20-yard F	Ġ			9-78, 3:25	19-13
Rams	3	5:07	Watkins 11-yard p	ass from	Goff (Zuer	lein kick)	6-30, 3:00	26-13
CARDS	4	14:55	Dawson 54-yard F	-G	•		10-46, 5:12	26-16
Rams	4	6:18	Zuerlein 24-yard F	G			8-52, 4:34	29-16
Rams	4	1:55	Zuerlein 41-yard F	G			7-31, 2:34	32-16

STATISTICS

	Jax	AZ
First Downs	19	20
3 rd Down Eff. (Pct)	1-12 (8)	7-17 (41)
Total Plays	58	70
Avg. Gain	3.8	4.9
Rushes-Yards	22-91	31-108
Net Passing Yards	128	236
Total Net Yards	219	344
Passing (A-C-I)	33-19-1	38-22-1
Sacked by Opp.	3-32	1-5
Punts-Average	8-49.5	6-45.7
Fumbles-Lost	3-2	2-1
Penalties	5-45	10-98
Time of Possession	25:21	34:39

Weather: Indoors

RUSHING

Jaguars: Bortles 6-62, 2 TD; Fournette 12-25; Yeldon 3-10; Ivory 1-(-6). CARDS: APeterson 20-79; Gabbert 6-17; KWilliams 3-8; Foster 1-4; Williams 1-0.

Jaguars: Bortles 19-33, 160 yds, 0 TD, 1 INT

CARDS: Gabbert 22-38, 241 yds, 2 TD, 1 INT.

RECEIVING

Jaguars: Westbrook 6-41; Yeldon 5-42; Fournette 3-17; Cole 2-30; Lee 1-13; Lewis 1-10; O'Shaughnessy 1-7. CARDS: Seals-Jones 4-72, TD; APeterson 4-20; Foster 3-18; Fitzgerald 3-12; Niklas 2-22; Gresham 2-13; JaBrown 1-52, TD; Nelson 1-14; KWilliams 1-10; CWilliams 1-

INTERCEPTIONS

Jaguars: Church 1-0. CARDS: Mathieu 1-1.

STATISTICS

	LA	AZ
First Downs	18	19
3 rd Down Eff. (Pct)	3-11 (27)	7-15 (47)
Total Plays	56	62
Avg. Gain	5.4	5.0
Rushes-Yards	24-90	24-118
Net Passing Yards	213	194
Total Net Yards	303	312
Passing (A-C-I)	31-21-1	32-18-2
Sacked by Opp.	1-7	6-27
Punts-Average	4-51.8	5-50.8
Fumbles-Lost	1-0	1-0
Penalties	7-36	4-25
Time of Possession	28:58	31:02

Weather: Indoors

RUSHING

Rams: Gurley 19-74; Austin 3-8; Cooper 1-6: Goff 1-2 CARDS: KWilliams 16-97; Gabbert 4-12; Foster 2-5; Penny 2-4, TD.

PASSING

Rams: Goff 21-31, 220 yds, 2 TD, 1 INT. CARDS: Gabbert 18-32, 221 yds, 1 TD, 2

RECEIVING

Rams: Gurley 6-84; Kupp 5-68; Watkins 3-38, TD; Everett 2-7, TD; Reynolds 2-6; Carrier 1-14; Higbee 1-6; Cooper 1-(-3). CARDS: Fitzgerald 10-98, TD; Seals-Jones 2-44; Nelson 2-42; Foster 2-20; Gresham 2-17.

INTERCEPTIONS

Rams: Joyner 1-46; Ogletree 1-41, TD. CARDS: Martin 1-7.

Game 13 CARDINALS 12, Titans 7 December 10, 2017 - University of Phoenix Stadium (64,153)

The Titans became the last NFL team to make its first visit to University of Phoenix Stadium. They came to town with an 8-4 record and leading the AFC South after winning 6 of their previous 7 and 2 straight. However, on the strength of an exceptional defensive effort and 4 Phil Dawson FGs, the Cards emerged with a 5-point win that improved their record to 6-7. After rushing for 193 yards 7 days earlier against Houston, Tennessee was held to just 65 by an Arizona defense that allowed 204 overall, 120.5 against Houston, Tennessee was held to just 65 by an Arizona defense that allowed 204 overall, 120.5 yards beneath the Titans season average. The Cards also played a turnover-free game while coming up with two key takeaways on 2nd half interceptions. Of Tennessee's 12 offensive possessions, 6 were 4 plays or fewer and the only one that led to points started at midfield. Cardinals WR Larry Fitzgerald eclipsed another significant milestone when his 23-yard 3rd quarter reception moved him past Randy Moss and into 3rd on the NFL's all-time receiving yardage list. Chandler Jones recorded his NFL-leading 14th sack of the year, the most ever by a Cardinal thru 13 games. Starting for the 2nd straight week in place of Adrian Peterson, RB Kerwynn Williams led all backs with 73 yards on 20 carries. Blaine Gabbert earned his 2nd vitetant of Cardinal strains of the partition of the partition of the property of the

victory as Cards starting QB and turned in a gritty effort, withstanding 8 sacks to complete 10 of 12 passes in the 2nd half. His TEN counterpart Marcus Mariota was held to a career-low 39.6 passer rating.

Tennessee led 7-0 after a 1st half that featured 9 combined punts. The only points came midway through the 2nd quarter when the Titans took over at midfield and cashed in 9 plays later on RB Derrick Henry's 6-yard TD run. They had a chance to add to the lead on the final play of the half but Ryan

Henry's 6-yard TD run. They had a chance to add to the lead on the final play of the half but Ryan Succop's 58-yard FG try hit the cross bar and fell short.

Arizona got the ball to open the 3rd quarter and cut the lead to 7-3 when Dawson's 47-yard FG capped a 9-play, 48-yard drive. Four plays later, the Titans faced a 4th-n-1 from their own 35 and lined up to punt. However, they tried a fake by snapping directly to WR Eric Weems who was stopped near the line of scrimmage. Officials initially spotted it for a 1st down but after an AZ challenge, it was reversed and the Cards took over at the TEN35. That led to another Dawson FG, this one a 23-yarder that made it 7-6. On their next series, the Titans moved to the AZ28 but on 1st-n-10 from there, CB Tramon Williams intercepted a Mariota pass to halt the threat. The Cards had a chance to take the lead on their ensuing drive but Dawson missed from 40 yards away to keep it 7-6 early in the 4th. After forcing a 3-n-out from the Titans, AZ took over at its own 15. A 33-yard gain on a reverse by rookie WR Chad Williams took the ball near midfield and Dawson's 32-yard FG gave Arizona its first lead of the day with 5:59 to play. On the very next play from scrimmage LB Josh Bynes intercepted Mariota, giving the ball back to the offense at the TEN7. play from scrimmage LB Josh Bynes intercepted Mariota, giving the ball back to the offense at the TEN7. Dawson's 35-yard FG put AZ up 12-7 with 3:45 left in the game. That lead would be more than enough as the defense would not allow a first down the rest of the way.

ı	itans		U	1	U	U	1	
CARDINALS		0	0	6	6	12		
Team Titans	Qtr.		Scoring Play Henry 6-yard run	(Succent	kick)		Drive 9-50, 5:02	Score 7-0
CARDS	3	9:36	Dawson 47-yard	ÈG '	NICK)		9-48, 5:24	7-3
CARDS CARDS			Dawson 23-yard Dawson 32-yard				5-30, 2:42 8-71, 4:00	7-6 7-9
CARDS	4	3:45	Dawson 35-yard	FG			4-(-10), 2:03	7-12

Game 14 Redskins 20, CARDINALS 15 December 17, 2017 – FedEx Field (71,026)

In a week 15 visit to the nation's capital, the Cardinals were eliminated from playoff contention after a 5-point defeat. Arizona's offense moved the ball well for much of the afternoon and penetrated the Washington 20-yard line on 6 of its first 12 drives. However, for the 2nd straight game, the Cards were unable to reach the end zone. Kicker Phil Dawson was a perfect 5-5 on FGs but those 15 points were not enough to secure victory. Defensively, AZ surrendered just 218 total yards and only 31 rushing while holding the Redskins to 1-9 on 3rd down. Both teams moved to 6-8 with the outcome. The season-long injury woes continued for AZ who earlier in the week placed its 13th player on IR and saw 7 players exit the game with injuries. The Cards started its 7th different O-line combination and were down to 3rd string starters at several positions

CADDINALS

Titono

starters at several positions.

On the 3rd snap of the game, the Cards faced a 3rd-n-7 at their own 28 when DL Anthony Lanier came up the middle to not only sack Blaine Gabbert but also force a fumble that LB Preston Smith recovered and returned to the AZ6. Two plays later QB Kirk Cousins hit WR Jamison Crowder in the end zone with a 5-yard TD pass. The AZ offense bounced right back on its next drive and marched to the Washington 12 in 14 plays. However, sacks on consecutive plays pushed them back and Phil Dawson's 40-yard FG made it 7-3. Early in the 2nd quarter, the Redskins went up 14-3 when RB Kapri Bibbs caught a short screen pass and took it 36 yards down the right sideline for a score. The Cards responded by again advancing deep into Washington territory on the ensuing drive but had to settle for another Dawson FG, this one a 35-yarder that made it 14-6. Arizona's next series reached the Washington 9 but on 1st-n-goal from there, Gabbert's pass to TE Ricky Seals-Jones was knocked in the air and INT'd by Preston Smith. However, the Redskins returned the favor on the next play from scrimmage when S Antoine Bethea forced a fumble after a catch by TE Vernon Davis and CB Tramon Williams returned it to the Washington 33. The Cards would get to the 1 and have 2 shots at the end zone from there but were unsuccessful and Dawson's 19-yard FG as the half expired made it 14-9. The Cards trailed by 5 at intermission despite holding sizable advantages in total yards (202 to 77), offensive plays (47 to 15) and time of possession (23:26 to 6:34).

The Cards opened the 2nd half with a pooch kickoff from Dawson that Budda Baker recovered

The Cards opened the 2nd half with a pooch kickoff from Dawson that Budda Baker recovered at Washington's 25 but they could not convert with a TD. Dawson's 34-yarder did cut it to a 2-point game early in the 3rd. Later in the quarter, Washington moved 88 yards in 11 plays but could get no further than the AZ5 and came away with a 24-yard Dustin Hopkins FG. The score remained 17-12 into the 4th when the Cards again threatened, this time advancing to the Redskins 19. Dawson's 5th FG of the day made it 17-15 with 11:13 to play but Hopkins pushed it back up to a 5-point lead on a 32-yard FG with 4:30 left. The AZ offense would get the ball back twice more with a chance to score the go-ahead TD. The 1st drive reached the WASH35 but got no further while the 2nd moved to the WSH21 in the final minute but the Cards turned it over on downs there.

ı	CA	NKL	JINALS	3	0	3	3	15	
	Re	dsk	kins	7	7	3	3	20	
	Team Redskins CARDS Redskins CARDS CARDS CARDS CARDS Redskins	Qtr. 1 1 2 2 2 3 3	. Time 13:30 3:47 13:27 7:35 0:00 13:37 4:23	Scoring Play Crowder 5-yard pa Dawson 40-yard F Bibbs 36-yard pas Dawson 35-yard F Dawson 19-yard F Dawson 34-yard F Hopkins 24-yard F	Gs from (GG GG GG GG	n Cousins (Ho	pkins kick)	Drive 2-6, 0:43 16-60, 9:43 5-63, 1:41 11-57, 5:52 10-32, 1:39 4-6-1:23 11-88, 6:04	9-14 12-14 12-14
	CARDS Redskins	4	11:13 4:30	Dawson 32-yard F Hopkins 32-yard F				9-47, 3:37 8-30, 3:21	15-17 15-20

STATISTICS

	TEN	AZ
First Downs	14	16
3 rd Down Eff. (Pct)	4-12 (33)	3-14 (21)
Total Plays	56	63
Avg. Gain	3.6	4.1
Rushes-Yards	22-65	29-136
Net Passing Yards	139	125
Total Net Yards	204	261
Passing (A-C-I)	31-16-2	26-17-0
Sacked by Opp.	3-20	8-53
Punts-Average	6-52.2	6-45.0
Fumbles-Lost	0-0	0-0
Penalties	6-48	5-30
Time of Possession	26:11	33:49

Weather: Clear, 79 degrees, Humidity 7%, Winds NE 10 mph.

RUSHING

Titans: Murray 11-34; Henry 8-20, TD; Mariota 2-11; Weems 1-0. CARDS: KWilliams 20-73; CWilliams 1-33; Gabbert 4-12; Penny 2-11; Foster 2-7.

Titans: Mariota 16-31, 159 vds, 0 TD, 2

CARDS: Gabbert 17-26, 178 yds, 0 TD, 0

RECEIVING

INIT

Titans: Walker 5-42; Decker 3-56; Davis 3-29; Matthews 3-19; Murray 2-13. CARDS: Fitzgerald 5-44; Gresham 2-27; Nelson 2-26; JaBrown 2-15; Foster 2-6; Seals-Jones 1-20; Penny 1-18; KWilliams 1-15; Niklas 1-7.

INTERCEPTIONS

Titans: None.

CARDS: Bynes 1-25; TWilliams 1-12.

STATISTICS

	AZ	WAS
First Downs	19	14
3 rd Down Eff. (Pct)	4-19 (21)	1-9 (11)
Total Plays	80	48
Avg. Gain	3.6	4.1
Rushes-Yards	34-141	21-31
Net Passing Yards	145	187
Total Net Yards	286	218
Passing (A-C-I)	41-16-1	26-18-0
Sacked by Opp.	5-44	1-9
Punts-Average	5-50.2	6-53.2
Fumbles-Lost	3-1	1-1
Penalties	8-71	7-83
Time of Possession	36:16	23:44

Weather: Partly cloudy, 50 degrees, Humidity 47%, Winds S 1 mph.

CARDS: KWilliams 17-61; Penny 10-45; Gabbert 6-28; Nelson 1-7. Redskins: Perine 15-37; Bibbs 2-6; Daniels 1-2; Cousins 2-0; Doctson 1-(-14).

PASSING

CARDS: Gabbert 16-41, 189 vds, 0 TD, 1

Redskins: Cousins 18-26, 196 yds, 2 TD, 0

RECEIVING

CARDS: Fitzgerald 5-60; Foster 4-22; Niklas 3-41; Seals-Jones 2-11; Nelson 1-46: JaBrown 1-9.

Redskins: Crowder 5-55, TD; Bibbs 4-47, TD; Perine 2-29; Grant 2-20; Davis 2-18; Doctson 2-16; Paul 1-11.

INTERCEPTIONS

CARDS: None.

Redskins: PSmith 1-18.

Game 15 CARDINALS 23, Giants 0 December 24, 2017 – University of Phoenix Stadium (63,850)

In their final home game of the regular season, the Cardinals recorded their first shutout in 25 years and came away with a 23-0 win over the Giants. While the defense kept the visitors off the scoreboard, WR Larry Fitzgerald again led the way offensively. Days after being selected to his 11 the career Pro Bowl, he finished with 9 catches for 119 yards with a TD and also completed his first career pass on a 21-yarder to Jaron Brown in the 2nd quarter. His receiving totals pushed him past 100 catches and 1,000 yards on the season, becoming the first player in NFL history to do so in a season he began at age 34 or older. Throwing to him was QB Drew Stanton, who returned to the starting lineup after backing up for the previous five games. Defensively, AZ limited the Giants to just 43 rushing yards on 20 attempts, held them to 1-14 on 3nd down and benefitted from a pair of interceptions from S Antoine Bethea, his 4th and 5th of the season. The victory was Bruce Arians' 49 as Cardinals head coach, matching Ken Whisenhunt for most in franchise history. It moved AZ to 7-8 on the season while the Giants dropped to 2-13.

Arizona opened the scoring with a FG on its 2nd drive of the afternoon. The offense reached the NY3 backleds and Stitus described by the 4st the 4s

Arizona opened the scoring with a FG on its 2" drive of the afternoon. The offense reached the NY3 thanks largely to 3 Fitzgerald catches for 42 yards and Phil Dawson's 21-yarder made it 3-0. Late in the 1st, Bethea halted a Giants drive with his INT off Eli Manning at the AZ25. Two possessions later, they advanced to the AZ15 and had a chance to tie the game but Aldrick Rosas' 33-yard try missed wide left. In the closing minutes of the 1st half, the Cards moved 79 yards in 9 plays and Stanton found Fitzgerald for a 13-yard TD pass across the middle that was Arizona's 1st TD in 12 quarters. The TD was Fitzgerald's 100th reception of the year and made him the oldest player in NFL history with a 100-catch season. It also put AZ up 10-0 with 1:01 to go before halftime but the Giants quickly moved to the AZ36 with 24 ticks on the clock. However, Bethea again enged the threat when he picked off his 2nd Manning pass of the day.

On the opening drive of the 3rd quarter, Stanton again led a lengthy drive, this one covering 75 yards in 11 plays that ended on his 15-yard TD pass to John Brown. The Cards led 16-0 after the PAT was unsuccessful. The Cardinals were on the move again late in the 3rd and reached the NY25 but Stanton's pass into the end zone was intercepted by Giants CB Ross Cockrell. But three plays later on 3rd-n-2 from the NY28, Deone Bucannon sacked Manning forcing a fumble that DL Robert Nkemdiche recovered and returned 21 yards for a touchdown. That score put AZ up 23-0 with 14:50 remaining and they were able to hold off the Giants the rest of the way.

Giants	0	0	0	0	0
CARDINALS	3	7	7	7	23

Team	Qtr	Time	Scoring Play	Drive	Score
CARDS	1	5:29	Dawson 21-yard FG	9-46, 5:16	0-3
CARDS	2	1:01	Fitzgerald 13-yard pass from Stanton (Dawson kick)	9-79, 2:04	0-10
CARDS	3	9:25	JoBrown 15-yard pass from Stanton (kick failed)	11-75, 5:35	0-16
CARDS	4	14:50	Nkemdiche 21-yard fumble return (Dawson kick)		0-23

STATISTICS

	NYG	AZ
First Downs	12	19
3 rd Down Eff. (Pct)	1-14 (7)	5-14 (36)
Total Plays	67	64
Avg. Gain	4.4	4.5
Rushes-Yards	20-43	27-74
Net Passing Yards	250	215
Total Net Yards	293	289
Passing (A-C-I)	45-27-2	35-21-2
Sacked by Opp.	2-13	2-15
Punts-Average	6-43.8	7-47.0
Fumbles-Lost	2-1	1-0
Penalties	10-101	6-45
Time of Possession	26:47	33:13

Weather: Sunny & clear, 71 degrees, Humidity 14%, Winds SE 3 mph.

RUSHING

Giants: Gallman 10-18; Darkwa 6-10; Perkins 3-10; Manning 1-5. CARDS: KWilliams 16-51; Penny 8-24; Stanton 2-1; Hill 1-(-2).

PASSING

Giants: Manning 27-45, 263 yds, 0 TD, 2 INT.

CARDS: Stanton 20-34, 209 yds, 2 TD, 2 INT; Fitzgerald 1-1, 21 yds, 0 TD, 0 INT.

RECEIVING

Giants: Gallman 6-44; Shepard 5-45; Ellison 4-60; Lewis 4-40; Adams 4-31; Sharp 2-25; Engram 1-12; Rudolph 1-6. CARDS: Fitzgerald 9-119, TD; Foster 3-24; JoBrown 2-28, TD; JaBrown 2-27; KWilliams 2-14; Penny 2-14; Gresham 1-4.

INTERCEPTIONS

Giants: Cockrell 2-1. CARDS: Bethea 2-14.



ARIZONA CARDINALS 2017 TEAM STATS

Won 7, Lost 8			
9/10/2017 9/17/2017 9/25/2017 10/1/2017 10/8/2017 10/8/2017 10/22/2017 11/5/2017 11/9/2017 11/19/2017 11/26/2017 12/3/2017 12/10/2017 12/17/2017 12/17/2017	L W L W L W L W L W	23 - 35 16 - 13 17 - 28 18 - 15 7 - 34 38 - 33 20 - 10 16 - 22 21 - 31 27 - 24 16 - 32 12 - 7 15 - 20 23 - 0	at Detroit Lions at Indianapolis Colts Dallas Cowboys San Francisco 49ers at Philadelphia Eagles Tampa Bay Buccaneers at Los Angeles Rams at San Francisco 49ers Seattle Seahawks at Houston Texans Jacksonville Jaguars Los Angeles Rams Tennessee Titans at Washington Redskins New York Giants

Arizona

Onnonent

	Arizona	Opponent
Total First Downs	291	270
Rushing	59	65
Passing	191	178
Penalty	41	27
3rd Down: Made/Att	78/219	79/212
3rd Down Pct.	35.6%	37.3%
4th Down: Made/Att	7/16	6/15
4th Down Pct.	43.8%	40.0%
Possession Avg.	30:42	29:18
Total Net Yards	4767	4679
Avg. Per Game	317.8	311.9
Total Plays	991	953
Avg. Per Play	4.8	4.9
Net Yards Rushing	1270	1333
Avg. Per Game	84.7	88.9
Total Rushes	376	384
Net Yards Passing	3497	3346
Avg. Per Game	233.1	223.1
Sacked/Yards Lost	51/337	34/229
Gross Yards	3834	3575
Attempts/Completions	564/324	535/325
Completion Pct.	57.4%	60.7%
Had Intercepted	17	15
Punts/Average	82/46.8	87/47.0
Net Punting Avg.	39.7	42.9
Penalties/Yards	106/855	121/1028
Fumbles/Ball Lost	18/7	18/6
Touchdowns	27	38
Rushing	5	12
Passing	20	22
Returns	2	4

Score By Period	ls		Q1	Q2	Q3	Q4	ОТ	Pts
Team			47	90	52	71	9	269
Opponents			67	80	69	118	3	337
Scorina	TD	Ru	Pa	Rt	PAT	FG	2Pt	Pts
P.Dawson	0	0	0	0	21/24	28/36	0	105
L.Fitzgerald	6	Ô	6	0	0/0	0/0	1	38
J.Brown	3	Ô		0	0/0	0/0	0	18
Ja.Brown	3	0	3	0	0/0	0/0	0	18
R.Seals-Jones	3	0	3	0	0/0	0/0	0	18
J.Nelson	2	0	2	0	0/0	0/0	0	12
A.Peterson	2	2	0	0	0/0	0/0	0	12
J.Gresham	2	0	2	0	0/0	0/0	0	12
J.Bethel	1	0	0	1	0/0	0/0	0	6
K.Williams	1	1	0	0	0/0	0/0	0	6
A.Ellington	1	1	0	0	0/0	0/0	0	6
R.Nkemdiche	1	0	0	1	0/0	0/0	0	6
E.Penny	1	1	0	0	0/0	0/0	0	6
T.Niklas	1	0	1	0	0/0	0/0	0	6
Team	27	5	20	2	21/24	28/36	1	269
Opponents	38	12	22	4	30/31	25/27	1	337

2-Pt. Conversions: Team 1/2, Opponents: 1/7

Sacks: C.Jones 15.0, O.Pierre 4.5, H.Reddick 2.5, F.Rucker 1.5, A.Bethea 1.0, J.Mauro 1.0, K.Dansby 1.0, B.Baker 1.0, D.Bucannon 1.0, R.Gunter 1.0, K.Martin 1.0, C.Peters 1.0, T.Mathieu 1.0, J.Bynes 1.0, X.Williams 0.5 **Team: 34.0, Opponents: 50.0**

Rushing			No.	Yds	Avg	Long	TD
A.Peterson			129	448	3.5	27t	2
K.Williams			97	351	3.6	25	1
C.Johnson			45 23	114 85	2.5 3.7	11 14	0 1
E.Penny B.Gabbert			22	82	3.7	12	Ó
A.Ellington			15	53	3.5	14	ĭ
J.Nelson			3	37	12.3	16	0
C.Williams			2	33	16.5	33	0
D.Johnson			11	23	2.1	6	0
D.Foster C.Palmer			5 14	16 12	3.2 0.9	5 4	0
J.Brown			17	10	10.0	10	ŏ
D.Stanton			8	8	1.0	5	Ö
<u>B</u> .Hill			1	-2	-2.0	-2	0
Team			376	1270	3.4	33	5 12
Opponents			384	1333	3.5	37	12
Receiving L.Fitzgerald			No. 101	Yds 1101	Avg 10.9	Long 37	TD 6
A.Ellington			33	297	9.0	24	0
J.Brown			30	452	15.1	52t	3
J.Gresham			30	298	9.9	21	2
J.Nelson			28	490	17.5	46	2
Jo.Brown			21	299 116	14.2	52	0 3 2 2 3 0
D.Foster R.Seals-Jones			16 12	201	7.3 16.8	20 29t	3
T.Niklas			11	132	12.0	21	1
K.Williams			9	87	9.7	25	0
A.Peterson			9	66	7.3	13	0
D.Johnson			6 5 5 4	67	11.2	24	0
B.Golden C.Johnson			5	70 43	14.0 8.6	29 15	0
E.Penny			4	38	9.5	18	ő
C.Williams			3	31	10.3	15	ŏ
I.Momah			1	46	46.0	46	0
G.Holmes			0	0	. 0	0	0
Team			324 325	3834	11.8	52t	20
Opponents							
				3575	11.0	72t	22
Interceptions			No.	Yds	Avg	Long	TD
Interceptions A.Bethea			No.	Yds 51	Avg 10.2	Long 21	TD 0
Interceptions A.Bethea T.Mathieu			No. 5 2	Yds 51 16	Avg 10.2 8.0	Long 21 15	TD 0 0
Interceptions A.Bethea T.Mathieu T.Williams			No. 5 2 2	Yds 51 16 12	Avg 10.2 8.0 6.0	Long 21 15 12	TD 0 0 0
Interceptions A.Bethea T.Mathieu			No. 5 2 2 1 1	Yds 51 16	Avg 10.2 8.0	Long 21 15	TD 0 0
Interceptions A.Bethea T.Mathieu T.Williams J.Bethel D.Bucannon J.Bynes			No. 5 2 2 1 1 1	Yds 51 16 12 82 39 25	Avg 10.2 8.0 6.0 82.0 39.0 25.0	Long 21 15 12 82t 39 25	TD 0 0 0 1 0
Interceptions A.Bethea T.Mathieu T.Williams J.Bethel D.Bucannon J.Bynes P.Peterson			No. 5 2 2 1 1 1 1	Yds 51 16 12 82 39 25 22	Avg 10.2 8.0 6.0 82.0 39.0 25.0 22.0	21 15 12 82t 39 25 22	TD 0 0 0 1 0 0
Interceptions A.Bethea T.Mathieu T.Williams J.Bethel D.Bucannon J.Bynes P.Peterson K.Martin			No. 5 2 2 1 1 1 1 1	Yds 51 16 12 82 39 25 22 7	Avg 10.2 8.0 6.0 82.0 39.0 25.0 22.0 7.0	Long 21 15 12 82t 39 25 25 22 7	TD 0 0 0 1 0 0 0
Interceptions A.Bethea T.Mathieu T.Williams J.Bethel D.Bucannon J.Bynes P.Peterson K.Martin K.Dansby			No. 5 2 1 1 1 1 1 1	Yds 51 16 12 82 39 25 22 7 4	Avg 10.2 8.0 6.0 82.0 39.0 25.0 22.0 7.0 4.0	Long 21 15 12 82t 39 25 22 7	TD 0 0 0 1 0 0 0
Interceptions A.Bethea T.Mathieu T.Williams J.Bethel D.Bucannon J.Bynes P.Peterson K.Martin			No. 5 2 2 1 1 1 1 1	Yds 51 16 12 82 39 25 22 7	Avg 10.2 8.0 6.0 82.0 39.0 25.0 22.0 7.0	Long 21 15 12 82t 39 25 25 22 7	TD 0 0 0 1 0 0 0
Interceptions A.Bethea T.Mathieu T.Williams J.Bethel D.Bucannon J.Bynes P.Peterson K.Martin K.Dansby Team Opponents	No	Yds	No. 5 2 1 1 1 1 1 1 1 1 1 1 1 1 1 1 1 1 1 1	7 ds 51 16 12 82 39 25 22 7 4 258 306	Avg 10.2 8.0 6.0 82.0 39.0 25.0 22.0 7.0 4.0 17.2	21 21 15 12 82t 39 25 22 7 4 82t 46	TD 0 0 0 1 0 0 0 0 0 1 2
Interceptions A.Bethea T.Mathieu T.Williams J.Bethel D.Bucannon J.Bynes P.Peterson K.Martin K.Dansby Team Opponents Punting A.Lee	No	<u>Yds</u> 3840	No. 5 2 2 1 1 1 1 1 1 1 7 46.8	Yds 51 16 12 82 39 25 22 7 4 258 306 Net 39.7	Avg 10.2 8.0 6.0 82.0 39.0 25.0 22.0 7.0 4.0 17.2 18.0 TB	Long 21 21 15 12 82t 39 25 22 7 4 82t 46 In Lg 29 62	TD 0 0 0 1 0 0 0 0 1 2
Interceptions A.Bethea T.Mathieu T.Williams J.Bethel D.Bucannon J.Bynes P.Peterson K.Martin K.Dansby Team Opponents Punting A.Lee Team			No. 5 2 2 1 1 1 1 1 1 1 7 1 1 1 1 1 1 1 1 1 1	7ds 51 16 12 82 39 25 22 7 4 258 306	Avg 10.2 8.0 6.0 82.0 39.0 25.0 22.0 7.0 4.0 17.2 18.0	21 21 15 12 82t 39 25 22 7 4 82t 46	TD 0 0 0 1 0 0 0 0 0 1 2
Interceptions A.Bethea T.Mathieu T.Williams J.Bethel D.Bucannon J.Bynes P.Peterson K.Martin K.Dansby Team Opponents Punting A.Lee Team Opponents	82 82	3840 3840 4085	No. 5 2 2 1 1 1 1 1 1 1 5 17 Avg 46.8 47.0	Yds 51 16 12 82 39 25 22 7 4 258 306 Net 39.7 39.7 42.9	Avg 10.2 8.0 6.0 82.0 39.0 25.0 22.0 7.0 4.0 17.2 18.0 TB 6 6	Long 21 15 12 82t 39 25 22 7 4 82t 46 In Lg 29 62 29 62 30 70	TD 0 0 0 1 0 0 0 1 2 B 0 0 0
Interceptions A.Bethea T.Mathieu T.Williams J.Bethel D.Bucannon J.Bynes P.Peterson K.Martin K.Dansby Team Opponents Punting A.Lee Team Opponents Punt Returns	82 82	3840 3840 4085 Ret	No. 5 2 2 1 1 1 1 1 1 1 5 17 Avg 46.8 47.0	Yds 51 16 12 82 39 25 7 4 258 306 Net 39.7 42.9 Yds	Avg 10.2 8.0 6.0 82.0 25.0 22.0 7.0 17.2 18.0 TB 6 4	Long 21 15 12 82t 39 25 22 7 4 82t 46 In Lg 29 62 29 62 30 70 wg Long	TD 0 0 0 1 0 0 0 1 0 0 1 2 B 0 0 TD
Interceptions A.Bethea T.Mathieu T.Williams J.Bethel D.Bucannon J.Bynes P.Peterson K.Martin K.Dansby Team Opponents Punting A.Lee Team Opponents Punt Returns K.Williams	82 82	3840 3840 4085 Ret	No. 5 2 2 1 1 1 1 1 1 1 1 5 17 Avg 46.8 47.0 FC	7ds 51 16 12 82 39 25 22 7 4 258 306 Net 39.7 39.7 42.9 Yds 137	Avg 10.2 8.0 6.0 82.0 39.0 25.0 22.0 7.0 4.0 17.2 18.0 TB 6 4	Long 21 15 12 82t 39 25 22 7 4 82t 46 In Lg 29 62 30 70 wg Long 6.5 20	TD 0 0 0 1 0 0 0 1 0 0 0 1 2 B 0 0 TD 0
Interceptions A.Bethea T.Mathieu T.Williams J.Bethel D.Bucannon J.Bynes P.Peterson K.Martin K.Dansby Team Opponents Punting A.Lee Team Opponents Punt Returns	82 82	3840 3840 4085 Ret	No. 5 2 2 1 1 1 1 1 1 1 5 17 Avg 46.8 47.0	Yds 51 16 12 82 39 25 7 4 258 306 Net 39.7 42.9 Yds	Avg 10.2 8.0 6.0 82.0 25.0 22.0 7.0 4.0 17.2 18.0 TB 6 4	Long 21 15 12 82t 39 25 22 7 4 82t 46 In Lg 29 62 29 62 30 70 wg Long	TD 0 0 0 1 0 0 0 1 0 0 1 2 B 0 0 TD
Interceptions A.Bethea T.Mathieu T.Williams J.Bethel D.Bucannon J.Bynes P.Peterson K.Martin K.Dansby Team Opponents Punting A.Lee Team Opponents Punt Returns K.Williams P.Peterson B.Golden Team	82 82	3840 3840 4085 Ret 21 11 7 39	No. 5 2 2 1 1 1 1 1 1 1 5 17 Avg 46.8 47.0 FC 20 7 7 21 28	7ds 51 16 12 82 39 25 22 7 4 258 306 Net 39.7 39.7 42.9 Yds 137 72 63 272	Avg 10.2 8.0 6.0 82.0 25.0 22.0 4.0 17.2 18.0 TB 6 4	Long 21 15 12 82t 39 25 22 7 4 82t 46 In Lg 29 62 29 62 30 70 Ng Long 6.5 19 9.0 15 7.0 20	TD 0 0 0 1 0 0 1 2 B 0 0 0 TD 0 0 0 0 0 0 0 0 0 0 0 0 0 0 0
Interceptions A.Bethea T.Mathieu T.Williams J.Bethel D.Bucannon J.Bynes P.Peterson K.Martin K.Dansby Team Opponents Punting A.Lee Team Opponents Punt Returns K.Williams P.Peterson B.Golden	82 82	3840 3840 4085 Ret 21 11 7	No. 5 2 2 1 1 1 1 1 1 5 17 Avg 46.8 47.0 FC 20 7 1	Yds 51 16 12 82 39 25 7 4 258 306 Net 39.7 42.9 Yds 137 72 63	Avg 10.2 8.0 6.0 82.0 25.0 22.0 4.0 17.2 18.0 TB 6 4	Long 21 15 12 82t 39 25 22 7 4 82t 46 In Lg 29 62 29 62 30 70 wg Long 6.5 19 9.0 15	TD 0 0 0 1 0 0 0 1 1 0 0 0 1 2 B 0 0 TD 0 0 0
Interceptions A.Bethea T.Mathieu T.Williams J.Bethel D.Bucannon J.Bynes P.Peterson K.Martin K.Dansby Team Opponents Punting A.Lee Team Opponents Punt Returns K.Williams P.Peterson B.Golden Team Opponents K.Williams R.Golden Team Opponents Kickoff Returns Kickoff Returns	82 82 87	3840 3840 4085 Ret 21 11 7 39	No. 5 2 2 1 1 1 1 1 1 1 5 17 Avg 46.8 47.0 FC 20 7 1 28 13	Yds 51 16 12 82 39 25 22 7 4 258 306 Net 39.7 39.7 42.9 Yds 137 72 63 272 467	Avg 10.2 8.0 6.0 82.0 25.0 22.0 4.0 17.2 18.0 TB 6 4	Long 21 15 12 82t 39 25 7 4 82t 46 In Lg 29 62 30 70 Mg Long 6.5 19 9.0 15 7.0 20 0.6 76	TD 0 0 0 1 0 0 0 1 2 B 0 0 TD
Interceptions A.Bethea T.Mathieu T.Williams J.Bethel D.Bucannon J.Bynes P.Peterson K.Martin K.Dansby Team Opponents Punting A.Lee Team Opponents Punt Returns K.Williams P.Peterson B.Golden Team Opponents Kickoff Returns K.Williams	82 82 87	3840 3840 4085 Ret 21 11 7 39	No. 5 2 2 1 1 1 1 1 1 1 1 5 17 Avg 46.8 47.0 FC 20 7 1 1 288 13 No. 16	Yds 51 16 12 82 39 25 22 7 4 258 306 Net 39.7 39.7 42.9 Yds 137 72 63 272 467 Yds 326	Avg 10.2 8.0 6.0 39.0 25.0 22.0 7.0 4.0 17.2 18.0 TB 6 4	Long 21 15 12 82t 39 25 22 7 4 82t 46 In Lg 29 62 29 62 29 62 30 70 Ng Long 6.5 19 9.0 15 7.0 20 0.6 76 Ng Long	TD 00 01 00 00 01 12 00 00 00 00 00 00 00 00 00 00 00 00 00
Interceptions A.Bethea T.Mathieu T.Williams J.Bethel D.Bucannon J.Bynes P.Peterson K.Martin K.Dansby Team Opponents Punting A.Lee Team Opponents Punt Returns K.Williams P.Peterson B.Golden Team Opponents Kickoff Returns K.Williams D.Foster	82 82 87	3840 3840 4085 Ret 21 11 7 39	No. 5 2 2 1 1 1 1 1 1 1 5 17 Avg 46.8 47.0 FC 20 7 7 1 28 13 No.	Yds 51 16 12 82 39 25 7 4 258 306 Net 39.7 39.7 42.9 Yds 137 72 63 272 467 Yds 83 86 88	Avg 10.2 8.0 6.0 39.0 25.0 4.0 17.2 18.0 TB 6 4	Long 21 15 12 82t 39 25 22 7 4 82t 46 In Lg 29 62 29 62 30 70 wg Long 6.5 19 9.0 15 7.0 20 0.6 76 wg Long 0.4 28 6.6 32	TD 0 0 0 1 0 0 0 1 1 0 0 0 0 1 2 B 0 0 0 TD 0 0 0 0 0 0 0 0 0 0 0 0 0 0 0
Interceptions A.Bethea T.Mathieu T.Williams J.Bethel D.Bucannon J.Bynes P.Peterson K.Martin K.Dansby Team Opponents Punting A.Lee Team Opponents Punt Returns K.Williams P.Peterson B.Golden Team Opponents Kickoff Returns K.Williams	82 82 87	3840 3840 4085 Ret 21 11 7 39	No. 5 2 2 1 1 1 1 1 1 1 1 5 17 Avg 46.8 47.0 FC 20 7 1 1 288 13 No. 16	Yds 51 16 12 82 39 25 22 7 4 258 306 Net 39.7 39.7 42.9 Yds 137 72 63 272 467 Yds 326	Avg 10.2 8.0 6.0 39.0 25.0 22.0 4.0 17.2 18.0 6 6 4	Long 21 15 12 82t 39 25 22 7 4 82t 46 In Lg 29 62 29 62 29 62 30 70 vg Long 6.5 6.5 19 9.0 15 7.0 20 0.6 76 vg Long 0.4 82t 82t 82t 82t 82t 9.0 82 9.0 85 86 86 86 86 86 86 86 86 86 86 86 86 86	TD 00 01 00 00 01 12 00 00 00 00 00 00 00 00 00 00 00 00 00
Interceptions A.Bethea T.Mathieu T.Williams J.Bethel D.Bucannon J.Bynes P.Peterson K.Martin K.Dansby Team Opponents Punting A.Lee Team Opponents Punt Returns K.Williams P.Peterson B.Golden Team Opponents K.Williams D.Foster B.Golden T.Niklas Team	82 82 87	3840 3840 4085 Ret 21 11 7 39	No. 5 2 2 1 1 1 1 1 1 1 15 17 Avg 46.8 47.0 FC 20 20 13 No. 16 5 4 1 26	Yds 51 16 12 82 39 25 7 4 258 306 Net 39.7 39.7 42.9 Yds 137 72 63 272 467 Yds 81 81 1 491	Avg 10.2 8.0 6.0 39.0 25.0 7.0 4.0 17.2 18.0 TB 6 6 4	Long 21 15 12 82t 39 25 22 7 4 82t 46 In Lg 29 62 29 62 30 70 wg Long 6.5 20 6.5 19 9.0 15 7.0 20 0.6 76 wg Long 0.4 28 6.6 32 0.3 26 6.6 32 0.3 26 0.4 28 6.6 32 0.3 26	TD 0 0 0 1 1 0 0 0 1 1 2 B 0 0 0 TD 0 0 0 0 0 0 0 0 0 0 0 0 0 0 0
Interceptions A.Bethea T.Mathieu T.Williams J.Bethel D.Bucannon J.Bynes P.Peterson K.Martin K.Dansby Team Opponents Punting A.Lee Team Opponents Punt Returns K.Williams P.Peterson B.Golden Team Opponents Kickoff Returns K.Williams D.Foster B.Golden T.Niklas	82 82 87	3840 3840 4085 Ret 21 11 7 39	No. 5 2 2 1 1 1 1 1 1 1 15 17 Avg 46.8 47.0 FC 20 20 1 28 13 No. 16 5 4 1 26 34	Yds 51 16 12 82 39 25 22 7 4 258 306 Net 39.7 39.7 42.9 Yds 137 72 63 272 467 Yds 83 81 1	Avg 10.2 8.0 6.0 39.0 25.0 7.0 4.0 17.2 18.0 TB 6 6 4	Long 21 15 12 82t 39 25 22 7 4 82t 46 In Lg 29 62 29 62 29 62 30 70 vg Long 6.5 6.5 19 9.0 15 7.0 20 0.6 76 vg Long 0.4 82t 82t 82t 82t 82t 9.0 82 9.0 85 86 86 86 86 86 86 86 86 86 86 86 86 86	TD 00 01 00 00 01 12 00 00 00 00 00 00 00 00 00 00 00 00 00
Interceptions A.Bethea T.Mathieu T.Williams J.Bethel D.Bucannon J.Bynes P.Peterson K.Martin K.Dansby Team Opponents Punting A.Lee Team Opponents Punt Returns K.Williams P.Peterson B.Golden Team Opponents K.Williams D.Foster B.Golden T.Niklas Team Opponents Field Goals	82 82 87	3840 3840 4085 Ret 21 11 7 39	No. 5 2 2 1 1 1 1 1 1 1 1 5 17 Avg 46.8 47.0 FC 20 20 1 28 13 No. 16 5 4 4 1-19	Yds 51 16 12 82 39 25 7 4 258 306 Net 39.7 39.7 42.9 Yds 137 72 63 272 467 Yds 326 83 81 1 491 698	Avg 10.2 8.0 6.0 39.0 25.0 7.0 4.0 17.2 18.0 TB 6 4	Long 21 15 12 82t 39 25 22 7 4 82t 46 In Lg 29 62 29 62 30 70 wg Long 6.5 20 6.5 19 9.0 15 7.0 20 0.6 76 wg Long 0.4 28 6.6 32 0.3 26 6.6 32 0.3 26 6.8 32 0.4 28 6.6 32 0.5 68	TD 0 0 0 1 1 0 0 0 1 1 2 B 0 0 0 TD 0 0 0 0 0 50+
Interceptions A.Bethea T.Mathieu T.Williams J.Bethel D.Bucannon J.Bynes P.Peterson K.Martin K.Dansby Team Opponents Punting A.Lee Team Opponents Punt Returns K.Williams P.Peterson B.Golden Team Opponents K.Williams D.Foster B.Golden T.Niklas Team Opponents Killiams F.Feterson B.Golden Team Opponents Killiams F.Feterson B.Golden Team Opponents Killiams F.Feterson B.Golden T.Niklas Team Opponents Field Goals P.Dawson	82 82 87	3840 3840 4085 Ret 21 11 7 39	No. 5 2 2 1 1 1 1 1 1 1 15 17 Avg 46.8 47.0 FC 20 7 7 28 13 No. 16 5 4 1 1 26 34 1 1 1 1 1 1 1 1 1 1 1 1 1 1 1 1 1 1	Yds 51 16 12 82 39 25 7 4 258 306 Net 39.7 39.7 42.9 Yds 137 72 467 Yds 81 1 491 698 20-29 7/7	Avg 10.2 8.0 6.0 39.0 25.0 22.0 4.0 17.2 18.0 6 4	Long 21 15 12 82t 39 25 22 7 4 82t 46 In Lg 29 62 29 62 30 70 Mg Long 6.5 19 9.0 15 7.0 20 0.6 76 Mg Long 0.4 28 0.3 26 1.0 1 8.9 32 0.5 68 39 40-49 7/10	TD 0 0 0 0 1 1 2 B 0 0 0 0 0 0 0 0 0 0 0 0 0 0 0 0 0 0
Interceptions A.Bethea T.Mathieu T.Williams J.Bethel D.Bucannon J.Bynes P.Peterson K.Martin K.Dansby Team Opponents Punting A.Lee Team Opponents Punt Returns K.Williams P.Peterson B.Golden Team Opponents K.Williams D.Foster B.Golden T.Niklas Team Opponents Field Goals	82 82 87	3840 3840 4085 Ret 21 11 7 39	No. 5 2 2 1 1 1 1 1 1 1 1 5 17 Avg 46.8 47.0 FC 20 20 1 28 13 No. 16 5 4 4 1-19	Yds 51 16 12 82 39 25 7 4 258 306 Net 39.7 39.7 42.9 Yds 137 72 63 272 467 Yds 326 83 81 1 491 698	Avg 10.2 8.0 6.0 39.0 25.0 22.0 7.0 4.0 17.2 18.0 TB 6 4 1 2 1 2 1 2 2 30.0	Long 21 15 12 82t 39 25 22 7 4 82t 46 In Lg 29 62 29 62 30 70 wg Long 6.5 20 6.5 19 9.0 15 7.0 20 0.6 76 wg Long 0.4 28 6.6 32 0.3 26 6.6 32 0.3 26 6.8 32 0.4 28 6.6 32 0.5 68	TD 0 0 0 1 1 0 0 0 1 1 2 B 0 0 0 TD 0 0 0 0 0 50+

Fumbles Lost: A.Peterson 2, B.Gabbert 2, J.Nelson 1, Da.Johnson 1, L.Fitzgerald 1 **Total: 7**Opponent Fumble Recoveries: K.Dansby 1, T.Williams 1, P.Peterson 1, R.Nkemdiche 1, H.Miller 1, B.Baker 1 **Total: 6**

Passing	Att	Cmp	Yds	Cmp%	Yds/Att	TD	TD%	Int	Int%	Long	Sack	Lost	Rating
C.Palmer	267	164	1978	61.4%	7.4	9	3.4%	7	2.6%	46	22/	150	84.5
B.Gabbert	171	95	1086	55.6%	6.4	6	3.5%	6	3.5%	52t	23/	149	71.9
D.Stanton	125	64	749	51.2%	6.0	5	4.0%	4	3.2%	52	6/	38	69.7
L.Fitzgerald	1	1	21	100.0%	21.0	0	0.0%	0	0.0%	21	0/	0	118.8
Team	564	324	3834	57.4%	6.8	20	3.5%	17	3.0%	52t	51/	337	77.5
Opponents	535	325	3575	60.7%	6.7	22	4.1%	15	2.8%	72t	34/	229	82.6

					Ari 2017 D		A C. NSIV				cs						
					(BASEE	ON C	OACH	ES FIL	M REV								
Name	TT	UT	ΑТ	TFL	. Sacks/Yds	INT	PD	FF	FR	QB PRS	QB HITS	TT	SPEC UT	AT	TEA FF	MS FR	BP/K
Karlos Dansby	100	79	21	9	1/8	1	6	_	1	5	4	-	_	_	_	-	
Deone Bucannon	84	64	20	4	1/7	1	3	2		3	3	_	_	_	_	_	_
Tyrann Mathieu	72	62	10	6	1/3	2	5	1	_	1	1	3	3	_	_	_	_
Tyvon Branch	65	50	15	3	-	_	5	1	_	_	1	3	3	_	_	_	_
Chandler Jones	62	51	11	25	15/104	_	2	2	_	15	35	_	_	_	_	_	_
Antoine Bethea	58	47	11	_	1/8	5	7	1	_	1	1	_	_	_	_	_	_
Budda Baker	58	45	13	3	1/7	_	6	2	1	_	2	16	13	3	_	_	_
Tramon Williams	40	35	5	_	-	2	12	_	1	_	_	_	_	_	_	_	_
Haason Reddick	38	25	13	4	2.5/14	_	_	2	_	8	6	1	1	_	_	_	_
Josh Bynes	34	28	6	2	1/2	1	5	1	_	_	1	9	7	2	1	_	_
Frostee Rucker	33	22	11	8	1.5/5		2		_	5	11	-				_	_
Kareem Martin	32	20	12	2	1/6	1	3	1	_	6	3	1	_	1	_	_	_
Corey Peters	30	21	9	8	1/6	-	1		_	9	5		_		_	_	_
Patrick Peterson	29	24	5	-	-	1	9	_	1	-	-	_	_	_	_	_	_
Olsen Pierre	28	20	8	8	4.5/40		2	_	·	3	8	_	_	_	_	_	_
Justin Bethel	27	20	7	1	-	1	4		_			8	7	1			_
Xavier Williams	25	16	9	3	.5/5		_	1	_	8	1	_	_		_	_	_
Josh Mauro	24	16	8	2	1/8	_	1	·	_	2	3	_	_	_	_	_	_
Rodney Gunter	23	11	12	1	1/6	_		_	_	8	4	_	_	_	_	_	_
Markus Golden	12	11	1	1	-	_	_	_	_	5	4	_	_	_	_	_	_
Robert Nkemdiche	10	6	4	3					1	4	1						
Scooby Wright III	2	1	1	-					Ċ			4	4				
Elijhaa Penny	_	Ċ										11	9	2			
Brittan Golden												6	5	1			
Rudy Ford												5	5				
Jaron Brown												5	4	1			
Ifeanyi Momah												3	2				
Ricky Seals-Jones					_							3	2	1			
Brandon Williams					_							2	_	2			
Aaron Brewer												2	2	_			
C.J. Goodwin												1	1				
Phil Dawson	_	_	_	_	_	_	_	_	_	_	_	1	1				
Kerwynn Williams	_	_	-	-	_	_	_	_	_	_	_	1	1				
Justin Drescher	_	_	-	-	_	_	_	_	_	_	_	1	1				
Earl Watford	-	-	-	-	-	-	-	-	_	_	_	1	1		_		
	-	-	-		-	-	-	-	-	-	-	T	1	_		1	
Harlan Miller	-	-	-	-	-	-	-	-	-	-	-	-	-	-	-	1	-

Miscellaneous:

Robert Nkemdiche: 21-yard fumble return for a TD vs. N.Y Giants, December 24 Justin Bethel: 82-yard interception return for a TD @ Detroit, September 10

20	17 C	ARDI	NALS	REG	SULA	R SE	ASON	GAN	ΛΕ-ΒΥ	r-Gai	иЕ О	FFEN	SIVE	STAT	ΓS		
	@ Det	@Ind	vs. Dal	vs SF	@ Phi	vs. TB	@ LAR	@ SF	vs. Sea	moH @	vs. Jax	vs. LAR	vs. Ten	@ Was	vs. NYG	@ Sea	
	9/10 (9/17 (9/25 \	10/1	10/8 (10/15	10/22	11/5 (11/9 \	11/19	11/26	12/3 v	12/10	12/17	12/24	12/31	Totals
First Downs	24	17	22	25	16	23	10	20	24	17	20	19	16	19	19		291
Rushing	4	2	2	5	1	7	1	6	2	1	5	6	5	8	4		59
Passing	15	14	15	17	13	14	8	11	16	14	12	12	9	8	13		191
Penalty	5	1	5	3	2	2	1	3	6	2	3	1	2	3	2		41
Third Downs	15	15	18	16	14	9	12	16	15	10	17	15	14	19	14		219
Converted Efficiency	6 40%	6 40%	8 44%	5 31%	4 29%	4 44%	3 25%	7 44%	6 40%	3 30%	7 41%	7 47%	3 21%	4 21%	5 36%		78 36%
Fourth Downs	1	1	1	0	3	1	2	0	3	1	0	0	0	3	0		16
Converted	1	0	0	0	2	0	1	0	1	0	0	0	0	2	0		7
Efficiency	100%	0%	0%	0%	67%	0%	50%	0%	33%	0%	0%	0%	0%	67%	0%		44%
Total Net Yards	308	389	332	368	307	432	196	368	290	292	344	312	261	286	289		4,767
Plays	67	65	75	79	60	59	47	73	73	54	70	62	63	80	64		991
Avg./Play	4.6	6.0	4.4	4.7	5.1	7.3	4.1	5.0	4.0	5.4	4.9	5.0	4.1	3.6	4.5		4.8
Net Yards Rushing	45	83	49	51	31	160	25	167	34	48	108	118	136	141	74		1,270
Attempts	18	25	21	22	14	35	12	43	24	18	31	24	29	34	27		376
Avg./Rush	2.5	3.3	2.3	2.3	2.2	4.6	2.1	3.9	1.4	2.7	3.5	4.9	4.7	4.1	2.7		3.4
Touchdowns	1	0	0	0	0	2	0	0	1	0	0	1	0	0	0		5
Net Yards Passing	263	306	283	317	276	272	171	201	256	244	236	194	125	145	215		3,497
Sacks	1	4	6	6	2	2	3	0	2	2	1	6	8	5	2		51
Yards Lost	5	26	42	40	15	11	16	0	17	13	5	27	53	44	15		337
Gross Yards	268	332	325	357	291	283	188	201	273	257	241	221	178	189	230		3,834
Attempts	48	36	48	51	44	22	32	30	47	34	38	32	26	41	35		564
Completions	27 56.3%	19 52.8%	29 60.4%	33 64.7%	28 63.6%	18 81.8%	15 46.9%	15	24 51.1%	22 64.7%	22 57.9%	18 56.3%	17 65.4%	16 39.0%	21 60.0%		324 57.4%
Pct. Touchdowns	1	1	2	1	1	3	0	50.0%	1	3	2	1	05.4%	0	2		20
Interceptions	3	1	0	1	0	1	2	1	0	2	1	2	0	1	2		17
Yards Per Attempt	5.4	7.7	5.2	5.6	6.0	11.3	4.9	6.7	5.2	6.8	6.1	5.1	3.7	3.2	5.8		5.7
Kickoffs-EZ-TB	5-4-1	5-5-2	4-3-3	6-5-3	2-2-2	7-7-7	1-0-0	5-2-1	5-2-1	4-3-2	7-6-5	4-1-0	5-5-3	5-0-0	5-4-3		70-49-33
				6	7										7		
Punting	4	5 46.4	6 45.2	48.8	49.6	2 46.5	6	6	5 46.0	6 46.5	6	5	6 45.0	5	47.0		82 46.8
Average	46.0 34.0	41.8	38.0	42.0	33.9	41.5	43.8 32.2	45.0 43.3	38.4	45.0	45.7 40.0	50.8 34.8	42.7	50.2 46.6	41.4		39.7
Net Average Had Blocked	0	0	0	0	0	0	0	0	0	0	0	0	0	0	0		0
FG-PAT Had Blocked	0-0	0-0	0-0	0-0	1-0	0-0	0-0	0-0	0-1	0-0	0-0	1-1	0-0	0-0	0-0		2-2
Penalties/Yards	6-55	6-41	6-50	10-80	7-61	7-61	10-65	2-25	9-58	10-90	10-98	4-25	5-30	8-71	6-45		106-855
Fumbles/Lost	2-1	1-0	0-0	0-0	1-1	3-1	1-0	1-1	1-1	1-0	2-1	1-0	0-0	3-1	1-0		18-7
Touchdowns	3	1	2	1	1	5	0	2	2	3	2	2	0	0	3		27
Rushing	1	0	0	Ö	Ö	2	0	0	1	0	0	1	0	0	0		5
Passing	1	1	2	1	1	3	0	2	1	3	2	1	0	0	2		20
Returns	1	0	0	0	0	0	0	0	0	0	0	0	0	0	1		2
PAT/ 2-Point Made/Att.	2-3	1-1	2-2	0-0	1-1	5-5	0-0	2-2	1-2	3-3	2-2	1-2	0-0	0-0	2-3		22-26
Kicking Made/Att.	2-2	1-1	2-2	0-0	1-1	5-5	0-0	2-2	1-2	3-3	1-1	1-2	0-0	0-0	2-3		21-24
2-pt Rushing Made/Att.	0-0	0-0	0-0	0-0	0-0	0-0	0-0	0-0	0-0	0-0	0-0	0-0	0-0	0-0	0-0		0-0
2-pt Passing Made/Att.	0-1	0-0	0-0	0-0	0-0	0-0	0-0	0-0	0-0	0-0	1-1	0-0	0-0	0-0	0-0		1-2
Field Goals Made/Att.	1-2	3-4	1-2	4-4	0-1	1-1	0-1	2-3	1-1	0-0	4-4	1-2	4-5	5-5	1-1		28-36
Safeties Awarded	0	0	0	0	0	0	0	0	0	0	0	0	0	0	0		0
Points Scored	23	16	17	18	7	38	0	20	16	21	27	16	12	15	23		269
Time Of Possession	26:40	28:49	36:15	36:15	24:13	32:23	20:59	36:22	29:07	26:14	34:39	31:02	33:49	36:16	33:13		30:42

First Downs	20	017 C	ARD	INAL:	s Rec	SULA	R SE	ASON	I GAN	лЕ-В	r-Gan	иE DI	EFEN	SIVE	STAT	rs		
First Downs		0		\S.	NS NS	(9)	S.	(9)	(9)	\S	a	ς. S	\S.	\S.	(8)	vs. NY	@	Totals
Passing	First Downs																-	270
Third Downs	Passing	15	11	7	13	11	17	14	13	10	12	11	13	9	10	12		65 178 27
Conveniend																		212
Converted	Converted	8	8	2	5	9	7	13	6	3	8	1	3	4	1	1		79 37%
Efficiency	Fourth Downs	1	0	0	1	0	3	0	2	0	0	1	1	2	0	4		15
Total Net Yards 367 266 273 305 419 414 425 329 287 357 219 303 204 218 293 44,6 Plays 69 70 45 79 64 64 78 73 60 67 58 56 56 47 67 99 Plays 5.3 3.8 6.1 3.9 6.5 6.5 5.4 4.5 4.8 5.3 3.8 5.4 3.6 4.6 4.4 4.4 Net Yards Rushing 82 76 99 95 122 70 197 63 75 134 91 90 65 31 43 11,3 Altempts 27 29 26 27 33 20 40 17 23 34 22 24 22 20 20 33 Aug.FRush 3.0 2.6 3.8 3.5 3.7 3.5 4.9 3.7 3.3 3.4 1.3 3.0 1.6 2.2 33 Touchdowns 0 1 2 0 0 1 2 1 0 2 2 0 1 0 0 1 Net Yards Passing 285 190 174 210 297 344 228 266 212 223 128 213 139 187 250 Sacks 1 4 1 3 1 2 2 5 5 1 3 1 3 1 2 3 Yards Lost 7 26 9 24 7 7 7 7 28 26 7 32 7 20 9 13 22 Gross Yards 292 216 183 234 304 351 235 294 238 230 33 31 31 26 45 5 Pet 70.77% 54.1% 72.2% 49.0% 70.0% 64.3% 59.5% 47.1% 68.8% 68.8% 57.6% 67.7% 51.5% 69.2% 60.0% Pet 70.77% 54.1% 72.2% 49.0% 70.0% 64.3% 59.5% 47.1% 68.8% 68.8% 57.6% 67.7% 52.2 20 20 20 20 Yards Per Altempt 6.8 4.6 9.2 4.0 9.6 7.8 6.4 3.7 7.5 3.32 54.4 6.3 3.6 4.6 6.7 4.1 6.9 5.3 5.5 Kickoffst-EZTB 6-6-4 4-2-2 5-4-3 6-6-6 7-6-3 6-4-3 7-7-5 3-3-2 5-4-4 6-3-3 5-4-3 7-6-5 2-0 5-3-3 1-1-1 75-5 Punting 5 7 7 7 7 7 7 7 7 7			_				1											6
Plays																		40%
Avg_/Play 5.3 3.8 6.1 3.9 6.5 6.5 5.4 4.5 4.8 5.3 3.8 5.4 3.6 4.6 4.4 4 Net Yards Rushing 82 76 99 95 122 70 197 63 75 134 91 90 65 31 43 11,3 Artstantps 27 29 26 27 33 20 40 17 23 34 22 24 22 20 20 0 1 Avg_/Rush 3.0 2.6 3.8 3.5 3.7 3.5 4.9 3.7 3.3 3.9 4.1 3.8 3.0 1.6 2.2 0 0 1 2 0 0 1 2 0 1 0 0 1 0 0 0 1 0 0 0 0 0 0 0 0 0 0 0 1 <td></td> <td>4,679</td>																		4,679
Attempts 27 29 26 27 33 32 0 40 177 23 34 22 24 22 20 20 3 3 Avg.Rush 3.0 2.6 3.8 3.5 3.7 3.5 4.9 3.7 3.3 3.9 4.1 3.8 3.0 1.6 2.2 3 3 Touchdowns 0 1 2 0 0 1 2 1 0 0 2 2 0 1 1 0 0 0 1 1 2 1 0 0 2 2 0 1 1 0 0 0 1 1 2 1 0 0 2 2 2 0 1 1 0 0 0 1 1 2 1 0 0 2 2 2 0 1 1 0 0 0 1 1 2 1 0 0 2 2 2 0 1 1 0 0 0 1 1 2 1 0 0 2 2 2 0 1 1 0 0 0 1 1 2 1 0 0 2 2 2 0 1 1 0 0 0 1 1 2 1 0 0 2 2 2 0 1 1 0 0 0 1 1 2 1 0 0 2 2 2 0 0 1 1 0 0 0 1 1 2 1 0 0 1 1 2 1 1 0 1 1 2 1 1 1 1	· ·		_				_				-							953 4.9
Avg./Rush	Net Yards Rushing	82	76	99	95	122	70	197	63	75	134	91	90	65	31	43		1,333
Touchdowns	Attempts										_	22						384
Net Yards Passing 285 190 174 210 297 344 228 266 212 223 128 213 139 187 250 3.3	•											1				1		3.5
Sacks																		12
Yards Lost 7 26 9 24 7 7 7 7 28 26 7 32 7 20 9 13 22 Gross Yards 292 216 183 234 304 351 235 294 238 230 160 220 159 196 263 3,8 Attempts 41 37 18 49 30 42 27 22 24 22 22 19 21 16 18 27 3.8 Completions 29 20 13 24 21 27 22 24 22 22 19 21 16 18 27 33 Pct. 70.7% 54.1% 72.2% 49.0% 70.0% 64.3% 59.5% 47.1% 68.8% 68.8% 57.6% 67.7% 51.6% 69.2% 60.0% 60.0 13 1 1 1 1 1 1 </td <td>_</td> <td></td> <td></td> <td></td> <td></td> <td></td> <td>_</td> <td></td> <td>3,346</td>	_						_											3,346
Gross Yards 41 37 18 49 30 42 37 51 32 32 33 31 1 26 45 55 60 60.0% Completions 29 20 13 24 21 27 22 24 22 22 19 21 16 18 27 33 66.0% Completions 40 2 0 4 3 1 0 2 2 0 9 2 11 6 6 18 27 33 60.0% Completions 40 2 0 4 3 1 0 2 2 0 0 2 10 6 60.0% Completions 40 2 0 4 3 1 0 2 2 0 0 2 0 2 0 2 0 2 0 2 0 2 0 2 0												1				1		34 229
Attempts			_		l .					_						_		3,575
Pet. 70.7% 54.1% 72.2% 49.0% 70.0% 64.3% 59.5% 47.1% 68.8% 68.8% 57.6% 67.7% 51.6% 69.2% 60.0% 70.0% 64.3% 59.5% 47.1% 68.8% 68.8% 57.6% 67.7% 51.6% 69.2% 60.0% 60.0% 1nterceptions 1 1 1 0 1 1 2 0 1 1 1 0 0 1 1 1 1 2 0 0 2 0 2			1			30	42		51	1		33	31	31	26	1		535
Touchdowns	Completions																	325
Interceptions 1																1		60.7%
Yards Per Attempt 6.8 4.6 9.2 4.0 9.6 7.8 6.0 4.8 5.7 6.8 3.6 6.7 4.1 6.9 5.3 5 Kickoffs-EZ-TB 6-6-4 4-2-2 5-4-3 6-6-6 7-6-3 6-4-3 7-7-5 3-3-2 5-4-4 6-3-3 5-4-3 7-6-5 2-0-0 5-3-3 1-1-1 75-5 Punting 5 7 7 7 3 4 2 8 8 6 8 4 6 6 6 8 Average 37.8 43.3 44.4 50.1 43.0 38.5 59.5 44.0 49.8 46.8 49.5 51.8 52.2 53.2 43.8 47 Net Average 37.8 42.4 43.9 48.4 40.7 38.5 55.0 42.0 42.1 42.3 40.4 48.8 46.7 42.7 39.0 42.4 Had Blocked 0-0 0-0 0-0<					_				-									22 15
Kickoffs-EZ-TB	· ·	1																5.9
Punting																		75-59-47
Average Net Averag																		
Net Average Had Blocked 0 0 0 0 0 0 0 0 0 0 0 0 0 0 0 0 0 0 0	_					1						_						87 47.0
Had Blocked O O O O O O O O O							1									1		42.9
Penalties/Yards 10-100 8-70 9-76 13-113 5-60 9-49 6-45 8-53 12-108 6-42 5-45 7-36 6-48 7-82 10-101 121-101 Fumbles/Lost 1-0 3-0 0-0 1-0 0-0 0-0 0-0 1-1 1-0 4-1 3-2 1-0 0-0 1-1 2-1 1 1 1 1 0 0-0 1-1 1-0 4-1 3-2 1-0 0-0 1-1 2-1 1 1 1 0 0 1-1 1-0 0-0 1-1 1-0 0-0 1-1 1 1 0 0 0 1 2 0 0 1 1 0 0 0 1 1 0 0 0 0 1 1 0 0 0 0 1 1 0 0 0 0 0 0 0 0 0 0 0	1											_			1			0
Fumbles/Lost 1-0 3-0 0-0 1-0 0-0 0-0 1-1 1-0 4-1 3-2 1-0 0-0 1-1 2-1 18 Touchdowns 5 1 4 0 4 5 3 1 2 4 3 3 1 2 0 3 Rushing 0 1 2 0 0 1 2 1 0 2 2 0 1 0 0 0 1 0 0 0 1 0 0 0 1 0 0 0 0 0 1 0	FG-PAT Had Blocked	0-0	0-0	0-0	0-0	0-0	0-0	0-0	0-0	0-0	0-0	0-0	0-0	0-0	0-0	0-0		0-0
Touchdowns 5 1 4 0 4 5 3 1 2 4 3 3 1 2 0 3 Rushing 0 1 2 0 0 1 0 2 2 0 1 0 0 0 1 0 0 0 1 0	Penalties/Yards	10-100	8-70	9-76	13-113	5-60	9-49	6-45	8-53	12-108	6-42	5-45	7-36	6-48	7-82	10-101		121-1,028
Rushing 0 1 2 0 0 1 2 1 0 2 2 0 1 0 0 1 2 1 0 0 0 1 2 2 2 0 1 0 0 0 1 0 0 1 2 2 0 0 1 0 0 0 1 1 0 0 0 0	Fumbles/Lost	1-0	3-0	0-0	1-0	0-0	0-0	0-0	1-1	1-0	4-1	3-2	1-0	0-0	1-1	2-1		18-6
Passing Returns 4 0 2 0 4 3 1 0 2 2 0 0	Touchdowns	5	1	4	0	4	5	3	1	2	4	3	3	1	2	0		38
Returns 1 0 0 0 0 1 0 0 0 0 0 1 1 0 0 0 0 0 0 1 1 0 </td <td>-</td> <td></td> <td>12</td>	-																	12
PAT/ 2-Point Made/Att. 2-5 1-1 4-4 0-0 4-4 2-5 3-3 1-1 2-2 4-4 3-3 2-3 1-1 2-2 0-0 31 Kicking Made/Att. 2-2 1-1 4-4 0-0 4-4 1-1 3-3 1-1 2-2 4-4 3-3 2-3 1-1 2-2 0-0 30 2-pt Rushing Made/Att. 0-1 0-0			_	l .			1			1		1			1			22
Kicking Made/Att. 2-2 1-1 4-4 0-0 4-4 1-1 3-3 1-1 2-2 4-4 3-3 2-3 1-1 2-2 0-0 30 2-pt Rushing Made/Att. 0-1 0-0 0-0 0-0 1-2 0-0 <t< td=""><td></td><td>1</td><td></td><td></td><td></td><td></td><td></td><td></td><td></td><td></td><td></td><td></td><td></td><td></td><td></td><td></td><td></td><td>4</td></t<>		1																4
2-pt Rushing Made/Att.												1			1			31-38
2-pt Passing Made/Att. 0-2 0-0 0-0 0-0 0-0 0-0 0-0 0-0 0-0 0-0																1		30-31 1-3
	· •																	0-4
																		25-27
Safeties Allowed 0 0 0 0 0 0 0 0 0 0 0 0 0 0 0 0 0 0 0	Safeties Allowed	0	0	0	0	0	0	0	0	1	0	0	0	0	0	0		1
Points Allowed 35 13 28 15 34 33 33 10 22 31 24 32 7 20 0 3:	Points Allowed	35	13	28	15	34	33	33	10	22	31	24	32	7	20	0		337
Time Of Possession 33:20 33:09 23:45 33:13 35:47 27:37 39:01 23:38 30:53 33:46 25:21 28:58 26:11 23:44 26:47 29	Time Of Possession	33:20	33:09	23:45	33:13	35:47	27:37	39:01	23:38	30:53	33:46	25:21	28:58	26:11	23:44	26:47		29:18



REGULAR SEASON THE LAST TIME

RUSHING

200 Yards Rushing

By Cardinals: 228, Beanie Wells at St. Louis, Nov. 27, 2011 (27 att., TD)

By Opponent: 228, Clinton Portis at Denver, Dec. 29, 2002 (24 att., 2 TD)

150 Yards Rushing

By Cardinals: 159, Adrian Peterson at San Francisco, Nov. 5, 2017 (37 att., 0 TDs)
By Opponent: 153, Adrian Peterson at Minnesota, Oct. 21, 2012 (23 att., TD)

100 Yards Rushing

By Cardinals: 159, Adrian Peterson at San Francisco, Nov. 5, 2017 (37 att., 0 TDs) By Opponent: 106, Todd Gurley at LA Rams, Oct. 22, 2017 (11 att., 1 TD)

Two 100-Yard Rushers

By Cardinals: 126 yards, Ottis Anderson/102 yards, Wayne Morris at New Orleans, Oct. 5, 1980

By Opponent: 128 yards, Marshawn Lynch/108 yards, Robert Turbin at Seattle, Dec. 9, 2012

Three Rushing Touchdowns

By Cardinals: David Johnson at Seattle, Dec. 24, 2016 (2, 1, 1 yard)

By Opponent: Marshawn Lynch at Seattle, Dec. 9, 2012 (20, 4, 33 yards)

Two Rushing Touchdowns

By Cardinals: Adrian Peterson vs. Tampa Bay, Oct. 15, 2017 (27, 1 yards)
By Opponent: Blake Bortles vs. Jacksonville,

Nov. 26, 2017 (1, 17 yards)

PASSING

500 Yards Passing

By Cardinals: 522 by Boomer Esiason at Washington, Nov. 10, 1996-OT (35 comp., 59 att.)

By Opponent: Never happened

400 Yards Passing

By Cardinals: 421 by Carson Palmer at Pittsburgh, Oct. 18, 2015 (29 comp., 45 att.) By Opponent: 411 by Nick Foles vs. Philadelphia, Oct. 26, 2014 (36 comp., 62 att.)

300 Yards Passing

By Cardinals: 357 by Carson Palmer vs. San Francisco, Oct. 1, 2017 (33 comp., 51 att.) By Opponent: 304 by Carson Wentz at Philadelphia, Oct. 8, 2017 (21 comp., 30 att.)

Six Touchdown Passes

By Cardinals: Charley Johnson vs. New Orleans, Nov. 2, 1969 (32, 14, 28, 31, 26, 14 yards)

By Opponent: Brett Favre at NY Jets, Sept. 28, 2008 (12, 34, 2, 17, 40, 24 yards)

Five Touchdown Passes

By Cardinals: Kurt Warner at Chicago, Nov. 8, 2009 (11, 6, 17, 15, 4 yards)
By Opponent: Brett Favre (6) at NY Jets, Sept. 28, 2008 (12, 34, 2, 17, 40, 24 yards)

Four Touchdown Passes

By Cardinals: Carson Palmer vs. Cincinnati, Nov. 22, 2015 (18, 64, 18, 16 yards) By Opponent: Carson Wentz at Philadelphia, Oct. 8, 2017 (15, 11, 59, 72 yards)

Three Touchdown Passes

By Cardinals: Blaine Gabbert at Houston, Nov. 19, 2017 (20, 11, 28 yards)
By Opponent: Ryan Fitzpatrick vs. Tampa Bay, Oct. 15, 2017 (4, 10, 37 yards)

RECEIVING

200 Yards Receiving

By Cardinals: 217, Anquan Boldin at Detroit, Sept. 7, 2003 (10 receptions, 2 TDs) By Opponent: 226, Demaryius Thomas at Denver, Oct. 5, 2014 (8 rec., 2 TDs)

150 Yards Receiving

By Cardinals: 120, John Brown at Pittsburgh, Oct. 18, 2015 (10 rec.)
By Opponent: 171, Doug Baldwin at Seattle, Dec. 24, 2016 (13 rec., TD)

100 Yards Receiving

By Cardinals: 119, Larry Fitzgerald vs. NY Giants, Dec. 24, 2017 (9 rec.)
By Opponent: 107, Golden Tate at Detroit, Sept. 10, 2017 (10 rec.)

Two 100-Yard Receivers

By Cardinals: 133, Larry Fitzgerald (12 rec.), 101, Michael Floyd (5 rec.) vs. San Francisco, Nov. 13, 2016

By Opponent: 139, Luke Willson (3 rec., 2 TD), 113, Doug Baldwin (7 rec.), vs. Seattle, Dec. 21, 2014

Four Receiving Touchdowns

By Cardinals: Roy Green vs. Seattle, Nov. 13, 1983 (15, 23, 7, 63 yards)

By Opponent: Earnest Gray vs. NY Giants, Sept. 7, 1980 (10, 37, 42, 20 yards)

Three Receiving Touchdowns

By Cardinals: Larry Fitzgerald at Chicago, Sept. 20, 2015 (8, 28, 9 yards)

By Opponent: Greg Olsen at Chicago, Nov. 8, 2009 (33, 3, 20 yards)

Two Receiving Touchdowns

By Cardinals: Ricky Seals-Jones at Houston, Nov. 19, 2017 (11, 28 yards)

By Opponent: Jimmy Graham vs. Seattle, Nov. 9, 2017 (6, 27 yards)

10 or More Receptions in a Game

By Cardinals: Larry Fitzgerald (10 for 98 yards) vs. LA Rams, Dec. 3, 2017

By Opponent: Golden Tate (10 for 107 yards) at Detroit, Sept. 10, 2017

COMBOS

100-Yard Rusher/100-Yard Receiver

By Cardinals: Adrian Peterson, 134 yards rushing/Larry Fitzgerald, 138 yards receiving vs. Tampa Bay, Oct. 15, 2017

By Opponent: Marshawn Lynch, 113 yards rushing/Luke Willson, 139 yards receiving/Doug Baldwin, 113 yards receiving vs. Seattle, Dec. 21, 2014

100-Yard Rusher/Two 100-Yard Receivers

By Cardinals: Johnny Johnson, 103 yards rushing/Ernie Jones, 117 yards receiving/Roy Green, 120 yards receiving vs. Green Bay, Nov. 18, 1990

By Opponent: Marshawn Lynch, 113 yards rushing/Luke Willson, 139 yards receiving/Doug Baldwin, 113 yards receiving vs. Seattle, Dec. 21, 2014

100-Yard Rusher/100-Yard Receiver/300-Yard Passer

By Cardinals: Chris Johnson, 109 yards rushing/Michael Floyd, 106 yards receiving/Carson Palmer 374 yards passing at Cleveland, Nov. 1, 2015

By Opponent: Marshawn Lynch, 113 yards rushing/Luke Willson, 139 yards receiving/Doug Baldwin, 113 yards receiving/Russell Wilson, 339 yards passing vs. Seattle, Dec. 21, 2014

Two 100-Yard Receivers/300-Yard Passer

By Cardinals: Larry Fitzgerald, 133; Michael Floyd, 101; Carson Palmer, 376, vs. San Francisco, Nov. 13, 2016

By Opponent: Luke Willson, 139; Doug Baldwin, 113; Russell Wilson, 339, vs. Seattle, Dec. 21, 2014

SCORING

Four Total Touchdowns

By Cardinals: Ronald Moore vs. LA Rams, Dec. 5, 1993 (4 rush)

By Opponent: Brian Westbrook at Philadelphia, Nov. 27, 2008 (2 rush, 2 rec.)

Three Total Touchdowns

By Cardinals: David Johnson at Seattle, Dec. 24, 2016 (3 rush)

By Opponent: Marshawn Lynch at Seattle, Dec. 9, 2012 (3 rush)

Two-Point Conversion

By Cardinals: Larry Fitzgerald reception vs. Jacksonville, Nov. 26, 2017

By Opponent: Marcel Reece reception at Seattle, Dec. 24, 2016

Safety

By Cardinals: Calais Campbell sacked Blaine Gabbert in end zone at San Francisco, Oct. 6, 2016

By Opponent: Kam Chancellor tackled Adrian Peterson in end zone vs. Seattle, Nov. 9, 2017

KICKING

Six Field Goals

By Cardinals: Neil Rackers vs. San Francisco, Oct. 2, 2005 (40, 45, 48, 23, 43, 24 yards)
By Opponent: Never happened

Five Field Goals

By Cardinals: Phil Dawson at Washington, Dec. 17, 2017 (40, 35, 19, 34, 32 yards) By Opponent: Robbie Gould vs. San Francisco, Oct. 1, 2017 (49, 39, 47, 48, 23 yards)

Four Field Goals

By Cardinals: Phil Dawson (5) at Washington, Dec. 17, 2017 (40, 35, 19, 34, 32 yards)
By Opponent: Greg Zuerlein vs. LA Rams, Dec. 3, 2017 (56, 20, 24, 41 yards)

Three Field Goals

By Cardinals: Phil Dawson (5) at Washington, Dec. 17, 2017 (40, 35, 19, 34, 32 yards)
By Opponent: Greg Zuerlein (4) vs. LA Rams, Dec. 3, 2017 (56, 20, 24, 41 yards)

Missed Point-After-Touchdown

By Cardinals: Phil Dawson vs. NY Giants, Dec. 24, 2017 (wide right)

By Opponent: Greg Zuerlein vs. LA Rams, Dec. 3, 2017 (wide left)

Blocked Punt

By Cardinals: Quentin Groves at New England, Sept. 16, 2012 (Zoltan Mesko punt) By Opponent: Chase Reynolds at LA Rams, Jan. 1, 2017 (Matt Wile punt)

Blocked Punt Return For Touchdown

By Cardinals: Monty Beisel (Sean Morey block) vs. Dallas, Oct. 12, 2008, three yards (Mat McBriar punt)

By Opponent: DeDe Dorsey (DeDe Dorsey block) at Cincinnati, Nov. 18, 2007, 19 yards (Mike Barr punt)

Blocked Field Goal Attempt

By Cardinals: Rodney Gunter at Seattle, Dec. 24, 2016 (Steven Hauschka 45-yard attempt)
By Opponent: Michael Brockers vs. LA Rams, Dec. 3, 2017 (Phil Dawson 45-yard attempt)

Blocked Field Goal Attempt For Touchdown

By Cardinals: Justin Bethel (Adrian Wilson block) vs. Chicago, Dec. 23, 2012, 82 yards (Olindo Mare kick)

By Opponent: Mike Bass (Verlon Biggs block) at Washington, Sept. 24, 1972, 32 yards (Jim Bakken kick)

RETURNS

Punt Return For Touchdown

By Cardinals: Ted Ginn, Jr. at NY Giants, Sept. 14, 2014, 71 yards (Steve Weatherford punt) By Opponent: Nick Miller at St. Louis, Nov. 27, 2011, 88 yards (Dave Zastudil punt)

Kickoff Return For Touchdown

By Cardinals: David Johnson at Chicago, Sept. 20, 2015, 108 yards (Robbie Gould kickoff) By Opponent: Cordarrelle Patterson at Minnesota, Nov. 20, 2016, 104 yards (Chandler Catanzaro kickoff)

Interception Return For Touchdown

By Cardinals: Justin Bethel at Detroit, Sept. 10, 2017 (82 yards, Matthew Stafford pass)
By Opponent: Alec Ogletree vs. LA Rams, Dec. 3, 2017 (41 yards, Blaine Gabbert pass)

Fumble Return For Touchdown

By Cardinals: Robert Nkemdiche vs. NY Giants, Dec. 24, 2017, 21 yards (Eli Maning fumble)

By Opponent: Calais Campbel vs. Jacksonville, Nov. 26, 2017, 10 yards (Blaine Gabbert fumble)

DEFENSE

Four Interceptions

By Cardinals: Kwamie Lassiter vs. San Diego, Dec. 27, 1998

By Opponent: Never happened

Three Interceptions

By Cardinals: Antrel Rolle at Cincinnati, Nov. 18, 2007

By Opponent: Marcus Trufant at Seattle, Dec. 9, 2007

Two Interceptions

By Cardinals: Antoine Bethea vs. NY Giants, Dec. 24, 2017

By Opponent: Ross Cockrell vs. NY Giants, Dec. 24, 2017

Two Interceptions By Teammates

By Cardinals: At Washington, Oct. 16, 1994 (Aeneas Williams and James Williams)
By Opponent: At Seattle, Dec. 9, 2012 (Richard Sherman and Bobby Wagner)

Four Quarterback Sacks

By Cardinals: Bertrand Berry vs. NY Giants, Nov. 14, 2004 By Opponent: Cameron Wake (4.5) vs. Miami, Sept. 30, 2012

Three Quarterback Sacks

By Cardinals: Dwight Freeney vs. Green Bay, Dec. 27, 2015 By Opponent: Demarcus Lawrence vs. Dallas, Sept. 25, 2017

Two QB Sacks By Teammates

By Cardinals: at San Francisco, Oct. 6, 2016 (Markus Golden 2.0, Calais Campbell 2.0) By Opponent: vs. LA Rams, Dec. 3, 2017 (Aaron Donald 2.0, Ethan Westbrooks 2.0)

Two Opponent Fumble Recoveries

By Cardinals: Jerraud Powers vs. Green Bay, Dec. 27, 2015

By Opponent: J.J. Watt vs. Houston, Nov. 10, 2013

TEAM SCORING

50 Points Scored By Team

By Cardinals: St. Louis 56 at Minnesota 14, Oct. 6, 1963

By Opponent: At Seattle 58, Arizona 0, Dec. 9, 2012

40 Points Scored

By Cardinals: New Orleans 48, At Arizona 41, Dec. 18, 2016

By Opponent: Arizona 44, At LA Rams 6, Jan. 1, 2017

20 First-Quarter Points

By Cardinals: 21 vs. San Francisco, Sept. 10, 2006

By Opponent: 21 at Philadelphia, Oct. 8, 2017

20 Second-Quarter Points

By Cardinals: 24 vs. Tampa Bay, Sept. 18, 2016 By Opponent: 20 at LA Rams, Oct. 22, 2017

20 Third-Quarter Points

By Cardinals: 21 vs. Green Bay, Dec. 27, 2015 By Opponent: 21 at San Francisco, Jan. 2, 2011

20 Fourth-Quarter Points

By Cardinals: 20 at Seattle, Dec. 24, 2016 By Opponent: 27 vs. Tampa Bay, Oct. 15, 2017

30 One-Half Points

By Cardinals: 31 in first half vs. San Francisco, Sept. 27, 2015

By Opponent: 33 in second half vs. Tampa Bay, Oct. 15, 2017

Score Touchdown In Each Quarter

By Cardinals: vs. Tampa Bay, Oct. 15, 2017 (14, 10, 7, 7 points)

By Opponent: at Atlanta, Nov. 27, 2016 (7, 10, 7, 14 points)

OFFENSE

500 Yards Total Offense

By Cardinals: 524 at St. Louis, Dec. 6, 2015 By Opponent: 596 vs. Seattle, Dec. 21, 2014

No Sacks/No Interceptions Allowed

By Cardinals: vs. NY Jets, Oct. 17, 2016 By Opponent: at Kansas City, Nov. 21, 2010

DEFENSE

Shutout

By Cardinals: Arizona 23, vs. NY Giants 0, Dec. 24, 2017 (University of Phoenix Stadium)

By Opponent: Arizona 0, at LA Rams 33, Oct.

22, 2017 (Twickenham Stadium)

Shutout At Home

By Cardinals: Arizona 23, vs. NY Giants 0, Dec. 24, 2017 (University of Phoenix Stadium)
By Opponent: Arizona 0, vs. Seattle 38, Sept. 14, 2003 (Sun Devil Stadium)

Shutout On The Road

By Cardinals: Arizona 38, at Dallas 0, Nov. 16, 1970 (Cotton Bowl)

By Opponent: Arizona 0, at LA Rams 33, Oct. 22, 2017 (Twickenham Stadium)

MISCELLANEOUS

Overtime Win At Home

By Cardinals: Oct. 1, 2017 vs. San Francisco, 18-15

By Opponent: Oct. 14, 2012 vs. Buffalo, 19-16

Overtime Win On The Road

By Cardinals: Sept. 17, 2017 at Indianapolis, 16–13 By Opponent: Nov. 7, 2010 at Minnesota, 27–

24

10 Or More Penalties

By Cardinals: 10, vs. Jacksonville, Nov. 26, 2017 (98 yards)

By Opponent: 10, vs. NY Giants, Dec. 24, 2017 (101 yards)

Tie Game

By Cardinals: Oct. 23, 2016 vs. Seattle, 6-6

Over 40:00 Time of Possession (Non-OT)

By Cardinals: 42:50 at Seattle, Oct. 18, 2009 By Opponent: 44:16 at San Francisco, Nov. 20, 2011

	[n]									RDII								
			is		0					IPA	ТЮ				u			
		oit	at Indianapolis		San Francisco	Philadelphia	Bay	Rams (UK	Fran		ston	Jacksonville	SU	see	at Washingtor	nts	ţ.	
		Detroit	ndiar	as	Fra	hilao	Tampa	LA Rai	San	Seattle	Houston	kso	Rams	Tennessee	Vash	Giants	Seattle	
		at [at Ir	Dallas		at P		at	at	Sea	at		Ϋ́			È	at	GP/GS/DNP/
o. 19	Player Agudosi, Carlton	1 PS	2 PS	3 PS	4 PS	5 PS	6 PS	7 PS	8 PS	9 PS	10 PS	11 IA	12 IA	13 IA	14 PS	15 IR	16	Total 0-0-0-3
54	Albright, Bryson	PS	PS	PS	PS	PS	PS	PS	P	IA	IA	P	P	P	P	P		6-0-0-2
36 36	Anau, Peli Baker, Budda	- P	- P	- P	- P	- P	- P	PS P	PS P	PS P	PS SS	PS SS	PS SS	PS SS	PS SS	PS SS		N/A 15-6-0-0
9	Barkley, Matt	<u>'</u>	<u>'-</u>	<u>'</u>	<u>'-</u>	<u>'-</u>	<u>'</u>	<u>'</u>	<u>'</u>	<u>'</u> -	IA	IA	IA	IA	IA	IA		0-0-0-6
6 6	Barnes, Khalif Bercovici, Mike	-	-	-	-	-	-	-	- PS	- PS	- PS	- PS	-	-	P	P		2-0-0-0 N/A
41	Bethea, Antoine	Р	SS	Р	Р	DB	Р	DB	Р	Р	Р	Р	DB	DB	DB	P		15-6-0-0
28 70	Bethel, Justin Boehm, Evan	CB RG	CB RG	CB RG	CB RG	CB RG	CB P	P P	P P	P P	P P	P DNP	P P	P P	P RG	P RG		15-6-0-0 14-7-1-0
75	Boone, Alex	Р	LG	LG	IAJ	IAJ	LG	LG	ĹĠ	ĹĠ	LG	LG	LG	LG	LG	LG		13-12-0-2
27 46	Branch, Tyvon Brewer, Aaron	SS P	DB P	SS P	SS P	SS P	SS IR	SS IR	SS IR	SS IR	IR IR	IR IR	IR IR	IR IR	IR P	IR P		9-9-0-0 7-0-0-0
13	Brown, Jaron	WR	WR	WR	WR	Р	Р	Р	Р	Р	Р	WR	Р	WR	WR	WR		15-8-0-0
12 20	Brown, John Bucannon, Deone	WR IAJ	IAJ IAJ	IAJ IAJ	P \$LB	P \$LB	WR \$LB	WR \$LB	WR \$LB	P \$LB	WR \$LB	IAJ \$LB	IAJ IAJ	IAJ \$LB	IAJ \$LB	P \$LB		9-5-0-6 11-11-0-4
57	Bynes, Josh	Р	Р	Р	Р	P	Р	Р	Р	Р	Р	Р	\$LB	Р	Р	IAJ		14-1-0-1
39 56	Carter, Jarell Dansby, Karlos	- ILB	- ILB	- ILB	- ILB	- ILB	- ILB	- ILB	- ILB	- ILB	PS ILB	PS P	PS ILB	PS ILB	PS ILB	PS ILB		N/A 15-14-0-0
4	Dawson, Phil	Р	Р	Р	Р	Р	Р	Р	Р	Р	Р	Р	Р	Р	Р	Р		15-0-0-0
31 17	Denham Jr., Anthony Dillon, K.J.	-	-	-	PS -	PS -	PS -	PS -	PS -	PS -	PS -	PS -	IR -	IR PS	IR PS	IR PS		N/A N/A
9	Dora, Vontarrius	-	-	-	-	PS	-	-	-	-	-	-	-	-	-	PS		N/A
9	Dray, Jim Drescher, Justin	-	P -	-	-	-	- P	- P	- Р	- Р	- P	- P	- P	- P	-	-		1-0-0-0 8-0-0-0
38	Ellington, Andre	Р	Р	Р	Р	Р	P	IAJ	P	P	İΑ	-	-	-	-	-		8-0-0-2
11 30	Fitzgerald, Larry Ford, Rudy	WR P	WR P	WR P	WR P	WR P	WR P	WR P	WR P	WR P	WR P	WR IAJ	WR IAJ	WR IR	WR IR	WR IR		15-15-0-0 10-0-0-2
7	Foster, D.J.	-	IA	IA	ĺΑ	ÍΑ	IA	IA	IA	IA	Р	Р	Р	Р	Р	Р		6-0-0-8
59 7	Fua, Alani Gabbert, Blaine	IR IA	IR IA	- IA	- IA	- IA	- IA	- IA	- DNP	- DNP	QB	QB	QB	QB	QB	- DNP		N/A 5-5-3-7
0	Golden, Brittan	Р	Ρ	Ρ	Р	Ρ	Р	Р	Р	Р	Р	IAJ	Р	Р	Р	IR		13-0-0-1
4	Golden, Markus Goodwin, C.J.	WILL	WILL	WILL	WILL	IR -	IR -	IR -	IR -	IR -	IR -	IR -	IR -	IR -	IR IA	IR P		4-4-0-0 1-0-0-1
4	Gresham, Jermaine	TE	IAJ	TE	TE	TE	TE	TE	TE	TE	TE	TE	TE	TE	IAJ	TE		13-13-0-2
5	Gunter, Rodney Gwacham, Obum	P PS	P PS	P PS	P PS	P -	P -	P -	P -	P -	DL -	DL -	P -	P -	P -	DL -		15-3-0-0 N/A
2	Harris, Connor	-	-	-	-	PS	PS	PS	PS	PS	PS	PS	-	-	-	-		N/A
18 39	Hill, Bronson Holden, Will	IA	- TE	- P	- LG	- P	- DNP	- P	- IA	IA	- DNP	PS DNP	DNP DNP	IA DNP	- LT	P LT		1-0-1-1 7-4-5-3
35	Holmes, Gabe	-	-	-	-	-	-	-	-	-	-	-	PS	PS	Р	Р		2-0-0-0
'4 '6	Humphries, D.J. Iupati, Mike	LT LG	IAJ IAJ	IAJ IAJ	IAJ IR	IAJ IR	LT IR	LT IR	LT IR	LT IR	IR IR	IR IR	IR IR	IR IR	IR IR	IR IR		5-5-0-4 1-1-0-2
1	John, Ulrick	IA	PS	PS	-	-	-	-	-	-	-	-	-	-	-	-		0-0-0-1
23 31	Johnson, Chris Johnson, David	- RB	P IR	RB IR	RB IR	RB IR	- IR	- IR	- IR	- IR	- IR	- IR	- IR	- IR	- IR	- IR		4-3-0-0 1-1-0-0
4	Johnson, Dorian	PS	PS	PS	PS	PS	-	-	-	-	-	-	-	-	-	-		N/A
55 64	Jones, Chandler Leamon, Javarius	SAM -	SAM -	SAM -	SAM -	SAM -	SAM -	SAM -	SAM PS	SAM -	SAM -	SAM -	SAM -	SAM -	SAM -	SAM -		15-15-0-0 N/A
2	Lee, Andy	Р	Р	Р	Р	Р	Р	Р	Р	Р	Р	Р	Р	Р	Р	Р		15-0-0-0
37 22	Lewis, Ryan Logan, T.J.	PS IR	- IR	- IR	- IR	- IR	- IR	- IR	- IR	- IR	- IR	- IR	- IR	- IR	- IR	- IR		N/A N/A
50	Martin, Gabe	-	-	-	-	-	-	-	-	-	-	-	Р	Р	IAJ	IAJ		2-0-0-2
6 2	Martin, Kareem Mathieu, Tyrann	P FS	P FS	P FS	P FS	P FS	WILL	P FS	WILL FS	WILL	WILL	WILL	WILL FS	WILL	WILL	WILL		15-9-0-0 15-15-0-0
7	Mauro, Josh	DL	Р	DL	DL	DL	DL	DL	DL	Р	Р	Р	DNP	DNP	IAJ	Р		12-7-2-1
4 10	Miller, Harlan Momah, Ifeanyi	PS P	PS P	PS P	PS P	PS TE	PS P	PS P	PS P	PS TE	IA IR	P IR	PS IR	P IR	P IR	P IR		4-0-0-1 9-2-0-0
2	Munyer, Daniel	DNP	DNP	Р	DNP	DNP	IA	IA	IAJ	IR	IR	IR	IR	IR	IR	IR		1-0-4-3
7	Nelson, J.J. Niklas, Troy	P P	P TE	WR P	P TE	P TE	WR P	P TE	P TE	P TE	P TE	P P	WR TE	P TE	P TE	WR IAJ		15-4-0-0 14-10-0-1
0	Nkemdiche, Robert	IAJ	Р	P	IAJ	IAJ	IAJ	Р	Р	Р	Р	Ρ	Р	Р	Р	Р		11-0-0-4
i4 11	Norton, Storm Okine, Earl	-	-	-	- PS	- PS	- PS	- PS	- PS	PS PS	PS PS	PS PS	- PS	- PS	- PS	- PS		N/A N/A
8	Painter, Vinston	-	PS	PS	Р	PS	PS	PS	PS	PS	Р	Р	PS	PS	Р	Р		5-0-0-0
3	Palmer, Carson	QB	QB	QB P	QB P	QB P	QB P	QB P	IR P	IR P	IR P	IR P	IR P	IR P	IR P	IR P		7-7-0-0 15-0-0-0
	Penny Eliihaa	D										IAJ	IAJ	IAJ	DL	DL		11-11-0-4
5 8	Penny, Elijhaa Peters, Corey	P DL	P DL	DL	DL	DL	DL	DL	DL	DL	IAJ							
15 18 13	Peters, Corey Peterson, Adrian	DL -	DL -	DL -	-	-	RB	RB	RB	RB	RB	RB	IAJ CB	IAJ CB	IR CB	IR		6-6-0-2 15-15-0-0
15 18 13 11 12	Peters, Corey Peterson, Adrian Peterson, Patrick Pierre, Olsen				DL - CB P		RB CB IAJ	RB CB IAJ	RB CB P				IAJ CB DL	IAJ CB DL	IR CB DL			15-15-0-0 13-6-0-2
15 18 13 11 12 14	Peters, Corey Peterson, Adrian Peterson, Patrick Pierre, Olsen Price, Givens	DL - CB P -	DL - CB P -	DL - CB P -	- CB P -	- CB P -	RB CB IAJ PS	RB CB IAJ PS	RB CB P	RB CB DL -	RB CB DL -	RB CB DL -	CB DL -	CB DL -	CB DL -	IR CB P		15-15-0-0 13-6-0-2 N/A
5 8 3 1 2 4 3 9	Peters, Corey Peterson, Adrian Peterson, Patrick Pierre, Olsen Price, Givens Reddick, Haason Robinson, Edmond	DL - CB	DL - CB	DL - CB	- CB	- CB	RB CB IAJ	RB CB IAJ	RB CB P	RB CB	RB CB	RB CB	CB	СВ	СВ	IR CB P - P PS		15-15-0-0 13-6-0-2 N/A 15-3-0-0 N/A
5 8 3 1 2 4 3 9 7	Peters, Corey Peterson, Adrian Peterson, Patrick Pierre, Olsen Price, Givens Reddick, Haason Robinson, Edmond Ross, Rashad	DL - CB P - \$LB -	DL - CB P - \$LB -	DL - CB P - \$LB -	- CB P - P -	- CB P - P -	RB CB IAJ PS P -	RB CB IAJ PS P	RB CB P - P -	RB CB DL - P -	RB CB DL - P -	RB CB DL - P -	CB DL - P -	CB DL - P -	CB DL - P -	P P PS PS		15-15-0-0 13-6-0-2 N/A 15-3-0-0 N/A N/A
5 8 3 1 2 4 3 9 7	Peters, Corey Peterson, Adrian Peterson, Patrick Pierre, Olsen Price, Givens Reddick, Haason Robinson, Edmond	DL - CB P - \$LB - DL -	DL - CB P - \$LB - - DL	DL - CB P - \$LB - - DL	P - P - DL -	P - P - DL -	RB CB IAJ PS P - - DL	RB CB IAJ PS P - - DL	RB CB P - P - DL	RB CB DL - P - - DL	RB CB DL - P - - DL	RB CB DL - P - - DL PS	CB DL - P - DL PS	CB DL - P - DL PS	CB DL - P - DL PS	P - PS PS DL PS		15-15-0-0 13-6-0-2 N/A 15-3-0-0 N/A
5 8 3 1 2 4 3 9 7 2 5 6	Peters, Corey Peterson, Adrian Peterson, Patrick Pierre, Olsen Price, Givens Reddick, Haason Robinson, Edmond Ross, Rashad Rucker, Frostee Russell, Alonzo Seals-Jones, Ricky	DL - CB P - \$LB - DL - PS	DL - CB P - \$LB - DL - PS	DL - CB P - \$LB - DL - P	CB P - P - DL - P	P - P - DL - P	RB CB IAJ PS P - - DL IA	RB CB IAJ PS P - - DL IA	RB CB P - P - DL - IA	RB CB DL - P - - DL - IA	RB CB DL - P - - DL - P	RB CB DL - P - DL PS P	CB DL - P - DL PS P	CB DL - P - DL PS P	CB DL - P - DL PS TE	P PS PS DL PS P		15-15-0-0 13-6-0-2 N/A 15-3-0-0 N/A N/A 15-15-0-0 N/A 9-1-0-4
5 8 3 1 2 4 3 9 7 2 5 6 3	Peters, Corey Peterson, Adrian Peterson, Patrick Pierre, Olsen Price, Givens Reddick, Haason Robinson, Edmond Ross, Rashad Rucker, Frostee Russell, Alonzo	DL - CB P - \$LB - DL -	DL - CB P - \$LB - - DL	DL - CB P - \$LB - - DL	P - P - DL -	P - P - DL -	RB CB IAJ PS P - - DL	RB CB IAJ PS P - - DL - IA C	RB CB P - P - DL	RB CB DL - P - - DL	RB CB DL - P - - DL	RB CB DL - P - - DL PS	CB DL - P - DL PS P C PS	CB DL - P - DL PS	CB DL - P - DL PS	P - PS PS DL PS		15-15-0-0 13-6-0-2 N/A 15-3-0-0 N/A N/A 15-15-0-0 N/A
15 18 13 11 12 14 13 19 7 12 15 16 16 13 15 15	Peters, Corey Peterson, Adrian Peterson, Patrick Pierre, Olsen Price, Givens Reddick, Haason Robinson, Edmond Ross, Rashad Rucker, Frostee Russell, Alonzo Seals-Jones, Ricky Shipley, A.Q. Snyder, Kevin Stanton, Drew	DL - CB P - \$LB - DL - PS C - DNP	DL - CB P - \$LB - DL - PS C - DNP	DL - CB P - \$LB - DL - C DNP	CB P - P - DL - P	P - P - DL - P	RB CB IAJ PS P - - DL IA	RB CB IAJ PS P - - - IA C	RB CB P - P - DL - IA C	RB CB DL - P - DL - IA C	RB CB DL - P - DL - C C	RB CB DL - P - DL PS P	CB DL P DL PS P C PS DNP	CB DL P DL PS P C PS DNP	CB DL - P - DL PS TE C	IR CB P P PS PS DL PS P C QB		15-15-0-0 13-6-0-2 N/A 15-3-0-0 N/A N/A 15-15-0-0 N/A 9-1-0-4 15-15-0-0 N/A 4-3-11-0
15 18 19 19 19 19 19 19 19 19 19 19 19 19 19	Peters, Corey Peterson, Adrian Peterson, Patrick Pierre, Olsen Price, Givens Reddick, Haason Robinson, Edmond Ross, Rashad Rucker, Frostee Russell, Alonzo Seals-Jones, Ricky Shipley, A.Q. Snyder, Kevin	DL - CB P - \$LB - DL - PS C	DL - CB P - \$LB - DL - PS C	DL - CB P - \$LB - DL - CC - CC -	CB P DL	CB P	RB CB IAJ PS P - - DL - IA C	RB CB IAJ PS P - - DL - IA C	RB CB P - P - DL - IA C	RB CB DL - P - DL - IA C	RB CB DL - P - DL - P C	RB CB DL - P - DL PS P C	CB DL - P - DL PS P C PS	CB DL - P - DL PS P C PS	CB DL - P - DL PS TE C PS	IR CB P - P PS PS DL PS P C - QB		15-15-0-0 13-6-0-2 N/A 15-3-0-0 N/A N/A 15-15-0-0 N/A 9-1-0-4 15-15-0-0 N/A
15 18 19 19 19 19 19 19 19 19 19 19 19 19 19	Peters, Corey Peterson, Adrian Peterson, Patrick Pierre, Olsen Price, Givens Reddick, Haason Robinson, Edmond Ross, Rashad Rucker, Frostee Russell, Alonzo Seals-Jones, Ricky Shipley, A.Q. Snyder, Kevin Stanton, Drew Stinson, Ed Summers, James Tasini, Pasoni	DL - CB P - \$LB - DL - PS C - DNP IR	DL - CB P - \$LB - DL - PS C - DNP - PS	DL - CB P - \$LB - DL - P C - DNP - PS	CB P - P - DL - C DNP -	CB P - P - DL - P C - DNP PS	RB CB IAJ PS P - - IA C - DNP - - PS	RB CB IAJ PS P - - IA C	RB CB P - P - IA C - QB - PS	RB CB DL	RB CB DL - P - DL - P C - DNP - -	RB CB DL - P - DL PS P C - DNP - - -	CB DL P DL PS P C PS DNP	CB DL P DL PS P C PS DNP	CB DL P DL PS TE C PS DNP	IR CB P - PS PS DL PS P C - QB - PS		15-15-0-0 13-6-0-2 N/A 15-3-0-0 N/A 15-15-0-0 N/A 9-1-0-4 15-15-0-0 N/A 4-3-11-0 N/A N/A
35 98 23 21 72 34 33 19 17 20 15 36 36 37 99 99 99 99 99 99 99 99 99 99 99 99 99	Peters, Corey Peterson, Adrian Peterson, Patrick Pierre, Olsen Price, Givens Reddick, Haason Robinson, Edmond Ross, Rashad Rucker, Frostee Russell, Alonzo Seals-Jones, Ricky Shipley, A.Q. Snyder, Kevin Stanton, Drew Stinson, Ed Summers, James	DL - CB P - \$LB - DL - PS C - DNP IR PS	DL - CB P - SLB - DL - PS C - DNP	DL - CB P - \$LB - DL - DL - DNP	- CB P - P DL - P C - DNP	CB P - P - DL - DNP	RB CB IAJ PS P - - IA C - DNP -	RB CB IAJ PS P - - IA C - P	RB CB P - P - IA C - QB -	RB CB DL - P - IA C - QB -	RB CB DL - P - DL - C - DNP -	RB CB DL - P - DL PS P C - DNP -	CB DL - P - DL PS P C PS DNP	CB DL - P - DL PS P C PS DNP	CB DL - P - DL PS TE C PS DNP	IR CB P - P PS PS DL PS P C - QB		15-15-0-0 13-6-0-2 N/A 15-3-0-0 N/A 15-15-0-0 N/A 9-1-0-4 15-15-0-0 N/A 4-3-11-0 N/A
35 36 37 37 37 37 37 37 37 37 37 37	Peters, Corey Peterson, Adrian Peterson, Patrick Pierre, Olsen Price, Givens Reddick, Haason Robinson, Edmond Ross, Rashad Rucker, Frostee Russell, Alonzo Seals-Jones, Ricky Shipley, A.Q. Snyder, Kevin Stanton, Drew Stinson, Ed Summers, James Tasini, Pasoni Tuerk, Max Veldheer, Jared Victor, Darius	DL - CB P - \$LB - DL - PS C - DNP IR PS PS - RT -	DL - CB P - \$LB DL - SC C - DNP - RT -	DL - CB P - \$LB DL - CC - DNP - RT -	CB P P DL P C DNP P RT	CB P P DL P C DNP F RT	RB CB IAJ PS P - IA C IA C - DNP - RT - RT	RB CB IAJ PS P IA IA C P RT RT	RB CB P	RB CB DL - P - IA C - QB - PS IA RT -	RB CB DL - P - DL - P C - DNP - SIA LT -	RB CB DL - P - DL PS P C - DNP SIA LT -	CB DL - P - DL PS P C C PS DNP DNP LT PS	CB DL - P - DL PS P C C PS DNP - IA LT PS	CB DL - P - DL PS TE C PS DNP - IR PS	IR CB P P PS PS DL PS P C QB P IR PS		15-15-0-0 13-6-0-2 N/A 15-3-0-0 N/A 15-15-0-0 N/A 15-15-0-0 N/A 4-3-11-0 N/A N/A N/A N/A N/A N/A N/A N/A N/A N/A
35 36 37 37 38 39 31 31 31 31 31 31 31 31 31 31	Peters, Corey Peterson, Adrian Peterson, Patrick Pierre, Olsen Price, Givens Reddick, Haason Robinson, Edmond Ross, Rashad Rucker, Frostee Russell, Alonzo Seals-Jones, Ricky Shipley, A.Q. Snyder, Kevin Stanton, Drew Stinson, Ed Summers, James Tasini, Pasoni Tuerk, Max Veldheer, Jared Victor, Darius Watford, Earl	DL - CB P - \$LB - DL - PS C DNP IR PS PS -	DL - CB P - \$LB DL - PS C - DNP RT	DL - CB P - \$LB DL - CC - DNP RT	CB P P DL P C DNP F RT	CB P	RB CB IAJ PS P - IA IA C DNP - RT - RG	RB CB IAJ PS P - IA C P - RT RG	RB CB P - P - IA C - QB - PS	RB CB DL	RB CB DL - P - DL - P C - DNP - IA LT - RG	RB CB DL	CB DL - P - DL PS P C PS DNP - LT PS RG	CB DL - P - DL PS P C PS DNP SIA LT PS RG	CB DL P DL PS TE C PS DNP DNP IR PS IAJ	IR CB P PS PS PS DL PS P C QB - PS PIR PS IAJ		15-15-0-0 13-6-0-2 N/A 15-3-0-0 N/A 15-15-0-0 N/A 9-1-0-4 15-15-0-0 N/A 4-3-11-0 N/A N/A 1-0-2-4 13-13-0-0 N/A 9-9-0-2
35 36 37 37 37 37 37 37 37 37 37 37	Peters, Corey Peterson, Adrian Peterson, Patrick Pierre, Olsen Price, Givens Reddick, Haason Robinson, Edmond Ross, Rashad Rucker, Frostee Russell, Alonzo Seals-Jones, Ricky Shipley, A.Q. Snyder, Kevin Stanton, Drew Stinson, Ed Summers, James Tasini, Pasoni Tuerk, Max Veldheer, Jared Victor, Darius Watford, Earl Wetzel, John Williams, Brandon	DL - SLB - S	DL - CB - \$LB - DL - PS C DNP RT - LT P	DL - CB P - SLB - C C - DNP - C C - PS - C LT P	CB P P - DL - DNP C - RT - LT P	CB P P P DL P C DNP RT L G LT P	RB CB IAJ PS - IA C - DNP - RT - RG P P	RB CB IAJ PS - IA C - PS - RT - RG P P	RB CB P - - - - - - - - - - - - - - - - - -	RB CB DL - P - - IA C - QB - - RT - RG P P	RB CB DL	RB CB DL	CB DL P P C PS DNP - PS DNP LT PS RG RT P	CB DL P DL PS P C PS DNP PS IA LT PS RG RT P	CB DL PS TE C PS DNP PS DNP IR PS IAJ RT P	IR CB P PS PS DL PS P C QB PS P IR PS IAJ RT P		15-15-0-0 13-6-0-2 N/A 15-3-0-0 N/A 15-3-0-0 N/A 15-15-0-0 N/A 15-15-0-0 N/A 4-3-11-0 N/A N/A 1-0-2-4 13-13-0-0 N/A 9-9-0-2 15-10-0-0
35 36 37 37 38 37 37 37 37 37 37 37 37 37 37	Peters, Corey Peterson, Adrian Peterson, Patrick Pierre, Olsen Price, Givens Reddick, Haason Robinson, Edmond Ross, Rashad Rucker, Frostee Russell, Alonzo Seals-Jones, Ricky Shipley, A. Q. Snyder, Kevin Stanton, Drew Stinson, Ed Summers, James Tasini, Pasoni Tuerk, Max Veldheer, Jared Victor, Darius Watford, Earl Wetzel, John Williams, Brandon	DL - CB P - \$LB - DL - PS C DNP IR PS PS - RT - P P IA	DL - CB P - \$LB - DL - PS C DNP - C PS C T C P PS C T C P P P P P P P P P P P P P P P P P	DL - CB P - \$LB - DL - CB P P C C - CB P P C C - CB P P C C - CB P P C C C - CB P P C C C CB P P C CB P P C CB P P P P	CB P	CB P	RB CB IAJ PS P - IA C - DNP - RT - RG P P IA	RB CB IAJ PS P - IA C P - RG P IA IA	RB CB P - - DL - IA C - - RT - RT - RG P PS - - - - - - - - - - - - - - - - -	RB CB DL DL - IA C RT - RG P P IA	RB CB DL DL DNP RG RT - P IA	RB CB DL - P DL PS P C - DNP RG RT P WR	CB DL	CB DL - PS PC PS DNP SIA LT PS RG RT P	CB DL	P PS PS PS P C QB PS PS IAJ RT P IAJ		15-15-0-0 13-6-0-2 N/A 15-3-0-0 N/A N/A N/A 9-1-0-4 15-15-0-0 N/A 4-3-11-0 N/A N/A N/A 10-2-4 13-13-0-0 N/A 9-9-0-2 15-10-0-0 6-1-0-9
58 8 3 1 2 4 4 3 9 7 12 5 6 6 3 5 5 1 3 5 9 8 8 1 3 6 6	Peters, Corey Peterson, Adrian Peterson, Patrick Pierre, Olsen Price, Givens Reddick, Haason Robinson, Edmond Ross, Rashad Rucker, Frostee Russell, Alonzo Seals-Jones, Ricky Shipley, A.Q. Snyder, Kevin Stanton, Drew Stinson, Ed Summers, James Tasini, Pasoni Tuerk, Max Veldheer, Jared Victor, Darius Watford, Earl Wetzel, John Williams, Brandon	DL - SLB - S	DL - CB - \$LB - DL - PS C DNP RT - LT P	DL - CB P - SLB - C C - DNP - C C - PS - C LT P	CB P P - DL - DNP C - RT - LT P	CB P P P DL P C DNP RT L G LT P	RB CB IAJ PS - IA C - DNP - RT - RG P P	RB CB IAJ PS - IA C - PS - RT - RG P P	RB CB P - - - - - - - - - - - - - - - - - -	RB CB DL - P - - IA C - QB - - RT - RG P P	RB CB DL	RB CB DL	CB DL P P C PS DNP - PS DNP LT PS RG RT P	CB DL P DL PS P C PS DNP PS IA LT PS RG RT P	CB DL PS TE C PS DNP PS DNP IR PS IAJ RT P	IR CB P PS PS DL PS P C QB PS P IR PS IAJ RT P		15-15-0-0 13-6-0-2 N/A 15-3-0-0 N/A 15-15-0-0 N/A 9-1-0-4 15-15-0-0 N/A N/A N/A N/A N/A N/A 1-0-2-4 13-13-0-0 N/A 9-9-0-2 15-10-0-0

P-Played, Position-Started, INJ-Injured, DNP-Did Not Play, IA-Inactive, IAJ-Inactive/Injured, IR-Injured Reserve, PS-Practice Squad, PUP-Physically Unable to Perform, SUS-Suspension, NFI-Reserve/Non-Football Injury, RE-Roster Exemption

B

ARIZONA CARDINALS 2017 STARTERS

Opponent, Date WR LT LG C RG RT TE WR QB RB MB
WR
at Indianapolis, Sep. 17 Ja. Brown Wetzel WR
WR LT LG C RG RT TE WR QB RB RB Dallas, Sep. 25 Dallas, Sep. 26 Dallas,
Dallas, Sep. 25 MR LT LG C RG RT TE WR QB RB C Shipley Boohm Veldheer Gresham Fitzgerald Palmer C SJohnson N QB RB AB C SJohnson N QB RB AB C SJohnson N QB RB AB C SJohnson N QB RB AB C SJohnson N QB RB AB C SJohnson N QB RB AB C SJohnson N QB RB AB AB C SJohnson N C SJohnson N C SJohnson N C SJohnson N C RG RT TE WR QB RB C SJohnson N C SJohnson N C SJohnson N C SJohnson N C SJohnson N C RG RT TE WR QB RB C S RB C S RB RB RB C S RB RB RB C S RB RB RB RB RB RB RB RB RB RB RB RB RB
WR LT LG C RG RT TE WR QB RB San Francisco, Oct. 1 Ja. Brown Wetzel Holden Shipley Boehm Veldheer Gresham Fitzgerald Palmer C. Johnson N at Philadelphia, Oct. 8 Momah Wetzel Watford Shipley Boehm Veldheer Gresham Fitzgerald Palmer C. Johnson N WR LT LG C RG RT TE WR QB RB
San Francisco, Oct. 1 Ja. Brown Wetzel Holden Shipley Boehm Veldheer Gresham Fitzgerald Palmer C. Johnson N TE LT LG C RG RT TE WR QB RB at Philadelphia, Oct. 8 Momah Wetzel Watford Shipley Boehm Veldheer Gresham Fitzgerald Palmer C. Johnson N QB RB WR LT LG C RG RT TE WR QB RB WR LT LG C RG RT TE WR QB RB
at Philadelphia, Oct. 8 TE LT LG C RG RT TE WR QB RB Momah Wetzel Watford Shipley Boehm Veldheer Gresham Fitzgerald Palmer C. Johnson N WR LT LG C RG RT TE WR QB RB
at Philadelphia, Oct. 8 Momah Wetzel Watford Shipley Boehm Veldheer Gresham Fitzgerald Palmer C. Johnson N WR LT LG C RG RT TE WR QB RB
WR LT LG C RG RT TE WR QB RB
Tampa Bay, Oct. 15 Jo. Brown Humphries Boone Shipley Watford Veldheer Gresham Fitzgerald Palmer A. Peterson No.
WR LT LG C RG RT TE WR QB RB
at LA Rams (UK), Oct. 22 Jo. Brown Humphries Boone Shipley Watford Veldheer Gresham Fitzgerald Palmer A. Peterson N
at San Fran., Nov. 5 Jo. Brown Humphries Boone Shipley Watford Veldheer Gresham Fitzgerald Stanton A. Peterson N
TE LT LG C RG RT TE WR QB RB
Seattle, Nov. 9 Momah Humphries Boone Shipley Watford Veldheer Gresham Fitzgerald Stanton A. Peterson N
WR LT LG C RG RT TE WR QB RB
at Houston, Nov. 19 Jo. Brown Veldheer Boone Shipley Watford Wetzel Gresham Fitzgerald Gabbert A. Peterson N
WR LT LG C RG RT TE WR QB RB
Jacksonville, Nov. 26 Ja. Brown Veldheer Boone Shipley Watford Wetzel Gresham Fitzgerald Gabbert A. Peterson C. V
WR LT LG C RG RT TE WR QB RB
LA Rams, Dec. 3 Nelson Veldheer Boone Shipley Watford Wetzel Gresham Fitzgerald Gabbert K. Williams N
Tennessee, Dec. 10 Ja. Brown Veldheer Boone Shipley Watford Wetzel Gresham Fitzgerald Gabbert K. Williams N
at Washington, Dec. 17 Ja. Brown Holden Boone Shipley Boehm Wetzel Seals-Jones Fitzgerald Gabbert K. Williams N
WR LT LG C RG RT TE WR QB RB
NY Giants, Dec. 24 Ja. Brown Holden Boone Shipley Boehm Wetzel Gresham Fitzgerald Stanton K. Williams No
at Seattle, Dec. 31

DEFENSE													
Opponent, Date	DL	DL	DL	SAM	\$LB	ILB	WILL	LCB	RCB	SS	FS		
at Detroit, Sep. 10	Mauro	Peters	Rucker	Jones	Reddick	Dansby	Golden	Peterson	Bethel	Branch	Mathieu		
	DL	DL	SAM	\$LB	ILB	WILL	DB	LCB	RCB	SS	FS		
at Indianapolis, Sep. 17	Peters	Rucker	Jones	Reddick	Dansby	Golden	Branch	Peterson	Bethel	Bethea	Mathieu		
	DL	DL	DL	SAM	\$LB	ILB	WILL	LCB	RCB	SS	FS		
Dallas, Sep. 25	Mauro	Peters	Rucker	Jones	Reddick	Dansby	Golden	Peterson	Bethel	Branch	Mathieu		
San Francisco, Oct. 1	Mauro	Peters	Rucker	Jones	Bucannon	Dansby	Golden	Peterson	Bethel	Branch	Mathieu		
	DL	DL	DL	SAM	\$LB	ILB	DB	LCB	RCB	SS	FS		
at Philadelphia, Oct. 8	Mauro	Peters	Rucker	Jones	Bucannon	Dansby	Bethea	Peterson	Bethel	Branch	Mathieu		
	DL	DL	DL	SAM	\$LB	ILB	WILL	LCB	RCB	SS	FS		
Tampa Bay, Oct. 15	Mauro	Peters	Rucker	Jones	Bucannon	Dansby	Martin	Peterson	Bethel	Branch	Mathieu		
	DL	DL	DL	SAM	\$LB	ILB	DB	LCB	RCB	SS	FS		
at LA Rams (UK), Oct. 22	Mauro	Peters	Rucker	Jones	Bucannon	Dansby	Bethea	Peterson	T. Williams	Branch	Mathieu		
	DL	DL	DL	SAM	\$LB	ILB	WILL	LCB	RCB	SS	FS		
at San Fran., Nov. 5	Mauro	Peters	Rucker	Jones	Bucannon	Dansby	Martin	Peterson	T. Williams	Branch	Mathieu		
Seattle, Nov. 9	Pierre	Peters	Rucker	Jones	Bucannon	Dansby	Martin	Peterson	T. Williams	Branch	Mathieu		
at Houston, Nov. 19	Pierre	Gunter	Rucker	Jones	Bucannon	Dansby	Martin	Peterson	T. Williams	Baker	Mathieu		
	DL	DL	DL	DL	SAM	\$LB	WILL	LCB	RCB	SS	FS		
Jacksonville, Nov. 26	Pierre	Gunter	Rucker	X. Williams	Jones	Bucannon	Martin	Peterson	T. Williams	Baker	Mathieu		
	DL	DL	SAM	\$LB	ILB	WILL	DB	LCB	RCB	SS	FS		
LA Rams, Dec. 3	Pierre	Rucker	Jones	Bynes	Dansby	Martin	Bethea	Peterson	T. Williams	Baker	Mathieu		
Tennessee, Dec. 10	Pierre	Rucker	Jones	Bucannon	Dansby	Martin	Bethea	Peterson	T. Williams	Baker	Mathieu		
	DL	DL	DL	SAM	\$LB	ILB	WILL	LCB	DB	SS	FS		
at Washington, Dec. 17	Pierre	Peters	Rucker	Jones	Bucannon	Dansby	Martin	Peterson	Bethea	Baker	Mathieu		
	DL	DL	DL	SAM	\$LB	ILB	WILL	LCB	RCB	SS	FS		
NY Giants, Dec. 24	Gunter	Peters	Rucker	Jones	Bucannon	Dansby	Martin	Peterson	T. Williams	Baker	Mathieu		
at Seattle, Dec. 31													

2017 ARIZONA CARDINALS INACTIVES

at Detroit, Sep. 10 \$LB Deone Bucannon QB Blaine Gabbert G/T Will Holden T Ulrick John DT Robert Nkemdiche WR Chad Williams LB Scooby Wright III

at Indianapolis, Sep. 17 WR John Brown \$LB Deone Bucannon QB Blaine Gabbert TE Jermaine Gresham RB D.J. Foster T D.J. Humphries G Mike lupati

Dallas, Sep. 25 WR John Brown \$LB Deone Bucannon RB D.J. Foster QB Blaine Gabbert T D.J. Humphries G Mike lupati DL Xavier Williams

San Francisco, Oct. 1 G Alex Boone RB D.J. Foster QB Blaine Gabbert T D.J. Humphries DL Robert Nkdemdiche WR Chad Williams CB Tramon Williams at Philadelphia, Oct. 8 G Alex Boone RB D.J. Foster QB Blaine Gabbert T D.J. Humphries DL Robert Nkdemdiche WR Chad Williams LB Scooby Wright III

Tampa Bay, Oct. 15 RB D.J. Foster QB Blaine Gabbert C Daniel Munyer DL Robert Nkdemdiche DL Olsen Pierre TE Ricky Seals-Jones WR Chad Williams

at LA Rams (UK), Oct. 22
RB Andre Ellington
RB D.J. Foster
QB Blaine Gabbert
C Daniel Munyer
DL Olsen Pierre
TE Ricky Seals-Jones
WR Chad Williams

at San Francisco, Nov. 5 RB D.J. Foster T/G Will Holden C Daniel Munyer TE Ricky Seals-Jones WR Chad Williams DL Xavier Williams LB Scooby Wright III Seattle, Nov. 9 LB Bryson Albright RB D.J. Foster T/G Will Holden TE Ricky Seals-Jones C Max Tuerk WR Chad Williams DL Xavier Williams

at Houston, Nov. 19 LB Bryson Albright QB Matt Barkley RB Andre Ellington S Harlan Miller DL Corey Peters C Max Tuerk WR Chad Williams

Jacksonville, Nov. 26 WR Carlton Agudosi QB Matt Barkley WR John Brown S/CB Rudy Ford WR Brittan Golden DL Corey Peters C Max Tuerk

LA Rams, Dec. 3 WR Carlton Agudosi QB Matt Barkley WR John Brown \$LB Deone Bucannon \$/CB Rudy Ford DL Corey Peters RB Adrian Peterson Tennessee, Dec. 10 WR Carlton Agudosi QB Matt Barkley WR John Brown RB Bronson Hill DL Corey Peters RB Adrian Peterson C Max Tuerk

at Washington, Dec. 17 QB Matt Barkley WR John Brown CB C.J. Goodwin TE Jermaine Gresham LB Gabe Martin DL Josh Mauro G Earl Watford

NY Giants, Dec. 24
QB Matt Barkley
LB Josh Bynes
LB Gabe Martin
TE Troy Niklas
G Earl Watford
WR Chad Williams
DL Xavier Williams

at Seattle, Dec. 31



ROSTER BY POSITION

	•						NFL		
No.	Name	Pos.	College	Ht.	Wt.	Age	Exp.		
			Defensive Line (7)						
95	Rodney Gunter	DL	Delaware State	6-5	305	25	3		
97	Josh Mauro	DL	Stanford	6-6	282	26	4		
90	Robert Nkemdiche	DL	Mississippi	6-4	296	23	2		
98	Corey Peters	DL	Kentucky	6-3	305	29	8		
72	Olsen Pierre	DL	Miami	6-5	293	26	1		
92	Frostee Rucker	DL	USC	6-3	280	34	12		
94	Xavier Williams	DL	Northern Iowa	6-2	309	25	3		
74	Advict Williams	DL		0-2	307	23	3		
54	Bryson Albright	LB	<u>Linebackers (10)</u> Miami (OH)	6-5	235	23	1		
20	Deone Bucannon	\$LB	Washington State	6-1	211	25	4		
57	Josh Bynes	LB	Auburn	6-1	235	28	7		
56	Karlos Dansby	LB	Auburn	6-4	250	36	14		
55	Chandler Jones	LB	Syracuse	6-5	265	27	6		
50	Gabe Martin	LB	Bowling Green	6-2	236	25	2		
96	Kareem Martin	LB	North Carolina	6-6	272	25	4		
43	Haason Reddick	LB	Temple	6-1	235	23	R		
49	Edmond Robinson	LB	Newberry	6-3	245	25	3		
58	Scooby Wright III	LB	Arizona	6-0	240	23	2		
00	coody Wight III	LD		0 0	210	20	_		
28	Justin Bethel	СВ	Cornerbacks (5) Presbyterian	6-0	200	27	6		
42	C.J. Goodwin	CB	California (PA)	6-4	220	27	2		
21	Patrick Peterson	СВ	LSU	6-1	203	27	7		
26	Brandon Williams					25	2		
25 25	Tramon Williams	CB CB	Texas A&M Louisiana Tech	6-0 6-0	200 192	34	∠ 11		
25	Tramon Williams	CB	Louisiana Tech	6-0	192	34	11		
			Safeties (3)						
36	Budda Baker	S	Washington	5-10	195	21	R		
32	Tyrann Mathieu	S	LSU	5-9	186	25	5		
34	Harlan Miller	S	SE Louisiana	6-0	182	23	1		
			Long Snapper (1)						
46	Aaron Brewer	LS	San Diego State	6-5	232	27	6		
			Punter (1)						
2	Andy Lee	Р	Pittsburgh	6-1	185	35	14		
			Kicker (1)						
4	Phil Dawson	K	Texas	5-11	200	42	19		
			Office should be (0)						
	Khalis Dama	-	Offensive Line (9)	, ,	200	0.5	4.0		
64	Khalif Barnes	T	Washington	6-6	320	35	12		
70	Evan Boehm	G/C	Missouri	6-3	310	24	2		
75	Alex Boone	G	Ohio State	6-8	310	30	8		
69	Will Holden	T	Vanderbilt	6-7	312	24	R		
78	Vinston Painter	T/G	Virginia Tech	6-4	318	28	3		
53	A.Q. Shipley	С	Penn State	6-1	307	31	6		
79	Max Tuerk	C	USC	6-5	298	23	2		
71	Earl Watford	G	James Madison	6-3	300	27	5		
73	John Wetzel	Т	Boston College	6-7	328	26	2		
			Tight Ends (4)						
84	Jermaine Gresham	TE	Oklahoma	6-5	260	29	8		
85	Gabe Holmes	TE	Purdue	6-5	255				
87	Troy Niklas	TE	Notre Dame	6-6	270	25	4		
86	Ricky Seals-Jones	TE	Texas A&M	6-5	243	22	R		
			Running Backs (4)						
37	D.J. Foster	RB	Arizona State	6-0	195	24	2		
48	Bronson Hill	RB	Eastern Michigan	5-10	215	24	2		
35	Elijhaa Penny	RB	Idaho	6-2	234	24	1		
33	Kerwynn Williams	RB	Utah State	5-8	198	26	4		
33	Kerwynin williams	ND.		3 0	170	20	-		
10	Joron Proven	WD	Wide Receivers (5)	/ 0	205	27	E		
13	Jaron Brown	WR	Clemson	6-2	205	27	5		
12	John Brown	WR	Pittsburg State	5-11	179	27	4		
11	Larry Fitzgerald	WR	Pittsburgh	6-3	218	34	14		
14	J.J. Nelson	WR	UAB	5-10	160	25	3		
16	Chad Williams	WR	Grambling State	6-1	204	23	R		
			Quarterbacks (3)						
9	Matt Barkley	QB	USC	6-2	227	27	5		
7	Blaine Gabbert	QB	Missouri	6-4	235	28	7		
5	Drew Stanton	QB	Michigan State	6-3	243	33	10		

2017 ARIZONA CARDINALS — HOW THEY WERE BUILT

	DRAFT	TRADES	WAIVERS	FREE AGENTS
2004	Larry Fitzgerald (1)			
2011	Patrick Peterson (1)			
2012	Justin Bethel (6a)			
2013	Tyrann Mathieu (3)	Carson Palmer (Oak)		Jaron Brown (R) Brittan Golden Frostee Rucker Drew Stanton (Ind)
2014	Deone Bucannon (1) Troy Niklas (2) Kareem Martin (3a) John Brown (3b)			Josh Mauro Jared Veldheer (Oak) Kerwynn Williams
2015	D.J. Humphries (1) Markus Golden (2) David Johnson (3) Rodney Gunter (4) J.J. Nelson (5b)			Jermaine Gresham Mike Iupati (SF) Ifeanyi Momah Corey Peters (Atl) Olsen Pierre A.Q. Shipley John Wetzel Xavier Williams (R)
2016	Robert Nkemdiche (1) Brandon Williams (3) Evan Boehm (4) Harlan Miller (6)	Chandler Jones (NE)		Tyvon Branch (KC) Aaron Brewer Daniel Munyer Elijhaa Penny (R) Scooby Wright III Ronald Zamort (R)
2017	Haason Reddick (1) Budda Baker (2) Chad Williams (3) Will Holden (5a) T.J. Logan (5b) Rudy Ford (6)	Adrian Peterson (NO)	C.J. Goodwin (ATL)	Bryson Albright Matt Barkley Khalif Barnes Antoine Bethea Alex Boone Josh Bynes Karlos Dansby (Cin) Phil Dawson (SF) Blaine Gabbert D.J. Foster Bronson Hill Gabe Holmes Andy Lee Gabe Martin Vinston Painter Edmond Robinson Ricky Seals-Jones (R) Max Tuerk Earl Watford Tramon Williams

ARIZONA CARDINALS 2017 DEPTH CHART AS PREPARED BY TEAM'S MEDIA RELATIONS DEPARTMENT

OFFENSE

		OFF	LINSE	
WR	11 Larry Fitzgerald	14 J.J. Nelson	16 Chad Williams	
LT	69 Will Holden	64 Khalif Barnes		
LG	75 Alex Boone	70 Evan Boehm		
С	53 A.Q. Shipley	70 Evan Boehm	79 Max Tuerk	
RG	71 Earl Watford	70 Evan Boehm		
RT	73 John Wetzel	78 Vinston Painter		
TE	87 Troy Niklas	86 Ricky Seals-Jones		
WR	13 Jaron Brown	12 John Brown		
QB	5 Drew Stanton	7 Blaine Gabbert	9 Matt Barkley	
RB	33 Kerwynn Williams	35 Elijhaa Penny	37 D.J. Foster	48 Bronson Hill
TE	84 Jermaine Gresham	85 Gabe Holmes		
		NSE		
DL	97 Josh Mauro	72 Olsen Pierre	94 Xavier Williams	
DL	98 Corey Peters	95 Rodney Gunter		
DL	92 Frostee Rucker	90 Robert Nkemdiche		
SAM	55 Chandler Jones	54 Bryson Albright		
\$LB	20 Deone Bucannon	58 Scooby Wright III	50 Gabe Martin	
ILB	56 Karlos Dansby	57 Josh Bynes	49 Edmond Robinson	
WILL	43 Haason Reddick	96 Kareem Martin		
LCB	21 Patrick Peterson	26 Brandon Williams	42 C.J. Goodwin	
RCB	25 Tramon Williams	28 Justin Bethel		
SS	36 Budda Baker	34 Harlan Miller		
FS	32 Tyrann Mathieu	34 Harlan Miller		
		SPECIA	JUSTS	
K	4 Phil Dawson	33		
Р	2 Andy Lee			
LS	46 Aaron Brewer			
Н	2 Andy Lee			
KR	37 D.J. Foster	14 J.J. Nelson	16 Chad Williams	
PR	21 Patrick Peterson	14 J.J. Nelson	33 Kerwynn Williams	
			•	

NOTE: Rookies are underlined

ARIZONA CARDINALS NUMERIC ROSTER

						NFL		How	2017
No.	Name	Pos.	Ht.	Wt.	Age	Exp.	College	Acquired	GP-GS-DNP-IA
2	Andy Lee	Р	6-1	185	35	14	Pittsburgh	FA-17	15-0-0-0
4	Phil Dawson	K	5-11	200	42	19	Texas	UFA-17 (SF)	15-0-0-0
5	Drew Stanton	QB	6-3	243	33	10	Michigan State	UFA-13 (Ind)	4-3-11-0
7	Blaine Gabbert	QB	6-4	235	28	7	Missouri	FA-17 ` ´	5-5-3-7
9	Matt Barkley	QB	6-2	227	27	5	USC	FA-17	0-0-0-6
11	Larry Fitzgerald	WR	6-3	218	34	14	Pittsburgh	D1-04	15-15-0-0
12	John Brown	WR	5-11	179	27	4	Pittsburg State	D3b-14	9-5-0-6
13	Jaron Brown	WR	6-2	205	27	5	Clemson	FA-13	15-8-0-0
14	J.J. Nelson	WR	5-10	160	25	3	UAB	D5b-15	15-4-0-0
16	Chad Williams	WR	6-1	204	23	R	Grambling	D3-17	6-1-0-9
20	Deone Bucannon	\$LB	6-1	211	25	4	Washington State	D1-14	11-11-0-4
21	Patrick Peterson	CB	6-1	203	27	7	LSU	D1-11	15-15-0-0
25	Tramon Williams	CB	6-0	192	34	11	Louisiana Tech	FA-17	12-8-2-1
26	Brandon Williams	CB	6-0	200	25	2	Texas A&M	D3-16	15-0-0-0
28	Justin Bethel	СВ	6-0	200	27	6	Presbyterian	D6a-12	15-6-0-0
32	Tyrann Mathieu	S	5-9	186	25	5	LSU	D3-13	15-15-0-0
33	Kerwynn Williams	RB	5-8	198	26	4	Utah State	FA-14	15-5-0-0
34	Harlan Miller	S	6-0	182	23	1	SE Louisiana	D6-16	4-0-0-1
35	Elijhaa Penny	RB	6-2	234	24	1	Idaho	FA-16	15-0-0-0
36	Budda Baker	S	5-10	195	21	R	Washington	D2-17	15-6-0-0
37	D.J. Foster	RB	6-0	195	24	2	Arizona State	FA-17	6-0-0-8
42	C.J. Goodwin	CB	6-4	220	27	2	California (PA)	WV-17 (Atl)	1-0-0-1
43	Haason Reddick	LB	6-1	235	23	R	Temple	D1-17	15-3-0-0
46	Aaron Brewer	LS	6-5	232	27	6	San Diego State	FA-16	7-0-0-0
48	Bronson Hill	RB	5-10	215	24	2	Eastern Michigan	FA-17	1-0-1-1
49	Edmond Robinson	LB	6-3	245	25	3	Newberry	FA-17	0-0-0-0
50	Gabe Martin	LB	6-2	236	25	2	Bowling Green	FA-17	2-0-0-2
53	A.Q. Shipley	С	6-1	307	31	6	Penn State	FA-15	15-15-0-0
54	Bryson Albright	LB	6-5	235	23	1	Miami (OH)	FA-17	6-0-0-2
<u>55</u>	Chandler Jones	LB	6-5	265	27	6	Syracuse	TR-16 (NE)	15-15-0-0
56	Karlos Dansby	LB	6-4	250	36	14	Auburn	UFA-17 (Cin)	15-14-0-0
57	Josh Bynes	LB	6-1	235	28	7	Auburn	FA-17	14-1-0-1
58	Scooby Wright III	LB	6-0	240	23	2	Arizona	FA-16	9-0-0-3
64	Khalif Barnes	T	6-6	320	35	12	Washington	FA-17	2-0-0-0
69	Will Holden	T	6-7 6-3	312	24	R	Vanderbilt	D5a-17	7-4-5-3
70	Evan Boehm	G/C		310	24	2	Missouri	D4-16	14-7-1-0
71	Earl Watford	G	6-3	300	27	5	James Madison	FA-17	9-9-0-2
72 73	Olsen Pierre	DL T	6-5	293 328	26 26	1	Miami Boston College	FA-15	13-6-0-2
	John Wetzel	G	6-7			2	9	FA-15	15-10-0-0
75 78	Alex Boone Vinston Painter	T/G	6-8 6-4	310 318	30 28	<u>8</u> 3	Ohio State Virginia Tech	FA-17 FA-17	13-12-0-2 5-0-0-0
76 79	Max Tuerk	C	6-4 6-5	298	23	2	USC	FA-17	1-0-2-4
84	Jermaine Gresham	TE	6-5	260	23 29	8	Oklahoma	FA-17	13-13-0-2
85	Gabe Holmes	TE	6-5	255	26	2	Purdue	FA-13	2-0-0-0
									9-1-0-4
<u>86</u> 87	Ricky Seals-Jones Troy Niklas	TE TE	6-5 6-6	243 270	22 25	R 4	Texas A&M Notre Dame	FA-17 D2-14	14-10-0-1
90	Robert Nkemdiche	DL	6-4	296	23	2	Mississippi	D1-16	11-0-0-4
92	Frostee Rucker	DL	6-3	280	34	12	USC	FA-13	15-15-0-0
94	Xavier Williams	DL	6-2	309	25	3	Northern Iowa	FA-15	11-1-0-4
95	Rodney Gunter	DL	6-5	305	25	3	Delaware State	D4-15	15-3-0-0
96	Kareem Martin	LB	6-6	272	25	4	North Carolina	D3a-14	15-9-0-0
97	Josh Mauro	DL	6-6	282	26	4	Stanford	FA-14	12-7-2-1
98	Corey Peters	DL	6-3	305	29	8	Kentucky	UFA-15 (Atl)	11-11-0-4
, 0				230	-/	0		S. 7. 10 (7th)	

2017 Coaching Staff

Head Coach: Bruce Arians

Assistants: Tom Moore (Asst. Head Coach/Offense), James Bettcher (Defensive Coordinator), Harold Goodwin (Offensive Coordinator), Amos Jones (Special Teams Coordinator), Terry Allen (Bill Bidwill Fellowship/RB's), Anthony Blevins (Coaching Asst./Special Teams), Brentson Buckner (Defensive Line), Mike Chiurco (Defensive Asst./Asst. Defensive Backs), Rick Christophel (Tight Ends), Darryl Drake (Wide Receivers), Larry Foote (Inside Linebackers), Kevin Garver (Asst. Wide Receivers), Steve Heiden (Asst. Special Teams/Asst. Tight Ends), Roger Kingdom (Asst. Strength & Conditioning), Freddie Kitchens (Running Backs), Byron Leftwich (Quarterbacks), Buddy Morris (Strength & Conditioning), Anthony Piroli (Asst. Strength & Conditioning), Tom Pratt (Pass Rush Specialist), Nick Rapone (Defensive Backs), Kevin Ross (Cornerbacks), Bob Sanders (Linebackers), Larry Zierlein (Asst. Offensive Line)



ARIZONA CARDINALS ALPHA ROSTER

NI -	Name	D		10/4	District a	NFL	0-11	
No. 54	Name Albright, Bryson	Pos. LB	Ht. 6-5	Wt. 235	3/15/1994	Exp. 1	College Miami (OH)	Hometown Cincinnati, OH
36	Baker, Budda	S	5-10	195	1/10/1996	R	Washington	Bellevue, WA
9	Barkley, Matt	QB	6-2	227	9/8/1990	5	USC	Santa Ana, CA
64 28	Barnes, Khalif Bethel, Justin	T CB	6-6 6-0	320 200	4/21/1982 6/17/1990	12 6	Washington Presbyterian	San Diego, CA Blythewood, SC
20 70	Boehm, Evan	G/C	6-3	310	8/19/1993	2	Missouri	Lee's Summit, MO
75	Boone, Alex	G	6-8	310	5/4/1987	8	Ohio State	Lakewood, OH
46	Brewer, Aaron	LS	6-5	232	7/5/1990	6	San Diego State	Fullerton, CA
13	Brown, Jaron	WR	6-2	205	1/8/1990	5	Clemson	Cheraw, SC
12 20	Brown, John Bucannon, Deone	WR \$LB	5-11 6-1	179 211	4/3/1990	4	Pittsburg State	Homestead, FL
20 57	Bynes, Josh	LB	6-1	235	8/30/1992 8/24/1989	7	Washington State Auburn	Fairfield, CA Lauderdale Lakes, FL
56	Dansby, Karlos	LB	6-4	250	11/3/1981	14	Auburn	Birmingham, AL
4	Dawson, Phil	K	5-11	200	1/23/1975	19	Texas	Dallas, TX
11	Fitzgerald, Larry	WR	6-3	218	8/31/1983	14	Pittsburgh	Minneapolis, MN
37	Foster, D.J.	RB	6-0	195	11/22/1993	2	Arizona State	Scottsdale, AZ
7 42	Gabbert, Blaine Goodwin, C.J.	QB CB	6-4 6-4	235 220	10/15/1989 2/4/1990	7 2	Missouri California (PA)	Ballwin, MO Wheeling, WV
42 84	Gresham, Jermaine	TE	6-5	260	6/16/1988	8	Oklahoma	Ardmore, OK
95	Gunter, Rodney	DL	6-5	305	1/19/1992	3	Delaware State	Lake Hamilton, FL
48	Hill, Bronson	RB	5-10	215	1/2/1993	2	Eastern Michigan	Grand Rapids, MI
69	Holden, Will	T	6-7	312	9/14/1993	R	Vanderbilt	Green Cove Springs, FL
85 55	Holmes, Gabe	TE LB	6-5 6-5	255 265	3/29/1991	2 6	Purdue	Miramar, FL
2 2	Jones, Chandler Lee, Andv	P LB	6-5 6-1	265 185	2/27/1990 8/11/1982	14	Syracuse Pittsburgh	Endicott, NY Westminster, SC
50	Martin, Gabe	LB	6-2	236	6/5/1992	2	Bowling Green	Grand Blanc, MI
96	Martin, Kareem	LB	6-6	272	2/19/1992	4	North Carolina	Roanoke Rapids, NC
32	Mathieu, Tyrann	S	5-9	186	5/13/1992	5	LSU	New Orleans, LA
97	Mauro, Josh	DL	6-6	282	2/17/1991	4	Stanford	Hurst, TX
34 14	Miller, Harlan Nelson, J.J.	S WR	6-0 5-10	182 160	6/20/1994 4/24/1992	<u>1</u> 3	SE Louisiana UAB	Kentwood, LA Midfield, AL
37	Niklas, Troy	TE	6-6	270	9/18/1992	4	Notre Dame	Fullerton, CA
90	Nkemdiche, Robert	DL	6-4	296	9/19/1994	2	Mississippi	Loganville, GA
78	Painter, Vinston	T/G	6-4	318	10/11/1989	3	Virginia Tech	Norfolk, VA
35	Penny, Elijhaa	RB	6-2	234	8/17/1993	1	Idaho	Lakewood, CA
98	Peters, Corey	DL	6-3	305	6/8/1988	8	Kentucky	Louisville, KY
21 72	Peterson, Patrick Pierre, Olsen	CB DL	6-1 6-5	203 293	7/11/1990 8/27/1991	7 1	LSU Miami	Pompano Beach, FL Rahway, NJ
13	Reddick, Haason	LB	6-1	235	9/22/1994	R	Temple	Camden, NJ
19	Robinson, Edmond	LB	6-3	245	2/23/1992	3	Newberry	Wadmalaw Island, SC
92	Rucker, Frostee	DL	6-3	280	9/14/1983	12	USC	Tustin, CA
36	Seals-Jones, Ricky	TE	6-5	243	3/15/1995	R	Texas A&M	Sealy, TX
53 5	Shipley, A.Q. Stanton, Drew	C QB	6-1 6-3	307 243	5/22/1986	6 10	Penn State	Moon Township, PA
3 79	Tuerk, Max	С	6-5	298	5/7/1984 1/27/1994	2	Michigan State USC	Farmington Hills, MI Trabuco Canyon, CA
71	Watford, Earl	G	6-3	300	6/24/1990	5	James Madison	Philadelphia, PA
73	Wetzel, John	T	6-7	328	7/18/1991	2	Boston College	Pittsburgh, PA
26	Williams, Brandon	CB	6-0	200	9/9/1992	2	Texas A&M	Brookshire, TX
16	Williams, Chad	WR RB	6-1	204 198	10/19/1994	R	Grambling State	Baton Rouge, LA
33 25	Williams, Kerwynn Williams, Tramon	CB	5-8 6-0	190	6/9/1991 3/16/1983	<u>4</u> 11	Utah State Louisiana Tech	Las Vegas, NV Houma, LA
94	Williams, Xavier	DL	6-2	309	1/18/1992	3	Northern Iowa	Kansas City, MO
8	Wright III, Scooby	LB	6-0	240	8/28/1994	2	Arizona	Windsor, CA
					Injured Reserv			
о.	Name	Pos.	Ht.	Wt.	Birthdate	NFL Exp.	College	Injury/Date Listed
1	Bethea, Antoine	S	5-11	206	7/27/1984	12	Howard	Pectoral/December 26
27	Branch, Tyvon	S	6-0	210	12/11/1986	10	Connecticut	Knee/November 13
30	Ford, Rudy	S/CB	6-0	204	11/1/1994	R	Auburn	Knee/December 7
0	Golden, Brittan	WR	5-11	186	7/20/1988	4	West Texas A&M	Arm/December 19
14 74	Golden, Markus Humphries, D.J.	LB T	6-3 6-5	260 307	3/13/1991	3	Missouri Florida	Knee/October 2 Knee/November 13
'4 '6	lupati, Mike	G	6-5 6-5	307	12/28/1993 5/12/1987	3 8	Idaho	Tricep/September 30
1	Johnson, David	RB	6-1	224	12/16/1991	3	Northern Iowa	Wrist/September 12
2	Logan, T.J.	RB	5-10	195	9/3/1994	R	North Carolina	Wrist/September 4
0	Momah, Ifeanyi	TE	6-7	255	10/23/1989	3	Boston College	Ankle/November 13
2			6-1				Colorado	Toe/November 6
3	Munyer, Daniel Palmer, Carson	C OB		305 235	3/4/1992 12/27/1979	1 15		Arm/October 26
	Munyer, Daniel Palmer, Carson Peterson, Adrian	C QB RB	6-5 6-1	235 220	12/27/1979	1 15 11	USC Oklahoma	Arm/October 26 Neck/December 15
23	Palmer, Carson Peterson, Adrian Veldheer, Jared	QB RB T	6-5 6-1 6-8	235 220 321	12/27/1979 3/21/1985 6/14/1987	15 11 8	USC Oklahoma Hillsdale	Neck/December 15 Ankle/December 12
23	Palmer, Carson Peterson, Adrian	QB RB	6-5 6-1	235 220	12/27/1979 3/21/1985	15 11	USC Oklahoma	Neck/December 15
23	Palmer, Carson Peterson, Adrian Veldheer, Jared	QB RB T	6-5 6-1 6-8	235 220 321	12/27/1979 3/21/1985 6/14/1987	15 11 8 1	USC Oklahoma Hillsdale	Neck/December 15 Ankle/December 12
23 68 29	Palmer, Carson Peterson, Adrian Veldheer, Jared Zamort, Ronald	QB RB T CB	6-5 6-1 6-8 5-10	235 220 321 174	12/27/1979 3/21/1985 6/14/1987 11/10/1991 Practice Squac	15 11 8 1 NFL	USC Oklahoma Hillsdale Western Michigan	Neck/December 15 Ankle/December 12 Knee/August 1
23 8 29	Palmer, Carson Peterson, Adrian Veldheer, Jared	QB RB T	6-5 6-1 6-8	235 220 321	12/27/1979 3/21/1985 6/14/1987 11/10/1991	15 11 8 1	USC Oklahoma Hillsdale	Neck/December 15 Ankle/December 12
23 88 29 lo.	Palmer, Carson Peterson, Adrian Veldheer, Jared Zamort, Ronald Name Anau, Peli Carter, Jarell	QB RB T CB	6-5 6-1 6-8 5-10 Ht. 6-3 5-10	235 220 321 174 Wt. 282 196	12/27/1979 3/21/1985 6/14/1987 11/10/1991 Practice Squad Birthdate 10/26/1993 8/7/1995	15 11 8 1 NFL Exp.	USC Oklahoma Hillsdale Western Michigan College Northern Arizona Trinity International	Neck/December 15 Ankle/December 12 Knee/August 1 Hometown Phoenix, AZ Houston, TX
23 58 29 lo. 53 39	Palmer, Carson Peterson, Adrian Veldheer, Jared Zamort, Ronald Name Anau, Peli Carter, Jarell Dillon, K.J.	QB RB T CB	6-5 6-1 6-8 5-10 Ht. 6-3 5-10 6-1	235 220 321 174 Wt. 282 196 205	12/27/1979 3/21/1985 6/14/1987 11/10/1991 Practice Squace Birthdate 10/26/1993 8/7/1995 5/11/1994	15 11 8 1 NFL Exp. R R 2	USC Oklahoma Hillsdale Western Michigan College Northern Arizona Trinity International West Virginia	Neck/December 15 Ankle/December 12 Knee/August 1 Hometown Phoenix, AZ Houston, TX Miami, FL
13 18 19 10. 13 17	Palmer, Carson Peterson, Adrian Veldheer, Jared Zamort, Ronald Name Anau, Peli Carter, Jarell Dillon, K.J. Dora, Vontarrius	QB RB T CB Pos.	6-5 6-1 6-8 5-10 Ht. 6-3 5-10 6-1 6-4	235 220 321 174 Wt. 282 196 205 256	12/27/1979 3/21/1985 6/14/1987 11/10/1991 Practice Squace Birthdate 10/26/1993 8/7/1995 5/11/1994 9/7/1992	15 11 8 1 NFL Exp. R R 2	USC Oklahoma Hillsdale Western Michigan College Northern Arizona Trinity International West Virginia Louisiana Tech	Neck/December 15 Ankle/December 12 Knee/August 1 Hometown Phoenix, AZ Houston, TX Miami, FL West Point, MS
23 58 29 lo. 53 39 17 59	Palmer, Carson Peterson, Adrian Veldheer, Jared Zamort, Ronald Name Anau, Peli Carter, Jarell Dillon, K.J. Dora, Vontarrius Okine, Earl	Pos. DL CB S LB LB	6-5 6-1 6-8 5-10 Ht. 6-3 5-10 6-1 6-4 6-6	235 220 321 174 Wt. 282 196 205 256 262	12/27/1979 3/21/1985 6/14/1987 11/10/1991 Practice Squac Birthdate 10/26/1993 8/7/1995 5/11/1994 9/7/1992 1/4/1990	15 11 8 1 NFL Exp. R R 2 1	USC Oklahoma Hillsdale Western Michigan College Northern Arizona Trinity International West Virginia Louisiana Tech Florida	Neck/December 15 Ankle/December 12 Knee/August 1 Hometown Phoenix, AZ Houston, TX Miami, FL West Point, MS Gainesville, FL
23 58 29 Io. 53 39 47 59 91	Palmer, Carson Peterson, Adrian Veldheer, Jared Zamort, Ronald Name Anau, Peli Carter, Jarell Dillon, K.J. Dora, Vontarrius Okine, Earl Ross, Rashad	QB RB T CB Pos. DL CB S LB LB	6-5 6-1 6-8 5-10 Ht. 6-3 5-10 6-1 6-4 6-6 6-0	235 220 321 174 Wt. 282 196 205 256 262 180	12/27/1979 3/21/1987 3/21/1985 6/14/1987 11/10/1991 Practice Squace Birthdate 10/26/1993 8/7/1995 5/11/1994 9/7/1992 1/4/1990 2/2/1990	15 11 8 1 NFL Exp. R R 2 1 2 4	USC Oklahoma Hillsdale Western Michigan College Northern Arizona Trinity International West Virginia Louisiana Tech Florida Arizona State	Neck/December 15 Ankle/December 12 Knee/August 1 Hometown Phoenix, AZ Houston, TX Miami, FL West Point, MS Gainesville, FL Vallejo, CA
23 58 29 lo. 53 39 47 59 117	Palmer, Carson Peterson, Adrian Veldheer, Jared Zamort, Ronald Name Anau, Peli Carter, Jarell Dillon, K.J. Dora, Vontarrius Okine, Earl	Pos. DL CB S LB LB	6-5 6-1 6-8 5-10 Ht. 6-3 5-10 6-1 6-4 6-6	235 220 321 174 Wt. 282 196 205 256 262	12/27/1979 3/21/1985 6/14/1987 11/10/1991 Practice Squac Birthdate 10/26/1993 8/7/1995 5/11/1994 9/7/1992 1/4/1990	15 11 8 1 NFL Exp. R R 2 1	USC Oklahoma Hillsdale Western Michigan College Northern Arizona Trinity International West Virginia Louisiana Tech Florida	Neck/December 15 Ankle/December 12 Knee/August 1 Hometown Phoenix, AZ Houston, TX Miami, FL West Point, MS Gainesville, FL
10. 10. 10. 10. 10. 10. 10. 10. 10. 10.	Palmer, Carson Peterson, Adrian Veldheer, Jared Zamort, Ronald Name Anau, Peli Carter, Jarell Dillon, K.J. Dora, Vontarrius Okine, Earl Ross, Rashad Russell, Alonzo	Pos. DL CB S LB LB WR WR	6-5 6-1 6-8 5-10 Ht. 6-3 5-10 6-1 6-4 6-6 6-0 6-4	235 220 321 174 Wt. 282 196 205 256 262 180 210	12/27/1979 3/21/1985 6/14/1987 11/10/1991 Practice Squace Birthdate 10/26/1993 8/7/1995 5/11/1994 9/7/1992 1/4/1990 9/29/1992	15 11 8 1 NFL Exp. R R 2 1 2 4 1	USC Oklahoma Hillsdale Western Michigan College Northern Arizona Trinity International West Virginia Louisiana Tech Florida Arizona State Toledo	Neck/December 15 Ankle/December 12 Knee/August 1 Hometown Phoenix, AZ Houston, TX Miami, FL West Point, MS Gainesville, FL Vallejo, CA Washington, DC
10. 10. 10. 10. 10. 10. 10. 10. 10. 10.	Palmer, Carson Peterson, Adrian Veldheer, Jared Zamort, Ronald Name Anau, Peli Carter, Jarell Dillon, K.J. Dora, Vontarrius Okine, Earl Ross, Rashad Russell, Alonzo Tasini, Pasoni	QB RB T CB Pos. DL CB S LB LB WR WR DL	6-5 6-1 6-8 5-10 Ht. 6-3 5-10 6-1 6-4 6-6 6-0 6-4 6-3 5-8	235 220 321 174 Wt. 282 196 205 256 262 180 210 307 209	12/27/1979 3/21/1985 6/14/1987 11/10/1991 Practice Squace Birthdate 10/26/1993 8/7/1995 5/11/1994 9/7/1992 1/4/1990 2/2/1990 9/29/1992 5/31/1993	15 11 8 1 NFL Exp. R R 2 1 2 4 1 R R R	USC Oklahoma Hillsdale Western Michigan College Northern Arizona Trinity International West Virginia Louisiana Tech Florida Arizona State Toledo Utah Towson	Neck/December 15 Ankle/December 12 Knee/August 1 Hometown Phoenix, AZ Houston, TX Miami, FL West Point, MS Gainesville, FL Vallejo, CA Washington, DC Wailuku, HI
23 68 29 lo. 53 33 91 17 15 55 55 38	Palmer, Carson Peterson, Adrian Veldheer, Jared Zamort, Ronald Name Anau, Peli Carter, Jarell Dillon, K.J. Dora, Vontarrius Okine, Earl Ross, Rashad Russell, Alonzo Tasini, Pasoni Victor, Darius	Pos. Pos. CB S LB WR WR DL RB	6-5 6-1 6-8 5-10 Ht. 6-3 5-10 6-1 6-4 6-6 6-0 6-4 6-3 5-8	235 220 321 174 Wt. 282 196 205 256 262 180 210 307 209 Practice	12/27/1979 3/21/1987 3/21/1985 6/14/1987 11/10/1991 Practice Squace Birthdate 10/26/1993 8/7/1995 5/11/1994 9/7/1992 1/4/1990 2/2/1990 9/29/1992 5/31/1993 3/18/1994 Squad/Injurece	15 11 8 1 NFL Exp. R R 2 1 2 4 1 R R R	USC Oklahoma Hillsdale Western Michigan College Northern Arizona Trinity International West Virginia Louisiana Tech Florida Arizona State Toledo Utah Towson	Neck/December 15 Ankle/December 12 Knee/August 1 Hometown Phoenix, AZ Houston, TX Miami, FL West Point, MS Gainesville, FL Vallejo, CA Washington, DC Wailuku, HI Hyattsville, MD
3 23 68 29 Jo. 63 339 47 759 91 17 15 65 38	Palmer, Carson Peterson, Adrian Veldheer, Jared Zamort, Ronald Name Anau, Peli Carter, Jarell Dillon, K.J. Dora, Vontarrius Okine, Earl Ross, Rashad Russell, Alonzo Tasini, Pasoni	QB RB T CB Pos. DL CB S LB LB WR WR DL	6-5 6-1 6-8 5-10 Ht. 6-3 5-10 6-1 6-4 6-6 6-0 6-4 6-3 5-8	235 220 321 174 Wt. 282 196 205 256 262 180 210 307 209	12/27/1979 3/21/1985 6/14/1987 11/10/1991 Practice Squace Birthdate 10/26/1993 8/7/1995 5/11/1994 9/7/1992 1/4/1990 2/2/1990 9/29/1992 5/31/1993 3/18/1994	15 11 8 1 NFL Exp. R R 2 1 2 4 1 R R R	USC Oklahoma Hillsdale Western Michigan College Northern Arizona Trinity International West Virginia Louisiana Tech Florida Arizona State Toledo Utah Towson	Neck/December 15 Ankle/December 12 Knee/August 1 Hometown Phoenix, AZ Houston, TX Miami, FL West Point, MS Gainesville, FL Vallejo, CA Washington, DC Wailuku, HI

2017 NFL STANDINGS AND SCHEDULE

Wk 17	DAL	at Phi	at NYG	WAS	Wk 17	H	GB	at Det	at Min	Wk 17	at TB	at Atl	CAR	NO	Wk 17	SF	AZ	at Sea	at LAR	Wk 17	ΓΑΝ	at Mia	BUF	at NE	Wk 17	CLE	CIN	at Bal	at Pit	Wk 17	at Ten	JAC	at Ind	HOO	Wk 17	at Den	OAK	at LAC	KC
Wk 16	OAK	SEA	DEN	at AZ	Wk 16	at GB	at Cin	Z Σ	CLE	Wk 16	ATL	<u>18</u>	at NO	at Car	Wk 16	at Ten	at Dal	NYG	JAC	Wk 16	BUF	at NE	at KC	LAC	Wk 16	at Hou	QN	DET	at Chi	Wk 16	at SF	LAR	PIT	at Bal	Wk 16	MIA	at NYJ	at Phi	at Was
Wk 15	at NYG	at Oak	AZ	HI	Wk 15	CIN	핑	at Car	at Det	Wk 15	NYJ	GB	at TB	ATL	Wk 15	at Sea	LAR	at Was	TEN	Wk 15	at Pit	MIA	at Buf	at NO	Wk 15	NE	at Cle	at Min	BAL	Wk 15	HOU	at SF	at Jac	DEN	Wk 15	LAC	at KC	DAL	at Ind
Wk 14	at LAR	at NYG	at LAC	DAL	Wk 14	at Car	at TB	at Cle	at Cin	Wk 14	at Atl	Σ	ON N	DET	Wk 14	PHI	at Jac	TEN	at Hou	Wk 14	at Mia	IND	밀	at Den	Wk 14	BAL	at Pit	H	В	Wk 14	SEA	at AZ	SF	at Buf	Wk 14	OAK	WAS	at KC	N
Wk 13	at Sea	WAS	at Dal	at Oak	Wk 13	at Atl	at Bal	18	SF	Wk 13	CAR	at NO	ZΙΣ	at GB	Wk 13	at AZ	PH	LAR	at Chi	Wk 13	at Buf	NE	DEN	<u>K</u>	Wk 13	at Cin	DET	PIT	at LAC	Wk 13	<u>N</u>	HON	at Ten	at Jac	Wk 13	at NYJ	CLE	NYG	at Mia
Wk 12	핑	LAC	NYG	at Was	Wk 12	at Det	NΕ	at Pit	at Phi	Wk 12	at LAR	at NYJ	<u>1</u> B	at Atl	Wk 12	N N	at SF	JAC	SEA	Wk 12	MIA	at KC	at NE	CAR	Wk 12	<u>GB</u>	НОП	CLE	at Cin	Wk 12	at AZ	at Ind	at Bal	TEN	Wk 12	BUF	at Dal	DEN	at Oak
Wk 11	at Dal	H	at NO	Σ	Wk 11	LAR	at Chi	BAL	DET	Wk 11	WAS	(BYE)	at Sea	at Mia	Wk 11	at Min	ATL	at Hou	(BYE)	Wk 11	at Oak	at LAC	TB	(BYE)	Wk 11	TEN	at GB	at Den	JAC	Wk 11	at Cle	at Pit	ΑZ	(BYE)	Wk 11	at NYG	BUF	NE	CIN
Wk 10	(BYE)	at Atl	NΕ	at SF	Wk 10	at Was	CLE												NYG							at Ind	(BYE)	at Ten	at Det	Wk 10	IAC	CIN	at LAR	PIT	Wk 10	(BYE)	at Jac	(BYE)	NE
Wk 9	DEN	외	at Sea	LAR	Wk 9	(BYE)	at GB		(BYE)										AZ							(BYE)					CIN	BAL	IND	at Hou	Wk 9	at Dal	(BYE)	at Mia	at Phi
Wk 8	7	ıt Was	Dal	(BYE)	Wk 8	at Cle	PIT	(BYE)	at NO	Wk 8									at Phi							at Det	MIA	<u>N</u>	NΕ	Wk 8	(BYE)	(BYE)	at Sea		Wk 8	DEN	at NE	at Buf	at KC
Wk 7	WAS	at SF	at Phi	SEA	Wk 7														DAL																Wk 7	at Oak	DEN	낈	at LAC
Wk 6	at Car	(BYE)	SF	ıt Den	Wk 6		at NO												at Was							at KC				Wk 6							at Oak	LAC	NYG
Wk 5	AZ	GB					CAR																			JAC									Wk 5	at Hou			
Wk 4	at LAC	LAR	at KC	at TB	Wk 4					Wk 4	١.			NYG			IND		~		CAR	 1		JAC	Wk 4	=1		at Cle		Wk 4	at NYJ	-	TEN	at Sea		WAS		at Den	OAK
		at AZ	OAK	at Phi	Wk3	<u>TB</u>	ATL <u>a</u>	CIN	PIT	~	at Car a	NO NO	at Det		Wk3		at Ten	DAL	LAR	Wk3	HOU		at NYJ	MIA	Wk3	at Chi 🔞		at GB	at Ind	Wk3	BAL	SEA a	at NE	CLE		at LAC		at Was a	
		at Den	at LAR	DET	Wk2	at Pit	at NYG	at Atl	at TB	Wk2 \	NE 9	BUF	GB		~		SF	at Ind	at Sea	Wk 2	at NO		at LAC a	at Oak	Wk2			HOU	at Bal a	Wk 2	TEN	at Jac	at Cin	AZ	Wk 2	PHI		NY.) a	DAL a
	S	NYG a	PHI <u>a</u>	at Dal	Wk 1	ON	AZ a	SEA S	ATL	Wk 1	at Min	at SF	at Chi	*(BYE)	Wk1		at GB	at Det		Wk1	KC 3		*(BYE) <u>a</u>	at Bufa	Wk1		- I	BAL	PIT		at Hou	OAK §	JAC	at LAR	Wk 1	at NE	at Den	at Ten	LAC
Conf \		9-5	9-9	0-11 a	Conf \	9-2	7-4	9-9	1-10	Conf \	8-3 a	7-4	8-3	2-9 *	Conf \		7-4 8	2-3 a	2-9	Conf \	9-2			5-6 a	Conf \		7-4 <u>a</u>	9-9	0-11	Conf \		7-4	3-8	2-9 a	Conf \	7-4		5-6 <u>a</u>	4-7
Div	2-0	4-1	1-4	0-5	Div	4-1	4-1	2-3	0-5	Div	4-1	3-2	3-2	0-5	Div	4-1	4-1	2-3	0-5	Div	4-1	2-3	2-3	2-3	Div	2-0	3-2	2-3	0-5	Div	4-1	4-1	1-4	1-4	Div (4-1	2-3	2-3	2-3
-	0	0	0	0	F	0	0	0	0	⊢	0	0	0	0	⊢	0	0	0	0	⊢	0	0	0	0	F	0	0	0	0	F	0	0	0	0	⊢	0	0	0	0
7	7	7	∞	13	_	3	7	∞	10	-	4	4	9	11	-	4	9	∞	10	_	m	7	6	10	_	m	9	6	15	_	. 5	7	11	12	-	9	7	6	10
3	13	∞	7	2	>	12	∞	7	2	>	11	11	6	4	>	11	6	7	5	3	12	∞	9	2	3	12	6	9	0	3	10	∞	4	3	3	6	∞	9	2
NFC EAST	Philadelphia	Dallas	Washington	NY Giants	NFC NORTH	Minnesota	Detroit	Green Bay	Chicago	NFC SOUTH	New Orleans	Carolina	Atlanta	Tampa Bay	NFC WEST	LA Rams	Seattle	Arizona	San Francisco	AFC EAST	New England	Buffalo	Miami	NY Jets	AFC NORTH	Pittsburgh	Baltimore	Cincinnati	Cleveland	AFC SOUTH	Jacksonville	Tennessee	Houston	Indianapolis	AFC WEST	Kansas City	LA Chargers	Oakland	Denver

Bolded and Underlined Opponent - win * played in Week 11