

# NEWS RELEASE

ONE COWBOYS WAY 🛧 FRISCO, TEXAS 75034 🛧 P:972.497.4959 ★ WWW.DALLASCOWBOYS.COM

REGULAR SEASON GAME #15 SUNDAY, DECEMBER 24, 2017 DALLAS COWBOYS VS SEATTLE SEAHAWKS AT&T STADIUM - 3:25 P.M. (CST)

# **PUBLIC RELATIONS CONTACTS**

Rich Dalrymple		rdalrymple@dallascow	
Scott Agulnek	972-497-4956	sagulnek@dallascow	boys.net
Joe Trahan		jtrahan@dallascow	
		. dabbruzese@dallascow	
Emily Robbins	972-497-4359	erobbins@dallascow	boys.net
Whitney Faulkner	972-497-4955	wfaulkner@dallascow	boys.net
Cameron Kelly	972-497-4252	ckelly@dallascow	boys.net

# QUICK FACTS:

Dallas Cowboys (8-6)

VS

SEATTLE SEAHAWKS (8-6)

#### Series Record:

Dallas leads the series 10-7

#### Last Meeting:

Seattle 13, @ Dallas 12, Nov. 1, 2015

# Last Meeting in Dallas:

Seattle 13, Dallas 12, Nov. 1, 2015

Last Cowboys Win: Dallas 30, @ Seattle 23, Oct. 12, 2014

#### Series Streak:

Dallas has won four of the last six.

# RADIO & TELEVISION

## **RADIO**

KRLD-FM - 105.3 The Fan

Play-by-Play: Brad Sham Analyst: Babe Laufenberg Sideline Reporter: Kristi Scales

Tune into 105.3 The Fan for pregame and postgame coverage before and after every Dallas Cowboys game.

# KMVK-FM 107.5 Mega (Spanish)

villalipa Analyst: Luis Perez Sideline Reporter: Carlos Nava Play-by-Play: Victor Villalba

Compass Media Network (National) Play-by-Play: Kevin Ray Analyst: Danny White

TELEVISION FOX Sports - KDFW FOX 4 in Dallas/Fort Worth Play-by-Play: Joe Buck

Analyst: Troy Aikman

Sideline Reporter: Erin Andrews

Cowboys Special Edition KTVT CBS11 in Dallas/Ft. Worth 11:00 p.m. Saturday night

The Jason Garrett Show KTVT CBS11 in Dallas/Ft. Worth Saturdays at 11:30 p.m.

Dallas Cowboys Postgame Show KTVT CBS11 in Dallas/Ft. Worth 11:00 p.m. following every Cowboys game

Cowboys OT TXA 21 in Dallas/Ft. Worth 7:00 p.m. Game days

Somos Cowboys Telemundo 39 in Dallas/Ft. Worth Saturday 10:30 p.m.

# 2017 COWBOYS MEDIA GUIDE

Visit the Dallas Cowboys media portal for updated schedules, game notes, game books, flip cards, etc: http://media.dallascowboys.com. To download the Dallas Cowboys 2017 Media Guide in PDF form, go to the following link: http://www.dallascowboys.com/sites/dal-lascowboys.com/files/2017\_dallas\_cowboys\_media\_guide.pdf.

# COWBOYS & SEAHAWKS

- The Cowboys hold a 6-3 overall record when facing the Seahawks in Dallas, including winning three of the last four at home.
- Seven of the 17 contests have been decided by a touchdownor-less, while six of the games have been decided by three-ormore touchdowns.
- Dallas' come-from-behind win at Seattle (12/6/04) marked the first time in club history that a Dallas team scored two touchdowns in the final two minutes of regulation to win a game.
- There has been one playoff game between the two teams a 2006 Wild Card Game. It was played in Seattle and came down to the fourth quarter as Seattle held on to win 21-20.

# A Cowboys Win Would:

- Up Dallas' win streak to four games the longest streak since an 11-game win streak in 2016.
- Close out the Cowboys 2017 record against the NFC West at 3-1, and 102-72 overall.
- Improve Dallas' record in the NFC to 7-4.

# THIS WEEK'S SCHEDULE

Tuesday, Dec. 19

4:00 p.m. Locker room open

Wednesday, Dec. 20

10:35 a.m. Coach Garrett press conference

11:15 a.m. Practice - first portion open to local media

Coach Carroll conference call 12:30 p.m.

1:45 p.m. Locker room open

Thursday, Dec. 21

10:35 a.m. Coach Garrett press conference

11:15 a.m. Practice - first portion open to local media

1:20 p.m. Coordinators available 1:35 p.m. Locker room open

Friday, Dec. 22

10:35 a.m. Coach Garrett press conference

11:25 a.m. Practice - first portion open to local media

12:45 p.m. Locker room open

Saturday, Dec. 23

Player meetings - no access

Sunday, Dec. 24

Kickoff vs. Seattle 3:25 p.m.

# ★ JERRY JONES ★ Owner/President/General Manager, 1989-Present 2017 Pro Football Hall of Fame Inductee

Recognized around the NFL as one of his era's most influential and passionate owners, Jerry Jones was selected for induction to the Pro Football Hall of Fame as a contributor in February of 2017 and completed his trek to Canton with the unveiling of his Hall of Fame bust and induction ceremony on August 5, 2017.

Fame bust and induction ceremony on August 5, 2017.

In addition to becoming the first NFL owner to lead his franchise to three Super Bowl titles (1992, 93 and 95) in a four year period of time, Jones' efforts in the areas of sports marketing, promotion, stadium development, and network television negotiations created a lasting imprint on the landscape of the NFL and the American sports culture.

Since his purchase of the Cowboys in 1989, the team has won 10 division titles, while advancing to the postseason 14 times

and reaching the NFC Championship game four times.

As Dallas' general manager, Jones has overseen personnel efforts that include the acquisition of 47 different players who have combined for a collective total of 142 Pro Bowl appearances. Six Cowboys players from Jones' tenure of ownership have been inducted into the Pro Football Hall of Fame -- Troy Aikman, Michael Irvin, Emmitt Smith, Deion Sanders, Larry Allen and Charles Haley - while Jones has served as the presenter for three of those men: Irvin, Smith and Allen.

The lasting landmarks to Jones' legacy of promoting and protecting the future of the sport of football can be seen in the conception and construction of AT&T Stadium in Arlington, Texas and The Star in Frisco, Texas. The stadium, which opened in 2009, has a capacity of over 100,000 and is the largest and most technologically sound indoor/outdoor stadium in the world. The Star, which serves as the world training headquarters for the Dallas Cowboys, is a state-of-the-art venue that enjoys a first-of-its-kind partnership with its surrounding community in Frisco, Texas, and the young men and women who compete in athletics at the high school and youth sports levels.

On the league level, Jones has served lengthy stints on nearly every significant NFL ownership committee, including the Competition Committee, the Broadcast Committee, the Management Council's Executive Committee, the Health and Safety Advisory Committee, and he is currently the chairman of the NFL Network and Pro Football Hall of Fame Committees.

Born on October 13, 1942, Jones' connections to the game of football go back to his playing days at North Little Rock High School. He then earned a scholarship to play at the University of Arkansas where he was a co-captain of the 1964 Razorbacks' national championship team.

Jones, who became the 15th NFL owner to be selected for induction into the Hall of Fame, is the only man in football history to both play for a collegiate national championship football team and own a Super Bowl winning club.

Jones was born on Oct. 13, 1942 in Los Angeles, Calif.

#### JONES' ACCOMPLISHMENTS:

- ★ Super Bowl XXVII, XXVIII and XXX Titles
- ★ A collective total of more than 100 years served on
- ★ 15 different NFL ownership committees (1989-present)
- ★ Opening of AT&T Stadium in Arlington, TX (2009)
- ★ Sports Executive of the Year, SBJ (2009)
- \* AT&T Stadium, SBJ's Sports Facility of the Year (2009)

- ★ NFL Executive of the Year, PFWA (2014)
- ★ Opening of The Star in Frisco, TX (2016)
- ★ Lifetime Achievement Award Winner, SBJ (2017)
- ★ Partnership with Salvation Army (1997-present)





# Round Up





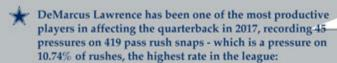


A look at this week's top storylines

DALLAS COWBOYS (8-6) VS. SEATTLE SEAHAWKS (8-6) SUNDAY, DEC. 24, 2017 3:25 P.M. CST

# Player Spotlight

# **DEMARCUS LAWRENCE**



Player	Pass Rush	Pressures	Pressure%	Sacks	Sack %
DeMarcus Lawrence	419	45	10.74%	13.5	3.22%
Jabaal Sheard	387	39	10.08%	5.5	1.42%
Melvin Ingram	428	38	8.88%	10	2.34%
Shaquil Barrett	256	22	8.59%	4	1.56%
Aaron Donald	443	37	8.35%	11	2.48%
Sheldon Rankins	321	26	8.10%	1	0.31%
Trey Flowers	384	31	8.07%	6.5	1.69%
Ryan Kerrigan	364	29	7.97%	9	2.47%
Justin Houston	383	30	7.83%	9.5	2.48%
Fletcher Cox	361	28	7.76%	5.5	1.52%



Lawrence ranks third in the league with 13.5 sacks so far in 2017. His sack total is the sixth-highest single-season total in Cowboys history.



Lawrence had at least one sack in the first seven games of 2017, becoming the seventh NFL player - second Cowboy (DeMarcus Ware, 2008) - to post a sack in the team's first seven games since sacks became an official stat in 1982.





Punter Chris Jones has been stellar in preventing opposing teams from returning punts in 2017, and with zero punt return yards by Oakland in last week's game, Jones has held opponents to zero punt return yards-or-less in eight games this season.

The Cowboys have been able to generate quick scores by utilizing big plays on offense and capitalizing on takeaways in 2017, scoring seven touchdowns and 48 points on drives of less than four plays, which is tied for eighth league-wide. The Seahawks have struggled with limiting quick scoring drives in 2017, allowing eight touchdowns and 56 points to opposing offenses on drives of four plays-or-less., ranking 29th in the league.

The Dallas offense has been one of the best in blitz passing situations in 2017, registering the third-highest passer rating (108.8) with the fifth-most touchdowns (nine) and two interceptions against the blitz.

The Cowboys racked up 148 yards on offense in the first quarter against the Raiders, their highest first quarter total in 2017 and tied for the 13th-most league-wide.

# 2017 RANKINGS AND UPCOMING MILESTONES

With the 2017 season in its home stretch, the following information pertains to the most current team rankings, upcoming milestones last week's notes and page location in the release for the remainder of the information:

2017 DALLAS COWBOYS CURRENT TEAM RANKINGS:

\* The Dallas rushing attack ranks third in the NFL with an average of 136.6 rushing yards-per-game. The Cowboys are also tops in the league with 114 rushing first downs and are second with 18 rushing touchdowns. (RUSHING TO THE TOP - page 15).

\* The Cowboys have 54 big-play runs of 10-or-more yards to tie for fourth in the league. Dallas also has 11 rushes of 20+ yards to place eighth (RUSHING TO THE TOP - page 15).

\* The Dallas offense boasts 25 drives of five-or-more minutes - tied for third in the NFL in 2017. The unit also has posted the most touchdowns (13) and second-most points (104) during drives of five-or-more minutes (DRIVE FOR FIVE - page 15).

\* The Cowboys offense has racked up 26 total drives of 10 plays-or-more - tied for ninth in the NFL. Additionally, the unit's 13 touchdowns on those drives are tied for the league lead, while their 110 total points are third (TEN PLAYS-OR-MORE - page 15).

\* Dallas' offense has scored on 57 of its 149 drives for a 38.3% scoring efficency rate to place ninth in the NFL while boasting the fourth-highest touchdown efficiency rate (26.2%) and the fifth-most touchdown drives (39) (FINISHING DRIVES WITH SCORES - page 15).

\* The Cowboys have the fourth-highest red zone touchdown effeciency rate in the NFL (63.3), while their 31 touchdowns in the red zone are fourth and 247 total points rank seventh (RED ALERT - page 15).

\* Dallas' offense is fifth in the league with a 43.4 third down percentage (76-of-175) (THIRD-AND-NO PROBLEM - page 15).

\* In kick coverage, Dallas is limiting its opponents to a league-low 3.9 punt return average. On kickoffs, the unit is third in the NFL against opponents with an average team drive start of 23.5.

2017 DALLAS COWBOYS CURRENT INDIVIDUAL RANKINGS:

QB Dak Prescott is tied for 10th in the NFL in passing touchdowns (21) (DAKOTA THE DUDE - page 10).

Prescott's six rushing touchdowns are the most by a quarterback in the NFL in 2017 (RAYNE MAN - page 11).

DE DeMarcus Lawrence is third in the NFL with 13.5 sacks (TANK ON A ROLL - page 21).

P Chris Jones is tied for third in the NFL with 29 punts downed inside the opponent's 20-yard line (THE PUNT-ISHER - page 23).

KR Ryan Switzer ranks third in the NFL with a 25.8 average and is sixth with 541 kickoff return yards. He is also sixth overall in total return yardage (753) - all tops among rookies (SWITZ BEATZ - page 23).

2017 DALLAS COWBOYS UPCOMING MILESTONES - INDIVIDUAL:

Dez Bryant - WR

\* Dez Bryant (currently at 63) needs seven receptions to reach 70 catches on the season for the fourth time of his career - first since 2014 - and the third-most 70-reception seasons in team history.

\* Bryant (currently at 771) needs 29 yards to reach 800 receiving yards on the season for the fifth time of his career - first since 2014 - and tie the fifth-most seasons with 800 receiving yards by a Cowboy in franchise history.

\* Bryant (currently at 452) needs five points to top Bob Hayes (456) for fifth all-time in total points in team history.

\* Bryant (currently at 73) needs two touchdowns to become the 34th player in NFL history to reach 75 career receiving touchdowns.

\* Ezekiel Elliott (currently at 783) needs 217 yards to reach 1,000 rushing yards on the season.

\* By reaching 1,000 yards, it would mark the 28th time in team history that an individual rusher reached that mark, and would be Elliott's second career 1,000-yard season to tie for the third-most in team history.

\* By rushing for 1,000 yards, Elliott would become only the second Cowboys rusher to post consecutive 1,000-yard seasons to begin a career (Tony Dorsett, 1977-78). Overall, he would also become the fifth player in franchise history to post back-to-back 1,000-yard seasons while marking the sixth time that a Cowboys rusher had consecutive 1,000-yard seasons, and the first since DeMarco Murray from 2013-14.

\* Elliott (currently at 3 games) needs one score to extend his career-long streak to four consecutive games with at least one touchdown.

\* Elliott (currently at 2,987) needs 13 yards to become the 33rd player in team history to reach 3,000 career total scrimmage yards.

Chris Jones - P
Chris Jones (currently at 29) needs two punts downed inside the 20-yard line to surpass his own career-best of 30 set in 2013 and tie Toby Gowin (31 - 1998) for the second-best performance during a single season in team history.
Jones (currently at 142) needs three punts downed inside the opponents' 20-yard line to surpass Danny White (144) for third on the club's all-time career list.

DeMarcus Lawrence - DE

DeMarcus Lawrence (13.5) needs one sack to pass Jim Jeffcoat (1986) and DeMarcus Ware (2007) - both with 14.0 - for the fourthmost sacks in a single season in team history. With 2.0 sacks he ties Ware (15.5 - 2010) for third (TANK ON A ROLL - page 21).

- Sean Lee (currently at 92) needs eight tackles to reach 100 for the fifth time of his career third straight (FOLLOW THE LEE-DER page 21).
- \* Dak Prescott (currently at 2,964) needs 36 yards to reach 3,000 passing yards on the 2017 season. By doing so, he would become the fifth Dallas quarterback to pass for 3,000 yards in at least two seasons. He also would become the fifth quarterback seventh time to reach that mark in at least two consecutive seasons.

  \* By reaching 3,000 yards on the season, he would also become the first quarterback in franchise history to pass for at least 3,000 yards in each of his first two seasons, and the 11th signal caller in NFL history to do so.

  \* Prescott (currently at 44) needs two touchdowns to surpass Eddie LeBaron (45) for seventh on the club's all-time passing touchdowns list (THE DAK KNIGHT RISES page 11).

  \* Prescott (currently at 21) needs three touchdown passes to top his rookie total of 23 in 2016 and establish a career-high.

  \* Prescott (currently at 885) needs 18 pass attempts to move past Quincy Carter (902) for eighth in team history. With 38 attempts he passes Pelluer (922) for seventh (THE DAK KNIGHT RISES page 11).

  \* Prescott (currently at six) needs one rushing touchdown to surpass his 2016 total (six) for the most rushing scores by a Cowboys quarterback during a single season in franchise history (RAYNE MAN page 11).

  \* With 24 yards, Prescott (currently at 320) will overtake Roger Staubach's 1971 performance (343) for the most rushing yards by a Dallas quarterback in a single season in team history (RAYNE MAN page 11).

  \* Prescott (currently at 602) needs 19 rushing yards to pass Tony Romo (620) for the fifth-most career rushing yards by a Dallas quarterback (RAYNE MAN page 11).

- Rod Smith RB
  With one rushing touchdown, Rod Smith (currently at four) will reach five consecutive games with a rushing score. It would be the longest such streak since DeMarco Murray had a five-game streak in 2014.
- <u>Jaylon Smith LB</u>
  \* Jaylon Smith (currently at 96) needs four tackles to reach 100 on the season (JAYLON'S "CLEAR EYE VIEW" page 21).
- Witten (currently at 56) needs four receptions to give him 60 on the season for his 14th overall season to become the third player in NFL history second tight end to reach that mark in at least 14 seasons and serve as the third-most most seasons with 60-plus receptions in league history by any player. He would also become the second player second tight end to post 60 receptions in at least 14 consecutive seasons (60x14 page 17).

  Jason Witten (currently at 504) needs 96 receiving yards to reach 600 yards on the season for the 14th season of his career to become the fifth player second tight end in NFL history to reach that mark in at least 14 seasons. (60x14 page 18).

# 2017 MOST RECENT NOTES - AT OAKLAND

# 2017 DALLAS COWBOYS MOST RECENT NOTES AT OAKLAND (12/17) - TEAM:

- The victory over Oakland upped Dallas' win streak to three games tied for the longest streak of the season. The Cowboys closed out their 2017 record against the AFC West at 2-2, and 24-23 all-time against the division.
- The win also snapped a two-game losing streak in Oakland and served as Dallas' first win there since the 1995 season (11/19).

The Cowboys also recorded their 32nd win on Sunday Night Football, most all-time.

The last time that Dallas won a game where the offense threw for no touchdowns and had two-or-more interceptions was Dec. 3, 2006 in New York against the Giants when Tony Romo went 20-of-34 passing with two picks and no touchdowns.

The Cowboys racked up 148 yards on offense in the first quarter, their highest first quarter total in 2017 and tied for the 13th-most

The Dallas defense shutout Oakland's offense in the first half to mark the unit's second shutout in a half of the season. The first was in the first half against the N.Y. Giants (9/10) in the season opener.

## 2017 DALLAS COWBOYS MOST RECENT NOTES AT OAKLAND (12/17) - INDIVIDUAL:

### Dan Bailey - K

Dan Bailey made two field goals (45, 19) including the game winner - his franchise-best 11th time of his career and first since the 2015 season at Washington (12/7) (GAME-WINNING KICKS - page 22).

#### Chris Jones - P

Chris Jones ripped off a 24-yard run - his second career rush - on a fake punt in the third quarter that led to a touchdown.

#### Alfred Morris - RB

Alfred Morris rushed 16 times for 61 yards.

#### Dak Prescott - QB

Dak Prescott completed 18-of-27 passes for 212 yards with no touchdowns and two interceptions. He also rushed six times for 32 yards and a touchdown.

Prescott passed for 212 yards to top Steve Pelluer (6,555) for seventh on the club's all-time passing yards list with 6,631 yards (THE

DAK KNIGHT RISES - page 11).

Prescott ran for 32 yards to become the fourth quarterback in team history - sixth time overall - to compile 300 rushing yards (320) in a single season, and the first time since Troy Aikman (302) in 1989. He also topped Aikman (302 - 1989), Steve Pelluer (314 - 1988) Roger Staubach's 1975 total (316 - 1975) and tied Staubach's 1974 total (320) for the second-highest rushing output by a Cowboy's quarterback in a single season (RAYNE MAN - page 11).

#### **Daniel Ross - DT**

Rookie Daniel Ross made his NFL debut to the tune of a tackle and a quarterback pressure.

# Rod Smith - RB

Rod Smith rushed seven times for 13 yards and a touchdown.

Smith scored a rushing touchdown in the second quarter. It was his fourth straight game with a rushing score, the longest such streak since DeMarco Murray in 2014, who did it twice with a four and five game streak, respectively.

#### **Terrance Williams - WR**

Terrance Williams had three receptions for 19 yards.

His three receptions gave him 224 for his career to pass Ron Springs (222) for 19th on the club's all-time receptions list.

# Jason Witten - TE

' Jason Witten caught four passes for 47 yards.

Witten's 47 receiving yards allowed him to reach 500 yards on the season (504) for the 14th season of his career to become the 10th player - second tight end - in NFL history to reach that mark in at least 14 season's.

Witten also became the fifth player - second tight end - to post at least 500 receiving yards in 14 consecutive seasons.

# www.dallascowboys.com

For breaking news, press releases, historical information, statistics and rosters, visit the official website of the Dallas Cowboys, www. dallascowboys.com. Updated daily, www.dallascowboys.com has the most extensive information on upcoming games, including video of weekly press conferences and audio of weekly conference calls. The Cowboys website is also a great place to find information on the players and coaches, order tickets for upcoming games and order merchandise from the Cowboys Pro Shop.

# **HEAD COACHES**

#### JASON GARRETT (67-54, 7th Year)

Jason Garrett was named the eighth head coach in Dallas Cowboys history on January 5, 2011. Garrett became the first former Dallas Cowboys player to become the team's head coach. As a backup quarterback during his playing career in Dallas, he started nine-of-23 games played and was a member of teams that won six division titles and three Super Bowl championships.

Garrett was elevated to the Cowboys top job after taking over as the team's interim head coach midway through 2010. He guided the club to a 5-3 mark to finish the season after the team started 1-7. He led Dallas to an 8-8 record, narrowly missing the playoffs and an NFC East Division title in each his first three full seasons as head coach (2011-13). Garrett guided the 2014 squad to an NFL-best tying 12-4 record, the club's 22nd Division title - 18th NFC East title - 31st postseason appearance and 34th playoff win. His team fought through adversity in 2015, especially on the injury front where they endured injuries to Tony Romo, Dez Bryant and Orlando Scandrick amongst others, while slipping to 4-12 on the season. The team bounced back under Garrett in 2016, completing the club's largest one-season turnaround in franchise history with a nine-game difference, finishing with a 13-3 record in 2016. The record included beginning the season 0-1 and going on to win 11 straight games - the longest single-season win streak in team history. Garrett's Cowboys won their second division championship with him at the helm, while earning the NFC's top overall seed and hosting an NFC Divisional Playoff Game for the first time since 2007. He was named AP Coach of the Year for his team's 2016 accomplishments.

From 2007-13, when Garrett was brought oncc as the Cowboys offensive coordinator, the unit finished among the NFL's top-10 in total offense in five of his seven years at the helm: 2013 (10th), 2012 (6th), 2010 (10th), 2009 (2nd) and 2007 (2nd). The team has set single-season records in a handful of categories, including topping 6,000 net yards for the first four times in franchise history (2009-6,390; 2011 - 6,008; 2014 - 6,138 and 2016 - 6,027). Since his arrival in 2007, not only has the team set single-season records in numerous offensive categories, but the club's cumulative numbers for gross passing yards (39,993) and total points (3,919) represent the best totals over a 10-year span in the history of the organization while the club's 58,567 total net yards are second.

# PETE CARROLL (121-85-1, 10th Year, 87-52-1 - Sea) Pete Carroll was named as Seattle's eighth head coach on

January 11, 2010. Carroll's overall head coaching record is 111-78-1 in the regular season and 10-7 in the postseason in his 12 years of head coaching. In his seven seasons as head coach in Seattle, Carroll and General Manager John Schneider constructed the best teams in Seahawks history over the past five seasons with a combined 56-23-1 record, back-to-back Super Bowl appearances in 2013-14, 10-plus wins in five consecutive seasons for the first time in franchise history and winning three NFC West Division titles. Seattle has advanced to the divisional round in six of Carroll's seven seasons as coach, winning two NFC Championships and one Super Bowl, while claiming the No. 1 seed in the NFC twice, and third time in franchise history (2005 under Mike Holmgren, 2013-14). Seattle led the NFL in scoring defense for four-consecutive seasons from 2012-15, becoming the first defense in the Super Bowl era to accomplish the feat. Cleveland led the league in scoring defense for a record five-straight seasons from 1953-57 in 12-game seasons. The Seahawks won their 10th division title in franchise history in 2016 with a 10-5-1 record. Seattle's defense finished in the top-five for the fifth-consecutive season, an impressive feat during an era of unprecedented scoring and yardage numbers in NFL history. Carroll led Seattle to its first Super Bowl title in franchise history with a 43-8 victory over the Denver Broncos in Super Bowl XLVIII in New York/New Jersey on February 2, 2014, after a franchise-best 13-3 regular season record, and joined Jimmy Johnson and Barry Switzer as the only coaches to win a college football national title and a Super Bowl in their career. He began his NFL career as the defensive backs coach for the Buffalo Bills (1984) and Minnesota Vikings (1985-89), before becoming the N.Y. Jets defensive coordinator (1990-93) and head coach (1994). He spent two years as the San Francisco 49ers defensive coordinator (1995-96) before leading the New England Patriots to a 27-21 record and two playoff appearances as head coach (1997-99). He returned to the NFL after spending nine years (2001-09) as head coach at USC, where he won seven consecutive Pac-10 titles (2002-08), two National Championships and led the Trojans to a 97-19 record.

# **ALL-TIME WINNING TRADITION**

The Dallas Cowboys currently own the league's highest alltime regular season winning percentage by current NFL teams:

Highest Win Pe	rcen	tage - NFL	Reg	ular Seasor
Team	W	L	T	Pct.
Dallas	501	373	6	.573
Green Bay	737	560	37	.568
Chicago	748	578	42	.564
Miami	445	349	4	.560
New England	487	386	9	.558

Dallas' combined winning percentage of .572 in both the regular and postseasons is also tops in the league:

<b>Highest Win Percenta</b>	ge - N	FL Regula	ar Sea	son & Postseason
Team	W	L	Т	Pct.
Dallas	. 535	400	6	.572
Green Bay	. 771	582	37	.569
Chicago	. 765	596	42	.562
New Ĕngland	. 519	405	9	.562
Miami		370	4	.557

\* Since 1972, ties have been calculated as half-win and half loss. Prior to 1972 tie games were ignored in calculating a team's winning percentage. Ties since 1972: Dallas (0), Miami (1) Chicago (1), Minnesota (3), Green Bay (7).

# **GETTING TO FIVE HUNDRED**

The Dallas Cowboys notched the franchise's 500th regular season win after a victory at the N.Y. Giants (12/10/17). Dallas reached that mark in 879 games, second-fastest all-time in NFL history only to Chicago's league-best 863 games. The win also served as Jerry Jones' 250th regular season win as the Dallas Cowboys Owner, President and General Manager:

# Fastest to 500 Wins (Regular Season) - NFL History All-Time

Team	Founded	500th Win	Gms	Win Total
Chicago	1920	11/17/85	863	748-578-42
Dallas	1960	9/28/14	879	501-373-6
San Francisco	1950	10/20/13	929	526-460-14
N.Y. Giants	1925	12/11/94	935	686-584-33
Indianapolis	1953	12/5/16	946	505-452-7
Green Bay	1921	11/13/94	962	737-560-37
LA Rams	1937	11/18/07	969	554-558-21
Washington	1932	9/12/04	979	592-580-28
Pittsburgh	1933	9/16/07	998	612-538-20
Philadelphia	1933	11/15/10	1,059	562-589-25
Detroit	1930	10/2/11	1,125	552-647-32
Arizona	1920	9/30/12	1,228	548-730-40

# **500 COMBINED WINS**

With the win against New Orleans (9/28/14), the Dallas Cowboys earned their 500th team win (including postseason), becoming the 11th team in NFL history (now at 13 teams) to reach that mark. They did it in 880 games, the second-fastest team to reach that total:

#### Fastest to 500 Wins (Reg. & Postseason) - NFL History All\_Time

Team	Founded	500th Win	Gms	Win Total
Chicago		11/17/85	870	765-596-42
Dallas		9/28/14	880	535-400-6
New England	11960	12/4/16	911	519-404-9
San Francisco	1950	10/9/11	937	556-480-14
N.Y. Giants	1925	10/17/93	941	710-609-33
Indianapolis .	1953	9/28/14	951	527-475-7
Green Bay	1921	10/10/93	960	771-582-37
Washington	1932	11/20/00	962	615-599-28
LA Rams	1937	12/5/04	964	573-582-21
Pittsburgh	1933	12/18/04	1,002	648-562-20
Philadelphia.	1933	12/28/04	1,068	581-610-25
Detroit		12/12/10	1,135	559-660-32
Arizona	1920	12/11/11	1,234	555-739-40

# A WINNING TREND

The Dallas Cowboys entered the 2017 season as one-of-12 teams in the league with at least 490 regular season wins. At the N.Y. Giants (12/10), Dallas became just the 12th team with 500 regular season wins with a victory over the Giants. Dallas is currently 12th on the NFL's all-time regular season wins list:

Chicago	748	LA Rams	554
Green Bay	737	Detroit	552
N.Y. Giants	686	Arizona	548
Pittsburgh	612	San Francisco	526
Washington	592	Indianapolis	505
Philadelphia	562	Dallas <sup>'</sup>	501

# WINNING HEAD COACH

Under Dallas Cowboys Head Coach Jason Garrett's direction, the team secured its second NFC East divisional title with a 13-3 record in 2016, and he was named AP Coach of the Year. He also had an 11-game win streak to establish the longest single-season win streak in franchise history. Garrett won his 50th regular season game at Green Bay (10/16/16) to become only the second head coach in franchise history to reach 50 wins. He tied his personal best with the club's 12th win of the season against Tampa Bay (12/18/16) - tied the second-most wins by a Cowboys head coách. It also marked Garrett's second 12-win season to give him the third-most 12-plus win seasons by a Dallas head coach. He then bettered his personal-best with his 13th win against Detroit (12/26/16), while tying Jimmy Johnson (1992) and Wade Phillips (2007) for the most wins by a Cowboys head coach in a single season.

Garrett wrapped up the 2014 regular season with a record of 12-4 - the fifth coach to reach 12 wins-or-better in a season in team history. He also secured his first NFC East Division title as the head coach. Against the N.Y. Giants (10/19/14), Garrett passed former head coaches Bill Parcells and Phillips (both with 34) with his 35th regular season win to place fourth in team history. He passed Barry Switzer (40) for third with his 41st victory at Washington (12/28/14), then tied Johnson (44) for the second-most victories at Miami (11/22/15), and passed Johnson at Washington (12/7/15).

Including his 8-6 record in the 2017 season, Garrett's current regular season record as the head coach of the Dallas Cowboys stands at 66-52, with the second-most wins all-time in team history:

Most Regular Sea	ason Wins	by a Cov	wboys H	lead C	oach
Coach	Years	Won	Loss	Tied	Pct
Tom Landry	1960-88	250	162	6	.605
Jason Garrett*	2010-17	66	52	0	.559
Jimmy Johnson	1989-93	44	36	0	.550
Barry Switzer		40	24	0	.625
Bill Parcells		34	30	Ó	.531
Wade Phillips		34	22	Ō	.607
Chan Gailey	1998-99	18	14	0	.563
Dave Campo	2000-02	15	33	Ō	.313

\*Record under Coach Garrett includes games as interim head coach in 2010 (5-3).

# WILD, WILD WEST

By virtue of the NFL schedule, the Dallas Cowboys drew all four teams from the NFC West this season. This week's game against the Seattle Seahawks is the final NFC West matchup for the Cowboys. Dallas is 2-1 against the NFC West in 2017 entering this matchup following victories over Arizona (9/25) and San

Francisco (10/22), and a loss to the L.A. Rams (10/1).

Overall, the Cowboys hold a 101-72-2 record against teams from the NFC West, reaching their 100th victory over the division

at Arizona (9/25/17)

Below is a look at Dallas' record against the West:

Dallas vs. NFC West							
Team	W	L	т	Win%	Current Streak		
Arizona	56	32	1	.635	W1		
	10	7	0	.625	L1		
LA Rams	17	16	0	.515	L1		
San Francisco	18	17	1	.513	W2		
Div. Totals1	01	72	2	.582	W1		

# FIRST TIME...LAST TIME

The first time these two clubs met, the Cowboys were in the midst of a three-game win streak when the Seahawks arrived in town. On Oct. 3, 1976, the Cowboys took their fourth straight game when they beat Seattle 28-13 in front of 62,027 fans.

The last time these two clubs met, Dallas hosted Seattle at AT&T Stadium on Nov. 1, 2015 with 91,486 in attendance at AT&T Stadium. The Cowboys, limited to only field goals, had a two-point lead before the Seahawks kicked the game-winning field goal with 1:06 remaining to claim a 13-12 victory.

# **DATING GAME**

This week's game against Philadelphia is being played on Dec. 24. In the 57 years of Cowboys football, there have been six games played on Christmas Eve. The Cowboys are 2-4 on Dec. 24. They beat Carolina and Cleveland and lost to Green Bay, New Orleans, the N.Y. Giants and Philadelphia. The first-ever Dec. 24 game was in 1967 - a 52-14 win over Cleveland. The last was a 20-7 loss to Philadelphia in 2011:

	Opp/	Dal		I	Opp/	Dal	
Date	Loc.	W/L	Score	Date	Loc.	W/L	Score
12/24/67	CLE	W	52-14	12/24/99	@NO	L	24-31
12/24/89	GB	L	10-20	12/24/05	@Car	W	24-20
12/24/94	@NYC	3 L	10-15	12/24/11	ΡΉΙ	L	7-20

# 2017 STATISTICAL COMPARISON

(league rar	nking)		
( 3	Cowboys	Seahawks	
Record		8-6	
Scoring Avg. (NFL rank)	24.0 (11)	22.9 (13)	ı
Opp. Scoring Avg. (NFL rank)	22.2 (17)	21.0 (12t)	
Total Off. (NFL rank)	337.7 (15)	346.7 (12)	ı
Rushing Off. (NFL rank)	136.6 (3)	103.7 (20)	
Passing Off. (NFL rank)	201.1 (24)	243.0 (11)	ı
Total Def. (NFL rank)		330.7 (15)	
Rushing Def. (NFL rank)	108.4 (12)	112.9 (17)	ı
Passing Def. (NFL rank)		217.9 (13)	
Kickoff Return Avg	25.5 (3)	22.2 (11)	ı
Punt Return Avg	9.2 (10)	6.1 (25)´	
Turnover Margiň	+1 (16)	+4 (10t)	
Penalties	83 ` ´	129 ` ′	ı
Penalty Yards		1,100	ı
Opp. Penalties		<sup>°</sup> 91	
Opp. Penalty Yards		778	ı

# SERIES HISTORY

Dallas and Seattle have squared off 16 times in the regular season with Dallas holding a 10-6 advantage. Along with one playoff game - the 2006 NFC Wild Card Game - Dallas holds a 10-7 record over the Seahawks. The Cowboys won the first three games of the series, four of the last six, and have never lost three straight games. Below is a brief look at the series:

		Dal		I		Dal	
Date	Loc.	W/L	Score	Date	Loc.	W/L	Score
10/3/76	Sea	W	28-13	10/23/05	Sea	L	10-13
11/27/80	Dal	W	51-7	1/6/07*	Sea	L	20-21
12/4/83	Sea	W	35-10	11/27/08	Dal	W	34-9
11/27/86	Dal	L	14-31	11/1/09	Dal	W	38-17
10/11/92	Dal	W	27-0	11/6/11	Dal	W	23-13
11/22/98	Dal	W	30-22	9/16/12	Sea	L	7-27
12/16/01	Sea	L	3-29	10/12/14	Sea	W	30-23
10/27/02	Dal	L	14-17	11/1/15	Dal	L	12-13
12/6/04	Sea	W	43-39	1			

\*indicates Divisional Playoff Game

# **INSIDE THE SERIES HISTORY**

The series between the Dallas Cowboys and Seattle Seahawks has been around since Seattle's inaugural season (1976). In total, the clubs have met 17 times, including one postseason

#### In the 17 games of the series there has been:

- Ten games decided by double digits
- Six games decided by three-or-more touchdowns
- Five games decided by less than a touchdown
- Two three-game winning streaks by Dallas
- A 44-point win by Dallas (11/27/80) the fifth-largest margin of victory in franchise history A 26-point loss by Dallas (12/16/01) - biggest series loss
- 51 points scored by Dallas (11/27/80) the most points the series
- One shutout Dallas 27-0, 10/11/92
- One playoff game 2006 Wild Card Game, Seattle 21, Dallas
- Three Thanksgiving Day games 11/27/80 Dallas 51-7, 11/27/86 Seattle 31-14, and 11/27/08 Dallas 34-9
- One Monday night game, Dallas 43, @ Seattle 39 (12/6/04)
- 419 points scored by Dallas, 304 allowed
- A 6-3 record for the Cowboys when playing in Dallas
- A 26-point (12/16/01) and 25-point (12/4/83) win by Dallas in Seattle
- Dallas averaging 27.0 points-per-home game and yielding 14.3

# ALL-TIME STAT COMPARISON

There have been 16 regular season games between Dallas and Seattle. Below is a look into the stats of the series:

	TEAM TOTALS Cowboys	Seahawks
Wins		6
Points	399	283
Total Net Yards	5,563	4,647
Net Rushing Yards	2,260	1,731
Net Passing Yards	3,303	2,916

# SINGLE-GAME TEAM-HIGHS

	<u>Cowboys</u>	<u>Se</u>	<u>ahawks</u>
Points51	1 11/27/80	39	12/6/04
Total Net Yards465	11/22/98	507	12/6/04
Net Rushing Yards211	10/3/76	201	11/27/86
Net Passing Yards331		398	12/6/04

# SINGLE-GAME INDIVIDUAL HIGHS

<u>Seahawks</u> <u>Cowboys</u> **Passing Yards** 

331 - T. Romo 11/27/08 414 - M. Hasselbeck 12/6/04 **Rushing Yards** 

198 - J. Jones 12/6/04 135 - M. Lynch 11/6/11 **Receiving Yards** 

116 - K. Johnson 12/6/04 145 - J. Rice 12/6/04

# PLAYER HIGHLIGHTS VS. SEAHAWKS

# Dan Bailey - K

Is 10-of-10 on field goals with a club-record tying long of 56 yards at Seattle (10/12/14), and six-of-six on extra points in fourgames.

#### Dez Bryant - WR

Has 13 receptions for 168 yards in four games.

#### Chris Jones - P

Made his NFL debut against Seattle in 2011 (11/6) and has since punted 15 times for a 43.6 gross average, a net average of 37.4 with a long punt of 53 yards and seven punts downed inside the 20-yard line in four games.

#### Sean Lee - LB

Logged 36 tackles and two tackles for loss in two games. Posted 21 tackles - tied for the second-highest tally of his career - at Seattle (9/16/12).

## Benson Mayowa - DE

Began his NFL career with Seattle as an undrafted free agent in 2013 and made two tackles in two games.

#### Orlando Scandrick - CB

In five games has amassed 23 tackles, a tackle for loss and five pass breakups.

#### Rod Smith - RB

Began his career as an 2015 undrafted rookie free agent with Seattle. In one game rushed twice for five yards.

#### Terrance Williams - WR

Made four receptions for 90 yards in two games.

# Jason Witten - TE

Caught 32 passes for 428 yards (13.4 avg.) and three touchdowns in eight regular season games. Had three catches for 57 yards in the 2006 Wild Card Game.

# AT&T STADIUM RECORD WHEN...

In 2017, the Dallas Cowboys hold a 3-4 record at home, and overall, boast a 37-34 regular season record, a 2-1 postseason record, and a 39-35 overall mark inside AT&T Stadium.

The Cowboys finished their eighth regular season in what is now AT&T Stadium with a 7-1 mark in 2016 - including a stadium-record seven-game win streak - to establish the best home record by a Cowboys team since the stadium opened in 2009:

## Most Single Season Wins at AT&T Stadium - Dallas Cowboys

Season	Wins	Consec. Wins		
2016	7	7	7-1	
2009	6	5	6-2	
2011	5	4	5-3	
2013	5	3	5-3	

Dallas' first game at the venue was on Sept. 20, 2009 - a 31-33 loss to the N.Y. Giants. The club's first win came a week later with a 21-7 decision over Carolina. Overall, Dallas owns a 39-35 record - 2-1 postseason - in AT&T Stadium. Below is a breakdown of the club's record on their home turf:

Regular season	37-34
Postseason	
Overall	39-35

September	Regular	Post
October November	7-11	
December	6-8	2-1
Playing at noon		
Playing at 3:30Playing in prime time	12-16	1-1 1-0
Thursday Saturday Sunday Monday	0-2 29-24	1-0 1-1
Fully closed stadium Fully open stadium Roof open, doors closed Roof closed, doors open	7-7 2-4	2-1
Playing against the NFC EastPlaying against the NFC (non-NFC East). Playing against the AFC.	13-13	1-0 1-1

Team-by-team							
Team	W	L	Pct	Team	W	L	Pct
Arizona	0	1	.000	Minnesota	1	0	1.000
Atlanta	Ĭ.	1	.500	New Englan		Ž	.000
Baltimore	1	0	1.000	New Orlean		2	.333
Buffalo		0	1.000	N.Y. Giants.	4	5	.444
Carolina	1	1	.500	N.Y. Jets		1	.000
Chicago		2	.333	Oakland	2	0	1.000
Cincinnati		0	1.000	Philadelphia	3	6	.333
Cleveland	1	0	1.000	Pittsburgh	1	0	1.000
Denver	0	1	.000	San Francis	co0	1	.000
Detroit		1	.667	Seattle		1	.667
Green Bay	0	2	.000	Tampa Bay.	2	0	1.000
Houston	1	0	1.000	Tennesseé.	0	1	.000
Indianapolis		0	1.000	Washington	6	3	.667
Jacksonville	0	1	.000				
Kansas City		0	1.000	Postseason			
LA/SD Chargers.	0	2	.000	Detroit		0	1.000
LA/StL Rams	2	1	.667	Green Bay	0	1	.000
Miami	1	0	1.000	Philadelphia		0	1.000

Table by table

Dallas recently had an eight-game home win streak from Sept. 25, 2016 through Sept. 10, 2017 that tied the fifth-longest home win streak in franchise history, longest at AT&T Stadium:

# Most Consecutive Home Wins - Dallas Cowboys

onsec. Wins Dates 1812/20/98 - 12/12/9	99
119/29/91 - 11/1/92	
1010/11/71 - 11/12/7	2
911/23/75 - 11/25/7	'6
811/18/96 - 11/16/9	7
812/20/98 - 12/12/9	99
89/25/16 - 9/10/17	

# ON THE ROAD TO SUCCESS

Since the AFC/NFC merger in 1970, the Dallas Cowboys boast the most road wins (193) and highest win percentage (.520) in the NFL. Dallas is 5-2 in road games in 2017:

#### **Most Road Wins Since 1970**

Team W	' L	Т	Win%
Dallas193	3 178	0	.520
Pittsburgh188	8 182	1	.508
Miami180		1	.501
New England 18	5 187	0	.497
San Francisco 18:		1	495

The Cowboys finished the 2014 regular season with an undefeated 8-0 record on the road - the only squad with a perfect mark away from home in the NFL. The Cowboys eight road wins were the most in team history during the regular season since the NFL began a 16-game schedule. They were the second team in franchise history to win all road games in a season, joining the 1968 team, which won all seven of its road games during a 14-game season. In NFL history, they were the sixth team since the 1970 NFL merger to form a perfect 8-0 record on the road, joining the 2007 New England Patriots, the 2001 St. Louis Rams, the 1984, 1989 and the 1990 San Francisco 49ers.

Dallas continued its road victory streak into 2015, winning the first contest away from home at Philadelphia (9/20) before falling to the Saints at New Orleans (10/4) in overtime, ending the road run. Dating back to the Cowboys final road game of the 2013 season at Washington (12/22), Dallas won 10 consecutive regular season road games to tie a franchise-high with both the 2006-07 and 1968-69 squads for the longest road win streak in team history.

On the league level, the 10-game road streak also tied the seventh-longest streak in NFL history:

# Most Consecutive Road Wins - NFL History

Team	Consec. Road Win
San Francisco	18, 1988-1990
New England	12, 2006-08
L.A./SD Chargers	11, 1960-61
San Francisco	
Pittsburgh	11, 2004-05
Indianapolis	11, 2008-09
Chicago Bears	
Dallas	
New Orleans	10, 1987-88
Dallas	10, 2006-07
Dallas	10, 2013-15

# **SOLD OUT STADIUMS**

The Cowboys have played in front of sold out stadiums in 453 of their last 455 games (including playoffs) and in 255 consecutive games. They played in front of sold out crowds in 153 consecutive games at Texas Stadium (including playoffs) - dating back to Dec. 16, 1990 against Phoenix, their last home non-sellout. Dallas opened what is now named AT&T Stadium with the largest crowd to witness a regular season NFL game with 105,121 tickets distributed and have 74 straight sellouts (including playoffs). The Cowboys have sold out each of their last 226 home games.

On the road, Dallas has played in front of sold out crowds in 127 straight games (including playoffs), dating back to its last road non-sellout - at Arizona (10/20/02).

# DAK'S RECORD WHEN...

Since taking over as Dallas' starting quarterback in 2016, Dak Prescott has compiled a 21-9 regular season record in 30 career

starts, and is 0-1 in the postseason.

Below is a look at Prescott's record under several different

circumstances:

Playing at home:		<b>Regular</b> 10-5	<b>Post</b> 0-1
Playing on the road:  Playing indoors:  Playing outdoors:		11-5	0-1
Playing against the NFC E Playing against the NFC ( Playing against the AFC:			0-1
Playing on artificial turf: Playing on natural grass:		12-7	0-1
Offense totals over 300 ya Throws for over 300 yards Throws for 200-299 yards	3:	3-0	0-1 0-1
Throws only one touchdown Throws more than one tou Completes 60.0% or more	uchdown:	12-3	0-1 0-1
Throws no interceptions: Throws one interception: Throws more than one int Records at least 100.0 pa	erception:	2-2 1-4	0-1 0-1
Sacked one time-or-less: Sacked more than once:		12-3	0-1
September: October: November: December: January:		6-2 6-3 5-1	0-1
Те	am-by-team		
Team         W         L         Pc           Arizona         1         0         1.00           Atlanta         0         1         .00           Baltimore         1         0         1.00           Chicago         1         0         1.00           Cincinnati         1         0         1.00           Cleveland         1         0         1.00           Denver         0         1         .00           Detroit         1         0         1.00           Green Bay         1         1         50           Kansas City         1         0         1.00           LA Chargers         0         1         .00	Minnesota N.Y. Gian Oakland Philadelpl Pittsburgh San Franc Tampa Ba Washingto Postseas	ts2 21 0 nia1 2 n1 0 cisco2 0 ay1 0 on4 0	.500 1.000 .333 1.000 1.000
LA Rams 1 .00	U I		

# **DAKOTA THE DUDE**

Dakota "Dak" Prescott's rookie season was an amazement to Dakota "Dak" Prescott's rookie season was an amazement to the league as the first-year NFL signal caller quickly proved that he belonged. At the conclusion of the regular season, he ranked in the top-five amongst league passers, as he was third in quarterback rating (104.9) and fourth in completion percentage (67.8) and yards-per-attempt (7.99).

In 2017 Prescott is currently tied for 10th in passing touchdowns (21), 14th in completion percentage (63.4), 15th in completions (270), 16th in passing yards (2,964) and 18th in attempts (426) and quarterback rating (89.6):

# PRESCOTT TARGETS

In the midst of his young career, Dak Prescott has completed 581-of-885 passes for 6,631 yards with 44 touchdowns in 30 regular season games played behind center. Below is a breakdown of Dak's targets by position and player:

	Posi	tion B	reakdown		
Comp.	Yds	TD	Comp.	Yds	TD
<u>WR344</u>	4,316	31	RB91	914	4
TE137	1,351	9	FB9	50	0
			by Completions		
Player Com J. Witten	Yds 1,167 1,567 1,090 1,096 573 483 103 162 53	<b>TD</b> 7 14 9 3 5 0 1 0	Player         Com           K. Smith         8           G. Swaim         7           N. Brown         4           G. Escobar         3           J. Hanna         3           L. Whitehead         2           D. McFadden         2           R. Switzer         1	Yds 46 86 33 23 75 40 6	7D 0 0 0 1 1 0 0

Prescott has thrown 44 touchdown passes - eighth all-time in team history. Below is a look at his individual touchdown totals:

Player	TDs	Player	TDs
Dez Bryant	14 9 7 5	Terrance Williams	1

\*italics indicate current Cowboy

# QB 1'S TOUCHDOWN BREAKDOWN

Dak Prescott has thrown 44 touchdown passes. Below is a look at Dak's touchdown totals by quarter, down and distance:

Quarter		Distance
1st Quarter 7	1st Down 16	0-9 Yards16
2nd Quarter 17	2nd Down 17	10-19 Yards12
3rd Quarter 5	3rd Down 11	20-29 Yards9
4th Quarter 14	4th Down 0	30-39 Yards2
OT 1		40-49 Yards0
		50+ Yards5

# QB'S MULTIPLE TDs

In seven games last season, Dak Prescott tossed at least two touchdown scores to tie for fourth by a rookie in NFL history. After eight multi-touchdown games in 2017, he currently ranks seventh in franchise history for the most career games with at least two touchdown passes:

Multiple-touchdown games - Cowboys Career						
Player ·	Gameš i	Player Craig Morton	Games			
Tony Romo	79					
Roger Staubach	48	Dak Prescott				
Danny White	44	Eddie LeBaron	14			
Troy Aikman	43	Drew Bledsoe	8			
Don Meredith	41	Steve Pelluer	8			

Prescott also notched four games with three-plus touchdown passes in 2016 that tied the most by a rookie quarterback in NFL history. It also tied the eighth-most in the NFL in 2016 by any league quarterback.

After four more in 2017, his total currently places him sixth on

the team's all-time three-touchdown games list:

Three-touchdown games - Cowboys Career						
Player	Games	Player	Games			
Tony Romo	40	Don Meredith	14			
Danny White	20	Troy Aikman				
Roger Staubach	17	Dak Prescott	8			

This season Prescott had a streak of three consecutive games with at least three touchdowns to tie the longest in team history:

Consecutive Games Player	With 3-plus TI Consec. Gar	D Passes - Dallas Cowboys nes Dates
Don Meredith	3	10/27/63-11/10/63
Don Meredith	3	12/11/65-9/18/66
Tony Romo		11/4/07-11/18/07
Toný Romo	3	9/28/08-10/12/08
Tony Romo		12/4/14-12/21/14
Dak Prescott	3	10/1/17-10/22/17

# PRESCOTT RATINGS AT 100.0

Dak Prescott turned in not only one of the finest seasons by an NFL rookie quarterback in 2016, but also by any Dallas Cowboy in franchise history. His 104.9 rating was the second-highest in a single season by a Cowboys signal caller:

Highest QB Rating b	оу а	Dalla	s Cov	vboy - S	Single	Sea	ason
				Yds	ΤĎ	Int	Rate
Tony Romo (2014) 4	35	304	69.9	3,705	34	9	113.2
Dak Prescott (2016) 4	159			3,667	23	4	104.9
Roger Staubach (1971)2	211	126	59.7	1,882	15	4	104.8

He established the most games with a 100.0 rating by any Cowboys quarterback in a single season in team history following his 11th game with a 100.0 rating against Detroit (12/26/16):

Most Games with 100.0 QB Ra	ting - Dallas	Cowboys Season
Player	Games	Season
Dak Prescott*	11	2016
Tony Romo	10	2007
Tony Romo	10	2014
*denote	s rookie	

Prescott has posted five games in 2017, and his 16 career games with at least a 100.0 rating are seventh all-time in team history:

Games with 1	100.0 QB R	ating - Cowboys Ca	reer
Player	Games	Player	Games
Tony Romo	67	Craig Morton	24
Troy Aikman	44	Don Meredith	23
Roger Staubach	37	Dak Prescott	16
Danny White	33		

# THE DAK KNIGHT RISES

In his second pro season, Dak Prescott continues to ascend the Dallas Cowboys passing charts. All-time he ranks seventh in wins (21), passing yards (6,631) and completions (581), eighth in passing touchdowns (44) and ninth in attempts (885):

## **Dallas Cowboys All-Time QB Chart**

Dallas Cowboys A	All-Time QB Chart
WINS AS STARTER           Troy Aikman         94           Roger Staubach         85           Tony Romo         78           Danny White         62           Don Meredith         47           Craig Morton         32           Dak Prescott         21	PASSING YARDS         Tony Romo       34,183         Troy Aikman       32,942         Roger Staubach       22,700         Danny White       21,959         Don Meredith       17,199         Craig Morton       10,279         Dak Prescott       6,631
ATTEMPTS Troy Aikman	PASSING TOUCHDOWNS           Tony Romo         247           Troy Aikman         165           Danny White         155           Roger Staubach         153           Don Meredith         135           Craig Morton         80           Eddie LeBaron         45           Dak Prescott         44
COMPLETIONS         Troy Aikman       2,898         Tony Romo       2,829         Danny White       1,761         Roger Staubach       1,685         Don Meredith       1,170         Craig Morton       685         Dak Prescott       581	

# RAYNE MAN

Rayne Dakota "Dak" Prescott has proven to be a threat with his feet during his young career, and in his second pro season his six rushing scores are the most by any league quarterback in 2017. Additionally, his 27 first downs are third and his career-high 320 rushing yards are sixth:

2017 NFL Rushing TD Leaders - QB								
Player	Att	Yards	Avg	Long	TD	1st		
D. Prescott, Dal	51	320	6.Ž	21	6	27		
C. Newton, Car		643	5.6	69	5	39		
D. Kizer, Cle	68	350	5.1	20	5	25		
M. Mariota, Ten	47	228	4.8	34t	5	17		
J. McCown, NYJ	37	124	3.3	22	5	14		

Prescott's six rushing touchdowns in 2017 are tied for the most by a Dallas quarterback during a single season, matching his rookie total from last year. Prescott topped Don Meredith (5 - 1966) for the most by a Cowboys quarterback in a single season in franchise history last season:

Most Rushing TDs By a D	allas	Cowboy	s QB	- Single	Sea	son
Player		Yards	Avg	Long	TD	
Dak Prescott, 2016	57	282	4.9	18	6	
Dak Prescott, 2017	51	320	6.2	21	6	
Don Meredith, 1966	38	242	6.3	22	5	

Prescott has scored 12 rushing touchdowns to become only the third Cowboys quarterback - 21st player overall - to top that mark in a career, joining Don Meredith (15) and Roger Staubach (20). He ranks third in rushing touchdowns (12), sixth in rushing yards (602) and eighth in carries (108) amongst Cowboys quarterbacks all-time:

All-Time Dallas Cowboys	QB C	areer Rus	shing	Leaders	s - Ya	ards
Player	Att	Yards	Avg	Long	TD	
Roger Staubach	.410	2,264	5.5	33	20	
Don Meredith	.242	1,216	5.0	28	15	
Troy Aikman	327	1,016	3.1	25	9	
Steve Pelluer	. 120	709	5.9	27	4	
Tony Romo	.238	620	2.6	21	5	
Dak Prescott		602	5.5	21	12	

He topped his 2016 total and established a single-season career best in rushing yards at the N.Y. Giants (12/10/17) and is now tied for the second-highest rushing output by a Cowboys quarterback in a single season in team history:

Most Rushing Yds By a I	Dallas	Cowboys	QB	- Single	Sea	son
Player	Att	Yards	Avg	Long	TD	
Roger Staubach, 1971	41	343	8.3	31	2	
Roger Staubach, 1974	47	320	6.8	29	3	
Dak Prescott, 2017	51	320	6.2	21	6	
Roger Staubach, 1975	55	316	5.7	17	4	
Steve Pelluer, 1988	51	314	6.1	27	2	
Troy Aikman, 1989		302	7.9	25	0	
Dak Prescott, 2016	57	282	4.9	18	6	

As a threat with his arm and his legs, Prescott has posted five career games with at least two passing touchdowns and one rushing touchdown for the second-most such games in team history by a Dallas signal caller:

Most Games w/2-Plus Pass TDs	& 1 Rush TD - Dallas Cowboys
Player	Games
Roger Staubach	6
Dak Prescott	5
Don Meredith	4

On the league level, Prescott's five games with at least two passing scores and at least one rushing score are the most by any quarterback over the last two seasons:

Most Games w/2-Plus Pass TE	os & 1 Rush TD - NFL 2016-17
Player	Games
Dak Prescott, Dal	·5
Russell Wilson, Se	ea4
Cam Newton, Car	
Aaron Rodgers, Gl	В3

For his career, Prescott joins Cam Newton as the only two quarterbacks in NFL history to pass for at least 40 touchdowns and rush for at least 10 rushing touchdowns through a player's first two seasons:

QBs w/40 Pass TDs & 10 Ru	sh TDs - 1st 2	2 NFL Seasons
Player	Pass TDs	Rush TDs
C. Newton, Car 2011-12	240	22
D. Prescott, Dal 2016-	1744	12

# IN HIS EARLY TWENTIES

At the N.Y. Giants (12/10/17), Dak Prescott topped 20 touchdowns on the season. By doing so, he became the fifth quarterback in team history to post at least two 20-touchdown seasons, and also the fifth - sixth time - to reach that mark in consecutive seasons:

Most Seasons with at least 20	) Passing	TDs - Dallas Cowboys
Player	Total	
Tony Romo	7	4 (2011-14), 3 (07-09)
Danny White	4	2 (1980-81)
Don Meredith		2 (1965-66)
Roger Staubach	3	2 (1978-79)
Dak Prescott		2 (2016-17)
Troy Aikman	1	,

Drew Bledsoe ......1 Craig Morton.....1

\*indicates current streak

# DAK TO THE FUTURE

The Dallas Cowboys selected Rayne Dakota "Dak" Prescott in the fourth round of the 2016 NFL Draft (135th overall). Following injuries at the quarterback position during the preseason to Kellen Moore and Tony Romo that opened the way for him to start, Prescott never looked back, setting multiple franchise rookie quarterback records along the way. He started all 16 games of the 2016 season for Dallas to become the first rookie quarterback drafted in the fourth round-or-later in NFL history to accomplish that feat, while his 13-3 record is the best in franchise history by a rookie and tied the most wins by an NFL rookie in league history.

Amongst league quarterbacks in 2016, Prescott finished the

regular season ranked third in quarterback rating (104.9) and fourth in completion percentage (67.8) and yards-per-attempt (7.99), while completing 311-of-459 passes for 3,667 yards with 23 touchdowns and four interceptions. He led all NFL rookies in wins (13), completion percentage, passing touchdowns, rating, rushing touchdowns (six) and rushing yards (282) en route to becoming the first Cowboys quarterback to be named the Associated Press Offensive Rookie of the Year.

# Dallas Cowboys Rookie Season Records Established - Dak Prescott Team Record Set

leam Record Set	iotai
Total QB Wins	13^
Consec. QB Wins	11^
Passing Yards	
Attempts	459
Completions	311
Completion %	67.8*
Passing TDs	23
Fewest INTs Thrown	4*^
QB Rating	104.9*
Most Pass Attempts, w/o INT	176*
Most Games w/300-plus Pass Yds	2
Consec. Games w/225+ Pass Yds	10*
Games w/100 0 OB Rating	11*^
Consec. Games w/100.0 QB Rating	5*
Games w/70.0 Completion %	9*^
Consec. Games w/70.0 Completion %	4*
Most Games w/2-plus Pass TDs	7
Consec. Games w/2-plus Pass TDs	
Most Games w/3-plus Pass TDs	4
Consec. Games w/1 TD pass and no INTs	
Consec. Games w/300+ Pass Yds, 2 TDs, 0 II	VTs2*
Rushing TDs by QB	6^
Rushing Attempts by QB	57
3 , =	

\*indicates NFL rookie record ^indicates overall team record

#### Dallas Cowboys Rookie Records Established - Single Game Record/Opp./Date **Record Set**

Completions	32, vs. TB, 12/18/16
Attempts	45, vs. NYG, 9/11/16
Long Pass	83t, @ Pit, 11/13/16
Cmp. %	
Pass TDs	3, 4 times, last vs. Det, 12/26/16
QB Rating	148.3, vs. Det, 12/26/16

# PASS NO PICK NFL RECORDS

Dak Prescott's 2.93 touchdown/interception ratio over the last two seasons (2016-17) is the ninth-best by any NFL quarterback:

NFL Passing Leaders, TD/INT Ratio - 2016-17					
Player		INT	TD/INT		
Tom Brady, NE	56	9	6.22		
Sam Bradford, Min	23	5	4.60		
Aaron Rodgers, GB	56	12	1 21		
Colin Kaepernick, SF	16	4	4.00		
Alex Smith, KC	40	13	3.08		
Matt Ryan, Atl		18	3.06		
Derek Carr, Oak	48	16	3.00		
Tyrod Taylor, Buf	30	10	3.00		
Dak Prescott. Dal	44	15	2.93		

Prescott established numerous records as a rookie last season, including the fewest interceptions thrown to begin a career (176) in NFL history. He has continued as a record-setter during his second produces, and thus far in 2017 Prescott has set the following records:

Dak Prescott QB Records Set - 2017	
Team Record Set	Total
Fewest INTs First 17 games	4*
Five-or-Fewer INTs in 1st 500 Attempts	4*
QB To Reach 25 TDs w/Fewest INTs	4*
Consec. Games w/3-Plus Pass TDs & Rush TD.	2^
*indicates NFL record	
^indicates team record	

Earlier this season Prescott threw an interception in the third quarter at Denver (9/17) to end his streak of passes without an interception at 136 attempts. That was Prescott's third streak of 100-plus attempts without an interception, and the third-longest of his career (176, 171, 136, 126). He then went on a streak of 126 passes without an interception, his fourth such streak, until it ended on his eighth pass against Philadelphia (11/19). In total, Prescott owns two of the top-five longest streaks in team history.

team history:

Most Pass Attempts w/o INT - Dallas Cowboys QB				
Player .	Attempts	Season		
Troy Aikman	216	1999		
Troy Aikman	184	1995		
Dak Prescott*	176	2016		
Tony Romo	174	2013		
Dak Prescott*	171	2016		
*indicate	es rookie			

# **DAK ATTACK**

Dallas Cowboys fourth round pick Dak Prescott commenced his assault on the Dallas Cowboys rookie record books in 2016. Starting each of the club's 16 games - the only Dallas rookie quarterback to do so - he completed 311-of-459 passes (67.8%) for 3,667 yards with 23 touchdowns and four interceptions for a 104.9 rating while boasting a 13-3 record, allowing him to make his mark as the best performance by a Cowboys rookie quarterback:

# **Dallas Cowboys Rookie QB Chart** ATTEMPTS

Dallas Cowboys i	Rookie QB Chart
ATTEMPTS  Dak Prescott, 2016 459  Troy Aikman, 1989 293  Chad Hutchinson, 2002 250  Steve Walsh, 1989 219  Quincy Carter, 2001 176	QB RATING AS STARTER Dak Prescott, 2016104.9 C. Hutchinson, 200266.3 Quincy Carter, 200163.0 Steve Walsh, 198960.5 Troy Aikman, 198955.7
COMPLETIONS  Dak Prescott, 2016 311  Troy Aikman, 1989 155  Chad Hutchinson, 2002127  Steve Walsh, 1989 110  Quincy Carter, 200190	COMPLETION PCT.  Dak Prescott, 2016 67.8  Troy Aikman, 1989 52.9  Quincy Carter, 2001 51.4  Chad Hutchinson, 2002. 50.8  Steve Walsh, 1989 50.2
PASSING YARDS  Dak Prescott, 20163,667  Troy Aikman, 19891,749  C. Hutchinson, 20021,555  Steve Walsh, 19891,371  Quincy Carter, 20011,072	TOTAL QB GP/GS  Dak Prescott, 201616/16  Troy Aikman, 1989 11/11  Chad Hutchinson, 20029/9  Quincy Carter, 20018/8  Steve Walsh, 19898/5

PASSING TOUCHDOWNS

**Dak Prescott, 2016...... 23** Troy Aikman, 1989 .......9

# **WINS AS STARTER**

WINS AS STARTER

D. Prescott, 2016......13 (13-3)
Q. Carter, 2001.......3 (3-5)
C. Hutchinson, 2002...2 (2-7)
K. Sweeney, 1987....2 (2-0)
R. Staubach, 1969...1 (1-0)
Steve Walsh, 1989...1 (1-4)

# THE BOOK OF EZEKIEL

For only the second time in franchise history, the Dallas Cowboys used a top-five pick on a running back when they chose Ezekiel Elliott out of Ohio State with the fourth overall selection in the 2016 NFL Draft. Dallas selected Tony Dorsett with the second pick in the 1977 NFL Draft.

Elliott led the NFL in yards (1,631), attempts (322) and runs of 10-plus (48), was third in rushing touchdowns (15) - all tops by a rookie rusher - and was sixth in rushing average (5.1) in 2016.

In 2017 Elliott has 191 carries for 783 yards and eight touch-

In his first season, Elliott produced seven 100-yard rushing games - most by a Cowboys rookie, tied for seventh by a league rookie all-time and tied for the most in the NFL in 2016.

In 2017 he has added four more 100-yard outings to give him

11 for his career for fifth all-time in team history.

Dallas is 9-2 when Elliott tops 100 yards on the ground:

# **Ezekiel Elliott 100-yard Rush Games**

	(11 total)						
Yds	Opp	W/L	Date `	Yds	Орр	W/L	Date
159	TB	W	12/18/16	134	CIN	W	10/9/16
157	@GB	W	10/16/16	116	GB	L	10/8/17
150	@Wa	s W	10/29/17	114	@Pit	W	11/13/16
147	@SF	W	10/22/17	107	@NYG	L	12/11/16
140	ČHI	W	9/25/16		ÑYG	W	9/10/17
138	@SF	W	10/2/16				
Most Career 100-Yard Rushing Games - Dallas Cowboys Player 100-Yard Games							
			L Conside		70		

Emmitt Smith ......76 Ezekiel Elliott...... 11

Elliott also set a franchise rookie record with 12 games with 20plus carries, which was also the most by any NFL rusher in 2016. He now has 19 career games with 20-plus carries - including seven games in 2017 - and the Cowboys are 15-4 during those contests:

#### **Ezekiel Elliott 20-plus Carry Games** (19 total)

					1:0:	otal,				
ı	Opp	Date	Att	Yds	Ŵ/L	Opp	Date	Att	Yds	W/L
ı	@Was	.10/19/17	33	150	W	TĖ	12/18/16	23	159	W
ı	ČHI	.9/25/16	30	140	W	PHI	10/30/16	22	96	W
ı	GB	.10/8/17	29	116	L	@Ari	9/25/17	22	80	W
ı	@GB	.10/16/16	28	157	W	@Was	.9/18/16	21	83	W
ı	@SF	.10/22/17	26	147	W	@Pit	11/13/16	21	114	W
ı	KC	.11/5/17	27	93	W		. 10/1/17			
ı	BAL	.11/20/16	25	97	W	NYG	9/11/16	20	51	L
ı	@NYG	12/11/16	24	107	L	WAS	11/20/16	20	97	W
ı	ŇYG	. 9/10/17	24	104	W	@Min.	12/1/16	20	86	W
ı	@SF	.10/2/16	23	138	W	•				
ı	_					ı				

# **KEEP IT '100'**

Ezekiel Elliott has topped the 100-yard rushing mark four times in 2017 to tie the second-most by an NFL rusher this season:

# Most 100-Yard Rushing Games - NFL 2017 Player Games Kareem Hunt, KC......6

Mark Ingram, NO .....4 LeSean McCoy, Buf.....4

Elliott had seven 100-yard rushing games in 2016, and collectively, his 11 over the past two seasons are tied for the second-most in the NFL:

#### Most 100-Yard Rushing Games - NFL, 2016-17 Player Gamés Jordan Howard, Chi.....12 Ezekiel Elliott, Dal......11 LeSean McCoy, Buf......11

# KING ZEKE

Ezekiel Elliott won the NFL's rushing title in 2016 despite only playing in 15 games. Elliott rushed for 1,631 yards and outpaced the second-place rusher, Chicago's Jordan Howard (1,313), by 318 yards. It marked the sixth time that a Cowboy has led the league in rushing, the third overall rusher from Dallas, joining Emmitt Smith (1991-93, 95) and DeMarco Murray (2014), and the first rookie in franchise history to win the NFL rushing title. In NFL history, Elliott became the 16th rookie, sixth in the Super Bowl era - fifth since the NFL merger - and first since Edgerrin James in 1999, to win the league's rushing title:

<b>Dallas</b>	Cowboys	To Win	NFL Ru	shing Ti	tle
	-	C	A 44	Vanda	

Danas Compoje to time in Entaciming time								
Player	Games	Att	Yards	Avg	TD			
Emmitt Smith, 1991	16	365	1,563	4.3	12			
Emmitt Smith, 1992	16	373	1,713	4.6	18			
Emmitt Smith, 1993	14	283	1,486	5.3	9			
Emmitt Smith, 1995	16	377	1,773	4.7	25			
DeMarco Murray, 2014		392	1,845	4.7	13			
Ezekiel Elliott*, 2016	15	322	1,631	5.1	15			
*indicates rookie								

On the league level, Elliott came close to challenging Eric Dickerson's 33-year old NFL rookie rushing record, but ultimately fell short, finishing with the third-highest total in league history:

#### Most Yards by an NFL Rookie RB - Single Season **Player** Season Atts Yards Avg TD Eric Dickerson, LAR.....1983 390 1,808 4.6 18 1,674 George Rogers, NO.....1981 378 4.4 13 Ezekiel Elliott, Dal ..... 2016 322 1,631 5.1 15

Elliott's totals in 2016 - 322 rushing attempts for 1,631 yards and 15 touchdowns - also placed him amongst the franchise's top-10 rushing season performances. He finished fourth in rushing touchdowns, fifth in rushing yards and 10th in rush attempts - all tops by a rookie:

#### Most Rush Yards by a Dallas Cowboys RB - Single Season Yards Avg Player Games Atts DeMarco Murray, 2014...... 16 392 1,845 4.7 Emmitt Smith, 1995...... 16 377 1,773 4.7 Emmitt Smith, 1992...... 16 373 1,713 4.5 Tony Dorsett, 1981......16 342 1,646 4.8 Ezekiel Elliott,\* 2016...... 15 322 1,631 5.1 \*indicates rookie

Along the way, Elliott set numerous team - and league - rookie records:

#### Dallas Cowboys Rookie Season Records Established - Ezekiel Elliott Team Record Set Total

leall Record Set	iotai
Rushing Yards	1,631
Most 100-Yard Rushing Games	7
Consec. 100-Yard Rushing Games	4
Most Games w/130-plus Rushing Yards	5*
Consec. Games w/130-plus Rushing Yards	4*
Most Yards From Scrimmage	1,994
Most Games w/100-plus Yds From Scrimmag	ge 11
Carries	
Most Games w/20-plus Carries	12
Rushing TDs	
Total TĎs	16
Most Multi-TD Games	5

\*indicates NFL rookie record ^indicates overall team record

# ZEKE & DESTROY

Ezekiel Elliott is a focal point of the Dallas Cowboys offense. His 993 total scrimmage yards (783 rush; 210 rec.) and 49 total first downs are tops on the team.

Elliott established a career-high with 219 total scrimmage yards (147 rush; 72 receiving) at San Francisco (10/22/17). It was the most yards from scrimmage since DeMarco Murray logged 228 at Chicago (12/4/14). It was Elliott's second game with at least 200 yards from scrimmage to tie the fourth-most by a player in toom birton: in team history:

# Most Games With 200-Plus Scrimmage Yards - Dallas Cowboys Player Games Emmitt Smith ......4

Ezekiel Elliott.....2

On the league level, Elliott is tied for the second-most games with 200-plus scrimmage yards over the last two seasons:

# Most Games With 200-Plus Scrimmage Yards - NFL, 2016-17 Player Games

 Flayer
 Gaille

 Jay Ajayi, Mia/Phi
 3

 Ezekiel Elliott, Dal
 2

 Le'Veon Bell, Pit
 2

 Kareen Hunt, KC
 2

 Lulie Bronn
 2

 Julio Jones, Átl.....2

Elliott compiled 11 games with 100-plus yards from scrimmage in 2016 - tied for third by a rookie in NFL history - and his 16 total games over the last two seasons are the third-most in the NFL distingtion. during that span:

# Most 100-Yard Games from Scrimmage - NFL, 2016-17 Plaver Games

i idyci	Juin
Le'Veon Bell, Pit	20
LeSean McCoy, Buf	
Ezekiel Elliott, Dal	
Jordan Howard, Chi	
David Johnson, Ari	

In total, Elliott's 1,994 yards from scrimmage were the third-highest by a rookie in NFL history:

# Most Yards From Scrimmage by a Rookie - NFL

Player	Season	Rush	Rec	Total
Eric Dickerson, LA Rams	1983	1,808	404	2,212
Edgerrin James, Ind	1999	1,553	586	2,139
Ezekiel Elliott. Dal		1.631	363	1.994

It was also the fifth-highest by any Dallas Cowboy in a single season in franchise history:

Most Yards From Scrimmage by a Cowboy - Single Season								
Player	Season	Rush	Rec	Total				
DeMarco Murray	2014	1,845	416	2,261				
Emmitt Smith	1995	1,773	375	2,148				
Emmitt Smith	1992	1,713	335	2,048				
Herschel Walker	1988	1.514	505	2.019				
Ezekiel Elliott*. Dal	2016	1.631	363	1.994				

\*denotes rookie

# LIGHTNING ROD

Rod Smith has begun to show sparks of his big-play ability for Dallas in 2017 at the running back position. The third-year veteran had his biggest impact yet in a game at the N.Y. Giants (12/10), rushing six times for 47 yards while also catching five passes for 113 yards - both career-highs - and his first career receiving touchdown on a career-long 81-yard catch-and-run. Both of his scores came in the fourth quarter as he became the first player in NFL history to have both an 80-plus yard touchdown reception and a rushing score in the fourth quarter of a single game.

Smith became the ninth Cowboys running back - 14th time to notch a 100-yard receiving game, first since Lance Dunbar against Atlanta (9/27/15), and the ninth-highest tally in team history:

# Most Rec. Yards by a RB - Dallas Cowboys, Single Game

Running Back Yo	ds Opp/Date
Herschel Walker17	70 vs Phi, 12/14/86
Herschel Walker15	55 vs Was, 10/12/86
Herschel Walker14	48 @ NYG, 11/2/86
Marion Barber12	28 @ Ari, 10/12/08
Ron Springs12	26 vs TB, 10/9/83
Ron Springs	20 vs NÝG, 9/18/66
Emmitt Smith11	
Dan Reeves11	14 vs Atl, 11/5/67
Rod Smith11	

# EAT, ZEKE, EAT

In 2016 Ezekiel Elliott posted five multi-touchdown games for the Cowboys, the most by a rookie in team history, and tied for second overall by an NFL rookie rusher.

With three multi-touchdown games in 2017 thus far, his eight games are tied for the most multi-score games - most multi-rushing touchdown games (seven) - in the league since last season:

#### Most Multi-Touchdown Games - NFL, 2016-17 Player Games Ezekiel Elliott, Dal .....8 David Johnson, Ari ......8

Elliott has two multi-rushing touchdown games in 2017 to give him seven total for his career for fifth all-time in team history:

#### Most Career Multi-Rushing TD Games - Dallas Cowboys Games Player Emmitt Smith..... Don Perkins.....8 Ezekiel Elliott......7

At San Francisco (10/22) he recorded his second career game with at least three touchdowns (two rushing; one receiving) to become the 12th player in team history to record at least two career games with at least three touchdowns:

## Most Games With 3-Plus TDs - Dallas Cowboys

Player	Game
Emmitt Smith	10
Bob Hayes	3
Calvin Hill	
Dez Bryant	2
Frank Clarke	
Michael Irvin	2
Terrell Owens	2
Drew Pearson	2
Dan Reeves	2
Ron Springs	2
Duane Thomas	2
Ezekiel Elliott	

His two games with at least three scores are tied for the most in the league over the last two seasons (2016-17):

#### Most Games With 3-Plus TDs - NFL, 2016-17 Player Games Ezekiel Elliott, Dal ......2 Michael Crabtree, Oak ......2 Todd Gurley, LAR ......2

David Johnson, Ari ......2

# **CHOOSE YOUR RUNNER**

One of the strengths of the Dallas Cowboys is its depth at the running back position. In Dallas' stable of rushers behind 2016 league rushing champion Ezekiel Elliott are a strong mix, with vet-

league rushing champion Ezekiel Elliott are a strong mix, with veteran rusher Alfred Morris, and youth and upside with Rod Smith.

Morris was signed away from divisional rival Washington in 2016 and has served as Elliott's primary back up this season. For his career, he has posted three 1,000-yard seasons, including a Redskins rookie record 1,613 rushing yards in 2012. Smith, the brother of Cowboys linebacker Jaylon Smith, was acquired off waivers from Seattle in 2015 and has seen action mainly on special teams in the last three seasons while flashing as a runner special teams in the last three seasons while flashing as a runner in the preseason and limited snaps in 2017.

Below is the 2017 season and career breakdown of each player in the Cowboys group of runners behind Elliott:

l	2017 Dallas	Cowboys	Rus	hing	Leaders	- RBs	behine	d Elliott
	Player				Yards			TD
ı	A. Morris	13	5	113	546	4.8	7Ŏ	1
l	R. Smith	14	1	53	222	4.2	45	4

Career Rushing - Current Dallas Cowboys RBs										
Player A. Morris	GP	ĞS	Atts	Yards	Avg	Lng	TD			
A. Morris	91	69	1,260	5,502	4.4	7σ	32			
R. Smith	32	1	55	227	4.1	45	4			

# **RUSHING TO THE TOP**

Over the last few seasons, the Dallas Cowboys have established an identity on offense with their rushing attack, finishing each of the previous three seasons (2014-2nd; 2015-9th; 2016-2nd) in the top-10 in the NFL in rushing. The Cowboys accomplished the same feat in 2016, finishing second in the league by averaging 149.8 yards-per-game.

Dallas continues to turn to its offensive strength in 2017, as the unit is third in the league in rushing yards-per-game (136.6):

2017 NFL Team Rushing Leaders - Yards-Per-Game										
Team	Att	Yards	Avg	TD	1st	Yds/Gm				
Jacksonville	475	2,087	4.3	16	91	149.1				
Philadelphia	434	1,967	4.5	9	99	140.5				
Dallas		1,913	4.5	18	114	136.6				
Carolina	435	1,900	4.3	14	108	135.7				
New Orleans	. 387	1,892	4.8	21	98	135.1				

Dallas leads the league in rushing first downs (114):

2017 NFL Team Rushing	Leaders - 1st Downs
Team	1st
Dallas	114
Carolina	108
Philadelphia	99
New Orleans	98
Baltimore	

The Cowboys also boast the second-most rushing touchdowns (18) in the NFL:

2017 NFL Team Rushing	<b>Leaders - Touchdowns</b>
Team	TDs
New Orleans	21
Dallas	18

The Cowboys 54 runs of 10-plus yards are tied for fourth in the NFL, and their 11 runs of 20-plus yards are eighth:

2017 Big Rush Plays	, 10+ Yards - NFL
Team	10+ Yd Runs
Philadelphia	60
Buffalo	55
LA Rams	55
Dallas	54
Seattle	54

20+ Yards - NFL 20+ Yd Runs 18 16 16 14 13
13 12 <b>11</b>

# **DRIVE FOR FIVE**

Dallas is currently tied for third with 25 total drives of five-ormore minutes. The Cowboys have also posted the most touchdowns (13) and second-most points (104) during drives of five-ormore minutes:

	Off	5 Min	5 Min	5 Min	5 Min
Team	Poss.	Drives	Scores	TDs	Points
Carolina	157	27	21	9	98
Philadelphia	165	26	18	7	81
Dallas		25	18	13	104
Atlanta	139	25	21	11	107
Four teams		23			

# **TEN PLAYS-OR-MORE**

Along with the timing of their drives, the Dallas Cowboys offense also consistently put together drives of 10-or-more plays. Dallas' 13 touchdowns on 10-play drives is tied for the league lead, while their 110 total points are third and their 26 total drives are tied for ninth in the NFL in 2017:

Team Pos			10-Play TDs	
San Francisco 16		27	9	117
Denver 169	9 29	22	13	117
N.Y. Giants16		17	8	82
Tampa Bay 15		22	10	104
Atlanta13		20	10	100
Green Bay 149	9 28	21	11	105
Philadelphia 16		24	9	107
Carolina15		22	10	105
Three teams14		20	13	110

# FINISHING DRIVES WITH SCORES

The Dallas offense has scored on 57-of-149 drives for a 38.3% scoring efficency rate to place ninth in the league in 2017:

<b>Highest Scorin</b>	g Effec	iency Rate	- NFL 2017
Team	Poss.	Scores	Score%
New England.	. 151	74	49.0
LA Rams	. 163	78	47.9
Philadelphia	. 165	74	44.8
New Orleans	. 154	69	44.8
Kansas City	. 154	68	44.2
Pittsburgh	. 155	67	43.2
Atlanta		59	42.4
Minnesota	. 160	65	40.6
Dallas	. 149	57	38.3

Dallas has also produced the fourth-highest touchdown efficiency rate in the NFL, finishing drives with a touchdown 26.2% of the time, and also boasts the fifth-most touchdown drives (39):

Highest TD	Efficiency	/ Rate - I	NFL 2017
Team	Poss.	TD	TD%
Philadelphia	165	47	28.5
New Orleans		42	27.3
New England	151	41	27.2
Dallas		39	26.2

# **RED ALERT**

The Cowboys have made the most of their opportunities in the redzone in 2017, scoring a touchdown on 31-of-49 trips (63.3%) to place fourth in the league. Additionally, Dallas' 31 touchdowns in the red zone are fourth and 247 points are seventh in the NFL:

Red Zone TD Effeciency Rate - NFL Offense 2017							
Team	Poss.	Pts	TD	TD%	FG	Score	s Pct
Philadelphia	52	276	35	67.3	11	46	88.5
Oakland	31	159	20	64.5	6	26	83.9
Green Bay	39	203	25	64.1	10	35	89.7
Dallas	49	247	31	63.3	11	42	85.7

# 3RD-AND-NO PROBLEM

The Cowboys offense has been successful on 76-of-175 third downs (43.4%), good for fifth in the NFL in 2017:

Third Down Conversions - NFL Offense 2017				
	3rd Down	3rd Do	wn 3rd Down	
Team	Att	Conv.	Pct.	
Atlanta	168	80	47.6	
Philadelphia.	205	93	45.4	
Minnesota		85	45.2	
Pittsburgh	187	82	43.9	

76

43.4

Dallas.....175

# WITTEN IN HISTORY

After being selected in the third round of the 2003 NFL Draft by the Dallas Cowboys, Jason Witten steadily climbed Dallas' alltime receiving yards charts and is now the club's all-time leader in receptions (1,145) and receiving yards (12,392).

He most recently topped the club's all-time receiving yards list in the 2017 season opener against the N.Y. Giants (9/10), sur-

passing Michael Irvin (11,904) at home:

All	-Time Cowboys	Receiving	<b>Yards List</b>
1.	Jason Witten	12,392	(2003-17)
2.	Michael Irvin	11,904	(1988-99)
	Tony Hill		(1977-86)
4.	Drew Pearson	7,822	(1973-83)
	Dez Bryant		(2010-17)

Among his 12,392 yards are 21 games in which he reached 100 yards - a club tight end record. His 21 100-yard outings are tied for fourth all-time among league tight ends since 1970:

	Cowboys	100-yard	NFL	100-yard
	Tight End	Games	Tight End	Games
1.	Jason Witter	n 21	Tony Gonzalez	31
2.	Doug Cosbie	4	<ol><li>Rob Gronkowski</li></ol>	26
	Jay Novacek	4	<ol><li>Kellen Winslow,</li></ol>	Sr24
	•		4. Jason Witten	21
			Antonio Gates	21

In 2012 at Atlanta (11/4) Witten surpassed Michael Irvin for the top spot on Dallas' all-time receptions chart:

#### **All-Time Cowboys Receptions List** (2003-17)1. Jason Witten ... 1,145 Michael Irvin ......750 (1988-99)Dez Bryant.....525 (2010-17)4. Drew Pearson.....489 (1973-83)5. Emmitt Smith ......486 (1990-02)

Among all active NFL tight ends, Witten has caught the most passes (1,145) for the most yards (12,392):

All Active Tight Ends - NFL			
Player R	ec.	Player	Yards
Jason Witten 1,1	45	Jason Witten	. 12,392
Antonio Gates 9	17	Antonio Gates	. 11,381
Greg Olsen6		Greg Olsen	7,519
Jimmy Graham 5	52	Rob Gronkowsk	i 7,112
Vernon Davis 5		Vernon Davis	7,010

# **LEADING MAN**

Already placing in the top-two in career receptions and receiving yards all-time among league tight ends, Jason Witten is moving up the NFL's all-time receptions and receiving yards charts among all position players. Witten opened 2017 ranked seventh in receptions (1,089) and 27th in receiving yards (11,888).

He surpassed Tim Brown (1,094) for sixth on the league's all-time receptions list against the N.Y. Giants (9/10). At Denver (9/17) Witten moved up to fourth past Cris Carter (1,101) and

Marvin Harrison (1,102).

Amongst league receiving yards leaders, Witten topped Derrick Mason (12,061) and Hines Ward (12,083) for 24th against Green Bay (10/8), Charlie Joiner (12,146) for 23rd at San Francisco (10/22), Brandon Marshall (12,215) for 22nd at Atlanta (11/12) and Jimmy Smith (12,287) for 21st against the LA Chargers (11/23):

`	NFL Career Receptions Leaders		NFL Career Receiving Yards Leaders
1.	Jerry Rice 1,549	1.	Jerry Rice22,895
2.	Tony Gonzalez 1,325	2.	Terrell Owens15,934
3.	Larry Fitzgerald* 1,217	3.	Larry Fitzgerald* .15,371
4.	Jason Witten* 1,145		
	ŕ	19.	Irving Fryar12,785
			Art Monk12,721
		21.	Jason Witten*12,392

<sup>\*</sup> indicates active players

# **CLIMBING THE TE CHARTS**

Since entering the league in 2003, Jason Witten has provided Dallas with the full package at tight end. In his 15th season, Witten has caught 1,145 passes for 12,392 yards - both franchise bests - and 68 touchdowns. He is the NFL's second all-time leading tight end in career receptions and receiving yards:

gg	is an in the control of your area
NFL Career Receptions	NFL Career Receiving
Leaders (TEs)	Yards Leaders (TEs)
1. Tony Gonzalez 1,325	1. Tony Gonzalez 15,127
2. Jason Witten* 1,145	2. Jason Witten* 12,392
3. Antonio Gates*917	3. Antonio Gates* 11,381
4. Shannon Sharpe815	4. Shannon Sharpe 10,060
5. Ozzie Newsome662	5. Ozzie Newsome 7,980
	active players

# TE's TDs

Jason Witten topped Billy Joe DuPree (41) for the most receiving touchdowns by a Dallas Cowboys tight end against Chicago (10/1) in 2012:

### All-Time Cowboys Receiving Touchdown List - Tight Ends

1.	Jason Witten 68	(2003-17)
2.	Billy Joe DuPree41	(1973-83)
3.	Doug Cosbie30	(1979-88)
4.	Jay Novacek22	(1990-95)
5.	Pettis Norman14	(1962-70)

Since then, he has moved up Dallas' all-time receiving touchdowns chart, and he recently surpassed Michael Irvin (65) at San Francisco (10/22) for third amongst all Cowboys receivers:

#### All-Time Cowboys Receiving Touchdown List

1.	Dez Bryant73	(2010-17)
	Bob Hayes71	
3.	Jason Witten 68	(2003-17)
4.	Michael Irvin65	
5.	Tony Hill51	(1977-86)

# MORE TE's TDs

Amongst all NFL tight ends, Jason Witten is currently tied for fourth on the league's all-time receiving touchdowns list at the position, third amongst active tight ends:

Tight End TDs		Tight End	TDs	Years
Antonio Gates* 113	2003-17	Vernon Davis*	59	2006-17
Tony Gonzalez 111	1997-13	Wesley Walls	54	1989-03
R.Gronkowski*75	2010-17	Dallas Clark	53	2003-13
Jason Witten*68	2003-17	Greg Olsen*	53	2007-17
Jimmy Graham*68	2010-17	Dave Casper	52	1974-84
Shannon Sharpe62	1990-03	Ben Coates		
Jerry Smith60	1965-77			

\*indicates active player

# JASON WITTEN VS. THE NFC WEST

This week, the Dallas Cowboys take on the Seattle Seahawks as the team closes up play against the entire NFC West division in 2017. Veteran Jason Witten has faced the Seahawks eight times during his career in the regular season and has totaled 32 receptions for 428 yards and three touchdowns.

Below are Witten's totals against all NFC West foes:

Team GP	Rec	Yds	Avg	TD	
Arizona8	38	382	10.1	1	
Seattle8	32	428	13.4	3	
LA Rams7	31	325	10.5	3	
San Francisco6	27	313	11.6	2	
Totals 29	128	1.448	11.3	9	

# THAT'S A BUNCH OF WITT

After coming into the league as Dallas' third round draft pick in 2003, Jason Witten has strung together a Hall of Fame career. He has appeared in the most Pro Bowls by a Cowboys tight end (10, seven consecutive - 2004-10 and three consecutive 2012-14), and is tied for the second-most by any Dallas player in team history, is tops on the club's all-time receptions and receiving yards charts. In 2012 he took the top spot on the club's receptions chart from Michael Irvin at Atlanta (11/4). Witten took 151 games to reach the top of the team's receptions chart which was faster than Irvin (159). When compared to the two other NFL tight ends with at least 750 catches - Tony Gonzalez and Shannon Sharpe - Witten also reached the mark faster - Gonzalez (163 games), Sharpe (169).

He surpassed 1,000 career receptions at Washington (12/7/15) with five catches against the Redskins, reaching that mark in his 203rd game to become the sixth-fastest NFL player to do so, and

the fastest tight end.

In 2012 Witten notched a club-record 18-catch game against the N.Y. Giants (10/28). His 18 receptions tied for third in a game in NFL history and were the most by a tight end in league history:

Single-Game Cowboys Receptions				
Player	No.	Opp (Date)		
Jason Witten	18	NYG (10/28/12)		
Jason Witten	15	@ Det (12/9/07)		
Jason Witten	14	@ NYG (12/6/09)		
Lance Rentzel	13	Was (11/19/67)		
Jason Witten	13	Chi (10/1/12)		
Dez Bryant	13	@ Bal (10/14/12)		

Single-Game Receptions			
NFL History		NFL History (TEs)	
Player	Rec.	l Player	Rec.
Brandon Marshall	21	Jason Witten	18
Terrell Owens	20	Jason Witten	15
Brandon Marshall	18	Zach Ertz	15
Jason Witten	18	Kellen Winslow	15

Witten hauled in 10 passes at Denver (9/17) to mark his 11th career game with 10-or-more receptions - most by a Dallas Cowboy and the second-most by any NFL tight end:

#### 

Most Career Games w/10-plus Receptions - Dallas Cowboys			
Player	Games		
Jason Witten	11		
Michael Irvin	7		
Miles Austin	5		
Dez Bryant	4		

# 40x14

Jason Witten is known to be a reliable source for receptions for a quarterback. Nine games into the 2017 season Witten once again hit the 40-catch mark after seven receptions at Atlanta (11/12). He became the eighth player to post 14 seasons with at least 40 receptions, and with 14 consecutive seasons, he is one of five players - second tight end - to reach that milestone:

Most Consecutive 40-p	olus Ca	tch Seasons	s - NFL		
Player	Total	Consec.	Years		
Tony Gonzalez (TE)	16	16	1998-13		
Terrell Owens (WR)	14	14	1997-10		
Anguan Boldin* (WR)	14	14	2003-16		
Larry Fitzgerald* (WR)	14	14	2004-17		
Jason Witten* (TE)	14	14	2004-17		
*indicates current streak					

# 50x14

With seven catches against the LA Chargers (11/23), Jason Witten topped 50 catches for the 14th season to become the fifth player in NFL history to do so. He also became the fourth player - second tight end (Tony Gonzalez) - in NFL history to post 14 consecutive seasons with 50-or-more receptions:

Most Consecutive 50-PI	us Cato	ch Seasons -	NFL
Player	Total	Consec.	
Tony Gonzalez (TE)	16	16	
Anguan Boldin	14	14	
Larry Fitzgerald	14	14	
Larry Fitzgerald  Jason Witten (TE)	14	14	

# 60x13

Against Tampa Bay (12/18/16), Jason Witten caught 10 passes to allow him to surpass 60 catches for the year - his 13th overall and 13th consecutive season with 60 receptions.

Witten became the third NFL player - second tight end - in league history with at least 13 60-plus catch seasons. He is also only the second player - second tight end - with 13 straight. Witten is the only Dallas Cowboy with 13 60-catch seasons:

60-Plus Catch	Seasons	- NFL
Player		Consec.
Jerry Rice	17	11
Tony Gonzalez	15	15
Jason Witten	13	13

# 70x9

Jason Witten topped 70 catches against the N.Y. Jets (12/19/15). Witten has nine overall and seven consecutive 70-catch season - both second all-time among league tight ends:

70-Plus Catch Seasons by a Tight End			
Tight End	Total	Consec.	
Tony Gonzalez	14	11	
Jason Witten	9	7	
Antonio Gates	6	4	
Shannon Sharpe	5	2	

# 80x6

With his nine catches on Thanksgiving Day against Washington (11/22/12), Jason Witten passed 80 catches for the sixth time in his career. Witten's six 80+ catch seasons are second to Tony Gonzalez (eight) for the most by a tight end in league history.

	80+ Catch
Tight End	Seasons
Tony Gonzalez	8
Jason Witten	6
Todd Christensen	4
Jimmy Graham	4
Kellen Winslow, Sr	3
Shannon Sharpe	3

# 90x4

Jason Witten reached 90 catches in 2012 for the fourth time in his career. Witten's four 90-catch seasons are second to Tony Gonzalez (five) for the most 90-catch seasons by a tight end in league history. Witten had 90-plus catches in 2009 and 2010 to join Gonzalez as the only tight ends with consecutive 90-catch seasons.

90-Catch Seasons (Tight Ends)					
Tight End	Rec	Year	Tight End	Rec	Year
Jason Witten	. 110	2012	Jason Witten	94	2009
Tony Gonzalez	. 102	2004	Jason Witten	94	2010
Dallas Clark	. 100	2009	Delanie Walker	94	2015
Tony Gonzalez	99	2007	Tony Gonzalez	93	2000
Jimmy Graham	99	2011	Tony Gonzalez	93	2012
Ben Coates	96	1994	T. Christensen.	92	1983
Tony Gonzalez	96	2008	Rob Gronkows	ki 90	2011
Jason Witten	96	2007	Martellus Benn	ett . 90	2014
T.Christensen	95	1986			

# 100x21

Jason Witten holds the club tight end record with 21 career 100-yard games:

Witten's 100-yard games

Yds Opp Date	Yds Opp Date	Yds Opp Date
167 NYG 10/28/12	121 DEN 10/6/13	110 PHI 9/15/08
156 @NYG12/6/09	117 @Was 12/27/09	110 @NYJ 9/11/11
140 WAS 12/19/10	116 NYG 9/9/07	108 PHI 12/2/12
138 @Det 12/9/07	115 Sea 11/27/08	107 Oak 11/26/09
135 PHI 12/29/13	113 PHI 12/16/07	103 @Buf 10/8/07
134 @Cle 11/6/16	112 @GB 10/24/04	102 @SF 9/18/11
133 PHI 11/15/04	112 CHI 10/1/12	102 MIN 11/3/13

# Top-Five Dallas Cowboys Tight End Receiving Days Player Yards Opp Date Jason Witten 167 NYG 10/28/12 Doug Cosbie 159 @Det 9/15/85 Jason Witten 156 @NYG 12/6/09 Jason Witten 140 WAS 12/19/10 Jason Witten 138 @Det 12/9/07

# 500x14

Jason Witten's 47 yards at Oakland (12/17) put him over the 500-yard mark. The 2017 season was Witten's 14th career and 14th consecutive 500-yard season. He is the fifth NFL player second tight end - with 14 career and 14 straight. He is the only player in team history with 14 500-yard seasons.

NFL Tight End Cowledge Player Tot Consec. Tony Gonzalez.... 16 16 Jason Witten ..... 14 14 Tony Hill.

Cowboys	Hist	ory
Player	Tot	Consec.
Jason Witten.		14
Tony Hill Drew Pearson	9	9
Drew Pearson	9	8
Michael Irvin	9	8

# 600x13

Jason Witten topped 600 yards for the 2016 season with a 51-yard performance against Tampa Bay (12/18/16). Witten has reached the 600-yard mark 13 times overall and consecutively. His 13 overall are second all-time among league tight ends and second for consecutive seasons among the same group. His 13 are the most in team history:

600-plus yard seasons NFL Tight End Tot Consec. Cowboys History Player Player Tot Consec. Jason Witten ..13 Tony Gonzalez ..... 16 **13** 8 4 16 Jason Witten.....13 13 Michael Irvin .....9 Tony Hill.....8 Bob Hayes ......7 Drew Pearson .... 7 7 6

# 700x12

Jason Witten had 58 yards against Washington (1/3/16) to put him over 700 yards for the 12th time in his career and 12th consecutive season. He is the second tight end in NFL history to reach 12 seasons, and the first to do it in 12 straight. He also has the most overall and most consecutive 700-plus yard seasons in team history:

700-plus yard seasons NFL Tight End Tot C Cowboys History Tot Cor Player Consec. Consec. Jason Witten.. 12 Tony Gonzalez... 14 12 Jason Witten .... 12 12 Michael Irvin ..... 8 8 Tony Hill.....8 Drew\_Pearson...6 6 Dez Bryant...... 6

# 800x7

With a 135-yard game against Philadelphia (12/29/13), Jason Witten reached the 800-yard mark for the season for the eighth time in his career. He had a streak of seven consecutive 800-plus yard seasons, tying Tony Gonzalez for the most all-time among tight ends. His eight total is good for second:

800-plus yard sea Tight End	sons (N	FL tight end)
Tight End	Total	Consec.
Tony Gonzalez	13	7
Jason Witten	8	7
Antonio Gates	7	4
Shannon Sharpe	6	2

# 900x6

Jason Witten reached the 900-yard mark in 2012 during Week 15. He has topped 900 yards seven times in his career and in six straight seasons. His seven are second to Tony Gonzalez (nine) while his six straight are tied with Gonzalez':

900-plus yard seas	sons (N	FL tight end)
Player	Total	Consec.
Tony Gonzalez	9	6
Jason Witten	7	6
Antonio Gates	5	4

# 1,000x4

Jason Witten closed out the 2012 season with 1,039 yards - second on the team and tops among league tight ends. It was his fourth career 1,000-yard season. Witten tied Tony Gonzalez for the most 1,000-yard seasons by a tight end in league history:

1,000-plus yard seaso	ons (NFL tignt ena)
Tight End	Seasons
Tony Gonzalez	4
Jason Witten	4
Five players	3

# **CATCH STREAK COMES TO AN END**

Dating back to Nov. 16, 2008, Jason Witten made at least one catch in 130 consecutive games, most in franchise history. He passed Michael Irvin (117) with one catch at Buffalo (12/27/15) for the all-time record. The last game that Witten did not have a catch was at the N.Y. Giants (11/2/08), and during that time he posted 678 receptions for 7,236 yards (10.7 avg.) and 39 touchdowns until that streak came to an end at Minnesota (12/1/16) when he failed to make a reception for the first time in 130 games. Dez Bryant also had an 85-game streak that ended at Philadelphia (1/1/17):

Most Consecutive Games, Pass	Reception	- Dallas Cowbo	ys
Plaver	Games	Years	•
Jason Witten	130	2008-16	
Michael Irvin	117	1990-98	
Dez Bryant	85	2010-16	

# I AM IRON MAN

Jason Witten is in his 15th season - all with the Cowboys - to tie Ed Jones (1974-78, 1980-89), Bill Bates (1983-97) and Mark Tuinei (1983-97) for the most seasons played in team history. He has played in a team-record 233 consecutive games out of a possible 237 games in his career, missing just one game due to a broken jaw against Arizona (10/5/03), and it is currently the second-longest streak amongst all active NFL players:

# Most Consecutive Games Played - Dallas Cowboys Player Games Jason Witten, 2003-17\*.....233 Bob Lilly, 1961-74.......196 Dale Hellestrae, 1990-02....176 \*indicates current streak

Witten overtook Ed Jones (224) for the most career games played in team history at Denver (9/17/17) and is now at 237:

Most Games Playe	ed - Dallas Cowboys
Player	Games
Jason Witten, 2 Ed Jones, 1974-7	2003-17237
Ed Jones, 1974-7	'8. 1980-89224
Bill Bates, 1983-	97217

Witten also has a current streak of 177 consecutive games started, and it is the second-longest active streak in the NFL:

<b>Most Consecutive Games</b>	Started - Dallas Cowboys
Player	Starts
Jason Witten, 2	006-17*177
Lee Roy Jordán,	1966-76154
Cornell Green, 1	964-74145
*indicates d	urrent streak

He has made 227 career starts for the most in team history:

<b>Most Games Started</b>	- Dallas Cowboys
Player	Starts
Jason Witten, 200	03-17227
Ed Jones, 1974-78	, 1980-89203
Fmmitt Smith 199	n-2002 199

# **WITTEN AT 700 AND 8,000**

In 2012 Jason Witten became the third tight end in league history to reach 700 career receptions (9/16). He did it in 145 career games - the fastest of the previous two.

#### Tight Ends games to 700 career receptions Player **Games** Jason Witten..... 145 Tony Gonzalez ..... 154 Shannon Sharpe...... 178

Witten then topped 8,000 career yards (10/1) to become the third tight end to reach the mark. He did it in 147 games - the fastest of the previous two. Antonio Gates then bettered Witten's speed to 8,000 yards, reaching the mark in his 137th game on Oct. 15:

# Tight Ends games to 8,000 career receiving yards Player Games Antonio Gates ......137 Jason Witten.....147

Tony Gonzalez .....149

# **WITTEN AT 800 AND 9,000**

In the 2012 season finale, Jason Witten caught his 800th career pass. He became just the third tight end in league history to reach that figure. He reached 800 in 159 games - faster than the previous two. Witten entered 2013 52 yards shy of 9,000 career yards, and he became the third tight end in NFL history to reach the mark with a touchdown catch in the second quarter of the opener. He again did it faster than the previous two:

	mes to 800	receptions and 9,000	
800 Rec.		9,000 yard	
Player	Games	Player	Games
Jason Witten	159	Jason Witten	160
Tony Gonzalez	171	Tony Gonzalez	163
Shannon Sharpe	202	Shannon Sharpe .	183

# **WITTEN AT 900 AND 10,000**

On a 34-yard catch in the third quarter against Houston (10/5/14), Jason Witten hit 10,000 career receiving yards. By reaching that milestone, he became the third tight end in NFL reaching that milestone, he became the third tight end in NFL history, the 41st overall player in league history and the second Dallas Cowboy (Michael Irvin) to reach that mark. Witten reached the 10,000-yard plateau in his 180th career game to become the second-fastest tight end to get to that point. The very next week at Seattle (10/12), Witten caught two passes to up his career total receptions to 900, becoming only the second tight end in NFL history, first Dallas Cowboy and 16th overall player to do so. He reached that mark in his 181st game, the fastest tight end - and eighth-fastest player overall - in NFL history to reach that mark. Witten also became only the 16th player in NFL history to reach Witten also became only the 16th player in NFL history to reach both 900 career receptions and 10,000 career receiving yards:

Tight Ends game 900 Rec.	es to 900 re	eceptions and 10,00 10,000 yar	0 yards
Player Jason Witten Tony Gonzalez Shannon Sharpe	Games 181	Player Tony Gonzalez Jason Witten	Games

# **WITTEN AT 1,000 AND 11,000**

Jason Witten reached 11,000 career receiving yards after posting 36 yards against Carolina (11/26/15). He became only the second tight end in NFL history, 32nd overall player in league history and the second Cowboy (Michael Irvin) to reach that plateau. Witten reached 11,000 career yards in his 202nd game to serve as the second-fastest tight end to get to that mark. In his next game at Washington (12/7/15), Witten crossed the 1,000 career reception mark after hauling in five passes. By doing so, he became the 12th player in NFL history, second tight end and first Cowboy, while becoming the sixth-fastest player - fastest tight end - to reach that mark. He also became the 12th player in NFL history to reach both 1,000 career receptions and 11,000 career receiving vards: receiving yards:

1,000 Rec.	es to 1,000 r	eceptions and 11,0 11,000 yard	00 yards ds
Player Jason Witten Tony Gonzalez	<b>Games</b> <b>203</b> 207	Player Tony Gonzalez  Jason Witten	<b>Games</b> 191

# **WITTEN AT 1,100 AND 12,000**

Jason Witten hit more career receiving marks at Denver (9/17/17) with his 1,100 reception and 12,000 receiving yards. He became only the second NFL tight end (Tony Gonzalez – 15,127) to reach 12,000 career receiving yards, the first Dallas Cowboy and the 26th overall player in NFL history. He reached 12,000 career receiving yards in his 225th game - second-fastest by a tight end in NFL history (Gonzalez - 210). He became the fastest tight end in NFL history - second overall to hit that mark - to reach 1,100 receptions - doing it in 225 games compared to Gonzalez's 1229 games. 1,100 receր 229 games:

Tight Ends games	s to 1,100	receptions and 12,00 12,000 yard	00 yards
Plaver	Games	Plaver	Games
Jason Witten	225	Tony Gonzalez	210
Tony Gonzalez	229	Jason Witten	225

# **BY DEZIGN**

Dallas traded up in the 2010 NFL Draft to select Dez Bryant in the first round with the 24th overall pick, the Dallas Cowboys have seen nothing but production from the wide receiver. Bryant has steadily improved in each season of his career while earning three Pro Bowl nods (2013-14, 16).

His most successful seasons came in 2012-14. In 2012 he led the team with 1,382 yards (fourth in club history) and 12 touchdowns (tied for fifth) on 92 catches (seventh), then in 2013 was the team leader in receptions (93) yards (1,233) and touchdowns (13). He continued in 2014 where he left off, leading the team with 88 receptions for 1,320 yards and a franchise-best 16 touchdowns.

Bryant leads the team with 63 catches for 771 yards and six scores in 2017. This season he established a franchise record after

hauling in his 72nd touchdown against Washington (11/30).

In his eighth season, Bryant's totals place him in the top-five of the team's career receiving charts with 525 receptions (third) for 7,392 yards (fifth) and a franchise-record 73 touchdowns (first):

#### **Dallas Cowboys All-Time Receiving Leaders** Receptions Yards Player (Years) Player (Years) Rec I Yds Jason Witten (2003-17). 1,145 Michael Irvin (1988-99).... 750 **Dez Bryant (2010-17)..... 525** Drew Pearson (1973-83)...489 Emmitt Smith (1990-02)....486 Jason Witten (2003-17) ...12,392 Michael Irvin (1988-99).11,904 Tony Hill (1977-86) ...... 7,988 Drew Pearson (1973-83). 7,822 Dez Bryant (2010-17) ... 7,392

Touchdowns	
Player (Years)	TDs
Dez Bryant (2010-17)	73
Bob Haves (1965-74)	71
Jason Witten (2003-17) Michael Irvin (1988-99)	68
Michael Irvin (1988-99)	65
Tony Hill (1977-86)	51

# 88, 88, 88

With the selection of Dez Bryant in the first round of the 2010 NFL Draft, the Dallas Cowboys added to their lineage of home-grown talent at wide receiver. Bryant was issued the jersey num-ber 88 to follow in the footsteps of two of the previous 88s in club history - Drew Pearson (1973-83) and Michael Irvin (1988-99). In Dallas, Bryant has looked to follow in the footsteps of two former great 82's who finished their carroers ranking attents the all

In Dallas, Bryant has looked to follow in the footsteps of two former great 88's who finished their careers ranking atop the all-time career receiving lists for the Cowboys. Pearson made 489 receptions (fourth) for 7,822 yards (fourth) and 48 touchdowns (seventh) in 156 career games, while Irvin played in 159 games and caught 750 passes (second) for 11,904 yards (second) and 65 touchdowns (fourth).

In the 2017 season, Bryant has made 63 receptions for 771 yards and six touchdowns. He has 525 receptions (third) for 7,392 yards (fifth) and 73 touchdowns (first) during 111 career games. Below is a comparison between the Cowboys 88s after 111 games.

games:

GP	Rec	Yds	Avg	TD
Drew Pearson111	363	6,084	16.8	35
Michael Irvin111	522	8,456	16.2	50
Dez Bryant 111	525	7 392	14 1	73

. . . . . . . . .

# DEZ-STRUCTIVE

Since entering the league as the Dallas Cowboys first round draft choice in 2010, Dez Bryant has continued his rise each season as arguably one of the league's best receivers. He has reached the century mark in 18 career games, and has steadily improved his output in each season of his early pro career.

He added three 100-yard outings in 2016. To date, Bryant's 18 career 100-yard outings are good for sixth in team history:

#### Career 100-Yard Receiving Games - Dallas Cowboys Player Michael Irvin Games

wiichaei irvin	
Tony Hill	26
Tony Hill Bob Hayes	23
Jason Witten	21
Drew Pearson	19
Dez Bryant	18

#### Dez Bryant 100-yard Games (18 total)

Yds O	рр	Date \	Yds	Opp	Date
224 N	Ö	12/23/12	114	@Phi	12/14/14
158 @		11/9/14	113	PΉΙ	10/30/16
153 G		12/15/13	110		10/28/12
151 N		10/19/14	110		10/20/13
145 C		11/18/12	105		10/1/12
145 W		11/22/12	104		11/14/10
141 @		9/15/13	104		11/8/15
141 D		10/6/13	103		9/14/14
116@	)Pit	11/13/16	102	@vvas	9/18/16

# A GRAND FOR DEZ

With six catches for 82 yards at Chicago (12/4/14), Dez Bryant topped 1,000 yards on the season for the third time in his career. He accomplished the feat in 2012 with 1,382 yards, and had 1,233 in 2013. Bryant's 1,000-yard season in 2014 marked the 31st in franchise history, and he became the 12th different Cowboy to top 1,000 yards in a season. His mark of 1,320 yards in 2014 tied for seventh in a season in team history:

#### Dallas Cowboys 1,000-yard Seasons

Player	Yards	Year	Player	Yards	Year
Michael Irvin		1995	Raghib Ismail		1999
Michael Irvin		1991	Drew Pearsor	า 1,087	1974
Michael Irvin	1,396	1992	Tony Hill	1,062	1979
Dez Bryant	1,382	2012	Michael Irvin.	1,057	1998
Terrell Öwens .	1,355	2007	Tony Hill	1,055	1980
Michael Irvin	1,330	1993	Terrell Owens	1,052	2008
Miles Austin	1,320	2009	Terry Glenn	1,047	2006
Dez Bryant	1,320	2014	Frank Clarke.	1,043	1962
Michael Irvin	1,241	1994	Miles Austin	1,041	2009
Dez Bryant	1,233	2013	Jason Witten.	1,039	2012
Bob Hayes	1,232	1966	Jason Witten.	1,030	2009
Michael Irvin	1,180	1997	Drew Pearsor	า 1,026	1979
Terrell Owens .	1,180	2006	Lance Rentze	el 1,009	1968
Jason Witten	1,145	2007	Bob Hayes		1965
Terry Glenn	1,136	2005	Jason Witten.	1,002	2010
Toný Hill	1,113	1985			

# **FASTEST TO 500**

After hauling in six passes against Kansas City (11/5), Dez Bryant moved past the 500 career receptions plateau. By doing so, he became the third player in team history to reach that mark and by doing it in his 105th career game, he became the fastest player in team history to get there:

Fastest to 500 Career Re	eceptions - Dallas Cowboys
Player	Games
	105
	107
Michael Invin	108

# **88 GOOD FOR 50**

Dez Bryant reached 50 receptions on the season for the sixth time of his career against the LA Chargers (11/23). His six seasons with 50 catches ranks third all-time in team history:

Plaver	Receptions - Dallas Cowboys Seasons
Jason Witten	14
	8
	6

# **88 GOOD FOR 60**

Dez Bryant reached 60 receptions on the 2017 season for the fifth time of his career - first since 2014 - at the N.Y. Giants (12/10). His five seasons with 60 catches ranks third all-time in team history:

Most Seasons With 60 R	eceptions - Dallas Cowboys
Player	Seasons
Jason Witten	13
Michael Irvin	8
Dez Bryant	5

# **'X' MARKS THE SPOT**

At Arizona (9/25) Bryant played in his 100th career game and caught his 69th career touchdown - sixth-most by any NFL receiver all-time during their first 100 games:

Most Receiving TDs at 100	Games Played - NFL
Player	TDš
Jerry Rice	87
Don Hutson	86
Randy Moss	84
Lancé Alworth	78
Rob Gronkowski	75
Dez Bryant	69

In 2014 Dez Bryant found the endzone a franchise-high 16 times to lead the NFL. He finished the 2013 season with 13 scores to tie for third in the league, was third in 2012 with 12 touchdowns, tied for sixth in 2011 with nine and logged six scores in 2010 - third amongst rookies. Bryant led the team in 2016 with eight touchdowns, and he has six in 2017.

Since entering the league in 2010, Bryant's 73 scores are the second-most receiving touchdowns - most by a wide receiver - in the NFL during that timespan:

> Most Receiving TDs since 2010 - NFL Player Rob Gronkowski, NE (TE) .... 75 **TDs** Dez Bryant, Dal ...... 73

# DEZZLING PERFORMANCES

Dez Bryant has recorded the most multi-touchdown receiving games in a single season in franchise history with four in both the 2012 and 2014 seasons, while also recording three games in 2013

In 2016 Bryant notched two multi-score games, including the 15th of his career that tied Bob Hayes (15) for the most in franchise history after hauling in two more against Detroit (12/26):

#### **Dallas Cowboys Multi-TD Rec Games Cowboys Career** Cowboys Season Player **Player** Games Year Games Bob Hayes ..... 15 2012 2014 1961 1962 Tony Hill .....9 1965 Michael Irvin.....9 Drew Pearson ...... 7 1966 1967 Lance Rentzel.....6 1970 2007 Terrell Owens ...... 6 2011

# **BRYANT GOES THE DISTANCE**

2013

Dez Bryant..... 3

Dez Bryant hauled in a 50-yard touchdown in the second quarter at the N.Y. Giants (12/10/17) to notch his 10th career score to travel over 50 yards. With that catch, he became the fourth Cowboy - tied for the third-most - to post 10-or-more receiving touchdowns over 50 yards in a career:

Most 50-Plus Yard TD Reco	eptions - Dallas Cowboys
Player	Seasons
Bob Hayes	19
Frank Clarke	13
Michael Irvin	10
Dez Bryant	

# FOLLOW THE LEE-DER

Dallas Cowboys linebacker Sean Lee returned to the field in 2015, this time coming back from a torn ACL he suffered in a spring practice that took away his 2014 season. Before that, Lee had bounced back in 2013 to tally a team-best 123 tackles after

landing on Reserve/Injured with a toe injury in 2012.

Having manned the middle linebacker spot since his rookie season, Lee moved to a new position in 2015 with a shift over to the weakside spot to further utilize his speed and playmaking ability in the Cowboys 4-3 defense. Lee led the squad with a 156 tackles along with his first career sacks (2.5), a team-high 11 tackles for loss six pressures, an interception and five page breaking. les for loss, six pressures, an interception and five pass breakups. He was named to his first Pro Bowl as an injury replacement for

Justin Houston (Kansas City).

Lee led the 2016 team with 174 tackles and 12 tackles for loss - both career-highs - along with four quarterback pressures, two pass breakups and a fumble recovery. In 2017 he is currently second on the team with 92 tackles along with a team-high 10 tackles for lose four quarterback pressures and an interception. tackles for loss, four quarterback pressures and an interception.

Lee notched his fifth career game with at least 20 tackles with 20 stops at the N.Y. Giants (12/10):

# Sean Lee 20-plus Tackle Games - Cowboys (coaches film)

Game			ΑI		- 1 1
@ Sea, 9/16/12	.15	-	6	_	21
@ SD, 9/29/13	16	-	5	_	21
vs Was, 11/24/16	.12	-	8	_	
@ NYG, 12/11/16	. 17	-	5	_	22
@ NYG, 12/10/17	15	-	5	_	20
@ NTO, 12/10/11	,,,		•		_

For his career, he has posted four seasons - two consecutive - with 100-plus tackles:

# Sean Lee 100-plus Tackle Seasons - Dallas Cowboys Year ST AT TT

Icui	01	$\sim$	
2011	91	- 40	<b>–</b> 131
2013	95	- 28	- 123
2015	. 109	- 47	<b>–</b> 156
2016	. 120	- 54	<b>–</b> 174

\*Lee missed the 2014 season with a knee injury

Known to always be around the ball, Lee has collected 13 interceptions since entering the league as Dallas' 2010 second round draft choice to mark the most on the team and second amongst league linebackers in the NFL during that span. His 13 are also tied for fourth among linebackers in team history. Lee has intercepted a career-high four passes twice in a season during his career - leading the team in 2013 and tying for the team lead in 2011 - to tie for sixth in a single-season in team history:

#### Most INTs by a Cowboys Linebacker - Career

riayei	IIN IS
Lee Roy Jordan, 1963-76	. 32
Chuck Howley, 1961-73	. 24
Jerry Tubbs. 1960-66	. 15
Dave Edwards, 1963-75	. 13
Sean Lee, 2010-17	. 13

#### Most INTs by an NFL Linebacker - 2010-17 Player INTs

Luke Kuechly, Car...... 15 Sean Lee, Dal...... 13

# JAYLON'S "CLEAR EYE VIEW"

The Dallas Cowboys took a leap of faith when they drafted Notre Dame linebacker Jaylon Smith with their second round selection (34th overall) of the 2017 NFL Draft. The All-American and Butkus award winner suffered a knee injury in the Fiesta Bowl in his final collegiate game, and subsequently missed his entire rookie season rehabbing the injury on Dallas' Reserve/NFI list. Smith, through his "Clear Eye View" motto, stayed determined

and made a miraculous return to the field during the Cowboys 2017 offseason activities, to his first game action in the preseason and finally making his much anticipated debut during the regular

Smith currently leads the Dallas defense with 96 tackles - from coaches film - on the 2017 season:

#### 2017 Dallas Cowboys Defensive Leaders - Tackles

			ΑI			
Jaylon Smith	72	-	24	_	96	
Sean Lee	73	-	19	_	92	
Anthony Hitchens	66	_	19	_	85	
Jeff Heath						
Byron Jones						

# TANK ON A ROLL

Defensive end DeMarcus "Tank" Lawrence opened the 2017 season on an absolute tear and is currently third in the NFL with a career-best 13.5 sacks:

#### 2017 NFL Sack Leaders

Player	Sacks
Chandler Jones, Ari	15.0
Calais Campbell, Jac	14.5
DeMarcus Lawrence, Dal	
Everson Griffen, Min	
Joey Bosa, LAC	11.5

Lawrence's career-high 13.5 sacks are the sixth-most by a Dallas defender during a single season:

#### Most Sacks in Single Season, Since 1982 - Dallas Cowboys Season Sacks Player

ı iaycı	Ocason	Oacks
DeMarcus Ware	2008	20.0
DeMarcus Ware	2011	19.5
DeMarcus Ware	2010	15.5
Jim Jeffcoat	1986	14.0
DeMarcus Ware	2007	14.0
DeMarcus Lawrence	2017	13.5

With at least one sack in the first seven games of the Cowboys 2017 season to establish a career-long streak, Lawrence became the seventh player, second Dallas Cowboy (DeMarcus Ware -2008), to post a sack in his team's first seven games of a season in NFL history since sacks became official in 1982. It was also the seventh-longest in league history:

# Most Consecutive Games With A Sack - NFL, Since 1982

Player	Seasons	Games	
Simon Fletcher, Den	. 1992-93	10	
DeMarcus Ware, Dal	. 2007-08	10	
Bruce Smith, Buf	. 1986-87	9	
Kevin Greene, SF/Car	. 1997-98	9	
Dwight Freeney, Ind	. 2008-09	9	
Everson Griffen, Min		8	
DeMarcus Lawrence		7	

# SACK ATTACK

Fueled by DeMarcus Lawrence, who is third in the NFL in sacks (13.5), the Dallas Cowboys defense is currently tied for 16th with 32.0 quarterback takedowns in 2017:

#### NFL Team Sack Leaders - 2017

Team	Sacks
Jacksonville	51.0
LA Rams	47.0
Carolina	43.0
Pittsburgh	43.0
Tennessee	
Chicago	39.0
Baltimore	38.0
Cincinnati	38.0
LA Chargers	38.0
Atlanta	
Philadelphia	36.0
Washington	36.0
Minnesota	
New Orleans	
Seattle	34.0
Dallas	
Arizona	
Green Bay	
New England	

# DAN THE MAN

Dan Bailey came to Dallas in 2011 as a rookie free agent and immediately earned his spot as the club's place kicker, finishing the season 32-of-37 (86.5%) on field goals for the second-best field goal percentage by a rookie in franchise history. His 32 field goals made were also a club rookie record. He had a streak of 26 consecutive made which were the most by a rookie in NFL history.

In 2017, Bailey is 11-of-13 on field goals and has made 26

PATs for 59 total points.

For his career, Bailey has converted 182-of-204 tries (89.2%), and his field goals made are the most in team history. Bailey has also hit 276 PAT tries - second in franchise history:

Dallas Cowboy	s Career	Kicking	Chart
d Goals Made	1	PΔ.	Te MAD

Field Goals Made	PATS MADE	
Dan Bailey 182	Rafael Septien	388
Chris Boniol81	Mike Clark	
Richie Cunningham75	Nick Folk	131
Mike Clark69		
	Toni Fritsch	
Field Goal Percentage	Chris Boniol	
Dan Bailey89.2	Efren Herrera	106
Chris Boniol87.1	Billy Cundiff	100
	ĺ	
	Dan Bailey       182         Rafael Septien       162         Chris Boniol       81         Richie Cunningham       75         Mike Clark       69         Field Goal Percentage         Dan Bailey       89.2         Chris Boniol       87.1         Eddie Murray       83.3         Richie Cunningham       79.8	Dan Bailey182Rafael Septien162Chris Boniol81Richie Cunningham75Mike ClarkNick FolkField Goal PercentageDanny VillanuevaDan BaileyChris BoniolChris Boniol87.1Eddie Murray83.3

# MAKING THE POINT

Dan Bailey has been a scoring machine since entering the league in 2011 as the former undrafted free agent has totaled 822 points to rank third in team history:

#### **All-Time Cowbovs Points Leaders**

1.	Emmitt Smith, RB	986	(1990-02)
2.	Rafael Septien, K	874	(1978-86)
3.	Dan Bailey, K		(2011-17)
4.	Tony Dorsett, RB	516	(1977-87)
5.	Bob Hayes, WR	456	(1965-74)

# BAILEY'S BOOTS

For his career, Dan Bailey has recorded 27 games with threeor-more field goals - the most in team history. He also has ninegames with four-or-more field goals - tops in team history.

#### **Dallas Cowboys Career**

Games with 3+ FGs	Made	Games with 4+ I	Gs Made
Players	Games	Players	Games
Dan Bailey	27	Dan Bailey	9
Rafael Septien	21	Chris Boniol	
Richie Cunningham.	11	Richie Cunninghan	13
Chris Boniol		Eddie Murray	
Eddie Murray	7	Five others	
Toni Fritsch	7		

He opened 2017 with four field goals against the N.Y. Giants (9/10), and since 2011 has posted the seventh-most games with three-plus field goals and is tied for the seventh-most games with four-plus field goals:

#### **Since 2011 - NFL**

Most Games with 3+ FGs				
ies	Players Games			
7	P. Ďawson, Cle/SF/Ari12			
1	S. Janikowski, Oak12			
2	J. Tucker, Bal12			
)	N. Novak, SD/Hou/LAC . 11			
3	G. Zuerlein, LAR11			
3	S. Hauschka, Sea/Buf10			
7	D. Bailey, Dal9			
	S. Gostkowski, NE9			
	R. Succop, KC/Ten9			
	B. Walsh, Min/Sea9			
֡	nes 7 1 2 ) 3			

# **BAILEY FROM 50**

For his career, Dan Bailey is 25-of-38 (65.8) from 50-plus yards, and sits atop the club's charts for 50-yarders in a season (six - 2013) and career, while he also boasts a franchise-long 56-yard field goal that he's hit three times, but most recently at Denver (9/17/17). He also boasts the 11th-highest percentage of field goals from this range in NFL history.

Bailey has hit two 50+ field goals in a game four times (three times in 2013), including most recently in the 2016 season opener against the N.Y. Giants (9/11/16), to tie Eddie Murray (at Minneso-

ta, 12/12/93) for the most in a single game.

Bailey was three-of-six in 2016 from 50 yards. He tied his career-long with a 56-yarder at Denver (9/17) for the 2017 season.

# **GAME-WINNING KICKS**

In his rookie season, Dan Bailey was called upon six times to win or tie the game with his foot. Four times he came through for Dallas. Bailey's four game-winning field goals were the most by a Dallas Cowboy in a single season and the most by a rookie in NFL history.

In 2012 Bailey had four opportunities to do the same, and he came through in three games including two in overtime. He added one game-winner in 2013 with a 35-yarder at the N.Y. Giants (11/24).

Bailey was one-of-two during the 2014 season.

His only game-winner of the 2015 season came at Washington (12/7) where he nailed a 54-yarder - tied for the second-longest kick of his career, and the longest game-winner of his career.

Bailey had his first game winner in 2017 at Oakland (12/17) when he ran true on a 19-yard go-ahead kick with 1:44 left.

In team history, there have now been 40 instances in which a kicker was true on a game-winning field goal with 2:00-or-less left in the fourth quarter or in overtime.

Bailey has rang true with 11 game-winners - and a franchise-best five in overtime - to serve as the most in team history:

# Dallas Cowboys Game-Winning Field Goals

Player	Opp, Date	Yards	Score	Time Left
Greene	PIT, 9/17/61	27	27-24	0:00
Greene	@NYG, 10/29/61	32	17-16	1:23
Villanueva	@Was, 11/13/66	37	31-30	0:19
Fritsch	@StL, 11/7/71	26	16-13	1:53
Fritsch	@Chi, 9/16/73	11	20-17	1:26
Herrera	STL, 11/13/74	20	17-14	0:04
Fritsch	@Phi, 10/26/75	42	20-17	0:01
Herrera	BAL, 9/26/76	32	30-27	0:03
Septien	@StL, 10/15/78	47	24-21	3:28-OT
Septien	@StL, 9/2/79	27	22-21	1:16
Septien	@NYG, 11/4/79	22	16-14	0:03
Septien	TB,10/9/81	42	27-24	4:38-OT
Septien	NO, 10/21/84	41	30-27	3:42-OT
Septien	NE, 11/22/84	23	20-17	0:04
Septien	@Phi, 10/19/86	38	17-14	0:02
Murray	@NYG, 1/2/94	41	16-13	4:16-OT
Bonioĺ	NYG, 12/17/95	35	21-20	0:00
Boniol	@SF, 11/10/96	29	20-17	0:00
Cunningham	WAS, 11/16/97	42	17-14	0:04
Seder	@Car, 10/1/00	24	16-13	11:08-OT
Seder	WAS, 10/15/01	26	9-7	0:00
Cundiff	@StL, 9/29/02	48	13-10	0:00
Cundiff	@NYG, 9/15/03	25	35-32	9:04-OT
Cundiff	PHI, 10/12/03	28	23-21	1:11
Cortez	NYG, 10/16/05	45	16-13	3:47-OT
Gramatica	@NYG, 12/2/06	46	23-20	0:06
Folk	@Buf, 10/8/07	53	25-24	0:02
Buehler	@Ind, 12/5/10	38	38-35	8:01-OT
Buehler	WAS, 12/19/10	39	33-30	0:55
Bailey	@SF, 9/18/11	19	27-24	12:10-OT
Bailey	WAS, 9/26/11	40	18-16	1:52
Bailey	@Was, 11/20/11	39	27-24	5:47-OT
Bailey	MIA, 11/24/11	28	20-19	0:00
Bailey	CLE, 11/18/12	38	23-20	6:07-OT
Bailey	@Cin, 12/9/12	40	20-19	0:00
Bailey	PIT, 12/16/12	21	27-24	13:36-OT
Bailey	@NYG, 11/24/13	35	24-21	0:00
Bailey	HOU, 10/5/14	49	20-17	7:45-OT
Bailey	@Was, 12/7/15	54	19-16	0:09
Bailey	@Oak, 12/17/17	19	20-17	1:44

# **ACCURATE & DEADLY**

After connecting on his first field goal at Seattle (10/12/14), Dan Bailey reached 100 career field goals made. His trek to 100 was made during his 54th career game, allowing him to become the third-fastest kicker in NFL history to get to that milestone:

#### Fastest to 100 Career Field Goals Made - NFL Player Games Justin Tucker ......50 Jan Stenerud..... Dan Bailey ..... 54

By reaching 100 career field goals made, Bailey's stats qualified amongst league record books for accuracy. He is now 182-of-204 on field goals for a connection percentage of 89.2 that makes him the second-most accurate kicker in NFL history:

Player	Years	GP	FGM	FGA	PCT
J. Tucker <sup>^</sup> , Bal	. 2012-17	94	197	219	90.0
D. Bailev^. Dal	. 2011-17	106	182	204	89.2
S. Gostkowski <sup>^</sup> , NE	2006-17	182	336	384	87.5
S. Hauschka <sup>^</sup> , Buf.		131	214	245	87.3
R. Gould <sup>^</sup> , SF	. 2005-17	190	322	371	86.8

^indicates active player

Against the LA Rams (10/1/17), Bailey played in his 100th game and hit a field goal to give him 177 at the centrury mark of games played to tie for the third-most field goals made:

# Most Field Goals Made in First 100 Games Played - NFL

Player	FGIVI
Jan Stenerud	180
Mike Vanderjagt	179
Dan Carpenter	177
Dan Bailev	177

# THE PUNT-ISHER

Dallas Cowboys punter Chris Jones serves as a weapon in the kicking game, and for his career he boasts a 45.0 gross average and a net average of 40.6, with 142 punts downed inside the 20-yard line - good for fourth all-time in team history.

In 2017 Jones is tied for third in the league with 29 punts downed inside the opponent's 20-yard line:

2017 NFL Punting L	eaders.	- In 20	
Player	Punt	TB	In20
Sam Koch, Bal	. 74	3	37
Kevin Huber, Cin	. 76	3	31
Chris Jones, Dal		3	29
Matt Haack, Mia	. 77	5	29
Bradley Pinion, SF	. 70	1	29

Jones is tops all-time amongst NFL punters in percentage punts downed inside the 20-yard line (min. 100 punts) with a 41.89 mark:

Punts Downed Inside	the Opp 2	20-Yard L	ine - Ni	L History
Plaver	Years	Punts	In20	
Chris Jones", Dai	2011-17	339	142	41.89
Jordan Berrv^. Pit	2015-17	184	76	41.30
Dustin Colquitt^, KC	. 2005-17	1,025	419	40.88
Matt Bosher^, Atl	. 2011-17	410	163	39.76
Johnny Hekker <sup>^</sup> , LAR	. 2012-17	488	193	39.55

^ indicates active player % Min. 100 punts

# SWITZ BEATZ

Rookie Ryan Switzer was drafted in the fourth round (133rd overall) of the 2017 NFL Draft to help improve Dallas' return game. Entering Week 16, Switzer is third in the NFL with a 25.8 kickoff return average, sixth with 541 kickoff return yards - both tops amongst all rookies - and 12th with 197 punt return yards. Overall, his 753 total return yards place him sixth in the league, most amongst rookies: most amongst rookies:

2017 NFL	Kick/	Pui	nt Ret	urn l	Lead	ers -	Total	Yard	ls
Plaver F	R Y	ds	Avq	TD	KR	Yds	Avg	TD	TotYds
Cooper, LAR2	29 39	90	13. <b>4</b>	0	30	845	28.2	1	1,235
Lockett, Sea3	31 18	39	6.1	0			24.0	0	982
Roberts, Atl2	20 1	54	7.7	0	36	815	22.6	0	969
Erickson, Cin3	34 2	50	7.4	0	29		21.3	0	869
Davis, GB	19 2°	14	11.3	0	25	601	24.0	0	815
Switzer, Dal*	23 2°	12	9.2	1	21	541	25.8	0	753
*indicates rookie									

# OH CAPTAIN, MY CAPTAIN

As voted on by the team, the following players were named captains for the 2017 season:

2017 Dallas Cowboys Captains Player Position Dan Bailey Kicker Tyrone Crawford Defensive End Sean Lee Linebacker Dak Prescott Quarterback Orlando Scandrick Cornerback Jason Witten Tight End

# 2017 DRAFT CLASS

The Dallas Cowboys drafted nine players - seven defensive, two offensive - in the 2017 NFL Draft. It was the fourth consecutive season the team leaned more towards defense, as 24 of the last 35 picks by Dallas in the last four drafts (2014-17) have been on that side of the ball. The new class started off with Dallas' first round choice - defensive end Taco Charlton - who was selected with the 28th overall pick out of Michigan.

Of the nine players chosen by Dallas, six made the final roster entering Week One while one (Marquez White) was signed to the club's practice squad and two released (Jordan Carrell, Joey Ivie). Below is a look at each of Dallas' picks in the 2017 Draft:

Round	#	Player	<b>Position</b>	College		
First	28	Taco Charlton	DE	Michigan		
Second	60	Chidobe Awuzie	CB	Colorado		
Third	92	Jourdan Lewis	CB	Michigan		
Fourth	133	Ryan Switzer	WR	North Carolina		
Sixth	191	Xavier Woods	S	Louisiana Tech		
Sixth	216	Marguez White	ČВ	Florida State		
Seventh	228	Joey Ivie	ĎΤ	Florida		
Seventh	239	Noáh Brown	WR	Ohio State		
	246	Jordan Carrell	DT	Colorado		
*Bold indicates made final roster						

# WELCOME TO DALLAS

Beginning with the start of free agency, Dallas added their share of new faces to compete for a chance to become a Cowboy in 2017. The following players mark the new additions and subtractions during the 2017 season:

**PLAYERS SIGNED** 

Player Byron Bell Bene' Benwikere Datone Jones Justin March-Lillard Brian Price Daniel Ross	Position T CB DE LB DT DT	Ex-Team Tennessee Carolina San Francisco Kansas City Green Bay Kansas City	2016 GP/GS 16/16% 4/4+@ 15/4+^ 5/5+\$ 1/0+& 0/0+!
Player Brandon Carr Barry Church Morris Claiborne Jack Crawford Ryan Davis Lance Dunbar Gavin Escobar Ronald Leary Terrell McClain Mark Sanchez J.J. Wilcox	PLAYE Position CB S CB DE DE DE RB TE G DT QB S	RS LOST New Team Baltimore Jacksonville N.Y. Jets Atlanta Buffalo L.A. Rams Kansas City Denver Washington Chicago Tampa Bay	2016 GP/GS 16/16 12/12 7/7 16/10 9/0 13/0 16/1 13/12 15/15 2/0 13/4

+ Indicates players acquired after final cuts.
% Byron Bell played in 16 games with Tennessee in 2015 but spent the 2016 season on Reserve/Injured with an ankle injury.
^ Datone Jones played in three games with San Francisco in 2017, but played in 15 games with four starts for Green Bay in 2016.

§ March Lillard played in two games with Miami and one with

\$ March-Lillard played in two games with Miami and one with Seattle in 2017. & Brian Price played one game with Green Bay in 2016. ! Daniel Ross was signed off Kansas City's practice squad as a rookie free agent.



# 2017 UNOFFICIAL DALLAS COWBOYS DEPTH CHART

as of Dec. 18, 2017

	OFFENSE												
WR LT	_		Dez Bryant Tyron Smith	19 79	Brice Butler Chaz Green	75	Byron Bell						
LG	_	64	Jonathan Cooper	79	Chaz Green	7.5	Dyron Dell						
C RG	_	70	Travis Frederick Zack Martin	73 73	Joe Looney Joe Looney								
RT TE	_		La'el Collins Jason Witten	75 84	Byron Bell James Hanna	87	Geoff Swaim	89	Blake Jarwin				
WR	_	11	Cole Beasley	10 85	Ryan Switzer	J.	oon ondin	<u>50</u>	<u></u>				
WR QB	_	4	Terrance Williams Dak Prescott	<u>7</u>	Noah Brown Cooper Rush								
RB	_	46	Alfred Morris	45	Rod Smith								

# **DEFENSE**

DE	_	90	DeMarcus Lawrence	93	Benson Mayowa	56	Datone Jones
DT	_	96	Maliek Collins	<u>66</u>	Lewis Neal		
DT	_	95	David Irving	76	Richard Ash	<u>68</u>	Daniel Ross
DE	_	98	Tyrone Crawford	<u>97</u>	Taco Charlton		
SLB	_	57	Damien Wilson	51	Kyle Wilber	53	Justin March-Lillard
MLB	_	59	Anthony Hitchens	54	Jaylon Smith		
WLB	_	50	Sean Lee	52	Justin Durant		
CB	_	<u>27</u>	<u>Jourdan Lewis</u>	23	Bené Benwikere		
CB	_	<u>33</u>	Chidobe Awuzie	30	Anthony Brown		
CB	_	32	Orlando Scandrick		•		
SS	_	38	Jeff Heath	35	Kavon Frazier		
FS	-	31	Byron Jones	<u>25</u>	Xavier Woods		

# **SPECIAL TEAMS**

P – 6 Chris Jones K – 5 Dan Bailey

LS – 91 Louis Philippe Ladouceur

H – 6 Chris Jones

KOR – <u>10 Ryan Switzer</u> <u>27 Jourdan Lewis</u>

PR – 10 Ryan Switzer 11 Cole Beasley 27 Jourdan Lewis

<u>rookies underlined</u> [injured players]

# PRONUNCIATION GUIDE

CHIDOBE AWUZIE	CHID-oh-bay ah-WOOZ-yay	DAYTONE Jones	DAY-tone
BENÉ BENWIKERE	buh-NAY ben WICK-er-ee	Louis-Philippe LADOUCEUR.	.LAH-doo-sahr
LA'EL Collins	—.	Benson MAYOWA	
MALIEK Collins		XAVIER Woods	
KAVON Frazier	KAY-von	70 (1) [2] (1) (1)	.EGR Zay VOO OI

# **COACHING STAFF**

Head Coach: Jason Garrett

Assistants: Joe Baker (secondary), Brett Bech (asst. strength and conditioning), Rich Bisaccia (asst. head coach/special teams coordinator), Ben Bloom (assistant coach/special projects), Gary Brown (running backs), Stephen Brown (offensive assistant), Marc Colombo (asst. offensive line), Derek Dooley (wide receivers), Matt Eberflus (passing game coordinator/linebackers), Greg Jackson (safeties), Leon Lett (defensive tackles), Scott Linehan (offensive coordinator), Steve Loney (tight ends), Rod Marinelli (defensive coordinator/defensive line), Keith O'Quinn (asst. special teams), Frank Pollack (offensive line), Kendall Smith (asst. strength and conditioning), Kyle Valero (asst. wide receivers), Turner West (defensive assistant), Wade Wilson (quarterbacks), Mike Woicik (strength and conditioning coordinator).

# DALLAS COWBOYS 2017 ALPHABETICAL ROSTER (Dec. 18, 2017)

	(Dec. 18, 2017)										
NO	NAME	POS	HGT	WGT	BIRTH- DATE	NFL EXP	COLLEGE	HIGH SCHOOL HOMETOWN			
76	Ash. Richard	DT	6-3	320	8/4/92	1	Western Michigan	Pahokee, Fla.			
33	Awuzie, Chidobe	CB	6-0	202	5/24/95	R	Colorado	San Jose, Calif.			
5	Bailey, Dan	K	6-0	195	1/26/88	7	Oklahoma State	Mustang, Okla.			
11 75	Beasley, Cole	WR T	5-8 6 5	180	4/26/89 1/17/89	6	Southern Methodist	Little Elm, Texas			
<u>75</u> 23	Bell, Byron Benwikere, Bené	CB	6-5 6-0	320 195	9/3/91	7 4	New Mexico San Jose State	Greenville, Texas Fontana, Calif.			
30	Brown, Anthony	CB	5-11	196	12/15/93	2	Purdue	Tampa, Fla.			
85	Brown, Noah	WR	6-2	225	1/6/96	Ŕ	Ohio State	Flanders, N.J.			
88	Bryant, Dez	WR	6-2	220	11/4/88	8	Oklahoma State	Lufkin, Texas			
19 97	Butler, Brice Charlton, Taco	WR DE	6-3 6-6	220 270	1/29/90 11/7/94	<u>5</u>	San Diego State	Norcross, Ga.			
71	Collins, La'el	T	6-4	320	7/26/93	R 3	Michigan Louisiana State	Pickerington, Ohio Baton Rouge, La.			
96	Collins, Maliek	ĎΤ	6-2	308	4/8/95	2	Nebraska	Kansas City, Mo.			
64	Cooper, Jonathan	G	6-2	308	1/19/90	5	North Carolina	Wilmington, N.C.			
98	Crawford, Tyrone	DL	6-4	290	11/22/89	6	Boise State	Windsor, Ontario			
52	Durant, Justin	LB	6-1	230	9/21/85	11	Hampton	Florence, S.C.			
35 72	Frazier, Kavon Frederick, Travis	S C	6-0 6-4	220 320	8/11/94 3/18/91	2 5	Central Michigan Wisconsin	Grand Rapids, Mich. Sharon, Wis.			
79	Green, Chaz	G/T	6-5	318	4/8/92	3	Florida	Tampa, Fla.			
84	Hanna, James	TE	6-4	260	7/14/89	6	Oklahoma	Flower Mound, Texas			
38	Heath, Jeff	S	6-1	212	5/14/91	5	Saginaw Valley State	Lake Orion, Mich.			
59	Hitchens, Anthony	LB	6-0	235	6/10/92	4	lowa	Lorain, Ohio			
95 89	Irving, David Jarwin, Blake	DL TE	6-7 6-5	290 260	8/18/93 7/16/94	3 R	lowa State	San Jacinto, Calif. Tuttle. Okla.			
31	Jones, Byron	S	6-0	205	9/26/92	3	Oklahoma State Connecticut	New Britain, Conn.			
6	Jones, Chris	P	6-0	205	7/21/89	6	Carson Newman	Rome, Ga.			
56	Jones, Datone	DE	6-5	288	7/24/90	5	UCLA	Los Angeles, Calif.			
91	Ladouceur, Louis-Philippe		6-5	256	3/13/81	13	California	Pointe-Claire, Quebec			
90 50	Lawrence, DeMarcus	DE LB	6-3 6-2	265 245	4/28/92 7/22/86	4 8	Boise State	Aiken, S.C.			
27	Lee, Sean Lewis, Jourdan	CB	5-10	195	8/31/95	R	Penn State Michigan	Pittsburgh, Pa. Detroit, Mich.			
73	Looney, Joe	C	6-3	315	8/31/90	5	Wake Forest	Lake Worth, Fla.			
53	March-Lillard, Justin	LB	6-0	222	7/5/93	3	Akron	Danville, III.			
70	Martin, Zack	G_	6-4	315	11/20/90	4	Notre Dame	Indianapolis, Ind.			
<u>93</u> 46	Mayowa, Benson Morris, Alfred	DE RB	6-3 5-10	265 222	8/3/91 12/12/88	<u>5</u>	Idaho Florida Atlantic	Inglewood, Calif. Pensacola, Fla.			
66	Neal, Lewis	DT	6-0	280	5/17/95	R	Louisiana State	Wilson, N.C.			
4	Prescott, Dak	QB	6-2	238	7/29/93	2	Mississippi State	Haughton, La.			
68	Ross, Daniel	DT	6-3	305	3/5/93	R	N.E. Mississippi C.C.	Louisville, Ky.			
7	Rush, Cooper	QB	6-3	225	11/21/93	R	Central Michigan	Charlotte, Mich.			
32 54	Scandrick, Orlando Smith, Jaylon	CB LB	5-10 6-2	196 245	2/10/87 6/14/95	10 1	Boise State Notre Dame	Los Alamitos, Calif. Fort Wayne, Ind.			
41	Smith, Keith	FB	6-0	240	4/8/92	4	San Jose State	Covina, Calif.			
45	Smith, Rod	RB	6-3	235	1/10/92	3	Ohio State	Joplin, Mo.			
77	Smith, Tyron	<u>T</u>	6-5	320	12/12/90	7	Southern California	Moreno Valley, Calif.			
87	Swaim, Geoff	TE	6-4	260	9/16/93	3	Texas	Chico, Calif.			
10 51	Switzer, Ryan Wilber, Kyle	WR LB	5-8 6-4	185 245	11/4/94 4/26/89	R 6	North Carolina Wake Forest	Charleston, W.Va. Apopka, Fla.			
83	Williams, Terrance	WR	6-2	210	9/8/89	5	Baylor	Dallas, Texas			
57	Wilson, Damien	LB	6-1	245	5/28/93	3	Minnesota	Gloster, Miss.			
82	Witten, Jason	ŢΕ	6-6	263	5/6/82	15	Tennessee_	Elizabethton, Tenn.			
25	Woods, Xavier	S	5-11	202	7/26/95	R	Louisiana Tech	Monroe, La.			
RESE	RVE/EXEMPT										
21	Elliott, Ezekiel	RB	6-0	228	7/22/95	2	Ohio State	St. Louis, Mo.			
DDAG	TICE SOLIAD										
18	TICE SQUAD Brown, Brian	WR	6-0	204	10/22/94	R	Richmond	Richmond Va.			
78	Edwards, Kadeem	Ğ	6-4	315	1/24/91	1	Tennessee State	Sanford, Fla.			
58	Johnson, Tre'von	ĹB	6-1	235	2/10/95	R	Weber State	St. Louis, MO			
62	Jones, Jarron	T	6-6	320	3/11/94	R	Notre Dame	Rochester, N.Y.			
14	Lenoir, Lance	WR	6-0	210	2/9/95	R	Western Illinois	Chicago, III.			
17 28	Moore, Kellen Showers, Jameill	QB S	6-0 6-2	200 222	7/12/89 9/6/91	6 1	Boise State Texas-El Paso	Prosser, Wash. Killeen, Texas			
67	Vellano, Joe	ĎΤ	6-2	300	10/30/88	3	Maryland	Rexford, N.Y.			
39	White, Marquez	СB	6-0	190	10/29/94	Ř	Flordia State	Dothan, Ala.			
DESE	RVE/INJURED										
80	Gathers, Rico	TE	6-6	285	1/7/94	1	Baylor	Reserve, La.			
26	Thomas, Duke	CB	5-10	192	5/21/94	1	Texas	Middletown, Conn.			
55	Paea, Stephen	DT	6-1	295	5/11/88	7	Oregon State	Auckland, New Zealand			
92	Price, Brian	DT	6-3	318	6/24/94	1	Texas-San Antonio	Lafayette, Ind.			
99	Tapper, Charles	DE	6-2	270	5/7/93	2	Oklahoma	Baltimore, Md.			

# DALLAS COWBOYS 2017 NUMERICAL ROSTER (Dec. 18, 2017)

				(	Dec. 18	3, 2017)			
NO	NAME	POS	HGT	WGT	AGE	NFL EXP	COLLEGE	HOW ACQ	2017 GP-GS-DNP-IA
4	Dak Prescott	QB	6-2	238	24	2	Mississippi State	D4b-'16	13 -13 - 0 - 0
5	Dan Bailey	K	6-0	195	29	7	Oklahoma State	FA-'11	9 - 0 - 0 - 4
6	Chris Jonés	Р	6-0	205	28	6	Carson Newman	FA-'11	13 - 0 - 0 - 0
. 7	Cooper Rush	QB	6-3	225	24	R	Central Michigan	FA-'17	2 - 0 - 6 - 5
10	Ryan Switzer	WR	<u>5-8</u>	185	23	<u>R</u>	North Carolina	D4-'17	13 - 0 - 0 - 0
11	Cole Beasley	WR	5-8 6-3	180 220	28	6	Southern Methodist	FA-'12	13 - 4 - 0 - 0 11 - 0 - 0 - 2
19 23	Brice Butler Bené Benwikere	WR CB	6-3 6-0	220 195	27 26	5 4	San Diego State San Jose State	T(Oak)-'15 T(Cin)-'17	10 - 0 - 0 - 2
25	Xavier Woods	S	5-11	202	22	Ř	Louisiana Tech	D6a-'17	13 - 3 - 0 - 0
27	Jourdan Lewis	ČB	5-10	195	22	R	Michigan	D3-'17	12 - 5 - 0 - 1
30	Anthony Brown	СВ	5-11	196	24	2	Purdue	D6a-'16	13 - 9 - 0 - 0
31	Byron Jones	S	6-0	205	25	3	Connecticut	D1-'15	13 -13 - 0 - 0
32	Orlando Scandrick	CB	5-10	196	30	10	Boise State	D5-'08	10 -10 - 0 - 3
33 35	Chidobe Awuzie Kavon Frazier	CB S	6-0 6-0	202 220	22 23	R 2	Colorado Central Michigan	D2-'17 D6b-'16	7 - 4 - 0 - 6 12 - 0 - 0 - 1
38	Jeff Heath	S	6-1	212	26	5	Saginaw Valley State		12 - 12 - 0 - 1
41	Keith Smith	FВ	6-0	240	25	4	San Jose State	FA-'15	13 - 2 - 0 - 0
45	Rod Smith	RB	6-3	235	25	2	Ohio State	FA-'15	13 - 1 - 0 - 0
46	Alfred Morris	RB	5-10	222	29	6	Florida Atlantic	UFA(Was)-'16	12 - 4 - 1 - 0
50	Sean Lee	LB	6-2	245	31	8	Penn State	D2-'10	9 - 9 - 0 - 4
51	Kyle Wilber	LB	6-4	245	28	6	Wake Forest	D4a-'12	13 - 0 - 0 - 0
52 53	Justin Durant Justin March-Lillard	LB LB	6-1 6-0	230 222	32 24	11 3	Hampton Akron	FA-'16 FA-'17	6 - 2 - 0 - 7 9 - 0 - 0 - 2
54	Jaylon Smith	LB	6-2	245	22	1	Notre Dame	D2-'16	13 - 6 - 0 - 0
56	Datone Jones	DE	6-5	288	27	5	UCLA	FA-'17	5 - 0 - 0 - 1
57	Damien Wilson	LB	6-1	245	24	3	Minnesota	D4-'15	13 - 7 - 0 - 0
59	Anthony Hitchens	LB	6-0	235	25	4	Iowa	D4-'14	9 - 9 - 0 - 4
64	Jonathan Cooper	G	6-2	308	27	5	North Carolina	FA-'16	10 -10 - 0 - 3
66	Lewis Neal	DT	6-0	280	22	R	Louisiana State	FA-'17	4 - 0 - 0 - 1
<u>68</u> 70	Daniel Ross	DT G	6-3	305	24 27	R	N.E. Mississippi C.C.		<u>1 - 0 - 0 - 4</u> 13 -13 - 0 - 0
70 71	Zack Martin La'el Collins	T	6-4 6-4	315 320	27 24	4 3	Notre Dame Louisiana State	D1-'14 FA-'15	13 -13 - 0 - 0
72	Travis Frederick	Ċ	6- <del>4</del>	320	26	5	Wisconsin	D1-'13	13 -13 - 0 - 0
73	Joe Looney	č	6-3	315	27	5	Wake Forest	UFA(Ten)-'16	13 - 0 - 0 - 0
75	Byron Bell	T	6-5	320	28	7	New Mexico	UFA(Ten)-'17	10 - 1 - 0 - 3
76	Richard Ash	DT	6-3	320	25	1	Western Michigan	FA-'16	8 - 2 - 0 - 0
77	Tyron Smith	T	6-5	320	27	7	Southern California	D1-'11	11 -11 - 0 - 2
79	Chaz Green	G/T	6-5	318	25	3	Florida	D3-'15	12 - 4 - 1 - 0
82 83	Jason Witten Terrance Williams	TE WR	6-6 6-2	263 210	35 28	15 5	Tennessee Baylor	D3-'03 D3a-'13	13 -13 - 0 - 0 13 -12 - 0 - 0
84	James Hanna	TE	6- <u>2</u> 6-4	260	28	6	Oklahoma	D6-'12	13 - 12 - 0 - 0
85	Noah Brown	WR	6-2	225	21	Ř	Ohio State	D7b-'17	10 - 0 - 0 - 3
87	Geoff Swaim	TE	6-4	260	24	3	Texas	D7c-'15	12 - 1 - 0 - 1
88	Dez Bryant	WR	6-2	220	29	8	Oklahoma State	D1-'10	13 -13 - 0 - 0
89	Blake Jarwin	<u>TE</u>	6-5	260	23	R	Oklahoma State	FA-'17	1 - 0 - 0 - 6
90	DeMarcus Lawrence	DE	6-3	265	25	4	Boise State	D2-'14	13 -13 - 0 - 0
91 93	Louis-Philippe Ladouceu	DE	6-5 6-3	256 265	36 26	13 5	California	FA-'05	13 - 0 - 0 - 0
95 95	Benson Mayowa David Irving	DL	6-3 6-7	290	26 24	3	Idaho Iowa State	RFA(Oak)-'16 PS(KC)-'15	12 - 2 - 0 - 1 7 - 7 - 0 - 2
96	Maliek Collins	DT	6-2	308	22	2	Nebraska	D3-'16	13 -13 - 0 - 0
97	Taco Charlton	DĖ	6-6	270	23	R	Michigan	D1-'17	13 - 0 - 0 - 0
98	Tyrone Crawford	DL	6-4	290	28	6	Boise State	D3-'12	13 -11 - 0 - 0
5505	D. (E. (E. (E. A.D.T.								
	RVE/EXEMPT	DD	6.0	220	22	2	Ohio Stata	D1-'16	0 0 0 0
21	Ezekiel Elliott	RB	6-0	228	22	2	Ohio State	טו- וט	8 - 8 - 0 - 0
PRAC	TICE SQUAD								
14	Lance Lenoir	WR	6-0	210	22	R	Western Illinois	FA-'17	
17	Kellen Moore	QB	6-0	200	28	6	Boise State	FA-'15	0 - 0 - 5 - 1
18	Brian Brown	WR	6-0	204	23	R	Richmond	FA-'17	
28	Jameill Showers	S	6-2	222	26	1	Texas-El Paso	FA-'15_	
39	Marquez White	CB	6-0	190	23	R	Florida State	D6b-'17	
58	Tre'von Johnson	ĻΒ	6-1	235	22	R	Weber State	FA-'17	
62 67	Jarron Jones	T	6-6	320	23	R	Notre Dame	FA-'17 FA-'17	
67 78	Joe Vellano Kadeem Edwards	DT G	6-2 6-4	300 315	29 26	3 1	Maryland Tennessee State	FA- 17 FA-'16	
70	Raueem Edwards	G	0-4	313	20	1	Termessee State	FA- 10	
RESE	RVE/INJURED								
26	Duke Thomas	CB	5-10	192	23	1	Texas	FA-'17	
55	Stephen Paea	DT	6-1	295	29	7	Oregon State	UFA(Cle)-'17	4 - 4 - 0 - 1
80	Rico Gathers	TE	6-6	285	23	1	Baylor	D6d-'16	0 0 0 0
92	Brian Price	DT	6-3	318	23	1	Texas-San Antonio	W(GB)-'17	8 - 0 - 0 - 0
99	Charles Tapper	DE	6-2	270	24	2	Oklahoma	D4a-'16	

# DALLAS COWBOYS 2017 POSITIONAL ROSTER (Dec. 18, 2017)

NO NAME	POS	HGT	WGT	AGE	NFL EXP	COLLEGE	HOW ACQ
Quarterback (2) 4 Dak Prescott 7 Cooper Rush	QB QB	6-2 6-3	238 225	24 24	2 R	Mississippi State Central Michigan	D4b-'16 FA-'17
Running Back (4) 34 Trey Williams 41 Keith Smith 45 Rod Smith 46 Alfred Morris	RB FB RB RB	5-7 6-0 6-3 5-10	200 240 235 222	25 25 25 29	1 4 2 6	Texas A&M San Jose State Ohio State Florida Atlantic	FA-'17 FA-'15 FA-'15 UFA(Was)-'16
Wide Receiver (6)  10 Ryan Switzer  11 Cole Beasley  19 Brice Butler  83 Terrance Williams  85 Noah Brown  88 Dez Bryant	WR WR WR WR WR	5-8 5-8 6-3 6-2 6-2 6-2	185 180 220 210 225 220	23 28 27 28 21 29	R 6 5 5 R 8	North Carolina Southern Methodist San Diego State Baylor Ohio State Oklahoma State	D4-'17 FA-'12 T(Oak)-'15 D3a-'13 D7b-'17 D1-'10
<b>Tight End (4)</b> 82 Jason Witten 84 James Hanna 87 Geoff Swaim 89 Blake Jarwin	TE TE TE TE	6-6 6-4 6-4 6-5	263 260 260 260	35 28 24 23	15 6 3 R	Tennessee Oklahoma Texas Oklahoma State	D3-'03 D6-'12 D7c-'15 FA-'17
Offensive Line (8) 64 Jonathan Cooper 70 Zack Martin 71 La'el Collins 72 Travis Frederick 73 Joe Looney 75 Byron Bell 77 Tyron Smith 79 Chaz Green	G G T C C T T G/T	6-2 6-4 6-4 6-3 6-5 6-5 6-5	308 315 320 320 315 320 320 318	27 27 24 26 27 28 27 25	5 4 3 5 7 7 3	North Carolina Notre Dame Louisiana State Wisconsin Wake Forest New Mexico Southern California Florida	FA-'16 D1-'14 FA-'15 D1-'13 UFA(Ten)-'16 UFA(Ten)17 D1-'11 D3-'15
Defensive Line (10) 56 Datone Jones 66 Lewis Neal 76 Richard Ash 90 DeMarcus Lawrence 93 Benson Mayowa 95 David Irving 96 Maliek Collins 97 Taco Charlton 98 Tyrone Crawford 68 Daniel Ross	DE DT DE DE DL DT DE DL DT DE DL	6-5 6-0 6-3 6-3 6-3 6-7 6-2 6-6 6-4 6-3	288 280 320 265 265 290 308 270 290 305	27 22 25 25 26 24 22 23 28 24	5 R 1 4 5 3 2 R 6 R	UCLA Louisiana State Western Michigan Boise State Idaho Iowa State Nebraska Michigan Boise State N.E. Mississippi C.C.	FA-'17 FA-'16 D2-'14 RFA(Oak)-'16 PS(KC)-'15 D3-'16 D1-'17 D3-'12 PS(KC)-'17
Linebackers (7) 50 Sean Lee 51 Kyle Wilber 52 Justin Durant 53 Justin March-Lillard 54 Jaylon Smith 57 Damien Wilson 59 Anthony Hitchens	LB LB LB LB LB LB	6-2 6-4 6-1 6-0 6-2 6-1 6-0	245 245 230 222 245 245 235	31 28 32 24 22 23 25	8 6 11 3 1 3 4	Penn State Wake Forest Hampton Akron Notre Dame Minnesota Iowa	D2-'10 D4a-'12 FA-'16 FA-'17 D2-'16 D4-'15 D4-'14
Defensive Backs (9) 23 Bené Benwikere 25 Xavier Woods 27 Jourdan Lewis 30 Anthony Brown 31 Byron Jones 32 Orlando Scandrick 33 Chidobe Awuzie 35 Kavon Frazier 38 Jeff Heath	CB S CB CB S CB CB S S	6-0 5-11 5-10 5-11 6-0 5-10 6-0 6-0 6-1	195 202 195 196 205 196 202 220 212	25 22 22 23 25 30 22 23 26	4 R R 2 3 10 R 2 5	San Jose State Louisiana Tech Michigan Purdue Connecticut Boise State Colorado Central Michigan Saginaw Valley State	T(Cin)-'17 D6a-'17 D3-'17 D6a-'16 D1-'15 D5-'08 D2-'17 D6b-16 FA-'13
Specialists (3) 5 Dan Bailey 6 Chris Jones 91 Louis-Philippe Ladouceur	K P LS	6-0 6-0 6-5	195 205 256	29 28 36	7 6 13	Oklahoma State Carson Newman California	FA-'11 FA-'11 FA-'05

# **HOW THE COWBOYS WERE BUILT**

## FROM THE DRAFT (31):

2003 - Jason Witten (3rd, Tennessee)

2008 - Orlando Scandrick (5th, Boise State)

**2010** - Dez Bryant (1st, Oklahoma State) Sean Lee (2nd, Penn State)

2011 - Tyron Smith (1st, Southern California)

2012 - Tyrone Crawford (3rd, Boise State) Kyle Wilber (4th, Wake Forest) James Hanna (6th, Oklahoma)

2013 - Travis Frederick (1st, Wisconsin) Terrance Williams (3rd, Baylor)

2014 - Zack Martin (1st, Notre Dame) DeMarcus Lawrence (2nd, Boise State) Anthony Hitchens (4th, Iowa)

2015 - Byron Jones (1st, Connecticut) Chaz Green (3rd, Florida) Damien Wilson (4th, Minnesota) Geoff Swaim (7th, Texas)

2016 - Ezekiel Elliott (1st, Ohio State)
Jaylon Smith (2nd, Notre Dame)
Maliek Collins (3rd, Nebraska)
Charles Tapper (4th, Oklahoma)^
Dak Prescott (4th, Mississippi State)
Anthony Brown (6th, Purdue)
Kavon Frazier (6th, Central Michigan)
Rico Gathers (6th, Baylor)^

2017 - Taco Charlton (1st, Michigan)
 Chidobe Awuzie (2nd, Colorado)
 Jourdan Lewis (3rd, Michigan)
 Ryan Switzer (4th, North Carolina)
 Xavier Woods (6th, Louisiana Tech)
 Noah Brown (7th, Ohio State)

**SIGNED AS FREE AGENTS (18):** 

2005 - Louis-Philippe Ladouceur (California)

2011 - \*Dan Bailey (Oklahoma State) \*Chris Jones (Carson Newman)

2012 - \*Cole Beasley (Southern Methodist)

2013 - \*Jeff Heath (Saginaw Valley State)

2015 - Kellen Moore (Boise State) \*La'el Collins (Louisiana State)

2016 - Justin Durant (Hampton) #Joe Looney (Tennessee, Wake Forest) #Alfred Morris (Washington, Florida Atlantic) %Benson Mayowa (Oakland, Idaho)

2017 - #Byron Bell (Tennessee, New Mexico)
Justin March-Lillard (Akron)
Datone Jones (UCLA)
#Stephen Paea (Cleveland, Oregon State)^
Duke Thomas (Texas)^
\*Blake Jarwin (Oklahoma State)
\*Cooper Rush (Central Michigan)

IN TRADES (2):

2015 - Brice Butler (San Diego State from Oakland)

2017 - Bene' Benwikere (San Jose State from Cincinnati)

WAIVERS (1):

2015 - Brian Price (Texas-San Antonio from Green Bay)^

PRACTICE SQUAD (2):

**2015** - David Irving (Iowa State from Kansas City)

**2017** - Daniel Ross (N.E. Mississippi C.C. from Kansas City)

# - Unrestricted Free Agent

% - Restricted Free Agent

\* - Undrafted Free Agent

^ - Reserve/Injured

& - Reserve/PUP or Reserve/NFI


@ - Reserve/Suspended

#### **CONTRACT STATUS** Signed Signed Signed **Plaver** Thru **Plaver Plaver** Awuzie, Chidobe...... 2020 Hanna, James ...... 2018 Prescott, Dak......2019 Price, Brian ...... 2017 Bailey, Dan ...... 2020 Heath, Jeff ...... 2019 Hitchens, Anthony......2017 Ross, Daniel ...... 2018 Irving, David......2017 Rush, Cooper ...... 2019 Jones, Chris......2021 Smith, Keith ...... 2017 Jones, Datone ......2018 Bryant, Dez......2019 Smith, Rod......2018 Smith, Tyron 2023 Swaim, Geoff 2018 Switzer, Ryan 2020 Butler, Brice ...... 2017 Ladouceur, L.P......2017 Charlton, Taco ...... 2020 Lawrence, DeMarcus......2017 Collins, La'el ......2020 Lee, Sean ...... 2019 Tapper, Charles ......2019 Collins, Maliek ...... 2019 Lewis, Jourdan ...... 2020 Cooper, Jonathan ..... 2017 Thomas, Duke ...... 2018 Looney, Joe ..... 2017 Crawford, Tyrone ...... 2020 March-Lillard, Justin ...... 2018 Wilber, Kyle......2017 Martin, Zack......2018 Mayowa, Benson......2018 Fraziér, Kavon ...... 2019 Moore, Kellen ...... 2017 Witten, Jason...... 2020 Frederick, Travis.......2023 Morris, Alfred ...... 2017 Woods, Xavier ...... 2020 Gathers, Rico......2019 Neal, Lewis ...... 2018 Green, Chaz ...... 2018 Paea, Stephen......2017

# Dallas Cowboys 2017 Season Contracts

	OFFENSE	2017	2018	2019	2020	2021	2022	2023	2024	CONTRACT DETAILS
	Prescott, Dak				UFA					Signed four-year rookie contract in 2016
QB	Moore, Kellen		UFA							Signed one-year contract in 2017
١	Rush, Cooper				RFA	UFA				Signed three-year rookie contract in 2017
	Elliott, Ezekiel*				5th YR OPT	UFA				Signed four-year rookie contract in 2016
m	Morris, Alfred		UFA							Signed two-year contract in 2016
2	Smith, Keith		RFA	UFA						Signed two-year contract in 2016
	Smith, Rod			UFA						Signed two-year contract in 2017
	Beasley, Cole			UFA						Signed four-year contract in 2015
	Bryant, Dez				UFA					Signed five-year contract in 2015
N N	Butler, Brice		UFA							Signed one-year contract in 2017
	Brown, Noah					UFA				Signed four-year rookie contract in 2017
	Switzer, Ryan					UFA				Signed four-year rookie contract in 2017
	Williams, Terrance					UFA				Signed four-year contract in 2017
	Hanna, James			UFA						Signed a three-year contract in 2016
l	Jarwin, Blake				RFA	UFA				Signed a three-year contract in 2017
l#	Gathers, Rico*				RFA	UFA				Signed a three-year contract in 2017
Ι'	Swaim, Geoff			UFA						Signed four-year rookie contract in 2015
	Witten, Jason						UFA			Signed four-year contract extension in 2017
	Bell, Byron		UFA							Signed one-year contract in 2017
	Collins, La'el				UFA					Signed two-year contract extension in 2017
	Cooper, Jonathan		UFA							Signed one-year contract in 2017
با	Frederick, Travis								UFA	Signed six-year contract extension in 2016
0	Green, Chaz			UFA						Signed four-year rookie contract in 2015
	Looney, Joe		UFA							Signed two-year contract in 2016
	Martin, Zack		5th YR OPT	UFA						Signed four-year rookie contract in 2014
	Smith, Tyron								UFA	Signed eight-year contract extension in 2014

	DEFENSE	2017	2018	2019	2020	2021	2022	2023	2024	CONTRACT DETAILS
	Charlton, Taco					5th YR OPT	UFA			Signed four-year rookie contract in 2017
	Collins, Maliek				UFA					Signed four-year rookie contract in 2016
	Crawford, Tyrone					UFA				Signed five-year contract extension in 2015
	Irving, David		RFA	UFA						Signed one-year contract in 2017
	Jones, Datone			UFA						Signed a two-year contract in 2017
_	Lawrence, DeMarcus		UFA							Signed four-year rookie contract in 2014
Ω	Mayowa, Benson			UFA						Signed three-year contract in 2016
	Neal, Lewis			ERFA	RFA	UFA				Signed a two-year contract in 2017
	Paea, Stephen*		UFA							Signed one-year contract in 2017
	Price, Brian		ERFA	ERFA	RFA	UFA				Signed one-year contract in 2017
	Ross, Daniel			ERFA	RFA	UFA				Signed a two-year contract in 2017
	Tapper, Charles*				UFA					Signed four-year rookie contract in 2016
	Durant, Justin		UFA							Signed one-year contract in 2017
	Hitchens, Anthony		UFA							Signed four-year rookie contract in 2014
	Lee, Sean				UFA					Signed six-year contract extension in 2013
9	March-Lillard, Justin			UFA						Signed a two-year contract in 2017
-	Smith, Jaylon				RFA	UFA				Signed four-year rookie contract in 2016
	Wilber, Kyle		UFA							Re-signed two-year contract in 2016
	Wilson, Damien			UFA						Signed four-year rookie contract in 2015
	Awuzie, Chidobe					UFA				Signed four-year rookie contract in 2017
	Benwikere, Bené		UFA							Signed one-year contract in 2017
	Brown, Anthony				UFA					Signed four-year rookie contract in 2016
_	Frazier, Kavon				UFA					Signed four-year rookie contract in 2016
DB	Heath, Jeff				UFA					Signed four-year contract in 2016
-	Jones, Byron			5th YR OPT	UFA					Signed four-year rookie contract in 2015
	Lewis, Jourdan					UFA				Signed four-year rookie contract in 2017
	Scandrick, Orlando				UFA					Signed one-year extension following five-year contract signed in 2013
	Thomas, Duke*			ERFA	RFA	UFA				Signed two-year contract in 2017



Player is under contract for season
Player will be an un-restricted free agent
Player will be a restricted free agent
Player will be a restricted free agent
Player has a fifth-year option available on their rookie contract
Player will be an exclusive rights free agent
\* Player is currently on a reserve list

# WHEN THE COWBOYS WERE BUILT

Here's a look at when they came to the NFL and the Cowboys

### 1st Round (9)

[24] Dez Bryant (2010)

[9] Tyron Smith (2011)

[7] Jonathan Cooper (2013-Ari)

[26] Datone Jones (2013-GB)

[31] Travis Frederick (2013)

[16] Zack Martin (2014)

[27] Byron Jones (2015)

[4] Ezekiel Elliott (2016)

[28] Taco Charlton (2017)

# **2nd Round (6)**

[48] Justin Durant (2007-Jac)

[55] Sean Lee (2010)

[53] Stephen Paea (2011-Chi)

[34] DeMarcus Lawrence (2014)

[34] Jaylon Smith (2016)

[60] Chidobe Awuzie (2017)

# 3rd Round (6)

[69] Jason Witten (2003)

[81] Tyrone Crawford (2012)

[74] Terrance Williams (2013)

[91] Chaz Green (2015)

[67] Maliek Collins (2016)

[92] Jourdan Lewis (2017)

# 4th Round (7)

[113] Kyle Wilber (2012)

[117] Joe Looney (2012-SF)

[119] Anthony Hitchens (2014)

[127] Damien Wilson (2015)

[101] Charles Tapper (2016) [135] Dak Prescott (2016)

[133] Ryan Switzer (2017)

# 5th Round (3)

[143] Orlando Scandrick (2008)

[148] Bene' Benwikere (2014-Car)

[191] Xavier Woods (2017)

# 6th Round (4)

[173] Alfred Morris (2012-Was)

[186] James Hanna (2012)

[189] Anthony Brown (2016)

[212] Kavon Frazier (2016)

# 7th Round (3)

[209] Brice Butler (2013-Oak)

[246] Geoff Swaim (2015)

[239] Noah Brown (2017)

# **Undrafted (17)**

L.P. Ladouceur (2005-NO)

Dan Bailey (2011)

Byron Bell (2011-Car) Chris Jones (2011)

Cole Beasley (2012)

Kellen Moore (2012-Det)

Jeff Heath (2013)

Benson Mayowa (2013-Sea)

Keith Smith (2014)

La'el Collins (2015) David Irving (2015-KC)

Justin March-Lillard (2015-KC)

Brian Price (2016-GB) Blake Jarwin (2017)

Lewis Neal (2017)

Daniel Ross (2017-Hou)

Cooper Rush (2017)

# WHEN THEY GOT TO THE COWBOYS

# 2003 (1)

Jason Witten, Round 3

# 2005 (1)

Louis-Philippe Ladouceur, free agent

#### 2008 (1)

Orlando Scandrick, Round 5

# 2010 (2)

Dez Bryant, Round 1 Sean Lee, Round 2

# 2011 (3)

Tyron Smith, Round 1

Dan Bailey, undrafted free agent
Chris Jones, undrafted free agent

#### 2012 (4)

Tyrone Crawford, Round 3 Kyle Wilber, Round 4 James Hanna, Round 6 Cole Beasley, undrafted free agent

# 2013 (3)

Travis Frederick, Round 1 Terrance Williams, Round 3 Jeff Heath, undrafted free agent

## 2014 (4)

Zack Martin, Round 1

DeMarcus Lawrence, Round 2

Anthony Hitchens, Round 4

Keith Smith, undrafted free agent

# 2015 (8)

Byron Jones, Round 1
Chaz Green, Round 3
Damien Wilson, Round 4
Geoff Swaim, Round 7
Kellen Moore, free agent
Brice Butler, trade (Oak)
La'el Collins, undrafted free agent
David Irving, practice squad (KC)

#### 2016 (13)

Ezekiel Elliott, Round 1
Jaylon Smith, Round 2
Maliek Collins, Round 3
Charles Tapper, Round 4
Dak Prescott, Round 4
Anthony Brown, Round 6
Kavon Frazier, Round 6
Rico Gathers, Round 6
Jonathan Cooper, free agent
Justin Durant, free agent
Joe Looney, UFA (Ten)
Alfred Morris, UFA (Was)
Benson Mayowa, RFA (Oak)

#### 2017 (17)

Taco Charlton, Round 1 Chidobe Awuzie, Round 2 Jourdan Lewis, Round 3 Ryan Switzer, Round 4 Xavier Woods, Round 6 Noah Brown, Round 7 Byron Bell, UFA (Ten) Datone Jones, FA Justin March-Lillard, FA Stephen Paea, UFA (Cle) Bene' Benwikere, trade (Cin) Brian Price, waivers (GB) Duke Thomas, free agent Blake Jarwin, undrafted free agent Lewis Neal, undrafted free agent Cooper Rush, undrafted free agent Daniel Ross, practice squad (KC)

# 2017 TRANSACTIONS BY DATE

- Jan. 3 .Signed John Lotulelei as a future. Signed Clay DeBord, Kadeem Edwards, Shaquelle Evans, Jeremiah George, Connor Hamlett, Lenny Jones, Jeremiah McKinnon, Sammy Seamster, Jameill Showers, Rod Smith, Duke Thomas and Zach Wood as futures. Jan. 16 Signed Rico Gathers and Andy Jones as futures.

  Signed Quincy McDuffie and Uzoma Nwachukwu as futures.

  Signed Ryan Seymour.

  Renegotiated Brice Butler.

  Re-signed Terrance Williams.

  Signed Nolan Carroll, Damontre Moore, and Stephen Paea. Jan. 17 Jan. 31. Feb. 15. March 8 March 11 March 13 Re-signed **Jonathan Cooper** and **Darren McFadden**. Re-signed **Kellen Moore**. Signed **Byron Bell**. March 16 March 20 March 24 March 28 Signed Jason Witten to a contract extension through 2021. Release Tony Romo. Signed David Irving. April 4 April 12 Placed Ryan Seymour on Reserve/Retired. Signed Robert Blanton.
  Placed Doug Free on Reserve/Retired.
  Signed Sam Irwin-Hill. April 17. April 25 April 26 April 27 May 12 .Waived Shaquelle Evans Signed draft picks Chidobe Awuzie, Noah Brown, Jordan Carrell, Taco Charlton, Joey Ivie, Ryan Switzer, Marquez White and Xavier Woods. Signed Austin Appleby, Woody Baron, Michael Coe, Kennan Gilchrist, Blake Jarwin, Joseph Jones, Levon Myers, Lewis Neal, Cooper Rush, Nate Theaker, Jahad Thomas and Lucas Wacha. . Waived Michael Coe, Jeremiah George and Levon Myers (Injured). Signed Darnell Leslie and M.J. McFarland. May 16 Signed Ruben Carter May 17 May 24 . Waived Quincy McDuffie. Signed Ross Burbank.
  . Waived Austin Appleby and claimed Zac Dysert off waivers from Arizona.
  . Waived M.J. McFarland and signed Lance Lenoir. June 2 June 5 June 13 Signed draft pick Jourdan Lewis. June 29 July 20 July 22 .Waived Jeremiah McKinnon. Signed Justin Durant. .Placed Richard Ash on Active/PUP and Justin Durant on Active/NFI. July 24 July 25 July 27 Waived Lucky Whitehead.
  Signed La'el Collins to a two-year extension.
  Waive/Injured Jahad Thomas and signed Ronnie Hillman. July 29. .Waived/Injured Zac Dysert and signed Javontee Herndon and Luke McCown. Signed Chris Jones to a four-year contract extension.

  Waived/Injured Connor Hamlett and waived Javontee Herndon. Signed M.J. McFarland and Corey Washington. Aug. 9.... Aug. 15.. Aug. 16.. .Waived Ruben Carter and Lucas Wacha. Signed Dejaun Butler and John Green.
  .Waived/Injured John Lotulelei and Corey Washington. Signed Karel Hamilton and Lamar Louis.
  .Placed Leon McFadden on Reserve/Injured. Aug. 25.. Aug. 29.. Aug. 30.. Signed Brandon Brown-Dukes Released Robert Blanton, Emmett Cleary, Ronnie Hillman, Kellen Moore and Luke McCown. Waived Richard Ash, Woody Baron, Brandon Brown-Dukes, Brian Brown, Ross Burbank, Dejaun Butler, Jordan Carrell, Kadeem Edwards, Kennan Gilchrist, John Green, Karel Hamilton, Sam Irwin-Hill, Joey Ivie, Sept. 2 Blake Jarwin, Andy Jones, Joseph Jones, Lenny Jones, Lance Lenoir, Darnell Leslie, Lamar Louis, M.J. McFarland, Lewis Neal, Uzoma Nwachukwu, Sammy Seamster, Jameill Showers, Dan Skipper, Nate Theaker, Marquez White and Zach Wood. Injury Settled Clay DeBord. Placed Duke Thomas on Reserve/Injured. Placed David Irving and Damontre' Moore on Reserve/Suspended. Aquired Bene' Benwickere in a trade with Cincinnati. Released Cedric Thronton and waived Mark Nzeocha. Claimed Brian Price off waivers from Green Bay and acquired Jayrone Elliott in a trade with Green Bay. Signed Richard Ash, Brian Brown, Kadeem Edwards, Blake Jarwin, Lance Lenoir, Lewis Neal, Jameill Showers, Dan Skipper, Nate Theaker and Marquez White to the practice squad. Sept. 3.... Signed **Kellen Moore**. Released **Brian Brown** from the practice squad and signed **Mark Nzeocha** to the practice squad. Released **Jameill Showers** from the practice squad and signed **Brian Brown** to the practice squad. Waived **Jayrone Elliott**, released **Nate Theaker** from the practice squad and signed **Jameill Showers** to the practice squad. Sept. 5.... Sept. 12.. Sept. 19.. Sept. 20. Sept. 26. Sept. 27. Activated **Damontre' Moore** from Reserve/Suspended, released **Dan Skipper** from the practice squad and signed **Jarron Jones** to the practice squad. **Mark Nzeocha** signed to San Francisco. Signed **Tre'von Johnson** to the practice squad. Oct. 5 Oct. 7 Placed Charles Tapper on Reserve/Injured with a foot injury. Activated David Irving from Reserve/Suspended. Released Nolan Carroll and signed Justin March-Lillard.
  Placed Stephen Paea on Reserve/Injured with a knee injury.
  Signed Richard Ash to the active roster from the practice squad. Oct. 11. Oct. 13 Oct. 21 Oct. 24 Released Damontre' Moore and signed Mike Nugent. Oct. 25 Oct. 26 Oct. 27 Signed **Stansly Maponga** to the practice squad.

  Released **Kellen Moore** and signed **Blake Jarwin** to the active roster from the practice squad. Signed Kellen Moore to the practice squad Oct. 31 Nov. 2. Placed Ezekiel Elliott on Reserve/Suspended . Placed **Ezeriet Enfort** on Reserve/Susperieded. Released **Stansly Maponga** from the practice squad and signed **Trey Williams** to the practice squad. .Placed **Brian Price** on Reserve/Injured. Signed **Lewis Neal** from the practice squad and signed **Joe Vellano** to the practice squad. Nov. 8 .Signed **Daniel Ross** off Kansas City's practice squad. .Released **Darren McFadden** and **Mike Nugent**. Signed **Datone Jones**. Signed **Trey Williams** from the practice squad and signed **Aaron Green** to the practice Nov. 26 ...
- .Waived Trey Williams and released Aaron Green from the practice squad. Moved Ezekiel Elliott to Reserve/Exempt.

# **2017 TRANSACTIONS BY PLAYER**

	2017 TRANSACTIONS BY PLAY	EK
APPLEBY, Austin - QB	GREEN, John - CB	MYERS, Levon
5/12Signed	8/16Signed	5/12Signed
6/5Waived ASH, RIchard - DT	9/2Wăived HAMILTON, Karel - WR	5/16Waived/Injured NEAL, Lewis - DE
7/22Placed on Active/PUP	8/25Signed	5/12Signed
7/29Passed physical	9/2Waived	9/2Waived
9/2Waived 9/3Signed to the practice squad	HAMLETT, Connor - TE 1/16Signed as a future	9/3Signed to the practice squad 11/8Signed
10/21Signed	8/15Waived/Injured	NUGENT, Mike - K
AWUZIE, Chidobe - CB	I HERNDON, Javontee - WR	10/24Signed 11/26Released
4/28Drafted in the second round 5/12Signed	7/29Śigned 8/15Waived	11/26Released
BARON, Woody - DT	HILLMAN, Ronnie - RB	NWACHUKWU, Uzoma - WR 1/31Signed as a future
5/12Signed	7/27Signed	9/2Waived
9/2Waived	9/2Released	NZEOCHA, Mark - LB
BELL, Byron - T 3/24Signed	IRVING, David - DE 4/12 Signed	9/3Waived 9/5 Signed to the practice squad
BENWIKERE, Bene' - CB	4/12Signed 9/2Reserve/Suspended	9/5Signed to the practice squad 9/26Signed with San Francisco
9/2Acuired in a trade (Cin) for 2019 pick	10/7Activated	PAEA, Stephen - DT
BLANTON, Robert - S 4/27Signed	IRWIN-Hill, Sam - P 4/26Signed	3/13Signed as an unrestricted free agent 10/13Placed on Reserve/Injured
9/2Released	9/2Waived	I PRICE. Brian - DT
BROWN-DUKES, Brandon - RB	IVIE, Joey - DT	9/3Claimed off Waivers (GB)
Aug. 30Signed 9/2Waived	4/29Drafted in the seventh round 5/12Signed 9/2Waived	11/8Placed on Reserve/Injured ROMO, Tony - QB
BROWN, Brian - WR	9/2Waived	I 4/4Released
5/12Signed	JARWIN, Blake - TE	ROSS, Daniel - DT
9/2Waived 9/3Signed to the practice squad	5/12Signed 9/2Waived	11/11Signed off Kansas City's practice squad RUSH, Cooper - QB
9/5Released	9/3Signed to the practice squad	5/12Signed
9/12Signed to the practice squad	10/26Signed to the active roster	SEAMSTER, Sammy - CB
BROWN, Noăh - WR 4/29Drafted in the seventh round	JOHNSON, Tre'von - LB 9/27Signed to the practice squad	1/16Signed as a future 9/2Waived
5/12Signed	JONES, Andy - WR	SEYMOUR, Rvan - G
BURBANK, Ross - G	1/17Signed as a future 9/2Waived	2/15Signed 4/17Reserve/Retired
6/2Signed 9/2Waived	JONES, Chris - P	SHOWERS, Jameill - DB
BUTLER. Brice - WR	8/9Signed a four-year contract extension	1/16Signed as a future 9/2Waived
3/8Renegotiated	JONES, Datone - DE	9/2Waived
BUTLER, Dejaun - CB 8/16Signed	11/26Signed JONES, Jarron - T	9/3Signed to the practice squad 9/12Released
9/2Waived	9/20Signed to the practice squad JONES, Joseph - LB	9/19Signed to the practice squad SKIPPER, Dan - T
CARRELL, Jordan - DT 4/29Drafted in the seventh round	JONES, Joseph - LB 5/12Signed	SKIPPER, Dan - T 5/17 Signed
5/12Signed	9/2Waived	9/2Waived
9/2Waived	JONES, Lenny - DE	9/3Signed to the practice squad 9/20Released
CARROLL, Nolan - CB 3/13Signed as an unrestricted free agent	1/16Signed as a future	9/20Released SMITH, Rod - FB
10/11Released	9/2Waived LENOIR, Lance - WR	1/16Signed as a future
CARTER, Ruben - G	6/13Signed	1/16Signed as a future SWITZER, Ryan - WR
5/24Signed 8/16Waived	9/2Waived 9/3Signed to the practice squad	4/29Drafted in the fourth round 5/12Signed
CHARLTON, Taco - DE	LESLIE, Darnell - DE	TAPPER, Charles - DE 10/5Placed on Reserve/Injured
4/27Drafted in the first round	5/16Signed	10/5Placed on Reserve/Injured
5/12Signed CLEARY-Emmett - T	9/2Wāived LEWIS, Jourdan - CB	THEAKER, Nate - G 5/12Signed
9/2Released	4/28 Drafted in the seventh round	9/2Waived
COE, Michael - C 5/12Signed	6/29Signed LOTULELEI, John - LB	9/3Signed to the practice squad
5/16Waived	1/3Signed as a future	9/19Released THOMAS, Duke - CB
COLLINS, La'el - T	8/25Waived/Injured	1/16Signed as a future
7/25Signed a two-year extension COOPER, Jonathan - G	LOUIS, Lamar - LB 8/25Signed	9/2Reserve/Injured THOMAS, Jahad - RB
3/16Re-signed	9/2Waived	5/12Signed
DeBORD, Clay - G	MAPONGA, Stansly - DE	7/27Waived/Injured
1/16Signed as a future 9/2 Injury Settlement	10/25Śigned to the practice squad 11/2Released	THORNTON, Cedric - DT 9/3Waived
9/2Injury Settlement DURANT, Justin - LB	MARCH-LILLARD, Justin - LB	VELLANO, Joe - DT
7/20Signed 7/22Placed on Active/NFI	10/11Signed McCOWN, Luke - QB	11/8Signed to the practice squad WACHA, Lucas - LB
DYSERT, Zac - QB	7/29 Signed	5/12Signed
6/5Claimed off Waivers (Ari)	7/29Signed 9/2Released	8/16Waived
7/29Waived/Injured EDWARDS, Kadeem - G	McFADDEN, Leon - CB 8/29Placed on Reserve/Injured	WASHINGTON, Corey - WR
1/16Signed as a future	McDUFFIE, Quincy - WR	8/15Signed 8/25Waived/Injured
9/2Waived	1/31Signed as a future	WHITE, Marquez - CB
9/3Signed to the practice squad ELLIOTT, Ezekiel - RB	6/2Wāived McFADDEN, Darren - RB	4/29Drafted in the sixth round 5/12Signed
10/31Placed on Reserve/Suspended 12/18Moved to Reserve/Exempt	3/16Re-signed	9/2Waived
12/18Moved to Reserve/Exempt	11/26Released	9/3Signed to the practice squad
ELLIOTT, Jayrone - LB 9/3Acquired in a trade (GB) for a 2018 pick	McFADDEN, Leon - CB 8/29Placed on Reserve/Injured	WHITEHEAD, Lucky - WR 7/24Waived
9/19Waived	McFARLAND, M.J TE	WILLIAMS, Terrance - WR
EVANS, Shaquelle - WR 1/16Signed as a future	5/16Signed 6/13Waived	3/11Re-signed WILLIAMS, Trey - RB
4/27Waived	8/15Signed	11/2Signed to the practice squad
FREE, Doug - T	9/2Waived	11/2Signed to the practice squad 11/26Signed to the active roster
4/25Řeserve/Retired GATHERS, Rico - TE	McKINNON, Jeremiah - CB 1/16Signed as a future	12/18Waived WITTEN, Jason -TE
1/17Signed as a future	7/20Waived	4/28Signed to a four-year extension WOOD, Zach - LS
9/2Placed on Reserve/Injured	MOORE, Damontre' - DE	WOOD, Zach - LS
GEORGE, Jeremiah - LB 1/16Signed as a future	3/13Signed as an unrestricted free agent 9/2Reserve/Suspended	1/16Signed as a future 9/2Waived
5/16Waived	9/18Activated	WOODS, Xavier - S
GILCHRIST, Kennan - LB	10/24Released MOORE, Kellen - QB	4/29Drafted in the sixth round
5/12Signed 9/2Waived	3/20Re-signed	5/12Signed
GREEN, Aaron - RB	9/2Released	
11/26Signed to the practice squad	9/5Signed	1
	10/26 Released	
12/18Released	10/26Released 10/27Signed to the practice squad	



# DALLAS COWBOYS 2017 STATISTICS Game 14

March   Present   Presen			Carri	C 17									
L 9/17   at Denver   17-42   76,919   Opponents   48   73   90   102   31   Nugent   O-0   2-2   2-3   3-4   O-0												40-49	50+
March   Marc	W 9/10 N.Y. GIANTS 19-3 93,183	Cowboys	60	119	43 11	4	336	Bailey	1-1	3-3	2-2	4-4	1-3
L	L 9/17 at Denver 17-42 76,919	Opponents	46	73	90 10	2	311	Nugent	0-0	2-2	2-3	3-4	0-0
Elliott	W 9/25 at Arizona 28-17 65,102							Cowboys	1-1	5-5	4-5	7-8	1-3
L 10/8 GREEN BAY   31-55 93,329   Elliott   191   783   4.1   30   7	L 10/1 L.A. RAMS 30-35 91.869	RUSHING	ATT	YDS	AVG	LG	TD	Opponents	0-0	5-5	7-12	6-7	1-1
Morris   Morris   Morris   113   546   48   70   1	•	Elliott	191	783	4.1	30	7						
M   10/22   al San Francisco   A0-10   70,133   Prescott   51   320   6.3   21   6   (21,53RL)50WR);(45,19)   (1) (1) (1) (1) (1) (1) (1) (1) (1) (1)		Morris	113	546	4.8	70	1	Bailey:(21 48 4	2.36):(5	56):():(3	4)·(43)·	()·()·(2	4).
March   10/29   at Mashington   33-19   78,428   R. Smith   53   222   42   45   4   May				320	6.3	21					.,,( .0),	()-()-(	٠,,
March   Marc	•		53	222	4.2	45					\-(38BI	1).(48 5	7 47)
11/12   at Atlanta					24 0								
11/19   PHILABELPHIA   9-37   93.247   Nulliams   1   6   6.0   6   0   (39)(39)(39)(39)(39)(39)(39)(39)(39)(39)													
Moradden   1	,								300),(3	0),(30,2	9),(3444	n),(33¥	vn,22)
W   11/30   WASHINGTON   38-14   91/72   20   0.5	•							,(39),(39001,39)					
M   1/10   at N.Y. Giants   30-10   78,125   N   1/17   at Oakland   20-17   53,75   N   1/17   At Oakland   20-17   31,75   N   1/17   At Oakland   20-17   At Oakland			-				•		_	<b></b> •			
March   1217 at Oakland   20-17   55,372   Sun. 12/24   SEATILE   3.25 p.m.   273   @ Philadelphia   12:00 p.m.			•	_									
Value   Valu													
Sun. 12/31 @ Philadelphia   12:00 p.m.   Sun. 12/31 @ Philadelphia   12:00 p		· · · · · · · · · · · · · · · · · ·		,									
First Downs		Opponents	333 I	,510	4.5	′ '	,						
First Downs   277   285   275   285   275   285   275   285   275   285   275   285   275   285   275   285   275   285   275   285   275   285   275   285   275   285   275   285   275   28	Sun. 12/31 @ Philadelphia 12:00 p.m.	DECEIVING	DEC	VDC	AVG	1.6	TD		_	0 0			
First Downs 277 285 Rushing 114 85 Passing 143 169 Penalty 20 31 Third Down-Made/Att 76/175 84/188 Butler 13 267 20.5 53 2 Rushing 144 85 Fourth Down-Made/Att 76/175 84/188 Butler 13 267 20.5 53 2 Rushing 144 865 Beasley 34 302 8.9 54 4 Butler 0 2 0 0 0/0 0/0 0 24 R. Smith 16 179 11.2 81t 1 Butler 13 267 20.5 53 2 Rushing 143 9/17 4/11 Cotal Net Yards 4,728 4,734 Avg. Per Game 337.7 338.1 Total Plays 874 891 Avg. Per Game 136.6 105.4 Avg. Per Rush 4.6 4.3 Net Yards Rushing 1,913 1.518 Avg. Per Rush 4.6 4.3 Net Yards Passing 2,815 3,216 Avg. Per Game 201.1 229.7 Sacked/Yards Lost 27/151 32/264 Attempts/Completions 429/271 504/334 Ratington 201.1 229.7 Sacked/Yards Lost 27/151 32/264 Attempts/Completions 429/271 504/334 Rushing Area 6.4.3 Net Part Rush 2.2 2,9 6.4.3 8.3 Rushing 2.2 2.5 2.5 2.5 2.5 2.5 2.5 2.5 2.5 2.5		Privant						R. Smith 4		0 0	0/0	0/0	30
First Downs	TEAM STATISTICS DALLAS OPF							Witten 0	) 5	0 0	0/0	0/0	30
Passing 143 169   Elliott 19 210 11.1 72t 2   Butler 0 2 0 0 0/0 0/0 0 12   Elliott 19 210 11.1 72t 2   Butler 0 2 0 0 0/0 0/0 0/0 0 6   Elliott 19 210 11.1 72t 2   Ellio	First Downs277285							Nugent C	0	0 0	7/9	8/8	29
Penalty	Rushing 114 85							Beasley C	) 4	0 0	0/0	0/0	24
Penalty	Passing143	,					-	Butler 0	2	0 0	0/0	0/0	12
Third Down-Made/Att. 76/175 84/188 Butler 13 267 20.5 53 2 butler 13 20.6 6.4 13 0 butler 13 267 20.5 53 2 butler 13 267 20.5 53 2 butler 13 20.6 6.4 13 0 butler 13 267 20.5 53 2 butler 13 20.6 6.4 13 0 butler 13 267 20.5 53 2 butler 13 267 20.5 53 2 butler 13 20.6 6.4 13 0 butler 13 267 20.5 53 2 butler 13 267 20.5 53 2 butler 13 20.6 6.4 13 0 butler 13 267 20.5 53 2 butler 13 20.6 6.4 13 0 butler 13 267 20.5 53 2 butler 13 20.6 6.4 13 0 butler 13 267 20.5 53 2 butler 13 267 20.5 53 2 butler 13 267 20.5 53 2 butler 13 20.6 6.4 13 0 butler 13 267 20.5 53 2 butler 13 20.6 6.4 13 0 butler 13 267 20.5 53 2 butler 13 20.6 6.4 13 0 butler 13 267 20.5 53 2 butler 13 20.6 6.4 13 0 butler 13 267 20.5 53 2 butler 13 20.0 0 0 0.0 0.0 0.0 0.0 0.0 0.0 0.0 0.								Hanna C	) 1	0 0	0/0	0/0 0	) 6
Fourth Down-Made/Att	Third Down-Made/Att 76/175 84/188									1# 0	0/0		
Fourth Down-Made/Att 9/17 4/11 Total Net Yards 9/17 4/11 Total Net Yards 4,728 4,728 4,734   Avg. Per Game 337.7 338.1   Total Plays 874 891   Avg. Per Play 5.4 5.3   Net Yards Rushing 1,913 1,518   Avg. Per Game 136.6 108.4   Total Rushes 418 355   Avg. Per Rush 4.6 4.3   Net Yards Passing 2,815 3,216   Avg. Per Game 201.1 229.7   Avg. Per Game 201.1 229.7   Sacked/Yards Lost 27/151 32/264   Attempts/Completions 429/271 504/334   Pet of Completions 63.2 66.3   Attempts/Completions 63.2 66.													
Total Net Yards									-				
Avg. Per Game 337.7 338.1   Avg. Per Play							-						
Note   Plays							-						
Avg. Per Play							-						
Net Yards Rushing							-	Орр. 101. 7	20	4 0	19/23 2	0/32 (	, 311
Avg. Per Game								*A Talib 102 IN	Trotur	n (at Da	n 0/17)		
Total Rushes 418 355 Avg. Per Rush							<u> </u>			`	,		
Avg. Per Rush		•		,						`		,	
Net Yards Passing		Opponents	334	3,480	10.4	56t	26						
Avg. Per Game       201.1       229.7       J. Heath       3       20       6.7       14       0       \$R. Switzer 83 punt return (vs. WAS 11/30)         Sacked/Yards Lost       27/151       32/264       A. Brown       2       16       8.0       16       0         Gross Yards       2,966       3,480       J. Lewis       1       25       25.0       25       0       2-pt Conversions: Dallas 0/3, Opponents 3/5         Attempts/Completions       429/271       504/334       B. Jones       1       21       21.0       21t       1         Pct. of Completions       63.2       66.3       S Lee       1       9       9.0       9       0       Sacks: Lawrence 13.5; Irving 7.0; T. Crawford         Had Intercepted       11       9       X. Woods       1       7       7.0       7       0       4.0; M. Collins 2.5; T. Charlton 2; J. Smith 1.0;         Punts/Average       56/43.8       56/45.1       Opponents       11       267       24.3       103t       3       7       7.0       7       0       4.0; M. Collins 2.5; T. Charlton 2; J. Smith 1.0;       Tapper 1.0; Wilson 1.0. Total: 32.0       7       Nor M. Collins 2.5; T. Charlton 2; J. Smith 1.0;       Nor M. Collins 2.5; T. Charlton 2; J. Smith 1.0;       Nor M. Collins 2.5;	Avg. Per Rush4.64.3									`		,	
Sacked/Yards Lost													
Gross Yards							-	\$R. Switzer 83	punt re	turn (vs	. WAS	11/30)	
Attempts/Completions		A. Brown	2		8.0						_		_
Pct. of Completions       63.2       66.3       S Lee       1       9       9.0       9       0       Sacks: Lawrence 13.5; Irving 7.0; T. Crawford 4.0; M. Collins 2.5; T. Charlton 2; J. Smith 1.0; Punts/Average         Punts/Average       56/43.8       56/45.1       Cowboys       9       98       10.9       25       1       Tapper 1.0; Wilson 1.0. Total: 32.0         Net Punting Average       41.7       39.2       Opponents       11       267       24.3       103t       3         Punt Return/Avg       25/9.2       14/3.9       NO YDS AVG TB 20 LG BLNET       Fumbles: Prescott 4; Frederick 2; Elliott 1;         Kickoff Return/Avg       9/10.9       11/24.3       C. Jones       56 2,452 43.8       3 29 62 0 41.7         Penalties/Yards       83/800       89/689       Cowboys       56 2,452 43.8       3 29 62 0 41.7       Fumbles Lost: Prescott 3; Elliott 1; Frederick 1; Frederick 1; Switzer 1; Witten 1. Total: 7         Fumbles/Ball Lost       9/7       22/10       Opps       56 2,527 45.1       5 18 62 0 39.1       Switzer 1; Witten 1. Total: 7			1					2-pt Conversion	ıs: Dall	as 0/3,	Oppone	ents 3/	)
Had Intercepted		B. Jones	1				1						
Punts/Average		S Lee	1	9	9.0	-	0						
Net Punting Average       41.7       39.2       Opponents       11       267       24.3       103t       3         Punt Return/Avg       25/9.2       14/3.9         Kickoff Return/Avg       22/25.5       34/21.8       PUNTING       NO YDS AVG TB 20 LG BLNET       Switzer 1; Witten 1. Total: 9         Interception Return/Avg       9/10.9       11/24.3       Cowboys       56 2,452 43.8 3 29 62 0 41.7       Switzer 1; Witten 1. Total: 9         Penalties/Yards       83/800       89/689       Cowboys       56 2,452 43.8 3 29 62 0 41.7       Fumbles Lost: Prescott 3; Elliott 1; Frederick 1; Switzer 1; Witten 1. Total: 7         Fumbles/Ball Lost       9/7       22/10       Opps       56 2,527 45.1 5 18 62 0 39.1       Switzer 1; Witten 1. Total: 7								,	,		,	nith 1.0	);
Punt Return/Avg	Punts/Average 56/43.8 56/45.1	Cowboys	9	98	10.9	25	1	Tapper 1.0; Wils	on 1.0.	Total:	32.0		
Kickoff Return/Avg.       22/25.5       34/21.8       PUNTING Interception Return/Avg.       NO YDS AVG TB 20 LG BLNET Sequence of the processing of the processi		Opponents	11	267	24.3	103t	3						
Interception Return/Avg9/10.911/24.3 C. Jones 56 2,452 43.8 3 29 62 0 41.7  Penalties/Yards83/80089/689 Cowboys 56 2,452 43.8 3 29 62 0 41.7  Fumbles/Ball Lost9/722/10 Opps 56 2,527 45.1 5 18 62 0 39.1 Switzer 1; Witten 1. <b>Total: 7</b>	Punt Return/Avg25/9.2 14/3.9	• •						Fumbles: Preso	ott 4; F	rederic	k 2; Elli	ott 1;	
Interception Return/Avg.       9/10.9       11/24.3       C. Jones       56 2,452 43.8       3 29 62 0 41.7         Penalties/Yards       83/800       89/689       Cowboys       56 2,452 43.8       3 29 62 0 41.7       Fumbles/Ball Lost       Fumbles/Ball Lost       Fumbles/Ball Lost       9/7       22/10       Opps       56 2,527 45.1       5 18 62 0 39.1       Switzer 1; Witten 1. Total: 7	Kickoff Return/Avg22/25.5 34/21.8	PUNTING NO Y	YDS A	WG T	B 20 L	.G BL	.NET	Switzer 1; Witte	n 1. <b>To</b>	otal: 9			
Penalties/Yards83/80089/689 Cowboys 56 2,452 43.8 3 29 62 0 41.7 Fumbles Lost: Prescott 3; Elliott 1; Frederick 1; Fumbles/Ball Lost9/722/10 Opps 56 2,527 45.1 5 18 62 0 39.1 Switzer 1; Witten 1. <b>Total: 7</b>	Interception Return/Avg9/10.911/24.3	C. Jones 56 2.	,452 4	3.8	3 29	62 0	<u>41.7</u>	•					
Fumbles/Ball Lost	Penalties/Yards83/800 89/689	Cowboys 56 2	,452 4	3.8	3 29 (	62 0	41.7	Fumbles Lost: F	rescot	tt 3: Ellic	ott 1; Fr	edericl	<b>κ1</b> ;
		•	,527 4	5.1	5 18 (	62 0	39.1				, , , ,		,
								,					

KICKOFF RETURNS	NO 8	YDS	AVG	LG	TD
Switzer	21	541	25.8	61	0
R. Smith	1	20	20.0	20	0
Cowboys	22	561	25.5	61	0
Opponents	34	741	21.8	66	0

14

NO YDS AVG FC LG TD

23 212 9.2 8 83t 1

5 15 0

0

13 83t

3.9 19 20

9.5

9.2

19

231

55

Switzer

Beasley

Cowboys

Opponents

**PUNT RETURNS** 

Passing......21 .......26

 Two Point Conversion/Att.
 0/3
 3/5

 Field Goals/Atts.
 18/22
 19/25

Avg. Time of Possession ......30:02 ........... 29:58

Opp. Fum. Recoveries: Lawrence 2; M. Collins 2; Benwikere 1; T. Crawford 1; Frederick 1; Ladouceur 1; Woods 1. Total: 10

					AVG		PCT		PCT			
PASSING	ATT	COMP	YDS	PCT	ATT	TD	TD	INT	INT	LG	SKS/YDS	RATING
Prescott	426	270	2,964	63.4	7.0	21	4.9	11	2.6	81t	27/151	89.6
Rush	3	1	2	33.3	0.7	0	0.0	0	0.0	2	0/0	42.4
Cowboys	429	271	2,966	63.2	6.9	21	4.9	11	2.6	81t	27/151	89.2
Opponents	504	334	3,480	66.3	6.9	26	5.2	9	1.8	56t	32/264	95.8

DALLAS COWBOYS 2017 DEFENSIVE STATISTICS												
	(from coaching film)											
	Tackles							Tkl/	QB		Pass	Fumbles
	Player S	Solo	-	Ast.		Total	Sacks	Loss	Pres	Int	Def	ForRec.
1.	Smith, Jaylon	72		24		96	1.0(-13)	3(-5)	4		2	2-0
2.	Lee, Sean	73	-	19		92		10(-26)	4	1	1	
3.	Hitchens, Anthony	66	-	19		85		8(-13)	3		2	1-0
4.	Heath, Jeff	56	-	19		75		1(-3)	1	3	5	2-0
5.	Jones, Byron	49	-	18		67		3(-3)	3	1	6	
6.	Brown, Anthony	40	-	9		49		2(-3)	1	2	10	1-0
7.	Lewis, Jourdan	37	-	8		45		2(-5)		1	11	
8.	Lawrence, DeMarcus	23	-	18		41	13.5(-138)	6(-11)	45		1	4-2
9.	Scandrick, Orlando	32	-	7		39	, ,	3(-7)			7	
10.	Woods, Xavier	25	-	13		38		1(-2)	4	1	4	0-1
11.	Wilson, Damien	22	-	13		35	1.0(-1)		5		1	1-0
12.	Crawford, Tyrone		-	14		30	4.0(-30)	1(-1)	25		1	1-1
13.	Frazier, Kavon	25	-	4		29	, ,	2(-7)				1-0
14.	Mayowa, Benson	10	-	12		22		2(-8)	13			
15.	Awuzie, Chidobe	15	-	4		19					6	1-0
16.		11	-	4		15	2.0(-10)	1(-1)	8		1	1-0
17.		10	-	4		14		3(-9)	1			
18.		9	-	5		14	2.5(-15)	2(-4)	22			0-2
19.	Ash, Richard	7	-	7		14	, ,	2(-5)	4		1	
20.	Irving, David Price, Brian	6	-	6		12	7.0(-51)	3(-7)	19		6	1-0
21.	Price, Brian	2	-	6		8			3			
22.	Neal, Lewis	1	-	7		8		1(-2)	3			
23.	Carroll, Nolan	4	-	3		7						
	Moore, Damontre'	4	-	3		7			4			
25.	Paea, Stephen	1	-	6		7		2(-4)	1			
26.	Paea, Stephen Jones, Datone	2	-	3		5		2(-4) 1(-2)				
27.	Wilber, Kyle	2	-	2		4			1			1-0
28.	Tapper, Charles		-	2		3	1.0(-9)					
29.	Ross, Daniel		-	1		1	. ,		1			
30.	Benwikere, Bené											0-1
31.	Smith, Keith											1-0
	·											

# 

# **FORCED FUMBLES**

1. Lawrence, DeMarcus	4
2. Heath, Jeff	2
Smith, Jaylon	
4. Ten tied	

# TACKLES/LOSS

1. Lee, Sean10 (-26)
2. Hitchens, Anthony8 (-13)
3. Lawrence, DeMarcus 6 (-11)
4. Durant, Justin3 (-9)
Irving, David3 (-7)
Scandrick, Orlando3 (-7)
Smith, Jaylon3 (-5)
Jones, Byron3 (-3)

## 

QB PRESSURES

1. Lawrence, DeMarcus.......45

2. Crawford, Tyrone ......25

3. Collins, Maliek.....22

FUMBLE RECOVE	RIES
1. Collins, Maliek	2
Lawrence, DeMarcus	
3. Benwikere, Bené	1
Crawford, Tyrone	1
Woods, Xavier	1

SPECIAL TEAMS									
(from coaching film)									
	Fumbles	Block							
Player Sc	olo	-	Ast.		Total	ForRec.	Kick		
1. Jones, Byron	9	-	1		10				
2. Frazier, Kavon	7	-	3		10	1-0			
3. Smith, Keith	6	-	3		9	2-0			
4. Wilber, Kyle	5	-	4		9	1-0			
5. Wilson, Damien	6	-	0		6				
6. Heath, Jeff	5	-	1		6	1-0			
7. Smith, Rod	5	-	0		5				
8. March-Lillard, Justin	2	-	3		5				
9. Brown, Anthony	3	-	0		3	1-0			
10. Hanna, James	2	-	0		2				
Woods, Xavier	2	-	0		2	0-1			
12. Lewis, Jourdan	1	-	0		1				
13. Ladouceur, L.P	0	-	1		1	0-1			
14. Benwikere, Bené						0-1			

# 

**PASSES DEFENSED** 

3.	Scandrick, Orlando	7
4.	Awuzie, Chidobe	6
	Irving, David	6
	Jones, Byron	6

# **INTERCEPTIONS**

1.	Heath, Jeff	3
2.	Brown, Anthony	2
	Jones, Byron	
	Lee, Sean	
	Lewis, Jourdan	
	Woods, Xavier	1

## 2017 TEAM STATS

						TE	AM S	TAT	<b>S</b>											
										_										
								C	OWBOY	'S										
		FIRST DOWNS	TOTAL OFF.	RUSHING	PAS	SING	INT BY	DAL.	PUNTS	PUNT RI	ETURNS	KO RETURN	S PEN.	FUM.			SCORI	RING		
		T R Pa Pe	YDS PLYS	YDS ATT	YDS SK/YD	ATT COM I	NO YDS	S TD	NO-AVG	NO YDS	FC TD	NO YDS	D NO-YDS	NO/LT	TD	TDr TDp	TDrt	PAT	2-PT F	G T.O.P.
9/10	N.Y. Giants	22 9 12 1	392 71	129 31	263 1/5	29 24 0	1 0	0	4-34.8	1 0	2 0	2 42	0   5 - 50	0/0	1	0 1	0	1/1	0/0 4	1/4 34:14
9/17	@ Denver	16 1 12 3	268 66	40 14	228 2 / 10	50 30 2	1 25	0	5-49.8	1 19	0 0	0 0	0 8 - 69	0/0	2	0 2	0	2/2	0/0 1	/1 26:10
9/25	@ Arizona	15 6 7 2	273 45	99 26	174 1/9	18 13 0	0 0	0	7-44.4	4 43	1 0	1 18	0 9 - 76	0/0	4	2 2	0	4/4	0/0	0/0 23:45
10/1	L.A. RAMS	22 9 12 1	440 65	189 27	252 2 / 1	36 20 1	0 0	0	3-47.0	1 0	0 0	3 78	0 4 - 45	1/1	4	1 3	0	3/3	0/1 1	/1 29:28
10/8	GREEN BAY	26 10 15 1	408 72	163 35	246 1/6	36 25 1	0 0	0	1-38.0	1 -1	1 0	1 25	0 7 - 70	3/2	4	1 3	0	4/4	0/0 1	/1 35:06
10/22	@ San Francisco	27 14 12 1	501 70	265 43	26 0/0	27 17 0	0 0	0	3-47.3	1 0	1 0	0 0	0   5 - 36	0/0	6	3 3	0	4/5	0/1	0/0 32:50
10/29	@ Washington	18 8 9 1	307 63	169 39	138 2 / 5	22 14 0	1 21	1	3-45.7	2 19	0 0	1 6	0 8 - 89	1/1	3	2 0	1	3/3	0/0 4	1/5 33:19
11/5	KANSAS CITY	24 10 13 1	375 65	131 31	244 1/5	33 21 0	0 0	0	5-39.0	2 1	2 0	0 0	0   5 - 65	0/0	4	2 2	0	4/4	0/0	0/0 31:17
11/12	@ Atlanta	18 9 9 0	233 59	107 21	126 8 / 50	30 20 0	1 7	0	4-42.8	1 11	0 0	2 51	0 5 - 54	2/2	1	1 0	0	1/1	0/0	)/1 27:54
11/19	PHILADELPHIA	14 6 7 1	225 63	112 27	113 4 / 32	32 18 3	0 0	0	5-46.8	3 0	1 0	5 167	0 2 - 10	1/1	0	0 0	0	0/0	0/0	30:31
11/23	L.A. CHARGERS	14 4 8 2	247 49	79 20	168 2 / 11	27 20 2	0 0	0	5-41.6	0 0	0 0	4 102	0   7 - 60	1/0	1	1 0	0	0/0	0/1	0/0 23:55
11/30	WASHINGTON	21 13 6 2	275 65	182 42	93 1/9	22 11 0	2 30	0	5-42.2	2 88	3 1	0 0	0 3 - 25	0/0	5	2 2	1	5/5	0/0 1	/1 32:28
12/10	@ N.Y. Giants	19 6 12 1	454 61	122 31	332 0 / 0	30 20 0	2 12	0	4-47.5	4 36	1 0	2 50	0 8 - 51	0/0	4	1 3	0	3/4	0/0 1	/3 27:07
12/17	@ Oakland	21 9 9 3	330 60	126 31	204 2 / 8	27 18 2	0 0	0	2-43.0	2 15	1 0	1 22	0   7 - 100	0/0	2	2 0	0	2/2	0/0 2	2/2 32:20
12/24	SEATTLE							ļ												
12/31	@ Philadelphia																			
	2017 Totals	277 114 143 20	4,728 874	1,913 418	2,607 27 / 151	419 271 11	8 95	1	56-43.8	25 231	13 1	22 561	0 83 - 800	9/7	41	18 21	2 3	36/38	0/3 18	30:02
	3rd DOWN	9/10 N.Y. GIANTS	0/45 50 00/	40/0.01	REEN BAY	7/40	50.00/	44/40	@ A414-		E/44 45	- 50/ 4	2/40 @ N V O:-	-4-		7/4.4 5	0.00/	Г	05406	N TOTAL
	EFFICIENCY		8/15 53.3% 3/14 21.4%				58.3%		@ Atlanta PHILADEL	DIIIA	5/11 45 3/14 21		2/10 @ N.Y. Gia			7/14 50			76 / 17	-
	EFFICIENCY	9/17 @ Denver 9/25 @ Arizona	2/9 22.2%		② San Francisco ② Washington		63.6% 35.7%		L.A. CHAF		6/11 54		2/17 @ Oakland 2/24 SEATTLE			2/10 20	0.0%	Ļ	70/17	5 43.4%
		10/1 L.A. RAMS	7/14 50.0%	11/5 KA	ANSAS CITY	//12	58.3%	11/30	WASHING	TON	7/14 50	J.0% 1	2/31 @ Philadel	pina						
								OF	PPONEN	TS										
		FIRST DOWNS	TOTAL OFF.	RUSHING	PAS	SING	INT BY	OPP	PUNTS	PUNT RI	ETURNS	KO RETURN	S PEN.	FUM.	T		SCORI	ING		
		T R Pa Pe	YDS PLYS	YDS ATT	YDS SK/YD	ATT COM I	NO YDS	S TD	NO-AVG	NO YDS	FC TD	NO YDS	D NO-YDS	NO/LT	TD	TDr TDp	TDrt	PAT	2-PT F	G T.O.P.
9/10	N.Y. Giants	13 2 10 1	233 53	35 12	198 3 / 22	28 29 1	0 0	0	6-44.8	1 1	3 0	2 42	0 6 - 55	1/0	0	0 0	0	0/0	0/0 1	/1 25:46
9/17	@ Denver	26 11 12 3	380 73	178 39	202 2 / 29	32 22 1	2 126	ا 1	3-43.0	2 20	0 0	1 25	0 8 - 61	2/1	6	1 4	1	6/6	0/0	0/1 33:50
9/25	@ Arizona	22 2 15 5	332 75	49 21	283 6 / 42	48 29 0	0 0	0	6-45.21	1 4	2 0	2 40	0 6 - 50	0/0	2	0 2	0	2/2	0/0 1	1/2 36:15

		OPPONENTS  FIRST DOWNS   TOTAL OFF.   RUSHING  PASSING   INT BY OPP   PUNTS   PUNT RETURNS   KO RETURNS   PEN.   FUM.  SCORING																																
			FIRS	T DOV	VNS	TOT	AL OFF.	RUS	HING		PAS	SING			INT	BY OF	PP	PUNTS	PUI	NT RE	TURNS	KO	RETURNS		PEN.	FUM.				SCO	RING			
		Т	R	Pa	Pe	YDS	PLYS	YDS	ATT	YDS	SK/YD	ATT	COM	-1	NO	YDS	TD	NO-AVG	NO	YDS	FC TD	NO	YDS TD		NO-YDS	NO/LT	TD	TDr	TDp	TDrt	PAT	2-PT	FG	T.O.P.
9/10	N.Y. Giants	13	2	10	1	233	53	35	12	198	3 / 22	28	29	1	0	0	0	6-44.8	1	1	3 0	2	42 0		6 - 55	1/0	0	0	0	0	0/0	0/0	1/1	25:46
9/17	@ Denver	26	11	12	3	380	73	178	39	202	2 / 29	32	22	1	2	126	1	3-43.0	2	20	0 0	1	25 0		8 - 61	2/1	6	1	4	1	6/6	0/0	0/1	33:50
9/25	@ Arizona	22	2	15	5	332	75	49	21	283	6 / 42	48	29	0	0	0	0	6-45.21	1	4	2 0	2	40 0		6 - 50	0/0	2	0	2	0	2/2	0/0	1/2	36:15
10/1	L.A. RAMS	24	9	14	1	412	68	168	31	244	1 / 11	36	21	0	1	4	0	2-54.0	3	20	0 0	4	123 0		7 - 41	1/0	2	0	2	0	2/2	0/0	7/7	30:32
10/8	GREEN BAY	25	9	13	3	342	58	160	25	182	4 / 39	29	19	0	1	21	1	2-48.5	0	0	0 0	1	17 0	Т	6 - 38	1/1	5	1	3	1	2/4	0/1	1/1	24:54
10/22	@ San Francisco	23	9	12	2	290	65	103	22	187	5 / 48	38	22	0	0	0	0	4-45.0	1	10	1 0	4	63 0		2 - 22	4/3	1	1	0	0	1/1	0/0	1/1	27:10
10/29	@ Washington	16	3	11	2	285	58	49	15	236	4 / 27	39	26	1	0	0	0	3-46.7	1	-1	1 0	3	61 0		5 - 32	4/2	2	1	1	0	1/2	0/0	2/3	26:41
11/5	KANSAS CITY	17	4	12	1	323	55	68	19	255	2/8	34	25	1	0	0	0	5-46.2	1	0	3 0	3	81 0		8 - 52	0/0	2	0	2	0	2/2	0/0	1/1	28:43
11/12	@ Atlanta	22	7	13	2	336	64	132	34	204	1 / 11	29	22	1	0	0	0	2-42.5	0	0	1 0	1	26 0	$\blacksquare$	5 - 35	0/0	3	1	2	0	3/3	0/0	2/2	32:06
11/19	PHILADELPHIA	17	8	9	0	383	60	215	33	168	0/0	27	14	0	3	18	0	6-45.8	0	0	4 0	1	22 0		3 - 30	0/0	5	2	2	1	1/1	3/4	0/1	29:29
11/23	L.A. CHARGERS	25	4	17	4	515	66	81	33	434	0/0	33	27	0	2	90	1	0-0.0	0	0	2 0	1	16 0		5 - 56	1/0	4	0	3	1	1/4	0/0	1/2	36:05
11/30	WASHINGTON	15	4	10	1	280	60	56	19	224	4 / 27	37	26	2	0	0	0	5-42.6	1	4	2 0	3	54 0		7 - 43	3/2	2	0	2	0	2/2	0/0	0/0	27:32
12/10	@ N.Y. Giants	21	6	11	4	330	75	102	29	228	0 / 0	46	31	2	0	0	0	8-43.4	1	-3	0 0	4	68 0		7 - 69	1/0	1	0	1	0	1/1	0/0	1/1	32:53
12/17	@ Oakland	19	7	10	2	293	61	122	23	171	0/0	38	21	0	2	8	0	4-45.5	0	0	1 0	4	103 0		14 - 105	4/1	2	0	2	0	2/2	0/0	1/2	27:40
12/24	SEATTLE																																	
12/31	@ Philadelphia																																	
	2017 Totals	285	85	169	31	4,734	891	1,518	355	3,216	32 / 264	494	334	9	11	267	3	56-45.1	12	55	20 0	34	741 0		39 - 689	22/10	37	7	26	4	26/32	3/5	19/25	29:58

3rd DOWN	
FEFICIENCY	

9/10 N.Y. GIANTS	4/12 33.3%
9/17 @ Denver	9/15 60.0%
9/25 @ Arizona	8/18 44.4%
10/1 L.A. RAMS	5/13 38.5%

10/8 GREEN BAY	3/7	42.9%
10/22 @ San Francisco	6/13	46.2%
10/29 @ Washington	4/13	30.8%
11/5 KANSAS CITY	4/11	36.4%

11/12 @ Atlanta	7/13 53.8%
11/19 PHILADELPHIA	5/14 35.7%
11/23 L.A. CHARGERS	9/14 64.3%
11/30 WASHINGTON	6/14 42.9%

12/10 @ N.Y. Giants	6/16	37.5%
12/17 @ Oakland	8/15	53.3%
12/24 SEATTLE		
12/31 @ Philadelpiha		

SEASON	TOTAL
76 / 173	43.9%

# 2017 TEAM SCORING

				Cow	boys					Oppo	nents		
		1ST	2ND	3RD	4TH	OT	TOTAL	1ST	2ND	3RD	4TH	OT	TOTAL
9/10	N.Y. Giants	3	13	0	3	-	19	0	0	3	0	-	3
9/17	@ Denver	0	10	0	7	-	17	7	14	14	7	-	42
9/25	@ Arizona	0	7	7	14	-	28	7	0	7	3	-	17
10/1	L.A. RAMS	3	21	0	6	-	30	3	13	10	9	-	35
10/8	GREEN BAY	7	14	0	10	-	31	6	6	3	20	-	35
10/22	@ San Francisco	14	6	13	7	-	40	3	0	0	7	-	10
10/29	@ Washington	7	7	9	10	-	33	10	3	0	6	-	19
11/5	KANSAS CITY	7	7	7	7	-	28	0	10	7	0	-	17
11/12	@ Atlanta	7	0	0	0	-	7	3	7	7	10	-	27
11/19	PHILADELPHIA	6	3	0	0	-	9	7	0	16	14	-	37
11/23	L.A. CHARGERS	0	0	0	6	-	6	0	3	13	12	-	28
11/30	WASHINGTON	0	17	0	21	-	38	0	7	0	7	-	14
12/10	@ N.Y. Giants	0	10	0	20	-	30	0	10	0	0	-	10
12/17	@ Oakland	3	7	7	3	-	20	0	0	10	7	-	17
12/24	SEATTLE												
12/31	@ Philadelphia												
	2017 Totals	57	122	43	114	-	336	46	73	90	102	0	311

## 2017 INDIVIDUAL RUSHING

			Ezel	kiel El	liott			Alfr	ed Mo	rris			Ro	d Sm	ith			Dak	Pres	ott	
		NO.	YDS	AVG	LG	TD	NO.	YDS	AVG	LG	TD	NO.	YDS	AVG	LG	TD	NO.	YDS	AVG	LG	TD
9/10	N.Y. Giants	24	104	4.3	10	0	4	1	0.3	4	0						3	24	8.0	17	0
9/17	@ Denver	9	8	0.9	5	0						2	8	4.0	8	0	3	24	8.0	11	0
9/25	@ Arizona	22	80	3.6	30	1											3	16	5.3	10t	1
10/1	L.A. RAMS	21	85	4.0	16	1	2	76	38.0	70	0						3	25	8.3	12	0
10/8	GREEN BAY	29	116	4.0	25	0	2	10	5.0	5	0						4	37	9.3	21	1
10/22	@ San Francisco	26	147	5.7	25t	2	2	15	7.5	14	0	8	61	7.6	45	0	4	26	6.5	13	1
10/29	@ Washington	33	150	4.5	14	2	3	3	1.0	4	0						3	16	5.3	10	0
11/5	KANSAS CITY	27	93	3.4	11	1	1	11	11.0	11	0						3	27	9.0	13	1
11/12	@ Atlanta	R	ESERV	E/SUSI	PENDE	D	11	53	4.8	20	0	3	14	4.7	8	0	6	42	7.0	12	1
11/19	PHILADELPHIA	R	ESERV	E/SUSI	PENDE	D	17	91	5.4	22	0	8	11	1.4	5	0	2	10	5.0	11	0
11/23	L.A. CHARGERS	R	ESERV	E/SUSI	PENDE	D	9	36	4.0	6	0	9	41	4.6	9	1					
11/30	WASHINGTON	R	ESERV	E/SUSI	PENDE	D	27	127	4.7	15	1	10	27	2.7	10	1	5	28	5.6	13	0
12/10	@ N.Y. Giants	R	ESERV	E/SUSI	PENDE	D	19	62	3.3	9	0	6	47	7.8	15t	1	6	13	2.2	8	0
12/17	@ Oakland	R	ESERV	E/SUSI	PENDE	D	16	61	3.8	16	0	7	13	1.9	6	1	6	32	5.3	17	1
12/24	SEATTLE																				
12/31	@ Philadelphia																				
	2017 Totals	191	783	4.1	30	7	113	546	4.8	70	1	53	222	4.2	45	4	51	320	6.3	21	6
	Career Totals	513	2,414	4.7	60t	22	1,260	5,502	4.4	70	32	55	227	4.1	45	4	108	602	5.6	21	12

		I	Darrer	McF	addeı	n		Rya	n Swi	tzer			Coc	per R	lush		-	Terran	ce Wi	lliams	;
		NO.	YDS	AVG	LG	TD	NO.	YDS	AVG	LG	TD	NO.	YDS	AVG	LG	TD	NO.	YDS	AVG	LG	TD
9/10	N.Y. Giants		IN	IACTIV	E								11	NACTIV	Έ						
9/17	@ Denver		IN	IACTIV	E								11	NACTIV	Έ						
9/25	@ Arizona		IN	IACTIV	E		1	3	3.0	3	0		11	NACTIV	Έ						
10/1	L.A. RAMS		IN	IACTIV	E		1	3	3.0	3	0		11	NACTIV	Έ						
10/8	GREEN BAY		IN	IACTIV	E								11	NACTIV	Έ						
10/22	@ San Francisco		IN	IACTIV	E		1	3	3.0	3	0	2	13	6.5	15	0					
10/29	@ Washington		IN	IACTIV	E								DID	NOT P	LAY						
11/5	KANSAS CITY		IN	IACTIV	E								DID	NOT P	LAY						
11/12	@ Atlanta	1	-2	-2.0	-2	0							DID	NOT P	LAY						
11/19	PHILADELPHIA		IN	IACTIV	E																
11/23	L.A. CHARGERS		IN	IACTIV	E		1	-4	-4.0	-4	0		DID	NOT P	LAY		1	6	6.0	6	0
11/30	WASHINGTON		RELE	ASED	11/26								DID	NOT P	LAY						
12/10	@ N.Y. Giants												DID	NOT P	LAY						
12/17	@ Oakland												DID	NOT P	LAY						
12/24	SEATTLE																				
12/31	@ Philadelphia																				
	2017 Totals	1	-2	-2.0	-2	0	4	5	1.3	3	0	2	13	6.5	15	0	1	6	6.0	6	0
	Career Totals	1,302	5,421	4.2	70t	28	4	5	1.3	3	0	2	13	6.5	15	0	4	10	2.5	6	0

## 2017 INDIVIDUAL RECEIVING

			De	z Brya	nt			Terran	ce Will	iams			Cole	Beas	ley			Jaso	n Wit	ten	
		NO.	YDS	AVG	LG	TD	NO.	YDS	AVG	LG	TD	NO.	YDS	AVG	LG	TD	NO.	YDS	AVG	LG	TD
9/10	N.Y. Giants	2	43	21.5	35	0	6	68	11.3	23	0	3	32	10.7	13	0	7	59	8.4	12t	1
9/17	@ Denver	7	59	8.4	15	1	4	17	4.3	6	0	4	33	8.3	10	0	10	97	9.7	28t	1
9/25	@ Arizona	2	12	6.0	15t	1	3	47	15.7	22	0	1	4	4.0	4	0	1	3	3.0	3	0
10/1	L.A. RAMS	5	98	19.6	36	0	4	34	8.5	13	0	3	17	5.7	12	0	1	9	9.0	9	0
10/8	GREEN BAY	5	52	10.4	15	1	2	14	7.0	10	0	4	23	5.8	12	2	8	61	7.6	14	0
10/22	@ San Francisco	7	63	9.0	27	1						1	24	24.0	24	0	4	54	13.5	18t	1
10/29	@ Washington	4	39	9.8	18	0	2	36	18.0	25	0	2	8	4.0	4	0	3	31	10.3	16	0
11/5	KANSAS CITY	6	73	12.2	21	0	9	141	15.7	56	0	4	24	6.0	7t	2	1	5	5.0	5	0
11/12	@ Atlanta	4	39	9.8	15	0	1	9	9.0	9	0	2	23	11.5	17	0	7	59	8.4	21	0
11/19	PHILADELPHIA	8	63	7.9	17	0	4	35	8.8	19	0	2	7	3.5	4	0	1	7	7.0	7	0
11/23	L.A. CHARGERS	3	37	12.3	18	0	4	54	13.5	38	0	2	19	9.5	12	0	7	44	6.3	8	0
11/30	WASHINGTON	5	61	12.2	24	1	2	21	10.5	11	0	2	14	7.0	8	0	1	8	8.0	8t	1
12/10	@ N.Y. Giants	3	73	24.3	50t	1	3	25	8.3	10	0	3	59	19.7	54	0	1	20	20.0	20t	1
12/17	@ Oakland	2	59	29.5	40	0	3	19	6.3	8	0	1	15	15.0	15	0	4	47	11.8	18	0
12/24	SEATTLE																				
12/31	@ Philadelphia																				
	2017 Totals	63	771	12.2	50t	6	47	520	11.1	56	0	34	302	8.9	54	4	56	504	9.0	28t	5
	Career Totals	525	7,392	14.1	85t	73	224	3,311	14.8	82t	20	252	2,587	10.3	54	20	1,145	12,392	10.8	69	68

			Brid	e Butl	er			Ezek	ciel Elli	ott			Noa	h Brov	vn			Jam	es Har	nna	
		NO.	YDS	AVG	LG	TD	NO.	YDS	AVG	LG	TD	NO.	YDS	AVG	LG	TD	NO.	YDS	AVG	LG	TD
9/10	N.Y. Giants	1	30	30.0	30	0	5	36	7.2	30	0		IN	ACTIVE							
9/17	@ Denver	1	18	18.0	18	0	4	14	3.5	9	0										l
9/25	@ Arizona	2	90	45.0	53	1	3	14	4.7	10	0	1	13	13.0	13	0					
10/1	L.A. RAMS	2	12	6.0	10t	1	4	54	13.5	31	1						1	28	28.0	28t	1
10/8	GREEN BAY	2	57	28.5	49	0	1	16	16.0	20	0										
10/22	@ San Francisco						1	72	72.0	72t	1										
10/29	@ Washington						1	4	4.0	4	0										l
11/5	KANSAS CITY	1	6	6.0	6	0						11	NACTIVE	/INJURE	D-Thig	h					
11/12	@ Atlanta	1	30	30.0	30	0		RESERV	E/SUSPI	ENDED											
11/19	PHILADELPHIA	2	19	9.5	12	0		RESERV	E/SUSPI	ENDED		1	14	14.0	14	0					
11/23	L.A. CHARGERS	1	5	5.0	5	0		RESERV	E/SUSPI	ENDED											l
11/30	WASHINGTON							RESERV	E/SUSPI	ENDED		1	-2	-2.0	-2	0					l
12/10	@ N.Y. Giants							RESERV	E/SUSPI	ENDED							1	16	16.0	16	0
12/17	@ Oakland							RESERV	E/SUSPI	ENDED		1	8	8.0	8	0	1	31	31.0	31	0
12/24	SEATTLE																				l
12/31	@ Philadelphia						ĺ														
	2017 Totals	13	267	20.5	53	2	19	210	11.1	72t	2	4	33	8.3	14	0	3	75	25.0	31	1
	Career Totals	71	1,127	15.9	67	7	51	573	11.2	83t	3	4	33	8.3	14	0	36	361	10.0	31	1

			Kei	th Smi	th			Ro	d Smit	h			Dak	Presc	ott			Alfr	ed Moi	rris	
		NO.	YDS	AVG	LG	TD	NO.	YDS	AVG	LG	TD	NO.	YDS	AVG	LG	TD	NO.	YDS	AVG	LG	TD
9/10	N.Y. Giants																				
9/17	@ Denver																				
9/25	@ Arizona																				
10/1	L.A. RAMS																				
10/8	GREEN BAY	2	10	5.0	6	0	1	18	18.0	18	0	0	0	0.0	3	0					
10/22	@ San Francisco						1	5	5.0	5	0						1	9	9.0	9	0
10/29	@ Washington																				
11/5	KANSAS CITY																				
11/12	@ Atlanta	1	1	1.0	1	0	4	15	3.8	8	0										
11/19	PHILADELPHIA																				
11/23	L.A. CHARGERS						2	7	3.5	4	0						1	13	13.0	13	0
11/30	WASHINGTON																				
12/10	@ N.Y. Giants	1	3	3.0	3	0	5	113	22.6	81t	1						3	23	7.7	11	0
12/17	@ Oakland	1	12	12.0	12	0	3	21	7.0	10	0						2	0	0.0	1	0
12/24	SEATTLE																				
12/31	@ Philadelphia																				
	2017 Totals	5	26	5.2	12	0	16	179	11.2	81t	1	0	0	0.0	3	0	7	45	6.4	13	0
	Career Totals	8	46	5.8	14	0	18	189	10.5	81t	1	0	0	0.0	3	0	57	421	7.4	26	0

			Geo	ff Swa	im			Rya	n Switz	zer	
		NO.	YDS	AVG	LG	TD	NO.	YDS	AVG	LG	TD
9/10	N.Y. Giants										
9/17	@ Denver										
9/25	@ Arizona										
10/1	L.A. RAMS										
10/8	GREEN BAY										
10/22	@ San Francisco	1	7	7.0	7	0	1	2	2.0	2	0
10/29	@ Washington	1	18	18.0	18	0	1	7	7.0	7	0
11/5	KANSAS CITY										
11/12	@ Atlanta										
11/19	PHILADELPHIA										
11/23	L.A. CHARGERS										
11/30	WASHINGTON										
12/10	@ N.Y. Giants										
12/17	@ Oakland										
12/24	SEATTLE										
12/31	@ Philadelphia										
	2017 Totals	2	25	12.5	18	0	2	9	4.5	7	0
	Career Totals	9	94	10.4	28	0	2	9	4.5	7	0

## 2017 INDIVIDUAL PASSING

	İ					Dak Pre	scott								K	Cellen M	oore					
		ATT	COMP	YDS	PCT	YDS/ATT	TD	INT	LG	SACKS	RATING	ATT	COMP	YDS	PCT	YDS/AT1	TD	INT	LG	SACKS	RATING	
9/10	N.Y. Giants	39	24	268	61.5%	6.9	1	0	35	1 / 5	90.5					DID NOT I	PLAY					
9/17	@ Denver	50	30	238	60.0%	4.8	2	2	28t	2 / 10	68.6					DID NOT I	PLAY					
9/25	@ Arizona	18	13	183	72.2%	10.2	2	0	53	1 / 9	141.7					DID NOT I	PLAY					
10/1	L.A. RAMS	36	20	252	55.6%	7.0	3	1	36	2 / 1	93.8					DID NOT I	PLAY					
10/8	GREEN BAY	36	25	251	69.4%	7.0	3	1	49	1 / 6	105.2					DID NOT I	PLAY					
10/22	@ San Francisco	25	16	234	64.0%	9.4	3	0	72t	0/0	134.0				/E							
10/29	@ Washington	22	14	143	63.6%	6.5	0	0	25	2/5	82.2				SQUAD							
11/5	KANSAS CITY	33	21	249	63.6%	7.5	2	0	56	1 / 5	106.8				SQUAD							
11/12	@ Atlanta	30	20	176	66.7%	5.9	0	0	30	8 / 50	82.1				SQUAD							
11/19	PHILADELPHIA	31	18	145	58.1%	4.7	0	3	19	4 / 32	30.4				PF	RACTICES	SQUAD					
11/23	L.A. CHARGERS	27	20	179	74.1%	6.6	0	2	38	2 / 11	60.6				PF	RACTICES	SQUAD					
11/30	WASHINGTON	22	11	102	50.0%	4.6	2	0	24	1 / 9	93.4				PF	RACTICES	SQUAD					
12/10	@ N.Y. Giants	30	20	332	66.7%	11.1	3	0	81t	0/0	137.1				SQUAD							
12/17	@ Oakland	27	18	212	66.7%	7.9	0	2	40	2/8	59.5											
12/24	SEATTLE																					
12/31	@ Philadelphia																					
	2017 Totals	426	270	2,964	63.4%	7.0	21	11	81t	27 / 151	89.6											
	Career Totals	885	581	6,631	65.6%	7.5	44	15	83t	52 / 294	97.5	104	61	779	58.7%	7.5	4	6	36	5 / 23	71.0	

						Cooper	Rush							
		ATT	COMP	YDS	PCT	YDS/ATT	TD	INT	LG	SACKS	RATING			
9/10	N.Y. Giants					INACT	IVE							
9/17	@ Denver					INACT	IVE							
9/25	@ Arizona					INACT	IVE							
10/1	L.A. RAMS					INACT	IVE							
10/8	GREEN BAY					INACT	IVE							
10/22	@ San Francisco	2	1	2	50.0%	1.0	0	0	2	0/0	56.3			
10/29	@ Washington	DID NOT PLAY												
11/5	KANSAS CITY	DID NOT PLAY												
11/12	@ Atlanta					DID NOT	PLAY							
11/19	PHILADELPHIA	1	0	0	0.0%	0.0	0	0	0	0/0	39.6			
11/23	L.A. CHARGERS					DID NOT	PLAY							
11/30	WASHINGTON					DID NOT	PLAY							
12/10	@ N.Y. Giants					DID NOT	PLAY							
12/17	@ Oakland					DID NOT	PLAY							
12/24	SEATTLE													
12/31	@ Philadelphia													
	2017 Totals	3	1	2	33.3%	0.7	0	0	2	0/0	42.4			
	Career Totals	3	1	2	0	0.7	0	0	2	0/0	42.4			

## 2017 INDIVIDUAL KICKING

## **PUNTING**

						Chris	Jone	s			
									OPP	RET	
		NO.	YDS	AVG	TB	IN20	LG	BL	RET	YDS	NET
9/10	N.Y. Giants	4	139	34.8	0	4	40	0	1	1	34.5
9/17	@ Denver	5	249	49.8	1	2	62	0	2	20	41.8
9/25	@ Arizona	7	311	44.4	0	4	56	0	2	4	43.9
10/1	L.A. RAMS	3	141	47.0	0	1	55	0	3	20	40.3
10/8	GREEN BAY	1	38	38.0	0	1	38	0	0	0	38.0
10/22	@ San Francisco	3	142	47.3	0	1	56	0	1	10	44.0
10/29	@ Washington	3	137	45.7	0	1	51	0	1	-1	46.0
11/5	KANSAS CITY	5	195	39.0	0	4	50	0	2	0	39.0
11/12	@ Atlanta	4	171	42.8	1	2	58	0	0	0	37.8
11/19	PHILADELPHIA	5	234	46.8	0	3	61	0	0	0	46.8
11/23	L.A. CHARGERS	5	208	41.6	0	4	57	0	0	0	41.6
11/30	WASHINGTON	5	211	42.2	0	1	45	0	1	4	41.4
12/10	@ N.Y. Giants	4	190	47.5	1	1	58	0	1	-3	43.3
12/17	@ Oakland	2	86	43.0	0	0	43	0	0	0	43.0
12/24	SEATTLE										
12/31	@ Philadelphia										
	2017 Totals	56	2,452	43.8	3	29	62	0	14	55	41.7
	Career Totals	339	15,251	45.0	17	142	66	3	130	1,011	40.6

KICKING

			CO	WBO)	/S					OPPON	NENTS	3			
		FIELD GOALS	11-19	20-29	30-39	40-49	50+	TOTAL	FIELD GOALS	11-19	20-29	30-39	40-49	50+	TOTAL
9/10	N.Y. Giants	Bailey (21,48,42,36)	0-0	1-1	1-1	2-2	0-0	4-4	Rosas (25)	0-0	1-1	0-0	0-0	0-0	1-1
9/17	@ Denver	Bailey (56)	0-0	0-0	0-0	0-0	1-1	1-1	McManus (49M)	0-0	0-0	0-0	0-1	0-0	0-1
9/25	@ Arizona								Dawson (36M,37)	0-0	0-0	1-2	0-0	0-0	1-2
10/1	L.A. RAMS	Bailey (34)	0-0	0-0	1-1	0-0	0-0	1-1	Zuerlein (49,44,44,30,28,43,33)	0-0	1-1	2-2	4-4	0-0	7-7
10/8	GREEN BAY	Bailey (43)	0-0	0-0	0-0	1-1	0-0	1-1	Crosby (22)	0-0	1-1	0-0	0-0	0-0	1-1
10/22	@ San Francisco								Gould (42)	0-0	0-0	0-0	1-1	0-0	1-1
10/29	@ Washington	Nugent (49M,36,48,27,37)	0-0	1-1	2-2	1-2	0-0	4-5	Rose (38,42,36B)	0-0	0-0	1-2	1-1	0-0	2-3
11/5	KANSAS CITY								Butker (38)	0-0	0-0	1-1	0-0	0-0	1-1
11/12	@ Atlanta	Nugent (38M)	0-0	0-0	0-1	0-0	0-0	0-1	Bryant (50,29)	0-0	1-1	0-0	0-0	1-1	2-2
11/19	PHILADELPHIA	Nugent (48,27,47)	0-0	1-1	0-0	2-2	0-0	3-3	Elliott (34M)	0-0	0-0	0-1	0-0	0-0	0-1
11/23	L.A. CHARGERS								Novak (35M,22)	0-0	1-1	0-1	0-0	0-0	1-2
11/30	WASHINGTON	Bailey (24)	0-0	1-1	0-0	0-0	0-0	1-1							
12/10	@ N.Y. Giants	Bailey (21,53M,50M)	0-0	1-1	0-0	0-0	0-2	1-2	Rosas (39)	0-0	0-0	1-1	0-0	0-0	1-1
12/17	@ Oakland	Bailey (45,19)	1-1	0-0	0-0	1-1	0-0	2-2	Tavecchio (39M,39)	0-0	0-0	1-2	0-0	0-0	1-2
12/24	SEATTLE														
12/31	@ Philadelphia														
	2017 Totals		1-1	5-5	4-5	7-8	1-3	18-21		0-0	5-5	7-12	6-7	1-1	19-25

# 2017 INDIVIDUAL PUNT RETURNS

			R	yan S	witze	r			С	ole B	easle	v	
		NO.	YDS	AVG	FC	LG	TD	NO.	YDS	AVG	FC	LG	TD
9/10	N.Y. Giants	1	0	0.0	2	0	0						
9/17	@ Denver	1	19	19.0	0	19	0						
9/25	@ Arizona	4	43	10.8	1	21	0						
10/1	L.A. RAMS	1	0	0.0	0	0	0						
10/8	GREEN BAY	1	-1	-1.0	1	-1	0						
10/22	@ San Francisco	1	0	0.0	1	0	0						
10/29	@ Washington	2	19	9.5	0	11	0						
11/5	KANSAS CITY	2	1	0.5	1	1	0	0	0	0.0	1	0	0
11/12	@ Atlanta	1	11	11.0	0	11	0						
11/19	PHILADELPHIA	3	0	0.0	0	2	0	0	0	0.0	1	0	0
11/23	L.A. CHARGERS												
11/30	WASHINGTON	2	88	44.0	0	83t	1	0	0	0.0	3	0	0
12/10	@ N.Y. Giants	2	17	8.5	1	10	0	2	19	9.5	0	15	0
12/17	@ Oakland	2	15	7.5	1	8	0						
12/24	SEATTLE												
12/31	@ Philadelphia												
	2017 Totals	23	212	9.2	8	83t	1	2	19	9.5	5	15	0
	Career Totals	23	212	9.2	8	83t	1	27	159	5.9	34	22	0

# 2016 INDIVIDUAL KICKOFF RETURNS

			Rya	n Swi	tzer			Ro	d Sm	ith	
		NO.	YDS	AVG	LG	TD	NO.	YDS	AVG	LG	TD
9/10	N.Y. Giants	2	42	21.0	25	0					
9/17	@ Denver										
9/25	@ Arizona	1	18	18.0	18	0					
10/1	L.A. RAMS	3	78	26.0	28	0					
10/8	GREEN BAY	1	25	25.0	25	0					
10/22	@ San Francisco	1	6	6.0	6	0					
10/29	@ Washington										
11/5	KANSAS CITY										
11/12	@ Atlanta	2	51	25.5	33	0					
11/19	PHILADELPHIA	4	147	36.8	61	0	1	20	20.0	20	0
11/23	L.A. CHARGERS	4	102	25.5	33	0					
11/30	WASHINGTON										
12/10	@ N.Y. Giants	2	50	25.0	28	0					
12/17	@ Oakland	1	22	22.0	22	0					
12/24	SEATTLE										
12/31	@ Philadelphia										
	2017 Totals	21	541	25.8	61	0	1	20	20.0	20	0
	Career Totals	21	541	25.8	61	0	4	56	14.0	20	0

# 2017 INDIVIDUAL INTERCEPTION RETURNS

			Anth	ony B	rown		Jourdan Lewis						Byr	on Jo	nes			Je	ff Hea	th	
		NO.	YDS	AVG	LG	TD	NO.	YDS	AVG	LG	TD	NO.	YDS	AVG	LG	TD	NO.	YDS	AVG	LG	TD
9/10	N.Y. Giants	1	0	0.0	0	0	INAC	CTIVE/I	NJUREI	D-Ham	string										
9/17	@ Denver						1	25	25.0	25	0										
9/25	@ Arizona																				
10/1	L.A. RAMS																				
10/8	GREEN BAY																				
10/22	@ San Francisco											1	21	21.0	21t	1					
10/29	@ Washington																				
11/5	KANSAS CITY																1	3	3.0	3	0
11/12	@ Atlanta																				
11/19	PHILADELPHIA																INAC <sup>*</sup>	TIVE/IN	JURED	-Concu	ussion
11/23	L.A. CHARGERS																				
11/30	WASHINGTON	1	16	16	16	0											1	14	14.0	14	0
12/10	@ N.Y. Giants																1	3	3.0	3	0
12/17	@ Oakland																				
12/24	SEATTLE																				
12/31	@ Philadelphia																				
	2017 Totals	2	16	8.0	16	0	1	25	25.0	25	0	1	21	21.0	21t	1	3	20	6.7	14	0
	Career Totals	3	16	5.3	16	0	2	25	12.5	25	0	2	21	21.0	21t	1	7	58	8.3	19	0

			Xavi	er Wo	ods			S	ean Le	e	
		NO.	YDS	AVG	LG	TD	NO.	YDS	AVG	LG	TD
9/10	N.Y. Giants										
9/17	@ Denver										
9/25	@ Arizona										
10/1	L.A. RAMS						INAC	CTIVE/II	NJUREI	D-Ham	string
10/8	GREEN BAY						INAC	CTIVE/II	NJUREI	D-Ham	string
10/22	@ San Francisco										
10/29	@ Washington										
11/5	KANSAS CITY										
11/12	@ Atlanta	1	7	7.0	7	0					
11/19	PHILADELPHIA						INAC	CTIVE/II	NJUREI	D-Ham	string
11/23	L.A. CHARGERS						INAC	TIVE/II	NJUREI	D-Ham	string
11/30	WASHINGTON						INAC	CTIVE/II	NJUREI	D-Ham	string
12/10	@ N.Y. Giants						1	9	9.0	9	0
12/17	@ Oakland										
12/24	SEATTLE										
12/31	@ Philadelphia										
	2017 Totals	1	7	7.0	7	0	1	9	9.0	9	0
	Career Totals	1	7	7.0	7	0	13	314	24.2	74	2

# 2017 INDIVIDUAL FUMBLE RECOVERIES

			Mali	ek Co	llins			Xavi	er Wo	ods		De	eMarc	us La	wren	се		Tyron	e Cra	wford	
		NO.	YDS	AVG	LG	TD	NO.	YDS	AVG	LG	TD	NO.	YDS	AVG	LG	TD	NO.	YDS	AVG	LG	TD
9/10	N.Y. Giants																				
9/17	@ Denver	1	6	6.0	6	0															
9/25	@ Arizona																				
10/1	L.A. RAMS																				
10/8	GREEN BAY																				
10/22	@ San Francisco						1	6	6.0	6	0	1	0	0.0	0	0	1	0	0.0	0	0
10/29	@ Washington											1	0	0.0	0	0					
11/5	KANSAS CITY																				
11/12	@ Atlanta																				
11/19	PHILADELPHIA																				
11/23	L.A. CHARGERS																				
11/30	WASHINGTON	1	0	0.0	0	0															
12/10	@ N.Y. Giants																				
12/17	@ Oakland																				
12/24	SEATTLE																				
12/31	@ Philadelphia																				
	2017 Totals	2	6	3.0	6	0	1	6	6.0	6	0	2	0	0.0	0	0	1	0	0.0	0	0
	Career Totals	3	6	2.0	6	0	1	6	6.0	6	0	2	0	0.0	0	0	3	0	0.0	0	0

			Bené	Benw	ikere		Loui	s-Phil	ippe L	.adou	ceur
		NO.	YDS	AVG	LG	TD	NO.	YDS	AVG	LG	TD
9/10	N.Y. Giants		11	NACTIV	E						
9/17	@ Denver		11	NACTIV	E						
9/25	@ Arizona										
10/1	L.A. RAMS										
10/8	GREEN BAY										
10/22	@ San Francisco										
10/29	@ Washington	1	0	0.0	0	0					
11/5	KANSAS CITY										
11/12	@ Atlanta										
11/19	PHILADELPHIA										
11/23	L.A. CHARGERS										
11/30	WASHINGTON						1	0	0.0	0	0
12/10	@ N.Y. Giants										
12/17	@ Oakland										
12/24	SEATTLE										
12/31	@ Philadelphia	I									
	2017 Totals	1	0	0.0	0	0	1	0	0.0	0	0
	Career Totals	2	0	0.0	0	0	2	0	0.0	0	0

							Richard A	sh								Chido	be Awu	zie			
			TΑ	CKLE	S			TKL/	QB	PASS	FOR		TAC	CKLE	S			TKL/	QB	PASS	FOR
		SOLO	) - <i>F</i>	ASST.		TOTAL	SKS	LOSS	PRES	DEF.	FUM.	SOLO	- A	SST.		TOTAL	SKS	LOSS	PRES	DEF.	FUM.
9/10	N.Y. Giants					Р	RACTICE SQ	UAD				4	-	0		4					
9/17	@ Denver					Р	RACTICE SQ	UAD													
9/25	@ Arizona					Р	RACTICE SQ	UAD								INACTIVE/II	NJURED-H	lamstring			
10/1	L.A. RAMS					Р	RACTICE SQ	UAD								INACTIVE/II	NJURED-H	lamstring			
10/8	GREEN BAY						SIGNED 10/	21				2	-	0		2					
10/22	@ San Francisco	0	-	1		1			1	1						INACTIVE/II	NJURED-H	amstring			
10/29	@ Washington	1	-	0		1		1(-3)								INACTIVE/II	NJURED-H	lamstring			
11/5	KANSAS CITY								1							INACTIVE/II	NJURED-H	amstring			
11/12	@ Atlanta	1	-	1		2										INACTIVE/II	NJURED-H	lamstring			
11/19	PHILADELPHIA	1	-	0		1		1(-2)	1												
11/23	L.A. CHARGERS	1	-	1		2															
11/30	WASHINGTON	1	-	1		2						2	-	1		3				3	
12/10	@ N.Y. Giants	2	-	2		4						3	-	1		4				2	
12/17	@ Oakland	0	-	1		1			1			4	-	2		6				1	1
12/24	SEATTLE																				
12/31	@ Philadelphia																				
	2017 Totals	7	-	7		14		2(-5)	4	1		15	-	4		19				6	1
	Career Totals	9	-	10		19		3(-6)	4	1		15	-	4		19				6	1

				Bené Beny	wikere							Ant	hony Bro	wn			
		TACKI	_ES		TKL/	QB	PASS	FOR		TAC	KLES		•	TKL/	QB	<b>PASS</b>	FOR
		SOLO - ASS	T TO	TAL SKS	LOSS	PRES	DEF.	FUM.	SOLO	- AS	ST	TOTAL	SKS	LOSS	PRES	DEF.	FUM.
9/10	N.Y. Giants			INACTI	/E				0	- '	-	- 1				1	
9/17	@ Denver			INACTI	/E				7	- (	) -	. 7				1	
9/25	@ Arizona								1	- 3	2	- 3					
10/1	L.A. RAMS								3	- :	2 -	- 5		1(-2)		1	
10/8	GREEN BAY								4	- (	)	- 4					
10/22	@ San Francisco								6	- (	) -	- 6					
10/29	@ Washington								3	- '	-	- 4					
11/5	KANSAS CITY								4	- (	)	- 4		1(-1)			
11/12	@ Atlanta								4	- (	)	- 4				2	
11/19	PHILADELPHIA								3	- (	) -	- 3			1	1	
11/23	L.A. CHARGERS			INACTI	/E				2	- (	)	. 2					
11/30	WASHINGTON			INACTI	/E				1	- (	) -	. 1				1	
12/10	@ N.Y. Giants								1	- (	)	- 1					
12/17	@ Oakland								1	- ;	3	- 4				3	1
12/24	SEATTLE																
12/31	@ Philadelphia																
	2017 Totals								40	- (				2(-3)	1	10	1
	Career Totals	89 - 20	1	09 1.0(-9)	4(-9)	2	21	2	76	- 2	9 -	105		4(-12)	1	18	2

			_				Taco Charl	ton								Ma	liek Collir	ıs			
			TA	CKL	ES.			TKL/	QB	PASS	FOR		TΑ	CKL	ES			TKL/	QB	<b>PASS</b>	FOR
		SOLO	) - (	ASS	Г	TOTAL	SKS	LOSS	PRES	DEF.	FUM.	SOLO	- /	<b>4SS</b> 1	·	TOTAL	SKS	LOSS	PRES	DEF.	FUM.
9/10	N.Y. Giants											0	-	1		1			1		
9/17	@ Denver	0	-	1		1		1(-1)	1			2	-	0		2	0.5(-3)		1		
9/25	@ Arizona	1	-	0		1						2	-	1		3	2.0(-12)		2		
10/1	L.A. RAMS	0	-	1		1						1	-	0		1		1(-1)	1		
10/8	GREEN BAY											1	-	0		1					
10/22	@ San Francisco								2	1		2	-	1		3			3		
10/29	@ Washington	1	-	0		1						0	-	1		1			3		
11/5	KANSAS CITY	0	-	1		1	1.0(-3)												1		
11/12	@ Atlanta	1	-	0		1													1		
11/19	PHILADELPHIA	3	-	1		4													2		
11/23	L.A. CHARGERS											1	-	1		2			4		
11/30	WASHINGTON	2	-	0		2	1.0(-7)				1								1		
12/10	@ N.Y. Giants	3	-	0		3			2												
12/17	@ Oakland								3									1(-3)	2		
12/24	SEATTLE																				
12/31	@ Philadelphia																				
	2017 Totals	11	-	4		15	2.0(-10)	1(-1)	8	1	1	9	-	5		14	2.5(-15)	2(-4)	22		
	Career Totals	11	-	4		15	2.0(-10)	1(-1)	8	1	1	27	-	18		45	7.5(-51)	3(-7)	36		1

						Τ\	rone Craw	ford								Ju	ıstin Duraı	nt			
			TA	CKLE	=s	٠,		TKL/	QB	PASS	FOR		TΑ	CKL	ES	•		TKL/	QB	PASS	FOR
		SOLO				TOTAL	SKS	LOSS	PRES	DEF.	FUM.	SOLO		ASST		TOTAL	SKS	LOSS	PRES	DEF.	FUM.
9/10	N.Y. Giants	2	-	0		2			1			1	-	0		1					
9/17	@ Denver	0	-	3		3			1												
9/25	@ Arizona	1	-	2		3	1.0(-6)		4			1	-	1		2			1		
10/1	L.A. RAMS	1	-	0		1		1(-1)	3			1	-	1		2		1(-4)			
10/8	GREEN BAY	1	-	1		2	1.0(-8)		1			0	-	1		1					
10/22	@ San Francisco	1	-	2		3	1.0(-8)		2							INACTI	IVE/INJURED	-Groin			
10/29	@ Washington	2	-	1		3	1.0(-8)		1		1					INACTI	IVE/INJURED	-Groin			
11/5	KANSAS CITY								3								INACTIVE				
11/12	@ Atlanta	1	-	1		2			1								INACTIVE				
11/19	PHILADELPHIA	0	-	1		1			3			2	-	0		2		1(-2)			
11/23	L.A. CHARGERS	1	-	0		1			1			5	-	1		6		1(-3)			
11/30	WASHINGTON	2	-	2		4			3	1						INACTIVE	/INJURED-Co	oncussion			
12/10	@ N.Y. Giants	2	-	0		2			1						INA	CTIVE/IN.	JURED-Conc	ussion/IIIn	ess		
12/17	@ Oakland	2	-	1		3										INACTIVE	/INJURED-Co	oncussion			
12/24	SEATTLE																				
12/31	@ Philadelphia																				
	2017 Totals	16	-	14		30	4.0(-30)	1(-1)	25	1	1	10	-	4		14		3(-9)	1		
	Career Totals	90	-	75		165	16.5(-111)	13(-23)	103	3	2	586	-	237		823	4.5(-18)	35(-85)	22	23	4

						- 17															
						K	avon Fraz									•	Jeff Heath				
			TA	CKL	ΞS			TKL/		PASS	FOR		TΑ	CKL	ES			TKL/		PASS	
		SOLC	) - <i>F</i>	ASST	· ·	TOTAL	SKS	LOSS	PRES	DEF.	FUM.	SOLO	- /	ASST		TOTAL	SKS	LOSS	PRES	DEF.	FUM.
9/10	N.Y. Giants	2	-	0		2						3	-	2		5					
9/17	@ Denver	3	-	0		3						4	-	1		5				1	1
9/25	@ Arizona	1	-	0		1						4	-	1		5					
10/1	L.A. RAMS	3	-	0		3						8	-	0		8					
10/8	GREEN BAY						INACTIVE					3	-	2		5					
10/22	@ San Francisco	1	-	0		1					1	6	-	3		9		1(-3)			
10/29	@ Washington											3	-	0		3					
11/5	KANSAS CITY											1	-	0		1				1	
11/12	@ Atlanta	1	-	0		1						5	-	1		6			1		
11/19	PHILADELPHIA															INACTIVE	/INJURED-Co	ncussion			
11/23	L.A. CHARGERS											5	-	2		7					
11/30	WASHINGTON	6	-	1		7		1(-3)				2	-	3		5				1	
12/10	@ N.Y. Giants	3	-	1		4						8	-	1		9				1	
12/17	@ Oakland	5	-	2		7		1(-4)				4	-	3		7				1	1
12/24	SEATTLE																				
12/31	@ Philadelphia																				
	2017 Totals	25	-	4		29		2(-7)			1	56	-	19		75		1(-3)	1	5	2
	Career Totals	25	-	6		31		2(-7)			1	138	-	59		197		1(-3)	2	13	3

						Ant	hony Hite	chens									avid Irvino	1			
			TA	CKLE	ΞS			TKL/	QB	PASS	FOR		TA	CKL	ES	_		TKL/	QB	PASS	FOR
		SOLO	) - /	ASST	·	TOTAL	SKS	LOSS	PRES	DEF.	FUM.	SOLO	- /	ASST		TOTAL	SKS	LOSS	PRES	DEF.	FUM.
9/10	N.Y. Giants					INACT	TIVE/INJURI	ED-Knee								RESE	RVE/SUSPEN	NDED			
9/17	@ Denver					INACT	TIVE/INJURI	ED-Knee								RESE	RVE/SUSPEN	NDED			
9/25	@ Arizona					INACT	IVE/INJURI	ED-Knee								RESE	RVE/SUSPEN	NDED			
10/1	L.A. RAMS					INACT	IVE/INJURI	ED-Knee								RESE	RVE/SUSPEN	NDED			
10/8	GREEN BAY	6	-	2		8				1		1	-	1		2	2.0(-15)		3	1	
10/22	@ San Francisco	4	-	1		5		3(-8)	1			1	-	0		1	1.0(-12)		1		1
10/29	@ Washington	4	-	0		4											2.0(-11)	1(-2)	3	1	
11/5	KANSAS CITY	4	-	3		7						2	-	0		2	1.0(-5)		1	1	
11/12	@ Atlanta	10	-	2		12		2(-2)				2	-	1		3		2(-5)			
11/19	PHILADELPHIA	5	-	0		5		1(-1)	1			0	-	1		1			1	1	
11/23	L.A. CHARGERS	8	-	1		9			1			0	-	3		3			6		
11/30	WASHINGTON	12	-	3		15		2(-2)									1.0(-8)		4	2	
12/10	@ N.Y. Giants	10	-	4		14				1	1					INACTIVE	/INJURED-Co	oncussion			
12/17	@ Oakland	3	-	3		6										INACTIVE	/INJURED-Co	oncussion			
12/24	SEATTLE																				
12/31	@ Philadelphia																				
	2017 Totals	66	-	19		85		8(-13)	3	2	1	6	-	6		12	7.0(-51)	3(-7)	19	6	1
	Career Totals	253	-	121		374	3.5(-26)	18(-37)	18	9	2	18	-	19		37	11.5(-84)	10(-27)	59	11	5

						E	Byron Jon	es								Datone Jone:	S			
			TA	CKLE	S		-	TKL/	QB	PASS	FOR		TACK	LES			TKL/	QB	<b>PASS</b>	FOR
		SOLC	- A	SST.	'	TOTAL	SKS	LOSS	PRES	DEF.	FUM.	SOLO	- ASS	ST	TOTAL	SKS	LOSS	PRES	DEF.	FUM.
9/10	N.Y. Giants	2	-	0		2														
9/17	@ Denver	3	-	0		3				1										
9/25	@ Arizona	3	-	0		3				2										
10/1	L.A. RAMS	5	-	1		6		1(-1)	1	1										
10/8	GREEN BAY	2	-	4		6			1											
10/22	@ San Francisco	6	-	0		6			1											
10/29	@ Washington	2	-	1		3				1										
11/5	KANSAS CITY	5	-	1		6														
11/12	@ Atlanta	8	-	0		8		2(-2)												
11/19	PHILADELPHIA	4	-	1		5														
11/23	L.A. CHARGERS	4	-	2		6										SIGNED 11/26				
11/30	WASHINGTON	2	-	2		4										INACTIVE				
12/10	@ N.Y. Giants	2	-	5		7						1	- 2		3		1(-2)			
12/17	@ Oakland	1	-	1		2				1		1	- 1		2					
12/24	SEATTLE																			
12/31	@ Philadelphia																			
	2017 Totals	49	-	18		67		3(-3)	3	6	-	5	- 6		11		1(-2)			
	Career Totals	182	-	63		245		8(-13)	3	28	1	59	- 25	·	84	9.0(-58)	8(-21)	35	6	

						DeM	arcus Lav	rence									Sean Lee				1
			TΑ	CKL	ES	D0	arouo Eur	TKL/	QB	PASS	FOR		TΑ	CKL	ES			TKL/	QB	PASS	FOR
		SOLO	) - /	ASST	·	TOTAL	SKS	LOSS	PRES	DEF.	FUM.	SOLO	- /	ASST		TOTAL	SKS	LOSS	PRES	DEF.	FUM.
9/10	N.Y. Giants	1	-	1		2	1.5(-10)	1(-1)	2			9	-	1		10		1(-2)			
9/17	@ Denver	3	-	2		5	2.0(-29)		4		1	9	-	2		11		1(-2)	1		
9/25	@ Arizona	2	-	0		2	3.0(-24)		7			9	-	2		11		1(-1)			
10/1	L.A. RAMS	2	-	2		4	1.0(-11)	1(-4)	2		1					INACTIVE	/INJURED-F	lamstring			
10/8	GREEN BAY	0	-	1		1	1.0(-16)	1(-1)	1							INACTIVE	/INJURED-F	lamstring			
10/22	@ San Francisco	1	-	2		3	1.0(-14)		1		1	4	-	4		8		2(-2)			
10/29	@ Washington						1.0(-11)		3			6	-	1		7			1		
11/5	KANSAS CITY	1	-	1		2			4			12	-	2		14		2(-6)			
11/12	@ Atlanta	3	-	2		5	1.0(-11)		3			1	-	0		1			1		
11/19	PHILADELPHIA	2	-	1		3		1(-2)	2	1						INACTIVE	/INJURED-F	lamstring			
11/23	L.A. CHARGERS	1	-	3		4		1(-1)								INACTIVE	/INJURED-F	lamstring			
11/30	WASHINGTON	2	-	0		2	2.0(-12)	1(-2)	5		1					INACTIVE	/INJURED-F	lamstring			
12/10	@ N.Y. Giants	4	-	1		5			5			15	-	5		20		1(-9)		1	
12/17	@ Oakland	1	-	2		3			6			8	-	2		10		2(-4)	1		
12/24	SEATTLE																				
12/31	@ Philadelphia																				
	2017 Totals	23	-	18		41	13.5(-138)	6(-11)	45	1	4	73	-	19		92		10(-26)	4	1	
	Career Totals	62	-	54		116	22.5(-217)	18(-46)	95	1	6	571	-	227		798	2.5(-16)	51(-122)	30	26	2

						Jo	ourdan Le								stin March-Li				
				CKL				TKL/		PASS			TACKLES			TKL/			FOR
		SOLO	) - /	ASST	·	TOTAL	SKS	LOSS	PRES	DEF.	FUM.	SOLO	- ASST	<ul> <li>TOTA</li> </ul>	L SKS	LOSS	PRES	DEF.	FUM.
9/10	N.Y. Giants					INACTIV	E/INJURED-	Hamstrin	g										
9/17	@ Denver	3	-	0		3				1									
9/25	@ Arizona	5	-	1		6		1(-4)		1									
10/1	L.A. RAMS	2	-	0		2		1(-1)											
10/8	GREEN BAY	5	-	3		8				3					SIGNED 10/11				
10/22	@ San Francisco	4	-	0		4													
10/29	@ Washington														INACTIVE				
11/5	KANSAS CITY	2	-	1		3													
11/12	@ Atlanta									1					INACTIVE				
11/19	PHILADELPHIA	2	-	0		2													
11/23	L.A. CHARGERS	1	-	0		1				1					INACTIVE				
11/30	WASHINGTON	3	-	0		3													
12/10	@ N.Y. Giants	5	-	1		6				3									
12/17	@ Oakland	5	-	2		7				1									
12/24	SEATTLE																		
12/31	@ Philadelphia																		
	2017 Totals	37	-	8		45		2(-5)		11									
	Career Totals	37	-	8		45		2(-5)		11		15	- 7 -	- 22		1(-2)		2	

							M									Lauria Naai				
			_			Be	nson May							=-		Lewis Neal				
				<b>ACKL</b>				TKL/	QB	PASS	FOR			KLES			TKL/	QB		FOR
		SOL	<u>) -</u>	ASS1	Ī	TOTAL	SKS	LOSS	PRES	DEF.	FUM.	SOLO	- AS	SST	TOTAL	SKS	LOSS	PRES	DEF.	FUM.
9/10	N.Y. Giants								2											
9/17	@ Denver	1	-	1		2			1											
9/25	@ Arizona							1(-3)	1											
10/1	L.A. RAMS	1	-	1		2			2											1
10/8	GREEN BAY								1											
10/22	@ San Francisco						INACTIVE													
10/29	@ Washington	1	-	0		1														
11/5	KANSAS CITY	0	-	1		1								SIC	SNED TO	THE ACTIVE F	ROSTER '	11/8		
11/12	@ Atlanta	0	-	3		3		1(-5)	1									1		
11/19	PHILADELPHIA	0	-	2		2						0	-	4	4					
11/23	L.A. CHARGERS	0	-	2		2			1			0	-	1	1		1(-2)	1		1
11/30	WASHINGTON	3	-	1		4			2			1	-	0	1			1		
12/10	@ N.Y. Giants	3	-	1		4			2			0	-	2	2					
12/17	@ Oakland	1	-	0		1										INACTIVE				
12/24	SEATTLE																			
12/31	@ Philadelphia																			
	2017 Totals	10	-	12		22		2(-8)	13			1	-	7	8		1(-2)	3		
	Career Totals	38	-	34		72	8.0(-46)	11(-33)	28	1	2	1	-	7	8		1(-2)	3		

							Brian Pri	ce							Daniel Ross				
			TA	CKLE	ΞS			TKL/	QB	<b>PASS</b>	FOR		TACKLES			TKL/	QB	<b>PASS</b>	FOR
		SOLO	) - A	SST	: ·	TOTAL	SKS	LOSS	PRES		FUM.	SOLO	- ASST	- TOTAI	SKS	LOSS	PRES		
9/10	N.Y. Giants								1										
9/17	@ Denver	0	-	2		2													
9/25	@ Arizona	2	-	2		4													
10/1	L.A. RAMS								1										
10/8	GREEN BAY								1										
10/22	@ San Francisco																		
10/29	@ Washington	0	-	1		1													
11/5	KANSAS CITY	0	-	1		1									SIGNED 11/11				
11/12	@ Atlanta					RES	ERVE/INJUR	ED-Knee							INACTIVE				
11/19	PHILADELPHIA														INACTIVE				
11/23	L.A. CHARGERS														INACTIVE				
11/30	WASHINGTON														INACTIVE				
12/10	@ N.Y. Giants														INACTIVE				
12/17	@ Oakland											0	- 1 -	- 1			1		
12/24	SEATTLE																		
12/31	@ Philadelphia																		
	2017 Totals	2	-	6		8			3			0	- 1 -	- 1			1		
	Career Totals	2	-	6		8	•		3			0	- 1 -	- 1	•		1		

						Orla	ndo Scar	ndrick								Ja	ylon Smit	h			
			TA	CKLE	ES			TKL/	QB	<b>PASS</b>	FOR		TΑ	CKL	ES		,	TKL/	QB	<b>PASS</b>	FOR
		SOLO	) - A	SST.		TOTAL	SKS	LOSS	<b>PRES</b>	DEF.	FUM.	SOLO	- /	ASST		TOTAL	SKS	LOSS	PRES	DEF.	FUM.
9/10	N.Y. Giants	1	-	0		1				1		6	-	3		9					1
9/17	@ Denver					INACT	FIVE/INJUR	ED-Hand				10	-	4		14					
9/25	@ Arizona	4	-	0		4				1		6	-	3		9					
10/1	L.A. RAMS	2	-	2		4		1(-2)				11	-	2		13			1		
10/8	GREEN BAY	3	-	1		4				1		6	-	3		9					
10/22	@ San Francisco	1	-	1		2				2		5	-	2		7	1.0(-13)				1
10/29	@ Washington	6	-	1		7		2(-5)		1		2	-	1		3			1	1	
11/5	KANSAS CITY	6	-	0		6						3	-	0		3			1		
11/12	@ Atlanta	5	-	0		5				1		2	-	0		2		1(-1)	1		
11/19	PHILADELPHIA	2	-	0		2						3	-	1		4		1(-2)			
11/23	L.A. CHARGERS	2	-	2		4						6	-	0		6		1(-2)		1	
11/30	WASHINGTON											6	-	3		9					
12/10	@ N.Y. Giants					INAC	TIVE/INJUR	ED-Back				5	-	1		6					
12/17	@ Oakland					INAC	TIVE/INJUR	ED-Back				1	-	1		2					
12/24	SEATTLE																				
12/31	@ Philadelphia																				
	2017 Totals	32	-	7		39		3(-7)		7		72	-	24		96	1.0(-13)	3(-5)	4	2	2
	Career Totals	336	-	86		422	11.5(-69)	18(-42)	6	73	8	72	-	24		96	1.0(-13)	3(-5)	4	2	2

					aarlaa Tan								V	yle Wilber				
			TACKLES	CI	narles Tap	TKL/	QB	PASS	EOD		ТΛ	CKLE	N.	yle wilber	TKL/	QB	PASS	EOB
			- ASST	TOTAL	CKC	LOSS			FUM.	2010			TOTAL	CIC	LOSS			
		SOLU		TOTAL	SKS	LUSS	PRES	DEF.	FUIVI.	SOLO	- /	ASST.	 TOTAL	SKS	LUSS	PRES	DEF.	FUIVI.
9/10	N.Y. Giants	0	- 1	1	1.0(-9)								_					
9/17	@ Denver	1	- 1	2						1	-	1	 2					
9/25	@ Arizona				INACTIVE													
10/1	L.A. RAMS				INACTIVE													
10/8	GREEN BAY			RESE	RVE/INJURE	D-Foot				0	-	1	 1					
10/22	@ San Francisco									1	-	0	 1			1		
10/29	@ Washington																	
11/5	KANSAS CITY																	
11/12	@ Atlanta																	
11/19	PHILADELPHIA																	
11/23	L.A. CHARGERS																	
11/30	WASHINGTON																	1
12/10	@ N.Y. Giants																	
12/17	@ Oakland																	
12/24	SEATTLE																	
12/31	@ Philadelphia																	
	2017 Totals	1	- 2	3	1.0(-9)					2	-	2	 4			1		1
	Career Totals	1	- 2	3	1.0(-9)					69	-	35	 104	3.5(-25)	3(-11)	20	1	3

						Da	mien Wil	son								Xavi	ier Wood	s			
			TAC	CKLE	S			TKL/	QB	PASS	FOR		TA	CKLE	S			TKL/	QB	<b>PASS</b>	FOR
		SOLO	- A	SST.	'	TOTAL	SKS	LOSS	<b>PRES</b>	DEF.	FUM.	SOLO	- A	ASST.		TOTAL	SKS	LOSS	<b>PRES</b>	DEF.	FUM.
9/10	N.Y. Giants	4	-	0		4															
9/17	@ Denver	1	-	1		2						0	-	1		1					
9/25	@ Arizona	2	-	0		2				1		3	-	0		3				1	
10/1	L.A. RAMS	2	-	3		5			1			2	-	0		2				1	
10/8	GREEN BAY	2	-	0		2						1	-	0		1					
10/22	@ San Francisco	0	-	1		1	1.0(-1)		1										1		
10/29	@ Washington	1	-	1		2			1			4	-	0		4					
11/5	KANSAS CITY	4	-	1		5						2	-	0		2				1	
11/12	@ Atlanta	1	-	2		3						2	-	2		4					
11/19	PHILADELPHIA	0	-	1		1			1			4	-	1		5					
11/23	L.A. CHARGERS	1	-	0		1			1			2	-	0		2					
11/30	WASHINGTON	0	-	1		1						2	-	2		4			2		
12/10	@ N.Y. Giants	2	-	2		4						0	-	4		4		1(-2)	1	1	
12/17	@ Oakland	2	-	0		2						3	-	3		6					
12/24	SEATTLE																				
12/31	@ Philadelphia																				
	2017 Totals	22	-	13		35	1.0(-1)		5	1	ĺ	25	-	13		38		1(-2)	4	4	
	Career Totals	52	-	25		77	1.5(-5)	6(-14)	9	2		25	-	13		38	•	1(-2)	4	4	

## 2017 SPECIAL TEAMS TACKLES

		Bené B	enwikere			Anth	non	у В	rown			K	avor	Fr	azier			Jar	nes	На	nna	
		TACKLES	FUM	Blk		TACKL	ES	-	FUM	Blk		TACK	LES		FUM	Blk		TACKL	ES.		FUM	Blk
		Solo - Ast	Tot For-Re	C Kck	Solo	- Ast		Tot	For-Rec	Kck	Solo	- As	t	Tot	For-Rec	Kck	Solo	- Ast	7	Γot	For-Rec	Kck
9/10	N.Y. Giants		CTIVE								1	- 1		2								
9/17	@ Denver	INA	CTIVE								1	- 1		2								
9/25	@ Arizona				1	- 0		1			1	- 0		1								
10/1	L.A. RAMS										1	- 0		1			1	- 0		1		
10/8	GREEN BAY												INA	CTI	/E							
10/22	@ San Francisco										1	- 0		1	1 - 0							
10/29	@ Washington		0 - 1		1	- 0		1			1	- 1		2								
11/5	KANSAS CITY										1	- 0		1			1	- 0		1		
11/12	@ Atlanta																					
11/19	PHILADELPHIA																					
11/23	L.A. CHARGERS																					
11/30	WASHINGTON	INA	CTIVE																			
12/10	@ N.Y. Giants																					
12/17	@ Oakland				1	- 0		1	1 - 0													
12/24	SEATTLE																					
12/31	@ Philadelphia																					
	2017 Totals		0 - 1		3	- 0		3	1 - 0		7	- 3		10	1 - 0		2	- 0		2		
	Career Totals				5	- 2		7	1 - 0		11	- 3		14	1 - 0		23	- 10	(	33		

		Jeff Heath			Byı	ron	Jo	nes			L	P.	Lac	Jot	ıceur		J	ourda	n L	.ewis	
		TACKLES FUM BIK		TA	CKLE	ES		FUM	Blk		TAC	CKLE	S		FUM	Blk	TAC	KLES		FUM	Blk
		Solo - Ast Tot For-Rec Kck	Solo	-	Ast		Tot	For-Rec	Kck	Solo	- /	Ast ·	7	Γot	For-Rec	Kck	Solo - A	st	Tot	For-Rec	: Kck
9/10	N.Y. Giants	0 - 1 1	2	-	0		2										INACTI\	Έ/INJ	JRE	D-Hams	tring
9/17	@ Denver	1 - 0 1 1-0																			
9/25	@ Arizona																				
10/1	L.A. RAMS		2	-	1		3			0	-	1 -		1							
10/8	GREEN BAY																				
10/22	@ San Francisco																				
10/29	@ Washington		1	-	0		1										1 -	)	1		
11/5	KANSAS CITY		1	-	0		1														
11/12	@ Atlanta	1 - 0 1																			
11/19	PHILADELPHIA	INACTIVE/INJURED-Concussion	1																		
11/23	L.A. CHARGERS																				
11/30	WASHINGTON	2 - 0 2													0 - 1						
12/10	@ N.Y. Giants	1 - 0 1	3	-	0		3														
12/17	@ Oakland																				
12/24	SEATTLE																				
12/31	@ Philadelphia																				
	2017 Totals	5 - 1 6 1-0	9	-	1		10			0	-	1 -		1	0 - 1		1 -	)	1		
	Career Totals	33 - 10 43 2 - 0	13	-	3		16			14	-	15 -	2	26	0 - 1		1 -	)	1		

		Justin March-Lillard		K	eith	ı Sr	nith			R	od Sr	nith			Ky	le W	ilber	
		TACKLES FUM BIK		TACK	LES		FUM	Blk	TA	ACKLE	S	FUM	Blk	Т.	ACKL	ES	FUM	Blk
		Solo - Ast Tot For-Rec Kck	Solo	- Ast	t	Tot	For-Rec	Kck	Solo -	Ast	Tot	For-Rec	Kck	Solo -	Ast	To	t For-Red	; Kck
9/10	N.Y. Giants		0	- 1		1												
9/17	@ Denver								1 -	0	1			1 -	1	2		
9/25	@ Arizona		1	- 0		1			1 -	0	1							
10/1	L.A. RAMS		1	- 0		1			1 -	0	1			0 -	1	1		
10/8	GREEN BAY	SIGNED OCT. 11	1	- 0		1												
10/22	@ San Francisco	0 - 2 2												1 -	1	2		
10/29	@ Washington	INACTIVE	1	- 0		1	1 - 0											
11/5	KANSAS CITY								2 -	0	2							
11/12	@ Atlanta	INACTIVE																
11/19	PHILADELPHIA		1	- 0		1												
11/23	L.A. CHARGERS													1 -	0	1		
11/30	WASHINGTON	0 - 1 1												2 -	1	3	1 - 0	
12/10	@ N.Y. Giants	2 - 0 2	0	- 2		2												
12/17	@ Oakland		1	- 0		1	1 - 0											
12/24	SEATTLE																	
12/31	@ Philadelphia																	
	2017 Totals	2 - 3 5	6	- 3		9	2 - 0		5 -	0	5			5 -	4	9	1 - 0	
	Career Totals	2 - 3 5	13	- 7		20	2 0		7 -	3	10			21 -	14	35	2 - 1	

									_						
				)an	ıieı	n W	/ilson				Xaν	rier	· Wo	oods	
			TΑ	CKL	ES		FUM	Blk		TΑ	CKL	ES		FUM	Blk
		Solo	-	Ast		Tot	For-Rec	Kck	Solo	-	Ast		Tot	For-Rec	Kck
9/10	N.Y. Giants														
9/17	@ Denver														
9/25	@ Arizona														
10/1	L.A. RAMS	2	-	0		2									
10/8	GREEN BAY														
10/22	@ San Francisco	2	-	0		2			1	-	0		1	0 - 1	
10/29	@ Washington														
11/5	KANSAS ČITY														
11/12	@ Atlanta														
11/19	PHILADELPHIA														
11/23	L.A. CHARGERS														
11/30	WASHINGTON														
12/10	@ N.Y. Giants														
12/17	@ Oakland	2	-	0		2									
12/24	SEATTLE														
12/31	@ Philadelphia														
	2017 Totals	6	-	0		6			1	-	0		1	0 - 1	
	Career Totals	13	-	8		21			1	-	0		1	0 - 1	

## 2017 SNAP COUNT

		9/10	9/17	9/25	10/1	10/8	10/22	10/29	11/5	11/12	11/19	11/23	11/30	12/10	12/17	12/24	12/31	Total S	Snaps	Pct. S	inaps
	OFFENSE	NYG	@ Den	@ Ari	LAR	GB	@ SF	@ Was	кс	@ Atl	PHI	LAC	WAS	@ NYG	l .	SEA	@ Phi	Off.	ST	Off.	ST
	Total Plays-Off/ST	74 - 24	71 - 30	l	71 - 33	74 - 27	75 - 24	l	l .	63 - 22		l .	1	1	l .			924	376		
ш	Moore, Kellen	0 - 0	0 - 0	0 - 0	0 - 0	0 - 0	0 - 0	0 - 0	0 - 0	0 - 0	0 - 0	0 - 0	0 - 0	0 - 0	0 - 0			0	0	0.0%	0.0%
Ø	Prescott, Dak Rush, Cooper	74 - 0 0 - 0	71 - 0	47 - 0 0 - 0	71 - 0	74 - 0 0 - 0	12 - 0 63 - 0	68 - 0 0 - 0	67 - 0 0 - 0	63 - 0	60 - 0 3 - 0	55 - 0 0 - 0	68 - 0	63 - 0	65 - 0 0 - 0			858 66	0	92.9% 7.1%	0.0%
	Elliott, Ezekiel	60 - 0	63 - 0	43 - 0	64 - 0	64 - 0	50 - 1	58 - 1	62 - 0	0 - 0	0 - 0	0 - 0	0 - 0	0 - 0	0 - 0			464	2	50.2%	0.5%
	McFadden, Darren	0 - 0	0 - 0	0 - 0	0 - 0	0 - 0	0 - 0	0 - 0	0 - 0	1 - 0	0 - 0	0 - 0						1	0	0.1%	0.0%
m	Morris, Alfred	8 - 0	1 - 0	0 - 0	3 - 0	5 - 0	9 - 0	6 - 0	1 - 0	l .		20 - 0	36 0	33 - 0	27 0			196	0	21.2%	0.0%
₩.	Smith, Keith	2 - 6	2 - 14	5 - 17	7 - 18	13 - 16	13 - 14	11 - 17	11 - 14	6 - 15	1 - 19	3 - 13	7 - 17	9 - 17	10 13			100	210	10.8%	55.9%
	Smith, Rod	2 - 17	4 - 19	3 - 23	1 - 20	3 - 16	13 - 16	3 - 19	1 - 17	38 - 15	30 - 19	34 - 13	27 - 16	29 - 18	35 - 16			223	244	24.1%	64.9%
	Williams, Trey												0 - 0	0 - 0	0 - 0			0	0	0.0%	0.0%
	Beasley, Cole	52 - 0	57 - 0	25 - 0	31 - 0	37 - 0	34 - 1	27 - 0	45 - 2	41 - 0		42 - 0	38 - 3	29 - 3	41 - 0			531	11	57.5%	2.9%
~	Brown, Noah	0 - 0	5 - 11	8 - 6	7 - 9	0 - 0	19 - 7	5 - 7	0 - 0	7 - 8		7 - 6	16 - 6	24 - 10	18 - 8			125	88	13.5%	23.4%
Š	Bryant, Dez Butler, Brice	67 - 0 35 - 0	66 - 0 22 - 2	l .	58 - 0 22 - 0	66 - 0 22 - 0	54 - 1 23 - 1	60 - 1 18 - 0	46 - 0 27 - 1	l .		49 - 0 16 - 0	57 - 0 12 - 0	49 - 0	58 - 0 0 - 0			776 244	2	84.0% 26.4%	0.5% 1.1%
>	Switzer, Ryan	2 - 8	6 - 10	2 - 11	8 - 11	3 - 10		12 - 9	0 - 6	6 - 8			0 - 5	2 - 8	4 - 8			62	116	6.7%	30.9%
	Williams, Terrance	38 - 0	49 - 0		47 - 0	55 - 0	41 - 0	41 - 0	55 - 0	l .		32 - 0	47 - 0	35 - 0	41 - 0			599	0	64.8%	0.0%
	Hanna, James	21 - 6	9 - 16	14 - 11	30 - 12		23 - 6	14 - 8	10 - 8		32 - 11	7 - 11	19 - 8	20 - 7	12 - 7			241	135	26.1%	35.9%
ш	Jarwin, Blake	0 - 0	0 - 0	0 - 0	0 - 0	0 - 0	0 - 0	0 - 0	0 - 0	4 - 9	0 - 0	0 - 0	0 - 0	0 - 0	0 - 0			4	9	0.4%	2.4%
=	Swaim, Geoff	9 - 12	0 - 15	7 - 18	4 - 14	9 - 11	22 - 10	17 - 12	10 - 12	0 - 0	10 - 15	7 - 11	10 - 11	22 - 13	12 - 11			139	165	15.0%	43.9%
	Witten, Jason	74 - 5	71 - 3	47 - 4	71 - 4	73 - 5	63 - 6	68 - 9	66 - 4	62 - 2	60 - 3	55 - 0	68 - 6	63 - 7	65 - 4			906	62	98.1%	16.5%
	Bell, Byron	0 - 5	0 - 3	0 - 4	0 - 4	0 - 5	0 - 0	0 - 0	0 - 0	17 - 2	63 - 3	0 - 0	0 - 6	0 - 7	24 - 4			104	43	11.3%	11.4%
	Collins, La'el	74 - 5	71 - 3	47 - 4	71 - 4	74 - 5	75 - 5	68 - 8	67 - 4	63 - 2		55 - 0	68 - 0	63 - 0	65 - 2			924	45	100.0%	
_	Cooper, Jonathan	0 - 0	0 - 0	0 - 0	71 - 4	74 - 4	75 - 5	68 - 8	67 - 4	l		55 - 0	68 - 6	63 - 7	65 - 4			732	47	79.2%	12.5%
7	Frederick, Travis Green, Chaz	74 - 5 74 - 5	71 - 3 71 - 3	47 - 4 47 - 4	71 - 4	74 - 5 0 - 1	75 - 5 12 - 5	68 - 8 0 - 8	67 - 4 6 - 4	63 - 2 46 - 2	63 - 3 0 - 3	55 - 0 0 - 0	68 - 5 0 - 6	63 - 7	65 - 4 0 - 4			924 256	59 52	100.0% 27.7%	15.7% 13.8%
_	Looney, Joe	0 - 5	0 - 3	0 - 4	2 - 4	0 - 1	12 - 5	0 - 8	1 - 4	0 - 2		36 - 0	3 - 6	0 - 7	2 - 4			56	60	6.1%	16.0%
	Martin, Zack	74 - 5	71 - 3	47 - 4	71 - 4	74 - 5	63 - 5	l		l		20 - 0	1	63 - 7	65 - 4			877	60	94.9%	16.0%
	Smith, Tyron	74 - 5		47 - 4				68 - 8	l .	l		55 - 0	68 - 6	1	41 - 2			756	53		14.1%
				'			'	'	'	'		'	1					'			
		9/10	9/17	9/25	10/1	10/8	10/22	10/29	11/5	11/12	11/19	11/23	11/30	12/10	12/17	12/24	12/31	Total S	Snaps	Pct. S	naps
	Defense	NYG	@ Den	@ Ari	LAR	GB	@ SF	@ Was	кс	@ Atl	PHI	LAC	WAS	@ NYG	_	SEA	@ Phi	Def	ST	Def	ST
	Total Plays-Def/ST	56 - 24		l .	69 - 33	60 - 27	66 - 24	l	l .	l		l .	60 - 28	1				932	376		
	Ash, Richard Charlton, Taco	0 - 0 26 - 0	0 - 0 33 - 1	0 - 0	0 - 0	0 - 0	27 - 0 37 - 0	24 - 0 22 - 0	12 - 0 18 - 0	l		26 - 0 22 - 0	20 - 0 26 - 1	42 - 4 25 - 0	24 - 4 36 - 0			221 343	10	23.7% 36.8%	2.7% 0.5%
	Collins, Maliek	50 - 1		60 - 4	49 - 9	34 - 5	40 - 2	31 - 1		l .		39 - 6	37 - 4	57 - 3	61 - 4			617	55	66.8%	14.6%
	Crawford, Tyrone	23 - 1	37 - 8	51 - 4	40 - 9	37 - 5	40 - 2	36 - 5	40 - 4	l .		32 - 6	35 - 2	46 - 3	59 - 4			556	62	59.7%	16.5%
	Irving, David	0 - 0	0 - 0	0 - 0	0 - 0	45 - 5	36 - 2	36 - 5	44 - 4	47 - 5	40 - 4	48 - 6	41 - 4	0 - 0	0 - 0			337	35	36.2%	9.3%
	Jones, Datone												0 - 0	21 - 0	27 - 0			48	0	5.2%	0.0%
	Lawrence, DeMarcus	34 - 1	45 - 7	56 - 4	48 - 9	49 - 5	52 - 2	37 - 5	42 - 4	l		46 - 6	35 - 3	59 - 4	57 - 4			641	63	69.4%	16.8%
ᆸ	Mayowa, Benson	29 - 0	40 - 0		35 - 0	23 - 0	0 - 0	27 - 0	19 - 0	27 - 0	23 - 0	36 - 0	26 - 2	41 - 1	4 - 0			361	3	39.1%	0.8%
	Moore, Damontre'	0 - 0		26 - 10		11 - 11	0 - 0											58	32	6.3%	8.5%
	Neal, Lewis	0 - 0	0 - 0	0 - 0	0 - 0 29 - 1	0 - 0	0 - 0	0 - 0	0 - 0	18 - 0	24 - 0	19 - 0	19 - 0	27 - 1	0 - 0			107	1	11.6%	0.3%
	Paea, Stephen Price, Brian	39 - 1 10 - 0	46 - 8 33 - 0		29 - 1 21 - 8	0 - 0 14 - 0	0 - 0 25 - 0	0 - 0	0 - 0	0 - 0	0 - 0	0 - 0	0 - 0	0 - 0	0 - 0			145	10 19	15.7% 16.1%	2.7% 5.1%
	Ross, Daniel	10 - 0	33 - 0	'' - 4	21-0	14 - 0	23 - 0	20 - 4	3 - 3	0 - 0	0 - 0	0 - 0	0 - 0	0 - 0	9 - 0			9	0	1.0%	0.0%
	Tapper, Charles	11 - 2	25 - 7	0 - 0	0 - 0	0 - 0	0 - 0	0 - 0	0 - 0	0 - 0	0 - 0	0 - 0	0 - 0	0 - 0	0 - 0			36	9	3.9%	2.4%
	Durant, Justin	2 - 0	1 - 0	32 - 0	48 - 0	27 - 1	0 - 0	0 - 0	0 - 0	0 - 0	25 - 0	24 - 0	0 - 0	0 - 0	0 - 0			159	1	17.2%	0.3%
	Hitchens, Anthony	0 - 0	0 0	0 - 0	0 - 0	50 - 4	41 - 1	26 - 0	28 - 1	62 - 10	49 - 4	66 - 6	57 - 4	59 - 2	34 - 0			472	32	51.1%	8.5%
B	Lee, Sean	56 - 1	77 8	75 - 4	0 - 0	0 - 0	49 - 1	57 - 6	54 - 3	8 - 0	0 - 0	0 - 0	0 - 0	66 - 2	70 - 4			512	29	55.4%	7.7%
"	March-Lillard, Justin	0 - 0	0 - 0	0 - 0	0 - 0	0 - 0	0 - 5	0 - 0	0 - 7	0 - 0	0 - 5	0 - 0	0 - 7	0 - 10	0 - 9			0	43	0.0%	11.4%
	Smith, Jaylon	36 - 0 0 - 19	68 0 3 27		69 - 9 2 - 29	33 - 0	32 - 0 7 - 18	17 - 0	17 - 0	50 - 0 4 - 20	36 - 1	38 - 0		30 - 0 0 - 22	22 - 0			546 39	10 313	59.1% 4.2%	2.7% 83.2%
	Wilber, Kyle Wilson, Damien	0 - 19 17 - 19	3 27 23 - 27	16 - 27	27 - 29	11 - 22	18 - 19	11 - 25	19 - 21	36 - 20	27 - 22	34 - 19	0 - 22 16 - 22	1	1 - 20 15 - 20			291	315	31.5%	83.8%
	Awuzie, Chidobe	38 - 13	5 - 2	0 - 0	0 - 0	9 - 1	0 - 0	0 - 0	0 - 0	0 - 0	0 - 15	5 - 9	53 - 7					225	49	24.4%	13.0%
	Benwikere, Bené	0 - 0	0 - 0	0 - 12	0 - 8	0 - 16		0 - 15	l .	0 - 10				0 - 15	0 - 9			4	124	0.4%	33.0%
	Brown, Anthony	50 - 11	77 - 15	81 - 16	69 - 17	59 - 12		58 - 13						27 - 10				780	160	84.4%	42.6%
ш	Frazier, Kavon	18 - 18		22 23				l	l .	l		l .	1	35 - 19	l .			189	230		61.2%
ä	Heath, Jeff	56 - 17		78 22	l .			43 - 20	l .	l				77 - 16				770	227	83.3%	60.4%
	Jones, Byron	56 - 14		81 17	l .								45 - 14 24 - 2	48 - 20	l .			822	184	89.0%	48.9%
	Lewis, Jourdan Scandrick, Orlando	0 - 0 9 - 1		48 1 69 3	56 0 69 9			l	l .	l			51 - 1	1	51 - 3			643 613	32 42	69.6% 66.3%	8.5% 11.2%
	Woods, Xavier		34 17	l .	l .			l	l .	l				1	l .			476	196	51.5%	
				I									I				ı I				
	Specialists	9/11 NYG	9/18 @ Den	9/25 @ Ari	10/2 LAR	10/9 GB	10/16 @ SF	10/30 @ Was	11/6 KC	11/13 @ Atl	11/20 PHI	11/24 LAC	12/1 WAS	12/11 @ NYG	12/18 @ Oak	12/26 SEA	1/1/17 @ Phi	Total S		Pct. S	-
	Total Plays	24	30	31	33	27	24	33	25	22	26	19	28	30	24	ULA	W FIII	37	_		
Ö	Bailey, Dan	11	7	9	9	11	4	0	0	0	0	2	13	13	9			8		23.	4%
SPE(	Jones, Chris	9	8	11	8	6	8	11	9	7	8	5	11	11	7			11	9	31.	6%
$\overline{\mathbf{s}}$	Ladouceur, L.P.	9	8	11	7	6	8	11	9	7	8	5	11	11	7			11		31.	
	Nugent, Mike							16	9	4	7	0	1	1				3	6	9.6	6%

# 2017 INDIVIDUAL PARTICIPATION

Discour	9/10	9/17	9/25	10/1	10/8	10/22	10/29	11/5	11/12	11/19	11/23	11/30	12/10	12/17	12/24	12/31	GD.	2017	ND.	
Player Ash Dishard	NYG	@ Den	@ Ari	PS	<b>GB</b> PS	@ SF	@ Was	KC P	@ Atl	PHI P	LAC P	WAS P	@ NYG DT	@ Oak	SEA	@ Phi	<b>GP</b> -	<b>GS - D</b>	0 -	0
Ash, Richard Awuzie, Chidobe	PS P	PS CB	PS I	P5	PS	P	ı	Ρ,	P I	P	P	CB	CB	DT CB			9 -		0 -	6
Bailey, Dan	P	Р	P	P	P	P	- :	- ;	- 1	ī	P	Р	Р	Р			10 -		0 -	4
Beasley, Cole	P	WR	P	P	P	WR	WR	P	P	WR	P	P	P	P			14 -		0 -	0
Bell, Byron	P	P	P	P	P	D	D	D	P	LT	N	P	P	P			10 -	1 -	1 -	3
Benwikere, Bené	D	D	P	P	P	P	P	P	P	P	D		P	P			10 -		0 -	4
Brown, Anthony	P	CB	СВ	CB	СВ	СВ	CB	СВ	СВ	СВ	СВ	P	P	P			14 -	-	0 -	0
Brown, Brian	A	PS	PS	PS	PS	PS	PS	PS	PS	PS	PS	PS	PS	PS			0 -		0 -	0
Brown, Noah	D	P	P	P	D	P	P	1	P	P	P	P	P	P			11 -	-	0 -	3
Bryant, Dez	WR	WR	WR	WR	WR	WR	WR	WR	WR	WR	WR	WR	WR	WR			14 -		0 -	0
Butler, Brice	P	P	P	P	P	P	P	P	P	P	P	P	I	I			12 -		0 -	2
Carroll, Nolan	CB	CB	i	i i	D.	A	A	A	A	A	A	A	Ä	Ä			2 -		0 -	3
Charlton, Taco	P	P	P	P	P	P	P	P	P	P	P	P	P	P			14 -		0 -	0
Collins, La'el	RT	RT	RT	RT	RT	RT	RT	RT	RT	RT	RT	RT	RT	RT			14 -		0 -	0
Collins, Maliek	DT	DT	DT	DT	DT	DT	DT	DT	DT	DT	DT	DT	DT	DT			14 -		0 -	0
Cooper, Jonathan	D.	D	D	LG	LG	LG	LG	LG	LG	LG	LG	LG	LG	LG			11 -		0 -	3
Crawford, Tyrone	P	P	DE	DE	DE	DE	DE	DE	DE	DE	DE	DE	DE	DE			14 -		0 -	0
Durant, Justin	P	P	P	WLB	P	ı	ī	D	D	MLB	MLB	I	Ī	Ī			7 -		0 -	7
Edwards, Kadeem	PS	PS	PS	PS	PS	PS	PS	PS	PS	PS	PS	PS	PS .	PS			0 -		0 -	0
Elliott, Ezekiel	RB	RB	RB	RB	RB	RB	RB	RB	RES	RES	RES	RES	RES	RES			8 -		0 -	0
Elliott, Jayrone	P	D	A	A	A	A	A	A	A	A	A	A	A	A			1 -		0 -	1
Frazier, Kavon	P	P	P	P	ı	P	P	P	P	P	P	P	P	P			13 -		0 -	1
Frederick, Travis	C	C	C	C	Ċ	C	C	C	C	C	C	C	C	C			14 -	-	0 -	0
Gathers, Rico	IR	IR	IR	IR	IR	IR	IR	IR	IR	IR	IR	IR	IR	IR			0 -		0 -	0
Garriers, Rico Green, Aaron	A	A	A	A	A	A	A	A	A	A	A	PS	PS	PS			0 -		0 -	0
Green, Chaz	LG	LG	LG	N N	P	 P	P	P	LT	P	N	P	P	P			12 -		2 -	0
Hanna, James	TE	P	TE	TE	P	P	P	TE	TE	P	N P	TE	P	TE			14 -		0 -	0
	SS	SS	SS	SS	SS		SS	SS	SS	Ī	SS	SS	SS	SS			13 -	-	0 -	1
Heath, Jeff	J I	J I	J I	33 	MLB	SS MLB	MLB	MLB	MLB	SLB	SLB	MLB	MLB	MLB			10 -		0 -	4
Hitchens, Anthony													IVILD	IVILD			8 -		0 -	2
Irving, David	RES	RES PS	RES PS	RES PS	DT PS	DT PS	DT	DT D	DT P	DT D	DT D	DT D	D D	D			_		0 -	7
Jarwin, Blake	PS						D										1 -	-	-	
Johnson, Tre'von	A	A	A	PS	PS	PS	PS	PS	PS	PS	PS	PS	PS	PS			0 -	-	0 -	0
Jones, Byron	FS	FS	FS	FS	FS	FS	FS	FS	FS	FS	FS	FS	FS	FS			14 -		0 -	0
Jones, Chris	P	P	P	Р	P	P	P	P	P	P	P	Р	Р	Р			14 -	-	0 -	0
Jones, Datone	A	A	A	A	A	A	A	A	A	A	A	D	P	P			5 -		0 -	1
Jones, Jarron	Α	A	PS	PS	PS	PS	PS	PS	PS	PS	PS	PS	PS	PS			0 -		0 -	0
Ladouceur, Louis-Philippe	P	P	P	Р	P	P	P	P	P	P	P	P	P	P			14 -	-	0 -	0
Lawrence, DeMarcus	DE	DE	DE	DE	DE	DE	DE	DE	DE	DE	DE	DE	DE	DE			14 -		0 -	0
Lee, Sean	WLB	WLB	WLB	I	I	WLB	WLB	WLB	WLB	I	I	I	WLB	WLB			9 -	-	0 -	5
Lenoir, Lance	PS	PS	PS	PS	PS	PS	PS	PS	PS	PS	PS	PS	PS	PS			0 -		0 -	0
Lewis, Jourdan	I	Р	Р	Р	CB	Р	Р	CB	Р	Р	Р	Р	CB	CB			13 -		0 -	1
Looney, Joe	P	P	P	Р	Р	Р	Р	P	Р	P	P	Р	P	P			14 -		0 -	0
Maponga, Stansly	Α	Α	Α	Α	Α	Α	PS	Α	Α	Α	Α	Α	Α	Α			0 -		0 -	0
March-Lillard, Justin	Α	Α	Α	Α	Α	Р	D	Р	D	Р	D	Р	Р	Р			6 -		0 -	3
Martin, Zack	RG	RG	RG	RG	RG	RG	RG	RG	RG	RG	RG	RG	RG	RG			14 -		0 -	0
Mayowa, Benson	DE	DE	Р	Р	Р	D	Р	Р	Р	Р	Р	Р	Р	Р			13 -		0 -	1
McFadden, Darren	D	D	D	D	D	D	D	D	Р	D	D	Α	Α	Α			1 -	-	0 -	10
Moore, Damontre'	RES	RES	Р	Р	Р	D	Α	Α	Α	Α	Α	Α	Α	Α			3 -		0 -	1
Moore, Kellen	N	N	N	N	Ν	D	PS	PS	PS	PS	PS	PS	PS	PS			0 -		5 -	1
Morris, Alfred	Р	P	N	P	P	P	Р	Р	RB	RB	RB	RB	RB	RB			13 -	6 -	<u>1 - </u>	0
Neal, Lewis	PS	PS	PS	PS	PS	PS	PS	PS	Р	Р	Р	Р	Р	D			5 -		0 -	1
Nzeocha, Mark	PS	PS	PS	Α	Α	Α	Α	Α	Α	Α	Α	Α	Α	Α			0 -		0 -	0
Paea, Stephen	DT	DT	DT	DT	- 1	IR	IR	IR	IR	IR	IR	IR	IR	IR			4 -		0 -	1
Prescott, Dak	QB	QB	QB	QB	QB	QB	QB	QB	QB	QB	QB	QB	QB	QB			14 -		0 -	0
Price, Brian	Р	Р	Р	Р	Р	Р	Р	Р	IR	IR	IR	IR	IR	IR			8 -		0 -	0
Ross, Daniel	Α	Α	Α	Α	Α	Α	Α	Α	D	D	D	D	D	Р			1 -		0 -	5
Rush, Cooper	D	D	D	D	D	Р	N	N	N	Р	N	N	N	N			2 -	-	7 -	5
Scandrick, Orlando	CB	- 1	CB	CB	CB	CB	CB	CB	CB	CB	CB	CB	I	- 1			11 -	11 -	0 -	3
Showers, Jameill	PS	Α	PS	PS	PS	PS	PS	PS	PS	PS	PS	PS	PS	PS			0 -	0 -	0 -	0
Skipper, Dan	PS	PS	Α	Α	Α	Α	Α	Α	Α	Α	Α	Α	Α	Α			0 -	0 -	0 -	0
Smith, Jaylon	MLB	MLB	MLB	MLB	SLB	Р	Р	Р	Р	Р	Р	SLB	Р	Р			14 -	6 -	0 -	0
Smith, Keith	Р	Р	Р	Р	FB	Р	Р	Р	Р	Р	FB	Р	FB	Р			14 -	3 -	0 -	0
Smith, Rod	Р	Р	Р	Р	Р	Р	Р	Р	Р	Р	Р	Р	Р	Р			14 -	0 -	0 -	0
Smith, Tyron	LT	LT	LT	LT	LT	LT	LT	LT	1	- 1	LT	LT	LT	LT			12 -	12 -	0 -	2
Swaim, Geoff	Р	Р	Р	Р	Р	Р	Р	Р	- 1	Р	Р	Р	Р	TE			13 -	1 -	0 -	1
Switzer, Ryan	Р	Р	Р	Р	Р	Р	Р	Р	Р	Р	Р	Р	Р	Р			14 -	0 -	0 -	0
Tapper, Charles	Р	Р	D	D	IR	IR	IR	IR	IR	IR	IR	IR	IR	IR			2 -	0 -	0 -	2
Theaker, Nate	PS	PS	Α	Α	Α	Α	Α	Α	Α	Α	Α	Α	Α	Α			0 -	0 -	0 -	0
Thomas, Duke	IR	IR	IR	IR	IR	IR	IR	IR	IR	IR	IR	IR	IR	IR			0 -		0 -	0
Vellano, Joe	Α	Α	Α	Α	Α	Α	Α	Α	PS	PS	PS	PS	PS	PS			0 -	0 -	0 -	0
White, Marquez	PS	PS	PS	PS	PS	PS	PS	PS	PS	PS	PS	PS	PS	PS			0 -		0 -	0
Wilber, Kyle	Р	Р	Р	Р	Р	Р	Р	Р	Р	Р	Р	Р	Р	Р			14 -		0 -	0
Williams, Terrance	WR	WR	WR	WR	WR	WR	WR	WR	WR	WR	WR	WR	WR	Р			14 -		0 -	0
Williams, Trey	Α	Α	Α	A	Α	A	A	PS	PS	PS	PS	D	D	D			0 -		0 -	3
Wilson, Damien	SLB	<u>P</u>	<u>P</u>	SLB	<u>P</u>	SLB	SLB	<u>P</u>	SLB	WLB	WLB	<u>P</u>	<u>P</u>	SLB			14 -		0 -	0
Witten, Jason	TE	TE	TE	TE	TE	TE	TE	TE	TE	TE	TE	TE	TE	TE			14 -		0 -	0
Woods, Xavier	Р	Р	Р	Р	Р	Р	Р	Р	Р	CB	Р	S	CB	Р			14 -	3 -	0 -	0

Position abbreviation indicates start

P - Played, N - Did Not Play, D - Deactivated, I - Deactivated/Injured, IR - Reserve/Injured, IRR - Reserve/Injured-Return, RET - Reserve/Retired, RE - Reserve/Exempt PUP - Reserve/Physically Unable to Perform, PS - Practice Squad, A - Not on Roster, RES - Reserve/Suspended, NFI - Reserve/Non-Football Injury/Illness, DNR - Reserve/Did Not Report

## GAME-BY-GAME STARTERS AND INACTIVES

|--|

Date	Opponent	WR	LT	LG	С	RG	RT	WR	QB	RB	TE	WR
9/10	NYG	Bryant	Smith	Green	Frederick	Martin	L. Collins	Williams	Prescott	E. Elliott	Witten	Hanna <sup>^</sup>
9/17	@ Den	Bryant	Smith	Green	Frederick	Martin	L. Collins	Williams	Prescott	E. Elliott	Witten	Beasley
9/25	@ Ari	Bryant	Smith	Green	Frederick	Martin	L. Collins	Williams	Prescott	E. Elliott	Witten	Hanna <sup>^</sup>
10/1	LAR	Bryant	Smith	Cooper	Frederick	Martin	L. Collins	Williams	Prescott	E. Elliott	Witten	Hanna <sup>^</sup>
10/8	GB	Bryant	Smith	Cooper	Frederick	Martin	L. Collins	Williams	Prescott	E. Elliott	Witten	K. Smith@
10/22	@ SF	Bryant	Smith	Cooper	Frederick	Martin	L. Collins	Williams	Prescott	E. Elliott	Witten	Beasley
10/29	@ Was	Bryant	Smith	Cooper	Frederick	Martin	L. Collins	Williams	Prescott	E. Elliott	Witten	Beasley
11/5	KC	Bryant	Smith	Cooper	Frederick	Martin	L. Collins	Williams	Prescott	E. Elliott	Witten	Hanna <sup>^</sup>
11/12	@ Atl	Bryant	Green	Cooper	Frederick	Martin	L. Collins	Williams	Prescott	Morris	Witten	Hanna <sup>^</sup>
11/19	PHI	Bryant	Bell	Coooper	Frederick	Martin	L. Collins	Williams	Prescott	R. Smith	Witten	Beasley
11/23	LAC	Bryant	Smith	Coooper	Frederick	Martin	L. Collins	Williams	Prescott	Morris	Witten	K. Smith@
11/30	WAS	Bryant	Smith	Cooper	Frederick	Martin	L. Collins	Williams	Prescott	Morris	Witten	Hanna <sup>^</sup>
12/10	@ NYG	Bryant	Smith	Cooper	Frederick	Martin	L. Collins	Williams	Prescott	Morris	Witten	K. Smith@
12/17	@ Oak	Bryant	Smith	Cooper	Frederick	Martin	L. Collins	Swaim&	Prescott	Morris	Witten	Hanna
12/24	SEA											

#### **DEFENSE**

Date	Opponent	DE	DT	DT	DE	SLB	MLB	WLB	СВ	СВ	SS	FS
9/10	NYG	Lawrence	M. Collins	Paea	Mayowa	Wilson	J. Smith	Lee	Carroll	Scandrick	Heath	B. Jones
9/17	@ Den	Lawrence	M. Collins	Paea	Mayowa	Awuzie*	J. Smith	Lee	Carroll	Brown	Heath	B. Jones
9/25	@ Ari	Lawrence	M. Collins	Paea	T. Crawford	Lewis*	J. Smith	Lee	Brown	Scandrick	Heath	B. Jones
10/1	LAR	Lawrence	M. Collins	Paea	T. Crawford	Wilson	J. Smith	Durant	Brown	Scandrick	Heath	B. Jones
10/8	GB	Lawrence	M. Collins	Irving	T. Crawford	Lewis*	J. Smith	Hitchens	Brown	Scandrick	Heath	B. Jones
10/22	@ SF	Lawrence	M. Collins	Irving	T. Crawford	Wilson	Hitchens	Lee	Brown	Scandrick	Heath	B. Jones
10/29	@ Was	Lawrence	M. Collins	Irving	T. Crawford	Wilson	Hitchens	Lee	Brown	Scandrick	Heath	B. Jones
11/5	KC	Lawrence	M. Collins	Irving	T. Crawford	Lewis*	Hitchens	Lee	Brown	Scandrick	Heath	B. Jones
11/12	@ Atl	Lawrence	M. Collins	Irving	T. Crawford	Wilson	Hitchens	Lee	Brown	Scandrick	Heath	B. Jones
11/19	PHI	Lawrence	M. Collins	Irving	T. Crawford	Hitchens	Durant	Wilson	Brown	Scandrick	Woods	B. Jones
11/23	LAC	Lawrence	M. Collins	Irving	T. Crawford	Hitchens	Durant	Wilson	Brown	Scandrick	Heath	B. Jones
11/30	WAS	Lawrence	M. Collins	Irving	T. Crawford	J. Smith	Hitchens	Woods*	Awuzie	Scandrick	Heath	B. Jones
12/10	@ NYG	Lawrence	M. Collins	Ash	T. Crawford	Woods*	Hitchens	Lee	<u>Lewis</u>	<u>Awuzie</u>	Heath	B. Jones
12/17	@ Oak	Lawrence	M. Collins	Ash	T. Crawford	Wilson	Hitchens	Lee	Lewis	<u>Awuzie</u>	Heath	B. Jones
12/24	SEA											

#### **INACTIVES**

Date	Opponent							
9/10	NYG	Rush	McFadden	Benwikere	Lewis - I	Hitchens - I	Cooper	N. Brown
9/17	@ Den	Rush	McFadden	Benwikere	Scandrick-I	Hitchens - I	Cooper	J. Elliott
9/25	@ Ari	Rush	McFadden	Carroll - I	Awuzie - I	Hitchens - I	Cooper	Tapper
10/1	LAR	Rush	McFadden	Carroll - I	Awuzie - I	Hitchens - I	Lee - I	Tapper
10/8	GB	Rush	McFadden	Carroll - I	Frazier	Paea - I	Lee - I	N. Brown
10/22	@ SF	K. Moore	McFadden	Durant - I	Awuzie - I	D. Moore	Bell	Mayowa
10/29	@ Was	Bailey - I	McFadden	Durant - I	Awuzie - I	March-Lillard	Bell	<u>Jarwin</u>
11/5	KC	Bailey - I	McFadden	Durant	Awuzie - I	N. Brown - I	Bell	<u>Jarwin</u>
11/12	@ Atl	Bailey - I	T. Smith - I	Durant	Awuzie	March-Lillard	Swaim - I	Ross
11/19	PHI	Bailey - I	T. Smith - I	McFadden	Lee - I	Heath - I	<u>Jarwin</u>	Ross
11/23	LAC	Nugent	McFadden	Benwikere	Lee - I	March-Lillard	<u>Jarwin</u>	Ross
11/30	WAS	Tr. Williams	Durant - I	Benwikere	Lee - I	D. Jones	<u>Jarwin</u>	Ross
12/10	@ NYG	Tr. Williams	Durant - I	Scandrick - I	Butler - I	Irving - I	<u>Jarwin</u>	Ross
12/17	@ Oak	Tr. Williams	Durant - I	Scandrick - I	Butler - I	Irving - I	<u>Jarwin</u>	Neal
12/24	SEA							

12/31 @ Phi

12/31 @ Phi

12/31 @ Phi

Rookies Underlined
I - Inactive due to injury

#### **BIG PLAYS - RECEIVING**

#### 20-PLUS YARD PASSING PLAYS OPPONENT **DALLAS** Down-Drive Down-Drive Date Opp. Qtr Passer Receiver Yds Distance Result Date Qtr Passer Yds Distance Result Opp. Receiver Prescott 30 2-7 NYG 33 Manning 3-11 NYG 24 9/10 NYG Butler FG 9/10 NYG 22 FG Lewis Prescott Williams 23 3-6 Dal 25 Manning 31 1-10 NYG 10 INT Punt Engram Prescott Bryant 35 2-8 Dal 20 Punt 4 Prescott E. Elliott 30 2-7 Dal 34 Punt Witten 28 2-13 Den 26 TD 3-4 Den 28 9/17 @ Den 4 Prescott 9/17 @ Den Siemian D. Thomas 27 TD Siemian E. Sanders 25 2-10 Dal 45 TD 9/25 @ Ari 3 Prescott Williams 22 2-10 Dal 25 Punt 9/25 @ Ari Palmer Gresham 20 1-10 Ari 18 TD 2-7 Dal 44 Prescott Butler 37 2-8 Ari 37 TD Palmer Ellington 20 TD 25 3-11 Da 25 TD 4 Prescott Butler 53 1-10 Dal 25 TD 1 Palmer Ja. Brown 3 Palmer Fitzgerald 37 1-10 Ari 46 TD Palmer 3-18 Ari 33 Fitzgerald 24 FG Palmer Fitzgerald 24 1-5 Ari 18 Downs 21 2-17 Dal 31 Palmer Golden Downs 1 1-10 Dal 20 29 I AR Prescott FG LAR Goff Higbee 1-10 LA 27 FG 10/1 Bryant 36 10/1 E. Elliott 31 3-3 LA 47 Goff Gurley 53 1-10 LA 47 TD Prescott TD 3 4 28 1-10 LA 28 4 24 2-14 Dal 34 Prescott TD FG Hanna Goff Kupp 10/8 GB Prescott Butler 49 3-13 Dal 22 TD 10/8 GB 1 Rodgers Kendricks 24 2-4 Dal 36 TD 4 Prescott Multiple 28 2-10 Dal 25 Game 3 Rodgers Bennett 33 2-3 GB 32 FG 10/22 @ SF Prescott Beasley 24 1-10 Dal 25 Punt 10/22 @ SF 1 Beathard Goodwin 48 1-10 SF 10 Punt 27 2-7 SF 48 TD Prescott Bryant 3 Prescott E. Elliott 72 1-10 Dal 20 TD 10/29 @ Was 1 Prescott Williams 25 2-2 Was 38 TD 10/29 @ Was 1 Cousins Crowder 41 2-7 Dal 45 TD 2-4 Was 33 BEG 2 Cousins Crowder 26 2 Cousins Thompson 26 2-13 Dal 44 BEG 3 Cousins Grant 25 3-7 Was 24 Fumble KC Williams 2-15 KC 33 KC 2 1-10 KC 36 TD 11/5 Prescott 27 TD 11/5 Smith Kelce 22 3-15 Dal 13 Prescott Bryant 21 TD Smith Thomas 22 1-10 KC 18 Punt Prescott Williams 56 1-10 Dal 34 2-4 KC 43 Smith TD 2 30 3 34 3-5 Atl 33 TD 11/12 @ Atl Prescott Butler 3-10 Dal 31 Punt 11/12 @ Atl Ryan Gabriel 21 2-12 Dal 15 24 1-10 Atl 42 Prescott Witten Downs 3 Ryan .l .lones TD 11/19 PHI 11/19 PHI 1 Wentz Barner 22 1-10 Dal 26 TD Wentz Jeffery 22 2-4 Phi 29 Punt 3 Wentz Celek 28 3-1 Phi 34 TD 11/23 LAC 4 Prescott Williams 38 2-3 Dal 32 INT 11/23 LAC 1 Rivers Benjamin 46 3-10 LAC 30 MFG 32 2-14 LAC 15 Rivers Allen Downs 1 1 Rivers Henry 27 1-10 I AC 47 Downs 2 Rivers Henry 22 3-4 Dal 29 FG 3 Rivers Ekeler 38 3-2 LAC 42 TD 3 Rivers T. Williams 31 3-11 LAC 29 TD 3 Rivers T. Williams 27 1-10 LAC 27 TD 3-6 Dal 42 Rivers Allen 42 TD WAS WAS 2 33 TD 11/30 3 Prescott Bryant 24 3-6 Was 42 TD 11/30 Cousins Crowder 3-6 Was 40 20 3-3 Dal 20 Cousins Grant TD 3 3-16 Was 24 Cousins Grant 24 Punt @ NYG 2 50 2-6 50 @ NYG 2 35 1-10 NYG 44 TD 12/10 Prescott Bryant TD 12/10 Manning Engram Beasley 54 3-2 Dal 26 Prescott 4 Prescott Witten 20 1-10 NYG 20 TD Prescott R. Smith 81 3-3 Dal 19 TD 1 Hanna 31 1-10 Dal 48 TD @ Oak Roberts 3-9 Oak 48 TD 12/17 @ Oak Prescott 12/17 4 Carr 28 Prescott Brvant 40 2-7 Oak 45 FG 12/24 SEA 12/24 SEA 12/31 @ Phi 12/31 @ Phi Total 30 Total 42

bold indicates play resulted in a touchdown

## **BIG PLAYS - RUSHING**

10-PLUS YARD								RUSH	NG PLAY	s		OPPONENT			
<u>Date</u> 9/10	<u>Opp.</u> NYG	<u>Qtr</u> 2 2	Rusher E. Elliott Prescott	<u>DALLAS</u>	<u>Yds</u> 10 17	<b>Down-</b> <u>Distance</u> 1-10 Dal 35 1-10 Dal 49	Drive Result TD FG	<u>Date</u> 9/10	<u>Opp.</u> NYG	<u>Qtr</u> 2	<u>Rusher</u> Darkwa	<u>OPPONENT</u>	<u>Yds</u> 12	Down- Distance 1-10 NYG 9	<b>Drive</b> <u>Result</u> Punt
9/17	@ Den	4	Prescott		11	3-14 Den 18	Downs	9/17	@ Den	1 2 <b>3</b>	Anderson Charles Anderson		28 14 <b>23</b>	2-10 Den 33 2-4 Dal 45 <b>2-10 Dal 23</b>	MFG TD <b>TD</b>
9/25	@ Ari	2 2 3	Prescott		30 10 20	3-1 Dal 15 1-10 Ari 10 1-10 Ari 35	Punt TD TD	9/25	@ Ari		NONE				
10/1	LAR	1 1 2 3 3 4	E. Elliott E. Elliott Morris E. Elliott Prescott Prescott		15 10 70 16 12	2-1 LA 35 2-8 LA 23 1-10 Dal 25 2-10 Dal 14 2-8 Dal 27 3-10 Dal 40	FG TD TD Punt Punt Downs	10/1	LAR	1 3 3 3 4 4 4	Gurley Austin Austin Gurley Gurley Gurley Gurley Austin		11 14 14 17 16 12 11	1-10 LA 16 2-21 LA 10 2-5 LA 39 1-10 Dal 47 1-10 LA 10 2-8 Dal 43 1-10 Dal 31 2-16 Dal 26	FG Punt FG FG TD FG FG
10/8	GB	2 4 4 <b>4</b>	Prescott E. Elliott E. Elliott Prescott		21 25 11 <b>11</b>	3-5 Dal 48 1-10 Dal 25 1-10 50 3-2 GB 11	TD FG FG TD	10/8	GB	1 3 3 3 4 4	A. Jones A. Jones A. Jones A. Jones A. Jones A. Rodgers		13 13 22 10 15 18	2-3 GB 32 1-10 Dal 16 1-10 GB 17 4-1 GB 48 2-10 Dal 47 3-8 Dal 30	TD FG TD TD TD TD
10/22	@ SF	1 1 1 2 3 3 4 4 4	E. Elliott E. Elliott Prescott E. Elliott Morris E. Elliott E. Elliott Rush R. Smith		14 25 13 13 14 14 10 15 45	1-10 SF 20 1-10 SF 25 2-10 Dal 14 1-10 Dal 32 2-15 Dal 34 1-10 SF 45 2-6 SF 25 3-3 Dal 26 1-10 Dal 41	TD TD TD Half TD TD TD Downs Downs	10/22	@ SF	1 1 2 2 4	Hyde Beathard Hyde Hyde Hyde		12 16 12 16 14	1-10 SF 23 3-1 Dal 42 2-10 SF 40 1-10 Dal 23 2-12 SF 23	FG FG Fumble Fumble TD
10/29	@ Was	1 3 3 4	E. Elliott E. Elliott E. Elliott Prescott		13 12 14 10	1-10 Was 13 2-10 Was 45 1-10 Was 46 3-1 Dal 46	TD FG FG FG	10/29	@ Was	2 4	Thompson Kelley		16 10	2-5 Dal 42 1-10 Was 25	BFG Game
11/5	KC	1 2 3 3 4	E. Elliott Prescott E. Elliott Prescott Morris		10 10 11 13 11	3-1 Dal 34 <b>3-10 KC 10</b> 2-3 Dal 42 2-10 KC 29 2-10 Dal 41	Punt TD TD TD TD TD	11/5	KC	1	Hill Hunt		12 19	2-10 KC 43 1-10 KC 49	FG TD
11/12	@ Atl	1 2 2 3 3	Prescott Prescott Prescott Morris Morris Morris		11 12 10 14 20	1-10 Atl 11 2-10 Dal 25 2-8 Dal 39 1-10 Dal 30 1-10 Dal 44 1-10 Atl 23	TD Fumble Fumble MFG MFG MFG	11/12	@ Atl	2 2 3 3 4 4	Coleman Gabriel Coleman Coleman Coleman Ward		19 15 17 18 13	2-10 Atl 35 1-10 Atl 20 1-10 Atl 25 1-10 Dal 33 2-6 Atl 47 2-2 Dal 32	TD Half TD TD FG FG
11/19	PHI	1 1 3 3	Morris Prescott Morris		22 11 12 20	2-10 Dal 26 2-6 Phi 23 1-10 Dal 29 1-10 Dal 41	FG FG Punt Punt	11/19	PHI	<b>3</b> 3 4 4	Clement Ajayi Blount Clement		<b>11</b> 71 30 17	<b>2-2 Dal 11</b> 2-6 Phi 41 1-10 Phi 48 2-12 Phi 8	TD TD TD Punt
11/23	LAC		NONE					11/23	LAC	3	Gordon		11	1-10 LAC 41	TD
11/30	WAS	1 4 4 4	Prescott Morris Morris R. Smith		13 15 11 10	3-5 Dal 46 1-10 Dal 40 1-10 Was 45 1-10 Was 11		11/30	WAS	1	Perine		15	2-9 Was 34	Punt
12/10	@ NYG	4 <b>4</b>	R. Smith		15 <b>15</b>	1-10 Dal 22 3-4 NYG 15		12/10	@ NYG	3	Gallman Gallman		13 10	1-10 NYG 22 3-4 NYG 42	
12/17	@ Oak	1 1 3 3	Morris Morris C. Jones Prescott		16 12 24 17	2-15 Dal 31 1-10 Oak 41 4-11 Dal 24 2-1 Oak 25	TD	12/17	@ Oak	3 3 3	Lynch Carr Lynch		11 32 19	1-10 Oak 21 3-6 Oak 47 2-10 Dal 21	TD TD TD
12/24	SEA							12/24	SEA						
12/31	@ Phi				_			12/31	@ Phi				_		
			Total	54		bold indi	cates play	resulted	in a touchde	own	Total	44	L		

## BIG PLAYS - RETURNS

## 30-PLUS YARD KICK RETURNS/10-PLUS YARD PUNT RETURNS/10-PLUS BLOCKED KICK RETURNS

				DALLAS				-				OPPONENT			
<u>Date</u> 9/10	<u>Opp.</u> NYG	Qtr	KO/Punt NONE	Returner	<u>Yds</u>	Drive Start	Drive <u>Result</u>	<u>Date</u> 9/10	<u>Opp.</u> NYG	<u>Qtr</u>	KO/Punt NONE	Returner	<u>Yds</u>	Drive <u>Start</u>	Drive <u>Result</u>
9/17	@ Den	4	Punt	Switzer	19	Den 37	INT	9/17	@ Den	2	Punt	McKenzie	20	Den 49	TD
9/25	@ Ari	2	Punt	Switzer	21	Ari 33	TD	9/25	@ Ari		NONE				
10/1	LAR		NONE					10/1	LAR	2	ко	Cooper	66	Dal 35	FG
10/8	GB		NONE					10/8	GB		NONE				
10/22	@ SF		NONE					10/22	@ SF	1	Punt	Taylor	10	SF 24	Fumble
10/29	@ Was	2 4	Blocked FG Punt	Scandrick Switzer	86 11	Was 4 Dal 37	TD FG	10/29	@ Was		NONE				
11/5	KC		NONE					11/5	KC	3	KO	Thomas	30	KC 38	TD
11/12	@ Atl	2	KO Punt	Switzer Switzer	33 11	Dal 31 Dal 37	Punt Punt	11/12	@ Atl		NONE				
11/19	PHI	1 4	KO KO	Switzer Switzer	61 32	Phi 37 Dal 34	FG INT	11/19	PHI		NONE				
11/23	LAC	2	KO KO	Switzer Switzer	33 32	Dal 33 Dal 34	Punt Punt	11/23	LAC		NONE				
11/30	WAS	2	Punt	Switzer	83		TD	11/30	WAS		NONE				
12/10	@ NYG	3 4	Punt Punt	Beasley Switzer	15 10	Dal 26 Dal 28	Punt TD	12/10	@ NYG		NONE				
12/17	@ Oak		NONE					12/17	@ Oak	3	KO	Patterson	44	Oak 47	TD
12/24	SEA							12/24	SEA						
12/31	@ Phi							12/31	@ Phi						
			-										•		
			Total	13							Total	5	J		

						ВІ	G PLAY	S - RE	TURNS						
	20-PLUS YARD INTERCEPTION OR 10-PLUS YARD FUMBLE REDALLAS														
<u>Date</u> 9/10	<u>Орр.</u> NYG	Qtr	INT/FUM NONE	Returner	<u>Yds</u>	Drive <u>Start</u>	Drive <u>Result</u>	<u>Date</u> 9/10	<u>Opp.</u> NYG	Qtr	INT/FUM NONE	Returner	<u>Yds</u>	Drive <u>Start</u>	Drive <u>Result</u>
9/17	@ Den	3	INT	J. Lewis	25	Den 39	TD	9/17	@ Den	3 <b>4</b>	INT INT	C. Harris <b>A. Talib</b>	23 <b>103</b>	Dal 23	TD <b>TD</b>
9/25	@ Ari		NONE					9/25	@ Ari		NONE				
10/1	LAR		NONE					10/1	LAR		NONE				
10/8	GB		NONE					10/8	GB	4	INT	D. Randall	21		TD
10/22	@ SF		NONE					10/22	@ SF		NONE				
10/29	@ Was	4	INT	B. Jones	21		TD	10/29	@ Was		NONE				
11/5	KC		NONE					11/5	KC		NONE				
11/12	@ Atl		NONE					11/12	@ Atl		NONE				
11/19	PHI		NONE					11/19	PHI	4	FUM	N. Bradham	37		TD
11/23	LAC		NONE					11/23	LAC	4	INT	D. King	90		TD
11/30	WAS		NONE					11/30	WAS		NONE				
12/10	@ NYG		NONE					12/10	@ NYG		NONE				
12/17	@ Oak		NONE					12/17	@ Oak		NONE				
12/24	SEA							12/24	SEA						
12/31	@ Phi							12/31	@ Phi						
			Total	2	]						Total	5			

## SCORING PLAYS

					SCOR	ING PLAY					
			Clock	DALLAS Scoring Play	Score	ı	_		Clock	OPPONENT Scoring Play	Score
<u>Date</u> 9/10	<u>Opp.</u> NYG	Qtr 1	Time 6:25	(Plays-Net Yards, Time)	<u>Dal - Opp</u> 3-0	<u>Date</u> 9/10	<u>Opp.</u> NYG	Qtr 3	Time		<u>Dal - Opp</u> 16-3
3/10	NIG	2	12:45	Bailey 48 FG (14-41, 7:38)	6-0	5/10	NIG	3	3.10	Nosas 231 G (10-00, 9.44)	10-3
		2	1:41 0:05	Bailey 42 FG (7-51, 1:14)	13-0 16-0						
0/47	0.5	4		Bailey 36 FG (11-34, 5:53)	19-3	0/47	0.0		0.05	5 0 1 1 1 1 1 1 1 1 1 1 1 1 1 1 1 1 1 1	0.7
9/17	@ Den	2		Bryant 3 pass from Prescott (Bailey kick) (2-3, 0:46) Bailey 56 FG (8-37, 1:36)	7-7 10-21	9/17	@ Den	1 2		<ul><li>E. Sanders 10 pass from Siemian (McManus kick) (8-78, 3:45)</li><li>C. Anderson 16 pass from Siemian (McManus kick) (14-81, 6:45)</li></ul>	0-7 7-14
		4	14:24	Witten 28 pass from Prescott (Bailey kick) (6-39, 2:35)	17-35			2		E. Sanders 6 pass from Siemian (McManus kick) (8-51, 2:42) Green 2 pass from Siemian (McManus kick) (15-75, 7:04)	7-21 10-28
								3	6:14	Anderson 23 run (McManus kick) (2-23, 0:14) Talib 103 interception return (McManus kick)	10-35
0/25	♠ Ari	2	1-11	Prescott 10 run (Bailey kick) (3-33, 1:10)	7-7	9/25	@ Ari	4	0:53 9:59	Ja. Brown 25 pass from Palmer (Dawson kick) (8-82, 5:01)	17-42 0-7
9/25	@ Ari	3	8:31	Bryant 15 pass from Prescott (Bailey kick) (4-46, 1:58)	14-7	9/23	W AII	3	3:13	Fitzgerald 15 pass from Palmer (Dawson kick) (3-54, 1:32)	14-14
		4 4		Butler 37 pass from Prescott (Bailey kick) (5-50, 2:53) Elliott 8 run (Bailey kick) (4-75, 1:38)	21-14 28-17			4	6:35	Dawson 37 FG (5-50, 2:53)	21-17
10/1	LAR	1	11:30	Bailey 34 FG (7-64, 3:30)	3-0	10/1	LAR	1		Zuerlein 49 FG (9-53, 4:23)	3-3
		2		E. Elliott 10 pass from Prescott (Bailey kick) (15-81, 8:02) E. Elliott 1 run (Bailey kick) (4-75, 1:46)	10-3 17-6			2		Zuerlein 44 FG (5-9, 1:26) Kupp 7 pass from Goff (Zuerlein kick) (5-18, 1:56)	10-6 17-13
		2	1:51	Butler 10 pass from Prescott (Bailey kick) (9-75, 4:42)	24-13			2	0:00	Zuerlein 44 FG (8-49, 1:51)	24-16
		4	7:11	Hanna 28 pass from Prescott (pass failed) (5-75, 2:30)	30-32			3		Zuerlein 30 FG (8-54, 3:15) Gurley 53 pass from Goff (Zuerlein kick) (4-90, 1:59)	24-19 24-26
								4		Zuerlein 28 FG (11-78, 4:26) Zuerlein 43 FG (4-4, 1:19)	24-29
								4	1:55	Zuerlein 33 FG (12-68, 5:16)	24-32 30-35
10/8	GB	1	8:24	Beasley 2 pass from Prescott (Bailey kick) (13-75, 6:36)	7-0	10/8	GB	1	4:01	D. Adams 10 pass from Rodgers (Missed PAT) (8-75, 4:23)	7-6
10/0	0.5	2	13:37 6:10		14-6 21-6	10/0	02	2	0:54	A. Jones 7 run (Missed PAT) (13-75, 5:16) Crosby 22 FG (9-71, 3:51)	21-12 21-15
		4	11:45	Bailey 43 FG (8-50, 3:09)	24-22			4	14:54	Nelson 10 pass from Rodgers (Crosby kick) (14-88, 7:43)	21-22
		4	1:13	Prescott 11 run (Bailey kick) (11-79, 8:43)	31-28			4		Randall 21 interception return (pass failed) D. Adams 12 pass from Rodgers (Crosby kick) (9-75, 1:02)	24-28 31-35
10/22	@ SF	1	12:42	E. Elliott 1 run (Bailey kick) (3-20, 1:18)	7-0	10/22	@ SF	1	4:28	Gould 42 FG (9-53, 3:28)	14-3
10/22	<b>a</b> g 01	1 2	7:56	E. Elliott 25 run (Bailey kick) (7-74, 3:28) Witten 18 pass from Prescott (pass failed)	14-0 20-3	10/22	(L) (1)	4		Beathard 4 run (Gould kick) (12-75, 4:35)	40-10
		3	10:58	E. Elliott 72 pass from Prescott (Heath kick) (1-72, 0:14)	27-3						
		3 4		Prescott 2 run (Missed PAT) (13-80, 7:44) Bryant 2 pass from Prescott (Heath kick) (8-29, 4:11)	33-3 40-3						
10/29	@ Was	1	10:32	E. Elliott 13 run (Nugent kick) (5-75, 2:41)	7-3	10/29	@ Was	1	13:13	Rose 38 FG (4-9, 1:39)	0-3
		2		E. Elliott 1 run (Nugent kick) (2-2, 0:39) Nugent 36 FG (9-27, 3:44)	14-13 17-13			1		Kelley 1 run (Rose kick) (7-75, 3:56) Rose 42 FG (7-38, 2:53)	7-10 7-13
		3		Nugent 48 FG (4-4, 2:08) Nugent 27 FG (10-48, 4:01)	20-13 23-13			4		Doctson 1 pass from Cousins (Missed PAT)	26-19
		4	8:43	Nugent 37 FG (9-44, 4:53)	26-13						
44./5	KO	4	0:21	B. Jones 21 interception return (Nugent kick)	33-19 7-0	44.15	KO	•	7.40	Purilion 20 FO (0 44 F:00)	7.0
11/5	KC	1 2	2:36 0:13	Prescott 10 run (Nugent kick) (7-82, 1:31)	14-3	11/5	KC	2	0:00	Butker 38 FG (9-44, 5:08) Hill 56 pass from Smith (Butker kick) (2-63, 0:13)	7-3 14-10
		3 4	3:29 8:58	E. Elliott 2 run (Nugent kick) (12-75, 5:37) Beasley 7 pass from Prescott (Nugent kick) (13-87, 6:46)	21-17 28-17			3	9:06	Kelce 2 pass from Smith (Butker kick) (9-62, 5:54)	17-14
11/12	@ Atl	1	6:19	Prescott 11 run (Nugent kick) (4-21, 1:30)	7-0	11/12	@ Atl	1		Bryant 50 FG (11-45, 6:19)	7-3
								2		Coleman 1 run (Bryant kick) (9-80, 3:25 Hardy 3 pass from Ryan (Bryant kick) (11-75, 6:34)	7-10 7-17
								4		Hooper 1 pass from Ryan (Bryant kick) (7-72, 3:41) Bryant 29 FG (8-46, 3:55)	7-24 7-27
11/19	PHI	1	13.22	Nugent 48 FG (4-7, 1:38)	3-0	11/19	PHI	1		Barner 4 run (Elliott kick) (8-75, 4:19)	3-7
11/13		1	3:16	Nugent 27 FG (11-65, 5:47)	6-7	11/13		3	10:56	Clement 11 run (Wentz-Clement)	9-15
		2	0:55	Nugent 47 FG (15-59, 7:19)	9-7			3 4	12:02	T. Smith 11 pass from Wentz (Wentz-Jeffery) Jeffrey 17 pass from Wentz (pass failed)	9-23 9-29
44/00	1.40			D. Caribb Court (coop failed)	0.40	44/00	1.40	4		Bradham 37 fumble return (Wentz-Burton)	9-37
11/23	LAC	4	12:48	R. Smith 2 run (pass failed)	6-16	11/23	LAC	2	8:59	Novak 22 FG (14-66, 6:59) Henry 3 pass from Rivers (Missed PAT) (10-77, 6:01)	0-3 0-9
								3 4		T. Williams 27 pass from Rivers (Kaser kick) (8-92, 3:59) Allen 42 pass from Rivers (Missed PAT) (6-75, 2:50)	0-16 6-22
								4	7:41	King 90 interception return (Missed PAT)	6-28
11/30	WAS	2	10:43 5:29	Witten 8 pass from Prescott (Bailey kick) (11-59, 6:09) Bailey 24 FG (7-13, 4:14)	7-0 10-0	11/30	WAS	2		Grant 20 pass from Cousins (Rose kick) (9-75, 2:47) Doctson 14 pass from Cousins (Rose kick) (9-87, 3:25)	17-7 24-14
		2	3:46		17-0					, , , , , , , , , , , , , , , , , , , ,	
		4	4:55	Morris 1 run (Bailey kick) (10-75, 6:33)	24-7 31-14						
10/10	0.111/0	4	2:37	R. Smith 1 run (Bailey kick) (4-11, 1:39)	38-14	40/40	0 111/0			D	
12/10	@ NYG	1 2	7:14 1:38	Bailey 21 FG (16-73, 7:46) Bryant 50 pass from Prescott (Bailey kick) (4-75, 0:29)	3-0 10-10	12/10	@ NYG	2		Rosas 39 FG (17-62, 9:24) Ellison 1 pass from Manning (Rosas kick) (8-68, 4:17)	3-3 3-10
		4 4	7:38 4:08		17-10 23-10						
		4	2:57	R. Smith 15 run (Bailey kick) (3-21, 0:18)	30-10						
12/17	@ Oak	1	4:56 14:04	Bailey 45 FG (9-41, 4:08) R. Smith 1 run (Bailey kick) (8-65, 4:45)	3-0 10-0	12/17	@ Oak	3		Crabtree 2 pass from Carr (Tavecchio kick) (11-90, 6:57) Tavecchio 39 FG (4-1, 1:00)	10-7 10-10
		3	0:45	Prescott 5 run (Bailey kick) (11-75, 5:29)	17-10			4		Crabtree 2 pass from Carr (Tavecchio kick) (10-53, 5:10)	10-10
10/04	CE ^	4	1:44	Bailey 19 FG (11-69, 4:46)	20-17	10/04	CE 4				
12/24	SEA					12/24	SEA				
12/31	@ Phi					12/31	@ Phi				
						l					

			TAKEAWAYS			
<u>Date</u> 9/10	<u>Орр</u> NYG	W/L W	Takeaway A. Brown intercepted an E. Manning pass at Dal 49	QTR 4	Org. Line of Scrimmage NYG 41	Result FG
9/17	@ Den	L	M. Collins recovered a T. Siemian fumble at Den 9 returned to Den 3 J. Lewis intercepted a T. Siemian pass at Dal 36 returned to Den 39	2 3	Den 25 Den 42	TD TD
9/25	@ Ari	W	NONE			
10/1	LAR	L	NONE			
10/8	GB	L	T. Frederick recovered a N. Perry fumble at GB 49 returned GB 38	4	Dal 25	Game
10/22	@ SF	W	X. Woods recovered a T. Taylor fumble at SF 26 returned to SF 20 D. Lawrence recovered a C. Beathard fumble at Dal 19 T. Crawford recovered a C. Beathard fumble at SF 29	1 2 3	Dal 30 Dal 5 SF 42	TD Half TD
10/29	@ Was	W	D. Lawrence recovered a C. Beatland tillinile at 5r 29  D. Lawrence recovered a K. Cousins fumble at Was 45 returned to Was 45  B. Benwikere recovered a C. Thompson fumble at Was 26  B. Jones intercepted a K. Cousins pass at Was 21 returned for TD	3 3 4	50 Dal 35 Was 16	FG FG TD
11/5	KC	W	J. Heath intercepted an A. Smith pass at Dal 36 returned to Dal 39	4	Dal 43	Punt
11/12	@ Atl	L	X. Woods intercepted a M. Ryan pass at Atl 28 returned to Atl 21	1	Atl 13	TD
11/19	PHI	L	NONE			
11/23	LAC	W	NONE			
11/30	WAS	W	J. Heath intercepted a K. Cousins pass at Dal 2 returned to Dal 16 L.P. Ladouceur recovered a J. Crowder fumble at Was 43 M. Collins recovered a K. Cousins fumble at Was 19 A. Brown intercepted a K. Cousins pass at Was 38 returned to Was 22	1 1 2 4	Dal 16 Dal 25 Was 24 Was 25	Punt Punt FG TD
12/10	@ NYG	W	S. Lee intercepted an E. Manning pass at NYG 30 returned to NYG 21 J. Heath intercepted an E. Manning pass at NYG 17 returned to NYG 20	4 4	NYG 24 NYG 49	TD Game
12/17	@ Oak	W	D. Carr fumble out of bounds in end zone for touchback	4	Dal 8	Game
12/24	SEA					
12/31	@ Phi					

			TURNOVERS	_		
<u>Date</u> 9/10	<u>Opp</u> NYG	<u>W/L</u> W	<u>Takeaway</u> NONE	QTR	Org. Line of Scrimmage	Result
9/17	@ Den	L	D. Prescott pass intercepted by C. Harris at Dal 46 returned to Dal 23 D. Prescott pass intercepted by A. Talib at Den -3 returned for TD	3 4	Dal 35 Den 6	TD TD
9/25	@ Ari	W	NONE			
10/1	LAR	L	R. Switzer fumble recovered by T. Hill at Dal 18 D. Prescott pass intercepted by M. Barron at Dal 33 returned to Dal 29	2 4	LA 37 Dal 22	TD FG
10/8	GB	L	D. Prescott pass intercepted by D. Randall at Dal 21 returned for TD J. Witten fumble recovered by N. Perry at GB 47 T. Frederick fumble recovered by Q. Rollins at GB 42	4 4 4	Dal 15 Dal 25 Dal 25	TD Game Game
10/22	@ SF	W	NONE			
10/29	@ Was	W	E. Elliott fumble recovered by J. Norman at Dal 29	1	Dal 25	FG
11/5	KC	W	NONE			
11/12	@ Atl	L	D. Prescott fumble recovered by A. Clayborn at Atl 44 D. Prescott fumble recovered by T. McKinley at Dal 27	2 4	Atl 39 Dal 35	Half Downs
11/19	PHI	L	D. Prescott pass intercepted by R. McLeod at Dal 28 returned to Dal 15 D. Prescott pass intercepted by R. Darby at Phi 49 returned to Dal 46 D. Prescott fumble recovered by N. Bradham returned for TD D. Prescott pass intercepted by M. Jenkins at Phi -5	1 2 4 4	Dal 20 Dal 18 Dal 45 Phi 11	MFG Punt TD Punt
11/23	LAC	L	D. Prescott pass intercepted by D. King at LAC 10 returned for TD D. Prescott pass intercepted by C. Hayward at LAC 43	4 4	LAC 13 Dal 39	TD Game
11/30	WAS	W	NONE			
12/10	@ NYG	W	NONE			
12/17	@ Oak	W	D. Prescott pass intercepted by S. Smith at Oak 22 returned to Oak 30 D. Prescott pass intercepted by S. Smith at Dal 22	1 3	Oak 35 Dal 16	Punt FG
12/24	SEA					
12/31	@ Phi					

## **FUMBLES**

## Regular Season

F	Player	<u>Fumb</u>	les	-Lost
F	Prescott	4	-	3
F	Frederick	2	-	1
E	E. Elliott	1	-	1
5	Switzer	1	-	1
١	Vitten	1	-	1
٦	<b>Total</b>	9	-	7
(	Opponent	22	-	10

## **PLUS/MINUS TURNOVER RATIO**

Regular Season
----------------

Totals	19 Takeawavs	18 Turnovers	1
Second Half	12 Takeaways	12 Turnovers	Е
Overtime	0 Takeaways	0 Turnovers	E
Fourth Quarter	8 Takeaways	10 Turnovers	-2
Third Quarter	4 Takeaways	2 Turnovers	2
First Half	7 Takeaways	6 Turnovers	1
Second Quarter	3 Takeaways	3 Turnovers	Ε
First Quarter	4 Takeaways	3 Turnovers	1

## **TAKE-AWAY BREAKDOWN**

#### Regular Season

		TAKE-AW	<u>AYS</u>			POIN <sup>1</sup>	<u>rs off ta</u>	KE-AW	'AYS	
				_			Tot.	Tot.	Scoring	Pts./
	INTs	Fumbles	Total	TI	Os	FGs	Scores	Pts	Pct.	Take-away
Cowboys	9	10	19		3	4	12	68	63.2%	3.6
Opponents	11	7	18		3	3	9	51	50.0%	2.8

## **FIRST DOWNS EARNED**

Total First Downs (First downs on third and fourth downs)

## Regular Season

<u>Player</u>	Rushing	Receiving	<u>Passing</u>	<u>Total</u>
Prescott	27 (13)		143 (50)	170 (63)
E. Elliott	45 (12)	4 (3)		49 (15)
Bryant		41 (14)		41 (14)
Williams	1 (1)	28 (7)		29 (8)
Morris	25	1		26
Witten		24 (7)		24 (7)
Beasley		19 (8)		19 (8)
R. Smith	14 (7)	7 (5)		21 (12)
Butler		8 (3)		8 (3)
Swaim		2 (1)		2 (1)
N. Brown		3		3
Hanna		3		3
Rush	1 (1)			1 (1)
K. Smith		2 (1)		2 (1)
Switzer		1 (1)		1 (1)
C. Jones	1 (1)			1 (1)
	114 (35)	143 (50)	143 (50)	400

Note - One awarded to the passer and receiver on a pass completion

## THIRD DOWN EFFICIENCY

						DALLAS						
Date	Орр	3rd & 1	3rd & 2	3rd & 3	3rd &4	3rd & 5	3rd & 6	3rd & 7	3rd & 8	3rd & 9	3rd & 10+	Total
9/10	NYG	2/2	0 / 1	1/3	2 / 2	0 / 0	2 / 2	0 / 0	0 / 1	0/0	1 / 4	8 / 15
9/17	@ Den	1 / 1	0 / 0	0 / 1	1 / 3	0/0	1 / 4	0/0	0/0	0 / 1	0 / 4	3 / 14
9/25	@ Ari	1/1	0 / 0	1 / 1	0/0	0 / 1	0 / 1	0/0	0/0	0/0	0 / 5	2/9
10/1	LAR	1 / 1	0 / 0	1 / 1	1 / 1	0 / 1	0 / 1	3 / 5	0/0	0 / 1	1 / 3	7 / 14
10/8	GB	1 / 2	1 / 2	1 / 1	1 / 1	1 / 2	1 / 1	0 / 0	0 / 1	0 / 0	1 / 2	7 / 12
10/22	@ SF	2/2	2/2	1 / 1	1 / 1	1 / 2	0 / 0	0 / 1	0/0	0 / 1	0 / 1	7 / 11
10/29	@ Was	2/2	0 / 0	1 / 2	1 / 1	0 / 2	1 / 3	0 / 1	0/0	0/0	0/3	5 / 14
11/5	KC	2/3	1 / 1	1 / 2	1 / 1	0/0	0 / 0	0 / 2	0/0	0/0	2/3	7 / 12
11/12	@ Atl	0 / 0	1 / 1	0/0	0 / 0	1 / 1	0 / 1	1 / 1	0 / 1	0 / 1	2 / 5	5 / 11
11/19	PHI	0 /:0	1 / 2	0 / 1	1 / 2	1 / 2	0 / 1	0 / 1	0 / 1	0/0	0 / 4	3 / 14
11/23	LAC	3 /:3	1 / 1	0/0	0/0	0/0	1 / 1	1 / 1	0/0	0/3	0 / 2	6 / 11
11/30	WAS	2/2	0 / 2	1 / 1	0/0	2/2	1 / 2	0 / 2	1 / 1	0 / 1	0 / 1	7 / 14
12/10	@ NYG	1/1	1 / 1	2/3	1 / 1	0 / 4	0 / 1	1 / 1	1 / 1	0/0	0 / 1	7 / 14
12/17	@ Oak	0 / 1	0 / 0	0/0	0/0	1 / 1	0 / 0	0 / 0	0 / 1	0 / 2	1 / 5	2 / 10
12/24	SEA											
12/31	@ Phi											
	Totals	18 / 21	8 / 13	10 / 17	10 / 13	7 / 18	7 / 18	6 / 15	2/7	0 / 10	8 / 43	76 / 175
		85.7%	61.5%	58.8%	76.9%	38.9%	38.9%	40.0%	28.6%	0.0%	18.6%	43.4%

 3rd & 1-3
 3rd & 4-6
 3rd & 7-10+

 36 / 51
 24 / 49
 16 / 75

 70.6%
 49.0%
 21.3%

					0	PPONENT						
Date	Орр	3rd & 1	3rd & 2	3rd & 3	3rd &4	3rd & 5	3rd & 6	3rd & 7	3rd & 8	3rd & 9	3rd & 10+	Total
9/10	NYG	2/2	0 / 1	1 / 1	0 / 2	0 / 1	0 / 0	0/0	0 / 0	0/0	1 / 5	4 / 12
9/17	@ Den	0/0	2/3	1 / 2	2/2	1 / 3	1 / 1	0 / 0	0/0	1 / 2	1 / 2	9 / 15
9/25	@ Ari	2/4	0 / 0	0/0	0/0	2 / 4	0 / 0	0 / 2	0 / 1	1 / 1	3 / 6	8 / 18
10/1	LAR	1 / 1	0 / 0	0/0	0 / 1	1 / 1	1 / 2	0 / 2	1 / 1	0 / 1	1 / 4	5 / 13
10/8	GB	0 / 1	0 / 0	0/0	0 / 1	1 / 1	0 / 1	0 / 0	1 / 1	1 / 1	0 / 1	3 / 7
10/22	@ SF	3/3	0 / 0	0 / 1	0/0	2/3	0 / 0	0 / 0	0 / 1	0 / 1	1 / 4	6 / 13
10/29	@ Was	0/0	0 / 0	1 / 1	0 / 0	1 / 1	1 / 3	1 / 3	0/0	0 / 1	0 / 4	4 / 13
11/5	KC	1 / 1	2 / 2	0/0	1 / 2	0 / 1	0 / 0	0/3	0/0	0/0	0 / 2	4 / 11
11/12	@ Atl	0/0	1 / 1	2/2	0 / 0	1 / 1	2/3	0 / 1	1 / 2	0 / 0	0/3	7 / 13
11/19	PHI	2/2	1 / 1	0 / 1	0 / 0	0 / 2	1 / 1	0 / 0	0 / 2	1 / 1	0 / 4	5 / 14
11/23	LAC	0/0	2/2	1 / 3	2/2	1 / 2	1 / 1	0 / 0	0/0	0 / 1	2/3	9 / 14
11/30	WAS	1 / 1	0 / 1	2/2	0 / 1	1 / 2	1 / 1	0 / 2	0 / 1	0/0	1 / 3	6 / 14
12/10	@ NYG	1 / 1	1 / 4	0/0	4 / 4	0 / 1	0 / 0	0 / 0	0 / 1	0 / 2	0/3	6 / 16
12/17	@ Oak	1 / 1	1 / 1	1 / 3	0 / 1	1 / 2	1 / 1	1 / 1	0 / 1	2/3	0 / 1	8 / 15
12/24	SEA											
12/31	@ Phi											
	Totals	14 / 17	10 / 16	9 / 16	9 / 16	12 / 25	9 / 14	2 / 14	3 / 11	6 / 14	10 / 45	84 / 188
		82.4%	62.5%	56.3%	56.3%	48.0%	64.3%	14.3%	27.3%	42.9%	22.2%	44.7%

 3rd & 1-3
 3rd & 4-6
 3rd & 7-10+

 33 / 49
 30 / 55
 21 / 84

 67.3%
 54.5%
 25.0%

				FC	URTH	DOWN	<b>EFFIC</b>	IENCY					
				DAL	LAS						OPPONENT		
Date	Орр	4th & 1	4th & 2	4th & 3	4th &4	4th & 5+	Total	4th & 1	4th & 2	4th & 3	4th &4	4th & 5+	Total
9/10	NYG	0/0	0 / 0	0/0	0/0	0 / 0	0 / 0	0 / 0	0/0	0/0	0 / 0	1 / 1	1 / 1
9/17	@ Den	1 / 1	0 / 0	0 / 1	1 / 2	0 / 1	2 / 5	0 / 0	0/0	0/0	0/0	0/0	0 / 0
9/25	@ Ari	0/0	0/0	0/0	0/0	0 / 0	0/0	0 / 0	0 / 1	0/0	0 / 0	0/0	0 / 1
10/1	LAR	1/1	0/0	0/0	0/0	0 / 1	1 / 2	0/0	0/0	0/0	0 / 0	0/0	0/0
10/8	GB	3/3	0 / 0	0 / 0	0 / 0	0 / 0	3 / 3	1 / 1	0/0	0 / 0	0 / 0	0/0	1 / 1
10/22	@ SF	0/0	0 / 0	0/0	0/0	0 / 1	0 / 1	0 / 1	0/0	0/0	0 / 1	0/0	0 / 2
10/29	@ Was	1 1	0 / 0	0/0	0/0	0 / 0	1 / 1	0 / 0	0/0	0/0	0/0	1/1	1 / 1
11/5	KC	0/0	0 / 0	0/0	0/0	0/0	0/0	0 / 0	0/0	0/0	0 / 0	0 / 1	0 / 1
11/12	@ Atl	0/0	0 / 0	0/0	0 / 0	0 / 1	0 / 1	0 / 0	0/0	0 / 0	0 / 0	0 / 1	0 / 1
11/19	PHI	0/0	0 / 0	0/0	0/0	0 / 1	0 / 1	0 / 0	0/0	0/0	0/0	1/1	1 / 1
11/23	LAC	0/0	0 / 0	0/0	0/0	0 / 0	0/0	0 / 0	0/0	0/0	0/0	0 / 1	0 / 1
11/30	WAS	0/0	0 / 1	0/0	0/0	0 / 0	0 / 1	0 / 0	0/0	0/0	0/0	0 / 1	0 / 1
12/10	@ NYG	0/0	0 / 0	0 / 0	0 / 0	0 / 0	0 / 0	0 / 0	0 / 0	0 / 0	0 / 0	0/0	0 / 0
12/17	@ Oak	1/1	0 / 0	0/0	0/0	1 / 1	2 2						
12/24	SEA												
12/31	@ Phi												
	Totals	7 / 7 100.0%	0 / 1 0.0%	0 / 1 0.0%	1 / 2 50.0%	1 / 6 16.7%	9 / 17 52.9%	1 / 2 50.0%	0 / 1 0.0%	0 / 0 0.0%	0 / 1 0.0%	3 / 7 42.9%	4 / 11 36.4%

#### TIME SPENT

		Time	Pct	Time	Pct	Time	Pct	Tot
	Opponent	Tied	Tied	Lead	Lead	Behind	Behind	Time
9/10	N.Y. GIANTS	8:35	14.3	51:25	85.7	0:00	0.0	60:00
9/17	@ Denver	12:20	20.6	0:00	0.0	47:40	79.4	60:00
9/25	@ Arizona	20:56	34.9	17:10	28.6	21:54	36.5	60:00
10/1	L.A. RAMS	11:32	19.2	30:29	50.8	17:59	30.0	60:00
10/8	GREEN BAY	6:36	11.0	41:21	68.9	12:03	20.1	60:00
10/22	@ San Francisco	2:18	3.8	57:42	96.2	0:00	0.0	60:00
10/29	@ Washington	1:47	3.0	36:16	60.4	21:57	36.6	60:00
11/5	KANSAS CITY	12:24	20.7	41:59	70.0	5:37	9.4	60:00
11/12	@ Atlanta	8:41	14.5	19:48	33.0	31:31	52.5	60:00
11/19	PHILADELPHIA	1:38	2.7	9:18	15.5	49:04	81.8	60:00
11/23	L.A. CHARGERS	28:04	46.8	0:00	0.0	31:56	53.2	60:00
11/30	WASHINGTON	20:17	33.8	39:43	66.2	0:00	0.0	60:00
12/10	@ N.Y. Giants	42:29	70.8	17:02	28.4	0:29	0.8	60:00
12/17	@ Oakland	24:24	40.7	35:36	59.3	0:00	0.0	60:00
12/24	SEATTLE							
12/31	@ Philadelphia							
	Total Average	202:01	24.0	397:49	47.4	240:10	28.6	840:00
	Average/Game	14:	25	28:	24	17	:09	040:00
			Pos	eteoaeon				

QUARTERBACK DRIVE CHART

	Tot.			Miss	Blk		Blk					Game/	Tot	Score	Pts/
	Drives	TD	FG	FG	FG	Punt	Punt	Downs	Fum	Int	Safety	Half	Pts.	Pct	Poss
D. Prescott	146	39	18	4	0	56	0	5	5	11	0	9	288	39.0	2.2
C. Rush	3	0	0	0	0	1	0	1	0	0	0	1	0	0.0	0.0
Cowboys Tot.	149	39	18	4	0	57	0	6	5	11	0	10	288	38.3	2.2
Opp. Totals	148	33	19	5	1	56	0	5	7	9	0	13	255	35.1	1.9

cf c frr

Italics include 2-pt conversion

## DRIVE RESULTS

							CO	WBOYS									
Opponent	Tot. Drives	TD	FG	Miss FG	Block FG	Punt	Block Punt	Downs	Fum	INT	Safety	Game/ Half	Tot Pts.	Score Pct.	Pts/ Poss.	Avg. Drive Start	First Drive Result
N.Y. GIANTS	9	1	4	0	0	4	0	0	0	0	0	0	19	55.6	2.1	29	Punt
@ Denver	13	2	1	0	0	5	0	2	0	2	0	1	17	23.1	1.3	38	Punt
@ Arizona	12	4	0	0	0	7	0	0	0	0	0	1	28	33.3	2.3	29	Punt
L.A. RAMS	10	4	1	0	0	3	0	1	0	1	0	0	30	50.0	3.0	22	FG
GREEN BAY	9	4	1	0	0	1	0	0	1	1	0	1	31	55.6	3.4	26	TD
@ San Francisco	12	6	0	0	0	3	0	1	0	0	0	2	40	50.0	3.3	34	Punt
@ Washington	11	2	4	1	0	3	0	0	1	0	0	0	26	54.5	2.4	39	Fumble
KANSAS CITY	9	4	0	0	0	5	0	0	0	0	0	0	28	44.4	3.1	27	Punt
@ Atlanta	10	1	0	1	0	4	0	1	2	0	0	1	7	10.0	0.7	33	Punt
PHILADELPHIA	13	0	3	0	0	5	0	0	1	3	0	1	9	23.1	0.7	29	FG
L.A. CHARGERS	8	1	0	0	0	5	0	0	0	2	0	0	6	12.5	0.8	23	Punt
WASHINGTON	11	4	1	0	0	5	0	1	0	0	0	0	31	45.5	2.8	36	Punt
@ N.Y. Giants	13	4	1	2	0	4	0	0	0	0	0	2	30	38.5	2.3	25	FG
@ Oakland	9	2	2	0	0	2	0	0	0	2	0	1	20	44.4	2.2	26	INT
SEATTLE																	
@ Philadelphia																	
TOTALS	149	39	18	4	0	56	0	6	5	11	0	10	322	38.3	2.2	Dal 30.1	

							OPF	ONENT									
Opponent	Tot. Drives	TD	FG	Miss FG	Block FG	Punt	Block Punt	Downs	Fum	INT	Safety	Game/ Half	Tot Pts.	Score Pct.	Pts/ Poss.	Avg. Drive Start	First Drive Result
N.Y. GIANTS	10	0	1	0	0	6	0	0	0	1	0	2	3	10.0	0.3	16	Punt
@ Denver	12	5	0	1	0	3	0	0	1	1	0	1	35	41.7	2.9	27	TD
@ Arizona	12	2	1	1	0	6	0	1	0	0	0	1	17	25.0	1.4	22	TD
L.A. RAMS	12	2	7	0	0	2	0	0	0	0	0	1	35	75.0	2.9	35	FG
GREEN BAY	7	4	1	0	0	2	0	0	0	0	0	0	29	71.4	4.1	22	TD
@ San Francisco	10	1	1	0	0	4	0	2	2	0	0	0	10	20.0	1.0	23	Punt
@ Washington	13	2	2	0	1	3	0	0	2	1	0	2	20	30.8	1.5	30	FG
KANSAS CITY	10	2	1	0	0	5	0	0	0	1	0	1	17	30.0	1.7	23	Punt
@ Atlanta	10	3	2	0	0	2	0	1	0	1	0	1	27	50.0	2.7	30	INT
PHILADELPHIA	12	4	0	1	0	6	0	0	0	0	0	1	29	33.3	2.4	27	TD
L.A. CHARGERS	8	3	1	1	0	0	0	1	0	0	0	2	22	50.0	2.8	21	Miss FG
WASHINGTON	11	2	0	0	0	5	0	0	1	2	0	1	14	18.2	1.3	25	Punt
@ N.Y. Giants	12	1	1	0	0	8	0	0	0	2	0	0	10	16.7	0.8	24	FG
@ Oakland	9	2	1	1	0	4	0	0	1	0	0	0	17	33.3	1.9	29	Punt
SEATTLE																	
@ Philadelphia																	
TOTALS	148	33	19	5	1	56	0	5	7	9	0	13	285	35.1	1.9	Opp 25.6	

## OPENING DRIVES

				DALLA	S COWBO	/S						OPPO	NENTS			
		FIRST	HALF			SECON	ID HALF			FIRST	HALF			SECO	ND HAL	F
Opponent	Plays	Yards	Time	Result	Plays	Yards	Time	Result	Plays	Yards	Time	Result	Plays	Yards	Time	Result
N.Y. GIANTS	8	33	3:53	Punt	5	40	3:38	Punt	3	-1	1:44	Punt	16	68	9:44	FG
@ Denver	3	9	1:50	Punt	2	10	1:28	INT	8	78	3:45	TD	15	75	7:04	TD
@ Arizona	3	3	1:54	Punt	5	26	2:45	Punt	8	82	5:01	TD	3	4	1:46	Punt
L.A. RAMS	7	64	3:30	FG	5	15	2:09	Punt	9	53	4:23	FG	3	3	1:50	Punt
GREEN BAY	12	72	6:36	TD	6	20	3:32	Punt	8	75	4:23	TD	9	71	3:51	FG
@ San Francisco	3	5	1:00	Punt	1	72	0:14	TD	3	1	1:18	Punt	9	47	3:48	Downs
@ Washington	1	4	0:08	Fumble	9	27	3:44	FG	4	9	1:39	FG	6	24	2:37	Fumble
KANSAS CITY	6	28	3:16	Punt	12	75	5:37	TD	3	1	1:39	Punt	9	62	5:54	TD
@ Atlanta	9	33	5:51	Punt	10	50	5:57	Miss FG	3	3	1:20	INT	11	75	6:34	TD
PHILADELPHIA	4	7	1:38	FG	5	32	:48	Punt	8	75	4:19	TD	8	75	4:04	TD
L.A. CHARGERS	3	9	2:02	Punt	7	22	3:14	Punt	8	70	4:00	Miss FG	10	77	6:01	TD
WASHINGTON	3	4	1:36	Punt	5	18	1:56	Punt	5	24	3:14	Punt	6	21	2:59	Punt
@ N.Y. Giants	16	73	7:46	FG	3	5	1:37	Punt	17	62	9:24	FG	8	37	3:58	Punt
@ Oakland	8	40	4:20	INT	3	1	0:49	INT	3	5	1:36	Punt	11	90	6:57	TD
SEATTLE																
@ Philadelphia																

## SCORING DRIVE LENGTH

																	D.	ALL	AS																	
	<1	0 Yar	ds	10	)-19 Y	ards	:	20-29	Yard	is	30-	39 Ya	ırds	40	0-49	Yar	ds	50	-59 `	Yard:	s	60-	69 Y	ards	70	-79 Y	ards	80	-89 Y	ards	90	)+ Ya	rds		TOT	AL
Opponent	TD	FG	Tot	TD	FG	To	t TI	D F	G	Tot	TD	FG	Tot	TD	F	G	Tot	TD	FC	3 1	Γot	TD	FG	Tot	TD	FG	Tot	TD	FG	Tot	TD	FG	Tot	TD	FG	Tot
N.Y. GIANTS	0	- 0	- 0	0	- 0	- 0	0	) -	0 -	0	0 -	- 1	- 1	0	-	1 -	1	0	- 2	-	2	1 -	- 0	- 1	0	- 0	- 0	0	- 0	- 0	0	- 0	- 0	1	- 4	- 5
@ Denver	1	- 0	- 1	0	- 0	- 0	o	) -	0 -	0	1 -	- 1	- 2	0	-	0 -	0	0	- 0	-	0	0 -	- 0	- 0	0	- 0	- 0	0	- 0	- 0	0	- 0	- 0	2	- 1	- 3
@ Arizona	0	- 0	- 0	0	- 0	- 0	O	) -	0 -	0	1 -	0	- 1	1	-	0 -	1	1	- 0	-	1	0 -	- 0	0	1	- 0	- 1	0	- 0	- 0	0	- 0	- 0	4	- 0	- 4
L.A. RAMS	0	- 0	- 0	0	- 0	- 0	0	) -	0 -	0	0 -	0	- 0	0	-	0 -	0	0	- 0	-	0	0 -	- 1	- 1	3	- 0	- 3	1	- 0	- 1	0	- 0	- 0	4	- 1	- 5
GREEN BAY	0	- 0	- 0	0	- 0	- 0	0	) -	0 -	0	0 -	0	- 0	0	-	0 -	0	1	- 1	-	2	0 -	- 0	- 0	3	- 0	- 3	0	- 0	- 0	0	- 0	- 0	4	- 1	- 5
@ San Francisco	0	- 0	- 0	0	- 0	- 0	2		0 -	2	0 -	0	- 0	0	-	0 -	0	0	- 0	-	0	2 -	- 0	- 2	0	- 0	- 0	2	- 0	- 2	0	- 0	- 0	6	- 0	- 6
@ Washington	1	- 1	- 2	0	- 0	- 0	O	) -	1 -	1	0 -	0	- 0	0	-	2 -	2	0	- 0	-	0	0 -	- 0	- 0	1	- 0	- 1	0	- 0	- 0	0	- 0	- 0	2	- 4	- 6
KANSAS CITY	0	- 0	- 0	0	- 0	- 0	0	) -	0 -	0	0 -	0	- 0	0	-	0 -	0	0	- 0	-	0	1 -	- 0	- 1	1	- 0	- 1	2	- 0	- 2	0	- 0	- 0	4	- 0	- 4
@ Atlanta	0	- 0	- 0	0	- 0	- 0	1	-	0 -	1	0 -	0	- 0	0	-	0 -	0	0	- 0	-	0	0 -	- 0	- 0	0	- 0	- 0	0	- 0	- 0	0	- 0	- 0	1	- 0	- 1
PHILADELPHIA	0	- 1	- 1	0	- 0	- 0	O	) -	0 -	0	0 -	0	- 0	0	-	0 -	0	0	- 0	-	0	0 -	- 1	- 1	0	- 1	- 1	0	- 0	- 0	0	- 0	- 0	0	- 3	- 3
L.A. CHARGERS	0	- 0	- 0	0	- 0	- 0	O	) -	0 -	0	0 -	0	- 0	0	-	0 -	0	0	- 0	-	0	0 -	- 0	- 0	0	- 0	- 0	1	- 0	- 1	0	- 0	- 0	1	- 0	- 1
WASHINGTON	0	- 0	- 0	1	- 1	- 2	. 0	) -	0 -	0	0 -	0	- 0	0	-	0 -	0	1	- 0	-	1	0 -	- 0	- 0	1	- 0	- 1	1	- 0	- 1	0	- 0	- 0	4	- 1	- 5
@ N.Y. Giants	0	- 0	- 0	0	- 0	- 0	1	-	0 -	1	0 -	0	- 0	0	-	0 -	0	0	- 0	-	0	0 -	- 0	- 0	1	- 1	- 2	2	- 0	- 2	0	- 0	- 0	4	- 1	- 5
@ Oakland	0	- 0	- 0	0	- 0	- 0	O	) -	0 -	0	0 -	0	- 0	0	-	1 -	1	0	- 0	-	0	1 -	- 1	- 2	1	- 0	- 1	0	- 0	- 0	0	- 0	- 0	2	- 2	- 4
SEATTLE																																				
@ Philadelphia																																				
TOTALS	2	- 2	- 4	1	- 1	- 2	4	٠.	1 -	5	2 -	- 2	- 4	1	-	4 -	5	3	- 3	-	6	5 .	- 3	- 8	12	- 2	- 14	9	- 0	- 9	0	- 0	- 0	39	- 18	- 57
														•																						

																OPP	ONE	NTS	;																
	<10 Y	ards	1 1	0-19	Yards		20-29	) Yar	ds	30	-39 Y	ards	4	10-49		_			ards	s	60-	69 Ya	ards	70	)-79 Y	'ards	80	-89 Y	/ards	9	0+ Ya	ırds		TOTA	L
Opponent	TD FO	Tot	TD	F	G To	ot T	D I	FG	Tot	TD	FG	To	t TE	) F	G	Tot	TD	FG	3 T	ot	TD	FG	Tot	TD	FG	Tot	TD	FG	3 To	TD	FG	Tot	TD	FG	Tot
N.Y. GIANTS	0 - 0	- 0	0	- 0	) - (	) (	0 -	0 -	0	0	- 0	- 0	0	-	0 -	0	0	- 0	-	0	0 -	- 1	- 1	0	- 0	- 0	0	- 0	- 0	0	- 0	- 0	0	- 1	- 1
@ Denver	0 - 0	- 0	0	- 0	) - (	)   -	1 -	0 -	1	0	- 0	- 0	0	-	0 -	0	1	- 0	-	1	0 -	0	- 0	2	- 0	- 2	1	- 0	- 1	0	- 0	- 0	5	- 0	- 5
@ Arizona	0 - 0	- 0	0	- 0	) - (	)   (	0 -	0 -	0	0	- 0	- 0	0	-	0 -	0	1	- 1	- :	2	0 -	0	- 0	0	- 0	- 0	1	- 0	- 1	0	- 0	- 0	2	- 1	- 3
L.A. RAMS	0 - 2	- 2	1	- 0	) - 1		0 -	0 -	0	0	- 0	- 0	0	-	1 -	1	0	- 2	- :	2	0 -	- 1	- 1	0	- 1	- 1	0	- 0	- 0	1	- 0	- 1	2	- 7	- 9
GREEN BAY	0 - 0	- 0	0	- (	) - (	) (	0 -	0 -	0	0	- 0	- 0	0	-	0 -	0	0	- 0	-	0	0 -	0	- 0	3	- 1	- 4	1	- 0	- 1	0	- 0	- 0	4	- 1	- 5
@ San Francisco	0 - 0	- 0	0	- 0	) - (	)   (	0 -	0 -	0	0	- 0	- 0	0	-	0 -	0	0	- 1	-	1	0 -	0	- 0	1	- 0	- 1	0	- 0	- 0	0	- 0	- 0	1	- 1	- 2
@ Washington	0 - 1	- 1	0	- 0	) - (	) (	0 -	0 -	0	0	- 1	- 1	0	-	0 -	0	0	- 0	-	0	0 -	0	- 0	2	- 0	- 2	0	- 0	- 0	0	- 0	- 0	2	- 2	- 4
KANSAS CITY	0 - 0	- 0	0	- 0	) - (		0 -	0 -	0	0	- 0	- 0	0	-	1 -	1	0	- 0	-	0	2 -	0	- 2	0	- 0	- 0	0	- 0	- 0	0	- 0	- 0	2	- 1	- 3
@ Atlanta	0 - 0	- 0	0	- 0	) - (	) (	0 -	0 -	0	0	- 0	- 0	0	-	2 -	2	0	- 0	-	0	0 -	0	- 0	2	- 0	- 2	1	- 0	- 1	0	- 0	- 0	3	- 2	- 5
PHILADELPHIA	0 - 0	- 0	0	- 0	) - (	) (	0 -	0 -	0	0	- 0	- 0	0	-	0 -	0	0	- 0	-	0	0 -	0	- 0	2	- 0	- 2	1	- 0	- 1	1	- 0	- 1	4	- 0	- 4
L.A. CHARGERS	0 - 0	- 0	0	- 0	) - (	) (	0 -	0 -	0	0	- 0	- 0	0	-	0 -	0	0	- 0	-	0	0 -	- 1	1	2	- 0	- 2	0	- 0	- 0	1	- 0	- 1	3	- 1	- 4
WASHINGTON	0 - 0	- 0	0	- 0	) - (	) (	0 -	0 -	0	0	- 0	- 0	0	-	0 -	0	0	- 0	-	0	0 -	0	- 0	1	- 0	- 1	1	- 0	- 1	0	- 0	- 0	2	- 0	- 2
@ N.Y. Giants	0 - 0	- 0	0	- 0	) - (	) (	0 -	0 -	0	0	- 0	- 0	0	-	0 -	0	0	- 0	-	0	1 -	- 1	- 2	0	- 0	- 0	0	- 0	- 0	0	- 0	- 0	1	- 1	- 2
@ Oakland	0 - 0	- 0	0	- 0	) - (	)   (	0 -	0 -	0	0	- 0	- 0	0		0 -	_	0	- 1	-	1	0 -	0	- 0	0	- 0	- 0	1	- 0	- 1	1	- 0	- 1	2	- 1	- 3
SEATTLE																																			
@ Philadelphia																																			
TOTALS	0 - 3	- 3	1	- 0	- 1	1	1 -	0 -	1	0	- 1	- 1	0	-	4 -	4	2	- 5	-	7	3 -	4	- 7	15	- 2	- 17	7	- 0	- 7	4	- 0	- 4	33	- 19	- 52

## WEEK-BY-WEEK NFL RANKINGS

			OFF	ENSE		ı			DEF	ENSE		
		NFC Rank			NFL Rank			NFC Rank			NFL Rank	
	Total	Rush	Pass									
N.Y. GIANTS	2	1t	9	4	6t	10	4	1	6	7	1	14
@ Denver	8	9	7	14	19	10	7	10	7	14	18	12t
@ Arizona	12	12	12	19	22	18	5	9	9	10	13	18
L.A. RAMS	10	7	12	12	14	15	10	11	10	18	16	20
GREEN BAY	7	3	9	9	8	13	10	12	8	21	22	16
@ San Francisco	4	1	9	6	2	13	8	12	7	17	21	14
@ Washington	6	1	11	8	2	17	6	9	8	13	15	15
KANSAS CITY	6	1	11	8	2	17	7	6	8	14	12	15
@ Atlanta	7	1	13	11	2	20	9	7	8	15	12	14
PHILADELPHIA	9	3	15	14	4	26	8	13	7	15	22	13
L.A. CHARGERS	10	3	15	16	4	27	11	10	11	22	17	21
WASHINGTON	10t	3	15	18t	4	29	11	6	12	21	12	21
@ N.Y. Giants	9t	2	14	15t	3	25	9	6	12	17	11	23
@ Oakland	10	2	14	15	3	24	10	7	10	18	12	18
SEATTLE												
@ Philadelphia												

#### INSIDE 20 EFFICIENCY

							cowi									
					Miss	i	Blk/Miss								Score	Pts/
Opponent	Pos	TD	PAT	2-Pt.	PAT	FG	MFG	INT	Fum	Dwns	Half	Game	Pts	TD%	Pct.	Poss
N.Y. GIANTS	4	1	1	0	0	3	0	0	0	0	0	0	16	25.0	100.0	4.0
@ Denver	3	1	1	0	0	0	0	1	0	1	0	0	7	33.3	33.3	2.3
@ Arizona	3	3	3	0	0	0	0	0	0	0	0	0	21	100.0	100.0	7.0
L.A. Rams	4	3	3	0	0	1	0	0	0	0	0	0	24	75.0	100.0	6.0
GREEN BAY	4	4	4	0	0	0	0	0	0	0	0	0	28	100.0	100.0	7.0
@ San Francisco	6	4	2	0	1	0	0	0	0	1	0	1	26	66.7	66.7	4.3
@ Washington	5	2	2	0	0	3	0	0	0	0	0	0	23	40.0	100.0	4.6
KANSAS CITY	4	4	4	0	0	0	0	0	0	0	0	0	28	100.0	100.0	7.0
@ Atlanta	2	1	1	0	0	0	1	0	0	0	0	0	7	50.0	50.0	3.5
PHILADELPHIA	2	0	0	0	0	1	0	1	0	0	0	0	3	0.0	50.0	1.5
L.A. CHARGERS	2	1	0	0	0	0	0	1	0	0	0	0	6	50.0	50.0	3.0
WASHINGTON	5	4	4	0	0	1	0	0	0	0	0	0	31	80.0	100.0	6.2
@ N.Y. Giants	2	1	1	0	0	1	0	0	0	0	0	0	10	50.0	100.0	5.0
@ Oakland	3	2	2	0	0	1	0	0	0	0	0	0	17	66.7	100.0	5.7
SEATTLE																
@ Philadelphia																
TOTALS	49	31	28	0	1	11	1	3	0	2	0	1	247	63.3	85.7	5.0

							OPPO	NENT								
					Miss		Blk/Miss	3							Score	Pts/
Opponent	Pos	TD	PAT	2-Pt.	PAT	FG	FG	INT	Fum	Dwns	Half	Game	Pts	TD%	Pct.	Poss
N.Y. GIANTS	1	0	0	0	0	1	0	0	0	0	0	0	3	0.0	100.0	3.0
@ Denver	4	4	4	0	0	0	0	0	0	0	0	0	28	100.0	100.0	7.0
@ Arizona	4	2	2	0	0	0	1	0	0	1	0	0	14	50.0	50.0	3.5
L.A. Rams	4	1	1	0	0	3	0	0	0	0	0	0	16	25.0	100.0	4.0
GREEN BAY	5	4	2	0	2	1	0	0	0	0	0	0	29	80.0	100.0	5.8
@ San Francisco	2	1	1	0	0	0	0	0	1	0	0	0	7	50.0	50.0	3.5
@ Washington	3	2	1	0	1	0	1	0	0	0	0	0	13	66.7	66.7	4.3
KANSAS CITY	2	1	1	0	0	1	0	0	0	0	0	0	10	50.0	100.0	5.0
@ Atlanta	4	3	3	0	0	1	0	0	0	0	0	0	24	75.0	100.0	6.0
PHILADELPHIA	5	4	1	2	0	0	1	0	0	0	0	0	29	80.0	80.0	5.8
L.A. CHARGERS	5	1	0	0	1	1	1	0	0	1	0	1	9	20.0	40.0	1.8
WASHINGTON	2	1	1	0	0	0	0	1	0	0	0	0	7	50.0	50.0	3.5
@ N.Y. Giants	2	1	1	0	0	1	0	0	0	0	0	0	10	50.0	100.0	5.0
@ Oakland	4	2	2	0	0	0	1	0	1	0	0	0	14	50.0	50.0	3.5
SEATTLE																
@ Philadelphia																
TOTALS	47	27	20	2	4	9	5	1	2	2	0	1	213	57.4	76.6	4.5

N.Y. GIANTS	NNT Fum 0 0 0 1 0 0 0 0 0 0 0 0 0 0 0 0	Dwns	0 0 0 0 0	Game 0 0 0 0 0	Pts 3 7 14 7 21	7D% 0.0 50.0 100.0 100.0	Score Pct. 100.0 50.0 100.0 100.0
Opponent         Pos         TD         PAT         2-Pt.         PAT         FG         MFG         IN           N.Y. GIANTS         1         0         0         0         0         1         0         0           @ Denver         2         1         1         0         0         0         0         0         0           @ Arizona         2         2         2         0	0 0 1 0 0 0 0 0 0 0	0 0 0 0	0 0 0	0 0 0 0	3 7 14 7	0.0 50.0 100.0 100.0	Pct. 100.0 50.0 100.0 100.0
N.Y. GIANTS 1 0 0 0 0 1 0 0 0 0 0 0 0 0 0 0 0 0 0	0 0 1 0 0 0 0 0 0 0	0 0 0 0	0 0 0	0 0 0 0	3 7 14 7	0.0 50.0 100.0 100.0	100.0 50.0 100.0 100.0
@ Denver         2         1         1         0         0         0         0           @ Arizona         2         2         2         0         0         0         0         0           LA. Rams         1         1         1         0         0         0         0         0           GREEN BAY         3         3         3         0         0         0         0         0         0           @ San Francisco         3         3         2         0         1         0         0         0         0         0           @ Washington         1         1         1         0         0         0         0         0         0	1 0 0 0 0 0 0 0 0 0 0 0 0 0 0	0 0 0	0 0 0	0 0 0	7 14 7	50.0 100.0 100.0	50.0 100.0 100.0
@ Arizona         2         2         2         0	0 0 0 0 0 0	0 0	0	0	7	100.0 100.0	100.0 100.0
LA. Rams         1         1         1         0         0         0         0         0           GREEN BAY         3         3         3         0	0 0 0 0 0 0	0	0	0	7	100.0	100.0
GREEN BAY         3         3         3         0         0         0         0         0           @ San Francisco         3         3         2         0         1         0         0         0         0           @ Washington         1         1         1         0         0         0         0         0         0         0	0 0 0	0	_		7 21		
@ San Francisco         3         3         2         0         1         0         0         0           @ Washington         1         1         1         0         0         0         0         0	0 0		0	0	21	100.0	100.0
@ Washington 1 1 1 0 0 0 0 0	- 1 -						100.0
	- 1 -	0	0	0	20	100.0	100.0
KANSAS CITY	0 0	0	0	0	7	100.0	100.0
	0 0	0	0	0	28	100.0	100.0
@ Atlanta 0 0 0 0 0 0 0 0	0 0	0	0	0	0	0.0	0.0
PHILADELPHIA 0 0 0 0 0 0 0	0 0	0	0	0	0	0.0	0.0
L.A. CHARGERS 1 1 0 0 0 0 0 0	0 0	0	0	0	6	100.0	100.0
WASHINGTON 3 2 2 0 0 1 0 (	0 0	0	0	0	17	66.7	100.0
@ N.Y. Giants 1 0 0 0 0 1 0 0	0 0	0	0	0	3	0.0	100.0
@ Oakland 3 2 2 0 0 1 0 (	0 0	0	0	0	17	66.7	100.0
SEATTLE							
@ Philadelphia							

							OPPO	NENT								
Opponent	Pos	ТД	PAT	2-Pt.	Miss PAT	FG	MFG	INT	Fum	Dwns	Half	Game	Pts	TD%	Score Pct.	P
N.Y. GIANTS	1	0	0	0	0	1	0	0	0	0	0	0	3	0.0	100.0	3
@ Denver	3	3	3	0	0	0	0	0	0	0	0	0	21	100.0	100.0	7
@ Arizona	1	0	0	0	0	0	0	0	0	1	0	0	0	0.0	0.0	(
L.A. Rams	2	1	1	0	0	1	0	0	0	0	0	0	10	50.0	100.0	
GREEN BAY	3	2	1	0	1	1	0	0	0	0	0	0	16	66.7	100.0	
@ San Francisco	2	1	1	0	0	0	0	0	1	0	0	0	7	50.0	50.0	:
@ Washington	2	2	1	0	1	0	0	0	0	0	0	0	13	100.0	100.0	(
KANSAS CITY	1	1	1	0	0	0	0	0	0	0	0	0	7	100.0	100.0	
@ Atlanta	3	3	3	0	0	0	0	0	0	0	0	0	21	100.0	100.0	
PHILADELPHIA	0	0	0	0	0	0	0	0	0	0	0	0	0	0.0	0.0	
L.A. CHARGERS	3	1	0	0	1	1	0	0	0	0	0	1	9	33.3	66.7	:
WASHINGTON	0	0	0	0	0	0	0	0	0	0	0	0	0	0.0	0.0	(
@ N.Y. Giants	1	1	1	0	0	0	0	0	0	0	0	0	7	100.0	100.0	
@ Oakland SEATTLE	2	2	2	0	0	0	0	0	0	0	0	0	14	100.0	100.0	
@ Philadelphia TOTALS	24	17	14	0	3	4	0	0	1	1	0	1	128	70.8	87.5	

## QUARTER BY QUARTER ANALYSIS

<u>DALLAS</u> <u>OPPONENT</u>

																-						
										1st	Quarte	er										
					1st		3rd Do	own		Pena	alties					1st		3rd Do	wn		Pena	Ities
	Pts	Yds	Rush	Pass	Dwns	Md	Att	Pct	TOP	No.	Yds	Pts	Yds	Rush	Pass	Dwns	Md	Att	Pct	TOP	No.	Yds
NYG	3	136	40	96	8	4	6	66.7%	12:14	0	0	0	4	3	1	0	0	2	0.0%	2:46	0	0
@ Den	0	51	12	39	2	1	4	25.0%	7:16	1	5	7	141	49	92	7	1	2	50.0%	7:44	0	0
@ Ari	0	3	0	3	0	0	1	0.0%	1:54	2	12	7	140	5	135	8	3	4	75.0%	13:06	0	0
LAR	3	127	45	82	7	1	3	33.3%	10:37	0	0	3	53	14	39	3	1	2	50.0%	4:23	1	5
GB	7	122	24	98	8	2	3	66.7%	10:37	0	0	6	75	23	52	4	0	0	0.0%	4:23	1	3
@ SF	14	125	76	49	8	0	2	0.0%	8:28	0	0	3	89	38	51	4	1	4	25.0%	6:32	1	17
@ Was	7	134	48	86	8	1	2	50.0%	9:25	3	30	10	69	8	61	4	1	2	50.0%	5:35	1	5
KC	7	99	23	76	5	1	3	33.3%	8:42	1	10	0	38	18	20	2	0	2	0.0%	6:18	1	5
@ Atl	7	49	19	30	5	1	2	50.0%	7:21	0	0	3	48	-3	51	3	2	4	50.0%	7:39	1	5
PHI	6	77	44	33	4	0	2	0.0%	7:52	2	10	7	101	30	71	7	0	2	0.0%	7:08	3	30
LAC	0	33	26	7	2	2	4	50.0%	7:14	1	13	0	148	3	145	6	1	2	50.0%	7:46	2	10
WAS	0	26	29	-3	1	1	5	20.0%	7:22	1	15	0	50	21	29	3	0	3	0.0%	7:38	2	0
@ NYG	3	58	30	28	6	2	3	66.7%	7:46	2	11	0	59	27	32	5	3	3	100.0%	7:14	2	25
@ Oak	3	148	57	91	9	1	3	33.3%	12:17	2	15	0	7	3	4	0	0	2	0.0%	2:43	1	10
SEA																						
@ Phi																						
Totals	60	1188	473	715	73	17	43	39.5	8:30	15	121	46	1022	239	783	56	13	34	38.2	6:30	16	115

										2nc	l Quart	er										
					1st		3rd Do	own		Pen	alties	Ī				1st		3rd Do	wn		Pena	alties
	Pts	Yds	Rush	Pass	Dwns	Md	Att	Pct	TOP	No.	Yds	Pts	Yds	Rush	Pass	Dwns	Md	Att	Pct	TOP	No.	Yds
NYG	13	129	47	82	8	1	3	33.3%	8:19	2	20	0	45	20	25	2	0	3	0.0%	6:41	3	36
@ Den	10	46	0	46	3	0	2	0.0%	4:08	2	25	14	105	47	58	10	3	5	60.0%	10:52	0	0
@ Ari	7	54	41	13	5	1	3	33.3%	7:47	2	10	0	12	15	-3	2	1	4	25.0%	7:13	5	40
LAR	21	160	88	72	7	4	4	100.0%	7:23	2	10	13	78	34	44	7	2	4	50.0%	7:37	1	3
GB	14	101	37	64	8	2	3	66.7%	8:13	2	25	6	44	12	32	6	2	3	66.7%	6:47	1	5
@ SF	6	109	38	71	6	1	2	50.0%	6:43	2	16	0	69	30	39	6	2	3	66.7%	8:17	1	5
@ Was	7	32	17	15	1	0	3	0.0%	5:26	3	27	3	103	24	79	5	0	3	0.0%	9:34	1	2
KC	7	113	26	87	5	3	5	60.0%	6:56	2	30	10	150	2	148	5	0	3	0.0%	8:04	3	15
@ Atl	0	77	24	53	4	2	4	50.0%	7:25	5	54	7	76	44	32	8	2	3	66.7%	7:35	1	5
PHI	3	49	25	24	4	3	7	42.9%	10:37	0	0	0	14	5	9	0	0	4	0.0%	4:23	1	5
LAC	0	51	23	28	3	0	2	0.0%	6:13	2	14	3	80	6	74	4	2	5	40.0%	8:47	1	5
WAS	17	77	39	38	6	2	4	50.0%	9:30	1	5	7	79	12	67	3	3	5	60.0%	5:30	1	6
@ NYG	7	115	23	92	5	1	3	33.3%	5:21	3	15	10	106	21	85	7	0	3	0.0%	9:39	2	10
@ Oak	7	16	8	8	4	1	2	50.0%	6:00	1	5	0	98	28	70	7	3	4	75.0%	9:00	6	35
SEA																						
@ Phi																						
Totals	119	1129	436	693	69	21	47	44.7	7:09	29	256	73	1059	300	759	72	20	52	38.5	7:51	27	172

										3rd	Quart	er										
					1st		3rd Do	own		Pen	alties	l				1st		3rd Do	wn		Pena	ılties
	Pts	Yds	Rush	Pass	Dwns	Md	Att	Pct	TOP	No.	Yds	Pts	Yds	Rush	Pass	Dwns	Md	Att	Pct	TOP	No.	Yds
NYG	0	40	6	34	1	0	1	0.0%	3:38	0	0	3	81	14	67	6	3	4	75.0%	11:22	1	5
@ Den	0	42	9	33	4	1	4	25.0%	7:31	3	20	14	98	53	45	7	5	5	100.0%	7:29	3	30
@ Ari	7	95	31	64	5	0	3	0.0%	7:51	2	10	7	78	16	62	3	1	3	33.3%	7:09	0	0
LAR	0	41	32	9	2	0	3	0.0%	6:34	0	0	10	151	77	74	6	0	2	0.0%	8:26	3	23
GB	0	20	1	19	1	1	2	50.0%	3:32	2	20	3	134	86	48	9	0	2	0.0%	11:28	2	10
@ SF	13	162	50	112	7	2	2	100.0%	7:58	1	10	0	58	13	45	5	2	4	50.0%	7:02	0	0
@ Was	9	81	49	32	5	2	5	40.0%	9:54	1	10	0	21	7	14	1	1	3	33.3%	5:06	2	10
KC	7	69	53	16	7	1	1	100.0%	6:21	2	25	7	54	37	17	5	2	3	66.7%	8:39	3	27
@ Atl	0	50	50	0	4	1	2	50.0%	5:57	0	0	7	142	36	106	7	3	3	100.0%	9:03	2	15
PHI	0	52	48	4	3	0	2	0.0%	5:38	1	5	16	188	125	63	6	4	4	100.0%	9:22	0	0
LAC	0	53	18	35	3	2	3	66.7%	5:00	2	20	13	169	32	137	8	4	4	100.0%	10:00	0	0
WAS	0	89	54	35	5	1	2	50.0%	7:17	0	0	0	52	8	44	3	1	3	33.3%	7:43	1	5
@ NYG	0	68	14	54	3	1	3	33.3%	7:46	1	10	0	72	36	36	4	1	4	25.0%	7:14	1	10
@ Oak	7	81	58	23	5	0	2	0.0%	6:18	1	10	10	97	65	32	6	2	3	66.7%	8:42	3	20
SEA																						
@ Phi																						
Totals	43	943	473	470	55	12	35	34.3	6:31	16	140	90	1395	605	790	76	29	47	61.7	8:29	21	155

										4th C	Quarter	/OT										
	1			_	_1st		3rd Do		l		alties	l			_	_1st		3rd Do		l	Pena	
	Pts	Yds			Dwns	_	Att	Pct	TOP	No.	Yds	Pts		Rush		Dwns	Md	Att	Pct	TOP	No.	Yds
NYG	3	87	36	51	5	3	5	60.0%	10:03	3	30	0	103	-2	105	5	1	3	33.3%	4:57	2	14
@ Den	7	129	19	110	7	1	4	25.0%	7:15	2	19	7	36	29	7	2	0	3	0.0%	7:45	5	31
@ Ari	14	121	27	94	5	1	2	50.0%	6:13	3	44	3	102	13	89	9	3	7	42.9%	8:47	1	10
LAR	6	112	24	88	6	2	4	50.0%	4:54	2	35	9	130	43	87	8	2	5	40.0%	10:06	2	10
GB	10	165	101	64	9	2	4	50.0%	12:44	3	25	20	89	39	50	6	1	2	50.0%	2:16	2	20
@ SF	7	105	101	4	6	4	5	80.0%	9:41	2	10	7	74	22	52	8	1	2	50.0%	5:19	0	0
@ Was	10	60	55	5	4	2	4	50.0%	8:34	1	22	6	92	10	82	6	2	5	40.0%	6:26	1	15
KC	7	94	29	65	7	2	3	66.7%	9:18	Ιo	0	0	81	11	70	5	2	3	66.7%	5:42	. 1	5
@ Atl	0	57	14	43	5	1	3	33.3%	7:11	0	0	10	70	55	15	4	0	3	0.0%	7:49	1	10
PHI	l o	47	-5	52	3	0	3	0.0%	6:24	Ιo	0	14	80	55	25	4	1	4	25.0%	8:36	2	25
LAC	6	110	12	98	6	2	2	100.0%	5:28	2	13	12	118	40	78	7	2	3	66.7%	9:32	2	41
WAS	21	83	60	23	9	3	3	100.0%	8:19	1	5	7	99	15	84	6	2	3	66.7%	6:41	3	32
@ NYG	20	213	55	158	5	3	5	60.0%	6:14	2	15	0	93	18	75	5	2	- 6	33.3%	8:46	2	24
		85	3	82	3	-	3			3		7	91	26	65	6	3	-				
@ Oak	3	65	3	62	3	0	3	0.0%	7:45	3	70	/	91	26	65	°	3	6	50.0%	7:15	4	40
SEA																					ii.	
@ Phi																						
Totals	114	1468	531	937	80	26	50	52.0	7:52	24	288	102	1258	374	884	81	22	55	40.0	7:08	28	277

#### HALF BY HALF ANALYSIS

<u>DALLAS</u> <u>OPPONENT</u>

										1s	t Half											
	l				1st	3	rd Dov	vn		Per	alties	l				1st	3	rd Dow	n		Pena	ılties
	Pts	Yds	Rush	Pass	Dwns	Md	Att	Pct	TOP	No.	Yds	Pts	Yds	Rush	Pass	Dwns	Md	Att	Pct	TOP	No.	Yds
NYG	16	265	87	178	16	5	9	55.6	20:33	2	20	0	49	23	26	2	0	5	0.0	9:27	3	36
@ Den	10	97	12	85	5	1	6	16.7	11:24	3	30	21	246	96	150	17	4	7	57.1	18:36	0	0
@ Ari	7	57	41	16	5	1	4	25.0	9:41	4	22	7	152	20	132	10	4	8	50.0	20:19	5	40
LAR	24	287	133	154	14	5	7	71.4	18:00	2	10	16	131	48	83	10	3	6	50.0	12:00	2	8
GB	21	223	61	162	16	4	6	66.7	18:50	2	25	12	119	35	84	10	2	3	66.7	11:10	2	8
@ SF	20	234	114	120	14	1	4	25.0	15:11	2	16	3	158	68	90	10	3	7	42.9	14:49	2	22
@ Was	14	166	65	101	9	1	5	20.0	14:51	6	57	13	172	32	140	9	1	5	20.0	15:09	2	7
KC	14	212	49	163	10	4	8	50.0	15:38	3	40	10	188	20	168	7	0	5	0.0	14:22	4	20
@ Atl	7	126	43	83	9	3	6	50.0	14:46	5	54	10	124	41	83	11	4	7	57.1	15:14	2	10
PHI	9	126	69	57	8	3	9	33.3	18:29	2	10	7	115	35	80	7	0	6	0.0	11:31	4	35
LAC	0	84	49	35	5	2	6	33.3	13:27	3	27	3	228	9	219	10	3	7	42.9	16:33	3	15
WAS	17	103	68	35	7	3	9	33.3	16:52	2	20	7	129	33	96	6	3	8	37.5	13:08	3	6
@ NYG	10	173	53	120	11	3	6	50.0	13:07	5	26	10	165	48	117	12	3	6	50.0	16:53	4	35
@ Oak	10	164	65	99	13	2	5	40.0	18:17	3	20	0	105	31	74	7	3	6	50.0	11:43	7	45
SEA																						
@ Phi																						
Totals	179	2317	909	1408	142	38	90	42.2	15:39	44	377	119	2081	539	1542	128	33	86	38.4	14:21	43	287

										2nd	Half/OT											
	l				1st	31	rd Dov	vn		Pen	alties					1st	3	rd Dow	n		Pena	Ities
	Pts	Yds	Rush	Pass	Dwns	Md	Att	Pct	TOP	No.	Yds	Pts	Yds	Rush	Pass	Dwns	Md	Att	Pct	TOP	No.	Yds
NYG	3	127	42	85	6	3	6	50.0	13:41	3	30	3	184	12	172	11	4	7	57.1	16:19	3	19
@ Den	10	88	9	79	7	1	6	16.7	14:46	5	45	28	203	100	103	17	8	10	80.0	15:14	8	61
@ Ari	14	149	72	77	10	1	6	16.7	14:04	4	20	7	90	31	59	5	2	7	28.6	15:56	5	40
LAR	21	201	120	81	9	4	7	57.1	11:28	2	10	23	229	111	118	13	2	6	33.3	18:32	4	26
GB	14	121	38	83	9	3	5	60.0	16:16	4	45	9	178	98	80	15	2	5	40.0	13:44	3	15
@ SF	19	271	88	183	13	3	4	75.0	17:39	3	26	0	127	43	84	11	4	7	57.1	12:21	1	5
@ Was	16	113	66	47	6	2	8	25.0	18:28	4	37	3	124	31	93	6	1	6	16.7	11:32	3	12
KC	14	182	79	103	12	4	6	66.7	15:39	4	55	17	204	39	165	10	2	6	33.3	14:21	6	42
@ Atl	0	127	74	53	8	3	6	50.0	13:08	5	54	14	218	80	138	15	5	6	83.3	16:52	3	20
PHI	3	101	73	28	7	3	9	33.3	12:02	1	5	16	202	130	72	6	4	8	50.0	17:58	1	5
LAC	0	104	41	63	6	2	5	40.0	10:28	4	34	16	249	38	211	12	6	9	66.7	19:32	1	5
WAS	17	166	93	73	11	3	6	50.0	15:36	1	5	7	131	20	111	6	4	8	50.0	14:24	2	11
@ NYG	7	183	37	146	8	2	6	33.3	14:00	4	25	10	178	57	121	11	1	7	14.3	16:00	3	20
@ Oak	14	97	66	31	9	1	4	25.0	14:03	2	15	10	195	93	102	13	5	7	71.4	15:57	9	55
SEA	l																					
@ Phi																						
Totals	162	2072	909	1163	124	33	82	40.2	14:23	45	396	163	2454	905	1549	148	49	99	49.5	15:37	48	327

## YARDS GAINED BY DOWN

						DAL	LAS						1				<u>o</u>	PPONE	<u>NT</u>					
		1st Dov	vn	:	2nd Dow	/n		3rd Dov	vn		4th Dov	/n		1st Dow	'n	2	2nd Do	wn		3rd Dov	vn	4	th Dov	wn
	Att	Yds	Avg	Att	Yds	Avg	Att	Yds	Avg	Att	Yds	Avg	Att	Yds	Avg	Att	Yds	Avg	Att	Yds	Avg	Att	Yds	Avg
NYG	30	134	4.5	26	166	6.4	15	92	6.1	0	0	0.0	21	85	4.0	19	87	4.6	12	55	4.6	1	6	6.0
@ Den	27	100	3.7	20	105	5.3	13	49	3.8	5	14	2.8	32	125	3.9	26	176	6.8	15	79	5.3	0	0	0.0
@ Ari	23	165	7.2	13	74	5.7	9	34	3.8	0	0	0.0	30	110	3.7	26	132	5.1	18	90	5.0	1	0	0.0
LAR	28	224	8.0	21	92	4.4	14	111	7.9	2	13	6.5	32	195	6.1	23	167	7.3	13	51	3.9	0	0	0.0
GB	31	135	4.4	26	136	5.2	12	132	11.0	3	5	1.7	28	130	4.6	22	172	7.8	7	30	4.3	1	10	10.0
@ SF	34	290	8.5	24	167	7.0	11	44	4.0	1	0	0.0	30	188	6.3	20	53	2.7	13	49	3.8	2	0	0.0
@ Was	27	147	5.4	20	107	5.4	15	49	3.3	1	4	4.0	24	57	2.4	20	135	6.8	13	82	6.3	1	11	11.0
KC	29	161	5.6	24	155	6.5	12	59	4.9	0	0	0.0	25	133	5.3	18	173	9.6	11	17	1.5	1	0	0.0
@ Atl	26	84	3.2	21	107	5.1	11	53	4.8	1	-11	-11.0	28	137	4.9	21	102	4.9	14	92	6.6	1	5	5.0
PHI	27	106	3.9	21	98	4.7	14	21	1.5	1	0	0.0	25	128	5.1	20	158	7.9	14	80	5.7	1	17	17.0
LAC	21	96	4.6	17	88	5.2	11	63	5.7	0	0	0.0	29	133	4.6	22	144	6.5	14	226	16.1	1	12	12.0
WAS	28	132	4.7	22	68	3.1	14	75	5.4	1	0	0.0	24	76	3.2	21	97	4.6	14	107	7.6	1	0	0.0
@ NYG	27	154	5.7	20	105	5.3	14	195	13.9	0	0	0.0	32	174	5.4	27	88	3.3	16	68	4.3	0	0	0.0
@ Oak	28	129	4.6	20	131	6.6	10	45	4.5	2	25	12.5	26	92	3.5	20	89	4.5	15	112	7.5	0	0	0.0
SEA																								
@ Phi																								
Totale	386	2.057	5.3	205	1 500	5.4	175	1 022	5.8	17	50	2 0	386	1 763	4.6	305	1 773	5.8	180	1 138	6.0	11	61	5.5

## PENALTY BREAKDOWN

				DA	LLAS							OPP	ONENT			
	Off. Pen	Pen. Yds	Def. Pen.	Pen. Yds	Spec. Pen.	Tms Yds	Tot Pen	Tot. Yds.	Off. Pen	Pen. Yds	Def. Pen.	Pen. Yds	Spec	. Tms Yds	Tot Pen	Tot. Yds.
NYG	3	25	1	15	1	10	5	50	4	24	1	21	1	10	6	55
@ Den	5	30	2	24	1	15	8	69	3	25	4	30	1	6	8	61
@ Ari	5	27	4	49	0	0	9	76	2	20	4	30	0	0	6	50
LAR	1	10	3	35	0	0	4	45	2	10	3	13	2	18	7	41
GB	1	10	3	35	3	25	7	70	1	5	3	23	2	10	6	38
@ SF	2	20	2	10	1	6	5	36	0	0	2	22	0	0	2	22
@ Was	6	52	2	37	0	0	8	89	1	5	2	20	2	7	5	32
KC	1	10	1	12	3	43	5	65	7	35	1	17	0	0	8	52
@ Atl	2	20	2	24	1	10	5	54	2	20	1	5	2	10	5	35
PHI	0	0	2	10	0	0	2	10	0	0	2	15	1	15	3	30
LAC	3	30	4	30	0	0	7	60	3	15	2	41	0	0	5	56
WAS	2	10	1	15	0	0	3	25	2	11	4	32	1	0	7	43
@ NYG	1	10	6	31	1	10	8	51	3	30	1	15	3	24	7	69
@ Oak SEA @ Phi	3	30	4	70	0	0	7	100	6	42	3	13	5	50	14	105
Totals	35	284	37	397	11	119	83	800	36	242	33	297	20	150	89	689

## KICKOFF ANALYSIS

		Орр.		Opp. Return	Opp. Avg.	Opp. Avg. Starting	Opp. Starts	Opp. Returns
	Total	Returns	ТВ	Yards	Return	Yard Line	Inside 10	over 20 yards
Bailey	49	23	26	535	23.3	24.0	0	13
Nugent	19	8	11	190	23.8	24.7	0	7
Heath	5	3	2	50	16.7	23.4	0	1
Tot.	73	34	39	775	22.8	27.1	0	21
Opp. Tot.	67	22	45	561	25.5	25.5	0	16

Does not include squibb, pooch and onside kicks

REPLAY CHALLENGES						
		<b>Dallas</b> (1-3)				
Game	Situation	Play	Challenge	Decision	Drive Result	
@ Ari	3-18 Ari 33	Palmer pass to Fitzgerald for 24 yards	Incomplete pass	Upheld	FG	
GB	4-1 GB 20	Elliott 0 run	Spot of ball	Reversed	TD	
Was	1-10 Was 25	Cousins pass to J. Crowder for 5 yards	Down by contact	Upheld	TD	
@ Oak	3-9 Oak 48	Carr pass to Roberts for 28 yards	Incomplete pass	Upheld	FG	
		Opponent				
		(3-4)				
Game	Situation	Play	Challenge	Decision	Drive Result	
@ Ari	2-18 Ari 33	Palmer pass incomplete to J. Nelson	Completed pass	Upheld	FG	
LAR	1-10 Dal 25	Morris 71 run	Fumble	Upheld	TD	
LAR	1-7 Dal 7	Goff pass incomplete to Woods	Completed pass	Upheld	TD	
GB	3-5 GB 24	Prescott pass to Beasley for 5 yards	Spot of ball	Reversed	TD	
@ SF	1-10 Dal 14	Prescott pass to Bryant for 17 yards	Incomplete pass	Reversed	TD	
@ Atl	3-7 Atl 18	Prescott pass to R. Smith for 7 yards	Spot of ball	Upheld	TD	
@ Oak	3-10 Dal 30	Prescott pass to J. Witten for 10 yards	Spot of ball	Reversed	FG	
Overturned Booth Review						
Game	Situation	Play	Challenge	Decision	Drive Result	
@ Ari	1-10 Dal 25	Prescott pass to Butler for 75 yard touchdown	Down by contact	Reversed	TD	
LAR	1-2 LA 2	Elliott 2 run for touchdown	Down by contact	Reversed	TD	
LAR	1-10 Dal 46	Goff pass incomplete to Higbee	Completed pass	Reversed	FG	
@ Was	1-10 Dal 40	K. Cousins pass intercepted by J. Smith	Incomplete pass	Reversed	TD	
@ was Phi	3-3 Dal 15	Wenz pass to Agholor for 15-yard touchdown	Down by contact	Reversed	TD	
			•		FG	
@ Oak	3-9 Dal 16	Prescott pass intercepted by S. Smith intercepted and returned for	Down by contact	Reversed	FG	
		2047 RECORD I				

## 2017 RECORD WHEN

### Regular Season Record (8-6)

Home	3-4	On Fox	3-4	Plus Turnover Ratio	6-0
Away	5-2	Joe Buck, Troy Aikman, Erin Andrews	0-3	Even Turnover Ratio	1-1
On Turf	4-5	Thom Brennaman, Troy Aikman, Erin Andrews	2-0	Minus Turnover Ratio	1-5
On Grass	4-1	Kevin Burkhardt, Charles Davis, Pam Oilver	1-0	0 1 .000 1/ 1	
In Dome	3-4	Chris Myers, Daryl Johnston, Laura Okmin	0-1	Cowboys +300 Yards	6-2
Outside	5-2	On CBS On NBC	1-1 3-1	Cowboys -300 Yards	2-4
Nie en IZielee#	4.4		÷ ·	0	
Noon Kickoff	1-1	On ESPN	1-0	Opponent +300 Yards	3-6
3:00 Kickoff	3-4			Opponent -300 Yards	5-0
Prime Time Kickoff	4-1				
		Ahead at Half	6-3	Cowboys 25+ rushes	8-3
vs. NFC	6-4	Tied at Half	2-0	Cowboys -25 Rushes	0-3
vs. NFC East	4-1	Behind at Half	0-3		
vs. Non-NFC East	4-5	Ahead after 3 Qtrs	6-1	Cowboys 150+ Rushing	3-2
vs. AFC West	2-2	Tied after 3 Qtrs.	2-0	Cowboys -150 Rushing	5-4
		Behind after 3 Qtrs.	0-5		
Won Toss	4-3			Opponent RB 100+ Rush	0-3
Lost Toss	4-3	Outcome 7 pts. or Less	1-2	Opponent RB -100 Rush	8-3
		Outcome 3 pts. or Less	1-0		
September	2-1	In Overtime	0-0	Cowboys 250+ Passing	2-1
October	2-2			Cowboys -250 Passing	6-5
November	2-3	Score 20 or more pts.	7-2		
December	2-0	Hold opp. 20 or less pts.	8-0	Opponent 250+ Passing	2-1
		Score on 1st drive	1-3	Opponent -250 Passing	6-5
		Opp. score on 1st drive	3-4		
		Score first	6-3		
		Opp. Score first	2-3		

## The Last Time...

#### -- OFFENSE --

#### **400 YARDS TOTAL OFFENSE**

By Cowboys - 454, vs. NYG, 12/10/17 Playoffs - 414, vs. GB 1/15/17 By Opponents - 412, vs. LAR, 10/1/17 Playoffs - 429, vs. GB 1/15/17

500 YARDS TOTAL OFFENSE

By Cowboys - 501, at SF, 10/22/17

Playoffs - 528, vs. LA Rams, 12/28/80 By Opponents - 515, vs. LAC 11/23/17 Playoffs - Has never happened

#### -- PASSING --

## 300 YARDS PASSING BY A PLAYER

By Cowboys - Dak Prescott, 332, at NYG, 12/10/17 Playoffs - Dak Prescott, 302, vs. GB 1/15/17 By Opponents - Brian Hoyer, 317, vs. Chi, 9/25/16 Playoffs - Aaron Rodgers, 356, vs. GB 1/15/17

#### **400 YARDS PASSING BY A PLAYER**

By Cowboys - Kellen Moore, 435, vs. Wash, 1/3/16 Playoffs - Has never happened By Opponents - Phillip Rivers, 434, vs. LAC, 11/23/17 Playoffs - Has never happened

#### PASS PLAY OF 60-OR-MORE YARDS - All TDs

By Cowboys - Dak Prescott-to-Ezekiel Elliott, 72 yards, at SF, 10/22/17 Playoffs - Tony Romo-to-Terrance Williams, 76 yards, vs. Det 1/4/15 By Opponents - Eli Manning-to-Odell Beckham, 61 yards, at N.Y. Giants, 12/11/16 Playoffs - Michael Vick-to-Jeremy Maclin, 76 yards, vs. Phi, 1/9/10

#### PASS PLAY OF 80-OR-MORE YARDS - All TDs

By Cowboys - Dak Prescott-to-Rod Smith, 81 yards, at NYG, 12/10/17 Playoffs - Troy Aikman-to-Alvin Harper, 94 yards, vs. GB, 1/8/95 By Opponents - Drew Brees-to-C.J. Spiller, 80 yards, at NO, 10/4/15 Playoffs - Michael Vick-to-Jeremy Maclin, 76 yards, vs. Phi, 1/9/10

40-OR-MORE PASS ATTEMPTS BY A PLAYER
By Cowboys - Dak Prescott, 45, vs. NYG, 9/11/16
Playoffs - Troy Aikman, 49, vs. Ari, 1/2/99
By Opponents - Eli Manning, 46, at NYG, 12/10/17 Playoffs - Aaron Rodgers, 43, vs. GB 1/15/17

### 50-OR-MORE PASS ATTEMPTS BY A PLAYER

By Cowboys - Dak Prescott, 50, at Den, 9/17/17 Playoffs - Troy Aikman, 53, at SF, 1/15/95 By Opponents - Kirk Cousins, 53, vs. Was, 11/24/16 Playoffs - Jim Kelly, 50, vs. Buf, 1/30/94, SB XXVIII

## 25-OR-MORE PASS COMPLETIONS BY A PLAYER

By Cowboys - Dak Prescott, 25, vs. GB, 10/8/17 Playoffs - Troy Aikman, 30, at SF, 1/15/95 By Opponents - Kirk Cousins, 26, vs. Was, 11/30/17 Playoffs - Aaron Rodgers, 28, vs. GB 1/15/17

### 30-OR-MORE PASS COMPLETIONS BY A PLAYER

By Cowboys - Dak Prescott, 30, at Den, 9/17/17 Playoffs - Troy Aikman, 30, at SF, 1/15/95 By Opponents - Eli Manning, 31, at NYG, 12/10/17 Playoffs - Jim Kelly, 31, vs. Buf, 1/30/94, SB XXVIII

#### 4 TOUCHDOWN PASSES BY A PLAYER

By Cowboys - Tony Romo, 4, vs. Ind, 12/21/14
Playoffs - Troy Aikman, vs. Buf, 1/31/93, SB XXVII
By Opponents - Matt Flynn, 4, vs. GB, 12/15/13
Playoffs - Brett Favre, at Min, 1/17/10

#### -- RUSHING --

#### 200-OR-MORE NET YARDS RUSHING

By Cowboys - 265, at SF, 10/22/17 Playoffs - 255, vs. Min, 12/28/96 By Opponents - 215, vs. Phi, 11/19/17 Playoffs - 269, LARams, 1/4/86

**300-OR-MORE NET YARDS RUSHING**By Cowboys - 354, at Bal, 12/6/81
Playoffs - 338, vs. LARams, 12/28/80 By Opponents - 306, vs. Phi, 9/3/00 Playoffs - Has never happened

#### 100 YARDS RUSHING BY A PLAYER

By Cowboys - Alfred Morris, 127, vs. Was, 11/30/17 Playoffs - Ezekiel Elliott, 125, vs. GB 1/15/17 By Opponents - Aaron Jones, 125, vs. GB, 10/8/17 Playoffs - Eddie Lacy, 101, at GB, 1/11/15

#### 200 YARDS RUSHING BY A PLAYER

By Cowboys - DeMarco Murray, 253, vs StL, 10/23/11 Playoffs - Has never happened By Opponents - Alfred Morris, 200, at Wash, 12/30/12 Playoffs - Eric Dickerson, 248, at LARams, 1/4/86

#### **TWO 100-YARD RUSHERS**

By Cowboys - Emmitt Smith, 122, Chris Warren, 104, at Was, 10/4/98 Playoffs - Has never happened By Opponents - Le'Ron McClain, 139, Willis McGahee, 108, vs. Bal, 12/20/08 Playoffs - Has never happened

## 3 TOUCHDOWNS RUSHING BY A PLAYER

By Cowboys - Joseph Randle (37,1,1), vs. Atl, 9/27/15 Playoffs - Emmitt Smith (1, 5, 16), vs. GB, 1/14/96 By Opponents - Devonta Freeman (3, 2, 7), vs. Atl, 9/27/15 Playoffs - Larry Schreiber (1, 1, 1), at SF, 12/23/72

#### 3 DIFFERENT PLAYERS WITH A RUSHING TOUCHDOWN

By Cowboys - Lance Dunbar, Dak Prescott, Alfred Morris, vs. Chi, 9/25/16 Playoffs-Tony Dorsett, James Jones, Timmy Newsome, Ron Springs, vs. TB, 1/2/82 By Opponents - Mark Ingram, Darren Sproles, Pierre Thomas, at NO, 11/10/13 Playoffs - Has never happened

#### -- RECEIVING --

#### 10-OR-MORE RECEPTIONS BY A PLAYER

By Cowboys - Jason Witten, 10, at Den, 9/17/17
Playoffs - Jason Witten, 10, at Min, 1/17/10
By Opponents - Keenan Allen, 11, vs. LAC, 11/23/17
Playoffs - Andre Hastings, 10, vs. Pit, 1/28/96, SB XXX

#### 100 YARDS RECEIVING BY A PLAYER

By Cowboys - Rod Smith, 113, at NYG, 12/10/17
Playoffs - Dez Bryant, 132, vs. GB 1/15/17
By Opponents - Jamison Crowder, 123, at Was, 10/30/17
Playoffs - Jared Cook, 104, vs. GB 1/15/17

## 150 YARDS RECEIVING BY A PLAYER

By Cowboys - Terrance Williams, 173, vs. Wash, 1/3/16 Playoffs - Raghib Ismail, 163, at Min, 1/9/00 By Opponents - Keenan Allen, 172, vs. LAC, 11/23/17 Playoffs - Andre Reed, 152, vs. Buf, 1/31/93, SB XXVII

#### **TWO 100-YARD RECEIVERS**

By Cowboys-Cole Beasley, 112, Dez Bryant, 104, vs. Phi 11/8/15 Playoffs - Michael Irvin, 111, Alvin Harper, 108, Jay Novacek, 104, vs. GB, 1/8/95 By Opponents - Victor Cruz, 118, Hakeem Nicks, 114, Rueben Randle, 101, vs. N.Y. Giants, 9/8/13 Playoffs - DaVonte Adams, 117; Randall Cobb, 116, at GB, 1/11/15

#### 3 TOUCHDOWN CATCHES BY A PLAYER

By Cowboys - Dez Bryant (4, 26, 25), at Phi, 12/14/14 Playoffs - Preston Pearson (18, 15, 19), at LA Rams, 1/14/76
By Opponents - Victor Cruz (70, 18, 10), vs. N.Y. Giants, 9/8/13
Playoffs - Sidney Rice, (47, 16, 45), at Min, 1/17/10

#### 100-YARD RUSHER AND 100-YARD RECEIVER IN A GAME

By Cowboys - Ezekiel Elliott, 114, Dez Bryant, 116, at Pit, 11/13/16 Playoffs - Ezekiel Elliott, 125, Dez Bryant, 132, vs. GB 1/15/17 By Opponents - Alfred Morris, 100, Jamison Crowder, 109, vs. Wash, 1/3/16 Playoffs - Eddie Lacy, 101, DaVonte Adams, 117, Randall Cobb, 116, at GB, 1/11/15

100-YARD RUSHER, 100-YARD RECEIVER, 300-YARD PASSER
By Cowboys - Ezekiel Elliott, 114, Dez Bryant, 116, Dak Prescott, 319, at Pit, 11/13/16
Playoffs - Ezekiel Elliott, 125, Dez Bryant, 132, Dak Prescott, 203, vs. GB 1/15/17
By Opponents - Matt Forte, 102, Brandon Marshall, 100, Josh McCown, 348, at Chi, 12/9/13
Playoffs - Eddie Lacy, 101, DaVonte Adams, 117, Randall Cobb, 116, Aaron
Rodgers, 316, at GB, 1/11/15

#### -- TOUCHDOWNS --

3 TOUCHDOWNS BY A PLAYER
By Cowboys - Ezekiel Elliott (2 rush, 1 rec) at SF, 10/22/17 Playoffs - Emmitt Smith (3 rush), vs. GB, 1/14/96 By Opponents - Devonta Freeman (3 rush), vs. Atl, 9/27/15 Playoffs - Sidney Rice (3 rec.), at Min, 1/17/10

#### 4 TOUCHDOWNS BY A PLAYER

By Cowboys - Terrell Owens (4 rec.), vs. Was, 11/18/07 Playoffs - Has never happened

By Opponents - Sterling Sharpe (4 rec.), vs. GB, 11/24/94 Playoffs - Has never happened

#### ONE RUSHING AND ONE RECEIVING TOUCHDOWN BY A PLAYER

By Cowboys - Rod Smith (1 rush, 1 rec.), at NYG, 12/10/17 Playoffs - Emmitt Smith (1 rush, 1 rec.), vs. SF, 1/23/94 By Opponents -C.J. Anderson (1 rush, 1 rec.), at Den, 9/17/17 Playoffs - James Lofton (1 rush, 1 rec.) at GB, 1/16/83

#### ONE RUSH, ONE REC. AND ONE PASS TOUCHDOWN BY A PLAYER

By Cowboys - Dan Reeves (1 rush, 1 rec., 1 pass), vs. Phi, 12/10/67 Playoffs - Has never happened By Opponents - Has never happened

Playoffs - Has never happened

#### -- TURNOVERS --

## 2 INTERCEPTIONS BY A PLAYER

By Cowboys - Jeff Heath, at TB, 11/15/15 Playoffs - Larry Brown, vs. Pit, 1/28/96 By Opponents - Sean Smith, at Oak, 12/17/17 Playoffs - Aeneas Williams, vs. Ari, 1/2/99

## 3 INTERCEPTIONS BY A PLAYER

By Cowboys - Terence Newman, at Was, 12/14/03 Playoffs - Dennis Thurman, vs. GB, 1/16/83 By Opponents - Adrian Wilson, at Ari, 10/20/02 Playoffs - Has never happened

#### **NO TURNOVERS**

By Cowboys - Dal 30, NYG 10, 12/10/17 Playoffs - Dal 27, Pit 17, 1/28/96, SB XXX By Opponents - Dal 6, LAC 28, 11/23/17 Playoffs - Dal 3, at Min 34, 1/17/10

#### **3-PLUS TAKEAWAYS**

By Cowboys - Dal 38, Was 14, 11/30/17 (four)
Playoffs - Dal 24, vs. Det 20, 1/4/15 (three)
By Opponents - Dal 9, vs. Phi 37, 11/19/17 (four)
Playoffs - Dal 3, at Min 34, 1/17/10 (three)

#### -- DEFENSE --

#### **HELD OPPONENT UNDER 200 YARDS TOTAL OFFENSE**

By Cowboys - 166, vs. TB, 9/23/12 Playoffs - 178, vs. Phi, 1/10/93 By Opponents - 195, at Phi, 1/1/17 Playoffs - 153, vs. Min, 12/30/73

#### **HELD OPPONENT UNDER 300 YARDS TOTAL OFFENSE**

By Cowboys - 285, at Was, 10/30/17 Playoffs - 230, vs. N.Y. Giants, 1/13/08 By Opponents - 293, at Oak, 12/17/17 Playoffs - 248, at Min, 1/17/10

#### -- PASSING DEFENSE --

### **HELD OPPONENT UNDER 100 YARDS PASSING**

By Cowboys - 87, at Was., 12/30/12 Playoffs - 47, at LA Rams, 1/4/86 By Opponents - 93, vs. Was, 11/30/17 Playoffs - 63, vs. Min, 12/30/73

## **HELD OPPONENT UNDER 150 YARDS PASSING**

By Cowboys - 140, at Mia, 11/22/15 Playoffs - 140, vs. N.Y. Giants, 1/13/08 By Opponents - 112, vs Phi, 11/19/17 Playoffs - 132, at Car, 1/3/04

### -- RUSHING DEFENSE --

#### **HELD OPPONENT UNDER 50 YARDS RUSHING**

By Cowboys - 49, at Was, 10/30/17 Playoffs - 48, vs. GB, 1/14/96 By Opponents - 40, at Den, 9/17/17 Playoffs - Has never happened

#### **HELD OPPONENT UNDER 100 YARDS RUSHING**

By Cowboys - 56, vs. Was 11/30/17 Playoffs - 87, vs. GB 1/15/17 By Opponents - 79, vs. LAC, 11/23/17 Playoffs - 73, vs. Det 1/4/15

#### --SACKS--

#### **FIVE-OR-MORE SACKS**

By Cowboys - 5, at SF, 10/22/17 Playoffs - 5, vs. Phi, 1/7/96 By Opponents - 8, at ATL, 11/12/17 Playoffs - 6, vs. Det 1/4/15

#### **MULTIPLE SACK GAME BY A PLAYER**

By Cowboys - DeMarcus Lawrence, 2.0, vs. Was 11/30/17 Playoffs - DeMarcus Ware, 2.0, vs. Phi, 1/9/10 By Opponents - Khalil Mack, 2.0, at Oak, 12/17/17 Playoffs - Ndamukong Suh, 2.0, vs. Det, 1/4/15

#### INTERCEPTION RETURNED FOR A TOUCHDOWN

By Cowboys - Byron Jones, 21 yards, at Was, 10/30/17 Playoffs - George Teague, 29 yards, vs. Min, 12/28/96 By Opponents - D. King, 90 yards, vs. LAC, 11/23/17 Playoffs - Eric Davis, 44 yards, at SF, 1/15/95

#### **FUMBLE RETURNED FOR A TOUCHDOWN**

By Cowboys - Anthony Spencer, 5 yards, at Was, 12/28/14 Playoffs - James Was, 46 yards, vs. Buf, 1/30/94, SB XXVIII By Opponents - Nigel Bradham, 37 yards, vs. Phi, 11/19/17 Playoffs - Hugh Green, 60 yards, TB, 1/9/83

## -- SPECIAL TEAMS --

#### PUNT RETURNED FOR A TOUCHDOWN

By Cowboys - Ryan Switzer, 83 yards, vs. Was, 11/30/17 Playoffs - Golden Richards, 63 yards, vs. Min, 12/30/73 By Opponents - Damaris Johnson, 98 yards, vs. Phi, 12/2/12 Playoffs - Has never happened

#### KICKOFF RETURNED FOR A TOUCHDOWN

By Cowboys - Felix Jones, 98 yards, vs. Phi, 9/15/08 Playoffs - Miles Austin, 93 yards, at Sea, 1/6/07 By Opponents - Dwayne Harris, 100 yards, at NYG, 10/25/15 Playoffs - Vic Was, 97 yards, at SF, 12/23/72

#### **PUNT BLOCKED**

By Cowboys - Danny McCray, at Phi, 9/20/15 Playoffs - Darrick Brownlow, at Chi, 12/29/91 By Opponents - Steven Means, at Phi, 1/1/17 Playoffs - Bernardo Harris, vs. GB, 1/14/96

#### PUNT BLOCKED FOR A TOUCHDOWN

By Cowboys - Danny McCray, at Phi, (Kyle Wilber 26 yards), 9/20/15 Playoffs - Has never happened

By Opponents - Doug Baldwin, at Sea, (Mike Morgan, 25 yards), 10/12/14 Playoffs - Has never happened

#### **PUNT BLOCKED FOR A SAFETY**

By Cowboys - Carlos Polk punt blocked out of the end zone, vs. SF, 11/23/08 Playoffs - Has never happened By Opponents - Ron McGovern, at KC, 10/22/89 Playoffs - Reggie Harrison, vs. Pit, 1/18/76, SB X

#### FIELD GOAL BLOCKED

By Cowboys - Tyrone Crawford, at Was, 10/30/17 Playoffs - Aaron Mitchell, at Phi, 1/11/81 By Opponents - Chris Clemons, at Jax, 11/9/14 Playoffs - Datone Jones, at GB, 1/11/15

#### **BLOCKED FIELD GOAL RETURNED FOR A TOUCHDOWN**

By Cowboys - Patrick Watkins, vs. Min, 68 yards, (Chris Canty blk), 10/21/07 Playoffs - Has never happened By Opponents - William White, at Det, 55 yards, (Marc Spindler blk), 10/27/91 Playoffs - Has never happened

#### PAT KICK MISSED

By Cowboys - Dan Bailey, at NYG, 12/10/17
Playoffs - Lin Elliott, at SF, 1/17/93
By Opponents - Nick Novak, Drew Kaser (two) vs. LAC, 11/23/17
Playoffs - Jan Stenerud, vs. GB, 1/16/83

#### PAT KICK BLOCKED

By Cowboys - Barry Church, at Chi, 12/4/14 Playoffs - Rod Hill, vs. GB, 1/16/83 By Opponents - Barry Cofield, at NYG, 11/14/10 Playoffs - Carl Eller, vs. Min, 1/1/78

## **ONSIDE KICK ATTEMPTED**

By Cowboys - at Was, 9/18/16 By Opponents - at Min, 12/1/16

#### **ONSIDE KICK SUCCESSFUL**

By Cowboys - at Was, 12/28/14, Barry Church recovered By Opponents - at Chi, 12/4/14, Dante Rosario recovered

#### -- SCORING --

#### SAFETY SCORED

By Cowboys - Alfred Morris tackled in end zone, vs. Wash, 1/3/16 Playoffs - Snap over Rohn Stark's head out of end zone, at Car, 1/5/97 By Opponents - Wilber holding in end zone (punt), at Jac, 11/9/14 Playoffs - Reggie Harrison punt blocked out of end zone, vs. Pit 1/18/76, SB X

#### TWO POINT ATTEMPT MADE

By Cowboys - Darren McFadden pass from Matt Cassel, vs. Car, 11/26/15 Playoffs - Dak Prescott rush, vs. GB 1/15/17 By Opponents - T. Burton pass from Carson Wentz, vs. Phi, 11/19/17

Playoffs - Cris Carter pass from Brad Johnson, vs. Min, 12/28/96

#### TWO POINT ATTEMPT FAILED

By Cowboys - Dak Prescott pass incomplete, vs. LAC, 11/23/17 Playoffs - Troy Aikman pass incomplete, at Car, 1/5/97 By Opponents - Carson Wentz pass incomplete, vs. Phi, 11/19/17 Playoffs - Aaron Rodgers pass incomplete, at GB, 1/11/15

#### **50 POINTS SCORED**

By Cowboys - Dal 51, vs. Sea, 7, 11/27/80 Playoffs - Dal 52, Buf 17, 1/30/92, SB XXVII By Opponents - Den 51, vs. Dal, 48, 10/6/13 Playoffs - Has never happened

#### **40 POINTS SCORED**

By Cowboys - Dal 40, SF 10, 10/22/17 Playoffs - Dal 40, vs. Min 15, 12/28/96 By Opponents - at Den 42, Dal, 17, 9/17/17 Playoffs - Has never happened

#### **WON BY 20-OR-MORE POINTS**

By Cowboys - Dal 30, NYG 10, 12/10/17 Playoffs - at Dal 34, Phi 14, 1/9/10 By Opponents - Dal 6, LAC 28, 11/23/17 Playoffs - Dal 3, at Min 34, 1/17/10

#### SCORED 20-OR-MORE POINTS IN A QUARTER

By Cowboys - 20 points, 4th quarter, at NYG, 12/10/17 Playoffs - 27 points, 2nd quarter, vs. Phi, 1/9/10 By Opponents - 20 points, 4th quarter, vs. GB, 10/8/17 Playoffs - 21 points, 1st quarter, at SF, 1/15/95

### SCORED 20-OR-MORE POINTS IN A HALF

By Cowboys - 20 points, 2nd half, at NYG 12/10/17 Playoffs - 27 points, 1st half, vs. Phi, 1/9/10 By Opponents - 25 points, 2nd half, vs. LAC 11/23/17 Playoffs - 21 points, 1st half, vs. GB 1/15/17

### **TOUCHDOWN DRIVE OF 10-OR-MORE PLAYS**

By Cowboys - 11 plays at Oak, 12/17/17
Playoffs - 11 plays, vs. GB 1/15/17
By Opponents - 11 plays, 10 plays, at Oak, 12/17/17
Playoffs - 13 plays, vs. GB 1/15/17

#### TOUCHDOWN DRIVE OF 80-OR-MORE YARDS

By Cowboys - 80 yards, at Oak, 12/17/17
Playoffs - 80 yards, vs. GB 1/15/17
By Opponents - 95 yards, at Oak, 12/17/17
Playoffs - 90 yards, vs. GB 1/15/17

#### **TOUCHDOWN DRIVE OF FIVE-OR-MORE MINUTES**

By Cowboys - 5:29 at Oak 12/17/17 Playoffs - 5:06, vs. GB 1/15/17 By Opponents - 6:57, 5:10, at Oak 12/17/17 Playoffs - 5:24, vs. GB 1/15/17

#### **TOUCHDOWNS SCORED BY OFFENSE AND DEFENSE**

By Cowboys - 2 offense, 1 defense at Was, 10/30/17 Playoffs - 3 offense, 1 defense, at Min, 12/28/96 By Opponents - 3 offense, 1 defense, vs. LAC, 11/23/17 Playoffs - 4 offense, 1 defense, at SF, 1/15/95

#### TOUCHDOWNS SCORED BY OFFENSE, DEFENSE AND SPECIAL TEAMS

By Cowboys - 2 offense, 1 defense, 1 special teams, at Phi, 11/11/12 Playoffs - Has never happened

By Opponents - 1 offense, 1 defense, 1 special teams, at NYG, 10/25/15 Playoffs - Has never happened

## HELD OPPONENT WITHOUT A TOUCHDOWN

By Cowboys - Dal 19, vs. NYG 3, 9/10/17 Playoffs - Dal 38, vs. TB 0, 1/2/82 By Opponents - Dal 9, vs. Phi 37, 11/19/17 Playoffs - Dal 3, at Min 34, 1/17/10

#### **SHUTOUT AN OPPONENT**

By Cowboys - Dal 24, vs. Phi 0, 1/3/10 Playoffs - Dal 38, vs. TB 0, 1/2/82 By Opponents - Dal 0, at NE 12, 11/16/03 Playoffs - at LARams 20, Dal 0, 1/4/86

#### WON IN OVERTIME

By Cowboys - at Dal 29, Phi 23, 10/30/16 Playoffs - Has never happened By Opponents - Dal 27, Phi 33 OT, 11/8/15 Playoffs - Has never happened

#### SCORED A TOUCHDOWN ON FIRST DRIVE OF THE FIRST HALF

By Cowboys - at Dal 31, GB 35, 10/8/17 Playoffs - at Dal 40, Min 15, 12/28/96 By Opponents - Dal 9, vs. Phi 37, 11/19/17 Playoffs - at Dal 31, GB 34, 1/15/17

#### SCORED A TOUCHDOWN ON FIRST DRIVE OF THE SECOND HALF

By Cowboys - at Dal 28, KC 17, 11/5/17 Playoffs - Dal 28, at SF 38, 1/15/95 By Opponents - Dal 6, LAC 28, 11/23/17 Playoffs - at Dal 31, GB 34, 1/15/17

#### SCORED A TOUCHDOWN ON FIRST DRIVE OF BOTH HALVES

By Cowboys - at Dal 42, Det 21, 12/26/16
Playoffs - Dal 34, vs. Phil 10, 1/10/93
By Opponents - Dal 20, vs. Oak 17, 12/17/17
Playoffs - at Dal 31, GB 34, 1/15/17

#### SCORED A TD AND/OR FG ON FIRST DRIVE OF EITHER HALF

By Cowboys - Dal 30, at GB, 16, 10/16/16 - Td 1st, FG 2nd Playoffs - Dal 30, Buf 13, 1/30/94 - FG 1st, TD 2nd (SB XXVIII) By Opponents - Dal 9, Phi 37, 11/19/17 - TD 1st, TD 2nd Playoffs - Dal 20, at Sea 21, 1/6/07 - FG 1st, TD 2nd

## 14 GAME STATISTICAL COMPARISON 2017/2016

bold indicates Cowboys improvement

COWBOYS OFFENSE	2017	2016	Difference
Wins	8	12	-4
Losses	6	2	4
Points Scored	336	366	-30
Touchdowns	41	42	-1
Field Goals Made	18	25	-7
Field Goals Attempted	22	30	-8
Field Goal Percentage	81.8%	83.3%	-1.5%
Third Down Efficiency	43.4%	42.0%	1.4%
Net Yards per Game	337.7	389.8	-52.1
NFL Rank Net Yds. per Game	15	5	10
Average Plays per Game	62.4	64.6	-2.2
Average Yards per Play	5.4	6.0	-0.6
Rushing Yards per Game	136.6	154.5	-17.9
NFL Rank Rush Yds. per Game	3	2	1
Average Yards per Rush	4.6	4.8	-0.3
Rushing Attempts per Game	29.9	32.0	-2.1
Rushing Touchdowns	18	22	-4
Net Passing Yards per Game	201.1	235.3	-34.2
NFL Rank Net Pass Yds. per Game	24	20	4
Yards per Pass Attempt	6.91	7.91	-1.00
Passing Attempts	429	433	-4
Passing Completions	271	293	-22
Completion Percentage	63.2%	67.7%	-4.5%
Passing Touchdowns	21	20	1
Interceptions Thrown	11	4	7
Sacks Allowed	27	24	3
Fumbles	9	21	-12
Fumbles Lost	7	9	-2
Penalties	83	92	-9
Penalty Yards	800	797	3
Gross Punting Average	43.8	45.5	-1.7
Net Punting Average	41.7	40.6	1.1
Punt Return Average	9.2	7.4	1.8
Kickoff Return Average	25.5	20.7	4.8
COWBOYS DEFENSE/OPPONENT	2017	2016	Difference

COWBOYS DEFENSE/OPPONENT	2017	2016	Difference
Points Allowed	311	258	53
Total Touchdowns Allowed	37	28	9
Field Goals Made	19	23	-4
Field Goals Attempted	25	28	-3
Field Goal Percentage	76.0%	82.1%	-6.1%
Third Down Efficiency	44.7%	38.6%	6.1%
Net Yards per Game	338.1	345.6	-7.4
NFL Rank Net Yds. per Game	18	13	5
Average Plays per Game	63.6	61.7	1.9
Average Yards per Play	5.3	5.6	-0.3
Rushing Yards per Game	108.4	80.9	27.6
NFL Rank Rush Yds. per Game	12	1	11
Average Yards per Rush	4.3	3.9	0.4
Rushing Attempts per Game	25.4	20.7	4.6
Rushing Touchdowns Allowed	7	5	2
Net Passing Yards per Game	229.7	264.7	-35.0
NFL Rank Net Pass Yds. per Game	18	28	-10
Yards per Pass Attempt	6.90	7.12	-0.21
Passing Attempts	504	544	-40
Passing Completions	334	372	-38
Completion Percentage	66.3%	68.4%	-2.1%
Passing Touchdowns Allowed	26	23	3
Interceptions	9	8	1
Sacks	32	30	2
Fumbles Caused	22	26	-4
Fumbles Recovered	10	10	0
Penalties	89	81	8
Penalty Yards	689	661	28
Gross Punting Average	45.1	42.8	2.3
Net Punting Average	39.2	38.4	8.0
Punt Return Average	9.2	8.0	1.2
Kickoff Return Average	21.8	22.3	-0.5

# **2017 Top Game Performances**

# LONGEST DRIVE

Most Plays (Dallas): Most Plays (Opponent):	17 vs. Green Bay Packers (10/8) 17 at N. Y. Giants (12/10)	79 yards, 8:43 62 yards, 9:24
Most Yards (Dallas):	88 at N. Y. Giants (12/10) 92 vs. L.A. Chargers (11/23)	3 plays, 0:25 8 plays, 3:59

Most Time (Dallas):8:43 vs. Green Bay Packers (10/8)17 plays, 79 yardsMost Time (Opponent):9:44 vs. N.Y. Giants (9/10)16 plays, 68 yards

## LONGEST TOUCHDOWN DRIVE

Most Plays (Dallas): 17 vs. Green Bay Packers (10/8) Most Plays (Opponent): 15 at Denver Broncos (9/17)	79 yards, 8:43 75 yards, 7:04
Most Yards (Dallas):	3 plays, 0:25 8 plays, 3:59
Most Time (Dallas): 8:43 vs. Green Bay Packers (10/8) Most Time (Opponent): 7:43 vs. Green Bay Packers (10/8)	17 plays, 79 yard 14 plays, 88 yard

## LONGEST FIELD GOAL DRIVE

Most Plays (Dallas):	73 yards, 7:46 62 yards, 9:24
Most Yards (Dallas):	16 plays, 7:46 11 plays, 4:26
Most Time (Dallas):	16 plays, 73 yar 16 plays, 68 yar

# **SHORTEST TOUCHDOWN DRIVE**

Fewest Plays (Dallas):	72 yards, 0:14 23 yards, 0:14 63 yards, 0:13
Fewest Yards (Dallas):	2 plays, 0:39 2 plays, 0:14
Fewest Time (Dallas):	1 play, 72 yards 2 plays, 63 yards

## **SHORTEST FIELD GOAL DRIVE**

Fewest Plays (Dallas): 4 vs. Philadelphia (11/19) Fewest Plays (Opponent): 4 vs. L.A. Rams (10/1) 4 at Washington (10/29) 4 at Oakland (12/17)	7 yards, 1:38 4 yards, 1:19 9 yards, 1:39 1 yard, 1:00
Fewest Yards (Dallas):7 vs. Philadelphia (11/19) Fewest Yards (Opponents):1 at Oakland (12/17)	4 plays, 1:38 4 plays, 1:00
Fewest Time (Dallas): 1:14 vs. N.Y. Giants (9/10) Fewest Time (Opponent): 1:00 at Oakland (12/17)	7 plays, 51 yards 4 plays, 1 yard

## LONGEST PLAYS FROM SCRIMMAGE

Rushing (Dallas):

70.....A. Morris vs. L.A. Rams (10/1) 45.....R. Smith at San Francisco (10/22)

30 .... E. Elliott at Arizona (9/25)

25 ..... E. Elliott vs. Green Bay (10/8)

25 ..... E. Elliott at San Francisco (10/22)

Rushing (Opponent):
71 ..... J. Ajayi vs. Philadelphia (11/19)
32 ..... D. Carr at Oakland (12/17)

30 .....L. Blount vs. Philadelphia (11/19) 28.....C. Anderson at Denver (9/17)

23 ..... C. Anderson at Denver (9/17)

Pass Plays (Dallas):
81 .... D. Prescott-to-R. Smith at N.Y. Giants (12/10)
72 .... D. Prescott-to-E. Elliott at San Francisco (10/22)
56 .... D. Prescott-to-T. Williams vs. Kansas City (11/5)
54 .... D. Prescott-to-C. Beasley at N.Y. Giants (12/10)
53 .... D. Prescott-to-B. Butler at Arizona (9/25)

Pass Plays (Opponent):
56 .... A. Smith-to-T. Hill vs. Kansas City (11/5)
53 .... J. Goff-to-T. Gurley vs. L.A. Rams (10/1)
48 .... C. Beathard-to-M. Goodwin at San Francisco (10/22)

46.....P. Rivers-to-T. Benjamin vs. L.A. Chargers (11/23) 42.....P. Rivers-to-K. Allen vs. L.A. Chargers (11/23)

## RUSHING

Yards (Dallas): 150 .... E. Elliott at Washington (10/29) 147 .... E. Elliott at San Francisco (10/22) 127 .... A. Morris vs. Washington (11/30)

Yards (Opponent):

125 ..... T. Gurley vs. L.A. Rams (10/1) 121 ..... T. Gurley vs. L.A. Rams (10/1) 118 ..... C. Anderson at Denver (9/17)

Carries (Dallas):

33 .... E. Elliott at Washington (10/29)
29 .... E. Elliott vs. Green Bay (10/8)
27 .... Twice, last A. Morris vs. Washington (11/30)

Carries (Opponent):
25 .... C. Anderson at Denver (9/17)
23 .... T. Gurley vs. L.A. Rams (10/1)
21 .... M. Gordon vs. L.A. Chargers (11/23)

Average - min. 10 attempts (Dallas):
5.7 .... E. Elliott at San Francisco (10/22)
5.4 .... A. Morris vs. Philadelphia (11/19)
4.8 .... A. Morris at Atlanta (11/12)

Average - min. 10 attempts (Opponent): 6.6.....A. Jones vs. Green Bay (10/8) 5.3.....T. Gurley vs. L.A. Rams (10/1)

4.9 ..... Twice, last W. Gallman at N.Y. Giants (12/10)

## RECEIVING

Yards (Dallas):
141 ..... T. Williams vs. Kansas City (11/5)
113 ..... R. Smith at N.Y. Giants (12/10)
98 ..... D. Bryant vs. L.A. Rams (10/1)

Yards (Opponent): 172 .... K. Allen vs. L.A. Chargers (11/23) 149 .... L. Fitzgerald at Arizona (9/25)

123 ..... J. Crowder at Washington (10/29)

Receptions (Dallas):
10.....J. Witten at Denver (9/17)
9.....T. Williams vs. Kansas City (11/5)
8.....Twice, last D. Bryant vs. Philadelphia (11/19)

Receptions (Opponent):

13 .... L. Fitzgerald at Arizona (9/25) 11 .... K. Allen vs. L.A. Chargers (11/23) 9 ..... Twice, last J. Crowder at Washington (10/29)

## **PASSING**

Yards (Dallas):

332 .... D. Prescott at N.Y. Giants (12/10), 20-of-30, 3 TD,0 INT 268 .... D. Prescott vs. N.Y. Giants (9/10), 24-of-39, 1 TD, 0 INT 252 .... D. Prescott vs. L.A. Rams (10/1), 20-of-36, 3 TD, 1 INT

Yards (Opponent):

434 ..... P. Rivers vs. L.A. Chargers (11/23), 27-of-33, 3 TD, 0 INT 325 ..... C. Palmer at Arizona (9/25), 29-of-48, 2 TD, 0 INT 263 ..... K. Cousins at Washington (10/29), 26-of-39, 1 TD, 1 INT

Attempts (Dallas):
50.....D. Prescott at Denver (9/17), 30 com, 238 yds, 2 TD, 2 INT 39.....D. Prescott vs. N.Y. Giants (9/10), 24 com, 268 yds, 1 TD, 0 INT 36....D. Prescott vs. L.A. Rams (10/1), 20 com, 252 yds, 3 TD, 1 INT

36 ..... D. Prescott vs. Green Bay (10/8), 25 com, 251 yds, 3 TD, 1 INT

Attempts (Opponent):

48 .... C. Palmer at Arizona (9/25), 29 com, 325 yds, 2 TD, 0 INT 46 .... E. Manning at N.Y. Giants (12/10), 31 com, 228 yds, 1 TD, 2 INT 39 .... K. Cousins at Washington (10/29), 26 com, 263 yds, 1 TD, 1 INT

Completions (Dallas):

30.... D. Prescott at Denver (9/17), 50 att, 238 yds, 2 TD, 2 INT 25..... D. Prescott vs. Green Bay (10/8), 36 att, 251 yds, 3 TD, 1 INT 24..... D. Prescott vs. N.Y. Giants (9/10), 39 att, 268 yds, 1 TD, 0 INT

Completions (Opponent):
31 .....E. Manning at N.Y. Giants (12/10), 46 att, 228 yds, 1 TD, 2 INT 29 .....C. Palmer at Arizona (9/25), 48 att, 325 yds, 2 TD, 0 INT 29 .....E. Manning vs. N.Y. Giants (9/10), 38 att, 220 yds, 0 TD, 1 INT

## RETURNS

Long Kickoff Returns (Dallas):
61 .... R. Switzer vs. Philadelphia (11/19)
33 .... R. Switzer vs. L.A. Chargers (11/23)
32 .... R. Switzer vs. Philadelphia (11/19)

Long Kickoff Returns (Opponents): 66.....P. Cooper vs. L.A. Rams (10/1) 44.....C. Patterson at Oakland (12/17)

30 ..... D. Thomas vs. Kansas City (11/5)

Long Punt Returns (Dallas):
83 ..... R. Switzer vs. Washington (11/30)
21 ..... R. Switzer at Arizona (9/25)

Long Punt Returns (Opponents): 20.....1. McKenzie at Denver (9/17) 10.....T. Taylor at San Francisco (10/22)

## **SPECIAL TEAMS TACKLES**

3.....B. Jones vs. L.A. Rams (10/1) 3.....K. Wilber vs. Washington (11/30) 3....B. Jones at N.Y. Giants (12/10) 2.....14 times, last D. Wilson at Oakland (12/17)

## **TACKLES**

20 ..... S. Lee at N.Y. Giants (12/10)

20....5. Lee at N.Y. Giants (12/10)
15....A. Hitchens vs. Washington (11/30)
14....J. Smith at Denver (9/17)
14....A. Hitchens at N.Y. Giants (12/10)
13....J. Smith vs. L.A. Rams (10/1)

11 ..... S. Lee at Denver (9/17)

11 ..... S. Lee at Arizona (9/25)

## **SACKS**

3.0 .... D. Lawrence at Arizona (9/25)

2.0 .... D. Lawrence vs. N.Y. Giants (9/20) 2.0 .... M. Collins at Arizona (9/25) 2.0 .... D. Irving vs. Green Bay (10/8) 2.0 .... D. Irving at Washington (10/29) 2.0 .... D. Lawrence vs. Washington (11/30)

## **GAME-BY-GAME TACKLE LEADERS**

(based on coaches film)

vs. N.Y. Giants (9/10) 10 - S. Lee	9 - J. Smith	6 - N. Carroll	5 - J. Heath	4 - C. Awuzie; D. Wilson
at Denver (9/17)14 - J. Smith	11 - S. Lee	7 - A. Brown	5 - J. Heath	5 - D. Lawrence
at Arizona (9/25) 11 - S. Lee	9 - J. Smith	6 - J. Lewis	5 - J. Heath	4 - B. Price; O. Scandrick
vs. LA Rams (10/1)13 - J. Smith	8 - J. Heath	6 - B. Jones	5 - A. Brown, D. Mo	oore, D. Wilson
vs. Green Bay (10/8) 9 - J. Smith	8 - A. Hitchens	8 - J. Lewis	6 - B. Jones	5 - J. Heath
at San Francisco (10/22) 9 - J. Heath	8 - S. Lee	7 - J. Smith	6 - A. Brown	6 - B. Jones
at Washington (10/29)	7 - O. Scandrick	4 - A. Brown	4 - A. Hitchens	4 - X. Woods
vs. Kansas City (11/5) 14 - S. Lee	7 - A. Hitchens	6 - B. Jones	6 - O. Scandrick	5 - D. Wilson
at Atlanta (11/12) 12 - A. Hitchens	8 - B. Jones	6 - J. Heath	5 - O. Scandrick	5 - D. Lawrence
vs. Philadelphia (11/19) 5 - A. Hitchens	5 - D. Lawrence	5 - X. Woods	5 - B. Jones	4 - J. Smith;T. Charlton
vs. LA Chargers (11/23) 9 - A. Hitchens	7 - J. Heath	6 - J. Durant	6 - B. Jones	6 - J. Smith
vs. Washington (11/30) 15 - A. Hitchens	9 - J. Smith	7 - K. Frazier	5 - J. Heath	4 - T. Crawford, B. Jones, X Woods
at N.Y. Giants (12/10) 20 - S. Lee	14 - A. Hitchens	9 - J. Heath	7 - B. Jones	6 - J. Smith
at Oakland (10/17)	7 - K. Frazier	7 - J. Heath	7 - J. Lewis	6 - C. Awuzie; A. Hitchens; X. Woods
vs. Seattle (12/24)				. ,
at Philadelphia (12/31)				

# **GAME-BY-GAME SPECIAL TEAMS TACKLE LEADERS**

(based on coaches film)

			•		
/s. N.Y. Giants (9/10)2 - K. Frazier	2- B. Jones	1 - J. Heath	1 - K. Smith		
at Denver (9/17)2 - K. Frazier	2 - K. Wilber	1 - J. Heath	1 - R. Smith		
at Arizona (9/25) 1 - K. Frazier	1 - J. Heath	1 - K. Smith	1 - R. Smith		
/s. LA Rams (10/1)3 - B. Jones	2 - D. Wilson	1 - K. Frazier, J. Ha	nna, L.P. Ladouceur,	K Smith, R. Smith, I	K. Wilber
/s. Green Bay (10/8) 1 - K. Smith					
at San Francisco (10/22) 2 - J. March-Lillard	2K. Wilber	2 - D. Wilson	1 - K. Frazier	1 - X. Woods	
at Washington (10/29) 2 - K. Frazier	1 - A. Brown	1 - B. Jones	1 - J. Lewis	1 - K. Smith	1 - X. Woods
s. Kansas City (11/5)2 - R. Smith	1 - K. Frazier	1 - J. Hanna	1 - B. Jones		
at Atlanta (11/12) 1 - J. Heath					
s. Philadelphia (11/19) 1 - K. Smith					
vs. LA Chargers (11/23) 1 - K. Wilber					
rs. Washington (11/30) 3 - K. Wilber	2 - J. Heath	1 - J. March-Lillard			
at N.Y. Giants (12/10) 3 - B. Jones	2 - J. March-Lillard	2 - K. Smith	1 - J. Heath		
at Oakland (10/17)2 - D. Wilson	1 - A. Brown	1 - K. Smith			
vs. Seattle (12/24)					
at Philadelphia (12/31)					

# **TOP TEAM PERFORMANCES**

Offensive Yards Gained: 501 ... at San Francisco (10/22) 454 ... at N.Y. Giants (12/10) 440 ... vs. L.A. Rams (10/1)

### **Points Scored:**

40...at San Francisco (10/22) 38...vs. Washington (11/30) 33...at Washington (10/29)

### **Net Rush Yards Gained:**

265...at San Francisco (10/22) 189...vs. L.A. Rams (10/1) 182...vs. Washington (11/30)

### Net Pass Yards Gained:

332...at N.Y. Giants (12/10) 263...vs. N.Y. Giants (9/10) 251 ... vs. L.A. Rams (10/1)

Yards-Per-Play: 7.4...at N.Y. Giants (12/10) 7.2... at San Francisco (10/22) 6.8...vs. L.A. Rams (10/1)

<u>Time of Possession:</u> 35:06...vs. Green By (10/8) 34:14...vs. N.Y. Giants (9/10) 33:19...at Washington (10/29)

### <u>Turnovers</u>

0...Six times, last at N.Y. Giants (12/10) 1....at Washington (10/29)

2....Four times, last at Oakland (12/17)

Defensive Yards Allowed: 233...vs. N.Y. Giants (9/10) 280...vs. Washington (11/30) 285...at Washington (10/29)

Points Allowed: 3...vs. N.Y. Giants (9/10) 10...at San Francisco (10/22) 10...at N.Y. Giants (12/10)

Net Rush Yards Allowed: 35...vs. N.Y. Giants (9/10) 49...at Arizona (9/25) 56...vs. Washington (11/30)

### **Net Pass Yards Allowed:**

168...vs. Philadelphia (11/19) 171 ... at Oakland (12/17) 182...vs. Green By (10/8)

### Yards-Per-Play Allowed:

4.4...at Arizona (9/25) 4.4...vs. N.Y. Giants (9/10) 4.4... at N.Y. Giants (12/10)

Time of Possession: 24:54...vs. Green By (10/8) 25:46...vs. N.Y. Giants (9/10) 26:41 ... at Washington (10/29)

### Takeaways:

4...vs. Washington (11/30) 3...at San Francisco (10/22) 3...at Washington (10/29)

# DALLAS COWBOYS 2017 100-YARD RUSHING/RECEIVING AND 300-YARD PASSING GAMES

100-YARD RUSHING GAMES												
COV	VBOYS					OPPONENTS						
Game Playe	r Att.	Yds.	Avg.	Lg	TD	Game Player	Att.	Yds.	Avg.	Lg	TD	
vs. N.Y. Giants (9/10) E. Ellio	ott 24	104	4.3	10	0	vs. N.Y. Giants (9/10)None						
at Denver (9/17) None						at Denver (9/17)C. Ande	rson 25	118	4.7	28	1	
at Arizona (9/25) None						at Arizona (9/25) None						
vs. LA Rams (10/1)None						vs. LA Rams (10/1)T. Gurle	y 23	121	5.3	17	0	
vs. Green Bay (10/8) E. Ellie	ott 29	116	4.0	26	0	vs. Green Bay (10/8) A. Jone	s 19	125	6.6	22	1	
at San Francisco (10/22) E. Ellio	ott 26	147	5.7	25t	2	at San Francisco (10/22) None						
at Washington (10/29) E. Ellie	ott 33	150	4.5	14	2	at Washington (10/29) None						
vs. Kansas City (11/5) None						vs. Kansas City (11/5) None						
at Atlanta (11/12)None						at Atlanta (11/12) None						
vs. Philadelphia (11/19) None						vs. Philadelphia (11/19) None						
vs. LA Chargers (11/23) None						vs. LA Chargers (11/23) None						
vs. Washington (11/30) A. Mo	rris 27	127	4.7	15	1	vs. Washington (11/30)None						
at N.Y. Giants (12/10) None						at N.Y. Giants (12/10) None						
at Oakland (10/17)None						at Oakland (10/17)None						
vs. Seattle (12/24)						vs. Seattle (12/24)						

at Philadelphia (12/31).....

	10	JU-	IAL	ND	IV.	CU	EIVING	GAMES					
	COMBO	/S					OPPONENTS						
Game	Player	Rec.	Yds.	Avg.	Lg	TD	Game	Player	Rec.	Yds.	Avg.	Lg	TD
vs. N.Y. Giants (9/10	0) None						vs. N.Y. Giants	(9/10) None					
at Denver (9/17)	None						at Denver (9/17	7) None					
at Arizona (9/25)	None						at Arizona (9/2	5)L. Fitzgerald	13	149	11.5	37	1
vs. LA Rams (10/1)	None						vs. LA Rams (1	0/1) None					
vs. Green Bay (10/8	3) None						vs. Green Bay	(10/8) None					
at San Francisco (1	0/22) None						at San Francisc	co (10/22) None					
at Washington (10/2	29) None						at Washington	(10/29)J. Crowder	9	123	13.7	41	0
vs. Kansas City (11/	/5) T. Williams	9	141	15.7	56	0	vs. Kansas City	/ (11/5) None					
at Atlanta (11/12)	None						at Atlanta (11/1	2) None					
vs. Philadelphia (11	/19) None						vs. Philadelphia	a (11/19) None					
vs. LA Chargers (11	/23) None						vs. LA Charger	s (11/23) K. Allen	11	172	15.6	42t	1
vs. Washington (11/	/30) None						vs. Washington	ı (11/30) None					
at N.Y. Giants (12/1	0) R. Smith	5	113	22.6	81t	1	at N.Y. Giants (	12/10) None					
at Oakland (10/17).	None						at Oakland (10	/17) None					
vs. Seattle (12/24) .							vs. Seattle (12/	24)					
at Philadelphia (12/	31)						I at Philadelphia	(12/31)					

100-VARD RECEIVING CAMES

300-YARD PASSING GAMES												
COW	BOYS						OPPON	ENTS				
Game Player	Com-Att	Yds	TD	Int R	late	Game	Player	Com-Att	Yds	TD	Int	Rate
vs. N.Y. Giants (9/10) None						vs. N.Y. Giants (9/10).	None					
at Denver (9/17)None						at Denver (9/17)	None					
at Arizona (9/25) None						at Arizona (9/25)	C. Palmer	29-48	325	2	0	94.5
vs. LA Rams (10/1)None						vs. LA Rams (10/1)	None					
vs. Green Bay (10/8) None						vs. Green Bay (10/8).	None					
at San Francisco (10/22) None						at San Francisco (10/2	22) None					
at Washington (10/29) None						at Washington (10/29)	None					
vs. Kansas City (11/5) None						vs. Kansas City (11/5)	None					
at Atlanta (11/12) None						at Atlanta (11/12)	None					
vs. Philadelphia (11/19) None						vs. Philadelphia (11/19	9) None					
vs. LA Chargers (11/23) None						vs. LA Chargers (11/2)	3) P. Rivers	27-33	434	3	0	149.1
vs. Washington (11/30) None						vs. Washington (11/30	) None					
at N.Y. Giants (12/10) D.Preso	cott 20-30	332	3	0 1	37.1	at N.Y. Giants (12/10)	None					
at Oakland (10/17)None						at Oakland (10/17)	None					
vs. Seattle (12/24)						vs. Seattle (12/24)						
at Philadelphia (12/31)						at Philadelphia (12/31)	)					

# **TOP-THREE RECEVING**

	Reception	ns			Yards								
Game	Player	Rec.		Avg.	Lg	TD	Game	Player		Yds.			TD
vs. N.Y. Giants (9/10)			59	8.4	12t	1	vs. N.Y. Giants (9/10)			68	11.3	23t	0
	T. Williams		68	11.3	23	0		J. Witten		59		12t	1
	E. Elliott		36	7.2	30	0		D. Bryant		43	21.5		0
at Denver (9/17)			97	9.7	28t	1	at Denver (9/17)			97	9.7		1
	D. Bryant		59	8.4	15	1		D. Bryant		59		15	1
	Beasley/Elliott/Willia							Beasley		33		10	0
at Arizona (9/25)			47	15.7	22	0	at Arizona (9/25)			90	45.0	53	1
	E. Elliott		14	4.7	10	0		T. Williams		47	15.7	22	0
145 (404)	Butler/Bryant		-	-	-	-	145 (104)	E. Elliott		14	4.7	10	0
vs. LA Rams (10/1)	•		98	19.6	36	0	vs. LA Rams (10/1)	•		98	19.6	36	0
	E. Elliott		54	13.5	31	1		E. Elliott		54	13.5	31	1
Cross Boy (40/0)	T. Williams		34	8.5	13	0	Crass Boy (10/0)	T. Williams		34	8.5	13	0
vs. Green Bay (10/8)			61	7.6	14	0	vs. Green Bay (10/8)			61	7.6	14	0
	D. Bryant		52	10.4	15	1		B. Butler		57	28.5	49	0
-+ O Fi (40/00)	C. Beasley		23	5.8	12	2	-1 0-2 5222-1-2 (10/00)	D. Bryant		52	10.4	15	1
at San Francisco (10/22)	•		63	9.0	27	1	at San Francisco (10/22)			72	72.0	72t	1
	J. Witten		54	13.5	18t	1		D. Bryant		63	9.0	27	1
at Machineton (40/00)	Six tied		-	-	-	-	et Weekington (10/00)	J. Witten		54	13.5	18t	1 0
at Washington (10/29)	•		39	9.8	18	0	at Washington (10/29)			39	9.8	18	0
	J. Witten Williams/Beasley		31 -	10.3	16	0		T. Williams J. Witten		36 31	18.0 10.3	25 16	0
Vancos City (11/F)							va Kanaga City (11/5)						0
vs. Kansas City (11/5)			141 73	15.7 12.2	56 21	0	vs. Kansas City (11/5)			141 73	15.7 12.2	56 21	0
	D. Bryant							D. Bryant					2
at Atlanta (11/10)	C. Beasley		24	6.0 8.4	7t	2 0	et Atlanta (11/10)	C. Beasley		24	6.0 8.4	7t	0
at Atlanta (11/12)			59		21	0	at Atlanta (11/12)	D. Bryant		59 39	9.8	21 15	0
	D. Bryant		39	9.8 3.8	15	0		B. Butler		30	30.0	30	0
vs. Philadelphia (11/19)	R. Smith		15 63	3.6 7.9	8 17	0	vs. Philadelphia (11/19)			63	7.9	30 17	0
vs. Filladelpilla (11/19)	T. Williams		35	8.8	19	0	vs. Filliaueipilia (11/19)	T. Williams		35	8.8	19	0
	Butler/Beasley.		- -	0.0 <u>-</u>	19	-		B. Butler		19	9.5	12	0
vs. LA Chargers (11/23)	,		44	6.3	8	0	vs. LA Chargers (11/23)			54	13.5	38	0
vs. LA Chargers (11/23)	T. Williams		54	13.5	38	0	vs. LA Chargers (11/25)	J. Witten		44	6.3	8	0
	D. Bryant		37	12.3	18	0		D. Bryant		37	12.3	18	0
vs. Washington (11/30)			61		24	1	vs. Washington (11/30)	•		61	12.2		1
vs. washington (17/30)	T. Williams		21	10.5	11	0	vs. washington (11/30)	T. Williams		21	10.5	11	0
	C. Beasley		14	7.0	8	0		C. Beasley		14	7.0	8	0
at N.Y. Giants (12/10)	•		113	22.6		1	at N.Y. Giants (12/10)			113		81t	1
at N. I. Giants (12/10)	Bryant/Beasley/Williams/I		-	22.0	σπ	-	at N. 1. Giants (12/10)	D. Bryant		73		50t	1
	Witten/Hanna/K. Sm		-	_		-		C. Beasley		73 59	19.7		0
at Oakland (12/17)			47	11.8	18	0	at Oakland (12/17)	•		59	29.5		0
at Oakianu (12/17)	R. Smith		21	7.0	10	0	at Oakianu (12/17)	J. Witten		47	11.8		0
	T. Williams		19		10	0		J, Hanna		31	31.0		0
vs. Seattle (12/24)			13	0.5	10	U	vs. Seattle (12/24)		'	01	31.0	31	١
vs. Ocalic (12/24)	••						vs. Seame (12/24)	•					
at Philadelphia (12/31)							at Philadelphia (12/31)						
at i iliadoipilla (12/01)							at 1	•					

# **TOP-THREE RUSHING**

	Rushes						Yards						
Game	Player		Yds.	Avg.	Lg	TD	Game	Player		Yds.	Avg.	Lg	TD
vs. N.Y. Giants (9/10)			104	4.3	10	0	vs. N.Y. Giants (9/10)			104	4.3	10	0
	A. Morris		1	0.3	4	0		D. Prescott		24	8.0		0
	D. Prescott		24	8.0	17	0	at Damies (0/47)	A. Morris		1	0.3	4	0
at Denver (9/17)			8	0.9	8	0	at Denver (9/17)	D. Prescott		24	8.0	11	0
	D. Prescott R. Smith		24	8.0	11 8	0 0		E. Elliott R. Smith		8 8	0.9 4.0	5 8	0
ot Arizona (O/OE)	E. Elliott		8	4.0 3.6	30	1	at Arizona (9/25)	E. Elliott		80	3.6	30	1
at Arizona (9/25)	D. Prescott		80 16	5.3	30 10t	1	at Anzona (9/25)	D. Prescott		16	5.3	10t	1
	R. Switzer		3	3.0	3	0		R. Switzer		3	3.0	3	0
vs. LA Rams (10/1)			85	4.0	16	1	vs. LA Rams (10/1)			85	4.0	16	1
VS. LA Hailis (10/1)	D. Prescott		25	8.3	12	0	vs. LA Hailis (10/1)	A. Morris		76	38.0	70	0
	A. Morris			38.0	70	0		D. Prescott		25	8.3	12	0
vs. Green Bay (10/8)			116	4.0	25	0	vs. Green Bay (10/8)			116	4.0	25	0
V3. Green Bay (10/0)	D. Prescott		37	9.3	21	1	vo. Green Bay (10/0)	D. Prescott		37	9.3	21	1
	A. Morris		10	5.0	5	Ö		A. Morris		10	5.0	5	Ö
at San Francisco (10/22)			147	5.7	25t	2	at San Francisco (10/22)			147	5.7	25t	2
at carr rancicco (16/22)	R. Smith		61	7.6	45	0	at Surr runoisso (19722)	R. Smith		61	7.6	45	0
	D. Prescott		26	6.5	13	1		D. Prescott		26	6.5	13	1
at Washington (10/29)			150	4.5	14	2	at Washington (10/29)			150	4.5	14	2
at 1146gto (16/20)	D. Prescott		16	5.3	10	0	at 11461gto (16/20)	D. Prescott		16	5.3	10	0
	A. Morris		3	1.0	4	0		A. Morris		3	1.0	4	0
vs. Kansas City (11/5)			93	3.4	11	1	vs. Kansas City (11/5)			93	3.4	11	1
, , ,	D. Prescott		27	9.0	13	1	, ,	D. Prescott		27	9.0	13	1
	A. Morris		11	11.0	11	0		A. Morris	1	11	11.0	11	0
at Atlanta (11/12)	A. Morris	. 11	53	4.8	20	0	at Atlanta (11/12)	A. Morris	11	53	4.8	20	0
, , ,	D. Prescott	6	42	7.0	12	1	, ,	D. Prescott		42	7.0	12	1
	R. Smith	3	14	4.7	8	0		R. Smith	3	14	4.7	8	0
vs. Philadelphia (11/19)	. A. Morris	.17	91	5.4	22	0	vs. Philadelphia (11/19)	. A. Morris	17	91	5.4	22	0
	R. Smith	8	11	1.4	5	0		R. Smith	8	11	1.4	5	0
	D. Prescott	2	10	5.0	11	0		D. Prescott	2	10	5.0	11	0
vs. LA Chargers (11/23)	. R. Smith	9	41	4.6	9	1	vs. LA Chargers (11/23)	. R. Smith	9	41	4.6	9	1
	A. Morris	9	36	4.0	6	0		A. Morris	9	36	4.0	6	0
	Williams/Switzer.	1	-	-	-	-		Williams		6	6.0	6	0
vs. Washington (11/30)	. A. Morris	27	127	4.7	15	1	vs. Washington (11/30)	. A. Morris	27	127	4.7	15	1
	R. Smith	10	27	2.7	10	1		D. Prescott	5	28	5.6	13	0
	D. Prescott		28	5.6		0		R. Smith		27	2.7	10	1
at N.Y. Giants (12/10)			62	3.3	9	0	at N.Y. Giants (12/10)			62	3.3	9	0
	R. Smith		47		15t	1		R. Smith		47	7.8		1
	D. Prescott		13	2.2	8	0		D. Prescott		13	2.2	8	0
at Oakland (12/17)			61	3.8		0	at Oakland (12/17)			61	3.8		0
	R. Smith		13	1.9	6	1		D. Prescott		32	5.3		1
	D. Prescott	6	32	5.3	17	1		C. Jones	1	24	24.0	24	0
vs. Seattle (12/24)							vs. Seattle (12/24)	•					
at Philadelphia (12/31)							at Philadelphia (12/31)						

### The 2017 Season at a Glance

### Dallas 19, New York 3 AT&T Stadium, September 10, 2017 Attendance: 93.183

	1	2	3	4	Final
Giants	Ō	Ō	3	Ó	3
Cowboys	3	13	0	3	19

DAL -- FG Bailey 21
DAL -- FG Bailey 48
DAL -- Witten 12 pass from Prescott (Bailey kick)

DAL -- FG Bailey 42 NYG -- FG Rosas 25 DAL -- FG Bailey 36

First Downs		Cowboys
Total Net Yards		
Net Yards Rushing	35	129
Net Yards Passing	198	263
Atts-Comps		
Sacked/Yards	3-22	1-5
Had Intercepted	1	0
Punts-Average		
Fumbles-Lost		
Penalties-Yards		
Time of Possession	25:46	34:14

Rushing

**Giants** – Perkins, 7 for 16; Darkwa, 3 for 14; Shepard, 1 for 6; Manning, 1 for –1. **Cowboys** – Elliott, 24 for 104; Prescott, 3 for 24; Morris, 4 for 1.

Giants - Manning, 29-of-38, 220 yards, 0 TD 1 INT. **Cowboys** - Prescott, 24-of-39, 268 yards, 1 TD, 0 INT.

Receiving

Giants - Vereen, 9 for 51; Shepard, 7 for 44; Lewis, 4 for 54; Engraml, 4 for 44; Perkins. 2 for 9; Marshall, 1 for 10; Ellison, 1 for 9; Darkwa, 1 for -1. **Cowboys** — Witten, 7 for 59, 1 TD; Williams, 6 for 68; Elliot, 5 for 36; Beasley, 3 for 32; Bryant, 2 for 43; Butler, 1 for 30.

Dallas 17, Denver 42 Sports Authority Field at Mile High, September 17, 2017 Attendance: 76,919

	1	2	3	4	Final
Cowboys	0	10	0	7	17
Broncos	7	14	14	7	42

Sanders 10 pass from Siemian (McManus kick) Bryant 3 pass from Prescott (Bailey kick) Anderson 16 pass from Siemian (McManus kick) DFN DAI DEN Sanders 6 pass from Siemian (McManus kick) DEN DAL FG Bailey 56

DEN Green 2 pass from Siemian (McManus kick) DEN Anderson 23 run (McManus kick)

DAL Witten 28 pass from Prescott (McManus kick) Talib 103 interception return (McManus kick)

DEN IGNO TOO THE		
	Cowboys	Broncos
First Downs	16	26
Total Net Yards	268	380
Net Yards Rushing		
Net Yards Passing		
Atts-Comps		
Sacked/Yards	2-10	2-29
Had Intercepted	2	
Punts-Average	5-49.8	3-43.0
Fumbles-Lost		
Penalties-Yards	8-69	8-61
Time of Possession	26:10	33:50

Rushing

Cowboys – Prescott, 3 for 24; Elliott, 9 for 8; R. Smith, 2 for 8. Broncos – Anderson, 25 for 118, 1 TD; Charles, 9 for 46; Siemian, 5 for 14.

Passing
Cowboys - Prescott, 30-of-50, 238 yards, 2 TD, 2 INT.
Broncos - Siemian, 22-of-32, 231 yards, 4 TD, 1 INT.

**Receiving Cowboys** – Witten, 10 for 97, 1 TD; Bryant, 7 for 59, 1 TD; Beasley, 4 for 33; Williams, 4 for 17; Elliott, 4 for 14; Butler, 1 for 18. **Broncos** – Thomas, 6 for 71; Sanders, 6 for 62, 2 TD; Anderson, 3 for 36, 1 TD; Latimer, 2

for 22; Green, 2 for 11, 1 TD; Heuerman, 1 for 15; Fowler, 1 for 8; Charles, 1 for 6.

# Dallas 28, Arizona 17 University of Phoenix Stadium, September 26, 2017 Attendance: 65,102

Cowboys	0	<del>2</del>	<u>3</u> 7	14 14	Final 28
Cardinals	7	0	7	3	17

ARZ -- Ja. Brown 25 pass from Palmer (Dawson kick)
DAL -- Prescott 10 run (Bailey kick)
DAL -- Bryant 15 pass from Prescott (Bailey kick)
ARZ -- Fitzgerald 15 pass from Palmer (Dawson kick)
DAL -- Butler 37 pass from Prescott (Bailey kick)
ARZ -- FG Dawson 37
DAL -- Elliott 8 run (Bailey kick)

First Downs	Cowboys	Cardinals
Total Net Yards	273	332
Net Yards Rushing	99	49
Net Yards Passing	174	283
Atts-Comps	18-13	48-29
Sacked/Yards		
Had Intercepted	0	0
Punts-Average	7-44.4	6-45.2
Fumbles-Lost		
Penalties-Yards	9-70 22:45	5-50 36:15

Rushing

Cowboys - Elliott, 22 for 80, 1 TD; Prescott, 3 for 16, 1 TD; Switzer, 1 for 3

Cardinals – Ellington, 5 for 22; Johnson, 12 for 17; Palmer, 3 for 7; Williams, 1 for 3.

Passing
Cowboys – Prescott, 13-of-18, 183 yards, 2 TD, 0 INT.
Cardinals – Palmer, 29-of-48, 325 yards, 2 TD, 0 INT.

Receiving

Cowboys – Williams, 3 for 47; Elliott, 3 for 14; Butler, 2 for 90, 1 TD; Bryant, 2 for 12, 1 TD; Brown, 1 for 13; Beasly, 1 for 4; Witten, 1 for 3. Cardinals – Fitzgerald, 13 for 149, 1 TD; Ellington, 5 for 59; Gresham, 5 for 47; Ja. Brown, 2 for 27, 1 TD; Golden, 1 for 21; Niklas, 1 for 10; Williams, 1 for 8; Johnson, 1 for 4.

### Los Angeles 35, Dallas 30 AT&T Stadium, October 1, 2017 Attendance: 91,869

Final 1 3 3 10 Rams 21 6 Cowboys 0

FG Bailey 34
FG Zuerlein 49
Elliott 10 pass from Prescott (Bailey kick)
FG Zuerlein 44
Elliott 1 run (Bailey kick)
Kupp 7 pass from Goff (Zuerlein kick)
Butler 10 pass from Prescott (Bailey kick)
FG Zuerlein 44
FG Zuerlein 30
Gurley 53 pass from Goff (Zuerlein kick)
FG Zuerlein 28
FG Zuerlein 28
FG Zuerlein 43
Hanna 28 pass from Prescott (pass failed)
FG Zuerlein 33

Rams

LATT TO Zuchem 66	Rame	Cowhove
First Downs	24	22 22
Total Net Yards	412	440
Total Net Yards Net Yards Rushing	168	189
Net Yards Passing Atts-Comps	244	251
Atts-Comps	36-21	36-20
Sacked/Yards	1/11	2/1
Had Intercepted	0	1
Punts-Average Fumbles-Lost	2-54.Q	3-47.0
Fumbles-Lost	<u>.</u> 1-0	
Penalties-Yards Time of Possession	/-41	4-45
TITTLE OF POSSESSION	30.32	29:28

**Rushing Rams** — Gurley, 23 for 121; Austin, 6 for 48; Brown, 1 for 0; Goff, 1 for -1. **Cowboys** — Efliott, 21 for 85, 1 TD; Morris, 2 for 76; Prescott, 3 for 25; Switzer, 1 for 3.

**Passing Rams** — Goff, 21-of-36, 255 yards, 2 TD, 0 INT. **Cowboys** — Prescott, 20-of-36, 252 yards, 3 TD, 1 INT.

Rams — Gurley, 7 for 94, 1 TD; Kupp, 5 for 60, 1 TD; Higbee, 3 for 47; Woods, 2 for 17; Watkins, 1 for 17; Brown, 1 for 14; Everett, 1 for 8; Austin, 1 for -2.

Cowboys — Bryant, 5 for 98; Elliott, 4 for 54, 1 TD; Williams, 4 for 34; Beasley, 3 for 17; Butler, 2 for 12, 1 TD; Hanna, 1 for 28, 1 TD; Witten, 1 for 9.

### Green Bay 35, Dallas 31 AT&T Stadium, October 8, 2017 Attendance: 93,329

**Final** 2 6 4 20 6 **Packers** Cowboys 7 14 n 10

Beasley 2 pass from Prescott (Bailey kick) Adams 10 pass from Rodgers (Crosby kick failed) Beasley 5 pass form Prescott (Bailey kick) Bryant 10 pass from Prescott (Bailey kick) Jones 7 run (Crosby kick failed)

DAL --GB --

ĞB FG Crosby 22

GB DAL --

GB

Nelson 10 pass from Rodgers (Crosby kick) FG Bailey 43 Randall 21 Int ret (Rodgers pass att. failed) Prescott 11 run (Bailey kick) Adams 12 pass from Rodgers (Crosby kick)

		Cowboys
First Downs	25	26
Total Net Yards		
Net Yards Rushing	160	163
Net Yards Passing		
Atts-Comps		
Sacked/Yards	4-39	1-6
Had Intercepted	0	1
Punts-Average	2-48.5	1-38.0
Fumbles-Lost	1-1	3-2
Penalties-Yards		
Time of Possession	24:54	35:06

**Rushing**Packers – Jones, 19 for 125, 1 TD; Rodgers, 4 for 32; Ripkowski, 1 for 2; Williams, 1 for 1.
Cowboys – Elliott, 29 for 116; Prescott, 4 for 37, 1 TD; Morris, 2 for 10.

Passing Packers – Rodgers, 19-of-29, 221 yards, 3 TD, 0 INT. Cowboys – Prescott, 25-of-36, 251 yards, 3 TD, 1 INT.

**Receiving Packers** – Adams, 7 for 66, 2 TD; Cobb, 4 for 29; Bennett, 3 for 53; Nelson, 2 for 24; 1 TD; Kendricks, 1 for 24; R. Rodgers, 1 for 16; Jones, 1 for 9. **Cowboys** — Witten, 8 for 61; Bryant, 5 for 52, 1 TD; Beasley, 4 for 23, 2 TD; Butler, 2 for 57; Williams, 2 for 14; K. Smith, 2 for 10; R. Smith, 1 for 18; Elliott, 1 for 16.

### Dallas 33, Redskins 19 FedEx Field, October 30, 2017 Attendance: 78,428

**Final** 2 7 4 10 Cowboys 33 Redskins 10 3 0 6 19

WAS -- FG Rose 38

DAL -- Elliott 13 run (Nugent kick) WAS -- Kelley 1 run (Rose kick)

WAS -- FG Rose 42

DAL -- Elliott 1 run (Nugent kick) DAL -- FG Nugent 36

DAL -- FG Nugent 48 DAL -- FG Nugent 27 DAL -- FG Nugent 37

WAS -- Doctson 1 pass from Cousins (kick failed)

DAL -- Jones 21 Int return (Nugent kick)

First Downs	Cowboys	Redskins
First Downs		16
Total Net Yards	307	285
Net Yards Rushing	169	49
Net Yards Passing		
Atts-Comps	22-14	39-26
Sacked/Yards	2-5	4-27
Had Intercepted	0	1
Punts-Average		
Fumbles-Lost		
Penalties-Yards	8-89	5-32
Time of Possession	33:19	26:41

Rushing

Cowboys – Elliott, 33 for 150, 2 TD; Prescott, 3 for 16; Morris, 3 for 3. Redskins – Kelley, 8 for 19, 1 TD; Thompson, 4 for 18; Crowder, 2 for 12. Passing

Cowboys - Prescott, 14-of-22, 143 yards, 0 TD, 0 INT. **Redskins** — Cousins, 26-of-39, 263 yards, 1 TD, 1 INT.

Receiving

Cowboys – Bryant, 4 for 39; Witten, 3 for 31; Williams, 2 for 36; Beasley, 2 for 8; Swaim, 1

for 18; Switzer, 1 for 7; Elliott, 1 for 4.

Redskins – Crowder, 9 for 123; Thompson, 8 for 76; Grant, 5 for 38; Davis, 2 for 20; Reed, 1 for 5; Doctson, 1 for 1, 1 TD.

### Dallas 40, San Francisco 10 Levi's Stadium, October 22, 2017 Attendance: 70,133

**Final** 13 6 14 Cowboys 49ers

DAL --SF --

-- Elliott 1 run (Bailey kick)
-- Elliott 25 run (Bailey kick)
-- FG Gould 42
-- Witten 18 pass from Prescott (pass failed)
-- Elliott 72 pass from Prescott (Heath kick)
-- Prescott 2 run (Heath kick failed)
-- Bryant 2 pass from Prescott (Heath kick)
-- Beathard 4 run (Gould kick) ĎAL --DAL --

DAL --SF --

First Downs		<b>49ers</b>
Total Net Yards	501	290
Net Yards Rushing	265	103
Net Yards Passing	236	187
Atts-Comps	27-17	38-22
Sacked/Yards	0/0	5/48
Had Intercepted Punts-Average	0	0
Punts-Average	3-47.3	4-45.0
Fumbles-Lost	0-0	4-3
Penalties-Yards	5-36	2-22
Time of Possession	32:50	27:10

**Rushing Cowboys** — Elliott, 26 for 147, 2 TD; Smith, 8 for 61; Prescott, 4 for 26, 1 TD; Morris, 2 for 15; Rush, 2 for 13; Switzer, 1 for 3. **49ers** — Hyde, 14 for 68; Beathard, 5 for 30, 1 TD; Breida, 3 for 5.

**Passing Cowboys** – Prescott, 16-of-25, 234 yards, 3 TD, 0 INT; Rush, 1-of-2, 2 yards. **49ers** – Beathard, 22-of-38, 235 yards, 0 TD, 0 INT.

**Receiving Cowboys** — Bryant, 7 for 63, 1 TD; Witten, 4 for 54, 1 TD; Elliott, 1 for 72, 1 TD; Beasley, 1 for 24; Morris, 1 for 9; Swaim, 1 for 7; Smith, 1 for 5; Switzer, 1 for 2. **49ers** — Garcon, 5 for 49; Taylor, 5 for 39; Goodwin, 4 for 80; Hyde, 4 for 20; Kittle, 1 for 16; Robinson, 1 for 15; Celek, 1 for 11; Hikutini, 1 for 5.

### Dallas 28, Chiefs 17 AT&T Stadium, November 5, 2017 Attendance: 93,273

Final 10 Chiefs 0 0 Cowboys 7 7 7 28 7

DAL -- Beasley 6 pass from Prescott (Nugent kick)

KC -- FG Butker 38

DAL -- Prescott 10 run (Nugent kick) KC -- Hill 56 pass from Smith (Butker kick) -- Kelce 2 pass from Smith (Butker kick)

DAL -- Elliott 2 run (Nugent kick)

DAL -- Beasley 7 pass from Prescott (Nugent kick)

	00.0	Cowboys
First Downs	17	24
Total Net Yards	323	375
Net Yards Rushing	68	131
Net Yards Passing		
Atts-Comps		
Sacked/Yards		
Had Intercepted	1	0
Punts-Average		
Fumbles-Lost	0-0	0-0
Penalties-Yards	8-52	5-65
Time of Possession	28:43	31:17

Rushing

Chiefs — Hunt, 9 for 37; Smith, 5 for 19; Hill, 4 for 9; West, 1 for 3. Cowboys — Elliott, 27 for 93, 1 TD; Prescott, 3 for 27, 1 TD, Morris, 1 for 11.

**Passing** 

Chiefs - Smith, 25-of-34, 263 yards, 2 TD, 1 INT. **Cowboys** — Prescott, 21-of-33, 249 yards, 2 TD, 0 INT.

Receiving

Chiefs - Kelce, 7 for 73, 1 TD; West, 5 for 30; Hunt, 4 for 24; Thomas, 3 for 41; Hill, 2 for 64, 1 TD; Robinson, 2 for 18, Chesson, 1 for 10; Travis, 1 for 3.

Cowboys - Williams, 9 for 141; Bryant, 6 for 73; Beasley, 4 for 24, 2 TD; Butler, 1 for 6; Witten, 1

### Dallas 7, Atlanta 27 Mercedes-Benz Stadium, November 12, 2017 Attendance: 73.761

**Final** Cowboys Falcons 7 10

DAL -- Prescott 11 run (Nugent kick)

ATL -- FG Bryant 50 ATL -- Coleman 1 run (Bryant kick)

ATL -- Hardy 3 pass from Ryan (Bryant kick)
ATL -- Hooper 1 pass from Ryan (Bryant kick)

ATL -- FG Bryant 29

	Cowboys	Falcons
First Downs		
Total Net Yards	233	336
Net Yards Rushing		
Net Yards Passing		
Atts-Comps		
Sacked/Yards		
Had Intercepted	0	1
Punts-Average	4-42.8	2-42.5
Fumbles-Lost		
Penalties-Yards	5-54	5-35
Time of Possession		

**Rushing Cowboys** — Morris, 11 for 53; Prescott, 6 for 42, 1 TD; R. Smith, 3 for 14; McFadden, 1 for

Falcons – T. Coleman, 20 for 83, 1 TD; Ward, 9 for 23; Gabriel, 1 for 15; D. Coleman, 2 for 8; Freeman, 2 for 3.

**Passing** Cowboys – Prescott, 20-of-30, 176 yards, 0 TD, 0 INT. Falcons – Roethlisberger, 22-of-29, 215 yards, 2 TD, 1 INT.

Receiving

Cowboys - Witten, 7 for 59; Bryant, 4 for 39; R. Smith, 4 for 15; Beasley, 2 for 23; Butler, 1

for 30; Williams, 1 for 9; K. Smith, 1 for 1. **Falcons**—Jones, 6 for 57; Hooper, 6 for 49, 1 TD; Gabriel, 3 for 58; Sanu, 3 for 29; Hardy, 2 for 7, 1 TD; Toilolo, 1 for 10; Coleman, 1 for 5.

### Dallas 6, Los Angeles 28 AT&T Stadium, November 23, 2017 Attendance: 93,012

	1	2	3	4	Finai
Chargers	0	3	13	12	28
Cowboys	0	0	0	6	6

LAC -- FG Novak 22

LAC -- Henry 3 pass from Rivers (kick failed)

LAC -- Ty. Williams 27 pass from Rivers (Kaser kick)

DAL -- R. Smith 2 run (pass failed)

LAC -- Allen 42 pass from Rivers (kick failed)

LAC -- King 90 Int return (kick failed)

	Chargers	Cowboys
First Downs	25	14 -
Total Net Yards	515	247
Net Yards Rushing	81	79
Net Yards Passing		
Atts-Comps		
Sacked/Yards		
Had Intercepted	0	2
Punts-Average		
Fumbles-Lost	0-0	0-0
Penalties-Yards		
Time of Possession		

Rushing

**Chargers** — Gordon, 21 for 65; Ekeler, 6 for 15; Benjamin, 1 for 6; Rivers, 5 for -5. **Cowboys** — R. Smith, 9 for 41, 1 TD; Morris, 9 for 36; Williams, 1 for 6; Switzer, 1 for -4.

**Passing** 

**Chargers** – Rivers, 27-of-33, 434 yards, 3 TD, 0 INT. Cowboys - Prescott, 20-of-27, 179 yards, 0 TD, 2 INT.

Receiving

Chargers - Allen, 11 for 172, 1 TD; Henry, 5 for 76, 1 TD; Ekeler, 3 for 55; Benjamin, 3 for 50; Gordon, 3 for 23; Ty. Williams, 2 for 58, 1 TD.

Cowboys - Witten, 7 for 44; Williams, 4 for 54; Bryant, 3 for 37; Beasley, 2 for 19; R. Smith, 2 for 7; Morris, 1 for 13; Butler, 1 for 5.

### Dallas 9, Philadelphia 37 AT&T Stadium, November 19, 2017 Attendance: 93,247

	1	2	3	4	Final
Eagles	7	Ō	16	14	37
Cowbovs	6	3	0	0	9

FG Nugent 48 Barner 4 run (Elliott kick)

DAL

FG Nugent 27
FG Nugent 47
Clement 11 run (run good)
Smith 11 pass from Wentz (pass good)
Jeffery 17 pass from Wentz (pass failed)
Bradham 37 fumble return (pass good) PHI PHI

First Downs		Cowboys
Total Net Yards	383	225
Net Yards Rushing Net Yards Passing	215 168	112 113
Atts-Comps	27-14	32-18
Sacked/Yards Had Intercepted		
Punts-Average Fumbles-Lost	6-45.8	5-46.8
Penalties-Yards	3-30	2-10
Time of Possession	29:29	30:31

**Rushing Eagles** — Ajayi, 7 for 91; Blount, 13 for 57; Clement, 6 for 50, 1 TD; Wentz, 6 for 13; Barner, 1 for 4, 1 TD. \_ .

**Cowboys** – Morris, 17 for 91; R. Smith, 8 for 11; Prescott, 2 for 10.

**Passing Eagles** – Flacco, 14-of-27, 168 yards, 2 TD, 0 INT. **Cowboys** – Prescott, 18-of-31, 145 yards, 0 TD, 3 INT; Rush, 0-of-1, 0 yards, 0 TD, 0 INT.

Receiving

Eagles — Jeffery, 4 for 67, 1 TD; Smith, 3 for 28, 1 TD; Ertz, 2 for 8; Celek, 1 for 28; Barner, 1 for 22; Ajayi, 1 for 10; Hollins, 1 for 7; Agholor, 1 for -2.

Cowboys — Bryant, 8 for 63; Williams, 4 for 35; Butler, 2 for 19; Beasley, 2 for 7; Brown, 1 for 14; Witten, 1 for 7.

### Dallas 38, Washington 14 AT&T Stadium, November 30, 2017

Attendance: 91.712 3 Final

2 Redskins Ō n 14 Cowboys 0 17 0 21 38

DAL -- Witten 8 pass from Prescott (Bailey kick)

DAL -- FG Bailey 24

DAL -- Switzer 83 punt return (Bailey kick)
WAS -- Grant 20 pass from Cousins (Rose kick)
DAL -- Bryant 13 pass from Prescott (Bailey kick) WAS -- Doctson 14 pass from Cousins (Rose kick)

DAL -- Morris 1 run (Bailey kick)

DAL -- R. Smith 1 run (Bailey kick)

	Redskins	Cowboys
First Downs	15	21
Total Net Yards	280	275
Net Yards Rushing		
Net Yards Passing	224	93
Atts-Comps	37-26	22-11
Sacked/Yards		
Had Intercepted	2	0
Punts-Average	5-42.6	5-42.2
Fumbles-Lost		
Penalties-Yards	7-43	3-25
Time of Possession		

Rushing
Redskins – Perine, 12 for 38; Marshall, 4 for 12; Cousins, 3 for 6.

**Cowboys** – Morris, 27 for 127, 1 TD; Prescott, 5 for 28; R. Smith, 10 for 27, 1 TD.

**Passing Redskins** – Cousins, 26-of-37, 251 yards, 2 TD, 2 INT. Cowboys - Prescott, 11-of-22, 102 yards, 2 TD, 0 INT.

Receiving

Redskins – Grant, 5 for 76, 1 TD; Crowder, 5 for 67; Marshall, 5 for 24; Perine, 3 for 31; Doctson, 3 for 26, 1 TD; Paul, 3 for 12; Davis, 2 for 15. **Cowboys** – Bryant, 5 for 61, 1 TD; Williams, 2 for 21; Beasley, 2 for 14; Witten, 1 for 8, 1

TD; Brown, 1 for -2.

### Dallas 30, N.Y. Giants 10 MetLife Stadium, December 10, 2017 Attendance: 78,125

	1	2	3	4	Final
Cowboys	3	7	0	20	30
Giants	0	10	0	0	10

DAL -- FG Bailey 21 NYG -- FG Rosas 39

NYG -- Ellison 1 pass from Manning (Rosas kick) DAL -- Bryant 50 pass from Prescott (Bailey kick) DAL -- Witten 20 pass from Prescott (Bailey kick)

DAL -- R. Smith 81 pass from Prescott (Bailey kick failed)

DAL -- R. Smith 15 run (Bailey kick)

	Cowboys	Giants
First Downs	19	21
Total Net Yards	454	330
Net Yards Rushing	122	102
Net Yards Passing	332	228
Atts-Comps	30-20	46-31
Sacked/Yards	0/0	0/0
Had Intercepted	0	2
Punts-Average	4-47.5	8-43.4
Fumbles-Lost		
Penalties-Yards	8-51	7-69
Time of Possession	27:07	32:53

### Rushing

**Cowboys** — Morris, 19 for 62; R. Smith, 6 for 47, 1 TD; Prescott, 6 for 13. Giants - Gallman, 12 for 59; Darkwa, 10 for 29; Vereen, 6 for 23; Shepard, 1 for -9.

### Passing

Cowboys - Prescott, 20-of-30, 332 yards, 3 TD, 0 INT Giants - Manning, 31-of-46, 228 yards, 1 TD, 2 INT

### Receiving

**Cowboys** – R. Smith, 5 for 113, 1 TD; Bryant, 3 for 73, 1 TD; Beasley, 3 for 59; Williams, 3 for 25; Morris, 3 for 23; Witten, 1 for 20, 1 TD; Hanna, 1 for 16; K. Smith, 1 for 3.

Giants - Lewis, 7 for 46; Gallman, 7 for 40; Engram, 4 for 54; Ellison, 4 for 20, 1 TD; Vereen, 3 for 24; Shepard, 2 for 16: Darkwa, 2 for 15: Powe, 2 for 13.

### Dallas 20, Oakland 17

### Oakland Alameda-County Coliseum, December 17, 2017 Attendance: 55,372

**Final** Cowboys 20 17 0 Raiders 0 10

DAL -- FG Bailey 45
DAL -- R. Smith 1 run (Bailey kick)
OAK -- Crabtree 2 pass from Carr (Bailey kick)
OAK -- FG Tavecchio 39
DAL -- Prescott 5 run (Bailey kick)
OAK -- Crabtree 2 pass from Carr (Tavecchio kick)
DAL -- FG Bailey 19

	Cowboys	Raiders
First Downs	21	19
Total Net Yards	330	293
Net Yards Rushing	126	122
Net Yards Passing		
Atts-Comps		
Sacked/Yards	2-8	0-0
Had Intercepted		Ó
Punts-Average	2-43.0	4-45.5
Fumbles-Lošt	0-0	4-1
Penalties-Yards	7-100	14-105
Penalties-Yards Time of Possession	32:20	27:40

**Rushing Cowboys** — Morris, 16 for 61; Prescott, 6 for 32, 1 TD; C. Jones, 1 for 24; R. Smith, 7 for 13, 1 TD; Bryant, 1 for -4. **Raider** — Lynch, 16 for 76; Carr, 4 for 47; Washington, 2 for 3; Patterson, 1 for -4.

**Passing Cowboys** — Prescott, 18-of-27, 212 yards, 0 TD, 2 INT. **Raiders** — Carr, 21-of-38, 171 yards, 2 TD, 0 INT.

**Receiving Cowboys** – Witten, 4 for 47; R. Smith, 3 for 21; Williams, 3 for 19; Bryant, 2 for 59; Hanna, 1 for 31; Beasley, 1 for 15; K. Smith, 1 for 12; Brown, 1 for 8. **Raiders** – Crabtree, 7 for 39, 2 TD; Roberts, 3 for 52; Lynch, 3 for 16; Richard, 2 for 21; Cook, 2 for 17; Washington, 2 for 16; Patterson, 1 for 7; L.Smith, 1 for 3.

						20	17 SE	ASON	DRIV	E CH	IART	S					
Drive	Time Start	Time End	Elapsed Time	How Ball Obtained	Start Yd. Line	Plays/ Yards	Last Yd. Line	Result	Drive	Time Start	Time End	Elapsed Time	How Ball Obtained	Start Yd. Line	Plays/ Yards	Last Yd. Line	Result
1	15:00	11:07	3:53	Kickoff	DAL 24	8/33	NYG 43	Punt	1	11:07	9:23	1:44	Punt	NYG 6	3/-1	NYG 5	Punt
2 3	9:23 5:23	6:25 12:45	2:58 7:38	Punt Punt	DAL 46 DAL 29	9/51 14/51	NYG 3 NYG 30	FG FG	3	6:25 12:45	5:23 9:27	1:02 3:18	Kickoff Kickoff	NYG 25 NYG 11	3/5 5/23	NYG 30 NYG 34	Punt Punt
4	9:27	6:44	2:43	Punt	DAL 21	6/35	NYG 44	Punt	4 5	6:44	3:48	2:56	Punt	NYG 9	4/15	NYG 19	Punt
5 6	3:48 1:19	1:41 :05	2:07 1:14	Punt Punt	DAL 35 DAL 24	6/44 7/51	NYG 12 NYG 25	TD FG	6	1:41 0:05	1:19 0:00	0:22 0:05	Kickoff Kickoff	NYG 25 NYG 25	3/8 1/-1	NYG 33 NYG 25	Punt Half
7	5:16	1:38	3:38	Kickoff	DAL 18	5/40	NYG 42	Punt	7	15:00	5:16	9:44	Kickoff	NYG 25	16/68	DAL 7	FG
8 a	12:36 7:48	8:26 1:55	4:10 5:53	Punt INT	DAL 20 DAL 48	9/48 11/39	NYG 42 NYG 18	Punt FG	8 9	1:38 8:26	12:36 7:48	4:02 0:38	Punt Punt	NYG 10 NYG 10	8/25 2/31	NYG 45 NYG 41	Punt INT
	7.40	1.00	0.00	1141	DAL 40	11/00	141010	10	10	1:55	0:00	1:55	Kickoff	NYG 14	9/60	DAL 35	Game
				COWE	OVE								BRONG	202			
1	15:00	13:10	1:50	Kickoff	DAL 25	3/9	DAL 34	Punt	1	13:10	9:25	3:45	Punt	DEN 22	8/78	DAL 10	TD
2 3	9:25 2:24	6:23 14:48	3:02 2:36	Kickoff Miss FG	DAL 25 DAL 39	4/15 6/22	DAL 40 DEN 39	Punt Punt	3	6:23 14:48	2:24 13:25	3:59 1:23	Punt Punt	DEN 6 DEN 20	10/63 3/-11	DAL 31 DEN 25	Miss FG Fumble
4	13:25	12:39	0:46	Fumble	DEN 3	2/3	DEN 3	TD	4	12:39	5:54	6:45	Kickoff	DEN 19	14/81	DAL 16	TD
5	5:54 1:38	4:20 0:02	1:34 1:36	Kickoff	DAL 25 DAL 25	3/-4 8/37	DAL 21 DEN 38	Punt FG	5 6	4:20 0:02	1:38 0:00	2:42 0:02	Punt Kickoff	DEN 49 DEN 25	8/51 1/-1	DAL 6 DEN 25	TD Half
7	7:56	6:28	1:28	Kickoff Kickoff	DAL 25	2/10	DEN 36	INT	7	15:00	7:56	7:04	Kickoff	DEN 25	15/75	DEN 25	TD
8	6:14	2:10	4:04	Kickoff	DAL 25	11/33	DEN 42	Downs	8	6:28	6:14	0:14	INT	DAL 23	2/23	DAL 23	TD
9 10	1:59 12:23	14:24 11:33	2:35 0:50	INT Punt	DEN 39 DAL 19	6/39 3/7	DEN 28 DAL 26	TD Punt	9 10	2:10 14:24	1:59 12:23	0:11 2:01	Downs Kickoff	DEN 42 DEN 25	1/0 3/8	DEN 42 DEN 33	INT Punt
11	6:13	3:46	2:27	Punt	DAL 35	8/58	DEN 7	Downs	11	11:33	6:13	5:20	Punt	DEN 6	6/24	<b>DEN 30</b>	Punt
12 13	3:22 0:53	0:53 0:00	2:29 0:53	Punt Kickoff	DEN 37 DAL 25	9/31 2/8	DEN 6 DAL 33	INT Game	12	3:46	3:22	0:24	Downs	DEN 7	3/3	DEN 10	Punt
			0.00														
1	9:59	8:05	1:54	COWE Kickoff	DAL 25	3/3	DAL 28	Punt	1	15:00	9:59	5:01	CARDIN Kickoff	ALS ARZ 18	8/82	DAL 25	TD
2	14:07	12:34	1:33	Miss FG	DAL 26	3/1	DAL 27	Punt	2	8:05	14:07	8:58	Punt	ARZ 20	15/62	DAL 18	Miss FG
3 ⊿	9:28 2:21	4:24 1:11	5:04 1:10	Punt Punt	DAL 6 ARZ 33	7/45 3/33	ARZ 49 ARZ10	Punt TD	3 4	12:34 4:24	9:28 2:21	3:06 2:03	Punt Punt	ARZ 44 ARZ 10	6/15 3/-5	DAL 41 ARZ 5	Punt Punt
5	15:00	12:15	2:45	Kickoff	DAL 25	5/16	ARZ 49	Punt	5	1:11	0:00	1:11	Kickoff	ARZ 25	2/5	ARZ 24	Half
6	10:29	8:31	1:58	Punt	ARZ 46	4/46	ARZ 15	TD	6	12:15	10:29	1:46	Punt	ARZ 7	3/4	ARZ 11	Punt
7 8	5:45 3:13	4:45 1:05	1:00 2:08	Punt Kickoff	DAL 11 DAL 23	3/0 4/23	DAL 11 DAL 46	Punt Punt	7 8	8:31 4:45	5:45 3:13	2:46 1:32	Kickoff Punt	ARZ 22 ARZ 46	6/16 3/54	ARZ 38 DAL 15	Punt TD
9	14:45	11:52	2:53	Punt	50	5/50	ARZ 37	TD	9	1:05	14:45	1:20	Punt	ARZ 4	3/9	ARZ 13	Punt
10 11	6:35 4:03	4:57 2:57	1:38 1:06	Kickoff Punt	DAL 25 DAL 38	4/75 3/-3	ARZ 8 DAL 35	TD Punt	10 11	11:52 4:57	6:35 4:03	5:17 0:54	Kickoff Kickoff	ARZ 25 ARZ 25	16/56 3/-5	DAL 19 ARZ 20	FG Punt
12	0:36	0:00	0:36	Downs	DAL 3	1/-1	DAL 3	Game	12	2:57	0:36	2:21	Punt	ARZ 13	9/85	DAL 2	Downs
				COWE	BOYS								RAM	S			
1	15:00	11:30	3:30	Kickoff	DAL 20	7/64	LA 16 LA 10	FG	1	11:30	7:07 12:39	4:23	Kickoff	LA 16	9/53	DAL 31	FG
3	7:07 12:39	14:05 10:53	8:02 1:46	Kickoff Kickoff	DAL 19 DAL 25	15/81 4/75	LA 10	TD TD	2	14:05 10:53	8:29	1:26 2:24	Kickoff Kickoff	DAL 35 LA 25	5/9 5/12	DAL 26 LA 37	FG Punt
4	6:33	1:51	4:42	Kickoff	DAL 25	9/75	LA 10	TD	4	8:29	6:33	1:56	Muffed Punt		5/18	DAL 7	TD
5 6	13:10 7:26	10:41 4:58	2:29 2:28	Punt Kickoff	DAL 14 DAL 25	5/15 5/22	DAL 29 DAL 47	Punt Punt	<u>5</u>	1:51 15:00	0:00 13:10	1:51 1:50	Kickoff Kickoff	LA 25 LA 21	8/49 3/3	DAL 26 LA 24	FG Punt
7	2:59	1:22	1:37	Kickoff	DAL 25	3/4	DAL 29	Punt	7	10:41	7:26	3:15	Punt	LA 34	8/54	DAL 12	FG
8 9	11:56 9:41	11:00 7:11	0:56 2:30	Kickoff Kickoff	DAL 21 DAL 25	3/1 5/75	DAL 22 LA 28	INT TD	8	4:58 1:22	2:59 11:56	1:59 4:26	Punt Punt	LA 10 LA 12	4/90 11/78	LA 47 DAL 10	TD FG
10	1:55	0:27	1:28	Kickoff	DAL 25		LA 48	Downs	10	11:00	9:41	1:19	INT	DAL 29	4/4	DAL 25	FG
									11 12	7:11 0:27	5:16 0:00	5:16 0:27	Kickoff Downs	LA 17 LA 39	12/68 1/-1	DAL 15 LA 39	FG Game
										0.27	0.00	U.LI			., .	Littoo	Cume
1	15:00	8:24	6:36	COWE Kickoff	DAL 25	12/75	GB 2	TD	1	8:24	4:01	4:23	PACKE Kickoff	<b>RS</b> GB 25	8/75	DAL 10	TD
2	4:01	13:37	5:24	Kickoff	DAL 25	11/75	GB 5	TD	2	13:37	12:06	1:31	Kickoff	GB 25	3/-16	GB 9	Punt
3 4	12:06 0:54	6:10 0:00	5:56 0:54	Punt Kickoff	DAL 43 DAL 25	10/57 5/19	GB 10 50	TD Half	3	6:10 15:00	0:54 11:09	5:16 3:51	Kickoff Kickoff	GB 25 GB 25	13/75 9/71	DAL 7 DAL 4	TD FG
5	11:09	7:37	3:32	Kickoff	DAL 25	6/20	50	Punt	5	7:37	14:54	7:43	Punt	GB 25 GB 12	14/88	DAL 4 DAL 10	TD
6	14:54	11:45	3:09	Kickoff	DAL 25	8/50	GB 25	FG	6	11:45	10:37	1:08	Kickoff	GB 19	3/9	GB 28	Punt
, 8	10:37 9:56	9:56 1:13	0:41 8:43	Punt Kickoff	DAL 12 DAL 21	2/3 17/79	DAL 15 GB 11	INT TD	7	1:13	0:11	1:02	Kickoff	GB 25	9/75	DAL 12	TD
9	0:11	0:00	0:11	Kickoff	DAL 25	2/28	DAL 25	Fumble									
				COWE	BOYS								49ER	S			
1	15:00	14:00	1:00	Kickoff	DAL 25	3/5	DAL 30	Punt	1	12:42	11:24	1:18	Kickoff	SF 25	3/1	SF 26	Punt
<b>'</b>	14:00 11:24	12:42 7:56	1:18 3:28	Fumble Punt	SF 20 DAL 26	3/20 7/74	SF 1 SF 25	TD TD	2	7:56 2:15	4:28 0:29	3:28 1:46	Kickoff Punt	SF 23 SF 10	9/53 4/35	DAL 24 SF 45	FG Punt
3	4:28	2:15	2:13	Kickoff	DAL 25	4/30	SF 45	Punt	4	10:26	5:49	4:37	Kickoff	SF 14	7/28	SF 42	Punt
3 4	0.20	10:26	5:03 1:33	Punt Punt	DAL 14 DAL 6	12/86 3/3	SF 18 DAL 9	TD Punt	<u>5</u>	4:16 15:00	0:36 11:12	3:40 3:48	Punt Kickoff	SF 40 SF 25	9/41 9/47	DAL 5 DAL 28	Fumble Downs
3 4 5 6	0:29 5:49	4:16															
3 4 5 6 7	5:49 0:36	4:16 0:00	0:36	Fumble	DAL 19	4/28	DAL 45	Half	7	10:58	8:27	2:31	Kickoff	SF 28	6/7	SF 35	Punt
3 4 5 6 7	5:49 0:36 11:12	0:00 10:58	0:36 0:14	Fumble Downs	DAL 19 DAL 28	1/72	DAL 28	TD	8	0:43	0:00	0:43	Kickoff	SF 25	3/4	SF 42	Fumble
3 4 5 6 7 8 9	5:49 0:36	0:00	0:36	Fumble	DAL 19												

### 2017 SEASON DRIVE CHARTS, cont.

	Time	Time	Elapsed	How Ball	Start	Plays/	Last	L		Time	Time		How Ball	Start	Plays/	Last	
Drive	Start	End	Time	Obtained COWB	Yd. Line	Yards	Yd. Line	Result	Drive	Start	End	Time	Obtained REDS#	Yd. Line	Yards	Yd. Line	Result
1	15:00	14:52	0:08	Kickoff	DAL 25	1/4	DAL 25	Fumble	1	14:52	13:13	1:39	Fumble	DAL 29	4/9	DAL 20	FG
2	13:13	10:32	2:41	Kickoff	DAL 25	5/75	WAS 13	TD	2	10:32	6:36	3:56	Kickoff	WAS 25	7/75	DAL 1	TD
3 4	6:36 10:04	12:57 8:00	8:39 2:04	Kickoff Kickoff	DAL 25 DAL 25	14/44 3/-3	WAS 31 DAL 22	MISS FG Punt	3	12:57 8:00	10:04 2:59	2:53 5:01	Missed FG Punt	WAS 39 WAS 27	7/38 8/55	DAL 23 DAL 18	FG BLK FG
5	2:59	2:20	0:39			2/2	WAS 1	TD	5	2:20	0:59	1:21	Kickoff	WAS 25	5/17	WAS 42	Punt
6	0:59	0:19	0:40	Punt	DAL 9	3/7	DAL 16	Punt	6	0:19	0:00	0:19	Kickoff	WAS 40	1/-7	WAS 40	Half
7	12:23	8:39	3:44	Fumble	WAS 45	9/27	WAS 18	FG	7	15:00	12:23	2:37	Punt	WAS 21	6/24	50	Fumble
8 9	8:31 4:40	6:23 0:38	2:08 4:02	Fumble Punt	WAS 26 DAL 43	4/-4 10/48	WAS 30 WAS 9	FG FG	8 9	8:39 6:23	8:31 4:40	0:08 1:43	Kickoff Kickoff	WAS 21	0/0 3/-2	WAS 19	Fumble Punt
10	13:36	8:43	4:53	Punt	DAL 37	9/44	WAS 19	FG	10	0:38	13:36	2:02	Kickoff	WAS 25	3/4	WAS 29	Punt
11	4:35	0:54	3:41	Kickoff	DAL 14	8/31	DAL 45	Punt	11	8:43	4:35	4:08	Kickoff	WAS 25	14/75	DAL 1	TD
									12 13	0:54 0:21	0:21 0:00	0:33 0:21	Punt	WAS 12	2/4 1/10	WAS 16	INT
									13	0.21	0.00	0.21	Kickoff	WAS 25	1/10	WAS 25	Game
				COWB	OYS								CHIE	FS			
1	15:00	11:44	3:16	Kickoff	DAL 25	6/28	KC 47	Punt	1	11:44	10:05	1:39	Punt	KC 13	3/1	KC 14	Punt
3	10:05 6:34	8:37 2:36	1:28 3:58	Punt Punt	DAL 37 DAL 39	3/0 7/61	DAL 37 KC 6	Punt TD	<u>2</u> 3	8:37 2:36	6:34 13:53	2:03 3:43	Punt Kickoff	KC 13 KC 25	3/2 7/33	KC 15 DAL 42	Punt Punt
4	13:53	12:27	1:26	Punt	DAL 20	3/3	DAL 23	Punt	4	12:27	7:19	5:08	Punt	KC 36	9/44	DAL 20	FG
5	7:19	3:20	3:59	Klckoff	DAL 25	8/28	KC 47	Punt	5	3:20	1:44	1:36	Punt	KC 18	4/25	KC 43	Punt
<u>ნ</u> 7	1:44 9:06	0:13 3:29	1:31 5:37	Punt	DAL 18 DAL 25	7/82 12/75	KC 10	TD TD	6	0:13 15:00	0:00 9:06	0:13 5:54	Kickoff Klckoff	KC 37	2/63 9/62	DAL 2	TD TD
8	0:44	8:58	6:46	Kickoff Punt	DAL 25	13/87	KC 7	TD	8	3:29	0:44	2:45	Kickoff	KC 38 KC 25	9/62 3/-6	KC 19	Punt
9	5:05	1:49	3:16	INT	DAL 39	6/18	KC 43	Punt	9	8:58	5:05	3:53	Kickoff	KC 22	10/35	DAL 43	INT
									10	1:49	0:00	1:49	Punt	KC 2	6/41	KC 35	Game
				COWB	ove								FALCO	ONC.			
1	15:00	9:09	5:51	Kickoff	DAL 25	9/33	ATL 42	Punt	1	9:09	7:49	1:20	FALCO Punt	ATL 10	3/3	ATL 13	INT
2	7:49	6:19	1:30	Int	ATL 21	4/21	ATL 11	TD	2	6:19	0:00	6:19	Kickoff	ATL 23	11/45	DAL 32	FG
3	15:00	10:57	4:03	Kickoff	DAL 31	6/27	ATL 42	Punt	3	10:57	6:55	4:02	Punt	ATL 2	7/20	ATL 22	Punt
4 5	6:55 1:31	4:56 0:08	1:59 1:23	Punt Kickoff	DAL 48 DAL 25	3/-6 8/31	DAL 42 ATL 39	Punt Fumble	4 5	4:56 0:08	1:31 0:00	3:25 0:08	Punt Fumble	ATL 20 ATL 44	9/80 2/0	DAL 1 ATL 44	TD Half
6	8:26	2:29	5:57	Kickoff	DAL 30	10/50	ATL 20	MISS FG	6	15:00	8:26	6:34	Kickoff	ATL 25	11/75	DAL 3	TD
7	13:48	12:23	1:25	Kickoff	DAL 25	3/-9	DAL 16	Punt	7	2:29	13:48	3:41	MISS FG	ATL 28	7/72	DAL 1	TD
8 9	8:28	4:11	4:17	Kickoff	DAL 17		ATL 20	Downs	8 9	12:23	8:28	3:55	Punt	ATL 43	8/46	DAL 11	FG
9 10	3:48 1:01	3:20 0:00	0:28	Punt	DAL 27	2/0	DAL 35	Fumble	9	4:11	3:48	0:23	Downs	ATL 31	3/-2	ATL 29	Punt
			1:01	Downs	DAL 26	2/14	DAL 34	Game	10	3:20	1:01	2:19	Fumble	DAL 27	5/1	DAL 31	Downs
10	1.01	0.00	1:01	Downs	DAL 26	2/14	DAL 34	Game	10	3:20	1:01	2:19	Fumble	DAL 27	5/1	DAL 31	Downs
1				COWB	OYS								EAGL	.ES			
1 2	15:00 9:03	13:22	1:38	COWB	OYS PHI 37	4/7	PHI 30	FG	1	3:20 13:22 3:16	9:03	4:19	EAGL Kickoff	.ES PHI 25	5/1 8/75 5/32	DAL 4	Downs TD Punt
1 2 3	15:00 9:03 1:21	13:22 3:16 1:07	1:38 5:47 0:14	COWBO Kickoff Kickoff Punt	OYS PHI 37 DAL 26 DAL 20	4/7 11/65 2/0	PHI 30 PHI 9 DAL 20	FG FG INT	1 2 3	13:22 3:16 1:07	9:03 1:21 0:13	4:19 1:55 0:54	EAGL Kickoff Kickoff INT	.ES PHI 25 PHI 23 DAL 15	8/75 5/32 4/-1	DAL 4 DAL 45 DAL 16	TD Punt MISS FG
1 2 3 4	15:00 9:03 1:21 0:13	13:22 3:16 1:07 14:14	1:38 5:47 0:14 0:59	COWB Kickoff Kickoff Punt MISS FG	OYS  PHI 37  DAL 26  DAL 20  DAL 24	4/7 11/65 2/0 3/6	PHI 30 PHI 9 DAL 20 DAL 30	FG FG INT Punt	1 2 3 4	13:22 3:16 1:07 14:14	9:03 1:21 0:13 13:11	4:19 1:55 0:54 1:03	EAGL Kickoff Kickoff INT Punt	PHI 25 PHI 23 DAL 15 PHI 22	8/75 5/32 4/-1 3/5	DAL 4 DAL 45 DAL 16 PHI 27	TD Punt MISS FG Punt
1 2 3 4 5	15:00 9:03 1:21 0:13 13:11	13:22 3:16 1:07 14:14 12:14	1:38 5:47 0:14 0:59 0:57	COWBO Kickoff Kickoff Punt MISS FG Punt	OYS PHI 37 DAL 26 DAL 20 DAL 24 DAL 28	4/7 11/65 2/0 3/6 3/2	PHI 30 PHI 9 DAL 20 DAL 30 DAL 30	FG FG INT Punt Punt	1 2 3 4 5	13:22 3:16 1:07 14:14 12:14	9:03 1:21 0:13 13:11 10:37	4:19 1:55 0:54 1:03 1:37	EAGL Kickoff Kickoff INT Punt Punt	PHI 25 PHI 23 DAL 15 PHI 22 PHI 9	8/75 5/32 4/-1 3/5 3/5	DAL 4 DAL 45 DAL 16 PHI 27 PHI 14	TD Punt MISS FG Punt Punt
1 2 3 4 5 6 7	15:00 9:03 1:21 0:13	13:22 3:16 1:07 14:14	1:38 5:47 0:14 0:59	COWB Kickoff Kickoff Punt MISS FG	OYS  PHI 37  DAL 26  DAL 20  DAL 24	4/7 11/65 2/0 3/6	PHI 30 PHI 9 DAL 20 DAL 30	FG FG INT Punt	1 2 3 4	13:22 3:16 1:07 14:14	9:03 1:21 0:13 13:11	4:19 1:55 0:54 1:03	EAGL Kickoff Kickoff INT Punt	PHI 25 PHI 23 DAL 15 PHI 22	8/75 5/32 4/-1 3/5	DAL 4 DAL 45 DAL 16 PHI 27	TD Punt MISS FG Punt
1 2 3 4 5 6 7	15:00 9:03 1:21 0:13 13:11 10:37 8:14 0:02	13:22 3:16 1:07 14:14 12:14 9:04 0:55 0:00	1:38 5:47 0:14 0:59 0:57 1:33 7:19 0:02	Kickoff Kickoff Punt MISS FG Punt Punt Punt Punt Punt Punt Punt	PHI 37 DAL 26 DAL 20 DAL 24 DAL 28 DAL 25 DAL 12 DAL 26	4/7 11/65 2/0 3/6 3/2 3/-7 15/59 1/-1	PHI 30 PHI 9 DAL 20 DAL 30 DAL 30 DAL 18 PHI 29 DAL 26	FG FG INT Punt Punt INT FG Half	1 2 3 4 5 6 7	13:22 3:16 1:07 14:14 12:14 9:04 0:55 15:00	9:03 1:21 0:13 13:11 10:37 8:14 0:02	4:19 1:55 0:54 1:03 1:37 0:50 0:53 4:04	EAGL Kickoff Kickoff INT Punt Punt INT Kickoff Kickoff	PHI 25 PHI 23 DAL 15 PHI 22 PHI 9 DAL 46 PHI 25	8/75 5/32 4/-1 3/5 3/5 3/2 3/2 8/75	DAL 4 DAL 45 DAL 16 PHI 27 PHI 14 DAL 44 PHI 27 DAL 11	TD Punt MISS FG Punt Punt Punt Punt TD
1 2 3 4 5 6 7 8	15:00 9:03 1:21 0:13 13:11 10:37 8:14 0:02	13:22 3:16 1:07 14:14 12:14 9:04 0:55 0:00 8:08	1:38 5:47 0:14 0:59 0:57 1:33 7:19 0:02	Kickoff Kickoff Punt MISS FG Punt Punt Punt Punt Punt Kickoff	OYS  PHI 37 DAL 26 DAL 20 DAL 24 DAL 28 DAL 25 DAL 12 DAL 26 DAL 29	4/7 11/65 2/0 3/6 3/2 3/-7 15/59 1/-1 5/32	PHI 30 PHI 9 DAL 20 DAL 30 DAL 30 DAL 18 PHI 29 DAL 26 PHI 39	FG FG INT Punt Punt INT FG Half	1 2 3 4 5 6 7	13:22 3:16 1:07 14:14 12:14 9:04 0:55 15:00 8:08	9:03 1:21 0:13 13:11 10:37 8:14 0:02 10:56 5:40	4:19 1:55 0:54 1:03 1:37 0:50 0:53 4:04 2:28	EAGL Kickoff Kickoff INT Punt Punt INT Kickoff Kickoff	PHI 25 PHI 23 DAL 15 PHI 22 PHI 9 DAL 46 PHI 25 PHI 25 PHI 10	8/75 5/32 4/-1 3/5 3/5 3/2 3/2 8/75 5/90	DAL 4 DAL 45 DAL 16 PHI 27 PHI 14 DAL 44 PHI 27 DAL 11 DAL 11	TD Punt MISS FG Punt Punt Punt Punt TD TD
1 2 3 4 5 6 7 8 9	15:00 9:03 1:21 0:13 13:11 10:37 8:14 0:02 10:56 5:40	13:22 3:16 1:07 14:14 12:14 9:04 0:55 0:00 8:08 2:50	1:38 5:47 0:14 0:59 0:57 1:33 7:19 0:02 2:48 2:50	COWBO Kickoff Kickoff Punt MISS FG Punt Punt Punt Punt Kickoff Kickoff	PHI 37 DAL 26 DAL 20 DAL 24 DAL 28 DAL 25 DAL 12 DAL 26 DAL 29 DAL 25	4/7 11/65 2/0 3/6 3/2 3/-7 15/59 1/-1 5/32 5/20	PHI 30 PHI 9 DAL 20 DAL 30 DAL 30 DAL 18 PHI 29 DAL 26 PHI 39 DAL 45	FG INT Punt Punt INT FG Half Punt	1 2 3 4 5 6 7 8 9	13:22 3:16 1:07 14:14 12:14 9:04 0:55 15:00 8:08 2:50	9:03 1:21 0:13 13:11 10:37 8:14 0:02 10:56 5:40 12:02	4:19 1:55 0:54 1:03 1:37 0:50 0:53 4:04 2:28 5:48	EAGL Kickoff Kickoff Kickoff INT Punt Punt INT Kickoff Kickoff Punt Punt	PHI 25 PHI 23 DAL 15 PHI 22 PHI 9 DAL 46 PHI 25 PHI 25 PHI 10 PHI 15	8/75 5/32 4/-1 3/5 3/5 3/2 3/2 8/75 5/90 11/85	DAL 4 DAL 45 DAL 16 PHI 27 PHI 14 DAL 44 PHI 27 DAL 11 DAL 11	TD Punt MISS FG Punt Punt Punt Punt TD TD TD
1 2 3 4 5 6 7 8	15:00 9:03 1:21 0:13 13:11 10:37 8:14 0:02	13:22 3:16 1:07 14:14 12:14 9:04 0:55 0:00 8:08	1:38 5:47 0:14 0:59 0:57 1:33 7:19 0:02	Kickoff Kickoff Punt MISS FG Punt Punt Punt Punt Punt Kickoff	PHI 37 DAL 26 DAL 20 DAL 24 DAL 28 DAL 25 DAL 12 DAL 26 DAL 29 DAL 25 DAL 30 DAL 31	4/7 11/65 2/0 3/6 3/2 3/-7 15/59 1/-1 5/32	PHI 30 PHI 9 DAL 20 DAL 30 DAL 30 DAL 18 PHI 29 DAL 26 PHI 39	FG FG INT Punt Punt INT FG Half	1 2 3 4 5 6 7	13:22 3:16 1:07 14:14 12:14 9:04 0:55 15:00 8:08	9:03 1:21 0:13 13:11 10:37 8:14 0:02 10:56 5:40	4:19 1:55 0:54 1:03 1:37 0:50 0:53 4:04 2:28	EAGL Kickoff Kickoff INT Punt Punt INT Kickoff Kickoff	PHI 25 PHI 23 DAL 15 PHI 22 PHI 9 DAL 46 PHI 25 PHI 25 PHI 10	8/75 5/32 4/-1 3/5 3/5 3/2 3/2 8/75 5/90	DAL 4 DAL 45 DAL 16 PHI 27 PHI 14 DAL 44 PHI 27 DAL 11 DAL 11	TD Punt MISS FG Punt Punt Punt Punt TD TD
1 2 3 4 5 6 7 8 9 10	15:00 9:03 1:21 0:13 13:11 10:37 8:14 0:02 10:56 5:40 12:02	13:22 3:16 1:07 14:14 12:14 9:04 0:55 0:00 8:08 2:50 10:43	1:38 5:47 0:14 0:59 0:57 1:33 7:19 0:02 2:48 2:50 1:19	COWBI Kickoff Kickoff Punt MISS FG Punt Punt Punt Punt Kickoff Kickoff Kickoff	PHI 37 DAL 26 DAL 20 DAL 24 DAL 28 DAL 25 DAL 12 DAL 26 DAL 29 DAL 25 DAL 40	4/7 11/65 2/0 3/6 3/2 3/-7 15/59 1/-1 5/32 5/20 3/-3	PHI 30 PHI 9 DAL 20 DAL 30 DAL 30 DAL 18 PHI 29 DAL 26 PHI 39 DAL 45 DAL 45	FG FG INT Punt Punt INT FG Half Punt Punt Funt Funt Funt	1 2 3 4 5 6 7 8 9	13:22 3:16 1:07 14:14 12:14 9:04 0:55 15:00 8:08 2:50 7:01	9:03 1:21 0:13 13:11 10:37 8:14 0:02 10:56 5:40 12:02 3:14	4:19 1:55 0:54 1:03 1:37 0:50 0:53 4:04 2:28 5:48 3:47	EAGL Kickoff Kickoff INT Punt Punt INT Kickoff Kickoff Funt Punt INT KICKOFF Punt INT	PHI 25 PHI 23 DAL 15 PHI 22 PHI 9 DAL 46 PHI 25 PHI 25 PHI 10 PHI 15 PHI 10	8/75 5/32 4/-1 3/5 3/5 3/2 3/2 8/75 5/90 11/85 5/21	DAL 4 DAL 45 DAL 16 PHI 27 PHI 14 DAL 44 PHI 27 DAL 11 DAL 11 DAL 17 PHI 31	TD Punt MISS FG Punt Punt Punt Punt TD TD TD Punt
1 2 3 4 5 6 7 8 9 10 11 12	15:00 9:03 1:21 0:13 13:11 10:37 8:14 0:02 10:56 5:40 12:02 10:43	13:22 3:16 1:07 14:14 12:14 9:04 0:55 0:00 8:08 2:50 10:43 7:01	1:38 5:47 0:14 0:59 0:57 1:33 7:19 0:02 2:48 2:50 1:19 3:42	COWBI Kickoff Kickoff Punt MISS FG Punt Punt Punt Kickoff Kickoff Kickoff Kickoff Funt Kickoff Kickoff Kickoff Funt	PHI 37 DAL 26 DAL 20 DAL 24 DAL 25 DAL 12 DAL 26 DAL 25 DAL 12 DAL 26 DAL 29 DAL 25 DAL 34 DAL 34 DAL 24	4/7 11/65 2/0 3/6 3/2 3/-7 15/59 1/-1 5/32 5/20 3/-3 8/55	PHI 30 PHI 9 DAL 20 DAL 30 DAL 30 DAL 18 PHI 29 DAL 26 PHI 39 DAL 45 DAL 45 PHI 11	FG FG INT Punt Punt INT FG Half Punt Punt Fumble INT	1 2 3 4 5 6 7 8 9	13:22 3:16 1:07 14:14 12:14 9:04 0:55 15:00 8:08 2:50 7:01	9:03 1:21 0:13 13:11 10:37 8:14 0:02 10:56 5:40 12:02 3:14	4:19 1:55 0:54 1:03 1:37 0:50 0:53 4:04 2:28 5:48 3:47	EAGL Kickoff Kickoff INT Punt Punt INT Kickoff Kickoff Funt Punt INT Funt Punt Punt INT Punt	PHI 25 PHI 27 PHI 23 DAL 15 PHI 22 PHI 9 DAL 45 PHI 25 PHI 10 PHI 15 PHI 10 PHI 15	8/75 5/32 4/-1 3/5 3/5 3/2 3/2 8/75 5/90 11/85 5/21	DAL 4 DAL 45 DAL 16 PHI 27 PHI 14 DAL 44 PHI 27 DAL 11 DAL 11 DAL 17 PHI 31	TD Punt MISS FG Punt Punt Punt Punt TD TD TD Punt
1 2 3 4 5 6 7 8 9 10 11 12	15:00 9:03 1:21 0:13 13:11 10:37 8:14 0:02 10:56 5:40 12:02 10:43	13:22 3:16 1:07 14:14 12:14 9:04 0:55 0:00 8:08 2:50 10:43 7:01	1:38 5:47 0:14 0:59 0:57 1:33 7:19 0:02 2:48 2:50 1:19 3:42	COWBI Kickoff Kickoff Punt MISS FG Punt Punt Punt Kickoff Kickoff Kickoff Kickoff Kickoff Kickoff Kickoff COWBI	PHI 37 DAL 26 DAL 20 DAL 24 DAL 25 DAL 12 DAL 26 DAL 25 DAL 12 DAL 26 DAL 29 DAL 25 DAL 34 DAL 34 DAL 24	4/7 11/65 2/0 3/6 3/2 3/-7 15/59 1/-1 5/32 5/20 3/-3 8/55	PHI 30 PHI 9 DAL 20 DAL 30 DAL 30 DAL 18 PHI 29 DAL 26 PHI 39 DAL 45 DAL 45 PHI 11	FG FG INT Punt Punt INT FG Half Punt Punt Fumble INT	1 2 3 4 5 6 7 8 9	13:22 3:16 1:07 14:14 12:14 9:04 0:55 15:00 8:08 2:50 7:01	9:03 1:21 0:13 13:11 10:37 8:14 0:02 10:56 5:40 12:02 3:14	4:19 1:55 0:54 1:03 1:37 0:50 0:53 4:04 2:28 5:48 3:47	EAGL Kickoff Kickoff INT Punt Punt INT Kickoff Kickoff Funt Punt INT KICKOFF Punt INT	PHI 25 PHI 27 PHI 23 DAL 15 PHI 22 PHI 9 DAL 45 PHI 25 PHI 10 PHI 15 PHI 10 PHI 15	8/75 5/32 4/-1 3/5 3/5 3/2 3/2 8/75 5/90 11/85 5/21	DAL 4 DAL 45 DAL 16 PHI 27 PHI 14 DAL 44 PHI 27 DAL 11 DAL 11 DAL 17 PHI 31	TD Punt MISS FG Punt Punt Punt Punt TD TD TD Punt
1 2 3 4 5 6 7 8 9 10 11 12	15:00 9:03 1:21 0:13 13:11 10:37 8:14 0:02 10:56 5:40 12:02 10:43 3:14	13:22 3:16 1:07 14:14 12:14 9:04 0:55 0:00 8:08 2:50 10:43 7:01 1:51	1:38 5:47 0:14 0:59 0:57 1:33 7:19 0:02 2:48 2:50 1:19 3:42 1:23	COWBI Kickoff Punt MISS FG Punt Punt Punt Punt Kickoff Kickoff Kickoff Kickoff Kickoff Kickoff Kickoff Miss FG	PHI 37 DAL 26 DAL 20 DAL 24 DAL 25 DAL 12 DAL 26 DAL 25 DAL 12 DAL 26 DAL 29 DAL 25 DAL 25 DAL 34 DAL 34 DAL 24	4/7 11/65 2/0 3/6 3/2 3/-7 15/59 1/-1 5/32 5/20 3/-3 8/55 3/-5	PHI 30 PHI 9 DAL 20 DAL 30 DAL 18 PHI 29 DAL 26 PHI 39 DAL 45 PHI 11 DAL 19	FG FG INT Punt INT FG Half Punt Fumble INT Punt Punt Punt Punt	1 2 3 4 5 6 6 7 8 9 10 11 12 12	13:22 3:16 1:07 14:14 12:14 9:04 0:55 15:00 8:08 2:50 7:01 1:51	9:03 1:21 0:13 13:11 10:37 8:14 0:02 10:56 5:40 12:02 3:14 0:00	4:19 1:55 0:54 1:03 1:37 0:50 0:53 4:04 2:28 5:48 3:47 1:51	EAGL Kickoff Kickoff INT Punt Punt INT Kickoff Kickoff Punt Punt Punt Punt Punt Punt Punt Punt	PHI 25 PHI 23 DAL 15 PHI 22 PHI 9 DAL 46 PHI 25 PHI 10 PHI 15 PHI 10 PHI 25  BERS LAC 13 LAC 7	8/75 5/32 4/-1 3/5 3/5 3/2 3/2 8/75 5/90 11/85 5/21 3/-3	DAL 4 DAL 45 DAL 16 PHI 27 PHI 14 DAL 11 DAL 11 DAL 11 DAL 17 PHI 23	TD Punt MISS FG Punt Punt Punt TD TD TD TD Funt Game  MISS FG Downs
1 2 3 4 5 6 7 8 9 10 11 12	15:00 9:03 1:21 0:13 13:11 10:37 8:14 0:02 10:56 5:40 12:02 10:43 3:14	13:22 3:16 1:07 14:14 12:14 9:04 0:55 0:00 8:08 2:50 10:43 7:01 1:51	1:38 5:47 0:14 0:59 0:57 1:33 0:02 2:48 2:50 1:19 2:22 1:23	COWBI Kickoff Kickoff Punt MISS FG Punt Punt Punt Kickoff Kickoff Kickoff Kickoff Funt COWBI Kickoff Downs	PHI 37 DAL 26 DAL 20 DAL 24 DAL 25 DAL 25 DAL 26 DAL 26 DAL 25 DAL 26 DAL 29 DAL 25 DAL 40 DAL 34 DAL 24  OYS DAL 21 DAL 25 DAL 21 DAL 25 DAL 41	4/7 11/65 2/0 3/6 3/2 3/-7 15/59 1/-1 5/32 5/20 3/-3 8/55 3/-5	PHI 30 PHI 9 DAL 20 DAL 30 DAL 18 PHI 29 DAL 26 PHI 39 DAL 45 DAL 45 DAL 45 DAL 49	FG FG INT Punt Punt INT FG Half Punt Fumble INT Punt Punt Punt Punt	1 2 3 4 5 6 6 7 8 9 10 11 12 12 2 3	13:22 3:16 1:07 14:14 12:14 9:05 15:00 8:08 2:50 7:01 1:51	9:03 1:21 0:13 13:11 10:37 8:14 0:02 10:56 5:40 12:02 3:14 0:00	4:19 1:55 0:54 1:03 1:37 0:53 4:04 2:28 5:48 3:47 1:51 4:00 5:18 6:59	EAGL Kickoff Kickoff INT Punt Punt INT Kickoff Kickoff Vunt Punt INT Punt Punt Punt Punt Punt Punt Punt	PHI 25 PHI 27 PHI 27 PHI 28 PHI 22 PHI 9 DAL 46 PHI 25 PHI 25 PHI 10 PHI 15 PHI 10 PHI 25 PHI 10 PHI 25	8/75 5/32 4/-1 3/5 3/5 3/2 8/75 5/90 11/85 5/21 3/-3 8/70 9/89 14/66	DAL 4 DAL 45 DAL 16 PHI 27 PHI 14 DAL 42 DAL 11 DAL 11 DAL 11 DAL 17 PHI 31 DAL 17 DAL 16 DAL 4	TD Punt MISS FG Punt Punt Punt TD TD TD TD Game  MISS FG Downs FG
1 2 3 4 5 6 7 8 9 10 11 12	15:00 9:03 1:21 0:13 13:11 10:37 8:14 0:02 10:56 5:40 12:02 10:43 3:14 15:00 8:58 13:28 1:56	13:22 3:16 1:07 14:14 12:14 9:04 0:55 0:00 8:08 2:50 10:43 7:01 1:51 12:58 3:46 8:55 0:16	1:38 5:47 0:14 0:59 0:57 1:33 7:19 0:02 2:48 2:50 1:19 3:42 1:23	COWBI Kickoff Funt MISS FG Punt Punt Punt Kickoff Kickoff Kickoff Kickoff Kickoff Kickoff Kickoff Dunt COWBI Kickoff MISS FG Downs Kickoff	PHI 37 DAL 26 DAL 20 DAL 24 DAL 25 DAL 12 DAL 26 DAL 25 DAL 34 DAL 25 DAL 40 DAL 34 DAL 24  OYS  DAL 21 DAL 25 DAL 24  OYS DAL 21 DAL 25 DAL 34 DAL 34	4/7 11/65 2/0 3/6 3/2 3/-7 15/59 1/-1 5/32 5/20 3/-3 8/55 3/-5	PHI 30 PHI 9 DAL 20 DAL 30 DAL 18 PHI 29 DAL 26 PHI 39 DAL 45 DAL 45 DAL 45 DAL 45 DAL 45 DAL 32 DAL 32 DAL 32 DAL 32	FG FG INT Punt Punt INT FG Half Punt Funt Fumble INT Punt Punt Punt Punt Punt Punt Punt Punt	1 2 3 4 5 6 7 8 9 10 11 12	13:22 3:16 1:07 14:14 12:14 12:14 0:55 15:00 8:08 2:50 7:01 1:51	9:03 1:21 0:13 13:11 10:37 8:14 0:02 10:56 5:40 12:02 3:14 0:00 8:58 13:28 1:56 0:00	4:19 1:55 0:54 1:03 1:37 0:50 0:53 4:04 2:28 3:47 1:51 4:00 5:18 6:59 0:16	Kickoff Kickoff INT Punt Punt INT Kickoff Kickoff Kickoff Punt Punt INT Punt INT Punt INT Punt INT Punt INT Punt Punt Punt Punt Punt	PHI 25 PHI 23 DAL 15 PHI 22 PHI 92 PHI 95 PHI 95 PHI 95 PHI 15 PHI 10 PHI 15 PHI 10 PHI 25 LAC 13 LAC 7 LAC 30 LAC 16	8/75 5/32 4/-1 3/5 3/5 3/2 3/2 3/2 8/75 5/90 11/85 5/21 3/-3	DAL 4 DAL 45 DAL 16 PHI 27 PHI 14 DAL 44 PHI 27 DAL 11 DAL 11 DAL 17 PHI 31 PHI 23  DAL 17 DAL 16 DAL 17 DAL 16	TD Punt MISS FG Punt Punt Punt TD TD TD TD Punt Game  MISS FG Downs FG Half
1 2 3 4 5 6 7 8 9 10 11 12	15:00 9:03 1:21 0:13 13:11 10:37 8:14 0:02 10:56 5:40 12:02 10:43 3:14	13:22 3:16 1:07 14:14 12:14 9:04 0:55 0:00 8:08 2:50 10:43 7:01 1:51	1:38 5:47 0:14 0:59 0:57 1:33 0:02 2:48 2:50 1:19 2:22 1:23	COWBI Kickoff Kickoff Punt MISS FG Punt Punt Punt Kickoff Kickoff Kickoff Kickoff Funt COWBI Kickoff Downs	PHI 37 DAL 26 DAL 20 DAL 24 DAL 25 DAL 25 DAL 26 DAL 26 DAL 25 DAL 26 DAL 29 DAL 25 DAL 40 DAL 34 DAL 24  OYS DAL 21 DAL 25 DAL 21 DAL 25 DAL 41	4/7 11/65 2/0 3/6 3/2 3/-7 15/59 1/-1 5/32 5/20 3/-3 8/55 3/-5	PHI 30 PHI 9 DAL 20 DAL 30 DAL 18 PHI 29 DAL 26 PHI 39 DAL 45 DAL 45 DAL 45 DAL 49	FG FG INT Punt Punt INT FG Half Punt Fumble INT Punt Punt Punt Punt	1 2 3 4 5 6 6 7 8 9 10 11 12 12 2 3	13:22 3:16 1:07 14:14 12:14 9:05 15:00 8:08 2:50 7:01 1:51	9:03 1:21 0:13 13:11 10:37 8:14 0:02 10:56 5:40 12:02 3:14 0:00	4:19 1:55 0:54 1:03 1:37 0:53 4:04 2:28 5:48 3:47 1:51 4:00 5:18 6:59	EAGL Kickoff Kickoff INT Punt Punt INT Kickoff Kickoff Vunt Punt INT Punt Punt Punt Punt Punt Punt Punt	PHI 25 PHI 27 PHI 27 PHI 28 PHI 22 PHI 9 DAL 46 PHI 25 PHI 25 PHI 10 PHI 15 PHI 10 PHI 25 PHI 10 PHI 25	8/75 5/32 4/-1 3/5 3/5 3/2 8/75 5/90 11/85 5/21 3/-3 8/70 9/89 14/66	DAL 4 DAL 45 DAL 16 PHI 27 PHI 14 DAL 42 DAL 11 DAL 11 DAL 11 DAL 17 PHI 31 DAL 17 DAL 16 DAL 4	TD Punt MISS FG Punt Punt Punt TD TD TD TD Game  MISS FG Downs FG
1 2 3 4 5 6 7 8 9 10 11 12 13	15:00 9:03 1:21 0:13 13:11 10:37 10:56 5:40 12:02 10:43 3:14 15:00 8:58 13:28 1:56 8:59 1:46 9:58	13:22 3:16 1:07 14:14 12:14 9:04 0:55 0:00 8:08 2:50 10:43 7:01 1:51 12:58 3:46 8:55 0:16 5:45 12:48 7:41	1:38 5:47 0:14 0:59 0:57 1:33 7:39 0:02 2:48 2:50 1:19 3:42 1:23 2:02 5:12 4:33 1:40 3:18 3:58 2:17	COWBI Kickoff Punt MISS FG Punt Punt Punt Punt Kickoff Kickoff Kickoff Kickoff Miss FG Downs Kickoff Kickoff Miss FG Kickoff	PHI 37 DAL 26 DAL 20 DAL 24 DAL 25 DAL 12 DAL 26 DAL 25 DAL 34 DAL 24  OYS DAL 21 DAL 25 DAL 4 DAL 33 DAL 34 DAL 35	4/7 11/65 2/0 3/6 3/2 3/-7 15/59 1/-1 5/32 5/20 3/-3 8/55 3/-5 3/-5 9/24 7/28 5/18 7/22 9/81 6/62	PHI 30 PHI 9 DAL 20 DAL 30 DAL 18 PHI 29 DAL 26 PHI 39 DAL 45 PHI 11 DAL 19 DAL 45 PHI 11 DAL 19	FG FG INT Punt Punt FG Half Punt Punt Punt Punt Punt Punt Punt Punt	1 2 3 4 5 6 7 8 9 10 11 12 1 2 3 4 4 5 6 7 7	13:22 3:16 1:07 14:14 12:14 9:04 0:55 15:00 8:08 2:50 7:01 1:51 12:58 3:46 8:55 0:16 15:05 15:45 12:48	9:03 1:21 0:13 13:11 10:37 8:14 0:02 10:56 5:40 12:02 3:14 0:00 8:58 13:28 1:56 0:00 8:59 1:46 9:58	4:19 1:55 0:54 1:03 1:37 0:50 0:53 4:04 2:28 5:48 3:47 1:51 4:00 5:18 6:59 0:16 6:01 3:59 2:50	EAGL Kickoff Kickoff INT Punt Punt INT Kickoff Kickoff Punt Punt INT Punt Punt INT Punt  CHARG Punt Punt Punt Funt Punt Funt Punt Kickoff Funt Kickoff Funt Funt Funt Funt Kickoff Funt Kickoff	PHI 25 PHI 27 PHI 27 PHI 27 PHI 22 PHI 25 PHI 25 PHI 25 PHI 25 PHI 25 PHI 10 PHI 25 PHI 15 PHI 15 PHI 15 PHI 16 PHI 25  EERS LAC 13 LAC 7 LAC 30 LAC 16 LAC 23 LAC 28 LAC 28 LAC 25	8/75 5/32 4/-1 3/5 3/5 3/2 8/75 5/90 11/85 5/21 3/-3 8/70 9/89 14/66 1/-1 10/77 8/92 6/75	DAL 4 DAL 45 DAL 16 PHI 27 PHI 14 DAL 11 DAL 11 DAL 11 DAL 17 PHI 23  DAL 17 DAL 16 DAL 4 LAC 16 DAL 4 LAC 16 DAL 4 DAL 27 DAL 42	Punt MISS FG Punt Punt Punt Punt TD TD TD Game  MISS FG Downs FG Half TD
1 2 3 4 5 6 7 8 9 10 11 12 13	15:00 9:03 1:21 0:13 13:11 10:37 8:14 0:02 10:56 5:40 12:02 10:43 3:14 15:00 8:58 13:28 1:56 1:59 1:46	13:22 3:16 1:07 14:14 12:14 9:04 0:55 0:00 8:08 2:50 10:43 7:01 1:51 12:58 3:46 8:55 0:16 5:45	1:38 5:47 0:14 0:59 0:57 1:33 7:19 0:02 2:48 2:50 1:19 3:42 1:23 2:02 5:12 4:33 1:44 3:58	COWBI Kickoff Punt MISS FG Punt Punt Punt Punt Kickoff Kickoff Kickoff Kickoff Kickoff Miss FG Downs Kickoff Kickoff Miss FG Kickoff	OYS PHI 37 DAL 26 DAL 20 DAL 24 DAL 28 DAL 25 DAL 12 DAL 26 DAL 29 DAL 25 DAL 40 DAL 34 DAL 24  OYS DAL 21 DAL 25 DAL 40 DAL 34 DAL 34 DAL 33 DAL 34 DAL 34	4/7 11/65 2/0 3/6 3/2 3/-7 15/59 1/-1 5/32 5/20 3/-3 8/55 3/-5 3/-5 9/24 7/28 5/12 9/81	PHI 30 PHI 9 DAL 20 DAL 30 DAL 30 DAL 18 PHI 29 DAL 26 PHI 39 DAL 45 DAL 45 DAL 45 DAL 49 DAL 30 DAL 49 DAL 32 LAC 44 LAC 2	FG FG INT Punt Punt INT FG Half Punt Fumble INT Punt Punt Punt Punt Punt Punt Punt Punt	1 2 3 4 5 6 6 7 8 9 10 11 12 2 3 4 4 5 6 6	13:22 3:16 1:07 14:14 12:14 12:55 15:00 8:08 2:50 7:01 1:51 12:58 3:46 8:55 0:16 15:00 5:45	9:03 1:21 0:13 13:11 10:37 8:14 0:02 10:56 5:40 12:02 3:14 0:00 8:58 13:28 1:56 0:00 8:59 1:46	4:19 1:55 0:54 1:03 1:37 0:50 0:53 4:04 2:28 5:48 3:47 1:51	EAGL Kickoff Kickoff INT Punt Punt INT Kickoff Kickoff Punt Punt Punt Punt Punt Punt Funt Punt Funt Punt Punt Punt Punt Punt Punt Punt P	PHI 25 PHI 27 PHI 22 PHI 22 PHI 25 PHI 25 PHI 25 PHI 25 PHI 25 PHI 10 PHI 15 PHI 15 PHI 15 PHI 25 LAC 13 LAC 7 LAC 30 LAC 16 LAC 23 LAC 8	8/75 5/32 4/-1 3/5 3/5 3/2 3/2 8/75 5/90 11/85 5/21 3/-3 8/70 9/89 14/66 1/-1 10/77 8/92	DAL 4 DAL 45 DAL 16 PHI 27 PHI 14 DAL 11 DAL 11 DAL 11 DAL 17 PHI 23  DAL 17 DAL 16 DAL 4 LAC 16 DAL 4 LAC 16 DAL 27	Punt MISS FG Punt Punt Punt Punt TD TD TD Funt Game  MISS FG Downs FG Half TD
1 2 3 4 5 6 7 8 9 10 11 12 13	15:00 9:03 1:21 0:13 13:11 10:37 10:56 5:40 12:02 10:43 3:14 15:00 8:58 13:28 1:56 8:59 1:46 9:58	13:22 3:16 1:07 14:14 12:14 9:04 0:55 0:00 8:08 2:50 10:43 7:01 1:51 12:58 3:46 8:55 0:16 5:45 12:48 7:41	1:38 5:47 0:14 0:59 0:57 1:33 7:39 0:02 2:48 2:50 1:19 3:42 1:23 2:02 5:12 4:33 1:40 3:18 3:58 2:17	COWBI Kickoff Punt MISS FG Punt Punt Punt Punt Kickoff Kickoff Kickoff Kickoff Miss FG Downs Kickoff Kickoff Miss FG Kickoff	OYS PHI 37 DAL 26 DAL 20 DAL 24 DAL 28 DAL 25 DAL 12 DAL 26 DAL 29 DAL 25 DAL 40 DAL 34 DAL 24  OYS  DAL 21 DAL 25 DAL 4 DAL 25 DAL 4 DAL 25 DAL 25 DAL 21 DAL 25 DAL 25 DAL 25 DAL 21 DAL 25 DAL 25 DAL 21 DAL 25 DAL 4 DAL 25 DAL 25 DAL 4 DAL 25	4/7 11/65 2/0 3/6 3/2 3/-7 15/59 1/-1 5/32 5/20 3/-3 8/55 3/-5 3/-5 9/24 7/28 5/18 7/22 9/81 6/62	PHI 30 PHI 9 DAL 20 DAL 30 DAL 18 PHI 29 DAL 26 PHI 39 DAL 45 PHI 11 DAL 19 DAL 45 PHI 11 DAL 19	FG FG INT Punt Punt FG Half Punt Punt Punt Punt Punt Punt Punt Punt	1 2 3 4 5 6 7 8 9 10 11 12 1 2 3 4 4 5 6 7 7	13:22 3:16 1:07 14:14 12:14 9:04 0:55 15:00 8:08 2:50 7:01 1:51 12:58 3:46 8:55 0:16 15:05 15:45 12:48	9:03 1:21 0:13 13:11 10:37 8:14 0:02 10:56 5:40 12:02 3:14 0:00 8:58 13:28 1:56 0:00 8:59 1:46 9:58	4:19 1:55 0:54 1:03 1:37 0:50 0:53 4:04 2:28 5:48 3:47 1:51 4:00 5:18 6:59 0:16 6:01 3:59 2:50	EAGL Kickoff Kickoff INT Punt Punt INT Kickoff Kickoff Punt Punt INT Punt Punt INT Punt  CHARG Punt Punt Punt Funt Punt Funt Punt Kickoff Funt Kickoff Funt Funt Funt Funt Kickoff Funt Kickoff	PHI 25 PHI 27 PHI 27 PHI 29 PHI 29 PHI 29 PHI 25 PHI 25 PHI 25 PHI 25 PHI 10 PHI 25 PHI 10 PHI 25 PHI 10 PHI 25 LAC 13 LAC 7 LAC 30 LAC 16 LAC 23 LAC 8 LAC 23 LAC 43	8/75 5/32 4/-1 3/5 3/5 3/2 8/75 5/90 11/85 5/21 3/-3 8/70 9/89 14/66 1/-1 10/77 8/92 6/75	DAL 4 DAL 45 DAL 16 PHI 27 PHI 14 DAL 11 DAL 11 DAL 11 DAL 17 PHI 23  DAL 17 DAL 16 DAL 4 LAC 16 DAL 4 LAC 16 DAL 4 DAL 27 DAL 42	Punt MISS FG Punt Punt Punt Punt TD TD TD Game  MISS FG Downs FG Half TD
1 2 3 4 5 6 7 8 9 10 11 12 13	15:00 9:03 1:21 0:13 13:11 10:02 10:56 5:40 12:02 10:43 3:14 15:00 8:58 13:28 1:56 8:59 7:41 15:00	13:22 3:16 1:07 14:14 12:14 9:04 0:55 0:00 8:08 2:50 10:43 7:01 1:51 12:58 3:46 8:55 0:16 5:45 12:48 7:41 6:42	1:38 5:47 0:14 0:59 0:57 1:33 7:19 0:02 2:48 2:50 1:19 3:42 1:23 2:02 5:12 4:33 1:40 3:14 3:58 2:17 0:59	COWBI Kickoff Punt MISS FG Punt Punt Punt Punt Kickoff Kickoff Kickoff Kickoff Kickoff Miss FG Downs Kickoff Kickoff Kickoff Miss FG COWBI Kickoff	OYS PHI 37 DAL 26 DAL 20 DAL 24 DAL 28 DAL 25 DAL 12 DAL 26 DAL 29 DAL 25 DAL 25 DAL 25 DAL 40 DAL 34 DAL 24  OYS DAL 21 DAL 25 DAL 4 DAL 25 DAL 25 DAL 4 DAL 25	4/7 11/65 2/0 3/6 3/2 3/-7 15/59 1/-1 5/32 5/20 3/-3 8/55 3/-5  3/9 9/24 7/28 5/18 7/22 9/81 6/62 3/14	PHI 30 PHI 9 DAL 20 DAL 30 DAL 18 PHI 29 DAL 26 PHI 39 DAL 45 PHI 11 DAL 19  DAL 30 DAL 49 DAL 32 LAC 49 LAC 42 LAC 13 DAL 39	FG FG INT Punt Punt INT FG Half Punt Fumble INT Punt Punt Punt Punt Punt Punt Punt Punt	1 2 3 4 5 6 7 8 9 10 11 12 2 3 4 5 6 7 8 8 9 11 1 1 1 1 1 1 1 1 1 1 1 1 1 1 1	13:22 3:16 1:07 14:14 12:14 9:04 9:05 15:00 8:08 2:50 7:01 1:51 12:58 3:46 8:55 0:16 15:00 5:45 12:48 6:42	9:03 1:21 0:13 13:11 10:37 8:14 0:02 10:56 5:40 12:02 3:14 0:00 8:58 13:28 1:56 0:00 8:59 1:46 9:58 0:00	4:19 1:55 0:54 1:03 1:37 0:50 0:53 4:04 2:28 5:48 3:47 1:51 4:00 5:18 6:59 0:16 6:01 3:59 2:50 6:42	EAGL Kickoff Kickoff INT Punt Punt INT Kickoff Kickoff Punt Punt Punt Punt Punt Punt Funt Punt Punt Punt Punt Punt Punt Punt P	PHI 25 PHI 27 PHI 27 PHI 28 PHI 29 PHI 29 PHI 25 PHI 25 PHI 25 PHI 25 PHI 10 PHI 25 PHI 10 PHI 25 PH	8/75 5/32 4/-1 3/5 3/5 3/2 3/2 8/75 5/90 11/85 5/21 3/-3 8/70 9/89 14/66 1/-1 10/77 8/92 6/75 12/51	DAL 4 DAL 45 DAL 16 PHI 27 PHI 14 DAL 17 DAL 11 DAL 17 PHI 23  DAL 17 DAL 16 DAL 4 LAC 16 DAL 4 LAC 16 DAL 4 LAC 16 DAL 5 DAL 17 DAL 16 DAL 17 DAL 16 DAL 5 DAL 27 DAL 15 DAL 15 DAL 16 DAL 4 LAC 16 DAL 5 DAL 42 DAL 5	Punt TD Punt Punt Punt Punt Punt TD TD TD Funt Game  MISS FG Downs FG Half TD
1 1 2 2 3 4 5 6 6 7 7 8 9 9 10 11 12 13 4 15 6 6 7 7 8	15:00 9:03 1:21 0:13 13:11 10:37 8:14 0:02 10:56 5:40 12:02 10:43 3:14 15:00 8:59 1:46 9:58 7:41	13:22 3:16 1:07 14:14 12:14 9:04 0:55 0:00 8:08 2:50 10:43 7:01 1:51 12:58 3:46 8:55 0:16 5:45 12:48 7:41 6:42	1:38 5:47 0:14 0:59 0:57 1:33 7:19 0:02 2:48 2:50 1:19 3:42 1:23 2:02 5:12 4:33 1:40 3:14 3:58 2:17 0:59	COWBI Kickoff Punt MISS FG Punt Punt Punt Punt Kickoff	OYS PHI 37 DAL 26 DAL 20 DAL 24 DAL 25 DAL 12 DAL 25 DAL 25 DAL 40 DAL 24 DAL 24 DAL 25 DAL 40 DAL 34 DAL 24  OYS DAL 21 DAL 25 DAL 41 DAL 25 DAL 42 DAL 25 DAL 41 DAL 25 DAL 41 DAL 25 DAL 4 DAL 33	4/7 11/65 2/0 3/6 3/2 3/-7 15/59 1/-1 5/32 5/20 3/-3 8/55 3/-5  3/9 9/24 5/18 7/22 9/81 6/62 3/14	PHI 30 PHI 9 DAL 20 DAL 30 DAL 30 DAL 18 PHI 29 DAL 26 PHI 39 DAL 45 DAL 45 DAL 45 PHI 11 DAL 19 DAL 30 DAL 30 DAL 32 LAC 49 LAC 2 LAC 13 DAL 39	FG FG INT Punt Punt INT FG Half Punt Fumble INT Punt Punt Punt Punt Punt Punt Punt Punt	1 2 3 4 5 6 7 8 9 10 11 12 1 2 3 4 5 6 7 7 8 9 10 11 12 12 12 13 14 15 16 17 17 18 18 18 18 18 18 18 18 18 18 18 18 18	13:22 3:16 1:07 14:14 12:14 9:04 0:55 15:00 8:08 2:50 7:01 1:51 12:58 3:46 8:55 0:16 15:00 5:45 12:48 6:42	9:03 1:21 0:13 13:11 10:37 8:14 0:02 10:56 5:40 12:02 3:14 0:00 8:58 13:28 1:56 0:00 8:59 1:46 9:58 0:00	4:19 1:55 0:54 1:03 1:37 0:50 0:53 4:04 2:28 3:47 1:51 4:00 5:18 6:59 0:16 6:01 3:59 0:16 6:42	EAGL Kickoff Kickoff INT Punt Punt INT Kickoff Kickoff Punt Punt INT Punt Punt Punt Punt Punt Punt Punt Punt	PHI 25 PHI 27 PHI 27 PHI 28 PHI 29 PHI 29 PHI 25 PHI 25 PHI 25 PHI 25 PHI 10 PHI 15 PHI 10 PHI 25  LAC 13 LAC 7 LAC 30 LAC 16 LAC 23 LAC 43  CINS  WAS 33 DAL 49	8/75 5/32 4/-1 3/5 3/5 3/2 3/2 8/75 5/90 11/85 5/21 3/-3 8/70 9/89 14/66 1/-1 10/77 8/92 6/75 12/51	DAL 4 DAL 45 DAL 16 PHI 27 PHI 14 DAL 14 DAL 11 DAL 11 DAL 11 DAL 17 PHI 31 PHI 23  DAL 17 DAL 16 DAL 3 DAL 2 DAL 5  DAL 5	TD Punt MISS FG Punt Punt Punt TD TD TD TD Punt Game  MISS FG Downs FG Half TD
1 2 3 4 5 6 7 8 9 10 11 12 13	15:00 9:03 1:21 0:13 13:11 10:37 8:14 0:02 10:56 5:40 12:02 10:43 3:14 15:00 8:58 13:28 1:56 8:59 1:46 9:58 7:41 15:00 10:10 6:01	13:22 3:16 1:07 14:14 12:14 9:04 0:55 0:00 8:08 2:50 10:43 7:01 1:51 12:58 3:46 8:55 0:16 5:45 12:48 7:41 6:42	1:38 5:47 0:14 0:59 0:57 1:33 7:19 0:02 2:48 2:50 1:19 3:42 1:23 2:02 5:12 4:33 1:40 3:14 3:58 2:17 0:59	COWBI Kickoff Punt MISS FG Punt Punt Punt Punt Kickoff Fickoff Kickoff	OYS  PHI 37 DAL 26 DAL 20 DAL 24 DAL 28 DAL 25 DAL 12 DAL 26 DAL 29 DAL 25 DAL 40 DAL 34 DAL 24  OYS  DAL 21 DAL 25 DAL 40 DAL 25 DAL 25 DAL 40 DAL 25 DAL 25 DAL 25 DAL 40 DAL 25 DAL 25 DAL 25 DAL 40 DAL 25 DAL 25 DAL 40 DAL 25 DAL 25 DAL 40 DAL 33	4/7 11/65 2/0 3/6 3/2 3/-7 15/59 1/-1 5/32 5/20 3/-3 8/55 3/-5 3/9 9/24 7/28 5/18 7/22 9/81 6/62 3/14	PHI 30 PHI 9 DAL 20 DAL 30 DAL 30 DAL 18 PHI 29 DAL 26 PHI 39 DAL 45 PHI 11 DAL 19 DAL 45 PLI 29 DAL 32 LAC 44 LAC 2 LAC 13 DAL 39 DAL 39 DAL 39 DAL 39	FG FG INT Punt Punt INT FG Half Punt Fumble INT Punt Punt Punt Punt Punt Punt Punt Punt	1 2 3 4 5 6 6 7 8 9 10 11 12 2 3 4 4 5 6 6 7 8 8 1 2 2 3	13:22 3:16 1:07 14:14 12:14 9:04 0:55 15:00 8:08 2:50 7:01 1:51 12:58 3:46 8:55 0:16 15:00 5:45 12:48 6:42	9:03 1:21 0:13 13:11 10:37 8:14 0:02 10:56 5:40 12:02 3:14 0:00 8:58 13:28 1:56 0:00 8:59 1:46 9:58 0:00	4:19 1:55 0:54 1:03 1:37 0:50 0:53 4:04 2:28 5:48 3:47 1:51 4:00 5:18 6:59 2:50 6:42	EAGL  Kickoff Kickoff INT Punt Punt INT Kickoff Kickoff Funt Punt INT Punt INT Punt INT Funt Funt Funt Funt Funt Funt Funt Funt	PHI 25 PHI 27 PHI 27 PHI 27 PHI 29 PHI 29 PHI 25 PHI 25 PHI 25 PHI 25 PHI 25 PHI 10 PHI 25 PHI 10 PHI 25 PHI 10 PHI 25  LAC 13 LAC 7 LAC 30 LAC 16 LAC 23 LAC 8 LAC 25 LAC 48 LAC 25 LAC 49 WAS 1	8/75 5/32 4/-1 3/5 3/5 3/2 3/2 3/2 8/75 5/90 11/85 5/21 3/-3 8/70 9/89 14/66 1/-1 10/77 8/92 6/75 12/51	DAL 4 DAL 45 DAL 16 PHI 27 PHI 14 PHI 27 DAL 11 DAL 11 DAL 17 PHI 31 PHI 23  DAL 16 DAL 16 DAL 16 DAL 16 DAL 17 DAL 16 DAL 17 DAL 16 DAL 27 DAL 27 DAL 27 DAL 5 DAL 5	MISS FG Downs FG Half TD TD Funt Game  MISS FG Downs FG Half TD
1 1 2 2 3 4 5 6 6 7 7 8 9 9 10 11 12 13 4 15 6 6 7 7 8	15:00 9:03 1:21 0:13 13:11 10:37 8:14 0:02 10:56 5:40 12:02 10:43 3:14 15:00 8:58 1:56 8:59 1:46 8:59 1:41 15:00 10:10 6:01 4:25 1:52	13:22 3:16 1:07 14:14 12:14 9:04 0:55 0:00 8:08 2:50 10:43 7:01 1:51 12:58 3:46 8:55 0:16 5:45 12:48 7:41 6:42	1:38 5:47 0:14 0:59 0:57 1:33 7:19 0:02 2:48 2:50 1:19 3:42 1:23 2:02 5:12 4:33 1:40 3:14 3:14 3:15 1:36 1:36 1:36 1:36 1:00 6:09	COWBI Kickoff Punt MISS FG Punt Punt Punt Kickoff Funt INT Fumble Punt	OYS  PHI 37 DAL 26 DAL 20 DAL 24 DAL 28 DAL 25 DAL 12 DAL 25 DAL 40 DAL 24  OYS  DAL 21 DAL 25 DAL 41 DAL 25 DAL 41 DAL 25 DAL 41 DAL 33 DAL 34 DAL 25 DAL 4 DAL 33 DAL 34 DAL 25 DAL 4 DAL 33 DAL 34 DAL 19 DAL 25 DAL 4 DAL 35 DAL 4 DAL 36 DAL 37 DAL 38 DAL 39 DAL 31 DAL 34 DAL 39 DAL 35 DAL 40 DAL 36 DAL 36 DAL 37 DAL 37 DAL 38 DAL 38 DAL 39 DAL 35 DAL 36 DAL 36 DAL 36 DAL 37 DAL 37 DAL 37 DAL 38 DAL 41	4/7 11/65 2/0 3/6 3/2 3/-7 15/59 1/-1 5/32 5/20 3/-3 8/55 3/-5 3/-5 3/-9 9/24 7/28 5/18 7/22 9/81 6/62 3/14	PHI 30 PHI 9 DAL 20 DAL 30 DAL 18 PHI 29 DAL 26 DAL 45 DAL 45 PHI 11 DAL 19 DAL 30 DAL 49 DAL 32 LAC 49 LAC 44 LAC 24 UAC 32 DAL 39 DAL 39	FG FG INT Punt Punt INT FG Half Punt Fumble INT Punt Punt Punt Punt Punt Punt Punt Punt	1 2 3 4 5 6 7 8 9 10 11 12 2 3 4 5 6 7 8 9	13:22 3:16 1:07 14:14 12:14 9:04 0:55 15:00 8:08 8:08 2:50 7:01 1:51 12:58 3:46 8:55 0:16 15:00 5:45 12:48 6:42	9:03 1:21 0:13 13:11 10:37 8:14 0:02 10:56 5:40 12:02 3:14 0:00 8:58 13:28 13:28 13:28 13:66 0:00 8:59 1:46 0:00	4:19 1:55 0:54 1:03 1:37 0:50 0:53 4:04 2:28 3:47 1:51 4:00 5:18 6:59 0:16 6:01 3:59 0:16 6:01 3:14 2:51 1:33 1:00 1:43	EAGL  Kickoff Kickoff INT Punt Punt Punt Kickoff Funt Punt INT Punt Punt INT Punt  CHARG Punt Punt Punt Punt Punt Punt Punt Funt Punt Funt Funt Funt Funt Funt Kickoff INT  REDSF Punt Punt Funt Funt Kickoff INT	PHI 25 PHI 27 PHI 27 PHI 27 PHI 29 PHI 29 PHI 25 PHI 25 PHI 25 PHI 25 PHI 25 PHI 10 PHI 10 PHI 15 PHI 10 PHI 25 LAC 13 LAC 7 LAC 16 LAC 23 LAC 43  WAS 33 DAL 49 WAS 1 WAS 18 WAS 25	8/75 5/32 4/-1 3/5 3/5 3/2 3/2 8/75 5/90 11/85 5/21 3/-3 8/70 9/89 14/66 1/-1 10/77 8/92 6/75 12/51	DAL 4 DAL 45 DAL 16 PHI 27 PHI 14 DAL 44 PHI 27 DAL 11 DAL 11 DAL 17 PHI 31 PHI 23  DAL 17 DAL 16 DAL 17 DAL 16 DAL 17 DAL 16 DAL 3 DAL 20 DAL 5  DAL 42 DAL 5  DAL 44 WAS 24 WAS 28	TD Punt MISS FG Punt Punt Punt TD TD TD TD TD Punt Game  MISS FG Downs FG Half TD
1 2 3 4 5 6 6 7 8 9 10 11 12 13 13 1 2 3 4 4 5 6 6 7 8 8 1 1 2 3 3 4 4 1 1 2 3 3 4 4 1 1 2 1 3 1 1 2 1 3 1 1 2 1 3 1 1 2 1 3 1 1 2 1 3 1 1 1 2 1 3 1 1 1 1	15:00 9:03 1:21 0:13 13:11 10:37 8:14 0:02 10:56 5:40 12:02 10:43 3:14 15:00 8:59 1:46 9:58 7:41 15:00 10:10 6:01 4:25 9:43	13:22 3:16 1:07 14:14 12:14 9:04 0:55 0:00 8:08 2:50 10:43 7:01 1:51 12:58 3:46 8:55 0:16 5:45 12:48 7:41 6:42	1:38 5:47 0:14 0:59 0:57 1:33 7:19 0:02 2:48 2:50 1:19 3:42 1:23 2:02 5:12 4:33 3:14 3:58 2:17 0:59	COWBI Kickoff Punt MISS FG Punt Punt Punt Punt Kickoff Funt COWBI Kickoff Kickoff Funt Fumble	OYS PHI 37 DAL 26 DAL 20 DAL 24 DAL 28 DAL 25 DAL 12 DAL 25 DAL 40 DAL 34 DAL 24  OYS  DAL 21 DAL 25 DAL 21 DAL 25 DAL 21 DAL 25 DAL 40 DAL 25 DAL 21 DAL 25 DAL 41 DAL 33 DAL 34 DAL 34 DAL 35 DAL 4  DAL 25 DAL 41 DAL 16 WAS 43 DAL 41 WAS 19	4/7 11/65 2/0 3/6 3/2 3/-7 15/59 1/-1 5/32 5/20 3/-3 8/55 3/-5  3/9 9/24 7/28 5/18 7/22 9/81 6/62 3/14	PHI 30 PHI 9 DAL 20 DAL 30 DAL 30 DAL 18 PHI 29 DAL 26 PHI 39 DAL 45 DAL 45 DAL 45 PHI 11 DAL 19 DAL 30 DAL 42 LAC 2 LAC 44 LAC 2 LAC 13 DAL 39 DAL 39 DAL 25 WAS 42 WAS 6	FG FG INT Punt Punt INT FG Half Punt Fumble INT Punt Punt Punt Punt Punt Punt Punt Punt	1 2 3 4 5 6 6 7 8 8 9 10 11 12 2 3 4 4 5 6 6 7 8 8 9 10 11 12 1 2 3 3 4 5 6 6 7 8 8 1 1 2 2 3 3 4 5 5 6 6 1 1 2 2 3 3 4 5 5 6 6 1 1 1 1 1 1 1 1 1 1 1 1 1 1 1 1	13:22 3:16 1:07 14:14 12:14 9:04 0:55 15:00 8:08 2:50 7:01 1:51 12:58 3:46 8:55 0:16 15:00 5:45 12:48 6:42 13:24 8:52 3:25 10:43 5:29 3:46	9:03 1:21 0:13 13:11 10:37 8:14 0:02 10:56 5:40 12:02 3:14 0:00 8:58 13:28 1:56 0:00 8:59 1:46 9:58 0:00	4:19 1:55 0:54 1:03 1:37 0:50 0:53 4:04 2:28 5:48 3:47 1:51 4:00 5:18 6:59 0:16 6:01 3:59 6:42 3:14 2:51 1:33 1:00 1:43 2:47	EAGL  Kickoff Kickoff INT Punt Punt INT Kickoff Kickoff Punt Punt INT Punt INT Punt INT Punt INT Punt INT Punt  CHARG Punt Punt Punt Punt Funt Funt Funt Funt Kickoff INT  REDSi Kickoff	PHI 25 PHI 27 PHI 27 PHI 28 PHI 29 PHI 29 PHI 29 PHI 25 PHI 25 PHI 10 PHI 25 PHI 10 PHI 25 PHI 10 PHI 25 PHI 10 PHI 25  LAC 13 LAC 7 LAC 30 LAC 16 LAC 23 LAC 8 LAC 23 LAC 43  WAS 33 DAL 49 WAS 1 WAS 18 WAS 25 WAS 25	8/75 5/32 4/-1 3/5 3/5 3/2 3/2 8/75 5/90 11/85 5/21 3/-3 8/70 9/89 14/66 1/-1 10/77 8/92 6/75 12/51	DAL 4 DAL 45 DAL 16 PHI 27 PHI 14 DAL 11 DAL 11 DAL 11 DAL 17 PHI 31 PHI 23  DAL 16 DAL 3 DAL 26 DAL 3 DAL 5  DAL 5	MISS FG Punt Punt Punt Punt Punt TD TD TD Punt Game  MISS FG Half TD
1 2 3 4 5 6 6 7 8 9 10 11 12 13 13 1 2 3 4 4 5 6 6 7 8 8 1 1 2 3 3 4 4 1 1 2 3 3 4 4 1 1 2 1 3 1 1 2 1 3 1 1 2 1 3 1 1 2 1 3 1 1 2 1 3 1 1 1 2 1 3 1 1 1 1	15:00 9:03 1:21 0:13 13:11 10:37 8:14 0:02 10:56 5:40 12:02 10:43 3:14 15:00 8:58 13:28 1:56 8:59 1:46 9:58 7:41 15:00 10:10 6:01 4:25 1:59	13:22 3:16 1:07 14:14 12:14 9:04 0:55 0:00 8:08 2:50 10:43 7:01 1:51 12:58 3:46 8:55 0:16 5:45 12:48 7:41 6:42 13:24 8:52 4:25 3:25 10:43	1:38 5:47 0:14 0:59 0:57 1:33 7:19 0:02 2:48 2:50 1:19 3:42 1:23 2:02 5:12 4:33 1:40 3:14 3:58 2:17 0:59	COWBI Kickoff Punt MISS FG Punt Punt Punt Punt Kickoff	OYS  PHI 37 DAL 26 DAL 20 DAL 24 DAL 28 DAL 25 DAL 12 DAL 26 DAL 29 DAL 25 DAL 40 DAL 34 DAL 24  OYS  DAL 21 DAL 25 DAL 21 DAL 25 DAL 40 DAL 34 DAL 24	4/7 11/65 2/0 3/6 3/2 3/-7 15/59 1/-1 5/32 5/20 3/-3 8/55 3/-5 3/-5 3/9 9/24 7/28 5/18 7/22 9/81 6/62 3/14	PHI 30 PHI 9 DAL 20 DAL 30 DAL 30 DAL 18 PHI 29 DAL 26 PHI 39 DAL 45 PHI 11 DAL 19  DAL 30 DAL 49 DAL 32 LAC 44 LAC 2 LAC 43 DAL 39	FG FG INT Punt Punt INT FG Half Punt Fumble INT Punt Punt Punt Punt Punt Punt Punt Punt	1 2 3 4 5 6 7 8 9 10 11 12 1 2 3 4 4 5 6 6 7 8 8 1 2 2 3 4 4 5 6 6 7	13:22 3:16 1:07 14:14 12:14 9:04 0:55 15:00 8:08 2:50 7:01 1:51 12:58 3:46 8:55 0:16 15:00 5:45 12:48 6:42 13:24 8:52 3:25 10:43 5:29 3:46 15:00	8:58 1:26 0:00 10:10 8:58 10:00 8:59 1:46 9:58 0:00 8:59 1:46 9:58 0:00 10:10 6:01 1:52 9:43 3:46 9:59 12:01	4:19 1:55 0:54 1:03 1:37 0:50 0:53 4:04 2:28 5:48 3:47 1:51 4:00 5:18 6:59 0:16 6:01 3:59 2:50 6:42	EAGL Kickoff Kickoff INT Punt Punt INT Kickoff Kickoff Punt Punt INT Punt INT Punt INT Punt INT Punt Funt Punt Funt Punt Funt Punt Funt Funt Funt Kickoff Funt Kickoff Funt Kickoff Kickoff Kickoff Kickoff Kickoff Kickoff	PHI 25 PHI 27 PHI 27 PHI 27 PHI 29 PHI 29 PHI 25 PHI 25 PHI 25 PHI 25 PHI 25 PHI 25 PHI 10 PHI 25 PHI 10 PHI 25 PHI 10 PHI 25  LAC 13 LAC 7 LAC 30 LAC 16 LAC 23 LAC 8 LAC 23 LAC 8 LAC 23 LAC 43  WAS 33 DAL 49 WAS 1 WAS 18 WAS 25 WAS 30	8/75 5/32 4/-1 3/5 3/5 3/2 3/2 3/2 8/75 5/90 11/85 5/21 3/-3 8/70 9/89 14/66 1/-1 10/77 8/92 6/75 12/51	DAL 4 DAL 45 DAL 16 PHI 27 PHI 14 PHI 27 DAL 11 DAL 11 DAL 11 DAL 17 PHI 31 PHI 23  DAL 16 DAL 3 DAL 27 DAL 42 DAL 5  DAL 43 DAL 16 WAS 9 WAS 24 WAS 28 DAL 49 DAL 49	MISS FG Downs FG Half TD TD Funt Game  MISS FG Downs FG Half TD
1 2 3 4 5 6 6 7 8 9 10 11 12 13 13 1 2 3 4 4 5 6 6 7 8 8 1 1 2 3 3 4 4 1 1 2 3 3 4 4 1 1 2 1 3 1 1 2 1 3 1 1 2 1 3 1 1 2 1 3 1 1 2 1 3 1 1 1 2 1 3 1 1 1 1	15:00 9:03 1:21 0:13 13:11 10:37 8:14 0:02 10:56 5:40 12:02 10:43 3:14 15:00 8:58 13:28 1:56 8:59 1:46 9:58 7:41 15:00 6:01 4:25 1:52 9:43 0:02 10:43 10:43 10:46 10:40	13:22 3:16 1:07 14:14 12:14 9:04 0:55 0:00 8:08 2:50 10:43 7:01 1:51 12:58 3:46 8:55 0:16 5:45 12:48 7:41 6:42 13:24 8:52 3:25 10:43 5:29 0:00 10:43	1:38 5:47 0:14 0:59 0:57 1:33 7:19 0:02 2:48 2:50 1:19 3:42 1:23 2:02 5:12 4:33 1:40 3:14 3:58 2:17 0:59	COWBI Kickoff Punt MISS FG Punt Punt Punt Punt Kickoff MISS FG Downs Kickoff Kickoff Kickoff Kickoff Kickoff Kickoff Kickoff Fickoff Kickoff Kickoff Fickoff Kickoff Fickoff Kickoff Fickoff Fickoff Punt Fumble Fumble Kickoff Punt Fumble Funt Fumble Funt	OYS PHI 37 DAL 26 DAL 20 DAL 24 DAL 28 DAL 25 DAL 12 DAL 26 DAL 29 DAL 25 DAL 40 DAL 34 DAL 25 DAL 25 DAL 34 DAL 25 DAL 25 DAL 25 DAL 26 DAL 27 DAL 25 DAL 33 DAL 34 DAL 34 DAL 35 DAL 36 DAL 36 DAL 37 DAL 37 DAL 37 DAL 38 DAL 38 DAL 39 DAL 36 DAL 36 DAL 37 DAL 37 DAL 37 DAL 38 DAL 3	4/7 11/65 2/0 3/6 3/2 3/-7 15/59 1/-1 5/32 5/20 3/-3 8/55 3/-5  3/9 9/24 7/28 5/18  7/22 9/81 6/62 3/14  3/4 3/-6 3/9 3/1 11/59 7/13 6/24 5/18	PHI 30 PHI 9 DAL 20 DAL 30 DAL 30 DAL 18 PHI 29 DAL 26 PHI 39 DAL 45 DAL 45 DAL 45 PHI 11 DAL 19  DAL 30 DAL 49 DAL 32 LAC 44 LAC 2 LAC 13 DAL 39   FG FG INT Punt Punt INT FG Half Punt Punt Fumble INT Punt Punt Punt Punt Punt Punt Punt Punt	1 2 3 4 5 6 6 7 8 8 1 2 3 4 5 6 6 7 8 8 1 2 3 4 5 6 6 7 8 8 1 7 8 8 1 7	13:22 3:16 1:07 14:14 12:14 9:04 0:55 15:00 8:08 2:50 7:01 1:51 12:58 3:46 8:55 0:16 15:00 5:45 12:48 6:42 13:24 8:52 10:43 5:29 3:46	9:03 1:21 0:13 13:11 10:37 8:14 0:02 10:56 5:40 12:02 3:14 0:00 8:58 13:28 1:56 0:00 8:59 1:46 9:58 0:00 10:10 6:01 1:52 9:43 3:46 0:59 12:01 5:21	4:19 1:55 0:54 1:03 1:37 0:50 0:53 4:04 2:28 5:48 3:47 1:51  4:00 5:18 6:59 2:50 6:42  3:14 2:51 1:33 1:00 1:43 2:47 2:59 4:44	EAGL Kickoff Kickoff INT Punt Punt Punt Kickoff Kickoff Funt Punt INT Punt Kickoff Funt Punt Funt Funt Punt Punt Funt Funt Funt Funt Funt Kickoff Funt Kickoff Funt Kickoff Kickoff Kickoff Funt Funt Funt Funt Kickoff Funt Funt Funt Funt Funt Funt Funt Funt	ES PHI 25 PHI 27 PHI 22 PHI 29 PHI 25 PHI 25 PHI 25 PHI 25 PHI 25 PHI 10 PHI 25 PHI 25 PHI 10 PHI 25	8/75 5/32 4/-1 3/5 3/5 3/2 3/2 8/75 5/90 11/85 5/21 3/-3 8/70 9/89 14/66 1/-1 10/77 8/92 6/75 12/51 5/24 7/33 3/8 3/1 3/3 9/75	DAL 4 DAL 45 DAL 16 PHI 27 PHI 14 PHI 27 DAL 11 DAL 11 DAL 11 PHI 31 PHI 23  DAL 16 DAL 4 DAL 16 DAL 17 DAL 16 DAL 16 DAL 4 DAL 5 DAL 42 DAL 5 DAL 43 DAL 5 DAL 43 DAL 44 DAL 5 DAL 44 DAL 5 DAL 49 50	MISS FG Downs FG Half TD TD Funt Game  MISS FG Downs FG Downs FG Half TD	
1 2 3 4 5 6 6 7 8 9 10 11 12 13 13 1 2 3 4 4 5 6 6 7 8 8 1 1 2 3 3 4 4 1 1 2 3 3 4 4 1 1 2 1 3 1 1 2 1 3 1 1 2 1 3 1 1 2 1 3 1 1 2 1 3 1 1 1 2 1 3 1 1 1 1	15:00 9:03 1:21 0:13 13:11 10:37 8:14 0:02 10:56 5:40 12:02 10:43 3:14 15:00 8:58 13:28 1:56 8:59 1:46 9:58 7:41 15:00 10:10 6:01 4:25 1:59	13:22 3:16 1:07 14:14 12:14 9:04 0:55 0:00 8:08 2:50 10:43 7:01 1:51 12:58 3:46 8:55 0:16 5:45 12:48 7:41 6:42 13:24 8:52 4:25 3:25 10:43	1:38 5:47 0:14 0:59 0:57 1:33 7:19 0:02 2:48 2:50 1:19 3:42 1:23 2:02 5:12 4:33 3:14 3:58 2:17 0:59	COWBI Kickoff Punt MISS FG Punt Punt Punt Punt Kickoff	OYS  PHI 37 DAL 26 DAL 20 DAL 24 DAL 28 DAL 25 DAL 12 DAL 26 DAL 29 DAL 25 DAL 40 DAL 34 DAL 24  OYS  DAL 21 DAL 25 DAL 21 DAL 25 DAL 40 DAL 34 DAL 24	4/7 11/65 2/0 3/6 3/2 3/-7 15/59 1/-1 5/32 5/20 3/-3 8/55 3/-5 3/-5 3/9 9/24 7/28 5/18 7/22 9/81 6/62 3/14	PHI 30 PHI 9 DAL 20 DAL 30 DAL 30 DAL 18 PHI 29 DAL 26 PHI 39 DAL 45 PHI 11 DAL 19  DAL 30 DAL 49 DAL 32 LAC 44 LAC 2 LAC 13 DAL 39	FG FG INT Punt Punt FG Half Punt Fumble INT Punt Punt Punt Punt Punt Punt Punt Punt	1 2 3 4 5 6 7 8 9 10 11 12 3 3 4 4 5 6 6 7 8 8 9 10 10 10 10 10 10 10 10 10 10 10 10 10	13:22 3:16 1:07 14:14 12:14 9:04 0:55 15:00 8:08 2:50 7:01 1:51 12:58 3:46 8:55 0:16 15:00 5:45 12:48 6:42 13:24 8:52 3:25 10:43 5:29 3:46 15:00	8:58 1:26 0:00 10:10 8:58 10:00 8:59 1:46 9:58 0:00 8:59 1:46 9:58 0:00 10:10 6:01 1:52 9:43 3:46 9:59 12:01	4:19 1:55 0:54 1:03 1:37 0:50 0:53 4:04 2:28 5:48 3:47 1:51 4:00 5:18 6:59 0:16 6:01 3:59 2:50 6:42	EAGL Kickoff Kickoff INT Punt Punt INT Kickoff Kickoff Punt Punt INT Punt INT Punt INT Punt INT Punt Funt Punt Funt Punt Funt Punt Funt Funt Funt Kickoff Funt Kickoff Funt Kickoff Kickoff Kickoff Kickoff Kickoff Kickoff	PHI 25 PHI 27 PHI 27 PHI 27 PHI 29 PHI 29 PHI 25 PHI 25 PHI 25 PHI 25 PHI 25 PHI 25 PHI 10 PHI 25 PHI 10 PHI 25 PHI 10 PHI 25  LAC 13 LAC 7 LAC 30 LAC 16 LAC 23 LAC 8 LAC 23 LAC 8 LAC 23 LAC 43  WAS 33 DAL 49 WAS 1 WAS 18 WAS 25 WAS 30	8/75 5/32 4/-1 3/5 3/5 3/2 3/2 3/2 8/75 5/90 11/85 5/21 3/-3 8/70 9/89 14/66 1/-1 10/77 8/92 6/75 12/51	DAL 4 DAL 45 DAL 16 PHI 27 PHI 14 PHI 27 DAL 11 DAL 11 DAL 11 DAL 17 PHI 31 PHI 23  DAL 16 DAL 3 DAL 27 DAL 42 DAL 5  DAL 43 DAL 16 WAS 9 WAS 24 WAS 28 DAL 49 DAL 49	MISS FG Downs FG Half TD TD Funt Game  MISS FG Downs FG Half TD
1 1 2 2 3 4 4 5 6 6 7 7 8 8 9 9 1 1 2 2 3 3 4 4 5 6 6 7 7 8 8 9 9 1 1 2 3 3 4 4 5 6 6 7 7 8 8 9 9 1 1 2 3 3 4 4 5 6 6 7 8 8 9 9 1 1 2 3 3 4 4 5 6 6 7 7 8 8 9 9 1 1 1 2 3 3 3 4 4 5 6 6 7 7 8 8 9 9 1 1 1 2 3 3 3 4 4 5 6 6 7 7 8 8 9 9 1 1 1 2 3 3 3 4 4 5 6 6 7 7 8 8 9 9 1 1 1 2 3 3 3 4 4 5 6 6 7 7 8 8 9 9 1 1 1 2 3 3 3 4 4 5 6 6 7 7 8 8 9 9 1 1 1 1 1 1 1 1 1 1 1 1 1 1 1 1	15:00 9:03 1:21 0:13 13:11 10:37 8:14 0:02 10:56 5:40 12:02 10:43 3:14 15:00 8:58 13:28 1:56 8:59 1:46 0:01 4:25 1:52 9:43 0:59 12:01 5:21	13:22 3:16 1:07 14:14 12:14 9:04 0:55 0:00 8:08 2:50 10:43 7:01 1:51 12:58 3:46 8:55 0:16 5:45 12:48 7:41 6:42 13:24 8:52 4:25 3:25 10:43 5:29 0:00 10:05 14:53	1:38 5:47 0:14 0:59 0:57 1:33 7:19 0:02 2:48 2:50 1:19 3:42 1:23 2:02 5:12 4:33 1:40 3:14 3:14 3:14 3:15 1:36 1:36 1:36 1:36 1:36 1:56 5:28	COWBI Kickoff Punt MISS FG Punt Punt Punt Kickoff MISS FG Downs Kickoff Kickoff Kickoff Kickoff Kickoff Kickoff Funt INT Fumble Punt Fumble Punt Punt	OYS  PHI 37 DAL 26 DAL 20 DAL 24 DAL 28 DAL 25 DAL 12 DAL 25 DAL 40 DAL 24  OYS  DAL 21 DAL 25 DAL 21 DAL 25 DAL 33 DAL 34 DAL 25 DAL 4 DAL 33 DAL 34 DAL 25 DAL 25 DAL 4 DAL 33 DAL 34 DAL 25 DAL 31 DAL 31 DAL 16	4/7 11/65 2/0 3/6 3/2 3/-7 15/59 1/-1 5/32 5/20 3/-3 8/55 3/-5  3/9 9/24 7/28 5/18 7/22 9/81 6/62 3/14  3/4 3/-6 3/9 3/1 11/59 7/13 6/24 5/18	PHI 30 PHI 9 DAL 20 DAL 30 DAL 18 PHI 29 DAL 25 DAL 45 DAL 45 PHI 11 DAL 19 DAL 32 LAC 49 LAC 44 LAC 24 LAC 13 DAL 39 DAL 45 DAL 32 LAC 49 LAC 44 VAS 8 WAS 6 DAL 43 WAS 13	FG FG INT Punt Punt INT FG Half Punt Punt Fumble INT Punt Punt Punt Punt Punt Punt Punt TD INT INT INT INT FG D D D S FG FG D S FG	1 2 3 4 5 6 7 8 9 10 11 12 2 3 4 4 5 6 7 8 8 9 10 7 8 8 9 10 10 10 10 10 10 10 10 10 10 10 10 10	13:22 3:16 1:07 14:14 12:14 9:04 0:55 15:00 8:08 8:08 2:50 7:01 1:51 12:58 3:46 15:00 5:45 12:48 6:42 13:24 8:52 3:25 10:43 10:43 10:05 10	9:03 1:21 0:13 13:11 10:37 10:22 10:56 5:40 12:02 3:14 0:00 8:58 13:28 13:28 13:28 13:66 0:00 8:59 1:46 0:00 10:10 6:01 1:58 0:00	4:19 1:55 0:54 1:03 1:37 0:50 0:53 4:04 2:28 3:47 1:51  4:00 5:18 6:59 0:16 6:01 3:59 0:16 6:01 3:59 0:16 1:43 2:47 2:51 1:33 1:00 1:43 2:47 2:59 4:44 3:25	EAGL  Kickoff Kickoff INT Punt Punt Punt Kickoff Punt Punt Punt INT Punt  CHARG Punt Punt Punt Punt Punt Funt Punt Funt Punt Kickoff INT  REDSP Punt Punt Kickoff	PHI 25 PHI 27 PHI 27 PHI 27 PHI 27 PHI 27 PHI 25 PHI 25 PHI 25 PHI 25 PHI 25 PHI 10 PHI 10 PHI 15 PHI 10 PHI 25 LAC 13 LAC 7 LAC 30 LAC 16 LAC 23 LAC 43  WAS 33 DAL 49 WAS 1 WAS 18 WAS 25 WAS 26 WAS 26 WAS 26 WAS 26 WAS 30 WAS 24 WAS 13	8/75 5/32 4/-1 3/5 3/5 3/2 3/2 8/75 5/90 11/85 5/21 3/-3 8/70 9/89 14/66 1/-1 10/77 8/92 6/75 12/51 5/24 7/33 3/8 3/1 3/3 9/75 6/21 6/26 9/87	DAL 4 DAL 45 DAL 16 PHI 27 PHI 14 DAL 14 DAL 11 DAL 11 DAL 17 PHI 31 PHI 23  DAL 17 DAL 16 DAL 6 DAL 17 DAL 16 DAL 16 DAL 16 DAL 3 DAL 16 WAS 24 WAS 24 WAS 28 DAL 20 DAL 49 50 DAL 14	TD Punt Punt TD

						2017	<b>SEAS</b>	ON DR	IVE	CHAR	RTS, (	cont.					
	Time	Time	Elapsed	How Ball	Start	Plays/	Last			Time	Time	Elapsed	How Ball	Start	Plays/	Last	T
Drive	Start	End	Time	Obtained	Yd. Line		Yd. Line	Result	Driv	e Start	End	Time	Obtained	Yd. Line	Yards	Yd. Line	Result
			•	COW	BOYS								GIAI	NTS			
1	15:00	7:14	7:46	Kickoff	DAL 24	16/73	NYG 3	FG	1	7:14	12:50	9:24	Kickoff	NYG 17	17/62	DAL 21	FG
2	12:50	9:41	3:09	Kickoff	DAL 30	8/35	NYG 35	MISS FG	2	9:41	7:52	1:49	MISS FG	NYG 43	4/20	DAL 37	Punt
3	7:52	6:24	1:28	Punt	DAL 20	3/6	DAL 26	Punt	3	6:24	2:07	4:17	Punt	NYG 32	8/68	DAL 1	TD
4	2:07	1:38	0:29	Kickoff	DAL 25	4/75	50	TD	4	1:38	0:15	1:23	Kickoff	NYG 24	5/21	NYG 45	Punt
5	0:15	0:00	0:15	Punt	DAL 15	1/-1	DAL 15	Half	5	15:00	11:02	3:58	Kickoff	NYG 10	8/37	NYG 47	Punt
6	11:02	9:25	1:37	Punt	DAL 26	3/5	DAL 31	Punt	6	9:25	7:27	1:58	Punt	NYG 18	6/27	NYG 45	Punt
7	7:27	2:12	5:15	Punt	DAL 20	10/48	NYG 32	MISS FG	7	2:12	0:54	1:18	MISS FG	NYG 40	3/8	NYG 48	Punt
8	0:54	14:03	1:51	Punt	DAL 18	3/9	DAL 27	Punt	8	14:03	12:33	1:30	Punt	NYG 31	3/8	NYG 39	Punt
9	12:33	11:05	1:28	Punt	DAL 22	4/20	DAL 42	Punt	9	11:05	9:29	1:36	Punt	NYG 20	3/7	NYG 27	Punt
10	9:29	7:38	1:51	Punt	DAL 18	4/82	NYG 20	TD	10	7:38	4:33	3:05	Kickoff	NYG 25	8/29	DAL 46	Punt
11	4:33	4:08	0:25	Punt	DAL 12	3/88	DAL 19	TD	11	4:08	3:16	0:52	Kickoff	NYG 9	3/15	NYG 24	INT
12	3:16	2:57	0:19	INT	NYG 21	3/21	NYG 15	TD	12	2:57	1:14	1:43	Kickoff	NYG 25	8/24	NYG 49	INT
13	1:14	0:00	1:14	INT	DAL 20	2/-2	DAL 19	Game									
				COW	BOYS								RAID	ERS			
1	15:00	10:40	4:20	Kickoff	DAL 25	8/40	OAK 35	INT	1	10:40	9:04	1:36	INT	OAK 30	3/5	OAK 35	Punt
2	9:04	4:56	4:08	Punt	DAL 32	9/41	OAK 27	FG	2	4:56	3:49	1:07	Kickoff	OAK 25	3/7	OAK 32	Punt
3	3:49	14:04	4:45	Punt	DAL 35	8/65	OAK 1	TD	3	14:04	8:12	5:52	Kickoff	OAK 10	9/38	OAK 48	Punt
4	8:12	3:08	5:04	Punt	DAL 10	8/16	DAL 26	Punt	4	3:08	0:00	3:08	Punt	OAK 31	12/48	DAL 21	MISS FG
5	8:03	7:14	0:49	Kickoff	DAL 15	3/1	DAL 16	INT	5	15:00	8:03	6:57	Kickoff	OAK 10	11/90	DAL 2	TD
6	6:14	0:45	5:29	Kickoff	DAL 25	11/75	OAK 5	TD	6	7:14	6:14	1:00	INT	DAL 22	4/1	DAL 21	FG
7	10:35	8:07	2:28	Kickoff	DAL 25	3/7	DAL 32	Punt	7	0:45	10:35	5:10	Kickoff	OAK 47	10/53	DAL 2	TD
8	6:30	1:44	4:46	Punt	DAL 30	11/69	OAK 1	FG	8	8:07	6:30	1:37	Punt	OAK 15	3/6	OAK 21	Punt
9	0:31	0:00	0:31	Fumble	DAL 35	1/-1	DAL 35	Game	9	1:44	0:31	1:13	Kickoff	OAK 11	8/88	DAL 8	Fumble



# 2017 NON-MEDIA GUIDE BIOS



PRO: The Cowboys traded for Bené Benwikere before the start of the 2017 regular season in order to bolster a secondary that saw an influx of youth in the offseason. A fourth-year player, Benwikere was originally drafted by Carolina in the fifth round (148th overall) of the 2014 NFL Draft. He brings 27 games of NFL experience to the Cowboys defensive backfield, and has career totals of 109 tackles, two interceptions, 21 pass breakups, three fumble recoveries and one sack. After playing two-plus seasons with the Panthers, Benwikere was waived on Oct. 7, 2016 and acquired by Miami. He was inactive for three games and then waived by the Dolphins before signing to Miami's practice squad. Benwikere signed with Cincinnati in the 2017 offseason and spent the entire training camp with the Bengals. His zone coverage skills and experience should give him a chance to contribute immediately in the Dallas secondary.

TRANSACTION SUMMARY:

1. Traded to Dallas for a 2019 draft selection.

Traded to Dallas for a 2019 draft selection. Signed with Cincinnati.

9/2/17: 2/15/17: 11/8/16: 10/7/16:

Waived by Miami and signed to Miami's practice squad (11/10). Waived by Carolina and acquired by Miami (10/10). Drafted in the fifth round (148th overall) by Carolina. 5/10/14:

2017 (Cincinnati):

 Signed with Cincinnati as a free agent and spent the entire offseason and training camp with the Bengals before being traded to Dallas. 2016 (Carolina/Miami):

Played in four games for Carolina, totaling 10 tackles, one interception and four pass breakups.

Was released on Oct. 7 and acquired off waivers by the Dolphins, where he was a healthy scratch for three games before being released and added to Miami's practice squad for the remainder of the season.

Intercepted a Trevor Siemian pass in third quarter at Denver (9/8)

Recorded four tackles and a pass defensed against San Francisco (9/18). Tallied four tackles and two passes defensed at Atlanta (10/2).

2015 (Carolina):

2015 (Carolina):
Started four-of-13 games played for the Panthers and registered career-bests in tackles (61), sacks (one) and passes defensed (10) despite missing three games towards the end of the season with a leg injury.
Recorded eight tackles and two pass breakups in the season opener at Jacksonville (9/13).
Registered six tackles and a season-best three passes defensed against Green Bay (11/8).
Made five tackles and recorded his lone-career sack, taking down Kirk Cousins and forcing a fumble, which he recovered, against Washington (11/22).
Was placed on Passon delivered that forcities the forcities and the forcities of th

- Was placed on Reserve/Injured (leg) for the final three games of the regular season, forcing him to miss the Panthers postseason Super Bowl run. **2014 (Carolina):**
- Finished his rookie season with 38 tackles, two fumble recoveries, seven pass breakups and an interception, despite missing six games with an ankle injury

Recorded five tackles, one pass breakup and recovered a fumble in the season opener at Tampa Bay (9/7).
Returned to the filed after missing six games due to an ankle injury and made three tackles and a pass breakup at Minnesota (11/30).
Had his lone interception of the year the following week at New Orleans (12/7) to go along with six tackles.
Started both postseason games for the Panthers, recording three tackles and a pass defensed.

COLLEGE:

Played in 47 games with 30 starts at San Jose State, finishing his career tied for first in school history with 14 interceptions as a two-time All-Conference selection at cornerback with 214 tackles, 22 pass breakups and three forced fumbles on his career resume. First-team All-Mountain West Conference choice as a senior in 2013, starting 11 games and pacing the Spartans with five interceptions and 11

passes defensed.

First-team All-Western Athletic Conference selection as a junior in 2012, finishing first in the conference and tied for second in the nation with seven interceptions to go along with four passes defensed and 67 tackles.

Played in 10 games with two starts as a sophomore in 2011, notching 18 tackles, one interception and three passes defensed. As a freshman in 2010, played in 13 games with nine starts and compiled 74 tackles, one interception, four passes defensed and two forced furthers.

- **PERSONAL:** Attended Serra High School in Gardena, Calif., where he finished first-team all-state and was credited with 65 tackles, five pass break-ups and five interceptions as a senior in 2009.

Three-sport letterwinner played basketball and was a sprinter and jumper in track and field. Majored in sociology at San Jose State.

				Е	BENW	KEF	RE'S	NFL	TOT	ALS								
				DEFENS Sks-	SE Tkl/	QB				INT	TERCEP	TIONS	3		FU	MBLES	REC	
Year Team GP-GS	ST	AT	TT	Yds	Ls	Prs	PBU	FF	No	Yds	Avg	Lg	TD	No	Yds	Avg	Lg	TD
2014 Carolina 10-6	28	10 -	38	0.0(0)	0(0)	2	7	1	1	0	$0.\check{0}$	0	0	2	6	3.0	6	0
2015 Carolina 13-4	52	9 -	61	1.0(-9)	3(-8)	0	10	1	0	0	0.0	0	0	1	0	0.0	0	0
2016 Carolina 4-4	9	1 -	10	0.0(0)	1(-1)	0	4	0	1	1	1.0	1	0	0	0	0.0	0	0
Miami0-0	0	0 -	0	0.0(0)	Ò(O)	0	0	0	0	0	0.0	0	0	0	0	0.0	0	0_
Totals27-14	89	20 -	109	1.0(-9)	4(-9)	2	21	2	2	1	0.5	1	0	3	6	2.0	6	0
Playoffs 2014 Carolina2-2	2	1 -	3	0.0(0)	0(0)	0	1	0	0	0	0.0	0	0	0	0	0.0	0	0

					NIKER	E'S C	AREER G	AME-BY-GAME						
Game	ST		4 (C TT	arolina) Sks- Yds	Tkl/ Ls	QB Prs	PBU	Game	ST	2015 (Card	olina) cont Sks- Yds	t. Tkl/ Ls	QB Prs	PBU
W-@ TB 9/7 W-Det 9/14 L-Pit 9/21 L-@ Bal 9/28 W-Chi 10/5 T-@ Cin 10/12	5 0 3 0 2	0 - 1 - 1 - 2 - 1 - INA	5 1 4 2 3 CTIV	e/Injured	-Ankle	1 1	1 2	W-@ Dal 11/26 W- @ NO 12/6 W- Atl 12/13 W-@ NYG 12/20 L-@Atl 12/27 . W- TB 1/3	5 4 4	0 - 5 1 - 5 0 - 4 RESERVI RESERVI RESERVI	E/INJURED E/INJURED E/INJURED	1(-1) -LEG -LEG -LEG		1
L-@ GB 10/19 L-Sea 10/26 L-NO 10/30 L-@ Phi 11/10 L-Atl 11/16 L-@ Min 11/30 W-@ NO 12/7	2 4	INA INA INA	CTIV CTIV CTIV	E/INJURED E/INJURED E/INJURED E/INJURED E/INJURED	-Ankle -Ankle -Ankle		1	Totals  Playoffs W- Sea 1/17/16 W-Ari 1/28/16 L-@Den 2/7/16 Totals	52	RESERVI	E/INJURED E/INJURED E/INJURED	-LEG		10
W- TB 12/14 W-Cle 12/21 W-@ Atl 12/28 Totals	4 3 5	0 – 0 – 2 –	3 7 <b>38</b>			2	2 1 <b>7</b>	<b>Game</b> L-@ Den 9/8	<b>ST</b> 2 3	<b>2016 (C AT TT</b> 0 - 2	arolina) Sks- Yds	Tkl/ Ls	QB Prs	PBU
Playoffs W- Ari 1/3/14 . L-@ Sea 1/10/14 Totals	1 4 1 <b>2</b>	0 - 1 - <b>1 -</b>	1 2 <b>3</b>				1 1	W-SF 9/18 L- Min 9/25 L-@ Atl 10/2 <b>Totals</b>	3 0 4 <b>9</b>	$     \begin{array}{rrr}       1 - & 4 \\       0 - & 0 \\       0 - & 4 \\       \hline       1 - & 10     \end{array} $		1(-1)		1 2 4
Game W-@ Jac 9/13 W-Hou 9/20 W-NO 9/27 W-@ TB 10/4. W-@ Sea 10/18 W-Phi 10/25 W-Ind 11/2 W- GB 11/8 W-@ Ten 11/15 W-Was 11/22 .	<b>ST</b> 7 5 4 1 2 3 6 3 3 5	201 AT 1 - 1 - 0 - 0 - 0 - 2 - 3 - 0 - 0 -	TT 8651238635	arolina) Sks- Yds	<b>Tkl/ Ls</b> 1(-3)	QB Prs	<b>PBU</b> 2 1 1 2 3	W- Pit 10/16 W- Buf 10/23 W- NYJ 11/6 W-@SD 11/13 W-@ LA 11/20 W-SF 11/27 L-@ Bal 12/4 W-Ari 12/11 W-@ NYJ 12/17 W-@ Buf 12/24 L-NE 1/1		PRACTIC PRACTIC PRACTIC PRACTIC PRACTIC PRACTIC	TIVE ´ TIVE			



PRO: The Dallas Cowboys brought back veteran linebacker Justin Durant to infuse some leadership and add depth at the second level of their defense in 2017. The Cowboys originally landed Justin Durant through free agency in 2013. Durant, an 11th-year pro, first came to Dallas after starting 68 of his 79 career games, playing in both Jacksonville (2007-10) and Detroit (2011-12). He started six of the 10 games he played in 2013, missing five games with a hamstring injury that landed him on Reserve/Injured, and tallied 30 tackles. He was named a team captain for Dallas in 2014 but was injured and only played in six games, making 59 tackles and four tackles for loss. Durant signed with Atlanta in 2015, and was a solid presence in their defense, playing in 13 games and tallying 82 tackles. He returned to Dallas in 2016 and put up good numbers on defense, posting 54 tackles, six pressures and a sack. A former second round draft pick (48th overall) by Jacksonville in 2007, Durant has started 92-of-121 games played and has recorded 809 tackles, 4.5 sacks, 32 tackles for loss, 23 pass breakups and three interceptions over his career.

### TRANSACTION SUMMARY:

7/20/17: 7/18/16: 2/8/16: Signed a one-year contract with Dallas. Signed a one-year contract with Dallas. Released by Atlanta.

3/10/15: 10/29/14: 12/17/13: Signed with Atlanta as an unrestricted free agent. Placed on Reserve/Injured with an elbow injury. Placed on Reserve/Injured with a hamstring injury

3/27/13: 7/29/11: Signed with Dallas as an unrestricted free agent through 2014.

Signed with Detroit as an unrestricted free agent.

4/28/07: Drafted in the second round (48th overall) by Jacksonville.

2016 (Dallas):

Played in 13 games for the Cowboys, tallying 54 tackles, six pressures, one sack and a tackle for loss. In his return to the Cowboys, was third on the defense with eight stops against the N.Y. Giants (9/11). Einished third on the defense with nine tackles with a pair of hurries at Green Bay (10/16).

Topped 800 career tackles, finishing with three along with a pressure and a breakup against Baltimore (11/20). Logged one tackle in the playoff game against Green Bay (1/15/17).

Played in 13 games and started 12, tallying 77 tackles, three pass breakups and three tackles for loss for the Falcons. Recorded eight tackles and forced a fumble in the season-opening win over Philadelphia (9/14), then racked up a season-high 10 tackles with a pass breakup at the N.Y. Giants (9/21). Picked up nine tackles against Dallas in Week 3 (9/27). Recorded eight tackles in back-to-back weeks at Carolino (10/10).

Recorded eight tackles in back-to-back weeks at Carolina (12/13) and at Jacksonville (12/20). Finished with five tackles in the season finale against New Orleans (1/3/16).

2014 (Dallas):

Finished sixth on the team with 59 tackles, but only appeared in six games before being placed on Reserve/Injured with an elbow injury. Finished second on the defense with 11 tackles along with a quarterback hurry and a breakup against San Francisco (9/7).

Led the team with nine tackles, an interception, a forced fumble and two pass breakups at New Orleans (9/28). Posted a team-high 11 tackles, a tackle for loss, a quarterback hurry and a pass deflection at Seattle (10/12).

Tied the team lead with eight tackles along with a team-high three stops for losses before injuring his arm in the second half against Washington (10/27). 2013 (Dallas):

Started six of the 10 games he played in his first year in Dallas and posted 30 tackles, two for losses, two pressures, a breakup, one forced fumble and a fumble recovery.

Made his Cowboys debut in the season-opening win against the N.Y. Giants (9/8) and finished with three stops.

Posted six tackles and forced a fumble that was recovered by Sean Lee as a part of a defense that held St. Louis (9/22) to 18 first half yards.

Had one tackle and recovered a fumble for a return of five yards in his return to Detroit (10/27).

- Tallied seven tackles, one for a loss and a breakup before an injured hamstring sidelined him in the third quarter at New Orleans (11/10).
- Tallied seven tackles, one for a loss and a breakup before an injured hamstring sidelined him in the third quarter at New Orleans (11/10). Returned to action after missing three games (hamstring) and tallied two tackles, one for a loss, before re-injuring his hamstring in the second quarter against Green Bay (12/15). Did not return and landed on Reserve/Injured two days later.

  2012 (Detroit):

  Started 14-of-16 games and was second on the defense with 103 tackles to go with a half sack, seven tackles for losses and three breakups. In the home-opening win over St. Louis (9/9), led the team with a season-best 12 tackles, one for a loss.

  Was third on the squad at San Francisco (9/16) with seven stops before posting four solo stops at Tennessee (9/23). Led the Lions for the second time with eight tackles, one for a loss, in the overtime win at Philadelphia (10/14). Second on the team with seven tackles while notching his half sack and a pass breakup at Chicago (10/22). Had seven tackles (second on the team) against Seattle (10/28) before leading the unit for consecutive games with seven tackles against Jacksonville (11/4) and nine at Minnesota (11/11).

  On Thanksgiving Day against Houston (11/22), posted eight stops, one for a loss, and a deflection.

  2011 (Detroit):

  Started 12 of the 13 games he played, missing three games with a concussion, and finished with 68 tackles, one sack, a forced fumble and

Started 12 of the 13 games he played, missing three games with a concussion, and finished with 68 tackles, one sack, a forced fumble and

a pass breakup.

- Part of a defense that gave up 56 rushing yards a season-low road rushing total at Tampa Bay (9/11). In the home opener against Kansas City (9/18), led the defense with 11 tackles. Added six tackles in Detroit's overtime win at Minnesota (9/25). Was inactive with a concussion at Dallas (10/2), against Chicago (10/10) and against San Francisco (10/16). Returned to the starting lineup against Atlanta (10/23) and notched four tackles and a pass breakup. At Denver (10/30) had two tackles while limiting the Broncos to just 117 net passing yards.

Led the defense with seven tackles, with one for a loss, at Chicago (11/30). Posted his first sack of the season to go with three tackles against Green Bay (11/24).

Forced a fumble and tallied seven stops at Oakland (12/18).

### Justin Durant, cont.

- Added his second sack of the season with a team-best 11 tackles against San Diego (12/24).
  In the season-finale at Green Bay (1/1/12), led the defense with nine stops.
- In a wild card game at New Orleans (1/7/12), finished with nine tackles.

### 2010 (Jacksonville):

 Started nine of the 10 games he played, missing six with ankle and groin injuries, and finished the season third on the defense with 99 tackles along with five tackles for losses, three breakups and a fumble recovery.

Tied for the team-high with 11 tackles, with one for a loss, in the opener against Denver (9/12) before posting three tackles, one for a loss, in

11 plays at San Diego (9/19).

Sprained his ankle at the Chargers and missed the next three games but returned against Tennessee (10/18) with 13 tackles. Recovered a fumble to help the Jaguars to the win against Houston (11/14).

 Had his fifth double-digit tackle game of the season with 10 tackles against Cleveland (11/21).
 Suffered a groin injury after posting nine tackles against Oakland (12/12) and was inactive for the remaining three games of the season.
 2009 (Jacksonville):

 Moved from outside linebacker to the middle and started and started for the career-high 13 games, missing three starts due to injury and finished second and the club with 135 tackles posting double digit tackles for the career high 13 games, missing three starts due to injury and finished second and the club with 135 tackles against 10 tackles against Cleveland (11/21). on the club with 135 tackles, posting double-digit tackle figures five times.

Added one sack, an interception, two tackles for losses, three pressures and a forced fumble.

Led the team in the season opener at Indianapolis (9/13) with 14 tackles, then bettered that total the next week with a team-high 15 stops with a forced fumble against Arizona (9/20).

Posted a team-best 10 tackles at Houston (9/27) before finishing the contest against Tennessee (10/4) with nine stops.

- Was inactive at Seattle (10/11) and against St. Louis (10/18) with a hip injury but returned at Tennessee with a career best 17 tackles, playing all 67 snaps.
- Had consecutive nine-tackle games against Kansas City (11/8) and at the N.Y. Jets (11/15) but was inactive against Buffalo (11/22) after suffering a concussion in the Jets game.

  Played at San Francisco (11/29) and tallied eight tackles before adding eight tackles, a sack, an interception and two pressures against Hous-

ton (12/6) to earn AFC Defensive Player of the Week.

Surpassed 100 tackles for the second straight season after racking up 13 stops against Miami (12/13) then finished the season with seven-tackle games at New England (12/27) and at Cleveland (1/3/10).

2008 (Jacksonville):

Started 12-of-14 games played and placed third on the team with 113 tackles. Led the team with seven tackles for lost yardage along with six passes defensed and a pressure. Added three special teams stops.

Named to the USA Today All-Joe Team.

Posted eight stops in the opener at Tennessee (9/7).

Injured his groin in a start against Buffalo (9/14) and missed games at Indianapolis (9/21) and against Houston (9/28). Returned to the field against Pittsburgh (10/5) and notched 10 stops and a pass breakup.

- Started at Denver (10/12) to finish with six tackles, one for a loss, and a breakup.

  Had 11 tackles in a start against Cleveland (10/26) then played all snaps with 12 tackles at Detroit (11/9).

  Posted nine tackles and two special teams stops against Tennessee (11/16) before leading the team with two tackles for losses against Minnesota (11/23).
- Added six tackles and a pressure against Green Bay (12/14) before racking up 10 tackles and a breakup against Indianapolis (12/18). Played the entire game and tallied a season-best 14 tackles in the finale at Baltimore (12/28).

2007 (Jacksonville):

After being selected in the second round (48th overall) in the NFL Draft, started eight of the 13 games he played and recorded 71 tackles, three stops for losses, one sack, and an interception.

Led the team in two postseason starts with 31 tackles.

Led the team in two postseason starts with 31 tackles.

Made his NFL debut as a reserve in the opener against Tennessee (9/9) and notched a pair of special teams tackles.

Earned his first career start against Atlanta (9/16) and had his first six defensive stops.

Took over as the full-time starter against Buffalo (11/25) when Mike Peterson suffered a season-ending injury prior to the game and intercepted his first career pass while leading the team with 11 tackles.

Tallied 11 tackles at Indianapolis (12/2) before posting a then career-best 13 stops at Pittsburgh (12/16).

Had his first career sack, along with a team-best 12 tackles against Oakland (12/23).

Started a wild card playoff game at Pittsburgh (1/5/08) and led the team with 17 tackles - second in team playoff history.

In the AFC Divisional Playoff Game at New England (1/12/08) finished second on the defense with 14 stops.

COLLEGE:

Became the first student/athlete in Mid-Eastern Athletic Conference history to earn MEAC Defensive Player of the Year honors three times Started 39 of the 43 games he played at middle linebacker for Hampton and left second in school history with 353 tackles while adding 10.0

sacks, three fumble recoveries and four interceptions.

### **PERSONAL:**

- Lettered four years in football at Wilson Bay High School in Florence, S.C.
- Member of the all-state team and twice named to the all-area squad as well as a member of the school's national honor society.

Majored in sports management at Hampton.

### **COMMUNITY:**

- 2013 Taste of the NFL: The Ultimate Cowboys Tailgate Party benefiting North Texas Food Bank. 2013-14 Dallas Cowboys U High School Camp.

- Annual Team Holiday Hospital Visits.

  Make-A-Wish Foundation of North Texas.
- Kick Off Luncheon.

### **DURANT'S NFL TOTALS**

				DEFEN		OB				IN <sup>*</sup>	TERCEP	TIONS			FU	MBLES	REC	
Year Team GP-GS	ST	AT	TT	Sks- Yds	Tkl/ Ls	QB Prs	PBU	FF	No	Yds	Avg	Lg	TD	No	Yds	Avg	Lg	TD
2007 Jacksonville 13-8	51	20 -	71	1.0(-6)	3(-7)	5	2	0	1	2	2.0	2	0	0	0	0.0	0	0
2008 Jacksonville 14-12	81	32 –	113	0.0(0)	7(-21)	1	6	0	0	0	0.0	0	0	0	0	0.0	0	0
2009 Jacksonville 13-13	90	45 —	135	1.0(-6)	2(-6)	3	1	1	1	27	27.0	27	0	0	0	0.0	0	0
2010 Jacksonville 10-9	71	28 –	99	0.0(0)	5(-7)	0	3	0	0	0	0.0	0	0	1	0	0.0	0	0
2011 Detroit 13-12	53	15 —	68	1.0(0)	5(-12)	2	1	1	0	0	0.0	0	0	0	0	0.0	0	0
2012 Detroit 16-14	82	21 –	103	0.5(-4)	7(-14)	2	3	0	0	0	0.0	0	0	0	0	0.0	0	0
2013 Dallas10-6	20	10 -	30	0.0(0)	2(-8)	2	1	1	0	0	0.0	0	0	1	5	5.0	5	0
2014 Dallas6-6	40	19 -	59	0.0(0)	4(-6)	2	4	2	1	1	1.0	1	0	1	0	0.0	0	0
2015 Atlanta13-12	55	22 –	77	0.0(0)	Ò(0)	0	2	1	0	0	0.0	0	0	0	0	0.0	0	0
2016 Dallas13-0	33	21 –	54	1.0(-2)	1(-1)	6	4	0	0	0	0.0	0	0	0	0	0.0	0	0
Totals 121-92	576	233 -	809	4.5(-18)	32(-76)	21	23	4	3	30	10.0	27	0	3	5	1.7	5	0
Playoffs																		
2007 Jacksonville 2-2	23	8 –	31	0.0(0)	4(-6)	-	1	0	0	0	0.0	0	0	0	0	0.0	0	0
2011 Detroit 1-1	6	3 -	9	0.0(0)	Ò(-)	-	0	0	0	0	0.0	0	0	2	0	0.0	0	0
2014 Dallas0-0		R	ESERV	E/INJURÉ	D-ELBÒŴ					RES	ERVE/IN	JURED			RES	SERVE/IN	JURED	)
2016 Dallas1-0	1	0 -	1	0.0(0)	0(0)	-	0	0	0	0	0.0	0	0	0	0	0.0	0	0
Totals 4-3	30	11 -	41	0.0(0)	4(-6)	-	1	0	0	0	0.0	0	0	2	0	0.0	0	0

			DI	IRANT	'S CA	REER G
			Sks-	t) Tkl/	QB	
ST	AT	TT	Yds	Ls	Prs	PBU
2	4 – 0 –	6		1(-1)		
	ĪN.	ACTI\	/E/INJURED	)-Knee		
-	•	_			2	
'		Ĭ		DED	۷	
Ω			L/SUSI LIV			
	2 –	11		1(-4)	2	1
	1 -	13	1.0/.6)	1(0)	4	
6	<u>1 – </u>	7			1	
51	20 –	/1	1.U(-b)	3(-7)	5	2
12	5 –	17		2(-3)		
23	8 –	31		4(-6)		
23	-		cksonville	)		
ST	2008 AT	3 (Jac	cksonville Sks- Yds	` '	QB Prs	PBU
	2008 AT 0 - 1 -	3 (Jac TT	Sks- Yds	) Tki/ Ls		PBU
<b>ST</b> 8 2	2008 AT 0 - 1 - IN	S (Jai	Sks-	Tkl/ Ls		
<b>ST</b> 8 2	2008 AT 0 - 1 - IN. 5 -	S (Jai	Sks- Yds /e/injured	Tkl/ Ls )-Groin )-Groin 1(-9)		<b>PBU</b>
<b>ST</b> 8 2	2008 AT 0 - 1 - IN IN 5 - 0 - 6 - 1 -	TT 8 3 ACTIN ACTIN 10 6 11	Sks- Yds /e/injured	Tkl/ Ls )-Groin )-Groin 1(-9)		
<b>ST</b> 8 2	2008 AT 0 - 1 - IN IN 5 - 0 - 6 - 1 -	TT 8 3 ACTIN ACTIN 10 6 11 9 12	Sks- Yds /e/injured	Tkl/ Ls )-Groin )-Groin 1(-9)		1
<b>ST</b> 8 2	2008 AT 0 - 1 - IN IN 5 - 0 - 6 - 1 -	8 (Jac TT 8 3 ACTIN ACTIN 10 6 11 9 12 9 7	Sks- Yds /e/injured	Tkl/ Ls )-Groin )-Groin 1(-9)		1
<b>ST</b> 8 2	2008 AT 0 - 1 - IN IN 5 - 0 - 6 - 1 -	TT 8 3 ACTIN ACTIN 10 6 11 9 12	Sks- Yds /e/injured	Tkl/ Ls )-Groin )-Groin 1(-9)		1
<b>ST</b> 8 2	2008 AT 0 - 1 - IN IN 5 - 0 - 6 - 1 -	B (Jac TT 8 3 ACTIN ACTIN 10 6 11 9 12 9 7 4 4	Sks- Yds /e/injured	Tkl/ Ls )-Groin )-Groin 1(-9)	Prs	1 1 2 1
<b>ST</b> 8 2 5 6 5 8 8 8 5 2 4 4 7	2008 AT 0 - 1 - IN.IN. 5 - 6 - 1 - 2 - 2 - 3 - 5 - 5 - 6 - 1 - 2 - 3 - 5 - 6 - 6 - 7 - 8 - 8 - 9 - 9 - 9 - 9 - 9 - 9 - 9 - 9	8 (Jac TT 8 3 ACTIN ACTIN 10 6 11 9 12 9 7 4 4 6 10	Sks- Yds /E/INJUREI /E/INJUREI	Tkl/ Ls )-Groin )-Groin 1(-9)	Prs	1 1
<b>ST</b> 8 2 5 6 5 8 8 8 5 2 4 4 7 9	2008 AT 0 - 1 - IN IN IN IN 5 - 6 - 1 - 2 - 2 - 2 - 3 - 3 - 32 - 32 - 32	8 (Jac TT 8 3 ACTIN 10 6 11 9 12 9 7 4 4 6 10 14 113	Sks- Yds  /E/INJURED /E/INJURED	) Tkl/ Ls )-Groin )-Groin 1(-9) 1(-1) 1(-3) 1(-2) 1(-3) 2(-3)	Prs 1	1 1 2 1 1 1
<b>ST</b> 82 5658885244779 <b>81</b>	2008 AT 0 - 1 - IN. IN. 5 - 0 - 1 - 2 - 2 - 2 - 3 - 2008 AT 2009	3 (Jac TT 8 3 ACTIV ACTIV 10 6 11 9 12 9 7 4 4 6 10 14 1113 O (Jac	Sks- Yds /E/INJUREI /E/INJUREI	Tkl/ Ls D-Groin 1(-9) 1(-1) 1(-3) 1(-2) 1(-3) 2(-3)	Prs 1	1 1 2 1 1 1
<b>ST</b> 82 56588885244479 <b>81</b> 113	2008 AT 0 - 1 - IN. IN. 5 - 0 - 1 - 2 - 2 - 2 - 3 - 2008 AT 2009	3 (Jac TT 8 3 ACTIN 10 6 11 9 77 4 4 6 6 10 14 113 9 (Jac TT 14 15	Sks- Yds  /E/INJURED  /E/INJURED  Cksonville Sks-	) Tkl/ Ls )-Groin )-Groin 1(-9) 1(-1) 1(-3) 1(-2) 1(-3) 2(-3) 7(-21) ) Tkl/	Prs  1 QB	1 1 2 1 1 6
<b>ST</b> 82 56588885244779 <b>81</b>	2008 AT 0 - 1 - IN IN IN 5 1 - 2 - 2 - 2 - 2 - 3 - 2 - 2 - 2 - 3 - 2 - 2	8 (Jac 8 3 ACTIN 10 6 11 9 12 9 7 4 4 6 10 14 113 9 (Jac 11 15 10 9	Sks- Yds  /E/INJURED  /E/INJURED  Cksonville Sks- Yds	7(-21)  Tkl/Ls  D-Groin  1(-9) 1(-1) 1(-3) 1(-2) 1(-3) 2(-3)	Prs  1 QB	1 1 2 1 1 6
<b>ST</b> 82 5658885244479 <b>81</b> 1138	2008 AT 0 - 1 IN IN 5 - 0 - 1 - 2 - 2 - 2 - 3 - 2 - 2 - 2 - 3 - 1 IN IN IN 3 - 2 - 2 - 2 - 3 - 1 IN	3 (Jac 8 3 ACTIN 10 6 11 9 12 9 7 4 4 6 10 14 113 13 O (Jac 10 9 14 15 10 9 10 ACTIN	Sks- Yds  /E/INJURED  /E/INJURED  Cksonville Sks-	7(-21) Tkl/Ls  D-Groin 1(-9) 1(-1) 1(-3) 1(-2) 1(-3) 2(-3)	Prs  1 QB	1 1 2 1 1 6
	<b>51</b> 12 11	ST AT  2 4 - 2 0 - IN.  1 1 - 1 2 - RE  8 3 - 9 2 - 2 2 - 12 1 - 8 4 - 6 1 - 5  51 20 - 11 3 - 11 3 -	ST AT TT  2 4 - 6 2 0 - 2 INACTIN  1 1 - 2  1 2 - 3 RESERV  8 3 - 11 9 2 - 11 2 2 - 4 12 1 - 13 8 4 - 12 6 1 - 7 51 20 - 71  12 5 - 17 11 3 - 14	2007 (Jacksonville Sks- SKS- SKS- AT TT Yds  2 4 - 6 2 0 - 2	ST         AT         TT         Yds         Ls           2         4 - 6         1 (-1)         1 (-1)           1         1 - 2         1 (-1)           1         1 - 2         1 (-1)           1         2 - 3         1 (-1)           1         2 - 3         1 (-1)           1         2 - 3         1 (-2)           2         2 - 1         1 (-4)           9         2 - 11         1 (-4)           9         2 - 11         1 (-4)           9         2 - 14         1 (-4)           12         1 - 13         1 (-2)           6         1 - 7         1 (-6)         1 (-2)           6         1 - 7         1 (-6)         3 (-7)           12         5 - 17         2 (-3)           11         3 - 14         2 (-3)	ST AT TT Sks- Tkl/ QB Ls Prs  2 4 - 6 2 0 - 2 1(-1) INACTIVE/INJURED-Knee 1 1 - 2  1 2 - 3 2 INACTIVE RESERVE/SUSPENDED  8 3 - 11 1(-4) 9 2 - 11 2 2 2 - 4 12 1 - 13 8 4 - 12 1.0(-6) 1(-2) 1 6 1 - 7 1 51 20 - 71 1.0(-6) 3(-7) 5

ME-BY-GAME			acks	onville) c	ont.		
Game	ST	AT	ŢŢ	Sks-' Yds	Tkl/ Ls	QB Prs	PBU
W-@ NYJ 11/15 W-Buf 11/22 L-@ SF 11/29 W-Hou 12/6 L-Mia 12/13	3 6 8	5 – 2 – 5 –	8 8 13	1.0(-6)	1(-2)	2	1
L-Ind 12/17 L-@ NE 12/27 L-@ Cle 1/3/10	6 3 1	3 – 4 – 6 –	9 7 7		1(-4)	1	
Totals	90	45 –	135	1.0(-6)	2(-6)	3	1
		2010	) (Ja	cksonville Sks-	e) Tkl/	QB	
Game W-Den 9/12 L-@ SD 9/19 L-Phi 9/26 W-Ind 10/3 W-@ Buf 10/10 L-Ten 10/18 L-@ KC 10/24 W-@ Dal 10/31 W-Hou 11/14.	5T 6 3 10 11 16 4	5 - 0 - IN, IN, 3 - 4 - 1 - 4 -	ACTI\ ACTI\ 13 15 17 8	Yds /E/INJURE /E/INJURE /E/INJURE	Ls 1(-1) 1(-1) D-Ankle D-Ankle D-Ankle 1(-1) 1(-2) 1(-1)	Prs	PBU
W-Cle 11/21 L-@ NYG 11/28 W-@ Ten 12/5 W-Oak 12/12 L-@ Ind 12/19 L-Was 12/26 L-@ Hou 1/2/11 Totals	9 6 3 3	IN. IN.	ΑÇΙΙ\	/E/INJURE /E/INJURE /E/INJURE	D-Groin		2 1
		20	011 (	Detroit)	` ,		
Game	SŢ		щ	Sks- Yds	Tki/ Ls	QB Prs	PBU
W-@ TB 9/11. W-KC 9/18 W-@ Min 9/25 W-@ Dal 10/2 W-Chi 10/10 L-SF 10/16 L-Atl 10/23	 	NACTIV	/E/INJ /E/INJ	JURED-Coi JURED-Coi JURED-Coi	ncussion		1
W-@ Den 10/30 L-@ Chi 11/13 W-Car 11/20 L-GB 11/24	2 7 2 1 2 0	0 – 0 – 0 –	4 7 2 3 2 0	1 0/0)	1(-3)		'
L-GB 11/24 L-@ NO 12/4 . W-Min 12/11 W-@ Oak 12/18 W-SD 12/24	2 0 5 8	2 - 0 - 0 - 2 - 3 -	2 0 7 11	1.0(0)	1(-1)		
L-@ GB 1/1/12 <b>Totals</b>	53	3 – 15 –	68	1.0(0)	` '		1
Playoffs	-			5(5)	-( <b></b> /		•
L-@ NO 1/7/12	6	3 –	9				

Justin Durant, cont.

			40 (5				usuii Du	· · · · · · · · · · · · · · · · · · ·	
		20	12 (L	Detroit)	TLI/	ΩD		2014 (Dallas) cont. Sks Tkl/ QB	
Game	ST	AT	TT	Sks- Yds	Tki/ Ls	QB Prs	PBU	Sks Tkl/ QB Game ST AT TT Yds Ls Prs	PBU
W-StL 9/9	7	5 –	12		1(-2)		. 50	W-@ Phi 12/14 RESERVE/INJURED-Elbow	. 50
L-@ SF 9/16	6	1 –	7					W-Ind 12/21 RESERVE/INJURED-Elbow	
L-@ Ten 9/23.	4	0 –	4		1(-5)			W-@ Was 12/28 RESERVE/INJURED-Elbow	
L-Min 9/30 W-@ Phi 10/14	5	1 – 0 –	6		2(-2) 1(-2)			Totals 40 19 – 59 4(-6) 2	4
L-@ Chi 10/22	8 5 7	0 – 2 –	8 7	0.5(-4)	1(-2)		1	Playoffs	
W-Sea 10/28	7	0 –	7	0.5( 4)			'	W-Det 1/4/15 . RESERVE/INJURED-Elbow	
W-@ Jac 11/4	7	Ŏ —	7					L-@ GB 1/11/15 RESERVE/INJURED-Elbow	
L-@ Min 11/11	6	3 –	9 5					Totals	
L-GB 11/18	4 7 2 3 2 5	1 –	5		1(-2) 1(-1)		4	0045 (8414-)	
L-Hou 11/22 L-Ind 12/2	7	1 – 0 –	8 2		1(-1)		1 1	2015 (Atlanta) Sks- Tkl/ QB	
L-@ GB 12/9	3	1 –	4				'	Sks- Tkl/ QB Game ST AT TT Yds Ls Prs	PBU
L-@ Ari 12/16	2	i –	3					W-Phi 9/14 4 0 – 4	1 00
L-Atl 12/22		3 –	8					W-@ NÝG 9/20 9 1 – 10	
<u>L-Chi 12/30</u>	4	2 –	6	0.5(.4)	7/ 44\			W-@ Dal 9/27 8 1 - 9	
Totals	82	21 –	103	0.5(-4)	7(-14)		3	W-Hou 10/4 1 0 – 1	
		20	13 (Г	Dallas)				W-Was 10/11 . INACTIVE/INJURED-Elbow L-@ NO 10/15 INACTIVE/INJURED-Elbow	
			., (.	Sks-	Tkl/	QB		W-@ Ten 10/25 6 2 - 8	
Game		AT	TT	Yds	Ls	Prs	PBU	L-TB 11/1 2 2 – 4	1
W-NYG 9/8	2	1 –	3					L-@ SF 11/8 INACTIVE/INJURED-Calf	
L-@ KC 9/15	3	1 –	4					L-Ind 11/22 7 2 – 9	
W-StL 9/22 L-@SD 9/29	4 1	2 – 1 –	6 2					L-Min 11/29 1 1 – 2 L-@ TB 12/6 4 1 – 5	
L-@SD 9/29 L-Den 10/6	ı	I —	∆CŢI\/	/E/INJURE	D-Groin			L-@ Car 12/13 3 5 - 8	
W-Was 10/13.		11 1/	10111	L/ II VOOI IL	D GIOIII	1		L-@ Car 12/13 3 5 – 8 W-@ Jac 12/20 6 1 – 7	
W-@ Phi 10/20							1	W-Car 12/27 2 3 – 5	1
L-@ Det 10/27	1	0 –	1						
W-Min 11/3	4	1 –	5						
I @ NO 11/10	- 1				1/ 0\		4	Totals 55 22 - 77	2
L-@ NO 11/10 W-@ NYG 11/24	4 1	3 -	7	/F/IN.II IRF	1(-2) D-Hamst	rina	1		2
W-@ NYG 11/24	4	3 – IN/ IN/	7 ACTIV ACTIV	/E/INJURE /F/INJURF	D-Hàmst D-Hamst	rina	1	2016 (Dallas)	2
L-@ NO 11/10 W-@ NYG 11/24 W-Oak 11/28 L-@ Chi 12/9.	4	3 – IN/ IN/	7 ACTIV ACTIV	/E/INJURE /E/INJURE /E/INJURE	D-Hàmst D-Hamst	rina	1		_
W-@ NYG 11/24 W-Oak 11/28 L-@ Chi 12/9. L-GB 12/15	1	3 – IN/ IN/ 1 –	7 ACTIV ACTIV ACTIV 2	/E/INJURE /E/INJURE	D-Hamst D-Hamst D-Hamst 1(-6)	ring ring	1	2016 (Dallas) Sks- Sks- Tkl/ QB Game ST AT TT Yds Ls Prs L-NYG 9/11 4 4 - 8	PBU
W-@ NYG 11/24 W-Oak 11/28 L-@ Chi 12/9. L-GB 12/15 W-@ Was12/22	1	3 – IN/ IN/ IN/ 1 – RE	7 ACTIV ACTIV ACTIV 2 SERV	/E/INJURE /E/INJURE 'E/INJURE	D-Hàmśt D-Hamst D-Hamst 1(-6) D-Hamstr	ring ring rina	1	2016 (Dallas) Sks- Game ST AT TT Yds Ls Prs L-NYG 9/11 4 4 - 8 W-@ Was 9/18 1 3 - 4	_
W-@ NYG 11/24 W-Oak 11/28 L-@ Chi 12/9. L-GB 12/15 W-@ Was12/22 L-Phi 12/29	1	3 – IN/ IN/ 1 – RE RE	7 ACTIV ACTIV ACTIV 2 SERV SERV	/E/INJURE /E/INJURE	D-Hàmśt D-Hamst D-Hamst 1(-6) D-Hamstr D-Hamstr	ring ring ring ring	·	2016 (Dallas)   Sks-   Tkl/ QB	PBU
W-@ NYG 11/24 W-Oak 11/28 L-@ Chi 12/9. L-GB 12/15 W-@ Was12/22	1	3 – IN/ IN/ IN/ 1 – RE	7 ACTIV ACTIV ACTIV 2 SERV SERV	/E/INJURE /E/INJURE 'E/INJURE	D-Hàmśt D-Hamst D-Hamst 1(-6) D-Hamstr	ring ring rina	1	2016 (Dallas)   Sks-   Tkl/ QB	PBU
W-@ NYG 11/24 W-Oak 11/28 L-@ Chi 12/9. L-GB 12/15 W-@ Was12/22 L-Phi 12/29	1	3 – IN/ IN/ 1 – RE RE	7 ACTIV ACTIV 2 SERV SERV 30	/E/INJURE /E/INJURE /E/INJURE /E/INJURE	D-Hàmśt D-Hamst D-Hamst 1(-6) D-Hamstr D-Hamstr	ring ring ring ring	·	2016 (Dallas)   Sks-   Tkl/ QB	PBU
W-@ NYG 11/24 W-Oak 11/28 L-@ Chi 12/9. L-GB 12/15 W-@ Was12/22 L-Phi 12/29	1	3 – IN/ IN/ 1 – RE RE	7 ACTIV ACTIV 2 SERV SERV 30	/E/INJURE /E/INJURE 'E/INJURE	D-Hàmśt D-Hamst D-Hamst 1(-6) D-Hamstr D-Hamstr	ring ring ring ring	1	2016 (Dallas)   Sks-   Tkl/ QB   Sks-   Tkl/ QB   Sks-	PBU
W-@ NYG 11/24 W-Oak 11/28 L-@ Chi 12/9. L-GB 12/15 W-@ Was12/22 L-Phi 12/29 Totals	1 20 ST	3 - IN/ IN/ 1 - RE RE <b>10 -</b> <b>20</b>	7 ACTIV ACTIV 2 SERV 30 14 (I	/E/INJURE /E/INJURE /E/INJURE <u>E/INJURE</u> <b>Dallas)</b>	D-Hàmst D-Hamst D-Hamst 1(-6) D-Hamstr D-Hamstr <b>2(-8)</b>	ring ring ring 2  QB Prs	1 PBU	2016 (Dallas)       Game     ST     AT     TT     Yds     Ls     Prs       L-NYG 9/11     4     4 - 8     4     1     <	PBU
W-@ NYG 11/24 W-Oak 11/28 L-@ Chi 12/9. L-GB 12/15 W-@ Was12/22 L-Phi 12/29 Totals	1 20	3 - IN/ IN/ IN/ IN/ IN/ 1 - RE RE TO - 20  AT 3 -	7 ACTIV ACTIV 2 SERV 30 14 (E TT	/E/INJURE /E/INJURE E/INJURE E/INJURE Dallas) Sks Yds	D-Hàmst D-Hamst D-Hamst 1(-6) D-Hamstr D-Hamstr 2(-8) Tkl/ Ls	ring ring ring ring 2	1	Color   Colo	<b>PBU</b>
W-@ NYG 11/24 W-Oak 11/28 L-@ Chi 12/9 L-GB 12/15 W-@ Was12/22 L-Phi 12/29 Totals  Game L-SF 9/7 W-@ Ten 9/14	1 20 ST	3 - IN/ IN/ IN/ IN/ IN/ IN/ IN/ IN/ T - RE RE TO - 20 AT 3 - IN/	7 ACTIV ACTIV 2 SERV SERV 30 114 (E TT 11 ACTIV	/E/INJURE /E/INJURE /E/INJURE Dallas) Sks Yds	D-Hàmst D-Hamst D-Hamst 1(-6) D-Hamstr D-Hamstr 2(-8) Tkl/ Ls	ring ring ring 2  QB Prs	1 PBU	Color   Colo	PBU
W-@ NYG 11/24 W-Oak 11/28 L-@ Chi 12/9 L-GB 12/15 W-@ Was12/22 L-Phi 12/29 Totals  Game L-SF 9/7 W-@ Ten 9/14 W-@ StL 9/21	1 20 ST 8	3 - IN/	7 ACTIV ACTIV 2 SERV SERV 30 14 (I TT 11 ACTIV ACTIV	/E/INJURE /E/INJURE E/INJURE E/INJURE Dallas) Sks Yds	D-Hàmst D-Hamst D-Hamst 1(-6) D-Hamstr D-Hamstr 2(-8) Tkl/ Ls	ring ring ring 2  QB Prs	1 PBU	Color   Colo	<b>PBU</b>
W-@ NYG 11/24 W-Oak 11/28 L-@ Chi 12/9 L-GB 12/15 W-@ Was 12/22 L-Phi 12/29 Totals  Game L-SF 9/7 W-@ Ten 9/14 W-@ StL 9/21 W-NO 9/28 W-Hou 10/5	1 20 ST 8	3 - IN/	7 ACTIV ACTIV 2 SERV SERV 30 114 (E TT 11 ACTIV	/E/INJURE /E/INJURE /E/INJURE Dallas) Sks Yds	D-Hàmst D-Hamst D-Hamst 1(-6) D-Hamstr D-Hamstr 2(-8) Tkl/ Ls	ring ring ring 2  QB Prs	1 PBU	Company   Comp	<b>PBU</b>
W-@ NYG 11/24 W-Oak 11/28 L-@ Chi 12/9 L-GB 12/15 W-@ Was12/22 L-Phi 12/29 Totals  Game L-SF 9/7 W-@ Ten 9/14 W-@ StL 9/21 W-NO 9/28 W-Hou 10/5 W-@ Sea 10/12	1 20 ST 8 8 8	3 - IN/	7 ACTIV ACTIV 2 SERVY 30 114 (I TT 11 ACTIV ACTIV 9 10 11	/E/INJURE /E/INJURE /E/INJURE Dallas) Sks Yds	D-Hàmst D-Hamst D-Hamst 1(-6) D-Hamstr D-Hamstr 2(-8) Tkl/ Ls	ring ring ring 2  QB Prs	1 PBU	Company	<b>PBU</b> 1
W-@ NYG 11/24 W-Oak 11/28 L-@ Chi 12/9 L-GB 12/15 W-@ Was12/22 L-Phi 12/29 Totals  Game L-SF 9/7 W-@ Ten 9/14 W-@ StL 9/21 W-NO 9/28 W-Hou 10/5 W-@ Sea 10/12 W-NYG 10/19.	20 ST 8	3 - IN/IN/IN/IN/IN/IN/IN/IN/IN/IN/IN/IN/IN/I	7 ACTIV ACTIV 2 SERV 30 114 (E TT 11 ACTIV 9 10 11 10	/E/INJURE /E/INJURE /E/INJURE Dallas) Sks Yds	D-Hämst D-Hamst D-Hamst 1(-6) D-Hamstr 2(-8)  Tkl/ Ls  D-Groin D-Groin	ring ring ring 2 2 QB Prs 1	<b>PBU</b> 1 2	Company	PBU 1 1
W-@ NYG 11/24 W-Oak 11/28 L-@ Chi 12/9 L-GB 12/15 W-@ Was12/22 L-Phi 12/29 Totals  Game L-SF 9/7 W-@ Ten 9/14 W-@ StL 9/21 W-NO 9/28 W-Hou 10/5 W-@ Sea 10/12 W-NYG 10/19. L-Was 10/27	1 20 ST 8 8 8	3 - IN/IN/IN/IN/IN/IN/IN/IN/IN/IN/IN/IN/IN/I	7 ACTIV ACTIV 2 SERV 30 114 (E TT 11 ACTIV 9 10 11 10 8	(E/INJURE (E/INJURE E/INJURE (E/INJURE (Dallas) Sks Yds (E/INJURE (E/INJURE	D-Hämst D-Hamst D-Hamst 1(-6) D-Hamstr 2(-8)  Tkl/ Ls  D-Groin D-Groin	ring ring ring 2 2 QB Prs 1	<b>PBU</b> 1 2	Company	PBU 1 1 1 1
W-@ NYG 11/24 W-Oak 11/28 L-@ Chi 12/9 L-GB 12/15 W-@ Was12/22 L-Phi 12/29 Totals  Game L-SF 9/7 W-@ Ten 9/14 W-@ StL 9/21 W-N0 9/28 W-Hou 10/5 W-@ Sea 10/12 W-NYG 10/19. L-Was 10/27 L-Ari 11/2	20 ST 8 8 8 6 5	3 - INA	7 ACTIV ACTIV ACTIV 2 SERV 30 114 (E TT 11 ACTIV 9 10 11 10 8 SERV	/E/INJURE /E/INJURE E/INJURE E/INJURE  Dallas) Sks Yds /E/INJURE	D-Hämst D-Hamst D-Hamst 1(-6) D-Hamst D-Hamstr 2(-8)  Tkl/ Ls  D-Groin D-Groin  1(-2)  3(-4) D-Elbow	ring ring ring 2 2 QB Prs 1	<b>PBU</b> 1 2	Company	PBU 1 1
W-@ NYG 11/24 W-Oak 11/28 L-@ Chi 12/9 L-GB 12/15 W-@ Was12/22 L-Phi 12/29 Totals  Game L-SF 9/7 W-@ Ten 9/14 W-@ StL 9/21 W-NO 9/28 W-Hou 10/5 W-@ Sea 10/12 W-NYG 10/19. L-Was 10/27 L-Ari 11/2 W-@ Jac (Lon) 1	20 ST 8 8 8 6 6 5	3 - INN INN INN INN INN INN INN INN INN I	7 ACTIVACTIV 2 SERVY 30 114 (E TT 11 ACTIV 9 10 110 11 8 SERV SERV SERV	/E/INJURE /E/INJURE /E/INJURE /E/INJURE /Dallas) Sks Yds /E/INJURE /E/INJURE	D-Hämst D-Hamst D-Hamst 1(-6) D-Hamstr 2(-8)  Tkl/ Ls  D-Groin D-Groin 1(-2) 3(-4) D-Elbow D-Elbow D-Elbow	ring ring ring 2 2 QB Prs 1	<b>PBU</b> 1 2	Company	PBU 1 1 1 1
W-@ NYG 11/24 W-Oak 11/28 L-@ Chi 12/9 L-GB 12/15 W-@ Was12/22 L-Phi 12/29 Totals  Game L-SF 9/7 W-@ Ten 9/14 W-@ StL 9/21 W-NO 9/28 W-Hou 10/5 W-W Sea 10/12 W-NYG 10/19. L-Was 10/27 L-Ari 11/2 W-@ Jac (Lon) 1 W-@ NYG 11/23 L-Phi 11/27	20 ST 8 8 8 6 6 5	3 - INN INN INN INN INN INN INN INN INN I	7 ACTIV ACTIV 2 SERV 30 14 (I TT 11 ACTIV 9 10 11 10 8 SERV SERV SERV SERV SERV SERV SERV	/E/INJURE /E/INJURE /E/INJURE /E/INJURE /BASS /BASS /BASS /E/INJURE /E/INJURE /E/INJURE /E/INJURE /E/INJURE	D-Hämst D-Hamst D-Hamst 1(-6) D-Hamstr 2(-8)  Tkl/ Ls  D-Groin D-Groin 1(-2) 3(-4) D-Elbow D-Elbow D-Elbow D-Elbow	ring ring ring 2 2 QB Prs 1	<b>PBU</b> 1 2	Company	PBU 1 1 1 1
W-@ NYG 11/24 W-Oak 11/28 L-@ Chi 12/9 L-GB 12/15 W-@ Was 12/22 L-Phi 12/29 Totals  Game L-SF 9/7 W-@ Ten 9/14 W-@ StL 9/21 W-NO 9/28 W-Hou 10/5 W-@ Sea 10/12 W-NYG 10/19. L-Was 10/27 L-Ari 11/2 W-@ Jac (Lon) 1 W-@ NYG 11/23	20 ST 8 8 8 6 6 5	3 - INN INN INN INN INN INN INN INN INN I	7 ACTIV ACTIV 2 SERV 30 14 (I TT 11 ACTIV 9 10 11 10 8 SERV SERV SERV SERV SERV SERV SERV	/E/INJURE /E/INJURE /E/INJURE /E/INJURE /Dallas) Sks Yds /E/INJURE /E/INJURE	D-Hämst D-Hamst D-Hamst 1(-6) D-Hamstr 2(-8)  Tkl/ Ls  D-Groin D-Groin 1(-2) 3(-4) D-Elbow D-Elbow D-Elbow D-Elbow	ring ring ring 2 2 QB Prs 1	<b>PBU</b> 1 2	Company	PBU 1 1 1 1



PRO: Datone Jones entered the NFL as a first round draft pick (26th overall) of the Green Bay Packers in 2013. He played in 59 games over four season for the Packers, and totaled 73 tackles with nine sacks and an interception. Green Bay declined to pick up Jones' fifth-year option on his rookie contract, and Jones signed with Minnesota to start the 2017 offseason. He was released before the first regular season game, and signed briefly with Detroit before joining San Francisco for three games, tallying six tackles for the 49ers. He comes to Dallas as a big body on the defensive line that can rotate at both defensive end and tackle under Rod Marinelli's defensive scheme. His ability to contribute on special teams, with two blocked field goals and a blocked PAT in his career, will be heavily valued as well.

TRANSACTION SUMMARY:

11/26/17: 10/24/17: 10/10/17: 3/14/17:

TRANSACTION SUMMARY:

1.1/26/17: Signed with Dallas.

1.0/24/17: Signed with San Francisco and released (11/21).

1.0/10/17: Signed with Detroit and released (10/18).

1.0/10/17: Signed with Detroit and released (9/8).

1.0/10/17: Signed with Minnesota and released (9/8).

1.0/10/17: Signed with Minnesota and released (9/8).

1.0/10/18: Drafted in first round (26th overall) by the Green Bay Packers.

1.0/18: Drafted in first round (26th overall) by the Green Bay Packers.

2.017 (Minnesota/Detroit/San Francisco):

2.018: Signed with Minnesota and released at the start of the regular season, at which point he signed with Detroit (10/10). He was released by Detroit (10/18) and signed with San Francisco (10/24), where he played in three games and tallied six tackles before being released (11/21).

2.016 (Green Bay):

2.016 (Green Bay):

2.017: Played in all three playoff contests, helping the Packers advance to the NFC title game at Atlanta (1/12/17), and posted three playoff tackles.

2.018: Played in 15 games after being suspended for the season opener and recorded 20 tackles with 3.0 sacks and three passes defensed.

2.019: Played in both playoff contests – at Washington (1/10/16) and at Arizona (1/16/16).

2.014: Green Bay):

2.015: Started three games and saw time in 13, registering 21 tackles and 1.5 sacks, along with his only career interception, which he returned for 18 yards.

2.016: Played in 5 feld goal against 5t Levis (10/11) in the regular season and in an NEC wild early game against Dellay (1/11/15).

Blocked a field goal against St. Louis (10/11) in the regular season and in an NFC wild card game against Dallas (1/11/15).

2013 (Green Bay):

Appeared in all 16 games, totaling a career-best 3.5 sacks and 10 tackles with his lone career fumble recovery. Had a career-best 2.0 sacks against Philadelphia (11/10).

Blocked a PAT at Cincinnati (9/22).

COLLEGE:

A four-time letterman and three-year starter who appeared in 51 games with 43 starts during his career for the Bruins and finished with 148 tackles, 36.5 tackles for a loss, 13.5 sacks, five passes defensed, four forced fumbles and a fumble recovery.

Named second-team All-PAC 12 and Bruins Most Improved Player as a senior after leading the defensive line with 62 tackles and posting 6.5

Started all 14 contests, seeing time at end and tackle and led the team in sacks (3.0) and tackles for a loss (6.5) while leading the Bruins defensive line with 41 tackles in 2011 after redshirting one year.

Started all 13 games and earned Sophomore All-America honorable mention from CollegeFootballNews.com, finishing third on the team with 4.0

sacks and fourth on the squad with 11 tackles for a loss in 2009.

Appeared in 10 contests with two starts as a true freshman and was named to the Pac-10 All-Freshman Team by Rivals.com after registering 15 tackles on the season.

**PERSONAL:** Registered 91 tackles, 7.0 sacks, two fumble recoveries, nine quarterback hurries and three passes defensed as a senior at Compton, Calif., High School and was named second-team all-state by Cal-Hi Sports and a SuperPrep All-American.

As a junior, registered 60 tackles and four sacks

Also lettered four years in track and three years in basketball.

Earned his degree in history from UCLA.

### JONES' NFL TOTALS **DEFENSE INTERCEPTIONS FUMBLES REC** Sks-QB TkI/ **GP-GS** Prs PBU AT TT **Lg** 0 TD **Year Team** ST Yds Ls FF No Yds TD No Yds Avg Avg Lg $0.\tilde{0}$ 0 2013 Green Bay...... 16-0 3 10 3.5(-16)0(0)7 0 0 0 0 0.00 1 0 0 2 0 0 0 1(-2) 4(-7) 0 0 2014 Green Bay...... 13-3 16 5 \_ 21 1.5(-7)4 1 18 18.0 18 0 0.0 2015 Green Bay...... 15-0 14 6 -20 3.0(-32) 12 0 0 0 0.0 0 0 0 0 0.0 0 0 2016 Green Bay...... 15-4 17 5 22 1.0(-3) 2(-10) 12 2 0 0 0 0.0 0 0 0 0 0.0 0 0 2017 San Francisco .... 0.0(0)0(0 0 0.0 Totals ......62-7 22 79 9.0(-58) 7(-19) 6 0 18 18.0 18 0 0 0.0 0 Plavoffs 2013 Green Bay..... 1-0 0 0 0 0.0(0)0(0)0 0 0 0 0 0.0 0 0 0 0 0.0 N 0 \_ 2014 Green Bay...... 2-0 3 1 \_ 4 0.5(-2)0(0)2 0 0 0 0 0.0 0 0 0 0.0 0 0 1 1 0.0(0)1 2015 Green Bay......2-0 0 \_ 1 0(0)0 0 0 0 0.0 0 0 0 0 0.0 0 0 3-0 2016 Green Bay..... 0(0)0.0 0 0 Totals ..... 8 0.5(-2)0(0) 0 0.0 0 0 0 0.0



PRO: Justin March-Lillard originally signed with the Kansas City Chiefs as a rookie free agent following the 2015 NFL Draft. He injured his knee in the preseason of his rookie year and was placed on inured reserve, but came back strong in 2016 and was named a starter for Chiefs defense. He started the first five games on 2016, tallying 22 tackles and two pass breakups before breaking his hand and again going on the Reserve/Injured list. He was waived by Kansas City during final cuts in 2017, and was claimed by the Miami Dolphins, where he played in two games without recording any stats. Seattle claimed him off waivers, and he appeared in one game for the Seahawks earlier this season in a reserve role. A good athlete with quickness and the ability to read and diagnose plays, March-Lillard will be counted on to play in special teams packages and as a reserve linebacker for the Cowboys.

### TRANSACTION SUMMARY:

10/11/17: Signed with Dallas.
10/7/17: Waived by Seattle.
9/26/17: Waived by Miami and acquired off waivers by Seattle (9/27).
9/2/17: Waived by Kansas City and acquired off waivers by Miami (9/3).
5/11/15: Signed with Kansas City as rookie free agent.
2017 (Kansas City/Miami/Seattle):

\* Released by Kansas City during final cuts and was claimed off waivers by Miami, where he played in two games without tallying any stats for the Dolphins.

Released by Miami at the end of September and claimed by Seattle. Played in one game for the Seahawks without recording any stats. Signed with Dallas after his release from Seattle.

2016 (Kansas City):

Started five games for the Chiefs after winning a linebacker job in training camp, recording 22 tackles, one tackle for loss and two pass breakups before a broken hand landed him Reserve/Injured for the second straight season.

Tallied a career-best nine tackles against San Diego (9/11), before recording eight take downs and a tackle for loss at Houston (9/18) the

following week.

2015 (Kansas City):

 Signed with Kansas City as a rookie free agent but tore his meniscus in a preseason game and spent the year on Reserve/Injured.
 COLLEGE:
 Played in 46 games with 35 starts, recording 250 tackles, including 3.5 sacks and 14 tackles for loss in four seasons at Akron.
 Also had four interceptions, 14 pass breakups and two forced fumbles.
 Named a team captain as a senior and saw action in 11 games with 10 starts, finishing second on the team with 72 tackles, six tackles for Named a team captain as a serior and saw action in 11 games with 10 starts, informing second on the team in tackles with 80 and tied loss, eight breakups, two sacks, and two forced fumbles. Started all 12 games his junior campaign in 2013 and was named third-team All-MAC, finishing second on the team in tackles with 80 and tied for the team lead with three interceptions with 4.5 tackles for loss and one sack. Started 11 games and closed out the season third on the team in tackles, with 62, to go along with two tackles for loss and an interception as a sophomore in 2012. Played in all 12 games with two starts at linebacker as a freshman, registering 36 tackles.

PERSONAL:

\*\*PERSONAL:\*\*

Four-year letterwinner at Danville, Ill., High School where he earned first-team all-conference and all-area honors and was named all-area player of the year as a senior after he recorded 153 tackles.
 Also was a three-year letterwinner in basketball and a two-year letter-winner in baseball.

Earned his degree from Akron.

	MARCH-LILLARD'S NFL TOTALS																	
		DEFENSE								INT	ERCEP	TIONS			FU	MBLES	REC	
v				Sks-	Tkl/	QB	<b>DD11</b>							١	w.,	_		TD
Year Team GP-GS	ST	AT	- 11	Yds	Ls	Prs	PBU	FF	No	Yds	Avg	Lg	TD	No	Yds	Avg	Lg	TD
2016 Kansas City 5-5	15	7 -	22	0.0(0)	1(-2)	0	2	0	0	0	$0.\overline{0}$	Ō	0	0	0	$0.\overline{0}$	Õ	0
2017 Miami2-0	0	0 -	0	0.0(0)	0(0)	0	0	0	0	0	0.0	0	0	0	0	0.0	0	0
Seattle 1-0	0	0 -	0	0.0(0)	0(0)	0	0	0	0	0	0.0	0	0	0	0	0.0	0	0
Totals 8-5	15	7 -	22	0.0(0)	1(-2)	0	2	0	0	0	0.0	0	0	0	0	0.0	0	0



**PRO:** Brian Price originally signed with the Green Bay Packers as a rookie free agent following the 2016 NFL Draft. He spent the majority of his rookie season on the Packers practice squad, except for a two-game stint on their active roster, where he appeared in one game. The Cowboys acquired Price off waivers following the final cuts of 2017. He will come in and look to plug a hole in the Dallas defensive line as a run-stopping nose tackle.

### TRANSACTION SUMMARY:

Acquired off waivers by Dallas.
Waived by Green Bay.
Activated from the practice squad, waived (10/15) and signed to Green Bay's practice squad (10/18).

/2/17: /22/16: /3/16: Waived by Green Bay and signed to Green Bay's practice squad (9/4). Signed with Green Bay as a rookie free agent.

5/6/16:

2017 (Green Bay):

• Re-signed with Green Bay as a free agent and spent the entire offseason and training camp with the Packers before being waived at the final

Claimed off waivers by Dallas Sept. 3.

2016 (Green Bay):


Signed with the Packers as a rookie free agent but released on the final cut date. Added to the Packers practice squad for the first few weeks of the season before signing to the active roster for two games. Made his NFL debut against Detroit (9/25) and was released two weeks later. Re-signed to the Packers practice squad where he spent the remainder of the season.

COLLEGE:
Played three seasons at Texas-San Antonio on the defensive line starting 13-of-31 contests and accumulated 81 tackles, six tackles for loss,

- Played three seasons at Texas-San Antonio on the defensive line statistics.
   Started all 10 games played as a senior in 2015, totaling 33 tackles, two stops for losses and a sack.
   Played nine games with one start as a junior in 2014, recording 23 tackles, three for losses, two sacks and three quarterback hits.
   Appeared in all 12 games and made two starts as a sophomore in 2013, posting 25 tackles.
   Ranked second on the team as a true freshman at Hancock Junior Colleg in Santa Maria, Calif., with 61 tackles, including four for a loss, and a half sack, on his way to earning second-team All-Northern Conference honors.

  PERSONAL:
  Where he played defensive tackle and center and earned all-state, all-area and all-conference.
- ence honors as a junior and senior...
- Earned two letters in track and field in shot put and discus.
- Earned his degree in communications from Texas-San Antonio.

	PRICE'S NFL TOTALS																		
DEFENSE Sks- Tki/ QB							INTERCEPTIONS FUMBLES REC												
<b>Year Team</b> 2016 Green Bay	<b>GP-GS</b> 1-0	<b>ST</b> 0	<b>AT</b> 0 -	<b>TT</b> 0	<b>Yds</b> 0.0(0)	<b>Ls</b> 0(0)	Prs 0	<b>PBU</b> 0	<b>FF</b> 0	<b>No</b> 0	<b>Yds</b> 0	<b>Avg</b> 0.0	<b>Lg</b> 0	<b>TD</b> 0	<b>No</b> 0	<b>Yds</b> 0	<b>Avg</b> 0.0	<b>Lg</b> 0	<b>TD</b> 0



PRO: Daniel Ross originally signed with the Houston Texans as a college free agent in the 2017 offseason after spending two seasons in the CFL. Ross played for the Edmonton Eskimos in 2014 before missing the 2015 season with an injury. He returned to Edmonton in 2016 but played in only one game with the team. Houston signed Ross following the 2017 draft, but he was released at the conclusion of training camp. He signed with Houston's practice squad and then to the Detroit Lions practice squad before landing with Kansas City's practice squad. Ross is a big body at defensive tackle and will provide Dallas with another option in their d-line rotation.

TRANSACTION SUMMARY:

Attended Jefferstontown High School in Louisville, Ky., where he began playing football as a sophomore.
Was also a standout basketball player, and at one time was ranked as the No. 2 forward/center prep prospect in the state of Kentucky.





ONE COWBOYS WAY 🛪 FRISCO, TEXAS 75034 🖈 P:972.497.4959 🖈 WWW.DALLASCOWBOYS.COM

# **2017 PLAYER BIO UPDATES** Week 16 vs. Seattle Seahawks

76 Richard Ash, DT											
	Tackles Asst –	Tot		Tkl/ Loss	QB Prs	PBU	FF-FR				
<b>Last Week</b> 7 <b>2017</b> 7 <b>Career</b> 9	1 – 7 – 10 –	1 14 19		2(-5) 3(-6)	1 4 4	1 1					
• Signed to the a at San Francisc tackle, one pre at Washington (vs. Kansas City at Atlanta (11/1 vs. Philadelphia a hurry. vs. L.A. Charge vs. Washington at N.Y. Giants (1 (concussion) in	co (10/2 ssure and 10/29)   (11/5)   (2) Had a   (11/19 rs (11/2 (11/30)	22) Plad a bred had or Added pair of Noto (2) Log Added harted	yed in akup. le tackle a press of tackle hed two gged two if two ta his first	e and one ure. es. o tackles o tackles ckles. career g	e for a , one game v	loss. for a lo	oss, and				

- at Oakland (12/17) Started in place of Irving and assisted on a tackle and had one pressure.
- Spent the first six weeks of the 2017 season on Dallas' practice squad
- Signed with Dallas at the end of 2016 off Jacksonville's practice squad and played in the season finale.
- Signed with Jacksonville as a rookie free agent following the 2015 NFL Draft and spent a majority of his rookie season on the practice

### 33 Chidobe Awuzie, CB Tackles Sks/ TkI/ QB **PBU** FF-FR Solo Asst – Tot Yds Loss Prs Last Week ..... 1-0 2017... .....15 19 6 1-0

- vs. N.Y. Giants (9/10) Made his NFL debut on defense and special teams and had four tackles.
- at Denver (9/17) Made his first career start but suffered a hamstring
- injury early that sidelined him for a majority of the contest. at Arizona (9/25) and vs. L.A. Rams (10/1) Inactive/Injured-Hamstring. vs. Green Bay (10/8) Saw time at safety and finished with two stops. at San Francisco (10/22), at Washington (10/29), vs. Kansas
- City (11/5) and at Atlanta (11/12) Inactive/Injured-hamstring. vs. Philadelphia (11/19) and vs. L.A. Chargers (11/23) Played
- vs. Washington (11/30) Started at corner and notched three tackles
- and his first three career pass breakups. at N.Y. Giants (12/10) Started at corner and had four tackles with two breakups, one resulting in a Sean Lee interception to seal the win. at Oakland (12/17) Logged six tackles, one breakup and forced his
- first career fumble in the start Drafted in the second round (60th overall) in 2017 by Dallas.
- Played all defensive back positions for the Colorado Buffaloes.
- Started 41-of-47 collegiate games played.

		5 C	an	Bai	ley, l	<b>&lt;</b>			
'		Scorin	g			Ki	ickoff	s Opp	Ret
Last Week 2017 Career	<b>PAT</b> 2-2 26-27 276-277	<b>FG</b> 2-2 11-13 182-204	<b>Lng</b> 45 56 56	Pts 8 59 822	<b>No</b> 5 49 542	<b>Yds</b> 355 3,155 35,043	<b>TB</b> 1 26 290	Ret 4 23 251	Yds 103 501 5,501
Field Goals Last Week	11-19	20-29	3	80-39	40-49	50+	-	Total	Pct
2017 Career		3-3 42-43	į	2-2 58-60	3-3 51-57	1-3 25-3		9-11 80-202	100.0 89.1
Career	<b>Solo</b> 9		- ˙ T	cial Tea ot 14		FR B	P	BFG	ВХР

Selected as a team captain for the 2017 season.

vs. N.Y. Giants (9/10) Hit four field goals for the ninth time in his career - the most in team history and tied for fourth since 2011. It was his 27th game with at least three field goals made - the most in team history and the part his total part of the part his total part team history and fourth by a kicker since 2011. Hit his lone PAT try and had four touchbacks on six kickoffs

at **Denver** (9/17) Tied his career long with a 56-yard field goal. at **Arizona** (9/25) Hit all four PATs.

vs. L.A. Rams (10/1) Played in his 100th career game and hit all three PAT tries and one field goal attempt (34 yards). His 177 field

goals made are tied for third by an NFL kicker through 100 games. vs. Green Bay (10/8) Hit four PATs and his lone field goal try (43). at San Francisco (10/22) Hit two PATs before a groin injury sidelined

him for the game. Became the third Dallas Cowboy - second kicker - to reach 800 career points.

at Washington (10/29), vs. Kansas City (11/5), at Atlanta (11/12) and vs. Philadelphia (11/19) Inactive/Injured-groin.

vs. L.A. Chargers (11/23) Kicked off twice with one touchback. vs. Washington (11/30) Hit all five PATs, his lone field goal try (24) and had four touchbacks on seven kickoffs.

at N.Y. Giants (12/10) Went one-of-three on field goals, making from 21 and missing from 53 and 50. Also missed his first career PAT try, snapping a streak of 273 made

at Oakland (12/17) Had two field goals (45 and 19) and two PATs. Is the second on the NFL's all-time field goal percentage list:

Player	FGM	FGA	Pct.
Justin Tucker (2012-17)	197	219	90.0
Dan Bailey (2011-17)	182	204	89.2
Stephen Gostkowski (2006-17)	336	384	87.5
Stephen Hauschka (2008-17)	214	245	87.3
Robbie Gould (2005-17)	322	371	86.8

Has the club record for field goals made (182):

All-Time Dallas	Cowboys	s Field Go	ais
<u>Player</u>	<u>FGM</u>		Pct.
Dan Bailey	182	204	<i>89.2</i>
Rafael Septien	162	226	71.7
Chris Boniol	81	93	87.1
Richie Cunningham	75	94	79.8
Mike Clark	69	119	58.8

Dan Bailey, cont.

• Is third on the Cowboys all-time scoring chart:

All-Time Dallas Cowboys Points Scored

Points <u>Player</u> <u>Years</u> Emmitt Smith .......986 Rafael Septien .....874 1990-02 1978-86 2011-**1**7 Dan Bailey...... 822 Tony Dorsett.....516 1977-87

In his first 100 games, made 177 field goals - tied for third by a kicker through his first 100 games:

Player	FGM	FGA	Pct.
Jan Stenerud (1967-74)	180	273	65.9
Mike Vanderjägt (1998-04)	179	205	87.3
Dan Carpenter (2006-17)	177	210	84.3
Dan Bailey (2011-17)	177	197	89.8

Led the team in scoring for the sixth overall and sixth consecutive season, finishing 2016 with 127 points.

Elected as a team captain for the 2016 season.
His 30 field goals made in 2015 are fourth in a season in team history and second in his career and his 93.8 field goal percentage (30-of-32) is tops in his career, second in team history. Tied with Josh Brown for the lead in field goal percentage in 2015. Selected to his first career Pro Bowl in 2015.

Selected as a team captain for the 2015 season. Selected to the PFWA All-NFC Team. Hit 56 PATs in 2014 to tie Danny Villanueva (1966) for third in a season in team history.

Selected as a team captain for the 2014 season

Signed a seven-year contract extension through 2020.

Chosen as a team captain for the 2013 season.
Converted 93.3% (28-of-30) of his field goal tries in 2013, setting

Went 29-of-31 on field goals in 2012 - then second in team history and tied for second in the NFL in 2012 in field goal percentage (93.5). Selected to the All-Rookie team by Pro Football Writers of America.

Connected on 32-of-37 field goals as a rookie, setting a club rookie record for most field goals made in a season and tying Chris Boniol for second all-time in team history. His 37 attempts tied Richie Cun-

ningham for the second most attempts in a season.

• Made six field goals in a game (vs. Washington, 9/26/11) - a single-game club rookie record for field goals and second all-time (belief Brail No. 2002).

hind Boniol's seven).

 In 2011 had streak of 26 consecutive field goals made to tie for second in Cowboy history - tops among rookies. From 2013-14 established the club record with 30 straight field goals made. Then had a streak of 21 straight from 2014-15:

Consecutive Fie		
<u>Player</u>		
Dan Bailey	30	2013-14
Chris Boniol	27	1996
Chris Boniol	26	1995
Dan Bailey*	26	2011
Dan Bailey	21	2012-13
Dan Bailey	21	2014-15
Richie Cunninghai		1997
Nick Folk		2008-09

\* indicates rookie

One-of-four rookie free agents to make the team in 2011, along with LB Alex Albright, C/G Kevin Kowalski and RB Phillip Tanner.

Was an individual state champion golfer at Southwest Covenant in Mustang, Okla.

		11	Cole	e B	ea	sley	y, WF	}			
Last Week 2017	1	7ds. 15 302	15.0	. Lį	5	<b>TD</b> 0 4	Att.	Rus Yds.	shing Avg.	Lg	TD
Career						20	1	7	7.0	7	0
Last Week			nt Retu Avg.		Lg	TD		Kickoff Yds.			TD
2017 Career	2	19 159	9.5 5.9	5 34	15 22	0	1	11	11.0	11	0
Career	<b>Att</b> 1	Com 0	<b>Yds</b> 0	P	ssing Ct 0.0	<b>TD</b>	<b>Int</b> 0	<b>Lng</b> O	Sk/Yd		<b>itng</b> 39.6

• Third on the team with four touchdown catches. **vs. N.Y. Giants (9/10)** Caught three passes for 32 yards - all three converting first downs, including two on third down.

at Denver (9/17) Caught four passes for 33 yards.
at Arizona (9/25) Caught one pass for four yards.
vs. L.A. Rams (10/1) Had three receptions for 17 yards.
vs. Green Bay (10/8) Logged his fifth career multi-touchdown game, catching two on four receptions for 23 yards.
at San Francisco (10/22) Caught one pass for 24 yards.
at Washington (10/29) Had eight yards on two receptions.
vs. Kansas City (11/5) Caught four passes for 24 yards with two touchdowns - sixth career multi-receiving touchdown of his career.

touchdowns - sixth career multi-receiving touchdown of his career, second this season

at Atlanta (11/12) Caught two passes for 23 yards.

vs. Philadelphia (11/19) Had two receptions for seven yards.

vs. L.A. Chargers (11/23) Caught two balls for 19 yards.

vs. Washington (11/30) Had a pair of catches for 14 yards.

at N.Y. Giants (12/10) Caught three passes for 59 yards, including a career-long 54-yarder that set up Dallas' go-ahead touchdown. Also returned two punts for 19 yards.

at Oakland (12/17) Had a 15-yard reception.

 In 2016 led the team with career-highs in catches (75) and receiving yards (833). Second with five receiving scores, tying his carer-best. Also tops, fourth in the NFL, with 51 receiving first downs. Had then career-highs in receptions (52 - tied for second), yards

(536 - third) and touchdowns (five - team-high) in 2015. Set then career-highs with 420 yards and four touchdowns in 2014. Saw extended playing time in 2013, rotating as the team's third receiver and started the first three games of his career, catching 39 passes for 368 yards with a pair of touchdowns. Finished his rookie season with 15 catches for 128 yards.

Was the only rookie free agent to make the active roster out of training camp in 2012.

Played four years at Southern Methodist University in Dallas, Texas.

### 75 Byron Bell, T

vs. N.Y. Giants (9/10) Made his Cowboys debut playing on field goal

at Denver (9/17), at Arizona (9/25) vs. L.A. Rams (10/1) and vs. Green Bay (10/8) Played on field goal units.
at San Francisco (10/22), at Washington (10/29) and vs. Kansas City (11/5) Inactive.

at Atlanta (11/12) Stepped in at left tackle in the fourth quarter with

Chaz Green struggling.

vs. Philadelphia (11/19) Had his first start as a Cowboy, starting in place of Tyron Smith (groin). Helped Alfred Morris rush for 91 yards on 17 carries (5.4)

vs. L.A. Chargers (11/23) Did not play. vs. Washington (11/30), at N.Y. Giants (12/10) and at Oakland (12/17) Played on the field goal unit, and stepped in for Smith (knee) in the second half of the Raiders game.

Signed a one-year contract as an unrestricted free agent with Dallas for 2017

Spent 2015-16 in Tennessee, starting all 16 games in 2015 and spending 2016 on IR with an ankle injury.

Played in 62 games with the Panthers, starting 56 and had three starts in three playoff games in four years (2011-14)

Signed with Carolina as a rookie free agent in 2011.

		23 Be	né E	Benwik	cere,	СВ		
Last Week	Solo	Tackles Asst –	Tot	Sks/ Yds	Tkl/ Loss	QB Prs	PBU	FF-FR
2017 Career	89	20 –	109	1.0(-9)	4(-9)	2	21	0-1 2-4

	Inte	rception	18		Fı	ımble R	Recove	ries	
No	. Yds.	Avg.	Lq	TD	No.	Yds.	Avg.	Lq	TD
Last Game 2017		J	·		1	0	0.0	0	0
Career2	1	0.5	1	0	4	6	1.5	6	0

vs. N.Y. Giants (9/10) and at Denver (9/17) Inactive. at Arizona (9/25) Made his Cowboys debut on special teams. vs. L.A. Rams (10/1) and vs. Green Bay (10/8) Played on special teams

at San Francisco (10/22) Played on defense and special teams. at Washington (10/29) Recovered a fumble on kick coverage. vs. Kansas City (11/5), at Atlanta (11/12) and vs. Philadelphia (11/19) Played on special teams. vs. L.A. Chargers (11/23) and vs. Washington (11/30) Inactive. at N.Y. Giants (12/10) Played on special teams.

Bené Benwikere, cont.

at Oakland (12/17) Played on special teams.
Acquired by Dallas in a 2017 trade with Cincinnati on the final cut date for a 2019 draft pick.

Signed with Cincinnati in 2017 after spending the first three years of

his career in Carolina.

Tallied 109 tackles, one sack, 21 breakups, two interceptions, three fumble recoveries and two forced fumbles, starting 14-of-27 games for the Panthers

Selected in the fifth round (148th overall) by Carolina in 2014.

30 Anthony Brown, CB												
Last Week	Solo	Tackles Asst –	Tot		ks/ ds	Tkl/ Loss	QB Prs	<b>PBU</b> 3	<b>FF-FR</b> 1-0			
2017 Career	40 76	<b>Asst –</b> 3 – 9 – 29 –	49 105			2(-3) 4(-12)	1 1	10 18	1-0 2-0			
Interceptions Fumble Recoveries No. Yds. Avg. Lg TD No. Yds. Avg. Lg TC Last Week												
2017 Career	2	16 16	8.0 5.3		0							
Last Week 2017 Career		.3 - 0			Teams FF 1	FR	ВР	BFG	ВХР			

Second on the team with 10 breakups.

vs. N.Y. Giants (9/10) Saw time in nickel packages and took over for Orlando Scandrick (hand), finishing with one tackle and the first

takeaway of the season for Dallas (interception).

at Denver (9/17) Logged seven tackles and a breakup.

at Arizona (9/25) Had three stops on defense and one on special teams.

vs. L.A. Rams (10/1) Notched five tackles, one for a loss and a

vs. Green Bay (10/8) Added four tackles.
at San Francisco (10/22) Notched six tackles.
at Washington (10/29) Had four tackles with one on special teams.
vs. Kansas City (11/5) Logged four stops.
at Atlanta (11/12) Notched four tackles and two breakups, including

one that was intercepted by Xavier Woods.

vs. Philadelphia (11/19) Had three tackles, a breakup and a hurry.

vs. L.A. Chargers (11/23) Added a pair of tackles.

vs. Washington (11/30) Played as a reserve and notched his 100th career tackle, finishing with one, along with a breakup and an inter-

at N.Y. Giants (12/10) Added one tackle and a breakup. at Oakland (12/17) Had four tackles, three breakups and forced a fumble on special teams.

Finished his rookie season sixth on the team with 56 tackles and fourth with eight breakups

Drafted in the sixth round (189th overall) of the 2016 NFL Draft.

Started each of his final 34 games at Purdue.

85 Noah Brown, WR								
Rec.	Re Yds.	ceiving Avg.	La	TD	Att.	hing Avq.	La	TD
<b>Last Week</b> 1 <b>2017</b> 4	8	8.0 8.3	- <b>8</b> 14	0			-5	

vs. N.Y. Giants (9/10) Inactive. at Denver (9/17) Made his NFL debut on offense and special teams. at Arizona (9/25) Had his first career catch - a 13-yarder.

vs. L.A. Rams (10/1) Played on offense and special teams. vs. Green Bay (10/8) Inactive.

at San Francisco (10/22) and at Washington (10/29) Played on offense and special teams

offense and special teams.

vs. Kansas City (11/5) Inactive/Injured-Thigh.

at Atlanta (11/12) Saw time on offense and special teams.

vs. Philadelphia (11/19) Caught one pass for 14 yards.

vs. L.A. Chargers (11/23) Played on offense and special teams.

vs. Washington (11/30) Had a catch for -2 yards.

at N.Y. Giants (12/10) Played on offense and special teams.

at Oakland (12/17) Caught an eight-yard pass.

• Drafted in the seventh round (239th overall) in 2017 by Dallas.

• Played just two years at Ohio State, missing one year with a broken lag. Started 12 of the 24 games he played and caught 33 passes. leg. Started 12 of the 24 games he played and caught 33 passes for 411 yards with seven touchdowns.

	88	B Dez	Bry	/an	t, Wi	3			
Rec. 2 2017 63 Career 525	<b>Yds</b> . 59 771	Receiving Avg. 29.5 12.2 14.1	<b>Lg</b> 40 50t 85t	<b>TD</b> 0 6 73	<b>Att.</b> 1 1 6			<b>Lg</b> -4 -4 6	<b>TD</b> 0 0 0 0
No. Career42		nt Return Avg. F 9.1		<b>g TD</b> 3t 2			Return Avg. 23.2		<b>TD</b> 0
Att Career1	Com 1	<b>Yds</b> 10	Passi Pct 100.0	ng TD 1	<b>Int</b> 0	<b>Lng</b> 10t	Sk/Yd		<b>tng</b> 17.9
• Leads the team	with	63 cato	ches,	771	yards	and six	touch	dow	n re

ceptions.

Became the club's leader in career touchdown receptions in the game against Washington (11/30).
vs. N.Y. Giants (9/10) Caught two passes for 43 yards.
at Denver (9/17) Caught seven passes for 59 yards - both second on the team - with a touchdown.
A frame (0/25) Played in his 100th career game patching two

at Arizona (9/25) Played in his 100th career game, catching two

at Arizona (9/25) Played in his 100th career game, catching two passes for 12 yards and a touchdown. Has the sixth-most receiving touchdowns (69) through a player's first 100 games in NFL history. vs. L.A. Rams (10/1) Led the team with 5 catches for 98 yards. vs. Green Bay (10/8) Had five catches for 52 yards and a touchdown. Moved into fifth in team history in receptions and became the second Dallas Cowboy with 70 career touchdown catches. at San Francisco (10/22) Moved into third in team history with 490 career catches, finishing with a team-best seven receptions for 63 yards (second) and a touchdown. Tied Bob Hayes (71) for the most receiving touchdowns in team history.

receiving touchdowns in team history. **at Washington (10/29)** Had four receptions (team-high) for 39 yards. **vs. Kansas City (11/5)** Reached 500 career catches (third Dallas Cowboy) and 7,000 career receiving yards (sixth Dallas Cowboy), finishing with sare receptions for 73 yards. Reached 500 catches in 105 career games, factors Cowboy to 500. 105 career games - fastest Cowboy to 500. at Atlanta (11/12) Caught four passes for 39 yards. vs. Philadelphia (11/19) Had team-highs for catches (eight) and

vs. L.A. Chargers (11/23) Caught three passes for 37 yards. vs. Washington (11/30) Caught five passes for 61 yards with a touchdown to pass Bob Hayes (71) for the top spot on the club's career touchdown receptions list.

at N.Y. Giants (12/10) Caught three passes for 73 yards, including a 50-yard scoring catch-and-run. It was his 10th touchdown catch of at least 50 yards - fourth in team history. Moved into fifth in team history in receiving yards, passing Bob Hayes (7,295). at Oakland (12/17) Caught two passes for 59 yards and had a rush

for -4 yards. In 2016 led the team with eight touchdown catches, was second with 796 yards and third with 50 catches.

Named to his third Pro Bowl as a replacement for Julio Jones

NFL Receiving Leaders Touchdowns				
Since 2012				
<u>Player</u>	<u>TDs</u>			
1. Dez Bryant	58			
2. Antonio Brown				
3. Jimmy Graham				
4. A.J. Green	50			

 Was limited to nine games in 2015 after breaking a bone in his foot in Week 1 and caught 31 passes for 401 yards with three

• Underwent surgery to repair the bone in his foot on Sept. 14, missed the next five games, returned for eight then landed on Reserve/Injured on Dec. 30.

Demaryius Thomas ...... 50

• Led the team in receptions (88 - 12th in the league), receiving yards (1,320 - eighth) and touchdowns (16 - career-high, club record and tops in the NFL) in 2014.

Was named to the PFWA All-NFL and All-NFC teams

Was voted to the 2014 AP All-Pro team.

Earned his second consecutive trip to the Pro Bowl in 2014.

• Established a single-season club record with 16 touchdown catches:

Cowboys Receivers 10-plus TDs (Season) <u>TDs</u> <u>Year</u> <u>Player</u> <u>Year</u> Dez Bryant... 2014 Bob Hayes. Terrell Owens ..... 2007 Lance Rentzel ...... 12 1969 Frank Clarke..... 1962 Dez Bryant......12 2012 1966 Miles Áustin.....11 2009 Bob Hayes..... 13 Terrell Ówens ...... 13 2006 Laurent Robinson...... 11 Dez Bryant..... 13

 In 2014 topped 1,000 yards for the third time overall (tied for third in team history) and consecutive (second).

Dez Bryant, cont.
• Also reached 10 touchdowns - his third straight - to tie Terrell Owens

for second in team history.

Earned his first trip to the Pro Bowl in 2013, finishing with team and career-highs in receptions (93) and touchdowns (13) with a team-high 1,233 yards.

Led the team with 1,382 receiving yards with 12 touchdown receptions while his 92 catches were second on the team in 2012.

Is third in team history in receptions (525):

Player	Rec	Year	Player	Rec	Year
Jason Witten	1, 145	2003-17	Emmitt Smith	486	1990-02
Michael Irvin	750	1988-99	Tony Hill	479	1977-86
Dez Bryant	525	2010-17	Tony Dorsett	382	1977-87
Drew Pearson		1973-83	Bob Hayes	365	1965-74

Reached his 400th catch in his 80th career game - the fastest of the previous five Cowboys to the mark:

<u> Player</u>	Games
Dez Bryant	80
Jason Witten	91
Michael Irvin	93
Tony Hill	118
Drew Pearson	
Emmitt Smith	

Reached his 500th catch in his 105th career game - the fastest of the previous three Cowboys to the mark:

<u>Player</u>	<u>Games</u>
Dez Bryant	105
Jason Witten	107
Michael Irvin	108

His 224 receiving yards against New Orleans (12/23/12) established a single-game career-high, were fourth in team history and fifth in the NFL in 2012:

Player	Yaras	Upp(Date)
Miles Austin	250	@KC (10/11/09)
Bob Hayes	246	@Was (11/13/66)
Frank Clarke	241	WAS (9)/16/62)
Dez Bryant	224	NO (12/23/12)
Lance Rentzel	223	WAS (11/19/67)

 Ranks fourth, tied for seventh and 10th in team history for single-season receiving yards - 1,382 (2012), 1,320 (2014) and 1,233 (2013):

Player	Yards	Year	Player	Yards	Year
Michael Irvin	1,603	1995	Miles Austin	1,320	2009
Michael Irvin	1,523	1991	Dez Bryant	1,320	2014
Michael Irvin	1,396	1992	Michael Irvin	1,241	1994
Dez Bryant	1,382	2012	Dez Bryant	1,233	2013
Terrell Owens	1,355	2007	Bob Háyes	1,232	1966
Michael Irvin	1,330	1993	,	,	

First in team history with 73 career receiving touchdowns.

<u>Player</u>	<b>TDs</b>	<u>Years</u>	Player TDs	<u>Years</u>
Dez Bryant	73	2010-17	Frank Clarke50	1960-67
Bob Haves		1965-74	Drew Pearson48	1973-83
Jason Witten	68	2003-16	B. Joe DuPree41	1973-83
Michael Irvin	65	1988-99	Terrell Owens38	2006-08
Tony Hill	51	1977-86	Miles Austin34	2006-13

Reached 50 career touchdowns in 70 career games, second in team history and seventh in league history.

Da	llas Cowboys		NFL	
<u>Player</u>	Years	Games	Player Years	Games
Bob Hayes	1965-74	66	Lance Alworth 1962-72	54
Dez Bryant	2010-14	70	Randy Moss 1998-2012	59
Frank Člarke	1960-67	93	R. Gronkowski 2010-14	59
Michael Irvin	1988-99	109	Jerry Rice1985-04	61
Tony Hill	1977-86	129	T. McDonald 1957-68	63
Jason Witten	2003-14	170	Bob Hayes 1965-75	66
			Dez Bryant 2010-14	70

 For his career, has 18 100-yard receiving games, with his last coming at Pittsburgh (11/13/16) with 116 yards:

Yards	Opp.	Date	Yards	Opp.	Date
224	vs. NO	12/23/12	114	at Phi	12/14/14
158	at Jac	11/9/14	113	vs. Phi	10/30/16
153	vs. GB	12/15/13	110	vs. NYG	10/28/12
151	vs. NYG	10/19/14	110	at Phi	10/20/13
145	vs. Cle	11/18/12	105	vs. Chi	10/1/12
145	vs. Was	11/22/12	104	at NYG	11/14/10
141	at KC	9/15/13	104	vs. Phi	11/8/15
141	vs. Den	10/6/13	103	at Tenn	9/14/14
116	at Pit	11/16/16	102	at Was	9/18/16

Reached 5,000 career yards with 73 against Philadelphia (11/27/14). Did it in 71 games - the third-fastest Cowboy to 5,000 yards:

Player	Game
Bob Hayes	65
Michael Irvin	70
Dez Bryant	71

Finished second on the team in receptions (63), receiving yards (928) and touchdowns (seven) in 2011.

Recorded 45 catches (good for fourth on the team) for 561 yards (third) and six receiving touchdowns (third) while playing in only 12 games as a rookie in 2010.
His 45 catches were second among rookies in club history while his

touchdown catches were third and his receiving yards fifth.

Had two punt returns for touchdowns, finishing with a 14.3 average on 15 returns as a rookie.

Became the fifth club rookie with a punt return for a touchdown, just the second with two and the fifth overall with more than one in a season.

Was placed on Reserve/Injured on December 8, 2010 after fracturing the fibula in his right leg at Indianapolis and undergoing surgery on December 6.

Drafted in the first round (24th overall) of the 2010 NFL Draft out of Oklahoma State.

Dallas traded their 27th overall pick along with their third round choice to New England to land the receiver and a fourth round pick.

	19 Brice Butler, WR									
		Re	ceiving		Rushing					
	Rec.	Yds.				Att.	Yds.	Avg.	Lg	TD
ast Week			١ -	NAČTI	VE/INJUI	RED-Foot		-	•	
2017	13	267	20.5	53	2					
Career	71	1.127	15.9	67	7					

vs. N.Y. Giants (9/10) Caught a 30-yard pass to set up a field goal. at Denver (9/17) Played in his 50th career game and caught a pass for 18 yards

at Arizona (9/25) Caught two balls for a career-high 90 yards with a

37-yard touchdown catch.

vs. L.A. Rams (10/1) Caught two passes for 12 yards with a 10-yard touchdown. Topped 1,000 yards for his career.

vs. Green Bay (10/8) Had 57 yards on two catches.

at San Francisco (10/22) and at Washington (10/29) Played on

offense with no catches

vs. Kansas City (11/5) Caught one pass for six yards. at Atlanta (11/12) Had a 30-yard reception. vs. Philadelphia (11/19) Nabbed two passes for 19 yards.

vs. L.A. Chargers (11/23) Had one catch for five yards. vs. Washington (11/30) Played on offense. at N.Y. Giants (12/10) and at Oakland (12/17) Inactive/Iniured-Foot.

Played in all 16 games for the first time in his career in 2016 and caught 16 passes for 219 yards and three scores. Played in seven games with two starts in 2015, catching 12 passes

for 258 yards.

Traded from Oakland on Sept. 16, 2015 for 2016 draft picks. Played in 15 games for Oakland in 2014 and caught 21 passes for 280 yards with two scores.

In 10 games with two starts as a rookie in 2013, caught nine passes for 103 yards.

Played his final collegiate year at San Diego State after transferring from USC.

Drafted in the seventh round (209th overall) of the 2013 Draft by Oakland.

97 Taco Charlton, DE								
Last Week	Solo	Tackles Asst –	Tot	Sks/ Yds	Tkl/ Loss	QB Prs	PBU	FF-FR
2017	11	4 –	15	2.0(-10)	1(-1)	8	1	1-0

vs. N.Y. Giants (9/10) Made his NFL debut in the defensive line rotation.

at Denver (9/17) Had his first career stats - a tackle, one tackle for

at Arizona (9/25) Logged a tackle. vs. L.A. Rams (10/1) Assisted on a tackle. vs. Green Bay (10/8) Played on defense.

Taco Charlton, cont.

at San Francisco (10/22) Had two pressures and a breakup. at Washington (10/29) Posted one tackle.

vs. Kansas City (11/5) Logged the first sack of his career to go with one tackle

at Atlanta (11/12) Had one tackle.

vs. Philadelphia (11/19) Logged four tackles.
vs. L.A. Chargers (11/23) Played on defense.
vs. Washington (11/30) Posted two tackles, one sack and forced his

first career fumble

at N.Y. Giants (12/10) Notched three tackles with two hurries.
at Oakland (12/17) Logged three pressures.

• Drafted in the first round (28th overall) by Dallas in 2017.

Started 15 of the 46 games he played at Michigan and tallied 18.5 sacks, 27.5 tackles for losses, 94 tackles and 16 hurries.

### 71 La'el Collins, T

vs. N.Y. Giants (9/10) Made his first career pro start at right tackle after playing the previous two seasons at left guard. Helped Ezekiel Elliott rush for 104 yards on 24 carries as Dak Prescott was sacked just once on 40 drop backs. The offense controlled the clock for 34:14 and was eight-of-15 (53.3%) on third down.

at Denver (9/17) The offense struggled as Elliott rushed for eight

yards on nine runs and Prescott attempted a career-high 50 passes. at Arizona (9/25) The offense rushed 26 times for 99 yards with two touchdowns (Prescott 10 yards and Elliott eight) while giving up one sack on 19 drop backs.

vs. L.A. Rams (10/1) Blocked for a run game that averaged 7.0 yards-per-carry (27 for 189) with one score as Prescott was sacked

twice on 38 drop-backs, throwing three touchdowns on 36 attempts.

vs. Green Bay (10/8) The ground game finished with 163 yards on 35 carries (4.7) as Elliott had his second 100-yard game of the season (116). Prescott was sacked just once on 37 drop backs and the

at San Francisco (10/22) Dallas put up 501 yards of offense (265 on the ground) most since totaling 512 against Washington (1/3/16) It was the 20th time in term history the term was the 20th time in term history the term was the 20th time in term history the term was the 20th time in term history the term was the 20th time in term history the term was the 20th time in term history the term was the 20th time in term history the term was the 20th time in term history the term was the 20th time in term history the term was the 20th time in term history the term was the 20th time in term history the term was the 20th time in term history the term was the 20th time in term history the term was the 20th time in term history the term was the 20th time in term history the 20th time in the 20th time in term histor (1/3/16). It was the 20th time in team history the team reached 500 yards. Elliott rushed for a season-high 147 yards with two scores as Prescott added a third rushing score. The line also did not yield a sack on 27 pass attempts, including two by Cooper Rush, who made his NFL debut in the fourth quarter.

at Washington (10/29) Blocked for Elliott's career-high 33 carries for 150 yards with two touchdowns as the offense rushed 39 times

for 169 yards (4.3)

vs. Kansas City (11/5) Blocked for 131 rushing yards and two touchdowns as Prescott threw for 249 yards with a pair of scores. The offense reached 28 points for the sixth straight games - the second six-game streak in club history.

at Atlanta (11/12) Blocked for Alfred Morris' 4.8 yard-per-carry average and Prescott's 42 rushing yards and a rushing score as the

quarterback was also sacked a career-high eight times.

vs. Philadelphia (11/19) Helped Morris average 5.4 yards-per-carry (17 for 91

vs. L.A. Chargers (11/23) The running game averaged 4.0 yardsper-carry (20 for 79) with one touchdown and Prescott completed 74.1% (20-of-27) with two sacks and two interceptions.

vs. Washington (11/30) Helped block for Morris' 14th career 100-yard game (127 yards - fourth in his career) as the club averaged 4.3 yards-per-carry (42 for 182). The offense allowed just one sack on 23 dropbacks

at N.Y. Giants (12/10) Blocked for Prescott's career-high 332 yards with three touchdowns on 20-of-30 passing. The offense did not yield a sack as Prescott had three touchdowns of 20-plus yards and

two of 50-or-more (50, 81).

at Oakland (12/17) Helped block for a pair of rushing touchdowns as the club rushed 31 times for 126 yards (4.1) and had the ball for

In 2016 placed on Reserve/Injured with a toe injury on Oct. 5.

As a rookie in 2015, earned the starting left guard job in Week 6 and started 11 of the 12 games he played.

One of just two rookie free agents (Lucky Whitehead) to make the active roster out of 2015 training camp.

Started at left guard (sophomore) then at left tackle (junior and senior) for Louisiana State.

Played in 45 games with 38 starts through his collegiate career.

	96 Maliek Collins, DT								
Last Week	Solo	Tackles Asst –	Tot	Sks/ Yds	Tkl/ Loss	QB Prs	PBU	F	F-FR
2017 Career	9 27	5 – 18 –	13 45	2.5(-15) 7.5(-51)	1(-3) 2(-4) 3(-7)	2 22 36			0-2 1-3
Last Week	No.	Interd Yds.	ceptior Avg.		Fi No.	umble F Yds.	Recove Avg.		TD
2017 Career					2	6 6	3.0 2.0	6 6	0

Third on the defense with 22 pressures and fourth with 2.5 sacks.
 vs. N.Y. Giants (9/10) Had one tackle, a pressure and a half sack.
 at Denver (9/17) Recovered a fumble that led to a touchdown while adding two tackles and a pressure.

at Arizona (9/25) Logged three tackles, two sacks - his second ca-

at Arizona (9/25) Logged three tackles, two sacks - his second career multi-sack game - with two pressures.
vs. L.A. Rams (10/1) Posted one tackle, one for a loss and a hurry.
vs. Green Bay (10/8) Had a tackle.
at San Francisco (10/22) Logged three tackles and three hurries.
at Washington (10/29) Had one tackle and three pressures.
vs. Kansas City (11/5) and at Atlanta (11/12) Had one hurry.
vs. Philadelphia (11/19) Added two tackles and four pressures.
vs. L.A. Chargers (11/23) Notched two tackles and four hurries.
vs. Washington (11/30) Had one pressure and a fumble recovery.
at N.Y. Giants (12/10) Played on defense.
at Oakland (12/17) Had a tackle for a loss and two hurries.
Finished 2016 second on the team, fourth among league rookies.

Finished 2016 second on the team, fourth among league rookies, with 5.0 sacks and third with 14 pressures. Drafted in the third round (67th overall) of the 2016 NFL Draft.

Two-time All-Big Ten selection and team captain in 2015.

### 64 Jonathan Cooper, G

vs. N.Y. Giants (9/10), at Denver (9/17) and at Arizona (9/25) Inactive

vs. L.A. Rams (10/1) Made his Cowboys debut, starting at left guard in place of Chaz Green (did not play) and blocked for a ground game that averaged 7.0 yards-per-carry (27 for 189) with a touchdown as Prescott was sacked twice on 38 drop backs, throwing three touchdowns on 36 total attempts.

downs on 36 total attempts.
vs. Green Bay (10/8) The ground game finished with 163 yards on 35 carries (4.7) as Elliott had his second 100-yard game of the season (116). Prescott was sacked just once on 37 drop backs and the team had the ball for 35:06.
at San Francisco (10/22) Dallas put up 501 yards of offense (265 on the ground) for the most since totaling 512 against Washington (1.7) of t (1/3/16). It was the 20th time in team history the team reached 500 yards. Elliott rushed for a season-high 147 yards with two scores as Prescott added a third rushing score. The line also did not yield a sack on 27 pass attempts, including two by Cooper Rush, who made his NFL debut in the fourth quarter.

at Washington (10/29) Blocked for Elliott's career-high 33 carries for 150 yards with two touchdowns as the offense rushed 39 times

for 169 yards (4.3)

vs. Kansas City (11/5) Blocked for 131 rushing yards and two touchdowns as Prescott threw for 249 yards with a pair of scores. The offense reached 28 points for the sixth straight games - the second six-game streak in club history.

at Atlanta (11/12) Blocked for Alfred Morris' 4.8 yard-per-carry average and Prescott's 42 rushing yards and a rushing score as the quarterback was also sacked a career-high eight times.

vs. Philadelphia (11/19) Helped Morris average 5.4 yards-per-carry

vs. L.A. Chargers (11/23) The running game averaged 4.0 yardsper-carry (20 for 79) with one touchdown and Prescott completed 74.1% (20-of-27) with two sacks and two interceptions.

vs. Washington (11/30) Helped block for Morris' 14th career 100-yard game (127 yards - fourth in his career) as the club averaged 4.3 yards-per-carry (42 for 182). The offense allowed just one sack 3 dropbacks

at N.Y. Giants (12/10) Blocked for Prescott's career-high 332 yards with three touchdowns on 20-of-30 passing. The offense did not yield a sack as Prescott had three touchdowns of 20-plus yards and two of 50-or-more (50, 81).

Jonathan Cooper, cont.

at Oakland (12/17) Helped block for a pair of rushing touchdowns as the club rushed 31 times for 126 yards (4.1) and had the ball for 32:20.

Signed with Dallas on Jan. 4, 2017 to provide depth at guard through the postseason

Started three of the five games he played for the Browns before his release on Dec. 27, 2016

Spent 2015 with Arizona, starting nine-of-14 games played after starting two of the 10 games he played in 2014 for the Cardinals. Drafted in the first round (seventh overall) of the 2013 NFL Draft by

Arizona but spent his rookie season on Reserve/Injured.

	98 Tyrone Crawford, DT								
Last Week	Solo	Tackles Asst –	Tot		rs/ Is	Tkl/ Loss	QB Prs	PBU	FF-FR
2017 Career				4.0( 16.5(-	-30) 111)	1(-1) 13(-23)	25 103	1 3	1-0 2-2
Career	No.		ceptio Avg.		TD	-	umble F Yds. O	Recover Avg. 0.0	
Special Teams Solo - Asst – Tot FF FR BP BFG BXP									
Last Game 2017 Career								1 2	

- Second on the team with 25 pressures and third with 4.0 sacks.
- Named NFC Special Teams Player of the Week (at Washington). Selected as a team captain for the 2017 season.

- vs. N.Y. Giants (9/10) Had a pair of tackles and a pressure, playing in the line rotation.
- at Denver (9/17) Assisted on three tackles with one pressure. at Arizona (9/25) Had three tackles, four hurries and a sack. vs. L.A. Rams (10/1) Added a tackle, one for a loss and led the offense with three hurries.

vs. Green Bay (10/8) Logged a pair of tackles, one sack and a hurry. at San Francisco (10/22) Posted three tackles, a sack and two hur-

ries. Had a sack in consecutive games for the first time in his career. at Washington (10/29) Logged a sack in his third straight game longest streak of his career - to go with three tackles, one pressure, a forced fumble and a blocked field goal. Named NFC Special Teams Player of the Week for his blocked field goal.

vs. Kansas City (11/5) Had three hurries.

at Atlanta (11/12) Notched two tackles and one pressure.

vs. Philadelphia (11/19) Posted one tackle and three hurries. vs. L.A. Chargers (11/23) Logged one tackle and one hurry.

vs. Washington (11/30) Added four tackles, three pressures and a breakup

at N.Y. Giants (12/10) Posted two tackles and a hurry.
at Oakland (12/17) Notched three tackles.
Completed 2016 third on the team with 4.5 sacks and second with

17 pressures and six tackles for losses. Finished 2015 third on the team with 27 pressures and a career-high 5.0 sacks and posted a career-best 44 tackles.

Signed a five-year contract extension on Sept. 12, 2015.

Was second on the defense with 29 pressures and tied for third with 3.0 sacks in 2014.

Was named the team's 2014 Ed Block Courage Award winner. Placed on Reserve/Injured August 27, 2013 after rupturing his Achil-

les during training camp practice.
Drafted in the third round (81st overall) of the 2012 NFL Draft out of Boise State.

 Finished his two-year career at Boise State with 76 tackles, 13.5 sacks, 27.5 tackles for loss, two quarterback pressures, four forced fumbles and three fumble recoveries.

Played his first two years at Bakersfield Junior College.

Attended Catholic Central High School in Windsor, Ontario, Canada.

		Tacki	es		Sks/	Tkl/	QB		
	Solo	Assi	-	Tot	Yds	Loss	Prs	PBU	FF-FR
Last Week				IN	IACTIVE/IN	JURED-Coi	ncussion		
2017	10	4	_	14		3(-9)	1		
Career	586	237	-	823	4.5(-18)	35(-85)	22	23	4-3

		Fumble Recoveries				Interceptions				
	No.	Yds.	Avg.	Lq	TD	No.	Yds.	Avg.	Lq	TD
Career	3	5	1.7	5	0	3	30	10.Ŏ	27	0

vs. N.Y. Giants (9/10) Added one tackle. at Denver (9/17) Played just one snap. at Arizona (9/25) Saw time on third downs and had two tackles and a hurry

vs. L.A. Rams (10/1) Started in place of Sean Lee (hamstring) and had two tackles, one for a loss. vs. Green Bay (10/8) Posted a tackle.

at San Francisco (10/22) and at Washington (10/29) Inactive/

Injured-groin.

vs. Kansas City (11/5) and at Atlanta (11/12) Inactive

vs. Philadelphia (11/19) Started in the middle as Lee (hamstring)

was inactive and had two tackles with one for a loss.

vs. L.A. Chargers (11/23) Logged six stops with one for a loss. vs. Washington (11/30), at N.Y. Giants (12/10) and at Oakland (12/17) Inactive/Injured-Concussion.

Re-signed with Dallas just before training camp in 2017 to provide linebacker depth.

Finished 2016 seventh on the defense with 54 tackles.

Signed with Atlanta in 2015 as an unrestricted free agent and started 12 of the 13 games he played, posting 77 tackles Placed on Reserve/Injured on Oct. 29, 2014 with an elbow injury.

Elected as a team captain for the 2014 season.

Started six-of-10 games played in his first season in Dallas before landing on Reserve/Injured (hamstring) on Dec. 17, 2013.

Signed with Dallas as an unrestricted free agent on March 27, 2013. Finished second on the Lions team in 2012 with 103 tackles starting

14-of-16 games.

Played the first four years of his career with Jacksonville after being drafted by the Jaguars in the second round (48th overall) of the 2007 Draft out of Hampton.

### 21 Ezekiel Elliott, RB

		Rushing				Receiving			
At	t. Yds	. Avg			Rec		Avg.	Lg	TD
Last Week		•	F	RESERV	E/SUSPEI	NDED	-	•	
<b>2017</b> 19	1 783	4.1	30	7	19	210	11.1	72t	2
Career 51	3 2,414	4.7	60t	22	51	573	11.2	83t	3

Serving a six-game suspension

vs. N.Y. Giants (9/10) Rushed 24 times for 104 yards, his eighth career 100-yard game. It was his 13th game with 20+ carries. Caught five passes for 36 yards. It was his 12th 100 scrimage yard game, making him one of three NFL players with 12 in his first 16 career

games - Eric Dickerson, 13 and Edgerrin James, 12 at Denver (9/17) Rushed nine times for eight yards and caught four

passes for 14

at Arizona (9/25) Rushed 22 times for 80 yards (long of 30) and a touchdown while catching three passes for 14 yards.

vs. L.A. Rams (10/1) Rushed 21 times for 85 yards (4.0) and a

touchdown and caught four passes for 54 yards with a score.

vs. Green Bay (10/8) Rushed for 116 yards on 29 carries and topped 2,000 career yards (15th Dallas Cowboy). Caught one pass for 16 yards.

at San Francisco (10/22) Rushed 26 times for 147 yards and two scores and caught one pass for a 72-yard touchdown. Had a career-high 219 scrimmage yards, and his 147 rushing yards are third in his career. It was his 10th career 100-yard outing and his sixth career multi-rushing touchdown game. With his receiving touchdown, it was his second career three-score game.

Ezekiel Elliott, cont.

at Washington (10/29) Rushed a career-high 33 times for 150 yards (third in his career and third consecutive 100-yard game) with two touchdowns - his second straight, seventh career, multiple rushing touchdown game. Reached 20 career rushing touchdowns - 13th Dallas Cowboy to the mark - and did it in 22 career games, tying the

third-factest rusher to 20 touchdowns in league history.

vs. Kansas City (11/5) Rushed 27 times for 93 yards and a touchdown - his third straight game with a rushing score for the longest streak in his career to date.

For his career, has 11 100-yard rushing games, with his last coming at Meshington (10/00/17) with 150 yeards.

at Washington (10/29/17) with 150 yards:

Yards	Att.	Opp.	Date	Ýards	Att.	Opp.	Date
159	23	vs. TB	12/18/16	134	15	Cin	10/9/16
157	28	at GB	10/16/16	116	29	GB	10/8/17
150	33	at Was	10/22/17	114	21	at Pit	11/13/16
147	26	at SF	10/22/17	107	24	at NYG	12/11/16
140	30	Chi	9/25/16	104	24	NYG	9/10/17
138	23	at SF	10/2/16				

Tops in the NFL in rushing yards (1,631) and attempts (322), third with 15 touchdowns and third in scoring (96 points) in 2016.
Became the fifth rookie since the 1970 merger to lead the NFL in

rushing, joining Earl Campbell, George Rogers, Eric Dickerson and Edgerrin James

Second in the NFL - third by a rookie in league history, with 1,994

total scrimmage yards.
Earned his first Pro Bowl selection and was named All-Pro first-team.
Along with Dak Prescott, they were the first rookie duo with at least 3,500 passing yards and at least 1,500 rushing yards. Also first pair in NFL history with 20-plus passing touchdowns and 15-plus rushing.
Became the club's all-time leading rookie rusher in the first quarter

against Baltimore (11/20).
Earned NFC Offensive Player of the Week following his performance at Pittsburgh (11/13).

Earned NFC Rookie of the Month (October).

His 1,631 yards are third all-time among NFL rookies and tops among Dallas rookies: NFL Rookie Rushing Yards (season)

Player, Year	Att	Yds `	Avg.	TD
Eric Dickerson, 1983	390	1,808	4.6	18
George Rogers, 1981	378	1,674	4.4	13
Ezekiel Elliott, 2016 .		1,631	5.1	15
Alfred Morris, 2012	335	1,613	4.8	13
Ottis Anderson, 1979	331	1,605	4.8	8
Dallas Cowboys Si	ngle-Se	ason Rooki	e Rushin	g Yards
Player, Year	Att	Yds	Ava.	TD.
Ezekiel Elliott, 2016 .	322	1.631	5.Ĭ	15
Tony Dorsett, 1977		1,007	4.8	12
Calvin Hill, 1969	204	942	4.6	8
Emmitt Smith, 1990		937	3.9	11
DeMarco Murray, 2011		897	5.4	2

Rushed for 159 yards - fourth in a game by a Cowboys rookie and 157 yards (fifth):

Cowboys Rookie Rushing Yards									
Player	Yards	Opp (Date)							
DeMarco Murray .	253	vs. St. Louis, 10/23/11							
Tony Dorsett	206	vs. Philadelphia, 12/4/77							
Julius Jones	198	at Seattle, 12/6/04							
Ezekiel Elliott	159	vs. Tampa Bay, 12/18/16							
Ezekiel Elliott	157	at Green Bay, 10/16/16							
Calvin Hill	150	at Washington, 11/16/69							
Julius Jones	150	vs. Chicago, 11/25/04							

 His 209 scrimmage yards at Pittsburgh (11/13/16) made him the sixth Cowboys rookie to reach 200 yards in a game and tied for the

For Vision Works and the distribution of the d Total **@Pit (11/13/16)** @Sea (12/6/04) 114 95 **209** Ezékiel Elliott Julius Jones 198 209

His 83-yard scoring catch-and-run at Pittsburgh (11/13/16) is the second-longest catch by a rookie and fifth-longest by a running back:

Longest Recept	ion (Dalias Cowboys	rookie
<u>Player</u>	Opp(Date)	Yds
Herschel Walker	vs. Phi (12/14/86)	84t
Ezekiel Elliott	at Pit (11/13/16)	83t
Bob Hayes	vs. Phi (10/10/65)	82t
Terrance Williams	vs. Den (10/6/13)	82t

Drafted in the first round (fourth overall) of the 2016 NFL Draft.

Just the second running back in team history selected with a top-five pick (Tony Dorsett, 2nd overall 1977).
Second in Ohio State history with 3,961 rushing yards.

35 Kavon Frazier, S												
Solo	Tackles Asst –	Tot	Sks/ Yds	Tkl/ Loss	QB Prs	PBU	FF-FR					
Last Week 5 2017 25 Career 25	2 – 4 – 6 –	7 29 31		1(-4) 1(-4) 2(-7)			1-0 1-0					
So Last Week	olo - Asst		cial Team Tot FF		ВР	BFG	ВХР					
2017 Career	7 - 3 111 - 3	_	10 1 14 1									

Second on the team with 10 special teams tackles.

vs. N.Y. Giants (9/10) Had two tackles on defense and a pair of special teams stops.

at Denver (9/17) Had three tackles on defense and two on special

at Arizona (9/25) Added one tackle on defense and one on special

vs. L.A. Rams (10/1) Had three tackles, one on special teams.
vs. Green Bay (10/8) Inactive.
at San Francisco (10/22) Contributed one tackle on defense with one tackle and a forced fumble - that led to a touchdown - on special

teams
at Washington (10/29) Added a pair of special teams tackles.
vs. Kansas City (11/5) Had a special teams stop.
at Atlanta (11/12) Logged one tackle on defense.
vs. Philadelphia (11/19) Played on defense and special teams.
vs. L.A. Chargers (11/23) Played on special teams.
vs. Washington (11/30) Saw extended time on defense and tallied seven tackles with his first career tackle for a loss.
at N.Y. Giants (12/10) Had four tackles on defense.
at Oakland (12/17) Notched seven tackles with one for a loss.
Played in nine games, mostly on special teams as a rookie.
Selected in the sixth round (212th overall) of the 2016 NFL Draft.
Totaled 269 tackles in four seasons at Central Michigan.

Totaled 269 tackles in four seasons at Central Michigan.

### 72 Travis Frederick, C

vs. N.Y. Giants (9/10) Helped Ezekiel Elliott rush for 104 yards on 24 carries as Dak Prescott was sacked just once on 40 drop backs. The offense controlled the clock for 34:14 and was eight-of-15 (53.3%) on third down.

at Denver (9/17) The offense struggled as Elliott rushed for eight yards on nine runs and Prescott attempted a career-high 50 passes. at Arizona (9/25) The offense rushed 26 times for 99 yards with two touchdowns (Prescott 10 yards and Elliott eight) while giving up one

sack on 19 drop backs.

vs. L.A. Rams (10/1) Blocked for a ground game that averaged
7.0 yards-per-carry (27 for 189) with a touchdown as Prescott was sacked twice on 38 drop backs, throwing three touchdowns on 36 total attempts.

vs. Green Bay (10/8) The ground game finished with 163 yards on 35 carries (4.7) as Elliott had his second 100-yard game of the season (116). Prescott was sacked just once on 37 drop backs and the team had the ball for 35:06.

at San Francisco (10/22) Dallas put up 501 yards of offense (265 on the ground) for the most since totaling 512 against Washington (1/3/16). It was the 20th time in team history the team reached 500 yards. Elliott rushed for a season-high 147 yards with two scores as yards. Elliott rushed for a season-high 147 yards with two scores as Prescott added a third rushing score. The line also did not yield a sack on 27 pass attempts, including two by Cooper Rush, who made his NFL debut in the fourth quarter.

at Washington (10/29) Blocked for Elliott's career-high 33 carries for 150 yards with two touchdowns as the offense rushed 39 times

for 169 yards (4.3)

vs. Kansas City (11/5) Blocked for 131 rushing yards and two touchdowns as Prescott threw for 249 yards with a pair of scores. The offense reached 28 points for the sixth straight games - the second six-game streak in club history.

at Atlanta (11/12) Blocked for Alfred Morris' 4.8 yard-per-carry average and Prescott's 42 rushing yards and a rushing score as the quarterback was also sacked a career-high eight times.

vs. Philadelphia (11/19) Helped Morris average 5.4 yards-per-carry (17 for 91).

Travis Frederick, cont.

vs. L.A. Chargers (11/23) The running game averaged 4.0 yardsper-carry (20 for 79) with one touchdown and Prescott completed 74.1% (20-of-27) with two sacks and two interceptions.

vs. Washington (11/30) Helped block for Morris' 14th career 100-yard game (127 yards - fourth in his career) as the club averaged 4.3 yards-per-carry (42 for 182). The offense allowed just one sack on 23 dropbacks

at N.Y. Giants (12/10) Blocked for Prescott's career-high 332 yards with three touchdowns on 20-of-30 passing. The offense did not yield a sack as Prescott had three touchdowns of 20-plus yards and two of 50-or-more (50, 81).

at Oakland (12/17) Helped block for a pair of rushing touchdowns as the club rushed 31 times for 126 yards (4.1) and had the ball for

Earned his third Pro Bowl selection and was named first-team All-Pro.

Elected as a team captain for the 2016 season.

Earned his second straight Pro Bowl selection after starting all 16 games for the third consecutive season in 2015.
Named to the 2014 PFWA All-NFL and All-NFC Teams.

Started all 16 games for the second consecutive season in 2014 and selected to his first career Pro Bowl, the fifth center in team history to make the all-star game.

Started all 16 games as a rookie in 2013, becoming the first rookie to start a game at center for Dallas since Al Johnson (2004) and the first to start a season opener since Andre Gurode (2002). Helped block for the first 1,000-yard rusher since Julius Jones in 2006. Named to the 2013 PFWA All-Rookje Team.

Was the club's first round draft choice (31st overall) in the 2013

NFL Draft out of Wisconsin. Started 31-of-32 games played for the Badgers making school history as the first true freshman to start on the offensive line in the season opener, starting at center against Northern Illinois in 2009. Redshirted in 2010 due to depth along the line, but started all 13

games in 2011 and 14 games in 2012

Earned his degree in engineering mechanics with an emphasis in computer engineering.

### 80 Rico Gathers, TE

Placed on Reserve/Injured-Concussion on Sept. 3.

Spent his entire rookie season on Dallas' practice squad. Drafted in the sixth round (217th overall) in 2016.

Played collegiate basketball at Baylor.

### 79 Chaz Green, G/T

vs. N.Y. Giants (9/10) Moved to left guard and made his first start at the position after spending the previous two seasons as a swing tackle. Helped Ezekiel Elliott rush for 104 yards on 24 carries as Dak Prescott was sacked just once on 40 drop backs. The offense controlled the clock for 34:14 and was eight-of-15 (53.3%) on third down.

at Denver (9/17) The offense struggled as Elliott rushed for eight yards on nine carries while Prescott attempted a career-high 50

passes.

at Arizona (9/25) The offense rushed 26 times for 99 yards with two touchdowns (Prescott 10 yards and Elliott eight) while giving up one sack on 19 drop backs.

sack on 19 drop backs.

vs. L.A. Rams (10/1) Did not play (hip).

vs. Green Bay (10/8) Played on special teams.

at San Francisco (10/22) Stepped in at left tackle late in the fourth quarter for Cooper Rush's NFL debut.

at Washington (10/29) Played on field goal units.

vs. Kansas City (11/5) Played on field goal units and stepped in for Tyron Smith late in the fourth quarter.

at Atlanta (11/12) Blocked for Alfred Morris' 4.8 yard-per-carry average and Prescott's 42 rushing yards and a rushing score as the

erage and Prescott's 42 rushing yards and a rushing score as the quarterback was also sacked a career-high eight times. Replaced by Byron Bell in the fourth quarter.

vs. Philadelphia (11/19) Played on special teams.
vs. L.A. Chargers (11/23) Did not play.
vs. Washington (11/30), at N.Y. Giants (12/10) and at Oakland
(12/17) Played on the field goal unit.

Placed on Reserve/Injured on Dec. 17, 2016 with a back injury.

- Started his rookie season on Reserve/PUP, activated on Dec. 2, 2015 and was inactive for the final nine games of the season.
- Placed on Reserve/PUP on Sept. 1 after suffering a hip injury in the offseason
- Started 30-of-31 games played at Florida, seeing time at both tackle spots.

Originally drafted in the third round (91st overall) by Dallas in 2015.

### 84 James Hanna, TE

	Receiving								
Re	ec.	Yds.	Avg.	Lg	TD				
Last Week	1	31	31.0	31	0				
2017	3	75	25.0	31	1				
Career 3	16	361	10.0	31	1				

Special Teams											
	Solo	-	Asst	-	Tot	FF	FR	BP	BFG	BXP	
Last Week											
2017	1	-	0	_	2						
Career	23	-	10	_	33						

vs. N.Y. Giants (9/10) Started the game as the second tight end, helping Ezekiel Elliott rush for 104 yards on 24 carries. at Denver (9/17) Played on offense and special teams. at Arizona (9/25) Started the game as the second tight end.

vs. L.A. Rams (10/1) Started as the second tight end and caught one pass for a 28-yard touchdown - the first score of his career. Added a special teams tackle.

vs. Green Bay (10/8) Helped block for Elliott's 116 yards. at San Francisco (10/22) Helped block for 501 yards of total offense - 265 on the ground (147 by Elliott) - with six total touchdowns

(three receiving, three rushing).
 at Washington (10/29) Helped Elliott rack up 150 yards rushing on a career-high 33 carries with two scores.
 vs. Kansas City (11/5) Blocked for 131 rushing yards and two scores with one key tackle on special teams.
 at Atlanta (11/12) Started as the second tight end as Alfred Morris averaged 4.8 yards-per-carry.
 vs. Philadalphia (11/19) Aided Morris to a 5.4 yard-per-carry average.

vs. Philadelphia (11/19) Aided Morris to a 5.4 yard-per-carry average (17 for 91).

vs. L.A. Chargers (11/23) Played on offense and special teams.
vs. Washington (11/30) Started as the second tight end and helped
Morris to his 14th career 100-yard game (127 - fourth in his career).

at N.Y. Giants (12/10) Caught one pass for 16 yards while blocking for 122 rush yards and a touchdown on 31 runs.

at Oakland (12/17) Had a career-long 31-yard catch.

Placed on Reserve/PUP (knee) for the entire 2016 season.

Started eight of the 16 games he played in 2013 and caught 12 passes for 73 yards, registered three special teams tackles and helped block for the first 1,000-yard rusher since Julius Jones in 2006.

His 10 special tackles were fifth on the team in 2012

Drafted in the sixth round (186th overall) of the 2012 NFL Draft out of Oklahoma.

Played locally at Flower Mound, Texas, High School.

38 Jeff Heath, S												
Solo	Tackles Asst –	Tot	Sks/ Yds	Tkl/ Loss	QB Prs	PBU	FF-FR					
<b>Last Week</b>	3 – 19 – 59 –	7 75 197		1(-3) 1(-3)	1 2	1 5 12	1-0 2-0 3-1					
	Intoro	ontions		-	umble	Dagguer	ioo					

	Interceptions					ımble F	lecove	ries	
No	. Yds.	Ava.	La	TD	No.	Yds.	Ava.	La	TD
Last Week		•	•				•	•	
<b>2017</b> 3	20	6.7	14	0					
<b>Career</b> 7	58	8.3	19	0	1	50	50.0	50t	1

	Solo	-	Asst		pecial Tot		FR	ВР	BFG	ВХР
Last Week	1	-	0	_	1					
2017	5	-	1	_	6	1				
Career	33	-	10	-	43	2				

		Scorii	ng			Ki	ckoffs	;				
2017	<b>PAT</b> 2-3	<b>FG</b> 0-0	<b>Lng</b> 0	<b>Pts</b> 2	<b>No</b> 5	<b>Yds</b> 308	<b>TB</b> 2	Ret 3	<b>Yds</b> 50			

 Fourth on the defense with 75 tackles and leads with three interceptions. **vs. N.Y. Giants (9/10)** Had five tackles as a starting safety and add-

ed a special teams stop. at Denver (9/17) Posted five tackles and a breakup while adding a

stop on special teams.

at Arizona (9/25) Logged five tackles.

vs. L.A. Rams (10/1) Second on the team with eight tackles.

vs. Green Bay (10/8) Posted five tackles.

Jeff Heath, cont.

at San Francisco (10/22) Led the defense with nine tackles along with his first career tackle for a loss. Stepped in at place kicker after Dan Bailey suffered a groin injury in the first quarter. Finished twoof-three on PATs and had two touchbacks on five kickoffs. Became the first Dallas Cowboy non-kicker to score kicking points in a game since Dick Bielski in 1961. Heath was the first NFL positional player to do it since Wes Welker in 2010.

at Washington (10/29) Notched three tackles.

vs. Kansas City (11/5) Had one tackle and intercepted a pass late in the fourth cuprtor to and an complace attempt. It was the first pick

the fourth quarter to end an comeback attempt. It was the first pick thrown by Alex Smith on the season.

at Atlanta (11/12) Had six tackles, one breakup and a stop on special teams before a concussion forced him from the game.

vs. Philadelphia (11/19) Inactive/Injured-Concussion vs. L.A. Chargers (11/23) Logged seven tackles. vs. Washington (11/30) Posted five tackles, a breakup and an inter-

at N.Y. Giants (12/10) Led the secondary (third on the team) with nine tackles along with a breakup and an interception - his second straight game with a pick. Added a special teams tackle.

at Oakland (12/17) Had seven tackles, one breakup and forced a

fumble that went through the end zone, resulting in a touchback to allow Dallas to run out the clock.

Third with seven special teams tackles while posting 20 tackles and

two breakups on defense in 2016. Led the team with two interceptions and tied for the team high with nine special teams tackles in 2015.

Only undrafted rookie free agent to make the team out of training

camp in 2013 Replaced J.J. Wilcox as a starting safety, finishing with nine starts in all 16 games played and placing sixth on the defense with 60 tackles

while leading special teams coverage units with 13 stops. Finished sixth on the team in preseason play with 14 tackles.

59 Anthony Hitchens, LB										
Look Wook	Solo	Tackles Asst –		Sks/ Yds	Tki/ Loss	QB Prs	PBU	FF-FR		
Last Week 2017 Career		3 – 19 – 121 –		3.5(-26)	8(-13) 18(-37)	3 18	2 9	1-0 2-0		
Interceptions Fumble Recoveries No. Yds. Avg. Lg TD No. Yds. Avg. Lg T										
Career	1	8	8.0	8 0			,y.	_g .5		
	Sc	olo - Assi		ecial Team Tot FF	is FR	ВР	BFG	ВХР		
Career		.3 - 0	_	3						

 Third on the defense with 85 tackles and second with eight stops for losses.

vs. N.Y. Giants (9/10), at Denver (9/17), at Arizona (9/25) and vs. L.A. Rams (10/1) Inactive/Injured-Knee. vs. Green Bay (10/8) Made his season debut, starting at linebacker

and logged eight tackles with one breakup.

at San Francisco (10/22) Played in his 50th career game and topped

300 career tackles, finishing with five and three stops for losses.

at Washington (10/29) Posted four tackles.

vs. Kansas City (11/5) Notched seven tackles.

at Atlanta (11/12) Led the defense with a season-high 12 tackles along with a pair of stops for losses.

vs. Philadelphia (11/19) Starting on the strongside, logged five

tackles, one for a loss, and a pressure.

vs. L.A. Chargers (11/23) Had a team-high nine tackles with one

pressure, starting at strongside.

vs. Washington (11/30) Tied his single-game career-high with 12 solo tackles, finishing with 15 total - second in his career - with a pair of stops for losses

at N.Y. Giants (12/10) Second on the team with 14 tackles with one breakup and a forced fumble.
 at Oakland (12/17) Notched six tackles.

Started all 16 games in the middle and logged his second career 100-tackle season in 2016 and third on the team with 104 tackles.

 Fourth on the team with 85 tackles and tied for sixth with 2.0 sacks in 2015.

Finished with 100 tackles in 2014 - the first rookie since Roy Williams in 2002 to reach triple-digits.

Drafted in the fourth round (119th overall) of the 2014 NFL Draft.

Finished his lowa career with 270 tackles, playing all four seasons

with 24 starts in 42 games played.

Played linebacker, running back, kick and punter return at Clearview High School in Lorain, Ohio.

05 David Irving DE

		95	Dav	ia ii vii	ily, DE	=				
Last Week	Solo	Tackles Asst –	Tot	Sks/ Yds Nactive/in	TkI/ Loss Jured-Cor	QB Prs ocussion	PBU	FF-FR		
2017 Career	6	6 – 19 –	12	7.0(-51) 11.5(-84)	3(-7)	19	6 11	1-0 5-1		
Career	No.		ceptior Avg.			umble F Yds. 0		Lg TD		
Special Teams Solo - Asst — Tot FF FR BP BFG BXP										

Second on the team with 7.0 sacks and fourth with 19 pressures.

Reserve/Suspended for the first four games of 2017

vs. Green Bay (10/8) Made his season debut and had two sacks, two tackles, three hurries and a pass breakup.

at San Francisco (10/22) Had one tackle, one sack, three pressures, a breakup and a forced fumble.

at Washington (10/29) Had two sacks for his third straight game

with a sack - the longest streak of his career - with one stop for a loss, three pressures and a pass breakup that was snagged by Byron Jones and returned 21 yards for a touchdown.

vs. Kansas City (11/5) Extended his career-long sack streak to four games to go with two tackles, a pressure and a breakup.

at Atlanta (11/12) Logged three tackles with two for losses.

vs. Philadelphia (11/19) Notched one tackle, one hurry and a breakup.

vs. L.A. Chargers (11/23) Had three tackles and a team-best six

vs. Washington (11/30) Had one sack, four pressures and two

breakups with one leading to an interception.

at N.Y. Giants (12/10) and at Oakland (12/17) Inactive/Injured-Concussion.

Led the team with 26 pressures and four forced fumbles in 2016 and named NFC Defensive Player of the Week (six).

Played in 12 games with 14 tackles, a half sack, two tackles for losses and 14 pressures before a wrist injury landed him on Reserve/Injured on Dec. 30, 2015.

Claimed off the Kansas City Chiefs practice squad on Sept. 29

Signed as a rookie free agent with Kansas City following the 2015 NFL Draft.

Played in 32 games with eight starts at lowa State.

### 89 Blake Jarwin, TE

	Receiving									
Re	ec.	Yds.	Avg.	Lg	TD					
Last Week		IN	IACTIVE	-						
2017										

Signed to the active roster Oct. 26

at Washington (10/29) and vs. Kansas City (11/5) Inactive. at Atlanta (11/12) Made his NFL debut in the three-tight end package

and on special teams

vs. Philadelphia (11/19), vs. L.A. Chargers (11/23), vs. Washington (11/30), at N.Y. Giants (12/10) and at Oakland (12/17)

Spent the first seven weeks of the season on Dallas' practice squad. Signed with Dallas as a rookie free agent following the 2017 NFL Draft.

Played four years at Oklahoma State.

31 Byron Jones, S												
Solo Last Week	<b>Tackles Asst</b> - 1 - 18 - 63 -	67		ks/ ds	Tkl/ Loss 3(-3) 8(-13)	QB Prs	<b>PBU</b> 1 6 28	<b>FF-FR</b> 1-0				
No. Last Week	Intei Yds.	rception Avg.	ns Lg	TD	F No.	umble I Yds.	Recovei Avg.	ies Lg TD				
<b>2017</b> 1 Career 2	21 28	21.0 14.0	21t 21t	1 1								

Special Teams											
	Solo -	Asst	-	Tot	FF	FR	BP	BFG	BXP		
Last Week											
2017	9 -	1	_	10							
Career	13 -	3	_	16							

- Fifth on the defense with 67 tackles and leads the team with 10 special teams tackles
- vs. N.Y. Giants (9/10) Had two stops on defense and two on special
- at Denver (9/17) Notched three tackles with a pass breakup. at Arizona (9/25) Posted six tackles and broke up two passes.
- vs. L.A. Rams (10/1) Logged six tackles, one for a loss, one pressure and a breakup. Added a team-best three special teams stops. vs. Green Bay (10/8) Logged six tackles and a pressure. at San Francisco (10/22) Added six tackles and a hurry. at Washington (10/29) Returned an interception 21 yards for a taughdown his second carper pick first taughdown, and notched
- touchdown his second career pick, first touchdown and notched three tackles, one breakup and a stop on special teams.
- vs. Kansas City (11/5) Had six tackles and one on special teams at Atlanta (11/12) Second on the team with eight tackles along with two for loss
- vs. Philadelphia (11/19) Posted five tackles.
  vs. L.A. Chargers (11/23) Added six stops.
  vs. Washington (11/30) Notched four tackles.
  at N.Y. Giants (12/10) In on seven tackles.
  at Oakland (12/17) Had two tackles and a breakup.
  Topped 100 tackles for the first time in his career.
- Topped 100 tackles for the first time in his career in 2016, placing fopped 100 tackles for the first time in his career in 2016, placing fourth on the team with 102 tackles, tops with 10 special teams tackles and tied for the lead with 10 deflections. Led the team with 12 breakups and fifth with 76 tackles in 2015. Set a world record with his 12'3" broad jump at the NFL Combine. Started all four seasons at Connecticut at both cornerback and safety and had eight interceptions, 223 tackles and 18 pass breakups. Drafted by Dallas in the first round (27th overall) of the 2015 NFL Draft.

56 Datone Jones, DE											
Last Week	Solo 1	Tackles Asst –	<b>Tot</b>	Sks/ Yds	Tkl/ Loss	QB Prs	PBU	FF-FR			
2017 Career	5 59	6 – 25 –	11 84	9.0(-58)	1(-2) 8(-21)	35	6	0-1			
Career	<b>No.</b> 1	Inter Yds.	ception Avg.	<b>IS Lg TD</b> 18	F No. 1	umble Yds.	Recover Avg.	ies Lg TD			

Signed with Dallas on Nov. 26.

vs. Washington (11/30) Inactive. at N.Y. Giants (12/10) Made his Cowboys debut in the defensive line rotation and had three tackles with one for a loss.

at Oakland (12/17) Logged two tackles

- Signed with Sán Francisco to start 2017 and played in three games for the 49ers.
- Spent the first four years of his career with the Packers, starting seven of the 59 games he played.
- Drafted in the first round (26th overall) by Green Bay in 2013.

	•	3 Ch	ıris	Jor	es	, P			
No Last Week2 201756 Career339	<b>Yds</b> 86 2,452 15,251	<b>Avg</b> 43.0 43.8 45.0	<b>P TB</b> 0 3 17	unting IN20 0 29 142	<b>Lg</b> 43 62 66	<b>Blk</b> 0 0 3	<b>Ret</b> 0 14 130	<b>RetYds</b> 0 55 1,011	<b>Net</b> 43.0 41.7 40.6
Career	<b>Solo - A</b> 2 -	<b>sst –</b> 1 –	Spec To	<b>ial Tear</b> o <b>t F</b> 3		FR	ВР	BFG	ВХР

	Rushing						
Att.	Yds.	Avg.	Lg	TD			
Last Week1	24	24.0	24	0			
<b>2017</b> 1	24	24.0	24	0			
Career 2	54	27.0	30	0			

vs. N.Y. Giants (9/10) Dropped all four of his punts inside the 20yard line, while limiting return man Dwayne Harris to just one yard. It was his fourth game with at least four punts downed inside the 20. at Denver (9/17) Punted five times for a 49.8 gross, a 41.8 net with two downed inside the 20 and one touchback.

at Arizona (9/25) Punted seven times with a gross of 44.4, net of

43.9 and four downed inside the 20 while limiting Patrick Peterson

to just four yards on two returns.

vs. L.A. Rams (10/1) Punted three times with a gross of 47.0 yards, a net of 40.3 and one downed inside the 20

vs. Green Bay (10/8) Punted once for a 38-yard gross and net. at San Francisco (10/22) Averaged 47.3 yards with a net off 44.0

at Washington (10/29) Punted three times for an average of 45.7 and net of 46.0

vs. Kansas City (11/5) Punted five times for a 39.0 gross and net

average with four downed inside the 20.

at Atlanta (11/12) Punted four times for a 42.8 average with one touchback and a 37.8 net.

vs. Philadelphia (11/19) Punted five times with a gross and net of 46.8 yards with three downed inside the 20 and a long of 61. vs. L.A. Chargers (11/23) Had five punts with a 41.6 net and gross

and four downed inside the 20.

vs. Washington (11/30) Punted five times witha 42.2 gross, a 41.4 net and one downed inside the 20.

at N.Y. Giants (12/10) Punted four times for a 47.5-yard gross average with one touchback, one downed inside the 20 and a 43.3 net. at Oakland (12/17) Punted twice for a 43.0 gross and net average. Also had a 24-yard run on a fake punt that set up Dallas near midfield and resulted in the go-ahead touchdown.

Had a career-high 45.9-yard gross average with a career-long 66-yard punt in 2016. Second in the NFC, third in the NFL with a career-best net average of

42.5 in 2015.

Has the Dallas Cowboys all-time highest percentage of punts downed inside opponents' 20-yard line with 41.9% (142-of-339):

	Inside 20	) Perc	entage, D	)allas	Cowboy	IS	
Player	Years	G	Punts	TB	In20 <sup>°</sup>	In20 Pct	TB Pct
Chris Jones	. 2011-17	84	339	17	142	41.9	5.0
Mat McBriar	2004-11	116	494	54	175	35.4	10.9
John Jett	1993-96	64	253	22	87	34.4	8.7
Toby Gowin	1997-03	64	338	41	106	31.4	12.1
Mike Saxon	1985-92	124	591	68	166	28.1	11.5

 Played in all 16 games in 2013 for the first time in his career and Played in all 10 garnes in 2015 for the first time in his career and averaged 45.0 yards-per-punt with a net of 39.1 and 30 downed inside the 20 (third in a season in club history).
Placed on Reserve/Injured on October 24, 2012 with a knee injury.
Filled in for Mat McBriar for two games in 2011, where he had 42.6 gross, 40.5 net and four punts downed inside the 20-yard line.
Attended 2011 training camp with Dallas as an undrafted rookie free agent out of Carson Neuman.

agent out of Carson Newman.

### 91 Louis-Philippe Ladouceur, LS

Special Teams										
	Solo -	Asst	_	Tot	FF	FR	BP	BFG	BXP	
Last Week										
2017	0 -	1	_	1		1				
Career	14 -	15	_	29		1				

vs. N.Y. Giants (9/10) Clean snaps on four FGs, four punts and a PAT. at Denver (9/17) Had snaps on five punts, two PATs and a field goal. at Arizona (9/25) Provided clean snaps on seven punts and four PATs. vs. L.A. Rams (10/1) Snapped cleanly on three punts, three PATs and a field goal. Sisted on a special teams tackle.

vs. Green Bay (10/8) Cleanly snapped on four PATs, one field goal

and one punt.

2017.....

Career ..

at San Francisco (10/22) Snapped cleanly on five PATs and three

at Washington (10/29) Snapped for new place kicker Mike Nugent's five field goals (four-of-five), three PATs and three punts.

vs. Kansas City (11/5) Perfect on five punts and four PATs.

at Atlanta (11/12) Was good on four punts, one PAT and one field

vs. Philadelphia (11/19) Was clean on five punts and three field goals.

vs. L.A. Chargers (11/23) Snapped cleanly on five punts. vs. Washington (11/30) Snapped cleanly on five punts, five PATs and one field goal while recovering a fumble on punt coverage.

at N.Y. Giants (12/10) Had clean snaps on four punts, four PATs and three field goals

at Oakland (12/17) Snapped clean on two field goals, two punts and two PATs

Earned his first trip to the Pro Bowl in 2014 as a "need" player, designated by John Harbaugh and the Ravens coaching staff.

Signed a five-year contract on February 28, 2013, keeping him in

Dallas through 2017. Has snapped cleanly on 889 punts, 561 PATs and 396 field goals in his regular season and postseason career.

Originally went to camp with New Orleans as a rookie free agent out of California in 2005.

Signed with Dallas in Week Four of the 2005 season.

Born in Montreal and grew up in Quebec. Speaks fluent French.

90 DeMarcus Lawrence, DE												
	Solo	Tackles Asst –	Tot	Sks/ Yds	Tkl/ Loss	QB Prs	PBU	FF-FR				
Last Week 2017 Career		2 – 18 – 54 –		3.5(-138) 22.5(-217)	6(-11) 18(-46)	6 45 95		4-2 6-2				
	No.		eptions Avg.	s Lg TD			Recover Avg.					
Last Week						_						

• Third in the NFL with 13.5 sacks and leads the team with 45 hurries.

0.0

0

0

Named NFC Defensive Player of the Month (Septempter). Named NFC Defensive Player of the Week at Arizona (9/25).

vs. N.Y. Giants (9/10) Had two tackles, two sacks - his second ca-

reer multi-sack game - a tackle for a loss and two pressures.

at Denver (9/17) Had his third career - second consecutive - multi-sack game, finishing with two along with five tackles and four hurries. Forced a fumble on one sack that was recovered by Maliek Collins and led to a Dallas touchdown. He is one-of-five Cowboys to have logged at least 4.0 sacks in the first two games of a season.

at Arizona (9/25) Had a career-best three sacks and seven hurries with four tackles. It was his fourth overall - third consecutive - multisack game and the first time a Cowboy had three sacks in a game since DeMarcus Ware (4.0, at Philadelphia, 10/30/11). Became the third NFL defender to post three straight multi-sack games to open a season, joining Mark Gastineau (1984) and Kevin Greene (4, 1998). Also is the first Cowboy to have three straight multi-sack games since Ware in 2011-12.

vs. L.A. Rams (10/1) Logged four tackles, one sack, one tackle for

vs. L.A. Kains (10/1) Logged four tackles, one sack, one tackle for loss, two pressures and a forced fumble.

vs. Green Bay (10/8) Logged a sack in his fifth straight game - the longest streak by a Cowboy since DeMarcus Ware had eight straight in 2012. Established a career-high with 8.5 sacks.

at San Francisco (10/22) Had a sack in his sixth straight game, extending his career-long streak, and becoming the ninth NFL defender (10th time) to root defender and his part of the first sixth of the first six

fender (10th time) to record a sack in each of the first six games of

a season. He also forced a fumble that he recovered on the sack to

at Washington (10/29) Had a sack in his seventh straight game becoming the second Cowboy, seventh NFL player with a sack in each of the first seven games of a season. Topped 10.0 sacks on the year - the 11th player for the 25th time in club history.

vs. Kansas City (11/5) Notched a team-best four hurries to go with

two tackles

at Atlanta (11/12) Had five tackles, three hurries and a sack.

vs. Philadelphia (11/19) Topped 100 career tackles, finishing with two along with one for a loss, two pressures and a breakup.

vs. L.A. Chargers (11/23) Posted four tackles with one for a loss.

vs. Washington (11/30) Logged his fifth career multi-sack game, finishing with two plants with two plants are for a loss. ishing with two, along with two tackles, one for a loss, five pressures and a forced fumble that was recovered by Maliek Collins. at N.Y. Giants (12/10) Had five tackles and tied his season-high with

five pressures

at Oakland (12/17) Notched three tackles and six hurries.

Played in just nine games in 2016 and logged eight tackles, a sack, three tackles for losses, 13 pressures and a forced fumble.

Led the team with 8.0 sacks, second with 31 hurries, third with eight stops for losses and eighth with 56 tackles in 2015.

Broke his foot in a training camp practice, underwent surgery and missed the first part of his rookie season after the club placed him on Reserve/Injured-Returnable on Sept. 2.

Activated from Reserve/Injured on Nov. 1

Drafted in the second round (34th overall) out of Boise State.

Started all 34 games through his last three collegiate seasons - including one at Butler Community College - and tallied 189 tackles and 32 sacks with 55 stops for losses.

50 Sean Lee, LB										
Last Week 2017 Career		<b>Tackles Asst –</b> 2 – 14 – 227 –		Ŷ	ks/ ds (-16)	<b>Tkl/ Loss</b> 2(-4) 10(-26) 51(-122)	<b>QB Prs</b> 1 4 30	<b>PBU</b> 1 26	F	<b>FF-FR</b> 2-4
1 1 111 1	F No.	umble F Yds.	Recove Avg.		TD					
Last Week 2017 Career		9 314	9.0 24.2	9 74	0	4	10	2.5	10	0
Career	S	<b>olo - Ass</b> 13 - 4		ecial Tot 17	Team FF		ВР	BFG		ВХР

 Leads the team with 10 tackles for losses and is second with 92 tackles.

Selected as a team captain for the 2017 season.

vs. N.Y. Giants (9/10) Led the team with 10 tackles along with a tackle for a los

at Denver (9/17) Second on the team with 11 tackles along with one stop for a loss and a pressure.

at Arizona (9/25) Led the team with 11 tackles with one for a loss. vs. L.A. Rams (10/1) and vs. Green Bay (10/8) Inactive/Iniured-hamstring.

at San Francisco (10/22) Had eight tackles with two for losses. at Washington (10/29) Tied for the team lead with seven tackles. vs. Kansas City (11/5) Had a season-best and team-high 14 tackles with a pair of store for losses.

with a pair of stops for losses.

at Atlanta (11/12) Notched a tackle and a hurry before a hamstring

injury forced him from the game.

vs. Philadelphia (11/19), vs. L.A. Chargers (11/23) and vs. Washington (11/30) lnactive/lnjured-Groin.
at N.Y. Giants (12/10) Led the defense with 20 tackles along with

one for a loss, a breakup and an interception to seal the win. at **Oakland** (12/17) Led the team with 10 tackles and two tackles for

loss along with a pressure.

Led the team with 174 tackles and 12 tackles for losses in 2016 and named to the All-Pro first-team and second straight Pro Bowl.

Topped 100 tackles - his third consecutive and fourth time overall.

Elected as a team captain for the 2016 season.
Earned his first career Pro Bowl nod as an injury replacement for Justin Houston (Kansas City) in 2015, leading the team with a career-high 156 tackles and 11 stops for losses.

Reached 100 tackles for the third time in his career.

Named NFC Defensive Player of the Week (Week 2 at Philadelphia)

his third Player of the Week award.

Named a team captain for the 2015 season.

Sean Lee, cont.

 Suffered a season-ending knee injury in the club's first OTA practice in the spring of 2014 that landed him on Reserve/Injured.
 In 2013 earned NFC Defensive Player of the Month (Oct.), leading the team in tackles (52 - coaching film), tackles for loss (three) and interceptions (three) while adding two hurries and four breakups. Posted double digit to take in all four gones is a few to the companion of 18 to take in the companion of 18 double-digit tackles in all four games, including an 18-tackle game. It was his second career Defensive Player of the Month award.

Missed two games in 2013 with a hamstring injury, returned at Chica-

go (12/9) but suffered a neck injury and missed the final three games. Signed an contract extension on August 22, 2013, keeping him in

Dallas through 2019.

Placed on Reserve/Injured on October 24, 2012 with a toe injury. Finished the season fourth on the team with 77 tackles. Chosen a team captain for the 2012 season.

Led the team in tackles with 131 stops and tied for the team lead with eight tackles for losses and four interceptions in 2011.

Named NFC Defensive Player of the Month for his play in September 2011 becoming the first Cowboy player to earn the honor since the inception of the award in 1986.

Recorded a combined 22 tackles at the N.Y. Giants (12/11/16) for the most in team history:

	Cowboys Single-ga	me lackie lotais
22	Sean Lee	at N.Y. Giants, 12/11/16
21	Lee Roy Jordan	
21	Sean Lee	at Seattle, 9/16/12
21	Sean Lee	at San Diego, 9/29/13
20	Fred Strickland	at N.Y. Giants, 11/24/96
20	Sean Lee	vs. Washington, 11/24/16
20	Sean Lee	at N.Y. Giants, 12/10/17
	THE THE MINE OF	1 110 111 110 1 1

With 17 solo tackles at the N.Y. Giants (12/11/16), had a career-high

and set a club record:

(	Cowboys Single-Game	Solo Tackles
17	Sean Lee	at N.Y. Giants, 12/11/16
16	Eugene Lockhart	vs Phoenix, 10/29/89
16	Sean Lee	at San Diego, 9/29/13
15	Dexter Coakley	at Seattle, 12/16/01
15	Dexter Coakley	at Arizona, 10/20/02
15	Sean Lee	at New England, 10/16/11
	Sean Lee	
15	Sean Lee	vs. Denver, 10/6/13
15	Sean Lee	at N.Y. Giants, 12/10/17
14	Lee Roy Jordan	vs Philadelphia, 9/26/71
14	Brock Marion	at Green Bay, 11/23/97
14	Sean Lee	at N.Y. Giants, 9/5/12
	Sean Lee	

His four interceptions in 2011 and in 2013 are tied for fourth among linebackers in a season in franchise history:

Dallas Cowboys Interceptions, Season, Linebacker

<u>Player</u>	<u>INTs</u>	<u>Season</u>
Lee Roy Jordan	6	1973
Lee Roy Jordan	6	1975
Chuck Howley	5	1971
Dexter Coakley	4	1999
Sean Lee	4	2011
Sean Lee	4	2013
mail a mar im 2011	and in 2012	ara tiad

His four interceptions in 2011 and in 2013 are tied with eight others

for fifth among all active linebackers in a single season: Played in 14 games as a rookie in 2010 and finished 11th on the team with 45 tackles while placing fifth with three tackles for losses and tied for third with two interceptions - one returned for a touchdown. Was the club's second round (55th overall) draft choice in the 2010

NFL Draft out of Penn State.

		27 J	ourc	lan	Lev	vis, C	В		
Last Week		Tackles Asst - 2 - 8 -	7		ks/ ds	<b>Tkl/ Loss</b> 2(-5)	QB Prs	<b>PBU</b> 1 11	FF-FR
Last Week	No.	Ü	ception Avg.		<b>TD</b> 0	. ,		Recoveri Avg.	
Last Week 2017	Sc	<b>olo - Ass</b>  .1 - 0	t – .	ecial Tot	Teams FF	FR	ВР	BFG	ВХР

Leads the team with 11 pass breakups.

vs. N.Y. Giants (9/10) Inactive/Injured-Hamstring.
at Denver (9/17) Made his NFL debut and had his first career interception along with his first career breakup and the three tackles.
at Arizona (9/25) Had a secondary-best six tackles with his first career tackle for a loss and a breakup, making his first career start as reer tackle for a loss and a breakup, making his first career start as Nolan Carroll (concussion) was inactive.

vs. L.A. Rams (10/1) Had two tackles, one for a loss.
vs. Green Bay (10/8) Broke up three passes and had eight tackles.
at San Francisco (10/22) Notched four tackles.
at Washington (10/29) Logged his first career special teams stop.
vs. Kansas City (11/5) Notched three tackles.
at Atlanta (11/12) Broke up one pass.
vs. Philadelphia (11/19) Added a pair of tackles.
vs. L.A. Chargers (11/23) Had one tackle and a breakup.
vs. Washington (11/30) Played on defense and special teams.
at N.Y. Giants (12/10) Notched six tackles and three breakups.
at Oakland (12/17) Had seven tackles and a breakup.

• Drafted in the third round (92nd overall) by Dallas in 2017.

• Started 30-of-48 games at Michigan and had 133 tackles and six interceptions with 45 breakups.

• College teammate of Cowboys 2017 first round pick Taco Charlton.

College teammate of Cowboys 2017 first round pick Taco Charlton.

### 73 Joe Looney, C

vs. N.Y. Giants (9/10) and at Denver (9/17) Saw time on field goal

at Arizona (9/25) Saw time on field goal units.
vs. L.A. Rams (10/1) Saw time on offense and field goal units.
vs. Green Bay (10/8) Saw time on special teams.
at San Francisco (10/22) Played on special teams and saw time at right guard late in the fourth quarter for Cooper Rush's NFL debut. at **Washington** (10/29) In his 50th career game, played on special

vs. Kansas City (11/5) Played mainly on special teams. at Atlanta (11/12) and vs. Philadelphia (11/19) Played on special

vs. L.A. Chargers (11/23) Stepped in at right guard in place of Zack Martin (concussion) in the second quarter and helped the running game average 4.0 yards-per-carry (20 for 79) with one touchdown and Prescott complete 74.1% (20-of-27) of his passes with two sacks and two interceptions.

vs. Washington (11/30) Played in the jumbo package and on the

field goal unit.

at N.Y. Giants (12/10) Played on special teams.

at Oakland (12/17) Played in the jumbo package and on special

Signed with Dallas as an unrestricted free agent in 2016.

Started six-of-eight games played in Tennessee in 2015. Played two years with San Francisco (2013-14) and started four of the 19 games he played.

Drafted in the fourth round (117th overall) by San Francisco in 2012.

### 53 Justin March-Lillard, LB **Tackles** Sks/ QB Solo Asst -Tot 2bY Loss Prs

**PBU** FF-FR Last Week ..... **2017**......15 7 – 22 2 1(-2)

Special Teams Solo - Asst -Tot FR BP **BFG BXP** 

Signed with Dallas on Oct. 11

at San Francisco (10/22) Made his Cowboys debut on special teams and logged a pair of special teams tackles.

at Washington (10/29) Inactive.

at Washington (10/29) Inactive.
vs. Kansas City (11/5) Played on special teams.
at Atlanta (11/12) Inactive.
vs. Philadelphia (11/19) Did not play.
vs. L.A. Chargers (11/23) Inactive.
vs. Washington (11/30) Assisted on a special teams tackle.
at N.Y. Giants (12/10) Had a pair of special teams stops.
at Oakland (12/17) Played on special teams.
• Spent the beginning of 2017 with the Dolphins and Seahawks and played in three games with no stats.

played in three games with no stats.

Originally signed with Kansas City as a rookie free agent in 2015, and spent the majority of his first two seasons on Reserve/Injured.

### 70 Zack Martin, G

vs. N.Y. Giants (9/10) Helped Ezekiel Elliott rush for 104 yards on 24 carries as Dak Prescott was sacked just once on 40 drop backs. The offense controlled the clock for 34:14 and was eight-of-15 (53.3%) on third down. at **Denver** (9/17) Played in and started his 50th career game as the

offense struggled as Elliott rushed for eight yards on nine carries

while Prescott attempted a career-high 50 passes. at Arizona (9/25) The offense rushed 26 times for 99 yards with two touchdowns (Prescott 10 yards and Elliott eight) while giving up one sack on 19 drop backs

vs. L.A. Rams (10/1) Blocked for a run game that averaged 7.0 yards-per-carry (27 for 189) with a score as Prescott was sacked twice on 38 drop backs, throwing three touchdowns on 36 passes. 

vs. Green Bay (10/8) The ground game finished with 163 yards on 35 carries (4.7) as Elliott had his second 100-yard game of the sea-

son (116). Prescott was sacked just once on 37 drop backs and the team had the ball for 35:06.

at San Francisco (10/22) Dallas put up 501 yards of offense (265 on the ground) for the most since totaling 512 against Washington (1/3/16). It was the 20th time in team history the team reached 500 yards. Elliott rushed for a season-high 147 yards with two scores as Prescott added a third rushing score. The line also did not yield a sack on 27 pass attempts, including two by Cooper Rush, who made his NFL debut in the fourth quarter.

at Washington (10/29) Blocked for Elliott's career-high 33 carries for 150 yards with two touchdowns as the offense rushed 39 times

for 169 yards (4.3

vs. Kansas City (11/5) Blocked for 131 rushing yards and two touch-downs as Prescott threw for 249 yards with a pair of scores. The offense reached 28 points for the sixth straight games - the second six-game streak in club history.

at Atlanta (11/12) Blocked for Alfred Morris' 4.8 yard-per-carry av-

erage and Prescott's 42 rushing yards and a rushing score as the quarterback was also sacked a career-high eight times.

vs. Philadelphia (11/19) Helped Morris average 5.4 yards-per-carry (17 for 91)

vs. L.A. Chargers (11/23) The running game averaged 4.0 yards-per-carry (20 for 79) with one touchdown and Prescott completed 74.1% (20-of-27) with two sacks and two interceptions. Suffered a concussion in the second quarter and sat out the remainder of the game. vs. Washington (11/30) Helped block for Morris' 14th career 100-

yard game (127 yards - fourth in his career) as the club averaged 4.3 yards-per-carry (42 for 182). The offense allowed just one sack

on 23 dropbacks

at N.Y. Giants (12/10) Blocked for Prescott's career-high 332 yards with three touchdowns on 20-of-30 passing. The offense did not yield a sack as Prescott had three touchdowns of 20-plus yards and two of 50-or-more (50, 81).

at Oakland (12/17) Helped block for a pair of rushing touchdowns as the club rushed 31 times for 126 yards (4.1) and had the ball for

Earned his third Pro Bowl selection and was named All-Pro first-team

Earned his second straight Pro Bowl selection in 2015 after starting

all 16 games for the second consecutive season. Started all 16 games in 2014, becoming the first rookie in club history to start every game at right guard, the fourth offensive line rookie and 14th overall rookie to notch starts in every game of a season. Was named to the AP All-Pro team - the only rookie in the NFL in

2014 and the third rookie in club history to receive the honor.

Named to the PFWA All-NFC team.

Earned a trip to the Pro Bowl - the only offensive rookie in the NFL in 2014 to make the team and the first rookie offensive lineman in team history to make the game. Selected in the first round (16th overall) of the 2014 NFL Draft.

Started all 52 games he played at Notre Dame - the longest tenured starter in school history - and was elected team captain twice. Started at both left tackle (50 games) and right (two), but can play

any position on the offensive line.

93 Benson Mayowa, DE												
	Solo	Tackles Asst –	Tot	Sks/ Yds	Tkl/ Loss	QB Prs	PBU	FF-FR				
Last Week 2017 Career	. 10	0 – 12 – 34 –	1 22 72	8.0(-46)	2(-8) 11(-33)	13 28	1	2-3				
Cavaav	No.	Interc Yds.	eption Avg.	s Lg TD		Fumble I Yds.	Recover Avg.					

vs. N.Y. Giants (9/10) Had two pressures as a starting end. at Denver (9/17) Logged two tackles and a hurry. at Arizona (9/25) Had a tackle for a loss and a pressure. vs. L.A. Rams (10/1) Posted two tackles and two hurries.

vs. L.A. Rams (10/1) Posted two tackles and two nurries.
vs. Green Bay (10/8) Logged one pressure.
at San Francisco (10/22) Inactive.
at Washington (10/29) Had one tackle.
vs. Kansas City (11/5) Added one stop.
at Atlanta (11/19) Notched three tackles, one for a loss and a hurry.

Re Philadelphia (11/19) and vs. L.A. Chargosa (11/23) Assisted vs. Philadelphia (11/19) and vs. L.A. Chargers (11/23) Assisted on two tackles.

vs. Washington (11/30) Notched four tackles and two pressures. at N.Y. Giants (12/10) Added four tackles and two pressures. at Oakland (12/17) Had one tackle before a back injury in the first

half sidelined him for the remainder of the game.

Led the team with 6.0 sacks and tied for third with five stops for losses in 2016.

Signed with Dallas as a restricted free agent in 2016. Acquired by Oakland off waivers in 2014 and started three of the 28 games he played for the Raiders. Played in only two games as a rookie in 2013. Signed with Seattle as a rookie free agent in 2013.

17 Kellen Moore, QB											
Last Week	Att	Com	Yds	Passir Pct Actice	<b>TD</b> Squad	Int	Lng	Sk/Yds	Rtng		
2017 Career	104	61	779	58.7	4	6	36	5/23	71.0		
Career	<b>Att.</b>	R Yds. -1	ushing Avg. -0.5	<b>Lg</b> 0	<b>TD</b> 0						

Released Oct. 26 and re-signed to practice squad Oct. 27
 vs. N.Y. Giants (9/10), at Denver (9/17), at Arizona (9/25), vs. L.A. Rams (10/1) vs. Green Bay (10/8) Did Not Play. at San Francisco (10/22) Inactive.

Placed on Reserve/Injured on Aug. 30, 2016 with an ankle injury.

Signed to Dallas' practice squad following his release from the Lions on Sept. 8 and spent time between Dallas' active roster and practice squad before seeing his first career action, including a start in the final two weeks of the season.

Was a rookie free agent with Detroit in 2012, spending each of his three previous NFL seasons as the Lions third quarterback, inactive

for all 48 regular season games.

# 46 Alfred Morris, RB

Rushing						Receiving				
Att.	Yds.	Avg.	Lg	TD	Rec.	Yds.	Avg.	Lg	TD	
Last Week 16	61	3.8	16	0	2	0	0.0	Ī	0	
<b>2017</b> 113	546	4.8	70	1	7	45	6.4	13	0	
<b>Career</b> 1,260	5,502	4.4	70	32	75	421	7.4	26	0	

**Kickoff Returns** Avg. TD No. Yds. **Lg** 12 Career 12 12 0

vs. N.Y. Giants (9/10) Rushed four times for one yard. at Denver (9/17) Saw limited time on offense.

Alfred Morris, cont.

at Arizona (9/25) Did not play.

vs. L.A. Rams (10/1) Topped 5,000 career rushing yards after running twice for 76 yards, including a career-long 70-yard jaunt.

vs. Green Bay (10/8) Rushed twice for 10 yards.

at San Francisco (10/22) Rushed twice for 15 yards and caught

one pass for nine

at Washington (10/29) Rushed three times for three yards.

- vs. Kansas City (11/5) Had one 11-yard run. at Atlanta (11/12) Started in place of Ezekiel Elliott (suspended) and
- rushed for 53 yards on 11 carries (4.8 avg.).

  vs. Philadelphia (11/19) Rushed 17 times for 91 yards (5.4).

  vs. L.A. Chargers (11/23) Rushed nine times for 36 yards and caught one pass for 1
- vs. Washington (11/30) Rushed for 127 yards (fourth in his career) on 27 carries (4.7 avg.) with one touchdown. It was his 14th career 100-yard outing first as a Cowboy.

  at N.Y. Giants (12/10) Rushed 19 times for 62 yards and caught
- three passes for 2
- at Oakland (12/17) Rushed 16 times for 61 yards and caught two passes for 0 yards.
  Signed with Dallas as an unrestricted free agent in 2016 and played in 14 games, rushing 69 times for 243 yards and two touchdowns.
  Rushed for at least 1,000 yards in each of his first three seasons.
- Started all 16 games for the Redskins as a rookie and established team rookie records in carries (335), yards (1,613) and touchdowns (13).
   Drafted in the sixth round (173rd overall) by Washington in 2012.

66 Lewis Neal, DT											
Solo Last Wask	Tackles Asst –	Tot	Sks/ Yds Inactive	Tkl/ Loss	QB Prs	PBU	FF-FR				
Last Week 1	7 –	8	INACTIVE	1(-2)	3						

- Signed to the active roster from the practice squad on Nov. 8. at Atlanta (11/12) Made his NFL debut and logged a pressure.
- vs. Philadelphia (11/19) Notched his first career tackles (four as-
- vs. L.A. Chargers (11/23) Had one tackle, one for a loss and a
- vs. Washington (11/30) Totaled one tackle and one hurry. at N.Y. Giants (12/10) Assisted on two tackles. at Oakland (12/17) Inactive.

- Signed with Dallas as a rookie free agent following the 2017 NFL Draft. Spent the first nine weeks of the season on Dallas' practice squad.

### 4 Dak Prescott, QB Paccina

rassilly											
Att	Com	Yds	Pct	Yds/Att	TD	Int	Lng	Sk/Yds	Rtng		
Last Week27								2/8	59.5		
<b>2017</b> 426	270	2,964	63.4	7.0	21	11	81t	27/151	89.6		
Career 885	581	6,631	65.6	7.5	44	15	83t	52/294	97.5		

Rushing						Receiving				
Att.	Yds.	Avg.	Lg	TD	Rec.	Yds.	Avg.	Lg	TD	
<b>Last Week</b> 6	32	5.3	17	1			-	•		
<b>2017</b> 51	320	6.3	21	6	0	0	0.0	3	0	
Career 108	602	5.6	21	12	0	0	0.0	3	0	

Selected as a team captain for the 2017 season.
 vs. N.Y. Giants (9/10) Completed 24-of-39 passes (61.5%) for 268 yards with one touchdown. Added three runs for 24 yards. The 39

attempts tied for second in a game in his career.

at Denver (9/17) Became the first quarterback in NFL history to have five-or-less interceptions in his first 500 career attempts. Attempted a career-high 50 passes, completing 30 (second in his career) for 238 yards, two touchdowns and two interceptions. Became the 11th Cowboy to top 4,000 career passing yards and the 12th to reach 500 attempts. He is only the third Dallas quarterback to attempt at least 50 passes in game. His first interception ended a streak of 136

passes without an interception - third in his career. at Arizona (9/25) Completed 13-of-18 passes (72.2) for 183 yards with touchdowns. It was his 10th career game completing 70.0%-ormore of his passes. Also rushed for a touchdown on three runs for 16 yards to give him seven career rushing scores - fifth by a Cow-

boys quarterback

vs. L.A. Rams (10/1) Completed 20-of-36 passes (55.6) for 252 yards with a career-high tying three touchdowns and an interception. Rushed three times for 25 yards.

vs. Green Bay (10/8) Threw for 251 yards with three touchdowns and one interception on 25-of-36 passing. Logged consecutive

three-touchdown games for the first time in his career. Rushed four

at San Francisco (10/22) Completed 16-of-25 passes for 234 yards with three touchdowns and a 134.0 rating. Added four runs for 26 yards and a touchdown. Became the 10th Cowboy to reach 5,000 career passing yards. Logged his third straight game with three touchdown throws - the third Cowboy and the sixth time the feat has been accomplished in team history.

at Washington (10/29) Threw for 143 yards on 14-of-22 passing with no touchdowns and no interceptions for an 82.2 rating. Moved

into 10th in team history in career attempts.

vs. Kansas City (11/5) Went 21-of-33 passing for 249 yards with two touchdowns and a 106.8 rating. Rushed three times for 27 yards with a 10-yard touchdown. Became the third Cowboys quarterback to rush for 10 scores and became the second NFL passer (Cam Newton) with at least 35 passing touchdowns and 10 rushing touch-

at Atlanta (11/12) Went 20-of-30 for 176 yards while being sacked a career-high eight times. Also rushed six times for 42 yards with a score. Joined Dan Marino, Danute Culpepper and Kurt Warner as the

only four quarterbacks in NFL history with 50 combined (passing and rushing) touchdowns in the first 25 games of a career.

vs. *Philadelphia* (11/19) Threw three interceptions and no touchdowns on 18-of-31 passing with a career-low 30.4 rating. Rushed two times for 10 yards.

vs. L.A. Chargers (11/23) Completed 20-of-27 passes for 179

yards with two interceptions.

vs. Washington (11/30) Went 11-of-22 (50.0) passing for 102 yards with two touchdowns and no interceptions. Rushed five times for 28

at N.Y. Giants (12/10) Threw for a career-high 332 yards with three touchdowns and a 137.1 rating (fourth in his career) on 20-of-30 passing. All three of his scoring throws were over 20 yards, including two for 50-or-more (50, 81). His 13 rushing yards gave him 288 yards this season, topping his total from 2016 (282).

at Oakland (12/17) Went 18-of-27 passing for 212 yards with no touchdowns and two interceptions. Rushed six times for 32 yards

and a score. Topped 300 rushing yards on the season to become the fourth quarterback in team history to accomplish the feat. The first Dallas quarterback to be named AP Offensive Rookie of the

Established NFL rookie records with a 104.9 rating and a 67.8 completion rate.

Became the second player, first rookie, with 3,500-plus pass yards and less than five interceptions (Tom Brady, 2010 and 2016). Became the first rookie quarterback drafted in the fourth round-or-

later to start all 16 games of an NFL season.
Tied for second in the NFL in interceptions (four), third in passer rating (104.9), fourth in completion percentage (67.8) and yards-per-

attempt (8.0). Earned his first Pro Bowl selection - first Dallas rookie guarterback.

Along with Elliott, they are the first rookie duo with at least 3,500 passing yards and at least 1,500 rushing yards. Also first pair in NFL

history with 20-plus passing touchdowns and 15-plus rushing. Finished the season tops in team history by a rookie in passing yards (3,667, sixth in the NFL among rookies), touchdowns (23, tied for third), completions (311, seventh) and attempts (459, 15th):

Dallas Cowhous Bookie Quarterbacks - Season (vards)

Dalias Cowdoys Rookie Quarterbacks - Season (yards)												
Player, Year	Átt	Comp.	Yds	Pct.	TD `	<b>Int</b>	Rate					
D. Prescott, 2016	459	311	3,667	67.8	23	4	104.9					
T. Aikman, 1989	.293	155	1,749	52.9	9	18	55.7					
C. Hutchinson, 2002	.250	127	1,555	50.8	7	8	66.3					
S. Walsh, 1989	.219	110	1,371	50.2	5	9	60.5					
Q. Carter, 2001	.176	90	1.072	51.1	5	7	63.0					

Attempted 176 passes before throwing his first interception to establish an NFL record for a player beginning his career:
Consecutive Pass Attempts/No Picks (to start a career)

Player, Team Year Yards Dak Prescott, Dal.. 176 2016\* Tom Brady, N.E.....162 2000-01

Carson Wentz, Phi ......134 2016\* Warren Moon, Hou.....131 \*indicates rookie 1984\*

Two times strung together five consecutive games with a rating of 100.0-or-better - tied for second in team history:

Consecutive 100.0 Rating Games (Cowboys history)

Player Season Games Tony Romo.....2007 Roger Staubach......1976 5 Tony Romo......2014-15 **Dak Prescott .....2016** 5 (twice) Dak Prescott, cont.

• Had 11 100.0-rating games - most by a rookie in NFL history - and tops in team history

100.0 Rating Games (Rookie, NFL history) Games Season Player, Team Dak Prescott, Dal...... 11 Russell Wilson, Sea.....9 2012 Robert Griffin III, Was ......8 2012

### Dak Prescott, 2016 ...11

Tony Romo, 2004.....10 Tony Romo, 2014.....10 Troy Aikman, 1993.....8 Troy Aikman, 1995......7 Tony Romo, 2008.....7

Had nine games in 2016 with a completion percentage at 70.0-or-bet-

### ter, the single-season club record: 70.0 Completion Percentage (single-season club history) Player Gàmes Season Dak Prescott, ..... 9 2016 Troy Aikman.....8 1993 Tony Romo ... 2012

Drafted in the fourth round (135th overall) of the 2016 NFL Draft. Went 23-10 as a starter at Mississippi State and set 38 school records. Set Bulldogs records for passing yards (9,376), touchdowns (70), completions (734) and winning percentage (.697), to name a few.

### 92 Brian Price, DT

	Tackles			Tkl/	QB		
Solo	Asst –	Tot	Yds	Loss	Prs	PBU	FF-FR
<b>2017</b> 2	6 –	8			3		
Career 2	6 –	8			3		

Placed on Reserve/Injured with a knee injury on Nov. 8.

vs. N.Y. Giants (9/10) Made his Cowboys debut in the line rotation and logged his first career stat - a quarterback pressure.

and logged his first career stat - a quarterback pressure.

at Denver (9/17) Logged his first career tackles, assisting on two.

at Arizona (9/25) Had four tackles.

vs. L.A. Rams (10/1) and vs. Green Bay (10/8) Had one hurry.

at San Francisco (10/22) Played in the line rotation without any stats.

at Washington (10/29) Assisted on a tackle.

vs. Kansas City (11/5) Assisted on a tackle then left the game with a knee injury in the fourth quarter.

vs. Washington (11/30)

• Acquired by Dallas off waivers from Green Bay in 2017.

• Spent a majority of his rookie season on Green Bay's practice squader.

Spent a majority of his rookie season on Green Bay's practice squad,

but played in one game. Signed with the Packers as a rookie free agent in 2016.

### 68 Daniel Ross, DT

	Solo	Tackles Asst –	Tot	Sks/ Yds	Tkl/ Loss	QB Prs	PBU	FF-FR
2017		1 -			2000	1	. 50	
Career	Ω	1 –	1			1		

• Signed off Kansas City's practice squad on Nov. 11. at Atlanta (11/12), vs. Philadelphia (11/19), vs. L.A. Chargers (11/23), vs. Washington (11/30) and at N.Y. Giants (12/10)

at Oakland (12/17) Made his NFL debut and had one tackle and a hurry.

Signed with Houston as a rookie free agent following the 2017 NFL Draft.

Spent time in the CFL (Edmonton Eskimos, 2014, 2016 and Sas-

katchewan Roughriders, 2016).

Played two seasons at N.E. Mississippi Community College.

### 7 Cooper Rush, QB

Att	Com	Yds		ssing Yds/Att	TD	Int	Lna	Sk/Yds	Rtna
Last Week				ID NOT F			,		
<b>2017</b> 3	1	2	33.3	0.7	0	0	2	0/0	42.4

	Rushing Att. Yds. Ava. La TD										
Att.											
Last Week		-	-								
<b>2017</b> 2	13	6.5	15	0							

vs. N.Y. Giants (9/10), at Denver (9/17), at Arizona (9/25) vs. L.A. Rams (10/1) and vs. Green Bay (10/8) Inactive. at San Francisco (10/22) Made his NFL debut, late in the fourth

quarter and went one-of-two for two yards. Rushed twice for 13

at Washington (10/29), vs. Kansas City (11/5) and at Atlanta (11/12) Did not play.

The only rookie free agent to make the club's roster out of camp. vs. Philadelphia (11/19) Played late in the fourth quarter and had one incomplete pass

Vis. L.A. Chargers (11/23), vs. Washington (11/30), at N.Y. Giants (12/10) and at Oakland (12/17) Did not play.
A four-year starter at Central Michigan, completing 1,022-of-1,648 passes (62.0%) for 12,894 yards with 90 touchdowns and 55 interceptions.

### 32 Orlando Scandrick, CB

Last Week	Solo	Tackle Asst	<ul><li>Tot</li></ul>	١	Sks/ (ds IVF/IN.	TkI/ Loss IURED-Back	QB Prs	PBU	FI	F-FI
2017 Career	32	47 86	- 39			3(-7) 18(-42)	6	7 73		8-1
Career	<b>No.</b> 8	<b>Int</b> o <b>Yds.</b> 42	erceptio Avg. 5.3		<b>TD</b> 1	Fi No. 1	imble F Yds. 15	Recove Avg. 15.0	ries Lg 15	<b>TE</b>
Career	<b>No.</b> 4	Kick Yds. 81	off Retu Avg. 20.3	irns Lg 25	<b>TD</b> 0	<b>Solo -</b> 15 -	Specia Ass 4	ıl Team t –	S To 19	

Third on the team with seven pass breakups.

• Selected as a team captain for the 2017 season. vs. N.Y. Giants (9/10) Had a tackle and a breakup before a hand

vs. N.Y. Giants (9/10) Had a tackle and a breakup before a hand injury took him from the game in the first half.

at Denver (9/17) Inactive/Injured-Hand.
at Arizona (9/25) Made four tackles and broke up one pass.
vs. L.A. Rams (10/1) Logged four stops with one for a loss.
vs. Green Bay (10/8) Had four tackles and a breakup.
at San Francisco (10/22) Had two tackles and two deflections.
at Washington (10/29) Topped 400 career tackles, finishing with seven and two for losses with one breakup. Returned a blocked field goal 86 yards, setting Dallas up at the two-yard line.
vs. Kansas City (11/5) Added six tackles.
at Atlanta (11/12) Had five tackles and a breakup.
vs. Philadelphia (11/19) Added two tackles.
vs. L.A. Chargers (11/23) Had four stops.
vs. Washington (11/30) Suffered a back injury early, but finished the game.

the game. at N.Y. Giants (12/10) and at Oakland (12/17) Inactive/In-

jured-Back. Started 10 of the 12 games he played in 2016 and had 36 tackles,

one sack and five breakups.

Missed the 2015 season after tearing an ACL in a training camp practice.

Was third with 11 breakups and eighth with 54 stops in 2014. Had career-highs in 2013 in tackles (70), pass breakups (15) and interceptions (two), starting a career-high 15 games. Placed on Reserve/Injured on December 8, 2012 with a hand injury. Finished 2010 with 50 tackles, a pressure, and career-bests in sacks (2.5), tackles for losses (five) and pass breakups (eight).

Had 54 tackles in 2009 seeing most of his action as the nickel back. Finished fifth on the team in 2008 with 12 special teams tackles. Signed a five-year contract extension on August 25, 2011. Fifth round draft choice (143rd overall) in 2008 out of Boise State.

Holds the school record with seven career blocked kicks, including the school's single-season record with four blocked kicks in 2007.

### 54 Jaylon Smith, LB

Solo	Tackles Asst –	Tot	Sks/ Yds	Tkl/ Loss	QB Prs	PBU	FF-FR
Last Week1	1 –	2					
<b>2017</b> 72	24 –	96	1.0(-13)	3(-5)	4	2	2-0

• Leads the team with 96 tackles.

vs. N.Y. Giants (9/10) Made his NFL debut starting in the middle in place of Anhlony Hitchens (knee) and finished second on the team with pine tackles along with a forced formall. with nine tackles along with a forced fumble. at Denver (9/17) Led the team with 14 tackles. at Arizona (9/25) Nine seven tackles.

Jaylon Smith, cont.

vs. L.A. Rams (10/1) Was the team leader with 13 stops with his first career hurry

vs. Green Bay (10/8) Paced the team with nine stops.

at San Francisco (10/22) Tallied seven tackles, his first career sack on which he also 100/22 at tables.

at Washington (10/29) Posted three tackles, one hurry and a break-

vs. Kansas City (11/5) Had three tackles and a pressure. at Atlanta (11/12) Had two tackles, one for a loss and a pressure. vs. Philadelphia (11/19) Notched four tackles and one for a loss. vs. L.A. Chargers (11/23) Had six tackles, one for a loss and a pass

vs. Washington (11/30) Second on the team with nine stops. at N.Y. Giants (12/10) Added six stops. at Oakland (12/17) Had two tackles.

- Placed on Reserve/NFI to start the 2016 season, continuing his rehab from a knee injury suffered in the Fiesta Bowl.
- Selected in the second round (34th overall) of the 2016 NFL Draft. All-American and Butkus Award winner in his last year at Notre Dame.

Tallied 293 tackles, 24.5 for losses and 4.5 sacks through his collegiate career.

• Brother, Rod, is a running back for the Cowboys.

### 41 Keith Smith, FB

	R	ushing	Receiving						
Att. Last Week	Yds.	Avg.	Lg	TD	No.	Yds.	Avg.	<b>Lg</b>	TD ^
2017					5	26	5.2	12	0
<b>Career</b> 2	5	2.5	3	0	8	46	5.8	14	0

Special Teams												
	Solo	-	Asst	-	Tot	FF	FR	BP	BFG	BXP		
Last Week	1	-	0	_	1							
2017	6	-	3	_	9	1						
Career	13	-	7	-	20	1						

	Tackles	Sks/	Tkl/	QB		
Career	<b>Asst –</b> 1 –	Yds	Loss	Prs	PBU	<b>FF-FR</b> 1-0

vs. N.Y. Giants (9/10) Saw most of his time on special teams, posting one stop

at Denver (9/17) and at Arizona (9/25) Played mainly on special

teams, logging one tackle against the Cardinals. vs. L.A. Rams (10/1) Saw time on offense as a lead blocker while

also playing on special teams, posting one tackle.

vs. Green Bay (10/8) Caught two passes for 10 yards and had one tackle on special teams

at San Francisco (10/22) Helped block for 501 yards of total offense - 265 on the ground (147 by Elliott) - with six total touchdowns

(three receiving, three rushing). at **Washington** (10/29) Blocked for Elliott's 150 yards on a career-high 30 carries with two touchdowns. Had a tackle and forced

fumble on kick coverage. vs. Kansas City (11/5) Helped lead the way for 131 rush yards and two scores

at Atlanta (11/12) Had a one-yard reception.

vs. Philadelphia (11/19) Made on tackle on special teams.

vs. L.A. Chargers (11/23) Saw time on offense and special teams.

vs. Washington (11/30) Helped Alfred Morris to his 14th career 100yard game (127 - fourth in his career).

at N.Y. Giants (12/10) Had one catch for three yards while blocking for 122 rush yards and a touchdown on 31 runs.

at Oakland (12/17) Had a 12-yard catch along with a special teams

Made the switch to fullback from linebacker in 2016 and helped open holes for the league's rushing leader.

Spent 2015 between the active roster and practice squad, playing in

five games mainly on special teams.

Rookie free agent linebacker who spent his first season in 2014 between Dallas' practice squad and active roster.

Played in 10 games as a rookie. Started 45 of the 49 games he played at San Jose State, compiling 476 tackles - second in school history.

### 45 Rod Smith, RB

		Receiving							
Att.	Yds.	Avg.	. Lg	TD	No.	Yds.	Avg.	Lg	TD
Last Week7	13	1.9	6	1	3	21	7.0	1Ŏ	0
<b>2017</b> 53	222	4.2	45	4	16	179	11.2	81t	1
Career 55	227	4.1	45	4	18	189	10.5	81t	1
No.	Kick Yds.	off Reti Avg.	urns Lg	TD	Sp: Sol		eams 1 sst		s ot
Last Week									
<b>2017</b> 1	20	20.0	20	0	5	-	0	_	5
Career4	56	14.0	26	0	7	-	3	- 1	0

vs. N.Y. Giants (9/10) Saw most of his time on special teams. at Denver (9/17) Rushed two times for eight yards late in the fourth quarter and had a tackle on special teams.

at Arizona (9/25) Had a special teams tackle.

vs. L.A. Ram's (10/1) Played on offense and special teams, logging one special teams stop.

vs. Green Bay (10/8) Caught one pass for 18 yards. at San Francisco (10/22) Saw extended time in the fourth guarter at San Francisco (10/22) Saw extended time in the fourth quarter and rushed eight times for 61 yards (both career-highs) with a career-long 45-yard run. Caught one pass for five yards.

at Washington (10/29) Played mainly on special teams.

vs. Kansas City (11/5) Had two stops on special teams.

at Atlanta (11/12) Rushed three times for 14 yards and caught four

vs. Philadelphia (11/19) Had his first career start and rushed eight times for 11 yards and returned one kickoff for 20 yards. vs. L.A. Chargers (11/23) Had his first career touchdown on a two-

yard run, finishing with nine carries for 41 yards and the score. Added two catches for seven yards.

vs. Washington (11/30) Rushed 10 times for 27 yards with a touch-

down - his second straight game with a rushing score. at N.Y. Giants (12/10) Led the team, becoming the fourth different club running back (14th time) to top 100 receiving yards, finishing with 113 on a team-high five catches with an 81-yard touchdown catch. Also had six runs for 47 yards with a 15-yard touchdown - his third straight game with a rushing touchdown. Is the only player in NFL history with an 80-plus yard receiving touchdown and a rushing score in the fourth quarter of a single game.

at Oakland (12/17) Rushed seven times for 13 yards with a touch-

down - his fourth straight game with a rushing score - the longest streak by a Cowboy since DeMarco Murray did it twice in 2014. Also caught three passes for 21 yards.

Moving back to running back after transitioning to fullback in 2016. Played in seven games in 2016 then spent the remainder of the seáson on Dallas' practice squad.

Signed with Seattle as a rookie free agent in 2015, played in one

game and was waived.

Claimed off waivers by Dallas and played in 10 games, mainly on special teams (2015).

# 77 Tyron Smith, T

vs. N.Y. Giants (9/10) Helped Ezekiel Elliott rush for 104 yards on 24 carries as Dak Prescott was sacked just once on 40 drop backs. The offense controlled the clock for 34:14 and was eight-of-15 (53.3%) on third down.

at Denver (9/17) The offense struggled as Elliott rushed for eight yards on nine runs while Prescott attempted a career-high 50 passes.

at Arizona (9/25) The offense rushed 26 times for 99 yards with two touchdowns (Prescott 10 yards and Elliott eight) while giving up one sack on 19 drop backs.

vs. L.A. Rams (10/1) Blocked for a ground game that averaged 7.0 yards-per-carry (27 for 189) with a touchdown as Prescott was sacked twice on 38 drop backs, throwing three touchdowns on 36 total attempts

vs. Green Bay (10/8) The ground game finished with 163 yards on 35 carries (4.7) as Elliott had his second 100-yard game of the season (116). Prescott was sacked just once on 37 drop backs and the team had the ball for 35:06.

Tyron Smith, cont.

at San Francisco (10/22) Dallas put up 501 yards of offense (265 on the ground) for the most since totaling 512 against Washington (1/3/16). It was the 20th time in team history the team reached 500 yards. Elliott rushed for a season-high 147 yards with two scores as Prescott added a third rushing score. The line also did not yield a sack on 27 pass attempts, including two by Cooper Rush, who made his NFL debut in the fourth quarter.

at Washington (10/29) Blocked for Elliott's career-high 33 carries for 150 yards with two touchdowns as the offense rushed 39 times

for 169 yards (4.3)

vs. Kansas City (11/5) Blocked for 131 rushing yards and two touchdowns as Prescott threw for 249 yards with a pair of scores. The offense reached 28 points for the sixth straight games - the second six-game streak in club history. Injured his groin late in the fourth. at Atlanta (11/12) and vs. Philadelphia (11/19) Inactive/In-

jured-groin.

- vs. L.A. Chargers (11/23) Returned to start at left tackle as the running game averaged 4.0 yards-per-carry (20 for 79) with one touchdown and Prescott completed 74.1% (20-of-27) with two sacks and two interceptions
- vs. Washington (11/30) Helped block for Morris' 14th career 100-yard game (127 yards fourth in his career) as the club averaged 4.3 yards-per-carry (42 for 182). The offense allowed just one sack
- on 23 dropbacks at N.Y. Giants (12/10) Blocked for Prescott's career-high 332 yards with three touchdowns on 20-of-30 passing. The offense did not yield a sack as Prescott had three touchdowns of 20-plus yards and

two of 50-or-more (50, 81).

at Oakland (12/17) Helped block for a pair of rushing touchdowns as the club rushed 31 times for 126 yards (4.1) and had the ball for 32:20. Injured his knee in the second half and did not return.

- Earned his fourth Pro Bowl trip and named All-Pro first team in 2016. Earned his third straight Pro Bowl selection in 2015 after playing in all 16 games for the third consecutive season, fourth overall. Named to the PFWA All-NFL and All-NFC Teams. Named to the 2014 AP All-Pro team.

  Earned his second straight trip to the Pro Bowl in 2014.

Was named Offensive Player of the Week (Week 6) after the offensive line's performance at Seattle. Murray rushed for 115 yards and a touchdown on 29 carries and Romo was 21-of-32 for 250 yards with two touchdowns. The offense controlled the ball for 37:39 and converted eight-of 14 (57.1) third downs.

Started all 16 games at left tackle in 2013 and earned his first career trip to the Pro Bowl.

- Was rewarded for his consistent play during the team's 2014 training camp, signing an eight-year contract extension, keeping him in Dallas through 2023.
- Moved to left tackle in 2012 and started all 15 games he played, missing one game with an ankle injury. Helped offense rack up 5,994 net yards - third in a season in team history, as Romo threw for a career-high and club record 4,903 yards.

Selected to the 2011 All-Rookie team by PFWA.

- Started all 16 games at right tackle as a rookie becoming the first rookie to start all 16 games along the offensive line since Rob Petitti in 2005 and third overall - as the offense racked up 6,008 yards on the season, good for the second-most in franchise history (6.390 in 2009).
- Drafted in the first round (ninth overall) of the 2011 Draft out of USC. The fourth time in team history, and first time since 1981, the Cow-
- boys selected an offensive lineman in the first round of the draft. Became the second-highest offensive lineman drafted in Dallas history behind John Niland, who was selected fifth in the 1966 Draft.

  Started the final 24 games of his career at USC at right tackle.

### 87 Geoff Swaim, TE

		Receiving									
	Rec.	Yds.	Avg.	Lq	TD						
Last Week			•	•							
2017	2	25	12.5	18	0						
Career	9	94	10.4	28	0						

vs. N.Y. Giants (9/10) Saw time as the third tight end, helping Ezekiel Elliott to 104 rushing yards on 24 carries. at Denver (9/17) and at Arizona (9/25) Played on special teams. vs. L.A. Rams (10/1) Played ashe third tight end and on special teams. vs. Green Bay (10/8) Helped block for a 4.7 yard-per-carry average (35 for 163

at San Francisco (10/22) Helped block for 501 yards of total offense - 265 on the ground (147 by Elliott) - with six total touchdowns (three receiving, three rushing). Also caught one pass for seven yards.

at Washington (10/29) Had an 18-yard reception and helped block for Elliott's 150 yards and two touchdowns on 33 carries.

vs. Kansas City (11/5) Helped lead the way for 131 rush yards and two scores

at Atlanta (11/12) Inactive/Injured-Knee
vs. Philadelphia (11/19) Helped Alfred Morris average 5.4 yardsper-carry (17 for 91).

vs. L.A. Chargers (11/23) Played on offense and special teams. vs. Washington (11/30) Helped Alfred Morris to his 14th career 100-yard game (127 - fourth in his career).

at N.Y. Giants (12/10) Helped block for 122 rush yards and a touchdown on 31 runs

at Oakland (12/17) Started as the third tight end.

- Placed on Reserve/Injured with a pectoral injury on Nov. 16, 2016. Played in four games with one start as a rookie in 2015, seeing time in multiple tight end sets.
- Began at Butte College, playing two years before transferring.
- Finished his collegiate career at Texas, starting all 13 games as a
- senior and nine-of-13 as a junior.

  In four seasons, caught 27 passes for 195 yards and four scores.

  Dallas traded a 2016 draft pick for another seventh round pick to draft Swaim (246th overall).

	10 Ryan Switzer, WR													
Last Week	Rec.	R Yds.	eceivin Avg.		TD	P	itt.		shing Avg.	Lg	TD			
2017	2	9	4.5	7	0		4	5	1.3	3	0			
	No		off Ret	_	TD	No			Returns		TD			
Last Week	<b>No.</b> 1 21	<b>Yds.</b> 22 541	<b>Avg.</b> 22.0 25.8	<b>Lg</b> 22 61	<b>TD</b> 0 0	No. 2 23	15 212	7.5 9.2	1	<b>Lg</b> 8 83t	<b>TD</b> 0 1			

 Third in the league - first among rookies - averaging 25.8 yards-perkick return.

vs. N.Y. Giants (9/10) Made his NFL debut as the team's return man, finishing with one punt return for no yards and two kickoff returns for 42 yards. at **Denver (9/17)** Returned a punt 19 yards.

at Arizona (9/25) Had a rush for three yards, four punt returns for 43 with a long of 21 and one kickoff return for 18.

vs. L.A. Rams (10/1) Rushed once for three yards, returned three kicks 78 and lost a fumble on a punt return.

vs. Green Bay (10/8) Returned one kickoff 25 yards and one punt

at San Francisco (10/22) Caught his first career pass (on Cooper Rush's first career completion) for two yards.

at Washington (10/29) Caught one pass for seven yards, returned a

short kickoff six and had two punt returns for 19 yards.

vs. Kansas City (11/5) Returned two punts for one yard.
at Atlanta (11/12) Had an 11-yard punt return and took a pair of kickoffs 51 yards.

vs. Philadelphia (11/19) Returned four kickoffs 147 yards (career-high) with a long of 61. It was the most return yards by a Cowboy since Miles Austin had 148 against New Orleans (12/10/06).

vs. L.A. Chargers (11/23) Had four kickoff returns for 102 yards

and one rush for -4 yards. vs. Washington (11/30) Had his first career score, taking a punt return 83 yards to mark the first Cowboys rookie to return a punt for a score since 2010, and first by any Cowboy since 2013. It was the seventh-longest punt return in club history - fourth-longest by a rookie.

at N.Y. Giants (12/10) Returned two kickoffs 50 yards and two punts 17 with one fair catch.
at Oakland (12/17) Returned a kickoff 22 yards and two punts 15.
Drafted in the fourth round (133rd overall) by Dallas in 2017.

Had a conference record with seven career punt returns for touchdowns, including an NCAA record five in one year while playing at North Carolina.

Set school marks for receptions (244), receiving yards (2,907) and punt return yards (1,082)

	99 Charles Tapper, DE												
<b>Solo</b> <b>17</b> 1 reer1	2 –	<b>Tot</b> 3 3	<b>Sks/ Yds</b> 1.0(-9) 1.0(-9)	TkI/ Loss	QB Prs	PBU	FF-FR						

Placed on Reserve/Injured with a foot injury on Oct. 5, 2017.

Charles Tapper, cont.

vs. N.Y. Giants (9/10) Made his NFL debut in the line rotation and logged his first career sack and his first career tackle. at Denver (9/17) Notched two tackles. at Arizona (9/25) and vs. L.A. Rams (10/1) Inactive.

- Placed on Reserve/Injured with a back injury on Sept. 28, 2016.
   Selected in the fourth round (101st overall) of the 2016 NFL Draft.
- Played all four years at Oklahoma and posted 138 tackles, 15.5 sacks and 27 tackles for losses.
- Was a standout basketball player for Nike Baltimore Elite.

	51 Kyle Wilber, LB													
l ant Wards	Solo	Tackles Asst –	Tot	Sks/ Yds	Tkl/ Loss	QB Prs	PBU	FF-FR						
Last Week 2017 Career	2	_	4 104	3.5(-25)	3(-11)	1 20	1	2-5						

			Interc	eptio	ons	Fumble Recoveries					
Career	No.	Y	is.	Avg.	. Lg	TD	No. 3	Yds. 1	<b>Avg.</b> 0.3	Lg 1	<b>TD</b>
Special Teams Solo - Asst - Tot FF FR BP BFG BX											
Last Week 2017						1					
Career	21	-	14	-	35	2	1				

vs. N.Y. Giants (9/10) Played on special teams. at Denver (9/17) Had two tackles on defense and two on special

at Arizona (9/25) Played on defense and special teams.

vs. L.A. Rams (10/1) Had a special teams tackle.
vs. Green Bay (10/8) Made one tackle on defense.
at San Francisco (10/22) Made one tackle and a hurry on defense

while adding two stops on special teams. at Washington (10/29) and vs. Kansas City (11/5) Played mainly on special team

at Atlanta (11/12) and vs. Philadelphia (11/19) Played on defense

and special teams.

vs. L.A. Chargers (11/23) Had one tackle on special teams.

vs. L.A. Chargers (11/23) Had one tackle on special teams.

vs. Washington (11/30) On special teams, notched three tackles and forced a fumble that was recovered by L.P. Ladouceur.

at N.Y. Giants (12/10) Played on special teams.

at Oakland (12/17) Played on defense and special teams.

Plays both linebacker and defensive end.

Tied for the team lead with nine special teams stops in 2015.

Tied for the team lead with nine special teams stops in 2015.
Played in all 16 games with the first six starts of his career in 2013, finishing with 42 tackles, two sacks, 14 pressures, a forced fumble and two fumble recoveries.

Saw time as both a defensive end and linebacker in 2013, earning his first career start at end in place of DeMarcus Ware (quad) at Philadelphia (10/20).

Moved to linebacker for the remainder of the season for the game at the N.Y. Giants (11/24).

Appeared in 10 games as a rookie in 2012.

151

Played in the first preseason game before suffering a thumb injury which required surgery.

Drafted in the fourth round (113th overall) of the 2012 NFL Draft out of Wake Forest.

### 83 Terrance Williams, WR

		R	eceiving			Rushing					
Re	ec.	Yds.	Avg.	Lq	TD	Att.	Yds.	Avg.	Lq	TD	
Last Week	3	19	6.3	8	0			•	٠		
20174	7	520	11.1	56	0	1	6	6.0	6	0	
Career 22	24 3	,311	14.8	82t	20	4	10	2.5	6	0	
No			off Retu		TD	Solo.	Specia		S To		

Second on the team with 520 receiving yards and third with 47 re-

vs. N.Y. Giants (9/10) Led the team with 68 yards and finished second with six catches. Five catches went for a first down, including three on third down.

at Denver (9/17) Caught four passes for 17 yards.
at Arizona (9/25) Had three receptions for 47 yards.
vs. L.A. Rams (10/1) Caught four balls for 34 yards.
vs. Green Bay (10/8) Caught a pair of passes for 14 yards.
at San Francisco (10/22) Did not have a catch.
at Washington (10/29) Became the 18th player in club history to
top 3,000 career receiving yards, going for 36 on two receptions.
vs. Kansas City (11/5) Led the team with a career-high nine receptions and 141 yards (third in his career).
at Atlanta (11/12) Caught one pass for nine yards.
vs. Philadelphia (11/19) Had four receptions for 35 yards.
vs. L.A. Chargers (11/23) Caught four passes for 54 yards (tops on
the team) and rushed once for six yards.
vs. Washington (11/30) Caught two balls for 21 yards.

vs. Washington (11/30) Caught two balls for 21 yards.
at N.Y. Giants (12/10) Had three catches for 25 yards.
at Oakland (12/17) Caught three passes for 19 yards.
• Finished fourth on the team in 2016 with 44 catches and 594 yards

and was third with four touchdown catches. Led the team with a career-high 840 yards, tied for second with 52 catches and three touchdowns in 2015.

Finished second on the team with eight touchdowns, third with 621 yards and tied for fourth with 37 catches in 2014.

Started eight games (of 16 played) in multiple receiver sets as a rookie in 2013 and caught 44 passes (tied for fourth among club rookies) for 736 yards (fourth) and five touchdowns (tied for fourth).

rookies) for 736 yards (fourth) and five touchdowns (tied for fourth). Had 151 receiving yards against Denver (10/6) - the most by a Cowboys rookie since Antonio Bryant's 170 at Washington (12/29/02) and the sixth-most by a rookie in franchise history. His first career touchdown catch came on an 82-yard catch-and-run against Denver (10/6) – it was the fourth-longest catch in recent team history and tied for the third-longest by a club rookie. Drafted in the third round (74th overall) of the 2013 Draft by Dallas.. Finished his college career with 202 receptions for 3,334 yards (16.5 avg.) and 27 touchdowns while amassing 4,693 all-purpose yards, setting a Baylor school career-record. Starred at W.T. White High School in Dallas, Texas.

### 57 Damien Wilson, LB

	Solo	Tackles Asst –	Tot	Sks/ Yds	Tkl/ Loss	QB Prs	PBU	FF-FR
2017	2 22 52	0 – 13 – 25 –	2 35 77	1.0(-1) 1.5(-5)	6(-14)	5 9	1 2	1-0 1-0 1-0

Special leams												
	Solo	-	Asst	-	Tot	FF	FR	BP	BFG	BXP		
Last Week	2	-	0	_	2	1						
2017	6	-	0	_	6	1						
Career	13	-	8	_	21	1						

vs. N.Y. Giants (9/10) Had four tackles as a starting linebacker.

at Denver (9/17) Contributed two tackles. at Arizona (9/25) Broke up one pass and had two tackles.

vs. L.A. Rams (10/1) Had one hurry and five tackles to go with a pair of special teams stops.

of special teams stops.

vs. Green Bay (10/8) Added two tackles.
at San Francisco (10/22) Had one tackle, a pressure and his first career full sack while adding two special teams stops.
at Washington (10/29) Notched two tackles.
vs. Kansas City (11/5) Posted five tackles.
at Atlanta (11/12) Added three tackles.
vs. Philadelphia (11/19) Was in on one tackle with a hurry.
vs. L.A. Chargers (11/23) Had one tackle and a hurry.
vs. Washington (11/30) Added one tackle.
at N.Y. Giants (12/10) Notched four tackles.
at Oakland (12/17) Had two tackles on defense with two tackles an a forced fumble on special teams.

a forced fumble on special teams.

Had the first six starts of his career in 2016 and had 35 tackles, four for losses, three pressures a breakup and a half sack.

Had six special teams tackles in 2016.

Third on the team with nine special teams stops in 2015.

As a senior at Minnesota, led the team with 119 tackles, posting 197 in two years

Transferred to UM from Jones County Junior College as a junior after starting at Alcorn State as a freshman.

Drafted in the fourth round (127th overall) by Dallas in 2015.

### 82 Jason Witten, TE Receiving **Special Teams** Rec. Yds. Avg. TD Asst Tot Last Week ..... 2 Career ..... 1,145 12,392 10.8 69 68 2 0 **Passing** Att Com Yds Pct TD Int Lng Sk/Yds Rtng

 Second on the team with 56 catches, third with 504 yards and second with five touchdown catches.

0/0

118.8

100.0

Selected as a team captain for the 2017 season.

Career .....

vs. N.Y. Giants (9/10) Became the team's all-time receiving yards leader, passing Michael Irvin (11,904) on an 11-yard catch in the second quarter. Led the team with seven catches for 59 yards (second). Tied Ed Jones (224) for the most games played in franchise history. Also passed Tim Brown (1,094) for sixth on the NFL's receptions list. at **Denver (9/17)** Played in his club record 225th career game and led the team with 10 catches - his 11th career double-digit catch

led the team with 10 catches - his 11th career double-digit catch game - and 97 yards with a touchdown. Became the second NFL tight end to reach 12,000 career yards and the 26th player. Moved into fourth on the NFL's all-time receptions list.

at Arizona (9/25) Caught one pass for three yards.

vs. L.A. Rams (10/1) Had one reception for nine yards.

vs. Green Bay (10/8) Led the team with eight catches and 61 yards.

at San Francisco (10/22) Caught four passes for 54 yards with an 18-yard one-handed touchdown catch. Claimed sole possession of third place in career touchdown catches (66) in team history.

at Washington (10/29) Caught three passes for 31 yards.

vs. Kansas City (11/5) Had one reception for five yards.

at Atlanta (11/12) Led the team in receptions (seven) and yards (59).

Reached 40 catches on the season for the 14th time overall (tied

Reached 40 catches on the season for the 14th time overall (tied for third and the eighth player with at least 14) and 14th consecutive

season (fifth player, second tight end).

vs. Philadelphia (11/19) Had a seven-yard reception.

vs. L.A. Chargers (11/23) Led the team with seven catches for 44 yards. Topped 50 catches on the season for the 14th overall and .4th consecutive season.

vs. Washington (11/30) Caught one pass for an eight-yard score. at N.Y. Giants (12/10) Hauled in a 20-yarder for a touchdown. at Oakland (12/17) Caught four passes for 47 yards. Topped 500

yards for the 14th time in his career - 10th player, second tight end in history to accomplish the feat. Also became the fifth player - second tight end - to do it in 14 straight seasons.

Has played in the most games (237) with the most career (227) and consecutive (177) starts in team history.

Has played in 233 consecutive regular season games - the second-longest active streak in the NFL (Shane Lechler, 252) and has started 177 consecutive regular season games - the second-longest active streak in the NFL (Shifts Bisses 100). gest active streak in the NFL (Philip Rivers, 190).

• Second on the team in 2016

All-Time Dallas Cowboys Receiving Leaders						
Receptions						
1. Jason Witten 1,145 (2003-17	7)					
2 Michael Irvin	<u> </u>					
3. Dez Bryant525 (2010-17)						
4. Drew Pearson 489 (1973-83)	1					
5. Emmitt Smith						
, ,						
Receiving Yards						
1. Jason Witten 12,392 (2003-17	7)					
2 Michael Irvin						
3. Tony Hill7,988 (1977-86)						
4. Drew Pearson						
5. Dez Bryant7,392 (2010-17)						

with 69 catches, third with 673 yards and fourth with three touchdowns.

 Elected as a team captain for the 2016 season.

 Led the team in receptions for the eighth time in his career, finishing with 77, was second with 713 yards and tied for second with

three receiving scores in 2015.

• Selected by his teammates as a captain for the 2015 season. Hit 60 touchdown catches, becoming the third Cowboy and sixth NFL tight end to the mark.

For his career, 630 of his 1,145 receptions have resulted in a first

For his career, 630 of his 1,145 receptions have resulted in a first down, including 223 that converted a third down or fourth down. Owns the team-record with a catch in 131 consecutive regular season games, which ended at Minnesota (12/1/16). He has caught a pass in 230-of-236 career regular-season games. Has a streak of 115 straight home games with a catch - the second-longest streak among NFL tight ends in league history. Earned his 10th trip to the Pro Bowl as an injury replacement for Julius Thomas (Denver). Tied with Mel Renfro and Larry Allen for the second-most Pro Bowl selections in feam history.

second-most Pro Bowl selections in team history.

Selected by his teammates as a team captain for the 2014 season.

Had a reception in 76 consecutive regular season games - a streak that ended at NY Giants (11/2/08).

Earned his ninth Pro Bowl trip (as a replacement for Julius Thomas) in 2013 after catching 73 passes for 851 yards and eight touchdowns.

Chosen as a team captain for the 2013 NFL season.

Led the team with 110 catches and was second on the team with

1,039 receiving yards.
Third in the NFC and fifth in the NFL in receptions (110), while his 1,039 receiving yards were 12th in the NFC and 20th in the NFL - all are tops among tight ends.
Was selected to his eighth career Pro Bowl in 2012 tying Emmitt

Smith for the fifth-most appearances in franchise history.

Suffered a lacerated spleen in the first preseason game at Oakland

(8/13/12) causing him to miss the rest of the preseason. Chosen a team captain for the 2012 NFL season. Led the team in receptions (79) - for the fifth straight season and sixth overall - and receiving yards (942) while finishing fourth with five touchdown receptions.

His 79 catches marked his sixth season with 75-or-more receptions, the second-most among tight ends in NFL history and his fifth consecutive season, the most by a tight end in league history.

Tied for 11th in the NFC (fourth among tight ends) and tied for 15th in the NFL (fifth) with 79 receptions.

His team-high 942 receiving yards is good for 16th in the NFC (second among tight ends) and 29th in the NFL (third). Chosen a team captain for the 2011 NFL season. Signed a five-year contract extension on September 10, 2011 that

will keep him with the Cowboys through 2017.

Was selected to his seventh consecutive Pro Bowl appearance, in 2010, marking the most appearances by a tight end and the sixthmost overall in club history. Led the team in receptions for the fourth straight season with his 94

catches for 1,002 receiving yards - topping 1,000 yards for the third time in his career - and nine touchdowns, establishing a career-high, in 2010. Finished second in the NFC and third in the NFL with 94 receptions - tops among tight ends in 2010.

His 1,002 receiving yards were 10th in the NFC and 17th in the NFL, tops among tight ends.

His nine touchdowns also tied Billy Joe DuPree (1978) for the club season mark in touchdown catches by a tight end.

Voted a team captain by his teammates for the 2010 season.

Named to his sixth consecutive Pro Bowl in 2009

His 1,030 receiving yards were good for 10th in the NFC, tops among tight ends, and 21st in the NFL, third among tight ends. His 94 receptions were third in the NFC, tops among tight ends, and

ninth in the NFL - second among tight ends.

Ninth in the NFL - second among tight ends.

Led the team with 84 receptions and was second with 1,030 yards.

Named to fifth consecutive Pro Bowl - second as a starter - in 2008.

Selected as an NFL Alumni 2008 Player of the Year honoree; oneof-10 current players selected by former players.

Was named second-team All-Pro after the 2008 season.

Named to his fifth consecutive Pro Bowl in 2008, joining Jay Novacek (five times) as the only two tight ends in team history to make five appearances

One of four club tight ends - Novacek, Doug Cosbie (three) and Billy Joe DuPree (three) - to make multiple appearances in the Pro Bowl. Was one-of-13 Cowboys selected in 2007 - a team and NFL record. Named to the All-NFL Team by the Pro Football Writers in 2007. Third in the NFC in 2007 (first among tight ends) - 10th in the league (second among tight ends) with 96 receptions. In 2007 ranked 14th in the league with 1,145 receiving yards - second among tight ends.

ond among tight ends

His 110 catches in 2012 are good for the most in season in club history while his 1,145 receiving yards from 2007 were the most in club history by a tight end. Now owns the top-nine single-season marks for receptions and receiving yards by a tight end in club history.

Single-Season Cowboys Tight End Receiving Records

Receiving Yards Receptions Jason Witten, 2012... Jason Witten, 2007... Jason Witten, 2007... Jason Witten, 2012. .....1,039 .....96 Jason Witten, 2009 ..... Jason Witten, 2009. .....1,030 Jason Witten, 2010... 94 Jason Witten, 2010. ...... 1,002 Jason Witten, 2004... Jason Witten, 2004. .87 980 Jason Witten, 2008... .81 Jason Witten, 2008. 952 Jason Witten, 2011... Jason Witten, 2011. .942 .79 Jason Witten, 2013... Doug Cosbie, 1985... Doug Cosbie, 1984... Jason Witten, 2015. Jason Witten, 2013. .77 .851 793 7.3 10. Jason Witten, 2013, 2016. 10. .789 69 Jay Novacek, 1992. Jason Witten, 2005. .68 .757 13. Jason Witten, 1992 Jason Witten, 2006. 66 Doug Cosbie, 1985 Jason Witten, 2006, 2014.

Jason Witten, cont

Ju	JUII VVIL	icii, coiii.		
Tight ends through	100 ca	areer games	(recep	itions):
Player			`Avg.	TD´
Kellen Winslow	497	6,330	12.7	43
Jason Witten	457	5,194	11.4	26
Ozzie Newsome	410	5,258	12.8	32
Tony Gonzalez	410	4,869	11.9	39
Shannon Sharpe	367	4,551	12.4	28
Frank Wycheck	328	3,408	10.4	16
Tight ends through		areer games	(recep	itions):
Player			`Avg.	TD´
Jason Witten	992	10,947	11.0	59
Tony Gonzalez	968	11,523	11.9	81
Shannon Sharpe		9,836	12.3	61
Jackie Smith	480	7,918	16.5	40
Doto Motzalaara	240	2,206	0.7	20

Pete Metzelaars.......349 3,396 9.7 29

Reached 1,000 career receptions at Washington (12/7/15) to make him the second tight end - 12th player - in league history to reach 1,000 career receptions. Witten did it in 203 games – the fastest of the two tight ends and the sixth-fastest:

Player Games to 1,000 Rec.

His 110 receptions in 2012 established a single-season record by a tight end in NFL history surpassing Tony Gonzalez - 102.

With his 40-plus catches in 2017, Witten is second among tight ends - tied for third overall - with 14 seasons of 40-or-more catches:

Tight Ends Career 40+ Catch Seasons

16..... Tony Gonzalez, 1998-2013 **14** ... **Jason Witten, 2004-17** 

11..... Shannon Sharpe, 1992-98, 2000-03 11..... Antonio Gates, 2004-14

.... Jeremy Shockey, 2002-10

NFL Pass Catchers 40+ Catch Seasons (overall and consecutive)
16..... Tony Gonzalez, 1998-2013
14..... Terrell Owens, 1997-2010
13..... Hines Ward, 1999-2011 13..... Anquan Boldin, 2003-16

14..... Larry Fitzgerald, 2004-17 14.... Jason Witten, 2004-17

With his 50-plus catches in 2017, Witten is second among tight ends tied for third overall - with 14 seasons of 50-or-more catches:

### NFL Pass Catchers 50+ Catch Seasons (overall and consecutive)

16...... Tony Gonzalez, 1998-2013 15...... Anquan Boldin, 2003-16

14.... Larry Fitzgerald, 2004-17

14... Jason Witten, 2004-17

• With his 60-plus catches in 2016, Witten is second among tight ends third overall - with 13 season of 60-or-more catches:

NFL Pass Catchers 60+ Catch Seasons Player Overall Consecutive Jerry Rice Toný Gonzalez.....15 15

Jason Witten... 13 13
With his 70-plus catches in 2015, second among tight ends in NFL history with nine career. He is also the second tight end with seven consecutive seasons of 70-or-more catches:

Tight Ends Career 70+ Catch Seasons
Player Consecutive Total Tony Gonzalez .....9 12

With 94 receptions in 2009 and 2010, 81 receptions in 2008, 96 in 2007 and 87 in 2004, became just the third player in club history to record at least 80 catches in a season. Witten's 87 in 2004 marked just the fifth time a Cowboy had at least 80 catches in a season.

Cowboys Single-Season Reception Record

111 – Michael Irvin, 1995

92 – Dez Bryant, 2012

110 – Jason Witten, 2012

88 – Michael Irvin, 19 88 – Michael Irvin, 1993 96 – Jason Witten, 2007 87 - Jason Witten, 2004 94 -- Jason Witten, 2009 85 - Terrell Owens, 2006 94 – Jason Witten, 2010 81 - Terrell Owens, 2007 93 – Michael Irvin, 1991 93 – Dez Bryant, 2013 81 -- Jason Witten, 2008 80 - Raghib Ismail, 1999

Recorded his fourth career 90-plus catch season in 2012, with 92, marking the most 90-plus catch seasons in team history with four. His four are also tied for sixth all-time in NFL history.

• His 18 receptions against NY Giants (10/28/12) established a single-game team record for receptions:

13 Jason Witten, vs. Chicago, 10/1/12
13 Dez Bryant, at Baltimore, 10/14/12
12 Jason Witten, vs. Philadelphia, 12/29/13\*
Tied with four others - Irvin, two times (93 and 96), E. Smith (92) and D. Bryant (2012)

• His nine touchdown receptions in 2010 are tied for the most among

club tight ends in a season:

Cowboys Tight End Touchdown Leaders - season

Billy Joe Dupree, 1978 Jason Witten, 2010 Jason Witten, 2013 Billy Joe Dupree, 1980 David LaFleur, 1999 Jason Witten, 2007

Reached 800 receiving yards vs Philadelphia (12/29/13) to record his eighth season with 800-yards-or-more is second all-time among tight ends. He now has seven consecutive seasons, tied with Tony Gonzalez.

800-plus yard seasons by a Tight End

'iayer	iota
<b>Tayer</b> ony Gonzalez	11
lason Witten	8
Shannon Sharpe	6
Antonio Gates'	5

 Among all-time club pass catchers, Witten's eight 800-yard seasons and his seven consecutive are good for second

800-plus yard seasons -Dallas Cowboys Player Total Consecut Consecutive Michael Irvin.....11 8 (1991-98) 7 (2007-13) 4 (1978-81)

Reached 8,000 career receiving yards against Chicago (10/1/12) to become just the second Dallas Cowboy:

Dallas Cowboys 8,000-yard club

Michael Irvin (1988-99) Jason Witten (2003-12)

 Also joined the following NFL tight ends to reach 8,000 career receiving yards:

NFL Tight End 8,000-yard club 1. Tony Gonzalez (1997-12)...... 13,603 2. Shannon Sharpe (1990-03).. 10,060 3. Jason Witten (2003-12)............ 8,097

 Witten reached 8,000 yards in 147 games, the fastest among league tight ends:

NFL Tight End 8,000-yard club by games 1. Jason Witten (2003-12).......147 2. Tony Gonzalez (1997-12)......149

Reached 9,000 career receiving yards against N.Y. Giants (9/8/13) to become just the second Dallas Cowboy:
 Dallas Cowboys 9,000-yard club

1. Michael Irvin (1988-99)...11,904
2. Jason Witten (2003-14).....9,018

• Also joined the following NFL tight ends to reach 9,000 career receiving yards:

NFL Tight End 9,000-yard club 1. Tony Gonzalez (1997-13)

league tight ends

NFL Tight End 9,000-yard club by games
1. Jason Witten (2003-13)....... 160
2. Tony Gonzalez (1997-12)....... 163

3. Shannon Sharpe (1990-03) ... 183

Reached 10,000 career receiving yards against Houston (10/5/14) to become just the second Dallas Cowboy to 10,000 yards.

Jason Witten, cont.
Jason Witten, cont.  Joined the following NFL tight ends to reach 10,000 receiving yards:  NFL Tight End 10,000-yard club  Tony Gonzalez (1997-13)15,127  2. Jason Witten (2003-17)12,392  3. Shannon Sharpe (1990-03)10,060  Witten reached 10,000 yards in 180 games, the second-fastest among league tight ends:  NET Tight End 10,000-yard club by games
NFL light End 10,000-yard club
1. IONY GONZAIEZ (1997-13)
2. Jason Willen (2003-17)12,392
3. Shallifull Shalpe (1990-03) 10,000
among loague tight ender
NFL Tight End 10,000-yard club by games
1. Tony Gonzalez (1997-12)177
2. Jason Witten (2003-14) 180
3 Shannon Sharne (1990-03) 203
• Has the club tight end record with 21 career 100-vard receiving games.
Career 100-vard Receiving Games By Dallas Tight End
3. Shannon Sharpe (1990-03) 203 • Has the club tight end record with 21 career 100-yard receiving games.  Career 100-yard Receiving Games By Dallas Tight End  1. Jason Witten 21 (2003-17)
2. Doug Cosbie4 (1979-88)
Jay Ňovacek4 (1990-96)  • First in club record books with 12,392 career receiving yards and
<ul> <li>First in club record books with 12,392 career receiving yards and</li> </ul>
tops among Dallas tight ends.
All Time Cowboys Receiving Yards List
1. Jason Witten 12,392 (2003-17)
2. Michael Irvin11,904 (1988-99)
3. Tony Hill
4. Drew Pearson
5. Dez Bryant
passing Irvin at Atlanta $(11/4/12)$ .
All-Time Cowboys Receptions List
1. Jason Witten1,145 (2003-17)
2. Michael Irvin750 (1988-99)
3. Dez Bryant525 (2010-17)
4. Drew Pearson489 (1973-83)
Third on the club's all-time touchdown recentions list with 68
All-time Cowboys Touchdown Receptions List
1. Dez Bryant
2. Bob Hayes/1 (1965-74)
2. Bob Háyes71 (1965-74) <b>3. Jason Witten 68 (2003-17)</b>
4. Michael Irvin65 (1988-99)
5. Tony Hill51 (1977-86)

25 Xavier Woods, S									
Last Wash	Solo	Tackles Asst –			ks/ ds	Tkl/ Loss	QB Prs	PBU	FF-FR
Last Week 2017		3 – 13 –	6 38			1(-2)	4	4	0-1
Interceptions Fumble Recoveries No. Yds. Avg. Lg TD No. Yds. Avg. Lg									
Last Week		7	7.0	-y 7	0	140.	ıus.	Avy.	Ly ID
2017		7	7.0	7	Ő	1	6	6.0	6 0
			Sp	ecial	Teams				
		lo - Ass	t – '	Tot	FF	FR	BP	BFG	BXP
Last Week 2017		 2 - 0	_	2		1			

vs. N.Y. Giants (9/10) Made his NFL debut on special teams.
at Denver (9/17) Had his first career stat - an assisted tackle.
at Arizona (9/25) Posted three tackles with one pass breakup.
vs. L.A. Rams (10/1) Had a pair of tackles and a breakup.
vs. Green Bay (10/8) Logged one tackle.
at San Francisco (10/22) Had one pressure and his first career special teams stats - a tackle and a fumble recovery.
at Washington (10/29) Had four tackles on defense and one stop on special teams

on special teams.

vs. Kansas City (11/5) Added two tackles and a breakup.

at Atlanta (11/12) Notched four tackles and had his first career in-

vs. Philadelphia (11/19) Had his first career start with Jeff Heath (concussion) inactive and notched five tackles.
vs. L.A. Chargers (11/23) Added two tackles.
vs. Washington (11/30) Had four tackles along with a pair of quarterback burging

terback hurries.

at N.Y. Giants (12/10) Had four tackles, his first career for lost yardage, one pressure and a breakup.

at Oakland (12/17) Had a season-high six tackles.

• Drafted in the sixth round (191st overall) by Dallas in 2016.

• Had 14 career picks while at Louisiana Tech. Added 277 tackles, 18 breakups, six forced fumbles, starting 51-of-53 games.

