## Indianapolis Colts vs. Baltimore Ravens

-11) Week 16 — Saturday, Dec. 23, 2017 (8-6) 4:30 p.m. ET — M&T Bank Stadium (71,008)

#### JUST THE FACTS

- Remaining in the thick of the AFC's playoff race, the Baltimore Ravens (8-6) host the Indianapolis Colts (3-11) in what is the first of two home games to close out the regular season. Winners in five of the past seven games (and four of the last five), Baltimore will clinch a seventh postseason appearance in the past 10 years with victories this Saturday and on Dec. 31 vs. the Cincinnati Bengals.
- The Ravens have won two of their past three games vs. Indianapolis, however, the Colts lead the all-time series, 8-3. (Indy also leads the postseason series by a 2-1 mark.) The Colts and Ravens last battled in 2014, when Indy emerged with a 20-13 win at Lucas Oil Stadium.
- Last Sunday at Cleveland, the Ravens prevailed with a 27-10 victory on the heels of another dominant defensive performance and the standout play of **QB Joe Flacco**. Baltimore forced 4 turnovers (2 INTs & 2 fumbles) including a FR-TD by **DT Brandon Williams** off an **OLB Za'Darius Smith** strip-sack while Flacco passed for a season-high 288 yards and 1 TD (he also rushed for another score). **WR Mike Wallace** produced a game-high 89 receiving yards on 6 catches, while **RB Javorius "Buck" Allen** rushed for 70 yards on 13 carries (5.4 ypc). The Ravens did not turn the ball over, finishing +4 and adding to their NFL-best +17 turnover differential this season.
- The Ravens have earned a playoff berth in six of the past nine full seasons. Since **John Harbaugh**'s arrival in 2008, Baltimore has posted the NFL's fourth-most total victories (103), won the league's second-most playoff games (10), advanced to three AFC Championship contests, and in 2012, captured the World Championship in SB XLVII.

#### WEEKLY SCHEDULE =

| Tues. Dec. 19: | 3:30 p.m | Practice / | / Media Viewing |
|----------------|----------|------------|-----------------|
|----------------|----------|------------|-----------------|

5 p.m..... Players at Podium & Open Locker Room

Wed. Dec. 20: 12:40 p.m...... Three Coordinators at Podium

1:55 p.m.... Practice / Media Viewing

3:40 p.m..... Open Locker Room

Thur. Dec. 21: 11:15 a.m...... Practice / Media Viewing

12:45 p.m...... Coach Harbaugh & Open Locker Room

#### TUESDAY CONFERENCE CALLS

**Colts**: Chuck Pagano at 12:15 p.m. ET **Ravens**: John Harbaugh at 5 p.m. ET

#### CALLING THE ACTION

#### Television: NFL Network & CBS/WJZ Ch. 13 (Baltimore)

- Greg Gumbel (PBP) Trent Green (analyst) Jamie Erdahl (sideline)
- Ken Mack (producer) Suzanne Smith (director)

#### **National Radio: Westwood One Sports**

- Scott Graham (PBP) - Mike Mayock (analyst) - Scott Kaplan (sideline)

#### Local Radio: WBAL (1090 AM) & 98Rock (97.9 FM)

- Gerry Sandusky (PBP) - Stan White / Jarret Johnson (analysts)

#### **COACH HARBAUGH SAYS**

JOHN HARBAUGH ON BATTLING THROUGH EARLY INJURIES & ADVERSITY THIS SEASON:

"I appreciate the character and resilience of our team – the mental toughness, the focus, the ability to get right at the task at hand and push aside the stuff that is not important. They understand what is important and deal with adversity when it happens. [Injuries are] all around the league. Every team deals with it to one degree or another. We dealt with it quite a bit early and then in the middle of the season. Our guys handled it, and they kept fighting through it."

#### INJURY UPDATE

Starters on IR include Pro Bowl RG Marshal Yanda (ankle), CB Jimmy Smith (Achilles), LG Alex Lewis (shoulder), DE Brent Urban (foot) and CB Tavon Young (knee). Last Sunday at Cleveland, WR Jeremy Maclin (knee) and DT Carl Davis (shoulder) left the game and did not return.

#### NOTE THE QUOTE

#### NFL NETWORK'S KYLE BRANDT ON RB ALEX COLLINS:

"This guy is coming up everywhere. He is one of the angriest runners of 2017. He runs angry, he doesn't give up on runs, and then when he gets to the end zone, he has so much fun. It is two-face – the fun and the anger. He came out of nowhere, and he has been one of the stories of the NFL."

**Note:** Collins' 844 rushing yards rank 10th in the NFL (seventh in the AFC), while his 4.85 rushing average stands fifth among all NFL RBs.

#### WHAT'S GOING ON?



## 2017 RAVENS INFORMATION

#### 2017 SCHEDULE & RESULTS (8-6)

| Date     |              | Opponent                | Result/Time            |
|----------|--------------|-------------------------|------------------------|
| Sun.     | Sept. 10     | at Cincinnati Bengals   | W 20-0                 |
| Sun.     | Sept. 17     | CLEVELAND BROWNS        | W 24-10                |
| Sun.     | Sept. 24     | at Jacksonville Jaguars | L 7-44                 |
| Sun.     | Oct. 1       | PITTSBURGH STEELERS     | L 9-26                 |
| Sun.     | Oct. 8       | at Oakland Raiders      | W 30-17                |
| Sun.     | Oct. 15      | CHICAGO BEARS           | L 24-27 (OT)           |
| Sun.     | Oct. 22      | at Minnesota Vikings    | L 16-24                |
| Thurs.   | Oct. 26      | MIAMI DOLPHINS          | W 40-0                 |
| Sun.     | Nov. 5       | at Tennessee Titans     | L 20-23                |
| Sun.     | Nov. 12      | BYE                     |                        |
| Sun.     | Nov. 19      | at Green Bay Packers    | W 23-0                 |
| Mon.     | Nov. 27      | HOUSTON TEXANS          | W 23-16                |
| Sun.     | Dec. 3       | DETROIT LIONS           | W 44-20                |
| Sun.     | Dec. 10      | at Pittsburgh Steelers  | L 38-39                |
| Sun.     | Dec. 17      | at Cleveland Browns     | W 27-10                |
| Sat.     | Dec. 23      | INDIANAPOLIS COLTS      | 4:30 p.m. (NFLN)       |
| Sun.     | Dec. 31*     | CINCINNATI BENGALS      | 1:00 p.m.              |
| *Flexibl | e Scheduling | Games Home Games in C   | CAPS All Times Eastern |

#### SPOTLIGHT: QB JOE FLACCO



Ht: 6-6 Wt: 245 Exp. (NFL/Ravens): 10/10 College: Delaware Hometown: Audubon, NJ

What's the best advice you've been given? "To be confident in who you are and believe that you're the best. It goes a long way – not only in sports. Especially with what we do, competing against the best every day, if you don't believe that, then you're not going

to give yourself a fighting chance."

What do you enjoy most about your hometown? "I'm very biased towards it, but it's a very old, tight-knit community. My town is a square-mile. I walked to high school until halfway through my junior year, then my buddy got a car. When I grew up, we would just ride our bikes to each other's houses, knock on the door, and went out and played until our parents called us back in. I just loved how small and how easy it was to be a kid."

If you had to create a Mount Rushmore of quarterbacks, who would you enshrine? "Joe Montana, Dan Marino, Johnny Unitas."

Have you ever been mistaken for someone else? "When the Olympics were on, guys in the building would joke around saying that I looked like Michael Phelps. When me and [former Ravens tight end] Dennis [Pitta] go out together, people think we're brothers."

Who is the best player you've ever competed against? "I didn't necessarily compete against him, because he was on offense, but the fact that I got to grow up watching him — and eventually got to play against him — was Brett Favre. I was able to play against him when he was with the Minnesota Vikings. We played a really good game against each other, but it would definitely be him."

What is one thing you're bad at but wish you were good at? "Singing or dancing. I know I can't sing — I don't really know if I can dance, but I definitely will never try. I wouldn't take singing lessons from [Justin] Tucker, because he would make fun of me the whole time."

What hobbies do you enjoy? "Really, just other sports. It's what I grew up doing, and a lot of my life revolves around that. At this point, it's really just golf, and being a husband and a father. That takes up most of my time these days. For golf, me and some teammates get to play together when we're here for a couple months in the offseason."

What do you enjoy about your involvement with Special Olympics? "I've been doing it since I was a rookie. It's great to be around the athletes; they have a great outlook. It's very rewarding. The great thing about the athletes is they wear their emotions on their sleeve and are very honest. You get a genuine reaction from them, and I like that."

#### **TOPS IN TURNOVER MARGIN**

The Ravens have produced the NFL's No. 1 turnover differential (+17) in 2017. Baltimore has also registered the league's most takeaways (33), including 15 over the past five games.

## 2017 TURNOVER DIFFERENTIAL 2017 TURNOVERS FORCED 1. Baltimore.....+17 1. Baltimore.....33 2. Jacksonville.....+15 2. Jacksonville.....31 3. Kansas City.....+12 3. Detroit......27

#### STOP & SCORE

Over the past seven games (since Week 8), when the Ravens have posted a 5-2 record, Baltimore ranks No. 3 in the NFL in points per game (30.7). Additionally, the Ravens' points differential (+107) stands No. 1 in the league during this span.

### POINTS DIFFERENTIAL (Since Week 8 / Past 7 Games)

| 1. Baltimore     | +107 |
|------------------|------|
| 2. Philadelphia  | +106 |
| 3. Jax., LAR, NE | +92  |

### MOST POINTS PER GAME (Since Week 8 / Past 7 Games)

| 1. Philadelphia     | 34.1  |
|---------------------|-------|
| 2. Los Angeles Rams | 32.3  |
| 3. Baltimore        | .30.7 |

#### **KOCH DOMINATES**

No punter this season has been more successful at pinning opponents deep in their own territory than **P Sam Koch**.

| PUNTS INSIDE 20    | PUNTS INSIDE 10     | PUNTS INSIDE 5    |
|--------------------|---------------------|-------------------|
|                    | 1. Sam Koch 16      |                   |
|                    | 2. Marquette King13 |                   |
| 3. Three Players29 | Andy Lee 13         | Britton Colquitt5 |

#### NUMBERS TO RAVE ABOUT

2

Turnovers by the Ravens in their past five games (4-1 record), tying (Carolina) for the NFL's fewest since Week 11. Baltimore has only given the ball away 16 times this year and is on pace to produce the second-fewest turnovers (18) in a season under **John Harbaugh** (record is 16 in 2012 Super Bowl campaign).



INTs for **S Eric Weddle** this season, tying (Tennessee's Kevin Byard) for the most among NFL safeties. Among all defenders, Weddle's 6 thefts tie for second in the league.

#### 22

An NFL-high interceptions by the Ravens' defense this season. Baltimore has also posted a league-best 385 INT return yards and returned 3 picks for TDs (tied, Det. & LAR, for most in NFL).

#### 70.4

Defensive passer rating for Baltimore, ranking No. 2 in the NFL. (Jaguars are first with a 65.2 mark.)

**Teams** 

Pittsburgh

**Baltimore** 

Cincinnati

Cleveland

| 2017 AFC NORTH STANDINGS |    |   |             |      |             |      |         |   |
|--------------------------|----|---|-------------|------|-------------|------|---------|---|
| <u>W</u>                 | L  | Ι | <u>Home</u> | Road | <u>Div.</u> | Con. | PF PA   | 1 |
| 11                       | 3  | 0 | 5-2         | 6-1  | 5-0         | 8-2  | 344 278 | 3 |
| 8                        | 6  | 0 | 4-2         | 4-4  | 3-2         | 6-4  | 345 256 | 6 |
| 5                        | 9  | 0 | 3-4         | 2-5  | 2-3         | 5-6  | 233 305 | 5 |
| 0                        | 14 | 0 | 0-8         | 0-6  | 0-5         | 0-11 | 207 362 | 2 |

## 3 0 -

### **QUOTH THE RAVENS**

#### OLB TERRELL SUGGS ON THE RAVENS' MINDSET HEADING INTO THE FINAL TWO GAMES:

"We kind of have to wear blinders. You have to run your own race. We can't be worried about what everybody else is doing. You have to take care of your own business.

You take care of your own business, then you can see where you're at."

#### DT Brandon Williams on battling to reach the playoffs:

"It's on our mind, and it's definitely our goal. But at the same time, it's week-to-week, it's day-to-day, it's practice-to-practice. We have to get there first. We can't start talking about it and then just forget about everything else. We have two games to go, and we have to give it everything we've got. We're ready for these games, and it's a two-game season."

### The Baltimore Sun's Childs Walker on QB Joe Flacco, who has 5 TDs, 1 INT and 275.3 passing YPG in the last three games:

"Don't look now, but quarterback Joe Flacco has played much better since the bye week. We spent so much of the early part of the season lamenting Flacco's decline that perhaps we haven't recognized his low-key renaissance since the bye week. Not that he's making anyone forget the [2012] playoffs, but he's cut way back on the crippling mistakes while increasing his yardage totals to respectable levels."

#### ESPN.com's Jamison Hensley on the Ravens' defense:

"The reason many teams don't want to see the Baltimore Ravens in the postseason is because of their defense. It's far from the most suffocating defense in the NFL, but it's the NFL's best big-play one, which makes the Ravens dangerous if they can make the playoffs."

### RB Alex Collins on his mindset when Seattle released him following training camp this season:

"I'm just a really passionate person, and I put my all into it. I like to consider myself a hardnosed worker, not complain about much. I just put my head down, and I work hard. Whatever it is I'm told to do, I try to do that and more. I didn't change anything up, actually, when I got here. I stuck with the same routine that I've had since high school, since college, to get my mindset right. That's just a right place, right time, kind of thing. It was about coming here, just sticking with it, sticking with what I believe in, just working hard and facing adversity. You have to persevere through some things. A lot of people's roads to getting to where they want to be in their careers aren't easy. Everybody has to face a little bit of adversity - especially when you're passionate about something or you want to be great at something. You go back to what you know and what you believe in to get yourself through it. That's what I did."

### CB Brandon Carr on rookie first-round draft pick CB Marlon Humphrey stepping into a starting role:

"He's going to be a dog in this league. He's fast, big, physical, strong. He has passion for the game. He's going to be awesome."

### S Eric Weddle on S Tony Jefferson, who signed with Baltimore this past offseason:

"I love his personality, ambition, how sincere he is and that he's not a guy who thinks he's arrived – he's very willing to learn. He's confident and exudes that energy to everyone. When he got here, we instantly clicked. He's the little brother I never had. I see so much potential in him."

#### **OLB Terrell Suggs on the Ravens' special teams:**

"Sam [Koch] is the best punter in the league, but we've always known that. He can put the ball wherever we need him to, and our special teams coach, Jerry [Rosburg], he's making sure that our three phases, our kicker and our punter, stay the best in the league. Our [special] teams have been playing phenomenal. Everyone knows when you go on a run, your special teams is key. It's good to have Sam and [kicker] Justin [Tucker] on your team."

### Steelers QB Ben Roethlisberger on his friend, S Eric Weddle, who leads the Ravens with 6 INTs:

"He has really come along in the second half of the season. He is really making more and more plays. I like to make fun of him, because obviously, he makes all the interceptions and stuff, but now he is starting to get sacks, too. You really have to know where he is all the time. I have played against another safety there in Baltimore for many years in Ed Reed that was a lot the same way, all over the football field."

### TE Benjamin Watson on what he learned about the Ravens organization upon signing in 2016:

"This organization has a lot of fun. It is really loose here. Guys who came from here would tell me how the culture is and how this organization lets you be yourself. Being in here, it really is about players' personalities. Guys are able to be themselves, and that is something that coach [John] Harbaugh loves. He encourages guys to play with their personalities, too. If you are a guy that likes to talk – talk. If you are a guy that likes to joke – joke. It allows guys to play loose, and it allows guys to play to their fullest potential."

### LB C.J. Mosley on individual accomplishments and working to establish himself as the next great Ravens MLB:

"I pride myself in being the inside linebacker and one of the captains on this team and on this defense. At the end of the day, you want to be known as one of the best linebackers in the league, but I am not really a big individual guy. As long as the team is winning, as long as the defense is doing good, I am happy with that."

## 3 0 5

### RAVENS / OPPONENT INFORMATION

| 2017 RANKINGS       |              |             |              |             |  |  |  |
|---------------------|--------------|-------------|--------------|-------------|--|--|--|
| DEFENSE             |              |             |              |             |  |  |  |
|                     | RavensColts  |             |              |             |  |  |  |
| <u>Category</u>     | <u>Stats</u> | <u>Rank</u> | <u>Stats</u> | <u>Rank</u> |  |  |  |
| Total Defense       | 324.7        | 10          | 381.5        | 30          |  |  |  |
| Rush Defense        | 110.1        | 14          | 124.4        | 29          |  |  |  |
| Pass Defense        | 214.6        | 9           | 257.1        | 30          |  |  |  |
| Points Per Game     | 18.3         | 4           | 26.3         | 31          |  |  |  |
| 3rd-Down Def. %     | 37.1         | 10          | 44.8         | 31          |  |  |  |
| 4th-Down Def. %     | 30.8         | 7           | 46.2         | 17          |  |  |  |
| Red Zone Def. (TD%) | 50.0         | 10t         | 52.2         | 13t         |  |  |  |

| OFFENSE             |              |             |              |             |  |
|---------------------|--------------|-------------|--------------|-------------|--|
|                     | Rav          | ens         | Colts        |             |  |
| <u>Category</u>     | <u>Stats</u> | <u>Rank</u> | <u>Stats</u> | <u>Rank</u> |  |
| Total Offense       | 303.6        | 27          | 286.2        | 31          |  |
| Rush Offense        | 116.8        | 12          | 101.6        | 22          |  |
| Pass Offense        | 186.9        | 29          | 184.6        | 30          |  |
| Points Per Game     | 24.6         | 8           | 16.1         | 31          |  |
| 3rd-Down Off. %     | 33.9         | 28          | 37.6         | 20          |  |
| 4th-Down Off. %     | 61.5         | 5           | 46.7         | 16          |  |
| Red Zone Off. (TD%) | 56.8         | 16          | 39.4         | 31          |  |
|                     |              |             |              |             |  |

| TEAM           |              |             |              |             |  |  |
|----------------|--------------|-------------|--------------|-------------|--|--|
|                | RavensColts  |             |              |             |  |  |
| Category       | <u>Stats</u> | <u>Rank</u> | <u>Stats</u> | <u>Rank</u> |  |  |
| Turnover Ratio | +17          | 1           | +4           | 10t         |  |  |
| Penalties      | 81           | 4           | 86           | 9t          |  |  |
| Penalty Yards  | 677          | 4           | 740          | 7           |  |  |

#### **SERIES HISTORY**

- Regular Season Series: Colts lead, 8-3.
- In Baltimore: Ravens are 3-3 In Indianapolis: Ravens are 0-5.
- Postseason: Colts lead series, 2-1.

| <u>Date</u>      | <b>Location</b> | <u>Result</u>        | <b>Attendance</b> |
|------------------|-----------------|----------------------|-------------------|
| 10-13-96         | Indianapolis    | Colts, 26-21         | 56,978            |
| 11-29-98         | Baltimore       | Ravens, 38-31        | 68,898            |
| 12-02-01         | Baltimore       | Ravens, 39-27        | 69,382            |
| 10-13-02         | Indianapolis    | Colts, 22-20         | 56,174            |
| 12-09-04         | Indianapolis    | Colts, 20-10         | 57,240            |
| 09-11-05         | Baltimore       | Colts, 24-7          | 70,501            |
| 01-13-07*        | Baltimore       | Colts, 15-6          | 71,162            |
| 12-09-07         | Baltimore       | Colts, 44-20         | 70,513            |
| 10-12-08         | Indianapolis    | Colts, 31-3          | 66,153            |
| 11-22-09         | Baltimore       | Colts, 17-15         | 71,320            |
| 01-16-10*        | Indianapolis    | Colts, 20-3          | 67,535            |
| 12-11-11         | Baltimore       | Ravens, 24-10        | 71,187            |
| 01-06-13^        | Baltimore       | Ravens, 24-9         | 71,379            |
| 10-05-14         | Indianapolis    | Colts, 20-13         | 65,258            |
| * Divisional Pla | yoff Games ^ Wi | ld Card Playoff Game |                   |

#### **DOWN THE STRETCH**

NFL'S BEST RECORDS IN NOV., DEC. & JAN. (John Harbaugh Era / Since 2008)

| <u>Rk.</u> | <u>Team</u>             | Record | Pct. |
|------------|-------------------------|--------|------|
| 1.         | New England Patriots    | 63-20  | .759 |
| 2.         | Pittsburgh Steelers     | 58-27  | .682 |
| 3.         | Indianapolis Colts      | 55-31  | .639 |
| 4.         | <b>Baltimore Ravens</b> | 55-32  | .632 |
| 5.         | Carolina Panthers       | 53-32  | .623 |

#### 2017 RAVENS-COLTS LEADERS

| ZUIT KAVENS-LULIS LEADERS                              |                   |  |  |  |  |
|--|-------------------|--|--|--|--|
| PASSIN Joe Flacco 2,701 (14 Ryan Mallett 56 (          | /12)              | (TDs/INTs) Jacoby Brissett 2,769 (11/7) Scott Tolzien 128 (0/2)                |  |  |  |
| Alex Collins 844 ( Javorius Allen 517 (                | (4.9)             | RDS (YPC)<br>Frank Gore 793 (3.6)<br>Marlon Mack                               |  |  |  |
| Mike Wallace 648 Jeremy Maclin 440 Benjamin Watson 421 | (43)<br>(40)      | DS (CATCHES)  T.Y. Hilton  |  |  |  |
|  | POIN.             | τς   |  |  |  |
| Justin Tucker  | . 121<br>36       | Adam Vinatieri91 Jacoby Brissett24 T.Y. Hilton24                               |  |  |  |
| INTER  | RCEPTION          | NS (YARDS)   |  |  |  |
| Eric Weddle 6 Brandon Carr 4 Jimmy Smith (IR) 3        | (85)<br>(57)      | Malik Hooker 3 (73)<br>Rashaan Melvin 3 (28)<br>Matthias Farley 2 (9)          |  |  |  |
| 9  | SACKS (Y          | ARDS)  |  |  |  |
| Terrell Suggs11 (-7<br>Matthew Judon 7 (               | 71.5)             | Jabaal Sheard 5.5 (-43)<br>John Simon (IR) 3 (-15)                             |  |  |  |
| Т  | ACKLES (          | SOLO)  |  |  |  |
| C.J. Mosley 121 Patrick Onwuasor 76 Tony Jefferson 68  | (86)<br>(54)      | Jon Bostic (IR) 97 (57)<br>Antonio Morrison 95 (55)<br>Matthias Farley 86 (52) |  |  |  |
| GROSS PUNTING (NET)                                    |                   |  |  |  |  |
| Sam Koch 45.4 (4                                       |                   | Rigoberto Sanchez 44.9 (42.5)  |  |  |  |
| FIE<br>Justin Tucker 29/32 (9                          | ELD GOAI<br>90.6) | L <u>S (PCT.)</u><br>Adam Vinatieri 24/27 (88.9)                               |  |  |  |
| <u>PUNT R</u>  | KETURN Y          | 'ARDS (AVG.)   |  |  |  |
| M. Campanaro 249 (1                                    |                   | Quan Bray 90 (5.3)   |  |  |  |
| <b>KICKOFF RETURN YARDS (AVG.)</b>                     |                   |  |  |  |  |
| KICKOFF  | KEIUKN            | TAKUS (AVG.)   |  |  |  |

#### 2017 TALE OF THE TAPE

Quan Bray......430 (23.9)

Bobby Rainey (NOR). .338 (30.7)

| Category               | <u>Ravens</u> | <u>Colts</u> |
|------------------------|---------------|--------------|
| Record                 | 8-6           | 3-11         |
| Current Streak         | Won 1         | Lost 5       |
| Points Scored          | 345           | 225          |
| TDs Scored             |               | 22           |
| Rushing TDs Scored     |               |              |
| Passing TDs Scored     | 16            | 11           |
| TDs on Returns         |               | 1            |
| Points Against         |               |              |
| TDs Allowed            | 27            | 41           |
| Rushing TDs Allowed    |               |              |
| Passing TDs Allowed    | 14            | 21           |
| TDs on Returns Allowed |               |              |
| Time of Poss. Avg      |               |              |
| KOR Avg. For           |               |              |
| KOR Avg. Against       |               | 18.8         |
| PR Avg. For            |               | 4.4          |
| PR Avg. Against        | 8.7           | 4.9          |
| Sacks                  | 38            | 23           |
| Sacks Allowed          |               | 53           |
| Interceptions          | 22            | 12           |
| Interceptions Thrown   | 12            | 9            |
| Own Fumbles Lost       | 4             | 6            |
| Opp. Fumbles Recovered | 11            | 7            |

## 3-0-

### RAVENS / OPPONENT INFORMATION

#### TOP RAVENS-COLTS CONNECTIONS

#### **PRO CONNECTIONS**

- The Colts franchise originated in Baltimore in 1946. After going defunct for two years (1951-52), the Dallas Texans relocated to Maryland and became the new Baltimore Colts. The franchise remained in Baltimore until 1984, when it moved to Indianapolis.
- Colts head coach **Chuck Pagano** spent four seasons (2008-11) in Baltimore before joining Indy in 2012. Pagano was the Ravens' secondary coach from 2008-10 and defensive coordinator in 2011.
- Colts defensive coordinator **Ted Monachino** spent six seasons (2010-15) in Baltimore working with linebackers before joining Indianapolis as defensive coordinator in 2016. Additionally, Colts tight ends coach **Jim Hostler** served as the Ravens' WRs coach from 2008-13.
- Colts **LB John Simon** (IR) was selected by the Ravens in the fourth round of the 2013 NFL Draft, playing in seven games for Baltimore during the 2013 season.
- Colts **WR Kamar Aiken** played with the Ravens from 2014-16, emerging as Baltimore's leading receiver in 2015 (944 yards).
- Colts **CB Rashaan Melvin** played in the Ravens' secondary for parts of 2014 and 2015.
- Colts **C Anthony Fabiano** signed with the Ravens as a RFA in 2016, when he spent training camp in Baltimore.
- Colts practice squad **S Ronald Martin** spent Weeks 2-5 on the Ravens' 2017 practice squad. ... Ravens practice squad **LB Darnell Sankey** played in six games with the Colts earlier this season.
- Colts director of college scouting **T.J. McCreight** worked in the Ravens' personnel department from 1997-2004, serving as an East Coast area scout (1997-2002) and national scout (2003-04).

#### **COLLEGE CONNECTIONS**

- Ravens head coach **John Harbaugh** served as Indiana University's defensive backs coach/special teams coordinator in 1997. Also, Baltimore defensive line coach **Joe Cullen** served as the Hoosiers' defensive line coach (2002-03) and defensive coordinator (2004).
- Several Baltimore coaches held positions at Notre Dame: special teams coordinator/associate HC Jerry Rosburg (cornerbacks/ special teams, 1999-2000); defensive coordinator Dean Pees (secondary, 1994); secondary coach Chris Hewitt (strength and conditioning assistant, 2003) and linebackers coach Don Martindale (defensive assistant, 1994-95).
- Ravens **T Ronnie Stanley** attended Notre Dame, where he played in 41 games and recorded 39-consecutive starts. Fellow teammate, practice squad **DE Kapron Lewis-Moore**, also played for the Irish.
- Colts assistant athletic trainer **Dave Walston** is a Maryland native and graduated from Salisbury State University. He previously served as head athletic trainer at Bowie State University (1988-90).

#### **HOMETOWN/HIGH SCHOOL CONNECTIONS**

- Ravens T James Hurst hails from Plainfield, IN.
- Ravens West area scout **David Blackburn** was born in Indianapolis and was a standout CB at Depauw University.
- Indianapolis CB Nate Hairston is from Frederick, MD.

#### **DECEMBER AT HOME**

- The Ravens have won four-consecutive December home games, outscoring opponents 129-69.
- In team history, Baltimore is 35-15 when playing at home in December. Under head coach **John Harbaugh**, the Ravens are 15-7 at home in the year's 12th month.

#### STANDOUTS VS. COLTS

#### Regular Season Games

#### QB JOE FLACCO

 Record
 Att.
 Cmp.
 Pct.
 Yds
 TDs
 INT
 Rate

 1-4
 142
 96
 67.6
 959
 2
 6
 73.7

• In his last game vs. Indy (2014), Flacco was 22-of-38 for 235 yards, 0 TDs and 1 INT. The Colts won, 20-13.

#### LB C.J. MOSLEY

<u>G</u> TT Solo <u>AS</u> INT **TDs** FF FR Sk-Yds PD 1 6 0 14 8 1-18 0 - 01

 Mosley's lone game against Indy came during a 2014 defeat (20-13), in which he tallied a career-high 14 tackles and 1 INT.

#### **OLB TERRELL SUGGS**

<u>Solo</u> PD <u>G</u> <u>TT</u> <u>AS</u> <u>INT</u> <u>TDs</u> <u>FF</u> <u>FR</u> Sk-Yds 6 23 18 5 0-0 3 0 3-12 0

• On 12/11/11, Suggs posted 3 sacks and 3 FFs in Baltimore's 24-10 win over the Colts in Baltimore. He added 10 tackles on the day.

#### **WR MIKE WALLACE**

| <u>G</u> | Rec. | <u>Yds</u> | Avg. | <u>LG</u> | <u>TDs</u> | <u>1st</u> | <u>25+</u> |
|----------|------|------------|------|-----------|------------|------------|------------|
| 2        | 14   | 259        | 18.5 | 81t       | 2          | 11         | 3          |

• Wallace has posted two-career 100-yard games against the Colts: 144 (5 catches) in 2011 and 115 (9 catches) in 2013. He also scored a TD in each of those games, including an 81-yard strike in 2011 (while playing for Pittsburgh).

#### S ERIC WEDDLE

**G TI Solo AS INT TDs FF FR Sk-Yds PD** 4 23 19 4 1-41 1 0 0 0 0-0 4

• While playing for San Diego in 2010, Weddle registered a 41-yard "pick-6" in the Chargers' 36-14 win over Indy. He also posted 8 tackles and 2 PD.

#### **WEEK 15 RECAP: RAVENS 27, BROWNS 10**

The Ravens continued their quest for a seventh playoff appearance in 10 years when they won an important game at Cleveland, 27-10. QB Joe Flacco scored a TD and threw for another, while the defense, which leads the NFL in takeaways (33), stole the ball from the Browns four times. The Ravens opened the game with a 13-play drive that ended with a 31-yard K Justin Tucker FG for a 3-0 lead. After Cleveland stopped the Ravens at the 1-yard line on a fourth down early in the second quarter, the Browns traveled 96 yards in 5 plays, starting with a 59-yard run by RB Isaiah Crowell. The drive ended with RB Duke Johnson Jr.'s 12-yard TD scamper. Trailing 7-3, the Ravens erupted for TDs on back-to-back possessions. The first score came at the end of a balanced 11-play series, directed by Flacco, who made the TD on a 2-yard QB draw. Johnson Jr. then fumbled on a hit from LB C.J. Mosley that was recovered by DB/LB Anthony Levine Sr. at the Browns' 45. Three plays later, Flacco hit TE Benjamin Watson with a 33-yard TD, giving the Ravens a 17-7 advantage. A 45-yard FG by K Zane Gonzalez made the score 17-10 at the half. Baltimore increased the lead to 24-10 in the third quarter on a defensive TD. OLB Za'Darius Smith strip-sacked QB DeShone Kizer in the end zone, and **DT Brandon Williams** pounced on the fumble and scooted along the ground a half-yard to score the first TD of his career. The Ravens' final points came on a 43-yard Tucker FG. For the game, the Ravens produced 376 yards to 266 for the Browns, who were held to 0 yards in the game's opening quarter. Flacco was 26-of-42 for 288 yards, including 6 each to WR Mike Wallace (89 yards) and RB Danny Woodhead (31). RB Javorius Allen added 70 vards on 13 carries. Kizer completed 20 of 37 for just 146 yards, with WR Josh Gordon catching 5 for 47 yards. WR Jeremy Maclin (knee) and **DT Carl Davis** (shoulder) left the game and did not return.

### RAVENS WINNING WAYS

#### **TOP FRANCHISES / SINCE 2000 :**

| WINNING SEASONS                      |
|--------------------------------------|
| 1. New England Patriots 17           |
| 2. Green Bay, Pittsburgh 14          |
| 4. Indianapolis Colts 13             |
| 5. Philadelphia Eagles 12            |
| <b>6. BAL.</b> , Den., Sea <b>11</b> |

| SUPER BOWL BERTHS         |
|---------------------------|
| 1. New England Patriots 7 |
| 2. New York Giants        |
| Pittsburgh Steelers 3     |
| Seattle Seahawks 3        |
| 5. BALTIMORE RAVENS 2     |
| Car., Den., Ind           |

| PLAYOFF BERTHS                |
|-------------------------------|
| 1. New England Patriots 15    |
| 2. Green Bay, Indianapolis 13 |
| 4. Pittsburgh Steelers12      |
| 5. Philadelphia, Seattle 11   |
| 7. BALTIMORE                  |
|                               |

| PLAYOFF GAMES              |
|----------------------------|
| 1. New England Patriots 34 |
| 2. Green Bay Packers 24    |
| Indianapolis Colts 24      |
| Pittsburgh Steelers 24     |
| 5. BALTIMORE, Seattle 23   |
|                            |

| CONF. TITLE GAMES          |
|----------------------------|
| 1. New England Patriots 11 |
| 2. Pittsburgh Steelers 6   |
| 3. Philadelphia Eagles 5   |
| 4. BALTIMORE RAVENS 4      |
| Green Bay Packers 4        |
| Indianapolis Colts 4       |

| PLAYOFF WINS                                |   |
|---|---|
|   |   |
| 1. New England Patriots 2                   | _ |
| 1. New Eligianu Patriots 2                  | ) |
| 2. Dayringone Dayring 1                     | - |
| 2. BALTIMORE RAVENS 1                       | 5 |
|   | _ |
| Pittsburgh Steelers 1                       | 5 |
| o .   |   |
| <ol><li>Seattle Seahawks 1</li></ol>        | 3 |
|   | _ |
| <ol><li>Green Bay, Indianapolis 1</li></ol> | 2 |
| J. dieen bay, indianapolis 1                | _ |
|   |   |
|   |   |

#### SUPER BOWL CHAMPIONS



LB Ray Lewis - 2000 Super Bowl XXXV MVP

In a magnificent effort showcasing thrilling performances by their defense, offense and special teams units, the Baltimore Ravens won Super Bowl XXXV with a 34-7 victory over the New York Giants. Allowing the Giants a meager 152 total net yards, New York's attack crossed midfield just twice, while Baltimore's "D" posted 4 INTs. LB Ray Lewis was named the game's MVP, capping an accolade-filled season in which he was also tabbed the NFL's Defensive Player of the Year.



Baltimore defeated San Francisco, 34-31, in Super Bowl XLVII, capturing the franchise's second World Championship. After an amazing firsthalf performance, the Ravens took a commanding 28-6 lead. But following a bizarre, 34-minute power outage that halted play, the 49ers stormed back into contention. Clinging to a 34-29 edge late in the game, the Ravens stood firm on a pivotal goal-line stand, jamming SF on four-straight plays inside the 7-yard line. QB Joe Flacco was named the game's MVP.

### **JOHN HARBAUGH ERA**

|  | 1.<br>2.<br>3. |
|--|----------------|
|  |                |
| NO.  |                |
| The state of the s | 1.             |

| QB Jo | oe Fla | icco - i | 2012 |
|-------|--------|----------|------|
| Super | Bow    | i XLVII  | MVP  |

### (SINCE 2008)

| PLAYOFF BERTHS           |
|--------------------------|
| 1. New England Patriots9 |
| 2. Green Bay Packers 8   |
| 3. Pittsburgh Steelers 7 |
| 4. BALTIMORE RAVENS 6    |
| Cincinnati Bengals 6     |
| Indianapolis Colts6      |
| Seattle Seahawks 6       |
|                          |

| TUTAL WINS                  |
|-----------------------------|
| 1. New England Patriots 132 |
| 2. Pittsburgh Steelers 112  |
| 3. Green Bay Packers 109    |
| 4. BALTIMORE RAVENS 103     |
| 5. New Orleans Saints 99    |
| 6. Denver Broncos 98        |
|                             |

| PLAYUFF WINS            |     |
|-------------------------|-----|
| 1. New England Patriots | 11  |
| 2. BALTIMORE RAVENS     | 10  |
| 3. Green Bay Packers    | . 9 |
| Seattle Seahawks        | . 9 |
| 5. Pittsburgh Steelers  | . 8 |
|                         |     |

| 1. New Englar   | nd Patri | ots | 17        |
|-----------------|----------|-----|-----------|
| 2. Green Bay F  | Packers  |     | 16        |
| 3. BALTIMORE    | RAVENS   | s   | <b>15</b> |
| 4. Seattle Seal | nawks .  |     | 14        |
| 5. Pittsburgh S | Steelers | 5   | 13        |
|                 |          |     |           |

**PLAYOFF GAMES** 

| AFC TITLE GAMES           |
|---------------------------|
| 1. New England Patriots 6 |
| 2. BALTIMORE RAVENS 3     |
| Pittsburgh Steelers 3     |
| 4. Denver Broncos         |
| Indianapolis Colts 2      |
| New York Jets             |
|                           |

| PLAYOFF ROAD WINS            |
|------------------------------|
| 1. BALTIMORE RAVENS 7        |
| 2. Green Bay Packers 5       |
| 3. New York Jets 4           |
| 4. San Francisco 49ers 3     |
| 5. NY Giants, Philadelphia 2 |
| Pittsburgh, Seattle 2        |
|                              |

| REG. SEASON WINS           |
|----------------------------|
| 1. New England Patriots 12 |
| 2. Pittsburgh Steelers 10- |
| 3. Green Bay Packers 10    |
| 4. Atlanta Falcons9        |
| New Orleans Saints 9       |
| 6. BALTIMORE RAVENS 9      |
| 7. Denver Broncos 9        |
|                            |

| <b>REG. SEASON HOME WINS</b> |   |
|------------------------------|---|
| New England Patriots         | ( |

| 2. Green Bay Packers   | 59   |
|------------------------|------|
| 3. BALTIMORE RAVENS    | . 58 |
| 4. Pittsburgh Steelers | 57   |
| 5. New Orleans Saints  | 54   |
| 6. Atlanta Falcons     | 53   |
| Minnesota, Seattle     | 53   |
|                        |      |

#### SUPER BOWL SUCCESS

The Baltimore Ravens are one of four franchises (New England, NY Giants and Pittsburgh) to win multiple Super Bowls since 2000.

#### **PLAYOFF PERFORMERS**

#### **PLAYOFF WINNING PERCENTAGE** (Since 1970 Merger)

| <u>Rk.</u> | <u>Team</u>                 | Record | Pct. |
|------------|-----------------------------|--------|------|
| 1.         | BALTIMORE RAVENS**          | 15-8   | .652 |
|            | New England Patriots****    | 31-18  | .633 |
| 3.         | New York Giants****         | 20-12  | .625 |
| 4.         | San Francisco 49ers****     | 30-19  | .612 |
| 5.         | Pittsburgh Steelers*****    | 36-23  | .610 |
| * 1        | Number of Super Rowl Titles |        |      |

## 3 0 5

### HEAD COACH JOHN HARBAUGH

#### ALL-TIME RAVENS COACHING RECORDS

John Harbaugh is the third head coach in Baltimore Ravens history. He is the franchise's all-time winningest coach (103 total victories), with Brian Billick (85) ranking second.

| <u>Coach</u>    | <u>Seasons</u> | Reg. Season | <u>Playoffs</u> | <u>Total</u> |
|-----------------|----------------|-------------|-----------------|--------------|
| John Harbaugh   | 2008-17        | 93-65       | 10-5            | 103-70       |
| Brian Billick   | 1999-2007      | 80-64       | 5-3             | 85-67        |
| Ted Marchibroda | 1996-98        | 16-31-1     | n/a             | 16-31-1      |

### RAVENS: 10TH NFL: 20TH

**SEASONS** 

#### HARBAUGH HEAD COACHING RECORDS (2008-17)

| • Overall Career Record 103-70 | • vs. Colts (playoffs)1-3 (1-1) |
|--------------------------------|---------------------------------|
| • Regular Season Record 93-65  | • vs. NFC 23-17                 |
| • at Home 58-20                | • Playoffs Record10-5           |
| • on Road                      | • Home Playoff Games 2-0        |
| • vs. AFC 70-48                | • Road Playoff Games 7-5        |
| • vs. AFC North 37-22          | • Super Bowl Record 1-0         |



#### RAVENS WINS UNDER HARBAUGH

Including playoffs (10-5), the Ravens are 103-70 since **John Harbaugh** became head coach in 2008, producing the NFL's fourth-most total victories. "Harbs" has led the Ravens to 93 regular season wins, ranking sixth most since 2008.

### TOTAL NFL WINS / INCLUDING PLAYOFFS (Since Harbaugh's 2008 Baltimore Arrival)

| <u>Rk.</u> | <u>Team</u>             | <b>Total Wins</b> |
|------------|-------------------------|-------------------|
| 1.         | New England Patriots    | 132               |
| 2.         | Pittsburgh Steelers     | 112               |
| 3.         | Green Bay Packers       | 109               |
| 4.         | <b>Baltimore Ravens</b> | 103               |
| 5.         | New Orleans Saints      | 99                |

#### HARBAUGH SEASON -BY-SEASON

| <u>Year</u> | Record | Playoffs (Result)                  |
|-------------|--------|------------------------------------|
| 2017        | 8-6    | TBD                                |
| 2016        | 8-8    | No Playoff Berth                   |
| 2015        | 5-11   | No Playoff Berth                   |
| 2014        | 10-6   | 1-1 (Advanced to Divisional Round) |
| 2013        | 8-8    | No Playoff Berth                   |
| 2012        | 10-6   | 4-0 (won Super Bowl XLVII)         |
| 2011        | 12-4   | 1-1 (Advanced to AFC Championship) |
| 2010        | 12-4   | 1-1 (Advanced to Divisional Round) |
| 2009        | 9-7    | 1-1 (Advanced to Divisional Round) |
| 2008        | 11-5   | 2-1 (Advanced to AFC Championship) |

#### HARBS IS HISTORICALLY GOOD

### MOST PLAYOFF WINS BY A COACH / FIRST NINE SEASONS (Since 1970 Merger)

| Coach (Team)              | <b>Playoff Wins</b> | <u>Seasons</u> |
|---------------------------|---------------------|----------------|
| Joe Gibbs (Was.)          | 11                  | 1981-89        |
| John Harbaugh (Bal.)      | 10                  | 2008-16        |
| George Seifert (SF, Car.) | 10                  | 1989-96, '99   |

#### THE HARBAUGH FILE

John Harbaugh has led the Ravens to a playoff berth in six (2008-12 & 2014) of his nine full seasons in Baltimore, and in 2012, captured the franchise's second Super Bowl title. Under his guidance, the Ravens have secured an appearance in three AFC Championships (2008, 2011 & 2012).

#### Here are several Harbaugh quick hits:

- The Ravens are one of seven teams with at least six playoff berths in the past nine seasons (2008-16): GB (8), NE (8), Bal. (6), Cin. (6), Ind. (6), Pit. (6) & Sea. (6).
- The Ravens' 10 playoff wins since 2008 rank second only to New England's 11.
- "Harbs" is the only head coach in NFL history to win a playoff game in each of his first four and five seasons.
- John and his brother, Jim (formerly of the 49ers), are the only head coaches to advance to three conference title games in the first five years as NFL bosses.
- Harbaugh is the only coach in NFL history to win a playoff game in six of the first seven seasons of a coaching career.
- In 2012, Harbaugh became the third coach (with Bill Cowher & Chuck Knox) since the 1970 merger to guide his team to the playoffs in each of his first five seasons.
- Harbaugh owns the second-most playoff wins (10, tied) by a coach in his first nine seasons (since the 1970 merger).
- With the Ravens' 2014 playoff berth, Harbaugh became one of eight coaches in NFL history to make the postseason in six of their first seven seasons coaching.
- For coaches to make the playoffs in at least six of their first nine years, "Harbs" is one of five active coaches to do so (Pete Carroll, Mike McCarthy, Andy Reid & Mike Tomlin).
- Harbaugh, Tom Landry (Dal.) and Tom Coughlin (Jax./NYG) own the most road playoff wins (7) by a HC in NFL history.



### HEAD COACH JOHN HARBAUGH

#### **ACTIVE HEAD COACH WINNING PERCENTAGE**

John Harbaugh owns the sixth-best winning percentage (.595) among active coaches, compiling a 103-70 record (including playoffs). For coaches who've coached a minimum of 90 games, Harbaugh's record is fifth best.

### ACTIVE HEAD COACHES / CAREER WINNING PERCENTAGE (Totals Include Regular Season and Playoff Games / Min. 50 Games)

| <u>Rk.</u> | <u>Coach</u>   | <u>Team</u> | <u>Seasons</u>      | Record    | Pct. |
|------------|----------------|-------------|---------------------|-----------|------|
| 1.         | Bill Belichick | Cle./NE     | 1991-95, 2000-17    | 274-128   | .682 |
| 2.         | Mike Tomlin    | Steelers    | 2007-17             | 122-66    | .649 |
| 3.         | Mike McCarthy  | Packers     | 2006-17             | 131-76-1  | .632 |
| 4.         | Bruce Arians   | Cardinals   | 2013-17             | 48-32     | .600 |
| 5.         | Sean Payton    | Saints      | 2006-17             | 110-74    | .598 |
| 6.         | John Harbaugh  | Ravens      | 2008-17             | 103-70    | .595 |
| 7.         | Andy Reid      | Phi./KC     | 1999-2017           | 192-132-1 | .592 |
| 8.         | Pete Carroll   | NYJ/NE/Sea. | '94, '97-99, '10-17 | 121-85-1  | .587 |

#### TRENDS UNDER HARBS

| On grass                              |
|---------------------------------------|
| Artificial turf                       |
| September22-11                        |
| October                               |
| November                              |
| December                              |
| January                               |
| Leading at halftime74-17              |
| Leading After 3 quarters82-15         |
| When scoring first69-20               |
| Positive or even turnover ratio74-26  |
| Scoring 20 or more points             |
| Scoring 30 or more points35-5         |
| Totaling 350 or more net yards 49-23  |
| Rushing for 150 or more yards 28-6    |
| Holding opp. under 250 net yards 32-6 |
| Holding opp. under 21 points76-14     |
| Holding opp. under 15 points56-6      |
|                                       |

#### POSTSEASON SUCCESS: ACTIVE COACHES

| PLAYOFFS WIN PERCENTAGE            |       |      | SUPER BOWL TITLES  |
|------------------------------------|-------|------|--------------------|
| Rk. Coach                          | Rec.  | Pct. | 1.Bill Belichick5  |
| <ol> <li>Bill Belichick</li> </ol> | 26-10 | .722 | 2. John Harbaugh 1 |
| 2. John Harbaugh                   | 10-5  | .667 | Pete Carroll 1     |
| Dan Quinn                          | 2-1   | .667 | Mike McCarthy 1    |
| 4. Sean Payton                     | 6-4   | .600 | Sean Payton1       |
| 5. Pete Carroll                    | 10-7  | .588 | Mike Tomlin1       |

#### HARBAUGH'S PATH TO THE NFL

| <u>Position</u>            | <u>Years</u>  |
|----------------------------|---|
| Head Coach                 | 2008-17   |
| Secondary                  | 2007  |
| Special Teams Coord.       | 1998-2006   |
| DBs/Special Teams Coord.   | 1997  |
| Assistant Head Coach       | 1995-96   |
| TEs/OLBs/RBs/Special Teams | 1989-94   |
| DBs/ST Coord./S&C Coach    | 1988  |
| Tight Ends                 | 1987  |
| Graduate Assistant         | 1984-86   |
|                            | Head Coach Secondary Special Teams Coord. DBs/Special Teams Coord. Assistant Head Coach TEs/OLBs/RBs/Special Teams DBs/ST Coord./S&C Coach Tight Ends |

### RAVENS UNDER HARBAUGH: SINCE 2008



AFC TITLE GAMES (2nd Most - tied, Pit.)



ROAD PLAYOFF WINS (NFL High)



PLAYOFF WINS (2nd Most, NE - 11)



WINS AT HOME (3rd Most)



TOTAL VICTORIES (4th Most)



"John is the best coach I know, the best I've ever come across or competed against. I'm envious of the grasp he has of the entire game. I think offensively and with quarterback play, I'm right there with him. But I've got a ways to go in terms of special teams and understanding defense the way he does. I'm half as good as John is, but I'm trying."

- Jim Harbaugh on his brother, John

### JERRY ROSBURG & SPECIAL TEAMS NOTES



#### ROSBURG LEADS RAVENS SPECIALISTS

SEASONS RAVENS: 10TH NFL: 17TH

Special teams coordinator/associate head coach **Jerry Rosburg** has guided a stellar special teams group since arriving in Baltimore in 2008. Below are several standout notes about the coach and his successful group of specialists:

#### SIX PRO BOWLERS

• Six Ravens have earned eight combined Pro Bowl honors while playing for Rosburg: ST Brendon Ayanbadejo (2008), K Billy Cundiff (2010), RS Jacoby Jones (2012), K Justin Tucker (2013 & 2016), LS Morgan Cox (2015 & 2016) and P Sam Koch (2015).

#### PRIME KICKER & PUNTER

• Two-time Pro Bowl **K Justin Tucker**, who Rosburg scouted and helped sign as a rookie free agent, owns the NFL's most FGs (197) since entering the NFL in 2012. With an 90.0% career success mark, "Tuck" is the most accurate kicker in league history (197-of-219 on FGAs). Earning his first Pro Bowl nod in 2015, **P Sam Koch**'s 46.7 gross average ranked No. 9 in the NFL that season, while his 42.9 net average was No. 2. In 2014, Koch posted the NFL's No. 3 gross (47.4) and No. 1 net (43.3) averages, both career highs and Ravens records.

#### RAVENS' BIG RETURNS

• Led by Pro Bowl RS Jacoby Jones in the 2012 Super Bowl season, Baltimore ranked first in the NFL in KOR average (27.3). Jones, who became the first player ever to record dual KORs of at least 105 yards in a career, tied for a league-leading 3 kick return TDs (2 KORs & 1 PR). He also tied an NFL record for longest KOR in a Super Bowl with his 108-yard KOR-TD. (In 2014's game at Pit., he added another 108-yarder to his resume, marking 4 total KOR-TDs over 100 yards in his career.)

#### 2017: RAVENS RETURN GAMES SOARS IN WEEK 6 VS. CHICAGO

• In Week 6 vs. Chicago, for the first time in franchise history, the Ravens returned a kickoff and punt return for a TD in the same game. RB Bobby Rainey Jr. posted a 96-yard KOR-TD, while **WR Michael Campanaro** registered a 77-yard PR-TD. The Ravens are the first NFL team to have KOR and PR touchdowns in the same game since 2013, when Detroit and Kansas City each accomplished the feat on 12/8/13.

#### BALTIMORE BLOCK PARTY

Since 2014, the Ravens have produced the NFL's third-most blocked kicks (12, tied, NE), including an NFL-high (tied) 4 in 2016.

### MOST BLOCKED KICKS (Since 2014)

| <u>Rk.</u> | <u>Team</u>   | <u>Block</u> |
|------------|---------------|--------------|
| 1.         | Philadelphia  | . 15         |
|            | Miami         |              |
| 3.         | Baltimore, NE | 12           |

### MOST BLOCKED KICKS (2016 Season)

| <u>Rk.</u> | <u>Team</u> | Blocks |
|------------|-------------|--------|
| 1.         | Baltimore   | 4      |
|            | Miami       | 4      |
| 3.         | Five Teams  | 3      |

#### RAVENS' 12 BLOCKS: BREAKDOWN (SINCE 2014)

| Total Blocks 12 | 1st Qtr 2 | When Losing 8       |
|-----------------|-----------|---------------------|
| FG Blocks 6     | 2nd Qtr 1 | When Winning 2      |
| PAT Blocks 3    | 3rd Qtr 3 | When Tied 2         |
| Punt Blocks 3   | 4th Qtr 6 | Record w/ Block 7-5 |



J. Tucker FGs Made NFL's Most Since '12



J. Tucker Points Scored NFL's Second Most Since 2012



J. Tucker Career FG % Best in NFL History





Ravens Total Kick Return TDs NFL's Second Most (tied, KC) Since 2011

#### FIVE STRAIGHT IN THE TOP 5

In the past five full seasons (2012-16), the Ravens' special teams units have consistently been acknowledged as one of the league's best. In the annual special teams report from senior NFL writer Rick Gosselin, Baltimore has ranked in the NFL's Top 5 for five-straight seasons. (Gosselin's report is recognized by NFL teams as a special teams measuring stick.)

#### RAVENS SPECIAL TEAMS RANKINGS IN RICK GOSSELIN'S ANNUAL REPORT (Past Five Full Seasons)

| <u>Season</u> | <u>Rankin</u> |
|---------------|---------------|
| 2016          | <br>5th       |
| 2015          | <br>1st       |
| 2014          | <br>5th       |
| 2013          | <br>5th       |
| 2012          | 2nd           |

No other NFL team has been in the Top 5 in each of the past five full seasons.

#### TOP KOR AVERAGE

Since 2008, when **Jerry Rosburg** became the Ravens' ST coordinator, Baltimore owns the NFL's No. 1 KOR average (25.3).

### NFL KICKOFF RETURN AVERAGE (Since 2008 / Rosburg's Baltimore Tenure)

| <u>Rk.</u> | <u>Team</u>             | <u>KOR</u> | <u>Yards</u> | Avg. | <b>Long</b> | <u>TDs</u> |
|------------|-------------------------|------------|--------------|------|-------------|------------|
| 1.         | <b>Baltimore Ravens</b> | 438        | 11,066       | 25.3 | 108t        | 7          |
| 2.         | Minnesota Vikings       | 496        | 12,176       | 24.5 | 109t        | 10         |
| 3.         | Atlanta Falcons         | 374        | 8,978        | 24.0 | 102t        | 1          |
| 4.         | New York Jets           | 493        | 11,708       | 23.7 | 107t        | 6          |
|            | Seattle Seahawks        | 455        | 10,767       | 23.7 | 105t        | 5          |

### **MARTY MORNHINWEG & OFFENSIVE NOTES**

#### MARTY MANS THE OFFENSE

Marty Mornhinweg was elevated to offensive coordinator on Oct. 10, 2016. A 23-year NFL coaching veteran, Mornhinweg, who joined Baltimore as QBs coach in 2015, is a former head coach of the Lions (2001-02). He has also served as offensive coordinator for the New York Jets (2013-14), Philadelphia Eagles (2004-12) and San Francisco 49ers (1997-2000).

#### FIVE PRO BOWLERS

• Throughout his NFL coaching career, five quarterbacks have earned Pro Bowl honors under Mornhinweg's direction: Michael Vick, Donovan McNabb, Steve Young, Jeff Garcia and Brett Favre.



#### RAVENS' BEST MARKS

With Marty Mornhinweg as a member of the Ravens' coaching staff (QBs coach in 2015 & O.C. for much of 2016), Baltimore tallied the Top 2 net passing yards seasons in team history. (The Ravens also posted the second-most net yards in team history in 2015.)

#### **RAVENS "O" OUTPUT / SINGLE-SEASON HISTORY**

| NET PASSING YARDS |              | TOTAL NET YARDS |              |
|-------------------|--------------|-----------------|--------------|
| <u>Year</u>       | <u>Yards</u> | <u>Year</u>     | <u>Yards</u> |
| 2015              | 4,271        | 2014            | 5,838        |
| 2016              | 4,100        | 2015            | 5,749        |
| 1996              | 3,978        | 1996            | 5,723        |

#### PRIME PROTECTION

Since 2014 (a 62-game span), Baltimore's 101 sacks permitted rank as the NFL's second fewest. The Ravens have allowed zero sacks in 15 games since 2014, a mark that stands as the NFL's third most.

#### **NFL'S FEWEST SACKS ALLOWED / SINCE 2014**

| <u>KK.</u> | <u>ieam</u>             | <u> Sacк</u> |
|------------|-------------------------|--------------|
| 1.         | Oakland Raiders         | 100          |
| 2.         | <b>Baltimore Ravens</b> | 101          |
| 3.         | New Orleans             | 106          |
|            |                         | _            |

#### **ZERO SACKS ALLOWED / GAMES / SINCE 2014**

| New York Giants    |
|--------------------|
| Oakland Raiders    |
| Baltimore Ravens 1 |
| Minnesota Vikings  |

**RB Alex Collins' YPC Rushing Average** (No. 5 in 2017 among RBs)

**Rushing Yards** by RB Alex Collins (NFL's 10th best)

**Points Per Game** by Ravens since Week 8 (No. 3 in NFL)



2017 Games w/ at **Least 135 Rushing Yards** (5-1 record)



**Rush Yards Per Game** by Ravens in 2017 (NFL's 12th best)



**Giveaways** by Ravens since Week 8 (NFL's fewest)

#### MARTY'S NFL COORDINATOR ROLES

#### 1997-2000: 49ers - Offensive Coordinator/QBs Coach

- During this span, SF offense ranked third in total net yards (364.6 ypg), including third in rushing (131.4 ypg) and fifth in passing (233.2 ypg).
- In 1999, the 49ers boasted the NFL's No. 1 rush offense (130.9 ypg).
- In 1998, SF offense ranked No. 1 in the NFL (425.0 ypg), including first in rushing (159.0 ypg) and second in passing (266.0 ypg).

#### 2004-12: Eagles - Offensive Coordinator/Asst. Head Coach

- Under Mornhinweg, 10 offensive players earned a total of 17 Pro Bowl honors. Philly set a then-franchise best with 6,386 total net yards in 2011.
- In his first season (2004) guiding the offense, Philadelphia advanced to Super Bowl XXXIX.

#### 2013-14: NY Jets - Offensive Coordinator

- Jets ranked third in the NFL rush offense (138.7 ypg) during this span.
- In 2014, helped guide a rushing attack that finished third in the NFL (142.5 ypg) behind RBs Chris Ivory and Chris Johnson.

#### 2016: Baltimore Ravens - Offensive Coordinator

• QB Joe Flacco threw for a franchise-record 4,317 yards.

#### TOP "O" UNDER HARBAUGH

The Ravens' Top 6 all-time single-game offensive outputs have come during the John Harbaugh/QB Joe Flacco Era, including a 496-yard performance vs. Miami with Marty Mornhinweg as O.C. in 2016.

#### **RAVENS TOP TOTAL NET YARDS** (Single-Game History)

| <u>Yards</u> | <u>Game/Date</u>  | <u>Results</u> |
|--------------|-------------------|----------------|
| 553          | 09/25/11 at STL   | W, 37-7        |
| 548          | 12/13/09 vs. Det. | W, 48-3        |
| 533          | 12/23/12 vs. NYG  | W, 33-14       |
| 503          | 09/23/12 vs. NE   | W, 31-30       |
| 501          | 09/13/09 vs. KC   | W, 38-24       |
| 496          | 12/04/16 vs. Mia. | W. 38-6        |

#### **BALTIMORE RAVENS** MOST TOTAL YARDS (Since 2012 / Past Six Years)

| - | 12/23/12 vs. NYG | 533 |
|---|------------------|-----|
| ( | 09/23/12 vs. NE  | 503 |
| 1 | 12/04/16 vs. Mia | 496 |
| ( | 09/20/15 at Oak  | 493 |
| 1 | 10/12/14 at TB   | 475 |
| ( | 09/28/14 vs. Car | 454 |

#### **RUN GAME QUICK HITS**

- ✓ Under John Harbaugh (since 2008), the Ravens have averaged the NFL's 13th-most rushing yards per game (115.4).
- ✓ Since 2008, the Rayens' 139 rushing TDs rank seventh (tied) in the NFL.
- ✓ Under Harbaugh, when rushing for at least 125 yards in a game, the Ravens have produced a 49-10 record. Baltimore is 28-6 when rushing for at least 150 yards during the Harbaugh Era.

### **DEAN PEES & DEFENSIVE NOTES**

#### PEES A PREMIER DEFENSIVE COORDINATOR

Defensive coordinator Dean Pees led the Ravens' seventh-ranked defense (322.1 ypg) in 2016, marking the sixth time a defense has finished in the NFL's Top 10 with Pees at the helm (despite only nine years of D.C. experience). Dating back to 1990 (the past 27 seasons), Pees ranks first (tied. Jim Bates) in percentage of Top 10 finishes (.667) as a defensive coordinator.

PERCENTAGE OF TOP 10 FINISHES AS A DEFENSIVE COORDINATOR / SINCE 1990 (Minimum Six Years of Coordinator Experience)

| <u>Defensive Coordinator (Teams)</u> | Pct. of Top   | 10 Finishes   |
|--------------------------------------|---|---|
| Dean Pees (NE/Bal.)                  | .667  | (6 of 9)  |
| Jim Bates (Atl./Mia./GB/Den./TB)     | .667  | (6 of 9)  |
| Monte Kiffin (Min./NO/TB/Dal.)       | .647  | (11 of 17)  |
| Dave Campo (Dal./Cle.)               | .571  | (4 of 7)  |
| Marvin Lewis (Bal./Was.)             | .571  | (4 of 7)  |
| Tim Lewis (Pit./NYG)                 | .571  | (4 of 7)  |
|                                      | Dean Pees (NE/Bal.) Jim Bates (Atl./Mia./GB/Den./TB) Monte Kiffin (Min./NO/TB/Dal.) Dave Campo (Dal./Cle.) Marvin Lewis (Bal./Was.) | Dean Pees (NE/Bal.).667Jim Bates (Atl./Mia./GB/Den./TB).667Monte Kiffin (Min./NO/TB/Dal.).647Dave Campo (Dal./Cle.).571Marvin Lewis (Bal./Was.).571 |



#### **DEFENSIVE QUICK HITS**

- ✓ The Ravens are one of three teams (Denver & Seattle) to finish in the Top 10 on defense in each of the past three full seasons.
- **✔** Ranking seventh overall (322.1 ypg) in 2016, it marked the 12th time in the past 14 seasons that Baltimore boasted a Top 10 unit.
- ✓ In 2016. Baltimore extended its NFL record to 21-consecutive seasons of not permitting over 4.0 yards per carry (3.7 average).

#### SHUT 'EM DOWN

The Ravens have posted an NFL-high 13 shutouts since their 1996 inception, a mark that includes three opponent "blankings" this season. Baltimore is the fifth team – and first since 2003 (NE) – in the past 30 years to record at least three shutouts in a season.

| (:         | MOST SHUTOL<br>Since 1996 / Ravens' | -              |
|------------|-------------------------------------|----------------|
| <u>Rk.</u> | <u>Team</u>                         | <b>Shutout</b> |
| 1.         | <b>Baltimore Ravens</b> .           | 13             |
| 2.         | San Francisco 49ers                 | 11             |
|            | Seattle Seahawks                    | 11             |
| 4.         | New England Patrio                  | ts10           |
| 5.         | Pittsburgh Steelers.                | 10             |

#### MOST SHUTOUTS IN A SEASON (Past 30 Years)

| <u>Rk.</u> | <u>Team</u>         | <u>Shutouts</u> |
|------------|---------------------|-----------------|
| 1.         | Baltimore (2000)    | 4               |
| 2.         | Baltimore (2017)    | 3               |
|            | New England (2003)  | 3               |
|            | San Francisco (2001 | ) 3             |
|            | Washington (1991)   | 3               |

#### GET 'EM OUT

Since **Dean Pees** was named "D" coordinator in 2012. Baltimore has forced the NFL's fifth-most three-&-outs (282).

#### **DEFENSIVE THREE-AND-OUTS / SINCE 2012**

| Rk. Team                            | 3-&-Out Drives |
|-------------------------------------|----------------|
| <ol> <li>Denver Broncos</li> </ol>  | 319            |
| 2. Houston Texans                   | 287            |
| <ol><li>Arizona Cardinals</li></ol> | 286            |
| <ol><li>New York Jets</li></ol>     | 284            |
| 5. Baltimore Ravens                 | 282            |

#### TOPS IN TURNOVER MARGIN

The Ravens have produced the NFL's No. 1 turnover differential (+17) in 2017. Baltimore has also registered the league's most takeaways (33), including 15 over the past five games.

### **2017 TURNOVER DIFFERENTIAL**

| 1. Baltimore    | +17  |
|-----------------|------|
| 2. Jacksonville | .+15 |
| 3. Kansas City  | .+12 |



| 2017 TURNOVERS F | ORCED |
|------------------|-------|
| 1. Baltimore     | 33    |
| 2. Jacksonville  | 31    |
| 3. Detroit       | 27    |



#### RAVENS "D" UNDER HARBAUGH

Dean Pees leads a defensive unit that, during the John Harbaugh Era (2008-17), has been superb.

#### POINTS PER GAME ALLOWED 1. Pittsburgh . . . . . 18.9 2. Baltimore. . . . . . 19.2 3. New England. . . . 19.4 TOTAL NET YARDS ALLOWED **2** 3

| AL NET TANDS ALLOWED |  |  |
|----------------------|--|--|
| . Pittsburgh 307.1   |  |  |
| . Baltimore 317.6    |  |  |
| . NY Jets 318.0      |  |  |
| SHING YARDS ALLOWED  |  |  |
| . Pittsburgh 93.0    |  |  |

| SHING YARDS ALLOWED |  |
|---------------------|--|
| Pittsburgh 93.0     |  |
| 2. Baltimore 97.9   |  |
| 3. NY Jets 100.8    |  |
|                     |  |

| <ol> <li>Baltimore .</li> <li>Pittsburgh .</li> <li>Seattle</li> </ol> | 320         |
|--|-------------|
| OPPONENT PA  | SSER RATING |
| 1. Baltimore .   | 79.1        |
| 2. Buffalo   | 80.6        |

Cincinnati . . . . . . 80.6

**TOUCHDOWNS ALLOWED** 

| THIRD-DOWN DEF | ENSE  |
|----------------|-------|
| 1. Houston     | 35.5  |
| 2. Denver      | 36.1  |
| 3. Baltimore   | .36.2 |


#### DEFENSIVE TOUCHDOWNS / 2017

| Rk. | <u>Team</u>             | D-TDs | <u>INTs</u> | FRs |
|-----|-------------------------|-------|-------------|-----|
| 1.  | Jacksonville Jaguars    | 6     | 2           | 4   |
| 2.  | <b>Baltimore Ravens</b> | 5     | 3           | 2   |
|     | Detroit Lions           | 5     | 3           | 2   |
| 4.  | Houston Texans          | 4     | 2           | 2   |
|     | Philadelphia Eagles     | 4     | 1           | 3   |

#### Former Ravens LB Ray Lewis on the Ravens' defense (Nov. 29, 2017):

RU

### OZZIE NEWSOME / PERSONNEL NOTES



#### THE WIZARDRY OF OZ

**Ozzie Newsome**'s legacy is unlike any the game has seen. Known throughout all of sports as a premier leader, Newsome is a Hall of Fame player, the architect of Baltimore's 2000 and 2012 Super Bowl championship teams and an elite personnel evaluator who became the NFL's first African American GM.

#### OZZIE NEWSOME CAREER SNAPSHOT

- NFL's first African American General Manager (promoted in 2002)
- Architect of Ravens 2000 & 2012 Super Bowl Championship Teams
- NFL Executive of the Year (2000)
- Pro Football Hall of Fame (class of 1999)
- State of Alabama Hall of Fame (class of 1995)
- National Football Foundation College Hall of Fame and NCAA Hall of Fame (class of 1994)
- 13-Year NFL Tight End with Cleveland Browns (1978-90)
- Three-Time Pro Bowler (1981, 1984-85)
- Four-Time Cleveland Touchdown Club Offensive Player of the Year
- Current Member of Two Major NFL Policy-Making Groups:
   Competition Committee and Player Care Foundation Board

#### FIRST-ROUND FINDS

Led by **Ozzie Newsome**, the Ravens have selected 22 players in the NFL Draft's first round. These picks have earned 58 combined Pro Bowls, many All-Rookie honors, multiple Defensive Player of the Year Awards and two Super Bowl MVP honors.

#### **RAVENS ALL-TIME FIRST-ROUND DRAFT PICKS**

| <u>Year</u> | <u>Name</u>          | <u>Pick</u> | <b>Pro Bowls</b> |
|-------------|----------------------|-------------|------------------|
| 1996        | T Jonathan Ogden*    | 4           | 11               |
| 1996        | LB Ray Lewis* ++ ~   | 26          | 13               |
| 1997        | LB Peter Boulware*   | 4           | 4                |
| 1998        | CB Duane Starks*     | 10          |                  |
| 1999        | CB Chris McAlister*  | 10          | 3                |
| 2000        | RB Jamal Lewis*=     | 5           | 1                |
| 2000        | WR Travis Taylor     | 10          |                  |
| 2001        | TE Todd Heap*        | 31          | 2                |
| 2002        | S Ed Reed* +         | 24          | 9                |
| 2003        | OLB Terrell Suggs* + | 10          | 6                |
| 2003        | QB Kyle Boller       | 19          |                  |
| 2005        | WR Mark Clayton*     | 22          |                  |
| 2006        | DT Haloti Ngata*     | 12          | 5                |
| 2007        | G Ben Grubbs*        | 29          | 2                |
| 2008        | QB Joe Flacco^ ~     | 18          |                  |
| 2009        | T Michael Oher*      | 23          |                  |
| 2011        | CB Jimmy Smith       | 27          |                  |
| 2013        | S Matt Elam          | 32          |                  |
| 2014        | LB C.J. Mosley*      | 17          | 2                |
| 2015        | WR Breshad Perriman  | 26          |                  |
| 2016        | T Ronnie Stanley     | 6           |                  |
| 2017        | CB Marlon Humphrey   | 16          |                  |
|             |                      |             |                  |

- \* All-Rookie Team ^ Rookie of the Year (*NFL.com* Fan Vote)
- ~ Super Bowl MVP + Defensive Player of the Year Awards
- = Offensive Player of the Year Award

#### HOMEGROWN PRO BOWLERS

| Year Drafted (Rd.) | <u>Name</u>               | Pro Bowls |
|--------------------|---------------------------|-----------|
| 1996 (1st)         | LB Ray Lewis              | 13        |
| 1996 (1st)         | T Jonathan Ogden          | 11        |
| 2002 (1st)         | S Ed Reed                 | 9         |
| 2003 (1st)         | OLB Terrell Suggs         | 6         |
| 2007 (3rd)         | G Marshal Yanda           | 6         |
| 2006 (1st)         | DT Haloti Ngata           | 5         |
| 1997 (1st)         | OLB Peter Boulware        | 4         |
| 1999 (1st)         | CB Chris McAlister        | 3         |
| 2008 (2nd)         | RB Ray Rice               | 3         |
| 2015 (RFA)         | LS Morgan Cox #           | 2         |
| 2001 (1st)         | TE Todd Heap              | 2         |
| 1996 (5th)         | WR/RS Jermaine Lewis      | 2         |
| 2007 (4th)         | FB Le'Ron McClain         | 2         |
| 2014 (1st)         | LB C.J. Mosley            | 2         |
| 2000 (6th)         | <b>OLB Adalius Thomas</b> | 2         |
| 2012 (RFA)         | K Justin Tucker #         | 2         |
| 2007 (1st)         | G Ben Grubbs              | 1         |
| 2013 (4th)         | FB Kyle Juszczyk          | 1         |
| 2006 (6th)         | P Sam Koch                | 1         |
| 2000 (1st)         | RB Jamal Lewis            | 1         |
| 2002 (RFA)         | LB Bart Scott #           | 1         |

# Undrafted rookie free agent **Bold** indicates 2016 Pro Bowler



**PLAYERS** 

RAVENS
DRAFT PICKS
To Earn Pro Bowls



"Really, Ozzie is an ambassador for the NFL, period. I think about three 'C's' when I think about Ozzie: classy, consistency and championships. That's what I think about. We're all chasing Ozzie Newsome, man. He doesn't talk about it, but go in his office, he's got skins on the wall. He doesn't have to talk about it. His resume says it all for him." — Jerry Reese, Giants GM

## 3

### OZZIE NEWSOME / PERSONNEL NOTES

#### AN ELITE CLUB

The Baltimore Ravens have won two Super Bowl titles during their 21-year history, capturing the Lombardi Trophy in 2000 and 2012. Baltimore is just one of four NFL franchises to win multiple World Championships since 2000.



### MOST SUPER BOWL CHAMPIONSHIPS (Since 2000 Season)

| tles | <u>Team</u>                 | <u>Seasons</u>         |  |  |
|------|-----------------------------|------------------------|--|--|
| 5    | <b>New England Patriots</b> | 2001, '03-04, '14, '16 |  |  |
| 2    | <b>Baltimore Ravens</b>     | 2000, '12              |  |  |
| 2    | New York Giants             | 2007, '11              |  |  |
| 2    | Pittsburgh Steelers         | 2005. '08              |  |  |

#### **CONSISTENT CONTENDERS**

The Baltimore Ravens have earned 10 playoff berths in their history (2014, 2012, 2011, 2010, 2009, 2008, 2006, 2003, 2001, 2000). Baltimore's 10 berths from 2000-16 rank fourth in the AFC and tie (Philadelphia) for sixth overall in the NFL.

### MOST NFL PLAYOFF BERTHS (2000-16 / Past 17 Full Seasons)

| AFC               | <u>NFC</u>        |
|-------------------|-------------------|
| 14 - New England  | 13 - Green Bay    |
| 13 - Indianapolis | 11 - Seattle      |
| 11 - Pittsburgh   | 10 - Philadelphia |
| 10 - Baltimore    | 8 - NY Giants     |

#### **PLAYOFFS SINCE 2008**

Baltimore is one of seven teams to earn a playoff berth six of the past nine full seasons. In each of those respective playoff years, the Ravens won at least one playoff games.

#### MOST PLAYOFF BERTHS/ 2008-16 / PAST NINE FULL SEASONS

| <b>Berths</b> | <u>Team</u>             | <u>Seasons</u>         |
|---------------|-------------------------|------------------------|
| 8             | Green Bay Packers       | 2009-16                |
| 8             | New England Patriots    | 2009-16                |
| 6             | <b>Baltimore Ravens</b> | 2008-12, 2014          |
| 6             | Cincinnati Bengals      | 2009, 2011-15          |
| 6             | Indianapolis Colts      | 2008-10, 2012-14       |
| 6             | Pittsburgh Steelers     | 2008, 2010-11, 2014-16 |
| 6             | Seattle Seahawks        | 2010, 2012-16          |

#### RAVENS "20/20" CLUB

The Ravens' "20/20 Club" includes members of the team's personnel staff who started with the Ravens as young assistants and grew into evaluators with more input. The term "20/20" refers to hiring 20-year-olds for \$20,000. But according to **Ozzie Newsome**: "The guys actually started when they were a little older than 20 and for more than \$20,000, but that's what we call them."

#### **RAVENS "20/20 CLUB" GRADUATES / CURRENT SCOUTS**

| <u>Name</u>          | <b>Joined Ravens</b> | <u>Current Title</u>         |
|----------------------|----------------------|------------------------------|
| George Kokinis (Cle. | ) 1991               | Senior Personnel Assistant   |
| Eric DeCosta         | 1996                 | Assistant General Manager    |
| Joe Hortiz           | 1998                 | Director of College Scouting |
| Chad Alexander       | 1999                 | Asst. Dir. of Pro Personnel  |
| Mark Azevedo         | 2005                 | Northeast Area Scout         |
| David Blackburn      | 2007                 | West Area Scout              |
| Andrew Raphael       | 2013                 | Southeast Area Scout         |
| Brandon Berning      | 2015                 | Midwest/SW Area Scout        |

#### **UNDRAFTED GEMS**

Undrafted rookie free agents LB Bam Bradley, CB Jaylen Hill, FB/DL Patrick Ricard made the Ravens' 2017 Week 1 roster. Their statuses marked the 14th-straight season a RFA has made Baltimore's roster, tying for the NFL's second-longest active streak.

### CONSECUTIVE SEASONS W/ ROOKIE FA ON WEEK 1 ROSTER (Current NFL Streaks)

| <u>Rk.</u> | <u>Team</u>             | Seasons |
|------------|-------------------------|---------|
| 1.         | Indianapolis Colts      | 18      |
| 2.         | <b>Baltimore Ravens</b> | 14      |
|            | Denver, New England     | 14      |

#### **ROOKIE FREE AGENTS**

The Ravens have a history of unearthing rookie free agent gems. On their Week 16 roster, Baltimore has 14 players who entered the NFL as RFAs. Of those, nine were originally signed by the Ravens.

#### ORIGINAL RAVENS ROOKIE FA SIGNINGS / WEEK 16 ROSTER

| 2010: LS Morgan Cox*       | 2016: G/C Matt Skura*      |
|----------------------------|----------------------------|
| 2012: K Justin Tucker*     | 2017: CB Jaylen Hill       |
| 2014: T James Hurst*       | 2017: FB/DL Patrick Ricard |
| 2016: LB Patrick Onwuasor* | 2017: G Maurquice Shakir   |
| 2016: DT Michael Pierce*   | * starter in 2017          |

#### RAVENS SUCCESS ACROSS THE DRAFT BOARD

| 1st- | Jonathan Ogden ('96), Ray Lewis ('96), Peter Boulware ('97), Chris McAlister ('99), Jamal Lewis ('00), Todd Heap ('01), Ed Reed ('02), Terrell Suggs ('03), Haloti Ngata ('06), Joe Flacco ('08), Jimmy Smith ('11), C.J. Mosley ('14), Ronnie Stanley ('16) |
|------|--|
|      | Jamie Sharper ('97), Ray Rice ('08), Torrey Smith ('11), Courtney Upshaw ('12), Kelechi Osemele ('12), Timmy Jernigan ('14)  |
| 3rd- | Casey Rabach ('01), Marshal Yanda ('07), Lardarius Webb ('09), Brandon Williams ('13), Crockett Gillmore ('14)   |

Edwin Mulitalo ('99), Jarret Johnson ('03), Le'Ron McClain ('07), Dennis Pitta ('10), Kyle Juszczyk ('13), Alex Lewis ('16), Tavon Young ('16)

5th — Jermaine Lewis ('96), Dawan Landry ('06), Arthur Jones ('10), Pernell McPhee ('11), Rick Wagner ('13), John Urschel ('14)

6th - Adalius Thomas ('00), Chester Taylor ('02), Sam Koch ('06), Haruki Nakamura ('08), Tyrod Taylor ('11)

**7th** — DeAngelo Tyson ('12), Michael Campanaro ('14)

Mike Flynn ('97), Priest Holmes ('97), Will Demps ('02), Bart Scott ('02), Ma'ake Kemoeatu ('02), Jameel McClain ('08), Dannell Ellerbe ('09), Morgan Cox ('10), Justin Tucker ('12), Zach Orr ('14), Michael Pierce ('16)

## 3 0

### **IRONMEN & TURNOVER NOTES**

#### **NFL IRONMEN**

Among active NFL players, Ravens **P Sam Koch** (190) & **CB Brandon Carr** (158) each rank third and second at their respective positions for current streaks of most consecutive games played. Koch's streak also ranks as the longest in Ravens history.

#### **CONSECUTIVE GAMES PLAYED / CURRENT NFL STREAKS**

| PUNTERS                     | CORNERBACKS                    |
|-----------------------------|--------------------------------|
| 1. Shane Lechler (Hou.) 252 | 1. William Gay (Pit.)174       |
| 2. Donnie Jones (Phi.) 206  | 2. Brandon Carr (Bal.) 158     |
| 3. Sam Koch (Bal.) 190      | 3. Patrick Peterson (Ari.) 110 |
| 4. Brett Kern (Ten.)158     | 4. Justin Bethel (Ari.) 94     |

#### CARR IS THE IRON HORSE

Ravens **CB Brandon Carr**'s 158-consecutive *starts* rank as the NFL's longest active streak among defensive players, and it stands fourth overall among all NFL position players.

#### **NFL CONSECUTIVE GAMES STARTED / CURRENT STREAKS**

| <u>Rk.</u> | <u>Player</u>              | <u>Games</u> |
|------------|----------------------------|--------------|
| 1.         | Philip Rivers (LAC)        | 190          |
| 2.         | Jason Witten (Dal.)        | 177          |
| 3.         | Donald Penn (Oak.)         | 170          |
| 4.         | <b>Brandon Carr (Bal.)</b> | 158*         |
| 5.         | Glover Quin (Det.)         | 130          |
| 6.         | Matt Ryan (Atl.)           | 129          |
|            |                            |              |

<sup>\*</sup> longest streak among NFL defenders

#### RAVENS IRONMEN

#### **RAVENS CONSECUTIVE GAMES PLAYED / CURRENT STREAKS**

| Rk. Player                      | Games |
|---------------------------------|-------|
| 1. Sam Koch                     | 190   |
| <ol><li>Justin Tucker</li></ol> | 94    |
| 3. Anthony Levine Sr.           | 78    |

#### **RAVENS CONSECUTIVE GAMES PLAYED / ALL-TIME STREAKS**

| <u>Rk.</u> | <u>Player</u>  | <u>Games</u> | <u>Years</u> |
|------------|----------------|--------------|--------------|
| 1.         | Sam Koch       | 190          | 2006-present |
| 2.         | Jarret Johnson | 129          | 2003-11      |
| 3.         | Joe Flacco     | 122          | 2008-2015    |
| 4.         | Peter Boulware | 111          | 1997-2003    |
| 5.         | Matt Stover    | 110          | 2002-08      |

#### **BALTIMORE RAVENS MOST ALL-TIME GAMES PLAYED**

| <u>Rk.</u> | <u>Player</u>   | <u>Games</u> | <u>Years</u> |  |
|------------|-----------------|--------------|--------------|--|
| 1.         | Ray Lewis       | 228          | 1996-2012    |  |
| 2.         | Terrell Suggs   | 211          | 2003-present |  |
| 3.         | Matt Stover     | 207          | 1996-2008    |  |
| 4.         | Sam Koch        | 190          | 2006-present |  |
| 5.         | Jonathan Ogden  | 177          | 1996-2007    |  |
| 6.         | Ed Reed         | 160          | 2002-12      |  |
| 7.         | Joe Flacco      | 152          | 2008-present |  |
| 8.         | Marshal Yanda   | 146          | 2007-present |  |
| 9.         | Jarret Johnson  | 143          | 2003-11      |  |
| 10.        | Chris McAlister | 135          | 1999-2008    |  |
|            | Haloti Ngata    | 135          | 2006-14      |  |
| 12.        | Kelly Gregg     | 134          | 2001-10      |  |
| 13.        | Mike Flynn      | 133          | 1998-2007    |  |
|            | Todd Heap       | 133          | 2001-10      |  |

#### **TURNOVER MARGIN SINCE 2008**

| <u>Rk.</u> | <u>Team</u>   | <u>TakeAways</u> | <b>Give-Aways</b> | Turnover Diff. |
|------------|---------------|------------------|-------------------|----------------|
| 1.         | New England   | 279              | 155               | +124           |
| 2.         | Green Bay     | 279              | 180               | +99            |
| 3.         | Baltimore*    | 265              | 219               | +46            |
|            | Kansas City   | 252              | 206               | +46            |
| 5.         | Seattle       | 253              | 214               | +39            |
| 6.         | Carolina      | 278              | 240               | +38            |
| 7.         | Atlanta       | 243              | 210               | +33            |
|            | San Francisco | 242              | 209               | +33            |

<sup>\*</sup> Ravens (+17) rank No. 1 in the NFL in 2017. (Jacksonville is second at +15.)

#### **2017 TURNOVER DIFFERENTIAL**

- The Ravens' +17 turnover ratio ranks No. 1 in the NFL. Baltimore's 33 total takeaways (22 INTs & 11 FRs) also rank No. 1, entering Week 16 of the season.
- Baltimore's +14 turnover margin since Week 8 (past seven games) is by far the NFL's best mark (Carolina is second at +9).
- The Ravens' 22 interceptions rank No. 1 in the NFL, entering Week 16. (Jaguars are second with 20.)
- After registering a +4 turnover ratio in Week 1 at Cincy, the Ravens followed up that performance with a +3 outing vs. Cleveland. In each game, Baltimore produced 5 takeaways, marking the first time in franchise history the Ravens have boasted back-to-back games forcing 5 turnovers.

#### **TURNOVER TABLE SINCE 2000**

| <u>Year</u> | TA/TO   | Plus/Minus | Record  |
|-------------|---------|------------|---------|
| 2017        | 33/16   | +17        | 8-6     |
| 2016        | 28/23   | +5         | 8-8     |
| 2015        | 14/28   | -14        | 5-11    |
| 2014        | 22/20   | +2         | 10-6    |
| 2013        | 24/29   | -5         | 8-8     |
| 2012        | 25/16   | +9         | 10-6    |
| 2011        | 26/24   | +2         | 12-4    |
| 2010        | 27/20   | +7         | 12-4    |
| 2009        | 32/22   | +10        | 9-7     |
| 2008        | 34/21   | +13        | 11-5    |
| 2007        | 23/40   | -17        | 5-11    |
| 2006        | 40/23   | +17        | 13-3    |
| 2005        | 26/36   | -10        | 6-10    |
| 2004        | 34/23   | +11        | 9-7     |
| 2003        | 41/38   | +3         | 10-6    |
| 2002        | 31/32   | -1         | 7-9     |
| 2001        | 28/36   | -8         | 10-6    |
| 2000        | 49/26   | +23        | 12-4    |
| Total       | 537/473 | +64        | 165-121 |

#### RAVENS ARE...

| Since 2000, here are the Ravens' records in a gan | ne:  |
|---|------|
| When turnover ratio is +2 or better 7             | 6-5  |
| When turnover ratio is +1 or better 108           | 3-16 |
| When turnover ratio is even                       | -21  |
| When turnover ratio is negative                   | '-82 |

**Note:** Since 2000, the Ravens own a 76-5 record when posting at least a +2 turnover margin in a game, with the only losses coming in 2010 (23-20 OT at NE), 2012 (24-23 at Phi.), 2014 (34-33 vs. SD) and twice in 2016 (27-23 at NYG & 30-23 at NE).

### THAT M&T MAGIC



#### AT HOME UNDER HARBAUGH

Under **John Harbaugh** (since 2008) the Ravens own the NFL's third-best home winning percentage (.744), going 58-20 at M&T Bank Stadium.

### NFL'S BEST REGULAR SEASON HOME RECORDS (John Harbaugh Era / Since 2008)

| <u>Rk.</u> | <u>Team</u>             | Record  | Pct. |
|------------|-------------------------|---------|------|
| 1.         | New England Patriots    | 66-12   | .846 |
| 2.         | Green Bay Packers       | 59-19-1 | .753 |
| 3.         | <b>Baltimore Ravens</b> | 58-20   | .744 |
| 4.         | Pittsburgh Steelers     | 57-22   | .722 |
| 5          | New Orleans Saints      | 54-25   | 684  |

#### RAVENS DOMINATE AT HOME

Simply put, the Ravens have been dominant at home since the day they arrived in Baltimore. Below are the Ravens' respective home records and corresponding NFL rankings during several periods.

#### **RAVENS HOME RECORDS / NFL RANKINGS**

| <u>Time Period (Milestone)</u>       | Record   | <b>NFL Rank</b> |
|--------------------------------------|----------|-----------------|
| Since 2010 (Past Eight Seasons)      | 46-16    | 4               |
| Since 2008 (John Harbaugh's Arrival) | 58-20    | 3               |
| Since 2000 (First Super Bowl Season) | 104-38   | 2               |
| Since 1998 (M&T Bank Stadium Opened) | 112-46   | 3               |
| Since 1996 (Team's Inception)        | 119-54-1 | 5               |

#### TOP "D" AT HOME

Baltimore has permitted an NFL-best 16.4 ppg at home during the **John Harbaugh** Era. Under "Harbs," the Ravens are 29-0 at home when allowing 10 points or fewer. In 18 of those games, the Ravens gave up no more than 7 points.

#### FEWEST POINTS/GAME ALLOWED AT HOME (Since 2008)

| <u>Rk.</u> | <u>Team</u> | <u>PPG</u> |
|------------|-------------|------------|
| 1.         | Baltimore   | 16.4       |
| 2.         | Seattle     | 18.0       |
| 3.         | Pittsburgh  | 18.3       |

#### AT HOME, RAVENS ARE...

- Under **John Harbaugh**, the Ravens are 18-3 in November home games, producing the NFL's best record. The Ravens have won 16 of their past 18 home games during the month.
- Under Harbaugh, the Ravens are 15-2 in September home games. The Ravens have won 18 of their past 20 home games in the month of September.
- The Ravens are 15-7 at home in the month of December under Harbaugh and 35-15 in such games during their history.
- Under coach Harbaugh, the Ravens are 21-8 in home games played against AFC North foes.
- Baltimore has won 16 of its last 21 home games vs. AFC North foes.
- Baltimore has won 19 of its last 23 home games vs. NFC teams.
- The Ravens are 12-3 at home all time against teams from the *West Coast* (Oak. 5-1, SD 3-1, SF 2-0 and Sea. 2-1).
- In the Ravens' history, Baltimore has hosted 17 games when the temperature was below 40 degrees. Impressively, the Ravens are 15-2 in these contests, winning 15 of the past 16.

#### RAVENS DEFENSE AT HOME (SINCE 2008)



Game Allowed (NFL's Fewest)



Opponent Passer Rating (NFL's Best)



Yards Per Game Allowed (NFL's Best)

#### **M&T BANK STADIUM FAST FACTS**

✓ Dating back to 2008, the Ravens have outscored opponents 1,938 to 1,280 at home. In their 58 wins during this span, the margin of victory has been a strong 14.2 points per game.

#### **QUITE THE HOME HISTORY**

The Ravens' "D" has been stout at home for many seasons. Since 2003, Baltimore ranks first in fewest points allowed per game (16.3) among home teams. The Ravens have also registered the top mark in terms of fewest yards allowed per game (292.6).

#### **BEST NFL DEFENSES AT HOME / SINCE 2003**

#### POINTS PER GAME **TOTAL DEFENSE** (Fewest Allowed) (Fewest Yards Allowed) 1. Baltimore . . . . . . 16.3 1. Baltimore ..... 292.6 2. New England . . . . . 17.2 2. Pittsburgh . . . . . . . . 296.2 3. Seattle.....17.7 3. NY Jets ......305.7 INTERCEPTIONS SACKS (Most in NFL) (Most in NFL) 1. Baltimore ......150 1. Minnesota ..... 327 2. Baltimore......317 2. Green Bay..... 146

3. Cincinnati . . . . . . . . 145

New England . . . . . 145

3. Seattle. . . . . . . . . . . 309

4. LA Rams . . . . . . . . 308

✓ In 2017, the Ravens boast the NFL's No. 3 scoring defense at home, allowing just 16.5 points per game.



### **ALL-TIME RESULTS / TRENDS**

| RAVENS ALL-TIME RECORDS  |                              |                                       |        |  |  |
|--|------------------------------|---------------------------------------|--------|--|--|
|  | Overall Record               | <u>Home</u>                           | Away   |  |  |
| Overall  | 189-160-1                    | 119-54-1                              | 70-106 |  |  |
| In M&T Bank Stadium (since 1998)   |                              |                                       | n/a    |  |  |
| Coached by Ted Marchibroda   | 16-31-1                      | 11-12-1                               | 5-19   |  |  |
| Coached by Brian Billick   |                              | 50-22                                 | 30-42  |  |  |
| Coached by John Harbaugh   |                              |                                       |        |  |  |
| vs. AFC Teams  |                              |                                       |        |  |  |
| vs. AFC North  |                              |                                       |        |  |  |
| vs. AFC Central (1996-2001)  |                              |                                       |        |  |  |
| vs. AFC East   |                              |                                       |        |  |  |
| vs. AFC South  |                              |                                       |        |  |  |
| vs. AFC West   |                              |                                       |        |  |  |
| vs. NFC Teams  |                              |                                       |        |  |  |
| vs. NFC North  |                              |                                       |        |  |  |
| vs. NFC Central (1996-2001)  |                              |                                       |        |  |  |
| vs. NFC East   |                              | · · · · · · · · · · · · · · · · · · · |        |  |  |
| vs. NFC South  |                              |                                       |        |  |  |
| vs. NFC West   |                              |                                       |        |  |  |
| On Monday Night Football - ABC/ESPN  | 12-11                        | 5-2                                   | 7-9    |  |  |
| On NBC/ESPN - Sunday Night or Thursday Night   | 16-14                        |                                       | 4-9    |  |  |
| On NFL Network   |                              |                                       |        |  |  |
| In Overtime  |                              |                                       |        |  |  |
| Ravens Shutout Wins  |                              | 6-0 6-0                               | 7-0    |  |  |
| In Season Openers  | 10-11                        |                                       | 4-7    |  |  |
| Indoors  |                              |                                       |        |  |  |
| <b>Note:</b> Baltimore has played in Houston's Reliant/NRG Three of those games at Reliant Stadium (12/13/10, 1 the other games listed are considered "outdoors" due | .0/21/12 & 12/21/14) came wh |                                       |        |  |  |
| In August  |                              | 0.1                                   | 0.0    |  |  |
| In September   |                              | 20_7                                  | 16 22  |  |  |
| In October   |                              |                                       |        |  |  |
| In November  |                              |                                       |        |  |  |
| In December  |                              |                                       |        |  |  |
| III Decembel   |                              |                                       | 14-24  |  |  |

| 7  | П | 77 | ₹.  | $\mathbf{r}$ | ₹.                        | 74  | ना  | П          |   | 47            | $\boldsymbol{m}$ | 7- | т          |     |
|----|---|----|-----|--------------|---------------------------|-----|-----|------------|---|---------------|------------------|----|------------|-----|
| LL | ш | 1  | -11 |              | $\mathbf{L}_{\mathbf{L}}$ | 1-7 | שני | <u> 17</u> | D | $\mathbf{L}'$ | 111              |    | $\Delta L$ | ••• |

| <u>Team</u>  | Since 2000 Since 2008   | <u> 2017</u>                    | <u>Offense</u>   | Since 2000                                  | Since 2008                                | <u>2017</u>              |
|--|---|---------------------------------|--|---|---|--------------------------|
|  | 93-65   |                                 | Scoring 20 or more points  | 127-42                                      | 76-27                                     | 8-3                      |
|  | .) 55-40 37-22  |                                 | Scoring 30 or more points  |   |   |                          |
|  |   |                                 | Having 20 or more first downs  |   |   |                          |
|  |   |                                 | _  |   |   |                          |
|  | 104-38 58-20  | I                               | Totaling 350 or more net yards.  |   |   |                          |
|  |   |                                 | At least 35 minutes time of poss   |   |   |                          |
|  |   |                                 | Rushing for 150 or more yards.   | 53-14                                       | 28-6                                      | 2-1                      |
|  | 90-57 56-37   |                                 | When not throwing an INT   | 91-20                                       | 53-13                                     | 5-1                      |
|  |   |                                 | With a 100-yard rusher   |   |   |                          |
|  | 5-12 4-7  |                                 | Without a 100-yard rusher  |   |   |                          |
|  |   |                                 |  |   |   |                          |
|  |   |                                 | With a 100-yard receiver   |   |   |                          |
|  |   |                                 | Without a 100-yard receiver  | 128-99                                      | 69-50                                     | 6-6                      |
|  |   |                                 | With a 300-yard passer   | 21-18                                       | 18-13                                     | 0-0                      |
|  |   |                                 | Without a 300-yard passer  | 144-103                                     | 75-52                                     | 8-6                      |
|  |   |                                 |  |   |   |                          |
|  |   |                                 | <u>Defense</u>   | <u>Since 2000</u>                           |   | <u>2017</u>              |
|  | 9-13 5-5  |                                 | When scoring a defensive TD  |   |   |                          |
| lied aπer 3 quarters   |   | 0-0                             | When returning an INT for a TD   | 33-3  | 15-2                                      | 2-0                      |
| Leading After 3 quarters.  |   | 8-1                             | When returning a fumble for a T  | D 9-4                                       | 5-3                                       | 2-0                      |
|  |   |                                 | Recording 3 or more sacks  |   |   |                          |
| Decided by 7 points or les   | ss  | 1-3                             | Holding opp. under 250 net yard  |   |   |                          |
| When seering first   | ss  | 7 1                             |  |   |   |                          |
| When not seering first   |   | /-1                             | Holding opp. under 21 points   | 132-35                                      |   |                          |
| when not scoring illst   |   | 1-0 1                           |  |   |   |                          |
| Docitive or even turnever  | ratio 120.20 74.26  | 0 1                             | Holding opp. under 15 points   |   |   |                          |
|  | ratio 138-38 74-26  | 8-1                             | Holding opp. under 15 points<br>Allowing a 100-yard rusher   |   |   | 0-3                      |
| Negative turnover ratio  | ratio 138-38 74-26  | 8-1                             | Allowing a 100-yard rusher   | 17-27                                       | 10-16                                     |                          |
| Negative turnover ratio<br>Winning penalty ratio   | ratio138-3874-2627-8319-3975-4844-22                            | 8-1<br>0-5<br>5-3               | Allowing a 100-yard rusher Not allowing a 100-yard rusher  | 17-27<br>147-95                             | 10-16<br>83-49                            | 8-3                      |
| Negative turnover ratio Winning penalty ratio Losing penalty ratio                                   | ratio   | 8-1<br>0-5<br>5-3<br>3-3        | Allowing a 100-yard rusher<br>Not allowing a 100-yard rusher<br>Allowing a 100-yard receiver                               | 17-27<br>147-95<br>34-39                    | 10-16<br>83-49<br>17-23                   | 8-3<br>2-1               |
| Negative turnover ratio Winning penalty ratio Losing penalty ratio Overtime                          | ratio 138-38 74-26 27-83 19-39 75-48 44-22 78-63 41-35 9-9 6-6. | 8-1<br>0-5<br>5-3<br>3-3<br>0-1 | Allowing a 100-yard rusher  Not allowing a 100-yard rusher  Allowing a 100-yard receiver  Not allowing a 100-yard receiver | 17-27<br>147-95<br>34-39<br>132-81          | 10-16 83-49 17-23 76-42                   | 8-3<br>2-1<br>6-5        |
| Negative turnover ratio Winning penalty ratio Losing penalty ratio Overtime When returning a KOR for | ratio   | 8-1<br>0-5<br>5-3<br>3-3<br>0-1 | Allowing a 100-yard rusher<br>Not allowing a 100-yard rusher<br>Allowing a 100-yard receiver                               | 17-27<br>147-95<br>34-39<br>132-81<br>22-25 | 10-16<br>83-49<br>17-23<br>76-42<br>14-17 | 8-3<br>2-1<br>6-5<br>0-1 |

### TERRELL SUGGS NOTES



#### SUGGS SIZZLES

OLB Terrell Suggs, the 2011 Defensive Player of the Year and Ravens' alltime sacks leader (125.5), owns 6.5 QB drops in his last six games, and for the season, has produced a team-high 11 sacks (his seventh year with double-digit totals). "Sizzle" also ranks No. 2 in career Ravens tackles (901).

#### **RAVENS ALL-TIME SACKS**

| Rk. | Player (Years)              | <u>Sacks</u> |
|-----|-----------------------------|--------------|
| 1.  | Terrell Suggs (2003-17)     | 125.5        |
| 2.  | Peter Boulware (1997-2005)  | 70.0         |
| 3.  | Michael McCrary (1997-2002) | 51.0         |
| 4.  | Ray Lewis (1996-2012)       | 41.5         |
| 5   | Adalius Thomas (2000-06)    | 38.5         |

#### **RAVENS ALL-TIME TACKLES**

| <u>Rk.</u> | Player (Years)          | <u>Tackles</u> |
|------------|-------------------------|----------------|
| 1.         | Ray Lewis (1996-2012)   | 2,643          |
|            | Terrell Suggs (2003-17) | 901            |
|            | Kelly Gregg (2001-10)   | 721            |
|            | Ed Reed (2002-12)       | 661            |
| 5.         | Haloti Ngata (2006-14)  | 528            |
|            |                         |                |

"Man, he's a Hall of Famer to me. The guy is ridiculous. I have the utmost respect for him. I loved him when he was in college. I love watching him play in the NFL. He's one of the best to ever do it." — Derek Carr, Raiders QB

#### SUGGS' STANDINGS

| SUGGS' CAREER SACKS (Most vs. a Single Team) |  |  |  |  |  |
|--|--|--|--|--|--|
| 1. Cleveland Browns18                        |  |  |  |  |  |
| 2. Pittsburgh Steelers 15                    |  |  |  |  |  |
| 3. Cincinnati Bengals 12.5                   |  |  |  |  |  |
| 4. Miami Dolphins 8.5                        |  |  |  |  |  |
| Note: Including playoffs, Suggs has          |  |  |  |  |  |

6-3, 265 OUTSIDE LINEBACKER

totaled 20 sacks vs. Pittsburgh.

#### **RAVENS SACKS LEADERS** (2017 Season)

| •                             |   |
|-------------------------------|---|
| 1. Terrell Suggs              | L |
| 2. Matthew Judon 7            | 7 |
| 3. Tyus Bowser                | 3 |
| Anthony Levine Sr 3           | 3 |
| 5. W. Henry, T. Jefferson 2.5 | 5 |
| Za'Darius Smith 2.5           | 5 |

#### **RAVENS SACKS LEADERS** (Single-Season Records)

| 1. Elvis Dumervil (2014)      | 17   |
|-------------------------------|------|
| 2. Peter Boulware (2001)      | 15   |
| 3. Michael McCrary (1998)     | 14.5 |
| 4. Terrell Suggs (2011)       | 14   |
| 5. Trevor Pryce (2006)        | 13   |
| 6. Terrell Suggs (2014, 2003) | 12   |

#### **RAVENS FORCED FUMBLES** (Career Leaders)

| 1. Teri | rell Suggs 3   |
|---------|----------------|
| 2. Ray  | Lewis 2        |
| 3. Ada  | ilius Thomas 1 |
| 4. Pet  | er Boulware1   |
| 5. Ed I | Reed           |
| 6. Jarr | et Johnson     |

#### **ACTIVE NFL SACK LEADERS**

OLB Terrell Suggs' 125.5 career sacks tie (Dwight Freeney) for second among active players. Suggs had a team-, career- and AFC-high 14 sacks in 2011. He posted 10 QB drops during the 2013 campaign, 12 in 2014, 8 in 2016 and has 11 so far in 2017.

#### NEL SACKS LEADERS / ACTIVE PLAYERS

|            | NEL SACKS LEADERS / ACTIVE PLAYERS |              |              |  |  |  |  |
|------------|------------------------------------|--------------|--------------|--|--|--|--|
| <u>Rk.</u> | <u>Player</u>                      | <u>Sacks</u> | <u>Yards</u> |  |  |  |  |
| 1.         | Julius Peppers (Car.)              | 153.5        | 921.5        |  |  |  |  |
| 2.         | Terrell Suggs (Bal.)               | 125.5        | 893.5        |  |  |  |  |
|            | Dwight Freeney (Det.)              | 125.5        | 953.5        |  |  |  |  |
| 4.         | Elvis Dumervil (SF)                | 104.5        | 678.5        |  |  |  |  |
| 5.         | Cameron Wake (Mia.)                | 90.5         | 567.0        |  |  |  |  |
| 6.         | Tamba Hali (KC)                    | 89.5         | 591.5        |  |  |  |  |
| 7.         | Von Miller (Den.)                  | 83.5         | 525.5        |  |  |  |  |
| 8.         | James Harrison (Pit.)              | 82.5         | 526.5        |  |  |  |  |
| 9.         | Clay Matthews (GB)                 | 80.0         | 506.0        |  |  |  |  |
| 10.        | J.J. Watt (Hou.)                   | 76.0         | 519.0        |  |  |  |  |

#### SUGGS FAST FACTS

- ✓ The Ravens are 72-30 all time when Suggs records at least a halfsack and 20-1 when he tallies 2-or-more sacks.
- ✓ The Ravens are 5-0 when he posts 3 sacks.
- ✓ Suggs is the only active NFL player with 900 tackles, 100 sacks & 30 FFs.

#### A PLAYOFF PERFORMER

OLB Terrell Suggs has posted 12.5 sacks in the playoffs, producing a mark that ranks third in all-time NFL postseason history.

#### **NFL POSTSEASON SACKS LEADERS / ALL TIME**

| Rk. Player                          | Sacks | Yards |  |  |
|-------------------------------------|-------|-------|--|--|
|                                     |       |       |  |  |
| <ol> <li>Willie McGinest</li> </ol> | 16.0  | 113.5 |  |  |
| <ol><li>Bruce Smith</li></ol>       | 14.5  | 109.5 |  |  |
| 3. Terrell Suggs                    | 12.5  | 79.0  |  |  |

#### **SUGGS SURPASSES 200**

| MOST REGULAR SEASON GAMES PLAYED / ACTIVE DEFENDERS |                           |              |  |  |  |
|---|---------------------------|--------------|--|--|--|
| Rk.   | Player (Year Entered NFL) | <u>Games</u> |  |  |  |
| 1.  | DE Julius Peppers (2002)  | 248          |  |  |  |
| 2.  | CB Terence Newman (2003)  | 219          |  |  |  |
| 3.  | DE Dwight Freeney (2002)  | 216          |  |  |  |
| 4.  | OLB Terrell Suggs (2003)  | 211          |  |  |  |

#### SUGGS A STRIP-SACK ARTIST

#### **MOST CAREER STRIP-SACKS / ACTIVE NFL PLAYERS**

| <u>Rk.</u> | <u>Players</u>        | Strip-Sac |
|------------|-----------------------|-----------|
| 1.         | Julius Peppers (Car.) | 37        |
| 2.         | Dwight Freeney (Det.) | 35        |
| 3.         | Terrell Suggs (Bal.)  | 30        |

Note: Suggs has tallied 4 strip-sacks in 2017.

### JOE FLACCO NOTES



#### THE FRANCHISE QUARTERBACK

In 2016, **QB Joe Flacco** set a Ravens' single-season franchise record for passing yards (4,317), which also ranked as the NFL's seventh most (second in the AFC). Flacco now owns four of the Top 5 passing yards campaigns in team history. In 2016, he also set Baltimore's single-season completions record (436), breaking his previous record (362 in 2013).

#### **RAVENS CAREER PASSING LEADERS**

| Rk. Player                    | <u>G</u> | <u>Att</u> | <u>Cmp</u> | <u>Pct</u> | <u>Yards</u> | <u>TDs</u> | <u>INTs</u> | <u>Rate</u> |
|-------------------------------|----------|------------|------------|------------|--------------|------------|-------------|-------------|
| 1. Joe Flacco                 | 152      | 5,206      | 3,213      | 61.7       | 35,340       | 196        | 129         | 84.0        |
| <ol><li>Kyle Boller</li></ol> | 53       | 1,311      | 746        | 56.9       | 7,846        | 45         | 44          | 71.9        |
| 3. V. Testaverde              | 29       | 1,019      | 596        | 58.5       | 7,148        | 51         | 34          | 82.8        |

#### **PLAYOFF PERFECTION**

Super Bowl XLVII MVP **QB Joe Flacco** was masterful during the Ravens' 2012 playoff run, completing 73 of 126 passes for 1,140 yards, 11 TDs and 0 INTs to produce a 117.2 passer rating. Flacco joined Hall of Fame QB Joe Montana (1989) as the only players to produce 11 TDs and 0 INTs during an NFL postseason.

#### **JOE FLACCO STATISTICS / 2012 PLAYOFFS**

| Game (Opp./Rd.)        | Cmp-Att | Pct. | <u>Yards</u> | <u>TDs</u> | <u>INTs</u> | <u>Rate</u> |
|------------------------|---------|------|--------------|------------|-------------|-------------|
| 1/06/13 vs. Ind. (WC)  | 12-23   | 52.2 | 282          | 2          | 0           | 125.6       |
| 1/12/13 at Den. (Div.) | 18-34   | 52.9 | 331          | 3          | 0           | 116.2       |
| 1/20/13 at NE (AFC)    | 21-36   | 58.3 | 240          | 3          | 0           | 106.3       |
| 2/03/13 at SF (SB)     | 22-33   | 66.6 | 287          | 3          | 0           | 124.2       |
| Totals (Record: 4-0)   | 73-126  | 57.9 | 1,140        | 11         | 0           | 117.2       |

#### FLACCO POSTSEASON QUICK HITS

- ✓ Flacco, Joe Montana (1989) and Kurt Warner (2008) are the only QBs in NFL history to throw 11 TDs in a single postseason. Neither Flacco nor Montana threw an INT.
- ✓ In the Ravens' last 10 playoff games (since the 2010 season), Flacco is 196-of-327 for 2,563 yards, 24 TDs and 4 INTs (104.1 rating). He has led the Ravens to a 7-3 record in these contests.
- ✓ In Baltimore's last six playoff games (5-1 record), Flacco has thrown 17 TDs and 2 INTs. Completing 119 of 200 passes for 1,691 yards, he owns a magnificent 111.1 QB rating.
- ✓ Flacco has thrown at least 2 TDs in eight-straight playoff games, marking the longest streak in NFL postseason history.

#### **QUARTERBACK WINS**

### MOST TOTAL WINS BY QBs (Includes Playoffs / Since 2008)

| <u>Rk.</u> | <u>Player</u>      | Record   |
|------------|--------------------|----------|
| 1.         | Tom Brady          | 119-37   |
| 2.         | Aaron Rodgers      | 103-55   |
|            | Ben Roethlisberger | 103-52   |
| 4.         | Joe Flacco         | . 101-66 |
| 5.         | Drew Brees         | 99-65    |

#### MOST REGULAR SEASON WINS BY QBs (First SEVEN Seasons / NFL History)

| <u>Rk.</u> | <u>Player</u>                 | <u>Win</u> |
|------------|-------------------------------|------------|
| 1.         | Joe Flacco (2008-14)          | . 72       |
| 2.         | Tom Brady (2000-06)           | . 70       |
| 3.         | Ben Roethlisberger (2004-10). | . 69       |

#### MOST REGULAR SEASON WINS BY QBs (First EIGHT Seasons / NFL History)

| Rk. Player                     | Wins  |
|--------------------------------|-------|
| 1. Tom Brady (2000-07)         | 86    |
| 2. Ben Roethlisberger (2004-11 | .) 80 |
| 3 Peyton Manning (1998-2005    | 08    |

### 4. Jim Kelly (1986-93)......76 5. Joe Flacco (2008-15).....75

### MOST REGULAR SEASON WINS BY QBs (First NINE Seasons / NFL History)

|    | <u>Player</u>                 | Wins |
|----|-------------------------------|------|
| 1. | Peyton Manning (1998-2006).   | . 92 |
| 2. | Tom Brady (2000-08)           | . 87 |
|    | Ben Roethlisberger (2004-12). | . 87 |
| 4. | Matt Ryan (2008-16)           | . 85 |
| 5. | Joe Flacco (2008-16)          | . 83 |
|    | Jim Kelly (1986-94)           | . 83 |

#### **QB PLAYOFF VICTORIES**

### PLAYOFF WINS (ACTIVE QBS / SINCE 2008)

 1. Tom Brady.
 11

 2. Joe Flacco
 10

 3. Aaron Rodgers
 9

 4. Ben Roethlisberger
 8

Russell Wilson ......... 8

### ROAD PLAYOFF WINS (BY QBs / NFL HISTORY)

| 1. Joe Flacco 7             |
|-----------------------------|
| 2. E. Manning, A. Rodgers 5 |
| B. Roethlisberger 5         |
| 5. L. Dawson, J. Delhomme 4 |
| M. Sanchez, R. Staubach 4   |

#### **QB/HC DUOS**

MOST REGULAR SEASON STARTS BY A QUARTERBACK /
ENTIRE CAREER WITH SAME HEAD COACH
(NFL History)

| Rk. | Quarterback/Head Coach (Years)          | <b>Starts</b> |
|-----|---|---------------|
| 1.  | Tom Brady/Bill Belichick (2001-present) | 249           |
| 2.  | Terry Bradshaw/Chuck Knoll (1970-83)    | 158           |
| 3.  | Joe Flacco/John Harbaugh (2008-present) | 152           |

## 3 = 3

### JOE FLACCO NOTES

#### JOE'S RAVENS PASSING RECORDS

### 300-YARD PASSING GAMES (Ravens Single Seasons)

| <u>Rk.</u> | Player (Year)           | <u>Games</u> |
|------------|-------------------------|--------------|
| 1.         | Joe Flacco (2015)       | 5            |
|            | Joe Flacco (2014)       | 5            |
|            | Joe Flacco (2012)       | 5            |
|            | Vinny Testaverde (1996) | 5            |
| 4.         | Joe Flacco (2016, 2011) | 4            |

### 300-YARD PASSING GAMES (Ravens Career History)

| <u>Rk.</u> | Player (Year)           | <u>Games</u> |
|------------|-------------------------|--------------|
| 1.         | Joe Flacco (2008-17)    | 30           |
| 2.         | V. Testaverde (1996-97) | 8            |
| 3.         | Steve McNair (2006-07)  | 2            |
|            | Jeff Blake (2002)       | 2            |
|            | Eric Zeier (1996-97)    | 2            |

### MOST PASSES WITHOUT AN INT (Ravens History)

| <u>Rk.</u> | Player (Year)           | <u>Passes</u> |
|------------|-------------------------|---------------|
| 1.         | Joe Flacco (2016)       | 176           |
|            | Eric Zeier (1997-98)    |               |
| 3.         | Steve McNair (2006)     | 162           |
| 4.         | Joe Flacco (2010)       | 137           |
| 5.         | Joe Flacco (2014, 2012) | 126           |

#### **MORE RAVENS RECORDS**

# RAVENS SINGLE-GAME PASSING YARDS<br/>(App./Date)YardsPlayer(Opp./Date)429Vinny Testaverdevs. STL, 10/27/96389Joe Flaccoat STL, 9/25/11385Joe Flaccoat Min., 10/18/09384Joe Flaccoat Oak., 9/20/15382Joe Flaccovs. NE, 9/23/12

#### **RAVENS SINGLE-SEASON PASSING YARDS**

| Rk. Player (Year)      | Cmp-Att | Pct. | <u>Yards</u> | <u>TD</u> | <u>INT</u> | <u>Rate</u> |
|------------------------|---------|------|--------------|-----------|------------|-------------|
| 1. Joe Flacco ('16)    | 436-672 | 64.9 | 4,317        | 20        | 15         | 83.5        |
| 2. V. Testaverde ('96) | 325-549 | 59.2 | 4,177        | 33        | 19         | 88.7        |
| 3. Joe Flacco ('14)    | 344-554 | 62.0 | 3,986        | 27        | 12         | 91.0        |
| 4. Joe Flacco ('13)    | 362-614 | 59.0 | 3,912        | 19        | 22         | 73.1        |
| 5. Joe Flacco ('12)    | 317-531 | 59.7 | 3,817        | 22        | 10         | 87.7        |



### 2016 Passing Yards

Seventh in NFL, Second in AFC



#### Passing Yards Since 2011, Ninth in NFL

#### **QUARTERBACK IRONMAN**

Prior to his knee injury in 2015, **QB Joe Flacco** made 122-straight regular season starts, the sixth-longest streak in NFL history.

#### MOST CONSECUTIVE STARTS / QUARTERBACKS / NFL HISTORY

| <u>Rk.</u> | Player (Years)               | Games |
|------------|------------------------------|-------|
| 1.         | Brett Favre (1992-2010)      | 297   |
| 2.         | Eli Manning (2004-2017)      | 210   |
| 3.         | Peyton Manning (1998-2011)   | 208   |
| 4.         | Philip Rivers (2006-present) | 190   |
| 5.         | Matt Ryan (2009-present)     | 129   |
| 6.         | Joe Flacco (2008-15)         | 122   |

#### RAVENS RECORD & FLACCO...

| With 300 passing yards            | 18-12 |
|-----------------------------------|-------|
| With 3-or-more TD passes          | 13-3  |
| When not throwing an INT          | 53-14 |
| With at least 4 comps. 25+ yards. | 9-4   |
| With at least a 100 QB rating.    | 39-6  |
| With at least a 110 QB rating.    | 22-3  |
| When not sacked                   | 18-6  |
| Playing in < 40 degree weather    | 12-7  |

| vs. AFC North                | 35-21 |
|------------------------------|-------|
| vs. AFC                      | 68-45 |
| vs. NFC                      | 23-16 |
| In September                 | 22-11 |
| In October                   | 16-22 |
| In November                  | 29-12 |
| In December/January          | 24-16 |
| In season's final four games | 21-13 |

#### GAME-WINNING DRIVES: 26 (24 REGULAR SEASON & 2 PLAYOFFS)

| GAME-WINNING DRIVES IN FOURTH QUARTER OR OVERTIME (26 TOTAL)                     |   |   |  |  |
|--|---|---|--|--|
| <u>Date/Opp.</u><br>11/02/08 at Cle.<br>01/10/09 at Ten. (Div.)                  | Drive Length 5 plays, 59 yards in 1:54 9 plays, 51 yards in 3:30  | Scoring Play Stover 22-yard field goal Stover 43-yard field goal  | Time Left<br>5:36<br>0:53                                | Score<br>30-27<br>13-10  |
| 09/13/09 vs. KC  | 8 plays, 74 yards in 3:15   | Clayton 31-yard pass from Flacco  | 2:06   | 38-24  |
| 11/29/09 vs. Pit.  | 6 plays, 17 yards in 3:23   | Cundiff 29-yard field goal  | 6:42 (OT)  | 20-17  |
| 09/26/10 vs. Cle.  | 10 plays, 69 yards in 5:41  | Boldin 27-yard pass from Flacco   | 9:13   | 21-17  |
| 10/03/10 at Pit.   | 4 plays, 40 yards in 0:36   | Houshmandzadeh 18-yard pass from Flacco   | 0:32   | 17-14  |
| 10/24/10 vs. Buf.  | 4 plays, 9 yards in 1:58  | Cundiff 38-yard field goal  | 10:54 (OT)   | 37-34  |
| 12/19/10 vs. NO  | 5 plays, 66 yards in 1:31   | Cundiff 32-yard field goal  | 10:03  | 27-24 (30-24 final)  |
| 10/30/11 vs. Ari.  | 5 plays, 37 yards in 0:52   | Cundiff 25-yard field goal  | 0:00   | 30-27  |
| 11/06/11 at Pit.   | 13 plays, 92 yards in 2:16  | T. Smith 26-yard pass from Flacco   | 0:08   | 23-20  |
| 11/24/11 vs. SF  | 16 plays, 76 yards in 7:34  | Pitta 8-yard pass from Flacco   | 14:56  | 13-6 (16-6 final)  |
| 09/23/12 vs. NE<br>11/04/12 at Cle.<br>11/25/12 at SD<br>01/12/13 at Den. (Div.) | 7 plays, 70 yards in 1:55<br>9 plays, 81 yards in 4:22<br>12 plays, 40 yards in 3:09<br>12 plays, 69 yards in 3:49<br>3 plays, 77 yards in :38<br>6 plays, 16 yards in 2:33 | Tucker 27-yard field goal T. Smith 19-yard pass from Flacco Tucker 38-yard field goal Tucker 38-yard field goal J. Jones 70-yard pass from Flacco Tucker 47-yard field goal | 0:00<br>4:26<br>0:00<br>1:07 (OT)<br>0:31<br>13:18 (20T) | 31-30<br>22-15 (25-15 final)<br>13-13<br>16-13<br>35-35<br>38-35 |
| 10/06/13 at Mia.   | 7 plays, 34 yards in 2:25   | Tucker 44-yard field goal   | 1:42   | 26-23  |
| 11/10/13 vs. Cin.  | 8 plays, 28 yards in 4:34   | Tucker 46-yard field goal   | 5:27 (OT)  | 20-17  |
| 12/08/13 vs. Min.  | 5 plays, 80 yards in 0:41   | M. Brown 9-yard pass from Flacco  | 0:04   | 29-26  |
| 12/16/13 at Det.   | 7 plays, 24 yards in 1:43   | Tucker 61-yard field goal   | 0:38   | 18-16  |
| 09/21/14 at Cle.   | 6 plays, 37 yards in 1:58   | Tucker 32-yard field goal   | 0:00   | 23-21  |
| 12/28/14 vs. Cle.  | 2 plays, 69 yards in :50  | T. Smith 16-yard pass from Flacco   | 7:33   | 13-10 (20-10 final)  |
| 10/01/15 at Pit.<br>11/01/15 vs. SD<br>11/22/15 vs. STL                          | 7 plays, 45 yards in :58<br>8 plays, 32 yards in 4:33<br>9 plays, 59 yards in 2:27<br>5 plays, 12 yards in :54  | J. Tucker 42-yard field goal<br>J. Tucker 52-yard field goal<br>J. Tucker 39-yard field goal<br>J. Tucker 47-yard field goal  | 0:03<br>5:08 (OT)<br>0:00<br>0:00                        | 20-20<br>23-20<br>29-26<br>16-13                                 |
| 09/18/16 at Cle.   | 5 plays, 27 yards in 2:35   | J. Tucker 49-yard field goal  | 11:19  | 22-20 (25-20 final)  |
| 09/25/16 at Jax.   | 8 plays, 22 yards in 1:57   | J. Tucker 54-yard field goal  | 1:02   | 19-17  |

### MIKE WALLACE NOTES



"You bring him here to an organization like the Ravens — the culture here, the toughness, the kind of guys we have in our locker room and just the men of character we have throughout the building — I think he has thrived in that environment."

- Bobby Engram, Ravens WRs Coach

#### CLUB 95

In 2016's win vs. Pittsburgh, **WR Mike Wallace** became the third player in NFL history to post 2 TD catches of 95-or-more yards when he produced the longest offensive play in Ravens regular season history with a 95-yard catch and sprint.

### PLAYERS WITH TWO-CAREER 95-PLUS-YARD TOUCHDOWN RECEPTIONS / NFL HISTORY

 Player
 Lengths/Years

 John Taylor (SF)
 95 in 1989 & 97 in 1991

 Gus Tinsley (Chi.)
 97 in 1937 & 98 in 1938

 Mike Wallace (Pit./Bal.)
 95 in both 2011 & 2016

#### LONG BALL LOVE

### 50-YARD RECEPTIONS (Since 2016)

| 1. IVIIKE Wallace 8  |
|----------------------|
| 2. Brandin Cooks 6   |
| Marquise Goodwin 6   |
| 4. Several Players 5 |

### 50-YARD RECEPTIONS (Since 2009)

| 1. DeSean Jackson | . 36 |
|-------------------|------|
| 2. Mike Wallace   | 26   |
| 3. Jordy Nelson   | 22   |
| A.J. Green        | . 22 |

#### A SELECT GROUP

**WR Mike Wallace** and A.J. Green are the only active NFL players to produce at least 500 catches, 50 receiving TDs and sport a 14.5 ypc average in their careers. (Wallace has an impressive 56 TDs, including 3 in 2017, 529 catches and a 15.1 average.)

### ACTIVE PLAYERS WITH 500 CATCHES, 50 RECEIVING TDS & A 14.5 YARDS-PER-CATCH AVERAGE

| <u>Player</u>       | Rec.       | <u>Yards</u> | <u>Avg.</u> | <u>LG</u> | <u>TDs</u> |
|---------------------|------------|--------------|-------------|-----------|------------|
| Mike Wallace (Bal.) | <b>529</b> | 7,972        | 15.1        | 95t       | <b>56</b>  |
| A.J. Green (Cin.)   | 548        | 8,115        | 14.8        | 82t       | 57         |

#### **WALLACE QUICK HITS**

- ✓ In Week 5's 30-17 win at Oakland, Wallace set a Ravens' single-game receiving yards-per-catch average (44.3) when he posted 133 yards on 3 receptions. On the day, Wallace reeled in 27-, 54-, 52-yard bombs from QB Joe Flacco.
- ✓ In 2016, Wallace tallied a team-high 1,017 receiving yards and 4 TDs on 72 receptions, posting the third 1K campaign of his career.
- ✓ Wallace's 95-yard TD catch and run on 11/6 vs. Pittsburgh is the longest offensive play in Ravens regular season history and was the NFL's second-longest play from scrimmage in 2016.



Catches of 50+ Yards
NFL's Most
Since 2016



YPC Avg.
Ninth Among
Active Players



Catches of 50+ Yards Second Among Active Players Since 2009



Receiving First Downs Ravens' Most in 2017



Catches of 25+ Yards Sixth (tied) Among Active Players Since 2009



Receiving Yards Ravens' Team High in 2017

#### RAVENS LONGEST PLAYS

#### LONGEST OFFENSIVE PLAYS / RAVENS HISTORY

| LO           | LONGEST OFFENSIVE FEATS / RAVENSTILISTORT |                  |  |  |  |
|--------------|---|------------------|--|--|--|
| <u>Yards</u> | Players Involved                          | <u>Game</u>      |  |  |  |
| 95t          | Joe Flacco to Mike Wallace                | 11/6/16 vs. Pit. |  |  |  |
| 92           | Eric Zeier to Derrick Alexander           | 12/7/97 vs. Sea  |  |  |  |
| 87t          | Steve McNair to Mark Clayton              | 12/10/06 at KC   |  |  |  |
|              |   |                  |  |  |  |

#### RAVENS CATCHES OF 50+ YARDS

| 2016 NFL SEASON  |              | RAVENS SINGLE SEASONS |              |  |
|------------------|--------------|-----------------------|--------------|--|
| <u>Team</u>      | 50+ Yd. Rec. | <u>Year</u>           | 50+ Yd. Rec. |  |
| Miami            | 11           | 1998                  | 8            |  |
| New England      | 8            | 1999                  | 8            |  |
| San Diego        | 8            | 2016                  | 7            |  |
| Washington       | 8            | 2013                  | 6            |  |
| Baltimore, Atlar | nta <b>7</b> | 1996, 201             | 10 5         |  |

### C.J. MOSLEY NOTES

## 3=0

#### **MOSLEY MANS THE MIDDLE**

### NFL DEFENDERS W/ 450 TACKLES, 5 INTs & 5 SACKS (Since 2014)

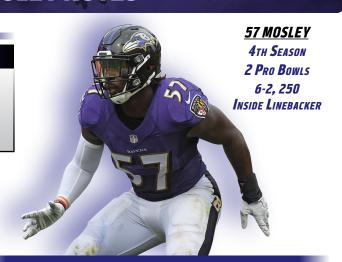
| Player (Team)       | <u>Tackles</u> | <u>INTs</u> | <u>Sacks</u> |
|---------------------|----------------|-------------|--------------|
| Luke Kuechly (Car.) | 480            | 9           | 7.0          |
| C.J. Mosley (Bal.)  | 458            | 8           | 8.0          |

#### C.J.'S STOPS

**LB C.J. Mosley**, Baltimore's 2014 first-round draft pick and a two-time Pro Bowler, has produced the NFL's fifth-most total tackles (458) over the past four seasons.

### NFL'S TACKLE LEADERS (Since 2014)

|            | •                        |                |
|------------|--------------------------|----------------|
| <u>Rk.</u> | Player (Team)            | <b>Tackles</b> |
| 1.         | Bobby Wagner (Sea.)      | 507            |
| 2.         | Luke Kuechly (Car.)      | 480            |
| 3.         | Preston Brown (Buf.)     | 477            |
| 4.         | Lavonte David (TB)       | 464            |
| 5.         | C.J. Mosley (Bal.)       | 458            |
| 6.         | K.J. Wright (Sea.)       | 442            |
| 7.         | Lawrence Timmons (Mia.)  | 441            |
| 8.         | Telvin Smith (Jax.)      | 431            |
| 9.         | Demario Davis (NYJ)      | 420            |
| 10.        | Christian Kirksey (Cle.) | 395            |
|            |                          |                |



#### A TACKLE MACHINE

Two-time Pro Bowler LB C.J. Mosley ranks sixth in the NFL in total tackles (121) entering Week 16. He has also tallied 8 TFL, 2 INTs (1 for a 63-yard TD), 1 sack, 3 FRs and 3 FFs.

#### **NFL'S TACKLES LEADERS / 2017 SEASON**

| Rk. | <u>Player</u>            | Total Tackles | <u>Solo</u> |
|-----|--------------------------|---------------|-------------|
| 1.  | Zach Brown (Was.)        | 127           | 84          |
| 2.  | Blake Martinez (GB)      | 125           | 84          |
|     | Joe Schobert (Cle.)      | 125           | 73          |
| 4.  | Christian Kirksey (Cle.) | 124           | 76          |
| 5.  | Bobby Wagner (Sea.)      | 122           | 89          |
| 6.  | C.J. Mosley (Bal.)       | 121           | 86          |

#### **MOSLEY QUICK HITS**

- ✓ In 2016, Mosley tallied 92 stops, 5 TFL, 4 INTs, 8 PD and 1 FF, earning the second Pro Bowl honor of his career.
- ✓ Mosley was the NFL's only player with at least 125 tackles, 3 sacks and 2 INTs in 2014, when he finished second to DT Aaron Donald in the 2014 NFL Defensive Rookie of the Year voting.
- ✓ Mosley (2014), Daryl Smith (2013) & Ray Lewis (1998, 1999, 2000 & 2001) are the only Raven defenders to register at least 115 tackles, 3 sacks and 2 INTs in a single season.
- ✓ Mosley is the first-ever Ravens rookie to earn Pro Bowl honors (2014).



Total Tackles NFL's 5th Most Since 2014



2017 NFL Defenders w/ 115 tackles, 2 INTs & 1 sack (Mosley & Bobby Wagner)



Total Tackles
Ravens Most in 2017
(Sixth in NFL)



Pro Bowls for Mosley in Just Three Full Seasons

#### **'BACKER THEFTS**

LB C.J. Mosley has produced the NFL's second-most INTs by an LB (8) since Mosley entered the NFL in 2014. Mosley has 2 thefts in 2017, including a 63-yard pick-6 in Week 8 vs. the Dolphins.

### INTS / NFL LINEBACKERS (Since 2014)

| (311106 2014)            |
|--------------------------|
| 1. Luke Kuechly (Car.)9  |
| 2. C.J. Mosley (Bal.) 8  |
| 3. Thomas Davis (Car.) 7 |
| Jordan Hicks (Phi.) 7    |
| Ryan Shazier (Pit.) 7    |
| Telvin Smith (Jax.) 7    |

### INTS / RAVENS LINEBACKERS

### INTS / RAVENS LINEBACKERS (Single-Season History)

| (Single Season History) |    |
|-------------------------|----|
| 1. Ray Lewis (2003)     | 6  |
| 2. C.J. Mosley (2016)   | .4 |
| 3. Zachary Orr (2016)   | 3  |
| Ray Lewis (3 times)     | 3  |
| Daryl Smith (2013)      | 3  |
|                         |    |

### YANDA, B. WILLIAMS & JUDON NOTES



"Of the many traits that have marked Yanda as a great player over the years, one is his ability to shift positions without losing effectiveness. That versatility is a product of his intelligence and his underappreciated athleticism. He's also a straight-up tough dude, much like Terrell Suggs on the other side of the ball. Only the elite of the elite guards earn serious Hall of Fame consideration. Yanda belongs in that realm." — Childs Walker, The Baltimore Sun

#### PERENNIAL PRO BOWLER

The 2016 campaign marked the sixth-consecutive Pro Bowl invite for **G Marshal Yanda**. The 11-year veteran has played in 146 games (135 starts) during his career, ranking as the second-most games played among offensive linemen in Ravens history (Jonathan Ogden – 177). Prior to the 2015 campaign, Ravens' season ticket holders voted Yanda as one of the Top 10 players in the franchise's 20-year existence.

#### MOST PRO BOWLS / ACTIVE NFL OFFENSIVE LINEMEN

| Rk. Player (Team)                       | Pro Bowls |
|---|-----------|
| <ol> <li>T Joe Thomas (Cle.)</li> </ol> | 10        |
| 2. T Jason Peters (Phi.)                | 9         |
| 3. C Nick Mangold (FA)                  | 7         |
| 4. G Marshal Yanda (Bal.)               | 6         |
| G Jahri Evans (GB)                      | 6         |



#### WILLIAMS ANCHORS RUN "D"

**DT Brandon Williams** continues to be a powerful force in the trenches, even though he missed Weeks 3-6 (four games) with a toe injury. During that time, Baltimore struggled to stop the run. Over the past seven games, however, with Williams at full strength, the Ravens have been stout battling opposing ground games.

### RUSHING YPG ALLOWED (Since Week 8 / Past 7 Games)

| (Silice Week o / Past / G | annesj |
|---------------------------|--------|
| 1. Tennessee Titans       | . 74.3 |
| 2. Baltimore Ravens       | . 74.9 |
| 3. Philadelphia Eagles    | . 76.0 |
| 1 Arizona Cardinals       |        |

### RUSHING AVG. YPC ALLOWED (Since Week 8 / Past 7 Games)

| (Since week 8 / Past / Games) |      |  |
|-------------------------------|------|--|
| 1. Tennessee Titans           | 3.38 |  |
| 2. Arizona Cardinals          | 3.39 |  |
| 3. Denver Broncos             | 3.49 |  |

4. Baltimore Ravens ... 3.52



#### ALL-AROUND DEFENDER

NFL DEFENDERS / 2017 SEASON (w/ at Least 50 Tackles, 15 TFL, 5 Sacks, 1 FF & 1 FR)

| <u>Defender</u>         | <u>Tackles</u> | <u>TFL</u> | <u>Sacks</u> | <u>FFs</u> | <u>FRs</u> |
|-------------------------|----------------|------------|--------------|------------|------------|
| Matthew Judon (Bal.)    | 52             | 15         | 7            | 2          | 1          |
| Melvin Ingram (LAC)     | 51             | 17         | 10           | 1          | 2          |
| Jadeveon Clowney (Hou.) | 50             | 20         | 9            | 2          | 2          |

**Note:** Judon's 15 TFL tie for the NFL's fifth most entering Week 16. Last Sunday at Cleveland, he tallied 3 TFL, including 1 sack.

### JEFFERSON, WOODHEAD & CARR NOTES



#### DROPPIN' FOR LOSS

In 2016, **S Tony Jefferson**'s 13 tackles for loss led all NFL defensive backs. The 13 TFL rank as the NFL's most by a DB in a season since the stat began being tracked in 2008. Since 2015, Jefferson leads the NFL in TFL by a DB, with 24 such stops.

#### MOST TACKLES FOR LOSS / NFL DEFENSIVE BACKS / SINCE 2015

| <u>Rk.</u> | <u>Player</u>         | Tackles for Los |
|------------|-----------------------|-----------------|
| 1.         | Tony Jefferson (Bal.) | 24              |
| 2.         | Tyrann Mathieu (Ari.) | 20              |
| 3.         | Kenny Vaccaro (NO)    | 18              |
| 4.         | Landon Collins (NYG)  | 17              |
|            | Reshad Jones (Mia.)   | 17              |

"No disrespect to any of the guys I've played with, but it's nice not to have to explain why I do certain things or why I'm doing this in this coverage. From Day One, [Jefferson] already had a feel for how I play and how to work off me. ... It frees me up a lot more mentally. I don't have to tell him after each play why I did this or, before the snap, say, 'Let's do this.' He already knows. That is just light years ahead of most guys I've played with. I've loved every guy I've played with, but he's just on another level."

- Eric Weddle, Ravens Safety



**NFL Safeties in 2017** 



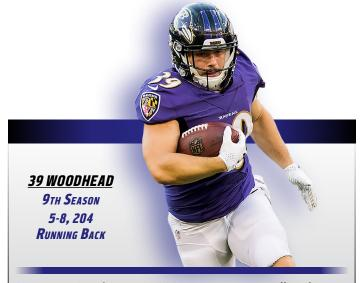
TACKLES FOR LOSS Most Among NFL Safeties since 2015



#### JEFFERSON MAKES HIS MARK

MOST SINGLE-SEASON TACKLES FOR LOSS / NFL DBs / SINCE 2008

| <u>Rk.</u> | <u>Player</u>           | <u>Year</u> | <b>Tackles for Loss</b> |
|------------|-------------------------|-------------|-------------------------|
| 1.         | Tony Jefferson (Ari.)   | 2016        | 13                      |
| 2.         | Antoine Winfield (Min.) | 2008        | 12                      |
| 3.         | Six Players             | n/a         | 11                      |



Since entering the NFL in 2009, **RB Danny Woodhead** is one of five players (Jamaal Charles, Matt Forte, LeSean McCoy & Darren Sproles) to produce at least 15 rushing TDs and 15 receiving TDs. (He has 15 rushing & 17 receiving scores.)

### SINCE 2009 / NFL PLAYERS WITH AT LEAST 15 RUSHING & 15 RECEIVING TOUCHDOWNS

✓ Danny Woodhead
✓ Jamaal Charles
✓ Matt Forte
✓ LeSean McCoy
✓ Darren Sproles



#### CARR A STEADY VETERAN

4. C.J. Mosley . . . . . . . . . 2

L. Webb, M. Humphrey. . 2

| (2017 Season) |                     |             |  |
|---------------|---------------------|-------------|--|
| <u>Rk.</u>    | <u>Team</u>         | <u>INTs</u> |  |
| 1.            | Baltimore           | 22          |  |
| 2.            | Jacksonville        | . 20        |  |
| 3.            | Philadelphia        | . 17        |  |
| 4.            | Buf., Det., LAC, NO | . 16        |  |
| 8.            | LA Rams             | . 15        |  |

**NFL INTERCEPTIONS** 

Quick Hit: Brandon Carr's 9 PD rank No. 1 on the team (tied, J. Smith & M. Humphrey).

### SAM KOCH NOTES

#### **SOARING WITH SAM**

Pro Bowl **P Sam Koch** owns a 45.2 career gross average and 39.6 career net, both marks that rank first in Ravens history. In 2014, Koch posted a career-high and Ravens franchise-record 47.4-yard gross and 43.3-yard net average.

### CAREER GROSS PUNTING AVG. (Ravens History)

| <u>Rk.</u> | <u>Player</u>   | <u>Avg.</u> |
|------------|-----------------|-------------|
| 1.         | Sam Koch        | .45.2       |
| 2.         | Greg Montgomery | 43.2        |
| 3.         | Dave Zastudil   | .41.6       |

### CAREER NET PUNTING AVG. (Ravens History)

| Rk. | <u>Player</u>   | Avg. |
|-----|-----------------|------|
| 1.  | Sam Koch        | 39.6 |
| 2.  | Greg Montgomery | 37.2 |
| 3.  | Kyle Richardson | 35.4 |



#### **KOCH DOMINATES**

No punter in 2017 has been more successful at pinning opponents deep in their own territory than **P Sam Koch**.

| PUNTS INSIDE 20    | PUNTS INSIDE 10     | PUNTS INSIDE 5    |
|--------------------|---------------------|-------------------|
| 1. Sam Koch 37     | 1. Sam Koch 16      | 1. Andy Lee 6     |
| 2. Kevin Huber31   | 2. Marquette King13 | 2. Sam Koch 5     |
| 3. Three Players29 | Andy Lee 13         | Britton Colquitt5 |

"He is composed, he is resilient, and he's not easily rattled. People don't really expect it from a punter, but I definitely think Sam Koch carries that special Raven persona."

- Terrell Suggs, Ravens Outside Linebacker

#### SAM IN THE 20

**P Sam Koch** is the Ravens' all-time leader in punts inside the 20. In 2010, he posted a career-high 39 boots inside the 20, which were the NFL's second most and tie for 11th all time in league history.

\* In 2017, Koch's 37 punts inside the 20 rank No. 1 in the NFL. \*

| (Ravens All-Time History) |              |     | R        |
|---------------------------|--------------|-----|----------|
| Rk. Player                | <u>In 20</u> | Rk. | <u>P</u> |
| 1. Sam Koch               | 354          | 1.  | S        |
| 2. Kyle Richardson        | 128          |     | K        |
| 3 Dave Zastudil           | 20           | 2   | C        |

**PUNTS INSIDE THE 20** 

### PUNTS INSIDE THE 20 (Ravens Single Seasons)

|    | - layer ( lear)          |      |
|----|--------------------------|------|
| 1. | Sam Koch (2010)          | . 39 |
|    | Kyle Richardson (1999) . | . 39 |

3. Sam Koch (2016/2017) . . 37

#### RAVENS IRONMAN

#### RAVENS CONSECUTIVE GAMES PLAYED / ALL-TIME STREAKS

| Rk. Player                       | <u>Games</u> | <u>Years</u> |
|----------------------------------|--------------|--------------|
| 1. Sam Koch                      | 190          | 2006-present |
| <ol><li>Jarret Johnson</li></ol> | 129          | 2003-11      |
| <ol><li>Joe Flacco</li></ol>     | 122          | 2008-2015    |

#### **BALTIMORE RAVENS MOST ALL-TIME GAMES PLAYED**

| <u>Rk.</u> | <u>Player</u>  | <u>Games</u> | <u>Years</u> |
|------------|----------------|--------------|--------------|
|            | Ray Lewis      | 228          | 1996-2012    |
| 2.         | Terrell Suggs  | 211          | 2003-present |
| 3.         | Matt Stover    | 207          | 1996-2008    |
| 4.         | Sam Koch       | 190          | 2006-present |
| 5.         | Jonathan Ogden | 177          | 1996-2007    |

#### PINNING 'EM DEEP

Dating back to 2006, when he entered the NFL, **P Sam Koch**'s 354 punts inside the 20 rank second in the NFL.

#### **NFL PUNTS INSIDE THE 20 / SINCE 2006**

| <u>Rk.</u> | <u>Player</u>        | <u>In 20</u> |
|------------|----------------------|--------------|
| 1.         | Dustin Colquitt (KC) | 392          |
| 2.         | Sam Koch (Bal.)      | 354          |
| 3.         | Andy Lee (Ari.)      | 330          |

Koch earned AFC Special Teams Player of the Week honors (Week 12 vs. Hou.) for placing 5 punts inside the 20, booting a 51.3 gross average and completing a 22-yard first-down pass on a fake punt.

#### PRO BOWL PUNTER



In his 10th season (2015), **P Sam Koch** was finally named to his first Pro Bowl, as the standout punter's net average (42.9) ranked No. 2 in the NFL, while his gross average (46.7) was ninth. Koch also dominated the league in 2014, producing the No. 1 net (43.3) and No. 3 gross (47.4) averages.

#### **NOTE THE QUOTE**

#### ESPN.com's Kevin Seifert on Sam Koch's arsenal of punts:

"Some are designed to hook toward the sideline with maximum hang time. Others use an intentionally low trajectory to aid coverage teams. He has a knuckler and one kick that drops, from the returner's perspective, roughly in the shape of the letter "S." He's debuted a "boomerang" punt that does just what you would imagine it might. Most, but not all, of these punts are intended to discourage a clean catch and minimize the return.

"It's not unusual for NFL punters to develop a "changeup" of sorts, but no one has ever had multiple options at the ready. ... The NFL changes every day, but there are only a few moments in each generation when it transforms. This is one of them. In plain sight, Sam Koch and the Ravens have introduced a new way to punt."



Punts In 20 NFL's Fourth Most Since 2014



Net Punt Average NFL's Fourth Best Since 2014



Gross Punt Average NFL's 11th Best Since 2014

### JUSTIN TUCKER NOTES

#### TUCKER THE ALL-TIME BEST

K Justin Tucker is the NFL's most accurate kicker of all time, hitting on 197 of 219 FGAs to produce a 90.0 success rate. This season, he has made 29 of 32 attempts, with his misses coming from 58, 62 and 46 (blocked) yards.

#### **BEST CAREER FIELD GOAL PERCENTAGE** (NFL History / Min. 100 Att.)

| Rk. | <u>Player</u>      | FGM-FGA | Pct. |
|-----|--------------------|---------|------|
| 1.  | Justin Tucker      | 197-219 | 90.0 |
|     | Dan Bailey         | 182-204 | 89.2 |
| 3.  | Stephen Gostkowski | 336-384 | 87.5 |
| 4.  | Stephen Hauschka   | 214-245 | 87.3 |
| 5.  | Robbie Gould       | 322-371 | 86.8 |



"We've got the best kicker in the league. There's no doubt about it. It's great to have a kicker with ice in his veins." - Terrell Suggs, Ravens OLB

| TUCKER'S CAREER STATS |             |               |              |              |            |              |      |           |            |            |
|-----------------------|-------------|---------------|--------------|--------------|------------|--------------|------|-----------|------------|------------|
| <u>Year</u>           | <u>1-19</u> | <u> 20-29</u> | <u>30-39</u> | <u>40-49</u> | <u>50+</u> | <u>Total</u> | Pct. | <u>LG</u> | <u>PAT</u> | <u>Pts</u> |
| 2012                  | 0-0         | 8-8           | 8-8          | 10-13        | 4-4        | 30-33        | 90.9 | 56        | 42-42      | 132        |
| 2013                  | 0-0         | 10-10         | 12-13        | 10-11        | 6-7        | 38-41        | 92.7 | 61        | 26-26      | 140        |
| 2014                  | 0-0         | 10-10         | 11-11        | 4-4          | 4-9        | 29-34        | 85.3 | 55        | 42-42      | 129        |
| 2015                  | 0-0         | 10-10         | 9-9          | 10-11        | 4-10       | 33-40        | 82.5 | 52        | 29-29      | 128        |
| 2016                  | 0-0         | 4-4           | 10-11        | 14-14        | 10-10      | 38-39        | 97.4 | 57        | 27-27      | 141        |
| 2017                  | 0-0         | 7-7           | 7-7          | 10-11        | 5-7        | 29-32        | 90.6 | 57        | 34-34      | 121        |
| Totale                | 0-0         | 10_10         | 57-50        | 58-64        | 22_//7     | 107_210      | an n | 61        | 200_200    | 701        |

#### A TREMENDOUS 2016

In 2016, All-Pro K Justin Tucker connected on 38 of 39 FGAs (lone miss was a block), posting the fifth-best percentage in NFL single-season history. In addition to making 35-straight FGs at one point (tied for fifth-best streak ever), here are several facts about his remarkable season, which is arguably the best ever by a kicker:

- ✓ Tucker's 38 FGs made ranked No. 1 in the NFL. He was also 27-of-27 on PATs. An NFL single-season record 24 of Tucker's 38 FGs made in 2016 came from 40 yards or beyond.
- ✓ Tucker's 10 FGs of 50-plus yards are a Ravens' single-season record. They tie (Blair Walsh, 2012) for the most in NFL history. (Tucker was a perfect 10-for-10 from 50 yards and out during the 2016 season.)
- ✓ Tucker's 141 points ranked second in the league only behind Atlanta's Matt Bryant (158).
- ✓ In Week 12 vs. Cincy, Tucker became just the ninth kicker in league history to make 3 FGs of 50-plus yards in a single game (52, 57 & 54). He is also the first kicker in NFL history to make 3 FGs of 50-plus yards in the first half of a game. (These feats earned him AFC ST POW honors.)

#### **BEST FG PERCENTAGE / NFL SINGLE-SEASON HISTORY**

| <u>Rk.</u> | <u>Player (Team)</u>   | <u>FGM-FGA</u> | <u>Pct.</u> |  |
|------------|------------------------|----------------|-------------|--|
| 1.         | Gary Anderson (1998)   | 35-35          | 100.0       |  |
|            | Mike Vanderjagt (2003) | 37-37          | 100.0       |  |
|            | Jeff Wilkins (2000)    | 17-17          | 100.0       |  |
|            | Tony Zendejas (1991)   | 17-17          | 100.0       |  |
| 5.         | Justin Tucker (2016)   | 38-39          | 97.4        |  |



#### **TUCKER TIDBITS**

40-Plus-Yard FGs

NFL's Most

**Since 2012** 

50-Plus-Yard FGs

NFL's Most

**Since 2012** 

- ✓ Since PATs were moved back in 2015, Tucker (90-of-90) is the only kicker yet to miss.
- ✓ Tucker is a four-time AFC Special Teams Player of the Month, which ranks one more than legends S Ed Reed & K Matt Stover for the most POM awards in Ravens history. (Tucker has also earned seven AFC Special Teams Player of the Week honors.) "Tuck" earned his fourth POM award in Nov. 2017, going 8-for-8 on FGAs and 6-for-6 on PATs.
- ✓ Tucker's 6 FGs on 12/16/13 at Det. set a team record and a single-game NFL high in 2013. Against the Lions, he became the first NFL kicker ever to connect from the 20-, 30-, 40-, 50- & 60-yard range in a game.
- ✓ Tucker's 93.4 career FG% when kicking on grass (99-of-106) ranks as the NFL's best of all time. (The next best is Dan Bailey at 88.1%.)
- ✓ Tucker's 92.3 career FG% (965-of-104) in the second half/overtime ranks as the NFL's best second half/OT mark of all time.



### **JUSTIN TUCKER & ERIC WEDDLE NOTES**

#### TUCK'S CHART TALK

#### **MOST FIELD GOALS MADE / SINCE 2012**

| -          |                         | _          |
|------------|-------------------------|------------|
| <u>Rk.</u> | Player (Team)           | <u>FGM</u> |
| 1.         | Justin Tucker (Bal.)    | 197        |
| 2.         | Stephen Gostkowski (NE) | 195        |
| 3.         | Stephen Hauschka (Buf.) | 173        |
| 4.         | Adam Vinatieri (Ind.)   | 167        |
| 5.         | Matt Bryant (Atl.)      | 161        |

### BEST NFL FIELD GOAL PERCENTAGE (2016 Season)

| <u>Rk.</u> | Player (Team)          | <u>FGM-FGA</u> | Pct. |
|------------|------------------------|----------------|------|
| 1.         | Justin Tucker (Bal.)   | 38-39          | 97.4 |
| 2.         | Matt Bryant (Atl.)     | 34-37          | 91.9 |
| 3.         | Ryan Succop (Ten.)     | 22-24          | 91.7 |
| 4.         | Stephen Hauschka (Sea. | .) 33-37       | 89.2 |
| 5.         | Cairo Santos (KC)      | 31-35          | 88.6 |
| 6.         | Two Players            | 27-31          | 87.1 |

#### **MOST NFL POINTS / SINCE 2012**

|     | •                       |               |
|-----|-------------------------|---------------|
| Rk. | Player (Team)           | <u>Points</u> |
| 1.  | Stephen Gostkowski (NE) | 882           |
| 2.  | Justin Tucker (Bal.)    | 791           |
| 3.  | Stephen Hauschka (Buf.) | 746           |
| 4.  | Matt Bryant (Atl.)      | 721           |
| 5.  | Adam Vinatieri (Ind.)   | 717           |

### BEST FIELD GOAL PERCENTAGE / ROOKIES (NFL History)

| <u>Player (Year)</u>     | FGM-FGA   | Pct.   |
|--------------------------|---|--|
| Blair Walsh (2012)       | 35-38   | 92.1   |
| Justin Tucker (2012)     | 30-33   | 90.9   |
| Cody Parkey (2014)       | 32-36   | 88.9   |
| Alex Henery (2011)       | 24-27   | 88.9   |
| Chandler Catanzaro (2014 | 1) 29-33  | 87.9   |
| Dan Bailey (2011)        | 32-37   | 86.5   |
|                          | Blair Walsh (2012)<br>Justin Tucker (2012)<br>Cody Parkey (2014)<br>Alex Henery (2011)<br>Chandler Catanzaro (2014) | Blair Walsh (2012) 35-38 <b>Justin Tucker (2012) 30-33</b> Cody Parkey (2014) 32-36  Alex Henery (2011) 24-27  Chandler Catanzaro (2014) 29-33 |

### CONSECUTIVE FIELD GOALS MADE (All-Time NFL Streaks)

|            | (                         |          |
|------------|---------------------------|----------|
| <u>Rk.</u> | Kicker (Years)            | FGs Made |
| 1.         | Adam Vinatieri (2015-16)  | 44       |
| 2.         | Mike Vanderjagt (2002-04) | 42       |
| 3.         | Gary Anderson (1997-98)   | 40       |
| 4.         | Matt Stover (2005-06)     | 36       |
| 5.         | Justin Tucker (2015-16)   | 35       |
|            | Adam Vinatieri (2013-14)  | 35       |
|            |                           |          |

### BEST FIELD GOAL PERCENTAGE (Ravens Single-Season History)

|                | (Mavens single season mistory) |         |      |  |  |  |  |  |  |  |
|----------------|--------------------------------|---------|------|--|--|--|--|--|--|--|
| <u>Rk.</u>     | Player (Year)                  | FGM-FGA | Pct. |  |  |  |  |  |  |  |
| 1.             | Justin Tucker (2016)           | 38-39   | 97.4 |  |  |  |  |  |  |  |
| 2.             | Matt Stover (2006)             | 28-30   | 93.3 |  |  |  |  |  |  |  |
| 3.             | Justin Tucker (2013)           | 38-41   | 92.7 |  |  |  |  |  |  |  |
| 4.             | Justin Tucker (2012)           | 30-33   | 90.9 |  |  |  |  |  |  |  |
| 5.             | Matt Stover (2004)             | 29-32   | 90.6 |  |  |  |  |  |  |  |
| (min. 16 att.) |                                |         |      |  |  |  |  |  |  |  |

#### TUCKER'S GAME-WINNERS

### 12

#### Career game-winning FGs by K Justin Tucker:

- 2016: Week 3 at Jax., 53 yards
- 2016: Week 2 at Cle., 49 yards
- 2015: Week 11 vs. STL, 47 yards
- 2015: Week 8 vs. SD, 39 yards
- 2015: Week 4 at Pit., 52 yards OT
- 2014: Week 3 at Cle., 32 yards
- 2013: Week 15 at Det., 61 yards
- 2013: Week 10 vs. Cin., 46 yards OT
- 2013: Week 5 at Mia., 44 yards
- 2012: Div. at Den., 47 yards 20T
- 2012: Week 12 at SD, 38 yards OT
- 2012: Week 3 vs. NE, 27 yards

"He's very valuable. I'm a Justin Tucker guy, along with Morgan [Cox, snapper] and Sam [Koch, holder]. It's a team effort in there with the protection, and those guys do a good job. But when it's all said and done, the kicker is key. He's the guy that's going to knock it through the uprights, and there's nobody better than Justin Tucker."


- John Harbaugh, Ravens Head Coach

#### THE SECONDARY'S SERGEANT

**S Eric Weddle**'s 29-career INTs rank third among active safeties. In his first year (2016) as a Raven, he earned Pro Bowl honors by producing a team-high 4 picks (tied, C.J. Mosley) and 89 tackles. The four-time All-Star has already posted 6 INTs this season, ranking as a team high and tying (two players) for second in the NFL.

# NFL INTERCEPTIONS LEADERS / ACTIVE NFL SAFETIES 32 WEDDLE Rk. Player (Team) INTs Yards TDs 11TH SEASON 1. DeAngelo Hall (Was.) 43 838 5 4 Pro Bowls 2. Reggie Nelson (Oak.) 35 483 1 5-11. 200

2. Reggie Nelson (Oak.) 35 483 1
3. Eric Weddle (Bal.) 29 467 4
4. Mike Adams (Car.) 27 326 2



#### **INTERCEPTIONS LEADERS / SAFETIES / SINCE 2016**

| <u>Rk.</u> | Player (Team)          | <u>INTs</u> | <u>Yards</u> | <u>TDs</u> |
|------------|------------------------|-------------|--------------|------------|
| 1.         | Eric Weddle (Bal.)     | 10          | 177          | 1          |
| 2.         | Ha Ha Clinton-Dix (GB) | 8           | 80           | 0          |
|            | Micah Hyde (Buf.)      | 8           | 75           | 0          |
| 4.         | Landon Collins (NYG)   | 7           | 93           | 1          |
| 5.         | Five Players           | 6           | n/a          | n/a        |



900 tackles, 25 INTs & 5 sacks



SAFETY

Active NFL Safeties (Weddle, D. Hall & R. Nelson) w/ 25 INTs & 85 PD



Team-Leading INTs in 2017

(10 total as a Raven)

## 3

### RAVENS IN OUR COMMUNITY

#### **PURPLE WINE AND DINE**





On Tuesday, Dec. 5, the Baltimore Ravens hosted their annual *Purple* Wine and Dine inside the Ravens locker room at M&T Bank Stadium. Members of *Purple*, the official women's fan club of the Ravens, enjoyed a night that included dinner, wine, beer and free Ravens giveaways. Ravens players **G/T Jermaine Eluemunor**, **G/C Ryan Jensen**, (pictured top left), **DB/LB Anthony Levine Sr.** (pictured top right) and **G/T Alex Lewis** were on hand throughout the evening to sign autographs, take photographs and mingle with attendees.

#### BGE HOME GIFT OF WARMTH

The Baltimore Ravens and BGE HOME partnered to spread holiday cheer through their annual Gift of Warmth program. On Monday, Dec. 11, BGE HOME suprised one deserving family with a brand new heating system free of charge. Ravens **TE Benjamin Watson** and mascot Poe were onsite in Dundalk to meet the family and deliver Ravens holiday items during the installation. Prior to receiving the new heating system, the family had no working heat source in its home, forcing everyone to rely on small space heaters to stay warm. The BGE HOME Gift of Warmth is a program that each year provides two families throughout the Baltimore area with the means neccessary to stay warm during the winter months.



#### SHOP WITH A JOCK

Ravens **S Tony Jefferson** hosted his "Shop With a Jock" celebrity shopping event on Tuesday, Dec. 5 at the Walmart in Cockeysville. Nearly 50 children from the Boys and Girls Clubs of Metropolitan Baltimore spent the evening selecting gifts on their Holiday wish lists. **CB Brandon Carr, S Chuck Clark, LB Kamalei Correa, CB Robertson Daniel, CB Jaylen Hill** and **DE Bronson Kaufusi** all joined Jefferson to serve as personal shoppers for the youth. As part of the event, each child participant also received dinner and a t-shirt.





### JOHN HARBAUGH MONDAY PRESS CONFERENCE: WEEK 16 VS. COLTS

**Opening statement:** "Good to see everybody – appreciate you being here. Coming off a good victory, we are entering into a short week, so the schedule gets accelerated. We'll be on a six-day schedule. The Colts had nine days [preparation] since last Thursday, so we have some catching up to do. That's what we're working on doing right now."

How nice is it to have these last two games be at home? (David Ginsburg) "We're looking forward to the next two games. We're looking forward to our crowd. We've only had six [games] at home so far. We've had eight on the road already. You get eight and eight. These will be two of our home games, so they're very valuable to us, as you said. We're hoping we play our best football on the last two games of the season. We're going to need to play our best football to accomplish what we're trying to accomplish. We love for our crowd to be at their best, too. Be excited, and make it a really tough environment to play in for our opponents."

OLB Terrell Suggs used the term "having blinders on," and RB Javorius Allen was talking about how he didn't even know who won and lost yesterday. Have you been pleased with the team's focus, in terms of not waiting on other results? Everyone is curious about scenarios. Do you feel that your team has been pretty in-tune to just worrying about themselves these last couple weeks? (Jeff Zrebiec) "We played a tough game last Sunday night in Pittsburgh — obviously, a very hard-fought game, a very physical game. It was a little bit of a quick turnaround emotionally for us, and physically. Our guys got ready to go play another tough, physical, in-division road game at a place where we always have tough games against [the Browns]. I thought they did a really good job of that. To me, that's what they did. They got focused on the game, on the task at hand, kept it about that, and that's what we need to do again this week. We need to keep it about the challenge that's in front of us and play our best football."

Is it easier, in any way, because you don't really have to pay attention too much [to playoff scenarios]? It's in front of you. (Jerry Coleman) "That's a good thing to think about, to consider. I'm not thinking about that — whether it's easy or not. It doesn't really matter."

Not necessarily easier, but all you have to do is win. It doesn't really matter what happens around you. Is that an easy sell for you as a coach? (David Ginsburg) "I'm just not even going there with the questions. We have to win the next game. That's how we look at it. So all the other stuff, I think is great. You write about it and analyze it and think about it and discuss it, and it's cool and fun – but not for us. That's not what we're thinking about. It doesn't matter if it's easy or hard or what would be better or what if this happens. That's a distraction for us. Our thing is, 'Man, we have to get in here Tuesday, and we have to get to work on the Colts, because we have some things that we need to understand about this team that we're playing.' We need to be prepared out there Sunday and play our best football. Execute, defend, understand what their formations mean, understand when their pressures are coming, where they're coming from, understand their individual players and how to block them. All the other stuff? It doesn't matter to us. We have work to do."

Are you happy with the way you guys finished this season on the road? You were 4-4. Obviously, you would have liked to win every game on the road, but is going 4-4 the right formula to take care of business at home? (Jerry Coleman) "We just need to win the last game. We would've liked to have won the one before that. We want to go back and look at all the games. We would have liked to have won a couple more of those, but it's water under the bridge now. All the other stuff is good after-the-season conversation. That's it, really."

Can you speak to the resiliency your team has shown and despite all these injuries ... There have been a lot around the whole league, and you have had your share, but are you proud of the way this team has regrouped? The offensive line and the defensive backfield [have dealt with injuries]. (David Ginsburg) "I do appreciate the character of our team and the resilience of our team and the mental toughness and the focus and the ability to get right at the task at hand and push aside the stuff that is not important and get right at what is important and deal with adversity when it happens, to your point, with the different injuries. You are right; it is all around the league. Every team deals with it to one degree or another. We dealt with it quite a bit early and then middle of season. Our guys handled it, and they kept fighting through it. The reports of our demise, I guess, were greatly exaggerated. But we have a long way to go, and it runs through M&T Bank Stadium on [Saturday]."



We know you gave P Sam Koch the game ball on Sunday. Being with your expertise in special teams, what kind of expertise does it take for a punter to consistently get it down to that 5-yard [line] range? (Jamison Hensley) "That is really a good point. Sam is probably more precise than certainly any punter I have seen – not just been around, but seen. They say the ball takes funny bounces for a reason. It is oblong, and it does. You can't predict it, but I will tell you, Sam Koch seems like he has perfected that oblong somehow, some way, because it rarely takes off into the end zone. That is the measuring stick. We have all watched a lot of football, and we kind of know, 'Man, how is he getting all these balls to bounce up and to bounce back?' The precision, I would say, is at the highest level. Exactly how he does it? I have no idea. They have their techniques they work on. He would be the right guy to ask, but he probably won't tell you. I can't tell you, so I guess people aren't going to know. (laughter) But it is amazing."

How pleased are you with what WR Mike Wallace has done since the bye week? It is no secret the numbers were down the first half of the season, but it seems like he has been a consistent producer the past few weeks. (Luke Jones) "It speaks to that you don't get caught up in all that stuff. You try not to get dragged into those conversations and those questions, because you realize that they really don't mean too much. You just have to keep fighting through it. Some games, those opportunities happen. Sometimes, they don't. There are a lot of different reasons, but a guy like Mike Wallace is always confident — as you know — and he always works hard. Opportunities are going to come his way, and he is going to make those plays. He had a couple really great catches for us. That one on the left sideline, where he battled off, there was a lot of contact there, and he came up with that catch. Joe [Flacco] made a great throw. We had what — four, five, six chunk passes that were really huge for us in the game; that really opened it up for our offense. That is what we need to do."

WR/RS Chris Moore had some great plays on special teams, and the week before, he had the receiving touchdown. How proud are you of how he has emerged? (Jordan Schatz) "Chris Moore is a guy that we really do think is an emerging player, as you said. I feel like it is time for him to break out. When he didn't make the one play on the deep in-route, I just went over and told him ... He said, 'I know, I have to make this catch.' Sometimes, it is like I want to say, 'Do you realize how talented you are? Do you really, in your heart, understand how good you can be?' He is going to be. He is going to be a special player, because of what you said. [His] special teams plays are borderline spectacular. When he gets the ball in his hands, you can see the talent and the speed. He plays as fast or faster than anyone we have when you calculate game speed. Yes, we are looking for big things from him, for sure. I would like for it to be [Saturday] afternoon, too. That would be great. You hear that, Chris [Moore]?" (laughter)

It seems like every week we are talking about RB Javorius "Buck" Allen. Yesterday, they had a really good defense, and he was able to find yards. How have you seen him get better? (Todd Karpovich) "Yes, that is a great point. 'Buck' Allen is an all-around consistent player, an all-around really good player – everything he does. [He] runs the ball, pass protection, catches the ball out of the backfield, always knows what to do, special teams, he is on the punt team, he is on the kickoff team, he is on the punt return team, he is on the kickoff return team. He is a four-phase guy in special teams – always gets the job done. He has really progressed into what we all hoped he was going to be when we drafted him. I say with him, too, it is not over yet. He continues to improve. I think his best football is still in front of him."

When we talk to QB Joe Flacco, he will never say where he is, as far as health. From what you have heard, how much healthier is he now? He was dealing with that back issue in preseason, but how healthy is he now compared to earlier in the season? (Jamison Hensley) "I really don't know. I probably wouldn't give you the answer if I knew, but I really don't know. How can you gauge that? I am sure he is healthier. How much? That is impossible to say, really, unless you are him, and he is not going to tell you, probably, as you said."

Have you ever seen yardage measured with an index card? (Jerry Coleman) "I am going to stay away from that one. I like [NFL official] Gene Steratore a lot. I think he does a great job, does a great job."

It was a wild scene on the plane last night. (Ravens senior VP of public and community relations Kevin Byrne) "Oh man, it was great. It was great."

(Reporter, Jim Forner: "I told them to stop the plane so I could keep the signal!") "I got off the plane ... What Kevin [Byrne] is talking about is ... I didn't even know we had WiFi, and we could get it. All of a sudden, everyone is watching it, so I figured out how to finally get it on [the plane's TV]. We had the New England-Pittsburgh game that everyone is watching on the plane. Guys are yelling and screaming. We all got into it; coaches got into it. I could not believe a couple of calls. I'm screaming, 'How could you do that?' It was like being in your basement; it was like being in your 'man cave' with all your best friends looking at



a football game. Everyone is yelling, everyone is screaming, rooting for different teams. Most of us probably, you know who we were probably rooting against. But that is just human nature. I got off the plane, and I thought that Pittsburgh won. It looked like it was a catch, and [the TV signal] went out. See, New England scored, and then the video went out. Then, [the Steelers] are at the 10-yard line. We are like, 'How did they get down there so fast? Was it a kick return? What happened?' Nobody knew. But they were, and then, bam, it was a touchdown. Then, it [the signal] went out again. Then, I got off the plane. I am driving home, flipping through the radio and got NFL Network for a minute. I heard the Tennessee game – the end of that – which was cool. Then, they explained what happened in the Pittsburgh game. [They said], 'A catch. No catch. Nobody knows what a catch is!' Which is probably true. Pittsburgh ended up not winning. It is just crazy. It is the NFL, which is why people love it. We were in one of those games just a week before, so we know how it goes."

Off of that catch, are you able to use that as a teaching moment? It has bitten a couple of teams. You do not want it to bite your own team. Are you able to use that as a coaching moment to your pass catchers? Do you say, "Here is what you need to do when you are falling to the ground."? Do you use that as a teaching moment? (Sarah Ellison) "That is probably a really good point. What we do is ... That is one of many examples of that. We have 'Plays of the Week' every Friday, where we show those kind of plays to our team and talk about it, whether it is rules or techniques and things like that and try to learn from every other situation around the league every week. It is really valuable. It is a really valuable tool, and we usually use the TV copies, because they give you the best views."

Any other injury updates? You talked about MRIs for WR Jeremy Maclin and DT Carl Davis? (Jamison Hensley) "Nothing serious with those guys, in a sense that they would be out for the season. I think that's quite a statement, given the fact that there's not a lot of season left – up to six games. We expect both of those guys back as soon as possible. I think both of those guys will do everything they can to get back this week, [with] varying degrees of likelihood. It kind of depends on how they come along the next couple of days and how they progress. Anywhere from maybe more likely that it wouldn't be this week and maybe the week after, but you never know. It could be this week with both these guys or either one of those guys. We'll just see how they progress. They wouldn't have to practice to play in the game at this stage. They'll go to work, and they'll do everything they can to be ready for Sunday, I'm sure."

How happy were you for OLB Za'Darius Smith – a guy who has worked really hard to make that kind of impact play and to come up with a strip-sack in a clutch moment? How pleased were you to see that from him? (Ryan Mink) "I was pleased to see it for all of us, but I was happy for him, too. That's kind of how you look at it as a coach. You like to see guys succeed and [see] where the hard work is put in to make a play like that. It was a quick throw [by DeShone Kizer], and he just had a tremendous out in-and-out move. He kind of faked it – he was going to go to a power move, bull-rushed the tackle back, and he slipped outside and got around clean before the quarterback could even think he could be there. That's why the strip-sack happened. It was just a great play. Za'Darius has become, quietly or not, maybe not in Baltimore as much, but nationally, a really good pass rusher – one of the better pass rushers in football, an ascending pass rusher. I, personally, love his work ethic, love his attitude, love being around him every day, the kind of guy he is. We want to see more of that."

I know you're just now getting into film on Indianapolis, but when you look at their defense with head coach Chuck Pagano there, does it remind you of what you guys do a lot? (Garrett Downing) "You look at every defense, and you try to categorize in terms of what the structure is and how to organize. Within that, there are a lot of little details about how they adjust, what they do, different formations and motions and things like that — what they like to play in different situations. Most of the basic, general stuff is similar; there are only so many fronts that you can play. It's all the little additions that people put on them and the way they do stuff. They do a lot of things that we are familiar with, that we've done here in the past. They do some things differently, too. Chuck and [defensive coordinator] Ted Monachino have put their own spin on the system. So you just try to take it for what it is and teach your guys what they're going to be presented with on Sunday."

Did RB Alex Collins get through the game OK? (Jeff Zrebiec) "Mhhmm." (nodding head)



### ALPHABETICAL ROSTER

| No.      | Name                   | Pos.      | Ht.          | Wt. | Birthdate | Exp.             | College                        | Homotown                        |
|----------|------------------------|-----------|--------------|-----|-----------|------------------|--------------------------------|---------------------------------|
| 37       | Allen, Javorius        | RB        | 6-0          | 222 | 8/27/91   | <b>схр.</b><br>З | Southern California            | Hometown<br>Miccosukee, FL      |
| 61       | Bowanko, Luke          | C/G       | 6-6          | 300 | 6/13/91   | 4                | Virginia                       | Clifton, VA                     |
| 54       | Bowser, Tyus           | OLB       | 6-3          | 240 | 5/23/95   | R                | Houston                        |                                 |
| 86       | Boyle, Nick            | TE        | 6-4          | 270 | 2/17/93   | 3                | Delaware                       | Tyler, TX<br>Sussex, NJ         |
| 12       | Campanaro, Michael     | WR/RS     | 5-9          | 191 | 1/25/91   | 4                |                                | -                               |
|          |                        |           | 5-9<br>6-1   | 191 | 5/26/94   | 2                | Wake Forest                    | Clarksville, MD<br>Richmond, VA |
| 26       | Canady, Maurice        | CB<br>CB  |              |     | 5/19/86   |                  | Virginia<br>Grand Valley State |                                 |
| 24       | Carr, Brandon          |           | 6-0          | 210 | *. *.     | 10               | •                              | Flint, MI                       |
| 36       | Clark, Chuck           | S         | 6-0          | 210 | 4/19/95   | R                | Virginia Tech                  | Suffolk, VA                     |
| 34       | Collins, Alex          | RB        | 5-10         | 210 | 8/26/94   | 2                | Arkansas                       | Ft. Lauderdale, FL              |
| 51       | Correa, Kamalei        | LB        | 6-3          | 241 | 4/27/94   | 2                | Boise State                    | Honolulu, HI                    |
| 46       | Cox, Morgan            | LS        | 6-4          | 235 | 4/26/86   | 8                | Tennessee                      | Collierville, TN                |
| 94       | Davis, Carl            | DT<br>o/T | 6-5          | 321 | 3/2/92    | 3                | lowa                           | Detroit, MI                     |
| 70       | Donnal, Andrew         | G/T       | 6-6          | 310 | 3/3/92    | 3                | lowa                           | Monclova, OH                    |
| 71       | Eluemunor, Jermaine    | G/T       | 6-4          | 338 | 12/13/94  | R                | Texas A&M                      | London, England                 |
| 5        | Flacco, Joe            | QB        | 6-6          | 245 | 1/16/85   | 10               | Delaware                       | Audubon, NJ                     |
| 69       | Henry, Willie          | DT        | 6-3          | 308 | 3/20/94   | 2                | Michigan                       | Cleveland, OH                   |
| 43       | Hill, Jaylen           | CB        | 5-10         | 178 | 5/26/94   | R                | Jacksonville State             | Marietta, GA                    |
| 77       | Howard, Austin         | T         | 6-7          | 330 | 3/22/87   | 8                | Northern Iowa                  | Davenport, IA                   |
| 29       | Humphrey, Marlon       | CB        | 6-0          | 197 | 7/8/96    | R                | Alabama                        | Hoover, AL                      |
| 74       | Hurst, James           | G/T       | 6-5          | 317 | 12/17/91  | 4                | North Carolina                 | Plainfield, IN                  |
| 38       | Jean-Baptiste, Stanley | CB        | 6-3          | 218 | 4/12/90   | 3                | Nebraska                       | Miami, FL                       |
| 23       | Jefferson, Tony        | S         | 5-11         | 215 | 1/27/92   | 5                | Oklahoma                       | Chula Vista, CA                 |
| 66       | Jensen, Ryan           | G/C       | 6-4          | 319 | 5/27/91   | 4                | Colorado State-Pueblo          | Fort Morgan, CO                 |
| 58       | Johnson, Steven        | ILB       | 6-1          | 237 | 3/28/88   | 6                | Kansas                         | Wallingford, PA                 |
| 99       | Judon, Matthew         | OLB       | 6-3          | 263 | 8/15/92   | 2                | Grand Valley State             | West Bloomfield, MI             |
| 92       | Kaufusi, Bronson       | DE        | 6-6          | 285 | 7/6/91    | 2                | BYU                            | Provo, UT                       |
| 4        | Koch, Sam              | P         | 6-1          | 222 | 8/13/82   | 12               | Nebraska                       | Seward, NE                      |
| 41       | Levine Sr., Anthony    | DB/LB     | 5-11         | 209 | 3/27/87   | 6                | Tennessee State                | Winston-Salem, NC               |
| 18       | Maclin, Jeremy         | WR        | 6-0          | 198 | 5/11/88   | 9                | Missouri                       | Kirkwood, MO                    |
| 15       | Mallett, Ryan          | QB        | 6-6          | 250 | 6/5/88    | 7                | Arkansas                       | Texarkana, TX                   |
| 88       | Mayle, Vince           | TE/WR     | 6-2          | 247 | 6/12/91   | 2                | Washington State               | Sacramento, CA                  |
| 10       | Moore, Chris           | WR/RS     | 6-1          | 204 | 6/16/93   | 2                | Cincinnati                     | Tampa, FL                       |
| 57       | Mosley, C.J.           | ILB       | 6-2          | 250 | 6/19/92   | 4                | Alabama                        | Mobile, AL                      |
| 48       | Onwuasor, Patrick      | ILB       | 6-0          | 227 | 8/22/92   | 2                | Portland State                 | Inglewood, CA                   |
| 11       | Perriman, Breshad      | WR        | 6-2          | 215 | 9/10/93   | 3                | Central Florida                | Lithonia, GA                    |
| 97       | Pierce, Michael        | DT        | 6-0          | 340 | 11/6/92   | 2                | Samford                        | Daphne, AL                      |
| 42       | Ricard, Patrick        | DL/FB     | 6-3          | 304 | 5/27/94   | R                | Maine                          | Spencer, MA                     |
| 76       |                        | •         | 6-4          | 313 |           | R                | Middle Tennessee State         |                                 |
|          | Shakir, Maurquice      | G<br>C/C  |              |     | 10/14/93  |                  |                                | Los Angeles, CA                 |
| 68       | Skura, Matt            | G/C       | 6-3          | 313 | 2/17/93   | 1                | Duke                           | Columbus, OH                    |
| 90       | Smith, Za'Darius       | OLB       | 6-4          | 275 | 9/8/92    | 3                | Kentucky                       | Greenville, AL                  |
| 79       | Stanley, Ronnie        | T         | 6-6          | 320 | 3/18/94   | 2                | Notre Dame                     | Las Vegas, NV                   |
| 55       | Suggs, Terrell         | OLB       | 6-3          | 265 | 10/11/82  | 15               | Arizona State                  | Chandler, AZ                    |
| 9        | Tucker, Justin         | K         | 6-1          | 183 | 11/21/89  | 6                | Texas                          | Austin, TX                      |
| 17       | Wallace, Mike          | WR        | 6-0          | 200 | 8/1/86    | 9                | Mississippi                    | New Orleans, LA                 |
| 82       | Watson, Benjamin       | TE        | 6-3          | 251 | 12/18/80  | 14               | Georgia                        | Rock Hill, SC                   |
| 21       | Webb, Lardarius        | DB/RS     | 5-10         | 185 | 10/12/85  | 9                | Nicholls State                 | Opelika, AL                     |
| 32       | Weddle, Eric           | S         | 5-11         | 200 | 1/4/85    | 11               | Utah                           | Alta Loma, CA                   |
| 28       | West, Terrance         | RB        | 5-10         | 225 | 1/28/91   | 4                | Towson                         | Baltimore, MD                   |
| 98       | Williams, Brandon      | DT        | 6-1          | 340 | 2/21/89   | 5                | Missouri Southern St.          | Kirkwood, MO                    |
| 87       | Williams, Maxx         | TE        | 6-4          | 257 | 4/12/94   | 3                | Minnesota                      | Waconia, MN                     |
| 56       | Williams, Tim          | OLB       | 6-3          | 260 | 11/12/93  | R                | Alabama                        | Baton Rouge, LA                 |
| 39       | Woodhead, Danny        | RB        | 5-8          | 204 | 1/25/85   | 9                | Chadron State                  | North Platte, NE                |
| 93       | Wormley, Chris         | DE        | 6-5          | 300 | 10/25/93  | R                | Michigan                       | Toledo, OH                      |
| D        |                        |           |              |     |           |                  |                                |                                 |
|          | tice Squad             | 14/0      |              | 407 | F /26 /0F |                  |                                | 6 1 1211 774                    |
| 16       | Adeboyejo, Quincy      | WR        | 6-3          | 197 | 5/26/95   | R                | Mississippi                    | Cedar Hill, TX                  |
| 85       | Bell, Kenny            | WR        | 6-1          | 188 | 2/25/92   | 2                | Nebraska                       | Boulder, CO                     |
| 45       | Crockett, John         | RB        | 6-0          | 215 | 2/16/92   | 2                | North Dakota State             | Minneapolis, MN                 |
| 31       | Daniel, Robertson      | СВ        | 6-1          | 205 | 10/1/91   | 1                | BYU                            | San Jose, CA                    |
| 78       | Joseph, Dieugot        | T         | 6-6          | 300 | 3/21/94   | R                | Florida International          | Orlando, FL                     |
| 95       | Lewis-Moore, Kapron    | DT        | 6-4          | 315 | 1/24/90   | 4                | Notre Dame                     | Weatherford, TX                 |
| 62       | Moore, Steven          | T         | 6-6          | 303 | 9/28/93   | R                | California                     | Elk Grove, CA                   |
| 44       | Ortiz, Ricky           | FB        | 6-0          | 233 | 4/15/94   | R                | Oregon State                   | Corona, CA                      |
| 59       | Sankey, Darnell        | ILB       | 6-2          | 250 | 10/11/94  | 1                | Sacramento State               | Sacramento, CA                  |
| 7        | Woodrum, Josh          | QB        | 6-3          | 231 | 11/7/92   | 1                | Liberty                        | Roanoke, VA                     |
| Iniu     | red Reserve            |           |              |     |           |                  |                                |                                 |
| 35       | Boykin, Brandon        | СВ        | 5-10         | 173 | 7/13/90   | 6                | Georgia                        | Fayetteville, GA                |
| 53       | Bradley, Bam           | ILB       | 5-10<br>5-11 | 237 | 6/26/94   |                  | · ·                            | Trotwood, OH                    |
|          |                        |           |              |     |           | R                | Pittsburgh                     |                                 |
| 30       | Dixon, Kenneth         | RB        | 5-10         | 223 | 1/21/94   | 2                | Louisiana Tech                 | Strong, AR                      |
| 80       | Gillmore, Crockett     | TE        | 6-6          | 266 | 11/16/91  | 4                | Colorado State                 | Bushland, TX                    |
| 60<br>73 | Kublanow, Brandon      | C<br>C/T  | 6-2          | 300 | 4/5/95    | R                | Georgia                        | Atlanta, GA                     |
| 72<br>50 | Lewis, Alex            | G/T       | 6-6          | 315 | 4/21/92   | 2                | Nebraska                       | Tempe, AZ                       |
| 50       | McClellan, Albert      | LB<br>T   | 6-2          | 250 | 6/4/86    | 7                | Marshall                       | Lakeland, FL                    |
| 67       | Nembot, Stephane       | T         | 6-6          | 320 | 12/7/91   | 2                | Colorado                       | Douala, Cameroon                |
| 65       | Siragusa, Nico         | G         | 6-4          | 320 | 5/10/94   | R                | San Diego State                | San Diego, CA                   |
| 22       | Smith, Jimmy           | СВ        | 6-2          | 210 | 7/26/88   | 7                | Colorado                       | Colton, CA                      |
| 96       | Urban, Brent           | DE        | 6-7          | 300 | 5/5/91    | 4                | Virginia                       | Mississauga, ON, CAN            |
| 6        | White, Tim             | WR        | 5-10         | 181 | 7/15/94   | R                | Arizona State                  | Los Angeles, CA                 |
| 73       | Yanda, Marshal         | G/T       | 6-3          | 305 | 9/15/84   | 11               | lowa .                         | Anamosa, IA                     |
| 25       | Young, Tavon           | CB        | 5-9          | 177 | 3/14/94   | 2                | Temple                         | Oxon Hill, MD                   |
|          |                        |           |              |     |           |                  |                                |                                 |



|          |                                      |             |             |            |                      | And State of |  |                         |          | - 2017      | Games - | OI DEC. 19 |
|----------|--------------------------------------|-------------|-------------|------------|----------------------|--------------|--|-------------------------|----------|-------------|---------|------------|
| No.      | Name                                 | Pos.        | Ht.         | Wt.        | Birthdate            | Exp.         | College                                | How Acq.                | Р        | - 2017<br>S | DNP     | INA        |
| 4        | Sam Koch                             | Р           | 6-1         | 222        | 8/13/82              | 12           | Nebraska                               | D6a '06                 | 14       | 0           | 0       | 0          |
| 5<br>9   | Joe Flacco                           | QB<br>K     | 6-6<br>6-1  | 245<br>183 | 1/16/85              | 10<br>6      | Delaware                               | D1 '08<br>FA '12        | 14<br>14 | 14<br>0     | 0       | 0<br>0     |
| 10       | Justin Tucker<br>Chris Moore         | WR/RS       | 6-1<br>6-1  | 204        | 11/21/89<br>6/16/93  | 2            | Texas<br>Cincinnati                    | D4b '16                 | 11       | 2           | 0       | 3          |
| 11       | Breshad Perriman                     | WR          | 6-2         | 215        | 9/10/93              | 3            | Central Florida                        | D1 '15                  | 10       | 2           | Ö       | 4          |
| 12       | Michael Campanaro                    | WR/RS       | 5-9         | 191        | 1/25/91              | 4            | Wake Forest                            | D7 '14                  | 11       | 0           | 0       | 3          |
| 15       | Ryan Mallett                         | QB          | 6-6         | 250        | 6/5/88               | 7            | Arkansas                               | FA '15                  | 2        | 0           | 12      | 0          |
| 17       | Mike Wallace                         | WR          | 6-0<br>6-0  | 200        | 8/1/86               | 9<br>9       | Mississippi                            | FA '16<br>FA '17        | 13       | 12          | 0       | 1          |
| 18<br>21 | Jeremy Maclin<br>Lardarius Webb      | WR<br>DB/RS | 5-10        | 198<br>185 | 5/11/88<br>10/12/85  | 9            | Missouri<br>Nicholls State             | D3 '09                  | 12<br>14 | 12<br>2     | 0<br>0  | 2<br>0     |
| 23       | Tony Jefferson                       | S           | 5-10        | 215        | 1/27/92              | 5            | Oklahoma                               | UFA (ARI) '17           | 14       | 14          | 0       | 0          |
| 24       | Brandon Carr                         | СВ          | 6-0         | 210        | 5/19/86              | 10           | Grand Valley State                     | UFA (DAL) '17           | 14       | 14          | Ō       | 0          |
| 26       | Maurice Canady                       | CB          | 6-1         | 193        | 5/26/94              | 2            | Virginia                               | D6b '16                 | 6        | 1           | 0       | 0          |
| 28       | Terrance West                        | RB          | 5-10        | 225        | 1/28/91              | 4            | Towson                                 | FA '15                  | 5        | 4           | 0       | 9          |
| 29<br>32 | Marlon Humphrey<br>Eric Weddle       | CB<br>S     | 6-0<br>5-11 | 197<br>200 | 7/8/96<br>1/4/85     | R<br>11      | Alabama<br>Utah                        | D1 '17<br>UFA (SD) '16  | 14<br>14 | 3<br>14     | 0<br>0  | 0<br>0     |
| 34       | Alex Collins                         | RB          | 5-10        | 210        | 8/26/94              | 2            | Arkansas                               | FA '17                  | 13       | 10          | 0       | 0          |
| 36       | Chuck Clark                          | S           | 6-0         | 210        | 4/19/95              | R            | Virginia Tech                          | D6 '17                  | 13       | 0           | Ö       | 1          |
| 37       | Javorius Allen                       | RB          | 6-0         | 222        | 8/27/91              | 3            | Southern California                    | D4b '15                 | 14       | 0           | 0       | 0          |
| 38       | Stanley Jean-Baptiste                | СВ          | 6-3         | 218        | 4/12/90              | 3            | Nebraska                               | FA '17                  | 0        | 0           | 0       | 2          |
| 39<br>41 | Danny Woodhead<br>Anthony Levine Sr. | RB<br>DB/LB | 5-8<br>5-11 | 204<br>209 | 1/25/85<br>3/27/87   | 9<br>6       | Chadron State<br>Tennessee State       | UFA (SD) '17<br>FA '12  | 6<br>14  | 0<br>0      | 0<br>0  | 0<br>0     |
| 42       | Patrick Ricard                       | FB/DL       | 6-3         | 304        | 5/27/94              | R            | Maine                                  | FA 12<br>FA 17          | 14       | 0           | 0       | 0          |
| 43       | Jaylen Hill                          | CB          | 5-10        | 178        | 5/26/94              | R            | Jacksonville State                     | FA '17                  | 5        | Ö           | Ö       | 9          |
| 46       | ,<br>Morgan Cox                      | LS          | 6-4         | 235        | 4/26/86              | 8            | Tennessee                              | FA '10                  | 14       | 0           | 0       | 0          |
| 48       | Patrick Onwuasor                     | ILB         | 6-0         | 227        | 8/22/92              | 2            | Portland State                         | FA '16                  | 14       | 11          | 0       | 0          |
| 51       | Kamalei Correa                       | LB          | 6-3         | 241        | 4/27/94              | 2            | Boise State                            | D2 '16                  | 14       | 3           | 0       | 0          |
| 54<br>55 | Tyus Bowser<br>Terrell Suggs         | OLB<br>OLB  | 6-3<br>6-3  | 240<br>265 | 5/23/95              | R<br>15      | Houston<br>Arizona State               | D2 '17<br>D1a '03       | 14<br>14 | 0<br>14     | 0<br>0  | 0<br>0     |
| 56       | Tim Williams                         | OLB         | 6-3         | 260        | 10/11/82<br>11/12/93 | R            | Alabama                                | D3b '17                 | 8        | 0           | 0       | 6          |
| 57       | C.J. Mosley                          | ILB         | 6-2         | 250        | 6/19/92              | 4            | Alabama                                | D1 '14                  | 14       | 14          | 0       | 0          |
| 58       | Steven Johnson                       | ILB         | 6-1         | 237        | 3/28/88              | 6            | Kansas                                 | FA '17                  | 9        | 0           | Ö       | Ō          |
| 61       | Luke Bowanko                         | C/G         | 6-6         | 300        | 6/13/91              | 4            | Virginia                               | TR (JAX) '17            | 14       | 1           | 0       | 0          |
| 66       | Ryan Jensen                          | G/C         | 6-4         | 319        | 5/27/91              | 4            | Colorado State-Pueblo                  |                         | 14       | 14          | 0       | 0          |
| 68<br>69 | Matt Skura<br>Willie Henry           | G/C<br>DT   | 6-3<br>6-3  | 313<br>308 | 2/17/93<br>3/20/94   | 1<br>2       | Duke<br>Michigan                       | FA '16<br>D4d '16       | 10<br>12 | 10<br>2     | 0<br>0  | 2          |
| 70       | Andrew Donnal                        | G/T         | 6-6         | 310        | 3/3/92               | 3            | lowa                                   | WAV (LAR) '17           | 4        | 0           | 1       | 8          |
| 71       | Jermaine Eluemunor                   | G/T         | 6-4         | 338        | 12/13/94             | Ř            | Texas A&M                              | D5 '17                  | 9        | 2           | Ō       | 5          |
| 74       | James Hurst                          | G/T         | 6-5         | 317        | 12/17/91             | 4            | North Carolina                         | FA '14                  | 14       | 14          | 0       | 0          |
| 76       | Maurquice Shakir                     | G           | 6-4         | 313        | 10/14/93             | R            | Middle Tennessee State                 |                         | 0        | 0           | 0       | 6          |
| 77       | Austin Howard                        | T           | 6-7         | 330        | 3/22/87              | 8            | Northern Iowa                          | FA '17                  | 14       | 14          | 0       | 0          |
| 79<br>82 | Ronnie Stanley<br>Benjamin Watson    | T<br>TE     | 6-6<br>6-3  | 320<br>251 | 3/18/94<br>12/18/80  | 2<br>14      | Notre Dame<br>Georgia                  | D1 '16<br>UFA (NO) '16  | 13<br>14 | 13<br>11    | 0<br>0  | 1<br>0     |
| 86       | Nick Boyle                           | TE          | 6-4         | 270        | 2/17/93              | 3            | Delaware                               | D5a '15                 | 13       | 10          | 0       | 1          |
| 87       | Maxx Williams                        | TE          | 6-4         | 257        | 4/12/94              | 3            | Minnesota                              | D2 '15                  | 9        | 7           | Ō       | 5          |
| 88       | Vince Mayle                          | TE/WR       | 6-2         | 247        | 6/12/91              | 2            | Washington State                       | WAV (DAL) '16           |          | 0           | 0       | 0          |
| 90       | Za'Darius Smith                      | OLB         | 6-4         | 275        | 9/8/92               | 3            | Kentucky                               | D4a '15                 | 14       | 3           | 0       | 2          |
| 92<br>93 | Bronson Kaufusi                      | DE<br>DE    | 6-6<br>6-5  | 285<br>300 | 7/6/91               | 2<br>R       | BYU<br>Michigan                        | D3 '16<br>D3a '17       | 3<br>6   | 1<br>2      | 0<br>0  | 11<br>8    |
| 93<br>94 | Chris Wormley<br>Carl Davis          | DT          | 6-5<br>6-5  | 321        | 10/25/93<br>3/2/92   | 3            | Michigan<br>Iowa                       | D3 '15                  | 13       | 8           | 0       | 1          |
| 97       | Michael Pierce                       | DT          | 6-0         | 340        | 11/6/92              | 2            | Samford                                | FA '16                  | 14       | 12          | 0       | Ō          |
| 98       | Brandon Williams                     | DT          | 6-1         | 340        | 2/21/89              | 5            | Missouri Southern St.                  | D3 '13                  | 10       | 10          | 0       | 4          |
| 99       | Matthew Judon                        | OLB         | 6-3         | 263        | 8/15/92              | 2            | Grand Valley State                     | D5 '16                  | 14       | 11          | 0       | 0          |
| Pract    | tice Squad                           |             |             |            |                      |              |  |                         |          |             |         |            |
| 7        | Josh Woodrum                         | QB          | 6-3         | 231        | 11/7/92              | 1            | Liberty                                | FA '17                  | 0        | 0           | 0       | 0          |
| 16       | Quincy Adeboyejo                     | WR          | 6-3         | 197        | 5/26/95              | R            | Mississippi                            | FA '17                  | 0        | 0           | 0       | 0          |
| 31       | Robertson Daniel                     | CB          | 6-1         | 205        | 10/1/91              | 1            | BYU                                    | FA '16                  | 0        | 0           | 0       | 0          |
| 44       | Ricky Ortiz                          | FB          | 6-0         | 233        | 4/15/94              | R            | Oregon State                           | FA '17                  | 0        | 0           | 0       | 0          |
| 45<br>59 | John Crockett<br>Darnell Sankey      | RB<br>ILB   | 6-0<br>6-2  | 215<br>250 | 2/16/92<br>10/11/94  | 2<br>1       | North Dakota State<br>Sacramento State | FA '17<br>FA '17        | 0<br>0   | 0<br>0      | 0<br>0  | 0<br>0     |
| 62       | Steven Moore                         | T           | 6-6         | 303        | 9/28/93              | R            | California                             | FA '17                  | 0        | 0           | 0       | 0          |
| 78       | Dieugot Joseph                       | Ť           | 6-6         | 300        | 3/21/94              | R            |  | FA '17                  | Ö        | Ö           | Ö       | 1          |
| 85       | Kenny Bell                           | WR          | 6-1         | 188        | 2/25/92              | 2            | Nebraska                               | FA '16                  | 0        | 0           | 0       | 0          |
| 95       | Kapron Lewis-Moore                   | DT          | 6-4         | 315        | 1/24/90              | 4            | Notre Dame                             | FA '17                  | 0        | 0           | 0       | 0          |
| Iniur    | ed Reserve                           |             |             |            |                      |              |  |                         |          |             |         |            |
| 6        | Tim White                            | WR          | 5-10        | 181        | 7/15/94              | R            | Arizona State                          | FA '17                  | 0        | 0           | 0       | 0          |
| 22       | Jimmy Smith                          | CB          | 6-2         | 210        | 7/26/88              | 7            | Colorado                               | D1 '11                  | 12       | 12          | 0       | 0          |
| 25       | Tavon Young                          | СВ          | 5-9         | 177        | 3/14/94              | 2            | Temple                                 | D4a '16                 | 0        | 0           | 0       | 0          |
| 30       | Kenneth Dixon                        | RB          | 5-10        | 223        | 1/21/94              | 2            | Louisiana Tech                         | D4e '16                 | 0        | 0           | 0       | 0          |
| 35<br>50 | Brandon Boykin<br>Albert McClellan   | CB<br>LB    | 5-10<br>6-2 | 173<br>250 | 7/13/90<br>6/4/86    | 6<br>7       | Georgia<br>Marshall                    | UFA (CHI) '17<br>FA '10 | 0<br>0   | 0<br>0      | 0<br>0  | 0<br>0     |
| 53       | Bam Bradley                          | ILB         | 5-11        | 237        | 6/26/94              | ,<br>R       | Pittsburgh                             | FA '17                  | 2        | 0           | 0       | 0          |
| 60       | Brandon Kublanow                     | C           | 6-2         | 300        | 4/5/95               | R            | Georgia                                | FA '17                  | 0        | 0           | 0       | 0          |
| 65       | Nico Siragusa                        | G           | 6-4         | 320        | 5/10/94              | R            | San Diego State                        | D4 '17                  | 0        | 0           | 0       | 0          |
| 67       | Stephane Nembot                      | T           | 6-6         | 320        | 12/7/91              | 2            | Colorado                               | FA '16                  | 0        | 0           | 0       | 0          |
| 72<br>72 | Alex Lewis                           | G/T         | 6-6         | 315        | 4/21/92              | 2            | Nebraska                               | D4c '16                 | 0        | 0           | 0       | 0          |
| 73<br>80 | Marshal Yanda<br>Crockett Gillmore   | G/T<br>TE   | 6-3<br>6-6  | 305<br>266 | 9/15/84<br>11/16/91  | 11<br>4      | Iowa<br>Colorado State                 | D3b '07<br>D3b '14      | 2<br>0   | 2<br>0      | 0<br>0  | 0<br>0     |
| 96       | Brent Urban                          | DE          | 6-7         | 300        | 5/5/91               | 4            | Virginia                               | D4a '14                 | 3        | 3           | 0       | 0          |
|          | <del></del>                          |             |             |            | · , - , = =          |              | <b>U</b> .                             |                         |          | -           | -       | -          |



| QU  | ARTERBACKS (2)                    | <u>LIN</u> | EBACKERS (9)                       |
|-----|-----------------------------------|------------|------------------------------------|
| 5   | Flacco, Joe QB                    | 48         | Onwuasor, Patrick                  |
| 15  | Mallett, Ryan QB                  | 51         | Correa, Kamalei LB                 |
|     |                                   | 54         | Bowser, Tyus OLB                   |
| WII | DE RECEIVERS (5)                  | 55         | Suggs, Terrell OLB                 |
| 10  | Moore, Chris WR/RS                | 56         | Williams, Tim OLB                  |
| 11  | Perriman, Breshad WR              | 57         | Mosley, C.J                        |
| 12  | Campanaro, Michael WR/RS          | 58         | Johnson, Steven                    |
| 17  | Wallace, Mike WR                  | 90         | Smith, Za'Darius OLB               |
| 18  | Maclin, Jeremy WR                 | 99         | Judon, Matthew OLB                 |
| RUI | NNING BACKS (4)                   | DEF        | FENSIVE LINE (7)                   |
| 28  | West, Terrance RB                 | 42         | Ricard, Patrick DL/FB              |
| 34  | Collins, Alex RB                  | 69         | Henry, Willie DT                   |
| 37  | Allen, Javorius RB                | 92         | Kaufusi, Bronson DE                |
| 39  | Woodhead, Danny RB                | 93         | Wormley, Chris DE                  |
|     | , ,                               | 94         | Davis, Carl DT                     |
| TIG | HT ENDS (4)                       | 97         | Pierce, Michael DT                 |
| 82  | Watson, Benjamin TE               | 98         | Williams, Brandon DT               |
| 86  | Boyle, Nick TE                    | 33         |                                    |
| 87  | Williams, Maxx TE                 | PRA        | ACTICE SQUAD (10)                  |
| 88  | Mayle, Vince TE                   | <u> 7</u>  | Woodrum, Josh QB                   |
|     |                                   | 16         | Adeboyejo, Quincy WR               |
| OFI | ENSIVE LINE (9)                   | 31         | Robertson Daniel CB                |
| 61  | Bowanko, Luke                     | 44         | Ortiz, Ricky FB                    |
| 66  | Jensen, Ryan G/C                  | 45         | Crockett, John                     |
| 68  | Skura, Matt                       | 59         | Sankey, Darnell                    |
| 70  | Donnal, Andrew G/T                | 62         | Moore, Steven                      |
| 71  | Eluemunor, Jermaine G/T           | 78         | Joseph, Dieugot                    |
| 74  | Hurst, James G/T                  | 85         | Bell, Kenny WR                     |
| 76  | Shakir, Maurquice                 | 95         | Lewis-Moore, Kapron DT             |
| 77  | Howard, Austin                    | 93         | Lewis-Woore, Raproli               |
| 77  | Stanley, Ronnie                   | DEC        | CEDVE / INITIDED /14\              |
| 19  | Statiley, Rolline                 | <u> </u>   | SERVE / INJURED (14) White, Tim WR |
| CE/ | CONDARY (10)                      | 22         | Smith, Jimmy                       |
| 21  | ONDARY (10) Webb, Lardarius DB/RS | 25         | Young, Tavon                       |
| 23  |                                   | 30         | Dixon, Kenneth                     |
| _   | Jefferson, Tony                   |            |                                    |
| 24  | Carr, Brandon                     | 35         | Boykin, Brandon                    |
| 26  | Canady, Maurice                   | 50         | McClellan, Albert LB               |
| 29  | Humphrey, Marlon CB               | 53         | Bradley, Bam                       |
| 32  | Weddle, Eric                      | 60         | Kublanow, Brandon                  |
| 36  | Clark, Chuck                      | 65         | Siragusa, Nico                     |
| 38  | Jean-Baptiste, Stanley CB         | 67         | Nembot, Stephane                   |
| 41  | Levine Sr., Anthony DB/LB         | 72         | Lewis, Alex G/T                    |
| 43  | Hill, Jaylen CB                   | 73         | Yanda, Marshal G/T                 |
|     |                                   | 80         | Gillmore, Crockett TE              |
|     | CIALISTS (3)                      | 96         | Urban, Brent DE                    |
| 4   | Koch, Sam                         |            |                                    |
| 9   | Tucker, Justin                    |            |                                    |
| 46  | Cox. Morgan                       |            |                                    |

#### 2017 COACHING STAFF

|   | John HarbaughHea                                       | ad Coach   |
|---|--|------------|
|   | Jerry Rosburg Special Teams Coordinator / Associate He | ad Coach   |
| l | Marty Mornhinweg Offensive Coordinator / Quarterbac    | cks Coach  |
| l | Dean Pees Defensive Coo                                | ordinator  |
| l | Richard Angulo Assistant Offen                         | isive Line |
| ı | Juney Barnett Strength & Conditioning                  | ng Coach   |
| ı | Andy Bischoff Offensive                                | Assistant  |
| ı | Randy Brown  | sts Coach  |
|   | Joe Cullen Defensive Lir                               | ne Coach   |
|   | Joe D'Alessandris Offensive Lir                        | ne Coach   |
| I | Bobby Engram Wide Receive                              | ers Coach  |
|   |  |            |



### DEPTH CHART

#### Updated by Ravens PR staff on Dec. 19

| o | F | F | E | Ν | S | E |
|---|---|---|---|---|---|---|
|   |   |   |   |   |   |   |

| WR | 10 | Chris Moore     | 12 | Michael Campanaro |           |                    |           |                     |
|----|----|-----------------|----|-------------------|-----------|--------------------|-----------|---------------------|
| WR | 17 | Mike Wallace    | 11 | Breshad Perriman  |           |                    |           |                     |
| WR | 18 | Jeremy Maclin   |    |                   |           |                    |           |                     |
| LT | 79 | Ronnie Stanley  | 74 | James Hurst       |           |                    |           |                     |
| LG | 74 | James Hurst     | 61 | Luke Bowanko      | 70        | Andrew Donnal      |           |                     |
| C  | 66 | Ryan Jensen     | 61 | Luke Bowanko      |           |                    |           |                     |
| RG | 68 | Matt Skura      | 61 | Luke Bowanko      | <u>71</u> | Jermaine Eluemunor |           |                     |
| RT | 77 | Austin Howard   | 74 | James Hurst       | <u>76</u> | Maurquice Shakir   |           |                     |
| TE | 82 | Benjamin Watson | 86 | Nick Boyle        | 87        | Maxx Williams      | 88        | Vince Mayle         |
| QB | 5  | Joe Flacco      | 15 | Ryan Mallett      |           |                    |           |                     |
| RB | 34 | Alex Collins    | 39 | Danny Woodhead    | 37        | Javorius Allen     | 28        | Terrance West       |
|    |    |                 |    |                   |           |                    | <u>42</u> | Patrick Ricard (FB) |

#### DEFENSE

| DT   | 98 | Brandon Williams | 69        | Willie Henry       |           |                       |
|------|----|------------------|-----------|--------------------|-----------|-----------------------|
| NT   | 97 | Michael Pierce   | 93        | Chris Wormley      | 42        | Patrick Ricard        |
| DE   | 94 | Carl Davis       | 92        | Bronson Kaufusi    |           |                       |
| RUSH | 55 | Terrell Suggs    | 90        | Za'Darius Smith    | <u>56</u> | <u>Tim Williams</u>   |
| MLB  | 57 | C.J. Mosley      | 58        | Steven Johnson     |           |                       |
| WLB  | 48 | Patrick Onwuasor | 51        | Kamalei Correa     |           |                       |
| SLB  | 99 | Matthew Judon    | <u>54</u> | Tyus Bowser        |           |                       |
| LCB  | 24 | Brandon Carr     | <u>43</u> | Jaylen Hill        |           |                       |
| SS   | 23 | Tony Jefferson   | 41        | Anthony Levine Sr. |           |                       |
| FS   | 32 | Eric Weddle      | 21        | Lardarius Webb     | 36        | Chuck Clark           |
| RCB  | 29 | Marlon Humphrey  | 26        | Maurice Canady     | 38        | Stanley Jean-Baptiste |
|      |    |                  |           |                    |           |                       |

| SPECIA | AL TE | AMS               |    |                   |    |              |  |
|--------|-------|-------------------|----|-------------------|----|--------------|--|
| P      | 4     | Sam Koch          |    |                   |    |              |  |
| K      | 9     | Justin Tucker     |    |                   |    |              |  |
| Н      | 4     | Sam Koch          |    |                   |    |              |  |
| LS     | 46    | Morgan Cox        |    |                   |    |              |  |
| KOR    | 10    | Chris Moore       | 12 | Michael Campanaro | 34 | Alex Collins |  |
| PR     | 12    | Michael Campanaro | 21 | Lardarius Webb    |    |              |  |
|        |       |                   |    |                   |    |              |  |

Missed Previous Game w/ Injury\*

**Rookies Underlined** 

#### **PRONUNCIATION GUIDE**

PLAYERS: Quincy Adeboyejo (add-ah-BOY-joe); Javorius Allen (juh-VAR-us); Luke Bowanko (boh-WAIN-koh); Michael Campanaro (camp-ah-NAIR-oh); Maurice Canady (CAN-uh-dee); Kamalei Correa (KAH-mah-lay, corr-A-uh); Jermaine Eluemunor (EE-lew-mun-or); Dieugot Joseph (jeh-GO); Matthew Judon (JOO-don); Bronson Kaufusi (cow-FOO-see); Sam Koch (Cook); Anthony Levine Sr. (luh-VEEN); Vince Mayle (MAY-lee); Stephane Nembot (steff-ON, NAME-bot); Patrick Onwuasor (o-WAH-so); Za'Darius Smith (zuh-DARE-ee-us); Lardarius Webb (lahr-DARE-ee-us); Marshal Yanda (YAWN-da); Tavon Young (TAY-von); COACHES: Richard Angulo (an-GOO-low); Andy Bischoff (BISH-off); Joe D'Alessandris (dell-ah-SAN-dress); Marty Mornhinweg (MORNING-wig); Craig Ver Steeg (ver-STEGG)



### HOW THE RAVENS ARE BUILT

|              | BY YEAR SIGNED  |                          | BY DRAF  | T ROUND                       |                            |
|--------------|---|--------------------------|--|-------------------------------|----------------------------|
| YEAR         | PLAYER  | ACQ.                     | 1st ROUND (8)  | TEAM                          | YEAR                       |
| 2003         | OLB Terrell Suggs   | D1a                      | OLB Terrell Suggs                                      | Baltimore                     | 2003 (10th)                |
| 2006         | P Sam Koch  | D6a                      | TE Benjamin Watson  QB Joe Flacco                      | New England<br>Baltimore      | 2004 (32nd)<br>2008 (18th) |
| 2007         | G/T Marshal Yanda [Injured Reserve]                                     | D3b                      | WR Jeremy Maclin                                       | Philadelphia                  | 2009 (19th)                |
| 2008         | QB Joe Flacco   | D1                       | CB Jimmy Smith [Injured Reserve]                       | <i>Baltimore</i><br>Baltimore | 2011 (27th)                |
|              | •   |                          | LB C.J. Mosley WR Breshad Perriman                     | Baltimore<br>Baltimore        | 2014 (17th)<br>2015 (26th) |
| 2009         | DB Lardarius Webb   | D3                       | T Ronnie Stanley                                       | Baltimore                     | 2016 (6th)                 |
| 2010         | LS Morgan Cox   | RFA                      | CB Marlon Humphrey                                     | Baltimore                     | 2017 (16th)                |
|              | LB Albert McClellan [Injured Reserve]                                   | RFA                      | 2nd ROUND (5)  |                               |                            |
| 2011         | CB Jimmy Smith [Injured Reserve]  | D1                       | S Eric Weddle  | San Diego                     | 2007                       |
| 2012         | DB/LB Anthony Levine Sr.  | FA                       | CB Stanley Jean-Baptiste TE Maxx Williams              | New Orleans<br>Baltimore      | 2014<br>2015               |
|              | K Justin Tucker   | RFA                      | OLB Kamalei Correa                                     | Baltimore                     | 2015                       |
| 2013         | G/C Ryan Jensen   | D6b                      | OLB Tyus Bowser  | Baltimore                     | 2017                       |
|              | DT Brandon Williams   | D3                       | 3rd ROUND (9)  |                               |                            |
| 2014         | WR/RS Michael Campanaro   | D7                       | G/T Marshal Yanda [Injured Reserve]                    | Baltimore                     | 2007                       |
|              | TE Crockett Gillmore [Injured Reserve] OL James Hurst                   | <i>D3b</i><br>RFA        | WR Mike Wallace  | Pittsburgh                    | 2009                       |
|              | LB C.J. Mosley  | D1                       | CB/RS Lardarius Webb  QB Ryan Mallett                  | Baltimore<br>New England      | 2009<br>2011               |
|              | DE Brent Urban [Injured Reserve]  | D4a                      | DT Brandon Williams                                    | Baltimore                     | 2013                       |
| 2 <b>015</b> | RB Javorius Allen   | D4b                      | TE Crockett Gillmore [Injured Reserve]                 | Baltimore                     | 2014                       |
| 2015         | TE Nick Boyle   | D5a                      | RB Terrance West DT Carl Davis                         | Cleveland<br>Baltimore        | 2014<br>2015               |
|              | DT Carl Davis   | D3                       | DE Bronson Kaufusi                                     | Baltimore                     | 2016                       |
|              | QB Ryan Mallett   | FA                       | DE Chris Wormley                                       | Baltimore                     | 2017                       |
|              | WR Breshad Perriman   | D1                       | OLB Tim Williams                                       | Baltimore                     | 2017                       |
|              | OLB Za'Darius Smith<br>RB Terrance West                                 | D4a<br>FA                | 4th ROUND (6)  |                               |                            |
|              | TE Maxx Williams  | D2                       | CB Brandon Boykin [Injured Reserve]                    | Philadelphia                  | 2012                       |
| 2016         | CB Maurice Canady   | D6b                      | DE Brent Urban [Injured Reserve] RB Javorius Allen     | <i>Baltimore</i><br>Baltimore | <i>2014</i><br>2015        |
| 2010         | OLB Kamalei Correa  | D00                      | G/T Andrew Donnal                                      | St. Louis                     | 2015                       |
|              | RB Kenneth Dixon [Injured Reserve]                                      | D4e                      | TE Vince Mayle   | Cleveland                     | 2015                       |
|              | DT Willie Henry   | D4d                      | OLB Za'Darius Smith DT Willie Henry                    | Baltimore<br>Baltimore        | 2015<br>2016               |
|              | OLB Matthew Judon   | D5                       | RB Kenneth Dixon [Injured Reserve]                     | Baltimore                     | 2016                       |
|              | DE Bronson Kaufusi  | D3                       | G/T Alex Lewis [Injured Reserve]                       | Baltimore                     | 2016                       |
|              | G/T Alex Lewis [Injured Reserve] TE Vince Mayle                         | <i>D4c</i><br>WAV (Dal.) | WR Chris Moore  CB Tavon Young [Injured Reserve]       | Baltimore<br><i>Baltimore</i> | 2016<br><i>2016</i>        |
|              | WR Chris Moore  | D4b                      | G Nico Siragusa [Injured Reserve]                      | Baltimore                     | 2017                       |
|              | T Stephane Nembot [Injured Reserve]                                     | RFA                      | FIL DOUBLE (E)   |                               |                            |
|              | ILB Patrick Onwuasor  | RFA                      | 5th ROUND (5)<br>CB Brandon Carr                       | Kansas City                   | 2008                       |
|              | DT Michael Pierce   | RFA                      | TE Nick Boyle  | Baltimore <sup>*</sup>        | 2015                       |
|              | G/C Matt Skura<br>T Ronnie Stanley                                      | FA<br>D1                 | RB Alex Collins  | Seattle<br>Baltimore          | 2016                       |
|              | WR Mike Wallace   | FA                       | OLB Matthew Judon G Jermaine Eluemunor                 | Baltimore                     | 2016<br>2017               |
|              | TE Benjamin Watson  | UFA (NO)                 |  |                               |                            |
|              | S Eric Weddle   | UFA (SD)                 | 6th ROUND (5)  | Daltimara                     | 2006                       |
|              | CB Tavon Young [Injured Reserve]  | D4a                      | P Sam Koch OL Ryan Jensen                              | Baltimore<br>Baltimore        | 2006<br>2013               |
| 2017         | C Luke Bowanko  | TR (Jax.)                | C Luke Bowanko   | Jacksonville                  | 2014                       |
|              | OLB Tyus Bowser   | D2                       | CB Maurice Canady                                      | Baltimore                     | 2016                       |
|              | CB Brandon Boykin [Injured Reserve]<br>LB Bam Bradley [Injured Reserve] | UFA (Chi.)               | S Chuck Clark  | Baltimore                     | 2017                       |
|              | CB Brandon Carr   | <i>RFA</i><br>UFA (Dal.) | 7th ROUND (1)  |                               |                            |
|              | S Chuck Clark   | D6                       | WR/RS Michael Campanaro                                | Baltimore                     | 2014                       |
|              | RB Alex Collins   | FA                       | UNDRAFTED (14)   |                               |                            |
|              | G/T Andrew Donnal   | WAV (LAR)                | RB Danny Woodhead                                      | NY Jets                       | 2009                       |
|              | G Jermaine Eluemunor  | D5                       | LS Morgan Cox  | Baltimore                     | 2010                       |
|              | CB Jaylen Hill<br>T Austin Howard                                       | RFA<br>FA                | DB Anthony Levine Sr. T Austin Howard                  | Green Bay<br>Philadelphia     | 2010<br>2010               |
|              | CB Marlon Humphrey  | D1                       | LB Albert McClellan [Injured Reserve]                  | Baltimore                     | 2010                       |
|              | CB Stanley Jean-Baptiste  | FA                       | ILB Steven Johnson                                     | Denver                        | 2012                       |
|              | S Tony Jefferson  | UFA (Ari.)               | K Justin Tucker S Tony Jefferson                       | Baltimore<br>Arizona          | 2012<br>2013               |
|              | ILB Steven Johnson  | FA                       | OL James Hurst   | Baltimore                     | 2014                       |
|              | G/C Brandon Kublanow [Injured Reserve]                                  | RFA                      | T Stephane Nembot [Injured Reserve]                    | Baltimore                     | 2016                       |
|              | WR Jeremy Maclin<br>FB/DL Patrick Ricard                                | FA<br>RFA                | ILB Patrick Onwuasor DT Michael Pierce                 | Baltimore<br>Baltimore        | 2016<br>2016               |
|              | G Maurquice Shakir  | RFA<br>RFA               | G/C Matt Skura   | Baltimore                     | 2016                       |
|              | G Nice Siragusa [Injured Reserve]                                       | D4                       | LB Bam Bradley [Injured Reserve]                       | Baltimore                     | 2017                       |
|              | WR Tim White [Injured Reserve]  | RFA                      | CB Jaylen Hill  G/C Brandon Kublanow [Injured Reserve] | Baltimore<br><i>Baltimore</i> | 2017<br><i>2017</i>        |
|              | OLB Tim Williams  | D3b                      | FB/DL Patrick Ricard                                   | Baltimore                     | 2017                       |
|              | RB Danny Woodhead   | UFA (SD)                 | G Maurquice Shakir                                     | Baltimore                     | 2017                       |
|              | DE Chris Wormley  | D3a                      | WR Tim White [Injured Reserve]                         | Baltimore                     | 2017                       |



### **PARTICIPATION CHART**

| Page      |                        |            |            | *.          |              |             | ΞĖ         | -            | Mia. |             |            | Hou. | ند          |              | ai.         | -j          | Cji. | REC           | SULAR<br>TOT | SEASC | N        |
|--|------------------------|------------|------------|-------------|--------------|-------------|------------|--------------|------|-------------|------------|------|-------------|--------------|-------------|-------------|------|---------------|--------------|-------|----------|
| Asserting Charley   P.   P.   P.   P.   P.   P.   P.   P   | _                      | 10 at Cin. | 17 vs. Cle | 24 at Jax.* | )/1 vs. Pit. | )/8 at Oak. | )/15 vs. C | )/22 at Min. | S.   | //5 at Ten. | //19 at GB | ۸s.  | 2/3 vs. Det | 2/10 at Pit. | 2/17 at Cle | 2/23 vs. In |      | AMES<br>LAYED | AMES         | NO Y  | INACTIVE |
| Bell Servey  | Adeboyejo, Quincy      |            | PS         |             | PS           |             | PS         |              | PS   |             | PS         | PS   | PS          |              | PS          | -           | _=   |               | 0            |       | 0        |
| Segretary  | Allen, Javorius        |            |            |             |              |             |            |              |      |             |            |      |             |              |             |             |      |               |              |       | 0        |
| Months   M   | Bergstrom, Tony        |            |            | _           |              |             |            |              |      |             |            |      |             |              |             |             |      | _             |              | _     | 3        |
| Topons paramonnome   R.   R.   R.   R.   R.   R.   R.   R  | Bowanko, Luke          | Х          | Х          |             | Х            |             | Х          | Х            | Х    |             |            |      |             | _            |             |             |      |               |              | _     | 0        |
| Total No.   TE   X   TE   TE   TE   TE   TE   TE   |                        |            |            |             |              |             |            |              |      |             |            | _    |             |              |             |             |      |               |              |       | 0        |
| Company Marcol M | Boyle, Nick            |            |            |             |              |             |            |              |      |             |            |      |             |              |             |             |      |               | _            | _     | 1        |
| Caredy Market   R  | Bradley, Bam           |            |            |             |              |             |            |              |      |             |            |      |             |              |             |             |      |               | _            | _     | 0        |
| Carl Bendon   Carl      |                        |            |            |             |              |             |            |              |      |             |            |      |             |              |             |             |      |               |              |       | 3        |
| Giane, Clarker  Fig. 2, X,   |                        |            |            |             |              |             |            |              |      |             |            |      |             |              |             |             |      |               | _            |       | 0        |
| Cores, Cornean W. H. H. W. H. S. W. H. J. X. W. J. X. W. J. X. W. J. X. W. J. X. X. X. J. X. W. J. X. W. J.  | Clark, Chuck           | Х          | Х          | Х           | Х            | Х           | Х          | Х            | Х    | INA         | Х          | Х    | Х           | Х            | Х           |             |      | 13            | 0            | 0     | 1        |
| Cons. Morphy   Cons   | Collins, Alex          |            |            |             |              |             |            |              |      |             |            |      |             |              |             |             |      |               |              |       | 0        |
| Crossed, Note    |                        |            |            |             |              |             |            |              |      |             |            |      |             |              |             |             |      |               | _            | _     | 0        |
| Dames, Carefueld   | Crockett, John         |            |            |             |              |             |            |              |      |             |            |      |             |              |             |             |      |               | _            | _     | 0        |
| Doors, Normeth   Bit     | Daniel, Robertson      |            |            | _           |              |             |            | _            |      |             |            |      |             |              |             |             |      |               |              | _     | 0        |
| Correst Andrew   NOR     |                        |            |            |             |              |             |            |              |      |             |            |      |             |              |             |             |      |               |              |       | 1<br>0   |
| Filamenton, Jermanne   John    | Donnal, Andrew         | _          |            |             |              |             |            |              |      |             |            |      |             |              |             |             |      | _             |              | _     | 0        |
| Filesco, Joseph OB   |                        |            |            |             |              |             |            |              |      |             |            |      |             |              |             |             |      |               | _            | _     | 0        |
| Freezy, Londonson  NOR   |                        |            |            |             |              |             |            |              |      |             |            |      |             |              |             |             |      |               |              | _     | 6<br>0   |
| Glamorie, Croscoett  RR  RR  RR  RR  RR  RR  RR  RR  RR  |                        |            |            |             |              |             |            |              |      |             |            |      |             |              |             |             |      |               |              | _     | 0        |
| Hearty, Willies  | Gillmore, Crockett     | IR         | IR         | IR          | IR           | IR          | IR         | IR           | IR   | IR          | IR         | IR   | IR          | IR           | IR          |             |      | 0             | 0            | 0     | 0        |
| Hill, Jaypen   DAA   NAA   N   | Grigsby, Nicholas      | _          |            | _           |              | _           |            | _            |      |             |            |      |             |              |             |             |      |               |              | _     | 0        |
| Nomes   NoR   NOR   NOR   NOR   NOR   NOR   NOR   PS   PS   PS   NOR     | Hill, Jaylen           |            |            |             |              |             |            |              |      |             |            |      |             |              |             |             |      |               |              |       | 9        |
| Humphrey, Marforn  | Holmes, Gabe           | NOR        | NOR        | NOR         | NOR          | PS          | PS         | PS           | NOR  | NOR         | NOR        | NOR  | NOR         | NOR          | NOR         |             |      | 0             | 0            | 0     | 0        |
| Fluent, James  |                        |            |            | _           |              |             |            |              |      |             |            |      |             |              |             |             |      |               |              | _     | 0        |
| Jean-Bagbeles, Starlery  |                        |            |            |             |              |             |            |              |      |             |            |      |             |              |             |             |      |               | _            |       | 0        |
| Judemen Ryan   SS  | Jean-Baptiste, Stanley |            |            |             |              |             |            |              |      |             |            |      |             |              |             |             |      |               |              |       | 2        |
| Johnson   North Nort   North   | Jefferson, Tony        |            |            |             |              |             |            |              |      |             |            |      |             |              |             |             |      |               |              | _     | 0        |
| Joseph Delugot   NOR     |                        |            |            |             |              |             |            |              |      |             |            |      |             |              |             |             |      |               |              | _     | 0        |
| Judon, Matthew   SLB   SLB   XLB   SLB     |                        |            |            |             |              |             |            |              |      |             |            |      |             |              |             |             |      |               | _            |       | 3        |
| King Jason   | Judon, Matthew         | SLB        | SLB        | Х           | SLB          | Х           |            |              | SLB  | SLB         | Х          | SLB  | SLB         | SLB          | SLB         |             |      | 14            | 11           | 0     | 0        |
| Koch, Sam  |                        |            |            |             |              |             |            |              |      |             |            |      |             |              |             |             |      |               |              |       | 11       |
| Kouandign, Arie  |                        |            |            |             |              |             |            |              |      |             |            |      |             |              |             |             |      |               |              |       | 0        |
| Langford, Jeremy   PS   NOR   R   NOR      |                        |            |            |             |              |             |            |              |      |             |            |      |             |              |             |             |      |               |              |       | 0        |
| Lewins Alexa   R   |                        |            |            |             |              |             |            |              |      |             |            |      |             |              |             |             |      |               | _            | _     | 0        |
| Lewis, Alex   R   R   R   R   R   R   R   R   R  |                        |            |            |             |              |             |            |              |      | _           |            |      |             |              |             |             |      |               | _            |       | 0        |
| Lickombo, Boseko   PS   PS   PS   NOR      |                        |            |            |             |              |             |            |              |      |             |            |      |             |              |             |             |      |               |              | _     | 0        |
| Madin, Jeremy Madin, Madin, Jeremy Madin, Ma |                        |            |            |             |              |             |            |              |      |             |            |      |             |              |             |             |      |               | _            |       | 0        |
| Malleck Ryan   |                        |            |            |             |              |             |            |              |      |             |            |      |             |              |             |             |      |               |              |       | 2        |
| Mallett, Ryan    Mallett, Ryan   Mallett, Ryan   Mallett, Ryan   NoR   SP   SP   SP   SP   SP   SP   SP   S  | Malleck, Ryan          |            |            |             |              |             |            |              |      |             |            |      |             |              |             |             |      |               |              | -     | 0        |
| Matthews, Chris  | Mallett, Ryan          |            |            |             |              |             |            |              |      |             | DNP        |      |             |              |             |             |      |               | _            |       | 0        |
| Mayle, Nince         X <t< td=""><td></td><td></td><td></td><td></td><td></td><td></td><td></td><td></td><td></td><td></td><td></td><td></td><td></td><td></td><td></td><td></td><td></td><td></td><td>_</td><td>_</td><td>2</td></t<>   |                        |            |            |             |              |             |            |              |      |             |            |      |             |              |             |             |      |               | _            | _     | 2        |
| McGlelan, Albert IR  |                        |            |            |             |              |             |            | _            |      |             |            |      |             |              |             |             |      |               |              | _     | 0        |
| Moore, Chris   | McClellan, Albert      | IR         |            |             |              |             | IR         |              |      |             |            |      |             |              |             |             |      |               |              |       | 0        |
| Moore, Steven   NOR      | McRae, Tony            |            |            |             |              |             |            |              |      |             |            |      |             |              |             |             |      |               |              |       | 0        |
| Mosley, C.J.   M.L.B.   M.L.   |                        | _          |            | _           | _            | _           | _          | _            | _    | _           |            | _    |             |              |             |             |      | -             |              | _     | 3<br>0   |
| Omwlasor, Patrick  X X WILB X WILB WILB WILB WILB WILB WILB WILB WILB  |                        |            |            |             |              |             |            |              |      |             |            |      |             |              |             |             |      |               | 14           | 0     | 0        |
| Orliz, Ricky PS PS PS PS PS NOR NOR NOR NOR NOR NOR PS PPS P   |                        |            |            |             |              |             |            |              |      |             |            |      |             |              |             |             |      |               |              |       | 0        |
| Perriman, Breshad  |                        |            |            |             |              |             |            |              |      |             |            |      |             | _            |             |             |      |               |              | _     | 0        |
| Pierce, Michael  | Perriman, Breshad      |            |            |             |              |             |            |              |      |             |            |      |             |              |             |             |      |               |              |       | 4        |
| Price, Sheldon         INA         IR  | Pierce, Michael        |            | Х          | DT          | NT           | NT          | NT         | NT           | NT   | NT          | Х          | NT   | NT          | NT           | NT          |             |      | 14            |              |       | 0        |
| Rainey, Bobby   NOR   NOR   NOR   NOR   NOR   NOR   X   X   X   X   X   X   X   X   X  |                        |            |            |             |              |             |            |              |      |             |            |      |             |              |             |             |      |               |              |       | 0<br>1   |
| Ricard, Patrick  | Rainey, Bobby          |            |            |             |              |             |            |              |      |             |            |      |             |              |             |             |      |               | _            | _     | 0        |
| Shakir, Maurquice  | Ricard, Patrick        | Х          | Х          | Х           | Х            | Х           | Х          | Х            | Х    | Х           | Х          | Х    | Х           | Х            | Х           |             |      | 14            | 0            | 0     | 0        |
| Siragusa, Nico   |                        |            |            |             |              |             |            |              |      |             |            |      |             |              |             |             |      |               |              | _     | 0<br>6   |
| Skura, Matt  | Siragusa, Nico         |            |            | _           |              |             |            |              |      |             |            | _    |             |              |             |             |      | -             |              | -     | 0        |
| Smith, Za'Darius   | Skura, Matt            | PS         | PS         | RG          | RG           | RG          | INA        | INA          | RG   | RG          | RG         | RG   | RG          | RG           | RG          |             |      | 10            | 10           | 0     | 2        |
| Stanley, Ronnie  |                        |            |            |             |              |             |            |              |      |             |            |      |             |              |             |             |      |               |              |       | 0        |
| Suggs, Terrell         RUSH RUSH RUSH RUSH RUSH RUSH RUSH RUSH   |                        |            |            |             |              |             |            |              |      |             |            |      |             |              |             |             |      |               | _            | _     | 2<br>1   |
| Tucker, Justin         X   | Suggs, Terrell         |            |            |             |              |             |            |              |      |             |            |      |             |              |             |             |      |               |              |       | 0        |
| Urban, Brent   DE   DE   DE   IR   IR   IR   IR   IR   IR   IR   I   | Tucker, Justin         | Х          | Х          | Х           | Х            | Х           | Х          | Х            | Х    | Х           | Х          | Х    | Х           | Х            | Х           |             |      |               |              |       | 0        |
| Wallace, Mike         X         WR         WR         WR         WR         WR         WR         INA         WR         WR         WR         WR         INA         WR   |                        |            |            |             |              |             |            |              |      |             |            |      |             |              |             |             | -    | -             | _            | _     | 0        |
| Watson, Benjamin         TE   | Wallace, Mike          | _          |            |             |              | _           | -          |              |      |             |            |      |             |              |             |             |      |               |              |       | 1        |
| Weddle, Eric         FS   | Watson, Benjamin       | TE         | TE         | TE          | TE           | TE          | TE         | TE           | TE   | TE          | Х          | TE   | Х           | TE           | Х           |             |      | 14            | 11           | 0     | 0        |
| West, Terrance         RB         RB         RB         RB         RB         NA         INA         IN  | Webb, Lardarius        |            |            |             |              |             |            |              |      |             |            |      |             |              |             |             |      |               |              |       | 0        |
| Whalen, Griff         NOR         DOR         O         0<   |                        |            |            |             |              |             | _          |              |      |             |            |      |             |              |             |             |      |               |              | _     | 9        |
| White, Tim         IR   | Whalen, Griff          |            |            |             |              |             |            |              |      |             |            |      |             |              |             |             |      |               |              |       | 0        |
| Williams, Maxx         TE         TE         INA         INA <t< td=""><td>White, Tim</td><td>IR</td><td>IR</td><td>IR</td><td>IR</td><td>IR</td><td>IR</td><td>IR</td><td>IR</td><td>IR</td><td>IR</td><td>IR</td><td>IR</td><td>IR</td><td>IR</td><td></td><td></td><td>0</td><td>0</td><td>0</td><td>0</td></t<>  | White, Tim             | IR         | IR         | IR          | IR           | IR          | IR         | IR           | IR   | IR          | IR         | IR   | IR          | IR           | IR          |             |      | 0             | 0            | 0     | 0        |
| Williams, Tim         INA         X         X         X         X         INA         INA         INA         INA         X         X         X         INA         INA         INA         INA         X <t< td=""><td>Williams, Brandon</td><td>_</td><td></td><td></td><td></td><td>_</td><td></td><td></td><td></td><td>_</td><td>_</td><td></td><td></td><td></td><td></td><td></td><td></td><td></td><td></td><td>_</td><td>4</td></t<>  | Williams, Brandon      | _          |            |             |              | _           |            |              |      | _           | _          |      |             |              |             |             |      |               |              | _     | 4        |
| Woodhead, Danny         X         IR   |                        |            |            |             |              |             |            |              |      |             |            |      |             |              |             |             |      |               |              |       | 5<br>6   |
| Wormley, Chris         INA         INA         INA         INA         INA         X         DE         DE         X         X         INA         INA         X         INA         6         2         0         8           Yanda, Marshal         RG         RG         IR   | Woodhead, Danny        |            |            |             |              |             |            |              |      |             |            |      |             |              |             |             |      |               | _            | _     | 0        |
| Yanda, Marshal RG RG IR  | Woodrum, Josh          |            |            | _           |              | _           | _          |              |      |             |            |      |             |              |             |             |      | _             | _            | _     | 0        |
|  |                        |            |            |             |              |             |            |              |      |             |            |      |             |              |             |             |      |               |              |       | 8<br>0   |
|  | Young, Tavon           |            |            | _           |              |             |            |              |      |             |            |      |             |              |             |             |      |               |              |       | 0        |



| 2 |  |
|---|--|
|   |  |

# OFFENSE

| GAME                            | WB       | ᆸ             | ت<br>ا  | ပ        | E<br>E   | RT                      | 坦      | ΚR       | ОВ     | æ       | WB         | OTER             |
|---------------------------------|----------|---------------|---------|----------|----------|-------------------------|--------|----------|--------|---------|------------|------------------|
| Sept. 10 at Cincinnati          | Maclin   | Stanley Hurst | Hurst   | Jensen   | Yanda    | Howard                  | Watson | n/a      | Flacco | West    | Boyle (TE) | M. Williams (TE) |
| Sept. 17 vs. Cleveland          | Maclin   | Stanley       | Hurst   | Jensen   | Yanda    | Howard                  | Watson | Wallace  | Flacco | West    | n/a        | M. Williams (TE) |
| Sept. 24 at Jacksonville Maclin | Maclin   | Stanley       | Hurst   | Jensen   | Skura    | Howard                  | Watson | Wallace  | Flacco | West    | n/a        | Boyle (TE)       |
| Oct. 1 vs. Pittsburgh           | Maclin   | Stanley       | Hurst   | Jensen   | Skura    | Howard                  | Watson | Wallace  | Flacco | Collins | n/a        | Boyle (TE)       |
| Oct. 8 at Oakland               | Maclin   | Stanley       | Hurst   | Jensen   | Skura    | Howard                  | Watson | Wallace  | Flacco | West    | n/a        | Boyle (TE)       |
| Oct. 15 vs. Chicago             | Perriman | Stanley       |         | Jensen   | Eluemun  | <b>Eluemunor</b> Howard | Watson | Wallace  | Flacco | Collins | n/a        | Boyle (TE)       |
| Oct. 22 at Minnesota            | Moore    | Stanley       | Hurst   | Jensen   | Eluemuno | Eluemunor Howard        | Watson | Wallace  | Flacco | Collins | n/a        | Boyle (TE)       |
| Oct. 26 vs. Miami               | Maclin   | Stanley       | Hurst   | Jensen   | Skura    | Howard                  | Watson | Perriman | Flacco | Collins | n/a        | Boyle (TE)       |
| Nov. 5 at Tennessee             | Maclin   | Stanley       | Hurst   | Jensen   | Skura    | Howard                  | Watson | Wallace  | Flacco | Collins | n/a        | M. Williams (TE) |
| Nov. 19 at Green Bay            | Maclin   | Hurst         | Bowanko | o Jensen | Skura    | Howard                  | Boyle  | Wallace  | Flacco | Collins | n/a        | M. Williams (TE) |
| Nov. 27 vs. Houston             | Maclin   | Stanley       | Hurst   | Jensen   | Skura    | Howard                  | Watson | Wallace  | Flacco | Collins | Moore      | n/a              |
| Dec. 3 vs. Detroit              | Maclin   | Stanley       | Hurst   | Jensen   | Skura    | Howard                  | Boyle  | Wallace  | Flacco | Collins | n/a        | M. Williams (TE) |
| Dec. 10 at Pittsburgh           | Maclin   | Stanley       | Hurst   | Jensen   | Skura    | Howard                  | Watson | Wallace  | Flacco | Collins | n/a        | M. Williams (TE) |
| Dec. 17 at Cleveland            | Maclin   | Stanley       | Hurst   | Jensen   | Skura    | Howard                  | Boyle  | Wallace  | Flacco | Collins | n/a        | M. Williams (TE) |
| Dec. 23 vs. Indianapolis        |          |               |         |          |          |                         |        |          |        |         |            |                  |
| Dec 31 vs Cincinnati            |          |               |         |          |          |                         |        |          |        |         |            |                  |

# DEFENSE

| GAME                            | DT                         | DE             | N      | SAM      | MIKE   | WILL     | RUSH  | RCB      | LCB  | SS        | FS     | OTHER         |
|---------------------------------|----------------------------|----------------|--------|----------|--------|----------|-------|----------|------|-----------|--------|---------------|
| Sept. 10 at. Cincinnati         | B. Williams Urban          |                | Pierce | Judon    | Mosley | Correa   | Suggs | J. Smith | Carr | Jefferson | Weddle |               |
| Sept. 17 vs. Cleveland          | B. Williams Urban          |                | n/a    | Judon    | Mosley | Correa   | Suggs | J. Smith | Carr | Jefferson | Weddle | Webb (DB)     |
| Sept. 24 at Jacksonville Pierce | Pierce                     | Urban          | n/a    | Z. Smith | Mosley | Onwuasor | Suggs | J. Smith | Carr | Jefferson | Weddle | Webb (DB)     |
| Oct. 1 vs. Pittsburgh           | Davis                      | Kaufusi Pierce | Pierce | Judon    | Mosley | Correa   | Suggs | J. Smith | Carr | Jefferson | Weddle | n/a           |
| Oct. 8 at Oakland               | Davis                      | n/a            | Pierce | Z. Smith | Mosley | Onwuasor | Suggs | J. Smith | Carr | Jefferson | Weddle | Humphrey (CB) |
| Oct. 15 vs. Chicago             | Henry                      | Wormley Pierce | Pierce | Judon    | Mosley | Onwuasor | Suggs |          | Carr | Jefferson | Weddle | n/a           |
| Oct. 22 at Minnesota            | B. Williams Wormley Pierce | Wormley        | Pierce | Judon    | Mosley | Onwuasor | Suggs |          | Carr | Jefferson | Weddle | n/a           |
| Oct. 26 vs. Miami               | B. Williams Davis          |                | Pierce | Judon    | Mosley | Onwuasor | Suggs | J. Smith | Carr | Jefferson | Weddle | n/a           |
| Nov. 5 at Tennessee             | B. Williams Davis          |                | Pierce | Judon    | Mosley |          | Suggs | J. Smith | Carr | Jefferson | Weddle | n/a           |
| Nov. 19 at Green Bay            | B. Williams Henry          | Henry          | n/a    | _        | Mosley | Onwuasor | Suggs | J. Smith | Carr | Jefferson | Weddle | Canady (DB)   |
| Nov. 27 vs. Houston             | B. Williams Davis          | Davis          | Pierce | Judon    | Mosley | Onwuasor | Suggs | J. Smith | Carr | Jefferson | Weddle |               |
| Dec. 3 vs. Detroit              | B. Williams Davis          | Davis          | Pierce | Judon    | Mosley | Onwuasor | Suggs | J. Smith | Carr | Jefferson | Weddle |               |
| Dec. 10 at Pittsburgh           | B. Williams Davis          | Davis          | Pierce | Judon    | Mosley | Onwuasor | Suggs | Humphrey | Carr | Jefferson | Weddle |               |
| Dec. 17 at Cleveland            | B. Williams Davis          | Davis          | Pierce | Judon    | Mosley | Onwuasor | Suggs | Humphrey | Carr | Jefferson | Weddle |               |
| Dec. 23 vs. Indianapolis        |                            |                |        |          |        |          |       |          |      |           |        |               |
| Dec. 31 vs. Cincinnati          |                            |                |        |          |        |          |       |          |      |           |        |               |

**Bold denotes first NFL start** 

#### **2017 TRANSACTIONS**



- Jan. 4: Signed CB Robertson Daniel to a reserve future contract.
- Jan. 31: Signed DB Otha Foster and LB Boseko Lokombo to reserve future contracts.
- March 7: Terminated the contracts of vested veterans S Kendrick Lewis and CB Shareece Wright.
- March 8: Terminated the contract of vested veteran OLB Elvis Dumervil.
- March 10: Terminated the contract of vested veteran DB Lardarius Webb;
   Signed UFAs S Tony Jefferson and RB Danny Woodhead.
- Marh 13: Re-signed unrestricted free agents DB/LB Anthony Levine Sr. and NT Brandon Williams.
- March 15: Re-signed unrestricted free agent QB Ryan Mallett; Traded C Jeremy Zuttah and a 2017 sixth-round pick (198th overall) to San Francisco in exchange for a for a 2017 sixth-round choice (186th overall).
- March 20: Signed unrestricted free agent CB Brandon Carr.
- April 4: Traded DT Timmy Jernigan and the 99th-overall selection (a third-round compensatory choice) in the 2017 NFL Draft to the Philadelphia Eagles in exchange for the 74th pick in the 2017 draft.
- April 6: Re-signed restricted free agent WR/RS Michael Campanaro.
- April 11: Re-signed free agent DB Lardarius Webb.
- April 19: Re-signed restricted free agents T James Hurst and G/C Ryan Jensen; Re-signed exclusive rights free agent WR Chris Matthews.
- April 25: Re-signed exclusive rights free agent OLB Brennen Beyer.
- April 26: Re-signed exclusive rights free agents WR/RS Keenan Reynolds and G De'Ondre Wesley.
- May: 2 Waived LB Cavellis Luckett; Signed 2017 NFL Draft choices OLB Tyus Bowser, S Chuck Clark, G/T Jermaine Eluemunor, CB Marlon Humphrey and G Nico Siragusa; Signed rookie free agents P Kenny Allen, WR Quincy Adeboyejo, WR C.J. Board, ILB Bam Bradley, DE Omarius Bryant, CB Carlos Davis, S Daniel Henry, C Brandon Kublanow, RB Taquan Mizzell, FB Ricky Ortiz, WR Tim Patrick, ILB Donald Payne, DE Patrick Ricard, G Maurquice Shakir, QB Zach Terrell and WR Tim White.
- May 8: Re-signed restricted free agent RB Terrance West and exclusive rights free agent CB Sheldon Price; Waived DE Omarius Bryant, RB Stephen Houston and QB Zach Terrell.
- May 9: Re-signed exclusive rights free agent LB Patrick Onwuasor.
- May 12: Re-signed exclusive rights free agent LB Lamar Louis.
- May 15: Signed undrafted rookie free agents LB Randy Allen, WR Aaron Bailey, CB Jaylen Hill and T Roubbens Joseph.
- May 18: Signed 2017 NFL Draft choices OLB Tim Williams and DE Chris Wormley.
- June 5: Terminated the contract of vested veteran (failed physical) CB Kyle Arrington; Signed free agent CB Brandon Boykin and Al-Hajj Shabazz.
- June 6: Waived (injured) CB Carlos Davis, who reverted to Injured Reserve; Signed free agent TE Ryan Malleck.
- June 7: Terminated the contract of vested veteran TE Dennis Pitta (injury waiver); Signed free agent TE Barrett Burns.
- June 8: Waived (injury settlement) CB Carlos Davis.
- June 13: Waived TE Barrett Burns; Signed free agent WR Jeremy Maclin
- July 19: Placed WR Aaron Bailey and DE Patrick Ricard on Active/Physically Unable to Perform; Waived (injured) DB Daniel Henry, who reverted to Injured Reserve
- July 21: Placed WR/RS Michael Campanaro and CB Tavon Young on Active/ Physically Unable to Perform; Waived (injured) WR Aaron Bailey, who reverted to Injured Reserve; Signed free agents CB Reggie Porter and WR Griff Whalen.
- July 24: Waived (injury settlement) DB Daniel Henry.
- July 26: Signed free agent RB Bobby Rainey; Activated DE Patrick Ricard from Active/Physically Unable to Perform.
- July 28: Placed G/C John Urschel on the Exempt/Left Squad list; Signed free agent QB David Olson; Waived (injury settlement) WR Aaron Bailey.
- July 30: Waived WR Tim Patrick and signed free agent TE Larry Donnell.
- July 31: Waived QB David Olson and signed free agent QB Josh Woodrum; Activated WR/RS Michael Campanaro from Active PUP.
- Aug. 4: Waived (injured) C Brandon Kublanow and signed rookie free agent C
   Derrick Nelson; Waived (injured) TE Crockett Gillmore and signed free agent
   T Austin Howard; Gillmore and Kublanow both reverted to Injured Reserve.
- Aug. 7: Waived (injured) CB Al-Hajj Shabazz, who reverted to Injured Reserve but then reached an injury settlement, and signed free agent CB Trevin Wade.
- Aug. 14: Waived QB Dustin Vaughn and signed QB Thaddeus Lewis.
- Aug. 18: Waived (injured) WR Kenny Bell, who later reached an injury settlement, and re-signed G/C Jeremy Zuttah.
- Aug. 20: Waived LB Lamar Louis.
- Aug. 28: Signed LS Taybor Pepper.
- Sept. 1: Waived the following players: P/K Kenny Allen, LB Randy Allen, WR
   C.J. Board, G Jarrell Broxton, DB Otha Foster, T Roubbens Joseph, C Derrick
   Nelson, LS Taybor Pepper, G Jarrod Pughsley, WR/RS Keenan Reynolds, FB/
   RB Lorenzo Taliaferro and G/T De'Ondre Wesley; Terminated the contracts of

- vested veterans: TE Larry Donnell, QB Thaddeus Lewis, RB Bobby Rainey CB Trevin Wade, WR Griff Whalen and G/C Jeremy Zuttah; Placed RB Kenneth Dixon, G/T Alex Lewis, LB Albert McClellan, G Nico Siragusa, WR Tim White and CB Tavon Young on Injured Reserve; Traded a 2018 conditional seventh-round pick to Arizona in exchange for G/C Tony Bergstrom.
- Sept. 2: Waived the following players: WR Quincy Adeboyejo, LB Boseko Lokombo, TE Ryan Malleck, WR Chris Matthews, RB Taquan Mizzell, FB Ricky Ortiz, ILB Donald Payne, CB Reggie Porter, G Maurquice Shakir, G/C Matt Skura and QB Josh Woodrum; Waived (injured) OLB Brennen Beyer, CB Robertson Daniel and T Stephane Nembot (who all revertd to Injured Reserve); Placed CB Brandon Boykin on Injured Reserve; Traded an undisclosed draft pick to Jacksonville in exchange for C Luke Bowanko.
- Sept. 3: Signed the following players to the practice sqaud: WR Quincy Adeboyejo, LB Boseko Lokombo, TE Ryan Malleck, FB Ricky Ortiz, CB Reggie Porter and G Maurquice Shakir.
- Sept. 4: Placed CB Maurice Canady on Injured Reserve; Re-signed WR Chris Matthews.
- Sept. 5: Signed RB Alex Collins, CB Tony McRae and G/C Matt Skura to the practice squad.
- Sept. 6: Reached an injury settlement with OLB Brennen Beyer.
- Sept. 7 Reached an injury settlement with CB Robertson Daniel.
- Sept. 12: Waived TE Ryan Malleck from the practice squad and re-signed QB Josh Woodrum to the practice squad.
- Sept. 14: Placed RB Danny Woodhead on Injured Reserve and signed RB Jeremy Langford from the practice squad to the active roster.
- Sept. 17: Placed CB Sheldon Price on Injured Reserve and waived RB Jeremy Langford; Signed Alex Collins and CB Tony McRae from the practice sqaud to the 53-man roster.
- Sept. 18: Signed S Ronald Martin to the practice squad.
- Sept. 19: Placed LB Bam Bradley and G Marshal Yanda on Injured Reserve; Signed G/C Matt Skura from the practice sqaud and T Dieugot Joseph off Chicago's practice squad to the 53-man roster; Re-signed RB Jeremy Langford to the practice squad; Signed LB Nicholas Grigsby and G Arie Kouandjio to the practice squad.
- Sept. 20: Signed CB Josh Thornton to the practice squad after CB Reggie Porter was signed to Cleveland's active roster.
- Sept. 21: Placed RB Jeremy Langford on Practice Squad Injured Reserve and signed RB John Crockett to the practice squad.
- Sept. 26: Waived OLB Boseko Lokombo from the practice squad.
- Sept. 27: Reached an injury settlement with RB Jeremy Langford; Re-signed TE Ryan Malleck to the practice squad; Placed DE Brent Urban on Injured Reserve and signed LB Jonathan Freeny to the 53-man roster.
- Oct. 3: Placed FB Ricky Ortiz on practice squad Injured Reserve and waived CB Josh Thornton from the practice squad; Signed TE Gabe Holmes and CB Stanley Jean-Baptiste to the practice squad. (The team later reached an injury settlement with Ortiz.)
- Oct. 10: Terminated the practice squad contracts of TE Ryan Malleck and CB Ronald Martin; Waived T Dieugot Joseph; Signed DT Kapron Lewis-Moore and C Derrick Nelson to the practice squad and re-signed RB Bobby Rainey to the active roster
- Oct. 12: Terminated the practice squad contract of C Derrick Nelson and resigned T Dieugot Joseph to the practice squad.
- Oct. 17: Terminated the contract of LB Jonathan Freeny and signed free agent LB Steven Johnson.
- Oct. 19: Terminated the contract of vested veteran G Tony Bergstrom and resigned WR Griff Whalen; Terminated CB Sheldon Price from Injured Reserve.
- Oct. 21: Waived CB Tony McRae and re-signed G Tony Bergstrom to the active roster.
- Oct. 23: Terminated the contract of vested veteran G Tony Bergstrom and signed TE Gavin Escobar to the active roster.
- Oct. 24: Waived TE Gabe Holmes from the practice squad and re-signed WR Kenny Bell to the practice squad.
- Oct. 31: Terminated the contract of vested veteran WR Griff Whalen; Signed G
  Maurquice Shakir from the practice squad to the active roster; Signed G Jason
  King and T Steven Moore to the practice squad following the Shakir move and
  T Arie Kouandijo being signed to Washington's active roster on Oct. 28.
- Nov. 3: Waived (injured) WR Chris Matthews, who reverted to Injured Reserve but then reached an injury settlement, and activated CB Maurice Canady from Injured Reserve-Designated for Return.
- Nov. 13: Waived veteran RB Bobby Rainey after being awarded G/T Andrew Donnal off waivers from the LA Rams.
- Nov. 14: Waived G Jason King from the practice squad and re-signed FB Ricky Ortiz to the practice squad.
- Nov. 18: Waived TE Gavin Escobar and activated RB Danny Woodhead from Injured Reserve - Designated for Return.
- Nov. 29: Signed ILB Darnell Sankey to the practice squad after ILB Nicholas Grigsby was signed to New England's active roster.
- Dec. 5: Placed CB Jimmy Smith on Injured Reserve; Activated CB Stanley Jean-Baptiste from the practice squad to the 53-man roster and re-signed CB Robertson Daniel to the practice squad.

(Bold denotes first time player has joined the Ravens.)

### 2017 STATISTICS

| WON 8, LOST 6         |              |              | * RUSHING          | No. Yds Avg Long TD             |
|-----------------------|--------------|--------------|--------------------|---------------------------------|
|                       | incinnati    | 55,254       | Collins            | 174 844 4.9 50 5                |
|                       | eland        | 70,605       | Allen              | 140 517 3.7 37 4                |
|                       | acksonville  |              | West               | 39 138 3.5 13 2                 |
|                       |              | . ,          |                    |                                 |
|                       | sburgh       | 71,126       | Flacco             |                                 |
|                       | akland       | 54,980       | Woodhead           | 12 45 3.8 10 0                  |
| 10/15 L 24-27 OT Chic | ago          | 70,616       | Campanaro          | 4 33 8.3 19 0                   |
| 10/22 L 16-24 at M    | innesota     | 66,751       | M. Williams        | 2 6 3.0 4 0                     |
| 10/26 W 40- 0 Miam    | i            | 70,408       | Wallace            | 1 4 4.0 4 0                     |
|                       | ennessee     | 67,322       | Mayle              | 2 2 1.0 2t 1                    |
|                       | reen Bay     | 77,945       | _                  | 1 2 2.0 2 0                     |
|                       | -            |              | Rainey             |                                 |
| 11/27 W 23-16 Hous    |              | 70,357       | Mallett            | 4 -38 0 0                       |
| 12/03 W 44-20 Detr    | oit          | 70,500       | C. Moore           | 2 -9 -4.5 -4 0                  |
| 12/10 L 38-39 at P    | ittsburgh    | 60,069       | TEAM               | 402 1635 4.1 50 13              |
| 12/17 W 27-10 at C    | leveland     | 56,434       | OPPONENTS          | 381 1541 4.0 59 12              |
|                       | anapolis     | 50,151       | * RECEIVING        | No. Yds Avg Long TD             |
|                       | innati       |              |                    | 49 421 8.6 33t 4                |
| 12/31 Cinc            |              | _            | Watson             |                                 |
|                       | Balt.        | Opp.         | Allen              | 45 240 5.3 20 2                 |
| TOTAL FIRST DOWNS     | 269          | 257          | Wallace            | 43 648 15.1 66 3                |
| Rushing               | 96           | 77           | Maclin             | 40 440 11.0 48t 3               |
| Passing               | 144          | 153          | Woodhead           | 24 151 6.3 22 0                 |
| Penalty               | 29           | 27           | Boyle              | 23 170 7.4 14 0                 |
| -                     | 65/192       |              | Collins            |                                 |
| 3rd Down: Made/Att    | , .          | 72/194       |                    |                                 |
| 3rd Down Pct.         | 33.9         | 37.1         | C. Moore           | 15 213 14.2 30t 2               |
| 4th Down: Made/Att    | 8/13         | 4/13         | Campanaro          | 14 116 8.3 18 0                 |
| 4th Down Pct.         | 61.5         | 30.8         | M. Williams        | 13 80 6.2 17 0                  |
| POSSESSION AVG.       | 30:13        | 29:47        | Perriman           | 8 63 7.9 14 0                   |
| TOTAL NET YARDS       | 4251         | 4546         | Rainey             | 5 18 3.6 12 0                   |
|                       | 303.6        | 324.7        | Whalen             | 4 23 5.8 9 0                    |
| Avg. Per Game         |              |              |                    |                                 |
| Total Plays           | 909          | 911          | Matthews           | 3 25 8.3 12 0                   |
| Avg. Per Play         | 4.7          | 5.0          | Ricard             | 3 10 3.3 6t 2                   |
| NET YARDS RUSHING     | 1635         | 1541         | West               | 2 23 11.5 15 0                  |
| Avg. Per Game         | 116.8        | 110.1        | TEAM               | 309 2795 9.0 66 16              |
| Total Rushes          | 402          | 381          | OPPONENTS          | 294 3264 11.1 57 14             |
| NET YARDS PASSING     | 2616         | 3005         | * INTERCEPTIONS    | No. Yds Avg Long TD             |
|                       |              |              |                    |                                 |
| Avg. Per Game         | 186.9        | 214.6        | Weddle             | 6 85 14.2 45t 1                 |
| Sacked/Yards Lost     | 25/179       | 38/259       | Carr               | 4 57 14.3 33 0                  |
| Gross Yards           | 2795         | 3264         | J. Smith           | 3 58 19.3 50t 1                 |
| Att./Completions      | 482/309      | 492/294      | Mosley             | 2 94 47.0 63t 1                 |
| Completion Pct.       | 64.1         | 59.8         | Humphrey           | 2 33 16.5 18 0                  |
| Had Intercepted       | 12           | 22           | Webb               | 2 10 5.0 10 0                   |
|                       |              |              |                    |                                 |
| PUNTS/AVERAGE         | 74/45.4      | 67/45.1      | Bowser             | 1 27 27.0 27 0                  |
| NET PUNTING AVG.      | 74/41.3      | 67/40.6      | Jefferson          | 1 13 13.0 13 0                  |
| PENALTIES/YARDS       | 81/677       | 88/728       | Levine             | 1 8 8.0 8 0                     |
| FUMBLES/BALL LOST     | 17/4         | 20/11        | TEAM               | 22 385 17.5 63t 3               |
| TOUCHDOWNS            | 37           | 27           | OPPONENTS          | 12 251 20.9 90t 1               |
| Rushing               | 13           | 12           | * PUNTING          | No. Yds Avg Net TB In Lg B      |
| _                     |              |              |                    |                                 |
| Passing               | 16           | 14           | Koch               | 74 3361 45.4 41.3 3 37 67 0     |
| Returns               | 8            | 1            | TEAM               | 74 3361 45.4 41.3 3 37 67 0     |
| * SCORE BY PERIODS    | Q1 Q2 Q3     | Q4 OT PTS    | OPPONENTS          | 67 3022 45.1 40.6 1 12 67 0     |
| TEAM                  | 43 128 56    | 118 0 345    | * PUNT RETURNS     | Ret FC Yds Avg Long TD          |
| OPPONENTS             | 43 91 56     | 63 3 256     | Campanaro          | 20 17 249 12.5 77t 1            |
| * SCORING TD-Ru-      | Pa-Rt K-PAT  | FG S PTS     | Rainey             | 2 0 22 11.0 13 0                |
| Tucker 0 0            |              | 29/32 0 121  | Webb               | 2 8 7 3.5 7 0                   |
| Allen 6 4             | 2 0          | 0 36         | Whalen             | 1 1 2 2.0 2 0                   |
|                       |              |              |                    |                                 |
| Collins 5 5           | 0 0          | 0 30         | TEAM               | 25 26 280 11.2 77t 1            |
| Watson 4 0            | 4 0          | 0 24         | OPPONENTS          | 28 15 244 8.7 46 0              |
| Maclin 3 0            | 3 0          | 0 18         | * KICKOFF RETURNS  | No. Yds Avg Long TD             |
| C. Moore 3 0          | 2 1          | 0 18         | Rainey             | 11 338 30.7 96t 1               |
| Wallace 3 0           | 3 0          | 0 18         | C. Moore           | 10 222 22.2 35 0                |
| Ricard 2 0            | 2 0          | 0 12         |                    | 3 86 28.7 40 0                  |
|                       |              |              | _                  |                                 |
| J. Smith 2 0          | 0 2          | 0 12         |                    | 2 50 25.0 27 0                  |
| West 2 2              | 0 0          | 0 12         | -                  | 2 43 21.5 29 0                  |
| Campanaro 1 0         | 0 1          | 0 6          | TEAM               | 28 739 26.4 96t 1               |
| Flacco 1 1            | 0 0          | 0 6          | OPPONENTS          | 30 564 18.8 37 0                |
| Mayle 1 1             | 0 0          | 0 6          | * FIELD GOALS      | 1-19 20-29 30-39 40-49 50+      |
| Mosley 1 0            | 0 1          | 0 6          | Tucker             | 0/0 7/7 7/7 10/11 5/7           |
| Rainey 1 0            | 0 1          | 0 6          | TEAM               |                                 |
| =                     |              |              |                    |                                 |
| Weddle 1 0            | 0 1          | 0 6          | OPPONENTS          | 0/0 5/5 7/7 9/11 3/4            |
| B. Williams 1 0       | 0 1          | 0 6          | Tucker: (25G,25G)  | (58N,28G)()(62N,42G)(22G,21G,   |
| Boyle 0 0             | 0 0          | 0 2          | 44G)(27G,31G,50G)  | (48G,57G,47G)(55G,48G,46B)(30G, |
| TEAM 37 13            | 16 8 34/34   | 29/32 0 345  |                    | (53G,31G,49G)(38G,46G,51G)(47G) |
| OPPONENTS 27 12       |              | 24/27 0 256  | (31G, 43G)         |                                 |
|                       |              |              |                    | 45G,29G)(31G,49G,44N)(32G)(24G, |
| 2-Pt Conv: Boyle, TEA |              |              |                    |                                 |
|                       |              |              |                    | 43G,34G,32G)(50N)(48G)()(25G,   |
| Henry 2.5, Jefferson  |              |              | 36G,37G)(43N)(520  | G,43G,24G,46G)(45G)             |
| Webb 2, Mosley 1, Onw |              |              |                    |                                 |
| Weddle 1, Davis 0.5,  | TEAM 38, OP: | PONENTS 25   |                    |                                 |
| FUM/LOST: Flacco 6/0, | Campanaro    | 3/0, Collins | 3/2, Jensen 1/0, N | Mallett 1/0, Watson 1/0,        |
| West 1/1, M. Williams |              |              | • •                | •                               |
|                       |              |              |                    |                                 |

| * PASSING | Att | Cmp | Yds  | Cmp%  | Yds/Att | TD | TD%  | Int | Int% | Long | SK/Lost | Rating |
|-----------|-----|-----|------|-------|---------|----|------|-----|------|------|---------|--------|
| Flacco    | 464 | 298 | 2701 | 64.2  | 5.82    | 14 | 3.0  | 12  | 2.6  | 66   | 25/179  | 79.1   |
| Mallett   | 16  | 9   | 56   | 56.3  | 3.50    | 2  | 12.5 | 0   | 0.0  | 12   | 0/0     | 103.1  |
| Koch      | 2   | 2   | 38   | 100.0 | 19.00   | 0  | 0.0  | 0   | 0.0  | 22   | 0/0     | 118.8  |
| TEAM      | 482 | 309 | 2795 | 64.1  | 5.80    | 16 | 3.3  | 12  | 2.5  | 66   | 25/179  | 80.4   |
| OPPONENTS | 492 | 294 | 3264 | 59.8  | 6.63    | 14 | 2.8  | 22  | 4.5  | 57   | 38/259  | 70.4   |



### **2017 DEFENSIVE STATISTICS**

from Press Box Stats

| Name                | Total | Solo | Assists | Sacks | Yds. | INT | Yds. | PD | FF | FR |
|---------------------|-------|------|---------|-------|------|-----|------|----|----|----|
| Mosley, C.J.        | 121   | 86   | 35      | 1     | 13   | 2   | 94   | 6  | 3  | 3  |
| Onwuasor, Patrick   | 76    | 54   | 22      | 1     | 1    | 0   | 0    | 2  | 1  | 1  |
| Jefferson, Tony     | 68    | 46   | 22      | 2.5   | 13.5 | 1   | 13   | 1  | 0  | 0  |
| Weddle, Eric        | 60    | 46   | 14      | 1     | 7    | 6   | 85   | 8  | 2  | 0  |
| Judon, Matthew      | 52    | 44   | 8       | 7     | 61   | 0   | 0    | 2  | 2  | 1  |
| Carr, Brandon       | 50    | 44   | 6       | 0     | 0    | 4   | 57   | 9  | 0  | 0  |
| Pierce, Michael     | 45    | 30   | 15      | 1     | 5    | 0   | 0    | 0  | 0  | 2  |
| Suggs, Terrell      | 43    | 32   | 11      | 11    | 71.5 | 0   | 0    | 4  | 4  | 0  |
| Webb, Lardarius     | 37    | 35   | 2       | 2     | 13   | 2   | 10   | 4  | 1  | 0  |
| Humphrey, Marlon    | 31    | 27   | 4       | 0     | 0    | 2   | 33   | 9  | 0  | 0  |
| Henry, Willie       | 28    | 20   | 8       | 2.5   | 15   | 0   | 0    | 5  | 0  | 1  |
| Smith, Jimmy        | 28    | 26   | 2       | 0     | 0    | 3   | 58   | 9  | 0  | 1  |
| Williams, Brandon   | 23    | 15   | 8       | 0     | 0    | 0   | 0    | 1  | 0  | 1  |
| Smith, Za'Darius    | 18    | 11   | 7       | 2.5   | 18   | 0   | 0    | 1  | 1  | 0  |
| Davis, Carl         | 17    | 11   | 6       | 0.5   | 7    | 0   | 0    | 1  | 0  | 0  |
| Levine Sr., Anthony | 17    | 15   | 2       | 3     | 21   | 1   | 8    | 3  | 0  | 1  |
| Canady, Maurice     | 15    | 12   | 3       | 0     | 0    | 0   | 0    | 0  | 0  | 0  |
| Bowser, Tyus        | 9     | 7    | 2       | 3     | 13   | 1   | 27   | 3  | 0  | 0  |
| Correa, Kamalei     | 8     | 6    | 2       | 0     | 0    | 0   | 0    | 1  | 0  | 0  |
| Williams, Tim       | 6     | 5    | 1       | 0     | 0    | 0   | 0    | 0  | 0  | 0  |
| Ricard, Patrick     | 5     | 3    | 2       | 0     | 0    | 0   | 0    | 0  | 0  | 0  |
| Wormley, Chris      | 5     | 5    | 0       | 0     | 0    | 0   | 0    | 0  | 0  | 0  |
| Kaufusi, Bronson    | 4     | 1    | 3       | 0     | 0    | 0   | 0    | 0  | 0  | 0  |
| Urban, Brent        | 4     | 3    | 1       | 0     | 0    | 0   | 0    | 1  | 0  | 0  |
| Clark, Chuck        | 3     | 3    | 0       | 0     | 0    | 0   | 0    | 1  | 0  | 0  |
| Hill, Jaylen        | 1     | 1    | 0       | 0     | 0    | 0   | 0    | 1  | 0  | 0  |
| Totals              | 774   | 588  | 186     | 38    | 259  | 22  | 385  | 72 | 14 | 11 |



#### 2017 SPECIAL TEAMS TACKLES

from Press Box Stats

| Name                | Total | Solo | Assists | FF | FR | Blocked<br>Kicks |
|---------------------|-------|------|---------|----|----|------------------|
| Levine Sr., Anthony | 9     | 5    | 4       | 0  | 0  | 0                |
| Allen, Javorius     | 7     | 6    | 1       | 0  | 0  | 0                |
| Correa, Kamalei     | 7     | 4    | 3       | 0  | 0  | 0                |
| Mayle, Vince        | 7     | 7    | 0       | 0  | 0  | 0                |
| Clark, Chuck        | 6     | 5    | 1       | 0  | 0  | 0                |
| Matthews, Chris     | 4     | 4    | 0       | 0  | 0  | 0                |
| Canady, Maurice     | 3     | 3    | 0       | 0  | 0  | 0                |
| Johnson, Steven     | 3     | 2    | 1       | 0  | 0  | 0                |
| Judon, Matthew      | 3     | 1    | 2       | 0  | 0  | 0                |
| Bowser, Tyus        | 2     | 2    | 0       | 0  | 0  | 0                |
| Freeny, Jonathan    | 2     | 2    | 0       | 0  | 0  | 0                |
| Hill, Jaylen        | 2     | 1    | 1       | 0  | 0  | 0                |
| Onwuasor, Patrick   | 2     | 2    | 0       | 0  | 0  | 0                |
| Tucker, Justin      | 2     | 2    | 0       | 0  | 0  | 0                |
| Webb, Lardarius     | 2     | 2    | 0       | 0  | 0  | 0                |
| Cox, Morgan         | 1     | 1    | 0       | 0  | 0  | 0                |
| Kaufusi, Bronson    | 1     | 1    | 0       | 0  | 0  | 0                |
| McRae, Tony         | 1     | 1    | 0       | 0  | 0  | 0                |
| Moore, Chris        | 1     | 1    | 0       | 0  | 0  | 0                |
| Totals              | 65    | 52   | 13      | 0  | 0  | 0                |



#### **2017 SINGLE-GAME BESTS**

Tackles: 14 by C.J. Mosley at Pit. (12/10)

Sacks: 2 by three different players; last by Terrell Suggs vs. Hou. (11/27)

Interceptions: 1 by nine different players; last by Brandon Carr and Eric Weddle at Cle. (12/17)

Passes Defensed: 4 by Brandon Carr vs. Cle. (9/17)

Forced Fumbles: 1 by seven different players; last by C.J. Mosley and Za'Darius Smith at Cle. (12/17)

Fumble Recoveries: 1 by eight different players; last by Anthony Levine Sr. and Brandon Williams at Cle. (12/17)

Special Teams Tackles: 3 by Javorius Allen at Pit. (12/10) and Chris Matthews vs. Chi. (10/15)

|                                       |              |               | <b>BALTIM</b> | IORE RA       | AVENS 20     | 017 REGI       | JLAR SE       | ASON GAI       | ME BY G      | AME O       | FFENSIVE       | STATIS        | TICS          |               |                |               |
|---------------------------------------|--------------|---------------|---------------|---------------|--------------|----------------|---------------|----------------|--------------|-------------|----------------|---------------|---------------|---------------|----------------|---------------|
| Game                                  | 9/10 at Cin. | 9/17 vs. Cle. | 9/24 at Jax.  | 10/1 vs. Pit. | 10/8 at Oak. | 10/15 vs. Chi. | 10/22 at Min. | 10/26 vs. Mia. | 11/5 at Ten. | 11/19 at GB | 11/27 vs. Hou. | 12/3 vs. Det. | 12/10 at Pit. | 12/17 at Cle. | 12/23 vs. Ind. | 12/31 vs. Cin |
|                                       | 20           | 24            | 7             | 9             | 30           | 24             | 16            | 40             | 20           |             | 23             |               | 38            | 27            |                |               |
| Points                                | 3            | 7             | 0             | 0             | 14           | 0              | 3             | 7              | 3            | 0           | 0              | 3             | 0             | 3             |                |               |
| 1st Qtr                               | 14           | 14            | 0             | 0             | 10           | 3              | 3             | 13             | 3            | 6           | 17             |               | 14            | 14            |                |               |
| 2nd Qtr                               | 3            | 0             | 0             | 9             | 0            | 7              | 3             | 0              | 0            |             | 0              | 0             | 17            | 10            |                |               |
| 3rd Qtr                               | 0            | 3             | 7             | 0             | 6            | 14             | 7             | 20             | 14           |             |                | 24            | 7             | 0             |                |               |
| 4th Qtr                               | 0            | 0             | 0             | 0             | 0            | 0              | 0             | 0              | 0            |             |                | 0             | 0             | 0             |                |               |
| Overtime                              | 1-1-0        | 1-2-0         | 0-1-0         | 0-1-0         | 2-0-1        | 0-0-2          | 0-1-0         | 0-2-3          | 0-2-0        |             |                |               | 3-2-0         | 1-1-1         |                |               |
| TDs (Ru-P-Ret)                        | 2/2          | 3/3           | 1/1           | 0/0           | 3/3          | 1/1            | 1/1           | 4/4            | 2/2          |             |                |               | 5/5           | 3/3           |                |               |
| PATs (M/A)                            | 0/0          | 0/0           | 0/0           | 0/1           | 0/0          | 1/1            | 0/0           | 0/1            | 0/0          |             | 0/0            |               | 0/0           | 0/0           |                |               |
| 2PT Convs (M/A)                       | 2/2          | 1/2           | 0/0           | 1/2           | 3/3          | 3/3            | 3/3           | 2/3            | 2/2          |             |                |               | 1/1           | 2/2           |                |               |
| FGs (M/A)<br>Safeties                 | 0            | 0             | 0             | 0             | 0            | 0              | 0             | 0              | 0            |             | 0              |               | 0             | 0             |                |               |
| First Downs                           | 17           | 24            | 12            | 18            | 19           | 16             | 16            | 19             | 24           |             |                |               | 26            | 23            |                |               |
|                                       | 8            | 7             | 6             | 4             | 11           | 5              | 4             | 9              | 4            | 4           | 7              | 8             | 9             | 10            |                |               |
| Rushing                               | 5            | 16            | 4             | 14            | 8            | 9              | 10            | 7              | 19           |             | 7              | 13            | 13            | 12            |                |               |
| Passing                               | 4            | 1             | 2             | 0             | 0            | 2              | 2             | 3              | 19           | 3           | 3              |               | 4             | 1             |                |               |
| Penalty  3rd Down Conv (M/A)          | 6/14         | 4/11          | 3/11          | 5/13          | 7/14         | 3/18           | 6/16          | 3/13           | 6/16         |             | 3/14           |               | 4/10          | 7/16          |                |               |
| 3rd Down Conv (M/A) 3rd Down Conv Pct | 43%          | 36%           | 27%           | 39%           | 50%          | 17%            | 38%           | 23%            | 38%          | 21%         | 21%            |               | 40%           | 44%           |                |               |
| 4th Down Conv (M/A)                   | 0-0          | 0/0           | 0/1           | 0/2           | 0/0          | 1/1            | 1/1           | 0/0            | 3/4          | 1/1         | 2/2            |               | 0/0           | 0/1           |                |               |
| 4th Down Conv Pct                     | 0%           | 0%            | 0%            | 0%            | 0%           | 100%           | 100%          | 0%             | 75%          | 100%        | 100%           |               | 0%            | 0%            |                |               |
| Total Net Yards                       | 268          | 337           | 186           | 288           | 365          | 291            | 208           | 295            | 341          | 219         | 294            |               | 413           | 376           |                |               |
| Total Off. Plays                      | 60           | 68            | 54            | 68            | 65           | 70             | 64            | 62             | 77           |             | 65             |               | 62            | 74            |                |               |
| Avg. Gain Per Play                    | 4.5          | 5.0           | 3.4           | 4.2           | 5.6          | 4.2            | 3.3           | 4.8            | 4.4          |             |                |               | 6.7           | 5.1           |                |               |
| Net Yards Rushing                     | 157          | 136           | 134           | 82            | 143          | 125            | 64            | 174            | 73           |             | 139            |               | 152           | 97            |                |               |
| Total Rushing Plays                   | 42           | 32            | 25            | 15            | 39           | 26             | 20            | 40             | 22           |             |                |               | 26            | 31            |                |               |
| Avg. Gain Per Rush                    | 3.7          | 4.3           | 5.4           | 5.5           | 3.7          | 4.8            | 3.2           | 4.4            | 3.3          |             |                |               | 5.8           | 3.1           |                |               |
| Net Yards Passing                     | 111          | 201           | 52            | 206           | 222          | 166            | 144           | 121            | 268          |             | 155            |               | 261           | 279           |                |               |
| Times Sacked                          | 1            | 2             | 2             | 4             | 0            | 3              | 5             | 0              | 2            |             | 1              | 0             | 1             | 1             |                |               |
| Yards Lost on Sacks                   | 10           | 16            | 12            | 29            | 0            | 14             | 42            | 0              | 9            | 22          | 8              | 0             | 8             | 9             |                |               |
| Gross Yards Passing                   | 121          | 217           | 64            | 235           | 222          | 180            | 186           | 121            | 277          | 183         | 163            | 269           | 269           | 288           |                |               |
| Pass Attempts                         | 17           | 34            | 27            | 49            | 26           | 41             | 39            | 22             | 53           | 28          | 33             | 36            | 35            | 42            |                |               |
| Pass Completions                      | 9            | 25            | 14            | 31            | 19           | 24             | 27            | 13             | 35           | 22          | 21             | 23            | 20            | 26            |                |               |
| Completion Pct                        | 52.9%        | 73.5%         | 51.9%         | 63.3%         | 73.1%        | 58.5%          | 69.2%         | 59.1%          | 66.0%        | 78.6%       | 63.6%          | 63.9%         | 57.1%         | 61.9%         |                |               |
| Avg. Gain Per Pass                    | 6.2          | 5.6           | 1.8           | 3.9           | 8.5          | 3.8            | 3.3           | 5.5            | 4.9          | 5.2         | 4.6            | 7.5           | 7.3           | 6.5           |                |               |
| Interceptions                         | 1            | 1             | 2             | 2             | 0            | 2              | 0             | 0              | 2            | 1           | 0              | 0             | 1             | 0             |                |               |
| Fumbles / Fum. Lost                   | 1/0          | 1/1           | 1/1           | 3/1           | 1/0          | 1/1            | 3/0           | 1/0            | 1/0          | 1/0         | 0/0            | 1/0           | 2/0           | 0/0           |                |               |
| Penalties                             | 11           | 7             | 10            | 6             | 1            | 8              | 3             | 5              | 6            | 3           | 7              | 2             | 5             | 7             |                |               |
| Penalty Yards                         | 85           | 45            | 88            | 55            | 5            | 69             | 15            | 40             | 39           | 30          | 89             | 25            | 35            | 57            |                |               |
| Punts                                 | 6            | 5             | 7             | 5             | 3            | 7              | 6             | 5              | 4            | 7           | 6              | 5             | 3             | 5             |                |               |
| Gross Punting Average                 | 41.7         | 47.0          | 44.4          | 44.4          | 39           | 55.0           | 48.2          | 45.0           | 45.0         | 41.4        | 51.3           | 41.8          | 41.7          | 43.0          |                |               |
| Touchbacks                            | 0            | 1             | 1             | 0             | 0            | 0              | 0             | 0              | 0            | 1           | 0              | 0             | 0             | 0             |                |               |
| Inside20                              | 2            | 4             | 1             | 2             | 1            | 2              | 1             | 4              | 2            | 5           | 5              | 2             | 2             | 4             |                |               |
| Punts Blocked                         | 0            | 0             | 0             | 0             | 0            | 0              | 0             | 0              | 0            | 0           | 0              | 0             | 0             | 0             |                |               |
| Net Punting Average                   | 39.3         | 43            | 41.3          | 41.4          | 36.7         | 48.9           | 34.3          | 44.0           | 39.5         | 37.3        | 47.8           | 39.0          | 42.3          | 40.8          |                |               |
| Punt Returns                          | 3            | 3             | 0             | 1             | 2            | 5              | 0             | 3              | 2            | 1           | 0              | 3             | 1             | 1             |                |               |
| Punt Return Yards                     | 23           | 19            | 0             | 0             | 19           | 132            | 0             | 9              | 22           | 28          | 0              | 28            | 0             | 0             |                |               |
| Punt Return Avg.                      | 7.7          | 6.3           | 0.0           | 0.0           | 9.5          | 26.4           | 0.0           | 3.0            | 11.0         | 28.0        | 0.0            | 9.3           | 0.0           | 0.0           |                |               |
| Fair Catches                          | 1            | 1             | 2             | 1             | 1            | 2              | 1             | 4              | 1            | 4           | 2              | 2             | 2             | 2             |                |               |
| Kickoff Returns                       | 0            | 0             | 0             | 4             | 0            | 5              | 5             | 1              | 1            | 1           | 2              | 3             | 6             | 0             |                |               |
| Kickoff Return Yards                  | 0            | 0             | 0             | 96            | 0            | 191            | 113           | 26             | 22           | 35          | 50             | 80            | 126           | 0             |                |               |
| Kickon Return Tards                   | U            | U             | · ·           |               |              |                |               |                |              |             |                |               |               |               |                |               |
| Kickoff Return Avg.                   | 0.0          | 0.0           | 0.0           | 24.0          | 0.0          | 38.2           | 22.6          | 26.0           | 22.0         |             |                |               | 21.0          | 0.0           |                |               |

#### BALTIMORE RAVENS 2017 REGULAR SEASON GAME BY GAME DEFENSIVE STATISTICS

|                       | au a a a:   |               | 20101             |               |             |                | 40/00 () 441       | 40/00          |                     |                 |                | 4010          | 40/40 () 50/       | 4047 0 01          |                |                |
|-----------------------|-------------|---------------|-------------------|---------------|-------------|----------------|--------------------|----------------|---------------------|-----------------|----------------|---------------|--------------------|--------------------|----------------|----------------|
| Game                  | 9/10 @ Cin. | 9/17 vs. Cle. | 9/24 @ Jax.<br>44 | 10/1 vs. Pit. | 10/8 @ Oak. | 10/15 vs. Chi. | 10/22 @ Min.<br>24 | 10/26 vs. Mia. | 11/5 vs. Ten.<br>23 | 11/19 @ GB<br>0 | 11/27 vs. Hou. | 12/3 vs. Det. | 12/10 @ Pit.<br>39 | 12/17 @ Cle.<br>10 | 12/23 VS. Ind. | 12/31 vs. Cin. |
| Points                | 0           | 0             | 10                | 3             | 3           | 0              | 3                  | 0              | 10                  | 0               | 7              | 0             | 7                  | 0                  |                |                |
| 1st Qtr               | 0           | 7             |                   |               | 7           |                | 6                  | 0              |                     |                 | 3              | 0             |                    |                    |                |                |
| 2nd Qtr               | 0           | 3             | 13<br>14          | 16            | 7           | 10<br>7        | 9                  | 0              | 6                   | 0               | 3              | 13            | 13                 | 10                 |                |                |
| 3rd Qtr               |             |               | 14                | 0             |             |                |                    |                |                     |                 |                |               |                    | 0                  |                |                |
| 4th Qtr               | 0           | 0             | 0                 | 7             | 0           | 7              | 6                  | 0              | 7                   | 0               | 3              | 7             | 19<br>0            | 0                  |                |                |
| Overtime              |             |               |                   | 0             | 0           |                | 0                  | 0              | 0                   | 0               | 0              |               |                    | 0                  |                |                |
| TDs (Ru-P-Ret)        | 0-0-0       | 0-1-0         | 1-4-0             | 2-1-0         | 1-1-0       | 0-2-1          | 1-0-0              | 0-0-0          | 1-2-0               | 0-0-0           | 1-0-0          | 2-1-0         | 2-2-0              | 1-0-0              |                |                |
| PATs (M/A)            | 0-0         | 1-1           | 5-5               | 2-2           | 2-2         | 3-3            | 0-1                | 0-0            | 2-3                 | 0-0             | 1-1            | 2-3           | 3-3                | 1-1                |                |                |
| 2PT Convs (M/A)       | 0-0         | 0-0           | 0-0               | 0-1           | 0-0         | 0-0            | 0-0                | 0-0            | 0-0                 | 0-0             | 0-0            | 0-0           | 0-1                | 0-0                |                |                |
| FGs (M/A)             | 0-0         | 1-1           | 3-3               | 2-3           | 1-1         | 2-2            | 6-6                | 0-1            | 1-1                 | 0-0             | 3-3            | 0-1           | 4-4                | 1-1                |                |                |
| Safeties              | 0           | 0             | 0                 | 0             | 0           | 0              | 0                  | 0-0            | 0                   | 0               | 0              | 0             | 0                  | 0                  |                |                |
| First Downs           | 14          | 20            | 24                | 22            | 15          | 18             | 17                 | 13             | 14                  | 16              | 20             | 18            | 31                 | 15                 |                |                |
| Rushing               | 3           | 6             | 7                 | 10            | 7           | 10             | 5                  | 3              | 3                   | 5               | 4              | 3             | 6                  | 5                  |                |                |
| Passing               | 8           | 12            | 13                | 10            | 8           | 5              | 11                 | 9              | 10                  | 11              | 11             | 14            | 23                 | 8                  |                |                |
| Penalty               | 3           | 2             | 4                 | 2             | 0           | 3              | 1                  | 1              | 1                   | 0               | 5              | 1             | 2                  | 2                  |                |                |
| 3rd Down Conv (M/A)   | 4-13        | 2-12          | 3-12              | 7-15          | 6-12        | 5-17           | 7-15               | 4-15           | 3-11                | 4-13            | 6-14           | 4-13          | 12-18              | 5-14               |                |                |
| 3rd Down Conv Pct     | 30.8%       | 16.7%         | 25%               | 47%           | 50%         | 29%            | 47%                | 27%            | 27%                 | 31%             | 43%            | 31%           | 67%                | 36%                |                |                |
| 4th Down Conv (M/A)   | 0-1         | 1-2           | 2-2               | 0-0           | 0-1         | 0-0            | 0-0                | 0-2            | 0-0                 | 1-4             | 0-0            | 0-0           | 0-0                | 0-1                |                |                |
| 4th Down Conv Pct     | 0%          | 50%           | 100%              | 0%            | 0%          | 0%             | 0%                 | 0%             | 0%                  | 25%             | 0%             | 0%            | 0%                 | 0%                 |                |                |
| Total Net Yards       | 221         | 386           | 410               | 381           | 245         | 342            | 357                | 196            | 257                 | 265             | 303            | 372           | 545                | 266                |                |                |
| Total Off. Plays      | 58          | 66            | 68                | 73            | 54          | 75             | 64                 | 66             | 52                  | 67              | 64             | 61            | 85                 | 58                 |                |                |
| Avg. Gain Per Play    | 3.8         | 5.8           | 6.0               | 5.2           | 4.5         | 4.6            | 5.6                | 3.0            | 4.9                 | 4.0             | 4.7            | 6.1           | 6.4                | 4.6                |                |                |
| Net Yards Rushing     | 77          | 93            | 166               | 173           | 108         | 231            | 169                | 45             | 71                  | 75              | 66             | 78            | 59                 | 130                |                |                |
| Total Rushing Plays   | 22          | 21            | 35                | 42            | 25          | 54             | 33                 | 19             | 21                  | 25              | 25             | 24            | 16                 | 19                 |                |                |
| Avg. Gain Per Rush    | 3.5         | 4.4           | 4.7               | 4.1           | 4.3         | 4.3            | 5.1                | 2.4            | 3.4                 | 3.0             | 2.6            | 3.3           | 3.7                | 6.8                |                |                |
| Net Yards Passing     | 144         | 293           | 244               | 208           | 137         | 111            | 188                | 151            | 186                 | 190             | 237            | 294           | 486                | 136                |                |                |
| Times Sacked          | 5           | 3             | 0                 | 1             | 3           | 4              | 0                  | 3              | 3                   | 6               | 2              | 3             | 3                  | 2                  |                |                |
| Yards Lost on Sacks   | 26          | 7             | 0                 | 8             | 22          | 23             | 0                  | 25             | 32                  | 49              | 15             | 22            | 20                 | 10                 |                |                |
| Gross Yards Passing   | 170         | 300           | 244               | 216           | 159         | 134            | 188                | 176            | 218                 | 239             | 252            | 316           | 506                | 146                |                |                |
| Pass Attempts         | 31          | 42            | 33                | 30            | 26          | 17             | 31                 | 44             | 28                  | 36              | 37             | 34            | 66                 | 37                 |                |                |
| Pass Completions      | 16          | 20            | 20                | 18            | 13          | 9              | 20                 | 25             | 19                  | 21              | 22             | 27            | 44                 | 20                 |                |                |
| Completion Pct        | 51.6%       | 47.6%         | 60.6%             | 60.0%         | 50.0%       | 52.9%          | 64.5%              | 56.8%          | 67.9%               | 58.3%           | 59.5%          | 79.4%         | 66.7%              | 54.1%              |                |                |
| Avg. Gain Per Pass    | 4.0         | 6.5           | 7.4               | 6.7           | 4.7         | 5.3            | 6.1                | 3.2            | 6.0                 | 4.5             | 6.1            | 7.9           | 7.0                | 3.5                |                |                |
| Interceptions         | 4           | 4             | 0                 | 1             | 0           | 0              | 1                  | 2              | 1                   | 3               | 2              | 2             | 0                  | 2                  |                |                |
| Fumbles / Fum. Lost   | 1-1         | 2-1           | 0-0               | 1-0           | 1-1         | 4-2            | 0-0                | 0-0            | 0-0                 | 4-2             | 2-1            | 2-1           | 1-0                | 2-2                |                |                |
| Penalties             | 9           | 11            | 9                 | 8             | 3           | 5              | 4                  | 7              | 3                   | 5               | 6              | 6             | 6                  | 6                  |                |                |
| Penalty Yards         | 66          | 65            | 70                | 60            | 24          | 44             | 47                 | 43             | 39                  | 53              | 36             | 45            | 101                | 35                 |                |                |
| Punts                 | 5           | 4             | 3                 | 4             | 4           | 9              | 2                  | 8              | 5                   | 5               | 4              | 6             | 3                  | 5                  |                |                |
| Gross Punting Average | 42.4        | 52.3          | 50.0              | 37.5          | 49.3        | 46.7           | 46.0               | 41.0           | 51.2                | 40.4            | 43.5           | 45.8          | 47.0               | 43.2               |                |                |
| Touchbacks            | 0           | 0             | 0                 | 0             | 1           | 0              | 0                  | 0              | 0                   | 0               | 0              | 0             | 0                  | 0                  |                |                |
| Inside20              | 1           | 0             | 1                 | 1             | 0           | 3              | 0                  | 0              | 3                   | 1               | 1              | 1             | 0                  | 0                  |                |                |
| Punts Blocked         | 0           | 0             | 0                 | 0             | 0           | 0              | 0                  | 0              | 0                   | 0               | 0              | 0             | 0                  | 0                  |                |                |
| Net Punting Average   | 37.8        | 47.5          | 50.0              | 37.5          | 39.5        | 32.0           | 46.0               | 39.9           | 46.8                | 34.8            | 43.5           | 41.2          | 47.0               | 43.2               |                |                |
| Punt Returns          | 3           |               | 2                 | 2             | 1           | 4              | 3                  | 2              | 2                   | 2               | 2              | 2             | 1                  | 1                  |                |                |
| Punt Return Yards     | 14          | 0             | 2                 | 15            | 7           | 43             | 83                 | 5              | 22                  | 9               | 21             | 14            | -2                 | 11                 |                |                |
| Punt Return Avg.      | 4.7         | 0.0           | 1.0               | 7.5           | 7.0         | 10.8           | 27.7               | 2.5            | 11.0                | 4.5             | 10.5           | 7.0           | -2.0               | 11.0               |                |                |
| Fair Catches          | 2           | 1             | 1                 | 1             | 0           | 0              | 0                  | 0              | 1                   | 2               | 3              | 2             | 1                  | 1                  |                |                |
| Kickoff Returns       | 1           | 1             | 1                 | 2             | 1           | 5              | 1                  | 1              | 1                   | 2               | 3              | 2             | 6                  | 3                  |                |                |
| Kickoff Return Yards  | 11          | 18            | 12                | 36            | 31          | 105            | 20                 | 15             | 4                   | 48              | 67             | 42            | 78                 | 77                 |                |                |
| Kickoff Return Avg.   | 11.0        | 18.0          | 12.0              | 18.0          | 31.0        | 21.0           | 20.0               | 15.0           | 4.0                 | 24.0            | 22.3           | 21.0          | 13.0               | 25.7               |                |                |
| Time of Possession    | 26:00       | 26:36         | 34:03             | 35:29         | 26:17       | 36:45          | 32:01              | 28:46          | 27:38               | 29:57           | 30:16          | 30:09         | 33:50              | 23:12              |                |                |