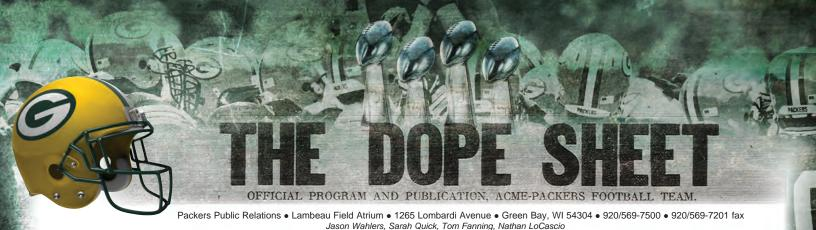
PACKERS

WEEKLY MEDIA INFORMATION PACKET



GREEN BAY PACKERS VS CLEVELAND BROWNS

Sunday, December 10, 2017 @ 12:00 p.m. CST • FirstEnergy Stadium



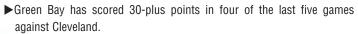
VOL. XIX; NO. 20

GREEN BAY (6-6) AT CLEVELAND (0-12) Sunday, Dec. 10 ● FirstEnergy Stadium ● 12 p.m. CST

PACKERS GO ON THE ROAD TO FACE THE BROWNS

The Green Bay Packers will travel to Cleveland to play against the Browns. It is the start of a run of three road games in the next four weeks, the first time since 2009 that Green Bay will finish the regular season with three of the final four games taking place on the road.

- The Packers have won four of the last five against Cleveland.
- ►It is Green Bay's first regular-season trip to Cleveland since 2009, a 31-3 Packers win in Week 7.



- ►The Packers are 6-4 at the Browns, including wins in three of the last four
- ►The Packers have scored 31 points in both of the last two matchups against the Browns, while only allowing a total of 16 points.
- ► This is the just the third time the two teams have met in the month of December. On Dec. 7, 1969, the Browns beat Green Bay in Cleveland, 20-7 while the Packers won at home, 30-7, on Dec. 23, 2001.
- ► Next week, Green Bay will travel to Charlotte to play the Carolina Panthers. Either the Packers (2014, 2016) or Panthers (2015) have made it to the NFC Championship each of the last three seasons.

GREEN BAY IN DECEMBER

Dating back to 2014, Green Bay has won 11 of the 13 games it has played in December, including five in a row. The Packers' 11 December wins since 2014 and .846 winning percentage both rank **No. 2 in the NFL** over that span behind the Plttsburgh Steelers (12-1, .923).

- ► Green Bay joins New England and Pittsburgh as the only teams in the NFL to be undefeated in December last season and this season.
- ▶ Dating back to 2016, the Packers have averaged 30.6 points per game in December, tied with Atlanta for **No. 2 in the NFL** behind the Baltimore Ravens (31.8).
- ► Since 2016, Green Bay ranks **No. 3 in the NFL** in point differential (plus-58) in December (New England, plus-94 / Atlanta, plus-67).
- ► Under Head Coach **Mike McCarthy**, the Packers are 34-13 (.723) in the month of December, **No. 2 in the NFL** behind New England, 42-7 (.857).
- ► Green Bay is 22-3 (.880) at home in the month of December under McCarthy, **No. 1 in the NFL** since 2006.
- ▶ Nine times in the first 11 seasons under McCarthy (2006-16), including each of the last six, Green Bay won three-plus games and lost one or less in the month of December. The Packers are 1-0 this season.

REGULAR-SEASON WEEK 14

▶ Dating back to 2006, Green Bay is tied with Carolina (plus-35) for No. 2 in turnover margin in the month of December (New England, plus-43).

WITH THE CALL

FOX Sports, now in its 24th season as an NFL network television partner, will broadcast the game.



- ► Play-by-play man Thom Brennaman joins analyst Chris Spielman and sideline reporter Jennifer Hale.
- ► Milwaukee's WTMJ (620 AM), airing Green Bay games since November 1929, heads up the Packers Radio Network that is made up of 50 stations in five states. Wayne Larrivee (play-by-play) and two-time Packers Pro Bowler Larry McCarren (analyst) call the action. McCarren first joined the team's broadcasts in 1995 and enters his 23rd season calling Packers games. After originally being paired together in 1999, McCarren and Larrivee enter their 19th season of broadcasts together.
- ► The broadcast is also available on Sirius Satellite Radio (WTMJ feed).
- ▶ DIRECTV subscribers can watch the game on Channel 709.

REGULAR SEASON Time (CT) TV Date Opponent Sun., Sept. 10 Sun., Sept. 17 at Atlanta Falcons L, 23-34 70,826 CINCINNATI BENGALS (Gold Pkg.) . . W, 27-24 (OT) 78,323 Sun., Sept. 24 Thu., Sept. 28 Sun., Oct. 8 at Minnesota Vikings......L, 10-23 66,848 Sun., Oct. 15 Sun., Oct. 22 NEW ORLEANS SAINTS L, 17-26 78,380 Sun., Oct. 29 Mon., Nov. 6 DETROIT LIONS (Gold Pkg.).....L, 17-30 77,575 Sun., Nov. 12 BALTIMORE RAVENS L, 0-23 77,945 Sun., Nov. 19 Sun., Nov. 26 at Pittsburgh Steelers L, 28-31 62,147 TAMPA BAY BUCCANEERS.... W, 26-20 (OT) 77,684 Sun., Dec. 3 Sun., Dec. 10 at Cleveland Browns 12 p.m. FOX at Carolina Panthers 12 p.m. FOX Sun., Dec. 17 MINNESOTA VIKINGS..... 7:30 p.m. NBC Sat., Dec. 23 at Detroit Lions *12 p.m. FOX Sun., Dec. 31 *-Start time and broadcast may shift due to NFL flexible scheduling

NFL POSTSEASON DATES

Jan. 6-7	AFC and NFC Wild Card Playoffs
Jan. 13-14	AFC and NFC Divisional Playoffs
Jan. 21	AFC and NFC Championship Games
Jan. 28	Pro Bowl, Camping World Stadium, Orlando, Fla.
Feb. 4	Super Bowl LII, U.S. Bank Stadium, Minneapolis





ON THE ROAD

The Packers take to the road for the fifth time in the 2017 regular season, looking to improve on their 2-3 record away from Lambeau Field.

- ► Dating back to last season, Green Bay has won five of its past eight regular-season away games.
- ► With a 4-4 road record during the 2016 regular season, Green Bay finished with at least a .500 record away from Lambeau Field for the ninth time in the first 11 seasons under Head Coach Mike McCarthy.

<u>Season</u>	Road Record	Pct.
2016	4-4	.500
2015	5-3	.625
2014	4-4	.500
2013	4-4	.500
2012	4-4	.500
2011	7-1	.500
2010	3-5	.375
2009	5-3	.625
2008	2-6	.250
2007	6-2	.750
2006	5-3	.625

► Green Bay is 51-42 in regular-season away games during the McCarthy era. Its .548 road winning percentage since 2006 is **No. 2 in the NFC** and **No. 4 in the NFL** over that span:

<u>Team</u>	Road Record (Since 2006)	Pct.
1. New England	69-25	.734
2. Dallas	54-39	.581
3. Pittsburgh	53-42	.558
4. Green Bay	51-42	.548
5. Indianapolis	51-43	.543
6. Philadelphia	50-43-1	.537

- ►The Packers have won five-plus regular-season road games five times since 2006.
- ► Green Bay's 4-4 road record was **tied for No. 9 in the NFL** during the 2016 regular season.
- ► The Packers have scored 23-plus points in four of five road games this
- ► Green Bay's four road games of 23-plus points is **tied for No. 4 in the NFL** this season:

	Road Games With
<u>Team</u>	23-Plus Points (2017)
1t. Kansas City	5
1t. New England	5
1t. Los Angeles Rams	5
4t. Green Bay	4
4t. Atlanta	4
4t. Carolina	4
4t. Detroit	4
4t. Jacksonville	4
4t. Philadelphia	4

▶ Dating back to 2006, the Packers rank No. 3 in the NFL in points per game on the road:

Team Points Per Ga	me On The Road (Since 2006)
1. New England	29.1
2. New Orleans	25.8
3. Green Bay	24.9
4. Philadelphia	24.5
5. Los Angeles Chargers	24.2

► Green Bay ranks **No. 10 in the NFL** this season in points per game on the road (23.8 avg.). In the first 11 seasons under McCarthy (2006-16), the Packers finished the season ranked in the top 10 in points per game as the away team eight times, including five finishes in the top five:

Season	Points Per Game On The Road	Rank
2016	26.3	6
2015	22.8	11t
2014	21.0	17
2013	26.8	5t
2012	25.0	8
2011	29.9	2
2010	18.0	22
2009	30.3	2
2008	25.1	5
2007	26.8	4
2006	23.4	9

► Green Bay has registered multiple takeaways in three of four road games this season, tied for No. 4 in the NFL:

	Road Games With
<u>Team</u>	<u> Multiple Takeaways (2017)</u>
1t. Jacksonville	5
1t. Los Angeles Charge	rs 5
3. Los Angeles Rams	4
4t. Green Bay, sever	others 3

► The Packers defense ranks at or near the top of the NFL in interceptions and sacks on the road since 2006:

<u>Player</u>	Interception	ns On The Road	(Since 2006)
1. Green Bay	/	113	
2. Arizona		105	
3t. New York 6	iants	103	
3t. Philadelphia	a	103	
5t. Baltimore		96	
5t. Kansas City		96	
5t. New Englar	ıd	96	

<u>Player</u>	Sacks On The Road (Since 2006)
1. Pittsburgh	238
2. Dallas	236
3. Los Angeles Ch	argers 234
4t. Green Bay	232
4t. New England	232



FACING THE AFC

The Green Bay Packers have played well against AFC teams. Under Head Coach **Mike McCarthy**, the Packers are 27-20 during the regular and postseason against teams from the AFC.

- ► The Packers have finised with a .500 record or better against the AFC in nine of the first 11 seasons under McCarthy.
- ► Green Bay is 1-2 against AFC teams this season, with two games being decided by three points each.
- ► Green Bay's 27 wins versus the AFC are tied (Philadelphia) for the second most among NFC teams since 2006 (Dallas, 28).
- ► The Packers' .574 winning percentage against AFC teams since 2006 ranks No. 3 in the NFC and No. 7 in the NFL.

<u>Team</u> Recor	d vs. AFC (2006-Present)	Pct.
1. New England	110-30	.783
2. Pittsburgh	89-51	.636
3. Indianapolis	87-53	.621
4. Dallas	28-19	.596
Philadelphia	27-19-1	.585
6. Baltimore	81-59	.579
7. Green Bay	27-20	.574

- ▶ Dating back to 2006, Green Bay has 11 road wins against AFC teams, which is **tied for No. 6 among NFC teams**.
- ► Green Bay has a point differential of plus-176 against AFC teams since 2006 to rank **No. 2 in the NFC** (according to pro-football-reference.com).

NFC Team	Point Differential vs. AFC
1. Dallas	+192
2. Green Bay	+176
3. New Orleans	+150
4. Atlanta	+126
5. Philadelphia	+116

▶ Dating back to 2006, the Packers rank No. 3 in the NFL in points per game scored against AFC teams:

<u>Team</u>	Points Per Game vs. AFC
1. New England	29.5
2. New Orleans	27.6
3. Green Bay	26.4
4. Dallas	25.3
5. Los Angeles Chargers	25.0

► According to pro-football-reference.com, Green Bay is **No. 2 in the NFC** in 30-point games against AFC opponents since 2006:

<u>Team</u>	30-Point Games vs. AFC (Since 2006)
1. New Orleans	20
2. Green Bay	19
3. Minnesota	15

▶ QB **Brett Hundley** registered a passer rating of 134.3 at Pittsburgh in Week 12. It is the second-highest passer rating by an NFC quarterback against an AFC team this season (WAS Kirk Cousins, 150.7 vs. OAK, Sept. 24).

TURNOVERS

A big factor in winning football games is turnovers, protecting the ball on offense and taking it away on defense. Under Head Coach **Mike McCarthy**, the Packers rank **No. 2 in the NFL** in turnover margin since 2006 (according to pro-football-reference.com):

<u>Team</u>	Turnover Margin (Since 2006)
1. New England	+150
2. Green Bay	+105
3t. Atlanta	+44
3t. Seattle	+44
5. Baltimore	+43

- ► Green Bay has won or been even in the turnover battle in nine games this season, tied for the fourth most in the NFL. The Packers are 6-3 in those contests.
- ► The Packers rank **No. 11 in the NFL** in turnover margin this season (plus-five). From 2006-16, Green Bay finished in the top-10 in the NFL in turnover margin nine times, including in the top five four times:

Season	Turnover Margin	Rank
2016	+8	6
2015	+5	10t
2014	+14	1
2013	-3	19
2012	+7	10
2011	+24	2
2010	+10	4
2009	+24	1
2008	+7	6
2007	+4	10t
2006	0	17t

- ►The Packers have registered a takeaway in 11 of 12 games this season, including each of the last 10, which is the longest active streak in the NFI
- ► Green Bay is **tied for No. 1 in the NFL** in games with at least one takeaway this season:

<u>Team</u>	Games With At Least One Takeaway (2017)
1t. Green Bay	11
1t. Baltimore	11
1t. Seattle	11
4. Seven teams	10

▶The Packers are tied for No. 7 in the NFL in takeaways this season:

<u>Team</u>	Takeaways (2017)
1. Baltimore	29
2. Jacksonville	27
Philadelphia	22
4t. Los Angeles Rams	21
4t. Los Angeles Chargers	21
4t. Tampa Bay	21
7t. Green Bay	20
7t. Buffalo	20

ODDS AND ENDS

- ▶Green Bay has won two games in overtime (Weeks 3 and 13) this season, the most by the Packers in a single season since recording two in 2000.
- ► The Packers registered seven sacks in Week 13, the most by Green Bay since recording seven vs. Kansas City on Sept. 28, 2015.
- ► With 16 sacks in the last four games, the Packers are tied for the most in the NFL since Week 10 (Tennessee, 16 / Atlanta, 14 / Pittsburgh, 14).
- ► The Packers are **tied for No. 1 in the NFL** (Chicago, Jacksonville, Tampa Bay) in opponent fumbles recovered this season (11).
- ► Green Bay is **tied for No. 9 in the NFL** this season in points scored off of takeaways (58).
- ►WR **Trevor Davis** posted a career-best (min. four returns) 30.3-yard average on four kickoff returns in Week 13. It was the highest average by a Packer (min. four returns) since DB Micah Hyde averaged 33.4 yards on five kick returns vs. Pittsburgh on Dec. 22, 2013.
- ▶DE **Dean Lowry** returned a fumble 62 yards for a touchdown in Week 13, marking the longest by a Packer since DE Keith McKenzie's 88-yard fumble return for a touchdown at Pittsburgh on Nov. 9, 1998.
- ▶ QB **Brett Hundley** was the first NFL quarterback since Atlanta Falcons QB Matt Ryan vs. Carolina on Oct. 2, 2016. to have three touchdown passes of 35-plus yards in a game (Week 12 at Pittsburgh).
- ► Hundley has registered a passer rating of 110-plus in two of the last four games (110.8 at Chicago and 134.3 at Pittsburgh). He is one of seven NFL quarterbacks to register at least two games with a passer rating of 110-plus since Week 10.
- ▶ Dating back to 1960, Hundley joined **Aaron Rodgers** and Anthony Dilweg as the only Green Bay quarterbacks to register two games with a passer rating of 110-plus in their first five starts for the Packers.
- ► Hundley ranks **No. 1 among NFL quarterbacks** in yards per carry (8.38) this season (min. 20 att.)
- ►CB Damarious Randall recorded an interception in three consecutive games (Weeks 5-7), the first Packer to do so since CB Casey Hayward in 2012 (Weeks 5-7). A fumble recovery vs. Detroit marked his fourth consecutive game with a turnover.
- ▶ Randall has four interceptions on the season, surpassing his career high set in 2015 and 2016. Randall joins Ace Loomis (1951-53), Bobby Dillon (1952-54), Val Joe Walker (1953-55), Ken Ellis (1970-72) and Tim Lewis (1983-85) as the only Packers (since 1940) with three-plus INTs in each of their first three seasons in the NFL.
- ▶ Randall is **tied for No. 4 in the NFL** with four interceptions.
- ►LB Blake Martinez has registered 10-plus tackles in seven games this season (12 vs. Cincinnati, 13 at Dallas, 14 at Minnesota, 15 vs. New Orleans, 12 vs. Detroit, career-high 17 at Pittsburgh, 10 vs. Tampa Bay). Martinez also recorded an interception and recovered a fumble in Week 12 against the Steelers.
- ► The Packers held their opponent to less than 65 yards rushing in three straight games (Weeks 9-11). It marked just the sixth time since the 1970 AFL-NFL merger that Green Bay limited its opponent to less than 65 rushing yards in at least three consecutive games.

STATS OF THE WEEK

- ▶In Week 13, RB Jamaal Williams (career-high 113 rushing yards) and QB Brett Hundley (career-best 66 rushing yards) marked the first time the Packers (since 1933) featured a 100-yard rusher and QB with 65-plus rushing yards in the same game (according to the Elias Sports Bureau).
- ► Green Bay rushed for 199 yards on 29 carries (6.9 avg.) in Week 13, just the sixth time since the 1970 AFL-NFL merger that the Packers have rushed for 199-plus yards on fewer than 30 attempts.
- ►According to the Elias Sports Bureau, Williams is the first Green Bay rookie to register 120-plus yards from scrimmage in back-to-back games (Weeks 12-13) since RB John Brockington in 1971, and is the first Green Bay running back since Ahman Green in 2006 (Weeks 8-9).
- ►Williams and RB **Aaron Jones** are just the second pair of Green Bay rookie running backs (Johnathan Franklin and Eddie Lacy in 2013) to both have a 100-yard rushing game in the same season (according to the Elias Sports Bureau). The Packers are the only team in the NFL this season to have two rookie running backs post 100-yard rushing games.
- ▶In Week 9, Green Bay held Detroit to 64 yards on 33 carries (1.9 avg.), marking just the fourth time since the merger that the Packers allowed 65 or fewer rushing yards on 30-plus attempts by an opponent: 11/5/78, at Philadelphia, 30-51 (1.7 avg.) / 10/22/78, at Minnesota, 32-60 (1.9 avg.) / 10/5/09, at Minnesota, 30-63 (2.1 avg.).
- ► The Packers have scored touchdowns on eight 10-play drives this season, tied for No. 3 in the NFL:

<u>Team</u>	TDs On 10-Play Drives
1. Dallas	12
2. Denver	11
3t. Green Bay	8
3t. Cincinnati	8
3t. Houston	8
3t. New England	8
3t. San Francisco	8
3t. Seattle	8

▶ In the previous nine seasons (2008-16), the Packers ranked in the top 10 in touchdowns on 10-play drives six times:

	TD 0	
	TDs On	
<u>Year</u>	10-Play Drives	Rank
2016	15	3t
2015	13	6t
2014	11	13t
2013	10	16t
2012	14	5t
2011	15	2t
2010	10	7t
2009	7	16t
2008	14	5t
I		



Two years after he co-founded the Packers with Curly Lambeau, George Calhoun began writing a piece called The Dope Sheet, which served as the official press release from 1921-24.



AT THE HELM

Having led Green Bay to the playoffs in nine of his first 11 seasons as head coach, **Mike McCarthy** is joined by Vince Lombardi and Mike Holmgren as the only coaches to guide the Packers to a Super Bowl win with a victory over Pittsburgh in Super Bowl XLV.

- ► McCarthy guided the Packers to a franchise-record fourth consecutive division title in 2014. In his 11 seasons, he has won six division titles, tying Lombardi for the second most in franchise history.
- ►With a win at Tampa Bay in Week 16 of the 2014 season, McCarthy passed Lombardi for the No. 2 spot in team history as far as overall victories:

<u>Coach</u>	Overall Wins
1. Curly Lambeau, 1921-49	212
2. Mike McCarthy, 2006-17	130
3. Vince Lombardi, 1959-67	98
4. Mike Holmgren, 1992-98	84

- ►The 130 overall wins are the most in the NFC and the second most in the NFL since 2006 (New England, 161).
- ▶ In Week 6, McCarthy recorded his 200th career game as a head coach (including the postseason), Having compiled 128 victories, he tied Bud Grant and Chuck Noll for the **sixth-most wins by a head coach** through 200 games: Don Shula, 149 / Joe Gibbs, 138 / George Halas, 134 / Tony Dungy, 130 / Curly Lambeau, 130.
- ► McCarthy reached 100 career wins (including playoffs) in just his 155th game. He was the fastest to reach 100 wins in the NFL since George Seifert in 1996 (132 games).
- ► McCarthy's 114 regular-season wins in his first 11 years as a head coach (2006-16) are **tied for No. 3 in NFL history**:

<u>Coach</u>	Wins In Fi	irst 11 Regular	<u>Seasons</u>
1. Don Shula	ı, BAL/MIA	117	
2. Joe Gibbs, WAS		115	
3t. Mike Mo	cCarthy, GB	114	
3t. Tony Dun	ıgy, TB/IND	114	
3t. George S	eifert, SF/CAR	114	

- ► McCarthy recorded his third regular season with 12-plus wins in 2014 (2007, 2011), passing Lambeau (1929, 1931), Lombardi (1962, 1966), Holmgren (1996-97) and Mike Sherman (2001-02) for the most by a coach in franchise history.
- ► McCarthy has guided the Packers to five seasons with 11-plus wins (2007, 2009, 2011-12, 2014), passing Lombardi (1961-63, 1966) and Holmgren (1995-98) for the most by a coach in franchise history.
- ► McCarthy's eight regular seasons with 10-plus wins are a **franchise record** (since 1921). Among current NFL head coaches, only Bill Belichick (17) and Andy Reid (11) have more 10-plus-win seasons.
- ► McCarthy is the **only coach in franchise history** to post three or more consecutive 10-win seasons twice in his career (2009-12, 2014-16).
- ► McCarthy joined Pittsburgh's Bill Cowher (2005) as the only Super Bowlwinning coaches to lead their respective teams to three road wins as the No. 6 seed in the postseason en route to a world title.
- ►Including playoffs, McCarthy has a 130-75-1 record since taking over as head coach in 2006, a .633 winning percentage that ranks No. 3 among current NFL head coaches (minimum 100 games):

Coach	Winning Pct.
1. Bill Belichick, CLE/NE	.685 (274-126)
2. Mike Tomlin, PIT	.651 (121-65)
3. Mike McCarthy, GB	.633 (130-75-1)

►McCarthy has coached in 206 games (including playoffs), No. 2 in team history behind Lambeau (339 from 1921-49).

▶In the Week 6 victory over the San Diego Chargers in 2015, McCarthy earned the 100th regular-season win of his career in just his 150th game, making him the seventh-fastest coach in NFL history and the fastest current NFL coach to reach the 100-win plateau:

Coach (Current)	Games Needed For 100 Regular-Season Wins
1. Mike McCarthy, GB	150
2. Andy Reid, PHI/KC	164
3. Bill Belichick, CLE/NE	177
4. John Fox, CAR/DEN	182

► Since McCarthy took over in 2006, the Packers rank No. 3 in the NFL in regular-season winning percentage:

<u>Team</u>	Winning Pct.
1. New England	.787 (148-40)
2. Pittsburgh	.644 (121-67)
3. Green Bay	.641 (120-67-1)

► Green Bay's seven 10-win regular seasons since 2009 are No. 2 in the NFL:

<u>Team</u>	10-Win Regular Seasons (Since 2009)
1. New England	d 9
2. Green Bay	7
3. Pittsburgh	6

WINNING WAYS

- ▶ The Packers are the only NFC team and one of two teams in the league (New England) to make the playoffs each of the past eight seasons (2009-16). Those eight appearances are more than the rest of the NFC North Division combined during that span (Minnesota-three / Detroit-three / Chicago-one).
- ► McCarthy became just the **fourth head coach in NFL history** to lead a single franchise to eight-plus consecutive playoff appearances:

<u>Coach</u>	<u>Years</u>
Tom Landry, DAL	1966-73 and 1975-83
Chuck Noll, PIT	1972-79
Mike McCarthy, GB	2009-16
Bill Belichick, NE	2009-16

- ►There are seven teams in the NFL with five-plus playoff appearances from 2009-16, with only two in the NFC (New England and Green Bay, eight / Cincinnati and Seattle, six / Baltimore, Denver, Indianapolis, five).
- ► With the victory over Dallas in the 2016 playoffs, McCarthy has led the Packers to 10 wins in the postseason, passing Vince Lombardi and Mike Holmgren for the **most in team history**:

Postseason Wins
10
9
9

► The 10 postseason wins since 2007 are tied for No. 2 in the NFL with Baltimore and Seattle (New England, 13). The rest of the NFC North has combined for two postseason wins over the last 10 seasons (Minnesota and Chicago).



THE DOPE ON THIS WEEK'S OPPONENT:

Packers vs. Browns:

All-time, Regular season:

12-7-0

All-time, Postseason:

All-time, in Cleveland:

Streaks: The Packers have won the last two regular-season meetings and four of the last five.

Last meeting, regular season:

Oct. 20, 2013; Lambeau Field, Packers won, 31-13

COACHES CAPSULES

Mike McCarthy: 130-75-1, .633 (incl. 10-8 postseason); 12th NFL season

Hue Jackson: 9-35-0, .205; third NFL season

Head to Head: McCarthy 1-0

vs. Opponent: McCarthy 2-0 vs. Browns; Jackson 0-1 vs. Packers

MIKE McCarthy...Is in his 12th year as the Packers' 14th head coach.

- ▶Led the Packers to their eighth consecutive playoff appearance last season, tied for the third-longest streak in NFL history. Has also led the team to nine playoff appearances in the last 10 years (2007, 2009-16).
- ► Ranks second in franchise history in total victories, trailing only Curly
- ► Guided the Packers to top-10 finishes in scoring in eight straight seasons (2007-14), joining the Patriots as the only other team to accomplish the feat over that time; Packers finished first overall in scoring in 2014.
- ► Reached the 100-win plateau faster than any active NFL head coach, needing just 155 games.
- ▶ Joined Vince Lombardi and Mike Holmgren as the only coaches to guide the Packers to a Super Bowl title with a win over Pittsburgh in Super Bowl XLV.

HUE JACKSON...Is in his second year as the Browns' 16th head coach.

- ▶ In his first year as the Browns' head coach, helped the offense finish second in the NFL with a 4.89-yard rushing average, the team's best average in 50 years.
- ► As offensive coordinator, he coached Bengals QB Andy Dalton to a passer rating of 106.3 in 2015, good for No. 1 in the AFC and No. 2 in the NFL.
- ► Guided the Raiders offense to top-10 rankings in consecutive seasons as offensive coordinator in 2010 and head coach in 2011. In 2011, helped the club achieve its best record since 2002.
- ► Was the final head coach hired by Raiders Hall of Fame owner Al Davis before his death in 2011.

THE PACKERS-BROWNS SERIES

- ► Since Cleveland moved to the AFC in the NFL-AFL merger in 1970, the Packers have a 7-3 regular-season record against the Browns, which includes an average margin of victory of 16.1 points.
- ► Cleveland won the first three contests of the series, outscoring Green Bay 92 to 17, including a 27-point shutout of the Packers in the firstever matchup between the two teams.
- ▶In the 1965 season, the Browns and Packers met in the NFL Championship at Lambeau Field, where Green Bay won its ninth NFL title in the final year before the Super Bowl era, in Jim Brown's final professional game.
- ►The Packers have scored at least 10 points in all but four contests against the Browns and haven't scored less than 24 since 1992.

NOTABLE CONNECTIONS

Packers LB Jake Ryan is from Cleveland...Green Bay defensive coordinator Dom Capers was born in Cambridge, Ohio, attended high school in Buffalo, Ohio, and coached defensive backs at Ohio State from 1982-83... Green Bay special teams coordinator Ron Zook grew up in Loudonville, Ohio, and coached defensive backs at Ohio State from 1988-90...Green Bay defensive line coach Mike Trgovac was born in Youngstown, Ohio, and went to high school in Austintown, Ohio...Green Bay C Corey Linsley, a native of Boardman, Ohio, played at Ohio State...Packers QB Joe Callahan spent some of the 2016 regular season with the Browns...Green Bay TEs coach Brian Angelichio held the same position with the Browns from 2014-15... Packers LB Clay Matthews' father, Clay Matthews Jr., was a linebacker for the Browns for 16 seasons (1978-93)...Both Browns LB Joe Schobert and G Kevin Zeitler grew up in Waukesha, Wis., and played at Wisconsin...Cleveland DB Darius Hillary tied a Wisconsin record by playing in 54 career games for the Badgers...Cleveland OL JC Tretter spent the first four seasons (2013-16) of his career in Green Bay...Packers head coach Mike McCarthy coached with Browns senior offensive assistant/wide receivers coach Al Saunders in Kansas City from 1993-98...Saunders also coached with Capers at California from 1978-79...Packers secondary-cornerbacks coach Joe Whitt Jr. coached with Browns head coach Hue Jackson in Atlanta in 2007...Jackson was a colleague of Trgovac for one season (2001) in Washington...Jackson was an assistant at Arizona State while Packers assistant special teams coach Jason Simmons played for the Sun Devils...Browns defensive coordinator Gregg Williams was the head coach of the Buffalo Bills while Packers QBs coach Alex Van Pelt played for the Bills...Williams was the Saints DC and LBs coach Blake Williams was an offensive assistant while Packers G Jahri Evans played in New Orleans, and all three were members of the Saints' Super Bowl XLIV-winning squad...Gregg Williams, along with DL coach Clyde Simmons, coached the St. Louis and Los Angeles Rams while Packers TE Lance Kendricks was on the roster... Kendricks teamed with Browns WR Kenny Britt and DB Mike Jordan in St. Louis and Los Angeles...Before beginning his coaching career, Clyde Simmons and Packers OC Edgar Bennett were teammates on the Bears in 2000...During Bennett's two seasons in Chicago, Cleveland OL coach Bob Wylie coached Chicago's offensive line...Packers LB Ahmad Brooks, DT Quinton Dial and Browns OL Marcus Martin played together with the 49ers for three seasons...Green Bay offensive perimeter coach David Raih was a coaching intern at UCLA while Cleveland DBs coach DeWayne Walker was the Bruins' defensive coordinator...Walker was later the DBs coach in Jacksonville during Cleveland CB Davon House's time with the Jaguars...Cleveland strength and conditioning assistant Evan Marcus held the same title in New Orleans while McCarthy, associate HC/LBs Winston Moss and Zook coached and secondary - safeties coach Darren Perry played for the Saints...Marcus was then the head strength and conditioning coach at Virginia while Brooks played for the Cavaliers... Packers LB Chris Odom and Browns DL Myles Garrett were high school teammates at James Martin High School in Arlington, Texas...Packers LB Blake Martinez played at Stanford while Browns defensive quality control coach Eric Sanders held the same title for the Cardinal...Former college teammates include: Browns WR Sammie Coates, OL Shon Coleman, WR Ricardo Louis and Packers DT Montravius Adams (Auburn), Packers RB Jamaal Williams and Browns DB Kai Nacua (Brigham Young), Green Bay WR Trevor Davis, TE Richard Rodgers and Cleveland WR Bryce Treggs (California), Packers G Justin McCray and Browns LS Charley Hughlett (Central Florida), Browns DB Derron Smith and Packers WR Davante Adams (Fresno State), Green Bay DT Mike Daniels and Cleveland LB Christian Kirksey (Iowa), Packers P Justin Vogel, Browns TE David Njoku and RB Duke Johnson (Miami), Packers LB Jake Ryan and Browns S Jabrill Peppers (Michigan), and Packers CB Kevin King and Browns DT Danny Shelton (Washington).

LAST MEETING, REGULAR SEASON

Oct. 20, 2013, Lambeau Field, Packers won, 31-13

- ▶ QB Aaron Rodgers completed 25 of 36 passes (74.3 percent) for 260 yards and three TDs (117.8 passer rating).
- ►WR Jarrett Boykin registered his first 100-yard receiving game (eight rec., 103 yards and a TD) in his first career start.
- ▶ Browns RB Fozzy Whittaker and WR Travis Benjamin each had kick returns of 50-plus yards, combining to average 47.3 yards per return.



GROUP EFFORT

The Packers have a history of relying on many receivers over the years and that has continued.

- ► So far this season, 13 different players have recorded a reception, including eight players with 10-plus receptions and 150-plus yards.
- ► Green Bay is one of eight teams to have three or more players with 40-plus receptions, 400-plus receiving yards and two plus TDs and is the only team where at least three of the players are wide receivers.
- ► In Week 12, Green Bay had three players record a touchdown reception over 35 yards (WR Davante Adams, 55 / RB Jamaal Williams, 54 / WR Randall Cobb. 39).
- ► Adams leads the Packers with 59 receptions, 744 receiving yards and seven receiving touchdowns.
- ►It is the third consecutive season Adams has reached 50 catches (50 in 2015 and 75 in 2016).
- ► Adams and Steelers WR Antonio Brown are the only players in the NFL to have registered 55-plus receptions and seven-plus touchdowns last season and this season.
- ► For the first time in his career, Adams registered a receiving touchdown in three consecutive regular-season games (Games 4-6). Adams totaled five receiving touchdowns over that span.
- Adams is tied for No. 5 in the NFL in receiving touchdowns this season:

<u>Player</u>	Receiving TDs
1t. Antonio Brown, PIT	9
1t. Jimmy Graham, SEA	9
1t. DeAndre Hopkins, HOU	9
4. Marvin Jones Jr., DET	8
5t. Davante Adams, seven others	7

▶ Nelson and Adams both rank near the top of league in receiving touchdowns since the start of the 2016 season:

<u>Player</u>	Receiving TDs (Since 2016)
1. Antonio Brown, PIT	21
2. Jordy Nelson, GB	20
3. Davante Adams, GB	19

▶ Nelson and Adams both rank at the top of the NFL in games with multiple receiving touchdowns since 2016:

	Games With Two-Plus
<u>Player</u>	Receiving TDs (Since 2016)
1t. Jordy Nelson, GB	5
1t. Antonio Brown, PIT	5
3t. Davante Adams, GB	4
3t. Odell Beckham Jr., NYG	4

- Adams recorded a season-high 126 yards (third highest of his career) on eight receptions (15.8 avg.) in Week 11.
- ► Adams leads the team and is **tied for No. 9 in the NFL** with four games of seven-plus receptions this season, a career high.
- ▶ Nelson registered two touchdowns in both Weeks 3-4, marking the the third time in his career (Weeks 10-11, 16-17 in 2011) that he posted back-to-back games with two-plus TD receptions.
- Nelson has registered 15 games with two-plus TD catches since 2011, No. 1 in the league among active players over that span. The Packers have a 15-0 record in those contests.

	Games With Two-Plus
<u>Player</u>	Receiving TDs (Since 2011)
1. Jordy Nelson, GB	15
2t. Antonio Brown, PIT	14
2t. Dez Bryant, DAL	14
2t. Jimmy Graham, NO/SEA	14
2t. Rob Gronkowski, NE	14

- ▶ RB Jamaal Williams has 117 receiving yards since Week 11, ranking No. 4 among running backs over that span (NO Alvin Kamara, 241 / LAR Todd Gurley II, 157 / PIT Le'Veon Bell, 145).
- ► WR **Geronimo Allison** recorded a career-high 122 receiving yards on six receptions (20.3 avg.) in Week 3 vs. Cincinnati, including a career-long 72-yard reception in overtime to set up a 27-yard game-winning field goal by K **Mason Crosby**.
- ► TE Lance Kendricks scored on a 1-yard reception in the first quarter of the Week 3 win over Cincinnati, his first TD catch as a Packer. He also recorded a 51-yard reception against the Bengals, the second-longest catch of his career (80 yards at Tampa Bay, Dec. 23, 2012).

NELSON MAKES HISTORY

► WR Jordy Nelson ranks in the top five in franchise history in receptions, receiving yards and receiving touchdowns:

Packers Player	Receptions
1. Donald Driver, 1999-2012	743
2. Sterling Sharpe, 1988-94	595
3. Jordy Nelson, 2008-14, 2016-preser	nt 540
4. James Lofton, 1978-86	530

Packers Player	Receiving Yards
1. Donald Driver, 1999-2012	10,137
2. James Lofton, 1978-86	9,656
3. Sterling Sharpe, 1988-94	8,134
4. Don Hutson, 1935-45	7,991
5. Jordy Nelson, 2008-14, 2016-pres	ent 7,776

Packers Player	Receiving TDs
1. Don Hutson, 1935-45	99
2. Jordy Nelson, 2008-14, 2016-prese	ent 69

- ► For the second straight season, Nelson had five TD catches through the first four games (2016-17). He joined Don Hutson (1944-45) as the only players in franchise history to have five-plus TD catches in the first four games in back-to-back seasons.
- ▶ QB Aaron Rodgers and Nelson have connected for 65 touchdowns, the most by a duo in team history (Brett Favre and Antonio Freeman, 57).
- ► In 2016, Nelson joined WR Sterling Sharpe as the **only players in team history** to record two seasons with 95-plus catches.
- ► In 2016, Nelson registered the fourth 1,200-yard (1,257) receiving season of his career, tying James Lofton for the best mark in team history.
- ▶ It was the third time in Nelson's career that he recorded 10-plus receiving TDs in a season (2011 and 2014). He joined Sharpe (four) and Hutson (three) as the only players in franchise history to post 10-plus TD catches in three or more seasons.
- ▶ Nelson is the first player in franchise history to record 13-plus receiving touchowns in three different seasons (2011, 2014, 2016). His three seasons of 13-plus TD receptions tie Pro Football Hall of Famers Lance Alworth, Cris Carter and Marvin Harrison for the fourth most in NFL history. Only Pro Football Hall of Famer Jerry Rice (eight), Terrell Owens (seven) and Randy Moss (six) have more such seasons in NFL history.
- ► With at least one touchdown reception in 11 games last season, Nelson tied Sharpe (1992 and 1994) for the most games with at least one TD catch in a single season in franchise history.
- Nelson has 25 100-yard receiving games in his career, passing Hutson (24) for No. 3 in team history. He trails Sharpe (29) for the second most.



IN THE RED ZONE

▶ Green Bay ranks No. 3 in the NFL in red-zone percentage this season (22 TDs on 34 drives):

<u>Team</u>	Red-Zone Percentage (2017)
1. Philadelphia	68.3
2. Oakland	66.7
3. Green Bay	64.7
4. Dallas	63.6
5. Chicago	61.9

- ►The Packers are **tied for No. 7 in the NFL** in red-zone touchdowns (22) this season.
- ►WR Jordy Nelson and Davante Adams are tied for No. 7 in the NFL in red-zone touchdown receptions this season:

<u>Player</u>	Red-Zone Rec. TDs (2017)
1. Jimmy Graham, SEA	9
2. Zach Ertz, PHI	7
3t. Antonio Brown, PIT	6
3t. A.J. Green, CIN	6
3t. Evan Engram, NYG	6
3t. Jarvis Landry, MIA	6
7t. Jordy Nelson, GB,	
Davante Adams, GB, eight others 5	

▶ Nelson **leads the NFL** and Adams ranks **No. 4** in receiving touchdowns in the red zone since the start of the 2016 regular season:

<u>Player</u>	Red-Zone Rec. TDs (Since 2016)
1. Jordy Nelson, G	B 16
2t. Cameron Brate, TB	13
2t. Jimmy Graham, SE	A 13
4. Davante Adams	, GB 12
5t. Four players	10

► Nelson's 11 red-zone touchdown receptions in 2016 were a career high and tied for the top mark by a Packer since STATS began recording in 1991 (James Jones, 2012; Sterling Sharpe, 1994).

RIGHT FROM THE START

▶ The Packers rank No. 1 in the NFL in points on opening drives:

Team Points On	Opening Possession (2017)
1. Green Bay	47
2. Los Angeles Rams	43
3t. New England	40
3t. Washington	40

►The Packers have finished in the top 10 in points scored on opening possessions in each season dating back to 2013:

<u>Season</u>	Points On Opening Poss.	<u>Rank</u>
2016	58	4
2015	37	9t
2014	48	2
2013	36	8t

► Since 2016, Green Bay has scored touchdowns on its first drive in 13 of 28 games (46.4 percent).

►The Packers are the only team with six touchdowns on opening drives this season.

<u>Team</u>	TDs On First Possession (2017)
1. Green Bay	6
2t. New England/F	hiladelphia 5

►Since 2013, the Packers rank near the top of the league in a few first-possession statistics:

<u>Team</u> <u>F</u>	Points On First Possession (Since 2013)
1. Green Bay	226
2t. Atlanta	210
2t. New Englar	nd 210

Team TD Pct. On F	First Possession (Since 2013)
1t. Green Bay	34.2
1t. New England	34.2

GRINDING GROUND GAME

Due to injuries, the Packers have used multiple backs in a ground attack that has improved as the season has gone on. Green Bay is one of four teams to have three or more players with 270-plus yards rushing and multiple rushing touchdowns this season.

- ► The Packers are the only team in the NFL to have two rookie running backs each gain 300-plus rushing yards this season.
- ►For the first time since 1933 (Buckets Goldenberg and Bob Monnett) Green Bay has two rookie running backs with three-plus touchdowns each.
- ►This is the first time since 1985 that the Packers have had three different running backs with four-plus touchdowns in a season (Jessie Clark, Gerry Ellis, Eddie Lee Ivery).
- ▶Green Bay is tied for No. 4 in the NFL in rushing TDs this season (12).

<u>Team</u>	Rushing Touchdowns (2017)
1. New Orleans	19
2. Tennessee	16
3. Dallas	15
4t. Green Bay, th	ree others 12

- ▶Green Bay has four 160-yard rushing games this season, tied for No. 6 in the NFL. Over the last 14 seasons (2004-17), the only season the Packers have had more 160-yard rushing games was in 2013 (six).
- ▶ Over the last three games (Weeks 11-13), RB Jamaal Williams made the first three starts of his career and ranks No. 3 among running backs in yards from scrimmage over that span:

Running Back	Scrimmage Yards (Wks 11-13)
1. Le'Veon Bell, PIT	468
2. Alvin Kamara, NO	430
3. Jamaal Williams,	, GB 353

- ► Williams has three touchdowns (two rushing, one receiving) over the last two games, tied for No. 4 among RBs over that span.
- ▶QB **Brett Hundley** became the first quarterback in team history (since 1940) to register a rushing touchdown in both of his first two career starts with the Packers (according to the Elias Sports Bureau).
- ►In Week 7, RB **Aaron Jones** reached 131 yards in 17 carries (7.7 avg.), the fewest number of carries needed by a Green Bay rookie in a 125-yard rushing game.
- ► Jones is **tied for No. 3 in the NFL** with two 125-yard rushing games this season.
- ► Jones joined RBs Eddie Lacy and John Brockington in a tie for the most 125-yard rushing games in a season by a Green Bay rookie.



CLAY FINDS HIS WAY TO THE BALL

- LB Clay Matthews continues to make an impact on opposing offenses.
- ► For the seventh time in his career, Matthews has registered at least six sacks and forced a fumble this season, which is tied for the second-most seasons with six-plus sacks and one or more forced fumbles since 2009 (Julius Peppers, nine).
- ▶ In Week 4, he registered a sack/forced fumble of Bears QB Mike Glennon to move past DE Kabeer Gbaja-Biamila to set the team record:

Player 1. Clay Matthews, 2009-17	Career Sacks 78.5
2. Kabeer Gbaja-Biamila, 2000-08	74.5
3. Reggie White, 1993-98	68.5
4. Tim Harris, 1986-90	55.0
5. Aaron Kampman, 2002-09	54.0

- ▶ In 2015, Matthews was selected to his sixth Pro Bowl and first as an inside linebacker after recording 6.5 sacks (second on the team), 14 QB hits (No. 1 on the team), and a career-high 84 tackles (No. 2 on the team). He was also one of three players (Micah Hyde, Sam Shields) on the team to have an interception and a fumble recovery.
- ►He is tied for the second-most six-plus-sack seasons among active players in the NFL since 2009:

<u>Player</u>	Six-Plus-Sac	ck Seasons (Si	ince 2009)
1. Julius Peppers,	CAR/CHI/GB	9	
2t. Clay Matthe	ws, GB	8	
2t. Calais Campbe	II, ARI/JAX	8	
2t. Cameron Wake	e, MIA	8	
5t. Ahmad Bro	oks, SF/GB	7	
5t. Tamba Hali, Ki		7	
5t. Ryan Kerrigan	WAS	7	

▶ Matthews ranks in the top five in sacks since 2009 among active players:

<u>Player</u>	Sacks (Since 2009)
1. Cameron Wake, MIA	89.5
2. Von Miller, DEN	82.5
3. Julius Peppers, CAR/CHI/GB	81.5
4t. Clay Matthews, GB	78.5
4t. Elvis Dumervil, DEN/BAL/SF	78.5
6. J.J. Watt, HOU	76.0
7. Terrell Suggs, BAL	72.0

► Matthews is **tied for No. 1 in team history** in 10-sack seasons and is **tied for No. 3** in two-sack games:

Player 10	-Sack Seasons
1t. Clay Matthews, 2009-10, 2012, 20	014 4
1t. Reggie White, 1993, 1995, 1997-98	4
1t. Kabeer Gbaja-Biamila, 2001-04	4

<u>Player</u>	Two-Sack Games
1. Reggie White, 1993-98	16
2. Kabeer Gbaja-Biamila, 2000-08	15
3t. Clay Matthews, 2009-present	14
3t. Tim Harris, 1986-90	14

PERRY LEADS THE RUSH

Packers LB **Nick Perry** leads a pass rush that has recorded a sack in 11 of 12 games this season.

- ▶Perry leads the team with 7.0 sacks this season.
- ▶ Perry registered a career-high three sacks against the Chicago Bears in Week 10. It was the first time a Packers player had three-plus sacks in one game since LB A.J. Hawk (three) on Oct. 13, 2013, at Baltimore.
- ▶ Perry has recorded at least one two-sack game in each season since 2013, the lone Packer to accomplish that feat over that span.
- ▶ Despite missing two games, Perry registered a team-high 11 sacks, **tied for No. 8 in the NFL,** in 2016. He became the 11th player in team history (since 1982) to register a double-digit sack total in a season.
- ► According to STATS, Perry ranks No. 5 among Green Bay line-backers in sacks (since 1982):

Packers Linebacker Sacks	(Since 1982)
1. Clay Matthews, 2009-present	78.5
2. Tim Harris, 1986-90	55.0
3. Tony Bennett, 1990-93	36.0
4. Bryce Paup, 1990-94	32.5
5. Nick Perry, 2012-present	30.5

BURNETT BRINGS IT

Packers S **Morgan Burnett** has been a steady force on the Packers defense for years, starting 104 games (including playoffs) since 2011.

- ▶ From 2011-14, he was the only Packer to surpass 100 tackles each season, and despite missing five games in 2015, he tied for the team lead in solo tackles (54) and led the team with 14 total tackles in the postseason. In 2016, he was **No. 1 on the team** in tackles (92) despite missing a game.
- With a forced fumble in Week 12 at Pittsburgh, Burnett has eight forced fumbles since 2011, tied for the eighth most among NFL safeties over that span (according to STATS).
- ▶Burnett has registered at least one forced fumble in five of the past seven seasons (2011-17), tied for **No. 5 among NFL safeties** over that span (according to pro-football-reference.com).
- ►He set a single-season career high with three sacks in 2016, No. 2 among safeties according to STATS.
- ▶ Burnett recorded two interceptions in 2016, tied for the second most of his career (two in 2012 / three in 2011).
- ►Burnett has 7.5 sacks since 2011, tied for No. 5 among safeties over that time span:

Player	Sacks (Since 2011)
1. Harrison Smith, MIN	9.0
2t. Roman Harper, NO/CAR	8.5
2t. Reshad Jones, MIA	8.5
2t. T.J. Ward, CLE/DEN/TB	8.5
5t. Morgan Burnett, GB	7.5
5t. Kenny Vaccaro, NO	7.5

►He ranks No. 3 among Green Bay safeties (since 1982) in career sacks, according to STATS:

Packers Safety	Career Sacks
1. LeRoy Butler, 1990-2001	20.5
2. Mark Murphy, 1980-85, 87-91	11.0
3. Morgan Burnett, 2010-present	7.5



ON THE RISE

S **Ha Ha Clinton-Dix** has been a presence on the Packers defense since his rookie season and earned his first trip to the Pro Bowl and second-team All-Pro recognition from *The Associated Press* in 2016.

- ► After starting 10 of 16 games and both postseason contests as a rookie, he has started every game since 2015.
- ▶ Dating back to 2016, he is **tied for No. 3 among safeties** with seven interceptions during the regular season:

<u>Safety</u>	Interceptions (Since 2016)
1t. Eric Weddle, BAL	9
1t. Micah Hyde, GB/BUF	8
3t. Ha Ha Clinton-Dix, 0	GB 7
3t. Landon Collins, NYG	7

► Clinton-Dix ranks No. 2 on the team with two INTs this season and is tied for No. 6 among safeties in INTs since 2014 (including the postseason):

<u>Safety</u>	Interceptions (Since 2014)
1. Reggie Nelson, CIN/OAK	17
2t. Kurt Coleman, KC/CAR	16
2t. Glover Quin, DET	16
4t. Mike Adams, IND	14
4t. Micah Hyde, GB/BUF	14
6t. Ha Ha Clinton-Dix, G	iB 13
6t. Tashaun Gipson, CLE/JA	X 12

- ► His three career postseason interceptions rank No. 1 among safeties since he entered the league in 2014, according to STATS.
- ► His career-best five interceptions were **tied for No. 5 in the NFL** in 2016 and **tied for No. 2 among safeties**. It was the most interceptions by a Packers safety in a single season since Charles Woodson (seven) and Charlie Peprah (five) in 2011.
- ►In 2016, Clinton-Dix posted a career-high two interceptions in both Week 9 and Week 15, becoming the first Packer to have multiple two-INT games in a season since Woodson in 2011.
- ►In Week 9 of 2016, he joined CB Al Harris (vs. New Orleans, Oct. 9, 2005) as the only players to post two INTs in a first quarter for the Packers since 1993.

PROLIFIC PUNT TEAM

P Justin Vogel ranks No. 6 in the NFL this season in net punting average:

<u>Team</u>	Net Punting Avg.
1. Brett Kern, TEN	45.4
2. Johnny Hekker, LAR	44.5
3. Marquette King, OAK	44.1
4. Michael Palardy, CAR	43.5
5. Rigoberto Sanchez, IND	43.3
6. Justin Vogel, GB	42.8
7. Thomas Moorstead, NO	41.9

► Under special teams coordinator **Ron Zook** (since 2015), the Packers rank **No. 2** in the NFL in opponent punt return average (5.5).

CONTINUAL IMPACT

In his career, DT **Mike Daniels** has seen his playing time steadily increase as well as his production, earning him a role as a standout on the defense.

►He has recorded at least 3.5 sacks in each season since 2013, which is tied for No. 1 in the NFL among defensive tackles (according to pro-football-reference.com):

<u>Defensive Tackles</u>	Seasons With 3.5-Plus Sacks (Since 2013)
1t. Mike Daniels, GB	5
1t. Gerald McCoy, TB	5
1t. Ndamukong Suh, DET/MIA	5
4t. Geno Atkins, CIN	4
4t. Jurrell Casey, TEN	4
4t. Aaron Donald, LAR	4
4t. Kawann Short, CAR	4

▶ Daniels is **tied for No. 2 among Packers defensive tackles** in sacks (since 1982), according to STATS LLC:

Packers Defensive Tackles	Sacks (Since 1982)
1. Cullen Jenkins, 2004-10	29.0
2t. Mike Daniels, 2012-present	26.0
2t. Santana Dotson, 1996-2001	26.0
4t. Cletidus Hunt, 1999-2004	17.0
4t. Corey Williams, 2004-07	17.0
6. Matt Brock, 1989-94	12.5

- ▶ Daniels is third on the Packers with 24.0 sacks since the start of the 2013 season. He is **tied for No. 9 among NFL defensive tackles** over that span, according to STATS LLC.
- ► He has started all but two regular-season and postseason games for Green Bay and has played the most defensive snaps among Packers defensive linemen since the start of the 2014 season.

RACKING UP POINTS

- K Mason Crosby is moving his way up the record books.
- ► Crosby has played in 172 straight games for the Packers, the **third most all-time** behind only QB Brett Favre (255) and T Forrest Gregg (187).
- ► Crosby passed Ryan Longwell in Week 2 of the 2015 season to become the franchise career points leader:

<u>Player</u>	Career Points
1. Mason Crosby, 2007-17	1,332
2. Ryan Longwell, 1997-2004	1,054
3. Don Hutson, 1935-45	823

- ► Crosby's 1,272 points from 2007-16 were the **second most by an**NFL player in his first 10 seasons (NE Stephen Gostkowski, 1,330 from 2006-15).
- ► Crosby (1,462) passed Longwell (1,119) for the most points scored in the regular and postseason combined in franchise history.
- ▶ Crosby recorded 122 points during the 2016 season, giving him the 10th 100-point season of his career and **extending his franchise record**. Crosby's 10 seasons with 100-plus points are the **most in the NFL since 2007**. The only other kickers to have 10 or more consecutive seasons of 100-plus points are Jason Elam (16, 1993-2008) and Adam Vinatieri (13, 1996-2008).

THE DOPE SHEET OF THE OFFICIAL NAME PROCESSES FOOTMALL TEAM

PACKERS AT BROWNS - WEEK 14

ON THE ROAD AGAIN

Green Bay went 7-1 away from Lambeau Field in 2011, with the seven road wins setting a single-season franchise record.

- ►The Packers have been able to stay above the .500 mark on the road during Head Coach **Mike McCarthy's** tenure, a notable achievement in the National Football League.
- ► Since 2006, McCarthy's first season as the head coach in Green Bay, only eight of 32 NFL teams have regular-season road records above .500.

Team 1. New England 2. Dallas 3. Pittsburgh 4. Green Bay 5. Indianapolis 6. Philadelphia	W-L Record 69-25-0 54-39-0 53-42-0 51-42-0 51-43-0 50-43-1	Pct. .734 .581 .558 .548 .543	
'			

333 AND COUNTING

Another packed house at Lambeau Field against the Tampa Bay Buccaneers in Week 13 brought the stadium's consecutive-sellouts streak to 333 regular-season games (not including replacement games).

- ► The league's longest-tenured stadium, Lambeau Field is hosting its 61st season of football in 2017. For the victory over Dallas in the Divisional round of the 2014 playoffs, Packers fans set a new Lambeau Field paid-attendance record (79,704).
- ► Across American professional sports, only Boston's Fenway Park (1912) and Chicago's Wrigley Field (1914) have longer tenures.

THE LAMBEAU ADVANTAGE

The crown jewel of the National Football League, Lambeau Field has long been known as one of the tougher venues to play in, particularly during the harsh Wisconsin winter.

- ▶ Re-establishing home-field advantage after a 4-4 mark in 2008 was one of the goals of 2009, and with the Packers finishing 6-2 at home, they accomplished that goal. Green Bay followed that up with a 7-1 mark at Lambeau Field in 2010, a perfect 8-0 record in 2011, the first undefeated home mark since 2002, and a 7-1 mark in 2012. The Packers were one of two teams to finish undefeated at home during the 2014 regular season (Denver).
- ► Head Coach **Mike McCarthy** stated consistently upon his arrival in Green Bay that one of the team's goals would be to reclaim the mystique of playing at Lambeau Field. Mission accomplished. The team is 69-25-1 (.732) at home in the regular season since 2006, **No. 3 in the NFL.**
- ► Since Ron Wolf and Mike Holmgren began the revitalization of the franchise in 1992, Green Bay owns the best home record in the NFL. A look at the top regular-season home W-L records since the '92 season:

<u>Team</u> 1. Green Bay	W-L Record 156-50-1	<u>Pct.</u> .756	
2. Pittsburgh	148-56-1	.724	
3. New England	149-57-0	.723	

HOT AT HOME

Since the start of 2009, the Packers have been one of the best teams in the league at home during the regular season:

Team 1. New England 2. Green Bay 3. Baltimore	W-L Record 61-9-0 55-15-1 52-18-0	Pct. .871 . 782 .743
4. Seattle 5. Pittsburgh	51-19-0 50-19-0	.745 .729 .725

IN THE FREE-AGENCY ERA

Talk of unrestricted free agency in the early '90s led many to forecast tough times for the small-town Green Bay Packers.

- ► However, Green Bay has remained among the most successful teams since the advent of free agency in 1993. The Packers have won 10 or more games 15 times since '93 and captured 10 division crowns.
- ► A look at the most successful teams in the free-agency era:

<u>Team</u>	W-L Since '93	Pct.	Playoff Berths
1. New England	270-126-0	.682	18
2t. Green Bay	251-144-1	.635	18
2t. Pittsburgh	251-144-1	.635	16
4. Denver	236-160-0	.596	13
5. Indianapolis	228-168-0	.576	16

IN THE LEAGUE RANKINGS 2017 REGULAR SEASON







	4		
GREEN BAY (Team)		CLEVELAND (Team)	
<u>Category</u> <u>NFC</u>	<u>NFL</u>	<u>Category</u> <u>AFC</u>	<u>NFL</u>
Turnover Margin (+5)5	11	Turnover Margin (-19) 16	32
Points Scored (21.5) 11	20	Points Scored (14.7) 16	32
Points Allowed (23.4) 9	17	Points Allowed (25.7) 13	26t
Total Offense (305.9) 14	25	Total Offense (308.6) 11	24
Rushing (108.6)9	16	Rushing (105.8)10	19
Passing (197.3) 14	27	Passing (202.8) 11	23
Total Defense (354.8) 12	24	Total Defense (327.3) 5	10
vs. Rush (111.9)	14	vs. Rush (96.9) 3	6
vs. Pass (242.9)13	26	vs. Pass (230.3)8	17
Third-Down Offense (40.6%)8	10	Third-Down Offense (31.1%)16	32
Third-Down Defense (43.6%). 13	28	Third-Down Defense (39.8%)9	16
Red-Zone Offense (64.7%)2	3	Red-Zone Offense (40.6%)15	30t
Red-Zone Defense (65.6%) 16	30	Red-Zone Defense (68.6%)15	31
GREEN BAY (Individual)		CLEVELAND (Individual)	
<u>Category</u> <u>NFC</u>	<u>NFL</u>	<u>Category</u> <u>AFC</u>	<u>NFL</u>
Passing: Hundley (70.6) 17	33	Passing: Kizer (58.1) 17	35
Rushing: A.Jones (390) 20	38	Rushing: Crowell (595)11	18
Receptions: D.Adams (59)8t	18t	Receptions: D.Johnson (52) 14	27t
Rec. Yds.: D.Adams (744) 8	18	Rec. Yds.: D.Johnson (456) 28	66



2017 SCHEDULE NOTES

2017 OPPO	NENTS		
	Record	NFL Rai	
	Seattle Seahawks(8-4)	10	9
	at Atlanta Falcons(7-5)	8	8
	Cincinnati Bengals(5-7)	31	16
	Chicago Bears(3-9)	32	14
	at Dallas Cowboys(6-6)	18t	21
	Minnesota Vikings(10-2)	5	2
	New Orleans Saints(9-3)	2	12
	Detroit Lions(6-6)	15	26
	Baltimore Ravens(7-5)	30	7
	at Pittsburgh Steelers(10-2)	7	4
	Tampa Bay Buccaneers (4-8)	13	31
	at Cleveland Browns(0-12)	24	10
	at Carolina Panthers (8-4)	18t	6

A LOOK AT THE SCHEDULE

The Green Bay Packers' 97th NFL regular-season schedule – highlighted by five prime-time contests (subject to flexible scheduling) – was released April 20 by the National Football League.

- ▶ It will be the first regular season that has the Packers playing home games on a Saturday, Thursday and Monday.
- ► Green Bay's schedule includes six games against 2016 playoff teams. Two of those contests (Detroit, Seattle) are at Lambeau Field, while four (Atlanta, Dallas, Detroit, Pittsburgh) will come on the road. The Packers will play two teams (Atlanta, Dallas) that it played during the 2016 regular and postseason.
- ► For the first time since 2012, the Packers opened the season at home, and will play three of their first four games at Lambeau Field.
- ▶ In Week 1, Green Bay hosted the Seattle Seahawks, marking the third consecutive regular season that the Packers have played the Seahawks at home. Green Bay improved to 11-3 against the Seahawks at home during the regular and postseason, including eight straight wins.
- ► For the second straight season, the Packers played a prime-time game on the road in Week 2, traveling to Atlanta for an NFC Championship rematch with the Falcons.
- ► Week 3 saw the Cincinnati Bengals play in Green Bay for just the sixth time, and Week 4 had the Packers hosting the Chicago Bears on a Thursday night for the third consecutive season (12th straight year in primetime). The division rivals squared off in a prime-time contest for the 12th straight season.
- ► Green Bay begins October with back-to-back road games. The Packers first traveled to play the Dallas Cowboys, marking the fourth matchup between the two clubs since 2015 (including postseason), and then faced the Vikings in Minnesota in Week 6.
- ►In Week 7, the New Orleans Saints visited Lambeau, it was their latest trip by date to Wisconsin since playing the Packers in Milwaukee on Nov. 17, 1985.
- ► The Packers had a Week 8 bye, the latest bye week for Green Bay since 2014 (Week 9).
- ▶Green Bay hosted the Detroit Lions on Monday Night Football in Week 9, marking the third time the two teams have met on MNF and the first since 1972. Green Bay swept the regular-season series with the Lions last season for the first time since 2012 and for the seventh time under McCarthy.
- ► In Week 10, Green Bay faced the Bears in Chicago, recording a win in the regular season at Soldier Field for the seventh consecutive year.
- ►After welcoming the Baltimore Ravens to Lambeau Field in Week 11 for just the fourth time, the Packers traveled to Pittsburgh to play the Steelers in a Sunday night matchup in Week 12.
- ►After stopping back in Green Bay in Week 13 to play Tampa Bay, the Buccaneers' first December trip to Lambeau since 2000, the Packers begin a stretch of three road games in four weeks with a trip to Cleveland in Week 14. It is the first time since 2009 that Green Bay will finish the regular season with three of the final four games taking place on the road.
- ►The Packers will finish their slate against the NFC South when they play at the Carolina Panthers in Week 15.
- ► For the second consecutive season, Green Bay will host the Vikings on a Saturday in Week 16. The Packers have won their last five regular-season games played on Saturdays.
- ►Green Bay will close out the regular season at Detroit for the second consecutive year, marking the first time it has finished the regular season on the road against the same team in back-to-back seasons since 1991-92 (Minnesota).



BREAKING DOWN THE ROSTER

The Packers currently have a 53-man roster that is composed of 25 offensive players, 25 defensive players and three specialists.

- ▶ Of the 53 players on Green Bay's roster, 32 of them (60.4 percent) were draft picks of the Packers. Dating back to 2007, Green Bay has at least one member of each draft class still on the roster.
- ► Green Bay has 16 players on the roster that began their careers as undrafted free agents, with 11 of those originally signed by Green Bay.
- ► Over a third (39.6 percent) of the players (21 of 53) on Green Bay's roster entered the league as a sixth-round or seventh-round pick or as an undrafted player.
- ► The Packers have four players on the roster that played in the NFL prior to the 2009 season. Three of the four players were draft picks of the Packers (K Mason Crosby, WR Jordy Nelson and LB Clay Matthews) and two have made at least one Pro Bowl.
- ► Of the 53 players on the roster, 43 began their pro careers with the Packers (81.1 percent).
- ▶ Only 17 of the 53 players on the roster (32.1 percent) were selected in the first three rounds of the draft, with 15 being drafted by the Packers.

GREEN BAY'S ROSTER ... BY AGE (as of Dec. 10) 21-24 26 players 25-28 20 players 29-32 3 players 4 players 33-plus BY EXPERIENCE R-1 16 players 2-3 16 players 4-5 9 players 6-9 7 players 10-plus 5 players **BY DRAFT ROUND** 5 players 2nd/3rd 12 players 4th/5th 15 players 6th/7th 5 players Undrafted 16 players

2017 HONOR ROLL

RB Aaron Jones

Pepsi NFL Rookie of the Week (Week 5, at Dallas), voted by fans Pepsi NFL Rookie of the Week (Week 7, vs. New Orleans), voted by fans FedEx Ground Player of the Week (Week 7, vs. New Orleans), voted by fans

QB Aaron Rodgers

NFC Offensive Player of the Week – Week 5 (at Dallas)

- -Ranks first in franchise history with 16 Player of the Week Awards, passing Brett Favre (12).
- -Leads the league with the most Player of the Week Awards since 2010 (16).
- -Named Player of the Week at least once for the eighth consecutive season.

Castrol Edge Clutch Performer of the Week (Week 5, at Dallas), voted by fans

PACKERS IN WEEKLY 2017 TEAM RANKINGS

NFL Offense NFL Defense

After							
Week	Орр.	Total	Rush	Pass	. Total	Rush	<u>Pass</u>
1	SEA	8	15	6	5t	17	4
2	@ATL	7	27	4	8	20t	9
3	CIN	10	29t	2	8	21	7
4	CHI	16	28	10	6	19	5
5	@DAL	16	22	11	11	22	6
6	@MIN	22	26	15	14	24	11
7	NO	23	20	23	22	27	16
8	Bye	22	18	24	23	26	16
9	DET	23	21t	21	25	23	20
10	@CHI	23t	19	22	24	17	20
11	BAL	23	19t	23	18	11	18
12	@PIT	25	22	20	23	11	25
13	TB	25	16	27	24	14	26
Packers i	in 2016	8	20	7	22	8	31
Packers i	in 2015	23	12	25t	15	21	6
Packers i	in 2014	6	11	8	15	23	10
Packers i	in 2013	3	7	6	25	25	24
Packers i	in 2012	13	20	9	11	17	11
Packers i	in 2011	3	27	3	32	14	32
Packers i	in 2010	9	24	5	5	18	5
Packers i	in 2009	6	14	7	2	1	5
Packers i	in 2008	8	17	8	20	26	12
Packers i	in 2007	2	21	2	11	14	12
Packers i	in 2006	9	23	8	12	13	17
Packers i	in 2005	18	30	7	7	23	1
Packers i	in 2004	3	10	3	25	14	25
Packers i	in 2003	4	3	16	17	10	23
Packers i	in 2002	12	12	10	12	21	3
Packers i	in 2001	6	21	3	12	16	15
Packers i	in 2000	15	23	8	15	8	19
Packers i	in 1999	9	21	7	19	22	18
Packers i	in 1998	5	25	3	4	4	10
Packers i	in 1997	4	12	3	7	20	8
Packers i	in 1996	5	11	5	1	4	1
Packers i	in 1995	7	26	3	14	7	21
Packers i	in 1994	9	19	9	6	3	15
Packers i		19	22	18	2	8	7
Packers i	in 1992	15	21	9	23	16	23

PACKERS STARTERS - OFFENSE

WR Jordy Nelson, 10th Year, Kansas State, D2a-08

Became the fourth player in franchise history to reach 500 receptions.

► Has 69 career receiving TDs, No. 2 in Packers history behind Don Hutson (99).

▶ Became the first player in franchise history to record 13-plus receiving touchowns in three different seasons (2011, 2014, 2016). His three seasons of 13-plus TD receptions tie Prò Football Hall of Famers Lance Alworth, Cris Carter and Marvin Harrison for the fourth most in NFL his-

► Missed all of the 2015 season due to a knee injury.

Finished the 2014 regular season ranked fourth in the NFL in receiving yards (1,519), seventh in receptions (98) and tied for second in receiving touchdowns (13). Earned first selection to the Pro Bowl.

▶ Led the team in 2013 with 85 catches for 1,314 yards and eight TDs.

Ranked No. 10 in the NFL that season in receiving yards.

► With 15 TD catches in 2011, became only the third player in franchise history to catch 15 or more TDs in a season, joining WRs Sterling Sharpe (18 in 1994) and Don Hutson (17 in 1942).

LT David Bakhtiari, 5th Year, Colorado, D4a-13 ► Named to first career Pro Bowl in 2016.

► Has started all but six games at LT since the start of the 2013 regular season. Missed Weeks 2-5 this season and the final two games of the 2015 regular season due to injury

► Started all 16 games at left tackle in 2013, the only rookie in the NFL to do so in 2013 and the first Packer rookie to do so since the league went

to a 16-game schedule in 1978.

▶ Became just the fourth Green Bay rookie to start at LT in the season opener since the 1970 AFL-NFL merger and the first since 1985.

LG Lane Taylor, 5th Year, Oklahoma State, FA-13

► Has played in 58 regular-season games for Green Bay, with all but two of his 29 starts (LT in Week 4-5 this season) taking place at LG.

- ► Made the first starts of his career in 2015, opening at RG at Detroit in Week 13 in place of an injured T.J. Lang and at LG in Week 17 vs. Minnesota with Josh Sitton sliding to LT in place of an injured David
- ► A four-year letterman at OSU, starting 47 of 50 games played at right guard. Unanimous first-team All-Big 12 selection by the conference's coaches as a senior.

- C Corey Linsley, 4th Year, Ohio State, D5a-14

 ► Has started every game at C since Week 9 of 2016. Was on reserve/ physically unable to perform for the entire preseason and the first seven regular-season games last season.
- ► Started 29 games and four postseason contests in his first two seasons.
- First rookie center to start for Green Bay in Week 1 since the merger.
- ► Was the first rookie center to start every game for the Packers since the league went to a 16-game schedule in 1978.
- Named to PFWA's All-Rookie team, the first Green Bay center to be honored since its inception in 1974.

RG Jahri Evans, 12th Year, Bloomsburg, UFA (NO)-17

► Selected to six Pro Bowls (2009-14) and has been named first-team All-Pro by *The Associated Press* four times (2009-12).

► Has started all 181 games he has played in since entering the league in 2006, the most games played by an active NFL offensive lineman over

Started all 16 games in nine of his 11 seasons in New Orleans (2006-

16), missing just seven contests due to injury.

► Helped the Saints finish in the top six in the NFL in total offense in all 11 of his seasons in New Orleans (2006-16), including six No. 1 rankings (2006, 2008-09, 2011, 2014, 2016).

Entered the NFL with New Orleans in 2006 as a fourth-round pick (No. 108 overall) out of Bloomsburg (Pa.) University, where he was a finalist for the Gene Upshaw Player of the Year Award in both of his final two

RT Jason Spriggs, 2nd Year, Indiana, D2-16

► Has played in four games this season and started at right tackle (his first starts at the position) in Weeks 12-13. After playing in Week 1, was sidelined with a hamstring injury through Week 10.

▶ Played in all 16 games as a rookie in 2016, making two starts at right guard.

Was the only Green Bay rookie on offense to appear in all 16 regularseason games last season.

Named first-team All-America buy the Football Writers Association of America (FWAA) and Phil Steele's College Football as a senior.

► Was the first Outland Trophy semi-finalist in school history.

TE Lance Kendricks, 7th Year, Wisconsin, FA-17

► Has started five of 12 games played this season.

► Scored on a 1-yard reception in the first quarter of the Week 3 win over Cincinnati, his first TD catch as a Packer. He also recorded a 51-yard reception against the Bengals, the second-longest catch of his career (80 yards at Tampa Bay, Dec. 23, 2012).

► In 2016, set career highs in starts (16) and receptions (50).

- Originally drafted by the Rams in the second round, and in six seasons posted 17 touchdown receptions, the second most by a tight end in franchise history behind only Damone Johnson (18, 1986-92)
- ► Played at the University of Wisconsin, starting 20 games and registering 78 receptions for 1,160 yards (14.9 avg.) and eight touchdowns.
- ► A native of Milwaukee, Wis., he attended Rufus King High School in Milwaukee and earned all-state honors as a senior in 2005.

WR Randall Cobb, 6th Year, Kentucky, D2-11

- ▶ Despite missing a game, is tied for No. 2 on the team with 43 receptions this season.
- ▶Led the team with a 13.5-yard punt-return average in 2016.
- ►Posted the 12th 100-yard receiving game of his career in Week 4 (108 on nine receptions) and tied his single-game high for receptions (11 for 95 yards and a TD) in Week 7 last season.
- ▶Led the team in receptions (79), was No. 2 in receiving yards (829) and was No. 3 in touchdown receptions (six) in 2015.
- Set a new single-season career high with five 100-yard receiving games during the 2014 season (three-2012). Earned first trip to the Pro Bowl.
- ►His career-best 91 receptions in 2014 are the eighth most in team his-
- Finished the regular season tied for fourth in the NFL with 12 touchdown receptions in 2014.
- ▶ Set a franchise single-season record with a league-high 2,342 combined net yards in 2012, topping the previous team mark of 2,250 yards by RB Ahman Green in 2003.

QB Brett Hundley, 3rd Year, UCLA, D5-15

► Made first career start in Week 7 vs. New Orleans.

- ▶ Dating back to 1960, Hundley joined Aaron Rodgers and Anthony Dilweg as the only Green Bay quarterbacks to register two games with a passer rating of 110-plus in their first five starts for the Packers.
- Served as the No. 3 quarterback in 2015 and the No. 2 quarterback in 2016.
- ► Ranked No. 2 in the NFL with 630 passing yards in the 2015 preseason, completing 45 of 65 passes (69.2 percent) for seven TDs with one INT for a passer rating of 129.6 (No. 3 in the NFL).
- Finished career at UCLA ranked No. 1 in school history in passing TDs (75), total offense (11,713 yards) and completions (837) despite playing just three seasons for the Bruins.
- ► Ranked No. 2 in school annals in passing yards (9,966), 300-yard passing games (10), rushing yards by a QB (1,747) and rushing TDs by a QB

RB Aaron Jones, Rookie, Texas-El Paso, D5b-17

▶Rushed for 131 yards and a touchdown in Week 7 vs. New Orleans and 125 yards and a touchdown on 19 carries at Dallas in Week 5, joining RBs Eddie Lacy and John Brockington in a tie for the most 125-yard rushing games in a season by a Green Bay rookie.

▶In Week 7, he had the fewest number of carries (17) needed by a Green Bay rookie in a 125-yard rushing game (131).

- Finished UTEP career ranked No. 1 in rushing yards (4,114) and 100yard rushing games (17), No. 2 in rushing touchdowns (33) and allpurpose yards (4,760), and No. 3 in rushing attempts (658) and points (240)
- Earned first-team All-Conference USA honors and was named third-team All-America by The Associated Press in 2016 after finishing No. 4 in the country with 1,773 rushing yards, a single-season school record.

FB Aaron Ripkowski, 2nd Year, Oklahoma, D6a-15

Has played in 43 career games with nine starts.

- ► Scored his first career rushing touchdown in Week 12 (2016) and followed it up with one in Week 13.
- ► Led the team and set career highs in Week 17 (2016) at Detroit with 61 rushing yards on nine carries (6.8 avg.)
- ▶ Played in 15 games as a rookie, seeing action primarily on special teams. Was tied for No. 4 on the team with nine special teams tackles.



PACKERS STARTERS - DEFENSE

DE Dean Lowry, 2nd Year, Northwestern, D4b-16

Made first career start in the season-opening win over Seattle. Has

started 10 of 12 games this season.

► Saw action in 15 games as a rookie (2016) and registered 14 tackles (eight solo), two sacks, three tackles for a loss, nine QB pressures and three QB hits. Also appeared in all three postseason contests and posted two tackles (one solo) and a QB pressure.

▶ Posted sacks in back-to-back games in 2016, recording one in Week 13

vs. Houston and one in Week 14 vs. Seattle.

▶ Played in 48 games with 33 starts for Northwestern and registered 134 tackles (83 solo), 31½ tackles for a loss, 12½ sacks, three interceptions (one returned for a TD), 21 passes defensed, three fumble recoveries and three forced fumbles.

► Earned second-team All-Big Ten honors as a senior in 2015 after posting 46 tackles (27 solo), 13½ tackles for a loss (second on the team), three sacks, an interception, a fumble recovery and seven passes defensed.

- NT Kenny Clark, 2nd Year, UCLA, D1-16

 ▶ Despite missing Week 12 due to injury, is tied for the lead among the Green Bay defensive line with 56 tackles this season, a career high
- Finished the 2016 regular season ranked No. 3 on the GB defensive line in tackles (33)

▶ Became the youngest player to appear in a season opener for the Packers since Arnie Herber (20 years old) in 1930.

► Earned third-team All-America honors from The Associated Press and first-team All-Pacific-12 recognition from the coaches and media as a junior in 2015.

DT Mike Daniels, 6th Year, Iowa, D4a-12

Leads Packers defensive linemen with 24.0 sacks since the start of the 2013 regular season.

► Has recorded at least 3.5 sacks in each season since 2013, which is tied for No. 1 in the NFL among defensive tackles (according to pro-footballreference.com).

▶ Led the defensive line in both tackles and sacks in 2014 and 2015.

- Returned a fumble 43 yards for a TD vs. Detroit in Week 14 of 2012, the longest fumble return for a TD by a rookie in franchise history.
- ► Starred as an interior pass rusher at lowa, posting a team-high 24.5 tackles for a loss and 13 sacks from 2010-11.

LOLB Clay Matthews, 9th Year, Southern California, D1b-09

► With 78.5 career sacks, passed Kabeer Gbaja-Biamila (74.5) for the most sacks in Packers history.

▶ Despite injuries forcing him to miss four games and limiting him in six

others, finished No. 3 on the team with five sacks in 2016. ▶ For the first time in his career, recorded at least one sack in each of the

first three regular-season games he played in (2016).

Selected to his sixth Pro Bowl and first as an inside linebacker in 2015

after recording 6.5 sacks (second on the team), 15 QB hits (No. 1 on the team) and a career-high 85 tackles (No. 2 on the team).

With a team-high 11.0 sacks in 2014, is tied for the most 10-plus sack seasons in franchise history (four).

ls the only player in franchise history to score a defensive TD (interception or fumble return) in each of his first three seasons in the NFL (2009-11).

ILB Jake Ryan, 3rd Year, Michigan, D4-15

► Ranks No. 3 on the team with 64 tackles this season.

- Finished No. 2 on the team with 84 tackles during the 2016 regular season.
- ► Started the final five games of the regular season and both playoff contests in 2015.

► Recorded a team-best nine tackles (eight solo) and one fumble recovery in Week 13 (2015) at Detroit in his first pro start.

- ► Served as a team captain for his final two seasons at Michigan and was a three-time winner (2012-14) of the Roger Zatkoff Award, given to the Wolverines top linebacker. He was the only player to win the award (est. 1991) three times.
- ► Startéd 41 of 46 games played in college, appearing at inside linebacker as a senior after spending his first three seasons at outside linebacker and defensive end.

ILB Blake Martinez, 2nd Year, Stanford, D4a-16

► Ranks No. 1 on the Packers with 123 total tackles this season.

► Has registered 10-plus tackles in seven games this season (12 vs. Cincinnati, 13 at Dallas, 14 at Minnesota, 15 vs. New Orleans, 12 vs. Detroit, 17 at Pittsburgh, 10 vs. Tampa bay)

Started nine of 13 games he played in 2016 during the regular season, missing Weeks 12-14 due to injury. Became the first rookie to start on defense for Green Bay in Week 1 since LB Nick Perry in 2012.

► Started all 27 games played in his final two seasons, leading the team in tackles as a junior (102) and senior (141).

ROLB Nick Perry, 6th Year, Southern California, D1-12
▶Leads the team with 7.0 sacks this season. Registered a career-high three sacks against the Chicago Bears in Week 10. It was the first time a Packers player had three-plus sacks in a game since LB A.J. Hawk (three) on Oct. 13, 2013, at Baltimore.

Led the team with a career-high 11.0 sacks in 2016.

▶ Registered mulitple sacks in each of his first five seasons in the NFL and has posted a two-sack game in each of the last four seasons (2013-16).

- Has totaled seven sacks in eight playoff games, including 3.5 in the 2015 postseason, which tied Clay Matthews (2010) for the franchise record in a single posteason.
- ► His seven postseason sacks rank No. 3 in franchise history (since 1982) behind Matthews (11) and Reggie White (eight).

_CB Davon House, 7th Year, New Mexico State, FA-17

▶ Registered the third sack of his career in Week 10 at Chicago. Also recorded a career-high nine tackles (eight solo) for the second straight week (Week 9 vs. Detroit).

▶ Rejoined the Packers after spending the 2015-16 seasons with the Jacksonville Jaguars, starting 19 of 32 games played.
 ▶ In 2015, his first season in Jacksonville, set career highs in starts (15),

tackles (60), solo tackles (49), passes defensed (23, franchise singleseason record) and interceptions (four).

▶ Despite missing three regular-season games with a shoulder injury in 2014, his 11 passes defensed tied for No. 4 on the Packers.

►After seeing action in two games as a rookie (2011), appeared in 25 games for Green Bay between 2012-13, starting five games in each season.

RCB Damarious Randall, 3rd Year, Arizona State, D1-15

- Leads the team and is tied for No. 4 in the NFL with a career-best four interceptions this season.
- ▶ Tied for No. 4 in the NFL with two interceptions returned for touchdowns since 2015.

► Was second on the team with three interceptions in 2016 despite missing six games due to injury.

▶ Played in 15 games with nine starts (six at LCB, two at RCB, one in the slot) in 2015 and tied for the team lead and No. 2 among NFL rookies with three interceptions, including one he returned for a TD. Finished with a team-best 16 passes defensed.

► Named the NFL's Defensive Rookie of the Month for November 2015, joining CB Casey Hayward (October 2012) as the only Green Bay defen-

sive backs to win the award.

Earned first-team All-Pacific-12 honors at safety as a senior in 2014 after he led the Sun Devils in tackles (106) and passes defensed (12) and tied for the team lead with three interceptions.

SS Morgan Burnett, 8th Year, Georgia Tech, D3-10

► With a forced fumble in Week 12 at Pittsburgh, has eight forced fumbles since 2011, tied for the eighth most among NFL safeties over that span (according to STATS).

▶Tied for No. 1 among NFL safeties with a career-best three sacks last season. Finished No. 1 on the team in tackles (92).

►Missed five games due to injury in 2015, but finished No. 4 on the team with 54 solo tackles.

▶Totaled a team-high 125 tackles in 2014, the second most of his career (137 in 2012). Ranked No. 2 on the team with 106 tackles (77 solo) in 2013, despite missing the first three games due to injury. Recovered

three fumbles, including one for a TD, and added nine passes defensed. ▶Participated in all 1,088 plays for Green Bay's defense in 2012, one of only four non-OL in the NFL to appear in 100 percent of his team's snaps.

<u>FS Ha Ha Clinton-Dix, 4th Year, Alabama, D1-14</u>

►Ranks No. 2 on the team with 68 tackles and two INTs this season.

Named to his first career Pro Bowl in 2016. His career-best five interceptions tied for No. 5 in the NFL last season and tied for No. 1 among safeties. It was the most interceptions by a Packers safety in a single season since Charles Woodson (seven) and Charlie Peprah (five) in 2011

▶In 2016, posted a career-high two interceptions in both Week 9 and Week 14, becoming the first Packer to have two two-INT games in a season since Woodson in 2011

▶Led the team in tackles in 2015 with 117 (97 solo) and was tied for

fourth on the team in interceptions (two). ►According to STATS, his three sacks during the 2015 regular season tied for the fifth most in a single regular season by a Packers safety (since 1982) and the most since Mark Roman recorded 3.5 in 2004.

2017 REGULAR-SEASON STATISTICS

	Packers C	pponents
TOTAL FIRST DOWNS	230	252
Rushing	74	70
Passing	133	163
Penalty	23	19
3rd Down: Made/Att	63/155	68/156
3rd Down Pct	40.6	43.6
4th Down: Made/Att	10/16	8/10
4th Down Pct	62.5	80.0
POSSESSION AVG	28:22	31:38
TOTAL NET YARDS	3671	4258
Avg. Per Game	305.9	354.8
Total Plays	730	772
Avg. Per Play	5.0	5.5
NET YARDS RUSHING	1303	1343
Avg. Per Game	108.6	111.9
Total Rushes	289	343
NET YARDS PASSING	2368	2915
Avg. Per Game	197.3	242.9
Sacked/Yards Lost	42/286	29/208
Gross Yards	2654	3123
Att./Completions	399/254	400/274
Completion Pct	63.7	68.5
HAD INTERCEPTED	11	9
PUNTS/AVERAGE	53/44.9	46/42.6
Net Punting Avg	53/42.8	46/39.2
PENALTIES/YARDS	73/594	76/675
FUMBLES/BALL LOST	11/4	18/11
TOUCHDOWNS	32	30
Rushing	12	9
Passing	18	19
Returns	2	2

SCORE BY PERIODS	Q1	Q2	Q3	Q4	ОТ	PTS
PACKERS	61	54	44	90	9	258
OPPONENTS	44	103	42	92	0	281

SCORING	TD	-Ru	-Pa	-Rt	K-PAT	FG	s	PTS
Mason Crosby	0	0	0	0	27/29	13/17	0	66
Davante Adams	7	0	7	0			0	42
Jordy Nelson	6	0	6	0			0	36
Aaron Jones	4	4	0	0			0	24
Ty Montgomery	4	3	1	0			0	24
Jamaal Williams	4	3	1	0			0	24
Randall Cobb	2	0	2	0			0	12
Brett Hundley	2	2	0	0			0	12
Lance Kendricks	1	0	1	0			0	6
Dean Lowry	1	0	0	1			0	6
Damarious Randall	1	0	0	1			0	6
PACKERS	32	12	18	2	27/29	13/17	0	258
OPPONENTS	30	9	19	2	27/29	24/27	0	281
2-Pt Conversions: Packers	s 0-2	, Op	pon	ents	1-1			

SACKS: Nick Perry 7, Clay Matthews 6, Mike Daniels 4, Kenny Clark 2, Josh Jones 2, Dean Lowry 2, Ahmad Brooks 1.5, Kyler Fackrell 1, Davon House 1, Blake Martinez 1, Jake Ryan 1, Joe Thomas 0.5, PACKERS 29, OPPONENTS 42

AR-SEASON STATIST	rics					
: RUSHING		No	Yds	Avg	Long	TD
Aaron Jones		71	390	5.5	46t	4
Jamaal Williams		91	337	3.7	25	3
Ty Montgomery		71	273	3.8	37t	3
Brett Hundley		21	176	8.4	22	2
Aaron Rodgers		18	83	4.6	18	0
Randall Cobb		7	19	2.7	10	0
Trevor Davis		2	13	6.5	9	0
Aaron Ripkowski		5	13	2.6	4	0
Devante Mays		3	-1	-0.3	2	0
PACKERS		289	1303	4.5	46t	12
OPPONENTS		343	1343	3.9	35	9
RECEIVING		No	Yds	Avg	Long	TD
Davante Adams		59	744	12.6	55t	7
Randall Cobb		43	463	10.8	46	2
Jordy Nelson		43	410	9.5	58	6
Martellus Bennett		24	233	9.7	33	0
Ty Montgomery		23	173	7.5	23	1
Jamaal Williams		15	162	10.8	54t	1
Geronimo Allison		11	167	15.2	72	0
Lance Kendricks		11	151	13.7	51	1
Richard Rodgers		8	83	10.4	25	0
Aaron Jones		8	16	2.0	9	0
Aaron Ripkowski		6	35	5.8	12	0
Trevor Davis		2	14	7.0	9	0
Joe Kerridge		1	3	3.0	3	0
PACKERS		254	2654	10.4	72	18
OPPONENTS		274	3123	11.4	63	19
INTERCEPTIONS		No	Yds	Avg	Long	TD
Damarious Randall		4	35	8.8	21t	1
Ha Ha Clinton-Dix		2	3	1.5	3	0
Kentrell Brice		1	11	11.0	11	0
Blake Martinez		i	3	3.0	3	0
Davon House		i	0	0.0	0	0
PACKERS		9	52	5.8	21t	1
OPPONENTS		11	156	14.2	75t	1
DUNTING						
PUNTING No	Yds	Avg			n 20 LG	Blk
Justin Vogel 53	2382	44.9		0	14 62	0
PACKERS 53	2382	44.9		0	14 62	0
OPPONENTS	1958	42.6	39.2	1	27 59	0
PUNT RETURNS	Ret	FC	Yds	Avg	Long	TD
	15	17	136	9.1	33	0
					33	
Trevor Davis					Λ	
Geronimo Allison	1	0	0	0.0	0	0
Geronimo Allison Jermaine Whitehead	1	0 0	0 0	0.0 0.0	0	0
Geronimo Allison Jermaine Whitehead	1 1 17	0 0 17	0 0 136	0.0 0.0 8.0	0 33	0 0 0
Geronimo Allison Jermaine Whitehead	1	0 0	0 0	0.0 0.0	0	0
Geronimo Allison Jermaine Whitehead PACKERS OPPONENTS	1 1 17	0 0 17 20	0 0 136 112	0.0 0.0 8.0 5.1	0 33 28	0 0 0
Geronimo Allison Jermaine Whitehead PACKERS OPPONENTS KICKOFF RETURNS	1 1 17	0 0 17 20	0 136 112 Yds	0.0 0.0 8.0 5.1	0 33 28 Long	0 0 0 0
Geronimo Allison Jermaine Whitehead PACKERS OPPONENTS KICKOFF RETURNS Trevor Davis	1 1 17 22	0 0 17 20 No 22	0 136 112 Yds 526	0.0 0.0 8.0 5.1 Avg 23.9	0 33 28 Long 34	0 0 0 0 TD
Geronimo Allison Jermaine Whitehead PACKERS OPPONENTS KICKOFF RETURNS Trevor Davis Jeff Janis	1 1 17 22	0 0 17 20 No 22 2	0 0 136 112 Yds 526 28	0.0 0.0 8.0 5.1 Avg 23.9 14.0	0 33 28 Long 34 17	0 0 0 0 TD 0
Geronimo Allison Jermaine Whitehead PACKERS OPPONENTS KICKOFF RETURNS Trevor Davis Jeff Janis PACKERS	1 1 17 22	0 0 17 20 No 22 2 2	0 0 136 112 Yds 526 28 554	0.0 0.0 8.0 5.1 Avg 23.9 14.0 23.1	0 33 28 Long 34 17 34	0 0 0 0 TD 0 0
Geronimo Allison Jermaine Whitehead PACKERS OPPONENTS KICKOFF RETURNS Trevor Davis Jeff Janis	1 1 17 22	0 0 17 20 No 22 2	0 0 136 112 Yds 526 28	0.0 0.0 8.0 5.1 Avg 23.9 14.0	0 33 28 Long 34 17	0 0 0 0 TD 0
Geronimo Allison Jermaine Whitehead PACKERS OPPONENTS KICKOFF RETURNS Trevor Davis Jeff Janis PACKERS	1 1 17 22	0 0 17 20 No 22 2 2	0 0 136 112 Yds 526 28 554	0.0 0.0 8.0 5.1 Avg 23.9 14.0 23.1	0 33 28 Long 34 17 34	0 0 0 0 TD 0 0
Geronimo Allison Jermaine Whitehead PACKERS OPPONENTS KICKOFF RETURNS Trevor Davis Jeff Janis PACKERS OPPONENTS	1 1 17 22	0 0 17 20 No 22 2 2	0 0 136 112 Yds 526 28 554 548	0.0 0.0 8.0 5.1 Avg 23.9 14.0 23.1	0 33 28 Long 34 17 34	0 0 0 0 TD 0 0
Geronimo Allison Jermaine Whitehead PACKERS OPPONENTS KICKOFF RETURNS Trevor Davis Jeff Janis PACKERS	1 1 17 22	0 0 17 20 No 22 2 2 24 23	0 0 136 112 Yds 526 28 554 548	0.0 0.0 8.0 5.1 Avg 23.9 14.0 23.1 23.8	0 33 28 Long 34 17 34 43	0 0 0 0 TD 0 0
Geronimo Allison Jermaine Whitehead PACKERS OPPONENTS KICKOFF RETURNS Trevor Davis Jeff Janis PACKERS OPPONENTS FIELD GOALS	1 1 17 22	0 0 17 20 No 22 2 2 24 23	0 0 136 112 Yds 526 28 554 548	0.0 0.0 8.0 5.1 Avg 23.9 14.0 23.1 23.8	0 33 28 Long 34 17 34 43	0 0 0 0 TD 0 0 0
Geronimo Allison Jermaine Whitehead PACKERS OPPONENTS KICKOFF RETURNS Trevor Davis Jeff Janis PACKERS OPPONENTS FIELD GOALS Mason Crosby.	1 1 17 22 1-19 0/0	0 0 17 20 No 22 2 24 23 20-2	0 0 136 112 Yds 526 28 554 548	0.0 0.0 8.0 5.1 Avg 23.9 14.0 23.1 23.8	0 33 28 Long 34 17 34 43	0 0 0 0 0 7D 0 0 0 0 0

Crosby: (40G) (28G) (28G, 27G) () (22G) (26G) (59N, 46G) (38B, 35G) (40G, 24G, 50G, 35N)

(1) (57N) (37G, 22G) (2) Opponents: (33G, 21G, 41G) (51G, 53G) (48N, 46G) (47N) (43G) (36G, 34G, 53G) (28G, 44G) (55N, 44G, 19G, 31G) (45G, 44G, 49G) (32G, 39G, 23G) (53G) (36G, 30G)

PASSING	Att	Cmp	Yds	Cmp%	Yds/Att	TD	TD%	Int	Int%	Long	Sack/Lost	Rating
Brett Hundley	206	126	1269	61.2	6.16	5	2.4	8	3.9	55t	23/144	70.6
Aaron Rodgers	193	128	1385	66.3	7.18	13	6.7	3	1.6	72	19/142	103.2
PACKERS	399	254	2654	63.7	6.65	18	4.5	11	2.8	72	42/286	86.4
OPPONENTS	400	274	3123	68.5	7 81	19	4.8	9	2.3	63	29/208	98.2



2017 REGULAR-SEASON DEFENSIVE STATISTICS

Official totals – based on coaches' film review, through Week 13 vs. Tampa Bay

Player	Total Tackles	Solo	Acot	Sacks/ Yards	Int/ Yards	Fum Rec	For Fum	Pass
Player			Asst				<u>rum</u>	<u>Def</u>
Blake Martinez		84	39	1.0/8.0	1/3	2	I	8
Ha Ha Clinton-Dix		54	14	0.0/0.0	2/3	0	0	
Jake Ryan		49	15	1.0/1.0	0/0		1	
Josh Jones		52	5_	2.0/14.0	0/0	0	0	2
Mike Daniels		34	22	4.0/32.0	0/0	0	1	0
Kenny Clark	. 56	24	32	2.0/11.0	0/0	0	2	1
Damarious Randall		42	10	0.0/0.0	4/35	1_	0	10
Morgan Burnett	. 48	40	8	0.0/0.0	0/0	0	1	6
Davon House	. 45	38	7	1.0/8.0	1/0	0	0	7
Nick Perry	. 44	28	16	7.0/43.0	0/0	1	1	1
Clay Matthews		28	13	6.0/46.5	0/0	1	1	2
Kevin King	. 31	23	8	0.0/0.0	0/0	0	0	8
Quinton Dial	. 29	14	15	0.0/0.0	0/0	0	0	1
Josh Hawkins		22	4	0.0/0.0	0/0	0	1	6
Kentrell Brice		21	3	0.0/0.0	1/11	0	0	4
Kyler Fackrell		16	8	1.0/8.0	0/0	1	0	0
Dean Lowry	. 23	14	9	2.0/21.0	0/0	1	0	1
Quinten Rollins	. 18	13	5	0.0/0.0	0/0	1	0	2
Marwin Evans		12	1	0.0/0.0	0/0	0	1	1
Ahmad Brooks	. 9	7	2	1.5/10.0	0/0	0	0	2
Vince Biegel		4	4	0.0/0.0	0/0	0	0	0
Lenzy Pipkins	. 8	4	4	0.0/0.0	0/0	0	0	0
Chris Odom		3	5	0.0/0.0	0/0	0	0	0
Jermaine Whitehead	. 4	2	2	0.0/0.0	0/0	0	0	0
Ricky Jean Francois	. 3	1	2	0.0/0.0	0/0	0	0	0
Montravius Adams		0	3	0.0/0.0	0/0	0	0	0
Joe Thomas		3	0	0.5/5.5	0/0	0	0	1
Totals	000	632	256	29.0/208.0	9/52	9	10	71

DEFENSIVE SCORING

		Int	Fum	
<u>Player</u>	TD	Ret	Ret	<u>Safeties</u>
Dean Lowry	1	0	1	0
Damarious Randall		1	0	0
Totals	2	1	1	0

Defensive touchdowns (2):

Randall — 21-yard INT return at Dallas (10/8) Lowry — 62-yard fumble return vs. Tampa Bay (12/3)

MISCELLANEOUS

<u>Player</u>	Tackles
Geronimo Allison	. 2
Jahri Evans	
Randall Cobb	. 1
Lance Kendricks	. 1
Corey Linsley	. 1
Jordy Nelson	
Totals	
Player	FR

<u>Player</u>	FR
Jahri Evans	1
Brett Hundley	
Justin McCray	
Aaron Rodgers	
Jason Spriggs	
Totals	5

SPECIAL TEAMS

<u>Player</u>	TT	FR	FF
Marwin Evans	10	0	0
Jeff Janis	5	0	0
Josh Jones		0	0
Aaron Ripkowski	4	0	0
Jermaine Whitehead		0	0
Vince Biegel	3	0	0
Trevor Davis	3	0	0
Lance Kendricks	3	0	0
Quinten Rollins		1_	0
Kentrell Brice	2	0	0
Kyler Fackrell		0	0
Blake Martinez	2	0	0
<u>Jamaal Williams</u>	2	0	0
Geronimo Allison	1	0	0
Mason Crosby	1	0	0
Derek Hart	1	0	0
Aaron Jones	1	0	0
Kevin King	1	0	0
Lenzy Pipkins	1	0	0
Jake Ryan	1	0	0
<u>Joe Thomas</u>	1_	0	0
Justin Vogel	1	0	0
Totals		1	0

BLOCKED KICKS

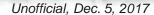
Player	PAT	FG	<u>P</u>
Kenny Clark	1	0	0
Totals	1	0	0



	A STATE OF THE PERSON NAMED AND POST OF THE PERSON NAMED AND PARTY.				HER WAS	NFL	Sand Section of Section Sectio	Secretary de Breil
No 17	ALPHABETICAL ROSTER.		Ht C 1	Wt	Birthdate	Exp	College Creans Ctate	High School Hometown
<u>17</u> 90	Adams, Davante		6-1 6-4	215 304	12/24/92 7/24/95	4 R	Fresno State Auburn	<u>Palo Alto, Calif.</u> Vienna. Ga.
<u>90</u> 81	Allison, Geronimo		6-3	202	1/18/94	2	Illinois	Riverview, Fla.
69	Bakhtiari, David		6-4	310	9/30/91	5	Colorado	San Mateo, Calif.
45	Biegel, Vince.		6-3	246	7/2/93	R	Wisconsin	Wisconsin Rapids, Wis.
55	Brooks. Ahmad		6-3	259	3/14/84	11	Virginia	Fairfax, Va.
44	Brown, Donatello		6-0	190	5/15/91	R	Valdosta State	Kennesaw, Ga.
42	Burnett, Morgan		6-1	209	1/13/89	8	Georgia Tech	College Park, Ga.
6	Callahan, Joe		6-1	216	6/4/93	2	Wesley	Absecon, N.J.
97	Clark, Kenny		6-3	314	10/4/95	2	UCLA	Rialto, Calif.
89	Clark, Michael	WR	6-6	217	10/26/95	R	Marshall	St. Petersburg, Fla.
21	Clinton-Dix, Ha Ha	S	6-1	208	12/21/92	4	Alabama	Orlando, Fla.
18	Cobb, Randall	WR	5-10	192	8/22/90	7	Kentucky	Alcoa, Tenn.
2	Crosby, Mason	K	6-1	207	9/3/84	11	Colorado	Georgetown, Texas
76	Daniels, Mike	DT	6-0	310	5/5/89	6	Iowa	Blackwood, N.J.
11	Davis, Trevor	WR	6-1	188	7/4/93	2	California	Martinez, Calif.
91	Dial, Quinton	DT	6-5	318	6/21/90	5	Alabama	Pinson, Ala.
73	Evans, Jahri	G	6-4	318	8/22/83	12	Bloomsburg	Philadelphia, Pa.
25	Evans, Marwin	S	5-11	211	4/10/93	2	Utah State	Oak Creek, Wis.
51	Fackrell, Kyler	LB	6-5	245	11/25/91	2	Utah State	Mesa, Ariz.
61	Goode, Brett	LS	6-1	255	11/2/84	10	Arkansas	Fort Smith, Ark.
28	Hawkins, Josh	CB	5-10	189	1/23/93	2	East Carolina	Kernersville, N.C.
31	House, Davon		6-0	195	7/10/89	7	New Mexico State	Palmdale, Calif.
7	Hundley, Brett		6-3	226	6/15/93	3	UCLA	Chandler, Ariz.
83	Janis, Jeff		6-3	219	6/24/91	4	Saginaw Valley State	Tawas City, Mich.
74	John, Ulrick	Ī	6-6	309	5/20/92	4	Georgia State	Hinesville, Ga.
33	Jones, Aaron	RB	5-9	208	12/2/94	R	Texas-El Paso	El Paso, Texas
27	Jones, Josh	S	6-2	220	9/20/94	R	North Carolina State	Walled Lake, Mich.
84	Kendricks, Lance		6-3	250	1/30/88	7	Wisconsin	Milwaukee, Wis.
40	Kerridge, Joe	FB	6-0	245	9/17/92	2	Michigan	Traverse City, Mich.
20	King, Kevin		6-3	200	5/5/95	R	Washington	Oakland, Calif.
63	Linsley, Corey	C	6-3	301	7/27/91	4	Ohio State	Boardman, Ohio
94	Lowry, Dean		6-6	296	6/9/94	2	Northwestern	Rockford, III.
50	Martinez, Blak <mark>e.</mark>		6-2	237	1/9/94	2	Stanford	Oro Valley, Ariz.
52	Matthews, Cla <mark>y.</mark>	LB	6-3	255	5/14/86	9	Southern California	Ag <mark>ou</mark> ra Hills, Calif.
32	Mays, Devant <mark>e .</mark>		5-10	230	5/26/94	R	Utah State	<u>Livingston, Texas</u>
64	McCray, Justi <mark>n</mark>		6-3	317	5/31/92	1	Central Florida	Miami, Fla.
87	Nelson, Jordy	WR	6-3	217	5/31/85	10	Kansas State	Riley, Kan.
98	Odom, Chris	LB	6-4	262	9/16/94	R	Arkansas State	Arlington, Texas
77	Pankey, Adam	G/T	6-5	313	2/2/94	R	West Virginia	Hamilton, Ohio
62	Patrick, Lucas	G	6-3	313	7/30/93	1	Duke	Brentwood, Tenn.
53	Perry, Nick		6-3	265	4/12/90	6	Southern California	Detroit, Mich.
41	Pipkins, Lenzy	CB	6-0	196	11/7/93	R	Oklahoma State	Mansfield, Texas
23	Randall, Damarious		5-11	196	8/29/92	3	Arizona State	Pensacola, Fla.
22	Ripkowski, Aaron		6-1	246	12/20/92	3	Oklahoma	Dayton, Texas
82	Rodgers, Richard		6-4	257	1/22/92	4	California	Shrewsbury, Mass.
47	Ryan, Jake		6-2	240	2/27/92	3	Michigan	Cleveland, Ohio
78	Spriggs, Jason	I	6-6	301	5/17/94	2	Indiana	Elkhart, Ind.
65	Taylor, Lane		6-3	324	11/22/89	5	Oklahoma State	Arlington, Texas
48	Thomas, Joe		6-1	227	5/6/91	3	South Carolina State	Blackville, S.C.
8	Vogel, Justin		6-4	219	10/14/93	R	Miami	Tampa, Fla.
35	Whitehead, Jermaine		5-11	195	3/12/93	1	Auburn	Greenwood, Miss.
30	Williams, Jamaal	RB	6-0	213	4/3/95	R	Brigham Young	Fontana, Calif.
	105 001145							
	ICE SQUAD	0	0.0	004	7/00/04		Could Florida	Dal. 0 ' 0
79	Amichia, Kofi		6-3	304	7/29/94	R	South Florida	Powder Springs, Ga.
86	Byrd, Emanuel		6-2	240	12/9/94	R	Marshall Virginia Took	Albany, Ga.
9	Evans, Jerod		6-3	232	1/16/94	R	Virginia Tech	Dallas, Texas
93	Gilbert, Reggie		6-3	261	4/1/93	1	Arizona Rowling Croop State	Laveen, Ariz.
71	Lunsford, Izaah		6-3	310	10/21/93	<u>R</u>	Bowling Green State	Continuati, Ohio
13	McCaffrey, Max		6-0	200	5/17/94	1	Duke Couthern Uteh	Castle Rock, Colo.
46	Pringle, Raysean		6-0	191	8/31/93	R	Southern Utah	Haywayrd, Calif.
56 10	Thomas, Ahmad		6-0 6-1	220 220	12/15/94 11/18/94	R R	Oklahoma Purdue	<u>Miami, Fla.</u> Atlanta, Ga.
10	Yancey, DeAngelo	vvr1	U-1	220	11/10/94	n n	ruiuut	Aliania, Ga.
RESEP	VE/INJURED							
29	Brice, Kentrell	ç	5-11	200	8/11/94	2	Louisiana Tech	Ruston, La.
<u> </u>	Bulaga, Bryan		6-5	314	3/21/89	8	lowa	Woodstock, III.
88	Montgomery, Ty		6-0	216	1/22/93	3	Stanford	Dallas, Texas
68	Murphy, Kyle		6-6	305	12/11/93	2	Stanford	San Clemente, Calif.
 59	Pepper, Taybor.		6-4	245	5/28/94	R	Michigan State	Saline, Mich.
12	Rodgers, Aaron		6-2	225	12/2/83	13	California	Chico, Calif.
24	Rollins, Quinten		5-11	195	7/15/92	3	Miami (Ohio)	Wilmington, Ohio
10	Schum, Jacob		5-10	211	1/21/89	2	Buffalo	Hamburg, N.Y.
57	Talley, David		6-1	236	11/9/94	R	Grand Valley State	Orchard Lake, Mich.
26	Waters, Herb		6-0	188	11/10/92	n	Miami	Homestead, Fla.
			0 0	100	11/10/32	- '	manii	
RESER	VE/PHYSICALLY UNABLE TO PERF	ORM						
39	Goodson, Demetri		5-11	197	6/11/89	4	Baylor	Spring, Texas
	acousti, pointer		V 11	101		7	Dayioi	Opting, roxas



	明日		-40 0		600	- 0	OFFICIAL.	PROGRAM AND PURLICATION, ACME	
No	NUMERICAL ROSTER	Pos	Ht	Wt	Age	NFL Exp	College	How Acquired	Reg. season GP/GS/DNP/IA
2	Mason Crosby		6-1	207	33	11	Colorado	D6c-07	12/0/0/0
6	Joe Callahan	QB	6-1	216	24	2	Wesley	FA-17	0/0/6/0
7	Brett Hundley		6-3	226	24	3	UCLA	D5-15	8/6/4/0
8	Justin Vogel	P	6-4	219	24	R	Miami	FA-17	12/0/0/0
11	Trevor Davis	WR	6-1	188	24	2	California	D5-16	12/0/0/0
17	Davante Adams		6-1	215	24	4	Fresno State	D2-14	12/12/0/0
18	Randall Cobb		5-10	192	27	7	Kentucky	D2-11	11/11/0/1
20	Kevin King		6-3	200	22	R	Washington	D2a-17	9/5/0/3
21	Ha Ha Clinton-Dix		6-1	208	24	4	Alabama	D1-14	12/12/0/0
22	Aaron Ripkowski		6-1	246	24	3	Oklahoma	D6a-15	12/1/0/0
23	Damarious Randall		5-11	196	25	3	Arizona State	D1-15	12/10/0/0
25	Marwin Evans		5-11	211	24	2	Utah State	FA-16	12/1/0/0
27	Josh Jones		6-2	220	23	R	North Carolina State	D2b-17	12/4/0/0
28	Josh Hawkins		5-10	189	24	2	East Carolina	FA-16	11/2/0/1
30	Jamaal Williams		6-0	213	22	R	Brigham Young	D4b-17	12/3/0/0
31	Davon House		6-0	195	28	7	New Mexico State	FA-17	9/9/0/3
32	Devante Mays		5-10	230	23	R	Utah State	D7a-17	4/0/4/4
33	Aaron Jones		5-9	208	23	R	Texas-El Paso	D5b-17	9/4/0/3
35	Jermaine Whitehead		5-11	195	24	1	Auburn	FA-16	6/0/0/0
40	Joe Kerridge		6-0	245	25	2	Michigan	FA-17	3/0/0/0
41	Lenzy Pipkins		6-0	196	24	R	Oklahoma State	FA-17	8/0/0/4
42	Morgan Burnett		6-1	209	28	8	Georgia Tech	D3-10	8/8/0/4
44	Donatello Brown		6-0	190	26	R	Valdosta State	FA-17	0/0/1/4
45	Vince Biegel		6-3	246	24	R	Wisconsin	D4a-17	5/0/0/0
47	Jake Ryan		6-2	240	25	3	Michigan South Carolina State	D4-15	11/9/0/1
48	Joe Thomas		6-1	227	26	3	South Carolina State	FA-15 (PS-Dal.)	8/0/0/4
<u>50</u>	Blake Martinez		6-2 6-5	237	23	2	Stanford Utah State	D4a-16	12/12/0/0
<u>51</u> 52	Kyler Fackrell		6-3	245 255	26 31	9	Utah State Southern California	D3-16 D1b-09	12/1/0/0 11/11/0/1
53	Nick Perry		6-3	265	27	<u>9</u> 6	Southern California	D1-12	11/11/0/1
55	Ahmad Brooks	LD	6-3	259	33	11	Virginia	FA-17	8/2/0/4
61	Brett Goode	I C	6-1	255	33	10	Arkansas	FA-17	6/0/0/0
62	Lucas Patrick	L3	6-3	313	24	1	Duke	FA-16	9/1/0/3
63	Corey Linsley		6-3	301	26	4	Ohio State	D5a-14	12/12/0/0
64	Justin McCray		6-3	317	25	1	Central Florida	FA-17	10/6/2/0
65	Lane Taylor.	G	6-3	324	28	5	Oklahoma State	FA-13	11/11/0/1
69	David Bakhtia <mark>ri</mark>		6-4	310	26	<u>5</u>	Colorado	D4a-13	8/8/0/4
73	Jahri Evans		6-4	318	34	12	Bloomsburg	UFA (NO)-17	12/12/0/0
74	Ulrick John		6-6	309	25	4	Georgia State	FA-17 (PS-Ari.)	4/0/4/1
76	Mike Daniels		6-0	310	28	6	lowa	D4a-12	10/10/0/2
77	Adam Pankey		6-5	313	23	R	West Virginia	FA-17	0/0/5/6
78	Jason Spriggs		6-6	301	23	2	Indiana	D2-16	4/2/0/1
81	Geronimo Allison		6-3	202	23	2	Illinois	FA-16	11/0/0/0
82	Richard Rodgers		6-4	257	25	4	California	D3b-14	12/0/0/0
83	Jeff Janis		6-3	219	26	4	Saginaw Valley State	D7-14	12/0/0/0
84	Lance Kendricks		6-3	250	29	7	Wisconsin	FA-17	12/4/0/0
87	Jordy Nelson		6-3	217	32	10	Kansas State	D2a-08	12/12/0/0
89	Michael Clark		6-6	217	22	R	Marshall	FA-17	0/0/0/1
90	Montravius Adams	DT	6-4	304	22	R	Auburn	D3-17	4/0/0/8
91	Quinton Dial		6-5	318	27	5	Alabama	FA-17	9/2/0/3
94	Dean Lowry		6-6	296	23	2	Northwestern	D4b-16	12/10/0/0
97	Kenny Clark	DT	6-3	314	22	2	UCLA	D1-16	11/11/0/1
98	Chris Odom	LB	6-4	262	23	R	Arkansas State	W-17 (Atl.)	6/0/2/4
	ICE SQUAD								
9	Jerod Evans	QB	6-3	232	23	R	Virginia Tech	FA-17	0/0/0/0
10	DeAngelo Yancey	WR	6-1	220	23	R	Purdue	FA-17	0/0/0/0
13	Max McCaffrey		6-2	200	23	1	Duke	FA-17	0/0/0/0
46	Raysean Pringle		6-0	191	24	R	Southern Utah	FA-17	0/0/0/0
56	Ahmad Thomas		6-0	220	22	R	Oklahoma	FA-17	0/0/0/0
71	Izaah Lunsford		6-3	310	24	R	Bowling Green State	FA-17	0/0/0/0
79	Kofi Amichia		6-3	304	23	R	South Florida	FA-17	0/0/0/0
86	Emanuel Byrd		6-2	240	23	R	Marshall	FA-17	0/0/0/0
93	Reggie Gilbert	LB	6-3	261	24	1	Arizona	FA-17	0/0/0/0
	<u>E/INJURED</u>	=				-	D "	14/ 10 /= :	<u> </u>
10	Jacob Schum	P	5-10	211	28	2	Buffalo	W-16 (T.B.)	0/0/0/0
12	Aaron Rodgers		6-2	225	34	13	California	D1-05	6/6/0/0
24	Quinten Rollins		5-11	195	25	3	Miami (Ohio)	D2-15	6/1/0/0
26	Herb Waters		6-0	188	25	1	Miami	FA-16	0/0/0/0
<u>29</u>	Kentrell Brice		5-11	200	23	2	Louisiana Tech	FA-16	6/3/0/1
57	David Talley		6-1	236	22	R	Grand Valley State	FA-17	0/0/0/0
59	Taybor Pepper		6-4	245	23	R	Michigan State	FA-17	4/0/0/0
<u>68</u>	Kyle Murphy		6-6	305	23	2	Stanford	D6-16	3/3/0/0
<u>75</u> 88	Bryan Bulaga		6-5 6-0	314	28 24	<u>8</u> 3	lowa Stanford	D1-10 D3-15	5/5/0/4 8/5/0/3
00	Ty Montgomery	nb	0-0	216	24	ა	Stanford	טו-נט	8/5/0/3
DECEDIA	E/PHYSICALLY UNABLE TO PERFO	DМ							
			E 11	107	00	4	Paylor	DG 14	0/0/0/0
39	Demetri Goodson	CB	5-11	197	28	4	Baylor	D6-14	0/0/0/0



N. Carlot	SECTION MANAGEMENT		10 a 10 a
9		ODE CHEE	
CALL		OPE SHEE	
	OFFICIAL PROGRAM AND	PERLICATION, ACME-PACKERS FOOTBALL TEX	
STANIST AND	Spirit Control	A STATE OF THE PARTY OF THE PAR	

				OFFENSE		
WR:	87	Jordy Nelson	17	Davante Adams	83	Jeff Janis
LT:	69	David Bakhtiari	74	Ulrick John	<u>77</u>	Adam Pankey
LG:	65	Lane Taylor	62	Lucas Patrick		
C:	63	Corey Linsley	64	Justin McCray	62	Lucas Patrick
RG:	73	Jahri Evans	64	Justin McCray		
RT:	78	Jason Spriggs	74	Ulrick John	<u>77</u>	Adam Pankey
TE:	84	Lance Kendricks	82	Richard Rodgers		
WR:	18	Randall Cobb	81	Geronimo Allison	11	Trevor Davis
					<u>89</u>	Michael Clark
QB:	7	Brett Hundley	6	Joe Callahan		
RB:	<u>33</u>	<u>Aaron Jones</u>	<u>30</u>	Jamaal Williams	<u>32</u>	<u>Devante Mays</u>
FB:	22	Aaron Ripkowski	40	Joe Kerridge		
				DEFENSE		
DE:	94	Dean Lowry	91	Quinton Dial		
NT:	97	Kenny Clark	91	Quinton Dial		
DT:	76	Mike Daniels	<u>90</u>	Montravius Adams		
LOLB:	52	Clay Matthews	55	Ahmad Brooks	<u>45</u>	Vince Biegel
ILB:	47	Jake Ryan	48	Joe Thomas		
ILB:	50	Blake Martinez	48	Joe Thomas		
ROLB:	53	Nick Perry	51	Kyler Fackrell	<u>98</u>	Chris Odom
LCB:	31	Davon House	28	Josh Hawkins	<u>41</u>	Lenzy Pipkins
RCB:	23	Damarious Randall	<u>20</u>	<u>Kevin King</u>	<u>44</u>	<u>Donatello Brown</u>
SS:	42	Morgan Burnett	<u>27</u>	<u>Josh Jones</u>		
FS:	21	Ha Ha Clinton-Dix	25	Marwin Evans	35	Jermaine Whitehead
			S	PECIAL TEAMS		
K:	2	Mason Crosby				
P:	<u>8</u>	Justin Vogel				
H:	<u>8</u>	Justin Vogel	18	Randall Cobb		
PR:	11	Trevor Davis	18	Randall Cobb		
KR:	11	Trevor Davis	83	Jeff Janis	<u>33</u>	<u>Aaron Jones</u>
LS:	61	Brett Goode				

OFFENSE

Rookies are underlined

COACH LOCATIONS

- ► Coaches' Box: Edgar Bennett (offensive coordinator), Jeff Blasko (assistant offensive line), Dom Capers (defensive coordinator), Scott McCurley (assistant linebackers), Tim McGarigle (defensive quality control), Omar Young (coaching administrator).
- ➤ Sideline: Brian Angelichio (tight ends), James Campen (offensive line), Luke Getsy (wide receivers), Jerry Montgomery (defensive front assistant), Winston Moss (associate head coach/linebackers), Darren Perry (secondary safeties), David Raih (offensive perimeter), Jason Simmons (assistant special teams), Ben Sirmans (running backs), Mike Trgovac (defensive line), Alex Van Pelt (quarterbacks), Joe Whitt Jr. (secondary cornerbacks), Ron Zook (special teams coordinator).

ROSTER BY POSITION

QUARTERBACK (2)

Joe Callahan **Brett Hundley**

FULLBACK (2)

Aaron Ripkowski Joe Kerridge

RUNNING BACK (3)

Aaron Jones Devante Mays Jamaal Williams

WIDE RECEIVER (7)

Davante Adams Geronimo Allison Michael Clark Randall Cobb Trevor Davis Jeff Janis Jordy Nelson

TIGHT END (2)

Lance Kendricks Richard Rodgers

OFFENSIVE LINE (9)

David Bakhtiari Jahri Fyans Ulrick John Corey Linsley Justin McCray Adam Pankey Lucas Patrick Jason Spriggs Lane Taylor

DEFENSIVE LINE (5)

Montravius Adams Kenny Clark Mike Daniels Quinton Dial Dean Lowry

Rookies are underlined

LINEBACKER (9)

Vince Biegel Ahmad Brooks Kvler Fackrell Blake Martinez Clay Matthews Chris Odom Nick Perry Jake Ryan Joe Thomas

CORNERBACK (6)

Donatello Brown Josh Hawkins Davon House Kevin King **Lenzy Pipkins** Damarious Randall

SAFETY (5)

Morgan Burnett Ha Ha Clinton-Dix Marwin Evans Josh Jones Jermaine Whitehead

SPECIALIST (3)

Mason Crosby **Brett Goode** Justin Vogel

PRONUNCIATION GUIDE **PLAYERS** Montravius Adamsmon-TRAY-vee-us Kofi Amichia......KOE-fee uh-MEE-chee-uh

David Bakhtiari bock-tee-R-ee Kentrell Briceken-TRELL Ahmad Brooksuh-MAHD Bryan Bulaga buh-LAH-guh Jahri Evans jah-REE

Jerod Evans juh-ROD Kyler FackrellFACK-rull

Joe Kerridge......KAIR-idge Izaah Lunsfordi-ZAY-uh Taybor PepperTAY-burr Damarious Randallduh-MAIR-ee-us **COACHES**

Brian Angelichio.....an-juh-LEEK-o James CampenKAMP-en Mark Lovatluh-VOTT Tim McGarigle.....mac-GARGLE David Raih RYE Mike Trgovac..... TER-guh-vac



HOW THE PACKERS WERE BUILT

Year	Record	Draft (30)	Waivers (1)	Free Agents (22)
2007	13-3	K Mason Crosby D6c		
2008	6-10	WR Jordy Nelson D2a		LS Brett Goode
2009	11-5	LB Clay Matthews D1b		
2010	10-6	S Morgan Burnett D3		
2011	15-1	WR Randall Cobb D2		
2012	11-5	LB Nick Perry D1		
		DT Mike Daniels D4a		
2013	8-7-1	T David Bakhtiari D4a		G Lane Taylor
2014	12-4	S Ha Ha Clinton-Dix D1		
		WR Davante Adams D2		
		TE Richard Rodgers D3b		
		C Corey Linsley D5a		
		WR Jeff Janis D7		
2015	10-6	CB Damarious Randall D1		LB Joe Thomas (PS-Dal.)
		LB Jake Ryan D4		
		QB Brett Hundley D5		
		FB Aaron Ripkowski D6a		
2016	10-6	DT Kenny Clark D1		WR Geronimo Allison
		T Jason Spriggs D2		QB Joe Callahan
		LB Kyler Fackrell D3		S Marwin Evans
		LB Blake Martinez D4a		CB Josh Hawkins
		DE Dean Lowry D4b		FB Joe Kerridge
		WR Trevor Davis D5		G Lucas Patrick
				S Jermaine Whitehead
2017	6-6	CB Kevin King D2a	LB Chris Odom (ATL)	LB Ahmad Brooks
		S Josh Jones D2b		CB Donatello Brown
		DT Montravius Adams D3		WR Michael Clark
		LB Vince Biegel D4a		DT Quinton Dial
		RB Jamaal Williams D4b		G Jahri Evans (UFA-NO)
		RB Aaron Jones D5b		CB Davon House (D4-11)
		RB Devante Mays D7a		T Ulrick John (PS-Ari.)
				TE Lance Kendricks
				G Justin McCray
				G/T Adam Pankey
				CB Lenzy Pipkins
				P Justin Vogel

THE DOPE SHEET OF THE OFFICIAL AND PRINCES PROVIDED A TEAM.

MEDIA INFORMATION & POLICIES

MIKE McCARTHY PRESS CONFERENCES

During the regular season (for a Sunday game), the head coach will be available in the Media Auditorium on Monday, Wednesday, Thursday and Friday. One-on-one interviews with McCarthy should be arranged through Jason Wahlers.

PLAYER INTERVIEWS

The team's locker room will generally be open Monday, Wednesday, Thursday, Friday and following games.

- ► At the conclusion of all games, the locker room will be opened following the NFL's standard "cooling-off period."
- ►All interviews with players on the practice squad or injured reserve need to be requested and approved through the P.R. department.
- ► Any requests to interview players other than at the aforementioned times should be directed to a member of the Packers' P.R. department.

ASSISTANT COACH AVAILABILITY

All by request only, through the P.R. department

- ► Coordinators Edgar Bennett (offense), Dom Capers (defense) and Ron Zook (special teams) will continue to serve as primary spokesmen in their respective areas.
- ▶ During the regular season, assistants generally will be available on Thursdays at the podium in the Media Auditorium with offense and defense rotating every other week. During a week when offensive coaches are available, Capers will also be available on Thursday to represent the defense. When defensive coaches are available, Bennett will also be available on Thursday to represent the offense. On Mondays, the coordinators will be available at the podium in the Media Auditorium.
- Following games, Head Coach Mike McCarthy will be the only coach available to the media.
- ► However, position coaches are available for questions on specific players and the position group only. Broader interview topics need to be directed to the respective coordinators.
- ► No assistant coach should be contacted directly by telephone (at his desk, home or on his cell phone), or by email. All interviews must be arranged through the P.R. department.
- ► Sarah Quick (920-569-7213) serves as the primary contact for assistant coaches. In her absence, feel free to contact another member of the P.R. staff.

PRACTICE ACCESS, PHOTOGRAPHY AND SOCIAL-MEDIA GUIDELINES

▶ During the regular season, practices will be open to state media who regularly cover the team for designated periods during the first half of each session, similar to previous seasons. Also as in

- prior years, photo opportunities will be limited to the beginning portions of practice.
- ►The team reserves the right to limit photography to certain periods for competitive reasons. This restriction applies to both training-camp and regular-season practices.
- ▶ During practice periods in which B-roll and still photography are NOT permitted, the media may not utilize camera phones either. The P.R. staff will alert the media of the permissible "shooting" periods before and during each practice.
- ▶ Video of practice, press conferences or locker-room interviews by an individual or media outlet may not be posted at any time on social-media sites or live-broadcasting applications (this includes applications such as Facebook, Twitter, Vine, Instagram, Snapchat, Ustream, Periscope and Meerkat, etc).
- ► No still photography is permitted in the locker room at any time. Signs, notes and other personal items or information posted in and around the locker room at player lockers are not to be photographed or captured on video.

ONLINE-CONTENT POLICY

- ▶ According to the 2017 NFL non-game online content policy, accredited organizations may distribute online non-game audio and video content, including interviews, press conferences and team practices at NFL venues, acquired as a result of credentialed access ("Game Information") to games or club/league facilities provided that such distribution: is 90 seconds maximum per day (180 seconds in two-team markets − 90 seconds per team); may not be "archived" (i.e., made available for on-demand public access) for more than 24 hours; appears in an editorial context only (no sponsorship, merchandising or advertising integrated with or around the content); is not posted live; and is accompanied by links back to NFL.com and to the club website.
- ►The 90-second limit does not include video/audio material that is composed entirely of a credentialed media employee providing commentary or analysis ("talking head" reporting), including pregame or postgame stand-up material shot on the field or other facility location.
- While a game is in progress, any forms of accounts of the game must be sufficiently time-delayed and limited in amount (e.g., score updates with detail given only in quarterly game updates, fewer than 10 photographs during the game) so that the accredited organization's game coverage cannot be used as a substitute for, or otherwise approximate, authorized play-by-play accounts.
- ▶The Packers have their own social-media and online-content policies for practice reporting, which will be communicated by the P.R. staff for both training camp and the regular season. Members of the media are encouraged to contact the public relations staff with any questions.

THE DOPE SHEET OFFICERAL PROGRAM, AND BURGLICATION. AND BURGLICATION. AND BURGLICATION. AND BURGLICATION.

MEDIA INFORMATION & POLICIES

CONFERENCE CALLS

The Packers' P.R. department will arrange a conference call with the head coach of the opposing team each week during the regular season. These conference calls will be made from the media workroom, and generally will be held on Wednesday.

TELEPHONES/INTERNET

Lambeau Field features complimentary wireless Internet in the main press box. Please contact the public information department if you require assistance.

In the Lee Remmel Press Box at Lambeau Field, more than a dozen "co-op" phones are available to media throughout the box. If dedicated service is desired, please contact Scott Guth of Dataline Services seven to 10 days prior to the game at 920-569-7090 or sguth@datalineservicesinc.com. Instruments also may be obtained through Guth, upon request.

Dedicated internet service also may be ordered through Dataline Services — on a game-by-game or full-season basis — for installation in either the Lee Remmel Press Box or in the downstairs Photo/Media Workrooms.

POOL REPORTER

As assigned by the Professional Football Writers of America (PFWA), the Green Bay pool reporter for the 2017 season is Rob Demovsky of ESPN.com. Pete Dougherty of the *Green Bay Press-Gazette* is the alternate.

PHOTO CREDENTIALS

Photo credentials will not be issued to freelance photographers unless on a specific assignment from an accredited organization. Credentials are not provided to "grips" due to on-field space limitations.

CREDENTIALS

All credential requests are acquired through an online credential link, which should be obtained by contacting Sarah Quick, assistant director of public relations. Requests may be sent via email (Sarah Quick; quicks@packers.com). Credentials will not be mailed, unless the requesting outlet provides a Federal Express or UPS number, and if scheduled in advance, should be picked up in person at the Packers' corporate offices, located in the Lambeau Field Atrium. Credentials not obtained prior to gameday will be left at Media Will Call on the south side of the stadium near the Shopko Gate. Media Will Call opens three hours prior to kickoff.

GAME CREDENTIAL DEADLINES

- ► Following are credential application deadlines for the Packers' regular-season games. All written requests should be directed to Sarah Quick, via email at quicks@packers.com.
 - ▶at Carolina Monday, Dec. 11, by 10 a.m.
 - ▶vs. Minnesota Wednesday, Dec. 20, by 5 p.m.
 - ▶at Detroit Friday, Dec. 22, by 10 a.m.

TEAM STATISTICS/STARTERS

OFF	E١	NSE	Ξ					Fi	irst [wo	ns	Third	Fourth	To	al Off	ense	Net	Rushi	ng	Net	Pas	sing			QB	Punts	Punts	Pen	Fumbles	2-pt	
Date/O	рр		_ 1	2	3	4	ОТ	Tot	t Ru	Pa	Pe	Downs	Downs	PI	Yds	Avg	Att	Yds	ΤĎ	Att	-Con	n-Int	Yds	TD :	Sacked	No/Avg	NetAvg	No/Yds	No-Lost	Conv	Poss
9/10		Sea	0	0	14	3	0	26	8	16	2	9-16	0-0	74	370	5.0	28	84	1	42	28	1	286	1	4	5/43.8	42.4	8/70	1-0	0-0	10
9/17	at	Atl	7	0	3	13	0	24	1 4	18	2	5-12	3-3	68	367	5.4	15	59	1	50	33	1	308	2	3	3/39.7	39.7	10/70	1-1	0-1	11
9/24		Cin	7	0	7	10	3	22	2 4	15	3	7-15	0-0	65	344	5.3	17	64	0	42	28	1	280	3	6	6/49.3	44.2	4/33	0-0	0-0	12
9/28		Chi	14	7	7	7	0	17	7 5	9	3	7-14	1-1	53	260	4.9	24	91	1	27	19	0	169	4	2	5/47.6	46.2	7/55	0-0	0-0	11
10/8	at	Dal	6	6	3	20	0	25	5 9	13	3	3-7	1-1	58	342	5.9	25	160	1	29	19	0	182	3	4	2/48.5	49.0	6/38	1-1	0-1	7
10/15	at	Min	0	10	0	0	0	14	1 2	11	1	4-17	2-3	65	227	3.5	24	72	0	37	20	3	155	1	4	6/43.8	44.7	8/92	2-0	0-0	12
10/22		NO	7	7	0	3	0	16	8 6	4	4	4-11	0-0	50	260	5.2	24	181	2	25	12	1	79	0	1	5/47.6	46.2	8/54	2-0	0-0	10
11/6		Det	0	3	0	14	0	21	1 7	13	1	2-9	0-2	58	311	5.4	17	78	2	38	26	0	233	0	3	3/42.7	39.7	2/20	0-0	0-0	9
11/12	at	Chi	3	7	3	10	0	18	3 6	10	2	7-16	1-1	65	342	5.3	37	160	1	25	18	0	182	1	3	4/40.0	38.0	5/35	0-0	0-0	11
11/19		Bal	0	0	0	0	0	16	5	11	0	4-13	1-4	67	265	4.0	25	75	0	36	21	3	190	0	6	5/40.4	34.8	5/53	4-2	0-0	13
11/26	at	Pit	14	0	7	7	0	15	5 6	8	1	6-13	1-1	54	307	5.7	24	80	1	26	17	0	227	3	4	5/48.2	46.4	3/27	0-0	0-0	11
12/3		TB	3	14	0	3	6	16	3 10	5	- 1	5-12	0-0	53	276	5.2	29	199	2	22	13	1	77	0	2	4/45.3	42.3	7/47	0-0	0-0	11
12/10	at	Cle																													
12/17	at	Car																													
12/23		Min																													
12/31	at	Det																													
SEAS	ON		61	54	44	90	9	230	74	133	23	63-155	10-16	730	3671	5.0	289	1303	12	399	254	111	2368	18	42	53/44.9	42.8	73/594	11-4	0-2	128

DEI	<u>DEFENSE</u>																						QB	Punts	Punts	Pen	Fumbles	2-pt			
Date/0	Орр		_ 1	2	3	4	ОТ	To	t Ru	P	a Pe	Downs	Downs	PI	Yds	Avg	Att	Yds	ΤĎ	Att	-Con	n-Int	Yds	TD :	Sacked	No/Avg	NetAvg	No/Yds	No-Lost	Conv	Poss
9/10		Sea	0	3	3	3	0	12	2 3		8 1	3-12	0-0	48	225	4.7	18	90	0	27	14	0	135	0	3	6/45.8	45.8	8/50	1-1	0-0	10
9/17	at	Atl	7	17	10	0	0	19	7	1	2 0	5-11	0-0	58	364	6.3	27	141	2	28	19	0	223	1	3	4/41.3	41.3	6/34	0-0	0-0	9
9/24		Cin	7	14	0	3	0	21	I 6	1	3 2	4-12	0-0	60	301	5.0	30	110	0	27	21	0	191	2	3	6/49.3	37.7	7/68	1-1	0-0	11
9/28		Chi	0	7	0	7	0	20) 7	1	1 2	5-12	2-2	64	308	4.8	30	103	1	33	21	2	205	1	1	3/49.0	47.3	8/62	2-2	0-0	11
10/8	at	Dal	7	14	0	10	0	26	3 10	- 1	5 1	7-12	3-3	72	408	5.7	35	163	1	35	25	1	245	3	1	1/38.0	38.0	7/70	3-2	0-0	9
10/15	at	Min	0	14	3	6	0	24	1 7	1	3 4	4-12	0-1	70	351	4.9	32	112	1	38	24	1	239	1	0	4/38.8	36.8	7/65	2-1	0-0	13
10/22		NO	0	7	9	10	0	25	5 7	1	6 2	8-15	1-1	75	485	6.5	36	161	2	38	27	2	324	1	1	2/39.0	39.0	7/80	1-0	0-0	11
11/6		Det	7	7	3	13	0	24	1 4	1	9 1	8-13	0-0	67	417	6.2	33	64	1	33	26	0	353	2	1	0/0.0	0.0	2/19	2-1	0-0	8
11/12	at	Chi	3	3	0	10	0	14	1 1	1	2 1	4-14	0-1	57	323	5.7	17	55	0	35	21	0	268	1	5	5/48.2	39.8	8/78	1-1	0-0	11
11/19		Bal	0	6	7	10	0	14	1 4		7 3	3-14	1-1	57	219	3.8	26	58	1	28	22	1	161	1	3	7/41.4	37.3	3/30	1-0	0-0	14
11/26	at	Pit	6	8	7	10	0	28	3 6	2	1 1	8-13	1-1	70	462	6.6	24	121	0	45	33	2	341	4	1	3/32.3	32.3	5/45	1-1	1-1	11
12/3		TB	7	3	0	10	0	25	5 8	1	6 1	9-16	0-0	74	395	5.3	35	165	0	32	21	0	230	2	7	5/35.2	34.8	8/74	3-1	0-0	10
12/10	at	Cle		-	-		-										"		-			-		_	.	.,		•,			
12/17	at	Car																													
12/23		Min																													
12/31	at	Det																													
SEAS		_	11	103	42	92	Λ	252	70	16	3 10	68-156	8-10	772	1258	5.5	343	13/13	9	400	27/	α .	2915	10	20	46/42.6	39.2	76/675	18-11	1-1	128
SEA	OIV		44	เบง	42	52	U	232	. / 0	10	J 19	00-130	0-10	112	+230	5.5	343	1343	J	+00	2/4		2313	19	23	40/42.0	35.2	10/0/3	10-11	1-1	120

9/10 9/17 9/24 9/28 10/8 10/15 10/22 11/6 11/12 11/19 11/26 12/3	at at at	Sea Atl Cin Chi Dal Min NO Det Chi Bal Pit TB	WR J.Nelson	WR R.Cobb R.Cobb D.Adams R.Cobb R.Cobb R.Cobb R.Cobb R.Cobb R.Cobb R.Cobb R.Cobb	M.Bennett M.Bennett L.Kendricks L.Kendricks L.Kendricks	D.Bakhtiari K.Murphy K.Murphy L.Taylor	L.Taylor L.Taylor L.Patrick J.McCray L.Taylor J.McCray L.Taylor L.Taylor L.Taylor L.Taylor L.Taylor L.Taylor	C.Linsley C.Linsley C.Linsley C.Linsley C.Linsley C.Linsley C.Linsley C.Linsley C.Linsley C.Linsley C.Linsley	J.Evans J.Evans J.Evans J.Evans J.Evans J.Evans J.Evans J.Evans J.Evans J.Evans J.Evans J.Evans	K.Murphy J.McCray B.Bulaga J.McCray B.Bulaga B.Bulaga B.Bulaga B.Bulaga J.McCray	2nd TE L.Kendricks	3rd WR D.Adams D.Adams D.Adams D.Adams D.Adams D.Adams D.Adams D.Adams D.Adams D.Adams	A.F A.F A.F A.F B.F B.F B.F B.F	Rodgers Rodgers Rodgers Rodgers Rodgers Hundley Hundley Hundley Hundley Hundley	T.Mont T.Mont T.Mont A.Jones	gomery s s s ms ms	FB A.Ripkowski
12/10 12/17 12/23 12/31 DEFE	at at	Cle Car Min Det	ARTERS	_													
9/10 9/17 9/24 9/28 10/8 10/15 10/22 11/6 11/12 11/26 12/3 12/10 12/17 12/23 12/31	at at at at	Sea Atl Cin Chi Dal Min NO Det Chi Bal Pit TB Cle Car Min Det	D.Lowry	DT M.Daniels M.Daniels Q.Dial M.Daniels M.Daniels M.Daniels M.Daniels M.Daniels M.Daniels M.Daniels M.Daniels	NT K.Clark	LOLB C.Matthews C.Matthews A.Brooks C.Matthews N.Perry N.Perry C.Matthews C.Matthews C.Matthews N.Perry N.Perry C.Matthews C.Matthews N.Perry N.Perry C.Matthews	J.Ryan M.Burnett B.Martinez J.Ryan J.Ryan J.Ryan J.Ryan B.Martinez B.Martinez J.Ryan J.Ryan	B.Martinez B.Martinez B.Martinez B.Martinez M.Burnett	A.Brooks C.Matthe C.Matthe N.Perry N.Perry N.Perry	ews D.Hous ews D.Rand D.Hous D.Hous D.Rand ews D.Hous	se D.Randa dall K.King dall K.King se K.King dall J.Hawki se K.King dall D.Housi se D.Randa se D.Randa	All K.Bric M.Eva M.Bui M.Bui NS K.Bric K.Bric J.Joni B. J.Joni All M.Bui	e ns nett nett e e es es es es	FS H.Clinton-I	Dix Dix Quit Dix	.Rollins 1.Burnett 1.Burnett	

RUSHIN	NG	T.M	ontge	omer	y	:	A.R	lodge	ers		:	J.W	/illian	าร		:	R.C	obb			:	A.J	ones			:	A.R	lipko	wsk	i	
		No	Yds	Avg	Lg			Yds	Avg	Lg	TD:	No	Yds	Avg	Lg	<u>TD</u> :	No	<u>Yds</u>	Avg	Lg	<u>TD</u> :	No	<u>Yds</u>	Avg	Lg	<u>TD</u> :	No	<u>Yds</u>	Avg	Lg]	ſD
9/10	Sea	19	54	2.8	8	1 :	7	21	3.0	13	0 :	2	9	4.5	6	0 :	0	0			0 :		(Inactive)	:	0	0			0
9/17 at	Atl	10	35	3.5	7	1:	2	8	4.0	9	0:	2	6	3.0	4	0:	1	10	10.0	10	0:	0	0			0:	0	0			0
9/24	Cin	12	35	2.9	8	0 :	4	23	5.8	13	0:	1	6	6.0	6	0:		(Inactiv	e)	:					:					
9/28	Chi	5	28	5.6	11	0 :	1	-1	-1.0	-1	0 :	4	11	2.8	4	0:	0	0			0 :	13	49	3.8	11	1:	1	4	4.0	4	0
10/8 at	Dal		(Inactiv	e)	:	4	32	8.0	18	0:	1	1	1.0	1	0:	0	0			0 :	19	125	6.6	22	1:	1	2	2.0	2	0
10/15 at	Min	10	28	2.8	7	0 :	0	0			0 :	0	0			0 :	0	0			0 :	13	41	3.2	9	0 :	0	0			0
10/22	NO	4	6	1.5	5	0:	(1	njured	Reserv	ve)	:	0	0			0:	0	0			0:	17	131	7.7	46t	1:	0	0			0
11/6	Det	5	33	6.6	9	0 :	(Ì	njured	Reserv	ve)	:	1	1	1.0	1t	1:	1	1	1.0	1	0 :	5	12	2.4	4	0:	0	0			0
11/12 at	Chi	6	54	9.0	37t	1 :	(1	njured	Reserv	ve)	:	20	67	3.4	7	0:	4	8	2.0	6	0 :	3	12	3.0	6	0:	2	3	1.5	2	0
11/19	Bal		(Inactiv	e)	:	(1	njured	Reserv	ve)	:	18	57	3.2	8	0:	1	0	0.0	0	0 :		(Inactive)	:	0	0			0
11/26 at	Pit		į (Inactiv	e)	:	(Ì	njured	Reserv	ve)	:	21	66	3.1	12	1 :	0	0			0 :		į (Inactive)	;	1	4	4.0	4	0
12/3	TB	(Injured	Reser	ve)	:	(1	njured	Reserv	ve)	:	21	113	5.4	25	1:	0	0			0:	1	20	20.0	20t	1:	0	0			0
12/10 at	Cle					:					:					:					:					:					
12/17 at	Car					:					:					:					:					:					
12/23	Min					:					:					:					:					:					
12/31 at	Det					:					:					:					:					:					
SEASON		71	273	3.8	37t	3 :	18	83	4.6	18	0	91	337	3.7	25	3 :	7	19	2.7	10	0 :	71	390	5.5	46t	4:	5	13	2.6	4	0
CAREER		151	744	4.9	61	6 :	519 2	2627	5.1	35	25 :	91	337	3.7	25	3 :	57	354	6.2	67	0 :	71	390	5.5	46t	4	39	163	4.2	15	2

RUS	HII	NG	B.H No	undle Yds	ey Avg	Ια	TD
9/10		Sea			Did No		
9/17	at	Atl			Did No		
9/24		Cin			Did No		
9/28		Chi	0	0`			´´ o :
10/8	at	Dal		(Did No	t Pla	v) :
10/15	at	Min	1	3`	3.0	3	0
10/22		NO	3	44	14.7	22	1 :
11/6		Det	4	22	5.5	12	1
11/12	at	Chi	2	16	8.0	17	0 :
11/19		Bal	3	19	6.3	12	0 :
11/26	at	Pit	1	6	6.0	6	0
12/3		TB	7	66	9.4	18	0 :
12/10	at	Cle					:
12/17	at	Car					
12/23		Min					:
12/31	at	Det					:
SEAS	ON		21	176	8.4	22	2
CARE	ER		24	174	7.3	22	2

<u>ADDITIONAL REGULAR-SEASON RUSHING:</u> T.Davis 2-13, D.Mays 3--1.

PASSING	A.R	odgers									В.Н	ındley							
	<u>Att</u>	<u>Com</u>	<u>Pct</u>	Yds	Sk/Yd	TD	Lg	<u>Int</u>	Rtng	1	<u>Att</u>	<u>Com</u>	<u>Pct</u>	Yds	Sk/Yd	<u>TD</u>	<u>Lg</u>	<u>Int</u>	Rtng
9/10 Sea	42	28	66.7	311	4/25	1	32t	1	86.5	1				(D	id Not Play)				
9/17 at Atl	50	33	66.0	343	3/35	2	33t	1	90.7	1				(D	id Not Play)				
9/24 Cin	42	28	66.7	313	6/33	3	72	1	102.6	1				(D	id Not Play)				
9/28 Chi	26	18	69.2	179	2/10	4	58	0	128.0	1	1	1	100.0	0	0/0	0	0	0	79.2
10/8 at Dal	29	19	65.5	221	4/39	3	33	0	122.9	1				(D	oid Not Play)				
10/15 at Min	4	2	50.0	18	0/0	0	10	0	62.5	1	33	18	54.5	157`	4/20	1	26	3	39.6
10/22 NO				(1)	niured Rese	rve)				1	25	12	48.0	87	1/8	0	14	1	39.9
11/6 Det				ÌΙ	njured Rese	rve)				1	38	26	68.4	245	3/12	0	46	0	86.0
11/12 at Chi					njured Rese					1	25	18	72.0	212	3/30	1	42	Ö	110.8
11/19 Bal					njured Rese					1	36	21	58.3	239	6/49	Ó	33	3	43.6
11/26 at Pit					njured Rese					1	26	17	65.4	245	4/18	3	55t	0	134.3
12/3 TB					njured Rese					1	22	13	59.1	84	2/7	0	14	1	48.3
12/10 at Cle				(,,	njaroa 11000	,				1		10	00.1	01	_,,	Ü			10.0
12/17 at Car										1									
12/23 Min										1									
12/31 at Det										1									
SEASON	193	128	66.3	1385	19/142	13	72	3	103.2	+	206	126	61.2	1269	23/144	5	55t	8	70.6
										$\overline{}$									
CAREER	4850	3162	65.2	38212	360/2305	310	93t	75	104.1		216	128	59.3	1286	23/144	5	55t	9	66.6

RECE	١V	ING	R.C	Cobb			:	J.N	elso	n			. D.A	Adam	s		:	T.N	lontg	ome	ry		М.Е	Benne	ett		:	L.K	endr	icks		
			No	<u>Yds</u>	Avg	Lg	<u>TD</u> :	No	<u>Yds</u>	Avg	Lg	<u>TD</u>	<u>No</u>	<u>Yds</u>	Avg	Lg	TD:	No	Yds	Avg	Ĺg	<u>TD</u>	<u>No</u>	Yds	Avg	Lg	TD:	<u>No</u>	<u>Yds</u>	Avg	Lg :	<u>TD</u>
9/10		Sea	9	85	9.4	29	0 :	7	79	11.3	32t	1	: 3	47	15.7	21	0 :	4	39	9.8	20	0	3	43	14.3	26	0:	2	18	9.0	9	0
9/17 a	ıt	Atl	6	60	10.0	23	0:	0	0			0	: 8	99	12.4	33t	1:	6	75	12.5	23	1	5	47	9.4	18	0:	0	0			0
9/24		Cin		(Inactiv	e)	:	6	52	8.7	23	2	: 3	60	20.0	41	0 :	8	15	1.9	5	0	3	12	4.0	6	0:	2	52	26.0	51	1
9/28		Chi	4	44	11.0	26	1:	4	75	18.8	58	2	: 2	13	6.5	8	1:	0	0			0	: 6	39	6.5	26	0:	1	0	0.0	0	0
10/8 a	ıt	Dal	4	29	7.3	13	0 :	2	24	12.0	14	1	: 7	66	9.4	14	2:		(Inactiv	e)		3	53	17.7	33	0:	1	24	24.0	24	0
10/15 a	ıt	Min	3	28	9.3	14	0 :	6	60	10.0	26	0	: 5	54	10.8	19	1 :	1	3	3.0	3	0	2	22	11.0	14	0:	0	0			0
10/22		NO	2	15	7.5	14	0:	1	13	13.0	13	0	: 2	12	6.0	8	0:	1	9	9.0	9	0	2	17	8.5	12	0:	0	0			0
11/6		Det	5	58	11.6	46	0 :	4	35	8.8	12	0	. 7	53	7.6	9	0 :	1	18	18.0	18	0	:	(Inactiv	e)	:	2	32	16.0	21	0
11/12 a	ıt	Chi	3	52	17.3	38	0:	3	20	6.7	14	0	: 5	90	18.0	42	1:	2	14	7.0	7	0	: (Not Wi	th Tea	m)	:	1	9	9.0	9	0
11/19		Bal	3	34	11.3	18	0 :	2	24	12.0	17	0	: 8	126	15.8	33	0:		(Inactiv	e)		: (Not Wi	th Tea	m)	:	1	5	5.0	5	0
11/26 a	ıt	Pit	4	58	14.5	39t	1 :	3	11	3.7	7	0	5	82	16.4	55t	1:		(Inactiv	e)		: (Not Wi	th Tea	m)	:	0	0			0
12/3		TB	0	0			0 :	5	17	3.4	6	0	: 4	42	10.5	14	0:	(Injured	Reser	ve)		. (Not Wi	th Tea	m(:	1	11	11.0	11	0
12/10 a	ıt	Cle					:						:				:						: `				:					
12/17 a	ıt	Car					:						:				:										:					
12/23		Min					:						:				:						:				:					
12/31 a	ıt	Det					:						:				:						:				:					
SEASO	N		43	463	10.8	46	2:	43	480	9.5	58	6	: 59	744	12.6	55t	7:	23	173	7.5	23	1	24	233	9.7	33	0:	11	151	13.7	51	1
CAREE	R		409	4951	12.1	70t	37	540	7776	14.4	93t	69	222	2670	12.0	66t	22	82	657	8.0	31t	3	427	4520	10.6	58	30:	215	2283	10.6	80t	18

RECEI	VING	G.	Alliso	n		÷	R.R	lodge	ers			T.C	avis			:	J.W	/illiai	ns			: A.R	ipko	wski		:	A.J	ones	3		
		No	Yds	Avg	Lg					Lg	TD	<u>No</u>	Yds	Avg	Lg	TD:	No	Yds	Avg	Lg	TD	<u>No</u>	Yds	Avg	Lg	<u>TD</u> :	No	Yds	Avg	Lg :	TD
9/10	Sea	(Reserv	e/Susp	ende	d) :	0	0			0	0	0			0:	0	0			0	. 0	0			0 :		(Inactiv	/e)	
9/17 at	Atl	3	24	8.0	13	0:	2	22	11.0	14	0	1	9	9.0	9	0:	1	5	5.0	5	0	: 1	2	2.0	2	0:	0	0			0
9/24	Cin	6	122	20.3	72	0 :	0	0			0	. 0	0			0 :	0	0			0	. 0	0			0:	0	0			0
9/28	Chi	0	0			0:	0	0			0	: 0	0			0:	1	2	2.0	2	0	: 1	6	6.0	6	0:	0	0			0
10/8 at	Dal	0	0			0 :	1	16	16.0	16	0	. 0	0			0:	0	0			0	: 0	0			0:	1	9	9.0	9	0
10/15 at	Min	1	7	7.0	7	0 :	0	0			0	0	0			0:	0	0			0	: 1	0	0.0	0	0:	1	1	1.0	1	0
10/22	NO	1	14	14.0	14	0 :	0	0			0	. 0	0			0:	0	0			0	: 0	0			0:	3	7	2.3	4	0
11/6	Det	0	0			0 :	1	5	5.0	5	0	1	5	5.0	5	0:	2	31	15.5	18	0	: 1	9	9.0	9	0:	2	-1	-0.5	2	0
11/12 at	Chi	0	0			0 :	1	8	8.0	8	0	. 0	0			0:	1	7	7.0	7	0	1	12	12.0	12	0:	1	0	0.0	0	0
11/19	Bal	0	0			0 :	1	3	3.0	3	0	0	0			0:	4	38	9.5	16	0	1	6	6.0	6	0:		(Inactiv	/e)	
11/26 at	Pit	0	0			0:	1	25	25.0	25	0	: 0	0			0:	4	69	17.3	54t	1	: 0	0			0:		į.	Inactiv	re)	
12/3	TB	0	0			0 :	1	4	4.0	4	0	. 0	0			0:	2	10	5.0	12	0	: 0	0			0:	0	0			0
12/10 at	Cle					:						:				:						:									
12/17 at	Car					:						:				:						:				:					
12/23	Min					:						:				:						:				:					
12/31 at	Det					:						:				:						:				:					
SEASON		11	167	15.2	72	0 :	8	83	10.4	25	0	2	14	7.0	9	0 :	15	162	10.8	54t	1	6	35	5.8	12	0:	8	16	2.0	9	0
CAREER		23	369	16.0	72	2 :	116	1089	9.4	61t	12	5	38	7.6	9t	1	15	162	10.8	54t	1	: 16	99	6.2	18	1;	8	16	2.0	9	0

<u>ADDITIONAL REGULAR-SEASON RECEIVING:</u> J.Kerridge 1-3.

RUS	HII	NG		T.M	lonto	jome	ery							Α.	Rodg	ers							:	J.V	Villia	ms						
				Fire	st Ha	lf		Se	econ	d Ha	If/OT	•	:	Fir	st Ha	alf		S	ecoi	nd Ha	alf/O	Т		Firs	st Ha	alf		Se	con	d Ha	If/OT	•
			No	Yds	Avg	Lq	TD	No	Yds	Avg	Lg	TD	No	Yds	Avg	Lq	TD	No	Yds	Avg	Lq	TD	No	Yds	Avg	Lg	TD	No	Yds	Avg	Lq	TD
9/10		Sea	8	16	2.0	3	0	11	38	3.5	8	1	1	5	5.0	5	0	6	16	2.7	13	0	: 1	3	3.0	3	0	1	6	6.0	6	0
9/17	at	Atl	6	14	2.3	7	1	4	21	5.3	7	0	1	-1	-1.0	-1	0	1	9	9.0	9	0	1	2	2.0	2	0	1	4	4.0	4	0
9/24		Cin	4	10	2.5	7	0	8	25	3.1	8	0	1	9	9.0	9	0	3	14	4.6	13	0	: 1	6	6.0	6	0	0	0			0
9/28		Chi	5	28	5.6	11	0	0	0			0	1	-1	-1.0	-1	0	0	0			0	: 4	11	2.8	4	0	0	0			0
10/8	at	Dal				(1	nactiv	e)					0	0			0	4	32	8.0	18	0	. 0	0			0	1	1	1.0	1	0
10/15	at	Min	6	13	2.2	7	0	4	15	3.8	6	0	0	0			0	0	0			0	: 0	0			0	0	0			0
10/22		NO	3	6	2.0	5	0	1	0	0.0	0	0	:			(1	njured	l Rese	erve)				: 0	0			0	0	0			0
11/6		Det	2	17	8.5	9	0	3	16	5.3	8	0				(1	njured	Rese	erve)				: 0	0			0	1	1	1.0	1t	1
11/12	at	Chi	6	54	9.0	37t	1	0	0			0				(1	njured	Rese	erve)				: 0	0			0	20	67	3.4	7	0
11/19		Bal				(1	Inactiv	e)								(1	njured	l Rese	erve)				: 9	34	3.8	8	0	9	23	2.6	7	0
11/26	at	Pit				(1	nactiv	e)								(1	njured	Rese	erve)				: 9	31	3.4	12	0	12	35	2.9	9	1
12/3		TB				(1	Injured	Res	erve)							(1	njured	l Rese	erve)				: 11	66	6.0	25	1	10	47	4.7	9	0
12/10	at	Cle																					:									
12/17	at	Car																					:									
12/23		Min																					:									
12/31	at	Det																					:									
SEAS	ON		40	158	3.8	37t	2	31	115	3.7	8	1	4	12	3.0	9	0	14	71	5.1	18	0	36	153	4.3	25	1	55	184	3.3	9	2

<u>RUSH</u>	<u>ING</u>		R.C	Cobb									Α.,	Jone	s								A.F	Ripko	wsk	i					
			Fire	st Ha	lf		Se	cond	d Hal	f/OT	٠ :		Fir	st Ha	alf		S	eco	nd Ha	alf/O	Т		Fir	st Ha	lf		Se	con	d Ha	If/OT	ſ
		No	Yds	Avg	Lg	<u>TD</u>	No	<u>Yds</u>	Avg	Lg	TD:	No	<u>Yds</u>	Avg	Lg	TD	No	Yds	Avg	Lg	<u>TD</u>	<u>No</u>	<u>Yds</u>	Avg	Lg	<u>TD</u>	No Y	/ds	Avg	Lg	<u>TD</u>
9/10	Sea	0	0			0	0	0			0:				(1	nactiv	re)					: 0	0			0	0	0			0
9/17 at	Atl	1	10	10.0	10	0	0	0			0 :	0	0			0	0	0			0	. 0	0			0	0	0			0
9/24	Cin				(1	nactiv	e)				:	0	0			0	0	0			0	: 0	0			0	0	0			0
9/28	Chi	0	0			0	0	0			0 :	4	12	3.0	6	1	9	37	4.1	11	0	: 0	0			0	1	4	4.0	4	0
10/8 at	Dal	0	0			0	0	0			0 :	7	33	4.7	13	1	12	92	7.7	22	0	: 1	2	2.0	2	0	0	0			0
10/15 at	Min	0	0			0	0	0			0:	6	17	2.8	5	0	7	24	3.4	9	0	: 0	0			0	0	0			0
10/22	NO	0	0			0	0	0			0 :	10	97	9.7	46t	1	7	34	4.9	21	0	: 0	0			0	0	0			0
11/6	Det	1	1	1.0	1	0	0	0			0 :	4	9	2.3	4	0	1	3	3.0	3	0	: 0	0			0	0	0			0
11/12 at	Chi	1	-1	-1.0	-1	0	3	9	3.0	6	0 :	3	12	4.0	6	0	0	0			0	: 0	0			0	2	3	1.5	2	0
11/19	Bal	1	0	0.0	0	0	0	0			0 :				(1	nactiv	re)					. 0	0			0	0	0			0
11/26 at	Pit	0	0			0	0	0			0:				(1	nactiv	re)					: 1	4	4.0	4	0	0	0			0
12/3	TB	0	0			0	0	0			0 :	0	0			0	1	20	20.0	20t	1	. 0	0			0	0	0			0
12/10 at	Cle										:											;									
12/17 at	Car										:											:									
12/23	Min										:											:									
12/31 at	Det																														
SEASON	I	4	10	2.5	10	0	3	9	3.0	6	0	34	180	5.3	46t	3	37	210	5.7	22	1	2	6	3.0	2	0	3	7	2.3	4	0

RUS	HI	<u>NG</u>		B.F	lund	ley						:
				Firs	st Ha	lf		Se	con	d Ha	If/OT	•
			No	<u>Yds</u>	Avg	Lg	TD	No	<u>Yds</u>	Avg	Lg	TD:
9/10		Sea				([oM bid	t Play	()			:
9/17	at	Atl					oM bid					:
9/24		Cin				([old No	t Play	()			:
9/28		Chi	0	0			0	0	0			0:
10/8	at	Dal				([oM bid	t Play	()			:
10/15	at	Min	1	3	3.0	3	0	0	0			0 :
10/22		NO	2	36	18.0	22	1	1	8	8.0	8	0:
11/6		Det	3	21	7.0	12	0	1	1	1.0	1	0 :
11/12	at	Chi	0	0			0	2	16	8.0	17	0:
11/19		Bal	2	7	3.5	4	0	1	12	12.0	12	0 :
11/26	at	Pit	1	6	6.0	6	0	0	0			0 :
12/3		TB	4	27	6.8	14	0	3	39	13.0	18	0:
12/10	at	Cle										:
12/17	at	Car										:
12/23		Min										:
12/31	at	Det										:
SEAS	ON		13	100	7.7	22	1	8	76	9.5	18	0

PASSING	A.Rodgers		
	First Half	, Second Half/OT	
	Att Com Pct Yds Sk/Yd TI	Lg Int Rtng Att Com Pct Yds	Sk/Yd TD Lg Int Rtng
9/10 Sea	22 14 63.6 153 4/25 0	29 1 65.2 20 14 70.0 158	0/0 1 32t 0 110.0
9/17 at Atl	18 10 55.5 85 1/8 0	23 1 44.9 32 23 71.9 258	2/27 2 33t 0 116.4
9/24 Cin	15 9 60.0 73 5/20 1	41 1 66.8 27 19 70.4 240	1/13 2 72 0 122.5
9/28 Chi	15 9 60.0 119 2/10 2	58 0 124.7 11 9 81.8 60	0/0 2 26 0 129.0
10/8 at Dal	13 11 84.6 107 3/23 1	24 0 126.6 16 8 50.0 114	1/16 2 33 0 113.0
10/15 at Min	4 2 50.0 18 0/0 0	10 0 62.5 0 0 0	0 0
10/22 NO	(Injured Reser	re) (li	njured Reserve)
11/6 Det	(Injured Reser	re) (II	njured Reserve)
11/12 at Chi	(Injured Reser	re) (II	njured Reserve)
11/19 Bal	(Injured Reser	re) (li	njured Reserve)
11/26 at Pit	(Injured Reser	re) (II	njured Reserve)
12/3 TB	(Injured Reser	re) (II	njured Reserve)
12/10 at Cle			
12/17 at Car			
12/23 Min			
12/31 at Det			
SEASON	87 55 63.2 555 15/86	58 3 82.3 106 73 68.9 830	4/56 9 72 0 120.4

PAS	<u>SSII</u>	NG	Е	3.Hund	dley															
			F	irst H	alf								Second	Half/0	TC					
			Att	Com	Pct	Yds	Sk/Yd	TD	Lg	<u>Int</u>	Rtng	Att	Com	Pct	Yds	Sk/Yd	<u>TD</u>	Lg	<u>Int</u>	Rtng
9/10		Sea				(Did Not F	Play)							1)	oid Not Play)				
9/17	at	Atl				(Did Not F	Play)])	oid Not Play)				
9/24		Cin				(Did Not F	Play)							1)	Oid Not Play)				
9/28		Chi	0	0		0		0		0		1	1	100.0	0	0/0	0	0	0	79.2
10/8	at	Dal				(Did Not F	Play)							1)	Oid Not Play)				
10/15	at	Min	8	4	50.0	43	2/13	1	26	1	66.1	25	14	56.0	114	2/7	0	19	2	34.4
10/22		NO	15	7	46.7	56	0/0	0	14	0	56.5	10	5	50.0	31	1/8	0	13	1	17.1
11/6		Det	18	13	72.2	80	2/4	0	18	0	80.0	20	13	65.0	165	1/8	0	46	0	90.6
11/12	at	Chi	12	8	66.7	86	2/22	0	38	0	87.5	13	10	76.9	126	1/8	1	42	0	132.2
11/19		Bal	16	9	56.3	115	2/25	0	33	2	39.3	20	12	60.0	124	4/24	0	25	1	57.1
11/26	at	Pit	9	7	77.8	108	0/0	2	54t	0	156.2	17	10	58.8	137	4/18	1	55t	0	104.3
12/3		TB	9	6	66.7	48	0/0	0	13	1	40.3	13	7	53.8	36	2/7	0	14	0	59.5
12/10	at	Cle																		
12/17	at	Car																		
12/23		Min																		
12/31		Det																		
SEAS	ON		87	54	62.1	536	8/64	3	54t	4	71.8	119	72	60.5	733	15/80	2	55t	4	69.8

RECEI	VINC	<u>3</u> R.	Cob	b								: D.	Adar	ns								J .l	Nelson							
		Fir	st H	alf			Se	con	d Hal	f/OT		Fi	rst H	alf			Se	con	d Ha	If/OT		Fi	rst Half			S	eco	nd Ha	alf/O1	ī
		No	Yds	Avg	Lg	TD	No	Yds	Avg	Lg	TD	: <u>No</u>	Yds	Avg	Lg	TD	No	Yds	Avg	Lg	TD	<u>No</u>	Yds Ave	<u>Lg</u>	TD	No	Yds	Avg	Lg	TD
9/10	Sea	5	56	11.2	29	0	4	29	7.3	10	0	: 3	47	15.7	21	0	0	0			0	: 3	24 8.0	13	0	4	55	13.8	32t	1
9/17 at	Atl	2	22	11.0	17	0	4	38	9.5	18	0	: 3	18	6.0	9	0	5	81	16.2	33t	1	: 0	0		0	0	0			0
9/24	Cin				(1	nactiv	re)					: 2	51	25.5	41	0	1	9	9.0	9	0	1	9 9.0	9	0	5	43	8.6	23	2
9/28	Chi	3	18	6.0	12	1	1	26	26.0	26	0	: 1	5	5.0	5t	1	1	8	8.0	8	0	: 1	58 58.0	58	0	3	17	5.7	8t	2
10/8 at	Dal	4	29	7.3	13	0	0	0			0	: 4	29	7.3	10	1	3	37	12.3	14	1	: 0	0		0	2	24	12.0	14	1
10/15 at	Min	0	0			0	3	28	9.3	14	0	: 1	14	14.0	14t	1	4	40	10.0	19	0	: 3	36 12.0	26	0	3	24	8.0	11	0
10/22	NO	1	14	14.0	14	0	1	1	1.0	1	0	: 0	0			0	2	12	6.0	8	0	: 0	0		0	1	13	13.0	13	0
11/6	Det	1	-3	-3.0	-3	0	4	61	15.3	46	0	: 4	29	7.3	9	0	3	24	8.0	9	0	: 3	23 7.7	8	0	1	12	12.0	12	0
11/12 at	Chi	2	46	23.0	38	0	1	6	6.0	6	0	: 1	8	8.0	8	0	4	82	20.5	42	1	: 2	18 9.0	14	0	1	2	2.0	2	0
11/19	Bal	0	0			0	3	34	11.3	18	0	: 4	64	16.0	33	0	4	62	15.5	25	0	: 2	24 12.0	17	0	0	0			0
11/26 at	Pit	2	40	20.0	39t	1	2	18	9.0	12	0	: 2	7	3.5	5	0	3	75	25.0	55t	1	: 1	2 2.0	2	0	2	9	4.5	7	0
12/3	TB	0	0			0	0	0			0	: 3	28	9.3	13	0	1	14	14.0	14	0	: 1	5 5.0	5	0	4	12	3.0	6	0
12/10 at	Cle											:										:								
12/17 at	Car											:										:								
12/23	Min											:										:								
12/31 at	Det											:										:								
SEASON		20	222	11.1	39t	2	23	241	10.5	46	0	28	300	10.7	41	3	31	444	14.3	55t	4	17	199 11.7	58	0	26	211	8.1	32t	6

RECEI	VINC	<u>а</u> м.	.Ben	nett								E.I	Ken	drick	s							T.	Mon	tgon	nery						
		Fir	st H	alf			Se	con	d Hal	f/OT	•	: Fi	rst l	Half			Se	econ	nd Ha	If/OT		: Fi	rst F	lalf			S	ecor	nd Ha	lf/O1	ſ
		No	<u>Yds</u>	Avg	Lg	TD	No	Yds	Avg	Lg	TD	: <u>No</u>	Yds	Avg	<u>Lg</u>	TD	No	Yds	Avg	Lg	TD	: <u>No</u>	Yds	Avg	<u>Lg</u>	<u>TD</u>	No	<u>Yds</u>	Avg	Lg	<u>TD</u>
9/10	Sea	1	12	12.0	12	0	2	31	15.5	26	0	: 1	9	9.0	9	0	1	9	9.0	9	0	: 1	5	5.0	5	0	3	34	11.3	20	0
9/17 at	Atl	0	0			0	5	47	9.4	18	0	: 0	0			0	0	0			0	: 2	21	10.5	23	0	4	54	13.5	23	1
9/24	Cin	1	1	1.0	1	0	2	11	5.5	6	0	: 1	1	1.0	1t	1	1	51	51.0	51	0	: 3	1	0.3	4	0	5	14	2.8	5	0
9/28	Chi	2	30	15.0	26	0	4	9	2.3	7	0	: 0	0			0	1	0	0.0	0	0	: 0	0			0	0	0			0
10/8 at	Dal	0	0			0	3	53	17.7	33	0	: 1	24	24.0	24	0	0	0			0	:			(I	nactiv	e)				
10/15 at	Min	1	8	8.0	8	0	1	14	14.0	14	0	: 0	0			0	0	0			0	: 1	3	3.0	3	0	0	0			0
10/22	NO	1	12	12.0	12	0	1	5	5.0	5	0	: 0	0			0	0	0			0	; 1	9	9.0	9	0	0	0			0
11/6	Det				(Inactiv	/e)					: 0	0			0	2	32	16.0	21	0	: 1	18	18.0	18	0	0	0			0
11/12 at	Chi					ith Te						: 0	0			0	1	9	9.0	9	0	: 2	14	7.0	7	0	0	0			0
11/19	Bal			(1	Not W	ith Te	am)					: 0	0			0	1	5	5.0	5	0	:			(I	nactiv	e)				
11/26 at	Pit					ith Te						: 0	0			0	0	0			0	:				nactiv					
12/3	TB			(1	Not W	ith Te	am)					: 1	11	11.0	11	0	0	0			0	:		(1	njured	Rese	rve)				
12/10 at	Cle											:										:									
12/17 at	Car											:										:									
12/23	Min											:										:									
12/31 at	Det											:										:									
SEASON		6	63	10.5	26	0	18	170	9.4	33	0	: 4	45	11.3	24	1	7	106	15.1	51	0	11	71	6.5	23	0	12	102	8.5	23	1

REC	E۱۱	/INC	3 R.	Rod	gers								G.	Allis	on								Α.	Ripk	ows	ki						
			Fir	st H	alf			Se	con	d Hal	f/OT		: Fir	rst H	alf			Se	con	d Ha	If/OT		: Fi	rst H	lalf			Se	ecol	nd Ha	alf/O	ſ
			No	Yds	Avq	Lq	TD	No	Yds	Avq	Lq	TD	: <u>No</u>	Yds	Avq	Lq	TD	No	Yds	Avq	Lq	TD	: <u>No</u>	Yds	Avq	Lg	TD	No	Yds	Avq	<u>Lg</u>	TD
9/10		Sea	0	0			0	0	0			0	:		(F	Reserve	e/Susp	oende	ed)		_		: 0	0			0	0	0			0
9/17	at	Atl	1	14	14.0	14	0	1	8	8.0	8	0	: 1	8	8.0	8	0	2	16	8.0	13	0	: 1	2	2.0	2	0	0	0			0
9/24		Cin	0	0			0	0	0			0	: 1	10	10.0	10	0	5	112	22.4	72	0	: 0	0			0	0	0			0
9/28		Chi	0	0			0	0	0			0	: 0	0			0	0	0			0	: 1	6	6.0	6	0	0	0			0
10/8	at	Dal	1	16	16.0	16	0	0	0			0	: 0	0			0	0	0			0	: 0	0			0	0	0			0
10/15	at	Min	0	0			0	0	0			0	: 0	0			0	1	7	7.0	7	0	: 0	0			0	1	0	0.0	0	0
10/22		NO	0	0			0	0	0			0	: 1	14	14.0	14	0	0	0			0	: 0	0			0	0	0			0
11/6		Det	0	0			0	1	5	5.0	5	0	: 0	0			0	0	0			0	: 1	9	9.0	9	0	0	0			0
11/12	at	Chi	0	0			0	1	8	8.0	8	0	: 0	0			0	0	0			0	: 0	0			0	1	12	12.0	12	0
11/19		Bal	0	0			0	1	3	3.0	3	0	: 0	0			0	0	0			0	: 1	6	6.0	6	0	0	0			0
11/26	at	Pit	0	0			0	1	25	25.0	25	0	: 0	0			0	0	0			0	: 0	0			0	0	0			0
12/3		TB	1	4	4.0	4	0	0	0			0	. 0	0			0	0	0			0	: 0	0			0	0	0			0
12/10	at	Cle											:										:									
12/17	at	Car											:										:									
12/23		Min											:										:									
12/31	at	Det											:										:									
SEASO	NC		3	34	11.3	16	0	5	49	9.8	25	0	<u>:</u> 3	32	10.7	14	0	8	135	16.9	72	0	: 4	23	5.8	9	0	2	12	6.0	12	0

RECE	ΞI\	/INC	<u>a</u> J.\	Willi	ams								Ţ.I	Davi	s								: A	.Jon	es							
			Fir	st H	alf			Se	con	d Hal	f/OT		: Fi	rst F	lalf			Se	con	d Ha	If/OT		: Fi	rst F	lalf			Se	cor	id Ha	If/O	Γ
			No	Yds	Avg	Lg	TD	No	Yds	Avg	<u>Lg</u>	TD	: <u>No</u>	Yds	Avg	Lg	TD	No	Yds	Avg	Lg	TD	: <u>No</u>	Yds	Avg	Lg	TD	No	Yds	Avg	Lg	TD
9/10		Sea	0	0			0	0	0			0	: 0	0			0	0	0			0	:				11)	nactiv	e)			
9/17	at	Atl	0	0			0	1	5	5.0	5	0	: 0	0			0	1	9	9.0	9	0	: 0	0			0	0	0			0
9/24		Cin	0	0			0	0	0			0	: 0	0			0	0	0			0	: 0	0			0	0	0			0
9/28		Chi	1	2	2.0	2	0	0	0			0	: 0	0			0	0	0			0	: 0	0			0	0	0			0
	at	Dal	0	0			0	0	0			0	: 0	0			0	0	0			0	: 1	9	9.0	9	0	0	0			0
	at	Min	0	0			0	0	0			0	: 0	0			0	0	0			0	: 0	0			0	1	1	1.0	1	0
10/22		NO	0	0			0	0	0			0	: 0	0			0	0	0			0	: 3	7	2.3	4	0	0	0			0
11/6		Det	0	0			0	2	31	15.5	18	0	: 1	5	5.0	5	0	0	0			0	: 2	-1	-0.5	2	0	0	0			0
	at	Chi	0	0			0	1	7	7.0	7	0	: 0	0			0	0	0			0	: 1	0	0.0	0	0	0	0			0
11/19		Bal	2	21	10.5	16	0	2	17	8.5	14	0	: 0	0			0	0	0			0	:					nactiv				
,	at	Pit	2	59	29.5	54t	1	2	10	5.0	7	0	: 0	0			0	0	0			0	:				11)	nactiv	e)			
12/3		TB	0	0			0	2	10	5.0	12	0	: 0	0			0	0	0			0	: 0	0			0	0	0			0
,	at	Cle											:										:									
	at	Car											:										:									
12/23		Min											:										:									
	at	Det											:										:									
SEASO	N		5	82	16.4	54t	1	10	80	8.0	18	0	1	5	5.0	5	0	1	9	9.0	9	0	. 7	15	2.1	9	0	1	1	1.0	1	0

			M.A	\dar	ns			. K.I	3rice	•		:	A.E	Bro	oks		:	M.E	Burr	nett		;	K.C	lark			:	H.C	lint	on-Dix	(
9/10		Sea	<u>UT</u>	A ₍₁	Sk nactive)	<u>Int</u>	<u>PD</u>	UŢ	<u>A</u>	<u>Sk</u> 0-0	<u>Int</u> 0	PD:	<u>UT</u>	<u>A</u>	<u>Sk</u> 0-0	<u>Int</u> 0	PD :	<u>UT</u>	<u>A</u>	<u>Sk</u> 0-0	<u>Int</u> ∩	<u>PD</u> 3	<u>UT</u>	<u>A</u> 3	<u>Sk</u> 0-0	<u>Int</u>	PD:	<u>UT</u>	<u>A</u>	<u>Sk</u> 0-0	<u>Int</u> ∩	<u>PD</u>
9/17	at	Atl		,	nactive)			: 2	n	0-0	0	0	U	0	Inactive	-	٠:	4	n	0-0	n	1	. ,	1	0-0	n	0:	5	1	0-0	n	'n
9/24	uı	Cin	Λ	٥,	0-0	0	Λ	: '	(1	nactive)	U	٠:	2	u,	1-7	, U	n :	2	1	0-0	n	'n	3	3	0-0	n	n:	3	'n	0-0	n	n
9/28		Chi	U	7/1	nactive)	-	U	. 3	1 ''	0-0	1	1	1	n	0-0	n	n :	q	1	0-0	n	n	1	2	0-0	n	n:	8	n	0-0	1	1
10/8	at	Dal			nactive)			. 0	'n	0-0	'n	- 11	1	1	0-0	n	n :	5	1	0-0	n	1	,	2	0-0	n	0:	1	1	0-0	'n	'n
10/15	at	Min		,	nactive)			. 3	1	0-0	n	- 1		١,	Inactive)	٠:	J	. (Inactive)	U	' '	5	5	0-0	n	n:	4	'n	0-0	n	2
10/10	uı	NO			nactive)			. 7	1	0-0	n	0:			Inactive		:			Inactive)			. 2	6	0-0	n	0:	5	3	0-0	n	1
11/6		Det	Λ	η (,	0-0	'n	Λ	: '	(Iniu	red Res	erve)	:		,	Inactive	,	:	5	١,	0-0	Λ	0	: 5	3	0-0	n	ű:	3	1	0-0	n	'n
11/12	at	Chi	n	2	0-0	0	n	:		red Res		:	Λ	u,	0-0	, U	1	U	(Inactive)	U		1	2	0-0	n	0:	3	'n	0-0	n	n
11/19	uı	Bal	U	_ (1	nactive)	-	U			red Res		:	2	1	0.5-3	n	'n :		,	Inactive)			,	1	0-0	n	n:	5	n	0-0	1	2
11/26	at	Pit	Λ	1 (.	0-0	0	0	:		red Res		:	1	'n	0-0	n	1	7	1	0-0	Λ	0	-	. (1	Inactive	1	• :	4	2	0-0	'n	n
12/3	uı	TB	U	· //	nactive)	•	U	:		red Res		:	'n	n	0-0	n	'n:	5	2	0-0	0	1	3	4	2-11	'n	0:	6	6	0-0	n	n
12/10	at	Cle		ζ.	naonvo,			:	(III)C	1100 1100	01 10)	:	•	•	0 0	•	٠:	•	_	0 0	·	• ;	: ັ			·	٠:	•	·	0 0	•	•
12/17	at	Car						:				:					:										:					
12/23	uı	Min						:				:					:										:					
12/31	at	Det						:				:					:										:					
SEAS	_		0	3	0-0	0	0	21	3	0-0	1	4:	7	2	1.5-10	0	2	40	8	0-0	0	6	24	32	2-11	0	1	54	14	0-0	2	7
CARE			0	3	0-0	0	0	32	3	0-0	1	5	352	150	55-348				161	7.5-67	9	68	36	50	2-11	0	3	295	68	4.5-17	10	31

			M.E	Dani	els			: (Q.D	ial			:	M.E	var	ıs		:	K.F	ack	rell			L.C	Gun	ter			:	J.Ha	awki	ns		
			UT	<u>A</u>	<u>Sk</u> 1.5-12	<u>Int</u> 0	<u>PD</u>	: 1	JT	Α	Sk	Int	PD:	UT	Α	<u>Sk</u> 0-0	<u>Int</u> 0	<u>PD</u> :	UT	Α	<u>Sk</u> 0-0	<u>Int</u> 0	PD :	UT	Α		Sk 0-0	<u>Int</u> 0	PD:	UT	Α	Sk	Int I	PD
9/10		Sea	7	2	1.5-12	0	0	;		_(Ina	<u>Sk</u> active)		-:	0	<u>A</u>	0-0	0	0:	0	0	0-0	0	0	0	. <u>A</u>) (0-0	0	0:		_(li	nactive)		
9/17	at	Atl	0	0	0-0	0	0	:	3	0	0-0	0	0 :	0	0	0-0	0	0 :	0	1	0-0	0	0	((Not \	Nith	Team)	:	0	0	0-0	0	0
9/24		Cin		(1	nactive)		:	1	2	0-0	0	0:	5	0	0-0	0	0:	0	2	0-0	0	0 :	: ((Not \	Nith	Team)	:	0	0	0-0	0	0
9/28		Chi		(1	nactive)		:	4	1	0-0	0	0:	0	0	0-0	0	0 :	1	0	0-0	0	0	. (Not \	Nith	Team)	:	5	2	0-0	0	3
10/8	at	Dal	3	3	0-0	0	0	:	0	1	0-0	0	0 :	0	0	0-0	0	0 :	0	0	0-0	0	0	(Not \	Nith	Team)	:	2	0	0-0	0	1
10/15	at	Min	2	4	0-0	0	0	:	0	3	0-0	0	0:	1	0	0-0	0	0 :	1	0	0-0	0	0		Not \	Nith	Team)	:	8	1	0-0	0	0
10/22		NO	3	0	0-0	0	0	:	2	1	0-0	0	0 :	1	1	0-0	0	0 :	2	1	0-0	0	0		Not \	Nith	Team)	:	0	0	0-0	0	0
11/6		Det	2	3	0-0	0	0	:		(Ina	active)		:	2	0	0-0	0	0 :	2	0	0-0	0	0	. (Not \	Nith	Team)		1	0	0-0	0	0
11/12	at	Chi	5	0	1-6	0	0	:		(Ina	active)		:	1	0	0-0	0	1 :	1	1	0-0	0	0	(Not \	Nith	Team)	:	0	0	0-0	0	0
11/19		Bal	1	4	0-0	0	0	:	2	2	0-0	0	0:	2	0	0-0	0	0 :	5	2	1-8	0	0	. (Not \	Nith	Team)	:	0	0	0-0	0	0
11/26	at	Pit	8	1	1-10	0	0	:	1	3	0-0	0	0:	0	0	0-0	0	0 :	2	0	0-0	0	0		Not \	Nith	Team)	:	3	1	0-0	0	0
12/3		TB	3	5	0.5-4	0	0	:	1	2	0-0	0	0:	0	0	0-0	0	0:	2	1	0-0	0	0 :	: (Not \	Nith	Team)	:	3	0	0-0	0	2
12/10	at	Cle						:					:					:							`			,	:					
12/17	at	Car						:					:					:											;					
12/23		Min						:					:					:											:					
12/31	at	Det						:					:					:					- 3						:					
SEAS	ON		34	22	4-32	0	0	:	14	15	0-0	0	0:	12	1	0-0	0	1	16	8	1-8	0	0	0	0) (0-0	0	0 :	22	4	0-0	0	6
CARE	ER		178	113	26-194.	5 1	4	1	18	82 4.	5-21.5	0	4	12	1	0-0	0	1 :	25	8	3-23	0	1	49	9) (0-0	0	15	22	4	0-0	0	7

			D.H	lous	е			: R.	Jean	Franc	cois	:	J.Jo	one	s		:	K.K	ing			:	D.L	owr	у		:	B.M	lartir	nez		
9/10		Sea	<u>UT</u>	<u>A</u>	<u>Sk</u> 0-0	<u>Int</u> 0	PD 0	<u>UT</u>	<u>A</u>	<u>Sk</u> 0-0	<u>Int</u> 0	PD :	<u>UT</u>	<u>A</u>	<u>Sk</u> 0-0	<u>Int</u> 0	PD :	<u>UT</u>	<u>A</u>	<u>Sk</u> 0-0	<u>Int</u> 0	<u>PD</u>	<u>UT</u>	<u>A</u>	<u>Sk</u> 0-0	<u>Int</u> 0	PD 0	<u>UT</u>	<u>A</u> 2	<u>Sk</u> 0-0	<u>Int</u> 0	PD 0
9/17	at	Atl	3	0	0-0	0	Ō	: '	(Not	With Te	eam)		2	1	0-0	0	0	2	1	0-0	Ō	2	Ō	3	0-0	Ō	0	5	0	1-8	Ō	Ō
9/24		Cin		(lı	nactive)			: 0	0	0-0	Ó	0:	10	1	2-14	0	0 :	6	1	0-0	0	0 :	2	0	0-0	0	1	6	6	0-0	0	0
9/28		Chi		(lı	nactive)			: 0	1	0-0	0	0:	5	0	0-0	0	0 :	2	0	0-0	0	0 :	0	1	0-0	0	0:	5	3	0-0	0	0
10/8	at	Dal	2	2	0-0	0	1	: 0	1	0-0	0	0:	3	0	0-0	0	0 :	2	0	0-0	0	0 :	1	1	0-0	0	0:	10	3	0-0	0	1
10/15	at	Min		(lı	nactive)			: 1	0	0-0	0	0:	1	0	0-0	0	1:		(1	nactive)		:	1	1	0-0	0	0:	12	2	0-0	0	3
10/22		NO	7	1	0-0	1	2	: 0	0	0-0	0	0 :	4	0	0-0	0	0 :	2	4	0-0	0	0	1	0	0-0	0	0	13	2	0-0	0	0
11/6		Det	9	0	0-0	0	0	:		With Te		;	8	0	0-0	0	0 :	3	1	0-0	0	2 :	2	0	0.5-4	0	0:	8	4	0-0	0	0
11/12	at	Chi	8	1	1-8	0	1	:	(Not	With Te	eam)	:	5	0	0-0	0	0 :	2	0	0-0	0	2 :	0	1	0-0	0	0	2	1	0-0	0	1
11/19		Bal	2	1	0-0	0	0	:		With Te		:	8	0	0-0	0	1 :		(1	nactive)		:	3	0	0.5-3	0	0:	4	5	0-0	0	0
11/26	at	Pit	2	0	0-0	0	2	:		With Te		:	3	1	0-0	0	0 :	4	0	0-0	0	1 :	0	2	0-0	0	0:	10	7	0-0	1	2
12/3		TB	4	1	0-0	0	1	:	(Not	With Te	eam)	:	3	2	0-0	0	0 :		(1	nactive)		:	4	0	1-14	0	0:	6	4	0-0	0	1
12/10	at	Cle						:				:					:					:					:					
12/17	at	Car						;				:					:					:					:					
12/23		Min						:				:					:					:					;					
12/31	at	Det						:				:					:					:					:					
SEAS	ON		38	7	1-8	1	7	: 1	2	0-0	0	0:	52	5	2-14	0	2	23	8	0-0	0	8	14	9	2-21	0	1	84	39	1-8	1	8
CARE	ER	-	160	36	3-17	7	67	129	110	12-74.5	5 0	9:	52	5	2-14	0	2	23	8	0-0	0	8 :	22	15	4-40	0	2 :	130	55	2-13	2	13

			C.N	Vlatti	hews			: (c.o	dom			:	N.F	err	У		:	L.P	ipk	ins			D.R	anda	all		:	Q.R	ollin	ıs		
9/10		Sea	<u>UT</u>	<u>A</u>	<u>Sk</u> 0-0	<u>Int</u> 0	<u>PD</u>	١	<u>JT</u>	$\frac{\mathbf{A}}{0}$	<u>Sk</u> 0-0	<u>Int</u> 0	<u>PD</u> :	<u>UT</u>	<u>A</u>	Sk 1.5-11	<u>Int</u> 0	<u>PD</u> :	<u>UT</u>	A	<u>Sk</u> Inactive)	<u>Int</u>	PD	<u>UT</u>	<u>A</u>	<u>Sk</u> 0-0	<u>Int</u> 0	PD :	<u>UT</u>	<u>A</u> 3	<u>Sk</u> 0-0	<u>Int</u>	<u>PD</u>
9/17	at	Atl	5	-	1.5-15.5	0	0	:	•	(Did N		-	Ŭ:	3	i	0-0	0	0 :		,	Inactive)			2	1	0-0	0	0:	3	0	0-0	0	Ö
9/24		Cin	3	0	0-0	0	0	:	1	1	0-0	0	0:		(Inactive	e) -	•	0	0	0-0	0	0	4	1	0-0	0	0:	0	0	0-0	0	0
9/28		Chi	3	0	1-13	0	0	:	0	0	0-0	0	0:	3	1`	0-0	0	0 :		(Inactive)			5	0	0-0	0	0:	0	0	0-0	0	0
10/8	at	Dal	5	1	0-0	0	1	:		(Ina	ctive)		:	2	1	1-6	0	0 :		(Inactive)			1	2	0-0	1	2:	4	1	0-0	0	0
10/15	at	Min	2	0	0-0	0	0	:	0	0	0-0	0	0:	1	2	0-0	0	0 :	4	4	0-0	0	0	: 4	1	0-0	1	1:	0	1	0-0	0	1
10/22		NO	3	3	0-0	0	0	:	1	2	0-0	0	0 :	2	1	1-7	0	0 :	0	0	0-0	0	0	2	0	0-0	1	1			njured I		
11/6		Det	1	3	0-0	0	0	:	1	2	0-0	0	0:	3	0	0.5-4	0	0:	0	0	0-0	0	0	: 4	0	0-0	0	1:		(lı	njured I	Reser	ve)
11/12	at	Chi	1	3	0-0	0	1	:		(Ina	ctive)		:	6	0	3-15	0	0 :	0	0	0-0	0	0	3	0	0-0	0	0:		(lı	njured I	Reser	ve)
11/19		Bal	1	0	1-8	0	0	:		(Ina	ctive)		:	0	1	0-0	0	0 :	0	0	0-0	0	0	2	2	0-0	0	0:		(lı	njured I	Reser	ve)
11/26	at	Pit		(Ir	nactive)			:		(Did N	ot Play	()	:	0	2	0-0	0	0 :	0	0	0-0	0	0	5	2	0-0	1	3:		(lı	njured I	Reser	ve)
12/3		TB	2	3	2.5-10	0	0	:		(Ina	ctive)		:	5	3	0-0	0	0 :	0	0	0-0	0	0	3	1	0-0	0	1		(lı	njured I	Reser	ve)
12/10	at	Cle						:					:					:						:				:					
12/17	at	Car						:					:					:						:				:					
12/23		Min						:					:					:						:				:					
12/31	at	Det						:					:					:						:				:					
SEAS	NC		28	13	6-46.	5 0	2	:	3	5	0-0	0	0:	28	16	7-43	0	1 ;	4	4	0-0	0	0	42	10	0-0	4	10	13	5	0-0	0	2
CARE	ER	3	377	161	78.5-48	9.5 6	40	<u>:</u>	3	5	0-0	0	0	155	79	30.5-21	9 1	9 :	4	4	0-0	0	0	124	24	0-0	10	35 :	73	21	1-11	3	13

			J.R	lyan				: J.T	hon	าลร		:	V.E	Bieg	gel			J.W	/hite	ehead		:
			UT	Α	Sk	<u>Int</u>	PD	UT	Α	Sk	<u>Int</u>	<u>PD</u> :	UT	Α	Sk	<u>Int</u>	PD	UT	Α	Sk	Int	
9/10		Sea	1	1	0-0	0	0	0	0	0-0	0	0:			Reserve				(1	Practice	Squa	d) :
9/17	at	Atl	5	0	0-0	0	0	2	0 ().5-5.5	0	0:		(Reserve	e/PUP)			(1	Practice	Squa	d) :
9/24		Cin		(Ir	nactive))		0	0	0-0	0	0 :		(Reserve	e/PUP)				Practice		
9/28		Chi	2	3	0-0	0	1	: 0	0	0-0	0	1:		(Reserve	PUP)			(I	Practice	Squa	d) :
10/8	at	Dal	7	2	0-0	0	0	:	(1	nactive)		:		(Reserve	PUP)			(1	Practice	Squa	d) :
10/15	at	Min	5	4	0-0	0	0	:	(1	nactive)		:		(Reserve	PUP)			()	Practice	Squa	d) :
10/22		NO	1	1	0-0	0	0	:	(1	nactive)		:		(Reserve	PUP)		0	0	0-0	0	0 :
11/6		Det	2	0	0-0	0	0	:	(1	nactive)		:	1	2	0-0	0	0	. 0	0	0-0	0	0 :
11/12	at	Chi	4	1	0-0	0	0	. 0	0	0-0	0	0	0	1	0-0	0	0	1	0	0-0	0	0 :
11/19		Bal	8	0	0-0	0	0	0	0	0-0	0	0:	2	1	0-0	0	0	: 0	1	0-0	0	0 :
11/26	at	Pit	5	2	0-0	0	0	: 0	0	0-0	0	0:	1	0	0-0	0	0	. 0	0	0-0	0	0 :
12/3		TB	9	1	1-1	0	0	1	0	0-0	0	0:	0	0	0-0	0	0	1	1	0-0	0	0 :
12/10	at	Cle						:				:						:				:
12/17	at	Car						:				:						:				:
12/23		Min						:				:										:
12/31	at	Det						:				:						:				:
SEAS	NC		49	15	1-1	0	1	3	0	0.5-5.5	0	1	4	4	0-0	0	0	2	2	0-0	0	0 :
CARE	ER		139	56	1-1	0	4	81	23	1.5-7.5	1	1	4	4	0-0	0	0	2	2	0-0	0	0 :

DEFENSIVE FUMBLE STATISTICS

FORCED FUMBLES (10)
K.Clark - (2) at Minnesota, Oct. 15 (J.McKinnon); vs. Tampa Bay, Dec. 3 (J.Winston)

M.Daniels - (1) vs. Seattle, Sept. 10 (R.Wilson) C.Matthews - (1) vs. Chicago, Sept. 28 (M.Glennon)

N.Perry - (1) at Dallas, Oct. 8 (D.Prescott)

J.Hawkins - (1) at Minnesota, Oct. 15 (A.Thielen)

J.Ryan - (1) vs. Detroit, Nov. 6 (A.Abdullah)

B.Martinez - (1) vs. Detroit, Nov. 6 (A.Abdullah)

M.Evans - (1) at Chicago, Nov. 12 (B.Cunningham)

M.Burnett - (1) at Pittsburgh, Nov. 26 (L.Bell)

FUMBLE RECOVERIES (9)
B.Martinez - (2) vs. Chicago, Sept. 28 (M.Glennon); at Pittsburgh, Nov. 26 (L.Bell)

K.Fackrell - (1) vs. Seattle, Sept. 10 (R.Wilson) J.Ryan - (1) vs. Chicago, Sept. 28 (M.Glennon)

N.Perry - (1) at Dallas, Oct. 8 (J.Witten)

Q.Rollins - (1) at Dallas, Oct. 8 (T.Frederick)

C.Matthews - (1) at Minnesota, Oct. 15 (J.McKinnon)

D.Randall - (1) vs. Detroit, Nov. 6 (A.Abdullah)

D.Lowry - (1) vs. Tampa Bay, Dec. 3 (J.Winston)

QUARTERBACK SACKS (29-208)

```
M. Daniels 1.5-12, N. Perry 1.5-11.
9/10
                       Seattle:
                                 (3-23)
9/17
                      Atlanta:
                                 (3-29)
                                            C.Matthews 1.5-15.5, B.Martinez 1-8, J.Thomas 0.5-5.5.
9/24
                    Cincinnati:
                                 (3-21)
                                            J.Jones 2-14, A.Brooks 1-7.
                                 (1-13)
9/28
                     Chicago:
                                            C.Matthews 1-13.
                                            N.Perry 1-6.
10/8
        at
                       Dallas:
                                   (1-6)
10/15
       at
                   Minnesota:
                                   (0-0)
                                            None.
10/22
                 New Orleans:
                                   (1-7)
                                            N.Perry 1-7.
                                            D.Lowry 0.5-4, N.Perry 0.5-4.
                      Detroit:
                                  (1-8)
11/6
11/12
                                 (5-29)
                                            N.Perry 3-15, M.Daniels 1-6, D.House 1-8.
                     Chicago:
       at
                                 (3-22)
                                             K.Fackrell 1-8, C.Matthews 1-8, A.Brooks 0.5-3, D.Lowry 0.5-3.
11/19
                    Baltimore:
11/26
                   Pittsburgh:
                                 (1-10)
                                             M.Daniels 1-10.
                                 (7-40)
                                            C.Matthews 2.5-10, K.Clark 2-11, D.Lowry 1-14, J.Ryan 1-1, M.Daniels 0.5-4.
12/3
                  Tampa Bay:
12/10
                    Cleveland:
       at
12/17
                     Carolina:
        at
12/23
                   Minnesota:
12/31
                       Detroit:
```

SEASON TOTALS: (29-208): N.Perry 7-43, C.Matthews 6-46.5, M. Daniels 4-32, K.Clark 2-11, J.Jones 2-14, D.Lowry 2-21, A.Brooks 1.5-10, K.Fackrell 1-8, D.House 1-8, B.Martinez 1-8, J.Ryan 1-1, J.Thomas 0.5-5.5.

QUARTERBACK HITS (76)

```
N.Perry 4, M.Daniels 2, K.Clark 1, K.Fackrell 1.
N.Perry 3, K.Fackrell 1, C.Matthews 1.
9/10
                          Seattle:
                                          (8)
(5)
9/17
                          Atlanta:
         at
9/24
                                          (4)
                       Cincinnati:
                                                   A.Brooks 2, K.Fackrell 2.
                                          (7)
(5)
9/28
                         Chicago:
                                                   C.Matthews 2, M.Burnett 1, K.Clark 1, D.Lowry 1, N.Perry 1, J.Ryan 1.
                                                   B.Martinez 2, K.Brice 1, N.Perry 1, Q.Rollins 1.
M.Daniels 4, J.Jones 2, D.Lowry 2, C.Matthews 2, K.Clark 1, Q.Rollins 1.
10/8
         at
                           Dallas:
10/15
                      Minnesota:
                                         (12)
        at
                                                   K.Clark 2, M.Daniels 1, D.Lowry 1.
                                          (4)
(4)
10/22
                   New Orleans:
11/6
                          Detroit:
                                                   M.Daniels 1, K.Fackrell 1, C.Matthews 1, C.Odom 1.
11/12
                                          (5)
                                                   M.Daniels 2, M.Adams 1, K.Clark 1, C.Matthews 1.
                         Chicago:
                                          (9)
(2)
11/19
                       Baltimore:
                                                   N.Perry 5, D.Lowry 2, K.Clark 1, C.Matthews 1.
11/26
                      Pittsburgh:
                                                    V.Biegel 1, N.Perry 1.
         at
                                                   M.Daniels 3, K.Fackrell 2, A.Brooks 1, K.Clark 1, D.Lowry 1, B.Martinez 1, N.Perry 1, J.Ryan 1.
12/3
                     Tampa Bay:
12/10
                       Cleveland:
         at
12/17
                         Carolina:
         at
                      Minnesota:
12/23
12/31
                          Detroit:
```

SEASON TOTALS: (76): N.Perry 16, M.Daniels 13, K.Clark 8, C.Matthews 8, K.Fackrell 7, D.Lowry 7, A.Brooks 3, B.Martinez 3, J.Jones 2, Q.Rollins 2, J.Ryan 2, M.Adams 1, V.Biegel 1, K.Brice 1, M.Burnett 1, C.Odom 1.

PASSES DEFENSED (71)

```
9/10
                        Seattle:
                                              M.Burnett 3, K.Brice 1, K.Clark 1, H.Clinton-Dix 1, K.King 1, N.Perry 1, D.Randall 1, Q.Rollins 1.
                                     (10)
9/17
                        Atlanta:
                                      (3)
                                              K.King 2, M.Burnett 1.
        at
9/24
                    Cincinnati:
                                      (1)
(8)
                                              D.Lowry 1.
9/28
                      Chicago:
                                              J.Hawkins 3, K.Brice 1, H.Clinton-Dix 1, Q.Dial 1, J.Ryan 1, J.Thomas 1.
10/8
                        Dallas:
                                      (8)
                                              D.Randall 2, K.Brice 1, M.Burnett 1, J.Hawkins 1, D.House 1, B.Martinez 1, C.Matthews 1.
                                      (9)
(4)
10/15
                    Minnesota:
                                              B.Martinez 3, H.Clinton-Dix 2, K.Brice 1, J.Jones 1, D.Randall 1, Q.Rollins 1.
        at
                                              D.House 2, H.Clinton-Dix 1, D.Randall 1.
10/22
                 New Orleans:
                                      (3)
                                              K.King 2, D.Randall 1.
11/6
                        Detroit:
                                      (7)
(3)
                                              K.King 2, A.Brooks 1, M.Evans 1, D.House 1, B.Martinez 1, C.Matthews 1.
11/12
                      Chicago:
11/19
                                              H.Clinton-Dix 2, J.Jones 1.
                     Baltimore:
11/26
                    Pittsburgh:
                                      (9)
                                              D.Randall 3. D.House 2. B.Martinez 2. A.Brooks 1. K.King 1.
        at
                   Tampa Bay:
                                              J.Hawkins 2, M.Burnett 1, D.House 1, B.Martinez 1, D.Randall 1.
12/3
12/10
        at
                     Cleveland:
12/17
                      Carolina:
12/23
                    Minnesota:
12/31
                        Detroit:
```

SEASON TOTALS: (71): D.Randall 10, K.King 8, B.Martinez 8, H.Clinton-Dix 7, D.House 7, M.Burnett 6, J.Hawkins 6, K.Brice 4, A.Brooks 2, J.Jones 2, C.Matthews 2, Q.Rollins 2, K.Clark 1, Q.Dial 1, M.Evans 1, D.Lowry 1, N.Perry 1, J.Ryan 1, J.Thomas 1.

INDIVIDUAL STATISTICS, SPECIAL TEAMS

PUN	<u>ITI</u>	<u>NG</u>	J.V	ogel						
			No	Yds	Avg	TB	<u>In20</u>	Lg	Bk	Net
9/10		Sea	5	219	43.8	0	1	57	0	42.4
9/17	at	Atl	3	119	39.7	0	1	47	0	39.7
9/24		Cin	6	296	49.3	0	2	61	0	44.2
9/28		Chi	5	238	47.6	0	1	62	0	46.2
10/8	at	Dal	2	97	48.5	0	1	59	0	49.0
10/15	at	Min	6	263	43.8	0	4	56	0	44.7
10/22		NO	5	238	47.6	0	1	60	0	46.2
11/6		Det	3	128	42.7	0	1	48	0	39.7
11/12	at	Chi	4	160	40.0	0	1	53	0	38.0
11/19		Bal	5	202	40.4	0	1	47	0	34.8
11/26	at	Pit	5	241	48.2	0	0	53	0	46.4
12/3		TB	4	181	45.3	0	0	57	0	42.3
12/10	at	Cle								
12/17	at	Car								
12/23		Min								
12/31	at	Det								
SEAS	ON		53	2382	44.9	0	14	62	0	42.8
CARE	ER		53	2382	44.9	0	14	62	0	42.8

KICKO	FF	J.Ja	nis				T.Da	avis			
RETUR	NS	No	Yds	Avg	Lg	TD	. <u>No</u>	Yds	Avg	Lg	TD
9/10	Sea	0	0			0	: 0	0			0
9/17 at	Atl	0	0			0	: 0	0			0
9/24	Cin	0	0			0	: 0	0			0
9/28	Chi	0	0			0	: 0	0			0
10/8 at	Dal	1	17	17.0	17	0	: 0	0			0
10/15 at	Min	1	11	11.0	11	0	: 2	55	27.5	29	0
10/22	NO	0	0			0	: 2	52	26.0	27	0
11/6	Det	0	0			0	. 7	140	20.0	28	0
11/12 at	Chi	0	0			0	: 2	51	25.5	34	0
11/19	Bal	0	0			0	: 2	48	24.0	30	0
11/26 at	Pit	0	0			0	: 3	59	19.7	23	0
12/3	TB	0	0			0	: 4	121	30.3	33	0
12/10 at	Cle						:				
12/17 at	Car						:				
12/23	Min						:				
12/31 at	Det						:				
SEASON		2	28	14.0	17	0	22	526	23.9	34	0
CAREER		22	553	25.1	17	0	25	590	23.6	34	0

KICKING M.Crosby

				_			Kicko		
						No.		TB	
			FG	<u>PAT</u>	<u>Pts</u>	Ret	<u>TB</u>	<u>Pct</u>	<u>OB</u>
9/10		Sea	1/1	2/2	5	4	1	25.0	0
9/17	at	Atl	1/1	2/2	5	2	3	60.0	0
9/24		Cin	2/2	3/3	9	1	5	83.3	0
9/28		Chi	0/0	5/5	5	1	4	80.0	0
10/8	at	Dal	1/1	2/4	5	1	6	85.7	0
10/15	at	Min	1/1	1/1	4	1	2	66.7	0
10/22		NO	1/2	2/2	5	2	2	50.0	0
11/6		Det	1/2	2/2	5	1	1	50.0	0
11/12	at	Chi	3/4	2/2	11	6	0	0.0	0
11/19		Bal	0/0	0/0	0	1	0	0.0	0
11/26	at	Pit	0/1	4/4	4	2	3	60.0	0
12/3		TB	2/2	2/2	8	1	4	80.0	0
12/10	at	Cle							
12/17	at	Car							
12/23		Min							
12/31	at	Det							
SEAS	ON	1	3/17	27/29	66	23	31	57.4	0
CARE	ER	27	5/343	508/517	1333	605	303	32.9	16

ADDITIONAL KICKOFF RETURNS:

PUNT	T.Da	avis					:				
RETURNS	No	Yds	Avg	FC	Lg	TD	: <u>No</u>	Yds	Avg	FC	Lg TD
9/10 Sea	2	0	0.0	1	Ō	0	:		_		
9/17 at Atl	0	0		3		0	:				
9/24 Cin	5	70	14.0	1	33	0	:				
9/28 Chi	1	5	5.0	2	5	0	:				
10/8 at Dal	0	0		0		0	:				
10/15 at Min	1	8	8.0	2	8	0	:				
10/22 NO	0	0		1		0	:				
11/6 Det	0	0		0		0	:				
11/12 at Chi	4	42	10.5	0	15	0	:				
11/19 Bal	1	9	9.0	2	9	0	:				
11/26 at Pit	0	0		2		0	:				
12/3 TB	1	2	2.0	3	2	0	:				
12/10 at Cle							:				
12/17 at Car							:				
12/23 Min							:				
12/31 at Det							;				
SEASON	15	136	9.1	17	33	0	:				
CAREER	24	251	10.5	28	55	0	:				
ADDITIONAL PU	INT RE	ETURN	\S: G.A	llison 1	1-9, J.V	Nhitehe	ead 1-().			

ADDITIONAL KICKOFFS:

ONSIDE KICK RECOVERIES

OWN KICKS (0/0)

OPPONENT KICKS (0/0)

SPECIAL TEAMS FUMBLE STATISTICS

FORCED FUMBLES (0)

FUMBLE RECOVERIES (1)

Q.Rollins - (1) vs. Cincinnati, Sept. 24 (W.Jackson)

BLOCKED KICKS

PACKERS (1)

BLOCKED PUNTS

BLOCKED FIELD GOALS

BLOCKED PATs

K.Clark - (1) vs. New Orleans, Oct. 22 (W.Lutz)

OPPONENTS (1)

A.Robinson - (1) vs. Detroit, Nov. 6 (M.Crosby)

DRIVE STATISTICS

PACKERS SCORING DRIVES (game-by-game)

Date	Opponent	Plavs	Yards	Time	Result	Qtr	Scoring Play	Quarterback
9/10	Seattle	1	6	0:06	TD	3	T.Montgomery 6 run	A.Rodgers
9/10	Seattle	9	75	4:03	TD	3	A.Rodgers 32 pass to J.Nelson	A.Rodgers
9/10	Seattle	12	53	5:37	FG	4	M.Crosby 40 field goal	A.Rodgers
9/17	at Atlanta	11	75	6:08	TD	1	T.Montgomery 1 run	A.Rodgers
9/17	at Atlanta	11	65	4:31	FG	3	M.Crosby 28 field goal	A.Rodgers
9/17	at Atlanta	13	75	6:37	TD	4	A.Rodgers 33 pass to D.Adams	A.Rodgers
9/17	at Atlanta	8	85	3:44	TD	4	A.Rodgers 1 pass to T.Montgomery	A.Rodgers
9/24	Cincinnati	6	60	1:54	TD	1	A.Rodgers 1 pass to L.Kendricks	A.Rodgers
9/24	Cincinnati	8	75	5:06	TD	3	A.Rodgers 1 pass to J.Nelson	A.Rodgers
9/24	Cincinnati	8	52	2:58	FG	4	M.Crosby 28 field goal	A.Rodgers
9/24	Cincinnati	12	75	3:29	TD	4	A.Rodgers 3 pass to J.Nelson	A.Rodgers
9/24	Cincinnati	5	70	1:17	FG	0T	M.Crosby 27 field goal	A.Rodgers
9/28	Chicago	10	75	5:11	TD	1	A.Rodgers 5 pass to D.Adams	A.Rodgers
9/28	Chicago	3	3	0:45	TD	1	A.Rodgers 2 pass to R.Cobb	A.Rodgers
9/28	Chicago	2	60	0:40	TD	2	A.Jones 2 run	A.Rodgers
9/28	Chicago	13	63	7:43	TD	3	A.Rodgers 4 pass to J.Nelson	A.Rodgers
9/28	Chicago	6	42	2:51	TD	4	A.Rodgers 8 pass to J.Nelson	A.Rodgers
10/8	at Dallas	8	75	4:23	TD	1	A.Rodgers 10 pass to D.Adams	A.Rodgers
10/8	at Dallas	13	75	5:16	TD	2	A.Jones 7 run	A.Rodgers
10/8	at Dallas	9	71	3:51	FG	3	M.Crosby 22 field goal	A.Rodgers
10/8	at Dallas	14	88	7:43	TD	4	A.Rodgers 10 pass to J.Nelson	A.Rodgers
10/8	at Dallas	9	75	1:02	TD	4	A.Rodgers 12 pass to D.Adams	A.Rodgers
10/15	at Minnesota	3	18	1:24	TD	2	B.Hundley 14 pass to D.Adams	B.Hundley
10/15	at Minnesota	7	30	2:11	FG	2	M.Crosby 26 field goal	B.Hundley
10/22	vs. New Orleans	5	75	2:00	TD	1	A.Jones 46 run	B.Hundley
10/22	vs. New Orleans	8	75	3:54	TD	2	B.Hundley 14 run	B.Hundley
10/22	vs. New Orleans	10	53	4:18	FG	4	M.Crosby 46 field goal	B.Hundley
11/6	vs. Detroit	12	68	2:47	FG	2	M.Crosby 35 field goal	B.Hundley
11/6	vs. Detroit	7	78	2:39	TD	4	B.Hundley 1 run	B.Hundley
11/6	vs. Detroit	6	75	1:42	TD	4	J.Williams 1 run	B.Hundley
11/12	at Chicago	11	70	4:37	FG	1	M.Crosby 40 field goal	B.Hundley
11/12	at Chicago	3	79	1:43	TD	2	T.Montgomery 37 run	B.Hundley
11/12	at Chicago	10	40	4:44	FG	3	M.Crosby 24 field goal	B.Hundley
11/12	at Chicago	10	26	4:20	FG	4	M.Crosby 50 field goal	B.Hundley
11/12	at Chicago	8	75	5:10	TD	4	B.Hundley 19 pass to D.Adams	B.Hundley
11/26	at Pittsburgh	6	60	3:29	TD	1	B.Hundley 39 pass to R.Cobb	B.Hundley
11/26	at Pittsburgh	3	55	0:50	TD	1	B.Hundley 54 pass to J.Williams	B.Hundley
11/26	at Pittsburgh	6	76	2:54	TD	3	B.Hundley 55 pass to D.Adams	B.Hundley
11/26	at Pittsburgh	12	77	6:40	TD	4	J.Williams 4 run	B.Hundley
12/3	vs. Tampa Bay	14	61	7:22	FG	1	M.Crosby 37 field goal	B.Hundley
12/3	vs. Tampa Bay	5	45	2:32	TD	2	J.Williams 1 run	B.Hundley
12/3	vs. Tampa Bay	10	70	4:01	FG	4	M.Crosby 22 field goal	B.Hundley
12/3	vs. Tampa Bay	8	72	4:01	TD	OT	A.Jones 20 run	B.Hundley

Scoring-Drive Length, Regular Season

	Pac	Kers	Oppo	onent
<u>Length</u>	TD	FG	TD	FG
(minus)	0	0	0	0
0—9	2	0	1	2
10—19	1	0	0	0
20-29	0	1	0	1
30-39	0	1	1	3
40-49	2	1	1	3
50-59	1	3	7	8
60-69	4	3	3	4
70-79	18	4	11	3
80-89	2	0	3	0
90—99	0	0	1	0
SEASON	30	13	28	24

Possessions at a glance

		Avg.	*3-Plays	Snaps/
Reg. Season	No.	Snaps	& Out	TD
Packers	128	61	32	24.3
Opponent	128	64	23	27.6
*—less if turnove	er no fir	et downs or sco	ore	

Game-Opening Drives

			P	acke	rs	0	Opponent					
Game	e		<u>Pts</u>	FD	Yds	Pts Pts	FD	Yds				
9/10		Sea	0	4	51	0	0	-9				
9/17	at	Atl	7	5	75	7	4	86				
9/24		Cin	7	4	60	7	5	79				
9/28		Chi	7	5	75	0	0	-13				
10/8	at	Dal	6	4	75	7	5	75				
10/15	at	Min	0	0	8	0	2	30				
10/22		NO	7	3	75	0	3	55				
11/6		Det	0	5	58	7	4	71				
11/12	at	Chi	3	3	70	0	1	15				
11/19		Bal	0	2	63	0	3	25				
11/26	at	Pit	7	3	60	6	5	59				
12/3		TB	3	4	61	7	4	75				
12/10	at	Cle										
12/17	at	Car										
12/23		Min										
12/31	at	Det										
SEAS	ON		47	42	731	41	36	548				

Second-Half Opening Drives

			P	acke	rs	0	Opponent				
Gam	e		Pts	FD	Yds	<u>Pts</u>	FD	Yds			
9/10		Sea	0	1	10	0	0	-15			
9/17	at	Atl	0	0	-10	3	3	40			
9/24		Cin	7	5	75	0	1	12			
9/28		Chi	7	6	63	0	2	43			
10/8	at	Dal	3	3	71	0	1	20			
10/15	at	Min	0	1	16	3	4	57			
10/22		NO	0	1	17	6	3	59			
11/6		Det	0	1	17	3	3	50			
11/12	at	Chi	3	2	40	0	0	-2			
11/19		Bal	0	2	26	7	2	59			
11/26	at	Pit	7	2	76	0	2	24			
12/3		TB	0	0	6	0	3	28			
12/10	at	Cle									
12/17	at	Car									
12/23		Min									
12/31	at	Det									
SEAS	ON		27	24	407	22	24	372			

DRIVE STATISTICS

YARDS-GAINED ANALYSIS, REGULAR SEASON

·	1st	Down.		2nd	Down.		3rd D	own		4th E	own		Seas	on		By C	uarter			Ву Н	alf	
	Att	<u>Yds</u>	Avg	<u>Att</u>	<u>Yds</u>	Avg	<u>Att</u>	Yds	Avg	<u>Att</u>	<u>Yds</u>	Avg	<u>Att</u>	<u>Yds</u>	Avg	1st	2nd	3rd	<u>4th</u>	1st	2nd	OT
Packers	319	1702	5.3	240	1022	4.3	155	880	5.7	16	67	4.2	730	3671	5.0	884	685	870	1090	1569	1960	142
Opponents	343	1783	5.2	263	1543	5.9	156	897	5.8	10	35	3.5	772	4258	5.5	966	1286	876	1125	2252	2001	5

DRIVE ENGINEERING, REGULAR SEASON

	Drives	Drives e	ended by								Points
QB	Started	TD	FG	MFG	PUNT	<u>BLK</u>	DOWN	TO	SAF	CLK	Yielded
A.Rodgers	52	17	5	0	22	0	0	4	0	4	130
B.Hundley	76	13	8	4	31	0	6	10	0	4	114
Packers	128	30	13	4	53	0	6	14	0	8	244
Opponents	128	28	24	3	46	0	2	18	0	7	267

RED-ZONE EFFICIENCY

		Season
	<u>Packers</u>	Opponent
Times Penetrated Opponent 20	34	32
Total Scores	31	32
Touchdowns	22	21
Field Goals-Attempts	9-10	10-10
Touchdown Percentage	647	.656
Scoring Percentage	912	1.000
Turnovers	2	0
Downs	0	0
Missed Field Goals	1	0
Time Ran Out	0	0
Ended Not Trying To Score	0	0
Scores From Outside The 20	12	20
Touchdowns	8	7
Field Goals	4	13

AVERAGE FIELD POSITION

	Regular	Season
	Packers	Opponent
Drives Started	128	128
Average Field Position	. GB26	OPP30
Drives Started in Plus Territory	10	13
Scores	7	6
Touchdowns	4	3
Field Goals	2	3
Missed Field Goals	1	1
Blocked Field Goals	0	0
Punts	0	3
Turnovers	0	2
Turnover on Downs	1	0
Ran Out Clock	1	0
Did Not Attempt to Score	0	0
Drives Started Inside Own 20	39	21

GOAL-TO-GO SITUATIONS, REGULAR SEASON

	Summary								GTG Plays		
	Total	TD	Pct	FG	MFG	TO	CLK	DOWN	Plays	TD	Pct
Packers	21	16	.762	4	0	1	0	0	46	16	.348
Opponents	18	14	778	4	0	0	0	0	50	14	280

2017 SUPERLATIVES

LONGEST REGULAR-SEASON RETURNS

Packers			
Type	Yards	Opp, Date	Player
Fumble	63	at Min, Oct. 15	C.Matthews
Fumble	62t	vs. TB, Dec. 3	D.Lowry
Kickoff	34	at Chi, Nov. 12	T.Davis
Punt	33	vs. Cin, Sept. 24	T.Davis
Kickoff	33	vs. TB, Dec. 3	T.Davis
Kickoff	32	vs. TB, Dec. 3	T.Davis
Kickoff	30	vs. Bal, Nov. 19	T.Davis
Kickoff	29	at Min, Oct. 15	T.Davis
Kickoff	29	vs. TB, Dec. 3	T.Davis
Kickoff	28	vs. Det, Nov. 6	T.Davis
Kickoff	27	vs. NO, Oct. 22	T.Davis
Kickoff	27	vs. TB, Dec. 3	T.Davis
Kickoff	26	at Min, Oct. 15	T.Davis
Kickoff	25	vs. NO, Oct. 22	T.Davis
Kickoff	25	vs. Det, Nov. 6	T.Davis
Kickoff	23	vs. Det, Nov. 6	T.Davis
Kickoff	23	at Pit, Nov. 26	T.Davis

No. of returns 20-plus yards in length: 20 No. of returns 40-plus yards in length: 2

Opponent

Type	Yards	Opp, Date	<u>Player</u>
Interception	75t	vs. Cin, Sept. 24	W.Jackson
Kickoff [*]	43	vs. Sea, Sept. 10	T.Lockett
Kickoff	39	vs. NO, Oct. 22	T.Lewis
Kickoff	38	at Pit, Nov. 26	M.Bryant
Kickoff	35	vs. Bal, Nov. 19	C.Moore
Kickoff	34	at Chi, Nov. 12	T.Cohen
Punt	28	vs. Bal, Nov. 19	M.Campanaro
Kickoff	27	vs. Chi, Sept. 28	D.Thompson
Kickoff	25	vs. Chi, Sept. 28	B.Cunningham
Kickoff	25	at Dal, Oct. 8	R.Switzer
Interception	24	vs. Sea, Sept. 10	N.Jones
Kickoff [']	24	at Chi, Nov. 12	T.Cohen
Kickoff	21	at Chi, Nov. 12	T.Cohen

No. of returns 20-plus yards in length: 17 No. of returns 40-plus yards in length: 2

LONGEST REGULAR-SEASON PLAYS FROM SCRIMMAGE

Packe	ers		Opponer	nt	
Yards	Opp.	Play	Yards	Opp.	Play
72	vs. Cin	A.Rodgers to G.Allison	63	vs. Det	M.Stafford to T.Riddick
58	vs. Chi	A.Rodgers to J.Nelson	49	at Dal	D.Prescott to B.Butler
55t	at Pit	B.Hundley to D.Adams	47	vs. NO	D.Brees to T.Ginn
54t	at Pit	B.Hundley to J.Williams	46t	at Chi	M.Trubisky to J.Bellamy
51	vs. Cin	A.Rodgers to L.Kendricks	40	vs. NO	D.Brees to T.Ginn
46t	vs. NO	A.Jones run	39	at Pit	B.Roethlisberger to A.Brown
46	vs. Det	B.Hundley to R.Cobb	35	at Atl	T.Coleman run
42	at Chi	B.Hundley to D.Adams	34	vs. Sea	R.Wilson to D.Baldwin
41	vs. Cin	A.Rodgers to D.Adams	34	at Atl	M.Ryan to J.Jones
39t	at Pit	B.Hundley to R.Cobb	34	vs. TB	J.Winston to P.Barber
38	at Chi	B.Hundley to R.Cobb	33	vs. Bal	J.Flacco to B.Watson
37t	at Chi	T.Montgomery run	33t	at Pit	B.Roethlisberger to A.Brown
33t	at Atl	A.Rodgers to D.Adams	31	at Chi	M.Trubisky to A.Shaheen
33	at Dal	A.Rodgers to M.Bennett	30	vs. Sea	C.Carson run
33	vs. Bal	B.Hundley to D.Adams	29	vs. Sea	R.Wilson run
32t		A.Rodgers to J.Nelson	29	vs. Chi	M.Glennon to Z.Miller
29	vs. Sea	A.Rodgers to R.Cobb	28	vs. Sea	R.Wilson to P.Richardson
26	vs. Sea	A.Rodgers to M.Bennett	28t	vs. TB	J.Winston to C.Brate
26		A.Rodgers to M.Bennett	27	at Atl	M.Ryan to J.Jones
26		A.Rodgers to R.Cobb	27t	at Min	C.Keenum to J.McKinnon
26		B.Hundley to J.Nelson	26	at Chi	M.Trubisky to D.Inman
25		B.Hundley to D.Adams			
25	at Pit	B.Hundley to R.Rodgers			
25	vs. TB	J.Williams run			
Long	un.		Long run:		
46t	vs. NO	A.Jones	35	at Atl	T.Coleman
37t	at Chi	T.Montgomery	30	vs. Sea	C.Carson
25	vs. TB	J.Williams	29	vs. Sea	R.Wilson
22	at Dal	A.Jones	25	vs. Cin	G.Bernard
22	vs. NO	B.Hundley	25	at Dal	E.Elliott
21	vs. NO	A.Jones	25	at Chi	J.Howard
20t	vs. TB	A.Jones	23	vs. NO	M.Ingram
		s yards: 35		O-plus yards:	
No. play	ys 40-plu	s yards: 9	No. plays 40	O-plus yards:	5

MISCELLANEOUS

WEEKLY INACTIVES

	Seattle:	M.Adams, B.Bulaga, Q.Dial, J.Hawkins, A.Jones, L.Patrick, L.Pipkins
at	Atlanta:	M.Adams, D.Bakhtiari, A.Brooks, B.Bulaga, D.Mays, L.Pipkins, J.Spriggs
	Cincinnati:	D.Bakhtiari, K.Brice, R.Cobb, M.Daniels, D.House, N.Perry, J.Ryan
	Chicago:	M.Adams, D.Bakhtiari, B.Bulaga, M.Daniels, D.House, D.Mays, L.Pipkins
at	Dallas:	M.Adams, D.Bakhtiari, T.Montgomery, C.Odom, A.Pankey, L.Pipkins, J.Thomas
at	Minnesota:	M.Adams, A.Brooks, M.Burnett, D.House, K.King, A.Pankey, J.Thomas
	New Orleans:	M.Adams, A.Brooks, M.Burnett, D.Mays, A.Pankey, L.Taylor, J.Thomas
	Detroit:	M.Bennett, A.Brooks, D.Brown, Q.Dial, U.John, A.Pankey, J.Thomas
at	Chicago:	D.Brown, B.Bulaga, M.Burnett, Q.Dial, D.Mays, C.Odom
	Baltimore:	M.Adams, M.Burnett, A.Jones, K.King, T.Montgomery, C.Odom, A.Pankey
at	Pittsburgh:	D.Brown, K.Clark, A.Jones, C.Matthews, T.Montgomery, A.Pankey, L.Patrick
	Tampa Bay:	M.Adams, D.Brown, M.Clark, K.King, C.Odom, A.Pankey, L.Patrick.
at	Cleveland:	
at	Carolina:	
	Minnesota:	
	at at at	at Atlanta: Cincinnati: Chicago: at Dallas: at Minnesota: New Orleans: Detroit: at Chicago: Baltimore: at Pittsburgh: Tampa Bay: at Cleveland: at Carolina:

SEASON TOTALS: M.Adams (8), A.Pankey (7), D.Bakhtiari (4), B.Bulaga (4), M.Burnett (4), A.Brooks (4), D.Mays (4), C.Odom (4), L.Pipkins (4), J.Thomas (4), D.Brown (3), Q.Dial (3), D.House (3), A.Jones (3), K.King (3), T.Montgomery (3), L.Patrick (3), M.Daniels (2), M.Bennett (1), K.Brice (1), K.Clark (1), M.Clark (1), R.Cobb (1), J.Hawkins (1), U.John (1), C.Matthews (1), N.Perry (1), J.Ryan (1), J.Spriggs (1), L.Taylor (1).

NON-OFFENSIVE SCORES

REGULAR SEASON

Packers (2): D.Randall 21-yard interception return at Dal, Oct. 8; D.Lowry 62-yard fumble return vs. TB, Dec. 3.

Opponent (2): D.Trufant 15-yard fumble return at Atl, Sept. 17; W.Jackson 75-yard interception return vs. Cin, Sept. 24.

TIME SPENT IN THE LEAD

			D	D I
			Packers	Packers
Oppo	ner	<u>1t</u>	In Lead	Trailing
9/10		Sea	. 25:33	4:27
9/17	at	Atl	0:00	54:09
9/24		Cin	0:00	41:17
9/28		Chi	. 50:11	0:00
10/8	at	Dal	. 12:03	24:54
10/15	at	Min	0:00	20:59
10/22		NO	6:49	29:06
11/6		Det	0:00	51:56
11/12	at	Chi	. 25:18	0:00
11/19		Bal	0:00	44:56
11/26	at	Pit	. 17:39	10:09
12/3		TB	. 25:54	16:43
12/10	at	Cle		
12/17	at	Car		
12/23		Min		
12/31	at	Det		
SEAS	ON	l	2:43:27	4:58:36
SEAS	ON	AVG	.13:37	24:53

TWO-POINT CONVERSIONS

REGULAR SEASON Packers (0-2):

Opponent (1-1): B.Roethlisberger-A.Brown pass at Pit (Nov. 26)

PENALTIES AND REPLAY CHALLENGES

PENALTY STATISTICS

Regular Season Packers Opponent

Times Penalized after Offensive Gain	7	12
Gains Wiped Out, Offensive Penalties	50	160
Touchdowns Cost	2	1
Field Goals Cost	0	0
First Downs Lost	1	5
Intentional-Grounding Penalties	1	1
Defensive Pass Interference, Times Flagged	3	10
Yards Given Up	50	119
Defensive 3rd/4th Down Flags (kept drive alive	e) 8	9
Kick/Punt Return Penalties	8	7
Return Yards Wiped Out	170	66

Touchdowns nullified — GREEN BAY (2): A.Rodgers 3-yard pass to R.Cobb at Atl (Sept. 17), A.Rodgers 6-yard pass to D.Adams vs. Chi (Sept. 28)

OPPONENTS (1): J.Winston 6-yard pass to D.Jackson vs. TB (Dec. 3)

2017 REGULAR-SEASON REPLAY CHALLENGES

PACKERS (1/2)

Date, Opp.	Initial Ruling	Ruling
9/28, vs. Chi	Downed punt by J.Janis, no fumble	Upheld
10/8, at Dal	C.Beasley first-down reception	Reversed

OPPONENTS (2/4)

11/26, at Pit

Date, Opp.	Initial Ruling	Ruling
9/28, vs. Chi	M.Bennett first-down reception	Reversed
10/8, at Dal	E.Elliott stopped short of the line to gain	Reversed
11/12, at Chi	B.Cunningham out of bounds	Reversed
11/19, vs. Bal	S.Koch punt touchback	Upheld

REPLAY ASSISTANT (4/9)

Last two minu	ites of the half, overtime, turnovers and scoring plays	
Date, Opp.	Initial Ruling	Ruling
9/17 at Atl	A.Rodgers fumbles, recovered by D.Trufant	Upheld
9/24 vs. Cin	D.Adams fumbles, recovered by D.Kirkpatrick	Reversed
10/8 at Dal	A.Rodgers completed pass to A.Jones	Upheld
10/15 at Min	J.McKinnon touchdown	Upheld
10/15 at Min	B.Hundley completed touchdown pass to T.Montgomery	Reversed
11/19, vs. Bal	B.Hundley completed pass to J.Williams, fumble	Reversed
11/26, at Pit	D.Randall interception, not down by contact	Reversed
11/26, at Pit	L.Bell fumble	Upheld

B.Roethlisberger to A.Brown, completed pass. Confirmed

2017 REGULAR-SEASON PENALTIES ACCEPTED (73)

OFFENSE (25)

Delay of Game (3) — A.Rodgers vs. Sea (Sept. 10), A.Rodgers vs. Cin (Sept. 24), B.Hundley at Chi (Nov. 12)

False Start (8) — J.McCray at Atl (Sept. 17), R.Cobb at Atl (Sept. 17), L.Kendricks at Atl (Sept. 17), K.Murphy at Atl (Sept. 17), M.Bennett vs. Chi (Sept. 28), J.McCray at Dal (Oct. 8), B.Bulaga vs. NO (Oct. 22), B.Hundley vs. Bal (Nov. 19)

Holding (6) — J.Evans vs. Sea (Sept. 10), J.Evans vs Sea (Sept. 10), C.Linsley at Atl (Sept. 17), J.McCray vs. Chi (Sept. 28), C.Linsley at Min (Oct. 15), D.Bakhtiari vs. TB (Dec. 3)

Illegal Motion (1) — A.Rodgers at Atl (Sept. 17)

Intentional Grounding (1) — B.Hundley vs. Bal (Nov. 19)

Pass Interference (3) — M.Bennett at Atl (Sept. 17), G.Allison at Atl (Sept. 17), R.Rodgers vs. NO (Oct. 22)

Taunting (1) — R.Cobb vs. Sea (Sept. 10)

Tripping (1) — L.Kendricks vs. TB (Dec. 3)

Unnecessary Roughness (1) — M.Bennett vs. Sea (Sept. 10)

DEFENSE (28)

Encroachment (3) — D.Lowry vs. Chi (Sept. 28), D.Lowry vs. TB (Dec. 3), M.Daniels vs. TB (Dec. 3)

Facemask (1) — M.Evans vs. Cin (Sept.

Holding (3) — C.Matthews vs. Chi (Sept. 28), B.Martinez at Min. (Oct. 15), K.Clark at Chi (Nov. 12)

Horse-Collar Tackle (1) — K.Brice vs. NO (Oct. 22)

Illegal Contact (1) — J.Jones at Min. (Oct. 15)

Neutral-Zone Infraction (4) — Q.Rollins at Min. (Oct. 15), R.Jean Francois at Min. (Oct. 15), D.Lowry vs. NO (Oct. 22), M.Daniels vs. TB (Dec. 3)

Offside (4) — N.Perry vs. Sea (Sept. 10), N.Perry at Dal (Oct. 8), C.Matthews vs. Det (Nov. 6), A.Brooks at Chi (Nov. 12)

Pass Interference (3) — K.King vs. Cin (Sept. 24), J.Hawkins at Min. (Oct. 15), D.House at Pit (Nov. 26)

Roughing the Passer (1) — D.Lowry vs. Bal (Nov. 19)

Taunting (1) — D.Randall at Dal (Oct. 8)

Tripping (1) — B.Martinez vs. Bal (Nov.

Unnecessary Roughness (5) — H.Clinton-Dix vs. Chi (Sept. 28), B.Martinez at Dal (Oct. 8), J.Ryan at Min (Oct. 15), M.Daniels vs. Det (Nov. 7), H.Clinton-Dix vs. Bal (Nov. 19)

SPECIAL TEAMS (20)

Holding (3) — J.Williams vs. NO (Oct. 22), A.Ripkowski at Pit (Nov. 26), V.Biegel vs. TB (Dec. 3)

Illegal Block above the Waist (2) — J.Thomas at Chi (Nov. 12), L.Pipkins at Chi (Nov. 12)

Illegal Block in the Back (4) — J.Janis at Atl (Sept. 17), K.Fackrell vs. Cin (Sept. 24), J.Hawkins vs. Chi (Sept. 28), M.Evans at Min. (Oct. 15)

Illegal Formation (2) — Team vs. Chi (Sept. 28), K.Clark at Dal (Oct. 8)

Illegal Motion (1) — J.Jones vs. NO (Oct. 22)

Facemask (1) — J.Jones at Pit (Nov. 26)

Fair-Catch Interference (1) — J.Jones vs. NO (Oct. 22)

False Start (2) — M.Evans vs. Sea (Sept. 10), J.Jones vs. NO (Oct. 22)

Offsides (3) — J.Jones vs. Sea (Sept. 10), K.Brice at Dal (Oct. 8), D.Lowry vs. TB (Dec. 3)

Unsportsmanline Conduct (1) — M.McCarthy at Atl (Sept. 17)

WEEKLY INDIVIDUAL STATISTICAL LEADERS

REGULAR-SEASON PACKERS WEEKLY LEADERS

								Rush				Receivin	g				
			Scoring	Passing	Į.	Carries		Yards		Reception	s:	Yards		Tackles (Solo)	Sacks	
9/10		Seattle:	2 tied with 6								9:	R.Cobb	85	2 tied with	9	: 2 tied with	1.5
9/17	at	Atlanta:	T.Montgomery 12	: A.Rodgers	343	T.Montgomery	10	. T.Montgomery	35	D.Adams	8	D.Adams	99	H.Clinton-Dix	6 (5)	Matthews	1.5
9/24		Cincinnati:	J.Nelson 12				12	: T.Montgomery	35	T.Montgomery	8:	G.Allison		J.Jones	12 (11)	J.Jones	2.0
9/28		Chicago:	J.Nelson 12				13	: A.Jones		M.Bennett		J.Nelson		M.Burnett	10 (9)	: C.Matthews	1.0
10/8	at	Dallas:	D.Adams 12	: A.Rodgers	221	: A.Jones	19	: A.Jones	125	D.Adams	7:	D.Adams	66	B.Martinez	13 (10)	: N.Perry	1.0
10/15	at	Minnesota:	D.Adams 6	: B.Hundley	157	: A.Jones	13	: A.Jones	41	J.Nelson	6:	J.Nelson	60 :	B.Martinez	14 (2)	: None	
10/22		New Orleans:	2 tied 6	B.Hundley	87	: A.Jones				A.Jones		M.Bennett		B.Martinez	15 (13)	N.Perry	1.0
11/6		Detroit:	2 tied 6	: B.Hundley	245	2 tied	5	: T.Montgomery	33	D.Adams	7:	R.Cobb	58 :	B.Martinez	12 (8)	: 2 tied	0.5
11/12	at	Chicago:	M.Crosby 11	: B.Hundley	212	J.Williams	20	J.Williams	67	D.Adams	5:	D.Adams	90	D.House	9 (8)	N.Perry	3.0
11/19		Baltimore:	None	B.Hundley	239	J.Williams	18	J.Williams	57	D.Adams	8:	D.Adams	126	B.Martinez	9 (4)	3 tied	1.0
11/26	at	Pittsburgh:	J.Williams 12								5:	D.Adams	82 :	B.Martinez	17 (10)	: M.Daniels	1.0
12/3		Tampa Bay:	M.Crosby 8	B.Hundley	84	J.Williams	21	J.Williams	113	J.Nelson	5	D.Adams	42	H.Clinton-Dix	12 (6)	: C.Matthews	2.5
12/10	at	Cleveland:		:		:		:			:		:			:	
12/17	at	Carolina:		:		:		:			:					:	
12/23		Minnesota:		:		:		:			:					:	
12/31	at	Detroit:		:		:		:			:					:	

REGULAR-SEASON OPPONENTS WEEKLY LEADERS

								Rush	•			Receivin	ıg				
			Scoring	Passing	. :	Carries	:	<u>Yards</u>	:	Reception	<u>18</u>	<u>Yards</u>	:	Tackles (S	Solo)	Sacks	
9/10		Seattle:	B.Walsh 9	: R.Wilson	158:	C.Carson	6:	R.Wilson	40:	2 tied with	4 :	D.Baldwin	63 :	E.Thomas	11 (7)	: M.Bennett	1.5
9/17	at	Atlanta:	D.Freeman 12	M.Ryan	252 :	D.Freeman	19	D.Freeman	84 :	2 tied with	5	J.Jones	108	R.Alford	8 (7)	3 tied with	1.0
9/24		Cincinnati:	4 tied 6	: A.Dalton	212:	J.Mixon	18:	J.Mixon				A.Green	111:	D.Dennard	10 (7)	: C.Lawson	2.5
9/28		Chicago:	2 tied with 6	: M.Glennon	218 :	J.Howard	18	J.Howard	53 :	D.Thompson	5	K.Wright	51	D.Trevathan	13 (6)	2 tied with	1.0
10/8	at	Dallas:	C.Beasley 12					E.Elliott		J.Witten		J.Witten		J.Lewis	7 (5)	D.Irving	2.0
10/15	at	Minnesota:	J.McKinnon 12						1 69 :	A.Thielen	9	A.Thielen	96 :	E.Kendricks	11 (6)	: H.Smith	1.5
10/22		New Orleans:				M.Ingram			105 :	2 tied		T.Ginn Jr.	141 :	A.Klein	6 (6)	: A.Okafor	1.0
11/6		Detroit:	2 tied 12	: M.Stafford	361:	A.Abdullah				2 tied		G.Tate	113:	J.Davis	8 (7)	: 3 tied	1.0
11/12	at	Chicago:		M.Trubisky				J.Howard		D.Inman		D.Inman		N.Kwiatkoski	10 (9)	2 tied	1.0
11/19		Baltimore:	J.Tucker 11	J.Flacco	183 :	A.Collins	20:	A.Collins	49:	D.Woodhead	5:	M.Wallace		P.Onwuasor	10 (8)	: 3 tied	2.0
11/26	at			: B.Roethlisberge				L.Bell				A.Brown		R.Shazier	8 (7)	: C.Heyward	2.0
12/3		Tampa Bay:	C.Brate 12	J.Winston	270 :	P.Barber	23 :	P.Barber	102 :	2 tied	4 :	P.Barber	41 :	L.David	7 (5)	: W.Clarke	2.0
12/10	at	Cleveland:		:	;		:		:				:			:	
12/17	at	Carolina:		:	:		:		:		:		:			:	
12/23		Minnesota:		:	:		:		:		:		:			:	
12/31	at	Detroit:		:	:		:		:				:			:	
				:	:		:		:		:		:			:	

TURNOVER STATISTICS AND NOTES

TU	RN	OVE	R A	NA	LYS	IS				
	Р	acker	s	Р	acker	s				
		Take		I	Give		l			
		Aways		1	Aways				NFC	NFL
		<u>Fum</u>	<u>Tot</u>	<u>Int</u>	<u>Fum</u>			<u>Cum</u>	Rank_	<u>Rank</u>
SEA	0	1	1	1	0	1	0	0	5t	9t
Atl	0	0	0	1	1	2	-2	-2	14	25t
CIN	0	1	1	1	0	1	0	-2	12t	22t
CHI	2	2	4	0	0	0	+4	+2	3t	8t
Dal	1	2	3	0	1	1	+2	+4	2t	5t
Min	1	1	2	3	0	3	-1	+3	5	8t
NO	2	0	2	1	0	1	+1	+4	3t	6t
BYE	-	-	-	-	-	-	-	+4	4t	8t
DET	0	1	1	0	0	0	+1	+5	3t	6t
Chi	0	1	1	0	0	0	+1	+6	3t	6t
BAL	1	0	1	3	2	5	-4	+2	6t	13t
Pit	2	1	3 1	0	0	0	+3	+5	3t	9t
TB	0	1	1	1	0	0	0	+5	5	11
Cle										
Car										
MIN										
Det										
Total	9	11	20	11	4	15	+5	+5		

Regular-Season Takeaway	Breakdov	<u>/n</u>
1 .	<u>Packers</u>	Opponent
Total	20	15
Interceptions	9	10
Fumble Rec	11	4
Points off Turnovers	58	44
Touchdowns	8	6
Field Goals	1	3
Didn't attempt score	10	6

REGULAR-SEASON TOUCHDOWN RETURNS
Packers (2): D.Randall 21-yard interception return;
D.Lowry 62-yard fumble return.
Opponent (2): D.Trufant 15-yard fumble return;
W.Jackson 75-yard interception return.

HEN ecord 1-0 0-1 1-2 3-0 0-1 0-1 0-0 0-1 1-0 0-2 1-1 1-0 0-0 2-2 4-1 0-1 0-1 0-1	Postseason 0-0 0-0 0-0 0-0 0-0 0-0 0-0 0-0 0-0 0-
0-1 1-0 1-2 3-0 0-1 0-1 0-1 0-1 4-2 0-2 1-1 1-0 0-0 2-2 4-1 0-1	0-0 0-0 0-0 0-0 0-0 0-0 0-0 0-0 0-0 0-0
1-0 1-2 3-0 0-1 0-1 0-0 0-1 0-1 4-2 0-2 1-1 1-0 0-0 2-2 4-1 0-1	0-0 0-0 0-0 0-0 0-0 0-0 0-0 0-0 0-0 0-0
1-2 3-0 0-1 0-1 0-0 0-1 0-1 4-2 0-2 1-1 1-0 0-0 2-2 4-1 0-1	0-0 0-0 0-0 0-0 0-0 0-0 0-0 0-0 0-0 0-0
3-0 0-1 0-1 0-0 0-1 0-1 4-2 0-2 1-1 1-0 0-0 2-2 4-1 0-1	0-0 0-0 0-0 0-0 0-0 0-0 0-0 0-0 0-0 0-0
0-1 0-1 0-0 0-1 0-1 4-2 0-2 1-1 1-0 0-0 2-2 4-1 0-1	0-0 0-0 0-0 0-0 0-0 0-0 0-0 0-0 0-0 0-0
0-1 0-0 0-1 0-1 4-2 0-2 1-1 1-0 0-0 2-2 4-1 0-1	0-0 0-0 0-0 0-0 0-0 0-0 0-0 0-0 0-0 0-0
0-0 0-1 0-1 4-2 0-2 1-1 1-0 0-0 2-2 4-1 0-1 0-1	0-0 0-0 0-0 0-0 0-0 0-0 0-0 0-0 0-0 0-0
0-1 0-1 4-2 0-2 1-1 1-0 0-0 2-2 4-1 0-1	0-0 0-0 0-0 0-0 0-0 0-0 0-0 0-0 0-0 0-0
0-1 4-2 0-2 1-1 1-0 0-0 2-2 4-1 0-1	0-0 0-0 0-0 0-0 0-0 0-0 0-0 0-0
4-2 0-2 1-1 1-0 0-0 2-2 4-1 0-1	0-0 0-0 0-0 0-0 0-0 0-0 0-0 0-0
0-2 1-1 1-0 0-0 2-2 4-1 0-1	0-0 0-0 0-0 0-0 0-0 0-0 0-0
1-1 1-0 0-0 2-2 4-1 0-1 0-1	0-0 0-0 0-0 0-0 0-0 0-0 0-0
1-0 0-0 2-2 4-1 0-1 0-1	0-0 0-0 0-0 0-0 0-0
0-0 2-2 4-1 0-1 0-1	0-0 0-0 0-0 0-0
2-2 4-1 0-1 0-1	0-0 0-0 0-0
4-1 0-1 0-1	0-0 0-0
0-1 0-1	0-0
0-1	0 0
	0-0
0-0	
	0-0
0-1	0-0
4-2	0-0
1-2	0-0
1-2	0-0
0-0	0-0
0-0	0-0
3-2	0-0
3-2	0-0
0-0	0-0
0-2	0-0
	0-0
3-3	0-0
	0-0
	0-0
	0-0
5-4	0-0
1-1	0 0
	0-0
	0-2 1-3 3-3 2-0 0-0 5-4

TAKEAWAY SUMMARY (20)

HOME GAMES UPPERCASED IN BOLD

9/10		Seattle:	K.Fackrell (fumble recovery).
9/17	at	Atlanta:	None
9/24		Cincinnati:	Q.Rollins (fumble recovery).
9/28		Chicago:	J.Ryan (fumble recovery), B.Martinez (fumble recovery), H.Clinton-Dix (interception), K.Brice (interception).
10/8	at	Dallas:	D.Randall (interception), N.Perry (fumble recovery), Q.Rollins (fumble recovery).
10/15	at	Minnesota:	C.Matthews (fumble recovery), D.Randall (interception).
10/22		New Orleans:	D.House (interception), D.Randall (interception).
11/6		Detroit:	D.Randall (fumble recovery).
11/12	at	Chicago:	Fumble out of bounds in end zone.
11/19		Baltimore:	H.Clinton-Dix (interception).
11/26	at	Pittsburgh:	D.Randall (interception), B.Martinez (interception), B.Martinez (fumble recovery).
12/3		Tampa Bay:	D.Lowry (fumble recovery).
12/10	at	Cleveland:	
12/17	at	Carolina:	
12/23		Minnesota:	

SEASON TOTALS: D.Randall 5 (four interceptions, fumble recovery), B.Martinez 3 (two fumble recoveries, interception), H.Clinton-Dix 2 (two interceptions), Q.Rollins 2 (two fumble recoveries), K.Brice 1 (interception), K.Fackrell 1 (fumble recovery), D.House 1 (interception), D.Lowry 1 (fumble recovery), C.Matthews 1 (fumble recovery), N.Perry 1 (fumble recovery), J.Ryan 1 (fumble recovery).

Note: Only fumbles lost are credited. Fumbles in which the team maintained possession are not included.

GIVEAWAY SHMMARY (15)

Detroit:

12/31 at

GIV		WAL 30	IVIIVIAICI (13)
9/10		Seattle:	A.Rodgers (interception).
9/17	at	Atlanta:	A.Rodgers (interception), A.Rodgers (fumble).
9/24		Cincinnati:	A.Rodgers (interception).
9/28		Chicago:	None
10/8	at	Dallas:	N.Perry (fumble).
10/15	at	Minnesota:	B.Hundley 3 (three interceptions).
10/22		New Orleans:	B.Hundley (interception).
11/6		Detroit:	None
11/12	at	Chicago:	None
11/19		Baltimore:	B.Hundley 4 (three interceptions, fumble), D.Mays 1 (fumble).
11/26	at	Pittsburgh:	None
12/3		Tampa Bay:	B.Hundley (interception).
12/10	at	Cleveland:	
12/17	at	Carolina:	
12/23		Minnesota:	
12/31	at	Detroit:	

SEASON TOTALS: B.Hundley 9 (eight interceptions, fumble), A.Rodgers 4 (three interceptions, fumble), D.Mays 1 (fumble), N.Perry 1

TAKEAWAY POINTS

Packers Regular Season (58)

Opp.	Turnover	Result	Points
vs. Sea	Fumble	TD	7
vs. Chi	Fumble	TD	7
vs. Chi	Fumble	TD	7
vs. Chi	Interception	TD	7
at Dal	Interception	TD	6
at Min	Fumble	TD	7
at Min	Interception	FG	3
at Pit	Interception	TD	7
vs. TB	Fumble	TD	7
	vs. Sea vs. Chi vs. Chi vs. Chi at Dal at Min at Min at Pit	vs. Sea vs. Chi Fumble vs. Chi Fumble vs. Chi Interception at Dal at Min Interception at Pit Interception at Pit Interception	vs. Sea Fumble TD vs. Chi Fumble TD vs. Chi Fumble TD vs. Chi Interception TD at Dal Interception TD at Min Fumble TD at Min Interception FG at Pit Interception TD

Opponent Regular Season (44)

<u>Date</u>	Opp.	<u>Turnover</u>	<u>Result</u>	<u>Points</u>
9/17	at Atl	Interception	TD	7
9/17	at Atl	Fumble	TD	7
9/24	vs. Cin	Interception	TD	7
10/15	at Min	Interception	TD	7
10/15	at Min	Interception	FG	3
11/19	vs. Bal	Interception	FG	3
11/19	vs. Bal	Fumble	FG	3
11/19	vs. Bal	Interception	TD	7

REGULAR-SEASON PLAYER PARTICIPATION

NFL WEEK	1	2	3	4	5 at DAI	6	7	9 DET	10	11	12	13 TB	14 15	16	17	— Season Totals —
<u>Player</u> Adams, Davante	SEA 3WR	at ATL 3WR	CIN WR	CHI 3WR	at DAL 3WR	at MIN 3WR	<u>NO</u> 3WR	DET 3WR	at CHI 3WR	BAL 3WR	at PIT 3WR	<u>TB</u> 3WR	at CLE at CAR	MIN	at DET	GP GS DNP INA 12 12 0 0
Adams, Montravius	INA	INA	SUB	INA	INA	INA	INA	SUB	SUB	INA	SUB	INA				4 0 0 8
Allison, Geronimo	SUS	SUB	SUB	SUB	SUB	SUB	SUB	SUB	SUB	SUB	SUB	SUB				11 0 0 0
Amichia, Kofi	PS	PS	PS	PS	PS	PS	PS	PS	PS	PS	PS	PS				0 0 0 0
Bakhtiari, David	LT	INA	INA	INA	INA	LT	LT	LT	LT	LT	LT	LT				8 8 0 4
Barclay, Don	IR	IR	IR	IR	IR	IR	IR	-	-	-	-	-				0 0 0 0
Bennett, Martellus	TE	TE	TE	TE	TE	TE	TE	INA	-	-	-	-				7 7 0 1
Biegel, Vince	PUP	PUP	PUP	PUP	PUP	PUP	PUP	SUB	SUB	SUB	SUB	SUB				5 0 0 0
Brice, Kentrell	SUB	SS	INA	SUB	SUB	SS	SS	IR	IR	IR	IR	IR				6 3 0 1
Brooks, Ahmad	SUB PS	INA PS	LOLB PS	ROLB PS	SUB	INA PS	INA PS	INA INA	SUB	SUB DNP	SUB INA	SUB INA				8 2 0 4 0 0 1 4
Brown, Donatello Bulaga, Bryan	INA	INA	RT	INA	RT	RT	RT	RT	INA	IR	IR	IR				5 5 0 4
Burnett, Morgan	SS	ILB	3CB	SS	SS	INA	INA	ILB	INA	INA	SS	SS				8 8 0 4
Byrd, Emanuel	-	-	-	-	-	-	-	PS	PS	PS	PS	PS				0 0 0 0
Callahan, Joe	PS	PS	PS	PS	PS	PS	DNP	DNP	DNP	DNP	DNP	DNP				0 0 6 0
Clark, Kenny	NT	NT	NT	NT	NT	NT	NT	NT	NT	NT	INA	NT				11 11 0 1
Clark, Michael	PS	PS	PS	PS	PS	PS	PS	PS	PS	PS	PS	INA				0 0 0 1
Clinton-Dix, Ha Ha	FS	FS	FS	FS	FS	FS	FS	FS	FS	FS	FS	FS				12 12 0 0
Cobb, Randall	WR	WR	INA	WR	WR	WR	WR	WR	WR	WR	WR	WR				11 11 0 1
Crosby, Mason Daniels, Mike	SUB DT	SUB DT	SUB INA	SUB INA	SUB DT	SUB DT	SUB DT	SUB DT	SUB	SUB DT	SUB DT	SUB DT				12 0 0 0 10 10 0 2
Davis, Trevor	SUB	SUB	SUB	SUB	SUB	SUB	SUB	SUB	SUB	SUB	SUB	SUB				12 0 0 0
Dial, Quinton	INA	SUB	SUB	DT	SUB	SUB	SUB	INA	INA	SUB	NT	SUB				10 2 0 2
Evans, Jahri	RG	RG	RG	RG	RG	RG	RG	RG	RG	RG	RG	RG				12 12 0 0
Evans, Jerod	-	-	-	-	-	-	PS	PS	PS	PS	PS	PS				0 0 0 0
Evans, Marwin	SUB	SUB	SS	SUB	SUB	SUB	SUB	SUB	SUB	SUB	SUB	SUB				12 1 0 0
Fackrell, Kyler	SUB	SUB	SUB	SUB	SUB	SUB	SUB	SUB	SUB	SUB	ROLB	SUB				12 1 0 0
Gilbert, Reggie	PS	PS	PS	PS	PS	PS	PS	PS	PS	PS	PS	PS				0 0 0 0
Goode, Brett	SUB	SUB	SUB	IR		-	-	- DUD	-	SUB	SUB	SUB				6 0 0 0
Goodson, Demetri Greene, Darrell	PUP -	PUP PS	PUP PS	PUP PS	PUP PS	PUP PS	PUP PS	PUP PS	PUP PS	PUP PS	PUP PS	PUP PS				$ \begin{array}{cccccccccccccccccccccccccccccccccccc$
Gunter, LaDarius	SUB	- -	-	-	-	-	-	-	-	-	-	-				1 0 0 0
Hart, Derek	-	_	_	_	_	_	_	SUB	SUB	_	_	_				2 0 0 0
Hawkins, Josh	INA	SUB	SUB	SUB	SUB	RCB	SUB	SUB	SUB	SUB	SUB	SUB				11 1 0 1
House, Davon	LCB	LCB	INA	INA	LCB	INA	LCB	LCB	RCB	LCB	LCB	LCB				9 9 0 3
Hundley, Brett	DNP	DNP	DNP	SUB	DNP	SUB	QB	QB	QB	QB	QB	QB				8 6 4 0
Janis, Jeff	SUB	SUB	SUB	SUB	SUB	SUB	SUB	SUB	SUB	SUB	SUB	SUB				12 0 0 0
Jean Francois, Ricky	/ SUB	-	SUB	SUB	SUB	SUB	SUB	-	-	-	-	-				6 0 0 0
John, Ulrick	- INIA	- CLID	- CLID	DNP	DNP	SUB	DNP	INA	SUB	DNP	SUB	SUB				4 0 4 1
Jones, Aaron Jones, Josh	INA SUB	SUB SUB	SUB ILB	SUB SUB	RB SUB	SUB SUB	RB SUB	RB SS	RB SS	INA SS	INA SUB	SUB SUB				9 4 0 3 12 4 0 0
Kallon, Francis	-	-	-	-	- 300	-	-	-	-	-	PS	-				0 0 0 0
Kendricks, Lance	SUB	SUB	2TE	SUB	SUB	SUB	SUB	TE	TE	TE	TE	SUB				12 5 0 0
Kerridge, Joe	-	-		-	-	-	-	-	-	SUB	SUB	SUB				3 0 0 0
King, Kevin	SUB	SUB	RCB	RCB	RCB	INA	RCB	RCB	SUB	INA	SUB	INA				9 5 0 3
Linsley, Corey	С	С	С	С	С	С	С	С	С	С	С	С				12 12 0 0
Lowry, Dean	DE	SUB	DE	DE	DE	DE	DE	SUB	DE	DE	DE	DE				12 10 0 0
Lunsford, Izaah	PS	PS	PS	PS	PS	PS	PS	PS	PS	PS	PS	PS				0 0 0 0
Martinez, Blake Mathews, Derrick	ILB PS	ILB PS	ILB PS	ILB PS	ILB PS	ILB PS	ILB PS	ILB PS	ILB	ILB PS	ILB PS	ILB				12 12 0 0 0 0 0 0
Matthews, Clay	LOLB	LOLB	ROLB	LOLB	ROLB	ROLB	LOLB	LOLB	LOLB	ROLB	INA	LOLB				11 11 0 1
Mays, Devante	SUB	INA	SUB	INA	SUB	DNP	INA	DNP	INA	SUB	DNP	SUB				5 0 3 4
McCaffrey, Max	-	-	-	-	-	-	-	PS	PS	PS	PS	PS				0 0 0 0
McCray, Justin	SUB	RT	SUB	RT	LG	SUB	LG	SUB	RT	RT	DNP	DNP				10 6 2 0
Montgomery, Ty	RB	RB	RB	RB	INA	RB	SUB	SUB	SUB	INA	INA	IR				8 5 0 3
Murphy, Kyle	RT	LT	LT	IR	IR	IR	IR	IR	IR	IR	IR	IR				3 3 0 0
Nelson, Jordy	WR	WR DNP	WR	WR	WR	WR	WR	WR	WR	WR	WR	WR				12 12 0 0 6 0 2 4
Odom, Chris Pankey, Adam	SUB PS	DNP	SUB DNP	SUB DNP	INA INA	SUB INA	SUB INA	SUB INA	INA DNP	INA INA	DNP INA	INA INA				6 0 2 4 0 0 4 7
Patrick, Lucas	INA	SUB	SUB	LG	SUB	SUB	SUB	SUB	SUB	SUB	INA	INA				9 2 0 3
Pepper, Taybor	-	-	-	SUB	SUB	SUB	SUB	IR	IR	IR	IR	IR				4 0 0 0
Perry, Nick	ROLB	ROLB	INA	SUB	LOLB	LOLB	ROLB	ROLB	ROLB	LOLB	LOLB	ROLB				11 10 0 1
Pipkins, Lenzy	INA	INA	SUB	INA	INA	SUB	SUB	SUB	SUB	SUB	SUB	SUB				8 0 0 4
Pringle, Raysean	-	-	-	-	-	-	-	-	-	-	-	PS				0 0 0 0
Randall, Damarious		RCB	LCB	LCB	SUB	LCB	SUB	3CB	LCB	RCB	RCB	RCB				12 10 0 0
Ripkowski, Aaron	SUB	SUB	SUB	SUB	SUB	SUB	SUB	SUB	SUB	SUB	SUB	FB				12 1 0 0
Rodgers, Aaron	QB	QB	QB	QB	QB	QB	IR	IR	IR	IR	IR	IR				6 6 0 0 12 0 0 0
Rodgers, Richard Rollins, Quinten	SUB SUB	SUB 3CB	SUB SUB	SUB SUB	SUB SUB	SUB SUB	SUB IR	SUB IR	SUB	SUB IR	SUB IR	SUB IR				12 0 0 0 6 1 0 0
Ryan, Jake	ILB	SUB	INA	ILB	ILB	ILB	ILB	SUB	ILB	ILB	ILB	ILB				11 9 0 1
Spriggs, Jason	SUB	INA	IR	IR	IR	IR	IR	IR	IR	SUB	RT	RT				4 2 0 1
Taylor, Lane	LG	LG	LG	LT	LT	LG	INA	LG	LG	LG	LG	LG				11 11 0 1
Talley, David	IR	IR	IR	IR	IR	IR	IR	IR	IR	IR	IR	IR				0 0 0 0
Thomas, Ahmad	-	-	-	-	-	-	-	-	-	-	-	PS				0 0 0 0
Thomas, Joe	SUB	SUB	SUB	SUB	INA	INA	INA	INA	SUB	SUB	SUB	SUB				8 0 0 4
Vogel, Justin	SUB	SUB	SUB	SUB	SUB	SUB	SUB	SUB	SUB	SUB	SUB	SUB				12 0 0 0
Waters, Herb	IR • BC	IR DC	IR	IR	IR	IR DC	IR	IR	IR	IR	IR	IR				0 0 0 0
Whitehead, Jermaine Williams, Jamaal	e PS SUB	PS SUB	PS SUB	PS SUB	PS SUB	PS SUB	SUB SUB	SUB SUB	SUB SUB	SUB RB	SUB RB	SUB RB				6 0 0 0 12 3 0 0
Yancey, DeAngelo	PS	PS	PS	PS	PS	PS	PS	PS	PS	PS	PS	PS				0 0 0 0
. 255, 20/ mg0/0	. 0	. 0	. 0	. 0		. 0	. 0	. 0		. 0	. 0	. 0	I			5 5 6 6

SEASON-HIGHS/W-L BREAKDOWN

INDIVIDUAL

Longest Scoring Run — 46, A.Jones, Oct. 22 vs. New Orleans Longest Non-Scoring Run — 25, J.Williams, Dec. 3 vs. Tampa Bay

Longest Scoring Pass — 55, B.Hundley to D.Adams, Nov. 26 at Pittsburgh Longest Non-Scoring Pass — 72, A.Rodgers to G.Allison, Sept. 24 vs. Cincinnati

Longest Kickoff Return — 34, T.Davis, Nov. 12 at Chicago Longest Punt Return — 33, T.Davis, Sept. 24 vs. Cincinnati Longest Interception Return — 21t, D.Randall, Oct. 8 at Dallas Longest Fumble Return — 63, C.Matthews, Oct. 15 at Minnesota

Longest Punt - 62, J. Vogel, Sept. 28 vs. Chicago

Longest Field Goal — 50, M.Crosby, Nov. 12 at Chicago Most Field Goals Attempted — 4, M.Crosby, Nov. 12 at Chicago Most Field Goals Made — 3, M.Crosby, Nov. 12 at Chicago

Most Touchdowns - 2, five times, most recently J.Williams, Nov. 26 at Pittsburgh Most Rushing Attempts — 21, J.Williams twice, most recently Dec. 3 vs. Tampa Bay Most Rushing Yards — 131, A.Jones, Oct. 22 vs. New Orleans

Most Passing Attempts — 50, A.Rodgers, Sept. 17 at Atlanta Most Completions — 33, A.Rodgers, Sept. 17 at Atlanta Most Passing Yards — 343, A.Rodgers, Sept. 17 at Atlanta Most Touchdown Passes — 4, A.Rodgers, Sept. 28 vs. Chicago

Most Receptions - 9, R.Cobb, Sept. 10 vs. Seattle Most Receiving Yards — 126, D.Adams, Nov. 19 vs. Baltimore

Most Total Yards from Scrimmage — 138, A.Jones, Oct. 22 vs. New Orleans

Most Defensive Interceptions — 1, nine times, most recently B.Martinez and D.Randall, Nov. 26 at Pittsburgh Most Tackles — 17. B.Martinez, Nov. 26 at Pittsburgh Most Solo Tackles — 13, B.Martinez, Oct. 22 vs. New Orleans

Most Sacks — 3.0, N.Perry, Nov. 12 at Chicago

Most Passes Defensed — 3, four times, most recently D.Randall, Nov. 26 at Pittsburgh

<u>TEAM</u>

Offensive Most..

First Downs - 26, Sept. 10 vs. Seattle Rushing Attempts — 37, Nov. 12 at Chicago Rushing Yards — 199, Dec. 3 vs. Tampa Bay Pass Attempts — 50, Sept. 17 at Atlanta Completions - 33, Sept. 17 at Atlanta TDs Thrown — 4, Sept. 28 vs. Chicago Ints. Thrown — 3, two times, most recently Nov. 19 vs. Baltimore

Net Passing Yards — 308, Sept. 17 at Atlanta Offensive Plays — 74, Sept. 10 vs. Seattle Total Offense — 370, Sept. 10 vs. Seattle Time of Possession - 39:13, Sept. 10 vs. Seattle Turnovers — 5, Nov. 19 vs. Baltimore Fumbles - 4, Nov. 19 vs. Baltimore Fumbles Lost — 2, Nov. 19 vs. Baltimore

Longest Scoring Drives

Plays — 14, two times, most recently Dec. 3 vs. Tampa Bay Yards — 88, Oct. 8 at Dallas Time — 7:43, two times, most recently Oct. 8 at Dallas Shortest Scoring Drives Plays — 1, Sept. 10 vs. Seattle

Yards — 3, Sept. 28 vs. Chicago Time - 0:06, Sept. 10 vs. Seattle

Defensive Fewest...

First Downs Allowed — 12, Sept. 10 vs. Seattle Rushing Att. Allowed — 17, Nov. 12 at Chicago Rushing Yards Allowed — 55, Nov. 12 at Chicago Pass Att. Allowed — 27, two times, most recently Sept. 24 vs. Cincinnati Pass Comp. Allowed — 14, Sept. 10 vs. Seattle Net Passing Yards Allowed — 135, Sept. 10 vs. Seattle Total Plays Allowed — 48, Sept. 10 vs. Seattle Total Yards Allowed — 225, Sept. 10 vs. Seattle

Defensive Most..

Takeaways — 4, Sept. 28 vs. Chicago Interceptions — 2, three times, most recently Nov. 26 at Pittsburgh Fumbles Forced — 2, two times, most recently Nov. 6 vs. Detroit Fumbles Recovered - 2, two times, most recently Oct. 8 at Dallas Passes Defensed — 9, two times, most recently Nov. 26 at Pittsburgh Sacks — 7, Dec. 3 vs. Tampa Bay

		regular se			regular se			regular sea			resent	
0 "	<u>Home</u>	Road	Overall :	<u>Home</u>	Road	Overall	: Home	Road	Overall	<u>Home</u>	Road	
Overall	4-3	2-3	6-6	6-2	4-4	10-6	5-3	5-3	10-6	:156-50-1	104-101	260-151-1
On Grass	4-3	1-1	5-4	6-2	3-2	9-4	· 5-3	4-3	9-6	:156-50-1	59-40	215-90-1
On Artificial Surfaces	0-0	1-2	1-2	0-0	1-2	1-2	: 0-0	1-0	1-0	: 0-0	45-63	45-63
In Open-Air Stadiums	4-3	1-2	5-5	6-2	3-2	9-4	· 5-3	4-2	9-5	156-50-1	67-63	223-113-1
In Indoor Stadiums	0-0	1-1	1-1	0-0	1-2	1-2	: 0-0	1-1	1-1	: 0-0	37-38	37-38
vs. Division Opponents	1-1	1-1	2-2 :	3-0	2-1	5-1	: 0-3	3-0	3-3	68-18-1	49-38	117-56-1
vs. NFC	3-2	2-2	5-4	5-1	3-3	8-4	3-3	4-2	7-5	120-34-1	80-74	200-108-1
vs. AFC	1-1	0-1	1-2	1-1	1-1	2-2	2-0	1-1	3-1	36-16	24-27	60-44
When scoring first	1-1	1-0	2-1	6-0	4-1	10-1	5-2	3-0	8-2	111-20-1	64-36	175-56-1
When Opponent scored first	3-2	1-3	4-5	0-2	0-3	0-5	0-1	2-3	2-4	44-30	40-65	84-95
In overtime	2-0	0-0	2-0	0-0	0-0	0-0	: 0-0	0-0	0-0	7-3-1	1-5	8-8-1
When leading after first quarter	1-1	0-1	1-2	5-0	1-1	6-1	5-2	3-1	8-3	95-15-1	54-25	149-40-1
When leading at halftime	2-1	1-0	3-1	6-0	2-1	8-1	5-0	3-0	8-0	: 123-10	80-27	203-37
When leading after third quarter	3-0	1-0	4-0	5-0	4-0	9-0	: 4-0	4-0	8-0	: 129-5	93-22	222-27
When trailing after first quarter	1-1	1-0	2-1	0-2	0-3	0-5	: 0-0	1-2	1-2	: 27-25	19-47	46-72
When trailing at halftime	2-2	1-2	2-4	0-2	1-3	1-5	: 0-2	2-3	2-5	24-34-1	20-63	44-97-1
When trailing after third quarter	1-3	1-2	2-5	0-2	0-4	0-6	1-3	1-3	2-6	: 17-42-1	8-77	25-119-1
When tied at halftime	0-0	0-1	0-1	0-0	1-0	1-0	: 0-1	0-0	0-1	9-6	4-10	13-16
On Thursday	1-0	0-0	1-0	1-0	0-0	1-0	0-1	1-0	1-1	6-1	5-7	11-8
On Friday	0-0	0-0	0-0	0-0	0-0	0-0	: 0-0	0-0	0-0	: 0-0	1-0	1-0
On Saturday	0-0	0-0	0-0	1-0	0-0	1-0	: 0-0	0-0	0-0	: 2-0	2-0	4-0
On Sunday/Early Games	1-2	1-1	2-3	2-0	2-1	4-1	1-1	1-1	2-2	93-27-1	48-48	141-75-1
On Sunday/Late Afternoon Games	2-0	1-0	3-0	1-2	0-1	1-3	2-0	3-1	5-1	30-13	24-22	54-35
On Sunday/Night Games	0-0	0-2	0-2	1-0	1-2	2-2	1-1	0-1	1-2	13-3	11-9	24-12
On Monday	0-1	0-0	0-1	0-0	1-0	1-0	: 1-0	0-0	1-0	12-7	12-13	24-20
When Packers had 100-yard rusher	1-1	1-0	2-1	1-0	1-0	2-0	2-1	1-0	3-1	40-11-1	31-9	71-20-1
When Packers had 100-yard receiver	1-1	0-0	1-1	6-0	2-2	8-2	2-1	2-0	4-1	: 76-17	45-34	121-51
When Packers had 300-yard passer	2-0	0-1	2-1	2-0	2-2	4-2	1-1	0-1	1-2	40-13	33-23	73-36
When Opponent had 100-yard rusher	1-1	1-0	2-1 :	0-1	0-2	0-3	2-0	1-1	3-1	: 26-22-1	21-30	47-52-1
When Opponent had 100-yard receiver	1-2	0-2	1-4	2-0	1-3	3-3	: 2-0	2-2	4-2	49-18	29-39	78-57
When Opponent had 300-yard passer	0-2	0-1	0-3 :	2-0	3-1	5-1	: 1-0	0-1	1-1	25-9	18-21	43-30
• • •			:				•			:		

TRANSACTIONS BY DATE

1/24	Signed C Jacob Flores, LB Reggie Gilbert, WR Antwan Goodley, LB Derrick Mathews, G Lucas Patrick,	5/8	Signed LB Josh Letuligasenoa, CB Raysean Pringle, RB William Stanback, LB David Talley and S	9/3	Signed LB Ahmad Brooks; Claimed LB Chris Odom off waivers from the Atlanta Falcons; Placed G/T Don	10/30	Signed FB Joe Kerridge to the practice squad; Released G Darrell Greene from the practice squad.
	DT Brian Price, TE Beau Sandland		Aaron Taylor; Released WR Antwan		Barclay on injured reserve; Traded LB	11/1	Released DT Ricky Jean Francois.
1/27	and S Jermaine Whitehead Signed LS Taybor Pepper	5/11	Goodley and LS Taybor Pepper Signed CB Kevin King	9/3	Jayrone Elliott to the Dallas Cowboys; Signed G Kofi Amichia, CB Donatello	11/3	Activated LB Vince Biegel from reserve/ physically unable to perform; Signed
2/7	Released RB James Starks	5/19	Signed S Josh Jones	3/0	Brown, QB Joe Callahan, WR Michael		LS Derek Hart; Signed CB Donatello
2/8	Released CB Sam Shields	8/5	Signed TE Emanuel Byrd		Clark, LB Reggie Gilbert, DT Izaah		Brown to the active roster from the
3/8	Re-signed P Jacob Schum	8/5	Placed CB Herb Waters on injured		Lunsford, LB Derrick Mathews, G/T		practice squad; Signed TE Emanuel
3/9	Re-signed LB Nick Perry		reserve		Adam Pankey, S Jermaine Whitehead		Byrd to the practice squad; Placed S
3/10	Re-signed T/G Don Barclay; Signed TE	8/8	Released DT Letroy Guion		and WR DeAngelo Yancey to the		Kentrell Brice and LS Taybor Pepper
0/44	Martellus Bennett	8/12	Signed LS Brett Goode	0/5	practice squad	11/0	on injured reserve.
3/11 3/14	Signed TE Lance Kendricks Re-signed LB Javrone Elliott	8/13	Placed TE Beau Sandland on injured reserve	9/5	Signed DT Quinton Dial; Released DT Christian Ringo.	11/8 11/11	Waived TE Martellus Bennett. Released LB Derrick Mathews from the
3/14	Re-signed RB Joe Kerridge and LB		Claimed DE Shaneil Jenkins off waivers	9/12	Released CB LaDarius Gunter;	11/11	practice squad.
0/10	Jordan Tripp; Signed CB Davon		from the Seattle Seahawks.	J/ 12	Activated WR Geronimo Allison from	11/13	Signed LB Derick Mathews to the prac-
	House	8/15	Released DE Shaneil Jenkins		exempt status.	,	tice squad.
3/20	Re-signed LB Joe Thomas	8/28	Released LS Derek Hart, WR Colby	9/13	Signed G/T Adam Pankey to the active	11/14	Signed LS Brett Goode; Released LS
3/23	Re-signed RB Christine Michael		Pearson and RB William Stanback		roster from the practice squad;		Derek Hart.
3/24	Signed DT Ricky Jean Francois	9/2	Released G Kofi Amichia, CB Donatello		Released DT Ricky Jean Francois;	11/18	Signed FB Joe Kerridge to the active
3/29	Signed G Justin McCray		Brown, TE Emanuel Byrd, QB Joe		Signed G Darrell Greene to the prac-		roster from the practice squad;
3/31 4/5	Signed LS Derek Hart Re-signed RB Don Jackson		Callahan, LB Johnathan Calvin, WR Michael Clark, WR Montay Crockett,	9/21	tice squad. Signed DT Ricky Jean Francois; Placed		Activated T Jason Spriggs from injured reserve; Placed T Bryan
4/3 4/11	Released CB Makinton Dorleant		WR Malachi Dupre, G Thomas Evans,	9/21	T Jason Spriggs on injured reserve.		Bulaga on injured reserve.
4/13	Re-signed DT Christian Ringo		LB Reggie Gilbert, G Geoff Gray, LB	9/25	Signed LS Taybor Pepper; Placed LS	11/22	Signed T Francis Kallon to the practice
4/14	Re-signed WR Geronimo Allison		Cody Heiman, DT Calvin Hertelou, QB	0/20	Brett Goode on injured reserve.	,	squad.
4/26	Signed G Jahri Evans		Taysom Hill, CB Daquan Holmes, T	9/26	Signed T Ulrick John from Arizona's	11/28	Released T Francis Kallon and LB
5/1	Released RB Don Jackson and RB		Robert Leff, LB Josh Letuligasenoa,		practice squad; Placed T Kyle Murphy		Derrick Matthews from the practice
E /E	Christine Michael		DT Izaah Lunsford, LB Derrick	10/10	on injured reserve.	44/00	squad.
5/5	Signed G Kofi Amichia, WR Malachi		Mathews, WR Max McCaffrey, G/T	10/16	Signed QB Joe Callahan to the active	11/29	Signed LB Ahmad Thomas to the prac- tice squad.
	Dupre, RB Aaron Jones, RB Devante Mays and WR DeAngelo Yancey		Adam Pankey, TE Aaron Peck, RB Kalif Phillips, DT Brian Price, CB		roster; Placed CB Quentin Rollins on injured reserve.	11/30	Signed CB Raysean Pringle to the
5/5	Signed CB Donatello Brown, LB		Raysean Pringle, S Aaron Taylor, LB	10/20	Placed QB Aaron Rodgers on injured	11/00	practice squad.
0,0	Johnathan Calvin, WR Michael Clark,		Jordan Tripp, S Jermaine Whitehead	10/20	reserve.	12/1	Signed WR Michael Clark to the active
	WR Montay Crockett, G Thomas		and WR DeAngelo Yancey; Placed	10/21	Signed S Jermaine Whitehead to the		roster from the practice squad;
	Evans, G Geoff Gray, LB Cody		LB Vince Biegel and CB Demetri		active roster from the practice squad.		Placed RB Ty Montgomery on injured
	Heiman, QB Taysom Hill, DT Izaah		Goodson on reserve/physically	10/24	Signed WR Max McCaffrey to the prac-		reserve.
	Lunsford, G/T Adam Pankey, TE		unable to perform; placed FB Joe		tice squad; Released G/T Don Barclay		
	Aaron Peck, RB Kalif Phillips, CB Lenzy Pipkins, CB David Rivers and P		Kerridge and LB David Talley on injured reserve; Placed WR Geronimo		from injured reserve.		
	Justin Vogel		Allison on the reserve/suspended list				
	ououn vogoi		Amount on the reserve/suspended list				

TRANSACTIONS BY PLAYER

	IKANSACTIO	NS DI FLATER	
Allison, Geronimo - WR	Flores, Jacob - C	Kerridge, Joe - FB	Pipkins, Lenzy - CB
4/14/17 Re-signed	1/24/17 Signed	3/15/17 Re-signed	5/5/17 Signed
9/2/17 Placed on reserve/suspended list	Gilbert, Reggie - LB	9/2/17 Placed on injured reserve	Price, Brian - DT
9/12/17 Activated from exempt status	1/24/17 Signed	10/30/17 Signed to practice squad	1/24/17 Signed
Amichia, Kofi - G	9/2/17 Released	11/18/17 Signed to active roster	9/2/17 Released
5/5/17 Signed	9/3/17 Signed to practice squad	King, Kevin - CB	Pringle, Raysean - CB
9/2/17 Released	Goode, Brett - LS	5/11/17 Signed	5/8/17 Signed 11/30/17 Signed to practice squad
9/3/17 Signed to practice squad Barclay, Don - T/G	8/12/17 Signed 9/21/17 Placed on injured reserve	Letuligasenoa, Josh - LB 5/8/17 Signed	11/30/17 Signed to practice squad Ringo, Christian - DT
3/10/17 Re-signed	11/14/17 Signed	9/2/17 Released	4/13/17 Re-signed
9/3/17 Placed on injured reserve	Goodley, Antwan - WR	Lunsford, Izaah - DT	9/5/17 Released
10/24/17 Released from injured reserve	1/24/17 Signed	5/5/17 Signed	Rivers. David - CB
Bennett, Martellus - TE	5/8/17 Released	9/2/17 Released	5/5/17 Signed
3/10/17 Signed	Guion, Letroy - DT	9/3/17 Signed to practice squad	Rodgers, Aaron - QB
11/8/17 Waived	8/8/17 Released	Mathews, Derrick - LB	10/20/17 Placed on injured reserve
Biegel, Vince - LB	Gunter, LaDarius - CB	1/24/17 Signed	Rollins, Quinten - CB
11/3/17 Activated from reserve/PUP	9/12/17 Released	9/2/17 Released	10/16/17 Placed on injured reserve
Brice, Kentrell - S	Gray, Geoff - G	9/3/17 Signed to practice squad	Sandland, Beau - TE
11/3/17 Placed on injured reserve Brown, Donatello - CB	5/5/17 Signed 9/2/17 Released	11/11/17 Released from practice squad 11/13/17 Signed to practice squad	1/24/17 Re-signed 8/13/17 Placed on injured reserve
5/5/17 Signed	Greene, Darrell - G	11/28/17 Released from practice squad	Schum, Jacob - P
9/2/17 Released	9/13/17 Signed to practice squad	Mays, Devante - RB	3/8/17 Re-signed
9/3/17 Signed to practice squad	10/30/17 Released from practice squad	5/5/17 Signed	Shields, Sam - CB
11/3/17 Signed to active roster	Hart, Derek - LS	McCray, Justin - G	2/8/17 Released
Bulaga, Bryan - T	3/31/17 Signed	3/29/17 Signed	Spriggs, Jason - T
11/18/17 Placed on injured reserve	8/28/17 Released	McCaffrey, Max - WR	9/21/17 Placed on injured reserve
Byrd, Emanuel - TE	11/3/17 Signed	9/2/17 Released	11/18/17 Activated from injured reserve
8/5/17 Signed	11/14/17 Released	10/24/17 Signed to practice squad	Stanback, William - RB
9/2/17 Released 11/3/17 Signed to practice squad	Heiman, Cody - LB 5/5/17 Signed	Michael, Christine - RB 3/23/17 Re-signed	5/8/17 Signed 8/28/17 Released
11/3/17 Signed to practice squad Callahan. Joe - QB	9/2/17 Released	3/23/17 Re-signed 5/1/17 Released	Starks. James - RB
9/3/17 Signed to practice squad	Hill. Taysom - QB	Montgomery, Ty - RB	2/7/17 Released
10/16/17 Signed to active roster	5/5/17 Signed	12/1/17 Placed on injured reserve	Talley, David - LB
Calvin. Johnathan - LB	9/2/17 Released	Murphy, Kyle - T	5/8/17 Signed
5/5/17 Signed	House, Davon - CB	9/26/17 Placed on injured reserve	9/2/17 Placed on injured reserve
9/2/17 Released	3/15/17 Signed	Pankey, Adam - G/T	Taylor, Aaron - S
Clark, Michael - WR	Jackson, Don - RB	5/5/17 Signed	5/8/17 Signed
5/5/17 Signed	4/5/17 Re-signed	9/2/17 Released	9/2/17 Released
9/2/17 Released	5/1/17 Released	9/3/17 Signed to practice squad	Thomas, Ahmad - LB
9/3/17 Signed to practice squad 12/1/17 Signed to active roster	Jean Francois, Ricky - DT	9/13/17 Signed to active roster	11/90/17 Signed to practice squad Thomas, Joe - LB
12/1/17 Signed to active roster Crockett, Montay - WR	3/24/17 Signed 9/13/17 Released	Patrick, Lucas - G 1/24/17 Signed	3/20/17 Re-signed
5/5/17 Signed	9/21/17 Signed	Pearson, Colby - WR	Tripp, Jordan - LB
9/2/17 Released	11/1/17 Released	8/28/17 Released	3/15/17 Re-signed
Dorleant, Makinton - CB	Jenkins, Shaneil - DE	Peck, Aaron - TE	9/2/17 Released
4/11/17 Released	8/13/17 Claimed off waivers from SEA	5/5/17 Signed	Vogel, Justin - P
Dial, Quinton - DT	5/5/17 Released	9/2/17 Released	5/5/17 Signed
9/5/17 Signed	John, Ulrick - T	Pepper, Taybor - LS	Waters, Herb - CB
Dupre, Malachi - WR	9/26/17 Signed from Arizona's practice squad	1/27/17 Signed	8/5/17 Placed on injured reserve
5/5/17 Signed	Jones, Aaron - RB	5/8/17 Released	Whitehead, Jermaine - S
9/2/17 Released	5/5/17 Signed Jones. Josh - S	9/21/17 Signed 11/3/17 Placed on injured reserve	1/24/17 Signed 9/2/17 Released
Elliott, Jayrone - LB 3/14/17 Re-signed	5/19/17 Signed	Perry, Nick - LB	9/2/17 Released 9/3/17 Signed to practice squad
9/3/17 Traded to DAL	Kallon, Francis - T	3/9/17 Re-signed	10/21/17 Signed to practice squad
Evans, Jahri - G	11/22/17 Signed to practice squad	Phillips, Kalif - RB	Yancey, DeAngelo - WR
4/26/17 Signed	11/28/17 Released from practice squad	5/5/17 Signed	5/5/17 Signed
Evans, Thomas - G	Kendricks, Lance - TE	9/2/17 Released	9/2/17 Released
5/5/17 Signed	3/11/17 Signed		9/3/17 Signed to practice squad

THE LAST TIME

Regular-Season Games Only

RUSHING

200 Yards Rushing, Individual

BY PACKERS — Ahman Green, Dec. 28, 2003, vs. Denver (218 yards) BY OPPONENT — Adrian Peterson, Dec. 2, 2012, vs. Minnesota (210 yards)

100 Yards Rushing, Individual
BY PACKERS — Jamaal Williams, Dec. 3, 2017, vs. Tampa Bay (113 yards)
BY OPPONENT — Peyton Barber, Dec. 3, 2017, vs. Tampa Bay (102 yards)

100 Yards Rushing, Individual, One Half BY PACKERS — Ty Montgomery, Dec. 18, 2016, at Chicago (123 yards in first half)

BY OPPONENT — Robert Kelley, Nov. 20, 2016, at Washington (102 yards in second half)

100 Yards Rushing and Receiving, Individual
BY PACKERS — Never
BY OPPONENT — Darrin Nelson, Nov. 13, 1983, at Minnesota (119 yards rushing, 137 receiving)

Two 100-Yard Rushers
BY PACKERS — Ryan Grant (106 yards) and DeShawn Wynn (106 yards), Dec. 28, 2008, vs. Detroit

BY OPPONENT — Tony Dorsett (149 yards) and Robert Newhouse (101 yards), Nov. 12, 1978, vs. Dallas at Milw.

Two 100-Yard Rushers and Two 100-Yard Receivers
BY PACKERS — Ryan Grant (106 yards) and DeShawn Wynn (106), Dec. 28, 2008, vs. Detroit, Donald Driver (111 yards) and Greg Jennings (101 yards), Dec. 28, 2008, vs. Detroit* BY OPPONENT — Never

*First time in NFL history

Four Touchdowns Rushing, Individual
BY PACKERS — Dorsey Levens, Jan. 2, 2000, vs. Arizona (8, 1, 5, 1 yards)
BY OPPONENT — DeAngelo Williams, Nov. 30, 2008, vs. Carolina (1, 1, 1, 1 yards)

Three Touchdowns Rushing, Individual
BY PACKERS — Ahman Green, Oct. 20, 2002, vs. Washington (24, 2, 8 yards)
BY OPPONENT — Robert Kelley, Nov. 20, 2016, at Washington (10, 1, 4 yards)

Two Touchdowns Rushing, Individual
BY PACKERS — Ty Montgomery, Dec. 18, 2016, at Chicago (4, 3 yards)
BY OPPONENT — Devonta Freeman, Sept. 17, 2017, at Atlanta (1, 2 yards)

PASSING

400 Yards Passing, Individual
BY PACKERS — Aaron Rodgers, Oct. 26, 2014, at New Orleans (418 yards)
BY OPPONENT — Philip Rivers, Oct. 18, 2015, vs. San Diego (503 yards)

300 Yards Passing, Individual
BY PACKERS — Aaron Rodgers, Sept. 24, 2017, vs. Cincinnati (313 yards)
BY OPPONENT — Ben Roethlisberger, Nov. 26, 2017, at Pittsburgh (351 yards)

Six Touchdown Passes, Individual

BY PACKERS — Aaron Rodgers, Nov. 9, 2014, vs. Chicago (1, 4, 73, 40, 56, 18

yards)
BY OPPONENT — Tommy Kramer, Sept. 28, 1986, at Minnesota (23, 13, 36, 2, 17, 7 yards)

Five Touchdown Passes, Individual

BY PACKERS — Aaron Rodgers, Sept. 28, 2015, vs. Kansas City (8, 3, 27, 4, 4,

BY OPPONENT — Matthew Stafford, Jan. 1, 2012, vs. Detroit (8, 13, 2, 5, 12 vards)

Four Touchdown Passes, Individual
BY PACKERS — Aaron Rodgers, Sept. 28, 2017, vs. Chicago (5, 2, 4, 8 yards)
BY OPPONENT — Ben Roethlisberger, Nov. 26, 2017, at Pittsburgh (1, 17, 1, 33 yards)

Three Touchdown Passes, Individual
BY PACKERS — Brett Hundley, Nov. 26, 2017, at Pittsburgh (39, 54, 55 yards)
BY OPPONENT — Ben Roethlisberger, Nov. 26, 2017, at Pittsburgh (1, 17, 1, 33 yards)

Six Interceptions Thrown, Individual
BY PACKERS — Tom O'Malley, Sept. 17, 1950, vs. Detroit
BY OPPONENT — Don Horn, Sept. 26, 1971, vs. Denver at Milw.

Five Interceptions Thrown, Individual

BY PACKERS — Brett Favre, Oct. 30, 2005, at Cincinnati BY OPPONENT — Russell Wilson, Dec. 11, 2016, vs. Seattle

Four Interceptions Thrown, Individual
BY PACKERS — Brett Favre, Dec. 25, 2005, vs. Chicago
BY OPPONENT — Russell Wilson, Dec. 11, 2016, vs. Seattle

RECEIVING

10 or More Receptions, Individual

BY PACKERS — Jordy Nelson, Nov. 13, 2016, at Tennessee (12 receptions)
BY OPPONENT — Le'Veon Bell (12 receptions) and Antonio Brown (10 receptions), Nov. 26, 2017, at Pittsburgh

200 Yards Receiving, Individual
BY PACKERS — Jordy Nelson, Sept. 14, 2014, vs. N.Y. Jets (209 yards)
BY OPPONENT — Adam Thielen, Dec. 24, 2016, vs. Minnesota (202 yards)

<u>100 Yards Receiving, Individual</u>

BY PACKERS — Davante Adams, Nov. 19, 2017, vs. Baltimore (126 yards) BY OPPONENT — Antonio Brown, Nov. 26, 2017, at Pittsburgh (169 yards)

100 Yards Receiving, One Half, Individual

BY PACKERS — Geronimo Allison, Sept. 24, 2017, vs. Cincinnati (112 yards in second half and OT)

BY OPPONENT — Adam Thielen, Dec. 24, 2016, vs. Minnesota (142 yards in first half)

Two 100-Yard Receivers
BY PACKERS — Davante Adams (156 yards) and Jordy Nelson (126 yards), Nov. 13, 2016, at Tennessee

BY OPPONENT — Golden Tate (113 yards) and Marvin Jones (107 yards), Nov. 6, 2017, vs. Detroit

Four Touchdown Receptions, Individual
BY PACKERS — Sterling Sharpe, Nov. 24, 1994, at Dallas (1, 36, 30, 5 yards)
BY OPPONENT — Never

<u>Three Touchdown Receptions, Individual</u>
BY PACKERS — Randall Cobb, Sept. 28, 2015, vs. Kansas City (3, 4, 4 yards) BY OPPONENT — Vincent Jackson, Nov. 6, 2011, at San Diego (23, 5, 29 yards)

Two Touchdown Receptions, Individual
BY PACKERS — Davante Adams, Oct. 8, 2017, at Dallas (10, 12 yards)
BY OPPONENT — Cameron Brate, Dec. 3, 2017, vs. Tampa Bay (28, 11 yards)

INTERCEPTIONS

Four Interceptions, Individual
BY PACKERS — Willie Buchanon, Sept. 24, 1978, at San Diego BY OPPONENT — Never

Three Interceptions, Individual

BY PACKERS — Tom Flynn, Oct. 28, 1984, vs. Detroit BY OPPONENT — Vencie Glenn, Dec. 27, 1992, at Minnesota

Two Interceptions, Individual

BY PACKERS — Ha Ha Clinton-Dix, Dec. 18, 2016, at Chicago BY OPPONENT — Janoris Jenkins, Oct. 9, 2016, vs. N.Y. Giants

Interception Returned for Touchdown
BY PACKERS — Damarious Randall, Oct. 8, 2017, at Dallas (21 yards)
BY OPPONENT — William Jackson, Sept. 24, 2017, vs. Cincinnati (75 yards)

TOUCHDOWNS

Five Touchdowns, Individual
BY PACKERS — Paul Hornung, Dec. 12, 1965, at Baltimore (2-, 9-, 3-yard runs; 50-, 65-yard receptions) BY OPPONENT — Never

Four Touchdowns, Individual

BY PACKERS — Dorsey Levens, Jan. 2, 2000, vs. Arizona (8-, 1-, 5-, 1-yard runs)

BY OPPONENT — DeAngelo Williams, Nov. 30, 2008, vs. Carolina (1-, 1-, 1-, 1-yard runs)

Three Touchdowns, Individual
BY PACKERS — Randall Cobb, Sept. 28, 2015, vs. Kansas City (3-, 4-, 4-yard receptions)

BY OPPONENT — Robert Kelley, Nov. 20, 2016, at Washington (10-, 1-, 4-yard runs)

THE LAST TIME

FIELD GOALS/PATs

Five Field Goals Made, Individual
BY PACKERS — Mason Crosby, Nov. 22, 2015, at Minnesota (42, 47, 40, 42, 52) yards)

BY OPPONENT — Dan Bailey, Dec. 15, 2013, at Dallas (47, 23, 43, 50, 50 yards)

Four Field Goals Made, Individual

BY PACKERS — Mason Crosby, Nov. 22, 2015, at Minnesota (42, 47, 40, 42, 52) yards)

BY OPPONENT — Dan Carpenter, Dec. 14, 2014, at Buffalo (27, 51, 35, 48 yards)

60-Yard Field GoalBY PACKERS — Never
BY OPPONENT — David Akers, Sept. 9, 2012, vs. San Francisco (63 yards)

<u>50-Yard Field Goal</u>
BY PACKERS — Mason Crosby, Nov. 12, 2017, at Chicago (50 yards)
BY OPPONENT — Chris Boswell, Nov. 26, 2017, at Pittsburgh (53 yards)

BY PACKERS — Datone Jones, Oct. 11, 2015, vs. St. Louis (50-yard Greg

Zuerlein attempt)
BY OPPONENT — A'Shawn Robinson, Nov. 6, 2017, vs. Detroit (38-yard Mason Crosby attempt)

Two-Point Conversion
BY PACKERS — Aaron Rodgers, Oct. 30, 2016, at Atlanta
BY OPPONENT — Antonio Brown, Nov. 26, 2017, at Pittsburgh (pass from Ben Roethlisberger)

Point After Touchdown Missed

BY PACKERS — Mason Crosby, Oct. 8, 2017, at Dallas (second attempt, wide left) BY OPPONENT — Chris Boswell, Nov. 26, 2017, at Pittsburgh (first attempt, wide

Blocked Point After Touchdown
BY PACKERS — Kenny Clark, Oct. 22, 2017, vs. New Orleans (Wil Lutz, second attempt)

BY OPPONENT — Ra'Shede Hageman, Dec. 8, 2014, vs. Atlanta (Mason Crosby, fifth attempt)

PUNTING

70-Yard Punt
BY PACKERS — Tim Masthay, Dec. 18, 2011, at Kansas City (71 yards)
BY OPPONENT — Jon Ryan, Sept. 24, 2012, at Seattle (73 yards)

BY PACKERS — Justin Vogel, Oct. 22, 2017, vs. New Orleans (60 yards) BY OPPONENT — Pat McAfee, Nov. 6, 2016, vs. Indianapolis (67 yards)

BY PACKERS — Jamari Lattimore, Nov. 4, 2013, vs. Chicago (Adam Podlesh, punter)

BY OPPONENT — Bryan Braman, Nov. 16, 2014, vs. Philadelphia (Tim Masthay, punter)

10 Punts, Individual
BY PACKERS — Jon Ryan, Nov. 19, 2006, vs. New England (10 punts; 459 yards)
BY OPPONENT — Chris Kluwe, Dec. 21, 2006, vs. Minnesota (10 punts; 434 yards)

No Punts
BY PACKERS — Oct. 26, 2014, at New Orleans
BY OPPONENT — Nov. 6, 2017, vs. Detroit

OTHER SPECIAL TEAMS

Kickoff Returned for Touchdown
BY PACKERS — Randall Cobb, Sept. 8, 2011, vs. New Orleans (108 yards) BY OPPONENT — Jordan Todman, Nov. 6, 2016, vs. Indianapolis (99 yards)

Punt Returned for Touchdown
BY PACKERS — Micah Hyde, Dec. 28, 2014, vs. Detroit (55 yards)
BY OPPONENT — Marcus Thigpen, Dec. 14, 2014, at Buffalo (75 yards)

Blocked (Opponent) Field Goal Returned for Touchdown
BY PACKERS — Willie Buchanon, Dec. 17, 1972, at New Orleans (57 yards)
BY OPPONENT — Shawn Springs, Nov. 1, 1999, vs. Seattle (61 yards)

BIocked Punt Returned for Touchdown
BY PACKERS — Dezman Moses, Oct. 28, 2012, vs. Jacksonville (0 yards; Bryan Anger, punter)
BY OPPONENT — DeVier Posey, Oct. 14, 2012, at Houston (0 yards; Tim

Masthay, punter)

Recovered Own Onside Kick Attempt

BY PACKERS — Damarious Randall, Nov. 15, 2015, vs. Detroit (Mason Crosby,

BY OPPONENT — Jayron Kearse, Dec. 24, 2016, vs. Minnesota (Kai Forbath, kicker)

OTHER DEFENSE

Shutout Posted
BY PACKERS — Oct. 31, 2010, at N.Y. Jets (9-0)
BY OPPONENT — Nov. 19, 2017, vs. Baltimore (23-0)

Fumble Returned for Touchdown
BY PACKERS — Dean Lowry, Dec. 3, 2017, vs. Tampa Bay (62 yards)
BY OPPONENT — Desmond Trufant, Sept. 17, 2017, at Atlanta (15 yards)

<u>Safety Scored</u> BY PACKERS — Team, Dec. 28, 2014, vs. Detroit (Matthew Stafford penalized

for intentional grounding in end zone)
BY OPPONENT — Malik Jackson, Nov. 1, 2015, at Denver (Richard Rodgers tackled in end zone)

Five Sacks, Individual

BY PACKERS — Vonnie Holliday, Dec. 22, 2002, vs. Buffalo BY OPPONENT — Antwan Odom, Sept. 20, 2009, vs. Cincinnati

Four Sacks, Individual
BY PACKERS — Kabeer Gbaja-Biamila, Jan. 2, 2005, at Chicago
BY OPPONENT — Chris Clemons, Sept. 24, 2012, at Seattle

Three Sacks, Individual

BY PACKERS — Nick Perry, Nov. 12, 2017, at Chicago BY OPPONENT — Dwight Freeney, Dec. 27, 2015, at Arizona

MISCELLANEOUS

No Penalties
BY PACKERS — Nov. 4, 2013, vs. Chicago
BY OPPONENT — Dec. 14, 1997, at Carolina

Game Without TouchdownBY PACKERS — Nov. 19, 2017, vs. Baltimore
BY OPPONENT — Sept. 10, 2017, vs. Seattle

50 Points, Game

BY PACKERS — 53, Nov. 16, 2014, vs. Philadelphia BY OPPONENT — 51, Nov. 24, 2008, at New Orleans

40 Points, Game
BY PACKERS — 43, Dec. 8, 2014, vs. Atlanta
BY OPPONENT — 42, Nov. 20, 2016, at Washington

500 Yards Total OffenseBY PACKERS — 502, Dec. 8, 2014, vs. Atlanta
BY OPPONENT — 515, Nov. 20, 2016, at Washington

Tie Game

Green Bay 26, Minnesota 26, Nov. 24, 2013

GREEN BAY, Wis. (AP) — Mike Daniels can be a man of few words. The defensive lineman's play on the football field speaks volumes as to

how important he has become to the Green Bay Packers.

Daniels' strip-sack of Russell Wilson deep in Seattle territory in the third quarter set up Ty Montgomery's 6-yard touchdown run on the next play to spark the Packers' 17-9 win on Sunday over the Seahawks.

RUSHING R.Wilson C.Carson C.Prosise E.Lacy D.Baldwin Total

825ee88**6**

RUSHING T.Montgomery A.Rodgers J.Williams

Green Bay Packers

ATT YDS AV.

19 54 2
7 21 3
2 9 4

2.8 3.0 4.5

₆ವಹ**ರ**

00-

PASSING R.Wilson Total

ATT 27 27 27

7 CMP

YDS SK/YD 158 3/23 158 3/23

oo#

322

oo**z RT** 69.7 69.7

PASSING A.Rodgers Total

F 44,44

4/25 4/25 4/25

ユーゴ 3.0

32t 32t

--**E**

86.5 86.5

Total

28

84

ⅎ

A marquee season opener between two NFC heavyweights turned into a defensive slugfest, with Daniels landing the momentum-swinging punch. No talk about double moves or stunts. Daniels said he just flat-out beat glard Luke Joeckel to wreak havor in the backfield.

Packers QIB Aaron Rodgers was 28 of 42 for 311 yards and added a 32-yard tourchlown pass to Jordy Nelson to make it an eight-point game late in the third quarter. Rodgers went deep to his favorite receiver on a free play that was extended after Seattle was flagged for having too many

men on the field

But the Green Bay defense fueled the victory.

Seattle managed just three field goals. Wilson was held to 14 of 27 for 158 yards. The Packers held decisive edges in total yardage (370-225) and first downs (26-12). Green Bay held the ball for 39 minutes.

Rodgers' regular-season streak of passes without an interception ended at a career-high 251. The Seahawks' defense, reinforced by the return of safety Earl Thomas, bottled up receivers from making many big plays and put plenty of pressure on Rodgers.

But the Packers started denting Seattle with runs or quick passes to Nelson, Randall Cobb and Montgomery in the second half, chewing up

The Packers again found a way to contain the Seahawks' dual-threat quarterback at Lambeau Field. He was 14 of 27 for 158 yards, and ran for

PASS RECEIVING
D.Baldwin
P.Bichardson
J.Graham
C.Carson
N.Vannett
T.Lockett
Total

8 4 4 4 4 4 4

34 10 34 34 34 34 34

PASS RECEIVING
R.Cobb
L.Nelson
J.Nelson
T.Montgomery
D.Adams
M.Bennett
L.Kendricks
Total

28 28 28

85 79 39 47 43 18

29 32t 20 21 26 32t 32t 32t

-0000-0**ਰ**

clock in the process

40 yards on two carries. Wilson was sacked three times, and was under pressure on many other plays.

In December on the same field, Wilson threw five interceptions — three of which deflected off the hands of receivers — in a 38-10 loss.

Seattle cornerback Jeremy Lane was ejected after referee John Parry said he threw a punch during a scrum with Packers receiver Davante

The tussle occurred around the Packers 30 during a play in which Nazair Jones intercepted Rodgers at 9:26 of the first quarter, It was Rodgers' first interception since Nov. 13, 2016, at Tennessee.

OFFICIALS — Referee: John Parry (132); Umpire: Mark Pellis (131); Down Judge: Michael Spanier (90); Line Judge: Jeff Seeman (45); Field Judge: David Meslow (118); Side Judge: Keith Washington (7); Back Judge: Perry Paganelli (46); Replay Official: James Oldham STARTING LINEUPS

Total

INTERCEPTIONS N.Jones

¬o

YDS 24

AVG 24.0

24 24

Total

0

ŀ

0

ုင္ပ

ಿ ಿಕ

Out TDBds 0 0

Packers 0-0

۰۰۰**۵**

。。。**ᠯ**

57 57

οĦ 0

INTERCEPTIONS

NO

YDS

ΑVG

G

P

Team Ott Time Play Description (Extra Point) (Drive Info) Visito Sehrawks 2 000 B. Walsh 33 yd. Fleid Goa! (8-74, 0:55) 5.55) Packers 3 10:33 I. Momgomery 6 yd. run (M.Crosby Kick) (1-6, 0:06) 5.006 Seahawks 4:20 B. Walsh 21 yd. Fleid Goa! (11-71, 6:13) 5.006 Packers 3 0:17 J. Melson 32 yd. pass from A. Fleid Goa! (M.Crosby Kick) (9-75, 4:03) 9.75, 4:03 Packers 4 8:17 M.Crosby 40 yd. Fleid Goa! (7-52, 1:44) 9.75, 4:03 Seahawks 4 6:17 B. Walsh 41 yd. Fleid Goa! (7-52, 1:44) 9.75, 4:03	Seattle Seahawks Green Bay Packers	R Walsh (33)/21)/41) FIELD GOALS (made () & missed) M Coshv	GREEN BAY SUBSTITUTIONS — K 2 M.Crosby, P 8 J.Vogel, WR 11 T.Davis, CB 20 K.King, FB 22 A.Ripkowski, CB 24 Q.Rollins, S 25 M.Evans, S 27 J.Lones, S 29 K.Brice, RB 30 J.Williams, RB 32 D.Mays, CB 88 L.Gunter, LB 48 J.Thomas, LB 51 K.Fackrell, LB 55 A.Brooks, LS 61 B.Goode, G 64 J.McCray, T 78 J.Spriggs, TE 82 R.Rodgers, WR 83 J.Janis, TE 84 L.Kendricks, LB 98 C.Odom, DT 99 R.Jean Francois, DID NOT. PLAY — QB 7 B.Hundley, INACTIVES — CB 28 J.Hawkins, RB 33 A.Jones, CB 41 L.Pipkins, G 62 L.Patrick, T 75 B.Bulaga, DT 90 M.Adams, DT 91 Q.Dlal.	R.Wilson RCB 20 J.Lane WR 17 T.Madden SS 31 K.Chancellor QB 12 C.Carson FS 29 E.Thomas RB 88	88 J.Graham OLB 50 K.Wright TE 80 10 P.Richardson LCB 25 R.Sherman WR 18	63 M.Glowinski OLB 52 T.Garvin RG 73 76 G.Ifedi MLB 54 B.Wagner RT 68	68 J.Britt RDE 56 C.Avril C 63	70 R.Odhiambo LDT 90 J.Reed LT 69	Offense Defense WR 89 D.Baldwin LDE 72 M.Bennett WR 87	Seattle Seahawks	Judge: David Meslow (118); Side Judge: Keith Washington (7); Back Judge: Perry Paganelli (46); Replay Official: James Oldham
rive Info) Visitor Home (1-6, 0.06) (1-6, 0.06) (1-7) (1-7) (1-7) (1-7) (1-8) (1-8) (1-8) (1-9)	1 20 2 4 4 2 2 2 2 2 2 2 2 2 2 2 2 2 2 2	(40)	⊣'	s RCB 23 D.Randall srs SS 42 M.Burnett lomery FS 21 H.Clinton-Dix	t ROLB 53 N.Perry (47 J.Ryan 50 B.Martinez	y LOLB 52 C.Matthews	ari NT 97 K.Clark	J.Nelson DE 94 D.Lowry P		
By Rushing 3 8 By Passing 3 16 By Passing 1 1 2 THIRD-DOWN EFFICIENCY 3-12-25% 9-16-56% FOURTH-DOWN EFFICIENCY 0-0-0% 0-0-0% TOTAL NET YARDS 225 370 TOTAL NET YARDS 28 74 Average gain per offensive play. 4,7 5.0	Visitor Horr Seahawks Packer S	Total 1 1 0 0 0 0 0 0 0 0	FUMBLES FumLost Rec Yds TD FF Rec Yds TDBds R.Wilson 1 1 0 0 0 0 0 0 0 0	Own	(t'back) 1 0 0.0 0 0 0 Returns 3 91 30.3 0 43 0		Returns 1 7 7.0 4 7 0		PUNT RETURNS NO YDS AVG FC LG TD	275 45.8 45.8 0 4 59 275 45.8 45.8 0 4 59	NO YOS AVG NET TR INCO IG
Net Punting Average	FGs - PATs had blocked	Total	C.Linsley C.Linsley A.Rodgers M.Daniels K.Fackrell		Returns	KICK RETURNS N	Returns	T.Davis	PUNT RETURNS	J.Vogel Total	DI PINTING NO

	0	Had Blocked		
••	5-43.8	PUNTS Number and Average		
TIME OF POSSESSION	4-2-1	KICKOFFS Number-In EZ-Touchbacks 3-3-3		0 0 0-0 1
HINAL SCORE	6.2	Average gain per pass play 4.5	40 19 10 59 3-23 8 1 1 0-0 10	0 0 4 0-0 0 0 0 0-0 1 Totals
OATELIED	42-28-1		0 0 0 0 0-0 1 0 1 0-0 0	0 0-0 0
SAFETIES	300		0 1 0 1 0-0 0 0 0 0-0 1	0 0 0-0 3
GOAL-TO-GO EFFICIENCY	311	Gross vards passing	1 1 1 2 0-0 0 0 0 0-0 0	0 0 0-0 1
RED-ZONE EFFICIENCY	4-25	Times thrown - vards lost att. to pass	1 1 1 2 0-0 0 0 0 0-0 0	0 0 0 0-0 1
FIELD GOALS Made-Attempts	286	NET YARDS PASSING	2 0 0 2 0-0 0 0 0 0-0 0	3 2 9 0-0 0 0 0 0-0 1 C.Matthews
: Kicking Made-Attempts	<u>-</u>	Tackles for a loss-number and yards	2 0 0 2 0-0 0 0 0 0-0 1	2 3 9 1.5-12 2 1 0 0-0 0 K.Brice
EXTRA POINTS Made-Attempts	3.0	Average gain per rushing play5.0	UT A IFLII Sck QBH FF FR Int PD	A TFLTT Sck QBH FF FR Int PD
Passing	28	Total Rushing Plays18	S (official)	GREEN BAY DEFENSIVE STATISTICS (official)
Rushing	84	NET YARDS RUSHING90		
- ICCCHDOWNS	5.0	Average gain per offensive play		

. 0-1-0% . 0-2-0%

1-1-100%

1-1-100%

. 0-0

M.Daniels
Q.Rollins
D.Randall
N.Perry
M.Burnett
B.Martinez
H.Clinton-Dix

H.Clinton-Dix B.Martinez C.Matthews J.Ryan K.Brice M.Burnett N.Perry Q.Dial D.House	Team Falcons Packers Falcons Falcons Falcons Falcons Falcons Falcons Falcons Packers Falcons	VISITOR: HOME:	GREEN BAY S J.Jones, CB 28 J WR 81 G.Allison, WR 81 G.Allison, A.Pankey, LB 98 90 M.Adams.	RB RR RR		OFFIC	Ryan On th for what The F	make it 7-0. The Pac The Pac for Rodgers Packers los: Patlanta I Rodgers an 36-yard gai the 36.	They Jones in not only On th	ATLA the way the way and a tou quarterb; Back a 44-21 In the
	1 100000044		GREEN BAY SUBSTITUTIONS — K 2 M.Crosby, P 8 J.Vogel, WR 11 i Javas, CB 28 J.Kaukins, RB 30 J.Williams, RB 33 A.Jones, LB 47 J.Fivan, LB 48 J.Thomas, L WR 81 G.Allison, TE 82 R.Rodgers, WR 83 J.Janis, TE 84 L.Kendricks, DT 91 Q.Dial, DE 94 D.I. APankey, LB 98 C.Odom. INACTIVES — RB 32 D.Mays, CB 41 L.Pipkins, LB 55 A.Brooks, T 90 M.Adams. FIELD GOALS (made () & missed) M.Broshy M.Broshy	64 J.McCray 80 M.Bennett 18 R.Cobb 17 D.Adams 12 A.Rodgers 88 T.Montgor	fens J.Ne K.Mi L.Ta C.Lii J.Ev	CIALS —	hit Mohan le second p appeared a packers fin	make it 7-0. The Packers (1-1) responded with a 75-yard drive of their own, capped The Packers (1-1) responded with a 75-yard drive of their own, capped for Rodgers and his offense, which was missing both of its starting tackles Packers lost several more players during the game. Packers lost several more players during the game. Atlanta led 17-7 after Freeman's second TD run from 2 yards out and N Rodgers and the Packers near the end of the first half. Three penalties in fo 36-yard gain – pushed Green Bay back to its own 3 before Rodgers lofted the 36.	were ahea wolved in the scored a description of the scored and the scored and the scored and the opening the opening the scored and the scored and the scored and the scored are score	ATLANTA (AP) — Matt Ryat the way to a 34-23 victory Sunc and a touchdown. Devonda Free quarterback Aaron Rodgers tha Back in January at the George 44-21 blowout of the Packers and the first regular-season was nown.
S S S S S S S S S S S S S S S S S S S	Time 9:51 3:43 11:10 3:21 0:19 14:04 9:33 4:19 12:42 5:51	Green Bay Packers Atlanta Falcons	BAY SUBSTITUTIONS B28 J.Hawklins, RB 30 J.Y. Allison, TE 82 R.Rodgers, 1, LB 98 C.Odom. INACTIV ms.	J.McCray M.Bennett R.Cobb D.Adams A.Rodgers T.Montgomery	on phy ley s	— Referee: Walt Anders lge: John Jenkins (117): Green Bay Packers	ned Sanu valay of the san incompan incompally showe	-1) respon s offense, s offense pla I more pla arter Free ackers nea hed Green	Id 24-7 at ld 24-7 at le offense. le fensive to possessio es for 53 v	— Matt Ry victory Su victory Su Devonta Fr Rodgers tt Rodgers tt at the Ge the Packe lar-season
2 5 5 1: 0 4 4 0 4 3 0 3 3 5 1: 0 3 5 1:	Play D. D.Freem T.Montg D.Freem M.Bryan T.Colem T.Colem D.Trufar M.Crosts M.Bryar D.Adam D.Adam T.Montg	Packers lcons	IONS — I 30 J.Willia gers, WR ICTIVES	ω _α _Β	ILB LOEB OT THE PROPERTY OF TH	Walt Ander	with a 21-y second hal lete pass. id a bit of l	ded with a which was yers durin man's sec r the end Bay back	halftime a Freeman Juchdown n, Ryan gu	an and the nday night eeman have eeman have ru at was ru orgia Domers. NFL game
GREEN Sck QBH 0-0 0 1-8 0 1.5-16.5 1 0-0 0 0-0 0 0-0 0 0-0 0 0-0 0 0-0 0 0-0 0	escriptio Ian 1 yd. ru Ian 1 yd. ru Iomery 1 y Iomery 1 y Ian 2 yd. ru Ian 2 yd. Fi Ian 3 yd. Fi Ian 3 yd. Fi Ian 3 yd. Fi Is 33 yd. Fi Is 33 yd. pa Iomery 1 y Iomer		K 2 M.Cros ams, RB 3: 83 J.Janis — RB 32	53 N.Perry 31 D.House 23 D.Randall 24 Q.Rollins 29 K.Brice 21 H.Clinton	97 97 76 52 42	son (66); l ; Side Jud	/ard pass, f, Rodgers But Trufan life with a	a 75-yard drive missing both missing both game. Sond TD run fro of the first half. to its own 3 be	nd 31-7 le rushed for rushed for , he came , ided a nin the Falcon	Atlanta Fat. The remaind a couple led a fumble, Atlanta e, Atlanta
HEE ER () () () () () () () () () () () () ()	n (Extra In (M.Brya d. run (M.Brya In (M.Bry		sby, P 8 J. 3 A.Jones, 3 TE 84 L.H D.Mays, C	N.Perry D.House D.Randall Q.Rollins K.Brice H.Clinton-Dix	N.Clark M.Daniels C.Matthews M.Burnett B.Martinez	Jmpire: Ca ge: Laird H	setting up was hit by it wisely so couple of t	drive of the both of its both of its e. e. In from 2 half. Thre half. Thre	ss than a ss than a ss than a ss than a up with a pe-play, 86 s didn't ge	alcons picl atch of lass of scoring ile. earned a t
GREEN BAY DEFENSIVE 16k OBH FF FR Int PD 17k 1 0 0 00 0 17k 1 0 0 0 0 17k 1 0 0 0 0 17k 1 0 0 17k	Point) (D int kick) (9 Crosby kic int kick) (1 int kick) (1 int kick) (1 int kick) int		Vogel, WR LB 47 J.R (endricks, B 41 L.Pipl			ırl Paganell layes (125) STARTIN	y 2016 sac y 2016 sac cooped it u fourth-qua	neir own, c starting to starting to yards out e penalties Rodgers li	minute int minute int and Tevin and Inte crucial inte crucial inte	ked up whe t season's t runs, and rip to the teds-Benz
	Play Description (Extra Point) (Drive Info) Differenan 1yd run (M.Byant kick) (9.85.509) T.Montgomery 1 yd. run (M.Crosby kick) (11-75.6:08) D.Freeman 2 yd. run (M.Byant kick) (10-87.4:12) M.Bryant 51 yd. Fald Goal (7-28.3:53) M.Bryant 31 yd. pass from M.Ryan (M.Bryant kick) (4-36.0:28). T.Coleman 3 yd. pass from M.Ryan (M.Bryant kick) D.Trudant 15 yd. tumble return (M.Bryant kick) M.Crosby 28 yd. Field Goal (11-55.4:31) M.Bryant 33 yd. Field Goal (10-40.5:14) D.Adams 33 yd. pass from A.Rodgers (M.Crosby kick) (8-85.3:4.		K 2 M.Crosby, P. 8 J.Vogel, WR 11 i J.Davis, CB 2/J.K.King, HB 22 A.Hipkowski, S. 22/M.H.Vans, S. 27 i Kanken, S. 27 i Kanken, S. 28 J. A. J. A. J. A. S. 28 J. A. J. A. S. 29 J. A.			arl Paganelli (124); Down Juc Hayes (125); Back Judge: Gre STARTING LINEUPS	coring pas k leader Vic p and scoot ter touchd	apped by ackles and and Matt E in four place of the passing the pa	o the third Coleman c Coleman or rception no that was ro down until	re they left NFC cham Desmond Super Bow Stadium –
STATISTICS D.Rollins CClark L.Jones L.King D.Randall D.Randall D.Lowry J.Thomas C.Fackrell Totals	6:08) () (4-36, 0:	7 7 7 7 7 7 7 7 7 7 7 7 7 7 7 7 7 7 7	J.Thomas, al, DE 94 C A.Brooks, & missec	RT WR QB RB	WR LG RG	wn Judge: . je: Gregory UPS	s to Colen Beasley Joted into the owns, incl	Ty Montgo lost receiv stryant's 51 ays – one as down the	quarter. F hipped in hipped in hippe	off agains pionship gant da Trufant da Trufant da I by racing and the fir
(offici	28) 	10 N	King, FB 22 LB 51 K.F).Lowry. D T 69 D.Ba	73 R.Schrae 81 A.Hooper 12 M.Sanu 2 M.Ryan 24 D.Freema 18 T.Gabriel		Jerod Philli Wilson (1	nan with 24 r. attemptine end zon- uding Rodu	by Ty Montgomery's 1-yard TD run. But it was downhill from the and lost receiver Jordy Nelson early on with a quadriceps injury. It at Bryant's 51-yard field goal. Then, the game totally got away for plays – one a disputed offensive pass interference that wiped or pass down the right sideline that was picked off easily by Trufa	lyan threw with 42 on of the firs of the leag at the Gree	t the Greer ame was earted to the to a 31-0 st sporting
		10 ယ ယ	2 A.Ripkow ackrell, LS ID NOT P khtiari, T 7	R.Schraeder A.Hooper M.Sanu M.Ryan D.Freeman T.Gabriel	<u> </u>	ips (6); Lin 19); Replay Atla ı	seconds throw to throw e for what gers' 300th	vard TD ru elson early goal. Then offensive poffensive poffensive that v	for 201 yathe ground the ground thaif. gue's highern Bay 1. F	Bay Packussentially as end zone edge early event in w
Sck 0-0 0-0 0-0 0-0 0-0 0-0 0-0 0-5-5.5 0-0		0114	ski, S 25 N 61 B.Good LAY — Q 5 B.Bulaga	S S G G E E E	LB DT DT CB); Line Judge: Byror Replay Official: Billy Atlanta Falcons	remaining. the ball w was ruled career sc	n. But it w on with a ton with a ton with a n, the gam oass interforms	ards in the d plus a too st-scoring reeman po	ers, buildin repeat: Ry off an atte in the thin
5 0 0 0 0 0 0 0 0 0 0 0 0 0 0 0 0 0 0 0	Visitor 0 0 7 7 7 7 7 7 7 7 7 7 7 7 7 7 7 7 7	01 0 0 0 0 0 0 0 0 0 0 0 0 0 0 0 0 0 0	1.Evans, S le, G 62 L.I B 7 B.Hund T 78 J.Sp	45 D.Jones 59 D.Camp 23 R.Alford 21 D.Trufa 37 R.Allen 22 K.Neal	34 92 93 44	ron Bostor Ily Smith ns	obbling ou a 15-yard t oring pass	as downhi quadricep e totally go rence that off easily l	first half, uchdown c team a yea wered in f	g a big hal ran threw f mpted pas d quarter c
FR Int P	Or Home 0 7 7 14 7 17 7 17 7 31 17 7 31 10 31 110 34 116 34 23 34		27 Patrick, Sley, G 77 riggs, DT	D.Jones D.Campbell R.Alford D.Trufant R.Allen K.Neal	fense B.Poole D.Poe G.Jarrett A.Clayborn V.Beasley	OFFICIALS — Referee: Walt Anderson (66); Umpire: Carl Paganelli (124); Down Judge: Jerod Phillips (6); Line Judge: Byron Boston (18); Field Judge: John Jenkins (117); Side Judge: Laird Hayes (125); Back Judge: Gregory Wilson (119); Replay Official: Billy Smith STARTING LINEUPS Atlanta Falcons	Ryan hit Mohamed Sanu with a 21-yard pass, setting up a 3-yard scoring pass to Coleman with 24 seconds remaining. On the second play of the second half, Rodgers was hit by 2016 sack leader Vic Bassley Jt. attempting to throw, the ball wobbling out of his hand for what appeared an incomplete pass. But Trufant wisely scooped it up and scooted into the end zone for what was ruled a 15-yard touchdown. The Packers finally showed a bit of life with a couple of fourth-quarter touchdowns, including Rodgers' 300th career scoring pass.	make it 7-0. The Packers (1-1) responded with a 75-yard drive of their own, capped by Ty Montgomery's 1-yard TD run. But it was downhill from there The Packers (1-1) responded with a 75-yard drive of their own, capped by Ty Montgomery's 1-yard TD run. But it was downhill from there for Rodgers and his offense, which was missing both of its starting tackles and lost receiver Jordy Nelson early on with a quadriceps injury. The Packers lost several more players during the game. Atlanta led 17-7 after Freeman's second TD run from 2 yards out and Matt Bryant's 51-yard field goal. Then, the game totally got away from Rodgers and the Packers near the end of the first half. Three penalties in four plays – one a disputed offensive pass interference that wiped out a 56-yard gain – pushed Green Bay back to its own 3 before Rodgers lofted a pass down the right sideline that was picked off easily by Trufant at the 36.	They were aftened 24-7 at Infalme and 31-7 less than a minute into the third quarter. Byan threw for 201 yards in the first half, getting Julio Jones involved in the offense. Freeman rushed for 84 yards, and Tevin Coleman chipped in with 42 on the ground plus a touchdown catch. Trufant not only scored a defensive touchdown, he came up with a crucial interception near the end of the first half. On the opening possession, Byan guided a nine-play, 86-yard drive that was reminiscent of the league's highest-scoring team a year ago. Jones halled in two passes for 53 yards and the Falcons ddn't get to third down until they were at the Green Bay 1. Freeman powered in from there to	ATLANTA (AP) — Matt Ryan and the Atlanta Falcons picked up where they left off against the Green Bay Packers, building a big halftime lead on the way to a 34-23 victory Sunday night. The rematch of last season's NFC championship game was essentially a repeat. Ryan threw for 282 yards and a touchdown. Devortal Freeman had a couple of scriping runs, and Desmond Trufant darted to the end zone off an attempted pass by Packers quarterback Aaron Rodgers that was ruled a fumble. Back in January at the Georgia Dome, Atlanta earned a trip to the Super Bowl by racing to a 31-0 edge early in the third quarter on the way to a 44-21 blowout of the Packers. In the first regular-season NFL game at \$1.5 billion Mercedes-Benz Stadium – and the first sporting event in which the facility's camera lens-like roof were once. The Economy in the Falcons in the Falcons in the Falcons and the constant of
2 0 0 0 0 0 0 0 0 0 0 0 0 0 0 0 0 0 0 0			FUM A.Ro	(t'back) Returns	PUNT I T.Davis (downed Returns					
Total Rushing Plays	By Passing. By Passing. By Passing. By Panalty. 5-12 FOURTH-DOWN EFFICIENCY. 5-12 FOURTH-DOWN EFFICIENCY. TOTAL NET YARDS. Total Offensive Plays. Average gain per offensive play. NET YARDS RUSHING.	TOTAL FIRST DOWNS	FUMBLES A.Rodgers Total	KICK RETURNS (t'back) Returns	PUNT RETURNS T.Davis (downed) Returns	PUNTING J.Vogel Total	INTERCEPTIONS Total	T.Montgomery R.Cobb M.Bennett G.Allison R.Rodgers T.Davis J.Williams A.Ripkowski	PASSING AT A.Rodgers 5 Total 5 PASS RECEIVING	RUSHING T.Montgomery R.Cobb A.Rodgers J.Williams Total
ing Plays. iin per rush a loss-nur s PASSIN s PASSIN yards s passing s passing s passing number-IN iin per pass Number-In inber and id	WN EFFIC OWN EFFIC YARDS. 'YARDS sive Plays tin per offe	ST DOWN	FumLost	0 NS NO	NS NO 0 0	ωω Ν	SNC		007	മ
rays. rrushing play. rrushing play yards SSING SSING yards lost att. to pass. sing	FICIENCY 5. EFFICIENCY 3. DS. avs offensive play.	້ອ :	Own st Rec Yds 1 0 0 1 0 0	YDS 0	YDS	YDS AVG 119 39.7 119 39.7	o 0 &	, , , , , , , , , , , , , ,	343 343	Green Bay Packers ATT YDS A 10 35 2 8 8 2 8 6 15 59
ards pass pass			0 0	AVG 0.0	AVG 0.0 0.0	G NET		75 75 60 60 75 75 75 75 75 75 75 75 75 75 75 75 75	SK/YD 3/35 3/35 1DS	/ Packers YDS A 35 10 1 8 8 6
15 3.9 3.08 3.33 3.35 3.33 50-33-1 5.58 3.50-33-1 5.8 3.50-33-1		Visitor Packers 24	Opp Opp O O	0 00	, 0,000	7 TB -		125.00 1.00 1.00 1.00 1.00 1.00 1.00 1.00	ಜಜ 6	AVG L 10.0 4.0 3.5 10.0 3.9
27 5.2 3-4 223 3-29 252 28-19-0 7.2 7-7-7 4-41.3	12 12 0 5-11-45% 0-0-0% 364 58 6.3	Home Falcons	Yds TDBds	۰ و ۱		IN20		225941188335 2259411888335	IN RT 1 90.7 1 90.7 TE	LG T
						G PUI	TD INTE	D.F.F. O T.G. O A.H. O J.H.		TD RU: 1 D.Fr 0 T.Cc 0 M.R 0 T.Ga 1 Tota
Passing Fumbles Fumbles Fumbles Fumbles Kicking Made-A Passing Made-A Passing Made-F FIELD GOALS N RED-ZONE EFFI GOAL-TO-GO E SAFETIES FINAL SCORE TIME OF POSSE	TAL RETURN Y No. and Yards Fur No. and Yards Fur No. and Yards Fur No. and Yards fint No. and Yards Inte ENALTIES Numbe SUCHDOWNS Rushing Rushing	3s - PATs	FUMBLES V.Beasley D.Trufant Total	KICK RETURNS A.Roberts (t'back) Returns	PUNT RETURNS NO A.Roberts (downed) 2 Returns 1	PUNTING M.Bosher Total	INTERCEPTIONS D.Trufant Total	M.Sanu D.Freeman T.Gabriel A.Hooper T.Coleman J.Hardy	PASSING AT M.Ryan 2 Total 2 PASS RECEIVING	RUSHING D.Freeman T.Coleman M.Ryan T.Gabriel Total
Passing Fumbles. EXTRA POINTS Made-Attempts Kicking Made-Attempts Ricking Made-Attempts Passing Made-Attempts FIELD GOALS Made-Attempts FIELD GOALS Made-Attempts SAFETIES SAFETIES FINAL SCORE FINAL SCORE FINAL SCORE	No. and Yards Purit Returns	FGs - PATs had blocked	Fum Lost 0 0 0 0 0 0 0 0	RNS NO	RNS NO	S 044	ONS		∞∞⊣	
le-Attempts pts pts Attempt	Returns	ked	Own Ost Rec Y O O	YDS 31 31	YDS	YDS AN 165 4:	0 <u>-</u>		CMP YDS 19 252 19 252 NO 1	Atlanta Falcons ATT YDS 19 84 6 42 1 8 7 7 27 141
S	inc. kick		ds TD	AVG 15.5 0.0 15.5	AVG 0.0 0.0	AVG NET 41.3 41.3 41.3 41.3	0 0 0 0 0 0		SK/YD 3/29 3/29 108	
2-3-67% 2-3-67% 2-3-67% 2-3-67% 2-3-67% 2-3-67% 2-3-67%	offs)	Visitor Packers0-0	FF Rec	0000	0000	Тв	AVG 0.0		34 34	AVG 4.4 7.0 8.0 7.0 5.2
3-3-100 3-3-3-102	6- 0	Falc	Out Yds TDBds 0 0 0 15 1 0 15 1 0	505 6	000 G	IN20 ωω	6 34		00 Z	17 17 35 8 8 7
1 1 1 1 1 1 1 1 1 1 1 1 1 1 1 1 1 1 1	2 4 5 6 4 2 4 2 3 4 2 4 2 4 2 4 2 4 2 4 2 4 2 4	்டுர்	000	5 ooo	T	50 50	- 5	0-0000	# 3.8.8.4	20002

GREEN BAY, Wis. (AP) — Aaron Rodgers burned another defense deep with a free play. The Cincinnati Bengals found their offense and a new

Mason Crosby kicked a 27-yard field goal with 6:26 left in overtime set up by Rodgers' 72-yard pass to Geronimo Allison, and the Green Bay Packers railled to beat Cincinnati, 27-24, on Sunday, Crosby's kick completed the Packers conneback from a 21-7 halftime deficit.

On third-and-10 from the Packers 21, Rodgers took advantage of yet another free play after defensive end Michael Johnson was whistled for offside. Officials let the play continue and the two-time NFL MVP found Allison on about a 40-yard pass before the receiver beat a couple defenders

for more yards.

Crosby, a veteran kicker, finished it off for the Packers (2-1).

The winless Bengals (0-3) won the toss in overline but went three-and-out on their opening drive. It was so loud at Lambeau Field that they had to call timeout before their first overline snap. Rodgers thrived under the pressure.

He connected with Jordy Nelson for a 3-yard foucidown pass with 17 seconds left in regulation to tie the game at 24. Bengals cornerback Dre

Kilpatrick narrowly missed batting away the bullet thrown by the quarterback into the front right corner of the end zone.

Rodgers finished 28 of 42 for 313 yards with three touchdowns and one interception. Allison had six catches for 122 yards.

The Packers filipped the script after the Bengals controlled the first half.

A.J. Green caught a 10-yard scoring pass on the game's opening drive for Cincinnati's first touchdown after two frustrating weeks for the offense. Bill Lazor made his debut as offensive coordinator for the fired Ken Zampese.

Andy Dalton was 21 of 27 for 212 yards and two scores. The Bengals were desperate to avoid their first 0-3 start since 2008. But they couldn't finish the Packers off in the second half.

Green Bay's defense generated a little more pressure on Dalton in the second half, and rookie safety Josh Jones gave the injury-laden defense

Rodgers shook off his early struggles to guide the Packers to another win. He was sacked six times, mostly against just the Bengals' four-man rush, though the protection shored up after halftime.

Rodgers threw just his second career pick-six — and his first at home — when William Jackson returned an interception 75 yards for a toucha boost with two sacks and 12 tackles.

down for a 21-7 lead early in the second quarter.

OFFICIALS — Referee: Gene Steratore (114); Umpire: Roy Ellison (81); Down Judge: David Oliver (24); Line Judge: Gary Arthur (108); Field Judge: Mike Weatherford (116); Side Judge: Adrian Hill (29); Back Judge: Dino Paganelli (105); Replay Official: Paul Weidner

STARTING LINEUPS

ffens A.Gr C.Og C.Bo R.Bo T.Jo	Cincinnati Bengals e	51 51 51		Offens J.Nelsor K.Murpt K.Taylor L.Taylor C.Linsle J.Evans B.Bulaga	# kers De 94 97 55 50 27 52 52 52 52 52 52 52	Defense 94 D.Lowry 95 A.Broks 96 B.Martinez 97 J.Jones 97 J.Jones	PUNT RETURNS A.Erickson W.Jackson (out of bounds) Returns KICK RETURNS A Erickson	0 4 4 1 0 0 0	YDS AVG 31 7.8 0 0.0 0 0.0 31 6.2 YDS AVG		20 20 20 20	d 0000d	PUNT RETURNS T.Davis Returns KICK RETURNS (out of bounds)
74 J.Fisher 81 T.Kroft 83 T.Boyd 11 B.LaFell 14 A.Dalton 32 J.Hill	MLB WLB CB RCB SS FS		RT 755 TE 80 WR 17 QB 12 RB 88			C.Matthews D.Randall K.King M.Burnett M.Evans H.Clinton-Dix	A.Erickson (t'back) Returns		n	Ħ	20 20 20	Out 000	KICK RETURNS (out of bounds) (t'back) Returns
REEN BAY SUBST Williams, RB 32 D.Ma; G.Allison, TE 82 R.R Hundley, G/T 77 A.Pa; Daniels.	ITUTIONS — ys, RB 33 AJo odgers, WR 83 nkey. INACTIN	REEN BAY SUBSTITUTIONS — K 2 M.Crosby, P 8 J.Vogel, WR 11 T.Davis, FB 22 A.Ripkowski, CB 24 Q.Rollins, CB 28 J.Hawkins, RB 30 Milliams, RB 32 D.Mays, RB 33 A.Jones, CB 41 L.Pipkins, LB 48 J.Thomas, LB 51 K.Fackrell, LS 61 B.Goode, G 62 L.Patrick, G 64 J.McCray, WR 62 A.Ilison, TE 82 R.Rodgers, WR 83 J.Janis, DT 90 M.Adams, DT 91 Q.Dial, LB 98 C.Odom, DT 99 R.Jean Francois. DID NOT PLAY — QB 7 Jundley, G/T 77 A.Pankey, INACTIVES — WR 18 R.Cobb, S 29 K.Brice, CB 31 D.House, LB 47 J.Ryan, LB 53 N.Perry, T 69 D.Bakhtiari, DT 76 Daniels.	.Davis, FB 22 A.Rip s, LB 51 K.Fackrell, al, LB 98 C.Odom, I CB 31 D.House, LB	kowski, CB 24 Q.Rc LS 61 B.Goode, G 6 DT 99 R.Jean Franco 47 J.Ryan, LB 53 N	ollins, CB 28 J.Ha 2 L.Patrick, G 64 Dis. DID NOT P V.Perry, T 69 D.B	awkins, RB 30 4 J.McCray, WR 'LAY — QB 7 3akhtiari, DT 76			000	00	0 0	0 0	Q.Rollins Total
Bullock	48WR (46)	FIELD GOALS (made () & missed) M.Crosb	de () & missed) M.Crosby		(28) (27)	1				Vig.	Visitor H	Home	
SITOR: Cin	Cincinnati Bengals Green Bay Packers	0, 0,	771	0 14 4 0 0 0 0 0 0 0 0 0 0 0 0 0 0 0 0 0	103 4	OI Total 0 24 3 27	TOTAL FIRST DOWNS	DOWNS		Bengals		Packers 22	FGs - PATs had
∘22-1- [Time Play 9:40 A.Gree 7:46 L.Kenn 12:29 G.Berr 10:20 W.Jac	Play Description (Extra Point) (Drive Info) A. Green 10 yd. pass from A. Dalton (R. Bullock Kick) (10-79, 5:20) L. Kendricks 1 yd. pass from A. Dalton (R. Bullock Kick) (6-60, 1:54) G. Bernard 6 yd. pass from A. Dalton (R. Bullock Kick) (9-60, 4:49) W. Jackson 75 yd. interception return (R. Bullock Kick) U. Jackson 75 yd. interception return (R. Bullock Kick)	Info) k kick) (10-79, 5:20 k kick) (6-60, ck kick) (9-60, 4:49 lock kick) (9-60, 5:00 lock kick) (8-75, 5:00	0-79, 5:20) () (6-60, 1:54))-60, 4:49)	<u>K</u>	Visitor Home 0 0 7 7 7 7 7 14 7 14 7 14 7 14 7 14 7	By Passing. By Passing. By Penalty. THIRD-DOWN EFFICIENCY.	LEFFICIEN	CY	4-12-	7	4 15 3 -47%	Net Punting Aver TOTAL RETURN Y No. and Yards Po No. and Yards Ki
ω444τ		\text{LNelson 1 yd. pass from A Rodgers (M.Crosby kick) (3-7-5, 5-0-6)} \text{M.Crossby & 29 d. Field Goal (8-2, 2-5-8)} \text{M.Crossby & 29 d. Field Goal (1-8-3, 5-57)} \text{LNelson 3 yd. pass from A Rodgers (M.Crosby kick) (12-75, 3-29)} \text{M.Crosby 27 yd. Field Goal (5-70, 1:17)}	sby kick) (8-/5, 5:0 sby kick) (12-75, 3:	29)	2221 244	21 17 17 24 17 24 24 24 27	TOTAL NET YARDS Total Offensive Plays Average gain per offensive play	TAL NET YARDSTAL NET YARDSTOtal Offensive Plays	e play			0-0-0% 344 65 5.3	No. and Yards In PENALTIES Num FUMBLES NumbrouchDowns.
		GREEN BAY DEFENSIVE STATISTICS (official)	STATISTICS	(official)			Total Rushing Plays	Total Rushing Plays			30	64 17	Rushing Passing

WR LG C C RG RG RT TE WR WR WR WR LB LWII SHU M.Da

FUMBLES W.Jackson Total	KICK RETURNS A.Erickson (t'back) Returns	A.Erickson W.Jackson (out of bounds) Returns	PUNTING K.Huber Total	INTERCEPTI W.Jackson Total	PASS RECEI A.Green J.Mixon T.Kroft G.Bernard T.Boyd J.Hill B.LaFell Total	PASSING A.Dalton Total	RUSHING J.Mixon G.Bernard J.Hill A.Dalton Total
Fum Lo	15110	0	55 N	ONS	VING	ATT CI 27 27 27	Ω
Rec 0	YDS 20 20 20	YDS 31 0 31 31		0 N	21 - 1 - 2 3 3 3 0 8		incinnati ATT 18 3 7 2 2 30
'ds TD	AVG 20.0 0.0 20.0	7.8 0.0 6.2			YDS 1111 39 28 112 112 112 212	SKYD 3/21 3/21	Cincinnati Bengals ATT YDS A BC A27 3 27 7 23 7 23 2 10 30 110
Opp FF Rec	0000	0000 0	ET TB 7.7 0 7.7 0	AVG 75.0 75.0	9.3 6.0 11.0 13.0 9.3 6.0 11.0 11.0	70 LG 2 22 2 22	AVG 3.4 9.0 3.3 -1.0 3.7
Yds TI	20 20 20	20 20 20	IN20	FG 75t 75t	20 20 21 114 6t 6t 11 6t 21	00 Z	20 20 25 -1 25 25
Out DBds	T	50000	58 6	1	200010010	RT 124.1 124.1	T
FUMBLES Q.Rollins Total	KICK RETURNS (out of bounds) (t'back) Returns	PUNT RE T.Davis Returns	PUNTING J.Vogel Total	INTERCE Total	T.Montgc G.Allison J.Neladams D.Adams M.Bennet L.Kendric	PASSIN A.Rodger Total	RUSHING T.Montgomery A.Rodgers J.Williams Total
	inds)	TUR	47	ΞΡΤΙΟ	ECEIV omery	ิ ัด	mery mery
Fum L	TURNS NO Inds) 1	ETURNS NO	_{თთ} ბ	INTERCEPTIONS Total	PASS RECEIVING T.Montgomery G.Allison L.Welson D.Adams M.Bennett L.Kendricks Total	ATT 42 42 42	
Own FumLost Rec \ 0 0 0 0 0 0	S	PUNT RETURNS NO YDS T.Davis 5 70 Returns 5 70	NO YDS 6 296 6 296	EPTIONS NO	mery 8 8 8 6 6 6 6 6 6 6 6 6 6 6 6 6 6 6 6	ATT CMP 42 28 42 28	
Own FumLost Rec Yds TD 0 0 0 0 0 0 0 0 0	NO NO		NO YDS AVG 6 296 49.3 6 296 49.3			ATT 42 42 42	Green Bay Packe ATT YDS 4 23 1 6 17 64
Yds TD FF	NS NO YDS	YDS 70	NO YDS AVG NET 6 296 49.3 44.2 6 296 49.3 44.2	0 N	22 22225550000	ATT CMP YDS SK/YD TD 42 28 313 6/33 3 42 28 313 6/33 3	Green Ba) ATT 12 4 4 1 17
Yds TD 0 0 0 0	NS NO YDS AVG 1 0 0.0 4 0 0.0 0 0.0	YDS AVG 70 14.0 70 14.0	NO YDS AVG 6 296 49.3 6 296 49.3	NO YDS A	NO YDS 15 15 15 15 15 15 15 15 15 15 15 15 15	ATT CMP YDS SK/YD 42 28 313 6/33 42 28 313 6/33	Green Bay Packe ATT YDS 4 23 1 6 17 64
	Own Opp Out IBLES FumLost Rec Yds TD FF Rec Yds TDBds ckson 1 1 0 0 0 0 0 0 0 0 0 0 0 0 0 0 0 0 0	PETURNS NO YDS AVG FC LG TD 100 1 1 20 20.0 0 20 0 1 1 20 20.0 0 20 0 1 1 20 20.0 0 20 0 1 1 20 20.0 0 20 0 1 1 20 20.0 0 1 1 20 20.0 0 1 1 1 0 0 0 0 0 0 0 0 0 0 0 0 0 0	NS NO YDS AVG FC LG TD 1 0 00 0 0 0 1 0 00 0 0 0 1 0 00 0 0 0 1 0 00 0 0 0 1 0 00 0 0 0 1 0 00 0 0 0 1 0 00 0 0 0 1 0 0 0 0	NO YDS AVG NET TB IN20 LG 6 296 49.3 37.7 0 1 58 6 296 49.3 37.7 0 1 58 NS NO YDS AVG FC LG TD 1 0 0 0 0 0 0 5 31 62 0 0 20 NS NO YDS AVG FC LG TD 5 20 0 0 0 5 31 62 0 0 20 TO TD 5 20 0 0 0 0 5 0 0 0 0 0 TO TD 5 PF Rec Yds TD Bds 1 1 0 0 0 0 0 0 0 0 TO T	NS NO YDS AVG 755 750 751 1 NO YDS AVG 755 750 751 1 NO YDS AVG 175 750 751 1 NO YDS AVG 175 750 751 1 NO YDS AVG 175 1 NS NO YDS AVG 175 1 1 1 20 200 0 0 0 0 0 0 0 0 0 0 0 0 0 0 0	CEIVING NO VDS AVG LG TD	CEIVING

Visitor	Home	Visitor	•
Bengals	Packers	Bengals	(O)
	22	FGs - PATs had blocked	_
By Rushing	4	Net Punting Average47.7	~
	15	TOTAL RETURN YARDS (not inc. kickoffs)106	0)
	ω	No. and Yards Punt Returns	_
EFFICIENCY 4-12-33%	6 7-15-47%		0
^ 0-0-0%	0-0-0%	ns	Oi
	344		ω
	65	FUMBLES Number and Lost 1-1	_
	5.3	1	ω
NET YARDS RUSHING	64	Rushing	0
:	17	Passing	10
Average gain per rushing play	3.8 8	Interceptions	_
0 Tackles for a loss-number and yards 6-13	1-2	EXTRA POINTS Made-Attempts3-3	ယ
NET YARDS PASSING	280	Kicking Made-Attempts3-3	ယ
Times thrown - yards lost att. to pass3-21	6-33	FIELD GOALS Made-Attempts1-	Ò
Gross yards passing	313	: RED-ZONE EFFICIENCY 2-2-100%	%
	42-28-1	GOAL-TO-GO EFFICIENCY1-1-100%	0
6.4	5.8		0
ouchbacks .	6-5-5	FINAL SCORE	4
PUNTS Number and Average 6-49.3	6-49.3	TIME OF POSSESSION	7
Had Blocked	0	•	

B.Martinez
J.Jones
K.King
K.Clark
M.Evans
D.Randall
H.Clinton-Dix
C.Matthews

100 100 100 100 100

M.Burnett Q.Dial A.Brooks D.Lowry C.Odom K.Fackrell

4 0 - 2 2 - 2 **4**

18 2 1 0 0 2 1 **▶ 1**00--0--

6 2 2 2 3 3 4 9-0 1-7 0-0 0-0

0 0 0 0 0 0 0 4 4 • • • • • • • • **2** - - - - - - **E**

3-21

VISITHON

Teal
Beng
Pack
Beng
Pack
Pack
Pack
Pack
Pack

R.Bu

miserable start by quarterback Mike Glennon.

Aaron Rodgers threw four touchdown passes, and the injury-riddled Packers converted three turnovers into scores in an eventful 35-14 victory GREEN BAY, Wis. — The Green Bay Packers keep finding ways to win despite more key injuries. The Chicago Bears never recovered from a

over the Chicago Bears on Thursday night.

Rodgers connected with Davante Adams and Randall Cobb on short touchdown passes to help build a 21-0 lead in the second quarter of a game delayed 45 minutes by lightning between the first two quarters. The Packers overpowered the Bears down the stretch to slog out a win as intermittent rain fell at Lambeau Field.

The Packers (3-1) lost two more key players to injuries. Adams left the field on a stretcher after getting hit in the head during a tackle by Danny Trevathan in the third quarter. Bunning back Ty Montgomery was knocked out in the first quarter with a chest injury.

But the Packers capitalized on an awful start by Glennon, who accounted for four turnovers. He fumbled on his first snap on a strip sack by Clay Matthews. Rodgers hit Cobb for a 2-yard foundrown pass three plays later for a 7-0 lead.

Glennon fumbled on his next series, too, but the Packers couldn't score on that drive. It was only a matter of time because the mistakes kept

Glennon threw his second interception with 2:54 left in the third quarter. Six plays later, receiver Jordy Nelson caught his second touchdown pass,

an 8-yarder from Rodgers, to make it a 28-point lead.

Rodgers was 18 of 26 for 179 yards. He picked apart the Bears (1-3) on short, quick passes, a game plan in part necessitated by a patchwork offensive line. The Packers played without starting tackes David Bakhtiari and Bryan Bulaga, and their three backup tackes are already on injured reserve. The injury to Adams cast a pall late in the third quarter. The game was delayed for about five minutes while medical personnel tended to the receiver, who gave a thumbs-up signal as he was wheeled off the field. The Packers said Adams was conscious and taken to a hospital for evaluation for possible head and neck injuries, and that he had feeling in all of his extremities.

Both the Packers and Bears were coming off overtime wins Sunday, Gleinnon finished 21 of 33 for 216 yards and one touchdown.

The Packers are 95-94-6 against the Bears, their first lead in the series since 1933. It's the oldest rivalry in football, dating to 1923. Matthews' sack on Gleinnon in the first quarter was the 75th of his career, breaking the franchise record (since 1982) held by Kabeer Gbaja-Blamila.

Packers rooke Aaron Jones, a fifth-round draft pick, had a team-high 49 yards on 31 carries and a 2-yard touchdown run in the second quarter. He was the only active running back left on the roster with Montgomery and backup Jamaal Williams (knee) both knocked out of the game.

OFFICIALS — Referee: John Hussey (35); Umpire: Tony Michalek (115); Down Judge: Ed Walker (123); Line Judge: Ron Marinucci (107); Field Judge: Jimmy Buchanan (86); Side Judge: Allen Baynes (56); Back Judge: Keith Ferguson (61); Replay Official: Mike Wimmer

STARTING LINEUPS

GREEN BAY SUBSTITUTIONS — K 2 M.Crosby, QB 7 B.Hundley, P 8 J.Vogel, WR 11 T.Davis, FB 22 A.Ripkowski, CB 24 Q.Rollins, S 25	RB 24 Jo.Howard CB 23 K.Fuller	t 15 J.Bellamy CB	S	86 Z.Miller S	72 C.Leno CB	71 J.Sitton OLB	65 C.Whitehair ILB	75 K.Long ILB	70 B.Massie OLB	88 D.Sims NT	13 K.Wright DE	Offense Defense	Chicago Bears
.Hundley, P 8 J.Vogel, WR 11 T.Davis, FB 22	RB 88 T.Montgomery		WR 17 D.Adam:							65	87	Offense	
FB 22 A.Ripkowski, CB 24 Q.Rollins, S 25	omery FS 21 H.Clinton-Dix	SS	RCB	LCB	ROLB	Е	ILB	LOLB	믜	NT 97	DE 94	e Defense	Green Bay Packers
M.Glenno	FUMBL		Returns	(t'back)	B. IIIonin	Thomas			Returns	(out of bo	(downed)	TON) i

GREEN BAY SUBSTITUTIONS — K 2 M.Crosby, OB 7 B.Hundley, P 8 J.Vogel, WR 11 T.Davis, FB 22 A.Ripkowski, CB 24 Q.Rollins, S 25 M.Evans, S 27 J.Jones, CB 28 J.Hawkins, S 29 K.Brice, RB 30 J.Williams, RB 33 A.Jones, LB 43 J.Thomas, LB 51 K.Fackrell, LB 53 N.Perry, LS 59 T.Pepper, WR 81 G.Allison, TE 82 R.Rodgers, WR 83 J.Janis, TE 84 L.Kendricks, LB 98 C.Odom, DT 99 R.Jean Francois. DID NOT PLAY — T 74 U.John, G/T 77 A.Pankey, INACTIVES — CB 31 D.House, RB 32 D.Mays, CB 41 L.Pipkins, T 69 D.Bakhtiari, T 75 B.Bulaga, DT 76 M.Daniels, DT 90 M.Adams.

47WR FIELD GOALS (made () & missed)

C.Barth

Team Packers Packers Packers Bears Packers Bears Packers	VISITOR: HOME:
Qtr Time 1 9:49 1 8:56 2 4:48 2 0:08 3 4:09 4 14:54 4 6:01	Chicago Bears Green Bay Packers
Play Description (Extra Point) (Drive Info) DAdams 5 yd. pass from A Rodgers (M.Crosby kin R.Cobb 2 yd. pass from A Rodgers (M.Crosby kin A.Jones 2 yd. run (M.Crosby kick) (2-60, 0-40). K.Wright 5 yd. pass from M.Glennon (C.Barth kin J.Nelson 4 yd. pass from M.Grosby kin J.Nelson 4 yd. pass from A.Rodgers (M.Crosby k J.Nelson 8 yd. pass from A.Rodgers (M.Crosby k	Bears / Packers
k) (3-3, (3-3, (3-3, (3-3, (3-3, (3-3, (3-3, (3-6, (3)))))))))))))))))))))))))))	140 <u>-</u>
5:11) 3) 3) 3) 3) 3) 3) 3) 3) 3)	~~ IN
	70 ₩
Visito (k) (10-75,5:11) Visito (k) (3-3,0:45) Visito (k) (7-72,1:33) Visito (ick) (7-72,1:33) Visito (ick) (6-42,2:51) Visito (ick) (6-42,2:51) Visito (ick) (6-42,2:51) Visito	7 1 4
tor Home 7 10 11 10 21 17 21 21 21 21 21 21 21 21 21 21 21 21 21)I Iotal 0 14 0 35

GREEN BAY DEFENSIVE STATISTICS (official)

N.Perry	K.Brice	J.Ryan	Q.Dial	D.Randall	J.Jones	J.Hawkins	B.Martinez	H.Clinton-Dix	M.Burnett	
ω	ω	2	4	51	ر ت	ر ت	5	00	9	TU
_	_	ω	_	0	0	2	ω	0	_	Þ
		0							_	
4	4	5	5	5	5	7	00	œ	10	Ħ
		0-0								
_	0	_	0	0	0	0	0	0	_	QBH
0	0	0	0	0	0	0	0	0	0	Ŧ
0	0	_	0	0	0	0	_	0	0	\mathbb{R}
9	<u>-</u>	0-0	9	9	9	9	0-0			
0	_	_	_	0	0	ω	0	_	0	PD
	Totals	J.Thomas	D.Lowry	R.Jean Francois	K.Fackrell	A.Brooks	K.King	K.Clark	C.Matthews	
		J.Thomas 0		S.				_	ω	
	57 16	0 0	0 1	is 0 1	1 0	1 0	2 0	1 2	3 0	⊳
	57 16		0 1	is 0 1	1 0	1 0	2 0	1 2	3 0	⊳
	57 16	0 0 0	0 1	is 0 1	1 0 0	1 0	2 0 0	1 2 0	3 0 1	A IFL
	57 16 5 73	0 0 0 0 0-0	0 1 0 1 0-0	is 0 1 0 1 0-0	1 0 0 1 0-0	1 0 1 1 0-0	2 0 0 2 0-0	1 2 0 3 0-0	3 0 1 3 1-13	A IFLII Sck
	57 16 5 73 1-13 7	0 0 0 0 0-0 0	0 1 0 1 0-0 1	is 0 1 0 1 0-0 0	1 0 0 1 0-0 0	1 0 1 1 0-0 0	2 0 0 2 0-0 0	1 2 0 3 0-0 1	3 0 1 3 1-13 2	A TFLTT Sck QB
	57 16 5 73 1-13 7	0 0 0 0 0-0 0 0	0 1 0 1 0-0 1 0	is 0 1 0 1 0-0 0 0	1 0 0 1 0-0 0 0	1 0 1 1 0-0 0 0	2 0 0 2 0-0 0 0	1 2 0 3 0-0 1 0	3 0 1 3 1-13 2 1	A TELTI Sck QBH FF
	57 16 5 73 1-13 7	0 0 0 0 0-0 0 0	0 1 0 1 0-0 1 0	is 0 1 0 1 0-0 0 0	1 0 0 1 0-0 0 0	1 0 1 1 0-0 0	2 0 0 2 0-0 0 0	1 2 0 3 0-0 1 0	3 0 1 3 1-13 2 1	A TELTI Sck QBH FF
	57 16 5 73 1-13 7 1 2	0 0 0 0 0-0 0 0	0 1 0 1 0-0 1 0 0	is 0 1 0 1 0-0 0 0 0	1 0 0 1 0-0 0 0 0 0-0	1 0 1 1 0-0 0 0 0 0-0	2 0 0 2 0-0 0 0 0 0-0	1 2 0 3 0-0 1 0 0 0-0	3 0 1 3 1-13 2 1 0 0-0	A TELTI Sck QBH EF ER Int
	57 16 5 73 1-13 7 1 2	0 0 0 0-0 0 0 0	0 1 0 1 0-0 1 0 0	is 0 1 0 1 0-0 0 0 0	1 0 0 1 0-0 0 0 0 0-0	1 0 1 1 0-0 0 0 0	2 0 0 2 0-0 0 0 0 0-0	1 2 0 3 0-0 1 0 0 0-0	3 0 1 3 1-13 2 1 0 0-0	A TELTI Sck QBH EF ER Int

Total	FUMBLES M.Glennon	B.Cunningham (t'back) Returns	KICK RETURNS D.Thompson	T.Cohen (downed) (out of bounds) Returns	PUNT RETURNS	Total PUNTING P.O'Donnell	INTERCEPTIONS	PASS RECEIVING D.Thompson K.Wright T.Cohen J.Bellamy Z.Miller Jo.Howard D.Sims Total	PASSING M.Glennon Total	Total	RUSHING Jo.Howard B.Cunningham T.Cohen M.Glennon
2	Own FumLost Rec Yds 2 2 0 0	241	NO NO	22-12		<mark>N</mark>	ÑS	NG	۵3 × 33 × 34 × 35 × 35 × 35 × 35 × 35 × 3		
2	ost R Q				_	Y DS	NO	21 21 21	21 21	30	2 Chic
0	Own Rec Yo	52	YDS	7007	Ö	AVG			YDS 218 218		cago
0		25.0 0.0 26.0	AVG 27.0	3.5 3.5	₹	0	YDS	YDS 44 51 24 36 45 10 10 218	SKYD 1/13	103	Chicago Bears ATT YDS 18 53 5 26 6 24 1 0
0	TD FF 0	000	୦୦ ଜ	0000	G 4/:	0. 47.3	AVG	1085522	3 3 5 1 1 1 1		
0	ઢ유	000	, o	0000	7	0.0 T IB	Ĝ	AVG 8.8 12.8 6.0 12.0 22.5 5.0 8.0		3.4	AVG 2.9 5.2 4.0
0	≾						LG	15 15 22 28 15 29 29 29 29	29 29	16	16 12 7 0
0		25 0 27	ያ 27	9009	o ۲	0 1 N20 22	u)	~~~~~~~~~~~~~ ©	2 2 Ξ	6	0426 0
0	Out TD Bds	000	, o T	0000	ð 8	59 o	Ŧ	-00000-0 T	RT 67.5 67.5		0001 D
B.Wartinez J.Ryan Total	ω (Λ	Returns	KICK RETURN: (t'back)	T.Davis Returns	PUNT RETURN	H.Clinton-Dix Total PUNTING J.Vogel Total	INTERCEPTION K.Brice	PASS RECEIVI M.Bennett J.Nelson R.Cobb D.Adams A.Ripkowski J.Williams L.Kendricks	PASSING A.Rodgers B.Hundley Total	Total	A.Jones T.Montgomery J.Williams A.Ripkowski
J.Ryan 0 Total 0	ω (Λ		RETURNS NO	T.Davis Returns	PUNT RETURNS NO	Total Total PUNTING J.Vogel Total Total	INTERCEPTIONS K.Brice	M.Bennett J.Nelson R.Cobb D.Adams A.Ripkowski J.Williams L.Kendricks	26 1 27	ngers	RUSHING A.Jones T.Montgomery J.Williams A.Ripkowski
nez	ω (Λ	Returns 0	್ಪ		IT RETURNS NO	NG NO		ECEIVING t s s s ks	ATT CN 26 1 27	ngels	2
0 0	Own S FumLost Rec		z	T.Davis 1 5 Returns 1 5	T RETURNS NO YD	NG NO YDS 5 238 5 238	0	ECEIVING NO 6 4 4 4 4 4 4 4 4 4 4 4 4 4 4 4 4 4 4	26 18 1 1 1 1 1 1 1 1 1 1 1 1 1 1 1 1 1 1	ngers	Green ATT 13 5 √ 44
0 0 0	S FumLost Rec Yds	0 0	NO YDS		TRETURNS NO YDS	NG NO		ECEIVING t s s s ks	ATT CMP YDS 26 18 179 1 1 0 27 19 179	ngels	Green ATT 13 5 √ 44
0 0 0	Own S FumLost Rec Yds TD S 0 0 0 0	0	್ಪ		TRETURNS NO YDS AVO	ING NO YDS AVG NO S 238 47.6 47.6 47.6 47.6 47.6 47.6 47.6 47.6	NO YDS	TOTAL PROPERTY OF THE PROPERTY	26 18 179 2/10 1 1 0 0/0 27 19 179 2/10	มูต่าง	Green Bay Packe ATT YDS 13 49 5 28 77 5 11
0 0 0	Own S FumLost Rec Yds TD FF	0 0	NO YDS		3 238 47.5 45.2 IT RETURNS NO YDS AVG FO	NG NO YDS AVG NET 5 238 47.6 46.9 5 238 47.6 46.9 5 238 47.6 46.9	0	ECEIVING NO 6 4 4 4 4 4 4 4 4 4 4 4 4 4 4 4 4 4 4	ATT CMP YDS SKYD TD 26 18 179 2/10 4 1 1 0 0/0 0 27 19 179 2/10 4	ngels	Green Bay Packers ATT YDS A 13 49 13 28 14 11 1 4
0 0 0	Own Opp S FumLost Rec Yds TD FF Rec S 0 0 0 1 1	0 0 0.0	NO YDS AVG FC	1 5 5.0 2	3 238 47.5 46.2 0	NG NO YDS AVG NET TB 5 28 476 462 0 5 28 476 462 0	NO YDS AVG	TECEIVING NO YDS AVG 1	26 18 179 2/10 1 1 0 0/0 27 19 179 2/10	Julius 1 -1 -1.0 24 91 3.8	Green Bay Packers ATT YDS AVG 13 49 3.8 5 28 5.6 7 4 11 2.8 14 4.0
nez 0 0 0 0 0 0 0 0 0 0 0 0 0 0 0 0 0 0 0	Own Opp S FumLost Rec Yds TD FF Rec Yds	0 0 0.0	NO YDS AVG 3 0 0.0	1 5 5.0	3 238 47.5 46.2 0	NG NO YDS AVG NET 5 238 47.6 46.9 5 238 47.6 46.9 5 238 47.6 46.9	NO YDS AVG 1	TOTAL PROPERTY OF THE PROPERTY	ATT CMP YDS SKY/D TD LG IN 26 18 179 2/10 4 58 0 1 1 0 0/0 0 0 27 19 179 2/10 4 58 0	Julius 1 -1 -1.0 24 91 3.8	Green Bay Packe ATT YDS 13 49 5 28 77 5 11
nez 0 0 0 0 0 0 0 0 0 0 0 0 0 0 0 0 0 0 0	Own Opp Ou S FumLost Rec Yds TD FF Rec Yds TDBd	0 0 0.0 0	NO YDS AVG FC	1 5 5.0 2 5	TRETURNS NO YDS AVG FC LG	NG NO YDS AVG NET TB IN20 L 5 238 47.6 46.2 0 1 5 238 47.6 46.2 0 1	NO YDS AVG	TECEIVING NO YDS AVG 1	ATT CMP YDS SKY/D TD LG 26 18 179 2/10 4 58 1 1 0 0/0 0 0 27 19 179 2/10 4 58	ugers 1 -1 -1 -1 -1 -1 -1 -1 -1 -1 -1 -1 -1 -	Green Bay Packers ATT YDS AVG 13 49 3.8 5 28 5.6 7 4 11 2.8 14 4.0

Visitor	Home	Visitor	Home
Bears	Packers	Bears	Packers
TOTAL FIRST DOWNS	17	: FGs - PATs had blocked	0-0
By Rushing	51	Net Punting Average47.3	46.2
By Passing	9	TOTAL RETURN YARDS (not inc. kickoffs)7	19
By Penalty	ω	: No. and Yards Punt Returns	1-5
THIRD-DOWN EFFICIENCY 5-12-42% 7-14-50%	7-14-50%	No. and Yards Kickoff Returns	0-0
FOURTH-DOWN EFFICIENCY 2-2-100%	1-1-100%	No. and Yards Interception Returns	2-14
TOTAL NET YARDS	260	PENALTIES Number and Yards 8-62	7-55
Total Offensive Plays64	53	FUMBLES Number and Lost2-2	0-0
Average gain per offensive play4.8	4.9	: TOUCHDOWNS 2	5
NET YARDS RUSHING	91	Rushing1	_
Total Rushing Plays	24	Passing	4
Average gain per rushing play3.4	3.8	EXTRA POINTS Made-Attempts 2-2	5-5
Tackles for a loss-number and yards	0-0	Kicking Made-Attempts2-2	5-5
NET YARDS PASSING 205	169	: FIELD GOALS Made-Attempts0-1	0-0
Times thrown - yards lost att. to pass	2-10	RED-ZONE EFFICIENCY 2-2-100%	5-5-100%
Gross yards passing 218	179	GOAL-TO-GO EFFICIENCY1-1-100% 4-4-100%	4-4-100%
PASS ATT-COMP-INT	27-19-0	SAFETIES 0	0
Average gain per pass play 6.0	5.8	FINAL SCORE	35
KICKOFFS Number-In EZ-Touchbacks 3-3-3	6	TIME OF POSSESSION	28:09
PUNTS Number and Average3-49.0	5-47.6		
Had Blocked	0		

RUSHING

AVG 6.6 8.0 2.0 1.0 6.4

22 18 22 22 22

000**_**

Total

35

163

25 5²²5

RUSHING E.Elliott D.Prescott A.Morris

Dallas ATT 29 4 2 2

116 37 10

AVG 4.0 9.3 5.0

0_10**T**

DALLAS (AP) Aaron Rodgers had more magic in store for the Dallas Cowboys, who can't seem to find the mojo that carried them a year

Rodgers threw a 12-yard touchdown pass to Davante Adams with 11 seconds remaining. Rodgers capped a 75-yard drive in just 1:02, lifting the Packers over Dallas 35-31 on Sunday in another thriller nine months after their divisional playoff win on the same field.

Adams had been in the concussion protocol but was active 10 days after leaving the field on a stretcher on a helmet-to-helmet hit that resulted in a suspension for Chicago linebacker Danny Trevathan. He had seven catches for 66 yards and two touchdowns.

Dak Prescott, who had touchdown passes on Dallas' first three drives, put the Cowboys in front on an 11-yard touchdown run with 1:13 remaining to cap a 17-play drive that lasted almost nine minutes.

But another defensive letdown, just like a year ago in the postseason, left Dallas (2-3) already with the same number of losses from the magical rookie season when Prescott and running back Ezeklel Elliott led the Cowboys to the No. 1 seed in the NFC.

The Packers (4-1) had gone ahead earlier on Damarius Randall's 21-yard interception return for a touchdown, the third of five lead changes in

PASSING A.Rodgers Total

ATT 29 29

CMP 19 Y**DS** 221 221 4/39 4/39 4/39

ಀಀೣ ಜಜ**6**

oo₹ **RT** 122.9 122.9

PASSING D.Prescott Total

SK/YD 1/6 1/6

ಬ∾ರ 49 49

--**z** 105.2 105.2

PASS RECEIVIN D. Adams R. Cobb M. Bennett J. Walson L. Kandricks R. Raddgers R. Raddgers R. A. Jones Total INTERCEPTIONS D. Randall Total PUNTING PUNT	y McAulay (77); Umpire: Steven Woods (54); Down Judge: Jerry Bergman (91); Line Judge: Carl Johnson (101); Field ks (72); Side Judge: Jonah Monroe (120); Back Judge: Rich Martinez (39); Replay Official: Earnie Frantz J.	or Dallas with two sacks. He had a sack and three forced fumbles with a recovery in	Truds and three first-half touchdowns, two to Cole Beasley and one to Dez Bryant, who joined Hall of Famer Bob	Abourdan Lewis, Rodgers went there again. Adams made the grab as Lewis turned too late. Rodgers, scrambling to set up big completions and running 21 yards himself on one play to help the Cowboys	arought without fou yards, matching the longest from his rookle season, finishing with 1 to yards on 29 carries. 21 yards and three touchdowns, and set up the winning score with an 18-yard scramble. After an incompletion to	. 7	had 19	allied from 15 points down in the first half after letting a 21-3 lead get away in last season's playoff win.
	PUNTING I	INTERCEPTIONS D.Randall Total	otal	.Rodgers .Jones	L.Kendricks	1.Bennett	.Cobb	PASS RECEIVING
	YDS A	0 N	19		→ N	ယ	4	٥
NO 19 11123470		YDS 21 21	221	9 9	24 24	53	29	SG.
YDS 29 29 29 24 24 24 21 16 9 9 9 9 9 22 21 28 28 28 28 28 28 28 28 28 28 28 28 28	NET	AVG 21.0 21.0	11.6	16.0 9.0	12.0 24.0	17.7	7.4	AVG
YDS 29 29 29 24 24 24 21 16 9 9 9 9 9 22 21 28 28 28 28 28 28 28 28 28 28 28 28 28	0 I B	NN -						_
YDS 29 29 29 24 24 24 21 16 9 9 9 9 9 22 21 28 28 28 28 28 28 28 28 28 28 28 28 28		≟≟ດ	္ထ	9	14 24	3	∓ ₩	ີ່ ດ
YDS 66 29 53 24 16 16 17 18 22 18 21 21 21 21	55 6	T	ω	00	0-	0	01	٥Į
YDS AVG LG 94 1 29 7.3 13 53 17.7 33 24 12.0 14 16 16.0 16 9 9.0 9 221 11.6 33 YDS AVG LG 21 21.0 21 21 21.0 21 21 21.0 21 AVG NET TB IN20 AVG 19.0 0 1								

STATISTICS OFFIcial	Ort Time Play Description (Extra Point) (Drive Info) 7 14 0 Visitor Play Description (Extra Point) (Drive Info) 7 14 0 Visitor Processor (Drive Info) Processor (D	by (22) FIELD GOALS (made () & missed) (43) B. Green Bay Packers 1 2 3 4 0 B. Green Bay Packers 2 5 20	12 A.Rodgers SS 42 M.Burnett GB 4 D.Prescott SS 38 33 A.Jones FS 21 H.Clinton-Dix RB 21 E.Elliott FS 31 EEN BAY SUBSTITUTIONS—K 2 M.Crosby, P. 8. J.Voget, WR 11 T.Davis, FB 22 A.Ripkowski, CB 23 D.Randall, CB 24 Q.R. vans, S. 27 J.Jones, CB 28 J.Hawkins, S 29 K.Brice, RB 30 J.Williams, RB 32 D.Mays, LB 51 K.Fackell, LB 55 A.Brooks, LS 591 tirck, WR 81 G.Alieson, TF 82 R. R.Rodgers, WR 83 J.Janis, TE 84 L.Kendricks, DT 91 Q.Dali, DT 99 R.Jaean Francois, DID NOT 9 Hundley, T.74 U.John, INACTIVES —CB 41 L.Pipkins, LB 48 J.Thomas, T 69 D.Bakhtiari, G/T 77 A.Pankey, RB 88 T.Montgordams, LB 98 C.Odom.	63 C.Linsley LOLB 53 N.Penins C 72 I.Frederick DE 98 I.Crawford 73 J.Evans ILB 47 J.Ryan RG 70 Z.Martin WLB 59 A.Hitchens 75 B.Bulaga ILB 50 B.Martinez RT 71 L.Collins MLB 54 J.Smith 80 M.Bennett ROLB 52 C.Marthews RT 82 J.Mitten CB 30 A.Brown RT ROLB 52 C.Marthews RT 84 K.Smith CB 32 O.Scandrick RT 15 D.Adams RCB 27 J.Lewis RT 15 D.Adams RCB 20 K.King WR 83 I.Williams CB 27 J.Lewis RCB 20 K.King WR 83 I.Williams CB 27 J.Lewis RCB 20 K.King RCB 2	Defense DE 94 D.Lowry NT 97 K.Clark NT 97 K.Clark DT 76 M.Dapiele NT 97 K.Clark LT 77 T.Smith DT 96 M.Collins LG 76 L. Concer DT 96 M.Dapiele LG 76 L. Concer DT 96 M.Dapiele	y (77); Umpire: Steven Woods (54); Down Judge: Jerry Bergman (91); Line Judge: Carl Johnson (101); Field Side Judge: Jonah Monroe (120); Back Judge: Rich Martinez (39); Replay Official: Earnie Frantz STARTING LINEUPS	Hayes as the only Dallas receivers with at least 70 TD grabs. DE David Irving returned from a four-game suspension for Dallas with two sacks. He had a sack and three forced fumbles with a recovery in last year's 30-16 win in Green Bay during the regular season.	
Average gain per rushing play Tackes for a loss-number and ya NET YARDS PASSING Times thrown - yards lost att. to I Gross yards passing PASS ATT-COMP-INT Average gain per pass play KICKOFFS Number-In EZ-Tou PUNTS Number and Average Had Blocked	By Passing. By Passing. By Penally. By Penally. THIRD-DOWN EFFICIENCY. FOURTH-DOWN EFFICIENCY. TOTAL NET YARDS. Total Offensive Plays. Average gain per offensive play. NET YARDS RUSHING Total Rushing Plays.		FUMBLES Fur N.Perry Q.Rollins	KICK RETURNS J.Janis (t'back) Returns	PUNT RETURNS (downed) Returns	PUNTING J.Vogel Total	INTERCEPTIONS D.Randall Total	PASS RECEIVING D.Adams R.Cobb M.Bennett J.Welson L.Kendricks R.Rodgers A.Jones Total
ards	25 9 9 13 3 4CY 3-7-43% 7-12-5 ENCY 1-1-100% 3-3-10 58 69 play 5.9 160 25	Visitor Home : Packers Cowboys :	Own Opp Out FUMBLES 1 1 0 0 1 1 0 0 T.Frederick 0 0 0 0 1 0 0 D.Prescott 1 1 0 0 0 1 2 1 0 0 Total	NO YDS AVG FC LG TD KICK RETURNS 1 17 17.0 0 17 0 R.Switzer 5 0 0.0 0 0 0 (tback) 1 17 17.0 0 17 0 Returns	NO YDS AVG FC LG TD PUNTRETURNS NO 1 0 0 0 0 0 R.Switzer 1 1 0 0.0 0 0 0 Returns 1	NO YDS AVG NET TB IN20 LG PUNTING 2 97 48.5 49.0 0 1 59 C.Jones 2 97 48.5 49.0 0 1 59 Total	IS NO YDS AVG LG TD INTERCEPTIONS 1 21 21.0 21t 1 Total	NG NO YDS AVG LG TD PASS RECEIVING 7 66 9.4 14 2 JUNIEN 4 29 7.3 13 0 DByyant 3 53 17.7 33 0 C.Beasley 1 24 24.0 24 1 BButler 1 1 6 16.0 16 0 K.Smith 1 9 9.0 9 0 E.Ellioft 1 9 221 11.6 33 3 Total



MINNESOTA 23, GREEN BAY 10

UI A TILLII Sck QBH FF FR Int PD	Green Bay Packers Minnesota Vikings Qtr Time Play Description (Extra Point) (Drive Info) 1 0 10 0 0 10 2 14-53	88 T.Montgomery FS 21 H.Clinton-Dix FS 28 T.Montgomery FS 21 H.Clinton-Dix FS 28 ELM BAY SUBSTITUTIONS — K 2 M.Crosby, QB 7 B.Hundley, P 8.J.Vogel, WR 11 T.Davis, FB 22 A.Ripkowski, CB 24 vans, S 27 J.Jones, RB 30 J.Williams, RB 33 A.Jones, CB 41 L.Pipkins, LB 51 K.Fackrell, LS 59 T.Pepper, G 62 L.Patrick, G yans, WR 81 G.Allison, TE 82 R.Rodgers, WR 83 J.Janis, TE 84 L.Kendricks, DT 91 Q.Dial, LB 98 C.Odom, DT 99 R.Jean Fran W.—RB 32 D.Mays, INACTIVES — CB 20 K.King, CB 31 D.House, S 42 M.Burnett, LB 48 J.Thomas, LB 55 A.Brooks, G. M.Adams. FIELD GOALS (made (.) 8 missed) FIELD GOALS (made (.) 8 missed) K.Forhath	LEvans ILB 47 J.Ryan RG 61 J.Berger CE 23 B.Bulaga ILB 50 B.Martinez RT 74 M.Remmers MLB 54 M.Bannett ROLB 52 C.Matthews TE 82 K.Rudolph SLB 55 R.Cobb LCB 23 D.Randall TE 84 K.Brloyd LCB 26 D.Adams RCB 23 J.Hawkins UB 7 C.Keenum RCB 29 A.Rodgers SS 29 K.Brlce TE 89 D.Morgan SS 41	Offense Defense Offense Offense Underste Punt RETURNS 87 J.Nelson DE 94 D.Lowry WR 19 A.Thielen LE 99 D.Hunter T.Davis 69 D.Bakhtiari NT 97 K.Clark LT 71 R.Reiff DT 92 T.Johnson (out of bounds) 65 L.Taylylor DT 76 M.Parny C 65 P.Eiflein RE 97 E.Griffen Returns	Ronald Torbert (62); Umpire: Paul King (121); Down Judge: Sarah Thomas (53 ron Santi (50); Side Judge: Scott Edwards (3); Back Judge: Greg Yette (38); Roskors STARTING LINEUPS	incomplete by replay-review reversal, forcing a short field goal instead and keeping the Vikings in front 14-10 right before halftime. For the first time in six games this season, the Packers had their entire starting offensive line intact. That lasted about half the game. Right tackle Bryan Bulaga was removed because of a concussion, and left tackle David Bakhtiari's hamstring flared up again after he missed the INTERCEPTIONS previous four games with the injury. Left guard Lane Taylor also departed with injuries to his ankle and knee.	wear groin g and g ards yards	Asken down by Anthony Barr PASSING ASES for 157 yards and his first B. Hundley alized for the hit on Rodgers A. Rodgers Total	returning to Minnesota in four months for a crack at another championship. Their chance of returning in February took an awfully big hit when A.Jones Harrison Smith led Minnesota's defense in a win over the Packers after Rodgers left the field on a cart, taking a big piece of Green Bay's title aspirations with him and paving the way for a 23-10 victory by the Vikings on Sunday at U.S. Bank Stadium that transformed the trajectory of the NFC North race.
ays	Visitor Home Packers Vikings Vikings	Lost	NO YDS AVG FC LG TD 2 57.5 27.5 0 29 0 1 11 11.0 11 0 3 66 22.0 0 29 0	NO YDS AVG FC LG TD 1 8 8.0 2 8 0 1 1 8 8.0 2 8 0 1 1 8 8.0 2 8 0 1	1 14 14.0 14 0 O YDS AVG NET TB N20 LG 6 263 43.8 44.7 0 4 56 6 263 43.8 44.7 0 4 56	20 175 NO YDS	NO YDS AVG 6 00 10.0 5 54 10.8 3 28 9.3 2 22 11.0 1 7.0 1 3 3.0 1 1 1.0	TT CMP YDS SK/YD TD LG IN RT 33 18 157 4/20 1 26 3 39.6 4 2 18 0/0 0 10 62.5 37 20 175 4/20 1 26 3 42.1	ATT YDS AVG LG TD 13 41 3.2 9 0 10 28 2.8 7 0 1 3 3.0 3 0 24 72 3.0 9 0
Passing	Visi Pack FGs - PATs had blocked. Het Punting Average TOTAL RETURN YARDS (not inc. kickoffs). No. and Yards Punt Returns. No. and Yards Interception Returns. No. and Yards Interception Returns. No. and Yards Interception Returns. PENALTIES Number and Yards. FUMBLES Number and Lost TOUCHDOWNS Rushing.	FUMBLES FumLost Rec Yds JMcKinnon 1 1 0 AThielen 1 0 0 L.Treadwell 0 0 0 Total 2 1 0 0	KICK RETURNS NO YDS AVG S.Coley 1 19.0 ('tback) 2 0 0.0 Returns 1 19 19.0	PUNT RETURNS NO YDS AVG MSherels 1 -5 -5.0 (out of bounds) 1 0 0.0 Returns 1 -5 -5.0	X.Rhodes 1 2 2 1 1 1 1 1 1 1 1 1 1 1 1 1 1 1 1	Total 24 239	PASS RECEIVING NO YDS A.Thielen 9 96 K.Rudolph 5 47 J.McKinnon 5 30 L.Treadwell 3 51 L.Murray 1 10 M.Floyd 1 5	PASSING C.Keenum ATT CMP 38 YDS SK/YD 24 SK/YD 00 Total 38 24 239 0/0	ATT YDS AV

GREEN BAY, Vils. -- Drew Brees threw for a touchdown and ran for another, Mark Ingram rushed for a score and the New Orleans Saints overcame several mistakes to beat the Green Bay Packers 26-17 on Sunday.

Wil Lutz kicked two second-half field goals, including a 44-yarder to put New Orleans up for good 19-17 with 10:26 left in the game. Brees 1-yard sneak gave the Saints a two-score lead with 4:55 left.

for injured star Aaron Rodgers.

New Orleans' defense gave up a 46-yard touchdown run to rookie Aaron Jones on the opening drive. Brees was picked off twice in the first quarter. Lutz had a blocked extra point and New Orleans (4-2) was penalized seven times for 80 yards.

But the Saints pulled away late at overcast Lambeau 'Field, scoring on all four of their second-half drives.

After holding the Packers (4-3) to a three-and-out inside the 20, New Orleans drove 55 yards in eight plays to seal the game with Brees' sneak The sloppy Saints were fortunate to get their fourth straight victory. The Packers lost their first game with Brett Hundley starting at quarterback

over the goal line eight plays to seal the game with Brees' sneak

Brees finished 27 of 38 for 331 yards with a touchdown. Ingram ran for 105 yards on 22 carries.

Trailing late, the Packers couldn't muster big plays late without Rodgers. He's out indefinitely with a broken right collarbone.

Instead, Mike McCarthy turned to a running game that initially threw off the Saints.

Jones had 131 yards on 17 carries. Hundley showed toughness in running for a 14-yard score to give Green Bay a 14-7 lead with

49348474

t.....

AVG

۰۰۰**៤**

88**6** 00 **7**

46.2 46.2

00**B**

IN20

A 0.0 0.0

-0-**c**

000**6**

PASSING D.Brees Total

¥ 883 1

CMP 27 27

331 331 SKYD

∸∸苷 a₄₄5

22Z

84.4 84.4

PASSING B.Hundley Total

ATT 255 25

CMP 12 12

YDS 87 87

3K/YD

00**7**

ე₄ 4

- - =

39.9 39.9

RUSHING M.Ingram A.Kamara D.Brees Total

New Orleans Saints
ATT YDS AV
22 105 4
29 57 6
5 -1 -0
36 161 4

4.8 6.3 -0.2 4.5

23±525**ნ**

2101**Z**

RUSHING A.Jones B.Hundley T.Montgomery Total

Green Bay Packers
ATT YDS AV
17 131 14
3 44 6
24 181 7

2011

NOI PLAY — UB 6 J.Callanan, I /4 U.John. INAC IIVES — RB 32 D.Mays, S 42 M.Burnett, LB 48 J.Thomas, LB 55 A.Brooks, G 65 L.Taylor G/T 77 A.Pankey, DT 90 M.Adams.	G.Allison, TE 82 R.Rodgers, WR 83 Jalanis, TE 84 L.Kendricks, RB 88 T.Montgomery, DT 91 O.Dial, LB 98 C.Odom, DT 99 R.Jean Francois DID	J.Jones, CB 28 J.Hawkins, RB 30 J.Williams, S 35 J.Whitehead, CB 41 L.Pipkins, LB 51 K.Fackrell, LS 59 T.Pepper, G 62 L.Patrick, WR 81	GREEN BAY SUBSTITUTIONS — K 2 M.Crosby, P 8 J.Vogel, WR 11 T.Davis, FB 22 A.Ripkowski, CB 23 D.Randall, S 25 M.Evans, S 27	B 42 Z.Line LCB 20 K.Crawley RB 33 A.Jones FS	22 M.Ingram S 48 V.Bell QB 7 B.Hundley	9 D.Brees S 43 M.Williams	K.Vaccaro WR 18 R.Cobb	84 M.Hoomanawanui RCB 23 M.Lattimore TE 80 M.Bennett	71 R.Ramczyk SAM 53 A.Klein RT 75 B.Bulaga	67 L.Warford WILL 52 C.Robertson RG 73 J.Evans	60 M.Unger LDE 94 C.Jordan C 63	75 A.Peat LDT 98	72 T.Armstead RDT 95 T.Davison LT 69	13 M.Thomas RDE 57 A.Okafor	Offense Defense Offense	ew Orleans Saints	STARTING LINEUPS	Eugene Hall (103); Side Judge. Walt Coleman IV (87); Back Judge: Tony Steratore (112); Replay Official: John McGratt	OFFICIALS — Referee: Jerome Boger (23); Umpire: Richard Hall (49); Down Judge: Ed Camp (134); Line Judge: Mike Carr (63); Field Judge:	eceiver with 17 yards on two catches.	For the Packers, their playmakers at receiver were shut down with Hundley running the offense. Tight end Martellus Bennett was the leading	reiained possession when the Packers Josh Johes was whistled for fair-catch interference. For the Saints, Ginn had 141 yards on seven catches, while fellow receiver Michael Thomas finished with 82 yards on seven receptions	Besides Brees' two picks, the Saints' rough first quarter also included a punt fumbled by Ted Ginn Jr. at his 20. But New Orleans got a break and	ending the Packers' comeback bid.	Hundley finished 12 of 25 for 87 yards. He was intercepted by safety Kenny Vaccaro on a deep ball down the middle of the field with 4:20 left,	The Saints took over from there, and the Packers couldn't keep up through the air.	But the Packers managed just a 46-vard field goal from Mason Crosby in the second half, which gave them a brief 17-16 lead	Second marter	instead, mine invocatify currently summing game that initiating the property of the Green Ray a 14-7 lead with 8:37 left in the clinics had 131 varies on 17 carries, Hundley schowed foundhess; in running for a 14-vard score to give Green Ray a 14-7 lead with 8:37 left in the	Irailing late, the Packers couldn't muster big plays late without Hodgers. He's out indefinitely with a broken right collarbone. Inctead Mike McCarthy turned to a running game that initially throwy off the Sainte
	_			21 H.Clinton-Dix	29 K.Brice	K.King	D.House		B.Martinez	J.Ryan	52 C.Matthews	76 M.Daniels	97 K.Clark	94 D.Lowry	Defense						e leading									
Total 1	S.Rankins 0	A.Okafor 0		FUMBLES Fum			Returns	(t'back)	T Lawis				Returns	(downed)	TONI REIORNO NO				PINTING	Total	N. Vaccaro	NTERCEPTIONS	om	Total	C.Fleener	B.Coleman	M.Ingram	A Kamara	.Ginn	PASS RECEIVING
0	0	0	0	FumLost Re	ò		21	21	۰ō	5		•	<u> </u>	\> –	5		78	25	YDS.	_		NO.	ŗ	97	2	2	4	ת ~	۷,	NO
1 0	0 0	0 0	1 0	ec Yds	S				ენ	3		٠	70	> <	ŭ	ś	39.0	39.0	2			ď	9	ı. Li	2	ω		ло	14	ð
0	0	0	0	IJ F			28.5	0.0	у Б	5		č	7.0	0.0	7 G	5	39.0	39.0	ZET	0	-	S	-	<u>.</u>	2		510	1-	- 2	S
0	0	0	0	Rec	Opp		0	00	_ შ	1		r	∾ c	>	٠. د	5	0	0	Ħ	0.0		ଜି	:	10 2	.0	.51	<u>.</u>	5.	1.1	ัด
	0	0	0	Yds			39	0 9	3 G	5			70	> ~	ړ. د	-	2	2	200	0	c	៰	1	47	17	22t	4	24	24	LG
0	_	_	_	=																										_
0 0 0	0 0	0	0	TDBds	0		0	00	ء =	;		,	0	-	ء -	,	43	25	ก	0	_	ğ	_	_	0	_	0	> 0	· c	.
0 0 0 J.McCray	0 0 J.Evans	0 0 B.Hundley	0 0 R.Cobb	TD Bds FUMBLES	Out		0 Returns	0 (t'hack)	T Davis	TO NOT THE PARTY OF THE PARTY O		1000	0 Returns	0 (downed)	TONIREIORN					0 Total	D.House	TD INTERCEPTION	1000	1 Total	0 J.Nelson	1 G.Allison	0 D.Adams	0 B Cobb	O A.Jones	D PASS RECEIVI
0 0 0 Total 2	0 0 J.Evans 0	0 0 B.Hundley 1	0 0 R.Cobb 1	TDBds FUMBLES FumLo	Out		0 Returns 2	0 (f)hack) 4	T Davis				0 Returns 0	0 (downed)	PONT RETURNS NO		Total 5	J.Vogel 5	PINTING	0 Total	D.House	TD INTERCEPTIONS	1000	1 Total	0 J.Nelson	1 G.Allison	0 D.Adams	O B Cobb	O A.Jones	D PASS RECEIVING
0 0 0 J.McCray 0 0 1 0 0 0 Total 2 0 2	0 0 J.Evans 0 0 1	0 0 B.Hundley 1 0 0	0 0 R.Cobb 1 0 0	FumLost	Out		0 Returns 2 52	0 (f)back) 4 0	T Davis NO YOU				0 Returns 0 0	O (downed)	PONT RETURNS NO YUS		Total 5 238		PINTING NO YDS	0 Total 2	D.House	TD INTERCEPTIONS NO	1000	1 Total 12	0 J.Nelson 1	1 G.Allison 1	0 D.Adams 2	0 B Cohb	U A.Jones 3	D PASS RECEIVING NO

0-0 0 0 0 0-0 0 M.Evans 1 1 0 2 0-0 0 0 0-0 0 0 0-0 0 0-0 0 0 0 0 0	0 15 0-0 0 0 0-0 0 0.Dial 2 1 0 3 0-0 0 0 0-0 0 0 0 0 0 0 0 0 0 0 0 0	FENSIVE STATISTICS (official) UT A TFLTT Sck QBH FF FR	me Play Description (Extra Point) (Drive Info) Visitor Home By Russing 00 A. Jones 46 yd. run (M.Crosby kick) (5-75, 2:00) 7 B. A. Jones 46 yd. run (M.Crosby kick) (5-75, 2:00) 7 7 31 M. Ingram 12 yd. run (M. Lorsby kick) (6-75, 3:41) 7 7 7 8 Prassing 71 B. Hundley 14 yd. run (M. Crosby kick) (8-75, 3:54) 7 14 7 14 7 14 7 14 7 14 7 14 7 14 18 9 12 14 </th <th>1 2 3 4 OI Total 7 7 9 10 0 26 70 17</th> <th>(28) (44) FIELD GOALS (made (.) & missed) M.Crosby 59SH (46)</th>	1 2 3 4 OI Total 7 7 9 10 0 26 70 17	(28) (44) FIELD GOALS (made (.) & missed) M.Crosby 59SH (46)
ss playss playsd had a Average	Tackles for a loss-number and yards. TYARDS PASSING	fensive play ING	ICIENCYS.S.	VNS	
	and yards	fensive play	16 2 2 2 2 2 3 3 4 1-1-100% 485 75	Visitor <u>Saints</u> F	
Na	and yards				
8-38.36-6-42-39.0	and yards		16 4 1 1 1 1 1 1 1 1 1 1 1 1 1 1 1 1 1 1	Visitor Home Saints Packers 25 16 FGs - PATs had blocked	

B.Martinez K.Brice D.House H.Clinton-Dix

Team
Packers
Saints
Packers
Saints
Saints

9-2288444

13:00 12:31 8:37 11:24 4:08 14:50 10:21 4:55

W.Lutz

。。。**甘**

00**7**

7**ds**

Rec

آ۔۔۔

27 27 27

。。。**ਰ**

VISITOR: HOME:

New Orleans Saints Green Bay Packers

K.King J.Jones K.Clark C.Matthews

GREEN BAY – Matthew Stafford passed for 361 yards and two touchdowns to Marvin Jones, and the Lions snapped a three-game losing streak with a 30-17 win on Monday right over the Green Bay Packers. Stafford was 26 of 33, including 12 of 14 in the first half with a 25-yard touchdown pass to Jones. Amere Abdullah anded a 4-yard touchdown run for Detroit (4-4). Green Bay (4-4) finally got in the end zone on Brett Hundley's 1-yard quarterback sneak with 9:52 left.

The Lions answered with Stafford's 11-yard touchdown pass to Jones with 8:06 remaining, putting the game out of reach with a 17-point lead. Jones had seven catches for 107 yards.

The Packers have lost three straight games. Their once-potent offense has struggled since Aaron Rodgers broke his right collarbone on Oct. 15 at Minnesota. Hundley finished 26 of 38 for 245 yards. Cornerback Darius Slay blanketed Jordy Nelson when the Packers did try to throw long while

the game was still competitive.

Abdullan fumbled the ball away in the third quarter, but the Packers went three-and-out on the ensuing drive. Familiar problems in the red zone Abdullan fumbled the ball away in the third quarter, but the Packers 1, forceing them to settle for a field goal for a 17-point lead with 12-25 left.

But without Rodgers, the Packers couldn't keep up with the accurate, rocket-armed Stafford.

The Lions were 8 of 13 on third-down conversions, with Stafford burning the Packers with clutch throws. The Packers were just 2 of 9 on third downs and failed to convert both of their fourth-down chances.

The Lions' opening score was set up by an unnecessary roughness penalty on Mike Daniels, after the defensive lineman appeared to head-butt Detroit center Travis Swanson. The flag negated an incompetion on third-and-15 that would have forced the Lions to punt from their own 25. Stafford become recommendated with hones for the travis Swanson. The flag negated an incompetion on third-and-15 that would have forced the Lions to punt from their own 25. Stafford become recommendated with hones for the travis Swanson. The flag negated an incompetion on third-and-15 that would have forced the Lions to punt from their own 25. Stafford

connected with Jones for the touchdown pass five plays later.

The first scoring strike to Jones was the 200th touchdown pass in 117 career games for Stafford, the sixth quickest in NFL history to reach the milestone. Stafford, who turns 30 in February, is also fourth in NFL history for career touchdown passes before age 30 behind Dan Marino, Peyton Manning and Brett Favre.

Special teams didn't help the Packers. Working in their third long snapper of the season because of injuries, Green Bay had a 38-yard field goal blocked in the first quarter on a play that started with a low snap. Trevor Davis didn't get past the 22 on three kickoff returns in the first half.

WR Golden Tate Joined Jones over the 100-yard mark with seven receptions for 113 yards. Abdullah had 21 carries for 48 yards.

The Packers' playmaking receivers did have more opportunities, though most came on short passess. Randall cobb finished with 58 yards on five receptions, including a catch-and-run for a 46-yard gain that set up Hundley's TD run. Davante Adams had seven catches for 53 yards.

OFFICIALS — Referee: Clete Blakeman (34); Umpire: Ramon George (128); Down Judge: Tom Stephan (68); Line Judge: Dana McKenzie (8); Fland Hurba: Toria Farraw (73); Sida Hurba: Torial Prindean (100); Bark Hurba: Stava Patrick (13); Ranglyr Official: Carl Madean

R.Wagner	64 J.McCray, WR	Patrick, G	S 54 D.Hart, G 62 L.I owny I B 98 C Odon	rell, Lo	ms, S-35 J.Whitehead, CB 41 L.Pipkins, LB 45 V.Biegel, LB 47 J.Ryan, LB 51 K.Fackrell, LS 54 D.Hart, G-62 L.Patrick, G-64 J.McCray, WR Ison TF 82 B Rodners WB 83 J. Janis RB 88 T.Montromery DT 90 M Adams DF 94 D Lowry LB 98 C.Odom DID NOT PI AY — OB	ns, LB 45 V nis RB 88 T	L.Pipki	nead, CB 41 I doers WR 8	ms, S 35 J.White lison TF 82 R Ro
A Abdullah	Hawkins, RB 30	, CB 28 J.	owski, S 25 M.Evans	.Ripko	N BAY SUBSTITUTIONS — K 2 M.Crosby, P 8 J.Vogel, WR 11 T.Davis, FB 22 A.Ripkowski, S 25 M.Evans, CB 28 J.Hawkins, RB 30	M.Crosby, F	K 2	SNOITUT	N BAY SUBST
	21 H.Clinton-Dix		33 A.Jones	33	RB	27 G.Quin	27		21 A.Abdullah
	27 J.Jones	SS	B.Hundley	7	QB	T.Wilson	32	SS	9 M.Stafford
nemilis	23 D.Randall		D.Adams	17	WR	N.Lawson	24		13 T.Jones
(t'back)	20 K.King	RCB	R.Cobb	18	WR	D.Slay	23	СВ	11 M.Jones
J.Agnew	31 D.House		L.Kendricks	84	TE.	Q.Diggs	28	СВ	87 D.Fells
KICK RETURN	53 N.Perry	ROLB	B.Bulaga	75	RT	J.Davis	40	MLB	71 R.Wagner
	42 M.Burnett	EB	J.Evans	73		T.Whitehea	59	0LB	76 T.Lang
	50 B.Martinez		C.Linsley	63	C	E.Ansah	94	DE	64 T.Swanson
Returns	52 C.Matthews		L.Taylor	65	LG		97	DT	60 G.Glasgow
- Agnew	76 M.Daniels	믜	D.Bakhtiari	69		A.Robinson	91	DT	72 B.Mihalik
	97 K.Clark	읔	J.Nelson	87	WR	A.Zettel	69	DE	15 G.Tate
10191	Defense		Offense			Defense	Def		Offense
1	rs	ıy Packe	Green Bay Packers					Detroit Lions	De
PUNTING					STARTING LINEUPS				
	Madsen	icial: Carl	trick (17); Replay Off	e Pa	Held Judge: Joe Larrew (73); Side Judge: Dyrol Prioleau (109); Back Judge: Steve Patrick (17); Replay Official: Carl Madsen	ide Judge: L	(73); S	Joe Larrew	Field Judge

RB WAR RR C G LT WA

GREEN BAY SUBSTITUTIONS — K 2 M.Crosby, P 8 J.Vogel, WR 11 T.Davis, FB 22 A.Ripkowski, S 25 M.Evans, CB 28 J.Hawkins, RB 30 J.Williams, S 35 J.Whitehead, CB 41 L.Pipkins, LB 45 V.Biegel, LB 47 J.Ryan, LB 51 K.Fackeril, LS 54 D.Hart, G 62 L.Patrick, G 64 J.McCray, VRR 81 G.Allison, TR 82 R.Rodgers, WR 83 J.Janis, RB 88 T.Montgomery, DT 90 M.Adams, DE 94 D.Lowry, LB 98 C.Odom. DID NOT PLAY — OB 6 J.Callahan, RB 32 D.Mays, INACTIVES — CB 44 D.Brown, LB 48 J.Thomas, LB 55 A.Brooks, T74 U.John, G/T 77 A.Pankey, TE 80 M.Bennett, DT 91 O.Dial.

•••	0	Had Blocked										0	0	0	_	0-0	4	0	ω		C.Matthews
•••	3-42.7	PUNTS Number and Average	0-0 3	1	2	1-8	1 78	9 -	59 1	,	Totals	-0 2	0	0	0	0-0	4	0	_		<.King
: TIME OF PO	2-1-1	KICKOFFS Number-In EZ-Touchbacks 7-2-0	0-0	0 0	0	0-0	_	0 0	_	(ins	J.Hawkins		0	0	0	0-0	4	0			H.Clinton-Dix
. FINAL SCO	5.7	Average gain per pass play	0-0	0	_	0-0	2	0 0	2		J.Ryan		_ O	0	0	0-0	4	2	0		D.Randall
SALE LES	0-02-00	TAUG ALI-COMP-INI	0-0	0 0	0	.5-4 (2 0	0 2	2	Ŋ	D.Lowi	0-0	0	0	_	0-0	5	0	ω		M.Daniels
CAFFIE	26.00)-O O	0	0	0-0	2	0 0	2	rell	K.Fack		0	0	0	0-0	S	0	ω		K.Clark
GOAL-TO-C			0-0	0	0	0-0	2	0 0	2	าร	M.Evar		0	0	0	0-0	G	2	0		M.Burnett
: RED-ZONE		st att. to pass	0-0	0 (0	0-0	ω	2 1	_	n	C.Odor		0	0	0	0-0	00	_	0		J.Jones
FIELD GOA		NET YARDS PASSING	0-0	0 (0	0-0	3	2 (_	Ф	V.Biege		0-0	0	0	0-0	9	2	0		D.House
 Kicking M. 	0-0	Tackles for a loss-number and yards 6-16	0-0		0	.5-4 (3 0.5-4	0 1	ω	<	N.Perry	0-0	o o	_	0	0-0	12	0	4	00	B.Martinez
EXTRA POI	4.6	Average gain per rushing play1.9	Int PD	문	Ŧ	Sck QBH	II I	A IF	F			nt PD	zi =	뀨	QBH	Sck G	Η	뒫		S	
: Passing	17	Total Rushing Plays						al)	(offic	TISTICS	GREEN BAY DEFENSIVE STA	FENS	DEF	BAY	E	GRE					
: Rushing.	78	NET YARDS RUSHING 64						:													
: TOUCHDO	5.4	Average gain per offensive play6.2	17	30	:			:		J.Williams 1 yd. run (M.Crosby kick) (6-75, 1:42)	75, 1:42)	kick) (6-	osby k	(M.Cr.	d. run	าร 1 ังเ	William	ا.ا	00	4	Dackers
FUMBLES	58	Total Offensive Plays 67	10	30								3, 4:21)	(10-3	1 Goal	i. Fielo	W.Prater 31 yd. Field Goal (Prater	<u> </u>	1:42	4	ions
PENALTIES	311	TOTAL NET YARDS 417	-	27					16)	Sty Kick) (7-78, 2:39)	10, 2.39) . 1 Prater kick	aley I yd. rufi (M.Crosby Kick) (7-78, 2:3	M Sta	from (d. run	19 11 yc	J. lones 11	<u> </u>	20.8	44	Packers Lions
No. and Y.	0-2-0%	FOURTH-DOWN EFFICIENCY0-0-0-0%	50	35	:	-		:			2	3, 6.52)	(12-6	i Goal	1. HIEIC	19 yd	Prater	28	2:31	4.	ions
NO. and t	0/.77-G-7	1 0-10-02/0	o 64	37	:	:	:	:				0, 5:54)	(11-5	d Goal	1. Field	Prater 44 yd. Field Goal	Prater		90.6	.ω	ions
No and V	0 0000	0 13 638	ယ	14	:							58, 2:47	1 (12-6	d. Field Goal	d. Fiel	y 35 y	Crosb	z	8	2	ackers
· No and V	<u>.</u> .		0	14					,	12	(M.Prater kick) (13-91, 6:50)	ick) (13	ater k	(M.Pr	d. run	ah 4 yo	Abdull	2	47	2	ions
TOTAL RET	1 3	By Passing 19	0	71					59)	M. Jones 25 vd. pass from M.Stafford (M.Prater kick) (9-71, 4:59)	1 Prater kick	fford (N	M Sta	from	nass	25 vd	M.Jones	≤[1.45	_ 6	ions
Net Punting	7	By Rushing	Home	•	Visito						ive Info)	nt) (Dr	D D	(Eytr	Ė	ř	ا ا	<u>.</u>	3		5
: FGs - PATs	21	TOTAL FIRST DOWNS 24	17	0		14	0		ω.	0							kers	y Pac	Green Bay Packers	Gr	HOME:
- • •	Packers	Lions	30	٦	-	<u>۔</u> 4اد	ယ (ပ		√ N	7 [±]								Sno	roi:	De	VISITOR:
•••	Home	Visitor	1010	í		_	s														
					(35)	38B			-	M.Crosby	liade () c	Š	C	Ē) (31)	55CR (44) (19) (31)	SR (4.	55		M.Prater
_										missed)	FIFI D GOALS (made () &) S [4	25.0	Π							
-																					0.000

FUMBLES A.Abdullah R.Wagner Total	J.Agnew (t'back) Returns	PUNT RETURNS NO J.Agnew 2 Returns 2	PUNTING Total	INTERO Total	PASS RECEIVING G.Tate M.Jones M.Jones E.Fiddick E.T.Jones D.Fells B.Mihalik Total	PASSING M.Stafford Total	RUSHING A. Abdullah T. Riddick J. Agnew D. Washington M. Stafford
ler LES	KICK RETURNS J.Agnew (t'back) Returns	RETUR	ดี	INTERCEPTIONS Total	RECEIV * *	₫ 6	NG lah k ington
Fum ! 2 0 0 2 2 2 2 2 2 2 2 2 2 2 2 2 2 2 2	NS NS	NS NC	o o	SNS	VING	33 33	
Own Lost Rec 1 0 0 1			YDS	N 0	26 1-1-26	CMP 26 26	Der ATT 21 5 5 1 33
ď	YDS 12 0 12	YDS 9	AVG			361 361	troit
s TD	AVG 12.0 0.0 12.0	AVG 4.5 4.5		YDS 0	705 113 107 62 35 29 10 10 4	SK/YD 1/8 1/8	**
Opp FF Rec 0 0 0 0	F C	F	NET T	AVG 0.0	AVG 16.1 15.3 15.5 11.7 11.7 11.9 13.9	22년	AVG 2.3 2.2 4.0 0.2 0.0
Ϋ́		و 9 او	TB IN20 0	့	23 25t 63 19 17 10 9 -4	සස ේ	11 14 14 14
。 。 ਰ	120 120 120					0 132.4 0 132.4 0 132.4	- 0444-4/
Out Bds 0	T	-	୍ ଜ	0 T 0	2	P 44.61	1 00 0 1 TD
FUMBL B.Martinv J.Ryan D.Randal Total	KICK R T.Davis Returns	PUNT R Returns	PUNTIN J.Vogel Total	INTERC Total	D.Adams D.Adams R.Cobb J.Nelson L.Kendrin J.William A.Jones T.Montgo A.Ripkow R.Rodge T.Davis Total	PASSIN B.Hundle Total	RUSHIN T.Montgo B.Hundle B.Jones T.Davis R.Cobb J.William Total
LES nez all	KICK RETURN T.Davis Returns	PUNT RETURN Returns	PUNTING J.Vogel Total	INTERCEPTION Total	PASS RECEIVI D.Adams D.Adams R.Cobb J.Nelson J.Nelson L.Kendricks J.Williams A.Jones T.Montgomery A.Ripkowski R.Rodgers T.Davis T.Davis Total	PASSING B.Hundley Total	RUSHING T.Montgomery B.Hundley A.Jones T.Davis R.Cobb J.Williams
LES nez all	KICK RETURNS NO T.Davis 7 Returns 7	PUNT RETURNS NO Returns 0	_{బ బ} ర్	INTERCEPTIONS Total	PASS RECEIVING D.Adams R.Cobb R.Cobb L.Nelson L.Kendricks J.Williams A.Jones T.Montgomery A.Ripkowski R.Rodgers T.Davis T.Davis T.Davis	ATT 38 38	NG omery ey
LES Fum Lost nez 0 0 all 2 0	RETURNS NO	RETURNS NO YD		INTERCEPTIONS NO Total 0	PASS RECEIVING 7 I Adams 5 R.Cobb 5 R.Cobb 4 L.Kendricks 2 L.Kendricks 2 L.Villiams 2 L.J.Ulliams 2 T.Montgomery 1 T.Montgomery 1 T.Montgomery 1 T.Montgomery 1 T.Montgomery 2 L.Rodgers 1 T.Davis 2 Total 26	ATT CMP 38 26 38 26	NG omery ey
LES nez all	RETURNS NO YDS 7 140 7 140	RETURNS NO YDS	_{బ బ} ర్	ERCEPTIONS NO	ECEIVING NO 7 5 5 5 5 5 5 5 5 5 5 5 5 5 5 5 5 5 5	ATT CMP YDS 38 26 245 38 26 245	NG omery ey
Own LES FumLost Rec Yds TD 182 0 0 0 0 0 181 0 0 0 0 0 all 0 0 0 0 0 2 0 2 0 0	RETURNS NO	RETURNS NO YD	NO YDS AVG 3 128 42.7 3 128 42.7	ERCEPTIONS NO YDS	ECEIVING NO YDS 7 53 7 53 8 4 35 8 2 31 8 2 -1 1 18 9 18 1 9 1 5 1 5 2 6 245	ATT CMP YDS SK/YD 38 26 245 3/12 38 26 245 3/12	Green Bay Packe ATT YDS Omery 5 22 3 y 1 9 1 1 1 1s 17 78
Own LES FumLost Rec Yds TD FF nez 0 0 0 0 1 0 0 0 0 0 1 all 0 0 0 0 0 2 0 2 0 0 2	RETURNS NO YDS 7 140 7 140	RETURNS NO YDS A	NO YDS AVG NET 3 128 42.7 39.7 3 128 42.7 39.7	ERCEPTIONS NO YDS	ECEIVING NO 7 5 5 5 5 5 5 5 5 5 5 5 5 5 5 5 5 5 5	ATT CMP YDS SK/YD TD 38 26 245 3/12 0 38 26 245 3/12 0	NG omery ey
Own Op LES FumLost Rec Yds TD FF Re nez 0 0 0 0 1 0 0 0 0 1 all 0 0 0 0 2	RETURNS NO YDS AVG FC 7 140 20.0 0	RETURNS NO YDS AVG FC	NO YDS AVG NET TB 3 128 42.7 39.7 0 3 128 42.7 39.7 0	ERCEPTIONS NO YDS AVG I	ECEIVING NO YDS 7 53 7 53 8 4 35 8 2 31 8 2 -1 1 18 9 18 1 9 1 5 1 5 2 6 245	ATT CMP YDS SK/YD TD LG 38 26 245 3/12 0 46 38 26 245 3/12 0 46	Green Bay Packe ATT YDS Omery 5 22 3 y 1 9 1 1 1 1s 17 78
Own Opp LES FumLost Rec Yds TD FF Rec nez 0 0 0 0 1 0 0 0 0 0 1 0 all 0 0 0 0 0 1 2 0 2 0 0 2 1	RETURNS NO YDS AVG 7 140 20.0 7 140 20.0	RETURNS NO YDS AVG	NO YDS AVG NET 3 128 42.7 39.7 3 128 42.7 39.7	ERCEPTIONS NO YDS AVG	FECEIVING NO YDS AVG 7 53 7.6 5 58 11.6 8 8 8 2 32 16.0 8 2 31 15.5 2 -1 0.5 1180 9 9.0 1 5 5.0 18 5 5.0 26 245 9.4	ATT CMP YDS SK/YD TD 38 26 245 3/12 0 38 26 245 3/12 0	Green Bay Packers ATT YDS AVG ATT YDS 5.5 Sy 1 9 9.0 11 1 1.0 11 7.8 AVG ATT YDS AVG ATT YDS AVG A 5 22 5.5 5.5 1.0 1.0 1.0 1.0 1.0 1.0

Visitor	Home	Visitor	Home
Lions	Packers	Lions	Packers
DTAL FIRST DOWNS 24	21	: FGs - PATs had blocked	1-0
By Rushing	7	Net Punting Average	39.7
By Passing	13	TOTAL RETURN YARDS (not inc. kickoffs)9	0
By Penalty	_	No. and Yards Punt Returns	0-0
HRD-DOWN EFFICIENCY 8-13-62%	2-9-22%	No. and Yards Kickoff Returns	7-140
DURTH-DOWN EFFICIENCY0-0-0%	0-2-0%	No. and Yards Interception Returns	0-0
DTAL NET YARDS417	311	PENALTIES Number and Yards2-19	2-20
Total Offensive Plays	58	FUMBLES Number and Lost	0-0
y	5.4	TOUCHDOWNS 3	2
ET YARDS RUSHING	78	Rushing1	2
Total Rushing Plays	17	Passing	0
play		EXTRA POINTS Made-Attempts3-3	2-2
S		Kicking Made-Attempts3-3	2-2
ET YARDS PASSING	233	FIELD GOALS Made-Attempts3-4	1-2
Times thrown - yards lost att. to pass1-8	3-12	RED-ZONE EFFICIENCY 2-4-50%	2-3-67%
Gross yards passing 361	245	: GOAL-TO-GO EFFICIENCY0-2-0% 2-2-100%	2-2-100%
	38-26-0	SAFETIES	0
Average gain per pass play	5.7	FINAL SCORE 30	17
CKOFFS Number-In EZ-Touchbacks 7-2-0	2-1-1	TIME OF POSSESSION	23:05
JNTS Number and Average0-0	3-42.7		

GREEN BAY SUBSTITUTIONS — K 2 M.Crosby, P 8 J.Vogel, WR 11 T.Davis, CB 20 K.King, FB 22 A.Ripkowski, S25 M.Evans, CB 28 J.Hawkins, RB 30 J.Williams, S 35 J.Whitehead, CB 41 L.Pipkins, IB 45 V.Biegel, LB 43 J.Thomas, LB 51 K.Fackrell, LS 54 D.Hart, IB 55 A.Brooks, G 82 L.Patrick, T 74 J.John, WR 81 G.Allison, TE 82 R.Aodgers, WR 83 J.Janis, RB 88 T.Mortigomey, DT 90 M.Adams, DID NOT PLAY — QB 8 J.Gallahan, G/T 77 A.Pankey, INACTIVES — RB 32 D.Mays, S 42 M.Burnett, CB 44 D.Brown, T 75 B.Bulaga, DT 91 Q.Dial, LB 98 C.Odom.	OB 7 B.Hundley SS 27 J.Jones FB 46 M.Burton CB 23 K.Fuller RB 33 A.Jones FS 21 H.Clinton-Dix WR 15 J.Bellamy NB 22 C.LeBlanc	18 R.Cobb	84 L.Kendricks ROLB 53 N.Perry LT 72 C.Leno CB 20	64 J.McCray ILB 47 J.Rvan	63 C.Linsley LOLB 52 C.Matthews RG 65 C.Whitehair OLB 93	65 L.Taylor DT 76 M.Daniels RT 70 B.Massie DE 98	ari NT 97 K.Clark TE 87 A.Shaheen NT	Offense Defense Offense Defense WR 17 D.Inman DE 96 A.Hicks	reen Bay Packers	STARTING LINEUPS		OFFICIALS — Referee: Tony Corrente (99): Umpire: Alan Eck (76): Down Judge: Patrick Turner (13): Line Judge: Bart Longson (2): Field Judge:	Replay officials fuled Cunningham dight have control when he hit the pylon, and with the ball landing out of bounds, Green Bay took over at the 20. The Bears dight lose a timeout, since the call was overturned, though that's a loss they would have gladly taken.	at the time that it was a touchdown. Worst-case scenario: He figured they would have first-and-goal. He did not envision this.	The Bears were then driving deep in Green Bay territory when their replay challenge near the goal line backfired in a huge way. Benny Cunningham was ruled out at the 2 after turning a short pass into a 23-yard gain. The Bears challenged the spot, with Fox thinking	Mason Crosby missed a 35-yard field with just over a minute left, giving Chicago one final chance. The Packers led 10-3 in the second quarter after Montoomery went untouched through the line for his big TD run.	Green Bay Shut down the Bears' run game, nolding Chicago to 55 yards rushing. Jordan Howard ran for 54 on 15 attempts. The Bears had a replay challenge backfire in a big way as they were threatening to score in the second quarter. And the offense stalled after	the first half.	without their top two cuming backs after Aaron Jones hurthis knee in the first quarter. Jamaal Williams stepped up with 67 yards over the final two quarters, and the run game allowed Green Bay to control the clock for 21:05 in the second half after the Packers had it for 12:48 in	Barr in a loss at Minnesota and the Packers haven't been the same since. Ty Montromany as for a 32-year touchdown in the second queries but set out the second half because of a rib injury. That left the	Tor 160 yards. The win was Green Ray's first since a narrow victory at Dallas on Oct. 8. A week later. Rodners not driven to the turf by the Vikings' Anthony	straight at solder hed counting the playoris. He also became the hist Green Bay starting quarterback other than breit have or knogers to win against the Bears since Don Majkowski on Dec. 17, 1989. It helped that the Packers were also able to move the ball on the ground, rushing	Hundley completed 18 of 25 passes — even though his hamstring tightened during the game — to help the Packers win their eight	Hundley, starting his third game for an injured Aaron Rodgers, threw a 17-yard touchdown to Davante Adams to make it 23-13 with 5:29 to play, and the Packers (5-4) hung on to beat the Bears (3-6) for the eighth time in nine games.	CHICAGU (AP) — Brett Hundley threw for 212 yards and a touchdown, Nick Perry had three sacks and the Packers beat the Chicago Bears 23-16, on Sunday to snap a three-dame losing streak.	
8 A.Brooks, ∠ — QB 6 Total	anc					ein (downed)	nan		Total	J.Vogel	PUNTING		took over Total	A.Jones		A.Ripkowski	·			PASSING B.Hundley	Anthony		eir eighth A.Jones		igo Bears, RUSHING	-
				_							ଜ	Ж			, 0, <u>5</u>	꽂크		Ī	į '	ି ଜ		WSk	Š	3 %	G	
FumLost Rec Yds TD 0 0 0 0 0 0 0 0 0 0	Own		2 0 51	NO YDS		1 0 0.0 4 42 10.5	42		40.0	4 160 40.0	NO YDS AVG	Iotal 0 0	18 212	1-0	789	1 12 12	3 52 20		25 18 212 3/30	3 ATT CMP YDS 25 18 212	3/ 160	4 4 5 6 8 8 8 8 8 8	3 12	20 67 nery 6 54	Green Bay Packe	
lec Yds TD FF Rec Yds TD	Opp	25.5 0 34	2 51 25.5 0 34 2 0 00 0 0	NO YDS AVG FC LG		0.0 0 0 0 15	42 10.5 0 15	YDS AVG FC LG	40.0 38.0 0 1	4 160 40.0 38.0 0	NO YDS AVG NET TB IN20	0 0 0.0 0	11.8 42	1 0 0.0 0	<u></u>	ary 2 14 7.0 7 1 12 12.0 12	3 52 17.3 38 3 20 6.7 14	5 90 18.0	25 18 212 3/30 1 42 0 110	3 ATT CMP 25 18	4.3	4 4 5 6 8 8 8 8 8 8	2 16 8.0 3 12 4.0	nery 6 54 9.0	Green Bay Packe	
tec Yds TD FF Rec Yds TDBds FUMBLES 0 0 0 1 0 0 0 B Bunningham 0 0 0 1 0 0 0 Total	Opp Out	25.5 0 34	2 51 25.5 0 34 0	NO YDS AVG FC LG TD		0.0 0 0	42 10.5 0 15 0	YDS AVG FC LG TD	40.0 38.0 0 1 53 Total	4 160 40.0 38.0 0 1 53 P.O'Donnell	NO YDS AVG NET TB IN20 LG PUNTING	NO YDS AVG LG TD	11.8 42	1 0 0.0 0	1 1 1 1 2 8 9 0 9 0 0 0 0 0 0 0 0 0 0 0 0 0 0 0 0	1 12 12.0 12 0	3 52 17.3 38 0 3 20 6.7 14 0	5 90 18.0 42 1	25 18 212 3/30 1 42 0 110.8 Total	3 ATT CMP YDS SKYYD TD LG IN RT PASSING 25 18 212 3/30 1 42 0 110.8 M.Trubisky	4.3	3 2.0 6 0 1.5 2 0	3 12 4.0 6 0	nery 20 67 3.4 7 0 nery 6 54 9.0 37t 1	Green Bay Packe	
ec Yds TD FF Rec Yds TDBds	Opp Out	25.5 0 34 0 Returns 6 128	2 51 25.5 0 34 0 T.Cohen 4 95 2 0 0.0 0 0 B.Cunningham 2 33	NO YDS AVG FC LG TD KICK RETURNS NO YDS	TO CO TO CO TIDIUMINO I	0.0 0 0 (out of bounds) 1 0	42 10.5 0 15 0 T.Cohen 1 8	YDS AVG FC LG TD PUNT RETURNS NO YDS	40.0 38.0 0 1 53 Total 5 241 48.2	4 160 40.0 38.0 0 1 53 P.O'Donnell 5 241 48.2	NO YDS AVG NET TB IN20 LG PUNTING NO YDS AVG	0 0 0.0 0	11.8 42 1	1 0 0.0 0	1 9 9.0 9 0 D.Brown 1 8 8.0 8 0 I.Cohen	ary 2 14 7.0 7 0 J.Beilamy 2 1 12 12.0 12 0 A.Shaheen 2	3 52 17.3 38 0 3 20 6.7 14 0	NO YUS AVG LG TD PASS RECEIVING NO 5 90 18.0 42 1 D.Inman 6	25 18 212 3/30 1 42 0 110.8 Total 35 21 29	3 ATT CMP YDS SKYYD TD LG IN RT PASSING ATT CMP YDS 25 18 212 3/30 1 42 0 110.8 M.Trubisky 35 21 297	4.3 37 1	3 2.0 6 0 1.5 2 0	3 12 4.0 6 0	nery 20 67 3.4 7 0 1 1 1 1 1 1 1 1 1 1 1 1 1 1 1 1 1 1	Green Bay Packers Chicago	
ec Yds TD FF Rec Yds TDBds FUMBLES Fum Lost	Opp Out Own Opp	25.5 0 34 0 Returns 6 128 21.3 0	2 51 25.5 0 34 0 T.Cohen 4 2 0 00 0 0 0 B.Cunningham 2	NO YDS AVG FC LG TD KICK RETURNS NO YDS AVG FC	io.o o io o iiumino i o o.o c	0.0 0 0 (out of bounds) 1	42 10.5 0 15 0 T.Cohen 1 8 8.0 2	YDS AVG FC LG TD PUNTRETURNS NO YDS AVG FC	40.0 38.0 0 1 53 Total 5 241 48.2 39.8	4 160 40.0 38.0 0 1 53 P.O'Donnell 5 241 48.2 39.8 0	NO YDS AVG NET TB IN20 LG PUNTING NO YDS AVG NET	NO YDS AVG LG TD INTERCEPTIONS NO 0 0 0 0 0 Total 0	11.8 42 1 Total 21	1 0 0.0 0 0 11.01830	1 9 9.0 9 0 D.Brown 1 8 8.0 8 0 I.Cohen	ary 2 14 7.0 7 0 J.Bellamy 2 57 28.5 1 12 12.0 12 0 A.Shaheen 2 39 19.5	3 52 17.3 38 0 K.Wright 5 46 3 20 6.7 14 0 B.Cunningham 3 32	NO YUS AVG LG TO PASS RECEIVING NO YUS AVG 5 90 18.0 42 1 D.Inman 6 88 14.7	25 18 212 3/30 1 42 0 110.8 Total 35 21 297 5/29 1 46t	3 ATT CMP YDS SKYYD TD LG IN RT PASSING ATT CMP YDS 8 25 18 212 3/30 1 42 0110.8 M.Trubisky 35 21 297	4.3 37 1	4 8 2.0 6 0 1.5 2 0	3 12 4.0 6 0 B.Cunningnam 1 0 0.0	nery 6 54 9.0 37t 1 T.Cohen 15	Green Bay Packers Chicago Bears ATT YDS AVG LG TD RUSHING ATT YDS AVG	

GREE J.Hawk G 62 L J.Callal	B	0B	₩R	₩R	Ħ	끅	RG	C	LG	Ξ	₩R
ins, I (ins, I Patri han, (33	7	17	18	84	64	73	63	65	69	87
AY SUBSTITUT RB 30 J.Williams, ck, T 74 U.John, ' G/T 77 A.Pankey.	33 A.Jones	B.Hundley	D.Adams	R.Cobb	L.Kendricks	J.McCray	J.Evans	C.Linsley	L.Taylor	D.Bakhtiari	J.Nelson
IONS — S 35 J.Wf WR 81 G. <i>P</i> INACTIV	FS	SS	RCB	LCB	ROLB	ЕВ	EB	LOLB	믜	N	DE
K2 nitehe	21	27	<u>ى</u>	23	53	47	50	52	76	97	94
GREEN BAY SUBSTITUTIONS — K 2 M.Crosby, P 8 J.Vogel, WR 11 T.Davis, CB 20 K.King, FB 22 A.Ripkowski, S 25 M.Evans, CB 28 J.Hawkins, RB 30 J.Williams, S 35 J.Whitehead, CB 41 L.Pipkins, LB 45 V.Biegel, LB 48 J.Thomas, LB 51 K.Fackrell, LS 54 D.Hart, LB 55 A.Brooks, G 62 L.Patrick, T 74 U.John, WR 81 G.Allison, TE 82 R.Rodgers, WR 83 J.Janis, RB 88 T.Montgomery, DT 90 M.Adams. DID NOT PLAY — QB 6 G C.Patrick, T 77 A.Pankey. INACTIVES — RB 32 D.Mays, S 42 M.Burnett, CB 44 D.Brown, T 75 B.Bulaga, DT 91 Q.Dial, LB 98 C.Odom.	21 H.Clinton-Dix	J.Jones	D.House	D.Randall	N.Perry	J.Ryan	B.Martinez	C.Matthews	M.Daniels	K.Clark	D.Lowry
)avis, (gel, LB is, RB CB 44											
CB 20 K 48 J.T 88 T.M D.Brov	₩R	FB	RB	QB	Ξ	E	С	RG	RT	Ħ	₩R
.King. homa: hotgo ontgo vn, T	15	46	24	10	72	71	55	65	70	87	17
FB 22 A.Ripko s, LB 51 K.Facki mery, DT 90 M. 75 B.Bulaga, D1	J.Bellamy	M.Burton	Jo.Howard	M.Trubisky	C.Leno	J.Sitton	H.Grasu	C.Whitehair	B.Massie	A.Shaheen	D.Inman
wski, S 25 I rell, LS 54 [Adams. DII F 91 Q.Dial,	NB	СВ	S	S	CB	OLB	ШВ	OLB	R	4	유
M.Eva D.Hart D NO LB 98	22	23	38	జ్ఞ	20	92	52	93	98	91	96
ns, CB 28 , LB 55 A.Brooks, T PLAY — QB 6 ! C.Odom.	22 C.LeBlanc	K.Fuller	E.Jackson	A.Amos	P.Amkamara	L.Floyd		S.Acho	M.Unrein	E.Goldman	A.Hicks

K.Clark	B.Martinez	D.Randall	H.Clinton-Dix						D.House			Bears 4	Packers 4	Packers 4	Packers 3	Bears 2	Packers 2	Packers 1	Team Qt	HOME:	VISITOR:	M.Crosby	
1 2 0 3 0-0 1 0 0 0-0 0	0 0 0 0-0 1	0	0 0 0 0-0 0	3 1 4 0-0 1 0 0 0-0 1	1 0 5 0-0 0 0 0 0-0 0	0 0 5 0-0 0 0 0 0-0 0	0 2 5 1-6 2 0 0	0 3 6 3-15 0 0 0 0-0 0	8 1 1 9 1-8 0 0 0 0-0 1 K.King	A TELTI Sck QBH FF FR	GREEN BAY DEFENSIVE STATIST	_	D.Adams 19 yd	I Rellamy 46 yr	M.Crosby 24 yd. Field Goal (10-40, 4:44)	C.Barth 44 yd. Field Goal (10-39, 1:37)	2 11:41 T.Montaomery 37 vd. run (M.Crosby kick) (3-79, 1:-	M.Crosby 40 yc	Otr Time Play Description (Extra Point) (Drive Info)	Chicago Bears	Green Bay Packers	(40) (24) (50) 35WR	FIELD GOALS (made ()
	43 13 8 56	0 0 0 0-0 0 0	0 1 0 1 0-0 0 0 0	0 1 0 1 0-0 0 0 0	1 0 0 1 0-0 0 0 0	1 0 0 1 0-0 0 1 0	0 2 0 2 0-0 1 0 0	1 1 0 2	2 0 0 2 0-0 0 0 0	A TFLTT Sck QBH FF FR	TISTICS (official)	•	ick) (8-75, 5:10)	:			.43)		<u>Visitor</u> Home	0	3 7 3 10 0 23	(45) (44) (49)	& missed)
0	4-40.0		6.5			212	staff to pass 3-30	182	er and yards2-2	ng play4.3				TOTAL NET YARDS	FOURTH-DOWN EFFICIENCY 1-1-100%	THIRD-DOWN EFFICIENCY 7-16-44% 4-		By Passing	By Rushing 6	TOTAL FIRST DOWNS 18	Packers	Visitor	
	5-4	4-		35-2	2		ת	62		3.2				323	<u>-1</u>	-14-2					Bears	Home	

Packers Bearts Packers Bearts Packers			0	Had Blocked 0
Packers Bears FGs - PATs had blocked 0-0			5-48.2	PUNTS Number and Average 4-40.0
Packers Beats Packers Beats FGS - PATs had blocked 0-0 1 14 16 1 10 12 10 12 10 12 10 12 10 12 10 12 10 12 10 12 10 12 10 12 10 12 10 12 10 12 10 12 10 12 10 12 10 12 10 12 10 14 10 14 12 14 12 14 12 14 12 14 12 14 12 14 12 14 12 14 12 14	26:07		4-2-2	KICKOFFS Number-In EZ-Touchbacks 6-3-0
Packers Bears FGs - PATs had blocked	16	FINAL SCORE	6.7	Average gain per pass play 6.5
Packers Bearts FGs - PATs had blocked Packers 18 14 FGs - PATs had blocked 0-0 0 1 14 Net Punting Average 38.0 10 12 TOTAL RETURN YARDS (not inc. kickoffs). 42 No. and Yards Wint Returns 4-42 No. and Yards Kickoff Returns 2-51 No. and Yards Kickoff Returns 0-0 IENCY 1-1-100% 0-1-0% No. and Yards Kickoff Returns 0-0 Yee play 342 323 FUNBLES Number and Yards 5-35 Yee play 5.3 5.7 TOUCHDOWNS 0-0 Yee play 5.3 5.7 TOUSHOWNS 1 Yee play 5.3 5.7 TOUSHOWNS 0-0 Yee play 5.3 5.7 TOUSHOWNS 1 Yee play 5.3 5.7 TOUSHOWNS 2 Yee play 3.2 Kicking Made-Attempts 2.2 Yer and yards 2.2 Yee play 3.3 1 Yer and yards 2.2 <	0	SAFETIES 0	35-21-0	
Packers Bearts FGs - PATs had blocked Packers 18 14 FGs - PATs had blocked 0-0 10 12 TOTAL RETURN YARDS (not inc. kickoffs). -42 No. and Yards Punt Returns 2-51 No. and Yards Kickoff Returns 2-51 No. and Yards Kickoff Returns 0-0 -0 PENALTIES Number and Yards 5-35 FUMBLES Number and Lost 0-0 ve play 53 57 160 55 FUMBLES Number and Lost 2 19lay 32 Passing 1 18x Ag 3.2 EXTRA POINTS Made-Attempts 2-2 2er and yards 2.2 Kicking Made-Attempts 2-2 4.3 3.2 EXTRA POINTS Made-Attempts 3-4 4.3 3.2 EXTRA POINTS Made-Attempts 3-4 4.3 <th>0-0-0%</th> <th></th> <th>297 :</th> <th>Gross yards passing 212</th>	0-0-0%		297 :	Gross yards passing 212
Packers Bearts Packers Packers <th< th=""><th>0-0-0%</th><th></th><th>5-29</th><th>Times thrown - yards lost att. to pass</th></th<>	0-0-0%		5-29	Times thrown - yards lost att. to pass
Packers Bears FGs - PATs had blocked Packers Packers 18 14 FGs - PATs had blocked 9.0 6 1 Net Punting Average 38.0 10 12 TOTAL RETURN YARDS (not inc. kickoffs) 42 No. and Yards Punt Returns 4.42 No. and Yards Kickoff Returns 2.51 ENCY 7.16.44% 4.14.29% No. and Yards Kickoff Returns 2.51 No. and Yards Interception Returns 0.0 PENALTIES Number and Vards 5.35 FUMBLES Number and Lost 0.0 10 DUCHDOWNS 2 Rushing 1 1 Passing 1 1 Passing 1 1 Passing 1 2 EXTRA POINTS Made-Attempts 2.2 Kicking Made-Attempts 2.2 Kicking Made-Attempts 2.2	3-3	FIELD GOALS Made-Attempts3-4	268 :	NET YARDS PASSING 182
Packers Bears FGs - PATs had blocked Packers Packers 18 14 FGs - PATs had blocked 9.0 6 1 Net Punting Average 38.0 10 12 TOTAL RETURN YARDS (not inc. kickoffs) 42 No. and Yards Pount Returns 4-42 No. and Yards Kickoff Returns 2-51 ENCY 1-1.00% 0-1.0% No. and Yards Kickoff Returns 2-51 No. and Yards Number and Yards 5-35 FUMBLES Number and Yards 5-35 pe play 5.3 5.7 TOUCHDOWNS 2 play 5.3 5.7 TOUCHDOWNS 1 play 3.3 2 Passing 1 play 3.3 2 EXTRA POINTS Made-Attempts 2-2	<u>-</u>	Kicking Made-Attempts2-2	5-9 :	Tackles for a loss-number and yards
Packers Pack	<u>-</u>		3.2	play
Packers Pack	_	Passing	17 :	Total Rushing Plays
Packers Pack	0	Rushing1	55 :	NET YARDS RUSHING 160
Packers Bears Packers Packers 18 14 FGS - PATs had blocked 0-0 0 0 Net Punting Average 38.0 10 12 TOTAL RETURN YARDS (not inc. kickoffs) 42 No. and Yards Feturns 4-42 No. and Yards Kickoff Returns 2-51 No. and Yards Kickoff Returns 0-0 IENCY 1-1-100% 0-1-0% No. and Yards Interception Returns 0-0 PENALTIES Number and Lost 5-35 FUMBLES Number and Lost 0-0	_	TOUCHDOWNS	5.7 :	nsive play
Packers Bears FGs - PATs had blocked .0-0	<u>-</u>		57 :	Total Offensive Plays
Packers Bears FGs - PATs had blocked .0-0	8-78		323	TOTAL NET YARDS
Packers Pack	0-0		0-1-0% :	FOURTH-DOWN EFFICIENCY 1-1-100%
Packers Pack	6-128		4-14-29%	
Visitor Visitor Visitor Visitor Visitor Visitor Visitor Packers Pack	1-8		<u>-</u>	By Penalty
Visitor Net Punting Average Visitor Visitor Visitor Visitor Visitor Packers Backers Ba	8	TOTAL RETURN YARDS (not inc. kickoffs)42	12 :	By Passing
visitor visitor visitor rome visitor rome visitor rome visitor rome rom	39.8		<u> </u>	By Rushing 6
Bears Packers	0-0		14	TOTAL FIRST DOWNS
Home . VISITOR	Bears	Packers	Bears	Packers
Uomo ·	Home	Visitor	Home :	Visitor

10 fourth-quarter points. GREEN BAY, Wis. (AP) — The Baltimore Ravens' defense forced five turnovers. The offense finished off a shutout of the Green Bay Packers with

Baltimore (5-5) got its third shutout of the season in blanking the Packers 23-0 on Sunday. The Ravens last accomplished the feat when the Ray Lewis-led defense had four shutouts for the Super Bowl-winning team in 2000, the last NFL team to have three was New England in 2003.

Terrell Suggs, shatthey Judon and Willie Henry each had two sacks apice against Green Bay.

A.C. J.A.C J.F.V

Aaron Rodgers. The Packers' streak of eight straight postseason appearances looks to be in jeopardy with the offense struggling without injured quarterback

back Devante Mays fumbled on his first carry of the season Backup Brett Hundley was 21 of 36 for 239 yards. But he threw interceptions on the Packers' first two series. On the third drive, backup running

The Packers (5-5) have lost four of their past five games.

The Packers were shut out for the first time since Nov. 19, 2006, when then-starter Brett Favre left with an injury in the first half of a 35-0 loss to The Packers were shut out for the first time since Nov. 19, 2006, when then-starter Brett Favre left with an injury in the first half of a 35-0 loss to New England. Rodgers, then in his second year in the league, finished off that loss in relief.

Davante Adams was one of the Packers few bright spots after torching the Ravens' strong secondary for 126 yards on eight catches. The Packers actually outgained the Ravens, 265-219. But turnovers sapped any momentum.

with an interception, and a pretty 21-yard touchdown pass to Mike Wallace in the third quarter Ravens quarterback Joe Flacco will cherish the memories of winning a game at venerable Lambeau Field. He threw for 183 yards, going 22 of 28

Packers linebacker Clay Matthews suffered a groin injury midway through the first quarter. He returned for one play on the next defensive series, then watched the rest of the first half from the sideline. Matthews did have a sack before getting hurt, his first sack since Week 4, to give him 3½ for the season. Another starter, defensive lineman Kenny Clark, was carted off the field in the fourth quarter with an ankle injury.

OFFICIALS — Referee: Jeff Triplette (42); Umpire: Ruben Fowler (71); Down Judge: Jeff Bergman (32); Line Judge: Danny Short (113); Field Judge: Bradley Rogers (126); Side Judge: Terry Brown (43); Back Judge: Steve Freeman (133); Replay Official: Michael Chase

STARTING LINEUPS

Green Bay Packers

Baltimore Ravens

	т<	ے	_	т С - 1		т.			
Team Ravens Ravens Ravens Ravens Ravens Ravens	VISITOR: HOME:	J.Tucker	GREEN BAY D.Mays, S 35 J D.Brown, T 74 D.Brown, T 74 LB 98 C.Odom.	88 1		RG C		₩.₩	
			BAYS S 35 J.V atrick, T , T 74 U. Odom.	87 M.Willian 5 J.Flacco 34 A.Collins		66 R.Je	74 J.Hurst 61 L.Bowa	17 M.Wallace 18 J.Maclin	Offense
Otr Time 2 14:56 2 0:00 2 0:00 3 13:08 4 4:46 4 2:12	Baltin Green		SUBSTI Vhitehea 78 J.Spr John. IN	M.Williams J.Flacco A.Collins	A.Howard N.Boyle	R.Jensen M.Skura	J.Hurst L.Bowanko	M.Wallace J.Maclin	ě
	Baltimore Ravens Green Bay Packers	(32)	GREEN BAY SUBSTITUTIONS — K 2 M.Crosby, P 8 J.Vogel, WR 11 T.Davis, F8 22 A.Ripkowski, S 25 M.Evans, CB 28 J.Hawkins, RB 32 D.Mays, S 33 J.Whitehead, FB 40 J.Kerridge, CB 41 L.Pipkins, LB 45 V.Biegel, LB 48 J.Thomas, LB 51 K.Fackrell, LB 55 A.Brooks, LS 61 B.Goode G 62 L.Patrick, T 78 J.Spriggs, WR 81 G.Allison, TE 82 R.Rodgers, WR 83 J.Janis, DT 91 Q.Dial, DID NOT PLAY — QB 6 J.Callahan, CB 44 D.Brown, T 74 U.John. INACTIVES — CB 20 K.King, RB 33 A.Jones, S 42 M.Burnett, G/T 77 A.Pankey, RB 88 T.Montgomery, DT 90 M.Adams, LB 98 C.Odom.	z z s	E O	s s	< ₽	00	9
Tucker 3 Tucker 3 Tucker 3 Tucker 3 Tucker 3 Tucker 2 Tucker 2	/ens ckers	(32) (39) (23)	J.Kerrido R 81 G.A ES — C		CB 2	-	工		De
scriptio 82 yd. Fie 89 yd. Fie 9 21 yd. I 23 yd. Fie 23 yd. Fie		_	2 M.Cros ge, CB 4: Ilison, TI B 20 K.K	23 T.Jefferso 32 E.Weddle 22 J.Smith	6 M.Cana 4 B.Carr	48 P.Onwu: 90 Z.Smith	55 T.Suggs57 C.Mosley	98 B.Williams 69 W.Henry	Defense
n (Extra lid Goal I lid Goal I lid Goal I lid Goal I			sby, P 8 . 1 L.Pipki E 82 R.R ling, RB	T.Jefferson E.Weddle J.Smith	M.Canady B.Carr	P.Onwuasor Z.Smith	ggs isley	lliams enry	
Play Description (Extra Point) (Drive Info) Visitor J Tucker 32 yd. Field Goal (19-47, 451) 3 J Tucker 32 yd. Field Goal (19-41, 451) 3 J Tucker 39 yd. Field Goal (19-4) 1:37) 3 J N. Wallace 21 yd. pass from J Flacco (J Tucker kick) (4-59, 1:52) 13 J. Tucker 23 yd. Field Goal (19-24, 1:57) 16 J. Tucker 23 yd. Field Goal (19-24, 1:57) 2 J. Tucker 23 yd. Field Goal (19-24, 1:57) 2 J. Tucker 23 yd. Field Goal (19-24, 1:57) 2 J. Tucker 23 yd. Field Goal (19-24, 1:57) 2 J. Tucker 23 yd. Field Goal (19-24, 1:57) 2 J. Tucker 23 yd. Field Goal (19-24, 1:57) 2 J. Tucker 23 yd. Field Goal (19-24, 1:57) 2 J. Tucker 23 yd. Field Goal (19-24, 1:57) 2 J. Tucker 23 yd. Field Goal (19-24, 1:57) 2 J. Tucker 23 yd. Field Goal (19-24, 1:57) 2 J. Tucker 23 yd. Field Goal (19-24, 1:57) 2 J. Tucker 23 yd. Field Goal (19-24, 1:57) 2 J. Tucker 23 yd. Field Goal (19-24, 1:57) 2 J. Tucker 23 yd. Field Goal (19-24, 1:57) 2 J. Tucker 23 yd. Field Goal (19-24, 1:57)		FIELD GOALS (made () & missed)	— K. 2. M.Crosby, P. 8. J.Vogel, WR 11 T.Davis, FB 22 A.Ripkowski, S. 25 M.Evans, CB 28 J.Hawkins, RB 32 (Adrīdge, CB 41 L.Pipkins, LB 45 V.Biegel, LB 48 J.Thomas, LB 51 K.Fackfell, LB 55 A.Brooks, LS 61 B.Goo 31 G.Alison, TE 82 R.Rodgers, WR 83 J.Janis, DT 91 Q.Dial, DID NOT PLAY — QB 6 J.Callahan, CB 43 — CB 20 K.King, RB 33 A.Jones, S. 42 M.Burnett, G/T 77 A.Pankey, RB 88 T.Montgomery, DT 90 M.Adam						
4:51) 4:51) 7) 90 (J.Tuc 57) (1-3, 0:0		LS (ma	WR 11 7 5 V.Bieg WR 83 vnes, S 42						
Info)		de () &	ſ.Davis, el, LB 48 l.Janis, [! M.Burn						
(4-59,	001	misse	FB 22 A. 3 J.Thom 3T 91 Q.I ett, G/T	B & ¥	¥R R	RT BG	C	Π₩	
1:52)	0 6 N	₽	Ripkows Ias, LB 5 Dial. DIC 77 A.Pan	17 D. 7 B. 30 J.	18 F.	73 J.I	63 C.	87 J.I 69 D.	0
			ki, S 25 11 K.Fack D NOT I 1key, RB	D.Adams B.Hundley J.Williams	L.Kendricks R.Cobb	J.Evans J.McCray	L.Taylor C.Linsley	J.Nelson D.Bakhtiar	Offense
	0√ ₩		M.Evans (rell, LB ! PLAY — 88 T.Mo		63			_	
	4 <u>4</u> 00		, CB 28 , 55 A.Bro - QB 6 J intgomer	SS RGB	LCB ROLB	ᇤᇤ	LOLB DI	목유	3
Visi	Ю		J.Hawkir oks, LS (.Callahar y, DT 90	23 D. 27 J.	52 C.	47 J.Ryan 50 B.Marti	76 M.Danie 53 N.Perry	94 D.Lowry 97 K.Clark	Defense
	00 H		18, RB 3; 61 B.Goo 1, CB 44) M.Adar	23 D.Randall 27 J.Jones 21 H.Clinton-Dix	C.Matthews D.House	J.Ryan B.Martinez	76 M.Daniels 53 N.Perry	Lowry	nse
Home 0	Total 23 0		ode, ns,)ix	S				
THE BE	101	Total	A.Collins A.Collins C.Mosley M.Judon T.Suggs P.Onwuasor	FUMBLE	Returns	C.Moore	Returns		ועו. המווום ומומום
By Rushing By Passing By Passing THIRD-DOWN EFFICIENCY. FOURTH-DOWN EFFICIENCY	TOTAL FIRST DOWNS		ey on s uasor	LES	S	KICK RETURNS C.Moore	0,		Dallalo
NN EFF	ST DOV	_	00000-	Fum!		NS NO			
FECIENCE : :	SNS	0	00000	Own FumLost Rec Y	_	_			_
ָרָּלְ ל		1 -14	00001	n CYds	35	35 S	28 2		07
- ω : :		0	00000	□ T	35.0	AVG 35.0	28.0		20.0
5 7 11 7 11 3 0 3-14-21% 4-13-31% 3-14-21% 1-4-25%	Ravens	2	-00-00	Rec	0	o C	4		4
1-4-13-3	פוַ	- 1 8	000000	Yds TD	35	ვ ნ	28		02
1% 0 1% 0	ackers 16	0	00000	Out	0	٥đ	0		_
		. 1					TIC		
TOT	FGs	Total	G.Allis B.Huno J.Sprig	FUME	Return	Davis	eturn	down.	3.Alliso
Net Punting Avera TOTAL RETURN Y No. and Yards Pu No. and Yards Kio No. and Yards ht	FGs - PATs had b	Total	G.Allison B.Hundley J.Spriggs	FUMBLES	(T back) Returns	KICK RETURNS	Returns	(downed) (out of bounds)	3.Allison

	Suggs Onwuasor otal	UMBLES F Jensen Collins Mosley Judon	ICK RETURNS Moore sturns	JNT RETURNS NO Campanaro 1	Koch tal	ITERCEPTION: Humphrey Meddle Smith tal	ASS RECEIVING Woodhead Walace Waclin Collins Williams Watson Walson Boyle Boyle	ASSING A Flacco tal	USHING Collins Allen Woodhead Flacco
	-00	000 - J	ŏ		7 7 N	0	G	2827	
	000	Own Own O O O O O O O O O O O O O O O O	35 35 35	YDS 28 28	YDS 290 290	ω N	2 2 2 1 2 1 2 1 2 2 1 2 1 2 1 2 1 2 1 2	22 183 22 183	Baltimor ATT 20 3 1 2 26
	-14 0	Yds TD -14 0	AVG 35.0 35.0	AVG 28.0 28.0	AVG 41.4 41.4	YDS 15 15 15	YDS 21 56 34 22 6 33 33 183	S SK/YD 3 3/22 3 3/22	ATT YDS 20 49 3 8 1 2 26 58
Vicia	3 1 0	FF Rec	0 OC	4 4°C	NET TB 37.3 1 37.3 1	3.0 0.0 6.0	AVG 4.2 14.0 5.5 3.0 3.0 9.0 2.0 8.3	1 ដ	2.5 2.7 2.0 2.2 2.2
Ę.	1 800	Yds T	35 35	28 28	IN 20	150ω15 6	LG 7 21t 14 21 21 33 33	აა ს	90259 G
	000	O Bds	o 0	ь Бо о	555 6	J	-000000-0 7	90.9 90.9	-000- J
	Total	FUMBLES D.Mays G.Allison B.Hundley J.Spriggs	KICK RETURNS T.Davis (t'back) Returns	PUNT RETURNS NO T.Davis G.Allison (downed) (out of bounds) (tback) Returns	PUNTING J.Vogel Total	INTERCEPTION H.Clinton-Dix	PASS RECEIVING D.Adams J.Williams J.Williams R.Cobb J.Nalson A.Ripkowski L.Kendricks R.Rodgers J.Kerridge Total	PASSING B.Hundley Total	RUSHING J.Williams B.Hundley R.Cobb R.Mays Total
	4	Fum Lo	NS NO 232	NS NO	51 5N	IONS	/ING	ATT C	0
	2	Own Own Own Own Own Own Own Own	YDS 48 0	YDS 0 0 9	YDS 202 202	O	211112348 0	222₹	78 18 3 18 25
	1 0	n 0 0 0 0 0			AVG 40.4 40.4	YDS	YDS 1266 388 348 24 66 55 53 33 239	YDS SK/YD 239 6/49 239 6/49	Bay Packers YDS A 57 19 0 -1 75
	0	-	AVG 24.0 0.0 24.0	9.0 0.0 0.0 0.0 4.5	34.8 34.8	>			
Si Si	0 0	Opp	000 c	2000020	88 T	AVG 0.0	AVG 15.88 12.00 12.00 12.00 13.00 14.4	00 T	3.00 S S S S S S S S S S S S S S S S S S
? -	0	Yds .	ვივ ნ	900009 C	1N20	o ြ	33 3 3 5 6 7 3 3 6 3 3 3 3 3 3 3 5 6 7 9 9 9 9 9 9 9 9 9 9 9 9 9 9 9 9 9 9	റ മ്മ് ച	12 0 12 12
9	0 1	Out TDBds 0 0 1 0 0 0	ā	000000 D	47 47	0 0 0 0 0 0 0 0 0 0 0 0 0 0 0 0 0 0 0		43.6 43.6	00000 T

M.C. Total

Visitor	Home	Visitor	Home
Ravens	Packers	Ravens	Packers
TOTAL FIRST DOWNS 14	16	FGs - PATs had blocked0-0	
By Rushing	5	Net Punting Average37.3	
By Passing7	±	TOTAL RETURN YARDS (not inc. kickoffs)46	
By Penalty	0	: No. and Yards Punt Returns	
THIRD-DOWN EFFICIENCY 3-14-21% 4-13-31%	4-13-31%	:	
FOURTH-DOWN EFFICIENCY 1-1-100%	1-4-25%	No. and Yards Interception Returns	
TOTAL NET YARDS219	265		
Total Offensive Plays	67	FUMBLES Number and Lost1-0	
Average gain per offensive play3.8	4.0	TOUCHDOWNS 2	
NET YARDS RUSHING	75	Rushing1	
Total Rushing Plays26	25	Passing	
Average gain per rushing play2.2	3.0	EXTRA POINTS Made-Attempts 2-2	
Tackles for a loss-number and yards 4-11	1-4	: Kicking Made-Attempts2-2	
NET YARDS PASSING 161	190	FIELD GOALS Made-Attempts3-3	
Times thrown - yards lost att. to pass	6-49	RED-ZONE EFFICIENCY 1-3-33%	0-1-0%
Gross yards passing	239	: GOAL-TO-GO EFFICIENCY1-1-100%	0-1-0%
PASS ATT-COMP-INT	36-21-3	SAFETIES 0	
Average gain per pass play	4.5	FINAL SCORE	
ouchbacks	1-0-0	TIME OF POSSESSION	29:57
PUNTS Number and Average7-41.4	5-40.4		
Had Blocked 0	0		

B.Martinez J.Jones J.Ryan K.Fackrell H.Clinton-Dix

P 4 8 8 7 7 7 7 8 8

00000000

0000200-0

A.Brooks
K.Clark
D.House
M.Evans
C.Matthews
N.Perry
J.Whitehead

70

A IFLII Sck 1 1 3 0-0 1 3 0.5-3 0 3 0-0 0 3 0-0 1 2 0-0 1 1-8

9 0 5 1 0 0 1 0 0 E

• • • • • • • • • **GREEN BAY DEFENSIVE STATISTICS (official)**

Team
Ravens
Ravens
Ravens
Ravens
Ravens
Ravens

M.Daniels Q.Dial D.Randall

AUSHING
J.Williams
B.Hundley
A.Ripkowski
T.Davis
Total

3.1 6.0 4.0 3.3

12 4 4 6 7 7 7

000**_**

Total

24

121

5.0

RUSHING L.Bell B.Roethlisberger M.Bryant

Pittsburgh 9

h Steelers YDS A 95 25

4.8 8.3 1.0

922년

. ...**j**

PITTSBURGH (AP) — Brett Hundley wanted this one for his teammates.

The embattled Green Bay quarterback, filling in for the injured Aaron Rodgers, enjoyed a breakout performance in the national spotlight, but Pittsburgh Steelers quarterback Ben Roethilsberger and wide receiver Antonio Brown ruined Hundley's moment.

Roethilsberger and Brown guided the Steelers to a four-play, 35-yard drive in 17 seconds, leading to Chris Boswell's 53-yard field goal as time expired that gave the Steelers a 31-28 victory over the Packers on Sunday night.

Hundley ended 17 of 26 for 245 yards with three touchdown passes and zero interceptions. A week earlier, Hundley threw three interceptions without a touchdown in a 23-0 loss against Baltimore, the Packers' first home shufout debat in 11 years.

Sunday's start showed growth as Hundley tossed two TDs in the first quarter alone. He had two touchdown passes and seven interceptions

PASSING B.Hundley Total

ATT 26 26

CMP 17 17

YDS SKYYD 245 4/18 245 4/18

ಀಀℲ 55t **G**

۰۰**Ξ** 134.3 134.3

PASSING B.Roethlisberger Total

45 45 45

5 SKYYD 1/10 1/10

544

33 **6**

∾∾**Ξ**

in his previous five games since Rodgers broke his collarbone.

Davante Adams caught five passes for 82 yards and a buchdown, while Jamaal Williams and Randall Cobb also hauled in scores.

Hundley found Cobb for a 39-yard touchdown, Williams for a 54-yard screen pass in the first quarter and Adams for a 55-yard touchdown on the sixth play of the second half. Hundley also marched the Packers on a game-ying drive in the fourth quarter, needing 12 plays to go 77 yards for the touchdown. He connected with Adams for an 8-yard pickup on fourth-and-six from the Pittsburgh 12, which led to Williams' second touchdown of the game to even the score with 2:02 to play.

Hundley also picked apart a Steelers defense that has allowed six touchdowns of at least 39 yards in the last three weeks and six scores of 50-plus yards this season, most in the NFL.

Green Bay, which hasn't won in Pittsburgh since 1970, has now lost five of six, including the last two. The Packers, who defeated Pittsburgh is now to the packers of the packe

	 	0 05:0		0			: 2	Had Blocked	_	-			9	9		0		0	,		-	-	c	Ö	ć
TIME OF POSSESSION 26:24	TIME O	3-30-3		5-48 9	rane	Average	her and	PUNTS Number and Ave	ے و	<u>.</u> c	v c	1 2 3	ນ c 20_	76 O		Totals	00	2 2			4 4 0-0	<u> </u>	ယပ	J.Iones	_ :
EINAL SCORE		π - c - 4	 	5-2-2 5-2-2			per pass	Average gain per pass pray	o	0		000	0	• 0		A.Brooks	o –						4 c	K.King	
	S GOAL.	45-33-2		7.6-11-0	:	:	CMT-IN	PASS ALT-COMP-INT	0	0-0	1 0	0-0	0	0		V.Biegel	0	9 9	0	0	. 6	2 0	. 4	H.Clinton-Dix	H.(
:	RED-Z	351		245		' : :	passing.	Gross yards passing	0	0		0-0	0 2	0 2		N.Perry	0	0-0					5	J.Ryan	J.R
0-1		01-10		4	to pass	lost att.	n - yards	limes thrown - yards lost att. to pass 4-18	о О	0		0	0 2			D.Lowry	ω	1-0			7 0-	2 0	S ₁	.Randall	D.F
	Pass	341	722/			G	PASSIN	NET YARDS PASSING	Ó 0	0 0						D.House	0 0	은 6 6		0 0		<u>.</u> .	7	M.Burnett	S
	. Kick	1-3	3-5	and yards3-5	yards	굡	loss-nun	lackles for a loss-number		> 0		2 6	o c			K Fackrall	O 1	2 2	o	5 6	9 -0		» ē	M Daniels	Z :
	EXTR.	5.0		:		ing play.	n per rush.	Average gain per rushing play		æ	Ξ			. II		25	. E	j E	1-	P R	17 SCK	~ A - E	<u> </u>	and a second	0
Passing	Pass	24	. 24				ng Plays	Total Rushing Plays		}					ol Alliolico (ollicial)		GVEEN BY DELENGIAE		֓֓֓֓֓֓֓֓֓֓֓֓֓֓֓֓֓֓֓֓֓֓֓֓֓֓֓֓֓֓֓֓֓֓֓֓֓) }	!	i		
Rushing1	Rusi	121	. 80			G :	RUSHIN	NET YARDS RUSHING						fficial	TICS (ENCIVE ENCIVE		B _A V		ה				
TOUCHDOWNS 4	TOUC	6.6	.5.7	:	play		n per offer.	Average gain per offensive	3	-	:	:	:				0:17)	1 (4-35,	eld Goal	53 yd. Fi	Boswell	0 C.	4 0:1	Steelers	Ste
FOMBLES Number and Lost	. FOMB	2 2	1 54	:			ive Plays	Total Ottensive Plays	200	: 28		:				J.Williams 4 yd. run (M.Crosby kick) (12-77, 6:40)	k) (12-7;	osby kic	n (M.Crc	4 yd. rui	Williams			Packers	Pac
	. TENAL	204	307					Total Offension Plans	28					8, 4:14)	kick) (7-6	(C.Boswell	າlisberger	B.Roeth	ss from .	3 yd. pas	Brown 3:		4 8:	Steelers	Ste
		1-1-100%		1	NC I	CIENC	WINDS	TOTAL NET YARRA	21					3:25)	(ick) (6-53	(C.Boswell k	isberger (Roethli	from B	vd nass	Brown 1			Steelers	Ste
	NO.	0-10-02/0			•			FOUNDATION FOR	4 4			5, 2:51)	ss) (5-6;	Brown pas	sberger-A.	r (B.Koetnii	nlisberge.	B.Koet	ss from	yd. pa:	Bryant 1			Steelers	Ste
- :		500/ -		5 .	'	5		THE POWN FE	. 0	: 14				<u>5</u> 0) 	(3-55, 0:	Crosby kick	ndley (M.c	n B.Hun	ass fron	54 yd. p.	Villiams			Packers	Pa
and Vards Plint Betlins		<u>.</u> !						By Panalty	6	7					60, 3:29)	sby kick) (6	y (M.Čro	3.Hundle	s from B	yd. pass	Cobb 39		1 - 4:4	Packers	Pac
TOTAL RETURN YARDS (not inc. kickoffs) 3	TOTAL	2,	00 (By Passing	О		: <u> </u>			9. 6:46)	. wl) (12-5	(kick failed	X Grimble 1 vd. pass from B.Roethlisberger (kick	B Roeth	is from	1 vd nas	rimble :		1 8:14	Steelers	Ste
	. Net Pu	တ	ნ					Bv Rushing	ome	_								Doint	(Fiver	ribtion D				3	4
FGs - PATs had blocked	: FGs - I	28	15			: :	T DOWN	TOTAL FIRST DOWNS	으	0	٠.	_	7	w		<u></u> б.					Steelers	Pittsburgh Ster	Pitts	HOME:	HO
Packers S		Steelers	co	Packers					ota 98	<u> </u>	7 4		√1 6 6	⊃ iN		141					Packers	n Rav Par	Gree	TOR.	<u> </u>
Visitor		Home		Visitor							(53)		•	•	C.Boswell	٠ .					2/WL	ŭ		W.Crosby	M.
	-										(EO)				issed)	FIELD GOALS (made () & missed)	\LS (ma	D GOA	EEL		1/1/2	n			5
																								N.CIGIN.	9/
	10101		-	-	6			lotai		ntgomery, i	38 T.Mor	œy, RB	7 A.Pank	ick, G/1 //	62 L.Patri	LB 98 C. Jodom. INACTIVES — RB 33 A.Jones, GB 44 D.Brown, LB 52 C.Mattnews, G 62 L.Patrick, G/1 // A.Pankey, RB 88 T.Montgomery, DT סדער סדער	LB 52 C.N	Srown, L	3 44 D.b	lones, CE	B 33 A.J	/ES — R	n. INACTI	LB 98 C.Odoi	97 E
	T ₀ +2			ے د			o c	Zailli	ray,	G 64 J.Mc	D.Mays,	, RB 32	Callahan	- QB 6 J.(L PLAY -	U John, WR 81 G.Allison, TE 82 R.Rodgers, WR 83 J.Janis, DT 90 M.Adams. DID NOT PLAY — QB 6 J.Callahan, RB 32 D.Mays, G 64 J.McCray,	M.Adams	, DT 90	J.Janis,	, WR 83	Rodgers	TE 82 R.	31 G.Allison	ohn, WR	; <u>.</u> _
0 0	L.Bell						0 0			300de, T 7	'S 61 B.(3rooks, 1	8 55 A.E	homas, Lt	LB 48 J.T	CB 28 J.Hawkins, S 35 J.Whitehead, FB 40 J.Kerridge, CB 41 L.Pipkins, LB 45 V.Biegel, LB 48 J.Thomas, LB 55 A.Brooks, LS 61 B.Goode, T 74	kins, LB '	41 L.Pip	ge, CB 4	J.Kerridu	d, FB 40	Whitehea	(ins, S 35 J	28 J.Hawl	СВ
Fum Lost Rec Yds TD FF	- m		yds	. #	o,	st Rec	ő	S	_	, S 27 J.Jc	M.Evans	ki, S 25	Ripkows	. FB 22 A.F	20 K.King	K 2 M.Crosby, P 8 J.Vogel, WR 11 T.Davis, CB 20 K.King, FB 22 A.Ripkowski, S 25 M.Evans, S 27 J.Jones,	WR 11	J.Vogel,	by, P 8	M.Crost		TUTION	GREEN BAY SUBSTITUTIONS	EEN BA	ရှ
Opp		Out		Opp		Own				A.Burns	25		_	M.Bryant	/R 10	WR			H.Clinton-Dix	1 H.Clin	21	FS	B.Hundley	7	QB
										S.Davis			isberger	B.Roethlisberger		QB			nett	2 M.Burnett	3 42	SS	J.Williams	30	88
2 30 29.0	Detuille		27		13.7	Ü	c	emina		M.Mitchell	23	FS		R.Nix		₽			ıdall			R	D.Adams		٧F
36 300 0	(T back)	00	ಎ೦		10.0	ло	ωN	(TDack)		M.Hilton	<u>~</u>	DB		L.Bell		æ			lse .		LCB 31	_	R.Cobb		VF
2 58 29.0	M.Bryant		23		19.7	95	o Cu	Davis		C.Sensabaugh	24	LCB		J.James	<u>∞</u>	≓			rell			æ	L.Kendricks	84	Ħ
	KICK RL		ا ا		AVG	YDS		KICK RETURNS		T.Watt	90	ROLB	a.	C.Hubbard		P			tinez		ILB 50	=	J.McCray	78	곡
									U)	V.Williams	98	RILB	tro	D.DeCastro		æ			σ,		B 47	=	J.Evans	73	RG
3 9 3.0 2	Returns	c	c		0.0	0	c	sturns	<i>-</i>	R.Shazier	50		ev	M.Pouncey		C			2		LOLB 53	_	C.Linsley		C
,	,	0	0	0	0.0	0		(downed)	-0. -0.	B.Dupree	48	LOLB		R.Foster	73	LG			niels			0.	L.Tavlor		LG
A.Brown 3 9 3.0 2	A.Brown	0	0		0.0	0		.Davis		S.Tuitt	91	RE	eva	A.Villanueva		5			-		91	2	D.Bakhtiari	69	5
NO YDS AVG	PUNT R	₽	LG		AVG	YDS	NO S	PUNT RETURNS)7 C.Hevward	· O	LDE	q	A.Brown		≤			VIV	94 D.Lowry		D	37 J.Nelson	ء 8م	×
0 02.0	10181	٥	-					TOtal	-	5	eelers	irgn st	Piπsburgn steelers	0						5	Packers	вау Рас	Green	2	
3 97 32.3 32.3 0	J.Berry	553		46.4	48.2	241	n on	.Vogel	٦ <u>:</u>						(O)	STARTING LINEUPS	RTING	STAF			•	1)		
NO YDS AVG NET T	PUNTIN		B IN20					PUNTING	<u></u>		erman	Tom Sift	Official:); Replay (verson (93	Dale Shaw (104); Side Judge: Alex Kemp (55); Back Judge: Scott Helverson (93); Replay Official: Tom Sifferman	ack Judg) (55); B	x Kemp	udge: Ale); Side Jı	haw (104	Dale S		
0 0 0.0	lotal	_	c		c	^		lotal		59); Field u	Baynes (9: Rusty	ne Judge	y (98); Lir.	areg Bradle	Referee: Ed Hochuli (85); Umpire: Shawn Smith (14); Down Judge: Greg Bradley (98); Line Judge: Rusty Baynes (59); Field Judge:	1 (14); Do	n Smith	e: Shawı); Umpire	chuli (85	ee: Ed Ho		OFFICIALS	0
5	To+2	00	ω ⊂	л O	ω ⊂	<i>ي</i> –		D.Kandali Total	70)		
		00	ω	9.0 00				B.Martinez		ally 34 IIII	žII 101 116	מ פופ גי	, allu iia	, 402-307,	al eell Day,	iau a iuiine tiat stateu a uiwe eaty iii tie toutii quatei. Tie o'eeets outgatieu cheen bay, 402-007, atiu hau tie bati oi teaty 04 tiililues.	otecicio	GI. 1116	II quai te	וופ וסמו ני	sally III t	1 d UIIV 6 c	י וומו טומויס	d dillinia	Ια
NTERCEPTIONS NO YDS AVG LG	INTERC	T T	ြ	AVG	YDS	o		INTERCEPTIONS		ceiving bu	yards re	ther 88	ded ano	's and ado	or 95 yard	inished with 10 receptions for 198 yards and two touchowns. Le Yeon Bell ran for 95 yards and added another 88 yards receiving but also not a familiar to the facility of the familiar to the	Le'Veor	hdowns.	o touch	s and tw	69 yards	ons for 1	10 recepti	ished with	r fi
									Brown	peptions. E	vo inter	s and t	chdown:	four touc	ards with	Pittsburgh (9-2) won its sixth straight with Roethlisberger who threw for 351 yards with four touchdowns and two interceptions. Brown	who thre	berger v	Roethlist	t with R	າ straigh	n its sixth	h (9-2) wo	Pittsburg	
33 351 10.6	Total	ω	55	14.4	245	17		Total	Tc					• •	5-6 overall	Hundley and the Packers are faced with a similar situation this season, now at 5-6 overall.	his seaso	ation th	ıilar situ	th a sim	faced wi	kers are	and the Par	Hundley and the	9
1 1.0	X.Grimble	c	22	23.0		-		Ponders		o reach th	it wins t	straigh	off eight	reeling o	on before	00 last seas	below .50	james t	e two g	LV, wer	, Bowl X	in Super	n years ago	nost seve	유
J.James 3 32 10.7 17	J.James	00	7	3.7	2 1	ω		J.Nelson		eated Pitts	who defu	ackers,). The Po	າe last twc	ncluding t	Green Bay, which hasn't won in Pittsburgh since 1970, has now lost five of six, including the last two. The Packers, who defeated Pittsburgh	ow lost fi), has n	ce 1970	urgh sin	in Pittsb	sn't won i	y, which ha	Green Ba	-
4 40 10.0	M.Bryant	<u></u>	39t	14.5		44		R.Cobb						,						NFL.	st in the	ason, mo	of 50-plus yards this season, most in the NFL.	50-plus y	of
12 88 7.3 10 160 16.9	L.Bell		55t	16.4 17.3		υ 4		D.Adams I Williams	-	and six s	e weeks	last thre	; in the	39 vards	of at least	Hundley also picked apart a Steelers defense that has allowed six touchdowns of at least 39 yards in the last three weeks and six scores	ed six to	is allow	that ha	defense	iteelers i	apart a S	also picked	Hundley	9
NO YDS AVG	PASS R	ď	ြ	AVG		ŏ		PASS RECEIVING		ובט נס איוי	ŗ, Willon	Julyin	ום רונטר	IX II OIII ti	וו נוו־מווטי ס	A yaros of the two lower. The sources with 2.2 to play.	יים שומע. אמוע	1 04 (U.,	with 2	he score	n even t	owii. i ic i	to be second touchdown of the game to even the score with 2:02 to play.	ond folic	Se ·
	_									lad to Will	7 which	wrah 1:	o Pittch	iv from th	o-hand-e	ישיוח מה למו	יard nir איביי	for an 8	1 smchr	7 Htim pr	onnect;	own He	the fourth	varde for	77

Yds

Out TDBds

0

0

Home

ಜ೦ಜ**೯**

。。。**昔**

ΙΝ20 ωω

88**6**

LG 7

。 。**ਰ**

0

ᆸ

502-00-4

6 2-2-100% 0 0 8 31 4 33:36

3-3-100%

32.3 9 3-9 2-58 0-0 5-45 1-1 4 4 3-4 2-3 1-1

P.Barber J.Rodgers J.Winston C.Sims III B.Wilson Total

Tampa Bay Buccaneers

ATT YDS AVG
23 125 8.3
3 25 8.3
5 18 5.3
6 5.3
1 4 4.0
35 165 4.7

Total

29

199

25

2

RUSHING J.Williams B.Hundley A.Jones

Green Bay Packers

ATT YDS AV
21 113 5
7 66 9
1 20 20

AVG 5.4 9.4 20.0

25 25 20t

0**T**



GREEN BAY 26, TAMPA BAY 20 (OT)

GREEN BAY, Wis. (AP) — Dean Lowry estimates that he could run a 40-yard dash in 4.8 seconds. Watching him rumble down the field on a 62-yard fumble return for a touchdown might have felt like an eternity to fans at Lambeau Field.

Lowry's score highlighted a solid effort for the Packers' defense, and Green Bay's offense relied on the running game to beat the Tampa Bay Buccaneers, 26-20, in overtime on Sunday. The game ended on the opening possession of overtime with Aaron Jones' 20-yard scoring run on his

only carry.

Lowry snatched the ball out of the air following a strip-sack of Jameis Winston by Kenny Clark. Seconds later, the 6-foot-6, 296-pound lineman was making a Lambeau leap.

The Packers (6-6) got seven sacks along with a deflected punt by Kyler Fackrell and kept their playoff hopes alive. They still trail NFC North-leading Minnesota by four games, but there is renewed optimism with the possibility of quarterback Aaron Rodgers returning from a collarbone injury in a couple weeks. Green Bay spoiled t

H.Clinton-Dix H.Clinton-Dix GREEN BAY DEFENSIVE STATISTICS (official) UI A ITEL II Sck QBH FF FR Int PD UI A ITEL II Sck QBH FF FR Int PD UI A ITEL II Sck QBH FF FR Int PD D.Lowry H. Clinton-Dix G G 12 O-0 O-	VISITOR: Tampa Bay Buccaneers Tampa Bay Bay Bay Bay Bay Bay Bay Bay Bay Ba	25 P.Barber S 21 J.Evans BB 22 A.Rijkowski FS 21 BAY SUBSTITUTIONS — K.2 M.Crosby, P. 8. J.Vogel, WR. 11 T.Davis, S. 25 M.Evans, S. 27 J.Jones, GB 28 J.Hawkins, Jones, S. 35 J.Whitehead, I. B. 40 J.Kerridge, GB 41 L.Pipkins, I. B. 45 V.Biegel, L.B. 48 J.Thomas, I.B. 51 K.Fackrell, I.B. 55 A.B. T. 74 U.John, WR. 81 G.Allison, TE. 82 R.Rodgers, WR. 83 J.Janis, TE. 84 L.Kendricks, DT 91 O.Dial. DID. NOT. PLAY — O. cCray, INACTIVES — CB 20 K.King, GB 44 D.Brown, G 62 L.Patrick, GT. 77 A.Pankey, WR. 89 M.Clark, DT 90 M.Adams, FIELD GOALS (made (.) 8 missed)	ussell WR 87 J.Nelson DE 94 D.Lowry kocoy LT 69 D.Bakhlari NT 76 M.Calark aker LG 65 L.Taylor DT 76 M.Calark sholston C 63 C.Linsley LDLB 52 C.Matthews lexander RG 73 J.Evans ILB 47 J.Hyan swadder RT 78 J.Spriges ILB 50 B.Martinez vGClain WR 17 D.Adams ROLB 53 N.Perry mith WR 18 R.Cobb LCB 31 D.House rimes QB 7 B.Hundley RCB 23 D.Randall RB 30 J.Williams SS 42 M.Burnett	OFFICIALS — Referee: Terry McAulay (77); Umpire: Steven Woods (54); Down Judge: Jerry Bergman (91); Line Judge: Tom Stephan (68); Field Judge: Michael Banks (72); Side Judge: Jonah Monroe (120); Back Judge: Rich Martinez (39); Replay Official: Earnie Frantz STARTING LINEUPS Green Bay Packers Offense Offense	The Packers had just 84 yards passing but wore down the Buccaneers on the ground. Rodgers' replacement, Brett Hundley, had runs of 18 and 7 yards on the game-winning drive in overtime. If Green Bay can keep running the ball effectively, it may be able to stay in the playoff race until Rodgers returns to spice up the offense. Hundley finished 13 of 22 for 84 yards, adding seven carries for 66 yards. Jamaal Williams ran for 113 yards and a touchdown on 21 carries. Winston finished 21 of 32 for 270 yards and two touchdowns, including an 11-yard scoring pass to tight end Cameron Brate for a 20-17 lead with 6:02 left. But Winston had defenders in his face all day. Peyton Barber rushed for 102 yards on 23 carries. The Buccaneers had one last shot in regulation after Mason Grosby kloked a 22-yard field goal to tie the game at 20 with 2:01 left. But Winston's 20-yard pass to Charles Sims was negated by an illegal-block penalty on Evan Smith that pushed the offense back to first-and-20 from its own 10. Tampa punted three plays later and never got the ball back. The Packers believe they need to win their last four games to have a shot at the postseason. They face the winless Cleveland Browns next week, and with a win, Rodgers could return to a 7-6 team the following week at Carolina. Rodgers returned to practice on Saturday for the first time since getting hurt on Oct. 15 at Minnesota.	The Packers (6-6) got seven sacks along with a deflected punt by Kyler Fackrell and kept their playoff hopes alive. They still trail NFC North-leading Minnesota by four games, but there is renewed optimism with the possibility of quarterback Aaron Rodgers returning from a collarbone injury in a couple weeks. Green Bay spoiled the return of Winston to the Buccaneers (4-8), whose playoff hopes are just about done.
Total Rushing Plays	Visitor Ho Buccanners Pacl 25 8 16 16 16 16 16 17 18 19 19 19 19 19 19 19 19 19	Out Own Opp FUMBLES Fum Lost Rec Yds TD FF Rec Yds TD Yds TD Bds Juminston 2 1 2 -7 0 0 0 0 0 0 0 0 0 0 0 0 0 0 L.Winiston 2 1 0 0 0 0 0 0 0 0 0 0 0 0 0 0 0	DS AVG FC LG 10 10 12 4.0 0 10 10 12 4.0 0 10 10 10 10 10 10 10 10 10 10 10 10	Total Tota	NO YDS AVG 4 41 10.3 34 4 33 8.3 12 2 39 19.5 28 2 39 19.5 17.5 22 2 31 17.5 17 2 24 12.0 19 1 17 17.0 17 1 11.0 17 1 11.0 13 2 170 129 34	PASSING ATT CMP YDS SKYD TD LG IN RT J.Winston 32 21 270 7/40 2 34 0 112.8 Total 32 21 270 7/40 2 34 0 112.8
Passing 2 2 2 2 2 2 2 2 2 2 2 2 2 2 2 2 2 2 2	Vis Buccans FGs - PATs had blocked. Net Punting Average TOTAL RETURN YARDS (not inc. kickoffs). No. and Yards Punt Returns No. and Yards Kickoff Returns No. and Yards Kickoff Returns Power and Yards Munder and Yards PENALTIES Number and Lost TUMBLES Number and Lost TUMBLES Number and Lost TOUCHDOWNS	Total 3 1 2 -16 0 0 0 0 0 0 0 0 0	TRETURNS NO YDS AVG FC LG 18 1 2 2.0 3 2 1 1.0 3 2 1 1.0 3 2 1 1.0 3 2 1 1.0 3 2 1 1.0 3 2 1 1.0 3 2 1 1.0 3 2 1 1.0 3 2 1 1.0 3 2 1 1.0 3 3 2 1 1.0 3 3 1 1.0 3 3 3 3 3 3 3 3 3 3 3 3 3 3 3 3 3 3 3	Total 181 45.3 42.3 0 0 57 17 181 181 181 18.3	PASS RECEIVING NO YDS AVG LG J.Nelson 4 42 10.5 14 D.Adams 4 42 10.5 14 J.Williams 2 10 5.0 12 L.Kendricks 1 11 11.0 11 R.Rodgers 1 4 4.0 4 Total 13 84 6.5 14	PASSING ATT CMP YDS SK/YD TD LG IN RT B.Hundley 22 13 84 2/7 0 14 1 48.3 Total 22 13 84 2/7 0 14 1 48.3



17 Davante Adams, WR, 4th Year, Fresno State

- Posted career highs for receptions (75), receiving yards (997) and receiving TDs (12) last season, finishing tied for No. 2 in the NFL in TD catches behind teammate Jordy Nelson (14).
- Registered at least one TD catch in nine games last season, tied for No. 2 in the league behind Nelson (11), and recorded a career-high four 100-yard receiving games and a career-best 10 catches of 25-plus yards.
- Had 13 catches in Week 7 vs. Chicago and 12 receptions in Week 8 at Atlanta last season, becoming the first player in team history to register 12-plus catches in back-to-back games.
- Posted 163 receptions from 2014-16, the fourth most in franchise history by a player in his first three NFL seasons behind WRs Sterling Sharpe (212), Greg Jennings (178) and James Lofton (171).
- **2017 SEASON:** Has started all 12 games and leads the team with 59 catches for a team-high 744 yards (12.6 avg.) and seven TDs...Is tied for No. 6 in the league in TD catches and tied for No. 7 in the NFL in red-zone TD catches with five...Has posted seven-plus receptions four times this season, a team high and a career best...Joins Steelers WR Antonio Brown as the only players in the league with 55-plus catches and seven-plus receiving TDs both of the last two seasons.
- ▶Vs. Seattle (Sept. 10): Started and played 67 snaps, finishing with three receptions for 47 yards (15.7 avg.), with all three of his receptions picking up first downs...Late in the second quarter, came across the field to make a 21-yard reception near the sideline in front of S Kam Chancellor at the Seattle 46 to convert a third-and-17.
- ▶At Atlanta (Sept. 17): Started and played 71 of 76 snaps, pacing the team with eight catches for a team-high 99 yards (12.4 avg.) and a TD... Five of his eight receptions went for first downs...Early in the fourth quarter, beat CB Robert Alford down the left sideline for a 33-yard TD grab on fourth-and-7, clipping the pylon with his left foot as he kept both feet in bounds for the score...Later in the quarter, beat CB C.J. Goodwin on a slant for a 17-yard pickup to the Atlanta 1, setting up Rodgers' 1-yard TD pass to RB Ty Montgomery on the next play.
- ▶Vs. Cincinnati (Sept. 24): Started and played 67 of 70 snaps, finishing with three receptions for 60 yards (20.0 avg.)...Early in the second quarter, got past CB William Jackson to make a catch near the sideline on a flea-flicker, eluding a tackle attempt by Jackson as he took it down the field for a 41-yard gain to the Cincinnati 34.
- ▶Vs. Chicago (Sept. 28): Started and played 40 snaps, catching two passes for 13 yards (6.5 avg.) and a TD before sustaining a concussion on a third-quarter reception when he took a helmet-to-helmet hit from LB Danny Trevathan, one that resulted in a one-game suspension for Trevathan...On the opening drive of the game, caught a quick pass from Rodgers and barreled through a tackle attempt by DB Marcus Cooper Sr. near the goal line for a 5-yard TD.
- ▶At Dallas (Oct. 8): Started and played 56 of 60 snaps, leading the team with seven receptions for 66 yards (9.4 avg.) and two TDs...Matched his career high with the two TD catches, his fourth game with two receiving TDs since 2016...Five of his seven catches on the afternoon picked up first downs...On Green Bay's opening drive, beat CB Anthony Brown with an inside fake before taking him up top to make a 10-yard TD grab in the corner of the end zone...On the final drive of the game, got the series started with a 14-yard back-shoulder catch against CB Jourdan Lewis near the sideline to the Green Bay 39...Capped the drive off with a game-winning 12-yard TD grab over Lewis on a back-shoulder throw from Rodgers with 11 seconds remaining.
- ►At Minnesota (Oct. 15): Started and played 65 of 66 snaps, posting five receptions for 54 yards (10.8 avg.) and a TD...It marked the first time in his career that he had caught a TD pass in three straight games...Early in the second quarter, made an inside move on LB Eric Kendricks and then found an opening behind LB Anthony Barr, getting open at the Minnesota 5 as QB Brett Hundley stepped up in the pocket to find him for the 14-yard TD, the first TD pass of Hundley's career.
- ►Vs. New Orleans (Oct. 22): Started and appeared on 48 of 55 plays, finishing with two catches for 12 yards (6.0 avg.).
- ▶Vs. Detroit (Nov. 6): Started and played 56 of 59 snaps, leading the

team with seven receptions for 53 yards (7.6 avg.).

- ►At Chicago (Nov. 12): Started and played 54 of 66 snaps, pacing the team with 90 receiving yards on five receptions (18.0 avg.)...With Green Bay holding a 16-13 lead midway through the fourth quarter, made a back-shoulder catch in the front of the end zone near the pylon for a 19-yard TD with CB Kyle Fuller covering him...After Chicago kicked a field goal to make it a one-score game, beat Fuller deep down the sideline to make a one-handed catch on a third-and-10 at the Chicago 23 for a 42-yard gain with just over two minutes remaining.
- ▶Vs. Baltimore (Nov. 19): Started and appeared on 64 of 67 snaps, leading the team with a season-high 126 yards on eight receptions (15.8 avg.)...Six of his receptions went for first downs, the second-best singlegame total of his career behind only eight first downs vs. Chicago in Week 7 last season...On Green Bay's third play from scrimmage, beat CB Brandon Carr down the right sideline and made a leaping catch at the Baltimore 10 for a 33-yard gain...Midway through the fourth quarter, made an outside move to free himself from CB Jimmy Smith and make a 25-yard grab near the sideline...It marked his fourth game on the season with seven-plus receptions, a career high.
- ►At Pittsburgh (Nov. 26): Started and played 48 of 55 snaps, leading the team with five receptions for 82 yards (16.4 avg.) and a TD...On the opening drive of the second half, ran a stutter-and-go route to beat CB Coty Sensabaugh down the sideline before eluding a tackle attempt in the middle of the field from S Mike Mitchell on his way to the end zone for a 55-yard TD...With the Packers trailing 28-21 late in the fourth quarter, made an 8-yard grab to the Pittsburgh 4 on fourth-and-6 that set up RB Jamaal Williams' 4-yard TD run on the next play to tie the game.
- ►Vs. Tampa Bay (Dec. 3): Started and appeared on 49 of 55 plays, leading the team with 42 receiving yards on four receptions (10.5 avg.)... It marked his fifth consecutive game with four-plus catches, the longest streak of his career and the longest by a Packer this season.

90 Montravius Adams, DT, Rookie, Auburn

- Earned first-team All-Southeastern Conference honors from *The Associated Press* as a senior in 2016 after recording 44 tackles (26 solo), 8½ tackles for a loss, 4½ sacks, a forced fumble, two fumble recoveries (one for a TD) and an interception.
- Was named second-team All-America by *AP*, the American Football Coaches Association and CBS Sports in 2016. Also was a semifinalist for the Rotary Lombardi Award.
- Earned third-team All-SEC honors from AP as a junior in 2015 after posting 44 tackles (16 solo), three tackles for a loss, two sacks and two forced fumbles.
- **2017 SEASON:** Has played in four games, seeing limited action on defense, and has posted three tackles (all assisted) and a QB hit.
- ▶Vs. Seattle (Sept. 10): Inactive (foot).
- ►At Atlanta (Sept. 17): Inactive (foot).
- ►Vs. Cincinnati (Sept. 24): Made his NFL debut, appearing on four plays on defense.
- ▶Vs. Chicago (Sept. 28): Inactive (healthy scratch).
- ►At Dallas (Oct. 8): Inactive (healthy scratch).
- ►At Minnesota (Oct. 15): Inactive (healthy scratch).
- ▶Vs. New Orleans (Oct. 22): Inactive (healthy scratch).
- ►Vs. Detroit (Nov. 6): Played 18 snaps on defense and seven on special teams
- ►At Chicago (Nov. 12): Appeared on seven defensive plays and 10 on special teams...Registered two tackles (both assisted) and a QB hit.
- ▶Vs. Baltimore (Nov. 19): Inactive (healthy scratch).
- ►At Pittsburgh (Nov. 26): Played 15 snaps on defense and four on special teams and registered an assisted tackle on defense.
- ▶Vs. Tampa Bay (Dec. 3): Inactive (healthy scratch).

81 Geronimo Allison, WR, 2nd Year, Illinois

- Played in 10 games with two starts as a rookie in 2016, posting 12 catches for 202 yards (16.8 avg.) and two TDs.
- Started as the third WR in Weeks 16-17 last season and registered eight receptions for 157 yards (19.6 avg.) and a TD in those two games, with all eight of his catches going for first downs.
- Of his 23 career receptions, 19 have picked up first downs (82.6 percent). **2017 SEASON:** Has played in 11 games, seeing time on offense and special teams, and has 11 receptions for 167 yards (15.2 avg.).
- ▶Vs. Seattle (Sept. 10): Was on reserve/suspended.
- ►At Atlanta (Sept. 17): Saw significant time in his season debut, appearing on 61 of 76 plays and posting three catches for 24 yards (8.0 avg.)...All three of his receptions went for first downs, giving him 11 consecutive catches resulting in first downs dating back to last season.
- ▶Vs. Cincinnati (Sept. 24): Led the team with a career-high 122 receiving yards on six catches (20.3 avg.), highlighted by his career-long 72-yard grab in overtime that set up K Mason Crosby's game-winning 27-yard FG...On Green Bay's opening drive of OT, got past CB Adam Jones down the sideline on third down, making the catch from QB Aaron Rodgers near the Cincinnati 45 and then making S George Iloka miss on a tackle attempt as he zig-zagged down the sideline to elude Jones for a 72-yard gain to the Cincinnati 7.
- ►Vs. Chicago (Sept. 28): Played 16 snaps, but did not have any receptions
- ►At Dallas (Oct. 8): Appeared on 13 plays on offense and seven on special teams.
- ►At Minnesota (Oct. 15): Played seven snaps on offense and 11 on special teams...Registered a 7-yard reception.
- ▶Vs. New Orleans (Oct. 22): Appeared on five plays on offense and eight on special teams...Made a 14-yard reception over the middle late in the first half to convert a third-and-4.
- ►Vs. Detroit (Nov. 6): Played 17 snaps on offense and nine on special teams.
- ►At Chicago (Nov. 12): Appeared on 12 plays on offense and 15 on special teams.
- ►Vs. Baltimore (Nov. 19): Played eight snaps on offense and 13 on special teams.
- ►At Pittsburgh (Nov. 26): Appeared on eight plays on offense and 10 on special teams.
- ►Vs. Tampa Bay (Dec. 3): Played nine snaps on offense and 16 on special teams.

69 David Bakhtiari, T, 5th Year, Colorado

- Was selected to his first career Pro Bowl in 2016, having initially been named a first alternate before being selected as an injury replacement for Eagles T Jason Peters.
- Earned second-team All-Pro honors from *The Associated Press* last season, the first Green Bay tackle to receive All-Pro recognition from *AP* since Forrest Gregg (first-team selection) in 1967.
- Started all 62 games he played in at left tackle for the Packers in his first four seasons in the league, the most on Green Bay's offensive line over that span (2013-16).
- In 2013, became the first rookie to start every game at LT for Green Bay since the league went to a 16-game schedule in 1978.
- **2017 SEASON:** Has started at LT in all eight games he has appeared in this season...Has helped the offense rank No. 3 in red-zone scoring (64.7 percent) and tied for No. 4 in rushing TDs (12)...Part of an offense that has posted four 160-yard rushing games, tied for No. 6 in the NFL.
- ▶Vs. Seattle (Sept. 10): Started at LT and played all 82 snaps, helping the offense rack up 26 first downs, the top mark by the Packers in a season opener since 2002 (29 vs. Atlanta), and a 39:13 time of possession, the best mark by Green Bay since Week 7 last season vs. Chicago (39:36)... Helped protect QB Aaron Rodgers as he threw for 311 yards and a TD on 28-of-42 passing.
- ▶ At Atlanta (Sept. 17): Inactive due to a hamstring injury he sustained in the fourth quarter vs. Seattle in Week 1.
- ▶Vs. Cincinnati (Sept. 24): Inactive (hamstring).
- ▶Vs. Chicago (Sept. 28): Inactive (hamstring).

- ►At Dallas (Oct. 8): Inactive (hamstring).
- ►At Minnesota (Oct. 15): Returned to the starting lineup, playing 34 snaps at LT before departing the game (hamstring).
- ▶Vs. New Orleans (Oct. 22): Started at LT and played all 55 snaps, helping the offense register a season-high 181 rushing yards and a season-best two rushing TDs on 24 carries (7.5 avg.), highlighted by RB Aaron Jones' season-best 131 yards and a TD on 17 attempts (7.7 avg.).
- ► Vs. Detroit (Nov. 6): Started at LT and played all 59 snaps, helping to protect QB Brett Hundley as he completed 26 of 38 passes for 245 yards.
- ▶At Chicago (Nov. 12): Started at LT and played all 66 snaps, helping the offense rush for 160 yards on 37 carries (4.3 avg.), the most rushing yards allowed by the Bears on the season...Blocked for Hundley as he completed 18 of 25 passes for 212 yards and a TD for a 110.8 passer rating.
- ► Vs. Baltimore (Nov. 19): Started at LT and played all 67 snaps. ► At Pittsburgh (Nov. 26): Started at LT and played all 55 snaps, help-
- ing to protect Hundley as he posted a career-high 134.3 passer rating by connecting on 17 of 26 passes for 245 yards and three TDs with no INTs.

 Vs. Tampa Bay (Dec. 3): Started at LT and played all 55 snaps, helping the offense register a season-high 199 rushing yards and two TDs on
- ing the offense register a season-high 199 rushing yards and two TDs on 29 carries (6.9 avg.)...Blocked for rookie RB Jamaal Williams, who registered a career-high 113 yards and a TD on the ground on 21 attempts (5.4 avg.)...Also helped Hundley rush for a career-high 66 yards, the first time in franchise history (since 1933) that the Packers had a 100-yard rusher and a QB rush for 65-plus yards in the same game...Helped clear holes for the Packers to rush for 128 yards on 16 attempts (8.0 avg.) on first down.

45 Vince Biegel, LB, Rookie, Wisconsin

- Matched a school record by playing in 54 games (40 starts) at Wisconsin, finishing No. 7 in school history with 21.5 career sacks and No. 10 with 39.5 tackles for a loss.
- Earned All-Big Ten honors from the coaches, media or both in each of his final three seasons.
- Was a part of the winningest senior class in school history, one that posted a 41-13 mark (.759), including a 26-7 record (.788) in Big Ten play and three consecutive bowl victories.
- **2017 SEASON:** Has played in five games, recording eight tackles (four solo), including a tackle for a loss, a QB pressure and a QB hit on defense and three tackles on special teams...Was activated from reserve/physically unable to perform (foot) on Nov. 3.
- ►Vs. Detroit (Nov. 6): Appeared on 19 plays on defense and 11 on special teams in his NFL debut...Posted three tackles (one solo) on defense and added a tackle on special teams.
- ►At Chicago (Nov. 12): Played six snaps on defense and 13 on special teams...Recorded a career-high two tackles on special teams.
- ►Vs. Baltimore (Nov. 19): Appeared on 16 plays on defense and 11 on special teams...Posted a pair of solo tackles, including stop of RB Alex Collins for a 2-yard loss on a run near the sideline late in the fourth quarter.
- ► At Pittsburgh (Nov. 26): Played 22 snaps on defense and 12 on special teams...Recorded a solo tackle, a QB pressure and a QB hit.
- ▶Vs. Tampa Bay (Dec. 3): Appeared on 15 plays on special teams.

29 Kentrell Brice, S, 2nd Year, Louisiana Tech

- Was one of five rookie free agents to make Green Bay's Week 1 roster and joined S Marwin Evans as the only rookie free agents to play in all 16 regular-season games and three postseason contests for the Packers in 2016.
- Appeared in all 16 games with one start in 2016, recording 15 tackles (all solo), a pass defensed and a fumble recovery.
- Ranked No. 4 on the team with eight special teams tackles during the regular season and No. 3 on the team with three tackles on special teams in the playoffs.
- **2017 SEASON:** Played in six games with three starts and registered 24 tackles (21 solo), an interception, four passes defensed and two QB pressures...Also posted two tackles on special teams...Was placed on injured reserve on Nov. 3.
- ►Vs. Seattle (Sept. 10): Appeared on 47 of 49 plays on defense, posting two tackles (both solo), a pass defensed and a QB pressure...Helped limit QB Russell Wilson to a 69.7 passer rating as he completed just 14

of 27 passes for 158 yards with no TDs...Also played 15 snaps on special teams and posted a tackle.

- ►At Atlanta (Sept. 17): Started at SS with S Morgan Burnett opening the game at ILB, but was limited to just 21 snaps after sustaining a groin injury in the second quarter...Posted four tackles (all solo).
- ▶Vs. Cincinnati (Sept. 24): Inactive (groin).
- ▶Vs. Chicago (Sept. 28): Appeared on 45 defensive plays and registered four tackles (three solo) and his first career interception...Late in the third quarter, picked off a QB Mike Glennon pass that sailed over the head of WR Deonte Thompson, making the INT at the Green Bay 47 and returning it 11 yards.
- ►At Dallas (Oct. 8): Played 28 snaps on defense and posted two tackles (both solo) and a pass defensed...Early in the fourth quarter, ran down the seam with TE Jason Witten and got his right hand in to break up a pass from QB Dak Prescott on third-and-8, forcing Dallas to settle for a field goal...Also posted a tackle on special teams, bringing down WR Ryan Switzer at the Green Bay 31 on a fourth-quarter kickoff return.
- ►At Minnesota (Oct. 15): Started at SS in place of an injured Burnett (hamstring), appearing on 75 of 77 plays and recording four tackles (three solo), a QB pressure and a pass defensed...Broke up a QB Case Keenum pass near the sideline that was intended for TE Kyle Rudolph in the first quarter.
- ►Vs. New Orleans (Oct. 22): Started at SS for the second straight game in place of an injured Burnett, appearing on 73 of 76 plays... Registered a career-high eight tackles (seven solo).

55 Ahmad Brooks, LB, 11th Year, Virginia

- Was one of only five players in the NFL to register five-plus sacks each of the last eight seasons (2009-16). Was selected to the Pro Bowl in 2013 and was twice named second-team All-Pro by *The Associated Press* (2012-13).
- Registered 51.5 sacks as a member of the 49ers (2008-16), the second most by a linebacker in franchise history behind only Charles Haley (66.5).
- Played in 133 regular-season games with 99 starts from 2006-16, registering 493 tackles (345 solo), 53.5 sacks, 12 forced fumbles, three fumble recoveries, 30 passes defensed and three interceptions, one of which he returned for a touchdown.
- Originally entered the NFL with Cincinnati after being selected in the third round of the 2006 NFL Supplemental Draft by the Bengals.
- **2017 SEASON:** Has played in eight games with two starts and has registered nine tackles (seven solo), 1.5 sacks, three tackles for a loss, two passes defensed, eight QB pressures and four QB hits.
- ►Vs. Seattle (Sept. 10): Appeared on six snaps on defense and one on special teams before sustaining a concussion in the second quarter that would sideline him for the remainder of the game.
- ► At Atlanta (Sept. 17): Inactive (concussion).
- ▶Vs. Cincinnati (Sept. 24): Started at LOLB with LB Nick Perry sidelined (hand)...Midway through the third quarter, blew by T Jake Fisher to bring down QB Andy Dalton for a 7-yard loss on third down, his first sack in a Green Bay uniform...Early in the fourth quarter, chased down Dalton and forced an intentional-grounding penalty on third down...Finished with two tackles (both solo), two QB pressures and two QB hits.
- ►Vs. Chicago (Sept. 28): Started at ROLB and played 37 snaps, finishing with a solo tackle and two QB pressures...Midway through the first quarter, shed a block from TE Adam Shaheen to wrap up RB Jordan Howard for a 4-yard loss on a run to the left.
- ►At Dallas (Oct. 8): Appeared on 23 plays on defense and posted two tackles (one solo), two QB pressures and a QB hit.
- ►At Minnesota (Oct. 15): Inactive (back).
- ▶Vs. New Orleans (Oct. 22): Inactive (back).
- ▶Vs. Detroit (Nov. 6): Inactive (back).
- ►At Chicago (Nov. 12): Returned to action after missing three games, appearing on 27 plays on defense and recording a pass defensed...Got a piece of QB Mitchell Trubisky's pass intended for WR Kendall Wright with less than a minute remaining in the game.
- ►Vs. Baltimore (Nov. 19): Played 26 snaps and registered three tackles (two solo), including two tackles for a loss...Early in the third quarter, came across the field to drill RB Alex Collins for a 3-yard loss on a run to

the right side... Late in the third quarter, drove back LT James Hurst to get to QB Joe Flacco for a shared 6-yard sack with DE Dean Lowry.

- ►At Pittsburgh (Nov. 26): Appeared on 48 plays and recorded a solo tackle and a pass defensed...Midway through the third quarter, deflected a QB Ben Roethlisberger pass at the line with his left hand, a tip that went into the arms of a sliding LB Blake Martinez at the Pittsburgh 48.
- ►Vs. Tampa Bay (Dec. 3): Played 29 snaps and registered two QB pressures and a QB hit.

44 Donatello Brown, CB, Rookie, Valdosta State

- Was originally signed by the Packers as an undrafted free agent on May 5.
- Earned first-team All-Gulf South Conference recognition as a senior in 2016 after recording a career-best two interceptions and six passes defensed.
- **2017 SEASON:** Dressed, but did not play in one contest and has been inactive for four games...Was signed by Green Bay to the active roster from the practice squad on Nov. 3...Spent the first eight weeks of the season on Green Bay's practice squad.
- ▶Vs. Detroit (Nov. 6): Inactive (healthy scratch).
- ▶At Chicago (Nov. 12): Inactive (healthy scratch).
- ►Vs. Baltimore (Nov. 19): Was on the 46-man gameday roster, but did not seen any action.
- ►At Pittsburgh (Nov. 26): Inactive (healthy scratch).
- ▶Vs. Tampa Bay (Dec. 3): Inactive (healthy scratch).

75 Bryan Bulaga, T, 8th Year, Iowa

- Started a career-high 16 games at RT last season and helped the offense rank in the top 10 in the NFL in several categories, including points per game (No. 4, 27.0), yards per game (No. 8, 368.8) and first downs (No. 7, 349).
- Opened all 12 games he appeared in at RT in 2015, blocking for RBs Eddie Lacy (758) and James Starks (601), the first Green Bay duo since 1985 to both rush for 600-plus yards in the same season.
- Started 15 contests in 2014, helping the offense rank No. 1 in the league in scoring (30.4 ppg) and No. 9 in the NFL in sacks allowed with 30, the fewest given up by Green Bay in a season since '07.
- Opened the final 12 games of 2010 and the entire postseason at RT after taking over for injured veteran Mark Tauscher (shoulder), the most regular-season starts by a Packers rookie tackle since Tauscher's 14 in 2000, and was named to the *Pro Football Weekly*/PFWA All-Rookie team.
- 2017 SEASON: Started at RT in all five games he appeared in this season...Was placed on injured reserve (knee) on Nov. 18.
- ▶Vs. Seattle (Sept. 10): Inactive (ankle).
- ►At Atlanta (Sept. 17): Inactive (ankle).
- ▶Vs. Cincinnati (Sept. 24): Started and played 47 snaps before reinjuring his ankle and leaving the game in the fourth quarter...Protected QB Aaron Rodgers as he posted his franchise-record fifth consecutive 300-yard passing game with 313 yards and three TDs with one INT on 28-of-42 passing for a 102.6 passer rating.
- ▶Vs. Chicago (Sept. 28): Inactive (ankle).
- ▶At Dallas (Oct. 8): Returned to the starting lineup and played all 60 snaps...Helped the offense rack up a season-high 160 rushing yards on 25 carries (6.4 avg.), highlighted by a 125-yard effort from rookie RB Aaron Jones on 19 attempts (6.6 avg.)...It marked just the second time in the past 14 seasons (Week 15 at Chicago in 2016) that the Packers rushed for 160-plus yards on 25 or fewer carries...Also helped protect Rodgers as he threw three TD passes, his third straight game with three-plus TD passes.
- ►At Minnesota (Oct. 15): Started and played 28 snaps, but was sidelined in the second half due to a concussion.
- ►Vs. New Orleans (Oct. 22): Started at RT and played all 55 snaps, helping the offense register a season-high 181 rushing yards and a season-best two rushing TDs on 24 carries (7.5 avg.), highlighted by Jones' season-best 131 yards and a TD on 17 attempts (7.7 avg.).
- ►Vs. Detroit (Nov. 6): Started at RT and played 42 snaps before leaving the game early in the fourth quarter due to a knee injury...Helped to protect QB Brett Hundley as he completed 26 of 38 passes for 245 yards.
- ►At Chicago (Nov. 12): Inactive (knee).

42 Morgan Burnett, S, 8th Year, Georgia Tech

- Has started 105 games (including playoffs) since the start of 2011.
- Has recorded 90-plus tackles in five of the past six seasons, falling short of that mark in 2015 when he missed five games due to a calf injury.
- Set a career high with three sacks in 2016 (No. 2 in the NFL among safeties, Giants S Landon Collins, four). Ranks No. 3 among Green Bay safeties (since 1982) in career sacks (7.5), according to STATS, trailing LeRoy Butler (20.5) and Mark Murphy (11.0).
- Recorded his fourth straight 100-tackle season in 2014 with a team-high 125 tackles (99 solo). Was the only Packer to surpass 100 tackles each season from 2011-14.
- 2017 SEASON: Has started all eight games he has appeared in, opening five at SS, two at inside LB and one at slot corner, and has posted 48 tackles (40 solo), five tackles for a loss, a forced fumble and five passes defensed.
- ▶Vs. Seattle (Sept. 10): Started at SS and played all 49 snaps, seeing significant time at ILB, and recorded five tackles (three solo) and three passes defensed, matching his career high (four previous times)...With the Packers leading, 17-6, in the fourth quarter, got his right hand in to deflect QB Russell Wilson's pass over the middle intended for TE Jimmy Graham on third down, forcing Seattle to settle for a FG...Helped limit Wilson to a 69.7 passer rating as he completed just 14 of 27 passes for 158 yards with no TDs.
- ►At Atlanta (Sept. 17): Started at ILB with the defense opening in its "Nitro" package, and was one of two players (S Ha Ha Clinton-Dix) to play all 58 snaps...Registered four tackles (all solo) and a pass defensed...Late in the first half, got his right hand in to break up a QB Matt Ryan pass intended for WR Julio Jones near the marker on third-and-9, forcing the Falcons to punt.
- ▶Vs. Cincinnati (Sept. 24): Started as the slot CB and played all 61 snaps, finishing with three tackles (two solo), including a tackle for a loss... On a third-and-1 late in the fourth quarter with the Bengals leading, 21-17, tackled QB Andy Dalton for a 1-yard loss after RB Joe Mixon slipped in the backfield, forcing the Bengals to settle for a FG and keep the Packers within one score.
- ▶Vs. Chicago (Sept. 28): Started at SS and was the lone defensive player to appear on all 65 snaps...Led the team with 10 tackles (nine solo) and added a QB hit...Late in the second quarter, came up to bring down RB Jordan Howard for a 2-yard loss on a run to the left.
- ►At Dallas (Oct. 8): Started at SS and played 47 of 74 snaps, leaving the game early in the fourth quarter due to a hamstring injury...Registered six tackles (five solo) and pass defensed before exiting the game.
- ►At Minnesota (Oct. 15): Inactive (hamstring).
- ▶Vs. New Orleans (Oct. 22): Inactive (hamstring).
- ▶Vs. Detroit (Nov. 6): Started at ILB and appeared on 43 plays before leaving the game midway through the third quarter due to a groin injury... Registered five tackles (all solo), including two tackles for a loss...On Detroit's second play from scrimmage, came up to bring down RB Theo Riddick for a 2-yard loss on a swing pass...Early in the second quarter, stopped Riddick again for a 2-yard loss on a screen pass.
- ►At Chicago (Nov. 12): Inactive (groin).
- ▶Vs. Baltimore (Nov. 19): Inactive (groin).
- ►At Pittsburgh (Nov. 26): Started at SS and played all 74 snaps, finishing with eight tackles (seven solo), a tackle for a loss and a forced fumble...Early in the fourth quarter, forced a fumble by RB Le'Veon Bell at the Green Bay 35, one that was recovered by LB Blake Martinez at the Green Bay 34...Later in the fourth quarter, tackled Bell for a 2-yard loss on a swing pass.
- ▶Vs. Tampa Bay (Dec. 3): Started at SS and played all 76 snaps, posting seven tackles (five solo) and a pass defensed...Late in the first quarter, got a hand on a QB Jameis Winston pass intended for WR Mike Evans on third down to force a punt...Part of a secondary that limited Evans and WR DeSean Jackson to a combined four receptions for 57 yards.

6 Joe Callahan, QB, 2nd Year, Wesley

- Was inactive as the third QB for five games (Weeks 1-3, 5, 16-17) and all three playoff contests for the Packers as a rookie last season.
- Spent time on the active rosters of the New Orleans Saints and Cleveland Browns last season.

- Originally signed by Green Bay as an undrafted free agent on May 6, 2016.
- **2017 SEASON:** Has served as the No. 2 QB for six games this season... Was signed to the active roster from the practice squad on Oct. 16...Spent the first six games on Green Bay's practice squad.
- ►Vs. New Orleans (Oct. 22) Vs. Tampa Bay (Dec. 3): Was the No. 2 QB, but did not see any action.

97 Kenny Clark, DT, 2nd Year, UCLA

- Played in all 16 games with two starts as a rookie in 2016 and registered 33 tackles (14 solo), two tackles for a loss, four QB pressures, three QB hits, two fumble recoveries and two passes defensed.
- Became the youngest player to appear in a season opener for the Packers since Arnie Herber (20 years old) in 1930.
- Appeared in all three postseason contests and recorded nine tackles (five solo), including a tackle for a loss, a team-high five QB pressures and a QB hit.
- **2017 SEASON:** Has started all 11 games he has appeared in and has posted 56 tackles (24 solo), five tackles for a loss, two sacks, two forced fumbles, eight QB hits, 10 QB pressures and a pass defensed...Is tied for the lead on the defensive line in tackles.
- ▶Vs. Seattle (Sept. 10): Started and played 37 snaps, recording four tackles (one solo), a QB hit and a pass defensed...On Seattle's second series, got his left hand up to bat down a QB Russell Wilson pass on third down to force a three-and-out.
- ►At Atlanta (Sept. 17): Started and played 47 of 58 snaps, finishing with three tackles (two solo) and a QB pressure.
- ►Vs. Cincinnati (Sept. 24): Started and appeared on 43 of 61 snaps, finishing with six tackles (three solo), including two tackles for a loss... Early in the third quarter, fought off a block from T Cedric Ogbuehi to bring down RB Joe Mixon for a 1-yard loss on a run.
- ►Vs. Chicago (Sept. 28): Started and played 46 of 65 snaps, recording three tackles (one solo) a QB pressure and a QB hit.
- ►At Dallas (Oct. 8): Started and appeared on 51 plays, finishing with four tackles (two solo).
- ▶At Minnesota (Oct. 15): Started and played 55 snaps, registering a career-high 10 tackles (five solo), a tackle for a loss, a forced fumble, a QB pressure and a QB hit...Early in the second quarter, fought off a double-team from C Pat Elfein and G Jeremiah Sirles as he went low to punch the ball out from RB Jerick McKinnon, the first forced fumble of his career... The fumble was scooped up by LB Clay Matthews at the Green Bay 19 and returned down the sideline 63 yards to the Minnesota 18, helping to set up a TD pass from QB Brett Hundley to WR Davante Adams three plays later... Early in the third quarter, blew by Sirles to get into the backfield and tackle RB Latavius Murray for a 1-yard loss.
- ▶Vs. New Orleans (Oct. 22): Started and played a season-high 65 snaps, posting eight tackles (two solo), two QB pressures and two QB hits...Blocked a K Wil Lutz extra point early in the third quarter, the first blocked extra point by the Packers since Sept. 22, 2013 at Cincinnati (DE Datone Jones).
- ▶Vs. Detroit (Nov. 6): Started and appeared on 51 plays, finishing with five tackles (two solo)...Helped limit the Lions to just 64 rushing yards on 33 carries (1.9 avg.), just the fourth time since the 1970 AFL-NFL merger that the Packers allowed 65 or fewer rushing yards on 30-plus attempts by an opponent.
- ►At Chicago (Nov. 12): Started and played 37 snaps, recording three tackles (one solo), a QB hit and a QB pressure...Helped limit the Bears to just 55 rushing yards on 17 attempts (3.2 avg.).
- ▶Vs. Baltimore (Nov. 19): Started and played 37 snaps, posting three tackles (two solo), two QB pressures and a QB hit...Sustained an ankle injury early in the fourth quarter and did not return...Part of a run defense that limited Baltimore to just 58 yards rushing on 26 carries (2.2 avg.).
- ► At Pittsburgh (Nov. 26): Inactive (ankle), his first game missed due to injury in his career.
- ▶Vs. Tampa Bay (Dec. 3): Started and played 38 snaps, posting seven tackles (three solo), a career-high two sacks, a forced fumble, two QB pressures and one QB hit...Posted his first career sack late in the second quarter, forcing a fumble by QB Jameis Winston that was caught by DE Dean Lowry at the Green Bay 38 and returned 62 yards for a TD...Late in

the fourth quarter, chased down Winston and wrapped him up low for a 3-yard sack.

89 Michael Clark, WR, Rookie, Marshall

- Was originally signed by the Packers as an undrafted free agent on May 5.
- Started all 12 games in his one season at Marshall, posting 37 receptions for a team-high 632 yards (17.1 avg.) and five TDs (tied for the team lead).
- Played basketball for one season (2014-15) at St. Francis (Pa.).

2017 SEASON: Was signed to the active roster from the practice squad on Dec. 1...Spent the first 11 games of the season on Green Bay's practice squad.

▶Vs. Tampa Bay (Dec. 3): Inactive (healthy scratch).

21 Ha Ha Clinton-Dix, S, 4th Year, Alabama

- Was named to his first career Pro Bowl and earned second-team All-Pro
 recognition from *The Associated Press* and All-NFC honors from the PFWA
 in 2016 after leading the team with a career-high five interceptions (tied for
 No. 5 in the NFL and No. 2 among safeties).
- · Has played in all 60 games since entering the NFL in 2014.
- Set a career high with a team-leading 117 tackles (97 solo) in 2015. Also recorded a career-best three sacks, the most by a Green Bay safety in a season since Mark Roman had 3½ in 2004.
- Played in all 16 games in 2014, starting the final 10 (nine at FS, one at SS). It was the most starts by a Green Bay rookie safety since Nick Collins opened all 16 in 2005.
- Ranked No. 2 on the team in tackles with 95 (73 solo) and was named to the PFWA's All-Rookie team.
- **2017 SEASON:** Has started all 12 games and has recorded 68 tackles (54 solo), two interceptions and seven passes defensed...Ranks No. 2 on the team in tackles.
- ▶Vs. Seattle (Sept. 10): Started at FS and played all 49 snaps, finishing with four tackles (all solo) and a pass defensed...Drilled WR Amara Darboh near the pylon to break up a pass from QB Russell Wilson midway through the fourth quarter...Helped limit Wilson to a 69.7 passer rating as he completed just 14 of 27 passes for 158 yards with no TDs.
- ► At Atlanta (Sept. 17): Started at FS and played all 58 snaps, joining S Morgan Burnett as the only players on Green Bay's defense to do so... Posted a team-high six tackles (five solo).
- ►Vs. Cincinnati (Sept. 24): Started at FS and appeared on all 61 snaps, recording three tackles (all solo).
- ▶Vs. Chicago (Sept. 28): Started at FS and played 60 of 65 snaps, finishing with eight tackles (all solo), a tackle for a loss and an interception...In the second quarter, posted his first interception of the season when he picked off a QB Mike Glennon pass that sailed over the head of WR Markus Wheaton, making the INT at the Green Bay 37 and returning it 3 yards...On the opening play of the second half, fought off a block from WR Joshua Bellamy to get into the backfield and bring down RB Jordan Howard for a 1-yard loss.
- ►At Dallas (Oct. 8): Started at FS and played all 74 snaps, the lone defensive player to do so, and posted five tackles (four solo).
- ►At Minnesota (Oct. 15): Started at FS and appeared on all 77 plays, the only defensive player to do so, and registered four tackles (all solo) and two passes defensed...On Minnesota's opening drive of the second half, broke up a third-down pass over the middle intended for TE Kyle Rudolph, forcing the Vikings to settle for a field goal.
- ▶Vs. New Orleans (Oct. 22): Started at FS and appeared on all 76 plays, the lone Green Bay defender to do so, and recorded eight tackles (five solo), including a tackle for a loss, and a pass defensed...On the Saints' opening drive, came up to tackle RB Mark Ingram for a 3-yard loss on a swing pass.
- ►Vs. Detroit (Nov. 6): Started at FS and played all 68 snaps, one of four Green Bay players on defense to do so...Finished with four tackles (three solo).
- ► At Chicago (Nov. 12): Started at FS and played all 60 snaps, posting three tackles (all solo).
- ▶Vs. Baltimore (Nov. 19): Started at FS and was one of three defensive players to play all 59 snaps...Registered five tackles (all solo), an interception and two passes defensed...Midway through the second quarter, covered RB Danny Woodhead on a wheel route down the left sideline and

intercepted the Joe Flacco pass at the Green Bay 2.

- ► At Pittsburgh (Nov. 26): Started at FS and played all 74 snaps, finishing with six tackles (four solo).
- ▶Vs. Tampa Bay (Dec. 3): Started at FS and appeared on all 76 snaps, leading the team with 12 tackles (six solo) as he matched his career high... Part of a secondary that limited WRs Mike Evans and DeSean Jackson to a combined four receptions for 57 yards.

18 Randall Cobb, WR, 7th Year, Kentucky

- Caught 230 passes for 2,726 yards (11.9 avg.) and 22 TDs over the past three seasons (2014-16), one of only seven players in the NFL with 225-plus receptions, 2,500-plus receiving yards and 22-plus TD catches since 2014.
- Ranks No. 9 in franchise history in receptions (409), No. 13 in receiving yards (4,951) and No. 13 in TD catches (37).
- Started all 16 games in 2014 and posted career highs in catches (91), receiving yards (1,287) and receiving TDs (12) on the way to earning his first career Pro Bowl selection (injury replacement for WR Dez Bryant).
- Set a franchise single-season record with a league-high 2,342 combined net yards in 2012, topping the previous team mark of 2,250 yards by RB Ahman Green in 2003.
- With 954 receiving yards and 964 kickoff return yards in 2012, is the only player in NFL history to post 900-plus yards in each category in the same season.
- **2017 SEASON:** Has started all 11 games he has appeared in and has 43 receptions for 463 yards (10.8 avg.) and a TD...Also has seven carries for 19 yards (2.7 avg.).
- ▶Vs. Seattle (Sept. 10): Started and played 63 snaps, leading the offense with nine receptions for 85 yards (9.4 avg.)...Posted a 29-yard reception in the first quarter on a third-and-2, coming out of the slot and across the field to make the short catch and take it to the Seattle 32.
- ►At Atlanta (Sept. 17): Started and played 54 snaps, departing the game in the fourth quarter due to a shoulder injury...Posted six receptions for 60 yards (10.0 avg.), including an 18-yard grab early in the third quarter when he caught a quick pass in the flat and made CB Brian Poole and LB Deion Jones miss as he picked up extra yardage...Added a 10-yard run on Green Bay's opening series, picking up a third-and-4 on an end-around to keep the TD drive alive.
- ▶Vs. Cincinnati (Sept. 24): Inactive (chest).
- ▶Vs. Chicago (Sept. 28): Started and played 33 snaps, recording four catches for 44 yards (11.0 avg.) and a TD...Following a Green Bay takeaway in the first quarter that gave the Packers the ball at the Chicago 3, made an outside move on DB Bryce Callahan to create separation as he went inside to catch a 2-yard TD pass from QB Aaron Rodgers...Late in the third quarter, made an out-and-up move and then made a leaping 26-yard reception down the sideline over Bears CB Kyle Fuller to the Chicago 12, setting up an 8-yard TD reception by WR Jordy Nelson three plays later.
- ►At Dallas (Oct. 8): Started and played 47 of 60 snaps, finishing with four receptions for 29 yards (7.3 avg.).
- ►At Minnesota (Oct. 15): Started and played 53 snaps, posting three catches for 28 yards (9.3 avg.).
- ►Vs. New Orleans (Oct. 22): Started and appeared on 37 plays, recording two receptions for 15 yards (7.5 avg.).
- ▶Vs. Detroit (Nov. 6): Started and played 49 snaps, leading the team with 58 yards receiving on five catches (11.6 avg.)...Posted a season-long 46-yard reception early in the fourth quarter, his longest catch of the season...Came out of the slot to make a catch over the middle and take it down the left sideline to the Detroit 21...Has registered at least one reception of 45-plus yards each of the past five seasons (2013-17), the lone Packer to do so over that span.
- ►At Chicago (Nov. 12): Started and played 37 snaps, finishing with three receptions for 52 yards (17.3 avg.)...Had a 38-yard catch over the middle on the opening drive of the game, the 400th reception of his career...Caught a quick pass from QB Brett Hundley on a slant, making CB Kyle Fuller miss near the 20-yard line, and then took it for 38 yards to the Chicago 49...Also carried the ball four times for 8 yards (2.0 avg.), with three of the attempts coming on direct snaps.
- ►Vs. Baltimore (Nov. 19): Started and appeared on 48 snaps, posting three receptions for 34 yards (11.3 avg.) and one carry for no gain...Late

in the fourth quarter, came out of the slot to make an 18-yard catch over the middle.

►At Pittsburgh (Nov. 26): Started and played 38 snaps, hauling in four passes for 58 yards (14.5 avg.) and a TD...With just under five minutes remaining in the first quarter, came out of the slot and made an out-and-up move down the left sideline as he found himself wide open to make the catch at the Pittsburgh 15 and take it the rest of the way for the 39-yard TD. ►Vs. Tampa Bay (Dec. 3): Started and appeared on 41 plays, but did not have any receptions.

2 Mason Crosby, K, 11th Year, Colorado

- With 1,333 career points, ranks No. 1 on the all-time franchise scoring list, having surpassed K Ryan Longwell (1,054) in 2015 in Week 2.
- Has registered a franchise-record 10 straight 100-point seasons, one of only three players in NFL history to register 100-plus points in 10 or more consecutive seasons (Jason Elam, 16, 1993-2008; Adam Vinatieri, 13, 1996-2008).
- Ranks No. 2 in NFL history for the most points by a player in his first 10 seasons (1,267, 2007-16), trailing only Patriots K Stephen Gostkowski (1,330, 2006-2015).
- Is the all-time franchise leader in field goals (275), 50-yard field goals (29) and extra points (508).
- Has kicked the seven longest field goals in franchise history (58-yarder in 2011, two 57-yarders in 2013, 56-yarders in 2010, 2011 and 2015, 55-yarder in 2014).
- Has not missed a game in his career, playing in 172 straight contests in the regular season, the third-longest streak in franchise history.
- Set a franchise record with 23 consecutive field goals made (2010-11), topping Chris Jacke's mark of 17 straight in 1993.
- **2017 SEASON:** Has made 13 of 17 field-goal attempts (76.5 percent) and 27 of 29 extra points (93.1 percent)...Has posted 31 touchbacks on 54 kickoffs (57.4 percent) and has added one tackle on special teams.
- ►Vs. Seattle (Sept. 10): Connected on his lone FG attempt of the day, a 40-yarder midway through the fourth quarter that gave the Packers a two-score lead (17-6).
- ►At Atlanta (Sept. 17): Drilled a 28-yard FG in the third quarter and made both of his extra-point attempts...Posted three touchbacks on five kickoffs.
- ►Vs. Cincinnati (Sept. 24): Connected on a game-winning 27-yard FG with 6:22 remaining in overtime, his second game-winning kick in his last six regular-season games (Week 15 at Chicago, 2016)...Also made a 28-yarder early in the fourth quarter and posted a season-high five touchbacks on kickoffs.
- ►Vs. Chicago (Sept. 28): Did not have any FG attempts, but made all five of his extra points and posted four touchbacks on six kickoffs.
- ►At Dallas (Oct. 8): Made his lone FG attempt of the game, a 22-yarder early in the second half, and recorded a season-high six touchbacks on seven kickoffs.
- ► At Minnesota (Oct. 15): Made his lone FG attempt of the afternoon, a 26-yarder late in the first half, and his only extra point...Posted two touchbacks on three kickoffs.
- ►Vs. New Orleans (Oct. 22): Connected on a 46-yard FG in the fourth quarter and made both of his extra points...Missed his first FG of the season, a 59-yard attempt at the end of the first half...Posted two touchbacks on four kickoffs.
- ▶Vs. Detroit (Nov. 6): Made 1 of 2 field goals, connecting on a 35-yarder as time expired in the first half...Made both of his extra points, giving him 500 for his career...Played in his 168th consecutive regular-season game, moving past LS Rob Davis (167) for the third-longest streak in team history.
- ►At Chicago (Nov. 12): Connected on a season-high three FGs, including a 50-yarder early in the fourth quarter, his 29th career FG of 50-plus yards...Finished with a season-best 11 points on the afternoon.
- ►Vs. Baltimore (Nov. 19): Registered a tackle on special teams, bringing down WR Chris Moore on the opening kickoff of the second half at the Baltimore 41 to prevent a bigger gain.
- ►At Pittsburgh (Nov. 26): Connected on all four extra points and posted three touchbacks on five kickoffs...Missed his lone FG attempt of the evening, a 57-yarder in the third quarter that went wide left.

►Vs. Tampa Bay (Dec. 3): Made both of his FG attempts (37, 22 yards) and both extra points...Recorded four touchbacks on five kickoffs.

76 Mike Daniels, DT, 6th Year, Iowa

- Named an alternate for the Pro Bowl for the second consecutive season in 2016. Led the defensive line with four sacks, finished No. 3 on the team with 14 QB hits and was tied for No. 2 on the team in both pressures (14) and tackles for a loss (nine).
- Has started every regular season and postseason game for Green Bay since the start of the 2014 season. Played the most defensive snaps among Packers defensive linemen in each of the past three seasons (2014-16).
- According to STATS, his 24.5 career sacks rank No. 3 (since 1982) among Green Bay defensive tackles (Cullen Jenkins, 29/Santana Dotson, 26).
- According to STATS, was one of four NFL defensive tackles (Gerald McCoy, Jurrell Casey, Ndamukong Suh) to register four-plus sacks in each of the last four seasons (2013-16).
- **2017 SEASON:** Has started all 10 games he has appeared in and has registered 56 tackles (34 solo), eight tackles for a loss, four sacks, a forced fumble, 13 QB hits and seven QB pressures...Is tied for the lead on the defensive line in tackles.
- ▶Vs. Seattle (Sept. 10): Started and played 38 snaps, tying for the team lead with a season-best nine tackles (seven solo), three tackles for a loss, 1.5 sacks, a forced fumble, two QB pressures and two QB hits...Midway through the second guarter, tossed aside C Justin Britt on third down to get to QB Russell Wilson as he put a hit on him and hurried his deep throw to WR Tyler Lockett that went incomplete as the Seahawks were forced to punt...Beat G Mark Glowinski on Seattle's opening play of the second half as he teamed with LB Nick Perry to sack Wilson for a 10-yard loss...Two plays later, shed a block from G Luke Joeckel and sacked Wilson again, punching the ball out with his left hand as LB Kyler Fackrell recovered the fumble at the Seattle 6, a turnover that resulted in a RB Ty Montgomery TD run on the next play...Midway through the third quarter, brought down RB Eddie Lacy for a 3-yard loss on a first-down run...On third-and-goal at the Green Bay 3 late in the third quarter, pressured Wilson to force an overthrow in the back of the end zone on a pass intended for TE Jimmy Graham, forcing Seattle to settle for a FG.
- ►At Atlanta (Sept. 17): Started, but sustained a hamstring injury on the opening drive that would sideline him for the remainder of the evening... Was limited to just seven snaps.
- ►Vs. Cincinnati (Sept. 24): Inactive (hip), the first game he had missed in his career due to injury, snapping a streak of 77 consecutive regular-season games played.
- ▶Vs. Chicago (Sept. 28): Inactive (hip).
- ► At Dallas (Oct. 8): Returned to the starting lineup, appearing on 51 plays...Led the defensive line with six tackles (three solo).
- ►At Minnesota (Oct. 15): Started and played 53 snaps, posting six tackles (two solo), a tackle for a loss and a team-high four QB hits... Brought down RB Jerick McKinnon for a 1-yard loss on a second-quarter run.
- ►Vs. New Orleans (Oct. 22): Started and appeared on 53 plays, recording three tackles (all solo), two QB pressures and a QB hit.
- ►Vs. Detroit (Nov. 6): Started and played 52 snaps, posting five tackles (two solo) and a QB hit...Helped limit the Lions to just 64 rushing yards on 33 carries (1.9 avg.), just the fourth time since the 1970 AFL-NFL merger that the Packers allowed 65 or fewer rushing yards on 30-plus attempts by an opponent.
- ▶At Chicago (Nov. 12): Started and appeared on 42 plays, finishing with five tackles (all solo), two tackles for a loss, a sack, two QB pressures and two QB hits...On Chicago's opening play, drove back C Hroniss Grasu to get to RB Jordan Howard and bring him down in the backfield for a 1-yard loss...Early in the second quarter, fought off blocks from G Josh Sitton and Grasu to sack QB Mitchell Trubisky for a 6-yard loss...Helped limit the Bears to just 55 rushing yards on 17 carries (3.2 avg.).
- ►Vs. Baltimore (Nov. 19): Started and played 51 of 59 snaps, posting five tackles (one solo)...Part of a run defense that limited the Ravens to just 58 rushing yards on 26 carries (2.2 avg.).
- ▶ At Pittsburgh (Nov. 26): Started and played 53 of 74 snaps, tying his season high with nine tackles (eight solo)... Early in the fourth quarter,

fought off a block from G Ramon Foster to sack QB Ben Roethlisberger for a 10-yard loss.

►Vs. Tampa Bay (Dec. 3): Started and played 58 snaps, posting eight tackles (three solo), a half-sack, a QB pressure and three QB hits...Early in the second quarter, fought off blocks from C Evan Smith and G Kevin Pamphile to get to QB Jameis Winston for a shared 8-yard sack with LB Clay Matthews to force a Tampa Bay punt.

11 Trevor Davis, WR, 2nd Year, California

- Played in 11 games as a rookie in 2016, seeing time on offense and special teams. Had three catches for 24 yards (8.0 avg.) and a TD, nine punt returns for 115 yards (12.8 avg.), and three kickoff returns for 64 vards (21.3 avg.).
- Caught three passes for 24 yards (8.0 avg.) and a TD and posted a 55-yard punt return last season at Atlanta in Week 8, the longest punt return by a Packer since DB Micah Hyde's 55-yarder for a TD vs. Detroit on Dec. 28, 2014.
- 2017 SEASON: Has played in all 12 games, serving as the primary returner for both kickoffs and punts...Has returned 15 punts for 136 yards (9.1 avg.) with 15 fair catches and 22 kickoffs for 526 yards (23.9 avg.)... Ranks No. 5 in the NFL in kickoff-return average...Has added three tackles on special teams...Also has two receptions for 14 yards (7.0 avg.) and two carries for 13 yards (6.5 avg.)
- ►Vs. Seattle (Sept. 10): Returned two punts for 0 yards with one fair catch and also saw limited action (six snaps) on offense.
- ►At Atlanta (Sept. 17): Posted a 9-yard catch and had three fair catches as the punt returner.
- ▶Vs. Cincinnati (Sept. 24): Returned five punts for 70 yards (14.0 avg.), including a 33-yard return in the first quarter out to the Green Bay 40
- ►Vs. Chicago (Sept. 28): Had a 5-yard punt return and two fair catches.
- ►At Dallas (Oct. 8): Appeared on one play as the punt returner, but the punt was downed by the Cowboys.
- ►At Minnesota (Oct. 15): Had an 8-yard punt return and returned two kickoffs for 55 yards (27.5 avg.)...Posted a tackle on special teams, bringing down WR Stefon Coley at the Minnesota 16 for just a 19-yard kickoff return in the second quarter.
- ►Vs. New Orleans (Oct. 22): Returned two kickoffs for 52 yards (26.0 avg.).
- ▶Vs. Detroit (Nov. 6): Had a career-high seven kickoff returns for 140 yards (20.0 avg.), the most kickoff returns by a Packer since WR Jordy Nelson had seven vs. Detroit on Oct. 3, 2010...Added a 9-yard run, a 5-yard catch and a tackle on special teams.
- ►At Chicago (Nov. 12): Returned four punts for 42 yards (10.5 avg.) and added two kickoff returns for 51 yards (25.5 avg.), including a season-long 34-yarder out to the Chicago 46 on the opening kickoff of the second half.
- ►Vs. Baltimore (Nov. 19): Posted a 9-yard punt return and returned two kickoffs for 48 yards (24.0 avg.).
- ► At Pittsburgh (Nov. 26): Returned three kickoffs for 59 yards (19.7 avg.) and registered a tackle on special teams.
- ►Vs. Tampa Bay (Dec. 3): Posted a career-high (min. three returns) 30.3-yard average on four kickoff returns, the top mark by a Packer since WR Ty Montgomery's 35.3-yard average on three returns vs. Chicago on Sept. 13, 2015.

91 Quinton Dial, DT, 5th Year, Alabama

- Played in 46 games with 32 starts over four seasons with the San Francisco 49ers (2013-16), recording 175 tackles (108 solo), 4.5 sacks and four passes defensed.
- After appearing mostly in a reserve role in his first two seasons in the league, started 26 of 29 games played in 2015-16.
- **2017 SEASON:** Has played in nine games with two starts and has posted 29 tackles (14 solo), including a tackle for a loss, two QB pressures and a pass defensed.
- ▶Vs. Seattle (Sept. 10): Inactive (healthy scratch).
- ►At Atlanta (Sept. 17): Made his Green Bay debut, appearing on 33 snaps and posting three tackles (all solo) and a QB pressure...Saw

- increased time with DT Mike Daniels (hamstring) exiting the game on the first series...Early in the second quarter, shed a block from G Wes Schweitzer on his way to bringing down RB Tevin Coleman for a 2-yard loss
- ▶Vs. Cincinnati (Sept. 24): Appeared on 18 plays on defense and posted three tackles (one solo)...Also saw 10 snaps on special teams.
- ▶Vs. Chicago (Sept. 28): Made his first start in a Green Bay uniform, opening at DT in place of Daniels (hip), and played 33 snaps...Registered a season-high five tackles (four solo) and a pass defensed, getting a hand on a QB Mike Glennon pass early in the third quarter.
- ►At Dallas (Oct. 8): Played 27 snaps on defense and recorded an assisted tackle.
- ► At Minnesota (Oct. 15): Appeared on 21 plays on defense and posted three tackles (all assisted) and a QB pressure.
- ►Vs. New Orleans (Oct. 22): Played 31 snaps on defense and registered three tackles (two solo).
- ▶Vs. Detroit (Nov. 6): Inactive (chest).
- ►At Chicago (Nov. 12): Inactive (chest).
- ▶Vs. Baltimore (Nov. 19): Played 24 snaps and recorded four tackles (two solo)...Part of a run defense that limited the Ravens to just 58 rushing yards on 26 carries (2.2 avg.).
- ►At Pittsburgh (Nov. 26): Started in place of an injured Kenny Clark (ankle), appearing on 34 snaps and posting four tackles (one solo).
- ►Vs. Tampa Bay (Dec. 3): Appeared on 26 plays and registered three tackles (one solo).

73 Jahri Evans, G, 12th Year, Bloomsburg

- Has been selected to six Pro Bowls (2009-14) and has been named first-team All-Pro by *The Associated Press* four times (2009-12) during his career. Is tied with Ravens G Marshal Yanda for the most Pro Bowl appearances by an NFL guard since '09.
- Has started all 181 games he has played in since entering the league in 2006, the most games played by an active NFL offensive lineman over that span.
- Helped the Saints finish in the top six in the league in total offense in all 11 of his seasons in New Orleans (2006-16), including six No. 1 rankings (2006, 2008-09, 2011, 2014, 2016).
- Has started all 16 contests in nine of his 11 seasons in the league, missing just seven career games due to injury.
- **2017 SEASON:** Has started all 12 games at RG...Has helped the offense rank No. 3 in red-zone scoring (64.7 percent) and tied for No. 4 in rushing TDs (12)...Part of an offense that has posted four 160-yard rushing games, tied for No. 6 in the NFL.
- ►Vs. Seattle (Sept. 10): Started at RG and played all 82 snaps, helping the offense rack up 26 first downs, the top mark by the Packers in a season opener since 2002 (29 vs. Atlanta), and a 39:13 time of possession, the best mark by Green Bay since Week 7 last season vs. Chicago (39:36)... Helped protect QB Aaron Rodgers as he threw for 311 yards and a TD on 28-of-42 passing.
- ►At Atlanta (Sept. 17): Started at RG and played all 76 snaps, helping to protect Rodgers as he threw for 343 yards and two TDs on 33-of-50 passing.
- ▶Vs. Cincinnati (Sept. 24): Started at RG and played all 70 snaps, helping to block for Rodgers as he posted his franchise-record fifth consecutive 300-yard passing game with 313 yards and three TDs with one INT on 28-of-42 passing for a 102.6 passer rating.
- ►Vs. Chicago (Sept. 28): Started at RG and played all 55 snaps, helping to block for Rodgers as he threw a season-high four TD passes on 18-of-26 passing for 179 yards.
- ▶At Dallas (Oct. 8): Started at RG and played all 60 snaps, helping the offense rack up a season-high 160 rushing yards on 25 carries (6.4 avg.), highlighted by a 125-yard effort from rookie RB Aaron Jones on 19 attempts (6.6 avg.)...It marked just the second time in the past 14 seasons (Week 15 at Chicago in 2016) that the Packers rushed for 160-plus yards on 25 or fewer carries...Also helped protect Rodgers as he threw three TD passes, his third straight game with three-plus TD passes.
- ►At Minnesota (Oct. 15): Started at RG and played all 66 snaps, one of only two offensive linemen to appear on every play (C Corey Linsley).
- ▶Vs. New Orleans (Oct. 22): Started at RG and played all 55 snaps,

helping the offense register a season-high 181 rushing yards and a season-best two rushing TDs on 24 carries (7.5 avg.), highlighted by Jones' season-best 131 yards and a TD on 17 attempts (7.7 avg.).

▶Vs. Detroit (Nov. 6): Started at RG and played all 59 snaps, helping to protect QB Brett Hundley as he completed 26 of 38 passes for 245 yards. ▶At Chicago (Nov. 12): Started at RG and played all 66 snaps, helping the offense rush for 160 yards on 37 carries (4.3 avg.), the most rushing yards allowed by the Bears on the season...Blocked for Hundley as he completed 18 of 25 passes for 212 yards and a TD for a 110.8 passer rating.

►Vs. Baltimore (Nov. 19): Started at RG and played all 67 snaps.

►At Pittsburgh (Nov. 26): Startd at RG and played all 55 snaps, helping to protect Hundley as he posted a career-high 134.3 passer rating by connecting on 17 of 26 passes for 245 yards and three TDs with no INTs.

►Vs. Tampa Bay (Dec. 3): Started at RG and played all 55 snaps, helping the offense register a season-high 199 rushing yards and two TDs on 29 carries (6.9 avg.)...Blocked for rookie RB Jamaal Williams, who registered a career-high 113 yards and a TD on the ground on 21 attempts (5.4 avg.)...Also helped Hundley rush for a career-high 66 yards, the first time in franchise history (since 1933) that the Packers had a 100-yard rusher and a QB rush for 65-plus yards in the same game...Helped clear holes for the Packers to rush for 128 yards on 16 attempts (8.0 avg.) on first down.

25 Marwin Evans, S. 2nd Year, Utah State

- One of five rookie free agents to make Green Bay's Week 1 roster in 2016.
- Joined S Kentrell Brice as the only 2016 rookie free agents to play in all 16 regular-season games and three postseason contests for the Packers.
- Saw time primarily on special teams as a rookie and was tied for No. 2 on the team with nine tackles during the regular season.
- **2017 SEASON:** Has played in all 12 games with one start, seeing time on defense and special teams...Has posted 13 tackles on defense (12 solo) and leads the team with 10 tackles on special teams.
- ►Vs. Seattle (Sept. 10): Played 19 snaps on special teams and recorded a tackle.
- ►At Atlanta (Sept. 17): Appeared on 19 plays on special teams, posting a tackle.
- ▶Vs. Cincinnati (Sept. 24): Started his first career game, opening at SS with S Morgan Burnett starting as the slot corner...Registered a careerhigh five tackles (all solo) on defense and added a tackle on special teams.
- ►Vs. Chicago (Sept. 28): Appeared on eight plays on defense and 18 on special teams...Posted a tackle on special teams for the fourth straight game.
- ►At Dallas (Oct. 8): Played 17 snaps on special teams and three on defense.
- ► At Minnesota (Oct. 15): Appeared on 15 plays on defense and 19 on special teams...Registered a solo tackle on defense.
- ▶Vs. New Orleans (Oct. 22): Played 13 snaps on defense and 16 on special teams...Posted two tackles (one solo) on defense and added a tackle on special teams.
- ►Vs. Detroit (Nov. 6): Appeared on 10 plays on defense and registered two tackles (both solo)...Added a tackle on special teams.
- ▶At Chicago (Nov. 12): Played 21 snaps on defense and 23 on special teams...Early in the second quarter, forced a fumble by RB Benny Cunningham at the Green Bay 2-yard line that went out of bounds in the end zone to give the Packers the ball at their own 20...Added a solo tackle and a pass defensed and led the team with a career-high three tackles on special teams.
- ►Vs. Baltimore (Nov. 19): Appeared on 15 plays on defense and 23 on special teams...Registered two tackles on defense (both solo) and a tackle on special teams.
- ►At Pittsburgh (Nov. 26): Played 23 snaps on special teams and one on defense.
- ►Vs. Tampa Bay (Dec. 3): Appeared on 23 plays on special teams, tied for the most on the team.

51 Kyler Fackrell, LB, 2nd Year, Utah State

- Played in 13 games as a rookie, seeing time on defense and special teams. Was tied for No. 2 on the team with nine tackles on special teams.
- Recorded nine tackles (all solo), two sacks, a forced fumble, six QB pres-

- sures, a QB hit and a pass defensed in the 2016 regular season.
- Posted sacks in back-to-back games in 2016, vs. Detroit and vs. the N.Y. Giants
- **2017 SEASON:** Has played in all 12 games with one start, seeing time on defense and special teams...Has posted 24 tackles (16 solo), four tackles for a loss, a sack, a fumble recovery, seven QB hits and 15 QB pressures (No. 2 on the team)...Has added two tackles on special teams.
- ►Vs. Seattle (Sept. 10): Played 12 snaps on defense and 21 on special teams...Registered a QB pressure, a QB hit and the first fumble recovery of his career...On third down on Seattle's opening series of the second half, fought off a block from G Mark Glowinski to recover a QB Russell Wilson fumble after DT Mike Daniels stripped Wilson on the sack...The recovery at the Seattle 6 set up RB Ty Montgomery's TD run on the next play, giving the Packers a 7-3 lead they would never relinquish.
- ►At Atlanta (Sept. 17): Played a team-high 28 snaps on special teams and 19 on defense...Registered an assisted tackle, a QB hit and a pressure. ►Vs. Cincinnati (Sept. 24): Appeared on 41 plays on defense and posted two assisted tackles, a team-high five QB pressures and two QB hits...Also played a team-high 29 snaps on special teams.
- ►Vs. Chicago (Sept. 28): Played 24 snaps on defense and registered a solo tackle.
- ►At Dallas (Oct. 8): Appeared on 25 plays on defense and 22 on special teams...Posted a QB pressure.
- ►At Minnesota (Oct. 15): Played 31 snaps on defense and a team-high 24 on special teams...Early in the fourth quarter, fought off a block from T Mike Remmers to tackle RB Jerick McKinnon for a 2-yard loss...Added a QB pressure.
- ▶Vs. New Orleans (Oct. 22): Posted three tackles (two solo) on 26 snaps of action on defense...Also appeared on a team-high 21 plays on special teams.
- ▶Vs. Detroit (Nov. 6): Played 27 snaps on defense and a team-high 18 on special teams...Registered two tackles (both solo), a QB pressure and a QB hit...Late in the fourth quarter, deflected a QB Matthew Stafford pass at the line, one that was caught by T Brian Mihalik before he was brought down by LB Chris Odom for a 4-yard loss.
- ►At Chicago (Nov. 12): Appeared on 18 plays on defense and 20 on special teams...Registered two tackles (one solo) and a QB pressure on defense and a season-high two tackles on special teams.
- ▶Vs. Baltimore (Nov. 19): Played 34 snaps on defense and 23 on special teams...Recorded a career-high seven tackles (five solo) on defense, including a sack and two additional tackles for a loss...Early in the second quarter, stopped RB Danny Woodhead for just a 1-yard gain on a screen pass on third-and-16 to force a Baltimore punt...Later in the second quarter, beat RT Austin Howard with an inside move and sacked QB Joe Flacco for an 8-yard loss...Brought down RB Alex Collins for a 3-yard loss on a fourth-quarter run.
- ►At Pittsburgh (Nov. 26): Made his first career start, opening up at ROLB in place of an injured Clay Matthews (groin), and registered two tackles (both solo) and three QB pressures...Early in the second quarter, tackled QB Ben Roethlisberger for just a 3-yard gain on a scramble up the middle on third-and-5 to force a Pittsburgh punt.
- ►Vs. Tampa Bay (Dec. 3): Played 31 snaps on defense and recorded three tackles (two solo), a QB pressure and two QB hits...Also appeared on 23 plays on special teams, tied for the most on the team.

61 Brett Goode, LS, 10th Year, Arkansas

- Has appeared in 148 regular-season games and 14 playoff contests since joining the club in 2008, having recorded 12 coverage tackles and a fumble recovery in his nine seasons, including a career-best five tackles in 2010.
- Has snapped for all seven of the longest field goals in franchise history (all by K Mason Crosby).
- **2017 SEASON:** Has played in six games, handling snapping duties for all punts and placements in Weeks 1-3 and Weeks 11-13...Was placed on injured reserve (hamstring) on Sept. 25 and then was released by the Packers from IR the next day...Re-signed with the team on Nov. 14.
- ►Vs. Seattle (Sept. 10): Snapped for Crosby's one FG and two extra points and P Justin Vogel's five punts.
- ►At Atlanta (Sept. 17): Snapped for Crosby's one FG and two extra

points and Vogel's three punts.

- ►Vs. Cincinnati (Sept. 24): Snapped for Crosby's two field goals, including his 27-yard game-winning kick in OT, and Vogel's five punts (44.2-yard net average).
- ▶Vs. Baltimore (Nov. 19): Snapped for Vogel's five punts.
- ►At Pittsburgh (Nov. 26): Handled snapping duties for all punts and placements.
- ►Vs. Tampa Bay (Dec. 3): Snapped for Crosby's two field goals and two extra points and Vogel's four punts.

28 Josh Hawkins, CB, 2nd Year, East Carolina

- Was one of four 2016 undrafted free agents to play 10-plus games for the Packers as rookies.
- Saw action in 11 games in 2016, posting a pass defensed on defense and four tackles on special teams.
- Appeared in all three postseason games and recorded a tackle on special teams.
- **2017 SEASON:** Has played in 11 games with one start, seeing action on defense and special teams...Has registered 26 tackles (22 solo), a forced fumble and six passes defensed.
- ▶Vs. Seattle (Sept. 10): Inactive (healthy scratch).
- ► At Atlanta (Sept. 17): Appeared on four plays on special teams and one on defense.
- ►Vs. Cincinnati (Sept. 24): Played nine snaps on defense and 13 on special teams.
- ▶Vs. Chicago (Sept. 28): Appeared on a career-high 40 plays on defense, recording seven tackles (five solo) and a career-best three passes defensed...Broke up two passes on Chicago's opening drive of the second half, the first one a short pass from QB Mike Glennon to WR Markus Wheaton and the second a pass down the seam to WR Deonte Thompson on third down that forced the Bears to settle for a FG attempt that missed wide right by K Connor Barth...His third PD of the night came midway through the fourth quarter when he made a leaping breakup of a pass from Glennon intended for Thompson in the end zone.
- ►At Dallas (Oct. 8): Played 25 snaps on defense and nine on special teams...Got in front of WR Dez Bryant in the third quarter to break up a pass from QB Dak Prescott...Added two solo tackles.
- ►At Minnesota (Oct. 15): Made his first NFL start, opening the game at RCB with starting CBs Davon House (quadricep) and Kevin King (concussion) both sidelined...Led the secondary with a career-high nine tackles (eight solo) and added his first career forced fumble...Forced a fumble by WR Adam Thielen early in the third quarter after a short catch, a fumble that went out of bounds at the Minnesota 35.
- ►Vs. New Orleans (Oct. 22): Appeared on 17 plays on defense and three on special teams.
- ▶Vs. Detroit (Nov. 6): Played two snaps on defense and one on special teams...Posted a solo tackle on defense.
- ►At Chicago (Nov. 12): Appeared on four plays on defense and eight on special teams.
- ►Vs. Baltimore (Nov. 19): Played 28 snaps on defense and 13 on special teams.
- ► At Pittsburgh (Nov. 26): Appeared on 36 plays on defense, recording four tackles (three solo), and 11 plays on special teams.
- ►Vs. Tampa Bay (Dec. 3): Played 14 snaps on defense and 10 on special teams...Led the team with two passes defensed and added three tackles (all solo)...Early in the second quarter, broke up a QB Jameis Winston pass intended for WR Mike Evans, nearly intercepting the third-down pass to force a Tampa Bay punt...Early in the fourth quarter, got a hand in to break up Winston's pass intended for WR Chris Godwin in the end zone on second-and-goal from the 3.

31 Davon House, CB, 7th Year, New Mexico State

- Spent the 2015-16 seasons with the Jacksonville Jaguars, starting 19 of 32 games played. In his first season in Jacksonville, set a franchise singleseason record with 23 passes defensed, ranking No. 3 in the NFL.
- In 2015, set career highs in starts (15), tackles (60), solo tackles (49), passes defensed (23) and interceptions (four).
- Despite missing three regular-season games with a shoulder injury in 2014, his 11 passes defensed tied for No. 4 on the Packers.

- After seeing action in two games as a rookie (2011), appeared in 25 games for Green Bay between 2012-13, starting five games in each season. **2017 SEASON:** Has started all nine games he has appeared in (eight at LCB, one at RCB) and has registered 45 tackles (38 solo), three tackles for a loss, a sack, an interception and seven passes defensed.
- ▶Vs. Seattle (Sept. 10): Started at LCB and played all 49 snaps, finishing with two tackles (one solo) and a tackle for a loss...On Seattle's first possession, fought off a block from TE Jimmy Graham to come up and tackle WR Doug Baldwin for a 3-yard loss on a lateral...Helped limit QB Russell Wilson to a 69.7 passer rating as he completed just 14 of 27 passes for 158 yards with no TDs.
- ►At Atlanta (Sept. 17): Started at LCB and played 49 of 58 snaps, departing the game in the fourth quarter due to a quadricep injury...Posted three tackles (all solo).
- ▶Vs. Cincinnati (Sept. 24): Inactive (quadricep).
- ▶Vs. Chicago (Sept. 28): Inactive (quadricep).
- ►At Dallas (Oct. 8): Started at LCB and appeared on 58 of 74 plays, finishing with four tackles (two solo) and a pass defensed.
- ►At Minnesota (Oct. 15): Inactive (quadricep).
- ▶Vs. New Orleans (Oct. 22): Started at LCB, appearing on 67 of 76 plays, and posted eight tackles (seven solo), an interception and a season-best two passes defensed...Late in the first quarter, covered WR Michael Thomas down the sideline and picked off QB Drew Brees' pass intended for Thomas at the Green Bay 6...Early in the fourth quarter, got his right hand in to break up a Brees pass intended for WR Tommylee Lewis on third down to force the Saints to settle for a field goal.
- ►Vs. Detroit (Nov. 6): Started at LCB and played all 68 snaps, one of four Green Bay players on defense to do so...Finished with a career-high nine tackles (all solo), including two tackles for a loss...Late in the fourth quarter, came up to bring down RB Dwayne Washington for a 6-yard loss on a toss to the right.
- ►At Chicago (Nov. 12): Started at RCB and played all 60 snaps, matching his career high with a team-high nine tackles (eight solo)...Posted his first sack since 2013 when he came through untouched on a blitz early in the third quarter to sack QB Mitchell Trubisky for an 8-yard loss on third down and force a Chicago punt...Added a pass defensed.
- ►Vs. Baltimore (Nov. 19): Started at LCB and played 58 of 59 snaps, recording three tackles (two solo).
- ►At Pittsburgh (Nov. 26): Started at LCB and played 68 of 74 snaps, finishing with two tackles (both solo) and two passes defensed...On Pittsburgh's opening drive, broke up a pass from QB Ben Roethlisberger intended for WR Justin Hunter.
- ▶Vs. Tampa Bay (Dec. 3): Started at LCB and appeared on 74 of 76 plays, recording five tackles (four solo) and a pass defensed...On the Buccaneers' opening series, broke up a pass over the middle intended for WR Mike Evans...Part of a secondary that limited Evans and WR DeSean Jackson to a combined four receptions for 57 yards.

7 Brett Hundley, QB, 3rd Year, UCLA

- Played in four regular-season games last season, completing 2 of 10 passes for 17 yards, and served as the No. 2 QB for the other 12 contests.
 Also saw action in one playoff game.
- Served as the No. 3 QB behind Aaron Rodgers and Scott Tolzien as a rookie in 2015 and was inactive for all 16 regular-season games and both playoff contests.
- Ranked No. 2 in the NFL with 630 passing yards in the 2015 preseason, completing 45 of 65 passes (69.2 percent) for seven TDs with one INT for a 129.6 passer rating (No. 3 in the NFL).
- **2017 SEASON:** Has appeared in eight games with six starts and has completed 126 of 206 passes (61.2 percent) for 1,269 yards and five TDs with eight INTs for a 70.6 passer rating...Has rushed for 176 yards and two TDs on 21 attempts (8.4 avg.)...Among QBs with 20-plus rushing attempts, ranks No. 1 in the league in yards per carry.
- ▶Vs. Chicago (Sept. 28): Saw his first action of the season, taking over for QB Aaron Rodgers with just over six minutes remaining and the Packers holding a 35-14 lead...Played three snaps and completed one pass to TE Lance Kendricks for no gain.
- ▶At Minnesota (Oct. 15): Saw the most significant action of his career

to that point, coming in for an injured Rodgers (collarbone) on Green Bay's second series...Took 58 of 66 snaps, throwing for 157 yards and a TD with three INTs on 18-of-33 passing (54.5 percent)...Threw his first career TD pass, finding WR Davante Adams for a 14-yard TD on third down early in the second quarter...Stepped up in the pocket to avoid pressure and found a wide-open Adams near the Minnesota 5 before he took it in for the score...Late in the first half, connected with WR Jordy Nelson on a back-shoulder throw for 26 yards on third-and-6 to the Minnesota 8, setting up a Mason Crosby FG...Late in the fourth quarter, avoided pressure as he rolled to his left, finding Adams down the sideline for a 19-yard gain.

- ▶Vs. New Orleans (Oct. 22): Made his first NFL start, taking over for an injured Rodgers, and completed 12 of 25 passes (48.0 percent) for 87 yards with an INT for a 39.9 rating...Rushed for 44 yards and a TD on three carries (14.7 avg)...Midway through the second quarter, scrambled down the left sideline for a 14-yard TD, the first TD run of his career, breaking a tackle attempt by CB Ken Crawley near the pylon...Later in the second quarter, eluded pressure and took off for a 22-yard run down the middle of the field...Posted the highest rushing average by a Green Bay quarterback (min. three att.) since Bart Starr rushed for 48 yards on three carries (16.0 avg.) at Chicago on Oct. 31, 1965.
- ▶Vs. Detroit (Nov. 6): Started for the second straight game and threw for 245 yards on 26-of-38 passing (68.4 percent) for an 86.0 rating, all career highs...Completed passes to 10 different receivers on the evening and threw for a career-best 13 first downs...Posted a career-long 46-yard completion early in the fourth quarter, finding WR Randall Cobb over the middle as he took it down the sideline to the Detroit 21...The pass helped set up Hundley's 1-yard TD run four plays later as he became the first QB in team history to register a rushing TD in both of his first two career starts with the Packers...Finished with 22 yards rushing on four attempts (5.5 avg.).
- ▶At Chicago (Nov. 12): Posted a career-high 110.8 passer rating as he completed 18 of 25 passes (72.0 percent) for 212 yards and a TD with no INTs...Averaged 8.48 yards per attempt, the best mark of his career (min. 15 att.)...Completed passes to nine different receivers...Registered a perfect 158.3 rating in the fourth quarter as he connected on five of six passes for 89 yards and a TD...On Green Bay's opening drive of the game, found Cobb on a slant for a 38-yard pickup to the Chicago 49...With Green Bay leading 16-13 midway through the fourth quarter, led the offense on an eight-play, 75-yard drive that was capped off with his 19-yard TD pass to Adams...Two plays before the TD pass, scrambled to his left for a 17-yard gain to the Chicago 20 on third-and-2...On the score to Adams, rolled to his right and then found Adams on a back-shoulder throw in the front of the end zone near the pylon for the TD...After Chicago kicked a FG to make it a one-score game, connected with Adams again, this time on a third-and-10 on a perfectly thrown deep pass down the sideline that Adams hauled in with one hand for a 42-yard gain to the Chicago 23 with just over two minutes remaining in the game.
- ►Vs. Baltimore (Nov. 19): Threw for 239 yards on 21-of-36 passing (58.3 percent) with three INTs for a 43.6 rating...Rushed for 19 yards on three carries (6.3 avg.).
- ▶At Pittsburgh (Nov. 26): Registered a career-high 134.3 passer rating, connecting on 17 of 26 passes (65.4 percent) for 245 yards and a career-best three TDs with no INTs...Threw TD passes of 39, 54 and 55 yards to become the first QB in the league to have three TD passes of 35-plus yards in a game this season...Became the first Packer to accomplish that feat since Rodgers did so vs. Chicago on Nov. 9, 2014, and became the first Green Bay QB to have two TD passes of 50-plus vards since Rodgers in that same Chicago game...Posted a career-best four completions of 25-plus yards...Registered a perfect 158.3 passer rating on third down, completing 6 of 7 passes for 120 yards and two TDs... Threw TD passes on the first two drives, finding a wide-open Cobb down the left sideline for a 39-yard TD on the first series and then connecting with RB Jamaal Williams on a screen pass for a 54-yard TD late in the first guarter...Connected with Adams for his third TD pass of the evening on the opening drive of the second half with a 55-yard scoring strike down the right sideline.
- ▶Vs. Tampa Bay (Dec. 3): Posted a career-high 66 rushing yards on seven attempts (9.4 avg.), the most by a Green Bay QB since Don

Majkowski rushed for 88 yards on eight carries at Detroit on Sept. 30, 1990...Completed 13 of 22 passes for 84 yards with one INT for a 48.3 passer rating...Picked up 14 yards on a read-option run on Green Bay's game-tying drive late in the fourth quarter and posted an 18-yard run in overtime to the Tampa Bay 41 on the game-winning drive...Became just the fifth NFL QB this season to rush for 65-plus yards in a game (Cam Newton, Russell Wilson, Alex Smith, DeShaun Watson).

83 Jeff Janis, WR, 4th Year, Saginaw Valley State

- Played in all 16 games for the second straight season in 2016 and was one of only two players on the team (FB Aaron Ripkowski) to register both a rushing TD and a receiving TD.
- Posted a career-high 11 receptions for a career-best 93 yards (8.5 avg.) and a TD in '16.
- Recorded 20 tackles on special teams over the past two seasons, including a career-high 15 stops in 2015.
- Has registered a 26.3-yard average on 20 career kickoff returns, the fifthbest mark by a Packer with 20-plus returns.
- **2017 SEASON:** Has played in all 11 games, seeing time primarily on special teams...Has returned two kickoffs for 28 yards (14.0 avg.)...Has posted five tackles on special teams (No. 2 on the team).
- ►Vs. Seattle (Sept. 10): Played 19 snaps on special teams and three on offense...Served as the kickoff returner, but did not have any returns... Posted a tackle on special teams.
- ►At Atlanta (Sept. 17): Appeared on 19 plays on special teams and one on offense.
- ▶Vs. Cincinnati (Sept. 24): Posted a tackle on special teams.
- ►Vs. Chicago (Sept. 28): Served as the kickoff returner and played one snap on offense.
- ►At Dallas (Oct. 8): Posted his first kickoff return of the season, a 17-yarder in the fourth quarter...Early in the fourth quarter, tackled WR Ryan Switzer for a 1-yard loss at the Dallas 12 on Justin Vogel's 59-yard punt.
- ▶At Minnesota (Oct. 15): Had one kickoff return for 11 yards.
- ►Vs. New Orleans (Oct. 22): Appeared on 10 plays on special teams and recorded a tackle.
- ▶Vs. Detroit (Nov. 6): Played five snaps on special teams.
- ►At Chicago (Nov. 12): Appeared on one play on offense and 15 on special teams.
- ▶Vs. Baltimore (Nov. 19): Played nine snaps on special teams.
- ►At Pittsburgh (Nov. 26): Appeared on 13 plays on special teams.
- ▶Vs. Tampa Bay (Dec. 3): Played 14 snaps on special teams and registered a tackle...Also played one snap on offense.

74 Ulrick John, T, 4th Year, Georgia State

- Started three games at RT for the Arizona Cardinals in 2016 before suffering a season-ending shoulder injury. Was on Arizona's practice squad for the first three games this season before signing with Green Bay.
- Entered the league as a seventh-round draft choice (232nd overall) with the Indianapolis Colts in 2014. Was on injured reserve with the Colts as a rookie in 2014 and spent time on their practice squad in 2015 before signing with Miami in November, appearing in two games for the Dolphins that season.

2017 SEASON: Has played in four games...Dressed, but did not play, in three others and was inactive for one contest...Was signed to Green Bay's 53-man roster from Arizona's practice squad on Sept. 26.

- ▶Vs. Chicago (Sept. 28): Dressed, but did not play.
- ►At Dallas (Oct. 8): Dressed, but did not see any action.
- ►At Minnesota (Oct. 15): Played the final 32 snaps of the game at RT, taking over for an injured Bryan Bulaga (concussion) after Justin McCray moved over to LT for an injured David Bakhtiari (hamstring) in the fourth quarter.
- ▶Vs. New Orleans (Oct. 22): Dressed, but did not play.
- ▶Vs. Detroit (Nov. 6): Inactive (healthy scratch).
- ▶At Chicago (Nov. 12): Played six snaps on special teams.
- ▶Vs. Baltimore (Nov. 19): Dressed, but did not play.
- ►At Pittsburgh (Nov. 26): Appeared on three plays on offense as an extra lineman and played five snaps on special teams.

►Vs. Tampa Bay (Dec. 3): Played two snaps on offense as an extra lineman and also appeared on two plays on special teams.

33 Aaron Jones, RB, Rookie, Texas-El Paso

- Finished his career at UTEP ranked No. 1 in rushing yards (4,114) and 100-yard rushing games (17), No. 2 in rushing touchdowns (33) and all-purpose yards (4,760), and No. 3 in rushing attempts (658) and points (240).
- Ranked No. 4 in the country with 1,773 rushing yards in 2016, a total that also set the single-season school record at Texas-El Paso, and ranked No. 3 in the nation in rushing yards per game (147.8).
- Averaged 7.7 yards on 229 carries last season, the best mark in the country among players with 150-plus rushing attempts in 2016.
- **2017 SEASON:** Has played in nine games with four starts...Has posted a team-high 390 rushing yards and four TDs on 71 carries (5.5 avg.)... Among RBs with 70-plus rushing attempts, ranks No. 2 in the NFL in rushing average behind only Saints RB Alvin Kamara (7.1 avg.)...Has registered two 125-yard rushing games, tied for the most in franchise history by a Green Bay rookie (John Brockington, 1971; Eddie Lacy, 2013)...Is tied for No. 3 in the NFL this season in 125-yard rushing games...Has added eight receptions for 16 yards (2.0 avg.) and a tackle on special teams.
- ▶Vs. Seattle (Sept. 10): Inactive (healthy scratch).
- ►At Atlanta (Sept. 17): Made his NFL debut, appearing on eight plays on special teams.
- ▶Vs. Cincinnati (Sept. 24): Played 12 snaps on special teams.
- ▶Vs. Chicago (Sept. 28): Saw the most significant action of his career with injuries to RBs Ty Montgomery and Jamaal Williams, appearing on 30 plays and rushing for 49 yards and a TD on 13 carries (3.8 avg.)... Following a 58-yard completion from QB Aaron Rodgers to WR Jordy Nelson in the second quarter, took a handoff from Rodgers and scored on a 2-yard run up the middle, his first touchdown in the NFL...Also posted a tackle on special teams.
- ▶At Dallas (Oct. 8): With Montgomery (ribs) sidelined, made his first NFL start and rushed for 125 yards and a TD on 19 carries (6.6 avg.)... Became the first Green Bay rookie to record a 100-yard rushing game in his first career start since Samkon Gado (103 yards at Atlanta, Nov. 13, 2005)...Posted a career-high five carries of 10-plus yards and rushed for a career-best seven first downs...Late in the first half, made a diving reception near the sideline for a 9-yard gain to the Dallas 7 before taking it up the middle on the next play for a 7-yard TD run, his second straight game with a TD...Midway through the third quarter, had a career-long 22-yard run, first going left before cutting it back to the right as he took it down the middle of the field...On the Packers' game-winning drive, had a key 15-yard run to the Dallas 32, getting out of bounds to stop the clock with 39 seconds remaining.
- ►At Minnesota (Oct. 15): Led the team with 41 rushing yards on 13 attempts (3.2 avg.) in 43 snaps of action...Added a 1-yard reception.
- ▶Vs. New Orleans (Oct. 22): Started for the second time on the season and led the team with a career-high 131 rushing yards and a TD on 17 carries (7.7 avg.), his second 100-yard rushing effort in three games...His 17 carries were the fewest by a Green Bay rookie with 125-plus rushing yards in a game...Posted the longest run by a Packer this season with his 46-yard TD run on the opening drive of the game, the longest rushing TD for Green Bay since RB James Starks' 65-yard TD run vs. San Diego on Oct. 18, 2015...Racked up 70 rushing yards on four attempts (17.5 avg.) on Green Bay's first series, going up the middle untouched on the 46-yard score...Late in the third quarter, bounced a run out to the right and took it down the sideline for a 22-yard pickup.
- ►Vs. Detroit (Nov. 6): Started and played 20 snaps, finishing with 12 yards rushing on five attempts (2.4 avg.) and two receptions for -1 yards. ►At Chicago (Nov. 12): Started for the third straight game, but was limited to just three carries for 12 yards (4.0 avg.) before sustaining a knee injury on the opening drive that would sideline him for the remainder of the game.
- ▶Vs. Baltimore (Nov. 19): Inactive (knee).
- ► At Pittsburgh (Nov. 26): Inactive (knee).
- ►Vs. Tampa Bay (Dec. 3): Made his return after missing two games due to a knee injury and posted a game-winning 20-yard TD run on the

eighth offensive play of overtime, his lone carry of the game...Took the handoff from QB Brett Hundley and initially ran up the middle before bouncing it out to the left and outrunning a host of Tampa Bay defenders for the TD...It marked Green Bay's first walkoff win in OT on a TD run since RB James Hargrove scored from 7 yards out in a 16-10 overtime win vs. Phiadelphia on Oct. 18, 1987 (replacement game).

27 Josh Jones, S, Rookie, North Carolina State

- Started 32 of 38 games played in three seasons at North Carolina State, finishing each season in the top five on the team in tackles (No. 5 in 2014, No. 3 in 2015 and No. 1 in 2016).
- Named honorable mention All-ACC as a junior after ranking No. 9 in the ACC with a career-best 109 tackles (62 solo). Was the first Wolfpack player since 2013 to eclipse the 100-tackle mark.
- As a redshirt freshman in 2014, recorded a career-best four interceptions that he returned for a career-high 37 yards. Ranked No. 2 in the ACC in interceptions among all players and No. 4 nationally among freshmen.
- **2017 SEASON:** Has played in all 12 games with four starts (three at SS, one at inside LB) and has posted 57 tackles (52 solo), five tackles for a loss, two sacks, three QB pressures, two QB hits and two passes defensed...Ranks No. 4 on the team in tackles...Also has registered four tackles on special teams (tied for No. 3 on the team).
- ►Vs. Seattle (Sept. 10): Played 21 snaps on special teams, tied with LB Kyler Fackrell for the most on the team, and posted a tackle.
- ▶At Atlanta (Sept. 17): Saw the first action of his career on defense, appearing on 29 plays with S Kentrell Brice departing late in the second quarter due to a groin injury...Brought down RB Devonta Freeman for a 1-yard loss on a fourth-quarter run...Also played 25 snaps on special teams and registered a tackle.
- ▶Vs. Cincinnati (Sept. 24): Made his first NFL start, opening at inside LB, and posted a career-high 11 tackles (10 solo), three tackles for a loss and two sacks...Became the first rookie defensive back in team history to record two sacks in a game...Midway through the first quarter, came unblocked off the left side to sack QB Andy Dalton for a 6-yard loss on third down to force a Cincinnati punt...In the second quarter, came up from his inside-LB spot to bring down RB Joe Mixon for a 1-yard loss on a run... Late in the third quarter, came off the right side and blew by TE Tyler Kroft to get to Dalton again on third down for an 8-yard sack, forcing the Bengals to settle for a FG attempt by K Randy Bullock that went wide right...On the opening drive of overtime, immediately brought down Kroft after he made a catch in the flat, stopping him for just a 1-yard gain on third-and-6 to force a Cincinnati punt.
- ▶Vs. Chicago (Sept. 28): Appeared on 51 of 65 defensive plays and posted five tackles (all solo).
- ►At Dallas (Oct. 8): Played 38 snaps on defense and registered three tackles (all solo).
- ►At Minnesota (Oct. 15): Appeared on 30 plays on defense and 19 on special teams...Posted a solo tackle, two QB pressures, two QB hits and a pass defensed...On the final play of the first half, broke up a Hail Mary pass in the end zone thrown by QB Case Keenum.
- ►Vs. New Orleans (Oct. 22): Played 52 snaps on defense, posting four tackles (all solo), and 20 snaps on special teams.
- ▶Vs. Detroit (Nov. 6): Started at SS with Morgan Burnett opening the game at inside LB...Played all 68 snaps and registered eight tackles (all solo), including a tackle for a loss...Early in the second quarter, brought down RB Theo Riddick for a 4-yard loss on a run.
- ►At Chicago (Nov. 12): Started at SS in place of an injured Burnett (groin), appearing on all 60 snaps and posting five tackles (all solo) and a QB pressure.
- ►Vs. Baltimore (Nov. 19): Started for Burnett at SS for the third straight game and played all 59 snaps...Led the secondary with eight-tackles (all solo).
- ►At Pittsburgh (Nov. 26): Played 26 snaps on defense and posted four tackles (three solo)...Led the team with a career-high two tackles on special teams.
- ▶Vs. Tampa Bay (Dec. 3): Appeared on 60 snaps and registered five tackles (three solo)...Part of a secondary that limited WRs Mike Evans and DeSean Jackson to a combined four receptions for 57 yards.

84 Lance Kendricks, TE, 7th Year, Wisconsin

- Started a career-high 16 games for the Los Angeles Rams in 2016 and posted a career-best 50 receptions for 499 yards (10.0 avg.) and two TDs, becoming just the fifth tight end in franchise history to register 50-plus catches in a season.
- Registered a career-high seven catches in back-to-back games last season (Weeks 7, 9), the first tight end in Rams history to record seven-plus receptions in consecutive games.
- Posted 17 TD catches during his six seasons with the Rams, the second most by a TE in franchise history behind only Damone Johnson (18, 1986-92).
- Has played in 105 of a possible 108 games during his career, appearing in all 16 contests three times and in 15 games each of the other three seasons.
- **2017 SEASON:** Has played in all 12 games with five starts and has 10 receptions for 140 yards (14.0 avg.) and a TD...Has added three tackles on special teams, which is tied for No. 3 on the team.
- ►Vs. Seattle (Sept. 10): Appeared on 21 plays and caught two passes for 18 yards (9.0 avg.).
- ►At Atlanta (Sept. 17): Played 13 snaps on offense and seven on special teams.
- ▶Vs. Cincinnati (Sept. 24): Got his first start in a Green Bay uniform, opening the game as the Packers started two tight ends...Caught two passes for 52 yards (26.0 avg.) and a TD...On Green Bay's opening drive of the game, drew a 33-yard pass-interference penalty on CB Adam Jones that gave the Packers the ball at Cincinnati's 27...Capped the drive off with a 1-yard TD catch from QB Aaron Rodgers, his first TD as a Packer, freeing himself from DT Ryan Glasgow to make a wide-open catch in the end zone...On Green Bay's opening play of the second half, came back to make a catch from Rodgers at the Green Bay 43, spinning away from a tackle attempt by CB Dre Kirkpatrick and taking it down the middle of the field for a 51-yard gain to the Cincinnati 24, the second-longest catch of his career.
- ►Vs. Chicago (Sept. 28): Appeared on 18 plays and had one catch for no gain...Added a tackle on special teams, bringing down RB Tarik Cohen for a 2-yard loss on a second-quarter punt return.
- ►At Dallas (Oct. 8): Played 18 snaps on offense and had a 24-yard reception...On Green Bay's opening drive, found an opening down the seam to make a 24-yard grab to the Dallas 12, helping to set up Rodgers' 10-yard TD pass to WR Davante Adams two plays later.
- ► At Minnesota (Oct. 15): Appeared on six plays on offense and 12 on special teams...Brought down CB Marcus Sherels for a 5-yard loss at the Minnesota 18 on a second-quarter punt return.
- ▶Vs. New Orleans (Oct. 22): Played 14 snaps on offense and 11 on special teams in his 100th career regular-season game...Posted a tackle on special teams.
- ►Vs. Detroit (Nov. 6): Started and played 29 snaps, posting two receptions for 32 yards (16.0 avg.)...Made a 21-yard grab down the middle of the field late in the fourth quarter.
- ►At Chicago (Nov. 12): Started and played a season-high 46 snaps, posting a 9-yard reception to convert a third-and-5 in the third quarter... Helped block for an offense that racked up 160 yards rushing on 37 attempts (4.3 avg.).
- ►Vs. Baltimore (Nov. 19): Started and appeared on 38 plays, posting a 5-yard reception.
- ►At Pittsburgh (Nov. 26): Started and played 29 snaps.
- ►Vs. Tampa Bay (Dec. 3): Appeared on 30 plays and had an 11-yard reception.

40 Joe Kerridge, FB, 2nd Year, Michigan

- Played in eight games for the Packers as a rookie in 2016 and registered two tackles on special teams. Also played in one postseason contest.
- Spent the first five weeks on Green Bay's practice squad last season before being signed to the active roster on Nov. 5.
- Entered the NFL as an undrafted free agent with the Washington Redskins in May 2016 and had a brief stint on Washington's practice squad early last season.
- **2017 SEASON:** Has played in three games and has one catch for 3 yards...Was signed to the active roster from the practice squad on Nov.

- 18...Was signed to Green Bay's practice squad on Oct. 30...Was placed on injured reserve by the Packers on Sept. 2 and then released from IR on Sept. 8.
- ▶Vs. Seattle (Sept. 10): Appeared on one play on special teams.
- ►At Atlanta (Sept. 17): Inactive due to a hamstring injury he sustained in Week 1 vs. Seattle.
- ▶Vs. Baltimore (Nov. 19): Played three snaps on ofense late in the first quarter and posted the first reception of his NFL career, a 3-yard catch from QB Brett Hundley.
- ► At Pittsburgh (Nov. 26): Appeared on eight plays on special teams. ► Vs. Tampa Bay (Dec. 3): Played seven snaps on special teams.

20 Kevin King, CB, Rookie, Washington

- Started all 14 games at cornerback as a senior in 2016, earning honorable mention All-Pacific-12 recognition as he helped the Huskies to their first conference title since 2000 and their first College Football Playoff berth.
- Led the team with a career-high 15 passes defensed in 2016, contributing to a defense that ranked No. 2 in the Pac-12 and No. 22 in the country in passing yards allowed per game (192.6).
- Earned honorable mention All-Pac-12 recognition as a junior in 2015, a season that saw him rank No. 2 on the team with a career-high three interceptions.
- **2017 SEASON:** Has appeared in nine games with five starts and has registered 31 tackles (23 solo), a tackle for a loss and eight passes defensed... Has posted a tackle on special teams.
- ▶Vs. Seattle (Sept. 10): Appeared on six plays on defense and six on special teams...Recorded an assisted tackle and a pass defensed in his NFL debut.
- ▶At Atlanta (Sept. 17): Saw his most significant action as a pro, appearing on 46 of 58 snaps on defense and recording three tackles (two solo) and two passes defensed...Late in the first half, broke up a QB Matt Ryan pass over the middle intended for WR Julio Jones...Late in the third quarter, came up to bring down RB Tevin Coleman for no gain on a pass in the flat.
- ►Vs. Cincinnati (Sept. 24): Started his first NFL game and played all 61 snaps, opening at RCB with CB Davon House (quadricep) sidelined and CB Damarious Randall starting in House's place at LCB...Registered a career-high seven tackles (six solo).
- ►Vs. Chicago (Sept. 28): Started at RCB and played 61 of 65 snaps, finishing with two tackles (both solo)...Added a tackle on special teams.
- ►At Dallas (Oct. 8): Started at RCB, but was forced to leave the game late in the first quarter after sustaining a concussion...On the Cowboys' opening play, came up to drill RB Ezekiel Elliott for a 4-yard loss on a swing pass...Finished with two tackles (both solo) in his limited action.
- ►At Minnesota (Oct. 15): Inactive (concussion).
- ►Vs. New Orleans (Oct. 22): Started at RCB and played 50 snaps, posting six tackles (two solo).
- ▶Vs. Detroit (Nov. 6): Started at RCB and appeared on 63 of 68 plays, posting four tackles (three solo) and a team-best two passes defensed... Midway through the fourth quarter, broke up a slant pass from QB Matthew Stafford intended for WR Marvin Jones Jr.
- ►At Chicago (Nov. 12): Played 40 snaps and registered two tackles (both solo) and a team-high two passes defensed...Late in the first half, broke up a deep pass down the sideline from QB Mitchell Trubisky to WR Joshua Bellamy.
- ▶Vs. Baltimore (Nov. 19): Inactive (shoulder).
- ►At Pittsburgh (Nov. 26): Played 39 snaps and registered four tackles (all solo) and a pass defensed...Broke up a slant pass to WR Martavis Bryant on Pittsburgh's opening series.
- ▶Vs. Tampa Bay (Dec. 3): Inactive (shoulder).

63 Corey Linsley, C, 4th Year, Ohio State

- Started at center in all 38 contests he has played in during his first three seasons in the NFL (2014-16).
- Part of an offense that averaged 26.8 points per game from 2014-16, No. 2 in the league over that span behind only New England (28.6 ppg).
- Started every game in 2014, becoming the first rookie center to open every game for the Packers since the league went to a 16-game schedule

in 1978.

- Was named to the PFWA's All-Rookie team in '14, the first Green Bay center to be honored since its inception in 1974.
- **2017 SEASON:** Has started all 12 games at C...Has helped the offense rank No. 3 in red-zone scoring (64.7 percent) and tied for No. 4 in rushing TDs (12)...Part of an offense that has posted four 160-yard rushing games, tied for No. 6 in the NFL.
- ►Vs. Seattle (Sept. 10): Started at C and played all 82 snaps, helping the offense rack up 26 first downs, the top mark by the Packers in a season opener since 2002 (29 vs. Atlanta), and a 39:13 time of possession, the best mark by Green Bay since Week 7 last season vs. Chicago (39:36)... Helped protect QB Aaron Rodgers as he threw for 311 yards and a TD on 28-of-42 passing.
- ►At Atlanta (Sept. 17): Started at C and played all 76 snaps, helping to protect Rodgers as he threw for 343 yards and two TDs on 33-of-50 passing.
- ►Vs. Cincinnati (Sept. 24): Started at C and played all 70 snaps, helping to block for Rodgers as he posted his franchise-record fifth consecutive 300-yard passing game with 313 yards and three TDs with one INT on 28-of-42 passing for a 102.6 passer rating.
- ▶Vs. Chicago (Sept. 28): Started at C and played all 55 snaps, helping to block for Rodgers as he threw a season-high four TD passes on 18-of-26 passing for 179 yards.
- ►At Dallas (Oct. 8): Started at C and played all 60 snaps, helping the offense rack up a season-high 160 rushing yards on 25 carries (6.4 avg.), highlighted by a 125-yard effort from rookie RB Aaron Jones on 19 attempts (6.6 avg.)...It marked just the second time in the past 14 seasons (Week 15 at Chicago in 2016) that the Packers rushed for 160-plus yards on 25 or fewer carries...Also helped protect Rodgers as he threw three TD passes, his third straight game with three-plus TD passes.
- ►At Minnesota (Oct. 15): Started at C and played all 66 snaps, one of only two offensive linemen to appear on every play (G Jahri Evans).
- ►Vs. New Orleans (Oct. 22): Started at C and played all 55 snaps, helping the offense register a season-high 181 rushing yards and a season-best two rushing TDs on 24 carries (7.5 avg.), highlighted by Jones' season-best 131 yards and a TD on 17 attempts (7.7 avg.).
- ►Vs. Detroit (Nov. 6): Started at C and played all 59 snaps, helping to protect QB Brett Hundley as he completed 26 of 38 passes for 245 yards. ►At Chicago (Nov. 12): Started at C and played all 66 snaps, helping
- ►At Chicago (Nov. 12): Started at C and played all 66 snaps, helping the offense rush for 160 yards on 37 carries (4.3 avg.), the most rushing yards allowed by the Bears on the season...Blocked for Hundley as he completed 18 of 25 passes for 212 yards and a TD for a 110.8 passer rating.
- ▶Vs. Baltimore (Nov. 19): Started at C and played all 67 snaps.
- ►At Pittsburgh (Nov. 26): Started at C and played all 55 snaps, helping to protect Hundley as he posted a career-high 134.3 passer rating by connecting on 17 of 26 passes for 245 yards and three TDs with no INTs... Threw a block on LB Ryan Shazier to help spring RB Jamaal Williams for a 54-yard TD catch on a screen pass late in the first quarter.
- ▶Vs. Tampa Bay (Dec. 3): Started at C and played all 55 snaps, helping the offense register a season-high 199 rushing yards and two TDs on 29 carries (6.9 avg.)...Blocked for Williams, who registered a career-high 113 yards and a TD on the ground on 21 attempts (5.4 avg.)...Also helped Hundley rush for a career-high 66 yards, the first time in franchise history (since 1933) that the Packers had a 100-yard rusher and a QB rush for 65-plus yards in the same game...Helped clear holes for the Packers to rush for 128 yards on 16 attempts (8.0 avg.) on first down.

94 Dean Lowry, DE, 2nd Year, Northwestern

- Played in 15 games as a rookie and registered 14 tackles (eight solo), two sacks, three tackles for a loss, nine QB pressures and three QB hits.
- Posted sacks in back-to-back games, recording one in Week 13 vs.
 Houston and one in Week 14 vs. Seattle.
- Appeared in all three postseason contests and posted two tackles (one solo) and a QB pressure.
- **2017 SEASON:** Has played in all 12 games with 10 starts and has registered 23 tackles (14 solo), two sacks, six tackles for a loss, a fumble recovery for a TD, seven QB hits and three QB pressures.
- ▶Vs. Seattle (Sept. 10): Started and played 15 snaps on defense.

- ►At Atlanta (Sept. 17): Appeared on 34 plays on defense and posted three tackles (all assisted).
- ►Vs. Cincinnati (Sept. 24): Started and played 37 snaps, posting two tackles (both solo), including a tackle for a loss, and a pass defensed... Stopped RB Joe Mixon for a 1-yard loss on a run on Cincinnati's opening drive of the game.
- ►Vs. Chicago (Sept. 28): Started and played a season-high 47 snaps, recording an assisted tackle and a QB hit.
- ►At Dallas (Oct. 8): Started and played 29 snaps, posting two tackles (one solo)...Chased down RB Ezekiel Elliott and tackled him near the sideline for no gain on a third-and-1 in the second guarter.
- ►At Minnesota (Oct. 15): Started and appeared on 34 plays, recording two tackles (one solo), two QB pressures and two QB hits.
- ►Vs. New Orleans (Oct. 22): Started and played 27 snaps on defense, posting a solo tackle and a QB hit...On the first play from scrimmage in the second half, fought off a block from G Josh LeRibeus to bring down RB Mark Ingram for a 2-yard loss on a run to the right.
- ▶Vs. Detroit (Nov. 6): Played 29 snaps on defense and registered two tackles (both solo), two tackles for a loss and a half-sack...Early in the second quarter, blew past T Rick Wagner to get into the backfield and bring down RB Ameer Abdullah for a 2-yard loss...Early in the third quarter, bulled over TE Darren Fells to get to QB Matthew Stafford with LB Nick Perry for a shared 8-yard sack.
- ►At Chicago (Nov. 12): Started and played 18 snaps, posting an assisted tackle...Helped limit the Bears to just 55 rushing yards on 17 attempts (3.2 avg.).
- ▶Vs. Baltimore (Nov. 19): Started and appeared on 29 plays, posting four tackles (three solo) and a sack...Late in the third quarter, drove back RT Austin Howard to get to QB Joe Flacco for a shared 6-yard sack with LB Ahmad Brooks.
- ►At Pittsburgh (Nov. 26): Started and played 33 snaps, finishing with two assisted tackles.
- ▶Vs. Tampa Bay (Dec. 3): Started and played 38 snaps, finishing with four tackles (all solo), a sack, a fumble recovery, a QB pressure and a QB hit...Posted his first career TD, catching a QB Jameis Winston fumble forced by DT Kenny Clark at the Green Bay 38 late in the second quarter, a fumble he returned 62 yards for a TD...It marked the longest fumble-return TD by the Packers since DE Keith McKenzie's 88-yard return for a score at Pittsburgh on Nov. 9, 1998, and was the first by the Packers since CB Casey Hayward's 49-yard TD return vs. Philadelphia on Nov. 16, 2014...Midway through the third quarter, came through untouched to sack Winston for a 14-yard loss on third down and force a Tampa Bay punt.

50 Blake Martinez, LB, 2nd Year, Stanford

- Played in 13 games with nine starts at ILB as a rookie last season and ranked No. 5 on the team with 62 tackles (46 solo), a sack, four tackles for a loss, two QB hits, two QB pressures, an interception and five passes defensed.
- Part of a run defense that ranked No. 8 in the league in rushing yards allowed per game (94.7) and No. 7 in runs of 10-plus yards allowed (37) in 2016
- Appeared in all three postseason games with one start and recorded five tackles (four solo), including a tackle for a loss, and added a tackle on special teams.
- **2017 SEASON:** Has started all 12 games and has registered a team-high 123 tackles (84 solo), nine tackles for a loss (tied for No. 1 on the team), a sack, a forced fumble, two fumble recoveries, an interception, three QB pressures, three QB hits and eight passes defensed...Has added a tackle on special teams.
- ▶Vs. Seattle (Sept. 10): Started and played 42 of 47 snaps, finishing with five tackles (three solo), including a tackle for a loss...Stopped RB C.J. Prosise for a 1-yard loss on a run late in the second guarter.
- ▶At Atlanta (Sept. 17): Started and played 38 snaps, recording five tackles (all solo), a sack and two tackles for a loss...Late in the third quarter, came through untouched to bring down QB Matt Ryan for an 8-yard sack on third-and-4 to force the Falcons to settle for a FG...Late in the fourth quarter, came off the right side to bring down RB Devonta Freeman for a 1-yard loss on a run.

- ►Vs. Cincinnati (Sept. 24): Started and appeared on 47 of 61 snaps, leading the team with 12 tackles (six solo) and a tackle for a loss...On Cincinnati's opening play of overtime, came up to drill RB Joe Mixon for a 2-yard loss.
- ►Vs. Chicago (Sept. 28): Started and played 45 snaps, recording eight tackles (five solo) and the first fumble recovery of his career...On Chicago's second drive of the game, recovered a fumble by QB Mike Glennon at the Green Bay 24.
- ►At Dallas (Oct. 8): Started and played 70 of 74 snaps, leading the team with 13 tackles (10 solo)...Added two QB pressures, two QB hits and a pass defensed...Late in the first quarter, fought off a block from FB Keith Smith to get to QB Dak Prescott and break up his pass intended for RB Ezekiel Elliott.
- ▶At Minnesota (Oct. 15): Started and played 76 of 77 snaps, leading the team with 14 tackles (12 solo), including two for a loss, and a careerbest three passes defensed...Stopped RB Latavius Murray for a 1-yard loss on a first-quarter run...Late in the first quarter, came up to tackle RB Jerick McKinnon after he caught a swing pass on third-and-6, stopping him for no gain at the Green Bay 48 to force a Minnesota punt...With just over four minutes remaining in the second quarter, dropped back into coverage and deflected a QB Case Keenum pass that was intercepted by CB Damarious Randall at the Green Bay 48 and returned 10 yards to help set up a Mason Crosby FG...Early in the third quarter, came up the middle to trip up Murray for a 3-yard loss on a run.
- ►Vs. New Orleans (Oct. 22): Started and appeared on 75 of 76 snaps, pacing the team with 15 tackles (13 solo)...Added a tackle on special teams
- ▶Vs. Detroit (Nov. 6): Started and played all 68 snaps, leading the team in tackles for the fourth straight game with 12 stops (eight solo)... Recorded the first forced fumble of his career, punching the ball out from RB Ameer Abdullah on the first play of the fourth quarter on a run up the middle, a fumble that was recovered by Detroit...Helped limit the Lions to just 64 rushing yards on 33 carries (1.9 avg.), just the fourth time since the 1970 AFL-NFL merger that the Packers allowed 65 or fewer rushing yards on 30-plus attempts by an opponent.
- ►At Chicago (Nov. 12): Started and played all 60 snaps, recording three tackles (two solo), a tackle for a loss and a pass defensed...Broke up a QB Mitchell Trubisky pass intended for RB Tarik Cohen late in the first quarter, nearly making the interception.
- ►Vs. Baltimore (Nov. 19): Started and was one of three defensive players to appear on all 59 snaps...Led the team with nine tackles (four solo), including a stop of RB Alex Collins for a 6-yard loss on a short pass early in the second quarter...Helped limit the Ravens to just 58 rushing yards on 26 carries (2.2 avg.).
- ▶At Pittsburgh (Nov. 26): Started and played all 74 snaps, leading the team with a career-best 17 tackles (10 solo) along with a tackle for a loss, an interception, a fumble recovery and two passes defensed... Midway through the third quarter, made a sliding interception of a QB Ben Roethlisberger pass that had been deflected at the line by LB Ahmad Brooks, making the INT at the Pittsburgh 48 and returning it 3 yards to the 45...Was involved in another takeaway early in the fourth quarter when he recovered a RB Le'Veon Bell fumble that was forced by S Morgan Burnett at the Green Bay 34...On the next series, tripped up Bell for a 3-yard loss on a run to the right.
- ▶Vs. Tampa Bay (Dec. 3): Started and appeared on all 76 snaps, posting 10 tackles (six solo), a pass defensed, a QB pressure and a QB hit... Late in the first quarter, broke up a QB Jameis Winston pass intended for TE Cameron Brate near the sideline.

52 Clay Matthews, LB, 9th Year, Southern California

- Has earned six Pro Bowl selections in his eight-year career, two more than any Packers linebacker and tied with DE Reggie White for the secondmost selections by a defensive player in team history, trailing only S Willie Wood (eight).
- Ranks No. 1 on the Packers' all-time list (since 1982) with 75.0 career sacks after surpassing DE Kabeer Gbaja-Biamila (74.5) in Week 4 this season. Is tied for No. 1 in franchise history (since 1982) with four 10-sack seasons (White and Gbaja-Biamila).

- Became the first player in franchise history to earn Pro Bowl recognition in each of his first four seasons in the league (2009-12).
- 2017 SEASON: Has started all 11 games he has played in and has posted 41 tackles (28 solo), 10 tackles for a loss (No. 1 on the team), six sacks, a fumble recovery, eight QB hits and 14 QB pressures (No. 3 on the team). ►Vs. Seattle (Sept. 10): Started at LOLB and played 43 of 49 snaps, posting two tackles (both solo) and a QB pressure.
- ▶At Atlanta (Sept. 17): Opened at LOLB and appeared on 52 of 58 plays, finishing with five tackles (all solo), 1.5 sacks, three tackles for a loss, three QB pressures and a QB hit...On Atlanta's second possession, came around on a stunt to get past T Ty Sambrailo on his way to a shared 11-yard sack of QB Matt Ryan with LB Joe Thomas...Early in the second quarter, blew past Sambrailo to team with DT Quinton Dial as they brought down RB Tevin Coleman for a 2-yard loss on a run...Later in the second quarter, shed a block from G Wes Schweitzer on his way to a 10-yard sack of Ryan on third down as the Falcons were forced to settle for a FG.
- ►Vs. Cincinnati (Sept. 24): Started at ROLB and played 49 of 61 snaps...Registered three tackles (all solo).
- ▶Vs. Chicago (Sept. 28): Started at LOLB and appeared on 45 plays, finishing with three tackles (all solo), a sack, a forced fumble, a QB pressure and two QB hits...Became the all-time franchise leader in sacks (since 1982) on the Bears' first offensive play when he beat TE Dion Sims to get to QB Mike Glennon, punching the ball out on the sack, a fumble that was recovered by LB Jake Ryan at the Chicago 3 to set up a Green Bay TD... The sack was the 75th of his career as he moved past Gbaja-Biamila (74.5).
- ▶At Dallas (Oct. 8): Started at ROLB and registered six tackles (five solo), a tackle for a loss and a pass defensed...On the Cowboys' opening drive, fought off a block from T Tyron Smith to bring down RB Ezekiel Elliott for a 4-yard loss on a first-down run...Early in the fourth quarter, drilled TE Jason Witten to break up a short pass over the middle from QB Dak Prescott.
- ►At Minnesota (Oct. 15): Started at ROLB and played 65 snaps, finishing with two tackles (both solo), including a tackle for a loss, a fumble recovery and two QB hits...Early in the second quarter, scooped up a RB Jerick McKinnon fumble at the Green Bay 19, one that was forced by DT Kenny Clark, and returned it down the sideline 63 yards to the Minnesota 18, setting up a 14-yard TD pass from QB Brett Hundley to WR Davante Adams three plays later.
- ▶Vs. New Orleans (Oct. 22): Started at LOLB and appeared on 57 snaps, posting six tackles (three solo), a tackle for a loss and a QB pressure...Early in the fourth quarter, blew by T Ryan Ramczyk to get into the backfield and tackle RB Mark Ingram for a 3-yard loss.
- ►Vs. Detroit (Nov. 6): Started at LOLB and played 42 snaps, recording four tackles (one solo), a QB hit and a QB pressure.
- ►At Chicago (Nov. 12): Started at LOLB and appeared on 52 of 60 defensive plays, registering four tackles (one solo), a tackle for a loss, a pass defensed, three QB pressures and a QB hit...Tripped up RB Jordan Howard for a 1-yard loss on a run in the second quarter despite being held by TE Adam Shaheen...Late in the first half, came across the field to get a piece of QB Mitchell Trubisky's pass intended for WR Kendall Wright... Helped limit the Bears to just 55 rushing yards on 17 attempts (3.2 avg.).
- ►Vs. Baltimore (Nov. 19): Started at ROLB, but was limited to just 13 snaps before departing the game early in the second quarter due to a groin injury...On Baltimore's first possession, blew by LT James Hurst on the outside to sack QB Joe Flacco for an 8-yard loss on third down...Added a QB hit and a QB pressure.
- ►At Pittsburgh (Nov. 26): Inactive (groin).
- ▶Vs. Tampa Bay (Dec. 3): Started at LOLB and played 56 snaps, finishing with five tackles (two solo), a season-high 2.5 sacks and a QB pressure...It marked his 14th career game with two-plus sacks, moving him into a tie with LB Tim Harris for the third-most games with two-plus sacks in team history (since 1982) behind DEs Reggie White (16) and Kabeer Gbaja-Biamila (15)...Early in the second quarter, drove back RT Caleb Benenoch to get to QB Jameis Winston for a shared 8-yard sack with DT Mike Daniels on third down to force a Tampa Bay punt...Late in the second quarter, fought off a block from Benenoch and chased down Winston for a zero-yard sack...Early in the third quarter, came off the right side untouched to sack Winston for a 6-yard loss.

32 Devante Mays, RB, Rookie, Utah State

- Rushed for 1,225 yards and 12 TDs on 202 carries (6.1 avg.) in two seasons at Utah State (2015-16), appearing in 19 games with eight starts.
- Was limited to just six games as a senior in 2016 due to knee and ankle injuries, but rushed for a career-high 208 yards on just 18 carries (11.6 avg.) and matched his career best with three rushing TDs in the season opener vs. Weber State.
- Led the Aggies in rushing yards (966), rushing attempts (165) and rushing TDs (nine) as a junior in 2015, ranking third in the conference in yards per carry (5.9 avg.).
- **2017 SEASON:** Has played in five games, seeing limited time on offense and special teams...Has three carries for -1 yard (-0.3 avg.)...Dressed, but did not play, in three games and has been inactive for four other contests.
- ▶Vs. Seattle (Sept. 10): Appeared on one play on special teams in his NFL debut.
- ►At Atlanta (Sept. 17): Inactive (healthy scratch).
- ▶Vs. Cincinnati (Sept. 24): Played 11 snaps on special teams.
- ▶Vs. Chicago (Sept. 28): Inactive (healthy scratch).
- ►At Dallas (Oct. 8): Appeared on eight plays on special teams.
- ▶At Minnesota (Oct. 15): Dressed, but did not play.
- ▶Vs. New Orleans (Oct. 22): Inactive (healthy scratch).
- ▶Vs. Detroit (Nov. 6): Dressed, but did not play.
- ▶ At Chicago (Nov. 12): Inactive (healthy scratch).
- ►Vs. Baltimore (Nov. 19): Saw his first NFL action from scrimmage, carrying the ball three times for -1 yard.
- ►At Pittsburgh (Nov. 26): Dressed, but did not play.
- ▶Vs. Tampa Bay (Dec. 3): Played five snaps on special teams.

64 Justin McCray, G, First Year, Central Florida

- Signed by Green Bay as a free agent on March 29, 2017. Entered the league as an undrafted free agent with the Tennessee Titans in 2014 and spent that season on Tennessee's practice squad.
- Played for the Orlando Predators of the Arena Football League in 2016.
- Appeared in 45 games with 32 starts in four seasons at Central Florida (2010-13), with 23 of the starts coming at RG.
- **2017 SÉASON:** Has played in 10 games with six starts (four at RT, two at LG)...Has helped the offense rank No. 3 in red-zone scoring (64.7 percent) and tied for No. 4 in rushing TDs (12)...Part of an offense that has posted four 160-yard rushing games, tied for No. 6 in the NFL.
- ▶Vs. Seattle (Sept. 10): Played five snaps on special teams in his NFL debut
- ►At Atlanta (Sept. 17): Made his first career NFL start, opening at RT in place of an injured Bryan Bulaga (ankle) with T Kyle Murphy starting at LT in place of David Bakhtiari (hamstring)...Played all 76 snaps, helping to protect QB Aaron Rodgers as he threw for 343 yards and two TDs on 33-of-50 passing.
- ►Vs. Cincinnati (Sept. 24): Played 25 snaps on offense, appearing on two plays at LG in place of an injured Lane Taylor late in the first half and then the final 23 snaps of the game at RT in place of an injured Bulaga (ankle).
- ▶Vs. Chicago (Sept. 28): Started at RT in place of Bulaga (ankle) and played all 55 snaps, helping to block for Rodgers as he threw a season-high four TD passes on 18-of-26 passing for 179 yards.
- ▶ At Dallas (Oct. 8): Started at LG with Lane Taylor sliding over to start at LT in place of Bakhtiari (hamstring)...Played all 60 snaps and helped the offense rack up a season-high 160 rushing yards on 25 carries (6.4 avg.), highlighted by a 125-yard effort from rookie RB Aaron Jones on 19 attempts (6.6 avg.)...It marked just the second time in the past 14 seasons (Week 15 at Chicago in 2016) that the Packers rushed for 160-plus yards on 25 or fewer carries...Also helped protect Rodgers as he threw three TD passes, his third straight game with three-plus TD passes.
- ►At Minnesota (Oct. 15): Did not start, but played 51 of 66 snaps in reserve duty, appearing at three different positions on the offensive line... Took over at LG for an injured Taylor (knee/ankle) early in the second quarter (13 snaps) before kicking out to RT for an injured Bulaga (concussion) for the third quarter (six snaps)...Moved to LT for the fourth quarter in place of an injured David Bakhtiari (hamstring), appearing on 32 snaps.
- ▶Vs. New Orleans (Oct. 22): Started at LG in place of an injured Taylor

- (ankle) and played all 55 snaps...Helped the offense register a season-high 181 rushing yards and a season-best two rushing TDs on 24 carries (7.5 avg.), highlighted by Jones' season-best 131 yards and a TD on 17 attempts (7.7 avg.).
- ►Vs. Detroit (Nov. 6): Played the final 17 snaps of the game at RT in place of an injured Bulaga (knee).
- ▶At Chicago (Nov. 12): Started at RT in place of an injured Bulaga (knee) and played all 66 snaps, helping the offense rush for 160 yards on 37 carries (4.3 avg.), the most rushing yards allowed by the Bears on the season...Blocked for Hundley as he completed 18 of 25 passes for 212 yards and a TD for a 110.8 passer rating.
- ►Vs. Baltimore (Nov. 19): Started at RT and played the first 45 snaps of the game before departing late in the third quarter due to a knee injury. ►At Pittsburgh (Nov. 26): Was active, but did not see any action.
- ▶Vs. Tampa Bay (Dec. 3): Dressed, but did not see any action.

88 Ty Montgomery, RB, 3rd Year, Stanford

- Made the transition from WR to RB last season, appearing in 15 games with six starts and leading the team with 457 rushing yards and three TDs on just 77 carries (5.9 avg.).
- Among NFL running backs with 75-plus carries, ranked No. 1 in the league in 2016 with an average of 5.94 yards per carry. That average also ranks No. 2 in franchise single-season history (min. 75 att.) behind only QB Tobin Rote's 6.88-yard average in 1951 (76-523).
- Was the only player in the NFL last season with 75-plus rushing attempts,
 40-plus receptions and 15-plus kickoff returns, also becoming the first player in team history to eclipse each of those marks in a single season.
- Rushed for a career-high 162 yards and two TDs on just 16 carries (10.1 avg.) last season at Chicago in Week 15, the best yardage output by a Packer since RB Samkon Gado ran for 171 yards vs. Detroit on Dec. 11, 2005
- **2017 SEASON:** Played in eight games with five starts and rushed for 273 yards and three TDs on 71 carries (3.8 avg.)...Also posted 23 receptions for 173 yards (7.5 avg.) and a TD...Was placed on injured reserve (wrist) on Dec. 1.
- ▶Vs. Seattle (Sept. 10): Started and posted a career-high 19 carries for 54 yards (2.8 avg.) and a TD...Scored on a 6-yard run early in the third quarter, giving Green Bay a 7-3 lead that it would not relinquish...Added four receptions for 39 yards (9.8 avg.), including a 20-yard reception early in the fourth quarter...Caught a swing pass from QB Aaron Rodgers, made CB Justin Coleman miss and then broke a tackle by S Earl Thomas to pick up extra yardage to the Seattle 44.
- ▶At Atlanta (Sept. 17): Rushed for 35 yards and a TD on 10 carries (3.5 avg.), his second straight game with a rushing TD, and added 75 yards and a TD on six receptions (12.5 avg.)...It marked the first time in his career that he posted a rushing TD and a receiving TD in the same game, and he became the first Packer to do so since RB James Starks (vs. Dallas, Dec. 13, 2015)...Became the first Packer to record 75-plus yards receiving, a receiving TD and a rushing TD in the same game since RB Dorsey Levens (92 receiving yards, one receiving TD, two rushing TDs) at Indianapolis on Nov. 16, 1997...On Green Bay's opening drive, came out of the slot to catch a quick pass from Rodgers in the flat, taking it down the sideline for a 23-yard gain to the Atlanta 2...Two plays later, took it in for a 1-yard run off left end to even the game at 7...In the fourth quarter, caught a quick pass from Rodgers, made LB De'Vondre Campbell miss and then took it down the sideline for a 23-yard gain to the Green Bay 38...Would cap the drive off with a 1-yard TD catch on a shovel pass from Rodgers, the 300th career TD pass of Rodgers' career.
- ▶Vs. Cincinnati (Sept. 24): Led the team with 35 rushing yards on 12 carries (2.9 avg.) and paced the team with eight receptions for 15 yards (1.9 avg.).
- ▶Vs. Chicago (Sept. 28): Started and rushed for 28 yards on five carries (5.6 avg.) on the opening drive, but was forced to leave the game after just five snaps due to a rib injury and did not return.
- ►At Dallas (Oct. 8): Inactive (ribs).
- ►At Minnesota (Oct. 15): Returned to the starting lineup and rushed for 28 yards on 10 carries (2.8 avg.), adding a 3-yard reception.
- ▶Vs. New Orleans (Oct. 22): Rushed for 6 yards on four carries (1.5

avg.) and posted a 9-yard reception.

- ►Vs. Detroit (Nov. 6): Led the offense with 33 rushing yards on five attempts (6.6 avg.) and added an 18-yard reception in 24 snaps of action... Late in the first half, picked up 18 yards on a screen pass to the Detroit 35 to help set up K Mason Crosby's 35-yard field goal as time expired in the first half.
- ►At Chicago (Nov. 12): Recorded 54 rushing yards and a TD on just six carries (9.0 avg.), but was limited to just 14 snaps before leaving the game late in the first half due to injury (ribs)...Found a hole and took it up the middle to go untouched for a 37-yard TD early in the second quarter, the longest TD run of his career...It marked his fourth career run of 30-plus yards, with all four coming against the Bears.

►Vs. Baltimore (Nov. 19): Inactive (ribs).

►At Pittsburgh (Nov. 26): Inactive (ribs).

68 Kyle Murphy, T, 2nd Year, Stanford

- Played in three games as a rookie in 2016, seeing limited action at right guard and as an extra lineman.
- Dressed and did not play in one other game last season and was inactive for the other 12 contests (healthy scratch). Also was inactive for all three postseason games.
- 2017 SEASON: Started the first three games of the season, opening two at LT and one at RT...Was placed on injured reserve (foot) on Sept. 26.
- ►Vs. Seattle (Sept. 10): Made his first career start in the NFL, opening at RT in place of an injured Bryan Bulaga (ankle)...Played all 82 snaps, helping the offense rack up 26 first downs, the top mark by the Packers in a season opener since 2002 (29 vs. Atlanta), and a 39:13 time of possession, the best mark by Green Bay since Week 7 last season vs. Chicago (39:36)...Helped protect QB Aaron Rodgers as he threw for 311 yards and a TD on 28-of-42 passing.
- ►At Atlanta (Sept. 17): Started for the second straight week, making his first career start at LT as he opened in place of injured David Bakhtiari (hamstring)...Played all 76 snaps, helping to protect Rodgers as he threw for 343 yards and two TDs on 33-of-50 passing.
- ▶Vs. Cincinnati (Sept. 24): Started for the third straight game, opening at LT in place of an injured Bakhtiari (hamstring)...Helped to block for Rodgers as he posted his franchise-record fifth consecutive 300-yard passing game with 313 yards and three TDs with one INT on 28-of-42 passing for a 102.6 passer rating.

87 Jordy Nelson, WR, 10th Year, Kansas State

- Returned to action last season after missing the entire 2015 campaign (knee), catching 97 passes for 1,257 yards (13.0 avg.) and a league-leading 14 TDs on his way to winning the NFL Comeback Player of the Year from *The Associated Press*, the first Packer to earn the honor.
- Ranks No. 3 in franchise history in receptions (540), No. 5 in receiving yards (7,776), No. 2 in TD receptions (69) and No. 3 in 100-yard receiving games (25).
- Is one of only two players in franchise history (WR Sterling Sharpe, 1992-94) to register three straight seasons with 85-plus receptions (2013-14, 2016).
- Is the only player in team annals to record three seasons with 13-plus TD receptions (2011, 2014, 2016) and is the only active player in the league to do so.
- Has posted 1,250-plus receiving yards and 13-plus TD catches in the same season three times in his career (2011, 2014, 2016), the fourth most in NFL history behind only Jerry Rice (six), Randy Moss (five) and Terrell Owens (four).
- Is tied for No. 3 in the NFL with 63 TD receptions since 2011 despite missing the entire 2015 season due to injury.
- **2017 SEASON:** Has started all 12 games and has 43 receptions for 410 yards (9.5 avg.) and six TDs.
- ▶Vs. Seattle (Sept. 10): Started and played 76 of 82 snaps, posting seven receptions for 79 yards (11.3 avg.) and a TD...Late in the third quarter, came out of the slot and got past LB Bobby Wagner and S Earl Thomas to make a 32-yard TD grab down the middle of the field on a free play for the Packers (12 men on the field for Seattle)...Posted his 500th career reception (1-yard reception in the second quarter), becoming just the

- fourth player in franchise history (Donald Driver, Sharpe, James Lofton) to reach that mark...Registered six-plus catches in his seventh consecutive regular-season game, a career high and the longest by a Packer since Sharpe's 13-game streak in 1993-94.
- ►At Atlanta (Sept. 17): Started, but departed the game after just seven snaps due to a quadriceps injury, and did not return.
- ▶Vs. Cincinnati (Sept. 24): Started and played 67 of 70 snaps, posting six receptions for 52 yards (8.7 avg.) and two TDs...With the two TD grabs, moved past Sharpe (65) for No. 2 on the all-time franchise list for TD catches...His first TD grab came on the opening drive of the third quarter, a 1-yard catch from a scrambling Rodgers...His second TD came with 17 seconds remaining, a 3-yarder from Rodgers near the pylon as he made the diving catch with CB Dre Kirkpatrick in coverage.
- ▶Vs. Chicago (Sept. 28): Started and played 51 of 55 snaps, leading the team with 75 receiving yards and two TDs on four catches (18.8 avg.)... It marked his second straight game with two TD receptions, only the third time in his career that he had accomplished that feat (Weeks 10-11, 16-17 in 2011)...In the second quarter, beat DB Marcus Cooper Sr. down the seam to make a leaping 58-yard reception in the middle of the field, hauling the ball in at the Chicago 16 before taking it down the sideline to the 2-yard line to set up RB Aaron Jones' TD run on the next play...Late in the third quarter, caught a quick pass from Rodgers in the flat and took it in untouched for the 4-yard TD...On the first play of the fourth quarter, came out of the slot on third down to make a wide-open catch in the back corner of the end zone for an 8-yard TD.
- ►At Dallas (Oct. 8): Started and played 49 snaps, posting a TD catch for the third straight game...On the opening play of the fourth quarter, made a wide-open 10-yard catch in the middle of the end zone on a play-action pass from Rodgers.
- ►At Minnesota (Oct. 15): Started and played 61 of 66 snaps, finishing with a team-high six catches for a team-best 60 receiving yards (10.0 avg.)...Late in the first half, made a 26-yard grab near the sideline on a back-shoulder throw with CB Trae Waynes in coverage, helping to set up a Mason Crosby FG.
- ►Vs. New Orleans (Oct. 22): Started and appeared on 51 of 55 plays, posting a 13-yard reception.
- ►Vs. Detroit (Nov. 6): Started and played 49 of 59 snaps, recording four receptions for 35 yards (8.8 avg.).
- ►At Chicago (Nov. 12): Started and played 64 of 66 snaps, hauling in three passes for 20 yards (6.7 avg.), with two of the catches picking up first downs...Came down from the slot to seal DB Eddie Jackson on RB Ty Montgomery's 37-yard TD run in the second quarter.
- ►Vs. Baltimore (Nov. 19): Started and appeared on 62 of 67 snaps, catching two passes for 24 yards (12.0 avg.)...Brought his career reception total to 532 as he moved past Lofton (530) for No. 3 in franchise history... On the first play from scrimmage, came across the field to make a 17-yard grab near the sideline to the Green Bay 49.
- ► At Pittsburgh (Nov. 26): Started and played 52 of 55 snaps, hauling in three passes for 11 yards (3.7 avg.).
- ▶Vs. Tampa Bay (Dec. 3): Started and played 50 of 55 snaps, posting a team-high five receptions for 17 yards (3.4 avg.)...Had a key block down the field on CB Brent Grimes on RB Aaron Jones' 20-yard game winning TD run.

98 Chris Odom, LB, Rookie, Arkansas State

- Was claimed off waivers from the Atlanta Falcons in September 2017.
 Was originally signed by Atlanta as an undrafted free agent in May 2017.
- Earned first-team All-Sun Belt recognition as a senior in 2016 after registering 53 tackles (28 solo), 12.5 sacks, 17.5 tackles for a loss and four forced fumbles.
- **2017 SEASON:** Has played in six games, seeing time on defense and special teams...Has recorded eight tackles (three solo), a tackle for a loss, a QB hit and a QB pressure.
- ▶Vs. Seattle (Sept. 10): Appeared on one play on special teams in his NFL debut.
- ►At Atlanta (Sept. 17): Was active, but did not see any action.
- ▶Vs. Cincinnati (Sept. 24): Saw the first defensive action of his NFL career, appearing on eight plays and posting two tackles (one solo) and a

QB pressure.

- ►Vs. Chicago (Sept. 28): Appeared on eight plays on defense and five on special teams.
- ►At Dallas (Oct. 8): Inactive (healthy scratch).
- ▶At Minnesota (Oct. 15): Appeared on one play on defense.
- ▶Vs. New Orleans (Oct. 22): Played a season-high 21 snaps on defense, posting a season-best three tackles (one solo).
- ▶Vs. Detroit (Nov. 6): Appeared on 11 plays on defense and posted three tackles (one solo), including a tackle for a loss, and a QB hit...Late in the fourth quarter, tackled T Brian Mihalik for a 4-yard loss after Mihalik hauled in a QB Matthew Stafford pass that had been deflected near the line of scrimmage by LB Kyler Fackrell.
- ►At Chicago (Nov. 12): Inactive (healthy scratch).
- ▶Vs. Baltimore (Nov. 19): Inactive (healthy scratch).
- ►At Pittsburgh (Nov. 26): Dressed, but did not play.
- ▶Vs. Tampa Bay (Dec. 3): Inactive (healthy scratch).

77 Adam Pankey, G/T, Rookie, West Virginia

- Signed with the Packers as an undrafted free agent in May 2017 after playing in 45 games with 36 starts in four seasons at West Virginia.
- Earned second-team All-Big 12 honors as a senior in 2016, blocking for an offense that gained 6,312 yards, including 2,969 rushing yards on 574 attempts (5.2 avg.), and ranked No. 2 in the conference in sacks allowed.
- **2017 SEASON:** Has dressed, but did not see any action, in four games, and has been inactive for seven contests...Spent the first week of the season on the team's practice squad before being signed to the 53-man roster on Sept. 13.
- ►At Atlanta (Sept. 17): Dressed, but did not play.
- ▶Vs. Cincinnati (Sept. 24): Dressed, but did not see any action.
- ▶Vs. Chicago (Sept. 28): Was active, but did not see any action.
- ►At Dallas (Oct. 8): Inactive (healthy scratch).
- ▶At Minnesota (Oct. 15): Inactive (healthy scratch).
- ▶Vs. New Orleans (Oct. 22): Inactive (healthy scratch).
- ▶Vs. Detroit (Nov. 6): Inactive (healthy scratch).
- ▶At Chicago (Nov. 12): Dressed, but did not see any action.
- ▶Vs. Baltimore (Nov. 19): Inactive (healthy scratch).
- ► At Pittsburgh (Nov. 26): Inactive (healthy scratch).
- ▶Vs. Tampa Bay (Dec. 3): Inactive (healthy scratch).

62 Lucas Patrick, G, First Year, Duke

- Spent the entire 2016 on Green Bay's practice squad after originally signing with the team as an undrafted free agent in June 2016.
- Lettered four years at Duke, seeing action in 44 games with 26 starts. Finished out his career with 21 consecutive starts at LG.
- **2017 SEASON:** Has played in nine games with one start, seeing action on offense and special teams.
- ▶Vs. Seattle (Sept. 10): Inactive (healthy scratch).
- ▶At Atlanta (Sept. 17): Played seven snaps on special teams.
- ▶Vs. Cincinnati (Sept. 24): Appeared on five plays on special teams.
- ►Vs. Chicago (Sept. 28): Made his first NFL start, opening at LG with G Lane Taylor shifting to LT in place of an injured David Bakhtiari (hamstring)...Played all 55 snaps and helped to block for Rodgers as he threw a season-high four TD passes on 18-of-26 passing for 179 yards.
- ▶At Dallas (Oct. 8): Appeared on five plays on special teams.
- ►At Minnesota (Oct. 15): Played LG for the second half (38 snaps) in place of an injured Taylor (knee/ankle) and after Justin McCray moved to RT in place of an injured Bryan Bulaga (concussion).
- ►Vs. New Orleans (Oct. 22): Appeared on four plays on special teams.
- ► Vs. Detroit (Nov. 6): Played four snaps on special teams.
- ►At Chicago (Nov. 12): Appeared on nine plays on special teams.
- ►Vs. Baltimore (Nov. 19): Played five snaps on special teams and saw defensive action for the first time in his NFL career, appearing on one snap at DT late in the fourth quarter.
- ►At Pittsburgh (Nov. 26): Inactive (hand).
- ▶Vs. Tampa Bay (Dec. 3): Inactive (hand).

59 Taybor Pepper, LS, Rookie, Michigan State

- Was with the Packers during the offseason in 2017 and also spent time with the Baltimore Ravens during the 2017 preseason.
- Served as the long snapper at Michigan State for four seasons (2012-15), appearing in 54 career games with the Spartans.
- **2017 SEASON:** Played in four games...Was signed by Green Bay on Sept. 25...Was placed on injured reserve on Nov. 3 after sustaining a foot injury in practice on Nov. 2.
- ►Vs. Chicago (Sept. 28): Made his NFL debut, snapping for Mason Crosby's five extra points and Justin Vogel's five punts.
- ►At Dallas (Oct. 8): Handled snapping duties for all punts and placements
- ►At Minnesota (Oct. 15): Snapped for Crosby's 26-yard FG and for Vogel's six punts, including his career-high four inside the 20.
- ►Vs. New Orleans (Oct. 22): Snapped for Crosby's 46-yard FG and Vogel's five punts (46.2-yard net, 47.6-yard gross).

53 Nick Perry, LB, 6th Year, Southern California

- Appeared in 14 games with 12 starts in 2016 and led the team with a career-high 11 sacks, which was tied for No. 8 in the NFL. Also posted a career-best 60 tackles (43 solo), 15 QB hits (No. 2 on the team), four passes defensed and the first INT of his career.
- Has registered a two-sack game in each of the last four seasons (2013-2016), the only Packer to do so over that span.
- His seven career postseason sacks rank No. 3 in franchise history (since 1982) behind LB Clay Matthews (11) and DE Reggie White (eight). Since entering the league in 2012, Perry's seven postseason sacks are the most in the NFL over that span.
- Tied the franchise record for sacks in a single postseason (Matthews, 2010) with 3.5 in the 2015 playoffs.
- **2017 SEASON:** Has played in 11 games with 10 starts and has posted 44 tackles (28 solo), a team-high 7.0 sacks, eight tackles for a loss (tied for No. 3 on the team), a forced fumble, a fumble recovery, a team-best 16 QB hits, a team-high 22 QB pressures and a pass defensed.
- ▶Vs. Seattle (Sept. 10): Started at ROLB and played 42 of 49 snaps, recording seven tackles (three solo), two tackles for a loss, 1.5 sacks, a pass defensed, six QB pressures and four QB hits...It marked his third straight regular-season game with at least one sack and gave him 4.5 sacks over his past three games...On Seattle's third play from scrimmage, knocked back LT Rees Odhiambo to get to QB Russell Wilson as he brought him down for a 6-yard sack on third down...Beat Odhiambo on Seattle's opening play of the second half as he teamed with DT Mike Daniels to sack Wilson for a 10-yard loss.
- ►At Atlanta (Sept. 17): Started at ROLB and appeared on 53 of 58 snaps, finishing with four tackles (three solo), three QB hits and two QB pressures.
- ▶Vs. Cincinnati (Sept. 24): Inactive (hand).
- ►Vs. Chicago (Sept. 28): Saw 33 snaps of action, playing with a club on his injured hand, and posted four tackles (three solo), a QB hit and a QB pressure.
- ▶At Dallas (Oct. 8): Started at LOLB and appeared on 48 plays, finishing with three tackles (two solo), a sack, a forced fumble, a fumble recovery, two QB pressures and a QB hit...On the final play of the first half, beat T Tyron Smith to sack QB Dak Prescott and force a fumble, one that was recovered by the Cowboys...Was credited with a fumble recovery on the final play of the game when he picked up a lateral thrown by TE Jason Witten.
- ►At Minnesota (Oct. 15): Started at LOLB, appearing on 57 snaps and posting three tackles (one solo).
- ▶Vs. New Orleans (Oct. 22): Started at ROLB and registered three tackles (two solo) and a sack...Late in the first half, bowled over T Terron Armstead and drilled QB Drew Brees for a 7-yard sack.
- ▶Vs. Detroit (Nov. 6): Opened at ROLB and played 38 snaps, recording three tackles (all solo), a tackle for a loss, and a half-sack...Early in the third quarter, made an inside move to beat T Rick Wagner as he got to QB Matthew Stafford with DE Dean Lowry for a shared 8-yard sack...Later in the third quarter, stopped RB Ameer Abdullah for a 1-yard loss on a run to the left.

- ▶At Chicago (Nov. 12): Started at ROLB and registered a career-high three sacks, becoming the first Packer to post three-plus sacks in a game since LB A.J. Hawk had three at Baltimore on Oct. 13, 2013...In the second quarter, posted two of his sacks in a three-play span, bringing down QB Mitchell Trubisky for a 5-yard loss on first down and then again for a 2-yard loss on third down to force a Chicago punt...Posted his third sack of the afternoon when he chased down Trubisky for an 8-yard loss late in the third quarter...Finished with six tackles (all solo) and a QB pressure.
- ►Vs. Baltimore (Nov. 19): Started at LOLB and played 39 snaps, posting an assisted tackle, a team-best five QB hits and two QB pressures... Early in the second quarter, blew by LT James Hurst to hit QB Joe Flacco and force an incomplete pass.
- ►At Pittsburgh (Nov. 26): Started at LOLB and played 50 snaps, leading the team with four QB pressures along with two tackles (both assisted) and a QB hit.
- ►Vs. Tampa Bay (Dec. 3): Started at ROLB and appeared on 56 plays, posting a season-high eight tackles (five solo), a team-best three QB pressures and a QB hit.

41 Lenzy Pipkins, CB, Rookie, Oklahoma State

- Signed by Green Bay as an undrafted free agent in May 2017.
- Played in 47 games with 22 starts over four seasons at Oklahoma State (2016) and Louisiana-Monroe (2013-15).
- **2017 SEASON:** Has played in eight games, seeing time on defense and special teams...Has posted eight tackles (four solo), including a tackle for a loss, on defense and a tackle on special teams.
- ▶Vs. Seattle (Sept. 10): Inactive (healthy scratch).
- ►At Atlanta (Sept. 17): Inactive (healthy scratch).
- ►Vs. Cincinnati (Sept. 24): Made his NFL debut, appearing on 17 plays on special teams.
- ▶Vs. Chicago (Sept. 28): Inactive (healthy scratch).
- ►At Dallas (Oct. 8): Inactive (healthy scratch).
- ►At Minnesota (Oct. 15): Saw the most significant action of his career, appearing on 46 plays on defense with several injuries in the secondary... Registered eight tackles (four solo), including a tackle for a loss...Midway through the fourth quarter, came up to tackle RB Jerick McKinnon for a 6-yard loss at the Minnesota 10 on a swing pass from QB Case Keenum... Added a tackle on special teams.
- ►Vs. New Orleans (Oct. 22): Appeared on five plays on special teams. ►Vs. Detroit (Nov. 6): Played one snap on defense and three on special teams
- ▶At Chicago (Nov. 12): Appeared on 11 plays on special teams.
- ▶Vs. Baltimore (Nov. 19): Played eight snaps on special teams.
- ►At Pittsburgh (Nov. 26): Appeared on eight plays on special teams.
- ▶Vs. Tampa Bay (Dec. 3): Played 10 snaps on special teams.

23 Damarious Randall, CB, 3rd Year, Arizona State

- Saw action in 10 games with nine starts in 2016 and was tied for No. 2 on the team with three interceptions. Ranked No. 11 in the league with 91 return yards on his INTs.
- Played in 15 games with nine starts (six at LCB, two at RCB, one in the slot) in 2015 and tied for the team lead and No. 2 among NFL rookies with three interceptions, including one he returned for a TD. Finished with a team-best 16 passes defensed.
- Named the NFL's Defensive Rookie of the Month for November 2015, joining CB Casey Hayward (October 2012) as the only Green Bay defensive backs to win the award.
- **2017 SEASON:** Has played in all 12 games with 10 starts (four at LCB, five at RCB, one as the third CB) and has posted 52 tackles (42 solo), four tackles for a loss, a career-high four interceptions, a fumble recovery and a team-high 10 passes defensed...Is tied for No. 4 in the NFL in interceptions...Has posted three-plus INTs in each of his first three seasons (2015-17), one of only six players in franchise history (since 1940) to do so and the first since CB Tim Lewis (1983-85).
- ▶Vs. Seattle (Sept. 10): Started at RCB and played 40 of 49 snaps, finishing with seven tackles (all solo) and a pass defensed...In the third quarter on second-and-goal at the Green Bay 3, broke up a QB Russell Wilson pass in the flat intended for WR Paul Richardson...Helped limit

- Wilson to a 69.7 passer rating as he completed just 14 of 27 passes for 158 yards with no TDs.
- ► At Atlanta (Sept. 17): Opened at RCB and appeared on 28 plays, posting three tackles (two solo).
- ▶Vs. Cincinnati (Sept. 24): Started at LCB and played 52 of 61 snaps, recording five tackles (four solo) with a tackle for a loss...Late in the first quarter, came up to bring down RB Joe Mixon for a 6-yard loss on a run.
- ►Vs. Chicago (Sept. 28): Started at LCB and played 29 snaps, posting five tackles (all solo), including a tackle for a loss...Came up to knock RB Tarik Cohen out of bounds for a 1-yard loss on a run late in the first quarter.
- ▶At Dallas (Oct. 8): Played 60 of 74 snaps, posting three tackles (one solo), an interception and two passes defensed...Early in the fourth quarter, intercepted a QB Dak Prescott pass that went off the hands of WR Terrance Williams at the Dallas 21, returning the pick 21 yards for the TD to give the Packers a 28-24 lead...It was the second INT return for a TD in his career and the first for Green Bay since his 43-yard return for a TD at Oakland on Dec. 20, 2015...On the Cowboys' next drive, broke up a deep pass down the sideline from Prescott intended for Williams.
- ▶At Minnesota (Oct. 15): Started at LCB and appeared on 59 plays, posting five tackles (four solo) and an interception...Registered an INT for the second straight game, the second time he has done so in his career (Weeks 8-9, 2015), as he picked off a QB Case Keenum pass late in the second quarter that had been deflected by LB Blake Martinez...Made the interception at the Green Bay 48 and returned it 10 yards to help set up a Mason Crosby FG.
- ▶Vs. New Orleans (Oct. 22): Played 48 snaps and registered two tackles (both solo) and an INT...On the Saints' opening drive, covered WR Brandon Coleman down the seam and came underneath him to intercept QB Drew Brees' pass intended for Coleman in the end zone, marking the third straight game Randall had posted an INT...Became the first Packer to register an INT in three consecutive games since CB Casey Hayward in 2012 (Weeks 5-7).
- ▶Vs. Detroit (Nov. 6): Started as the third CB and played 52 snaps, recording four tackles (all solo), two tackles for a loss, a fumble recovery and a pass defensed...On Detroit's first play from scrimmage, came up from the slot to bring down RB Ameer Abdullah for a 2-yard loss on a run to the left...In the third quarter, posted his first career fumble recovery as he fell on Abdullah's fumble at the Green Bay 27 that was forced by LB Jake Ryan..lt marked his fourth straight game with a takeaway.
- ►At Chicago (Nov. 12): Started at LCB and played 58 of 60 snaps, posting three tackles (all solo).
- ►Vs. Baltimore (Nov. 19): Started at RCB and played 45 snaps, finishing with four tackles (two solo).
- ►At Pittsburgh (Nov. 26): Started at RCB and appeared on 66 of 74 snaps, posting seven tackles (five solo), an interception and a career-high three passes defensed...Late in the first quarter, made a diving interception off a QB Ben Roethlisberger pass intended for WR Eli Rogers at the Green Bay 45...The INT was his career-high fourth on the season...Also broke up a deep pass intended for Rogers late in the fourth quarter.
- ▶Vs. Tampa Bay (Dec. 3): Started at RCB and played 52 snaps, recording four tackles (three solo) and a pass defensed...Late in the first half, got in front of TE Cameron Brate inside the 5-yard line to break up a pass from QB Jameis Winston as the Buccaneers were forced to settle for a FG two plays later...Part of a secondary that limited WRs Mike Evans and DeSean Jackson to a combined four receptions for 57 yards.

22 Aaron Ripkowski, FB, 3rd Year, Oklahoma

- Appeared in all 16 contests with eight starts in 2016, rushing for 150 yards and two TDs on 34 carries (3.6 avg.) with nine receptions for 46 yards (5.1 avg.) and a TD.
- Was named a Pro Bowl alternate in 2016 and was one of only two Packers (WR Jeff Janis) to post a rushing TD and a receiving TD last season.
- Played in 15 games as a rookie in 2015, seeing action primarily on special teams, and posted nine tackles (tied for No. 4 on the team). Was tied with CB Damarious Randall (15) for the most games played by a Green Bay rookie in '15.
- 2017 SEASON: Has played in all 12 games with one start, seeing time

on offense and special teams...Has rushed for 13 yards on five carries (2.6 avg.) and has six receptions for 35 yards (5.8 avg.)...Also has registered four tackles on special teams (tied for No. 3 on the team).

- ►Vs. Seattle (Sept. 10): Played 22 snaps on offense and 13 on special teams.
- ►At Atlanta (Sept. 17): Appeared on eight plays on offense, posting a 2-yard reception, and 10 plays on special teams, recording a tackle.
- ►Vs. Cincinnati (Sept. 24): Played three snaps on offense and 11 on special teams.
- ►Vs. Chicago (Sept. 28): Appeared on 13 plays on offense and nine on special teams...Had a 4-yard carry and a 6-yard reception and also made a tackle on special teams.
- ►At Dallas (Oct. 8): Had a 2-yard carry in seven snaps of action on offense...Also appeared on 16 plays on special teams.
- ►At Minnesota (Oct. 15): Played 13 snaps on offense and 15 on special teams...Had one reception for no gain.
- ►Vs. New Orleans (Oct. 22): Appeared on 14 plays on offense and 11 on special teams.
- ►Vs. Detroit (Nov. 6): Played three snaps on offense and posted a 9-yard reception...Also appeared on 12 plays on special teams and registered a tackle.
- ►At Chicago (Nov. 12): Played 22 snaps on offense and 16 on special teams, carrying the ball twice for 3 yards (1.5 avg.) and adding a 12-yard reception to the Chicago 15 to convert a third-and-1 on the opening drive of the second half...Helped the offense rack up 160 yards rushing on 37 carries (4.3 avg.), coming up the middle to block DL Mitch Unrein on RB Ty Montgomery's 37-yard TD run in the second quarter.
- ►Vs. Baltimore (Nov. 19): Appeared on 10 plays on offense and 11 on special teams...Posted a 6-yard reception.
- ►At Pittsburgh (Nov. 26): Played 12 snaps on offense and 16 on special teams...Had a 4-yard run and posted a tackle on special teams.
- ►Vs. Tampa Bay (Dec. 3): Started for the first time on the season and played 12 snaps on offense...Also appeared on 12 plays on special teams.

12 Aaron Rodgers, QB, 13th Year, California

- Ranks No. 1 in NFL history (min. 1,500 attempts) in career passer rating (104.1), interception percentage (1.55) and TD/INT ratio (4.13, 310/75).
- Has posted six seasons (2009, 2011-12, 2014-16) with 500-plus passing attempts and eight or fewer INTs, the most in NFL history ahead of Patriots QB Tom Brady (three) and nine QBs (one).
- Has been named the NFL's Most Valuable Player by *The Associated Press* twice in his career (2011, 2014), one of only eight players in league history to win the award multiple times.
- Is the only quarterback in league history to record a 100-plus passer rating in six consecutive seasons (2009-14), with no other QB doing so in more than four straight seasons. Has posted a 100-plus rating in seven seasons (2009-14, 2016), the most in NFL annals.
- Is one of only four QBs in NFL annals with 35,000-plus passing yards and 2,500-plus rushing yards (Fran Tarkenton, John Elway, Donovan McNabb).
- Is the lone QB in NFL history to throw 40-plus TD passes with seven or fewer INTs in a season, having done it twice in his career (45/6 in 2011, 40/7 in 2016).
- In 141 career regular-season starts (since 2008), has posted 52 games with 300-plus passing yards (No. 3 in the NFL over that span), 82 without an interception (No. 1, min. 15 attempts) and 78 with a 100-plus passer rating (No. 2).
- Has been selected to the Pro Bowl in six of the last eight seasons (2009, 2011-12, 2014-16).
- In the franchise record books, holds seven of the top eight single-season marks for passer rating (2009-14, 2016), four of the top six for passing TDs (2011-12, 2014, 2016), six of the top seven for completion percentage (2010-14, 2016) and four of the top six for passing yards (2009, 2011, 2014, 2016).
- 2017 SEASON: Started the first six games of the season and completed 128 of 193 passes (66.7 percent) for 1,385 yards and 13 TDs with three INTs for a 103.2 passer rating...Through Week 6, was tied for No. 2 in the league in TD passes and ranked No. 2 in TD percentage (6.7)...Posted a 120.4 passer rating in the second half/OT, connecting on 73 of 106 passes

- (68.9 percent) for nine TDs and no INTs...Added 83 rushing yards on 18 carries (4.6 avg.)...Was placed on injured reserve on Oct. 20 (collarbone). ► Vs. Seattle (Sept. 10): Threw for 311 yards and a TD with one INT on 28-of-42 passing for an 86.5 rating...It marked his fifth 300-yard passing game in his last seven home openers...Dating back to last season, it also marked his third straight 300-yard passing effort, which is tied for the second-longest streak in team history behind his own streak of four games in 2011...Was his 50th career 300-yard passing game, second in franchise history to only Brett Favre (55)...Late in the third quarter, found WR Jordy Nelson for a 32-yard TD pass down the middle of the field on a free play for the Packers (12 men on the field for Seattle)...Completed 6 of 9 passes on third down for 109 yards and a TD for a 145.1 passer rating...Added 21 rushing yards on seven carries (3.0 avg.)...Saw his streak of consecutive attempts without an INT end at 251, the second-longest streak in franchise history behind only QB Bart Starr (294, 1964-65).
- ▶At Atlanta (Sept. 17): Connected on 33 of 50 passes for 343 yards and two TDs with one INT for a 90.7 passer rating...Threw his 300th career TD pass, a 1-yard left-handed shovel pass to RB Ty Montgomery in the fourth quarter, to become the fastest to 300 TD passes in league history by doing so on his 4,742nd career attempt (Peyton Manning, 5,306 attempts) and in his 144th career game (Manning and Dan Marino, 157 games)... Also set the NFL mark for the fewest career INTs at the time of his 300th TD pass with 74, easily besting the previous mark of 115 INTs by Brady... Became just the 11th QB in NFL history to throw 300-plus TD passes as he moved into a tie for No. 10 in league history with John Elway (300)...Dating back to last season, it marked his fourth straight game with 27-plus completions, tied with Favre (Weeks 2-5, 2007) for the longest streak in team history...Earlier in the fourth quarter, found WR Davante Adams down the left sideline for a 33-yard TD on fourth-and-7...Registered his fourth straight 300-yard passing game, which tied the franchise mark he set in 2011...Posted his 11th multi-TD passing game in his last 13 contests.
- ▶Vs. Cincinnati (Sept. 24): Posted his fifth consecutive 300-yard passing game, a franchise record as he surpassed his own mark of four straight games in 2011...Connected on 28 of 42 passes for 313 yards and three TDs with one INT for a 102.6 rating...Has now posted 300-plus passing yards in each of the first three games of the season for the first time in his career...It marked his fifth straight game with 27-plus completions, a franchise record as he bested Favre's mark of four straight in 2007 (Weeks 2-5)...Posted a 122.5 passer rating in the second half/OT, completing 19 of 27 passes for 240 yards and two TDs with no INTs...Posted his first career win against the Bengals, giving him a victory against all 31 other teams in the league...His first TD pass came on the opening drive, a 1-yard throw to a wide-open TE Lance Kendricks off a play-action fake...Threw two TD passes to WR Jordy Nelson, with the second one capping off a 12-play, 75-yard drive that tied the game at 24 and sent it to overtime...Completed nine passes on the game-tying drive, rolling out to his right on the TD to Nelson as he completed the pass near the pylon just past the outstretched arms of CB Dre Kirkpatrick...On the offense's opening drive in overtime, drew DE Michael Johnson offside on third down, giving the Packers a free play as he found WR Geronimo Allison down the sideline near the Cincinnati 45 before Allison cut it back and took it down the field for a 72-yard gain to the 7-yard line to set up K Mason Crosby's game-winning 27-yard FG two plays later...Added 23 rushing yards on four attempts (5.8 avg.).
- ▶Vs. Chicago (Sept. 28): Threw four TD passes with no INTs on 18-of-26 passing for 179 yards and a 128.0 passer rating...It marked his fourth career game against the Bears with four-plus TD passes and zero INTs, one of two opponents he has done that against (Minnesota, four games)... According to the Elias Sports Bureau, he joined Brady (five games vs. Buffalo) as the only QBs in league history to have four or more games with four-plus TD passes/zero INTs vs. the same opponent...Joined QB Fran Tarkenton as the only QBs in NFL history to record four games with four-plus TD passes vs. Chicago...Threw two TD passes in the opening 6:04 of the game, the quickest he had thrown two TD passes in his career... Found Adams for a 5-yard score on the Packers' opening drive and then connected with WR Randall Cobb for a 2-yard TD less than a minute later after a Green Bay takeaway...His final two TD passes came to Nelson, a 4-yarder late in the third quarter and then an 8-yard TD early in the fourth.

- ▶At Dallas (Oct. 8): Threw for 221 yards and three TDs on 19-of-29 passing (65.5 percent), his third straight game with three-plus TD passes... Helped lead the Packers to a 35-31 victory after trailing 21-6 late in the first half, the second time in three games that the Packers overcame a deficit of 14-plus points (first time since 1989)...Capped off Green Bay's opening drive with a 10-yard TD pass to Adams in the back corner of the end zone, the fourth straight game the Packers have scored a TD on their opening possession...On the first play of the fourth quarter, ran a play-action fake and found a wide-open Nelson in the back of the end zone for a 10-yard TD...Led the offense on a nine-play, 75-yard game-winning drive in just 1:02...On third-and-8 from the Dallas 30, broke a tackle attempt by DE Benson Mayowa and then outran DE David Irving as he took it down the left sideline for an 18-yard run to the Dallas 12... Two plays later, found Adams for a 12-yard TD on a back-shoulder throw over CB Jourdan Lewis with 11 seconds remaining to give Green Bay the win... Earned NFC Offensive Player of the Week honors for his performance, the 16th time in his career that he has won the award and the eighth consecutive season that he has earned the honor at least one time.
- ►At Minnesota (Oct. 15): Started and completed 2 of 4 passes for 18 yards, but sustained a broken right collarbone on the second series on a hit from LB Anthony Barr after he released the ball as he rolled out to his right.

82 Richard Rodgers, TE, 4th Year, California

- Is one of only two tight ends in franchise history (Bubba Franks) to register 20-plus catches in each of his first three seasons in the NFL.
- Has not missed a game in his NFL career, appearing in all 59 regularseason games and seven postseason contests since joining the Packers in 2014.
- Had 58 receptions in 2015, becoming just the fourth TE in team history to record 55-plus receptions in a season (Paul Coffman, Jermichael Finley, Jackie Harris).
- Was one of only four TEs in the league in '15 to register 55-plus catches, 500-plus receiving yards and eight or more TD receptions (Rob Gronkowski, Jordan Reed, Gary Barnidge).
- **2017 SEASON:** Has played in all 12 games and has eight catches for 83 yards (10.4 avg.).
- ►Vs. Seattle (Sept. 10): Appeared on five plays on offense and three on special teams.
- ►At Atlanta (Sept. 17): Played 10 snaps on offense, recording two catches for 22 yards (11.0 avg.)...On Green Bay's opening possession, came out of the backfield and across the field to catch a short pass from QB Aaron Rodgers and pick up 14 yards on third-and-7.
- ►Vs. Cincinnati (Sept. 24): Appeared on 10 plays on offense and 11 on special teams.
- ►Vs. Chicago (Sept. 28): Played 10 snaps on offense and eight on special teams.
- ►At Dallas (Oct. 8): Played six snaps on offense and made a leaping 16-yard catch over CB Orlando Scandrick in the second quarter.
- ►At Minnesota (Oct. 15): Appeared on 11 plays on offense and seven on special teams.
- ►Vs. New Orleans (Oct. 22): Played six snaps on offense and seven on special teams.
- ▶Vs. Detroit (Nov. 6): Appeared on 33 plays on offense and registered a 5-yard reception.
- ►At Chicago (Nov. 12): Played 32 snaps on offense and posted an 8-yard reception...Helped block for an offense that registered 160 rushing yards on 37 carries (4.3 avg.).
- ►Vs. Baltimore (Nov. 19): Appeared on 37 plays on offense and posted a 3-yard reception.
- ►At Pittsburgh (Nov. 26): Played 37 snaps and had a season-long 25-yard reception midway through the fourth quarter to start Green Bay's game-tying drive.
- ►Vs. Tampa Bay (Dec. 3): Appeared on 29 offensive plays and posted a 4-yard catch.

24 Quinten Rollins, CB, 3rd Year, Miami (Ohio)

- Saw action in 13 games with a career-best 10 starts (four at LCB, six as the third CB) and posted 41 tackles (35 solo), an interception and 11 passes defensed in 2016.
- Played in 14 games with four starts (two at LCB, two at RCB) in 2015, and his two interceptions (one returned for a TD) were tied for No. 3 on the team and tied for No. 4 among NFL rookies.
- Recorded two interceptions vs. St. Louis in Week 5 (2015), becoming the first Green Bay rookie to do so since Casey Hayward had two at Houston on Oct. 14, 2012. Returned the first interception 45 yards for a TD, becoming the first Packers rookie to record a pick-six since S Marques Anderson in 2002 (vs. Detroit, Nov. 10).
- **2017 SEASON:** Played in the first six games with one start and registered 18 tackles (13 solo), a tackle for a loss, two QB hits, a fumble recovery and two passes defensed...Posted three tackles (tied for No. 2 on the team) and a fumble recovery on special teams...Was placed on injured reserve (Achilles) on Oct. 16.
- ▶Vs. Seattle (Sept. 10): Played 46 of 49 snaps on defense, tying for the team lead with a career-high nine tackles (six solo), including two tackles for a loss...Added a pass defensed...Midway through the second quarter, came up to bring down TE Jimmy Graham for a 1-yard loss on a third-down reception as the Seahawks were forced to punt...Late in the second quarter, made a leaping deflection of a pass intended for Graham in the end zone with four seconds remaining to force Seattle to settle for a FG... Helped limit QB Russell Wilson to a 69.7 passer rating as he completed just 14 of 27 passes for 158 yards with no TDs.
- ►At Atlanta (Sept. 17): Started as the third CB, appearing on 34 snaps, and recorded three tackles (all solo).
- ▶Vs. Cincinnati (Sept. 24): Led the team with two tackles and a fumble recovery on special teams...Late in the first half, blocked CB William Jackson into the returner, WR Alex Erickson, as Erickson muffed the catch and Rollins recovered the ball at the Cincinnati 33 as time expired in the half.
- ▶Vs. Chicago (Sept. 28): Played 14 snaps on special teams and one on defense and registered a tackle on special teams.
- ▶At Dallas (Oct. 8): Appeared on 29 plays on defense and registered five tackles, a tackle for a loss, a fumble recovery and a QB hit...Midway through the third quarter, came up the middle to tackle RB Ezekiel Elliott for a 2-yard loss...On the next play, tripped up WR Terrance Williams on a bubble screen 2 yards shy of the first-down marker on third-and-12 to force a Dallas punt...Was credited with a fumble recovery on the final play of the game when he recovered a lateral thrown by Cowboys C Travis Frederick.
- ►At Minnesota (Oct. 15): Appeared on 22 plays on defense before sustaining an Achilles injury midway through the second quarter, one that would sideline him for the remainder of the game...Late in the first quarter, dove to break up a QB Case Keenum pass intended for WR Michael Floyd near the sideline...Added an assisted tackle and a QB hit.

47 Jake Ryan, LB, 3rd Year, Michigan

- Set career highs with 10 starts and 84 tackles (No. 2 on the team) in 2016.
- Started all three postseason games in 2016 and was tied for No. 2 on the team with 16 tackles (10 solo).
- Played in 14 games with five starts as a rookie, opening at BLB for the final five contests. Registered 47 tackles (32 solo) and a fumble recovery on defense and six tackles on special teams.
- **2017 SEASON:** Has played in 11 games with nine starts and has registered 64 tackles (49 solo), three tackles for a loss, a forced fumble, a fumble recovery, a pass defensed, a QB pressure and two QB hits...Ranks No. 3 on the team in tackles...Has added a tackle on special teams.
- ►Vs. Seattle (Sept. 10): Started and played five snaps on defense, recording two tackles (one solo), including a tackle for a loss...Late in the first quarter, brought down RB Eddie Lacy for a 2-yard loss on a run...Also saw 19 plays on special teams.
- ►At Atlanta (Sept. 17): Played 17 snaps on defense and posted five tackles (all solo).
- ▶Vs. Cincinnati (Sept. 24): Inactive (hamstring/concussion).

- ►Vs. Chicago (Sept. 28): Started and played 42 snaps, recording five tackles (two solo), a fumble recovery, a pass defensed, a QB hit and a QB pressure...On Chicago's opening offensive play, recovered a QB Mike Glennon fumble at the Chicago 3 to set up a Green Bay TD, a fumble that was forced by LB Clay Matthews on a sack at the Chicago 14.
- ►At Dallas (Oct. 8): Started and played 37 snaps, ranking No. 2 on the team with a season-high nine tackles (seven solo).
- ►At Minnesota (Oct. 15): Started and appeared on 48 plays, finishing with nine tackles (five solo).
- ►Vs. New Orleans (Oct. 22): Started, but was limited to just 24 snaps as he left the game in the third quarter due to a migraine...Registered two tackles (one solo).
- ►Vs. Detroit (Nov. 6): Played 18 snaps on defense and registered two tackles (both solo) and a forced fumble, the first of his career...Ripped the ball out from RB Ameer Abdullah on a third-quarter run, forcing a fumble that was recovered by CB Damarious Randall at the Green Bay 27.
- ►At Chicago (Nov. 12): Started and played 29 snaps, finishing with five tackles (four solo) and helping limit the Bears to just 55 rushing yards on 17 attempts (3.2 avg.)...Added a tackle on special teams.
- ►Vs. Baltimore (Nov. 19): Started and appeared on 45 plays, recording eight tackles (all solo)...Late in the first quarter on a third-and-2 at the Green Bay 11, came up to bring down RB Alex Collins for a 3-yard loss on a run to the right as the Ravens were forced to settle for a field goal... Helped limit the Ravens to just 58 rushing yards on 26 carries (2.2 avg.).
- ▶At Pittsburgh (Nov. 26): Started and played 52 snaps, recording seven tackles (five solo).
- ►Vs. Tampa Bay (Dec. 3): Started and played 43 snaps before leaving the game early in the fourth quarter due to a neck injury...Posted his first career sack, coming up to bring down QB Jameis Winston for a 1-yard loss late in the second quarter...Matched his career high with 10 tackles (nine solo) and added a QB hit.

78 Jason Spriggs, T, 2nd Year, Indiana

- Played in all 16 games with two starts (at right guard) as a rookie in 2016.
 Also saw time at both tackle spots last season.
- Was the only Green Bay rookie on the offensive side of the ball to appear in all 16 regular-season contests last season.
- 2017 SEASON: Has played in four games with two starts...Was placed on injured reserve on Sept. 21 and was activated from injured reserve; designated for return on Nov. 18.
- ▶Vs. Seattle (Sept. 10): Appeared on one play on special teams.
- ► At Atlanta (Sept. 17): Inactive due to a hamstring injury he sustained in Week 1 vs. Seattle.
- ►Vs. Baltimore (Nov. 19): Took over at RT late in the third quarter for an injured Justin McCray (knee) and played the final 22 snaps on offense. ►At Pittsburgh (Nov. 26): Started at RT for the first time in his career, playing all 55 snaps and helping to protect Hundley as he posted a careerhigh 134.3 passer rating by connecting on 17 of 26 passes for 245 yards and three TDs with no INTs.
- ▶Vs. Tampa Bay (Dec. 3): Started at RT and played all 55 snaps, helping the offense register a season-high 199 rushing yards and two TDs on 29 carries (6.9 avg.)...Blocked for rookie RB Jamaal Williams, who registered a career-high 113 yards and a TD on the ground on 21 attempts (5.4 avg.)...Also helped Hundley rush for a career-high 66 yards, the first time in franchise history (since 1933) that the Packers had a 100-yard rusher and a QB rush for 65-plus yards in the same game...Helped clear holes for the Packers to rush for 128 yards on 16 attempts (8.0 avg.) on first down.

65 Lane Taylor, G, 5th Year, Oklahoma State

- Started a career-high 16 games at LG last season, one of three Green Bay linemen (David Bakhtiari, Bryan Bulaga) to open every game in 2016.
- Made his first career starts in 2015, opening at RG at Detroit in Week 13 in place of an injured T.J. Lang and at LG in Week 17 vs. Minnesota with Josh Sitton sliding to LT in place of an injured Bakhtiari.
- Played in all 16 contests in 2014, seeing limited action on offense at both guard spots and as an extra lineman, and on special teams.
- Was one of three rookie free agents to make Green Bay's opening-day roster in 2013.

- **2017 SEASON:** Has started all 11 games he has appeared in, opening nine at LG and two at LT...Has helped the offense rank No. 3 in red-zone scoring (64.7 percent) and tied for No. 4 in rushing TDs (12)...Part of an offense that has posted four 160-yard rushing games, tied for No. 6 in the NFL.
- ▶Vs. Seattle (Sept. 10): Started at LG and played all 82 snaps, helping the offense rack up 26 first downs, the top mark by the Packers in a season opener since 2002 (29 vs. Atlanta), and a 39:13 time of possession, the best mark by Green Bay since Week 7 last season vs. Chicago (39:36)... Helped protect QB Aaron Rodgers as he threw for 311 yards and a TD on 28-of-42 passing.
- ► At Atlanta (Sept. 17): Started at LG and played all 76 snaps, helping to protect QB Aaron Rodgers as he threw for 343 yards and two TDs on 33-of-50 passing.
- ▶Vs. Cincinnati (Sept. 24): Started at LG and played 68 of 70 snaps, departing the game for two plays late in the first half due to injury...Helped to block for Rodgers as he posted his franchise-record fifth consecutive 300-yard passing game with 313 yards and three TDs with one INT on 28-of-42 passing for a 102.6 passer rating.
- ▶Vs. Chicago (Sept. 28): Started at LT for the first time in his career, opening in place of an injured David Bakhtiari (hamstring)...Played all 55 snaps, helping to block for Rodgers as he threw a season-high four TD passes on 18-of-26 passing for 179 yards.
- ▶At Dallas (Oct. 8): Started at LT for the second straight game and played all 60 snaps, helping the offense rack up a season-high 160 rushing yards on 25 carries (6.4 avg.), highlighted by a 125-yard effort from rookie RB Aaron Jones on 19 attempts (6.6 avg.)...It marked just the second time in the past 14 seasons (Week 15 at Chicago in 2016) that the Packers rushed for 160-plus yards on 25 or fewer carries...Also helped protect Rodgers as he threw three TD passes, his third straight game with three-plus TD passes.
- ►At Minnesota (Oct. 15): Started at LG, but was limited to just 15 snaps before sustaining a knee/ankle injury early in the second quarter that would sideline him for the remainder of the game.
- ▶Vs. New Orleans (Oct. 22): Inactive (ankle).
- ▶Vs. Detroit (Nov. 6): Started at LG and played all 59 snaps, helping to protect QB Brett Hundley as he completed 26 of 38 passes for 245 yards.
- ►At Chicago (Nov. 12): Started at LG and played all 66 snaps, helping the offense rush for 160 yards on 37 carries (4.3 avg.), the most rushing yards allowed by the Bears on the season...Blocked LB Christian Jones to help spring RB Ty Montgomery on his 37-yard TD run early in the second quarter...Helped protect Hundley as he completed 18 of 25 passes for 212 yards and a TD for a 110.8 passer rating.
- ▶Vs. Baltimore (Nov. 19): Started at LG and played all 67 snaps.
- ►At Pittsburgh (Nov. 26): Started at LG and played all 55 snaps, helping to protect Hundley as he posted a career-high 134.3 passer rating by connecting on 17 of 26 passes for 245 yards and three TDs with no INTs.

 ►Vs. Tampa Bay (Dec. 3): Started at LG and played all 55 snaps, helping the offense register a season-high 199 rushing yards and two TDs on 29 carries (6.9 avg.)...Blocked for rookie RB Jamaal Williams, who registered a career-high 113 yards and a TD on the ground on 21 attempts (5.4 avg.)...Also helped Hundley rush for a career-high 66 yards, the first time in franchise history (since 1933) that the Packers had a 100-yard rusher and a QB rush for 65-plus yards in the same game...Helped clear holes for the Packers to rush for 128 yards on 16 attempts (8.0 avg.) on first down.

48 Joe Thomas, LB, 3rd Year, South Carolina State

- In 2016, set career highs in games played (16), starts (seven), total tackles (77, No. 4 on the team), solo tackles (62) and passes defensed (eight), while also registering the first interception and fumble recovery of his career.
- Played in all three 2016 postseason contests with two starts, tying for No.
 4 on the team with 13 total tackles.
- Was with the Packers during the 2015 offseason and preseason before being waived on Sept. 5, 2015. Was signed to Green Bay's 53-man roster on Sept. 21, 2015, from the Dallas Cowboys' practice squad and played in 14 games and both postseason contests.
- Entered the league with the Packers as an undrafted free agent in May 2014. Was on Green Bay's practice squad for the final eight games of the

2014 regular season and both playoff contests.

2017 SEASON: Has played in eight games, seeing time on defense and special teams...Has posted three tackles (all solo), a half-sack and a pass defensed...Has added a tackle on special teams.

►Vs. Seattle (Sept. 10): Appeared on five plays on defense and 19 on special teams.

►At Atlanta (Sept. 17): Played 14 snaps on defense and 19 on special teams...On Atlanta's second series, eluded a block from RB Tevin Coleman to get to QB Matt Ryan for a shared 11-yard sack with LB Clay Matthews on third down...Finished with two tackles (both solo).

►Vs. Cincinnati (Sept. 24): Appeared on 14 plays on defense and posted a tackle on special teams.

►Vs. Chicago (Sept. 28): Played five snaps on defense and eight on special teams before departing the game in the second quarter due to an ankle injury...On a third-and-17 early in the second quarter, ran down the seam to make a leaping breakup of a QB Mike Glennon pass intended for WR Joshua Bellamy at the Green Bay 1-yard line, forcing a Chicago punt.

►At Dallas (Oct. 8): Inactive (ankle).

►At Minnesota (Oct. 15): Inactive (ankle).

▶Vs. New Orleans (Oct. 22): Inactive (ankle).

▶Vs. Detroit (Nov. 6): Inactive (ankle).

►At Chicago (Nov. 12): Returned to action after missing four games, appearing on 12 plays on special teams.

▶Vs. Baltimore (Nov. 19): Played 18 snaps on special teams.

▶At Pittsburgh (Nov. 26): Appeared on 18 plays on special teams.

►Vs. Tampa Bay (Dec. 3): Played 10 snaps on defense and 19 on special teams...Registered a solo tackle on defense.

8 Justin Vogel, P, Rookie, Miami

Signed by Green Bay as an undrafted free agent in May 2017.

 Appeared in 39 games over three seasons at Miami, posting a 43.0-yard gross average on 183 punts.

• Ranked No. 2 in the Atlantic Coast Conference as a senior in 2016 with a career-high 43.8-yard gross average.

2017 SEASON: Has played in all 12 games and has registered a 44.9-yard gross average and a 42.8-yard net average on 53 punts with 14 inside the 20...Ranks No. 6 in the league in net punting average and opponent punt-return average (5.1)...Is one of only two punters in the NFL (min. 30 punts) to not have a touchback this season...Has added a tackle on special teams.

▶Vs. Seattle (Sept. 10): Punted five times in his NFL debut, posting a 43.8-yard gross average with a 42.4-yard net average...Had a long punt of 57 yards in the second quarter and placed one punt inside the 20...On five punts, allowed only one return for 7 yards by WR Tyler Lockett...Became the first undrafted rookie to punt for the Packers in a regular-season game since Chris Hanson in 1999 (Week 1 vs. Oakland).

► At Atlanta (Sept. 17): Punted three times on the evening, recording a 39.7-yard average for gross and net with one inside the 20.

►Vs. Cincinnati (Sept. 24): Posted a 49.3-yard gross average and a 44.2-yard net average on six punts, including two punts inside the 20... Booted a 61-yarder in the second quarter...Added punts of 54, 53, 51 and 50 yards, giving him five punts of 50-plus yards in the game...Posted a tackle on punt coverage.

▶Vs. Chicago (Sept. 28): Registered a career-best (min. four punts) 46.2-yard net average (47.6-yard gross) on five punts, highlighted by a career-long 62-yard punt in the first quarter that was fair caught at the Chicago 15...His net average was tied for the sixth-best posted by a Green Bay punter in a game since 1976 (min. four punts)...Became the first Green Bay punter since Tim Masthay in 2013 to record a 60-yard punt in back-to-back games.

►At Dallas (Oct. 8): Recorded a 49.0-yard net average and a 48.5-yard gross average on two punts, highlighted by his 59-yard punt in the fourth quarter that was covered for a 1-yard loss by WR Jeff Janis at the Dallas 12, helping to set up CB Damarious Randall's 21-yard INT return for a touchdown two plays later.

►At Minnesota (Oct. 15): Posted a 44.7-yard net average on six punts with a career-high four inside the 20-yard line, the most by a Green Bay punter since Tim Masthay registered five inside the 20 vs. Minnesota on Oct. 2, 2014.

▶Vs. New Orleans (Oct. 22): Registered a 46.2-yard net average and a 47.6-yard gross average on five punts, his fifth straight game with a net average of 44-plus yards...Posted a 60-yard punt, his fifth straight game with at least one punt of 55-plus yards.

►Vs. Detroit (Nov. 6): Punted three times and posted a 42.7-yard gross average and a net average of 39.7 yards with one punt inside the 20.

►At Chicago (Nov. 12): Posted a 40.0-yard gross average and a 38.0-yard net average on four punts with one inside the 20.

▶Vs. Baltimore (Nov. 19): Punted five times on the afternoon, posting a 40.4-yard gross average with a 34.8-yard net average.

►At Pittsburgh (Nov. 26): Registered a 48.2-yard gross average with a net average of 46.4 yards on five punts...His 46.4-yard net average was a career high (min. four punts) and the sixth-best mark posted by a Green Bay punter in a game since 1976.

►Vs. Tampa Bay (Dec. 3): Posted a 42.3-yard net average and a gross average of 45.3 yards on four punts.

35 Jermaine Whitehead, S, 1st Year, Auburn

- Played in two games for Green Bay in 2016, seeing action on special teams.
- Was on the Packers' practice squad for the other 14 regular-season games and three playoff contests last season.
- Entered the league with the 49ers in May 2015 as an undrafted free agent. Spent most of his rookie campaign on San Francisco's practice squad before being signed to Baltimore's active roster in December 2015. Was inactive for the final two games of that season with the Ravens.

2017 SEASON: Has played in six games, seeing time on defense and special teams...Has registered four tackles (two solo) on defense and four tackles on special teams (tied for No. 3 on the team)...Was on Green Bay's practice squad for the first six games before being signed to the active roster on Oct. 21.

►Vs. New Orleans (Oct. 22): Appeared on one play on defense and 11 on special teams in his season debut.

▶Vs. Detroit (Nov. 6): Played 10 snaps on special teams.

►At Chicago (Nov. 12): Saw 12 snaps of action on defense and 14 on special teams...Posted a solo tackle on defense and a tackle on special teams.

►Vs. Baltimore (Nov. 19): Appeared on 11 plays on defense and 23 on special teams...Recorded an assisted tackle on defense.

►At Pittsburgh (Nov. 26): Played three snaps on defense and 20 on special teams...Posted a tackle on special teams.

▶Vs. Tampa Bay (Dec. 3): Appeared on a season-high 23 plays on defense and 22 on special teams...Registered two tackles (one solo) on defense and led the team with a career-high two tackles on special teams... In the second quarter, fielded a Bryan Anger punt at the Tampa Bay 45 that had been deflected by LB Kyler Fackrell, setting the offense up with field position that led to a RB Jamaal Williams 1-yard TD run.

30 Jamaal Williams, RB, Rookie, Brigham Young

- Finished his career at Brigham Young as the school's all-time leader in rushing yards (3,901), rushing attempts (726) and 100-yard rushing games (16).
- Is one of only four players in school history to register multiple 1,000-yard rushing seasons, posting 1,233 yards in 2013 and a career-best 1,375 yards in 2016.
- Ranked No. 5 in the nation in 2016 in rushing yards per game (137.5) and registered six 100-yard rushing games, including two with 200-plus yards. **2017 SEASON:** Has played in all 12 games with three starts, seeing time on offense and special teams...Has rushed for 337 yards and three TDs on 91 carries (3.7 avg.) and has made 15 receptions for 162 yards (10.8 avg.) and a TD...Has posted 353 yards from scrimmage since Week 11, No. 3 among NFL running backs over that span behind only Steelers RB Le'Veon Bell (468) and Saints RB Alvin Kamara (430)...Has registered two tackles on special teams.

►Vs. Seattle (Sept. 10): Had two carries for 9 yards (4.5 avg.) in his NFL debut.

►At Atlanta (Sept. 17): Rushed for 6 yards on two carries (3.0 avg.) and posted a 5-yard reception in the fourth quarter, the first catch of his NFL career.

- ►Vs. Cincinnati (Sept. 24): Played five snaps on offense and posted a 6-yard run.
- ▶Vs. Chicago (Sept. 28): Rushed for 11 yards on four carries (2.8 avg.) with a 2-yard reception before leaving the game early in the second quarter due to a knee injury and did not return.
- ►At Dallas (Oct. 8): Had one carry for 1 yard.
- ▶At Minnesota (Oct. 15): Played nine snaps on special teams.
- ►Vs. New Orleans (Oct. 22): Appeared on 11 plays on special teams. ►Vs. Detroit (Nov. 6): Posted the first TD of his career, scoring on a 1-yard run up the middle on the final play of the game...Also had two receptions for 31 yards (15.5 avg.), including an 18-yard catch on a screen pass on the final drive.
- ▶At Chicago (Nov. 12): Saw the most significant action of his career with RBs Aaron Jones (knee) and Ty Montgomery (ribs) sustaining injuries in the first half...Led the team with a career-best 67 rushing yards on a career-high 20 carries (3.4 avg.), with all of his attempts coming in the second half...His 20 carries were the most by a Packer on the season and the most by a Packer in a half since RB Darick Holmes had 21 carries in the second half at the N.Y. Giants on Nov. 15, 1998...Picked up four first downs on the afternoon on the ground and added a 7-yard reception...Also posted a career-high two tackles on special teams.
- ►Vs. Baltimore (Nov. 19): Made his first NFL start, opening the game with RBs Ty Montgomery (ribs) and Aaron Jones (knee) sidelined due to injuries...Led the team with 57 rushing yards on 18 carries (3.2 avg.) and added a career-high four receptions for 38 yards (9.5 avg.), including a 16-yard catch in the first quarter and a 14-yard grab in the third quarter... His 95 yards from scrimmge were a career high.
- ►At Pittsburgh (Nov. 26): Started for the second straight week, posting 66 yards and a TD on 21 carries (3.1 avg.) with four catches for a career-high 69 yards (17.3 avg.) and a TD...Became only the second rookie in team history (RB Travis Williams, vs. Pittsburgh, Dec. 17, 1967) to have 65-plus rushing yards and a TD and 65-plus receiving yards and a TD in a game...His 135 yards from scrimmage were a career high and his five rushing first downs were a caerer best...Late in the first quarter, caught a screen pass from QB Brett Hundley and took it for a 54-yard TD, the longest TD catch by a Green Bay rookie RB since FB Jessie Clark scored on a 75-yard catch vs. Tampa Bay on Oct. 2, 1983...Late in the fourth quarter, scored on a 4-yard run up the middle that would tie the game at 28.
- ▶Vs. Tampa Bay (Dec. 3): Led the offense with a career-high 113 rushing yards and a TD on 21 carries (5.4 avg.) and added two catches for 10 yards (5.0 avg)...Became the first Green Bay rookie to register 120-plus yards from scrimmage in back-to-back games since RB John Brockington in 1971...Posted seven carries of 8-plus yards, highlighted by his careerlong 25-yard run in the second quarter when he bounced it out to the left and took it down the sideline, stiff-arming CB Ryan Smith toward the end of the run for extra yardage to the Tampa Bay 20...Four plays later, scored on a 1-yard TD run, giving him three TDs (two rushing, one receiving) in his last two games...On Green Bay's game-winning drive in OT, posted a 9-yard carry to the Tampa Bay 32 and then picked up 12 yards on a pass in the flat on the next play to help set up RB Aaron Jones' 20-yard TD run.

National Football League Game Summary

NFL Copyright © 2017 by The National Football League. All rights reserved. This summary and play-by-play is for the express purpose of assisting media in their coverage of the game; any other use of this material is prohibited without the written permission of the National Football League.

Updated: 12/4/2017

Date: Sunday, 12/3/2017 Tampa Bay Buccaneers at Green Bay Packers Start Time: 12:02 PM CST

at Lambeau Field, Green Bay, WI

Game Weather - Game Weather: Cloudy

Played Outdoor on Turf: DD GrassMaster

Temp: 42° F (5.6° C) Humidity: 67%, Wind: SE 8 mph

- Officials

Referee: McAulay, Terry (77) Umpire: Woods, Steven (54) Down Judge: Bergman, Jerry (91) Line Judge: Stephan, Tom (68) Field Judge: Banks, Michael (72) Side Judge: Monroe, Jonah (120)

Back Judge: Martinez, Rich (39) Replay Official: Frantz, Earnie (0)

Lineups

	Tam	ipa Bay Buccaneei	rs		Green Bay Packers								
	Offense		Defense			Offense			Defense				
WR	11 D.Jackson	DE	95 R.Russell	WR	87	J.Nelson	DE	94	D.Lowry				
TE	45 A.Cross	DT	93 G.McCoy	LT	69	D.Bakhtiari	NT	97	K.Clark				
LT	76 D.Smith	DT	90 C.Baker	LG	65	L.Taylor	DT	76	M.Daniels				
LG	64 K.Pamphile	DE	92 W.Gholston	n C	63	C.Linsley	LOLB	52	C.Matthews				
С	62 E.Smith	MLB	58 K.Alexande	r RG	73	J.Evans	ILB	47	J.Ryan				
RG	73 J.Sweezy	WLB	54 L.David	RT	78	J.Spriggs	ILB	50	B.Martinez				
RT	77 C.Benenoch	СВ	36 R.McClain	WR	17	D.Adams	ROLB	53	N.Perry				
WR	13 M.Evans	СВ	29 R.Smith	WR	18	R.Cobb	LCB	31	D.House				
TE	80 O.Howard	СВ	24 B.Grimes	QB	7	B.Hundley	RCB	23	D.Randall				
QB	3 J.Winston	S	23 C.Conte	RB	30	J.Williams	SS	42	M.Burnett				
RB	25 P.Barber	S	21 J.Evans	FB	22	A.Ripkowski	FS	21	H.Clinton-Dix				

Substitutions — Substitutions –

K 7 P.Murray, P 9 B.Anger, WR 10 A.Humphries, WR 12 C.Godwin, WR 16 F.Martino, CB 27 D.Olatoye, RB 32 J.Rodgers, RB 34 C.Sims III, CB 35 J.Elliott, S 37 K.Tandy, LB 51 K.Beckwith, LB 53 A.Glanton, LB 59 D.Bond, LS 65 G.Sanborn, T 66 L.Wester, TE 82 A.Auclair, TE 84 C.Brate, WR 85 B.Wilson, DL 94 W.Clarke, DT 96 S.Siliga

K 2 M.Crosby, P 8 J.Vogel, WR 11 T.Davis, S 25 M.Evans, S 27 J.Jones, CB 28 J.Hawkins, RB 32 D.Mays, RB 33 A.Jones, S 35 J.Whitehead, FB 40 J.Kerridge, CB 41 L.Pipkins, LB 45 V.Biegel, LB 48 J.Thomas, LB 51 K.Fackrell, LB 55 A.Brooks, LS 61 B.Goode, T 74 U.John, WR 81 G.Allison, TE 82 R.Rodgers, WR 83 J.Janis, TE 84 L.Kendricks, DT 91 Q.Dial

Not Active —

Did Not Play — Did Not Play – Did Not Play –

QB 4 R.Griffin, QB 14 R.Fitzpatrick, OL 67 M.Liedtke, DE 79 P.O'Connor

QB 6 J.Callahan, G 64 J.McCray

RB 22 D.Martin, DB 26 J.Robinson, CB 28 V.Hargreaves III, S 43 T.Ward, C 68 J.Hawley, DE 91 R.Ayers Jr., DT 98 C.McDonald

CB 20 K.King, CB 44 D.Brown, G 62 L.Patrick, G/T 77 A.Pankey, WR 89 M.Clark, DT 90 M.Adams, LB 98 C.Odom

P.Murray	(36) (30)	M.Crosby			(37) (22)		
		1	2	3	4	ОТ	Total
VISITOR:	Tampa Bay Buccaneers	7	3	0	10	0	20
HOME:	Green Bay Packers	3	14	0	3	6	26

Scoring Plays

Team	Qtr	Time	Play Description (Extra Point) (Drive Info)	Visitor	Home
Buccaneers	1	9:52	C.Brate 28 yd. pass from J.Winston (P.Murray kick) (10-75, 5:08)	7	0
Packers	1	2:30	M.Crosby 37 yd. Field Goal (14-61, 7:22)	7	3
Packers	2	7:12	J.Williams 1 yd. run (M.Crosby kick) (5-45, 2:32)	7	10
Packers	2	4:17	D.Lowry 62 yd. fumble return (M.Crosby kick)	7	17
Buccaneers	2	0:13	P.Murray 36 yd. Field Goal (12-57, 4:04)	10	17
Buccaneers	4	14:31	P.Murray 30 yd. Field Goal (13-59, 5:50)	13	17
Buccaneers	4	6:02	C.Brate 11 yd. pass from J.Winston (P.Murray kick) (12-78, 7:02)	20	17
Packers	4	2:01	M.Crosby 22 yd. Field Goal (10-70, 4:01)	20	20
Packers	5	5:59	A.Jones 20 yd. run (8-72, 4:01) (8-72, 4:01)	20	26
Daid Attendan	co: 77 69	2/		Tir	no: 2:50

Paid Attendance: 77,684 Time: 2:59

Final Individual Statistics

	Tampa	Bay	Bucca	neers							Gre	en Ba	y Pac	kers			
RUSHING	•	•	ATT	YDS	AVG	LG	TD	RUSH	IING				ATT	YDS	AVG	LG	TD
P.Barber			23	102	4.4	19	0	J.Willi	ams				21	113	5.4	25	1
J.Rodgers			3	25	8.3	19	0	B.Hun	dley				7	66	9.4	18	0
J.Winston			5	18	3.6	15	0	A.Jone	es				1	20	20.0	20	1
C.Sims III			3	16	5.3	8	0										
B.Wilson			1	4	4.0	4	0										
Total			35	165	4.7	19	0	Total					29	199	6.9	25	2
PASSING	ATT	СМР	YDS	SK/YD	TD L	G IN	RT	PASS	ING		ATT	СМР	YDS	SK/YD	TD I	.G IN	RT
J.Winston	32	21	270	7/40	2 3	4 0	112.8	B.Hun	dley		22	13	84	2/7	0	14 1	48.3
Total	32	21	270	7/40	2 3	4 0	112.8	Total			22	13	84	2/7	0	14 1	48.3
PASS RECEIVING		TAR	REC	YDS	AVG	LG	TD	PASS	RECE	IVING		TAR	REC	YDS	AVG	LG	TD
P.Barber		4	4	41	10.3	34	0	J.Nels	on			8	5	17	3.4	6	0
A.Humphries		4	4	33	8.3	12	0	D.Ada	ıms			6	4	42	10.5	14	0
C.Brate		6	2	39	19.5	28	2	J.Willi				3	2	10	5.0	12	0
C.Sims III		2	2	35	17.5	22	0	L.Ken				1	1	11	11.0	11	0
M.Evans		6	2	33	16.5	17	0	R.Rod	lgers			2	1	4	4.0	4	0
D.Jackson		3	2	24	12.0	19	0	A.Ripk	kowski			1	0	0	0.0	0	0
C.Godwin		3	2	24	12.0	17	0	G.Allis				1	0	0	0.0	0	0
O.Howard		2	1	17	17.0	17	0										
A.Cross		1	1	13	13.0	13	0										
A.Auclair		1	1	11	11.0	11	0										
Total		32	21	270	12.9	34	2	Total				22	13	84	6.5	14	0
INTERCEPTIONS			NO	YDS	AVG	LG	TD	INTE	RCEP1	TIONS			NO	YDS	AVG	LG	TD
J.Evans			1	15	15.0	15	0										
Total			1	15	15.0	15	0	Total					0	0	0	0	0
PUNTING	NO	YDS	AVG	NET	ТВ	IN20	LG	PUNT	ING		NO	YDS	AVG	NET	ТВ	IN20	LG
B.Anger	5	176	35.2	34.8	0	2	52	J.Voge	el		4	181	45.3	42.3	0	0	57
Total	5	176	35.2	34.8	0	2	52	Total			4	181	45.3	42.3	0	0	57
PUNT RETURNS		NO	YDS	AVG	FC	LG	TD	PUNT	RETU	JRNS		NO	YDS	AVG	FC	LG	TD
A.Humphries		3	12	4.0	0	10	0	T.Dav	is			1	2	2.0	3	2	0
[DOWNED]		1	0	0.0	0	0	0	J.Whit	tehead			1	0	0.0	0	0	0
Total		3	12	4.0	0	10	0	Total				2	2	1.0	3	2	0
KICKOFF RETURNS	3	NO	YDS	AVG	FC	LG	TD	KICK	OFF R	ETURNS		NO	YDS	AVG	FC	LG	TD
J.Rodgers		1	20	20.0	0	20	0	T.Dav	ris			4	121	30.3	0	33	0
[TOUCHBACK]		4	0	0.0	0	0	0	[TOU	CHBAC	K]		2	0	0.0	0	0	0
Total		1	20	20.0	0	20	0	Total				4	121	30.3	0	33	0
Tampa Ba	y Buccan	eers															
FUMBLES				FUM	LOST	0	WN-REC	YDS	TD	FORCED	OPP	-REC	YDS	TD	OUT-	BDS	
J.Winston			-	2	. 1		2	-7	0	0	-	0	0	0		0	
E.Smith				1	C)	0	-9	0	0		0	0	0		0	
Total				3	1		2	-16	0	0		0	0	0		0	
Green Bay	Packers																
FUMBLES				FUM	LOST	0	WN-REC	YDS	TD	FORCED	OPP	P-REC	YDS	TD	OUT-	BDS	
K.Clark				C	C)	0	0	0	1		0	0	0		0	
D.Lowry				C	C)	0	0	0	0		1	62	1		0	
Total				C	C)	0	0	0	1		1	62	1		0	

Final Team Statistics

	Visitor Buccaneers	Home Packers
TOTAL FIRST DOWNS	25	16
By Rushing	8	10
By Passing	16	5
By Penalty	1	1
THIRD DOWN EFFICIENCY	9-16-56%	5-12-42%
FOURTH DOWN EFFICIENCY	0-0-0%	0-0-0%
TOTAL NET YARDS	395	276
Total Offensive Plays (inc. times thrown passing)	74	53
Average gain per offensive play	5.3	5.2
NET YARDS RUSHING	165	199
Total Rushing Plays	35	29
Average gain per rushing play	4.7	6.9
Tackles for a loss-number and yards	0-0	2-4
NET YARDS PASSING	230	77
Times thrown - yards lost attempting to pass	7-40	2-7
Gross yards passing	270	84
PASS ATTEMPTS-COMPLETIONS-HAD INTERCEPTED	32-21-0	22-13-1
Avg gain per pass play (inc.# thrown passing)	5.9	3.2
KICKOFFS Number-In End Zone-Touchbacks	6-2-2	5-5-4
PUNTS Number and Average	5-35.2	4-45.3
Had Blocked	0	0
FGs - PATs Had Blocked	0-0	0-0
Net Punting Average	34.8	42.3
TOTAL RETURN YARDAGE (Not Including Kickoffs)	27	2
No. and Yards Punt Returns	3-12	2-2
No. and Yards Kickoff Returns	1-20	4-121
No. and Yards Interception Returns	1-15	0-0
PENALTIES Number and Yards	8-74	7-47
FUMBLES Number and Lost	3-1	0-0
TOUCHDOWNS	2	3
Rushing	0	2
Passing	2	0
Fumbles	0	1
EXTRA POINTS Made-Attempts	2-2	2-2
Kicking Made-Attempts	2-2	2-2
FIELD GOALS Made-Attempts	2-2	2-2
RED ZONE EFFICIENCY	1-3-33%	1-3-33%
GOAL TO GO EFFICIENCY	1-2-50%	1-1-100%
SAFETIES	0	0
FINAL SCORE	20	26
TIME OF POSSESSION	37:17	26:44

Ball Possession And Drive Chart

Tampa Bay Buccaneers

#	Time Recd	Time Lost		How Ball Obtained	Drive Began	# Play	Yds Gain	Yds Pen	Net Yds	1st Down	Last Scrm	How Given Up
1	15:00	9:52	5:08	Kickoff	TB 25	10	75	0	75	4	GB 28	Touchdown
2	2:30	1:36		Kickoff	TB 25	3	2	0	2	0	TB 27	Punt
3	14:01	10:59		Punt	TB 26	5	19	5	24	2	50	Punt
4	10:46	9:44	1:02	Interception	TB 42	3	3	0	3	0	TB 45	Punt
5	7:12	4:17	2:55	Kickoff	TB 25	5	37	0	37	2	GB 30	Fumble
6	4:17	0:13	4:04	Kickoff	TB 25	12	52	5	57	4	* GB 18	Field Goal
7	12:58	6:55		Punt	TB 14	10	28	0	28	3	TB 42	Punt
8	5:21	14:31		Punt	TB 29	13	59	0	59	4	* GB 12	Field Goal
9	13:04	6:02	7:02	Punt	TB 22	12	96	-18	78	6	* GB 11	Touchdown
10	2:01	0:44	1:17	Kickoff	TB 20	3	8	-10	-2	0	TB 18	Punt

(253) Average TB 25

Green Bay Packers

#	Time Recd	Time Lost		How Ball Obtained	Drive Bogan	# Play	Yds	Yds Pen	Net Yds	1st Down	Last Scrm	How Given
	Recu	LUST	PU55	Obtained	Began	Play	Gain	Peli	ius	DOWII	SCIIII	Up
1	9:52	2:30		Kickoff	GB 20	14	71	-10	61	4	* TB 19	Field Goal
2	1:36	14:01	2:35	Punt	GB 26	4	26	-10	16	1	GB 42	Punt
3	10:59	10:46	0:13	Punt	GB 19	1	0	0	0	0	GB 19	Interception
4	9:44	7:12	2:32	Punt	TB 45	5	45	0	45	3	* TB 1	Touchdown
5	0:13	0:00	0:13	Kickoff	GB 33	1	-1	0	-1	0	GB 33	End of Half
6	15:00	12:58	2:02	Kickoff	GB 38	3	6	0	6	0	GB 44	Punt
7	6:55	5:21		Punt	GB 6	3	-2	0	-2	0	GB 4	Punt
8	14:31	13:04		Kickoff	GB 25	3	5	0	5	0	GB 30	Punt
9	6:02	2:01	4:01	Kickoff	GB 25	10	56	14	70	4	* TB 5	Field Goal
10	0:44	0:00	0:44	Punt	GB 38	3	-2	0	-2	0	GB 36	End of Half
11	10:00	5:59	4:01	Kickoff	GB 28	8	72	0	72	4	TB 20	Touchdown

(313) Average GB 28

^{*} inside opponent's 20

Time of	Possession by Quarter	1st	2nd	3rd	4th	ОТ	Total
Visitor	Tampa Bay Buccaneers	6:02	11:03	11:24	8:48	0:00	37:17
Home	Green Bay Packers	8:58	3:57	3:36	6:12	4:01	26:44

Kickoff Drive No.-Start AverageBuccaneers: 5 - TB 24
Packers: 6 - GB 28

Final Defensive Statistics

Tampa Bay Buccaneers			R	egular	Defens	ive Pl	ays				Special Teams						Misc			
	TKL	AST	СОМВ	SK	/ YDS	TFL	Q	IN	PD	FF	FR	TKL	AST	FF	FR	BL	TKL	AST	FF	FR
L.David	5	2	7	0	0	0	0	0	0	0	0	0	0	0	0	0	0	0	0	0
J.Evans	4	2	6	0	0	0	0	1	1	0	0	0	0	0	0	0	0	0	0	0
K.Alexander	2	4	6	0	0	0	0	0	0	0	0	0	0	0	0	0	0	0	0	0
B.Grimes	5	0	5	0	0	0	0	0	0	0	0	0	0	0	0	0	0	0	0	0
K.Tandy	4	1	5	0	0	0	0	0	0	0	0	0	0	0	0	0	0	0	0	0
R.Smith	2	3	5	0	0	0	0	0	1	0	0	0	0	0	0	0	0	0	0	0
W.Clarke	3	0	3	2	7	1	2	0	1	0	0	0	0	0	0	0	0	0	0	0
K.Beckwith	3	0	3	0	0	0	0	0	0	0	0	0	0	0	0	0	0	0	0	0
C.Conte	2	1	3	0	0	0	0	0	0	0	0	0	0	0	0	0	0	0	0	0
G.McCoy	2	0	2	0	0	2	. 0	0	0	0	0	0	0	0	0	0	0	0	0	0
R.McClain	1	0	1	0	0	0	0	0	0	0	0	2	0	0	0	0	0	0	0	0
C.Baker	1	0	1	0	0	0	0	0	0	0	0	0	0	0	0	0	0	0	0	0
S.Siliga	1	0	1	0	0	1	0	0	0	0	0	0	0	0	0	0	0	0	0	0
R.Russell	1	0	1	0	0	0	0	0	0	0	0	0	0	0	0	0	0	0	0	0
W.Gholston	0	0	0	0	0	0	1	0	0	0	0	0	0	0	0	0	0	0	0	0
D.Bond	0	0	0	0	0	0	0	0	0	0	0	1	0	0	0	0	0	0	0	0
P.Murray	0	0	0	0	0	0	0	0	0	0	0	1	0	0	0	0	0	0	0	0
F.Martino	0	0	0	0	0	0	0	0	0	0	0	1	0	0	0	0	0	0	0	0
C.Godwin	0	0	0	0	0	0	0	0	0	0	0	1	0	0	0	0	0	0	0	0
J.Rodgers	0	0	0	0	0	0	0	0	0	0	0	0	1	0	0	0	0	0	0	0
J.Winston	0	0	0	0	0	0	0	0	0	0	0	0	0	0	0	0	0	0	0	2
Total	36	13	49	2	7	4	3	1	3	0	0	6	1	0	0	0	0	0	0	2

TKL = Tackle AST = Assist COMB = Combined QH=QB Hit IN = Interception PD = Pass Defense FF = Forced Fumble FR = Fumble Recovery

Green Bay Packers			R	egular	Defens	ive Pla	iys				Special Teams							Misc		
	TKL	AST	СОМВ	SK	/ YDS	TFL (QН	IN	PD	FF	FR	TKL	AST	FF	FR	BL	TKL	AST	FF	FR
B.Martinez	5	6	11	0	0	0	1	0	1	0	0	1	0	0	0	0	0	0	0	0
J.Ryan	5	5	10	1	1	1	1	0	0	0	0	0	0	0	0	0	0	0	0	0
H.Clinton-Dix	7	2	9	0	0	0	0	0	0	0	0	0	0	0	0	0	0	0	0	0
C.Matthews	6	1	7	2.5	10	1	3	0	0	0	0	0	0	0	0	0	0	0	0	0
K.Clark	4	2	6	2	11	1	2	0	0	1	0	0	0	0	0	0	0	0	0	0
M.Burnett	3	3	6	0	0	0	0	0	1	0	0	0	0	0	0	0	0	0	0	0
N.Perry	2	3	5	0	0	0	1	0	0	0	0	0	0	0	0	0	0	0	0	0
D.Lowry	3	1	4	1	14	2	1	0	0	0	1	0	0	0	0	0	0	0	0	0
M.Daniels	1	3	4	0.5	4	0	2	0	0	0	0	0	0	0	0	0	0	0	0	0
J.Hawkins	3	0	3	0	0	0	0	0	2	0	0	0	0	0	0	0	0	0	0	0
D.House	3	0	3	0	0	0	0	0	0	0	0	0	0	0	0	0	0	0	0	0
J.Jones	3	0	3	0	0	0	0	0	0	0	0	0	0	0	0	0	0	0	0	0
K.Fackrell	2	0	2	0	0	0	1	0	0	0	0	0	0	0	0	0	0	0	0	0
D.Randall	2	0	2	0	0	0	0	0	1	0	0	0	0	0	0	0	0	0	0	0
Q.Dial	2	0	2	0	0	0	0	0	0	0	0	0	0	0	0	0	0	0	0	0
J.Thomas	1	0	1	0	0	1	0	0	0	0	0	0	0	0	0	0	0	0	0	0
A.Brooks	0	0	0	0	0	0	1	0	0	0	0	0	0	0	0	0	0	0	0	0
J.Whitehead	0	0	0	0	0	0	0	0	0	0	0	2	0	0	0	0	0	0	0	0
J.Janis	0	0	0	0	0	0	0	0	0	0	0	1	0	0	0	0	0	0	0	0
C.Linsley	0	0	0	0	0	0	0	0	0	0	0	0	0	0	0	0	1	0	0	0
Total	52	26	78	7	40	6	13	0	5	1	1	4	0	0	0	0	1	0	0	0

First Half Summary

	PERIOD SCORES		TIME OF POSSESSION
Buccaneers	7 3 = 10	Buccaneers	17:05
Packers	3 14 = 17	Packers	12:55

			——————————————————————————————————————			
Team	Qtr	Time	Play Description (Extra Point) (Drive Info)		Visitor	Home
Buccaneers	1	9:52	C.Brate 28 yd. pass from J.Winston (P.Murray kick) (10-75, 5:08)		7	0
Packers	1	2:30	M.Crosby 37 yd. Field Goal (14-61, 7:22)		7	3
Packers	2	7:12	J.Williams 1 yd. run (M.Crosby kick) (5-45, 2:32)		7	10
Packers	2	4:17	D.Lowry 62 yd. fumble return (M.Crosby kick)		7	17
Buccaneers	2	0:13	P.Murray 36 yd. Field Goal (12-57, 4:04)		10	17
				Tampa Bay Buccaneers	Green Bay Pa	ackers

	Tampa Bay Buccaneers	Green Bay Packers
TOTAL FIRST DOWNS	12	8
First Downs Rushing-Passing-by Penalty	1 - 10 - 1	5 - 3 - 0
THIRD DOWN EFFICIENCY	5-9-56%	3-5-60%
TOTAL NET YARDS	188	141
Total Offensive Plays	37	24
NET YARDS RUSHING	41	93
NET YARDS PASSING	147	48
Gross Yards Passing	164	48
Times thrown-yards lost attempting to pass	4-17	0-0
Pass Attempts-Completions-Had Intercepted	20 - 13 - 0	9 - 6 - 1
Punts-Number and Average	3 - 26	1 - 32
Penalties-Number and Yards	1 - 10	6 - 45
Fumbles-Number and Lost	1 - 1	0 - 0
Red Zone Efficiency	0-1-0%	1-2-50%
Average Drive Start	TB 28	GB 31

	Tam	pa Bay	Bucca	neers						Gre	en Bay	Packe	rs				
RUSHING			ATT	YDS	AVG	ì	LG	TD	RUSHING			ATT	YDS	AV	G	LG	TD
P.Barber			10	32	3.2	<u> </u>	6	0	J.Williams			11	66	6.	0	25	1
C.Sims III			1	5	5.0)	5	0	B.Hundley			4	27	6.	8	14	0
J.Rodgers			1	3	3.0)	3	0									
J.Winston			1	1	1.0)	1	0									
Total			13	41	3.2	<u> </u>	6	0	Total			15	93	6.	2	25	1
PASSING	ATT	СМР	YDS	SK/YD	TD	LG	IN	RT	PASSING	ATT	СМР	YDS	SK/YD	TD	LG	IN	RT
J.Winston	20	13	164	4/17	1	34	0	107.1	B.Hundley	9	6	48	0/0	0	13	1	40.3
Total	20	13	164	4/17	1	34	0	107.1	Total	9	6	48	0/0	0	13	1	40.3
PASS RECEIVING		TAR	REC	YDS	AVG	ì	LG	TD	PASS RECEIVING		TAR	REC	YDS	AV	G	LG	TD
P.Barber		3	3	41	13.7	,	34	0	D.Adams		3	3	28	9.	3	13	0
D.Jackson		2	2	24	12.0)	19	0	L.Kendricks		1	1	11	11.	0	11	0
A.Humphries		2	2	10	5.0)	8	0	J.Nelson		2	1	5	5.	0	5	0
C.Brate		4	1	28	28.0)	28	1	R.Rodgers		1	1	4	4.	0	4	0
O.Howard		1	1	17	17.0)	17	0	G.Allison		1	0	0	0.	0	0	0
A.Cross		1	1	13	13.0)	13	0	A.Ripkowski		1	0	0	0.	0	0	0
C.Sims III		1	1	13	13.0)	13	0									
A.Auclair		1	1	11	11.0)	11	0									
C.Godwin		1	1	7	7.0)	7	0									
M.Evans		4	0	0	0.0)	0	0									
Total		20	13	164	12.6	;	34	1	Total		9	6	48	8.	0	13	0

Tampa Bay Buccaneers Regular Defensive Plays Special Teams Misc

First Half Summary

	TKL	AST	COMB	SK	/ YDS	TFL	Q	IN	PD	FF	FR	TKL	AST	FF	FR	BL	TKL	AST	FF	FR
L.David	4	0	4	0	0	0	0	0	0	0	0	0	0	0	0	0	0	0	0	0
R.Smith	2	2	4	0	0	0	0	0	0	0	0	0	0	0	0	0	0	0	0	0
C.Conte	2	1	3	0	0	0	0	0	0	0	0	0	0	0	0	0	0	0	0	0
J.Evans	1	2	3	0	0	0	0	1	1	0	0	0	0	0	0	0	0	0	0	0
Total	9	5	14	0	0	0	0	1	1	0	0	0	0	0	0	0	0	0	0	0

Green Bay Packers		Regular Defensive Plays							Special Teams						Misc					
	TKL	AST	СОМВ	SK	/ YDS	TFL	QH	IN	PD	FF	FR	TKL	AST	FF	FR	BL	TKL	AST	FF	FR
H.Clinton-Dix	5	1	6	0	0	0	0	0	0	0	0	0	0	0	0	0	0	0	0	0
K.Clark	3	2	5	1	8	0	1	0	0	1	0	0	0	0	0	0	0	0	0	0
J.Ryan	3	2	5	1	1	1	1	0	0	0	0	0	0	0	0	0	0	0	0	0
B.Martinez	3	1	4	0	0	0	1	0	1	0	0	0	0	0	0	0	0	0	0	0
Total	14	6	20	2	9	1	3	0	1	1	0	0	0	0	0	0	0	0	0	0

Play By Play First Quarter 12/3/2017

GB wins the coin toss and elects to defer. TB elects to Receive, and GB elects to defend the north goal.

M.Crosby kicks 65 yards from GB 35 to end zone, Touchback.

Tampa Bay Buccaneers at 15:00

1-10-TB 25	(15:00) P.Barber left tackle to TB 30 for 5 yards (K.Clark, B.Martinez).	
2-5-TB 30	(14:23) J.Winston pass short right to A.Auclair to TB 41 for 11 yards (C.Matthews).	P1
<u>1-10-TB 41</u>	(13:46) P.Barber right tackle to TB 45 for 4 yards (D.Lowry; K.Clark).	
2-6-TB 45	(13:09) J.Winston pass short right to A.Cross pushed ob at GB 42 for 13 yards (M.Burnett).	P2
<u>1-10-GB 42</u>	(12:35) P.Barber left tackle to GB 41 for 1 yard (N.Perry).	
2-9-GB 41	(11:51) (Shotgun) J.Winston scrambles up the middle to GB 40 for 1 yard (Q.Dial).	
3-8-GB 40	(11:08) (Shotgun) J.Winston pass short middle to A.Humphries to GB 32 for 8 yards (D.House) [B.Martinez].	P3
1-10-GB 32	(10:40) J.Winston pass incomplete short middle to M.Evans.	
2-10-GB 32	(10:36) P.Barber right guard to GB 28 for 4 yards (M.Daniels).	
3-6-GB 28	(9:58) (Shotgun) J.Winston pass deep middle to C.Brate for 28 yards, TOUCHDOWN.	P4
	P.Murray extra point is GOOD, Center-G.Sanborn, Holder-B.Anger.	
	PENALTY on GB-D.Lowry, Defensive Offside, 5 yards, enforced between downs.	

TB 7 GB 0, 10 plays, 75 yards, 5:08 drive, 5:08 elapsed

P.Murray kicks 59 yards from TB 40 to GB 1. T.Davis pushed ob at TB 29 for 70 yards (R.McClain).

(9:43) J.Williams left end to GB 22 for 2 yards (C.Baker).

PENALTY on GB-V.Biegel, Offensive Holding, 10 yards, enforced at GB 30.

Green Bay Packers at 9:52, (1st play from scrimmage 9:43)

1-10-GB 20

	TD T CD 2 44 1	
4-6-TB 19	(2:34) M.Crosby 37 yard field goal is GOOD, Center-B.Goode, Holder-J.Vogel.	
3-6-TB 19	(2:39) (Shotgun) B.Hundley pass incomplete deep left to G.Allison.	
2-6-TB 19	(2:44) B.Hundley pass incomplete short right to A.Ripkowski.	
<u>1-10-TB 23</u>	(3:22) (Shotgun) B.Hundley pass short right to D.Adams to TB 19 for 4 yards (L.David).	
2-1-TB 27	(3:55) (Shotgun) B.Hundley pass short right to R.Rodgers pushed ob at TB 23 for 4 yards (L.David).	P4
<u>1-10-TB 36</u>	(4:32) J.Williams right guard to TB 27 for 9 yards (B.Grimes).	
3-2-TB 49	(5:14) (Shotgun) B.Hundley pass short middle to D.Adams to TB 36 for 13 yards (B.Grimes).	P3
2-1-TB 48	(5:58) U.John reported in as eligible. J.Williams left end to TB 49 for -1 yards (S.Siliga).	
<u>1-10-GB 43</u>	(6:37) (Shotgun) J.Williams left tackle to TB 48 for 9 yards (R.Smith).	
3-4-GB 38	(7:07) (Shotgun) B.Hundley pass short middle to J.Nelson to GB 43 for 5 yards (R.Smith; C.Conte).	P2
2-9-GB 33	(7:44) (Shotgun) J.Williams right guard to GB 38 for 5 yards (L.David).	
1-20-GB 22	(8:27) (Shotgun) B.Hundley pass short right to D.Adams to GB 33 for 11 yards (J.Evans).	
	PENALTY on GB-D.Bakhtiari, Offensive Holding, 10 yards, enforced at GB 32 - No Play.	
<u>1-10-GB 32</u>	(8:34) B.Hundley pass incomplete deep left to L.Kendricks.	
2-8-GB 22	(9:05) J.Williams up the middle to GB 32 for 10 yards (K.Beckwith).	R1
1 10 GB 20	(2.13) 8. Williams for old to GB 22 for 2 yards (C.Baker).	

TB 7 GB 3, 14 plays, 61 yards, 7:22 drive, 12:30 elapsed

R5

M.Crosby kicks 65 yards from GB 35 to end zone, Touchback.

Tampa Bay Buccaneers at 2:30

1-10-TB 25	(2:30) P.Barber up the middle to TB 27 for 2 yards (J.Ryan; K.Clark).
2-8-TB 27	(1:54) J.Winston pass incomplete short right to C.Brate (B.Martinez) [N.Perry].
3-8-TB 27	(1:48) (Shotgun) J.Winston pass incomplete short left to M.Evans (M.Burnett).
4-8-TB 27	(1:43) B.Anger punts 47 yards to GB 26, Center-G.Sanborn, fair catch by T.Davis.

Green Bay Packers at 1:36

1-10-GB 26	(1:36) (Shotgun) B.Hundley scrambles right end ran ob at GB 36 for 10 yards (C.Conte).
<u>1-10-GB 36</u>	(1:01) J.Williams right end to GB 41 for 5 yards (L.David, S.Siliga).
	Penalty on GB-C.Linsley, Offensive Holding, declined. PENALTY on GB-L.Kendricks, Tripping, 10 yards, enforced at GB 36 - No Play.

1-20-GB 26 (:35) J.Williams up the middle to GB 27 for 1 yard (J.Evans; K.Alexander).

			owns		Efficiencies			
Poss	R	P	\mathbf{X}	T	3 Down	4 Down		
6:02	0	4	0	4	2/3	0/0		
8:58	2	3	0	5	2/3	0/0		
	6:02	6:02 0	6:02 0 4	6:02 0 4 0	6:02 0 4 0 4	6:02 0 4 0 4 2/3		

Second Quarter Play By Play 12/3/2017 Green Bay Packers continued. 2-19-GB 27 (15:00) (Shotgun) B.Hundley scrambles right end ran ob at GB 31 for 4 yards (L.David). 3-15-GB 31 (14:25) (Shotgun) B.Hundley pass short left to L.Kendricks to GB 42 for 11 yards (R.Smith; K.Alexander). Penalty on GB-R.Cobb, Offensive Pass Interference, declined. (14:08) J.Vogel punts 32 yards to TB 26, Center-B.Goode, downed by GB-M.Evans. 4-4-GB 42 Tampa Bay Buccaneers at 14:01 1-10-TB 26 (14:01) J.Winston pass short middle to O.Howard to TB 43 for 17 yards (H.Clinton-Dix). P5 Penalty on GB-M.Burnett, Defensive Holding, declined. 1-10-TB 43 (13:42) (No Huddle, Shotgun) P.Barber left end pushed ob at TB 49 for 6 yards (D.Randall). 2-4-TB 49 (13:20) PENALTY on GB-M.Daniels, Neutral Zone Infraction, 5 yards, enforced at TB 49 - No Play. X6 1-10-GB 46 (13:05) L.Wester reported in as eligible. P.Barber right guard to GB 44 for 2 yards (J.Jones). 2-8-GB 44 (12:28) (Shotgun) J.Winston pass short left to A.Humphries to GB 42 for 2 yards (J.Ryan). 3-6-GB 42 (11:44) (Shotgun) J.Winston sacked at 50 for -8 yards (sack split by C.Matthews and M.Daniels). 4-14-50 (11:07) B.Anger punts 31 yards to GB 19, Center-G.Sanborn, fair catch by T.Davis. Green Bay Packers at 10:59 1-10-GB 19 (10:59) B.Hundley pass deep middle intended for J.Nelson INTERCEPTED by J.Evans at TB 37. J.Evans to GB 34 for 29 yards (C.Linsley). PENALTY on TB-K.Alexander, Illegal Block Above the Waist, 10 yards, enforced at GB 48. Tampa Bay Buccaneers at 10:46 1-10-TB 42 (10:46) J.Rodgers left end to TB 45 for 3 yards (J.Ryan). 2-7-TB 45 (10:07) J.Winston pass incomplete deep left to M.Evans. GB-D.House was injured during the play. 3-7-TB 45 (9:59) (Shotgun) J.Winston pass incomplete short left to M.Evans (J.Hawkins). 4-7-TB 45 (9:53) B.Anger punts 0 yards to TB 45, Center-G.Sanborn. J.Whitehead to TB 45 for no gain (D.Bond). K. Fackrell deflected the punt. Green Bay Packers at 9:44 1-10-TB 45 (9:44) J.Williams left end pushed ob at TB 20 for 25 yards (R.Smith). R6 R7 1-10-TB 20 (9:07) B. Hundley scrambles left end ran ob at TB 6 for 14 yards (C.Conte). (8:32) (Shotgun) J.Williams left guard to TB 1 for 5 yards (R.Russell). 1-6-TB 6 2-1-TB 1 (7:57) (Shotgun) J.Williams up the middle to TB 1 for no gain (K.Alexander; J.Evans). 3-1-TB 1 (7:17) U.John reported in as eligible. J.Williams left end for 1 yard, TOUCHDOWN. **R**8 M.Crosby extra point is GOOD, Center-B.Goode, Holder-J.Vogel. TB 7 GB 10, 5 plays, 45 yards, 2:32 drive, 7:48 elapsed M.Crosby kicks 65 yards from GB 35 to end zone, Touchback. Tampa Bay Buccaneers at 7:12 1-10-TB 25 **P**7 (7:12) J.Winston pass short left to P.Barber to GB 41 for 34 yards (M.Burnett; J.Ryan). 1-10-GB 41 (6:33) (No Huddle) P.Barber right tackle to GB 40 for 1 yard (H.Clinton-Dix). 2-9-GB 40 (5:50) (Shotgun) J.Winston pass short right to D.Jackson to GB 35 for 5 yards (B.Martinez). 3-4-GB 35 (5:11) (No Huddle, Shotgun) C.Sims III left tackle to GB 30 for 5 yards (H.Clinton-Dix). **R8** 1-10-GB 30 (4:31) L.Wester reported in as eligible. J.Winston sacked at GB 38 for -8 yards (K.Clark), FUMBLES (K.Clark) [K.Clark], RECOVERED by GB-D.Lowry at GB 38. D.Lowry for 62 yards, TOUCHDOWN. Green Bay Packers at 4:17 M.Crosby extra point is GOOD, Center-B.Goode, Holder-J.Vogel. TB 7 GB 17, 0 plays, 62 yards, 0:00 drive, 10:43 elapsed M.Crosby kicks 65 yards from GB 35 to end zone, Touchback. Tampa Bay Buccaneers at 4:17 1-10-TB 25 (4:17) PENALTY on GB-D.Lowry, Encroachment, 5 yards, enforced at TB 25 - No Play. 1-5-TB 30 (4:17) (Shotgun) J.Winston pass short right to P.Barber to TB 36 for 6 yards (B.Martinez, H.Clinton-Dix). P9 1-10-TB 36 (3:47) (No Huddle, Shotgun) J. Winston sacked at TB 35 for -1 yards (J.Ryan). 2-11-TB 35 (3:09) P.Barber left tackle to TB 37 for 2 yards (C.Matthews). 3-9-TB 37 (2:26) (Shotgun) J.Winston pass short right to C.Sims III pushed ob at 50 for 13 yards (H.Clinton-Dix). P10 Two-Minute Warning P11 1-10-50 (2:00) (Shotgun) J.Winston pass deep right to D.Jackson ran ob at GB 31 for 19 yards (H.Clinton-Dix).

1-10-GB 31

(1:54) (Shotgun) P.Barber left guard to GB 26 for 5 yards (K.Clark).

	TB 10 GB 17, 12 plays, 57 yards, 1 penalty, 4:04 drive, 14:47 elapsed	
4-9-GB 18	(:17) P.Murray 36 yard field goal is GOOD, Center-G.Sanborn, Holder-B.Anger.	
3-9-GB 18	(:21) (Shotgun) J.Winston pass incomplete deep middle to C.Brate.	
2-9-GB 18	(:27) (Shotgun) J.Winston pass incomplete short right to C.Brate (D.Randall) [M.Daniels].	
	Timeout #2 by TB at 00:27.	
<u>1-10-GB 19</u>	(:33) (Shotgun) J.Winston pass short right to P.Barber to GB 18 for 1 yard (B.Martinez).	
	Timeout #1 by TB at 00:34.	
3-5-GB 26	(:40) (Shotgun) J.Winston pass short middle to C.Godwin to GB 19 for 7 yards (D.Randall, M.Burnett).	P12
2-5-GB 26	(1:19) (Shotgun) J.Winston sacked at GB 26 for 0 yards (C.Matthews).	
	. I	

P.Murray kicks 64 yards from TB 35 to GB 1. T.Davis to GB 33 for 32 yards (R.McClain).

Green Bay Packers at 0:13, (1st play from scrimmage 0:08)

1-10-GB 33 (:08) B.Hundley kneels to GB 32 for -1 yards.

END OF QUARTER		Time	F	irst D	owns		Efficiencies			
	Score	Poss	R	R P		T	3 Down	4 Down		
Tampa Bay Buccaneers	10	11:03	1	6	1	8	3/6	0/0		
Green Bay Packers	17	3:57	3	0	0	3	1/2	0/0		

Tampa Bay Buccaneers vs Green Bay Packers at Lambeau Field Third Quarter **Play By Play** 12/3/2017 GB elects to Receive, and TB elects to defend the goal. P.Murray kicks 60 yards from TB 35 to GB 5. T.Davis to GB 38 for 33 yards (P.Murray). Green Bay Packers at 15:00, (1st play from scrimmage 14:52) 1-10-GB 38 (14:52) B.Hundley pass short right to J.Nelson to GB 41 for 3 yards (B.Grimes). 2-7-GB 41 (14:24) B.Hundley pass short right to J.Nelson to GB 44 for 3 yards (B.Grimes). 3-4-GB 44 (13:46) (Shotgun) B.Hundley sacked at GB 44 for 0 yards (W.Clarke). 4-4-GB 44 (13:09) J.Vogel punts 42 yards to TB 14, Center-B.Goode. A.Humphries ran ob at TB 25 for 11 yards (B.Martinez). PENALTY on TB-R.McClain, Offensive Holding, 10 yards, enforced at TB 24. Tampa Bay Buccaneers at 12:58 (12:58) P.Barber up the middle to TB 22 for 8 yards (J.Ryan). 1-10-TB 14 2-2-TB 22 (12:23) P.Barber left tackle to TB 23 for 1 yard (J.Ryan; M.Daniels). 3-1-TB 23 (11:40) (Shotgun) P.Barber right guard to TB 26 for 3 yards (N.Perry). R13 (11:04) J.Winston sacked at TB 20 for -6 yards (C.Matthews). 1-10-TB 26 2-16-TB 20 (10:27) (No Huddle, Shotgun) J.Winston pass short middle to C.Godwin to TB 37 for 17 yards (H.Clinton-Dix). P14 1-10-TB 37 (9:44) D.Smith reported in as eligible. P.Barber left guard to TB 43 for 6 yards (J.Jones). 2-4-TB 43 (9:09) P.Barber right guard to TB 49 for 6 yards (J.Ryan; B.Martinez). R15 1-10-TB 49 (8:27) J. Winston pass incomplete short middle to C.Brate [A.Brooks]. 2-10-TB 49 (8:23) P.Barber right tackle to GB 44 for 7 yards (K.Fackrell). 3-3-GB 44 (7:38) (Shotgun) J.Winston sacked at TB 42 for -14 yards (D.Lowry). 4-17-TB 42 (7:03) B.Anger punts 52 yards to GB 6, Center-G.Sanborn, fair catch by T.Davis. Green Bay Packers at 6:55

1-10-GB 6	(6:55) J.Williams left end to GB 11 for 5 yards (K.Beckwith).
2-5-GB 11	(6:21) B.Hundley pass incomplete deep left to D.Adams.
3-5-GB 11	(6:14) (Shotgun) B.Hundley sacked at GB 4 for -7 yards (W.Clarke).
4-12-GB 4	$(5:32)\ J. Vogel\ punts\ 57\ yards\ to\ TB\ 39,\ Center-B. Goode.\ A. Humphries\ pushed\ ob\ at\ TB\ 40\ for\ 1\ yard\ (J. Whitehead).$
	PENALTY on TB-A.Cross, Offensive Holding, 10 yards, enforced at TB 39.

Tampa Bay Buccaneers at 5:21

1-10-TB 29	(5:21) J.Winston pass short left to P.Barber to TB 29 for no gain (J.Ryan, N.Perry).	
2-10-TB 29	(4:43) P.Barber right tackle to TB 48 for 19 yards (J.Jones). GB-K.Clark was injured during the play.	R16
<u>1-10-TB 48</u>	(4:03) P.Barber right guard to GB 43 for 9 yards (M.Daniels; M.Burnett).	
2-1-GB 43	(3:24) L. Wester reported in as eligible. P.Barber up the middle to GB 40 for 3 yards (K.Fackrell, B.Martinez).	R17
<u>1-10-GB 40</u>	(2:41) B.Wilson right end pushed ob at GB 36 for 4 yards (B.Martinez).	
2-6-GB 36	(2:04) (Shotgun) J.Rodgers up the middle to GB 17 for 19 yards (J.Hawkins).	R18
<u>1-10-GB 17</u>	(1:36) (No Huddle, Shotgun) J.Rodgers left end to GB 14 for 3 yards (B.Martinez, N.Perry). GB-D.Randall was injured during the play.	
2-7-GB 14	(:59) (Shotgun) J.Winston pass incomplete short left to D.Jackson.	
3-7-GB 14	(:55) (Shotgun) J.Winston pass short middle to A.Humphries to GB 3 for 11 yards (J.Hawkins, B.Martinez).	P19
<u>1-3-GB 3</u>	(:08) P.Barber left guard to GB 3 for no gain (Q.Dial, J.Ryan).	

END OF QUARTER		First Downs				Efficiencies		
	Score	Poss	R	P	X	T	3 Down	4 Down
Tampa Bay Buccaneers	10	11:24	5	2	0	7	2/3	0/0
Green Bay Packers	17	3:36	0	0	0	0	0/2	0/0

Fourth Quarter Play By Play 12/3/2017

Tampa Bay Buccaneers continued.

2-3-GB 3 (15:00) J. Winston pass incomplete short middle to C. Godwin (J. Hawkins) [K. Fackrell].

3-3-GB 3 (14:54) (Shotgun) J.Winston Aborted. E.Smith FUMBLES at GB 3, recovered by TB-J.Winston at GB 12. J.Winston to GB 12 for no gain

(D.Lowry).

Penalty on TB-J.Winston, Illegal Motion, declined.

4-12-GB 12 (14:33) P.Murray 30 yard field goal is GOOD, Center-G.Sanborn, Holder-B.Anger.

TB 13 GB 17, 13 plays, 59 yards, 5:50 drive, 0:29 elapsed

P.Murray kicks 65 yards from TB 35 to end zone, Touchback.

Green Bay Packers at 14:31

1-10-GB 25	(14:31) J.Williams left end to GB 33 for 8 yards (R.Smith; L.David).

- 2-2-GB 33 (14:03) J.Williams left guard to GB 30 for -3 yards (G.McCoy).
- 3-5-GB 30 (13:19) (Shotgun) B.Hundley pass incomplete short middle to D.Adams (R.Smith).
- 4-5-GB 30 (13:15) J.Vogel punts 50 yards to TB 20, Center-B.Goode. A.Humphries to TB 22 for 2 yards (J.Janis).

Tampa Bay Buccaneers at 13:04

2-10-GB 28

2-4-GB 10

1-10-TB 22	(13:04) J.Winston scrambles left end ran ob at TB 37 for 15 yards (M.Burnett).	R20
------------	--	-----

1-10-TB 37 (12:37) P.Barber right guard to TB 38 for 1 yard (C.Matthews, B.Martinez).

2-9-TB 38 (12:00) PENALTY on TB-J.Sweezy, False Start, 5 yards, enforced at TB 38 - No Play.

2-14-TB 33 (11:35) (Shotgun) J.Winston pass short left to C.Sims III to GB 45 for 22 yards (H.Clinton-Dix). P21

P22

R24

P25

R9

R10 P11

X12

1-10-GB 45 (10:54) J.Winston pass short right to M.Evans to GB 28 for 17 yards (J.Hawkins).

(10:03) P.Barber left tackle to GB 28 for no gain (D.Lowry).

1-10-GB 28 (10:07) J.Winston pass incomplete short middle to O.Howard.

3-10-GB 28 (9:21) (Shotgun) J.Winston pass short middle to A.Humphries to GB 16 for 12 yards (M.Burnett).

P23

1-10-GB 16 (8:53) (No Huddle, Shotgun) P.Barber left end pushed ob at GB 13 for 3 yards (D.House).

PENALTY on TB-E.Smith, Offensive Holding, 10 yards, enforced at GB 16 - No Play.

1-20-GB 26 (8:29) (Shotgun) J. Winston pass short middle to M. Evans to GB 10 for 16 yards (D. House).

(8:01) (No Huddle, Shotgun) P.Barber right tackle to GB 3 for 7 yards (D.House, H.Clinton-Dix).

1-3-GB 3 (7:18) L.Wester reported in as eligible. PENALTY on GB-M.Daniels, Encroachment, 2 yards, enforced at GB 3 - No Play.

1-1-GB 1 (7:00) J.Winston FUMBLES (Aborted) at GB 7, and recovers at GB 8. J.Winston to GB 8 for no gain (J.Thomas).

2-8-GB 8 (6:14) (Shotgun) J.Winston up the middle to GB 6 for 2 yards. J.Winston pass short middle to D.Jackson for 6 yards, TOUCHDOWN

NULLIFIED by Penalty.

PENALTY on TB-J. Winston, Illegal Forward Pass, 5 yards, enforced at GB 6.

3-11-GB 11 (6:06) (Shotgun) J.Winston pass short left to C.Brate for 11 yards, TOUCHDOWN.

P.Murray extra point is GOOD, Center-G.Sanborn, Holder-B.Anger.

TB 20 GB 17, 12 plays, 78 yards, 1 penalty, 7:02 drive, 8:58 elapsed

P.Murray kicks 65 yards from TB 35 to end zone, Touchback.

Green Bay Packers at 6:02, (1st play from scrimmage 6:01)

1-10-GB 25	(6:01) (Shotgun) B.Hundley pass short left to J.Nelson to GB 31 for 6 yards (J.Evans).
------------	--

2-4-GB 31 (5:28) J. Williams right guard to GB 36 for 5 yards (R.McClain, K.Tandy).

1-10-GB 36 (4:53) (Shotgun) J.Williams up the middle to GB 44 for 8 yards (K.Beckwith).

2-2-GB 44 (4:22) B.Hundley pass incomplete short left to J.Nelson.

3-2-GB 44 (4:14) (Shotgun) B.Hundley right end pushed ob at TB 42 for 14 yards (K.Tandy).

1-10-TB 42 (4:07) (Shotgun) B.Hundley pass short right to D.Adams to TB 28 for 14 yards (J.Evans) [W.Gholston].

PENALTY on TB-W. Gholston, Roughing the Passer, 14 yards, enforced at TB 28.

(4:04) J.Williams right end to TB 12 for 2 yards (K.Alexander). 1-10-TB 14

2-8-TB 12 (3:27) J.Williams right tackle to TB 5 for 7 yards (B.Grimes).

3-1-TB 5 (2:47) (Shotgun) B. Hundley pass short left to J. Nelson to TB 5 for no gain (J. Evans).

4-1-TB 5 (2:03) M.Crosby 22 yard field goal is GOOD, Center-B.Goode, Holder-J.Vogel.

TB 20 GB 20, 10 plays, 70 yards, 1 penalty, 4:01 drive, 12:59 elapsed

M.Crosby kicks 65 yards from GB 35 to TB 0. J.Rodgers to TB 20 for 20 yards (J.Whitehead).

Two-Minute Warning

Tampa Bay Buccaneers at 2:01, (1st play from scrimmage 1:54)

1-10-TB 20 (1:54) (Shotgun) J.Winston pass short left to C.Sims III to TB 40 for 20 yards (J.Whitehead).

PENALTY on TB-E.Smith, Illegal Block Above the Waist, 10 yards, enforced at TB 20 - No Play.

1-20-TB 10 (1:46) C.Sims III right guard to TB 13 for 3 yards (N.Perry; B.Martinez).

2-17-TB 13 (1:09) (Shotgun) J.Winston sacked at TB 10 for -3 yards (K.Clark). Timeout #1 by GB at 01:00.

3-20-TB 10 (1:00) (Shotgun) C.Sims III right guard to TB 18 for 8 yards (C.Matthews).

Timeout #2 by GB at 00:55.

4-12-TB 18 (:54) B.Anger punts 46 yards to GB 36, Center-G.Sanborn. T.Davis to GB 38 for 2 yards (F.Martino, J.Rodgers).

Green Bay Packers at 0:44

1-10-GB 38 (:44) (Shotgun) B.Hundley pass incomplete short left to J.Williams (W.Clarke).

2-10-GB 38 (:40) (Shotgun) B.Hundley pass short left to J.Williams to GB 36 for -2 yards (G.McCoy, L.David).

Timeout #1 by TB at 00:07.

3-12-GB 36 (:07) (Shotgun) B.Hundley pass incomplete deep right to R.Rodgers.

END OF QUARTER		First Downs				Efficiencies		
	Score	Poss	R	P	X	T	3 Down	4 Down
Tampa Bay Buccaneers	20	8:48	2	4	0	6	2/4	0/0
Green Bay Packers	20	6:12	2	1	1	4	1/4	0/0

Play By Play Overtime 12/3/2017

GB wins toss, elects to Receive, and TB elects to defend the North goal.

P.Murray kicks 64 yards from TB 35 to GB 1. T.Davis to GB 28 for 27 yards (C.Godwin).

Green Bay Packers at 10:00, (1st play from scrimmage 9:53)

Green Bay Packers

1-10-GB 28	(9:53) (Shotgun) J.Williams right tackle to GB 30 for 2 yards (K.Tandy).	
2-8-GB 30	(9:20) J.Williams left tackle to GB 34 for 4 yards (W.Clarke).	
3-4-GB 34	(8:38) (Shotgun) B.Hundley scrambles right end ran ob at GB 41 for 7 yards (K.Tandy).	R13
<u>1-10-GB 41</u>	(8:04) B.Hundley pass incomplete deep left to J.Nelson.	
2-10-GB 41	(7:58) (Shotgun) B.Hundley right end to TB 41 for 18 yards (L.David).	R14
<u>1-10-TB 41</u>	(7:20) (Shotgun) J.Williams left tackle to TB 32 for 9 yards (K.Tandy, K.Alexander).	
2-1-TB 32	(6:42) (Shotgun) B.Hundley pass short right to J.Williams pushed ob at TB 20 for 12 yards (K.Alexander).	P15
<u>1-10-TB 20</u>	(6:08) A.Jones left end for 20 yards, TOUCHDOWN.	R16

1/1

0/0

		TB 20 G	В 26,	8 pla	ys, 72	yards,	4:01 drive, 9	9:01 elapsed
END OF QUARTER		Time	F	irst D	owns		Effici	encies
	Score	Poss	R	P	\mathbf{X}	T	3 Down	4 Down
Tampa Ray Ruccaneers	20	0.00	0	0	0	0	0/0	0/0

4:01

26

Miscellaneous Statistics Report

Tampa Bay Buccaneers vs Green Bay Packers 12/3/2017 at Lambeau Field

Ton	Longest	Dlave for	Tamna	Bay Buccane	arc
ren	Longest	Plays for	i alliba	Day Duccane	3FS

Yards	Qtr	Play Start	Play Description
34	2	1-10-TB 25	(7:12) J.Winston pass short left to P.Barber to GB 41 for 34 yards (M.Burnett; J.Ryan).
28	1	3-6-GB 28	(9:58) (Shotgun) J.Winston pass deep middle to C.Brate for 28 yards, TOUCHDOWN.
22	4	2-14-TB 33	(11:35) (Shotgun) J.Winston pass short left to C.Sims III to GB 45 for 22 yards (H.Clinton-Dix).
19	2	1-10-50	(2:00) (Shotgun) J.Winston pass deep right to D.Jackson ran ob at GB 31 for 19 yards (H.Clinton-Dix).
19	3	2-10-TB 29	(4:43) P.Barber right tackle to TB 48 for 19 yards (J.Jones). GB-K.Clark was injured during the play.
19	3	2-6-GB 36	(2:04) (Shotgun) J.Rodgers up the middle to GB 17 for 19 yards (J.Hawkins).
17	2	1-10-TB 26	(14:01) J.Winston pass short middle to O.Howard to TB 43 for 17 yards (H.Clinton-Dix). Penalty on GB-M.Burnett, Defensive Holding, declined.
17	3	2-16-TB 20	(10:27) (No Huddle, Shotgun) J.Winston pass short middle to C.Godwin to TB 37 for 17 yards (H.Clinton-Dix).
17	4	1-10-GB 45	(10:54) J.Winston pass short right to M.Evans to GB 28 for 17 yards (J.Hawkins).
16	4	1-20-GB 26	(8:29) (Shotgun) J.Winston pass short middle to M.Evans to GB 10 for 16 yards (D.House).

Ten Longest Plays for Green Bay Packers

Yards	Qtr	Play Start	Play Description
28	4	1-10-TB 42	(4:07) (Shotgun) B.Hundley pass short right to D.Adams to TB 28 for 14 yards (J.Evans) [W.Gholston].
25	2	1-10-TB 45	(9:44) J.Williams left end pushed ob at TB 20 for 25 yards (R.Smith).
20	5	1-10-TB 20	(6:08) A.Jones left end for 20 yards, TOUCHDOWN.
18	5	2-10-GB 41	(7:58) (Shotgun) B.Hundley right end to TB 41 for 18 yards (L.David).
14	2	1-10-TB 20	(9:07) B.Hundley scrambles left end ran ob at TB 6 for 14 yards (C.Conte).
14	4	3-2-GB 44	(4:14) (Shotgun) B.Hundley right end pushed ob at TB 42 for 14 yards (K.Tandy).
13	1	3-2-TB 49	(5:14) (Shotgun) B.Hundley pass short middle to D.Adams to TB 36 for 13 yards (B.Grimes).
12	5	2-1-TB 32	(6:42) (Shotgun) B.Hundley pass short right to J.Williams pushed ob at TB 20 for 12 yards (K.Alexander).
11	1	1-20-GB 22	(8:27) (Shotgun) B.Hundley pass short right to D.Adams to GB 33 for 11 yards (J.Evans).
11	2	3-15-GB 31	(14:25) (Shotgun) B.Hundley pass short left to L.Kendricks to GB 42 for 11 yards (R.Smith; K.Alexander).

Touchdown Sco	oring Information	Offense	Defense	Special Teams
VISITOR	Tampa Bay Buccaneers	2	0	0
HOME	Green Bay Packers	2	1	0

Player Scoring Information

Club	Player	TD	Rush TD	Rec K TD	O TD	Punt In TD	t TD	Fum TD	Misc TD	FG	ХP	_	2Pt Rec	Sfty	Points
TB	C.Brate	0	0	2	0	0	0	0	0	0	0	0	0	0	12
TB	P.Murray	0	0	0	0	0	0	0	0	2	2	0	0	0	8
GB	M.Crosby	0	0	0	0	0	0	0	0	2	2	0	0	0	8
GB	A.Jones	0	1	0	0	0	0	0	0	0	0	0	0	0	6
GB	J.Williams	0	1	0	0	0	0	0	0	0	0	0	0	0	6

Possession Detail	First H	alf	Second	Half	Game			
	Visitor	Home	Visitor	Home	Visitor	Home		
Largest Lead	7	10	3	6	7	10		
Drives Leading	3	1	0	3	3	4		
Time of Possession Leading	4:58	0:13	0:00	5:03	4:58	5:16		
Largest Deficit	-10	-7	-6	-3	-10	-7		
Drives Trailing	2	4	3	1	5	5		
Time of Possession Trailing	6:59	12:42	18:55	4:01	25:54	16:43		
Times Score Tied Up		0		1		1		
Lead Changes		2		2		4		

Playtime Percentage

Percent of playtime per player on offense, defense and special teams

Green Ra

	Tampa Bay Buccaneers						Gre	Green Bay Packers					
		Offense	Defense	Special 1	Гeams			Offens	e Defen	se Sp	ecial 1	Геатѕ	
C Benenoch	Т	76 100%		4	14%	L Taylor	G	55 100	%		4	14%	
D Smith	Т	76 100%		4	14%	D Bakhtiari	Т	55 100	%		4	14%	
K Pamphile	G	76 100%		4	14%	J Evans	G	55 100	%		4	14%	
J Sweezy	G	76 100%		4	14%	J Spriggs	Т	55 100	%		4	14%	
J Winston	QB	76 100%				B Hundley	QB	55 100	%				
E Smith	G	76 100%				C Linsley	С	55 100	%				
M Evans	WR	66 87%				J Nelson	WR	50 91	%				
O Howard	TE	55 72%		4	14%	D Adams	WR	49 89	%				
P Barber	RB	52 68%				J Williams	RB	48 87	%				
D Jackson	WR	49 64%				R Cobb	WR	41 75	%				
A Humphries	WR	42 55%		4	14%	L Kendricks	TE	30 55	%				
C Brate	TE	32 42%				R Rodgers	TE	29 53	%		10	36%	
C Sims	RB	19 25%		5	18%	A Ripkowski	FB	12 22	%		12	43%	
C Godwin	WR	17 22%		20	71%	G Allison	WR	9 16			16	57%	
A Cross	FB	14 18%		20	71%	U John	Т		%		4	14%	
A Auclair	TE	14 18%		14	50%	A Jones	RB		%		·	2.70	
L Wester	Т	6 8%		4	14%	T Davis	WR		%		15	54%	
J Rodgers	RB	5 7%		10	36%	J Janis	WR		%		14	50%	
B Wilson	WR	5 7%		6	21%	B Martinez	LB	1 2	76 10	N0/ ₆	7	25%	
F Martino	WR	4 5%		20	71%		FS		76 10 76 10		4		
K Alexander	LB		55 100%	4	14%	H Clinton-Dix					4	14%	
J Evans	SS		55 100%	4	14%	M Burnett	SS		76 10		_	210/	
G McCoy	DT		55 100%	4	14%	D House	CB			7%	6	21%	
L David	LB		55 100%	4	14%	J Jones	SS			9%	5	18%	
R Smith	СВ		54 98%	4	14%	M Daniels	DT			6%	4	14%	
B Grimes	СВ		54 98%			N Perry	LB 			4%	5	18%	
R McClain	СВ		41 75%	14	50%	C Matthews	LB			4%			
R Russell	DE		35 64%			D Randall	СВ			8%			
W Clarke	DE		34 62%	15	54%	J Ryan	LB			7%	10	36%	
K Beckwith	LB		32 58%	9	32%	D Lowry	DE			0%	8	29%	
W Gholston	DE		32 58%	4	14%	K Clark	NT			0%	4	14%	
C Baker	DT		32 58%			K Fackrell	LB			1%	23	82%	
K Tandy	FS		30 55%	22	79%	A Brooks	LB		29 3	8%			
C Conte	SS		25 45%	8	29%	Q Dial	NT		26 3·	4%	8	29%	
S Siliga	DT		12 22%	8	29%	J Whitehead	FS		23 3	0%	22	79%	
A Glanton	LB		1 2%	20	71%	J Hawkins	СВ		14 1	8%	10	36%	
D Bond	LB		1 2%	20	71%	J Thomas	LB		10 1	3%	19	68%	
P O'Connor	DE		1 2%	4	14%	M Evans	SS				23	82%	
J Elliott	СВ		1 2%	4	14%	V Biegel	LB				15	54%	
P Murray	K			10	36%	L Pipkins	СВ				10	36%	
B Anger	Р			9	32%	M Crosby	K				9	32%	
G Sanborn	LS			9	32%	B Goode	LS				9	32%	
D Olatoye	СВ			9	32%	J Vogel	Р				8	29%	
-						J Kerridge	FB				7	25%	
						D Mays	RB				5	18%	