

#### NEWS RELEASE

ONE COWBOYS WAY \* FRISCO, TEXAS 75034 \* P:972.497.4959 \* WWW.DALLASCOWBOYS.COM

REGULAR SEASON GAME #13 SUNDAY, DECEMBER 10, 2017 DALLAS COWBOYS AT NEW YORK GIANTS METLIFE STADIUM — 12:00 P.M. (CST)

#### **PUBLIC RELATIONS CONTACTS**

		rdalrymple@dallascowboys.net
Scott Agulnek	.972-497-4956.	sagulnek@dallascowboys.net
Joe Trahan	.972-497-4552.	jtrahan@dallascowboys.net
Dave Abbruzese		. dabbruzese@dallascowboys.net
Emily Robbins	.972-497-4359.	erobbins@dallascowboys.net
Whitney Faulkner	.972-497-4955.	wfaulkner@dallascowboys.net
Cameron Kelly	.972-497-4252.	ckelly@dallascowboys.net

#### QUICK FACTS:



Dallas Cowboys (6-6) AT New York Giants (2-10)

#### Series Record:

Dallas leads the series 63-46-2



@ Dallas 19, New York 3, Sept. 10, 2017

#### Last Meeting in New York:

New York 10, Dallas 7, Dec. 11, 2016

#### **Last Cowboys Win:**

@ Dallas 19, New York 3, Sept. 10, 2017

#### Series Streak:

Dallas has won six of the last nine.

#### RADIO & TELEVISION

#### RADIO

KRLD-FM - 105.3 The Fan

Play-by-Play: Brad Sham Analyst: Babe Laufenberg Sideline Reporter: Kristi Scales

Tune into 105.3 The Fan for pregame and postgame coverage before and after every Dallas Cowboys game.

#### KMVK-FM 107.5 Mega (Spanish)

Play-by-Play: Victor Villalba Analyst: Luis Perez
Compass Media Network (National)

Play-by-Play: Kevin Ray Analyst: Danny White

#### TELEVISION

FOX Sports - KDFW FOX 4 in Dallas/Fort Worth

Play-by-Play: Kevin Burkhardt Analyst: Charles Davis Sideline Reporter: Pam Oliver

Cowboys Special Edition

KTVT CB\$11 in Dallas/Ft. Worth 11:00 p.m. Saturday night

The Jason Garrett Show KTVT CBS11 in Dallas/Ft. Worth Saturdays at 11:30 p.m.

Dallas Cowboys Postgame Show KTVT CBS11 in Dallas/Ft. Worth 11:00 p.m. following every Cowboys game

:00 p.m. following every Cowboys ga

Cowboys OT TXA 21 in Dallas/Ft. Worth 7:00 p.m. Game days

Somos Cowboys Telemundo 39 in Dallas/Ft. Worth Saturday 10:30 p.m.

#### 2017 COWBOYS MEDIA GUIDE

Visit the Dallas Cowboys media portal for updated schedules, game notes, game books, flip cards, etc: http://media.dallascowboys.com. To download the Dallas Cowboys 2017 Media Guide in PDF form, go to the following link: http://www.dallascowboys.com/sites/dallascowboys.com/files/2017\_dallas\_cowboys\_media\_guide.pdf.

#### **COWBOYS & GIANTS**

#### Series Notables:

\* The Cowboys have faced only two teams - Washington (114) and Philadelphia (113) - more than they have faced the Giants (110) in the regular season.

\* The Cowboys longest win streak in the series is 12 games from 1974-80 - the second-longest win streak over a single opponent in Dallas history. The Cowboys had a 13-game win streak against the Arizona Cardinals from 1990-96.

These teams tied their first ever meeting 31-31 in 1960, marking Dallas' only non-loss of its inaugural season.

\* Dăllas and New York have faced off in the playoffs only once in the series history - a 2007 NFC Divisional Playoff Game.

#### A Cowboys Win Would:

 Allow Dallas to sweep New York for the 21st time of the series most against any opponent - and the first since the 2014 season.

 Improve the Cowboys record in the NFC East to 4-1, and 6-4 overall in the NFC.

\* End a two-game losing streak in New York to mark the club's first win there since the 2014 season (11/23).

#### THIS WEEK'S SCHEDULE

#### Tuesday, Dec. 5

4:00 p.m. Locker room open

#### Wednesday, Dec. 6

10:35 a.m. Coach Garrett press conference

11:15 a.m. Practice - first portion open to local media

1:45 p.m. Locker room open

TBD Coach Spagnuolo conference call

#### Thursday, Dec. 7

10:35 a.m. Coach Garrett press conference

11:15 a.m. Practice - first portion open to local media

1:20 p.m. Coordinators available

1:35 p.m. Locker room open

#### Friday, Dec. 8

10:35 a.m. Coach Garrett press conference

11:25 a.m. Practice - first portion open to local media

12:45 p.m. Locker room open

#### Saturday, Dec. 9

1:00 p.m. Team travel to New York

#### Sunday, Dec. 10 12:00 p.m.

12:00 p.m. Kickoff at New York Giants

# ★ JERRY JONES ★ Owner/President/General Manager, 1989-Present 2017 Pro Football Hall of Fame Inductee

Recognized around the NFL as one of his era's most influential and passionate owners, Jerry Jones was selected for induction to the Pro Football Hall of Fame as a contributor in February of 2017 and completed his trek to Canton with the unveiling of his Hall of Fame bust and induction ceremony on August 5, 2017.

Fame bust and induction ceremony on August 5, 2017.

In addition to becoming the first NFL owner to lead his franchise to three Super Bowl titles (1992, 93 and 95) in a four year period of time, Jones' efforts in the areas of sports marketing, promotion, stadium development, and network television negotiations created a lasting imprint on the landscape of the NFL and the American sports culture.

Since his purchase of the Cowboys in 1989, the team has won 10 division titles, while advancing to the postseason 14 times

and reaching the NFC Championship game four times.

As Dallas' general manager, Jones has overseen personnel efforts that include the acquisition of 47 different players who have combined for a collective total of 142 Pro Bowl appearances. Six Cowboys players from Jones' tenure of ownership have been inducted into the Pro Football Hall of Fame -- Troy Aikman, Michael Irvin, Emmitt Smith, Deion Sanders, Larry Allen and Charles Haley - while Jones has served as the presenter for three of those men: Irvin, Smith and Allen.

The lasting landmarks to Jones' legacy of promoting and protecting the future of the sport of football can be seen in the conception and construction of AT&T Stadium in Arlington, Texas and The Star in Frisco, Texas. The stadium, which opened in 2009, has a capacity of over 100,000 and is the largest and most technologically sound indoor/outdoor stadium in the world. The Star, which serves as the world training headquarters for the Dallas Cowboys, is a state-of-the-art venue that enjoys a first-of-its-kind partnership with its surrounding community in Frisco, Texas, and the young men and women who compete in athletics at the high school and youth sports levels.

On the league level, Jones has served lengthy stints on nearly every significant NFL ownership committee, including the Competition Committee, the Broadcast Committee, the Management Council's Executive Committee, the Health and Safety Advisory Committee, and he is currently the chairman of the NFL Network and Pro Football Hall of Fame Committees.

Born on October 13, 1942, Jones' connections to the game of football go back to his playing days at North Little Rock High School. He then earned a scholarship to play at the University of Arkansas where he was a co-captain of the 1964 Razorbacks' national championship team.

Jones, who became the 15th NFL owner to be selected for induction into the Hall of Fame, is the only man in football history to both play for a collegiate national championship football team and own a Super Bowl winning club.

Jones was born on Oct. 13, 1942 in Los Angeles, Calif.

#### JONES' ACCOMPLISHMENTS:

- ★ Super Bowl XXVII, XXVIII and XXX Titles
- \* A collective total of more than 100 years served on
- ★ 15 different NFL ownership committees (1989-present)
- ★ Opening of AT&T Stadium in Arlington, TX (2009)
- ★ Sports Executive of the Year, SBJ (2009)
- \* AT&T Stadium, SBJ's Sports Facility of the Year (2009)

- ★ NFL Executive of the Year, PFWA (2014)
- ★ Opening of The Star in Frisco, TX (2016)
- ★ Lifetime Achievement Award Winner, SBJ (2017)
- ★ Partnership with Salvation Army (1997-present)





DALLAS COWBOYS (5-6) VS. WASHINGTON REDSKINS (5-6) THURSDAY, NOV. 30, 2017 7:25 P.M. CST

### Player Spotlight

## **82** JASON WITTEN

Jason Witten caught seven passes against the Chargers on Thanksgiving and has been a consistent target for Dak Prescott since the QB took over the offense in 2016. He has logged nine games with at least seven receptions over that span, the second-most among tight ends (Travis Kelce, 11) and tied for the eighth most overall. Over the course of his career, Witten has recorded the 11th-most seven catch games in NFL history, totaling 56 games for the Cowboys:

Rk	Player	From	To	Team	Games
1	Jerry Rice	1985	2004	SFO/OAK/SEA	86
2	Larry Fitzgerald	2004	2017	ARI	71
3	Andre Johnson	2003	2014	HOU	71
4	Marvin Harrison	1997	2008	IND	69
5	Tony Gonzalez	1997	2013	ATL/KAN	66
6	Cris Carter	1989	2001	MIN/PHI	65
7	Anquan Boldin	2003	2016	BAL/ARI/SFO/DET	61
8	Hines Ward	1999	2011	PIT	60
9	Reggie Wayne	2003	2014	IND	60
10	Wes Welker	2006	2014	DEN/NWE/MIA	60
11	Jason Witten	2003	2017	DAL	56







Witten now has 50 catches on the season, his 14th season of at least 50 receptions, tied for the third-most by an NFL player in league history. He is the fifth player in NFL history to post 14 seasons with at least 50 receptions

25.4

## BY THE NUMBERS



The Cowboys are averaging 4.72 yards-per-rush on the season, which is second in the legaue behind only New Orleans (4.95). Dallas also has 44 runs of 10-plus yards in 2017, second behind Philadelphia, and the most rushing touchdowns of 10-plus yards in the league with six.

The Cowboys are limiting their opponents to an average starting field position of the 25.4-yard line in 2017, the second-best figure in the league, thanks in large part of punter Chris Jones, who has forced a league-high tying 27 punts downed inside the 20-yard line.

Dallas has been productive on first down in 2017, gaining four-plus yards on 51.5% of their first down plays, the fourth highest precentage in the league, with an average of 5.4 yards-per-play. Conversely, the Cowboys are allowing their opponents an average of 4.66 yards on first downs, the sixth lowest figure in the league.

Terrance Williams ranks first league-wide against the Redskins in receiving first down percentage, converting 24 of his 28 catches (85.7%) against Washington into first downs (minimum 25 receptions since 1994). Williams is averaging 18.9 yards-per-catch in nine career games against Washington.

#### 2017 RANKINGS AND UPCOMING MILESTONES

With the 2017 season underway for the Dallas Cowboys, the following information pertains to the most current team rankings, upcoming milestones, last week's notes and page location in the release for the remainder of the information:

2017 DALLAS COWBOYS CURRENT TEAM RANKINGS:
The Dallas rushing attack ranks fourth in the NFL with an average of 138.8 rushing yards-per-game. The Cowboys are also tops in the league lead with 99 rushing first downs and are third with 15 rushing touchdowns. (RUSHING TO THE TOP - page 15).

- reague read with 99 rushing first downs and are third with 15 rushing touchdowns. (RUSHING TO THE TOP page 15).

  The Cowboys have 48 big-play runs of 10-or-more yards to place second in the league. Dallas also has 10 rushes of 20+ yards to rank eighth (RUSHING TO THE TOP page 15).

  The Dallas offense boasts 21 drives of five-or-more minutes tied for third in the NFL in 2017. The unit also has posted the most touchdowns (12) and points (94) during drives of five-or-more minutes (DRIVE FOR FIVE page 15).

  The Cowboys offense has racked up 22 total drives of 10 plays-or-more tied for ninth in the NFL. Additionally the unit's 12 touchdowns on those drives leads the league, while their 97 total points are second (TEN PLAYS-OR-MORE page 15).

  The Dallas offense has scored on 48 of its 127 drives for a 37.8% scoring efficency rate to place ninth in the NFL, while boasting the fourth-highest touchdown efficiency rate (26.0%) and the fourth-most touchdown drives (33) (FINISHING DRIVES WITH SCORES page 15).
- \* The Cowboys have the fourth-highest red zone touchdown effeciency rate in the NFL (63.6), while their 28 touchdowns in the red zone are tied for second and 220 total points rank fourth (RED ALERT page 15).

  \* Dallas' offense is fifth in the league with a 44.4 third down percentage (67-of-151) (THIRD-AND-NO PROBLEM page 15).

\* The Cowboys defense has collected 32.0 sacks to tie for 10th in the league (SACK ATTACK - page 21).

- 2017 DALLAS COWBOYS CURRENT INDIVIDUAL RANKINGS:

  \* QB Dak Prescott is tied for 12th in the NFL in passing touchdowns (18) (DAKOTA THE DUDE page 10).

  \* Prescott's five rushing touchdowns are tied for the most by a quarterback in the NFL in 2017 (RAYNE MAN page 11).

  \* DE DeMarcus Lawrence leads the NFL with 13.5 sacks (TANK ON A ROLL page 21).

  \* P Chris Jones is second in the league with 28 punts downed inside the opponent's 20-yard line (THE PUNT-ISHER page 23).

  \* KR Ryan Switzer ranks second in the NFL with a 26.1 average, is fourth with 469 kickoff return yards and is sixth overall in total return yardage (649) tops among rookies (SWITZ BEATZ page 23).

2017 DALLAS COWBOYS UPCOMING MILESTONES - TEAM:

\* Dallas (currently at 499) needs one win to become the 12th NFL team with 500 regular season wins (A WINNING TREND - page 7).

#### 2017 DALLAS COWBOYS UPCOMING MILESTONES - INDIVIDUAL:

<u>Jerry Jones - Owner, President & General Manager</u> \* With one win, it will mark Jerry Jones' 250th victory as the owner of the Dallas Cowboys.

Dan Bailey - K

Dan Bailey (currently at 199) needs one field goal attempt to become the 100th player in NFL history - second Dallas Cowboy (Rafael Septien - 226) - to attempt 200 for his career.

**Dez Bryant - WR** 

- \* Bryant (currently at 7,199) needs 97 receiving yards to surpass Bob Hayes (7,295) for fifth all-time in team history (BY DEZIGN page 19). Bryant (currently at 58) needs 2 receptions to reach 60 catches on the season for the fifth time of his career - third-most 60-reception seasons in team history
- Bryant (currently at 446) needs 11 points to top Bob Hayes (456) for fifth all-time in total points in team history.

Tyrone Crawford - DE

\* Tyrone Crawford (currently at 4.0) needs 1.5 sacks to top his 2015 total (5.0) and establish a single-season career-high.

- Chris Jones P

  Chris Jones (currently at 28) needs three punts downed inside the 20-yard line to surpass his own career-best of 30 set in 2013 and tie Toby Gowin (31 1998) for the second-best performance during a single season in team history.

  Jones (currently at 141) needs four punts downed inside the opponents' 20-yard line to surpass Danny White (144) for third on the
- club's all-time career list.

DeMarcus Lawrence - DE

DeMarcus Lawrence (13.5) needs one sack to pass Jim Jeffcoat (1986) and DeMarcus Ware (2007) - both with 14.0 - for the fourthmost sacks in a single season in team history. With 2.0 sacks he ties Ware (15.5 – 2010) for third (TANK ON A ROLL - page 21).

Dak Prescott (currently at 18) needs two touchdown passes to become the fifth quarterback in team history to post at least two 20-touchdown seasons. By doing so, he also would become the fifth quarterback - sixth time - in team history to post back-to-back 20-touchdown seasons.

20-touchdown seasons.

Prescott (currently at five) needs two rushing touchdowns to surpass his 2016 total (six) for the most rushing scores by a Cowboys quarterback during a single season in franchise history (RAYNE MAN - page 11).

Prescott (currently at 275) needs eight yards to top his 2016 rushing yards total (282) and establish a career-high. With 25 yards he will become the fourth quarterback in team history - sixth time overall - to rush for 300 yards in a single season.

With 28 yards (currently at 275) he will pass Troy Aikman (302 - 1989) for fifth; with 40 he passes Steve Pelluer (314 - 1988) for fourth; with 42 yards he moves into third place over Roger Staubach (316 - 1975); with 46 he tops Staubach's 1974 total (320) for second; with 69 he overtakes Staubach's 1971 performance (343) for the most rushing yards by a Dallas quarterback in a single season.

Prescott (currently at 557) needs 64 rushing yards to pass Tony Romo (620) for the fifth-most career rushing yards by a Dallas quarterback (RAYNE MAN - page 11).

Jason Witten - TE

Jason Witten (currently at 437) needs 63 receiving yards to reach 500 yards on the season for the 14th season of his career to become the 10th player - second tight end - in NFL history to reach that mark in at least 14 seasons. He would also become the fifth player - second tight end - to post at least 500 receiving yards in 14 consecutive seasons (500x13 - page 18).

Witten (currently at 51) needs nine receptions to give him 60 on the season for his 14th overall season to become the third player in NFL history - second tight end - to reach that mark in at least 14 seasons and serve as the third-most most seasons with 60-plus receptions in league history by any player. He would also become the second player - second tight end - to post 60 receptions in at least 14 consecutive seasons (50x14 - page 17).

#### 2017 MOST RECENT NOTES - VS WASHINGTON

#### 2017 DALLAS COWBOYS MOST RECENT NOTES VS WASHINGTON (11/30) - TEAM:

Dallas' win was its 70th win against Washington - most against any opponent. It also increased the Cowboys win streak against the Redskins to four games - the longest win streak of the series since a four-game streak between the 2003-04 seasons. It is also Dallas' 19th overall sweep of the series and the second consecutive season.

The Cowboys improved their record in the NFC East to 3-1, and 5-4 overall in the NFC

With the win, Dallas snapped a three-game losing streak, along with a two-game home losing streak.

\* The 38 points scored by the Cowboys was the most against the Redskins since they scored 44 at Washington (12/28/14). Dallas also scored 21 points in the fourth quarter to mark the most points in the fourth quarter since scoring 21 against Philadelphia (12/2/12).

The Cowboys compiled 182 rushing yards – third-highest yardage output of the season.

The Dallas defense forced three takeaways (two fumbles; one interception) in the first half. It was the first time a Cowboys defensive unit accomplished that feat in a half since last season at Green Bay (10/16/16) and the first time in a first half since against the N.Y. Giants (9/8/13).

#### 2017 DALLAS COWBOYS MOST RECENT NOTES VS WASHINGTON (11/30) - INDIVIDUAL:

#### Dez Bryant - WR

Dez Bryant caught five passes for 61 yards and a touchdown.

Bryant's touchdown gave him 72 for his career to overtake Bob Hayes (71) as the Cowboys franchise leader in receiving touchdowns (BY DEZIGN - page 19).

#### Chris Jones - P

Chris Jones had one punt downed inside the opponent's 20-yard line to tie Mike Saxon (1986) and Mat McBriar (2005) - all with 28 - for the fourth-highest tally in a single season in team history.

#### L.P. Ladouceur - LS

Louis-Philippe Ladouceur recovered his first career fumble on a fumbled punt return in the first quarter.

#### **DeMarcus Lawrence - DE**

- DeMarcus Lawrence logged 2.0 sacks to mark his fifth career multi-sack game fourth of the 2017 season.

  Lawrence's 2.0 sacks gave him 13.5 for his career and allowed him to pass Randy White (1983 and 1984), Charles Haley (1994), Greg Ellis (2007) – all with 12.5 – and Ed Jones (13.0 – 1985) for sixth all-time in team history, since sacks became official in 1982.

  \* Lawrence's sacks allowed him to move past La'Roi Glover (21.5) and tie Leon Lett (22.5) for 12th on the club's all-time sacks list.

  \* Lawrence's career-high 13.5 sacks are the sixth-most by a Dallas defender during a single season (TANK ON A ROLL - page 21).

#### Alfred Morris - RB

Alfred Morris rushed 27 times for 127 yards and a touchdown.

- Morris' 127 yards were the fourth-highest tally of his career, 14th career 100-yard game and first since rushing for 100 yards in the 2015 season at Dallas (1/3/16) as a member of the Washington Redskins.
- Morris became the second player in NFL history to rush for at least 100 yards for both Dallas and Washington, joining Duane Thomas.

#### Dak Prescott - QB

Dak Prescott completed 11-of-22 passes for 102 yards with two touchdowns and no interceptions for a 93.4 rating.

It was Prescott's 14th career game with at least two passing scores to tie Eddie LeBaron for the seventh-most games in team history (QB'S MULTIPLE TDs - page 10).

Prescott's two touchdown passes allowed him to become the eighth player in team history to reach 40 career touchdowns (41) (THE DAK KNIGHT RISES - page 11).

By reaching 40 passing touchdowns, coupled with his 11 rushing touchdowns, Prescott is only the second player in NFL history to post at least 40 passing scores and at least 10 rushing scores through a player's first two seasons (RAYNE MAN - page 11).

#### Ryan Switzer - WR/KR

Ryan Switzer returned two punts for 88 yards and a touchdown.

Switzer's 83-yard return marked the first time a rookie returned a punt for a score since Bryan McCann had a 97-yard return touchdown in 2010 against Detroit (11/21). It was the first time any Cowboy returned a punt for a score since Dwayne Harris had an 86-yard return against Washington (10/13/13), and it was the seventh-longest punt return in team history - fourth-longest by a rookie.

#### www.dallascowboys.com

For breaking news, press releases, historical information, statistics and rosters, visit the official website of the Dallas Cowboys, www. dallascowboys.com. Updated daily, www.dallascowboys.com has the most extensive information on upcoming games, including video of weekly press conferences and audio of weekly conference calls. The Cowboys website is also a great place to find information on the players and coaches, order tickets for upcoming games and order merchandise from the Cowboys Pro Shop.

#### **HEAD COACHES**

#### JASON GARRETT (65-54, 7th Year)

Jason Garrett was named the eighth head coach in Dallas Cowboys history on January 5, 2011. Garrett became the first former Dallas Cowboys player to become the team's head coach. As a backup quarterback during his playing career in Dallas, he started nine-of-23 games played and was a member of teams that won six division titles and three Super Bowl championships.

Garrett was elevated to the Cowboys top job after taking over as the team's interim head coach midway through 2010. He guided the club to a 5-3 mark to finish the season after the team started 1-7. He led Dallas to an 8-8 record, narrowly missing the playoffs and an NFC East Division title in each his first three full seasons as head coach (2011-13). Garrett guided the 2014 squad to an NFL-best tying 12-4 record, the club's 22nd Division title - 18th NFC East title - 31st postseason appearance and 34th playoff win. His team fought through adversity in 2015, especially on the injury front where they endured injuries to Tony Romo, Dez Bryant and Orlando Scandrick amongst others, while slipping to 4-12 on the season. The team bounced back under Garrett in 2016, completing the club's largest one-season turnaround in franchise history with a nine-game difference, finishing with a 13-3 record in 2016. The record included beginning the season 0-1 and going on to win 11 straight games - the longest single-season win streak in team history. Garrett's Cowboys won their second division championship with him at the helm, while earning the NFC's top overall seed and hosting an NFC Divisional Playoff Game for the first time since 2007. He was named AP Coach of the Year for his team's 2016 accomplishments.

From 2007-13, when Garrett was brought oncc as the Cowboys offensive coordinator, the unit finished among the NFL's top-10 in total offense in five of his seven years at the helm: 2013 (10th), 2012 (6th), 2010 (10th), 2009 (2nd) and 2007 (2nd). The team has set single-season records in a handful of categories, including topping 6,000 net yards for the first four times in franchise history (2009-6,390; 2011 - 6,008; 2014 - 6,138 and 2016 - 6,027). Since his arrival in 2007, not only has the team set single-season records in numerous offensive categories, but the club's cumulative numbers for gross passing yards (39,993) and total points (3,919) represent the best totals over a 10-year span in the history of the organization while the club's 58,567 total net yards are second.

#### STEVE SPAGNUOLO (10-38, 4th Year, 0-0 INTERIM NYG)

Steve Spagnuolo was named interim head coach of the New York Giants on Dec. 4, 2017. Spagnuolo entered 2017 in the third season of his second tenure as the Giants defensive coordinator. He previously held the position in 2007-08. A 36-year coaching veteran, including 19 in the NFL, Spagnuolo has coached for teams that have made nine playoff appearances, won six division titles, played in five conference championship games, earned two conference titles and won a Super Bowl. He was first hired by the Giants on Jan. 22, 2007, after an eight-year stint with Philadelphia. In 2016 the Giants defense achieved top-10 rankings in 12 statistical categories, including a top-five ranking in touchdowns allowed (first), red zone efficiency (first), points allowed per-game (second), opposing quarterback rating (second), yards allowed per-rush (second), third down efficiency (third), completion percentage (third), and first downs allowed-per-game (fifth). In addition, the Giants ranked 10th in the NFL, allowing 5,435 yards (339.7 avg.), one season after finishing 32nd by yielding 6,725 yards (420.3 avg.). The 1,290-yard improvement was the league's best. They held their final eight opponents to less than 400 total yards, their longest such streak in a single season since 2013 During Spagnuolo's first tenure with the team, the Giants won Super Bowl XLII and ranked seventh and then fifth in the NFL in total defense. Spagnuolo left the Giants in 2009 to become the head coach in St. Louis, where he inherited a 2-14 team, and within two seasons, had the Rams within one game of a playoff berth, losing the final game of the 2010 season to finish 7-9. In 2012 he was the defensive coordinator in New Orleans. After leaving New Orleans, Spagnuolo spent two seasons on the coaching staff of the Baltimore Ravens, in 2013 as a senior defensive assistant and the following year as an assistant head coach and secondary coach. Prior to his first stint with the Giants, Spagnuolo spent eight seasons with the Eagles, five working with the defensive backs and the last three as the club's linebackers coach. Prior to joining the Eagles, Spagnuolo coached 15 seasons in college football and two years in NFL Europe with the Frankfurt Galaxy (1998) and Barcelona Dragons (1992). He served as a defensive coordinator on the college level with Connecticut and Maine. In addition, he served as assistant coach at Massachusetts, Lafayette College Rutgers and Bowling Green.

#### **ALL-TIME WINNING TRADITION**

The Dallas Cowboys currently own the league's highest alltime regular season winning percentage by current NFL teams:

Highest Win P	ercenta	age - NFL	. Regu	lar Seasor
Team	W	L	T	Pct.
Dallas	499	373	6	.572
Green Bay	736	559	37	.568
Chicago	747	577	42	.564
Miami	444	348	4	.561
New England	486	385	9	.558

Dallas' combined winning percentage of .571 in both the regular and postseasons is tops in the league:

<b>Highest Win Percenta</b>	ge - N	FL Regula	r Sea	son & Postseason
Team	W	L	Т	Pct.
Dallas	. 533	400	6	.571
Green Bay	. 770	581	37	.570
Chicago	. 764	595	42	.562
New England	. 518	404	9	.562
Miami	464	369	4	557

<sup>\*</sup> Since 1972, ties have been calculated as half-win and half loss. Prior to 1972 tie games were ignored in calculating a team's winning percentage. Ties since 1972: Dallas (0), Miami (1) Chicago (1), Minnesota (3), Green Bay (7).

#### **500 WINS**

With the win against New Orleans (9/28/14), the Dallas Cowboys earned their 500th team win (including postseason), becoming the 11th team in NFL history to reach that mark. They did it in 880 games, the second-fastest team to reach that total:

	Fastest to 500 Wins, NFL History							
Team	Founded	500th Win	Gms	Win Total				
Chicago	1920	11/17/85	870	764-595-42				
Dallas	1960	9/28/14	880	533-400-6				
San Francisco	1950	10/9/11	937	554-480-14				
N.Y. Giants	1925	10/17/93	941	710-607-33				
Green Bay	1921	10/10/93	960	770-581-37				
Washington	1932	11/20/00	962	614-598-28				
LA Rams	1937	12/5/04	964	572-581-21				
Pittsburgh	1933	12/18/04	1,002	647-561-20				
Philadelphia	1933	12/28/04	1,068	579-610-25				
Detroit	1930	12/12/10	1,135	557-660-32				
Arizona	1920	12/11/11	1,234	554-738-40				

#### A WINNING TREND

The Dallas Cowboys entered the 2017 season as one-of-12 teams in the league with at least 490 regular season wins. At the end of Week 16 in 2014, Dallas became just the 12th team with 475 all-time wins with the win against Indianapolis (12/21/14). Dallas is currently 12th on the NFL's all-time regular season wins list:

Chicago	747	St.L/LA Rams	553
Green Bay	736	Detroit	550
N.Y. Giants	686	Arizona	547
Pittsburgh	611	San Francisco	524
Washington	591	Indianapolis	505
Philadelphia	560	Dallas	499

#### WINNING HEAD COACH

Under Dallas Cowboys Head Coach Jason Garrett's direction, the team secured its second NFC East divisional title with a 13-3 record in 2016, and he was named AP Coach of the Year. He also had an 11-game win streak to establish the longest single-season win streak in franchise history. Garrett won his 50th regular season game at Green Bay (10/16/16) to become only the second head coach in franchise history to reach 50 wins. He tied his personal best with the club's 12th win of the season against Tampa Bay (12/18/16) - tied the second-most wins by a Cowboys head coach. It also marked Garrett's second 12-win season to give him the third-most 12-plus win seasons by a Dallas head coach. He then bettered his personal-best with his 13th win against Detroit (12/26/16), while tying Jimmy Johnson (1992) and Wade Phillips (2007) for the most wins by a Cowboys head coach in a single season.

Garrett wrapped up the 2014 regular season with a record of 12-4 - the fifth coach to reach 12 wins-or-better in a season in team history. He also secured his first NFC East Division title as the head coach. Against the N.Y. Giants (10/19/14), Garrett passed former head coaches Bill Parcells and Phillips (both with 34) with his 35th regular season win to place fourth in team history. He passed Barry Switzer (40) for third with his 41st victory at Washington (12/28/14), then tied Johnson (44) for the second-most victories at Miami (11/22/15), and passed Johnson at Washington (12/7/15).

Including his 6-6 record in the 2017 season, Garrett's current regular season record as the head coach of the Dallas Cowboys stands at 64-52, with the second-most wins all-time in team history:

Most Regular Sea	ason Wins	by a Co	wboys H	lead C	oach
Coach	Years	Won			Pct
Tom Landry	1960-88	250	162	6	.605
Jason Garrett*	2010-17	64	52	0	.551
Jimmy Johnson		44	36	0	.550
Barry Switzer	1994-97	40	24	0	.625
Bill Parcells		34	30	0	.531
Wade Phillips	2007-10	34	22	0	.607
Chan Gailey	1998-99	18	14	0	.563
Dave Campo		15	33	0	.313

\*Record under Coach Garrett includes games as interim head coach in 2010 (5-3).

#### DATING GAME

This week's game at the New York Giants is being played on Dec. 10. In the 57 years of Cowboys football, there have been eight Dec. 10 games. The Cowboys hold a 3-5 record when playing on Dec. 10. They have faced St. Louis, Philadelphia, Cleveland, Washington and New Orleans. Dallas' first-ever Dec. 10 game came in 1961, a 31-13 loss to St. Louis. Its last Dec. 10 game was in 2006, a 42-17 loss against the Saints:

l		Opp/	Dal		I	Opp/	Dal	
	Date	Loc.		Score		Loc.	W/L	Score
l	12/10/61	@StL	L	13-31	12/10/94	CLE	L	14-19
	12/10/67		W	38-17	12/10/95	@Phi	L	17-20
	12/10/78				12/10/00		W	32-13
ı	12/10/89	@Phi	L	10-20	12/10/06	NO	L	17-42

#### ALL IN THE FAMILY

The Cowboys opened the 2017 season within the division against the N.Y. Giants with a victory at home, then followed that up with an NFC East road victory at Washington in Week 8. They lost at home against the Eagles in Week 11, then earned a win against Washington during Week 13. This week, the Cowboys travel to the N.Y. Giants before closing out the season at the Eagles on Dec. 31.

Overall, the Cowboys hold a 198-142-4 record against current NFC East rivals. Below is a look at Dallas' record against the East:

				Long	Long	Cur.
W	L	Т	Pct.	Win Str.	Loss	Str. Str.
Washington 70	44	2	.612	10	4	W4
NY Giants 63	46	2	.577	12	6	W1
Philadelphia 65	52	0	.556	11	8	L2
Totals 198	142	4	.581	-	-	W1

#### 2017 STATISTICAL COMPARISON

(league ra	anking)	
, ,	Cowboys	Giants
Record	6-6	2-10
Scoring Avg. (NFL rank)	23.8 (10)	15.7 (31)
Opp. Scoring Avg. (NFL rank)	23.6 (20)	24.2 (23)
Total Off. (NFL rank)	328.7 (18t)	293.3 (28)
Rushing Off. (NFL rank)	138.8 (4)	89.1 (27)
Passing Off. (NFL rank)	189.9 (29)	204.3 (22)
Total Def. (NFL rank)	342.6 (21)	390.8 (32)
Rushing Def. (NFL rank)	107.8 (12)	130.7 (32)
Passing Def. (NFL rank)	234.8 (21)	260.2 (30)
Kickoff Return Avg	25.7 (4)	19.9 (25)
Punt Return Avg	9.5 (10)	5.5 (28)
Turnover Margin	0 (16t)	-1 (18t)
Penalties	68	66
Penalty Yards	649	633
Opp. Penalties	68	90
Opp. Penalty Yards	515	748

#### **ALL-TIME STAT COMPARISON**

This week's game marks the 111th regular season game between Dallas and New York. Below is a brief look into the stats of the series:

	TEAM TOTALS	
	Cowboys	<u>Giants</u>
Wins	63	45
Points Total Net Yards	2,468	2,122
Total Net Yards	36,597	33,283
Net Rushing Yards	13,437	12,185
Net Rushing Yards Net Passing Yards	23,160	21,098

#### SINGLE-GAME TEAM-HIGHS **Cowboys** 52 9/18/66 **Giants** 11/11/62 12/16/62 41 10/25/10 Total Net Yards .....518 9/18/66 510 12/11/11 Net Rushing Yards......251 9/20/09 10/15/61 Net Passing Yards ......415 10/28/12 9/8/13

# SINGLE-GAME INDIVIDUAL HIGHS Cowboys Passing Yards

183 - T. Dorsett. 11/9/80 187- R. Hampton 12/17/95 **Receiving Yards** 

195 - B. Hayes 9/18/66 178 - V. Cruz 1/1/12

#### SERIES HISTORY

Dallas and New York have squared off 110 times in the regular season, with Dallas holding a 63-45-2 advantage. The teams faced off in one playoff game - a 2007 Divisional game the Giants won. Dallas and New York battled to a tie in their first-ever meeting. Dallas then lost five of the next six games against New York, before finishing with another tie. Dallas then went on a six-game win streak. Below is a brief look at the last 20 games of the series:

		Dal				Dal	
Date	Loc.	W/L	Score	Date	Loc.	W/L	Score
1/13/08*	Dal	L	17-21	10/28/12	Dal	L	24-49
11/2/08	NY	L	14-35	9/8/13	Dal	W	36-31
12/14/08	Dal	W	20-8	11/24/13	NY	W	24-21
9/20/09	Dal	L	31-33	10/19/14	Dal	W	31-21
12/16/09	NY	L	24-31	11/23/14	NY	W	31-28
10/25/10	Dal	L	35-41	9/13/15	Dal	W	27-26
11/14/10	NY	W	33-20	10/25/15	NY	L	20-27
12/11/11	Dal	Ļ	34-37	9/11/16	Dal	Ļ	19-20
1/1/12	NY	L.	14-31	12/11/16	NY.	L.	7-10
9/5/12	NY	W	24-17	9/10/17	Dal	W	19-3

\*indicates Divisional Playoff Game

#### INSIDE THE SERIES HISTORY

The rivalry between the Dallas Cowboys and N.Y. Giants has been around since the Cowboys entrance in the league in 1960. The two teams have faced each other 110 times in the regular season - two times per season as part of the NFC East since 1970 - and once in the playoffs - a 2007 Divisional Playoff Game.

#### In the 111 total games of the series there has been:

- 56 games decided by double-digits
- 39 games decided two-or-more touchdowns
- 19 games decided by three-or-more touchdowns
- \* 41 games decided by less than a touchdown \* Two ties 12/4/60 31-31 and 10/11/64 13-13
- A 12-game winning streak by Dallas from 1974-80 A six-game losing streak by Dallas from 1988-90
- A 45-point win by Dallas biggest Cowboys win
- A 31-point loss by Dallas biggest Cowboys loss
- Three shutouts two for Dallas 35-0 (9/4/95) and 27-0 (9/8/96) and one against 15-0 (12/16/89)
- One playoff game the 2007 NFC Divisional Round Game
- Five overtime games three wins by Dallas
- Eleven Monday night games, three Saturday, 13 Sunday night, one Friday game and a Wednesday night game
- 10 season openers with eight Dallas wins and 12 season
- Two games played at the Yale Bowl in New Haven, Conn. -11/11/73 and 10/27/74
- A 35-21-1 record for Dallas when playing at home
- A 28-25-1 record for Dallas when playing on the road

#### FIRST TIME...LAST TIME

The first time these two clubs met, the Dallas Cowboys were entering their 11th week of existence. After going 10 games without a win, Dallas faced the N.Y. Giants on Dec. 4, 1960 in New York. The Cowboys walked away from the game with their first non-loss of the season, battling to a 31-31 tie in front of 55,033

The last time these two clubs met was during the 2017 season opener when Dallas earned a 19-3 victory over the Giants at home in front of 93,183 at AT&T Stadium on Sept. 10.

#### PLAYER HIGHLIGHTS VS. GIANTS

#### Dan Bailey - K

In 13 games is 22-of-25 on field goals (88.0%) with a long of 56 and has made all 34 PATs. Connected on a series-high four-offour field goals and a PAT in the first game this season.

#### Cole Beasley - WR

Has collected 23 passes for 266 yards (11.6 avg.) and one score in 10 games. Caught three passes for 32 yards in the first matchup of 2017.

#### Anthony Brown - CB

Made his first career interception at the N.Y. Giants (12/11/16). Made his second career interception against the Giants (9/10) in the 2017 season opener along with a tackle.

#### Dez Bryant - WR

In 14 games caught 61 passes for 927 yards (15.2 avg.) and six touchdowns. Had his first career 100-yard game (104 11/14/10) and returned a punt 93 yards for his second career punt return score (10/25/10). Has three 100-yard outings against the Giants, including a personal series-high 151 in 2014 (10/19/14). Hauled in two passes for 43 yards in the 2017 season opener.

#### Tyrone Crawford - DT

Totaled 23 tackles, 2.0 sacks, a tackle for loss and eight quarterback pressures in nine games. Made two stops and a pressure in the first game this season.

#### Anthony Hitchens - LB

Has totaled 41 tackles, a tackle for loss and two pressures in six games. Did not play in the 2017 season opener (knee).

#### Byron Jones - S

Tallied 22 tackles and four breakups in five games. Had two stops in the first game this season.

#### DeMarcus Lawrence - DE

In five games collected nine tackles, 1.5 sacks, two tackles for loss and three pressures. Had two tackles, 1.5 sacks, a tackle for loss and two pressures in the first game this season.

#### Sean Lee - L'B

Has logged 112 tackles, seven tackles for loss, a pressure and two pass breakups in 11 games. Tallied 10 tackles and a tackle for loss in the 2017 season opener against the Giants (9/10).

#### Alfred Morris - RB

In 11 games - eight with Washington - amassed 577 yards on 137 carries with two touchdowns.

#### Dak Prescott - QB

In three starts is 1-2 and has passed for 660 yards on 66-of-121 attempts with two touchdowns and two interceptions in three games. Made his NFL debut and first career start against the N.Y. Giants (9/11/16) and completed 25-of-45 passes for 227 yards. Completed 24-of-39 passes for 268 yards with one touchdown and no interceptions in the season opening win against the Giants (9/10).

#### Orlando Scandrick - CB

In 17 games has 51 tackles, 10 breakups and a tackle for loss. Made a tackle and a breakup in the first game this season.

#### Jaylon Smith - LB

Made his NFL debut in a start against the Giants (9/10) and posted nine tackles and a forced fumble.

#### Terrance Williams - WR

Produced 28 catches for 386 yards and two touchdowns in nine games. Caught six passes for 68 yards in the 2017 season opener against the Giants (9/10).

#### Jason Witten - TE

Caught 153 passes - most against any opponent - for 1,548 yards and 14 touchdowns in 29 career games. Established an overall team and league tight end record with 18 catches and a career-best 167 yards (10/28/12). Made seven receptions for 59 yards and a touchdown in the first game this season.

#### AT&T STADIUM RECORD WHEN...

In 2017, the Dallas Cowboys hold a 3-4 record at home, and overall, boast a 37-34 regular season record, a 2-1 postseason record, and a 39-35 overall mark inside AT&T Stadium.

The Cowboys finished their eighth regular season in what is now AT&T Stadium with a 7-1 mark in 2016 - including a stadium-record seven-game win streak - to establish the best home record by a Cowboys team since the stadium opened in 2009:

#### Most Single Season Wins at AT&T Stadium - Dallas Cowboys

Season	Wins	Consec. Wins		
2016	7	7	7-1	
2009	6	5	6-2	
2011	5	4	5-3	
2013	5	3	5-3	

Dallas' first game at the venue was on Sept. 20, 2009 - a 31-33 loss to the N.Y. Giants. The club's first win came a week later with a 21-7 decision over Carolina. Overall, Dallas owns a 39-35 record - 2-1 postseason - in AT&T Stadium. Below is a breakdown of the club's record on their home turf:

Regular season	37-34
Postseason	
Overall	39-35

September	Regular	Post
October	7-11	
December	6-8	0.4
January	2-1	2-1
Playing at noon	12-8	4.4
Playing at 3:30 Playing in prime time	12-16	1-1 1-0
Thursday Saturday Sunday Monday	0-2 29-24	1-0 1-1
Fully closed stadium Fully open stadium Roof open, doors closed Roof closed, doors open	7-7 2-4	2-1
Playing against the NFC EastPlaying against the NFC (non-NFC East Playing against the AFC	t)13-13	1-0 1-1

Team-by-team							
Team V	V I	_	Pct	Team	W	L	Pct
Arizona(	)	1	.000	Minnesota	1	0	1.000
Atlanta	ĺ	1	.500	New Englan	d0	Ĭ.	.000
Baltimore	(	)	1.000	New Orleans		2	.333
Buffalo		)	1.000	N.Y. Giants.	4	5	.444
Carolina		1	.500	N.Y. Jets		1	.000
Chicago	1 :	2	.333	Oakland	2	0	1.000
Cincinnati	1 (	)	1.000	Philadelphia		6	.333
Cleveland	(	)	1.000	Pittsburgh	1	0	1.000
Denver0	)	1	.000	San Francis	co0	1	.000
Detroit2		1	.667	Seattle		1	.667
Green Bay(	) :	2	.000	Tampa Bay.	2	0	1.000
Houston	1 (	)	1.000	Tennessee.	0	1	.000
Indianapolis´	(	)	1.000	Washington	6	3	.667
Jacksonville(	)	1	.000	Ĭ			
Kansas City´	1 (	)	1.000	Postseason			
LA/SD Chargers.(	) :	2	.000	Detroit	1	0	1.000
LA/StL Rams2	2	1	.667	Green Bay	0	1	.000
Miami´	(	)	1.000	l Philadelphia	1	0	1.000

Dallas recently had an eight-game home win streak from Sept. 25, 2016 through Sept. 10, 2017 that tied the fifth-longest home win streak in franchise history, longest at AT&T Stadium:

#### Most Consecutive Home Wins - Dallas Cowboys

nsec. Wins	Dates
18	<b>Dates</b> 12/20/98 - 12/12/99
	9/29/91 - 11/1/92
10	10/11/71 - 11/12/72
9	11/23/75 - 11/25/76
8	11/18/96 - 11/16/97
8	
8	9/25/16 - 9/10/17

#### ON THE ROAD TO SUCCESS

Since the AFC/NFC merger in 1970, the Dallas Cowboys boast the most road wins (191) and highest win percentage (.518) in the NFL. Dallas is 3-2 in road games in 2017:

#### **Most Road Wins Since 1970**

Team W	L	Т	Win%
Dallas19	1 178	0	.518
Pittsburgh18	8 182	1	.508
Miami18		1	.504
New England 18	4 186	0	.497
San Francisco 18		1	.493

The Cowboys finished the 2014 regular season with an undefeated 8-0 record on the road - the only squad with a perfect mark away from home in the NFL. The Cowboys eight road wins were the most in team history during the regular season since the NFL began a 16-game schedule. They were the second team in franchise history to win all road games in a season, joining the 1968 team, which won all seven of its road games during a 14-game season. In NFL history, they were the sixth team since the 1970 NFL merger to form a perfect 8-0 record on the road, joining the 2007 New England Patriots, the 2001 St. Louis Rams, the 1984, 1989 and the 1990 San Francisco 49ers.

Dallas continued its road victory streak into 2015, winning the first contest away from home at Philadelphia (9/20) before falling to the Saints at New Orleans (10/4) in overtime, ending the road run. Dating back to the Cowboys final road game of the 2013 season at Washington (12/22), Dallas won 10 consecutive regular season road games to tie a franchise-high with both the 2006-07 and 1968-69 squads for the longest road win streak in team history.

On the league level, the 10-game road streak also tied the seventh-longest streak in NFL history:

#### Most Consecutive Road Wins - NFL History

Team	Consec. Road Win
San Francisco	18, 1988-1990
New England	12, 2006-08
L.A./SD Chargers	11, 1960-61
San Francisco	
Pittsburgh	11, 2004-05
Indianapolis	
Chicago Bears	
Dallas	
New Orleans	10, 1987-88
Dallas	10, 2006-07
Dallas	10, 2013-15

#### **SOLD OUT STADIUMS**

The Cowboys have played in front of sold out stadiums in 451 of their last 453 games (including playoffs) and in 253 consecutive games. They played in front of sold out crowds in 153 consecutive games at Texas Stadium (including playoffs) - dating back to Dec. 16, 1990 against Phoenix, their last home non-sellout. Dallas opened what is now named AT&T Stadium with the largest crowd to witness a regular season NFL game with 105,121 tickets distributed and have 74 straight sellouts (including playoffs). The Cowboys have sold out each of their last 226 home games.

On the road, Dallas has played in front of sold out crowds in 125 straight games (including playoffs), dating back to its last road non-sellout - at Arizona (10/20/02).

### DAK'S RECORD WHEN...

Since taking over as Dallas' starting quarterback in 2016, Dak Prescott has compiled a 19-9 regular season record in 28 career starts, and is 0-1 in the postseason.

starts, and is 0-1 in the postseason.

Below is a look at Prescott's record under several different

circumstances:

<b>-</b>		Re	<u>g</u> ular	Post
Playing at home: Playing on the roa	ad:	9	-4	0-1
Playing indoors: . Playing outdoors:			-5 -4	0-1
Playing against th Playing against th Playing against th	ne NFC East: ne NFC (non- ne AFC:	6 NFC East):8	-4 -3 -2	0-1
Playing on artifician Playing on natura	al turf: I grass:	1 8	1-7 -2	0-1
Offense totals over 3 Throws for 200-29	00 yards:	2	-0	0-1 0-1
Throws only one that Throws more that Completes 60.0%	n one touchd	own:1	1-3	0-1 0-1
Throws no interce Throws one interce Throws more than	2	-2	0-1	
Records at least			0-1	
Sacked one time- Sacked more than				0-1
September: October: November: December: January:			-2 -3 -1	0-1
Team W	L Pct	by-team Team	W L	Pct
Arizona 1 Atlanta 0 Baltimore 1 Chicago 1 Cincinnati 1 Cleveland 1 Denver 0 Detroit 1 Green Bay 1	0 1.000 1 .000 0 1.000 0 1.000 0 1.000 0 1.000 1 .000 0 1.000	LA Rams Minnesota N.Y. Giants Philadelphia Pittsburgh San Francisco Tampa Bay Washington	0 11 01 21 21 0 02 01 0	.000 1.000 .333 .333
Kansas City1 LA Chargers0	0 1.000 1 .000	Postseason Green Bay	0 1	.000

#### **DAKOTA THE DUDE**

Dakota "Dak" Prescott's rookie season was an amazement to the league as the first-year NFL signal caller quickly proved that he belonged. At the conclusion of the regular season, he ranked in the top-five amongst league passers, as he was third in quarterback rating (104.9) and fourth in completion percentage (67.8) and yards-per-attempt (7.99).

In 2017 Prescott is currently tied for 12th in passing touch-

downs (18), is 16th in completion percentage (62.9), 17th in completions (232), 18th in attempts (369), 20th in passing yards

(2,420) and in quarterback rating (87.9):

2017	NFLP	assing	∟eaɑe	rs - เบ	S		
Player	Att	Cmp	Pct	Yds	TD	Int	Rate
Carson Wentz, Phi	399	242	60.7	3,005	29	6	102.0
Tom Brady, NE	438	300	68.5	3,632	26	4	109.7
Russell Wilson, Sea.	442	276	62.4	3,256	26	8	96.9
Alex Smith, KC	402	273	67.9	3,239	23	4	107.2
Ben Roethlisberger	436	274	62.8	3,238	22	13	89.8
Matt Stafford, Det	424	271	63.9	3,302	22	7	98.2
Kirk Cousins, Was	413	275	66.6	3,289	21	8	99.6
Philip Rivers, LAC	431	272	63.1	3,292	21	7	96.0
Andy Dalton, Cin	360	222	61.7	2,606	20	8	92.9
Jared Goff, LAR	392	244	62.2	3,184	20	6	98.4
Deshaun Watson, Ho	u.204	126	61.8	1,699	19	8	103.0
Dak Prescott, Dal	369	232	62.9	2,420	18	9	87.9
Josh McCown, NYJ.	385	261	67.8	2,880	18	8	96.7

#### PRESCOTT TARGETS

In the midst of his young career, Dak Prescott has completed 543-of-828 passes for 6,087 yards with 41 touchdowns in 28 regular season games played behind center. Below is a breakdown of Dak's targets by position and player:

Comp.         Yds         TD         Comp.         Yds         TD           WR	Position Breakdown						
TE			TD			TD	
Player         Com         Yds         TD         Player         Com         Yds         TD           J. Witten	WR328 TE130		30 8	RB78   FB7		3 0	
J. Witten	Play	er Brea	kdowr	by Completions			
0. Oranii	J. Witten 119 D. Bryant 108 C. Beasley . 103 T. Williams 83 E. Elliott 51 B. Butler 28 L. Dunbar 13	1,100 1,435 1,016 1,052 573 483 103	6393350	K. Smith 6 A. Morris 4 N. Brown 3 G. Escobar 3 L. Whitehead 2 D. McFadden 2 J. Hanna 1	31 30 25 23 40 6	0 0 0 1 0 1	

Prescott has thrown 41 touchdown passes - eighth all-time in team history. Below is a look at his individual touchdown totals:

Player	TDs	Player	TDs
Dez Bryant	13	Ezekiel Elliott	3
Cole Beasley			
Jason_Witten		Gavin Escobar	
Brice Butler	5	James Hanna	1

\*italics indicate current Cowboy

#### **QB 1'S TOUCHDOWN BREAKDOWN**

Dak Prescott has thrown 41 touchdown passes. Below is a look at Dak's touchdown totals by quarter, down and distance:

Quarter	Down	Distance
1st Quarter 7	1st Down 15	0-9 Yards16
2nd Quarter 16	2nd Down 16	10-19 Yards 12
3rd Quarter 5	3rd Down 10	20-29 Yards8
4th Quarter 12	4th Down0	30-39 Yards2
OT 1		40-49 Yards0
		50+ Yards3

#### **QB'S MULTIPLE TDs**

In seven games last season, Dak Prescott tossed at least two touchdown scores to tie for fourth by a rookie in NFL history. After seven multi-touchdown games in 2017, he is currently tied for seventh in franchise history for the most career games with at least two touchdown passes:

Multiple-touchdown games - Cowboys Career						
Player ·	Gameš i	Player Craig Morton	Games			
Tony Romo	79	Craig Morton	21			
Roger Staubach	48	Eddie LeBaron	14			
Danny White	44	Dak Prescott				
Trov Aikman	43	Drew Bledsoe	8			
Troy Aikman Don Meredith	41	Steve Pelluer	8			

Prescott also notched four games with three-plus touchdown passes in 2016 that tied the most by a rookie quarterback in NFL history. It also tied the eighth-most in the NFL in 2016 by any league quarterback.

After three more in 2017, his total currently places him sixth on the team's all-time three-touchdown games list:

Three-touchdown games - Cowboys Career					
Player	Games	Player <sup>*</sup>	Games		
Tony Romo	40	Don Meredith	14		
Danny White	20	Troy Aikman			
Roger Staubach	17	Dak Prescott	7		

Prescott recently had a streak of three consecutive games with at least three touchdown passes to tie the longest in team history:

Consecutive Games \	With 3-plus TD	) Passes - Dallas Cowboys
		nes Dates
Don Meredith	3	10/27/63-11/10/63
Don Meredith	3	12/11/65-9/18/66
Tony Romo	3	11/4/07-11/18/07
Tony Romo		9/28/08-10/12/08
Tony Romo		12/4/14-12/21/14
Dak Prescott		10/1/17-10/22/17

#### **PRESCOTT RATINGS AT 100.0**

Dak Prescott turned in not only one of the finest seasons by an NFL rookie quarterback in 2016, but also by any Dallas Cowboy in franchise history. His 104.9 rating was the second-highest in a single season by a Cowboys signal caller:

Highest QB Rating	by a	Dalla	s Cov	vboy - S	Single	e Sea	ason
Player	Att	Com	Pct	Yds	ΤĎ	Int	Rate
Tony Romo (2014)	435	304	69.9	3,705	34	9	113.2
Dak Prescott (2016)	459	311	67.8	3,667	23	4	104.9
Roger Staubach (1971)	211	126	59.7	1,882	15	4	104.8

He established the most games with a 100.0 rating by any Cowboys quarterback in a single season in team history following his 11th game with a 100.0 rating against Detroit (12/26/16):

Most Games with 100.0 C	B Rating - Dallas	Cowboys Season
Player	Games	Season
Dak Prescott*	11	2016
Tony Romo	10	2007
Tony Romo		2014
*d	enotes rookie	

Prescott has posted four games in 2017, and his 15 career games with at least a 100.0 rating are seventh all-time in team history:

Games with 100.0 QB Rating - Cowboys Career					
Player	Games	Player	Games		
Tony Romo	67	Craig Morton	24		
Troy Aikman	44	Don Meredith	23		
Roger Staubach	37	Dak Prescott	15		
Danny White	33				

#### THE DAK KNIGHT RISES

In his second pro season, Dak Prescott continues to ascend the Dallas Cowboys passing charts. All-time he ranks seventh in wins (19) and completions (543), eighth in passing touchdowns (41) and passing yards (6,087) and ninth in attempts (828):

#### **Dallas Cowboys All-Time QB Chart**

Dallas Cowboys A	MI-TIME QD CHAIL
WINS AS STARTER	PASSING YARDS
Troy Aikman       94         Roger Staubach       85         Tony Romo       78         Danny White       62         Don Meredith       47         Craig Morton       32         Dak Prescott       19	Tony Romo
ATTEMPTS	Dak i rescott
Troy Aikman       4,715         Tony Romo       4,335         Roger Staubach       2,958         Danny White       2,950         Don Meredith       2,308         Craig Morton       1,308         Steve Pelluer       922         Quincy Carter       902         Dak Prescott       828	PASSING TOUCHDOWNS           Tony Romo         247           Troy Aikman         165           Danny White         155           Roger Staubach         153           Don Meredith         135           Craig Morton         80           Eddie LeBaron         45           Dak Prescott         41
COMPLETIONS         Troy Aikman       2,898         Tony Romo       2,829         Danny White       1,761         Roger Staubach       1,685         Don Meredith       1,170         Craig Morton       685         Dak Prescott       543	

#### **RAYNE MAN**

Rayne Dakota "Dak" Prescott has proven to be a threat with his feet during his young career, and in his second pro season his five rushing scores are tied for the most by any league quarterback in 2017. Additionally, his 23 first downs are fourth and his 275 rushing yards are eighth:

2017 NFL Rushing TD Leaders - QB						
Player	Att	Yards	Avg		TD	
D. Prescott, Dal	39	275	7.0	21	5	23
C. Newton, Car	89	515	5.7	69	5	34
D. Kizer, Cle	59	308	5.2	22	5	22
M. Mariota, Ten	43	213	4.9	34t	5	15
J. McCown, NYJ	35	117	3.3	22	5	13

Prescott's five rushing touchdowns in 2017 are tied for the second-most by a Dallas quarterback during a single season. Prescott notched six rushing touchdowns as a rookie to top Don Meredith (5 - 1966) for the most by a Cowboys quarterback in a single season in franchise history:

Most Rushing TDs By a D	allas	Cowboys	s QB	- Single	Season
Plaver	Att	Yards	Avg	Long	TD
Dak Prescott, 2016	57	282	4.9	18	6
Don Meredith. 1966		242	6.3	22	5
Dak Prescott, 2017	39	275	7.0	21	5

Prescott has scored 11 rushing touchdowns to become only the third Cowboys quarterback - 21st player overall - to top that mark in a career, joining Don Meredith (15) and Roger Staubach (20). He ranks third in rushing touchdowns (11), sixth in rushing yards (519) and eighth in carries (89) amongst Cowboys quarterbacks all-time:

All-Time Dallas Cov	vboys Q	B Rushir	ng Lea	ders - `	Yards	ŝ
Player	Att	Yards	Avg	Long		
Roger Staubach	410	2,264	5.5	33	20	
Don Meredith	242	1.216	5.0	28	15	
Troy Aikman	327	1,016	3.1	25	9	
Steve Pelluer	120	709	5.9	27	4	
Tony Romo	238	620	2.6	21	5	
Dak Prescott	96	557	5.8	21	11	

As a threat with his arm and his legs, Prescott has posted five career games with at least two passing touchdowns and one rushing touchdown for the second-most such games in team history by a Dallas signal caller:

Most Games w/2-Plus Pass TDs & 1 Rush TD - Dallas Cowboys				
Player	Games			
Roger Staubach	6			
Dak Prescott	5			
Don Meredith				

On the league level, Prescott's five games with at least two passing scores and at least one rushing score are the most by any quarterback over the last two seasons:

Most Games w/2-Plus Pass TDs 8	& 1 Rush TD - NFL 2016-17
Player	Games
Dak Prescott, Dal	
Russell Wilson, Sea	
Cam Newton, Car	3
Aaron Rodgers, GB	3
Three players	2

For his career, Prescott joins Cam Newton as the only two quarterbacks in NFL history to pass for at least 40 touchdowns and rush for at least 10 rushing touchdowns through a player's first two seasons:

QBs w/40 Pass TDs & 10 F	Rush TDs - 1st	2 NFL Seasons
Plaver	Pass TDs	Rush TDs
C. Newton, Car 2011	-1240	22
D. Prescott. Dal 201		11

Collectively, Prescott became one-of-four quarterbacks in NFL history (since 1970) to have 50 combined passing and rushing touchdowns in his first 25 games, joining Daunte Culpepper, Dan Marino and Kurt Warner:

QBs with 50 Combined TDs -			
Player		Rush	Total
Dań Marino, 1983-84	60	2	62
Kurt Warner. 1998-00	59	1	60
Daunte Culpepper, 1999-01.	43	12	55
Daunte Culpepper, 1999-01. Dak Prescott, 2016-17	39	11	50

#### **PASS-RUSH 5,000/500 CLUB**

At Atlanta (11/12), Dak Prescott surpassed the 500 career rushing yard mark to become the 10th quarterback in NFL history to pass for at least 5,000 yards and rush for at least 500 yards in a player's first two seasons:

QBs w/5,000 Pass Yds & 500 R		
Player	Pass Yds	Rush Yds
Jeff Garcia, 1999-00	6,822	645
Josh Freeman, 2000-01	5,346	528
Cam Newton, 2011-12		1,447
Robert Griffin, 2012-13	6,403	1,304
Andrew Luck, 2012-13		632
Geno Smith, 2013-14	5,571	604
Blake Bortles, 2014-15	7,336	729
Marcus Mariota, 2015-16	6.244	601
Dak Prescott, 2016-17	6,087	557

#### DAK TO THE FUTURE

The Dallas Cowboys selected Rayne Dakota "Dak" Prescott in the fourth round of the 2016 NFL Draft (135th overall). Following injuries at the guarterback position during the preseason to Kellen Moore and Tony Romo that opened the way for him to start, Prescott never looked back, setting multiple franchise rookie quarterback records along the way. He started all 16 games of the 2016 season for Dallas to become the first rookie quarterback drafted in the fourth round-or-later in NFL history to accomplish that feat, while his 13-3 record is the best in franchise history by a rookie and tied the most wins by an NFL rookie in league history.

Amongst league quarterbacks in 2016, Prescott finished the regular season ranked third in quarterback rating (104.9) and fourth in completion percentage (67.8) and yards-per-attempt (7.99), while completing 311-of-459 passes for 3,667 yards with 23 touchdowns and four interceptions. He led all NFL rookies in wins (13), completion percentage, passing touchdowns, rating, rushing touchdowns (six) and rushing yards (282) en route to becoming the first Cowboys quarterback to be named the Associated Press Offensive Rookie of the Year.

#### Dallas Cowboys Rookie Season Records Established - Dak Prescott Team Record Set Total

leam Record Set	iotai
Total QB Wins	13^
Consec. QB Wins	11^
Passing Yards	
Attempts	459
Completions	
Completion %	67.8*
Passing TDs	23
Fewest INTs Thrown	4*^
QB Rating	104.9*
Most Pass Attempts. w/o INT	176*
Most Games w/300-plus Pass Yds	2
Consec. Games w/225+ Pass Yds	10*
Games w/100.0 QB Rating	11*^
Consec. Games w/100.0 QB Rating	5*
Games w/70.0 Completion %	9*^
Consec. Games w/70.0 Completion %	4*
Most Games w/2-plus Pass TDs	
Consec. Games w/2-plus Pass TDs	5*
Most Games w/3-plus Pass TDs	4
Consec. Games w/1 TD pass and no INTs	
Consec. Games w/300+ Pass Yds, 2 TDs, 0 IN	
Rushing TDs by QB	
Rushing Attempts by QB	57

\*indicates NFL rookie record ^indicates overall team record

<b>Dallas Cowboys Rookie</b>	Records Established - Single Game
	Record/Opp./Date
Completions	32, vs. TB, 12/18/16
Attempts	45, vs. NYG, 9/11/16
Long Pass	83t, @ Pit, 11/13/16
Cmp. %	88.9*, vs. TB, 12/18/16
Pass TDs	3, 4 times, last vs. Det, 12/26/16
QB Rating	148.3, vs. Det, 12/26/16

#### PASS NO PICK NFL RECORDS

Dak Prescott's 3.15 touchdown/interception ratio over the last two seasons is the eighth-best by any NFL quarterback:

NFL Passing Leaders, TI	D/INT Ra	tio - 201	6-17
Plaver	TD	INT	TD/INT
Tom Brady, NE	54	6	9.00
Aaron Rodgers, GB Sam Bradford, Min	53	10	5.30
Sam Bradförd, Min	23	5	4.60
Colin Kaepernick, SF	16	4	4.00
Matt Ryan, Atl		15	3.60
Derek Carr, Oak	45	14	3.21
Alex Smith, KC	38	12	3.17
Dak Prescott, Dal		13	3.15

Prescott established numerous records as a rookie last season, including the fewest interceptions thrown to begin a career (176) in NFL history. He has continued as a record-setter during his second pro season, and thus far in 2017 Prescott has set the following records:

Dak Prescott QB Records Set - 2017	1
Team Record Set	Total
Fewest INTs First 17 games	4*
Five-or-Fewer INTs in 1st 500 Attempts	4*
QB To Reach 25 TDs w/Fewest INTs	4*
Consec. Games w/3-Plus Pass TDs & Rush TD	2^
*indicates NFL record	
^indicates team record	

Earlier this season Prescott threw an interception in the third Earlier this season Prescott threw an interception in the third quarter at Denver (9/17) to end his streak of passes without an interception at 136 attempts. That was Prescott's third streak of 100-plus attempts without an interception, and the third-longest of his career (176, 171, 136, 126). He then went on a streak of 126 passes without an interception, his fourth such streak, until it ended on his eighth pass against Philadelphia (11/19). In total, Prescott owns two of the top-five longest streaks in team history.

team history:

Most Pass Attempts w/o	IN I - Dallas	Cowboys QB
Player Troy Aikman	Attempts	Season
Trov Aikman	216	1999
Troy Aikman	184	1995
Dak Prescott*		2016
Tony Romo	174	2013
Dak Prescott*		2016
*indicate	es rookie	

#### **DAK ATTACK**

Dallas Cowboys fourth round pick Dak Prescott commenced his assault on the Dallas Cowboys rookie record books in 2016. Starting each of the club's 16 games - the only Dallas rookie quarterback to do so - he completed 311-of-459 passes (67.8%) for 3,667 yards with 23 touchdowns and four interceptions for a 104.9 rating while boasting a 13-3 record, allowing him to make his mark as the best performance by a Cowboys rookie quarterback:

#### **Dallas Cowboys Rookie QB Chart**

ATTEMPTS  Dak Prescott, 2016 459  Troy Aikman, 1989 293  Chad Hutchinson, 2002 250  Steve Walsh, 1989 219  Quincy Carter, 2001 176	QB RATING AS STARTER Dak Prescott, 2016104.9 C. Hutchinson, 200266.3 Quincy Carter, 200163.0 Steve Walsh, 198960.5 Troy Aikman, 198955.7
COMPLETIONS  Dak Prescott, 2016 311  Troy Aikman, 1989 155  Chad Hutchinson, 2002 127  Steve Walsh, 1989 110  Quincy Carter, 2001 90	COMPLETION PCT.  Dak Prescott, 2016 67.8  Troy Aikman, 1989 52.9  Quincy Carter, 2001 51.4  Chad Hutchinson, 2002. 50.8  Steve Walsh, 1989 50.2
PASSING YARDS Dak Prescott, 20163,667 Troy Aikman, 19891,749 C. Hutchinson, 20021,555 Steve Walsh, 19891,371 Quincy Carter, 20011,072	TOTAL QB GP/GS  Dak Prescott, 201616/16  Troy Aikman, 1989 11/11  Chad Hutchinson, 20029/9  Quincy Carter, 20018/8  Steve Walsh, 19898/5
PASSING TOUCHDOWNS           Dak Prescott, 2016         23           Troy Aikman, 1989         9           Chad Hutchinson, 2002         7           Steve Walsh, 1989         5           Quincy Carter, 2001         5           Kevin Sweeney, 1987         4	WINS AS STARTER D. Prescott, 201613 (13-3) Q. Carter, 20013 (3-5) C. Hutchinson, 2002 2 (2-7) K. Sweeney, 1987 2 (2-0) R. Staubach, 1969 1 (1-0) Steve Walsh, 1989 1 (1-4)

#### THE BOOK OF EZEKIEL

For only the second time in franchise history, the Dallas Cowboys used a top-five pick on a running back when they chose Ezekiel Elliott out of Ohio State with the fourth overall selection in the 2016 NFL Draft. Dallas selected Tony Dorsett with the second pick in the 1977 NFL Draft.

Elliott led the NFL in yards (1,631), attempts (322) and runs of 10-plus (48), was third in rushing touchdowns (15) - all tops by a rookie rusher - and was sixth in rushing average (5.1) in 2016.

In 2017 Elliott has 191 carries for 783 yards and eight touch-

In his first season, Elliott produced seven 100-yard rushing games - most by a Cowboys rookie, tied for seventh by a league rookie all-time and tied for the most in the NFL in 2016.

In 2017 he has added four more 100-yard outings to give him 11 for his career for fifth all-time in team history.

Dallas is 9-2 when Elliott tops 100 yards on the ground:

## Ezekiel Elliott 100-yard Rush Games (11 total)

Yds	Opp	W/L	Date		Орр	W/L	Date
159	. TB	W	12/18/16	134	CÍŇ	W	10/9/16
157	. @GB	W	10/16/16	116	GB	L	10/8/17
150	. @Wa	s W	10/29/17	114	@Pit	W	11/13/16
147	. @SF	W	10/22/17	107	@NYG	L	12/11/16
140	. ČHI	W	9/25/16	104	ÑYG	W	9/10/17
138	. @SF	W	10/2/16				

#### Most Career 100-Yard Rushing Games - Dallas Cowboys Player 100-Yard Games

Player	100-Yard
Emmitt Smith	76
Tony Dorsett	43
DeMarco Murray	19
Calvin Hill	16
Ezekiel Elliott	11

Elliott also set a franchise rookie record with 12 games with 20plus carries, which was also the most by any NFL rusher in 2016.

He now has 19 career games with 20-plus carries - including seven games in 2017 - and the Cowboys are 15-4 during those contests:

## Ezekiel Elliott 20-plus Carry Games (19 total)

				1.0.	- ta.,				
Opp	Date	Att	Yds	Ŵ/L	Opp	Date	Att	Yds	W/L
@Was	.10/19/17	33	150	W	TB	.12/18/16	23	159	W
ČНI	.9/25/16	30	140	W	PHI	.10/30/16	22	96	W
GB	.10/8/17	29	116	L	@Ari	.9/25/17	22	80	W
@GB	.10/16/16	28	157	W	@Was	.9/18/16	21	83	W
@SF	.10/22/17	26	147	W	@Pit	.11/13/16	21	114	W
KC	.11/5/17	27	93	W	ĽAR	. 10/1/17	21	85	L
BAL	.11/20/16	25	97	W	NYG	.9/11/16	20	51	L
@NYG	12/11/16	24	107	L	WAS	. 11/20/16	20	97	W
ÑYG	. 9/10/17	24	104	W	@Min.	. 12/1/16	20	86	W
@SF	.10/2/16	23	138	W					

#### **KEEP IT '100'**

Ezekiel Elliott has topped the 100-yard rushing mark four times in 2017 to tie the most by an NFL rusher this season:

#### Most 100-Yard Rushing Games - NFL 2017 Player Games

riayei	Gaille
Ezekiel Elliott, Dal	4
Leonard Fournette, Jac	
Todd Gurley, LAR	4
Jordan Howard, Chi	4
Kareem Hunt, KC	4
Mark Ingram, NO	

Elliott had seven 100-yard rushing games in 2016, and collectively, his 11 over the past two seasons are tied for the most in the NFL:

Most 100-Yard Rushing 0	Games - NFL, 2016-17
Player	Games
Ezekiel Elliott, Dal.	11
Jordan Howard, Chi.	

#### KING ZEKE

Ezekiel Elliott won the NFL's rushing title in 2016 despite only playing in 15 games. Elliott rushed for 1,631 yards and outpaced the second-place rusher, Chicago's Jordan Howard (1,313), by 318 yards. It marked the sixth time that a Cowboy has led the league in rushing, the third overall rusher from Dallas, joining Emmitt Smith (1991-93, 95) and DeMarco Murray (2014), and the first rookie in franchise history to win the NFL rushing title. In NFL history, Elliott became the 16th rookie, sixth in the Super Bowl era - fifth since the NFL merger - and first since Edgerrin James in 1999, to win the league's rushing title:

<b>Dallas</b>	Cowboys	To	Win	<b>NFL</b>	Rus	hing	Title	
	-	_						

Dallas Cowboys	IO WILL IN		Jimiy iii	10				
Player	Games	Att	Yards	Avg	TD			
Emmitt Smith, 1991	16	365	1,563	4.3	12			
Emmitt Smith, 1992	16	373	1,713	4.6	18			
Emmitt Smith, 1993	14	283	1,486	5.3	9			
Emmitt Smith, 1995	16	377	1,773	4.7	25			
DeMarco Murray, 2014		392	1,845	4.7	13			
Ezekiel Elliott*, 2016	15	322	1,631	5.1	15			
*indicates rookie								

On the league level, Elliott came close to challenging Eric Dickerson's 33-year old NFL rookie rushing record, but ultimately fell short, finishing with the third-highest total in league history:

#### Most Yards by an NFL Rookie RB - Single Season **Player** Season Atts Yards Avg TD Eric Dickerson, LAR.....1983 1,808 390 4.6 18 George Rogers, NO.....1981 378 1,674 4.4 13 Ezekiel Elliott, Dal ..... 2016 322 1,631 5.1 15

Elliott's totals in 2016 - 322 rushing attempts for 1,631 yards and 15 touchdowns - also placed him amongst the franchise's top-10 rushing season performances. He finished fourth in rushing touchdowns, fifth in rushing yards and 10th in rush attempts - all tops by a rookie:

#### Most Rush Yards by a Dallas Cowboys RB - Single Season Games Atts Yards Avg 16 392 1,845 4.7 Player DeMarco Murray, 2014...... 16 1,845 Emmitt Smith, 1995...... 16 377 1,773 4.7 Emmitt Smith, 1992...... 16 373 1,713 4.5 Tony Dorsett, 1981......16 342 1,646 4.8 Ezekiel Elliott,\* 2016...... 15 322 1,631 5.1 \*indicates rookie

Along the way, Elliott set numerous team - and league - rookie records:

### Dallas Cowboys Rookie Season Records Established - Ezekiel Elliott

ream Record Set	iotai
Rushing Yards	. 1,631
Most 100-Yard Rushing Games	7
Consec. 100-Yard Rushing Games	4
Most Games w/130-plus Rushing Yards	5*
Consec. Games w/130-plus Rushing Yards	4*
Most Yards From Scrimmage	. 1,994
Most Games w/100-plus Yds From Scrimmag	e 11
Carries	
Most Games w/20-plus Carries	12
Rushing TDs	
Total TĎs	
Most Multi-TD Games	5

\*indicates NFL rookie record ^indicates overall team record

#### **ZEKE & DESTROY**

Ezekiel Elliott is a focal point of the Dallas Cowboys offense. His 993 total scrimmage yards (783 rush; 210 rec.) are currently the 10th-highest tally in the NFL in 2017. He has also been a driving force at moving the chains, as he is 11th in the NFL with 49 total first downs.

Elliott established a career-high with 219 total scrimmage yards (147 rush; 72 receiving) at San Francisco (10/22/17). It was the most yards from scrimmage since DeMarco Murray logged 228 at Chicago (12/4/14). It was Elliott's second game with at least 200 yards from scrimmage to tie the fourth-most by a player in team history:

#### Most Games With 200-Plus Scrimmage Yards - Dallas Cowboys

Player	Gam
Emmitt Smith	4
DeMarco Murray	4
Herschel Walker	3
Tony Dorsett	2
Julius Jones	2
Ezekiel Elliott	

On the league level, Elliott is tied for the second-most games with 200-plus scrimmage yards over the last two seasons:

# Most Games With 200-Plus Scrimmage Yards - NFL, 2016-17 Player Games Jay Ajayi, Mia/Phi......3 Ezekiel Elliott, Dal......2

Elliott compiled 11 games with 100-plus yards from scrimmage in 2016 - tied for third by a rookie in NFL history - and his 16 total games over the last two seasons are tied for the second-most in the NFL during that span:

#### Most 100-Yard Games from Scrimmage - NFL, 2016-17 Player Games

riayei	Gaille
Le'Veon Bell, Pit	17
Ezekiel Elliott, Dal	16
LeSean McCoy, Buf	
David Johnson, Ari	15
Jordan Howard, Chi	

In total, Elliott's 1,994 yards from scrimmage were the thirdhighest by a rookie in NFL history:

#### Most Yards From Scrimmage by a Rookie - NFL

Player	Season	Rush	Rec	Total
Eric Dickerson, LA Rams	1983	1,808	404	2,212
Edgerrin James, Ind	1999	1,553	586	2,139
Ezekiel Elliott, Dal	2016	1,631	363	1,994

It was also the fifth-highest by any Dallas Cowboy in a single season in franchise history:

#### Most Yards From Scrimmage by a Cowboy - Single Season **Player** Season Rush Rec Total 2,261 DeMarco Murray ...... 2014 1,845 416 2,148 2,048 1,773 375 1,713 335 1,514 Herschel Walker.....1988 505 2,019 Ezekiel Elliott\*, Dal...... 2016 1,631 363 1,994

\*denotes rookie

#### EAT, ZEKE, EAT

In 2016 Ezekiel Elliott posted five multi-touchdown games for the Cowboys, the most by a rookie in team history, and tied for second overall by an NFL rookie rusher.

With three multi-touchdown games in 2017 thus far, his eight games are tied for the most multi-score games - most multi-rushing touchdown games (seven) - in the league since last season:

# Most Multi-Touchdown Games - NFL, 2016-17 Player Games Ezekiel Elliott, Dal .......8 David Johnson, Ari ......8 LeSean McCoy, Buf ......6

Elliott has two multi-rushing touchdown games in 2017 to give him seven total for his career for fifth all-time in team history:

#### 

At San Francisco (10/22) he recorded his second career game with at least three touchdowns (two rushing; one receiving) to become the 12th player in team history to record at least two career games with at least three touchdowns:

#### Most Games With 3-Plus TDs - Dallas Cowboys

Player	Game
Emmitt Smith	10
Bob Hayes	
Calvin Hill	3
Dez Bryant	2
Frank Clarke	
Michael Irvin	2
Terrell Owens	2
Drew Pearson	2
Dan Reeves	2
Ron Springs	
Duane Thomas	2
Ezekiel Elliott	

His two games with at least three scores are tied for the most in the league over the last two seasons (2016-17):

<b>Most Games With 3-PI</b>	us TDs - NFL, 2016-17
Player	Games
Ezékiel Elliott, D	al2
Antonio Brown, P	it2
Michael Crabtree	, Oak2
David Johnson, A	íri2

## **CHOOSE YOUR RUNNER**

One of the strengths of the Dallas Cowboys is its depth at the running back position. In Dallas' stable of rushers behind 2016 league rushing champion Ezekiel Elliott are a strong mix, with veteran rusher Alfred Morris, and youth and upside with Rod Smith and Trey Williams.

Morris was signed away from divisional rival Washington in 2016 and has served as Elliott's primary back up this season. For his career, he has posted three 1,000-yard seasons, including a Redskins rookie record 1,613 rushing yards in 2012. Smith, the brother of Cowboys linebacker Jaylon Smith, was acquired off waivers from Seattle in 2015 and has seen action mainly on special teams in the last three seasons while flashing as a runner in the preseason and limited snaps in 2017. Williams is in his second stint with the Cowboys, having previously spent time on the club's roster during the 2015 season but didn't play in a game.

Below is the 2017 season and career breakdown of each player in the Cowboys group of runners behind Elliott:

2017 Dallas C	owboys	s Rus	hing	Leaders	- RBs	behind	Elliott
Player			Atts	Yards	Avg	Lng	TD
A. Morris	11	3	78	423	5.4	7Ŏ	1
R. Smith	12	1	40	162	4.1	45	2
T. Williams	0	0	0	0	0.0	0	0

Career Rushing - Current Dallas Cowboys RBs								
Player	GP	ĞS	Atts	<b>Yards</b> 5.379	Avg	Lng	TD	
A. Morris	89	67	1,225	5,379	4.4	7 <b>0</b>	32	
R. Smith	30	1	42	167	4.0	45	2	
T. Williams	2	0	2	12	6.0	12	0	

#### **RUSHING TO THE TOP**

Over the last few seasons, the Dallas Cowboys have established an identity on offense with their rushing attack, finishing each of the previous three seasons (2014-2nd; 2015-9th; 2016-2nd) in the top-10 in the NFL in rushing. The Cowboys accomplished the same feat in 2016, finishing second in the league by averaging 149.8 yards-per-game.

Dallas continues to turn to its offensive strength in 2017, as the unit is fourth in the league in rushing yards-per-game:

2017 NFL Team Rushing Leaders - Yards-Per-Game							
Team	Att	Yards	Avg	TD	1st	Yds/Gm	
Jacksonville	398	1,793	4.5	12	76	149.4	
Philadelphia	375	1,720	4.5	9	89	143.3	
New Orleans	344	1,711	4.9	19	89	142.6	
Dallas	356	1,665	4.6	15	99	138.8	
Carolina	361	1,533	4.2	11	91	127.8	

Dallas leads the league in rushing first downs:

2017 NFL Team Rushing L	eaders - 1st Downs
Team	1st
Dallas	99
Carolina	91
New Orleans	89
Philadelphia	89

The Cowboys also boast the third-most rushing touchdowns in the NFL:

2017 NFL Team Rushing L	_eaders - Touchdowns
Team	TDs
New Orleans	19
Tennessee	16
Dallas	15

The Cowboys 48 runs of 10-plus yards are second in the NFL and their 10 runs of 20-plus yards are eighth:

2017 Big Rush Plays,	10+ Yards - NFL
Team	10+ Yd Runs
Philadelphia	53
Dallas	
2017 Big Rush Plays	, 20+ Yards - NFL

Team	
Philadelphia	17
New Orleans	15
Minnesota	13
Buffalo	12
Tennessee	12
Jacksonville	11
Kansas City	11
Dallas	

#### **DRIVE FOR FIVE**

Dallas currently is tied for third with 21 total drives of five-ormore minutes. The Cowboys have also posted the most touchdowns (12) and points (94) during drives of five-or-more minutes:

	Off	5 Min	5 Min	5 Min	5 Min
Team	Poss.	Drives	Scores	TDs	Points
Carolina	133	23	17	6	74
Philadelphia	141	23	15	6	68
Dallas	127	21	16	12	94
Atlanta	120	21	18	8	86

#### **TEN PLAYS-OR-MORE**

Along with the timing of their drives, the Dallas Cowboys offense also consistently put together drives of 10-or-more plays, as the unit's 12 touchdowns on 10-play drives leads the league, while their 97 total points are second and their 22 total drives are tied for ninth in the NFL in 2017:

	Off	10-Play		10-Play	
Team	Poss.	Drives	Scores	TDs	Points
San Francisco	. 139	26	23	8	101
Tampa Bay	. 132	25	19	7	83
Atlanta	. 120	24	17	7	79
Cleveland	. 140	24	14	7	70
New Orleans	. 131	23	19	7	85
N.Y. Giants	. 141	23	13	6	63
Carolina	. 133	23	18	7	81
Jacksonville	. 145	23	16	7	76
Dallas	. 127	22	17	12	97
Five teams		22			

#### **FINISHING DRIVES WITH SCORES**

The Dallas offense has scored on 48-of-127 drives for a 37.8% scoring efficency rate to place ninth in the league in 2017:

<b>Highest Scorin</b>	g Effec	iency Rate	- NFL 2017
Team	Poss.	Scores	Score%
New England.	. 128	65	50.8
LA Rams	. 137	67	48.9
New Orleans	. 131	61	46.6
Philadelphia	. 141	61	43.3
Atlanta	. 120	51	42.5
Kansas City	. 132	56	42.4
Minnesota	. 134	55	41.0
Pittsburgh	. 135	55	40.7
Dallas		48	37.8

Dallas has also produced the fourth-highest touchdown efficiency rate in the NFL, finishing drives with a touchdown 26.0% of the time, and also boasts the fourth-most touchdown drives (33):

Highest TD	Efficiency	/ Rate - I	NFL 2017
Team	Poss.	TD	TD%
New England.	128	36	28.1
Philadelphia	141	39	27.7
New Orleans	131	36	27.5
Dallas	127	33	26.0

#### **RED ALERT**

The Cowboys have made the most of their opportunities in the redzone in 2017, scoring a touchdown on 28-of-44 trips (63.6%) to place fourth in the league. Additionally, Dallas' 28 touchdowns in the red zone are tied for second and 220 points rank fourth in the NFL:

Red Zone	TD Effe	ciency	Rate	- NFL	Offe	nse 201	17
Team	Poss.	Pts	TD	TD%	FG	Score	s Pct
Philadelphia	41	215	28	68.3	7	35	85.4
Oakland	27	145	18	66.7	6	24	88.9
Green Bay	34	179	22	64.7	9	31	91.2
Dallas			28	63.6	9	37	84.1

#### 3RD-AND-NO PROBLEM

The Cowboys offense has been successful on 67-of-151 third downs (44.4%), good for fifth in the NFL in 2017:

Third Down Conversions - NFL Offense 2017							
	3rd Down	3rd Do	wn 3rd Down				
Team	Att	Conv.	Pct.				
Minnesota	161	74	46.0				
Philadelphia.	172	79	45.9				
Atlanta	141	64	45.4				
New England	1156	70	44.9				

67

44.4

Dallas.....151

#### WITTEN IN HISTORY

After being selected in the third round of the 2003 NFL Draft by the Dallas Cowboys, Jason Witten steadily climbed Dallas' all-time receiving yards charts and is now the club's all-time leader in receptions (1,140) and receiving yards (12,325).

He most recently topped the club's all-time receiving yards list in the 2017 season opener against the N.Y. Giants (9/10), sur-

passing Michael Irvin (11,904) at home:

ΑII	-Time Cowboys	Receiving	Yards List
1.	Jason Witten	12,325	(2003-17)
2.	Michael Irvin	11,904	(1988-99)
3.	Tony Hill	7,988	(1977-86)
4.	Drew Pearson	7,822	(1973-83)
	Bob Hayes		(1965-74)

Among his 12,325 yards are 21 games in which he reached 100 yards - a club tight end record. His 21 100-yard outings are tied for fourth all-time among league tight ends since 1970:

	Cowboys	100-yard	NFL	100-yard
	Tight End	Games	Tight End	Games
1.	Jason Witte	n 21	<ol> <li>Tony Gonzalez</li> </ol>	31
2.	Doug Cosbie	4	<ol><li>Rob Gronkowski</li></ol>	25
	Jay Novacek	4	<ol><li>Kellen Winslow,</li></ol>	
	,		4. Jason Witten	21
			Antonio Gates	21

In 2012 at Atlanta (11/4) Witten surpassed Michael Irvin for the top spot on Dallas' all-time receptions chart:

# All-Time Cowboys Receptions List 1. Jason Witten ... 1,140 (2003-17) 2. Michael Irvin .......750 (1988-99) 3. Dez Bryant .......520 (2010-17) 4. Drew Pearson .....489 (1973-83) 5. Emmitt Smith ......486 (1990-02)

Among all active NFL tight ends, Witten has caught the most passes (1,140) for the most yards (12,325):

All Active Tight Ends - NFL					
Player Re	c.   F	Player	Yards		
Jason Witten 1,140	)   .	Jason Witten	12,325		
Antonio Gates 916	3   4	Antonio Gates	11,371		
Greg Olsen 626	3   (	Greg Olsen	7,403		
Jimmy Graham 55	۱ I ۱	/ernon Davis	6,966		
Vernon Davis 540	)   F	Rob Gronkowski			

#### **LEADING MAN**

Already placing in the top-two in career receptions and receiving yards all-time among league tight ends, Jason Witten is moving up the NFL's all-time receptions and receiving yards charts among all position players. Witten opened 2017 ranked seventh in receptions (1,089) and 27th in receiving yards (11,888).

He surpassed Tim Brown (1,094) for sixth on the league's all-time receptions list against the N.Y. Giants (9/10). At Denver (9/17) Witten moved up to fourth past Cris Carter (1,101) and Marvin Harrison (1,102).

Amongst league receiving yards leaders, Witten topped Derrick Mason (12,061) and Hines Ward (12,083) for 24th against Green Bay (10/8), Charlie Joiner (12,146) for 23rd at San Francisco (10/22), Brandon Marshall (12,215) for 22nd at Atlanta (11/12) and Jimmy Smith (12,287) for 21st against the LA Chargers (11/23):

	NFL Career Receptions Leaders		NFL Career Receiving Yards Leaders
1.	Jerry Rice 1,549	1.	Jerry Rice22,895
2.	Tony Gonzalez 1,325	2.	Terrell Owens15,934
3.	Larry Fitzgerald*1,207	3.	Randy Moss15,292
4.	Jason Witten* 1,140		
		19.	Irving Fryar12,785
			Art Monk12,721
			Jason Witten*12,325

\* indicates active players

#### **CLIMBING THE TE CHARTS**

Since entering the league in 2003, Jason Witten has provided Dallas with the full package at tight end. In his 15th season, Witten has caught 1,140 passes for 12,325 yards - both franchise bests - and 67 touchdowns. He is the NFL's second all-time leading tight end in career receptions and receiving yards:

0.0	3,1
NFL Career Receptions	NFL Career Receiving
Leaders (TEs)	Yards Leaders (TEs)
1. Tony Gonzalèz 1,325	<ol> <li>1. Tony Gonzalez 15,127</li> </ol>
2. Jason Witten*1,140	2. Jason Witten* 12,325
3. Antonio Gates*916	3. Antonio Gates* 11,371
4. Shannon Sharpe815	4. Shannon Sharpe 10,060
5. Ozzie Newsome662	5. Ozzie Newsome 7,980
* indicates	active players

#### <u>TE's</u> TDs

Jason Witten topped Billy Joe DuPree (41) for the most receiving touchdowns by a Dallas Cowboys tight end against Chicago (10/1) in 2012:

#### All-Time Cowboys Receiving Touchdown List - Tight Ends

1.	Jason Witten67	(2003-17)
2.	Billy Joe DuPree41	(1973-83)
3.	Doug Cosbie30	(1979-88)
4.	Jay Novacek22	(1990-95)
5.	Pettis Norman 14	(1962-70)

Since then, he has moved up Dallas' all-time receiving touchdowns chart, and he recently surpassed Michael Irvin (65) at San Francisco (10/22) for third amongst all Cowboys receivers:

#### **All-Time Cowboys Receiving Touchdown List**

1.	Dez Bryant72	(2010-17)
2.	Bob Hayes71	(1965-74)
	Jason Witten 67	
4.	Michael Irvin65	(1988-99)
5.	Tony Hill51	(1977-86)

#### MORE TE's TDs

Amongst all NFL tight ends, Jason Witten currently ranks fifth on the league's all-time receiving touchdowns list at the position, third amongst active tight ends:

Tight End         TDs         Years           Antonio Gates*112         2003-17           Tony Gonzalez 111         1997-13           R.Gronkowski*75         2010-17	Vernon Davis*58 2006-17 Wesley Walls54 1989-03 Dallas Clark53 2003-13
Jimmy Graham*68 2010-17 <b>Jason Witten*67 2003-17</b> Shannon Sharpe62 1990-03 Jerry Smith60 1965-77	Dave Casper52 1974-84 Greg Olsen*52 2007-17 Ben Coates50 1991-00

\*indicates active player

#### JASON WITTEN VS. THE NFC EAST

This week, the Dallas Cowboys take on NFC East divisional foe New York Giants. Veteran Jason Witten has faced the Giants 29 times during his career and has tallied 153 receptions - most of his career - for 1,548 yards - second-highest receiving yards tally of his career against any opponent - and 14 touchdowns - most of his career.

Below are Witten's totals against all NFC East opponents:

Team N.Y. Giants	GP 29	Rec 153	Yds 1.548	Avg 10.1	TD 14
Philadelphia		150	1,625	10.8	8
Washington		129	1,446	11.2	9
Totals	87	432	4,619	10.6	31

#### THAT'S A BUNCH OF WITT

After coming into the league as Dallas' third round draft pick in 2003, Jason Witten has strung together a Hall of Fame career. He has appeared in the most Pro Bowls by a Cowboys tight end (10, seven consecutive - 2004-10 and three consecutive 2012-14), and is tied for the second-most by any Dallas player in team history, is tops on the club's all-time receptions and receiving yards charts. In 2012 he took the top spot on the club's receptions chart from Michael Irvin at Atlanta (11/4). Witten took 151 games to reach the top of the team's receptions chart which was faster than Irvin (159). When compared to the two other NFL tight ends with at least 750 catches - Tony Gonzalez and Shannon Sharpe - Witten also reached the mark faster - Gonzalez (163 games), Sharpe (169).

He surpassed 1,000 career receptions at Washington (12/7/15) with five catches against the Redskins, reaching that mark in his 203rd game to become the sixth-fastest NFL player to do so, and

the fastest tight end.

In 2012 Witten notched a club-record 18-catch game against the N.Y. Giants (10/28). His 18 receptions tied for third in a game in NFL history and were the most by a tight end in league history:

Single-Game Cowboys Receptions					
Player	No.	Opp (Date)			
Jason Witten	18	NYG (10/28/12)			
Jason Witten	15	@ Det (12/9/07)			
Jason Witten	14	@ NYG (12/6/09)			
Lance Rentzel	13	Was (11/19/67)			
Jason Witten	13	Chi (10/1/12)			
Dez Bryant	13	@ Bal (10/14/12)			

Single-Game Receptions				
NFL History		NFL History (TEs)		
Player	Rec.	l Player	Rec.	
Brandon Marshall	21	Jason Witten	18	
Terrell Owens	20	Jason Witten	15	
Brandon Marshall	18	Zach Ertz	15	
Jason Witten	18	Kellen Winslow	15	

Witten hauled in 10 passes at Denver (9/17) to mark his 11th career game with 10-or-more receptions - most by a Dallas Cowboy and the second-most by any NFL tight end:

#### 

Most Career Games w/10-plus Receptions - Dallas Cowboys				
Player	Games			
Jason Witten	11			
Michael Irvin	7			
Miles Austin	5			
Dez Bryant	4			

#### 40x14

Jason Witten is known to be a reliable source for receptions for a quarterback. Nine games into the 2017 season Witten once again hit the 40-catch mark after seven receptions at Atlanta (11/12). He became the eighth player to post 14 seasons with at least 40 receptions, and with 14 consecutive seasons, he is one of five players - second tight end - to reach that milestone:

Most Consecutive 40-plus Catch Seasons - NFL					
Player	Total	Consec.	Years		
Tony Gonzalez (TE)	16	16	1998-13		
Terrell Owens (WR)	14	14	1997-10		
Anguan Boldin* (WR)	14	14	2003-16		
Larry Fitzgerald* (WR)	14	14	2004-17		
Jason Witten* (TE)	14	14	2004-17		
*indicates current streak					

#### 50x14

With seven catches against the LA Chargers (11/23), Jason Witten topped 50 catches for the 14th season to become the fifth player in NFL history to do so. He also became the fourth player - second tight end (Tony Gonzalez) - in NFL history to post 14 consecutive seasons with 50-or-more receptions:

Most Consecutive 50-PI	us Cato	ch Seasons -	NFL
Player	Total	Consec.	
Tony Gonzalez (TE)	16	16	
Anguan Boldin	14	14	
Larry Fitzgerald	14	14	
Larry Fitzgerald  Jason Witten (TE)	14	14	

#### 60x13

Against Tampa Bay (12/18/16), Jason Witten caught 10 passes to allow him to surpass 60 catches for the year - his 13th overall and 13th consecutive season with 60 receptions.

Witten became the third NFL player - second tight end - in league history with at least 13 60-plus catch seasons. He is also only the second player - second tight end - with 13 straight. Witten is the only Dallas Cowboy with 13 60-catch seasons:

60-Plus Catch	Seasons	- NFL
Player		Consec.
Jerry Rice	17	11
Tony Gonzalez	15	15
Jason Witten	13	13

#### 70x9

Jason Witten topped 70 catches against the N.Y. Jets (12/19/15). Witten has nine overall and seven consecutive 70-catch season - both second all-time among league tight ends:

70-Plus Catch Seasons by a Tight End				
Tight End	Total	Consec.		
Tony Gonzalez	14	11		
Jason Witten	9	7		
Antonio Gates	6	4		
Shannon Sharpe	5	2		

#### 80x6

With his nine catches on Thanksgiving Day against Washington (11/22/12), Jason Witten passed 80 catches for the sixth time in his career. Witten's six 80+ catch seasons are second to Tony Gonzalez (eight) for the most by a tight end in league history.

	80+ Catch
Tight End	Seasons
Tony Gonzalez	8
Jason Witten	6
Todd Christensen	4
Jimmy Graham	4
Kellen Winslow, Sr	3
Shannon Sharpe	3

#### 90x4

Jason Witten reached 90 catches in 2012 for the fourth time in his career. Witten's four 90-catch seasons are second to Tony Gonzalez (five) for the most 90-catch seasons by a tight end in league history. Witten had 90-plus catches in 2009 and 2010 to join Gonzalez as the only tight ends with consecutive 90-catch seasons.

90-Catch Seasons (Tight Ends)					
Tight End	Rec	Year	Tight End	Rec	Year
Jason Witten	110	2012	Jason Witten	94	2009
Tony Gonzalez	102	2004	Jason Witten	94	2010
Dallas Clark	100	2009	Delanie Walker	94	2015
Tony Gonzalez	99	2007	Tony Gonzalez	93	2000
Jimmy Graham	99	2011	Tony Gonzalez	93	2012
Ben Coates	96	1994	T. Christensen.	92	1983
Tony Gonzalez	96	2008	Rob Gronkows	ki 90	2011
Jason Witten	96	2007	Martellus Benn	ett . 90	2014
T.Christensen	95	1986			

#### 100x21

Jason Witten holds the club tight end record with 21 career 100-vard games:

Witten's 100-yard games

Yds Opp Date	Yds Opp Date	Yds Opp Date
167 NYG 10/28/12	121 DEN 10/6/13	110 PHI 9/15/08
156 @NYG12/6/09	117 @Was 12/27/09	110 @NYJ 9/11/11
140 WAS 12/19/10	116 NYG 9/9/07	108 PHI 12/2/12
138 @Det 12/9/07	115 Sea 11/27/08	107 Oak 11/26/09
135 PHI 12/29/13	113 PHI 12/16/07	103 @Buf 10/8/07
134 @Cle 11/6/16	112 @GB 10/24/04	102 @SF 9/18/11
133 PHI 11/15/04	112 CHI 10/1/12	102 MIN 11/3/13

#### 

#### 500x13

Jason Witten's 37 yards against Baltimore (11/20/16) put him over the 500-yard mark. The 2016 season was Witten's 13th career and 13th consecutive 500-yard season. He is the eighth NFL player - third tight end - with 13 career and 13 straight. He is the only player in team history with 13 500-yard seasons.

500-plus yard seasons

NFL light E		Cowboys His	
	Consec.		Consec.
Tony Gonzalez 16	16	Jason Witten 13	13
Jason Witten 13	13	Tony Hill9	9
Antonio Gates13	13	Drew Pearson 9	
		Michael Irvin 9	8

#### 600x13

Jason Witten topped 600 yards for the 2016 season with a 51-yard performance against Tampa Bay (12/18/16). Witten has reached the 600-yard mark 13 times overall and consecutively. His 13 overall are second all-time among league tight ends and second for consecutive seasons among the same group. His 13 are the most in team history:

600-plus yard seasons

NFL Tight End		l Cowboys	S His	tory
Player Tot	Consec.	Player	Tot	Cónsec.
Tony Gonzalez16	16	Jasón Witten	13	13
Jason Witten13	13	Michael Irvin	9	8
		Tony Hill	8	4
		Bob Hayes	7	7
		Drew Péarson	7	6

#### 700x12

Jason Witten had 58 yards against Washington (1/3/16) to put him over 700 yards for the 12th time in his career and 12th consecutive season. He is the second tight end in NFL history to reach 12 seasons, and the first to do it in 12 straight. He also has the most overall and most consecutive 700-plus yard seasons in team history:

700-plus yard seasons

NFL Tight E	nd	Cowboys I	<b>History</b>
Player Tot	Consec.	Player To	t Consec.
Tony Gonzalez 14	11	Jason Witten 12	2 12
Jason Witten 12	12	Michael Irvin8	
		Tony Hill8	3 4
		Drew Pearson6	6

#### 800x7

With a 135-yard game against Philadelphia (12/29/13), Jason Witten reached the 800-yard mark for the season for the eighth time in his career. He had a streak of seven consecutive 800-plus yard seasons, tying Tony Gonzalez for the most all-time among tight ends. His eight total is good for second:

800-plus yard sea Tight End	sons (N	FL tight end)
Tight End	Total	Consec.
Tony Gonzalez	13	7
Jason Witten	8	7
Antonio Gates	7	4
Shannon Sharpe	6	2

#### 900x6

Jason Witten reached the 900-yard mark in 2012 during Week 15. He has topped 900 yards seven times in his career and in six straight seasons. His seven are second to Tony Gonzalez (nine) while his six straight are tied with Gonzalez':

900-plus yard seas Player	ons (NF	L tight end)
Player	Totaí	Consec.
Tony Gonzalez	9	6
Jason Witten	7	6
Antonio Gates	5	4

#### 1,000x4

Jason Witten closed out the 2012 season with 1,039 yards - second on the team and tops among league tight ends. It was his fourth career 1,000-yard season. Witten tied Tony Gonzalez for the most 1,000-yard seasons by a tight end in league history:

1,000-plus yard seaso	
Tight End	Seasons
Tony Gonzalez	4
Jason Witten	4
Five players	3

#### **CATCH STREAK COMES TO AN END**

Dating back to Nov. 16, 2008, Jason Witten made at least one catch in 130 consecutive games, most in franchise history. He passed Michael Irvin (117) with one catch at Buffalo (12/27/15) for the all-time record. The last game that Witten did not have a catch was at the N.Y. Giants (11/2/08), and during that time he posted 678 receptions for 7,236 yards (10.7 avg.) and 39 touchdowns until that streak came to an end at Minnesota (12/1/16) when he failed to make a reception for the first time in 130 games. Dez Bryant also had an 85-game streak that ended at Philadelphia (1/1/17):

Most Consecutive Games, Pass		
Player	Games	Years
Jason Witten		2008-16
Michael Irvin		1990-98
Dez Bryant	85	2010-16

#### I AM IRON MAN

Jason Witten is in his 15th season - all with the Cowboys - to tie Ed Jones (1974-78, 1980-89), Bill Bates (1983-97) and Mark Tuinei (1983-97) for the most seasons played in team history. He has played in a team-record 231 consecutive games out of a possible 235 games in his career, missing just one game due to a broken jaw against Arizona (10/5/03), and it is currently the second-longest streak amongst all active NFL players:

## 

Witten overtook Ed Jones (224) for the most career games played in team history at Denver (9/17/17) and is now at 235:

<b>Most Games</b>	Played - Dall	as Cowboys
Player	•	Games
Jason Wi	tten, 2003-17.	235
Ed Jones,	1974-78, 1980-	-89224
Rill Rates	1983-97	217

Witten also has a current streak of 175 consecutive games started, and it is the second-longest active streak in the NFL:

<b>Most Consecutive Games Started</b>	d - Dallas Cowhovs
Player	Starts
Jason Witten, 2006-17*	
Lee Roy Jordan, 1966-7	ô154
Cornell Green, 1964-74.	145
*indicates current s	treak

He has made 225 career starts for the most in team history:

Most Games Started Player	Starts
Jason Witten, 20	03-17225
Ed Jones, 1974-78	. 1980-89203
Ed Jones, 1974-78 Emmitt Smith, 199	0-2002199

### **WITTEN AT 700 AND 8,000**

In 2012 Jason Witten became the third tight end in league history to reach 700 career receptions (9/16). He did it in 145 career games - the fastest of the previous two.

#### 

Witten then topped 8,000 career yards (10/1) to become the third tight end to reach the mark. He did it in 147 games - the fastest of the previous two. Antonio Gates then bettered Witten's speed to 8,000 yards, reaching the mark in his 137th game on Oct. 15:

#### 

Tony Gonzalez .....149

#### **WITTEN AT 800 AND 9,000**

In the 2012 season finale, Jason Witten caught his 800th career pass. He became just the third tight end in league history to reach that figure. He reached 800 in 159 games - faster than the previous two. Witten entered 2013 52 yards shy of 9,000 career yards, and he became the third tight end in NFL history to reach the mark with a touchdown catch in the second quarter of the opener. He again did it faster than the previous two:

right Ends ga	mes to ouu	receptions and 9,000	yaras
800 Rec.		9,000 yard	
Player	Games	Player	Games
Jason Witten	159	Jason Witten	160
Tony Gonzalez	171	Tony Gonzalez	163
Shannon Sharpe	202	Shannon Sharpe .	183

#### **WITTEN AT 900 AND 10,000**

On a 34-yard catch in the third quarter against Houston (10/5/14), Jason Witten hit 10,000 career receiving yards. By reaching that milestone, he became the third tight end in NFL history, the 41st overall player in league history and the second Dallas Cowboy (Michael Irvin) to reach that mark. Witten reached the 10,000-yard plateau in his 180th career game to become the second-fastest tight end to get to that point. The very next week at Seattle (10/12), Witten caught two passes to up his career total receptions to 900, becoming only the second tight end in NFL history, first Dallas Cowboy and 16th overall player to do so. He reached that mark in his 181st game, the fastest tight end - and eighth-fastest player overall - in NFL history to reach that mark. Witten also became only the 16th player in NFL history to reach both 900 career receptions and 10,000 career receiving yards:

Tight Ends gan 900 Rec.	nes to 900 re	ceptions and 10,00 10,000 yar	00 yards ds
Player	Games	Player	Games
Jason Witten	181	Tony Gonzalez	177
Tony Gonzalez	188	Jason Witten	180
Shannon Sharpe .	203		

#### **WITTEN AT 1,000 AND 11,000**

Jason Witten reached 11,000 career receiving yards after posting 36 yards against Carolina (11/26/15). He became only the second tight end in NFL history, 32nd overall player in league history and the second Cowboy (Michael Irvin) to reach that plateau. Witten reached 11,000 career yards in his 202nd game to serve as the second-fastest tight end to get to that mark. In his next game at Washington (12/7/15), Witten crossed the 1,000 career reception mark after hauling in five passes. By doing so, he became the 12th player in NFL history, second tight end and first Cowboy, while becoming the sixth-fastest player - fastest tight end - to reach that mark. He also became the 12th player in NFL history to reach both 1,000 career receptions and 11,000 career receiving yards:

Tight Ends gam 1,000 Rec.	es to 1,000 r	eceptions and 11,0 11,000 yard	00 yards ds
Player ´ Jason Witten	Games	Player Tony Gonzalez	Games
Tony Gonzalez	207	Jason Witten	202

### **WITTEN AT 1,100 AND 12,000**

Jason Witten hit more career receiving marks at Denver (9/17/17) with his 1,100 reception and 12,000 receiving yards. He became only the second NFL tight end (Tony Gonzalez – 15,127) to reach 12,000 career receiving yards, the first Dallas Cowboy and the 26th overall player in NFL history. He reached 12,000 career receiving yards in his 225th game - second-fastest by a tight end in NFL history (Gonzalez - 210). He became the fastest tight end in NFL history - second overall to hit that mark - to reach 1,100 receptions - doing it in 225 games compared to Gonzalez's 229 games:

Tight Ends game 1,100 Rec.	es to 1,100 r	eceptions and 12,0 12,000 yard	00 yards
Player ´	Games	Plaver	Games
Jason Witten	225	Tony Gonzalez	210
Tony Conzalez	220	Jacon Witton	225

#### **BY DEZIGN**

Dallas traded up in the 2010 NFL Draft to select Dez Bryant in the first round with the 24th overall pick, the Dallas Cowboys have seen nothing but production from the wide receiver. Bryant has steadily improved in each season of his career while earning three Pro Bowl nods (2013-14, 16).

His most successful seasons came in 2012-14. In 2012 he led the team with 1,382 yards (fourth in club history) and 12 touchdowns (tied for fifth) on 92 catches (seventh), then in 2013 was the team leader in receptions (93) yards (1,233) and touchdowns (13). He continued in 2014 where he left off, leading the team with 88 receptions for 1,320 yards and a franchise-best 16 touchdowns.

Bryant leads the team with 58 catches for 639 yards and five scores in 2017. This season he established a franchise record after hauling in his 72nd touchdown against Washington (11/30).

In his eighth season, Bryant's totals put him in the top-five of most of the team's career receiving charts with 520 receptions for 7,260 yards and a franchise-record 72 touchdowns:

# Dallas Cowboys All-Time Receiving Leaders Receptions Yards Player (Years) Rec | Player (Years)

| Player (Years) | Rec | Jason Witten (2003-17) . 1,140 | Michael Irvin (1988-99).....750 | Dez Bryant (2010-17) ...... 520 | Drew Pearson (1973-83) ...489 | Emmitt Smith (1990-02) ....486 | Dez Bryant (2010-17) .... 7,260 | Dez Bryant (2010-17) .... 7,260 |

Touchdowns Player (Years)	TDs
Dez Brvant (2010-17)	72
Dez Bryant (2010-17) Bob Hayes (1965-74) Jason Witten (2003-17) Michael Irvin (1988-99)	71
Jason Witten (2003-17)	67
Michael Irvin (1988-99)	65
Tony Hill (1977-86)	51

#### 88, 88, 88

With the selection of Dez Bryant in the first round of the 2010 NFL Draft, the Dallas Cowboys added to their lineage of homegrown talent at wide receiver. Bryant was issued the Jersey number 88 to follow in the footsteps of two of the previous 88s in club history - Drew Pearson (1973-83) and Michael Irvin (1988-99).

In Dallas, Bryant has looked to follow in the footsteps of two former great 88's who finished their careers ranking atop the all-

In Dallas, Bryant has looked to follow in the footsteps of two former great 88's who finished their careers ranking atop the all-time career receiving lists for the Cowboys. Pearson made 489 receptions (third) for 7,822 yards (fourth) and 48 touchdowns (seventh) in 156 career games, while Irvin played in 159 games and caught 750 passes (second) for 11,904 yards (second) and 65 touchdowns (third).

of touchdowns (third).

In the 2017 season, Bryant has made 58 receptions for 639 yards and five touchdowns. He has 520 receptions (third) for 7,260 yards (sixth) and 72 touchdowns (first) during 109 career games.

Below is a comparison between the Cowboys 88s after 109 games:

GP	Rec	Yds	Ava	TD
Drew Pearson 109	354	5.959	<b>Avg</b> 16.8	35
Michael Irvin 109	514	8.326	16.2	50
Dez Bryant 109	520	7,260	14.0	72

#### **FASTEST TO 500**

After hauling in six passes against Kansas City (11/5), Dez Bryant moved past the 500 career receptions plateau. By doing so, he became the third player in team history to reach that mark and by doing it in his 105th career game, he became the fastest player in team history to get there:

Fastest to 500 Career Recept	otions - Dallas Cowboys
Player	Games
Dež Bryant	105
Jason Witten	
Michael Irvin	108

#### **88 GOOD FOR 50**

Dez Bryant reached 50 receptions on the season for the sixth time of his career against the LA Chargers (11/23). His six seasons with 50 catches ranks third all-time in team history:

Most Seasons With 50 Rece	ptions - Dallas Cowboys
Plaver	Seasons
Jason Witten	
Michael Irvin	8
Dez Bryant	6

#### **DEZ-STRUCTIVE**

Since entering the league as the Dallas Cowboys first round draft choice in 2010, Dez Bryant has continued his rise each season as arguably one of the league's best receivers. He has reached the century mark in 18 career games, and has steadily improved his output in each season of his early pro career.

He added three 100-yard outings in 2016. To date, Bryant's 18

career 100-yard outings are good for sixth in team history:

Career 100-Yard Receiving	Games - Dallas Cowboys
Player	Games
Player Michael Irvin	47
Tony Hill	26
Bob Haves	
Jason Witten	21
Drew Pearson	19
Dez Bryant	

Dez Bryant 100-yard Games (18 total)

Yds Opp	Date	Yds Opp	Date
224 NO	12/23/12	114 @Phi	12/14/14
158 @Jac	11/9/14	113 PHI	10/30/16
153 ĞB	12/15/13	110 NYG	10/28/12
151 NYG	10/19/14	110 @Phi	10/20/13
145 CLE	11/18/12	105 ČHI	10/1/12
145 WAS	11/22/12	104@NYG	11/14/10
141 @KC	9/15/13	104PHI	11/8/15
141 ĎEN	10/6/13	103@Ten	9/14/14
116@Pit	11/13/16	102 @Was	9/18/16

#### A GRAND FOR DEZ

With six catches for 82 yards at Chicago (12/4/14), Dez Bryant topped 1,000 yards on the season for the third time in his career. He accomplished the feat in 2012 with 1,382 yards, and had 1,233 in 2013. Bryant's 1,000-yard season in 2014 marked the 31st in franchise history, and he became the 12th different Cowboy to top 1,000 yards in a season. His mark of 1,320 yards in 2014 tied for seventh in a season in team history:

Dallas Cov	Dallas Cowboys 1,000-yard Seasons					
Player Yards	Year	Player Yards	Year			
Michael Irvin 1,603	1995	Raghib Ismail 1,097	1999			
Michael Irvin 1,523	1991	Drew Pearson 1,087	1974			
Michael Irvin 1,396	1992	Tony Hill 1,062	1979			
Dez Bryant 1,382	2012	Michael Irvin 1,057	1998			
Terrell Owens 1,355	2007	Tony Hill 1,055	1980			
Michael Irvin 1,330	1993	Terrell Owens 1,052	2008			
Miles_Austin 1,320	2009	Terry Glenn 1,047	2006			
Dez Bryant 1,320	2014	Frank Clarke 1,043	1962			
Michael Irvin 1,241	1994	Miles Austin 1,041	2009			
Dez Bryant 1,233	2013	Jason Witten 1,039	2012			
Bob Hayes 1,232	1966	Jason Witten 1,030	2009			
Michael Irvin 1,180	1997	Drew Pearson 1,026	1979			
Terrell Owens 1,180	2006	Lance Rentzel 1,009	1968			
Jason Witten 1,145	2007	Bob Hayes 1,003	1965			
Terry Glenn 1,136	2005	Jason Witten 1,002	2010			
Tony Hill 1,113	1985					

#### **'X' MARKS THE SPOT**

At Arizona (9/25) Bryant played in his 100th career game and caught his 69th career touchdown - sixth-most by any NFL receiver all-time during their first 100 games:

Most Receiving TDs at 100 Games	Played - NFL
Player	TDs
Jerry Rice	87
Don Hutson	
Randy Moss	84
Lance Alworth	
Rob Gronkowski*	75
Dez Bryant*	69
*Indicates current playe	r

In 2014 Dez Bryant found the endzone a franchise-high 16 times to lead the NFL. He finished the 2013 season with 13 scores to tie for third in the league, was third in 2012 with 12 touchdowns tied for sixth in 2011 with nine and logged six scores in 2010 - third amongst rookies. Bryant led the team in 2016 with eight touchdowns, and he has four in 2017.

Since entering the league in 2010, Bryant's 72 scores are the second-most receiving touchdowns - most by a wide receiver - in the NFL during that timespan:

Most Receiving TDs since 2	2010 - NFL
Player	TDs
Rob Gronkowski, NE (TE)	75
Dez Brvant. Dal	72

#### **DEZZLING PERFORMANCES**

Dez Bryant has recorded the most multi-touchdown receiving games in a single season in franchise history with four in both the 2012 and 2014 seasons, while also recording three games in

In 2016 Bryant notched two multi-score receiving games, including the 15th of his career that tied Bob Hayes (15) for the most in franchise history after hauling in two more against Detroit (12/26):

	Dallas Cowboys Multi-TD Rec Games			
Cov	vboys Seas	son	Cowboys C	areer
Player	Games	Year	<sub>l</sub> Player	Games
Dez Bryant	4	2012	Bob Hayes	15
Dez Bryant	4	2014	Dez Brýant	15
Frank Člarke	e 3	1961	Frank Ćlarke	
Frank Clarke			Tony Hill	9
Bob Hayes	3	1965	Michael Irvin	9
Bob Hayes	3	1966	Drew Pearson	7
Bob Hayes	3	1967	Lance Rentzel	
Bob Hayes	3	1970	Terrell Owens	6
Terrell Ówer	ıs 3	2007		
L. Robinson	3	2011		
Dez Bryant	3	2013	l	

Bryant tied a club record with a touchdown catch in seven con-secutive games during the 2012 season. As part of that streak Bryant recorded two consecutive multi-touchdown games. Bryant repeated the feat in 2013 with another pair in two games - at San Diego (9/29) and against Denver (10/6). He did it again in 2014 with two at Jacksonville (11/9) and two at the N.Y. Giants (11/23) to become the first player in team history to boast three instances of back-to-back multi-touchdown games:

Compositive Multi TD Compos

COI	isecutive muiti-it	J Gai	lies
Player TDs			Opp(Date)
Frank Clarke2	Was (11/3/63)	2	@SF (11/10/63)
Frank Clarke2	Phi (10/14/62)	3	@Pit (10/21/62)
Tony Hill2	NYĠ (10/8/78)	2 4	@StL`(10/15/78)
Terrell Owens 2	@NYG (11/11/07)	4	Was (11/18/07)
Miles Austin 2	@KC (10/11/09)	2	Atl (10/25/09)
Dez Bryant 2	Was (11/22/12)	2	Phi (12/2/12)
Dez Bryant 2	@SD`(9/29/13)	2	Den` (10/6/13)
Dez Bryant 2	@ Jac (11/9/14)	2	@ NYG (11/23/14)

Overall, Bryant has totaled 72 receiving touchdowns - the most all-time in team history:

All-Tim	e Cowboys Red	eiving To	ouchdown List	
1.	Dez Bryant	7Ž	(2010-17)	
2.	Bob Hayes	71	(1965-74)	
3.	Jason Witten	67	(2003-17)	

#### **FOLLOW THE LEE-DER**

Dallas Cowboys linebacker Sean Lee returned to the field in 2015, this time coming back from a torn ACL he suffered in a spring practice that took away his 2014 season. Before that, Lee had bounced back in 2013 to tally a team-best 123 tackles after landing on Reserve/Injured with a toe injury in 2012.

Having manned the middle linebacker spot since his rookie season, Lee moved to a new position in 2015 with a shift over to the weakside spot to further utilize his speed and playmaking ability in the Cowboys 4-3 defense. Lee led the squad with a 156 tackles along with his first career sacks (2.5), a team-high 11 tackles for loss, six pressures, an interception and five pass breakups. He was named to his first Pro Bowl as an injury replacement for Justin Houston (Kansas City).

Lee led the 2016 team with 174 tackles and 12 tackles for loss - both career-highs - along with four quarterback pressures, two pass breakups and a fumble recovery.

In 2017 Lee is currently third on the team with 62 tackles along with a team-high seven tackles for loss with two pressures.

For his career, he has posted four seasons - two consecutive - with 100-plus tackles:

#### Sean Lee 100-plus Tackle Seasons - Dallas Cowboys

rear	31	ΑI	- 11
2011	91 -	40	<b>–</b> 131
2013	95 -	- 28	- 123
2015	.109 -	47	<b>– 156</b>
2016	.120 -	- 54	- 174

\*Lee missed the 2014 season with a knee injury

Known to always be around the ball, Lee has collected 12 interceptions since entering the league as Dallas' 2010 second round draft choice to mark the most on the team and second amongst league linebackers in the NFL during that span. His 12 are also fifth among linebackers in team history. Lee has intercepted a career-high four passes twice in season during his career - leading the team in 2013 and tying for the team lead in 2011 - to tie for sixth in a single-season in team history:

#### Most INTs by a Cowboys Linebacker - Career

Player	IIN IS
Lee Roy Jordan, 1963-76	. 32
Chuck Howley, 1961-73	. 24
Jerry Tubbs, 1960-66	. 15
Dave Edwards, 1963-75	
Sean Lee, 2010-17	. 12

## Most INTs by an NFL Linebacker - 2010-17 Player INTs

Luke Kuechly, Car	15
Sean Lee, Dal	
Three players	

#### **JAYLON'S "CLEAR EYE VIEW"**

The Dallas Cowboys took a leap of faith when they drafted Notre Dame linebacker Jaylon Smith with their second round selection (34th overall) of the 2017 NFL Draft. The All-American and Butkus award winner suffered a knee injury in the Fiesta Bowl in his final collegiate game, and subsequently missed his entire rookie season rehabbing the injury on Dallas' Reserve/NFI list.

Smith, through his "Člear Eye View" motto, stayed determined and made a miraculous return to the field during the Cowboys 2017 offseason activities, to his first game action in the preseason and finally making his much anticipated debut during the regular season.

Smith currently leads the Dallas defense with 88 tackles - from coaches film - on the 2017 season:

#### 2017 Dallas Cowboys Defensive Leaders - Tackles

Player	ST	ΑT		TT	
Jaylon Smith	. 66 -	- 22	_	88	
Anthony Hitchens					
Sean Lee	. 50 -	- 12	_	62	
Jeff Heath	.44 -	- 15	_	59	
Byron Jones	. 46 -	- 12	_	58	

#### TANK ON A ROLL

Defensive end DeMarcus "Tank" Lawrence opened the 2017 season on an absolute tear and currently leads the NFL with a career-best 13.5 sacks:

#### 2017 NFL Sack Leaders

Player	Sacks
DeMarcus Lawrence, Dal	13.5
Chandler Jones, Ari	
Calais Campbell, Jac	12.5
Everson Griffen, Min	12.0
Joey Bosa, LAC	

Lawrence's career-high 13.5 sacks are the sixth-most by a Dallas defender during a single season:

# Most Sacks in Single Season, Since 1982 - Dallas Cowboys Player Season Sacks

DeMarcus Lawrence	—	13.5
DeMarcus Ware	2007	14.0
Jim Jeffcoat	1986	14.0
DeMarcus Ware	2010	15.5
DeMarcus Ware	2011	19.5
DeMarcus Ware	2008	20.0

With at least one sack in the first seven games of the Cowboys 2017 season to establish a career-long streak, Lawrence became the seventh player, second Dallas Cowboy (DeMarcus Ware – 2008), to post a sack in his team's first seven games of a season in NFL history since sacks became official in 1982. It was also the seventh-longest in league history:

#### Most Consecutive Games With A Sack - NFL, Since 1982

Player	Seasons	Games	
Simon Fletcher, Den	1992-93	10	
DeMarcus Ware, Dal	2007-08	10	
Bruce Smith, Buf	1986-87	9	
Kevin Greene, SF/Car	1997-98	9	
Dwight Freeney, Ind	2008-09	9	
Everson Griffen, Min		8	
DeMarcus Lawrence		7	

#### **SACK ATTACK**

Fueled by DeMarcus Lawrence, who leads the NFL in sacks (13.5), the Dallas Cowboys defense is currently tied for 10th with 32.0 quarterback takedowns in 2017:

#### NFL Team Sack Leaders - 2017

THE TOURS OUGH EGUACIO	
Team	Sacks
Jacksonville	
Pittsburgh	40.0
LA Rams	37.0
LA Chargers	35.0
Carolina	34.0
Cincinnati	34.0
Baltimore	33.0
New Orleans	33.0
Philadelphia	33.0
Dallas	32.0
Atlanta	
Chicago	
Seattle	

#### DAN THE MAN

Dan Bailey came to Dallas in 2011 as a rookie free agent and immediately earned his spot as the club's place kicker, finishing the season 32-of-37 (86.5%) on field goals for the second-best field goal percentage by a rookie in franchise history. His 32 field goals made were also a club rookie record. He had a streak of 26 consecutive made which were the most by a rookie in NFL history.

In 2017, Bailey is eight-of-eight on field goals and has made

21 PATs for 45 total points.

For his career, Bailey has converted 179-of-199 tries (89.9%). and his field goals made are the most in team history. Bailey has also hit all 271 PAT tries - second in franchise history:

## **Dallas Cowboys Career Kicking Chart**

Field Goals Made	PATS MADE	
Dan Bailey 179	Rafael Septien 38	38
Rafael Septien 162	Dan Bailey2	
Chris Boniol81	Mike Clark18	30
Richie Cunningham75	Nick Folk 13	31
Mike Clark69	Danny Villanueva12	25
	Toni Éritsch11	
Field Goal Percentage	Chris Boniol11	18
Dan Bailey89.9	Efren Herrera10	ე6
Chris Boniol87.1	Billy Cundiff10	00
Eddie Murray83.3	•	
Richie Cunningham79.8		
Nick Folk79.0		

#### MAKING THE POINT

Dan Bailey has been a scoring machine since entering the league in 2011 as the former undrafted free agent has totaled 808 points to rank third in team history:

#### **All-Time Cowbovs Points Leaders**

1.	Emmitt Smith, RB	986	(1990-02)
2.	Rafael Septien, K	874	(1978-86)
3.	Dan Bailey, K		(2011-17)
4.	Tony Dorsett, RB	516	(1977-87)
5.	Bob Hayes, WR	456	(1965-74)

#### BAILEY'S BOOTS

For his career, Dan Bailey has recorded 27 games with threeor-more field goals - the most in team history. He also has ninegames with four-or-more field goals - tops in team history.

#### **Dallas Cowboys Career**

Games with 3+ FGs Made		Games with 4+ F	Gs Made
Players	Games	Players	
Dan Bailey		Dan Bailey	9
Rafael Septien	21	Chris Boniol	4
Richie Cunningham.		Richie Cunningham	١3
Chris Boniol		Eddie Murray	3
Eddie Murray	7	Five others	
Toni Fritsch	7		

He opened 2017 with four field goals against the N.Y. Giants (9/10), and since 2011 has posted the seventh-most games with three-plus field goals and is tied for the fifth-most games with fourplus field goals:

#### Since 2011 - NFL

Most Games with 3+ FGs		Most Games with 4+ FGs		
Players G	ames	Players	Games	
S. Ğostkowski, NE	37	S. Janikowski, C	)ak12	
J. Tucker, Bal	34	J. Tucker, Bal	12	
M. Bryant, Atl	32	N. Novak, SD/H	ou/LAC.11	
G. Gano, Was/Car		G. Zuerlein, LAF	R 11	
S. Hauschka, Sea/Buf.	28	P. Dawson, Cle/	SF/Ari10	
A. Vinatieri, Ind	28	S. Hauschka, S	ea/Buf10	
D. Bailey, Dal	27	D. Bailey, Dal	9	
-		S. Gostkowski,	NE9	
		R. Succop, KC/	Геп9	
		B. Walsh, Min/S	ea9	

#### **BAILEY FROM 50**

For his career, Dan Bailey is 25-of-36 (69.4) from 50-plus yards, and sits atop the club's charts for 50-yarders in a season (six - 2013) and career, while he also boasts a franchise-long 56-yard field goal that he's hit three times, but most recently at Denver (9/17/17). He also boasts the seventh-highest percentage of field goals from this range in NFL history.

Bailey has hit two 50+ field goals in a game four times (three times in 2013), including most recently in the 2016 season opener against the N.Y. Giants (9/11/16), to tie Eddie Murray (at Minneso-

ta, 12/12/93) for the most in a single game.

Bailey was three-of-six in 2016 from 50 yards. He tied his career-long with a 56-yarder at Denver (9/17) for the 2017 season.

#### **GAME-WINNING KICKS**

In his rookie season, Dan Bailey was called upon six times to win or tie the game with his foot. Four times he came through for Dallas. Bailey's four game-winning field goals were the most by a Dallas Cowboy in a single season and the most by a rookie in NFL history.

In 2012 Bailey had four opportunities to do the same, and he came through in three games including two in overtime. He added one game-winner in 2013 with a 35-yarder at the N.Y. Giants (11/24). Bailey was one-of-two during the 2014 season.

His only game-winner of the 2015 season came at Washington (12/7) where he nailed a 54-yarder - tied for the second-longest kick of his career, and the longest game-winner of his career.

In team history, there have now been 39 instances in which a kicker was true on a game-winning field goal with 2:00-or-less left in the fourth quarter or in overtime.

Bailey has rang true with 10 game-winners - and a franchise-best five in overtime - to serve as the most in team history:

#### **Dallas Cowboys Game-Winning Field Goals**

	Dalias Cowboys Game-winning Field Goals				
Player	Opp, Date	Yards	Score	Time Left	
Greene	PIT, 9/17/61	27	27-24	0:00	
Greene	@NYG, 10/29/61	32	17-16	1:23	
Villanueva	@Was, 11/13/66	37	31-30	0:19	
Fritsch	@StL, 11/7/71	26	16-13	1:53	
Fritsch	@Chi, 9/16/73	11	20-17	1:26	
Herrera	STL, 11/13/74	20	17-14	0:04	
Fritsch	@Phi, 10/26/75	42	20-17	0:01	
Herrera	BAL, 9/26/76	32	30-27	0:03	
Septien	@StL, 10/15/78	47	24-21	3:28-OT	
Septien	@StL, 9/2/79	27	22-21	1:16	
Septien	@NYG, 11/4/79	22	16-14	0:03	
Septien	TB,10/9/81	42	27-24	4:38-OT	
Septien	NO, 10/21/84	41	30-27	3:42-OT	
Septien	NE, 11/22/84	23	20-17	0:04	
Septien	@Phi, 10/19/86	38	17-14	0:02	
Murray	@NYG, 1/2/94	41	16-13	4:16-OT	
Boniol	NYG, 12/17/95	35	21-20	0:00	
Boniol	@SF, 11/10/96	29	20-17	0:00	
Cunningham	WAS, 11/16/97	42	17-14	0:04	
Seder	@Car, 10/1/00	24	16-13	11:08-OT	
Seder	WAS, 10/15/01	26	9-7	0:00	
Cundiff	@StL, 9/29/02	48	13-10	0:00	
Cundiff	@NYG, 9/15/03	25	35-32	9:04-OT	
Cundiff	PHI, 10/12/03	28	23-21	1:11	
Cortez	NYG, 10/16/05	45	16-13	3:47-OT	
Gramatica	@NYG, 12/2/06	46	23-20	0:06	
Folk	@Buf, 10/8/07	53	25-24	0:02	
Buehler	@Ind, 12/5/10	38	38-35	8:01-OT	
Buehler	WAS, 12/19/10	39	33-30	0:55	
Bailey	@SF, 9/18/11	19	27-24	12:10-OT	
Bailey	WAS, 9/26/11	40	18-16	1:52	
Bailey	@Was, 11/20/11	39	27-24	5:47-OT	
Bailey	MIA, 11/24/11	28	20-19	0:00	
Bailey	CLE, 11/18/12	38	23-20	6:07-OT	
Bailey	@Cin, 12/9/12	40	20-19	0:00	
Bailey	PIT, 12/16/12	21	27-24	13:36-OT	
Bailey	@NYG, 11/24/13	35	24-21	0:00	
Bailey	HOU, 10/5/14	49	20-17	7:45-OT	
Bailey	@Was, 12/7/15	54	19-16	0:09	
Daney	w vvas, 12/1/15	J-7	13-10	0.09	

#### **ACCURATE & DEADLY**

After connecting on his first field goal at Seattle (10/12/14), Dan Bailey reached 100 career field goals made. His trek to 100 was made during his 54th career game all mains him to 100 was made during his 54th career game, allowing him to become the third-fastest kicker in NFL history to get to that milestone:

#### Fastest to 100 Career Field Goals Made - NFL Player Games Justin Tucker ...... 50 Jan Stenerud..... Dan Bailey ..... 54

By reaching 100 career field goals made, Bailey's stats qualified amongst league record books for accuracy. He is now 179-of-199 on field goals for a connection percentage of 89.9 that makes him the most accurate kicker in NFL history:

Player Y D. Bailey^, Dal 20				GA PCT 99 89.9
J. Tucker^, Bal 20	12-17	92 19	94 2 <sup>2</sup>	16 89.8
S. Gostkowski <sup>^</sup> , NE 20		30 3	32 38	80 87.4
S. Hauschka^, Buf 20	08-17 1	29 2°	13 24	44 87.3

M. Vanderjagt, Ind... 1998-06

135 ^indicates active player

230

266

86.5

Against the LA Rams (10/1/17), Bailey played in his 100th game and hit a field goal to give him 177 at the centrury mark of games played to tie for the third-most field goals made:

#### Most Field Goals Made in First 100 Games Played - NFL

riayei	<b>FGIVI</b>
Jan Stenerud	180
Mike Vanderjagt	179
Dan Carpenter	177
Dan Bailev	

#### THE PUNT-ISHER

Dallas Cowboys punter Chris Jones serves as a weapon in the kicking game, and for his career he boasts a 45.0 gross average and a net average of 40.6, with 141 punts downed inside the 20-yard line - good for fourth all-time in team history.

In 2017 Jones is second in the league with 28 punts downed inside the opponent's 20-yard line:

2017 NFL Punting Leaders - In 20

Player	Punt	IB	In20
Sam Koch, Bal	66	3	31
Chris Jones, Dal		2	28
Kevin Huber, Cin	63	3	27
Bradley Pinion, SF	64	1	27
Matt Haack, Mia	66	4	26

Jones is second all-time amongst NFL punters in percentage of punts downed inside the 20-yard line (min. 100 punts) with a 42.34 mark:

Punts Downed Inside the Opp 20-Yard Line - NFL History

riayei	rears	runts	11120	1112070
Jordan Berry, Pit	2015-17	177	75	42.37
Chris Jones', Dal	2011-17	333	141	42.34
Dustin Colquitt', KC	2005-17	1,019	415	40.73
Matt Bosher, Atl	2011-17	404	161	39.85
Johnny Hekker <sup>^</sup> . LAR	2012-17	478	188	39.33

^ indicates active player % Min. 100 punts

#### SWITZ BEATZ

Rookie Ryan Switzer was drafted in the fourth round (133rd overall) of the 2017 NFL Draft to help improve Dallas' return game. Entering Week 14, Switzer is second in the NFL with a 26.1 kickoff return average, is sixth with 469 kickoff return yards - tops amongst all rookies - and 12th with 180 punt return yards. Overall, his 649 total return yards place him sixth in the league, most amongst rookies. most amongst rookies:

2017 NFL F	(ick/Pu	nt Ret	turn	Lead	ers -	Iotai	Yard	dS S
Player P	R Yds	Avg	TD	KR	Yds	Avg	TD	TotYds
Cooper, LAR2	1 265	12.6	0	26	747	28.7	1	1,012
Roberts, Atl1	6 133	8.3	0	30	646	21.5	0	779
Lockett, Sea2	6 166	6.4	0	23	590	25.7	0	756
Erickson, Cin3	0 226	7.5				21.7	0	704
Davis, GB1	5 136	9.1	0	22	526	23.9	0	662
Switzer, Dal*1	9 180	9.5				26.1	0	649

\*indicates rookie

#### OH CAPTAIN, MY CAPTAIN

As voted on by the team, the following players were named captains for the 2017 season:

2017 Dallas Cowboys Captains ayer Position Player Dan Bailey Kicker Tyrone Crawford Defensive End Sean Lee Linebacker Dak Prescott Quarterback Orlando Scandrick Cornerback Jason Witten Tight End

#### 2017 DRAFT CLASS

The Dallas Cowboys drafted nine players - seven defensive, two offensive - in the 2017 NFL Draft. It was the fourth consecutive season the team leaned more towards defense, as 24 of the last 35 picks by Dallas in the last four drafts (2014-17) have been on that side of the ball. The new class started off with Dallas' first round choice - defensive end Taco Charlton - who was selected with the 28th overall pick out of Michigan.

Of the nine players chosen by Dallas, six made the final roster entering Week One while one (Marquez White) was signed to the club's practice squad and two released (Jordan Carrell, Joey Ivie). Below is a look at each of Dallas' picks in the 2017 Draft:

Round	#	Player	<b>Position</b>	College
First	28	Taco Charlton	DE	Michigan
Second	60	Chidobe Awuzie	СВ	Colorado
Third	92	Jourdan Lewis	СВ	Michigan
Fourth	133	Ryan Switzer	WR	North Carolina
Sixth	191	Xavier Woods	S	Louisiana Tech
Sixth	216	Marquez White	CB	Florida State
Seventh	228	Joey Ivie	DT	Florida
Seventh	239	Noáh Brown	WR	Ohio State
Seventh	246	Jordan Carrell	DT	Colorado

\*Bold indicates made final roster

#### WELCOME TO DALLAS

Beginning with the start of free agency, Dallas added their share of new faces to compete for a chance to become a Cowboy in 2017. The following players mark the new additions and subtractions during the 2017 season: DI AVEDE SIGNED

ı		FLAIL	NO SIGNED	
ı	Player	Position	Ex-Team	2016 GP/GS
ı	Byron Bell	T	Tennessee	16/16%
ı	Bene' Benwikere	CB	Carolina	4/4+@
ı	Datone Jones	ĎE	San Francisco	15/4+7
ı	Justin March-Lillard	LB	Kansas City	5/5+\$
ı	Brian Price	DT	Green Bay	1/0+&
ı	Daniel Ross	DT	Kansas City	0/0+!
ı	Trey Williams	RB	Indianapoliś	0/0+@
ı		ΡΙ ΔΥΕ	RS LOST	
ı	Player	Position		2016 GP/GS
ı	Player Brandon Carr	CB	Raltimore	16/16

1 6011	-IVO FOO I	
Position	New Team	2016 GP/GS
CB		16/16
	Jacksonville	12/12
CB	N.Y. Jets	7/7
DE	Atlanta	16/10
	Buffalo	9/0
	L.A. Rams	13/0
	Kansas City	16/1
	Denver	13/12
	Washington	15/15
QB	Chicago	2/0
S	Tampă Bay	13/4
	Position	CB Baltimore S Jacksonville CB N.Y. Jets DE Atlanta DE Buffalo RB L.A. Rams TE Kansas City G Denver DT Washington QB Chicago


+ Indicates players acquired after final cuts.
% Byron Bell played in 16 games with Tennessee in 2015 but spent the 2016 season on Reserve/Injured with an ankle injury.
^ Datone Jones played in three games with San Francisco in 2017, but played in 15 games with four starts for Green Bay in 2016.

\$ March-Lillard played in two games with Miami and one with

Seattle in 2017. & Brian Price played one game with Green Bay in 2016. ! Daniel Ross was signed off Kansas City's practice squad as a

rookie free agent.

@ Trey WIlliams did not play in 2016, but played in 2 games with Indianapolis in 2015.



#### 2017 UNOFFICIAL DALLAS COWBOYS DEPTH CHART

as of Dec. 5, 2017

	OFFENSE												
WR LT LG C RG RT	- - - -	88 77 64 72 70 71	Dez Bryant Tyron Smith Jonathan Cooper Travis Frederick Zack Martin La'el Collins	19 79 79 73 73 75	Brice Butler Chaz Green Chaz Green Joe Looney Joe Looney Byron Bell	75	Byron Bell						
TE WR WR QB	- - -	82 11 83 4	Jason Witten Cole Beasley Terrance Williams Dak Prescott	84	James Hanna Ryan Switzer Noah Brown Cooper Rush	87	Geoff Swaim	<u>89</u>	Blake Jarwin				
RB FB	<u>-</u>	_	Alfred Morris Keith Smith	4 <del>5</del>	Rod Smith	34	Trey Williams						
					DEFENS	Ξ							
DE DT	_	90 96	DeMarcus Lawrence Maliek Collins	93 <u>66</u>	Benson Mayowa Lewis Neal	56	Datone Jones						
DT	_	95 98	David Irving Tyrone Crawford	76	Richard Ash	<u>68</u>	Daniel Ross						
1.1	_			u /	Taco Charlton								
DE SLB MLB WLB CB CB	_	57 59 50 <u>27</u>	Damien Wilson Anthony Hitchens Sean Lee Jourdan Lewis	97 51 54 52 23	Taco Charlton Kyle Wilber Jaylon Smith Justin Durant Bené Benwikere	53	Justin March-Lillard						
SLB MLB WLB CB	- - -	57 59 50	Damien Wilson Anthony Hitchens Sean Lee	51 54 52	Kyle Wilber Jaylon Smith Justin Durant	53	Justin March-Lillard						

6 Chris Jones K 5 Dan Bailey

91 Louis Philippe Ladouceur LS

6 Chris Jones Н

KOR -10 Ryan Switzer Jourdan Lewis

11 10 Ryan Switzer Cole Beasley PR 27 Jourdan Lewis

<u>rookies underlined</u> [injured players]

#### **PRONUNCIATION GUIDE**

CHIDOBE AWUZIE	CHID-oh-bay ah-WOOZ-yay	Louis-Philippe LADOUCEUR	LAH-doo-sahr
BENÉ BENWIKERE	buh-NAY ben WICK-er-ee	Benson MAYOWA	may-OH-uh
LA'EL Collins	· · — ·	Stephen PAEA	-
MALIEK Collins		XAVIER Wood	
KAVON Frazier	KAY-von	AAVIER WOOD	LOIN-Zay-vcc-ci

#### **COACHING STAFF**

Head Coach: Jason Garrett

Assistants: Joe Baker (secondary), Brett Bech (asst. strength and conditioning), Rich Bisaccia (asst. head coach/special teams coordinator), Ben Bloom (assistant coach/special projects), Gary Brown (running backs), Stephen Brown (offensive assistant), Marc Colombo (asst. offensive line), Derek Dooley (wide receivers), Matt Eberflus (passing game coordinator/linebackers), Greg Jackson (safeties), Leon Lett (defensive tackles), Scott Linehan (offensive coordinator), Steve Loney (tight ends), Rod Marinelli (defensive coordinator/defensive line), Keith O'Quinn (asst. special teams), Frank Pollack (offensive line), Kendall Smith (asst. strength and conditioning), Kyle Valero (asst. wide receivers), Turner West (defensive assistant), Wade Wilson (quarterbacks), Mike Woicik (strength and conditioning coordinator).

# DALLAS COWBOYS 2017 ALPHABETICAL ROSTER (Dec. 5, 2017) BIRTH- NFL

NO		POS	HGT	WGT	BIRTH- DATE	NFL EXP	COLLEGE	HIGH SCHOOL HOMETOWN
76	Ash, Richard	DE	6-3	320	8/4/92	1	Western Michigan	Pahokee, Fla.
33 5	Awuzie, Chidobe	CB	6-0 6-0	202	5/24/95	R	Colorado	San Jose, Calif.
5 11	Bailey, Dan Beasley, Cole	K WR	5-8	195 180	1/26/88 4/26/89	7 6	Oklahoma State Southern Methodist	Mustang, Okla. Little Elm, Texas
75	Bell, Byron	T	6-5	320	1/17/89	7	New Mexico	Greenville, Texas
23	Benwikere, Bené	ĊB	6-0	195	9/3/91	4	San Jose State	Fontana, Calif.
30	Brown, Anthony	СВ	5-11	196	12/15/93	2	Purdue	Tampa, Fla.
85	Brown, Noah	WR	6-2	225	1/6/96	R	Ohio State	Flanders, N.J.
88	Bryant, Dez	WR	6-2	220	11/4/88	8	Oklahoma State	Lufkin, Texas
19	Butler, Brice	WR	6-3	220	1/29/90	5	San Diego State	Norcross, Ga.
97 71	Charlton, Taco Collins, La'el	DE T	6-6 6-4	270 320	11/7/94 7/26/93	R 3	Michigan Louisiana State	Pickerington, Ohio Baton Rouge, La.
96	Collins, Maliek	ĎΤ	6-2	308	4/8/95	2	Nebraska	Kansas City, Mo.
64	Cooper, Jonathan	G	6-2	308	1/19/90	5	North Carolina	Wilmington, N.C.
98	Crawford, Tyrone	ĎL	6-4	290	11/22/89	6	Boise State	Windsor, Ontario
52	Durant, Justin	LB	6-1	230	9/21/85	11	Hampton	Florence, S.C.
35	Frazier, Kavon	S	6-0	220	8/11/94	2	Central Michigan	Grand Rapids, Mich.
72 79	Frederick, Travis	C G/T	6-4 6-5	320 318	3/18/91 4/8/92	5 3	Wisconsin Florida	Sharon, Wis.
79 84	Green, Chaz Hanna, James	TE	6-3 6-4	260	4/6/92 7/14/89	3 6	Oklahoma	Tampa, Fla. Flower Mound, Texas
38	Heath, Jeff	S	6-1	212	5/14/91	5	Saginaw Valley State	Lake Orion, Mich.
59	Hitchens, Anthony	ĽB	6-0	235	6/10/92	4	lowa	Lorain, Ohio
95	Irving, David	DE	6-7	290	8/18/93	3	Iowa State	San Jacinto, Calif.
89	Jarwin, Blake	TE	6-5	260	7/16/94	R	Oklahoma State	Tuttle, Okla.
31	Jones, Byron	<u>S</u>	6-0	205	9/26/92	3	Connecticut	New Britain, Conn.
6	Jones, Chris	P	6-0	205 288	7/21/89	6	Carson Newman	Rome, Ga.
56 91	Jones, Datone Ladouceur, Louis-Philippe	DE LS	6-5 6-5	200 256	7/24/90 3/13/81	5 13	UCLA California	Los Angeles, Calif. Pointe-Claire, Quebec
90	Lawrence, DeMarcus	DE	6-3	265	4/28/92	4	Boise State	Aiken, S.C.
50	Lee, Sean	LB	6-2	245	7/22/86	8	Penn State	Pittsburgh, Pa.
27	Lewis, Jourdan	СВ	5-10	195	8/31/95	R	Michigan	Detroit, Mich.
73	Looney, Joe	C	6-3	315	8/31/90	5	Wake Forest	Lake Worth, Fla.
53	March-Lillard, Justin	LB	6-0	222	7/5/93	3 4	Akron	Danville, III.
70 93	Martin, Zack Mayowa, Benson	G DE	6-4 6-3	315 265	11/20/90 8/3/91	<del>4</del> 5	Notre Dame Idaho	Indianapolis, Ind. Inglewood, Calif.
46	Morris, Alfred	RB	5-10	222	12/12/88	6	Florida Atlantic	Pensacola, Fla.
66	Neal, Lewis	DT	6-0	280	5/17/95	Ř	Louisiana State	Wilson, N.C.
4	Prescott, Dak	QB	6-2	238	7/29/93	2	Mississippi State	Haughton, La.
6 <u>8</u>	Ross, Daniel	DŢ	6-3	305	3/5/93	R	N.E. Mississippi C.C.	Louisville, Ky.
7	Rush, Cooper	QB	6-3	225	11/21/93	R	Central Michigan	Charlotte, Mich.
32 54	Scandrick, Orlando Smith, Jaylon	CB LB	5-10 6-2	196 245	2/10/87 6/14/95	10 1	Boise State Notre Dame	Los Alamitos, Calif. Fort Wayne, Ind.
41	Smith, Keith	FB	6-0	240	4/8/92	4	San Jose State	Covina, Calif.
45	Smith, Rod	RB	6-3	235	1/10/92	3	Ohio State	Joplin, Mo.
77	Smith, Tyron	<u>T</u>	6-5	320	12/12/90	7	Southern California	Moreno Valley, Calif.
87	Swaim, Geoff	TE	6-4	260	9/16/93	3	Texas	Chico, Calif.
10 51	Switzer, Ryan	WR LB	5-8 6-4	185 245	11/4/94 4/26/89	R 6	North Carolina Wake Forest	Charleston, W.Va. Apopka, Fla.
83	Wilber, Kyle Williams, Terrance	WR	6-2	210	9/8/89	5	Baylor	Dallas, Texas
34	Williams, Trey	RB	5-8	200	12/11/92	ĭ	Texas A&M	Spring, Texas
57	Wilson, Damien	LB	6-1	245	5/28/93	3	Minnesota	Gloster, Miss.
82	Witten, Jason	ŢΕ	6-6	263	5/6/82	1 <u>5</u>	Tennessee_	Elizabethton, Tenn.
25	Woods, Xavier	S	5-11	202	7/26/95	R	Louisiana Tech	Monroe, La.
PRAC	TICE SQUAD							
18	Brown, Brian	WR	6-0	204	10/22/94	R	Richmond	Richmond Va.
78	Edwards, Kadeem	G	6-4	315	1/24/91	1	Tennessee State	Sanford, Fla.
37	Green, Aaron	RB	5-11	206	10/15/92	1	Texas Christian	San Antonio, Texas
58	Johnson, Tre'von	LB	6-1	235	2/10/95	R	Weber State	St. Louis, MO
62 14	Jones, Jarron	T	6-6 6-0	320 210	3/11/94 2/9/95	R R	Notre Dame Western Illinois	Rochester, N.Y.
17	Lenoir, Lance Moore, Kellen	WR QB	6-0 6-0	200	7/12/89	6	Boise State	Chicago, IİI. Prosser, Wash.
28	Showers, Jameill	Š	6-2	222	9/6/91	ĭ	Texas-El Paso	Killeen, Texas
<u>-</u> 67	Vellano, Joe	ĎT	6-2	300	10/30/88	3	Maryland	Rexford, N.Y.
39	White, Marquez	CB	6-0	190	10/29/94	R	Flordia State	Dothan, Ala.
RESE	RVE/SUSPENDED							
21	Elliott, Ezekiel	RB	6-0	228	7/22/95	2	Ohio State	St. Louis, Mo.
	RVE/INJURED							
80	Gathers, Rico	TE	6-6	285	1/7/94	1	Baylor	Reserve, La.
26 55	Thomas, Duke	CB	5-10	192	5/21/94	1	Texas	Middletown, Conn.
55 92	Paea, Stephen Price, Brian	DT DT	6-1 6-3	295 318	5/11/88 6/24/94	7 1	Oregon State Texas-San Antonio	Auckland, New Zealand Lafayette, Ind.
99	Tapper, Charles	DE	6-2	270	5/7/93	2	Oklahoma	Baltimore, Md.

# DALLAS COWBOYS 2017 NUMERICAL ROSTER (Dec. 5, 2017)

NO		POS	HGT	WGT	AGE	NFL EXP	COLLEGE	HOW ACQ	2017 GP-GS-DNP-IA
4	Dak Prescott	QB	6-2	238	24	2 7	Mississippi State	D4b-'16	11 -11 - 0 - 0
5 6	Dan Bailey Chris Jones	K P	6-0 6-0	195 205	29 28	6	Oklahoma State Carson Newman	FA-'11 FA-'11	7 - 0 - 0 - 4 11 - 0 - 0 - 0
7	Cooper Rush	QB	6-3	225	24	Ř	Central Michigan	FA-'17	2 - 0 - 4 - 5
10	Ryan Switzer	WR	5-8	185	23	<u>R</u>	North Carolina	D4-'17	11 - 0 - 0 - 0
11 19	Cole Beasley Brice Butler	WR WR	5-8 6-3	180 220	28 27	6 5		FA-'12	11 - 4 - 0 - 0 11 - 0 - 0 - 0
23	Bené Benwikere	CB	6-0	195	26	4	San Diego State San Jose State	T(Oak)-'15 T(Cin)-'17	8 - 0 - 0 - 3
25	Xavier Woods	S	5-11	202	22	Ŕ	Louisiana Tech	D6a-'17	11 - 2 - 0 - 0
27	Jourdan Lewis	CB	5-10	195	22	<u>R</u>	Michigan	D3-'17	10 - 3 - 0 - 1
30 31	Anthony Brown Byron Jones	CB S	5-11 6-0	196 205	23 25	2 3	Purdue Connecticut	D6a-'16 D1-'15	11 - 9 - 0 - 0 11 -11 - 0 - 0
32	Orlando Scandrick	СВ	5-10	196	30	10	Boise State	D5-'08	10 -10 - 0 - 1
33	Chidobe Awuzie	CB	6-0	202	22	Ŗ	Colorado	D2-'17	5 - 2 - 0 - 6
34 35	Trey Williams Kavon Frazier	RB S	5-7 6-0	200 220	24 23	<u>1</u>	Texas A&M Central Michigan	FA-'17 D6b-'16	<u>0 - 0 - 0 - 1</u> 10 - 0 - 0 - 1
38	Jeff Heath	S	6-0 6-1	212	23 26	5	Saginaw Valley State	FA-'13	10 - 0 - 0 - 1
41	Keith Smith	FB	6-0	240	25	4	San Jose State	FA-'15	11 - 1 - 0 - 0
45	Rod Smith	RB	6-3	235	25	2	Ohio State	FA-'15	11 - 1 - 0 - 0
<u>46</u> 50	Alfred Morris Sean Lee	RB LB	5-10 6-2	222 245	28 31	6 8	Florida Atlantic Penn State	UFA(Was)-'16 D2-'10	10 - 2 - 1 - 0
51	Kyle Wilber	LB	6-4	245	28	6	Wake Forest	D4a-'12	11 - 0 - 0 - 0
52	Jústin Durant	LB	6-1	230	32	11	Hampton	FA-'16	6 - 2 - 0 - 5
53	Justin March-Lillard	LB	6-0	222	24	3	Akron	FA-'17	7 - 0 - 0 - 2
<u>54</u> 56	Jaylon Smith Datone Jones	LB DE	6-2 6-5	245 288	22 27	<u>1</u> 5	Notre Dame UCLA	D2-'16 FA-'17	<u>11 - 6 - 0 - 0</u> 3 - 0 - 0 - 1
57	Damien Wilson	LB	6-1	245	24	3	Minnesota	D4-'15	11 - 6 - 0 - 0
59	Anthony Hitchens	LB	6-0	235	25	4	lowa	D4-'14	7 - 7 - 0 - 4
64 66	Jonathan Cooper	G DT	6-2	308	27 22	5 R	North Carolina	FA-'16	8 - 8 - 0 - 3 3 - 0 - 0 - 0
68	Lewis Neal Daniel Ross	DT	6-0 6-3	280 305	24	R	Louisiana State N.E. Mississippi C.C.	FA-'17 PS(KC)-'17	0 - 0 - 0 - 3
70	Zack Martin	G	6-4	315	27	4	Notre Dame	D1-`14´	11 -11 - 0 - 0
71	La'el Collins	Ţ	6-4	320	24	3	Louisiana State	FA-'15	11 -11 - 0 - 0
72 73	Travis Frederick Joe Looney	C C	6-4 6-3	320 315	26 27	5 5	Wisconsin Wake Forest	D1-'13 UFA(Ten)-'16	11 -11 - 0 - 0 11 - 0 - 0 - 0
75 75	Byron Bell	Ť	6-5	320	28	7	New Mexico	UFA(Ten)-'17	8 - 1 - 0 - 3
76	Richard Ash	DE	6-3	320	25	1	Western Michigan	FA-'16	6 - 0 - 0 - 0
77 70	Tyron Smith	T C/T	6-5	320	26	7	Southern California	D1-'11	9 - 9 - 0 - 2
79 82	Chaz Green Jason Witten	G/T TE	6-5 6-6	318 263	25 35	3 15	Florida Tennessee	D3-'15 D3-'03	10 - 4 - 1 - 0 11 -11 - 0 - 0
83	Terrance Williams	WR	6-2	210	28	5	Baylor	D3a-'13	11 -11 - 0 - 0
84	James Hanna	TE	6-4	260	28	6	Oklahoma	D6-'12	11 - 6 - 0 - 0
85 87	Noah Brown Geoff Swaim	WR TE	6-2 6-4	225 260	21 24	R 3	Ohio State Texas	D7b-'17 D7c-'15	8 - 0 - 0 - 3 10 - 0 - 0 - 1
88	Dez Bryant	WR	6-2	220	29	8	Oklahoma State	D1-'10	11 -11 - 0 - 0
89	Blake Jarwin	TE	6-5	260	23	R	Oklahoma State	FA-'17	1 - 0 - 0 - 4
90 91	DeMarcus Lawrence	DE	6-3 6-5	265 256	25 36	4 13	Boise State	D2-'14 FA-'05	11 -11 - 0 - 0 11 - 0 - 0 - 0
93	Louis-Philippe Ladouceu Benson Mayowa	DE	6-3	265	26	5	California Idaho	RFA(Oak)-'16	10 - 2 - 0 - 1
95	David Irving	DE	6-7	290	24	3	Iowa State	PS(KC)-'15	7 - 7 - 0 - 0
96	Maliek Collins	DT	6-2	308	22	2	Nebraska	D3-'16	11 -11 - 0 - 0
97 98	Taco Charlton Tyrone Crawford	DE DL	6-6 6-4	270 290	23 28	R 6	Michigan Boise State	D1-'17 D3-'12	11 - 0 - 0 - 0 11 - 9 - 0 - 0
50	Tyrone orawiora	DL	0 4	200	20	Ü	Doise otate	D0 12	11 0 0 0
	TICE SQUAD	\.\/D		0.4.0		_	<b>147</b> ( 100 )	EA 145	
14 17	Lance Lenoir Kellen Moore	WR QB	6-0 6-0	210 200	22 28	R 6	Western Illinois Boise State	FA-'17 FA-'15	0 - 0 - 5 - 1
18	Brian Brown	WR	6-0	204	23	Ř	Richmond	FA-'17	0 - 0 - 3 - 1
28	Jameill Showers	S	6-2	222	26	1	Texas-El Paso	FA-'15	
37	Aaron Green	RB	5-11	206	25	1	Texas Christian	FA-'17	
39 58	Marquez White Tre'von Johnson	CB LB	6-0 6-1	190 235	23 22	R R	Florida State Weber State	D6b-'17 FA-'17	
62	Jarron Jones	Т	6-6	320	23	R	Notre Dame	FA-'17	
67	Joe Vellano	DT	6-2	300	29	3	Maryland	FA-'17	
78	Kadeem Edwards	G	6-4	315	26	1	Tennessee State	FA-'16	
RESE	RVE/SUSPENDED								
21	Ezekiel Elliott	RB	6-0	228	22	2	Ohio State	D1-'16	8 - 8 - 0 - 0
RESE	RVE/INJURED								
26	Duke Thomas	CB	5-10	192	23	1	Texas	FA-'17	4 4 0 4
55 80	Stephen Paea Rico Gathers	DT TE	6-1 6-6	295 285	29 23	7 1	Oregon State	UFA(Cle)-'17 D6d-'16	4 - 4 - 0 - 1
92	Brian Price	DT	6-8	285 318	23 23	1	Baylor Texas-San Antonio	W(GB)-'17	8 - 0 - 0 - 0
99	Charles Tapper	DE	6-2	270	24	2	Oklahoma	D4a-'16	

# DALLAS COWBOYS 2017 POSITIONAL ROSTER (Dec. 5, 2017)

NO NAME	POS	HGT	WGT	AGE	NFL EXP	COLLEGE	HOW ACQ
Quarterback (2) 4 Dak Prescott 7 Cooper Rush	QB QB	6-2 6-3	238 225	24 24	2 R	Mississippi State Central Michigan	D4b-'16 FA-'17
Running Back (4) 34 Trey Williams 41 Keith Smith 45 Rod Smith 46 Alfred Morris	RB FB RB RB	5-7 6-0 6-3 5-10	200 240 235 222	24 25 25 28	1 4 2 6	Texas A&M San Jose State Ohio State Florida Atlantic	FA-'17 FA-'15 FA-'15 UFA(Was)-'16
Wide Receiver (6) 10 Ryan Switzer 11 Cole Beasley 19 Brice Butler 83 Terrance Williams 85 Noah Brown 88 Dez Bryant	WR WR WR WR WR	5-8 5-8 6-3 6-2 6-2 6-2	185 180 220 210 225 220	23 28 27 28 21 29	R 6 5 5 R 8	North Carolina Southern Methodist San Diego State Baylor Ohio State Oklahoma State	D4-'17 FA-'12 T(Oak)-'15 D3a-'13 D7b-'17 D1-'10
<b>Tight End (4)</b> 82 Jason Witten 84 James Hanna 87 Geoff Swaim 89 Blake Jarwin	TE TE TE TE	6-6 6-4 6-4 6-5	263 260 260 260	35 28 24 23	15 6 3 R	Tennessee Oklahoma Texas Oklahoma State	D3-'03 D6-'12 D7c-'15 FA-'17
Offensive Line (8) 64 Jonathan Cooper 70 Zack Martin 71 La'el Collins 72 Travis Frederick 73 Joe Looney 75 Byron Bell 77 Tyron Smith 79 Chaz Green	G G T C C T T G/T	6-2 6-4 6-4 6-3 6-5 6-5	308 315 320 320 315 320 320 318	27 27 24 26 27 28 26 25	5 4 3 5 7 7 3	North Carolina Notre Dame Louisiana State Wisconsin Wake Forest New Mexico Southern California Florida	FA-'16 D1-'14 FA-'15 D1-'13 UFA(Ten)-'16 UFA(Ten)17 D1-'11 D3-'15
Defensive Line (10) 56 Datone Jones 66 Lewis Neal 76 Richard Ash 90 DeMarcus Lawrence 93 Benson Mayowa 95 David Irving 96 Maliek Collins 97 Taco Charlton 98 Tyrone Crawford 68 Daniel Ross	DE DT DE DE DE DE DT DE DT DE DL	6-5 6-0 6-3 6-3 6-3 6-7 6-2 6-6 6-4 6-3	288 280 320 265 265 290 308 270 290 305	27 22 25 25 26 24 22 23 28 24	5 R 1 4 5 3 2 R 6 R	UCLA Louisiana State Western Michigan Boise State Idaho Iowa State Nebraska Michigan Boise State N.E. Mississippi C.C.	FA-'17 FA-'16 D2-'14 RFA(Oak)-'16 PS(KC)-'15 D3-'16 D1-'17 D3-'12 PS(KC)-'17
Linebackers (7) 50 Sean Lee 51 Kyle Wilber 52 Justin Durant 53 Justin March-Lillard 54 Jaylon Smith 57 Damien Wilson 59 Anthony Hitchens	LB LB LB LB LB LB	6-2 6-4 6-1 6-0 6-2 6-1 6-0	245 245 230 222 245 245 235	31 28 32 24 22 23 25	8 6 11 3 1 3 4	Penn State Wake Forest Hampton Akron Notre Dame Minnesota Iowa	D2-'10 D4a-'12 FA-'16 FA-'17 D2-'16 D4-'15
Defensive Backs (9) 23 Bené Benwikere 25 Xavier Woods 27 Jourdan Lewis 30 Anthony Brown 31 Byron Jones 32 Orlando Scandrick 33 Chidobe Awuzie 35 Kavon Frazier 38 Jeff Heath	CB S CB CB S CB CB S	6-0 5-11 5-10 5-11 6-0 5-10 6-0 6-0 6-1	195 202 195 196 205 196 202 220 212	25 22 22 23 25 30 22 23 26	4 R R 2 3 10 R 2 5	San Jose State Louisiana Tech Michigan Purdue Connecticut Boise State Colorado Central Michigan Saginaw Valley State	T(Cin)-'17 D6a-'17 D3-'17 D6a-'16 D1-'15 D5-'08 D2-'17 D6b-16 FA-'13
Specialists (3) 5 Dan Bailey 6 Chris Jones 91 Louis-Philippe Ladouceur	K P LS	6-0 6-0 6-5	195 205 256	29 28 36	7 6 13	Oklahoma State Carson Newman California	FA-'11 FA-'11 FA-'05

### **HOW THE COWBOYS WERE BUILT**

#### FROM THE DRAFT (31):

2003 - Jason Witten (3rd, Tennessee)

2008 - Orlando Scandrick (5th, Boise State)

**2010** - Dez Bryant (1st, Oklahoma State) Sean Lee (2nd, Penn State)

2011 - Tyron Smith (1st, Southern California)

2012 - Tyrone Crawford (3rd, Boise State) Kyle Wilber (4th, Wake Forest) James Hanna (6th, Oklahoma)

2013 - Travis Frederick (1st, Wisconsin) Terrance Williams (3rd, Baylor)

2014 - Zack Martin (1st, Notre Dame) DeMarcus Lawrence (2nd, Boise State) Anthony Hitchens (4th, Iowa)

2015 - Byron Jones (1st, Connecticut) Chaz Green (3rd, Florida) Damien Wilson (4th, Minnesota) Geoff Swaim (7th, Texas)

2016 - Ezekiel Elliott (1st, Ohio State)@ Jaylon Smith (2nd, Notre Dame) Maliek Collins (3rd, Nebraska) Charles Tapper (4th, Oklahoma)^ Dak Prescott (4th, Mississippi State) Anthony Brown (6th, Purdue) Kavon Frazier (6th, Central Michigan) Rico Gathers (6th, Baylor)^

2017 - Taco Charlton (1st, Michigan)
 Chidobe Awuzie (2nd, Colorado)
 Jourdan Lewis (3rd, Michigan)
 Ryan Switzer (4th, North Carolina)
 Xavier Woods (6th, Louisiana Tech)
 Noah Brown (7th, Ohio State)

**SIGNED AS FREE AGENTS (19):** 

2005 - Louis-Philippe Ladouceur (California)

**2011** - \*Dan Bailey (Oklahoma State) \*Chris Jones (Carson Newman)

2012 - \*Cole Beasley (Southern Methodist)

2013 - \*Jeff Heath (Saginaw Valley State)

2015 - Kellen Moore (Boise State) \*La'el Collins (Louisiana State)

2016 - Justin Durant (Hampton) #Joe Looney (Tennessee, Wake Forest) #Alfred Morris (Washington, Florida Atlantic) %Benson Mayowa (Oakland, Idaho)

2017 - #Byron Bell (Tennessee, New Mexico)
Justin March-Lillard (Akron)
Datone Jones (UCLA)
#Stephen Paea (Cleveland, Oregon State)^
Duke Thomas (Texas)^
Trey Williams (Texas A&M)
\*Blake Jarwin (Oklahoma State)
\*Cooper Rush (Central Michigan)

IN TRADES (2):

2015 - Brice Butler (San Diego State from Oakland)

2017 - Bene' Benwikere (San Jose State from Cincinnati)

WAIVERS (1):

2015 - Brian Price (Texas-San Antonio from Green Bay)^

**PRACTICE SQUAD (2):** 

**2015** - David Irving (Iowa State from Kansas City)

2017 - Daniel Ross (N.E. Mississippi C.C. from Kansas City)

# - Unrestricted Free Agent

% - Restricted Free Agent

\* - Undrafted Free Agent

^ - Reserve/Injured

& - Reserve/PUP or Reserve/NFI

@ - Reserve/Suspended

#### **CONTRACT STATUS** Signed Signed Signed **Plaver** Thru **Plaver Plaver** Thru Awuzie, Chidobe...... 2020 Hanna, James ...... 2018 Prescott, Dak......2019 Price, Brian ...... 2017 Bailey, Dan ...... 2020 Heath, Jeff ......2019 Hitchens, Anthony......2017 Ross, Daniel ...... 2018 Irving, David......2017 Rush, Cooper ...... 2019 Jones, Chris......2021 Smith, Keith ...... 2017 Smith, Rod 2018 Smith, Tyron 2023 Swaim, Geoff 2018 Switzer, Ryan 2020 Jones, Datone ......2018 Bryant, Dez......2019 Butler, Brice ...... 2017 Ladouceur, L.P......2017 Lawrence, DeMarcus......2017 Collins, La'el ......2020 Lee, Sean ...... 2019 Tapper, Charles ......2019 Collins, Maliek ...... 2019 Lewis, Jourdan ...... 2020 Cooper, Jonathan ..... 2017 Thomas, Duke ...... 2018 Looney, Joe ..... 2017 Crawford, Tyrone ...... 2020 Wilber, Kyle......2017 March-Lillard, Justin ...... 2018 Williams, Terrance 2020 Williams, Trey 2018 Wilson, Damien 2018 Martin, Zack......2018 Mayowa, Benson......2018 Frazier, Kavon ...... 2019 Moore, Kellen ...... 2017 Frederick, Travis.......2023 Morris, Alfred ...... 2017 Witten, Jason...... 2020 Gathers, Rico......2019 Woods, Xavier ...... 2020 Neal, Lewis......2018 Green, Chaz ...... 2018 Paea, Stephen......2017

# Dallas Cowboys 2017 Season Contracts

	OFFENCE	0047	0040	0040	0000	0004	0000	0000	0004	CONTRACT DETAILS
	OFFENSE	2017	2018	2019	2020	2021	2022	2023	2024	CONTRACT DETAILS
_	Prescott, Dak				UFA					Signed four-year rookie contract in 2016
QB	Moore, Kellen		UFA							Signed one-year contract in 2017
١	Rush, Cooper				RFA	UFA				Signed three-year rookie contract in 2017
	Elliott, Ezekiel*				5th YR OPT	UFA				Signed four-year rookie contract in 2016
	Morris, Alfred		UFA							Signed two-year contract in 2016
RB	Smith, Keith		RFA	UFA						Signed two-year contract in 2016
_	Smith, Rod			UFA						Signed two-year contract in 2017
	Williams, Trey			RFA	UFA					Signed a two-year contract in 2017
	Beasley, Cole			UFA						Signed four-year contract in 2015
	Bryant, Dez				UFA					Signed five-year contract in 2015
N N	Butler, Brice		UFA							Signed one-year contract in 2017
	Brown, Noah					UFA				Signed four-year rookie contract in 2017
	Switzer, Ryan					UFA				Signed four-year rookie contract in 2017
	Williams, Terrance					UFA				Signed four-year contract in 2017
	Hanna, James			UFA						Signed a three-year contract in 2016
l	Jarwin, Blake				RFA	UFA				Signed a three-year contract in 2017
쁘	Gathers, Rico*				RFA	UFA				Signed a three-year contract in 2017
Ι.	Swaim, Geoff			UFA						Signed four-year rookie contract in 2015
	Witten, Jason						UFA			Signed four-year contract extension in 2017
	Bell, Byron		UFA							Signed one-year contract in 2017
	Collins, La'el				UFA					Signed two-year contract extension in 2017
	Cooper, Jonathan		UFA							Signed one-year contract in 2017
	Frederick, Travis								UFA	Signed six-year contract extension in 2016
0	Green, Chaz			UFA						Signed four-year rookie contract in 2015
	Looney, Joe		UFA							Signed two-year contract in 2016
	Martin, Zack		5th YR OPT	UFA						Signed four-year rookie contract in 2014
	Smith, Tyron								UFA	Signed eight-year contract extension in 2014

	DEFENSE	2017	2018	2019	2020	2021	2022	2023	2024	CONTRACT DETAILS
	Charlton, Taco					5th YR OPT	UFA			Signed four-year rookie contract in 2017
	Collins, Maliek				UFA					Signed four-year rookie contract in 2016
	Crawford, Tyrone					UFA				Signed five-year contract extension in 2015
	Irving, David		RFA	UFA						Signed one-year contract in 2017
	Jones, Datone			UFA						Signed a two-year contract in 2017
_	Lawrence, DeMarcus		UFA							Signed four-year rookie contract in 2014
	Mayowa, Benson			UFA						Signed three-year contract in 2016
	Neal, Lewis			ERFA	RFA	UFA				Signed a two-year contract in 2017
	Paea, Stephen*		UFA							Signed one-year contract in 2017
	Price, Brian		ERFA	ERFA	RFA	UFA				Signed one-year contract in 2017
	Ross, Daniel			ERFA	RFA	UFA				Signed a two-year contract in 2017
	Tapper, Charles*				UFA					Signed four-year rookie contract in 2016
	Durant, Justin		UFA							Signed one-year contract in 2017
	Hitchens, Anthony		UFA							Signed four-year rookie contract in 2014
	Lee, Sean				UFA					Signed six-year contract extension in 2013
18	March-Lillard, Justin			UFA						Signed a two-year contract in 2017
	Smith, Jaylon				RFA	UFA				Signed four-year rookie contract in 2016
	Wilber, Kyle		UFA							Re-signed two-year contract in 2016
	Wilson, Damien			UFA						Signed four-year rookie contract in 2015
	Awuzie, Chidobe					UFA				Signed four-year rookie contract in 2017
	Benwikere, Bené		UFA							Signed one-year contract in 2017
	Brown, Anthony				UFA					Signed four-year rookie contract in 2016
۱	Frazier, Kavon				UFA					Signed four-year rookie contract in 2016
OB	Heath, Jeff				UFA					Signed four-year contract in 2016
-	Jones, Byron			5th YR OPT	UFA					Signed four-year rookie contract in 2015
	Lewis, Jourdan					UFA				Signed four-year rookie contract in 2017
	Scandrick, Orlando				UFA					Signed one-year extension following five-year contract signed in 2013
	Thomas, Duke*			ERFA	RFA	UFA				Signed two-year contract in 2017

	SPECIAL TEAMS	2017	2018	2019	2020	2021	2022	2023	2024	CONTRACT DETAILS
	Bailey, Dan					UFA				Signed seven-year contract extension in 2014
12	Jones, Chris						UFA			Signed four-year contract extension in 2017
10,	Ladouceur, L.P.		UFA							Signed five-year contract extension in 2013

Player is under contract for season
Player will be an un-restricted free agent
Player will be a restricted free agent
Player will be a restricted free agent
Player has a fifth-year option available on their rookie contract
Player will be an exclusive rights free agent
Player is currently on a reserve list

#### WHEN THE COWBOYS WERE BUILT

Here's a look at when they came to the NFL and the Cowboys

#### 1st Round (9)

[24] Dez Bryant (2010)

[9] Tyron Smith (2011)

[7] Jonathan Cooper (2013-Ari)

[26] Datone Jones (2013-GB)

[31] Travis Frederick (2013)

[16] Zack Martin (2014)

[27] Byron Jones (2015)

[4] Ezekiel Elliott (2016)

[28] Taco Charlton (2017)

#### 2nd Round (6)

[48] Justin Durant (2007-Jac)

[55] Sean Lee (2010)

[53] Stephen Paea (2011-Chi)

[34] DeMarcus Lawrence (2014)

[34] Jaylon Smith (2016)

[60] Chidobe Awuzie (2017)

#### 3rd Round (6)

[69] Jason Witten (2003)

[81] Tyrone Crawford (2012)

[74] Terrance Williams (2013)

[91] Chaz Green (2015)

[67] Maliek Collins (2016)

[92] Jourdan Lewis (2017)

#### 4th Round (7)

[113] Kyle Wilber (2012)

[117] Joe Looney (2012-SF)

[119] Anthony Hitchens (2014)

[127] Damien Wilson (2015)

[101] Charles Tapper (2016)

[135] Dak Prescott (2016) [133] Ryan Switzer (2017)

## 5th Round (3)

[143] Orlando Scandrick (2008)

[148] Bene' Benwikere (2014-Car)

[191] Xavier Woods (2017)

#### 6th Round (4)

[173] Alfred Morris (2012-Was)

[186] James Hanna (2012)

[189] Anthony Brown (2016)

[212] Kavon Frazier (2016)

#### 7th Round (3)

[209] Brice Butler (2013-Oak)

[246] Geoff Swaim (2015)

[239] Noah Brown (2017)

#### Undrafted (18)

L.P. Ladouceur (2005-NO)

Dan Bailey (2011)

Byron Bell (2011-Car)

Chris Jones (2011)

Cole Beasley (2012)

Kellen Moore (2012-Det)

Jeff Heath (2013)

Benson Mayowa (2013-Sea)

Keith Smith (2014)

La'el Collins (2015) David Irving (2015-KC)

Justin March-Lillard (2015-KC)

Trey Williams (2015-Was)

Brian Price (2016-GB)

Blake Jarwin (2017) Lewis Neal (2017)

Daniel Ross (2017-Hou)

Cooper Rush (2017)

#### WHEN THEY GOT TO THE COWBOYS

#### 2003 (1)

Jason Witten, Round 3

#### 2005 (1)

Louis-Philippe Ladouceur, free agent

#### 2008 (1)

Orlando Scandrick, Round 5

#### 2010 (2)

Dez Bryant, Round 1 Sean Lee, Round 2

#### 2011 (3)

Tyron Smith, Round 1 Dan Bailey, undrafted free agent Chris Jones, undrafted free agent

#### 2012 (4)

Tyrone Crawford, Round 3 Kyle Wilber, Round 4 James Hanna, Round 6 Cole Beasley, undrafted free agent

#### 2013 (3)

Travis Frederick, Round 1 Terrance Williams, Round 3 Jeff Heath, undrafted free agent

#### 2014 (4)

Zack Martin, Round 1 DeMarcus Lawrence, Round 2 Anthony Hitchens, Round 4 Keith Smith, undrafted free agent

#### 2015 (8)

Byron Jones, Round 1 Chaz Green, Round 3 Damien Wilson, Round 4 Geoff Swaim, Round 7 Kellen Moore, free agent Brice Butler, trade (Oak) La'el Collins, undrafted free agent David Irving, practice squad (KC)

#### 2016 (13)

Ezekiel Elliott, Round 1 Jaylon Smith, Round 2 Máliek Collins, Round 3 Charles Tapper, Round 4 Dak Prescott, Round 4 Anthony Brown, Round 6 Kavon Frazier, Round 6 Rico Gathers, Round 6 Jonathan Cooper, free agent Justin Durant, free agent Joe Looney, UFA (Ten) Alfred Morris, UFA (Was) Benson Mayowa, RFA (Óak)

#### 2017 (18)

Taco Charlton, Round 1 Chidobe Awuzie, Round 2 Jourdan Lewis, Round 3 Ryan Switzer, Round 4 Xavier Woods, Round 6 Noah Brown, Round 7 Byron Bell, UFA (Ten) Datone Jones, FA Justin March-Lillard, FA Stephen Paea, UFA (Cle) Trey Williams, FA Bene' Benwikere, trade (Cin) Brian Price, waivers (GB) Duke Thomas, free agent Blake Jarwin, undrafted free agent Lewis Neal, undrafted free agent Cooper Rush, undrafted free agent Daniel Ross, practice squad (KC)

- 2017 TRANSACTIONS BY DATE Jan. 3 .Signed John Lotulelei as a future. Signed Clay DeBord, Kadeem Edwards, Shaquelle Evans, Jeremiah George, Connor Hamlett, Lenny Jones, Jeremiah McKinnon, Sammy Seamster, Jameill Showers, Rod Smith, Duke Thomas and Zach Wood as futures. Jan. 16 Signed Rico Gathers and Andy Jones as futures.

  Signed Quincy McDuffie and Uzoma Nwachukwu as futures.

  Signed Ryan Seymour.

  Renegotiated Brice Butler.

  Re-signed Terrance Williams.

  Signed Nolan Carroll, Damontre Moore, and Stephen Paea. Jan. 17 Jan. 31. Feb. 15. March 8 March 11 March 13 Re-signed **Jonathan Cooper** and **Darren McFadden**. Re-signed **Kellen Moore**. Signed **Byron Bell**. March 16 March 20 March 24 March 28 Signed Jason Witten to a contract extension through 2021. Release Tony Romo. Signed David Irving. April 4 April 12 Placed Ryan Seymour on Reserve/Retired. Signed Robert Blanton.
  Placed Doug Free on Reserve/Retired.
  Signed Sam Irwin-Hill. April 17. April 25 April 26 April 27 May 12 .Waived Shaquelle Evans Signed draft picks Chidobe Awuzie, Noah Brown, Jordan Carrell, Taco Charlton, Joey Ivie, Ryan Switzer, Marquez White and Xavier Woods. Signed Austin Appleby, Woody Baron, Michael Coe, Kennan Gilchrist, Blake Jarwin, Joseph Jones, Levon Myers, Lewis Neal, Cooper Rush, Nate Theaker, Jahad Thomas and Lucas Wacha. . Waived Michael Coe, Jeremiah George and Levon Myers (Injured). Signed Darnell Leslie and M.J. McFarland. May 16 May 17 May 24 Signed Dan Skipper.
  Signed Ruben Carter . Waived Quincy McDuffie. Signed Ross Burbank.
  . Waived Austin Appleby and claimed Zac Dysert off waivers from Arizona.
  . Waived M.J. McFarland and signed Lance Lenoir. June 2 June 5 June 13 Signed draft pick Jourdan Lewis. June 29 July 20 July 22 .Waived Jeremiah McKinnon. Signed Justin Durant. .Placed Richard Ash on Active/PUP and Justin Durant on Active/NFI. July 24 July 25 July 27 Waived Lucky Whitehead.
  Signed La'el Collins to a two-year extension.
  Waive/Injured Jahad Thomas and signed Ronnie Hillman. July 29. .Waived/Injured Zac Dysert and signed Javontee Herndon and Luke McCown. Signed Chris Jones to a four-year contract extension.

  Waived/Injured Connor Hamlett and waived Javontee Herndon. Signed M.J. McFarland and Corey Washington. Aug. 9.... Aug. 15.. Aug. 16.. .Waived Ruben Carter and Lucas Wacha. Signed Dejaun Butler and John Green.
  .Waived/Injured John Lotulelei and Corey Washington. Signed Karel Hamilton and Lamar Louis.
  .Placed Leon McFadden on Reserve/Injured. Aug. 25. Aug. 29. Aug. 30.. Signed Brandon Brown-Dukes Released Robert Blanton, Emmett Cleary, Ronnie Hillman, Kellen Moore and Luke McCown. Waived Richard Ash, Woody Baron, Brandon Brown-Dukes, Brian Brown, Ross Burbank, Dejaun Butler, Jordan Carrell, Kadeem Edwards, Kennan Gilchrist, John Green, Karel Hamilton, Sam Irwin-Hill, Joey Ivie, Blake Jarwin, Andy Jones, Joseph Jones, Lenny Jones, Lance Lenoir, Darnell Leslie, Lamar Louis, M.J. McFarland, Lewis Neal, Uzoma Nwachukwu, Sammy Seamster, Jameill Showers, Dan Skipper, Nate Theaker, Marquez White and Zach Wood. Injury Settled Clay DeBord. Placed Duke Thomas on Reserve/Injured. Placed David Irving and Damontre' Moore on Reserve/Suspended. Aquired Bene' Benwickere in a trade with Cincinnati. Released Cedric Thronton and waived Mark Nzeocha. Claimed Brian Price off waivers from Green Bay and acquired Jayrone Elliott in a trade with Green Bay. Signed Richard Ash, Brian Brown, Kadeem Edwards, Blake Jarwin, Lance Lenoir, Lewis Neal, Jameill Showers, Dan Skipper, Nate Theaker and Marquez White to the practice squad. Sept. 3.... Signed **Kellen Moore**. Released **Brian Brown** from the practice squad and signed **Mark Nzeocha** to the practice squad. Released **Jameill Showers** from the practice squad and signed **Brian Brown** to the practice squad. Waived **Jayrone Elliott**, released **Nate Theaker** from the practice squad and signed **Jameill Showers** to the practice squad. Sept. 5.... Sept. 12.. Sept. 19.. Sept. 20. Sept. 26. Sept. 27. Activated **Damontre' Moore** from Reserve/Suspended, released **Dan Skipper** from the practice squad and signed **Jarron Jones** to the practice squad. **Mark Nzeocha** signed to San Francisco. Signed **Tre'von Johnson** to the practice squad. Oct. 5 Oct. 7 Placed Charles Tapper on Reserve/Injured with a foot injury. Activated David Irving from Reserve/Suspended. Released Nolan Carroll and signed Justin March-Lillard.
  Placed Stephen Paea on Reserve/Injured with a knee injury.
  Signed Richard Ash to the active roster from the practice squad. Oct. 11. Oct. 13 Oct. 21 Oct. 24 Released Damontre' Moore and signed Mike Nugent. Oct. 25 Oct. 26 Oct. 27 Signed **Stansly Maponga** to the practice squad.

  Released **Kellen Moore** and signed **Blake Jarwin** to the active roster from the practice squad. Signed Kellen Moore to the practice squad. Oct. 31 Nov. 2. .Placed Ezekiel Elliott on Reserve/Suspended. Released Stansly Maponga from the practice squad and signed Trey Williams to the practice squad. Nov. 8 Placed Brian Price on Reserve/Injured. Signed Lewis Neal from the practice squad and signed Joe Vellano to the practice squad.
- ...Signed Daniel Ross off Kansas City's practice squad. ..Released Darren McFadden and Mike Nugent. Signed Datone Jones. Signed Trey Williams from the practice squad and signed Aaron Green to the practice Nov. 26 ...

## 2017 TRANSACTIONS BY PLAYER

	ZOTT TRANSACTIONS DITLATE	
APPLEBY, Austin - QB	GREEN, John - CB	MYERS, Levon
5/12Signed	8/16Signed	5/12Signed
6/5Waived	9/2Waived	5/16Waived/Injured
ASH, Richard - DT	HAMILTON, Karel - WR	NEAL, Lewis - DE
7/22Placed on Active/PUP	8/25Signed	5/12Signed
7/29Passed physical	9/2Waived	9/2Waived
9/2Waived	HAMLETT, Connor - TE	9/3Signed to the practice squad
9/3Signed to the practice squad 10/21Signed	1/16Signed as a future 8/15Waived/Injured	11/8Signed
AWUZIE, Chidobe - CB	HERNDON, Javontee - WR	NUGENT, Mike - K 10/24Signed
4/28Drafted in the second round	7/29Signed	11/26Released
5/12Signed	8/15Waived	NWACHUKWU, Uzoma - WR
BARON, Woody - DT	HILLMAN, Ronnie - RB	1/31Signed as a future
5/12Signed	7/27Signed	9/2Waived
9/2Waived	9/2Released	NZEOCHA, Mark - LB
BELL. Byron - T	IRVING, David - DE	9/3Waived
3/24Signed BENWIKERE, Bene' - CB	4/12Signed	9/5Signed to the practice squad 9/26Signed with San Francisco
BENWIKERE, Bene' - CB	4/12Signed 9/2Reserve/Suspended	9/26Signed with San Francisco
9/2Acuired in a trade (Cin) for 2019 pick	10/7Activated	PAEA, Stephen - DT
BLANTON, Robert - S	IRWIN-Hill, Sam - P	3/13Signed as an unrestricted free agent 10/13Placed on Reserve/Injured
4/27Signed	I 4/26Signed	10/13Placed on Reserve/Injured
9/2Released	9/2Waived	PRICE, Brian - DT
BROWN-DUKES, Brandon - RB	IVIE, Joey - DT	9/3Claimed off Waivers (GB)
Aug. 30Signed 9/2Waived	4/29Drafted in the seventh round	11/8Placed on Reserve/Injured
BROWN, Brian - WR	5/12Signed	ROMO, Tony - QB
5/12Signed	9/2Waived JARWIN, Blake - TE	4/4Released ROSS, Daniel - DT
9/2Waived	5/12Signed	11/11Signed off Kansas City's practice squad
9/3 Signed to the practice squad	9/2Waived	RUSH, Cooper - QB
9/3Signed to the practice squad 9/5Released	9/3Signed to the practice squad	I 5/12 Signed
9/12Signed to the practice squad	1 10/26Signed to the active roster	SEAMSTER, Sammy - CB
9/12Signed to the practice squad BROWN, Noah - WR	JOHNSON, Tre'von - LB	1/16Signed as a future
4/29Drafted in the seventh round	JOHNSON, Tre'von - LB 9/27Signed to the practice squad	9/2Waived
5/12Signed	JONES, Andy - WR	SEYMOUR, Ryan - G
BURBANK, Řoss - G	1/17Signed as a future	l 2/15 Signed
6/2 Signed	9/2Waived	4/17Reserve/Retired
9/2Waived	JONES, Chris - P	SHOWERS, Jameill - DB
BUTLER, Brice - WR	8/9Signed a four-year contract extension	1/16Signed as a future
3/8Renegotiated BUTLER, Dejaun - CB	JONES, Datone - DE	9/2Waived
BUILER, Dejaun - CB	11/26Signed_	9/3Signed to the practice squad
8/16Signed	JONES, Jarron - T	9/12Released
9/2Waived	9/20Signed to the practice squad JONES, Joseph - LB	9/19Signed to the practice squad
CARRELL, Jordan - DT	JUNES, JOSEPH - LB	SKIPPER, Dan - T
4/29Drafted in the seventh round 5/12Signed	5/12Signed 9/2Waived	5/17Signed 9/2Waived
9/2Waived	JONES, Lenny - DE	9/3Signed to the practice squad
CARROLL, Nolan - CB	1/16Signed as a future	9/20Released
3/13Signed as an unrestricted free agent	9/2Waived	SMITH, Rod - FB
10/11Released	LENOIR, Lance - WR	1/16Signed as a future
CARTER, Ruben - G	6/13Signed	SWITZER, Ryan - WR
5/24Signed	l 9/2Waived	4/29Drafted in the fourth round
8/16Waived	9/3Signed to the practice squad	5/12Signed
CHARLTON, Taco - DE	LESLIE, Darnell - DE	TAPPER, Charles - DE 10/5Placed on Reserve/Injured
4/27Drafted in the first round	5/16Signed	10/5Placed on Reserve/Injured
5/12Signed	9/2Waived	THEAKER, Nate - G
CLEARY-Emmett - T	LEWIS, Jourdan - CB	5/12Signed
9/2Released	4/28Drafted in the seventh round	9/2Waived
COE, Michael - C	6/29Signed	9/3Signed to the practice squad
5/12Signed	LOTULELEI, John - LB	9/19Released
5/16Waived	1/3Signed as a future	THOMAS, Duke - CB
COLLINS, La'el - T 7/25Signed a two-year extension	8/25Waived/Injured LOUIS, Lamar - LB	1/16Signed as a future 9/2Reserve/Injured
COOPER, Jonathan - G	8/25Signed	THOMAS, Jahad - RB
3/16Re-signed	9/2Waived	5/12Signed
DeBORD, Clay - G	MAPONGA, Stansly - DE	7/27Waived/Injured
1/16Signed as a future	10/25Signed to the practice squad	THORNTON, Cedric - DT
9/2Injury Settlement	11/2Released	9/3Waived
DURANT, Justin - LB	MARCH-LILLARD, Justin - LB	VELLANO, Joe - DT
7/20Signed	10/11Signed	11/8Signed to the practice squad
7/22Placed on Active/NFI	McCOWN, Luke - QB	WACHA, Lucas - LB
DYSERT, Zac - QB	7/29Signed	5/12Signed
6/5Claimed off Waivers (Ari)	9/2Released	8/16Waived
7/29Waived/Injured EDWARDS, Kadeem - G	McFADDEN, Leon - CB 8/29Placed on Reserve/Injured	WASHINGTON, Corey - WR
1/16Signed as a future	McDUFFIE, Quincy - WR	8/25 Waived/Injured
9/2Waived	1/31Signed as a future	8/15Signed 8/25Waived/Injured WHITE, Marquez - CB
9/3Signed to the practice squad	6/2Waived	4/29Drafted in the sixth round
ELLIOTT. Ezekiel - RB	McFADDEN, Darren - RB	5/12Signed
10/31Placed on Reserve/Suspended	3/16Ře-signed	9/2Waived
ELLIOTT, Jayrone - LB	11/26Released	9/3Signed to the practice squad
9/3 Acquired in a trade (GB) for a 2018 pick	McFADDEN, Leon - CB	WHITEHEAD, Lucky - WR
9/19Waived EVANS, Shaquelle - WR	8/29Placed on Reserve/Injured	7/24Waived
EVANS, Shaquelle - WR	McFARLAND, M.J TE	WILLIAMS, Terrance - WR
1/16Signed as a future	5/16Signed	3/11Re-signed
4/27Waived	6/13Waived 8/15Signed	WILLIAMS, Trey - RB
FREE, Doug - T 4/25Reserve/Retired	9/2Waived	11/2Signed to the practice squad 11/26Signed to the active roster
GATHERS, Rico - TE	McKINNON, Jeremiah - CB	WITTEN, Jason -TE
1/17Signed as a future	1/16Signed as a future	4/28Signed to a four-year extension
9/2Placed on Reserve/Injured	1/16Śigned as a future 7/20Waived	4/28Signed to a four-year extension WOOD, Zach - LS
GEORGE, Jeremiah - LB	MOORE, Damontre' - DE	1/16Signed as a future
1/16Signed as a future	3/13Signed as an unrestricted free agent	9/2Waived
1/16Signed as a future 5/16Waived	3/13Signed as an unrestricted free agent 9/2Reserve/Suspended	WOODS, Xavier - S
GILCHRIST, Kennan - LB	9/18Activated	4/29Drafted in the sixth round
5/12Signed	10/24Released MOORE, Kellen - QB	5/12Signed
9/2	MOURE, Kellen - QB	
GREEN, Aaron - RB	3/20Re-signed	
11/26Signed to the practice squad	9/2Released 9/5Signed	
	10/26Released	
	10/27Signed to the practice squad	
	1 10/27oighou to the practice squad	



# DALLAS COWBOYS 2017 STATISTICS Game 12

RESULTS AND ATTENDANCE (6-6)	SCORE BY QUARTER	S 1 2	3	4 OT	т	FIELD GOALS 11-19 20-29 30-39 40-49 50+
W 9/10 N.Y. GIANTS 19-3 93,183	Cowboys	54 105		1	286	Bailey 0-0 2-2 2-2 3-3 1-1
L 9/17 at Denver 17-42 76,919	Opponents	46 63		5	284	Nugent 0-0 2-2 2-3 3-4 0-0
W 9/25 at Arizona 28-17 65,102	оррания					Cowboys 0-0 4-4 4-5 6-7 1-1
L 10/1 L.A. RAMS 30-35 91,869	RUSHING AT	T YDS	AVG	LG	TD	Opponents 0-0 5-5 5-9 6-7 1-1
L 10/8 GREEN BAY 31-35 93,329	Elliott 19		4.1	30	7	opponente ou ou ou or in
Sun. 10/15 Bye	Morris 78		5.4	70	1	Bailey: (21,48,42,36);(56);();(34);(43);():();(24)
W 10/22 at San Francisco 40-10 70,133	Prescott 3		7.1	21	5	
· · · · · · · · · · · · · · · · · · ·	R. Smith 4		4.1	45	2	Nugent: (49WL,36,48,27,37);();(38RU);(48,27,47)
W 10/29 at Washington 33-19 78,428		2 13	6.5	15	0	Opp: (25);(49WR);(36WR,37);(49,44,44,30,28,43,33)
W 11/5 KANSAS CITY 28-17 93,273		4 5	1.3	3	0	;(22);(42);(38,42,36B);(38);(50,29);(34WR);(35WR,22)
L 11/12 at Atlanta 7-27 73,761		1 6	6.0	6	Ö	000DING
L 11/19 PHILADELPHIA 9-37 93,247		1 -2	-2.0	-2	0	SCORING R P RT 2 FG PAT S TP
L 11/23 L.A. CHARGERS 6-28 93,012		3 1.665	4.7	70	15	Elliott 7 2 0 0 0/0 0/0 0 54
W 11/30 WASHINGTON 38-14 91,712	Opponents 303	. ,	4.3	71	7	Bailey 0 0 0 0 8/8 21/21 0 45
Sun. 12/10 at N.Y. Giants 12:00 p.m.	Opponents 30	3 1,234	4.5	/ 1	,	Bryant 0 5 0 0 0/0 0/0 0 30
Sun. 12/17 at Oakland 7:30 p.m.	RECEIVING RE	C YDS	AVG	LG	TD	Prescott 5 0 0 0 0/0 0/0 0 30
Sun. 12/24 SEATTLE 3:25 p.m.	Bryant 5			36	5	Nugent 0 0 0 0 7/9 8/8 0 29
Sun. 12/31 @ Philadelphia 12:00 p.m.	Witten 5			28t	4	Beasley 0 4 0 0 0/0 0/0 0 24
				56	0	Witten 0 4 0 0 0/0 0/0 0 24
TEAM STATISTICS DALLAS OPI				24		Butler 0 2 0 0 0/0 0/0 0 12
First Downs237245	- Beasley 3				4	R. Smith 1 0 0 0 0/0 0/0 0 12
Rushing 72	Elliott 1			72t	2	Hanna 0 1 0 0 0/0 0/0 0 6
Passing122148	Butler 1			53	2	B. Jones 0 0 1 # 0 0/0 0/0 0 6
Penalty		8 45		18	0	Morris 1 0 0 0 0/0 0/0 0 6
Third Down-Made/Att67/151 70/157		3 25		14	0	Switzer 0 0 1 \$ 0 0/0 0/0 0 6
Third Down Efficiency44.4% 44.6%		3 11	3.7	6	0	Heath 0 0 0 0/0 2/3 0 2
Fourth Down-Made/Att7/154/11		2 25		18	0	Dal. Tot. 15 18 2 015/17 31/32 0 286
Total Net Yards3,9444,111		2 22		13	0	Opp. Tot. 7 23 4* 017/22 23/29 0 284
Avg. Per Game328.7 342.6		2 9		7	0	opp. 16t. 7 20 1 017/22 20/20 0 201
Total Plays		1 28		28t	1	*A. Talib 103 INT return (at Den 9/17)
Avg. Per Play5.25.4		0 0		3	0_	*D. Randall 21 INT return (vs. GB 10/8)
Net Yards Rushing1,6651,294	Cowboys 23	,		72t	18	*N. Bradham 37 fum return (vs. AB 10/0)
Avg. Per Game	Opponents 28	2 3,081	10.9	56t	23	*D. King 90 INT return (vs. LAC 11/23)
Total Rushes	INTEROFRIONO N	2 VDC			TD	#B. Jones 21 INT return (at WAS 10/29)
Avg. Per Rush4.74.3	INTERCEPTIONS NO			LG	TD	\$R. Switzer 83 punt return (vs. WAS 11/30)
Net Yards Passing2,2792,817		2 17		14	0	Tr. Switzer 65 punt return (vs. WAS 11/50)
		2 16		16	0	2-pt Conversions: Dallas 0/3, Opponents 3/5
Avg. Per Game		1 25		25	0	2-pt Conversions. Dallas 0/3, Opponents 0/3
Gross Yards2,422 3,081		1 21	21.0	21t	1	Sacks: Lawrence 13.5; Irving 7.0; T. Crawford
Attempts/Completions372/233 420/282		1 7		7	0	4.0; M. Collins 2.5; T. Charlton 2; J. Smith 1.0;
	,	7 86		25	1	
Pct. of Completions62.6	Opponents	9 259	28.8	1031	3	Tapper 1.0; Wilson 1.0. <b>Total: 32.0</b>
Had Intercepted	PUNTING NO YD	S AVG	ו מס	C DI	NET	Fumbles: Prescott 4; Frederick 2; Elliott 1;
Punts/Average			2 28			Switzer 1; Witten 1. <b>Total: 9</b>
		6 43.5 6 43.5			41.6	Switzer 1, Witter 1. Iotal. 9
Punt Return/Avg	_ · · · · ,		3 14			Fumbles Leaty Property 2: Filiett 1: Frederick 1:
Kickoff Return/Avg19/25.7 26/21.9	Opps 44 1,99	0 45.4	3 14	02 0	40.0	Fumbles Lost: Prescott 3; Elliott 1; Frederick 1;
Interception Return/Avg7/12.3 9/28.8	PUNT RETURNS	NO YDS	AVG I	-C 1 G	TD	Switzer 1; Witten 1. Total: 7
Penalties/Yards68/649 68/515						One From Barrandard and America O. M. Online O.
Fumbles/Ball Lost	<b>D</b> -			6 831	_	Opp. Fum. Recoveries: Lawrence 2; M. Collins 2;
Touchdowns35	Cowbove	0 0			0	Benwikere 1; T. Crawford 1; Frederick 1;
Rushing 75		19 180	9.5		t 1	Ladouceur 1; Woods 1. Total: 9
Passing	Opponents	13 58	4.5	19 20	0	
Returns 2	KICKOFF RETURNS NO	) VDC	AVG		TD	
Extra Points/Attempts31/3223/29					TD	
Two Point Conversion/Att0/33/5	Switzer 1 R. Smith	8 469 1 20		61 20	0	
Field Goals/Atts	Cowboys 1			61	0	
Avg. Time of Possession30:05 29:55	Opponents 2			66	0	
	Opponents 2	0 370	21.3	00	U	

PASSING	ATT	СОМР	YDS	РСТ	AVG ATT	TD	PCT TD	INT	PCT INT	LG	SKS/YDS	RATING
Prescott	369	232	2,420	62.9	6.6	18	4.9	9	2.4	72t	25/143	87.9
Rush	3	1	2	33.3	0.7	0	0.0	0	0.0	2	0/0	42.4
Cowboys	372	233	2,422	62.6	6.5	18	4.8	9	2.4	72t	25/143	87.5
Opponents	420	282	3,081	67.1	7.3	23	5.5	7	1.7	56t	32/264	99.9

	DALLAS COWBOYS 2017 DEFENSIVE STATISTICS											
	(from coaching film)											
			T	ackle	es			Tkl/	QB		Pass	<b>Fumbles</b>
	Player S	olo	-	Ast.		Total	Sacks	Loss	Pres	Int	Def	ForRec.
1.	Smith, Jaylon6	66	-	22		88	1.0(-13)	3(-5)	4		2	2-0
2.	Hitchens, Anthony5	53	-	12		65		8(-13)	3		1	
3.	Lee, Sean5	50	-	12		62		7(-13)	3			
4.	Heath, Jeff4			15		59		1(-3)	1	2	3	1-0
5.	Jones, Byron4	16	-	12		58		3(-3)	3	1	5	
6.	Brown, Anthony	38	-	6		44		2(-3)	1	2	7	
7.	Scandrick, Orlando3	32	-	7		39		3(-7)			7	
8.	Lawrence, DeMarcus1	18	-	15		33	13.5(-138)	6(-11)	34		1	4-2
9.	Lewis, Jourdan2	27	-	5		32		2(-5)		1	7	
<u>10.</u>	Wilson, Damien1	18	-	11		29	1.0(-1)		5		1	
11.	Woods, Xavier2		-	6		28			3	1	3	0-1
12.	Crawford, Tyrone1		-	13		25	4.0(-30)	1(-1)	24		1	1-1
13.	Frazier, Kavon1		-	1		18		1(-3)				1-0
14.	Mayowa, Benson	.6	-	11		17		2(-8)	11			
<u>15.</u>	Durant, Justin1	10	-	4		14		3(-9)	1			
16.	Collins, Maliek	.9	-	5		14	2.5(-15)	1(-1)	20			0-2
17.	Charlton, Taco	.8	-	4		12	2.0(-10)	1(-1)	3		1	1-0
18.	Irving, David	.6	-	6		12	7.0(-51)	3(-7)	19		6	1-0
19.	Awuzie, Chidobe	.8	-	1		9					3	
20.	Ash, Richard	. 5	-	4		9		2(-5)	3		1	
21.	Price, Brian	.2	-	6		8			3			
22.	Carroll, Nolan	.4	-	3		7						
	Moore, Damontre'	.4	-	3		7			4			
24.	Paea, Stephen	. 1	-	6		7		2(-4)	1			
<u>25.</u>	Neal, Lewis		-	5		6		1(-2)	3			
26.	Wilber, Kyle	.2	-	2		4			1			1-0
27.	Tapper, Charles	. 1	-	2		3	1.0(-9)					
28.	Benwikere, Bené											0-1
	Smith, Keith											1-0

SACKS	
1. Lawrence, DeMarcus	13.5(-138)
2. Irving, David,	7.0 (-51)
3. Crawford, Tyrone	4.0 (-30)
4. Collins, Maliek	2.5 (-15)
5. Charlton, Taco	2.0 (-10)

#### **FUMBLE RECOVERIES**

1. Collins, Maliek	2
Lawrence, DeMarcus	2
3. Benwikere, Bené	1
Crawford, Tyrone	1
Woods, Xavier	1

### TACKLES/LOSS

1. Hitchens, Anthony8 (-13	3)
2. Lee, Sean7 (-13	3)
3. Lawrence, DeMarcus6 (-11	1)
4. Durant, Justin3 (-9	9)
Irving, David3 (-7	7)
Scandrick, Orlando3 (-7	
Smith, Jaylon (-5	5)
Jones, Byron (-3	

## 4. Irving, David......19 5. Mayowa, Benson.....11

 QB PRESSURES

 1. Lawrence, DeMarcus......34

 2. Crawford, Tyrone ......24

 3. Collins, Maliek.....20

PASSES DEFENSE	D
1. Lewis, Jourdan	7
Scandrick, Orlando	
3. Brown, Anthony	6
4. Jones, Byron	
5. Irving, David	

### SPECIAL TEAMS

	(1	fron	n coach	ning	film)		
	Fumbles	Block					
Player So	olo	-	Ast.		Total	ForRec.	Kick
1. Frazier, Kavon	7	-	3		10	1-0	
2. Wilber, Kyle	5	-	4		9	1-0	
3. Jones, Byron	6	-	1		7		
4. Smith, Keith	5	-	1		6	1-0	
5. Smith, Rod	5	-	0		5		
6. Heath, Jeff	4	-	1		5	1-0	
7. Wilson, Damien	4	-	0		4		
8. March-Lillard, Justin	0	-	3		3		
9. Brown, Anthony	2	-	0		2		
Hanna, James	2	-	0		2		
Woods, Xavier	2	-	0		2	0-1	
12. Lewis, Jourdan	1	-	0		1		
13. Ladouceur, L.P	0	-	1		1	0-1	
14. Benwikere, Bené						0-1	

#### **INTERCEPTIONS**

1. Brown, Anthony2	
Heath, Jeff2	
3. Jones, Byron1	
Lewis, Jourdan1	
Woods Xavier 1	

#### **FORCED FUMBLES**

	. 0.1.0 0	
1.	Lawrence, DeMarcus4	
2.	Smith, Jaylon2	
3.	Charlton, Taco1	
	Crawford, Tyrone1	
	Frazier, Kavon1	
	Heath, Jeff1	
	Irving, David1	
	Smith Keith 1	

### 2017 TEAM STATS

PRIST DATING   PRIS														7	E	M S	STA	TS																
T   R   Ps   Ps   Ps   Ps   Ps   Ps   Ps																		COMBO	rs															
No			F	IRST D	OWNS		TOTAL	OFF.	RUS	HING		PASS	SING			INT E	Y DAL.	PUNTS	PL	JNT RE	TURNS	ко	RETURNS		PEN.	FUM.	Ī			SCORIN	۱G			
910 N. Camele 910 12 2 9 12 1 392 71 223 31 233 1/5 29 24 0 1 0 0 0 4-348 91 0 0 0 0 0 0 0 0 0 0 0 0 0 0 0 0 0 0			∥ т			• ∥ Y[	S	PLYS	YDS	ATT	YDS	SK/YD	ATT	СОМ	- i	NO YI	OS TE	NO-AVG	NO	YDS	FC TD	NO	YDS TD	∥ N	O-YDS	NO/LT	TD	TDr	TDp T	Drt F	PAT	2-PT	FG	T.O.P.
Part   Demonst   16	9/10	N.Y. Giants	22				12			31			29		0				1			_		-			1							
925 QM NEANS 22 9 12 1 40 65 18 27 2 27 34 49 09 28 174 1 79 18 13 0 0 0 0 0 7444 4 3 1 0 1 18 0 0 0 70 0 3 78 00 4 4 2 2 0 44 00 0 00 2345 19 10 10 1 1 1 1 1 1 1 1 1 1 1 1 1 1 1			ll .			III .		ll ll			II .				ll l	1 2	5 0	II .	1	19		II		8			2	0	2					
Martin   M		-						ll ll			ll .								4		1 0	1		11			4	2						
See	-	ll .								II .				- 11			II .	11			3		11			4								
						_									$\rightarrow$				1			1		7		-		1						
10/29   Wilshington   10   8   8   9   1   307   68   19   30   138   21   22   14   0   0   0   5.90   5.90   0   1   6   0   0   0   5.90   0   1   6   0   0   0   0   5.90   0   0   0   0   0   0   0   0   0								ll ll			II .								1	0		0		5		11	6	3						
115   CANASAS CITY   24   10   13   1   375   65   13   31   244   1   15   33   24   1   15   33   24   1   15   33   24   1   15   34   24   1   15   35   24   1   15   35   24   1   1   1   1   1   2   2   3   3   3   3   3   3   3   3		-	ll .												0		1 1		2	19		1		11			3	2						
Maintain   18		•	ll .			III .					II .				ll l				II			0		II .		II .								
1119   PHILADELPHIA   4 6 7 1   225   63   112   27   113   4/32   32   18   3   0   0   0   5   68   8   3   0   0   0   5   67   0   2   7   0   0   0   0   0   0   0   0   0			-			_									-				1	11		-		-			1	1						-
14.2   L. C. HARGERS   14		-									II .	4 / 32			. 11	0	0 0	5-46.8	3	0	1 0	5	167 0	2	- 10	II	0	0	0	0 (	0/0	0/0	3/3	
MS-HINKGTON					3 2			ll ll			ll .				- 11		0 0	II .	11	0		1		II		ll .	1	1						
1211   1212   1213   1214																		11	11 .			II		II .		11	11 -							
12171   20   California   20	12/10	@ N.Y. Giants																	1															
SEATILE   SEAT	12/17	@ Oakland																																
Part	12/24	SEATTLE																																
3rd DOWN   EFFICIENCY   9/17 @ Denver   3/14   21 %   3/14   3/	12/31	@ Philadelphia																																
FFICIENCY   11/1   21/2   22   23   23   24   24   24   24   2		2017 Totals	237	99 12	22 16	3,9	44	753	1,665	356	2,071	25 / 143	362	233	9	6 8	3 1	50-43.5	19	180	11 1	19	489 0	68	- 649	9/7	35	15	18	2 3	1/32	0/3	15/17	30:05
FFICIENCY   11/1   21/2   22   23   23   24   24   24   24   2			<u> </u>																											_				
9/25 @ Arizona   26   10   12   22   28   22   28   29   20   20   20   20   20   20   20																										ts								
10   1   1   1   1   1   1   1   1   1		EFFICIENCY									_																				L	67 /	151	44.4%
FIRST DUNS   TO   FIRST DUNS			-				_												_	RS .				_										
FIRST   FIRS			10/1 L./	A. RAM	<u>s</u>		7/14	50.0%		11/5 KA	INSAS C	IY		- //	12 58	3.3%	11/-	30 WASHING	JION		7/14 5	0.0%	12/3	31 @	Philadelpi	na								
T   R   Pa   Pa   Pa   Pa   Pa   Pa   Pa																	(	OPPONEN	ITS															
9/10 N.Y. Giants			F	IRST D	OWNS	1	ΓΟΤΑL	OFF.	RUS	HING		PASS	SING			INT B				JNT RE	TURNS	ко	RETURNS	1	PEN.	FUM.	I			SCORIN	VG			
9/10 N.Y. Giants			∥ т	R P	a Po	• ∥ Y[	S	PLYS	YDS	ATT	YDS	SK/YD	ATT	СОМ	- i	NO YI	OS TE	NO-AVG	NO	YDS	FC TD	NO	YDS TD	N N	O-YDS	NO/LT	TD	TDr	TDp T	Drt F	PAT	2-PT	FG	T.O.P.
9/17 @ Denver	9/10	N.Y. Giants	13				13			12		3 / 22			1				1	1		_		6	- 55	-	-							
9/25 @Arizona	9/17		26	11 1	2 3	III .		ll ll			202	2 / 29	32		1	2 1	26 1	3-43.0	2	20	0 0	1		8	- 61	2/1	6	1	4	1 6	3/6	0/0	0/1	
10/8 GREEN BAY	9/25	@ Arizona	22	2 1	5 5	33	12	75	49	21	283	6 / 42	48	29	0	0	0 0	6-45.21	1	4	2 0	2	40 0	6	- 50	0/0	2	0	2	0 2	2/2	0/0	1/2	36:15
10/8 GREEN BAY	10/1	-	24	9 1	4 1	4	2	68			244	1 / 11	36	21	0	1 4	4 0	2-54.0	3	20	0 0	4	123 0	7	- 41	1/0	2	0		0 2	2/2	0/0	7/7	
10/29 @ Washington			25			_					182			19		1 2	1 1		0	0	0 0	1		6	- 38	1/1	5	1	3				1/1	
11/15 KANSASCITY 17 4 12 1 323 55 68 19 255 2/8 34 25 1 0 0 0 5-46.2 1 0 3 0 3 81 0 8 - 52 0/0 2 0 2 0 2/2 0/0 1/1 28:43  11/12 @ Atlanta 22 7 13 2 336 64 132 34 204 1/11 29 22 1 1 0 0 0 0 2 -24.25 0 0 1 0 1 26 0 5 - 35 0/0 3 1 2 0 3/3 0/0 2/2 32:06  11/19 PHILADELPHIA 17 8 9 0 383 60 215 33 168 0/0 27 14 0 3 18 0 64.58 0 0 4 0 1 26 0 5 - 35 0/0 3 1 2 0 3/3 0/0 2/2 32:06  11/12 LA CHARGERS 25 4 17 4 515 66 81 33 434 0/0 33 27 0 2 90 1 0-0.0 0 0 2 0 1 16 0 5 - 56 1/0 4 0 3 1 1/4 0/0 1/2 36:05  11/30 WASHINGTON 15 4 10 1 280 60 56 19 224 4 /27 37 26 2 0 0 0 0 5-42.6 1 4 2 0 3 54 0 7 - 43 3/2 2 0 2 0 2/2 0/0 0/0 0/0 27:32  12/10 @ N.Y. Giants  12/17 @ Oakland  SEATTLE  12/13 @ Philadelphia	10/22	@ San Francisco	23	9 1	2 2	29	0	65	103	22	187	5 / 48	38	22	0	0	0 0	4-45.0	1	10	1 0	4	63 0	2	- 22	4/3	1	1	0	0 -	1/1	0/0	1/1	27:10
11/15	10/29	@ Washington	16	3 1	1 2	28	15	58	49	15	236	4 / 27	39	26	1	0	0 0	3-46.7	1	-1	1 0	3	61 0	5	- 32	4/2	2	1	1	0 -	1/2	0/0	2/3	26:41
11/12 @ Atlanta	11/5		17	4 1	2 1	32	23	55	68	19	255	2/8	34	25	1	0	0 0	5-46.2	1	0	3 0	3	81 0	∥ 8	- 52	0/0	2	0	2	0 2	2/2	0/0	1/1	28:43
11/23 L.A. CHARGERS 25 4 17 4 515 66 81 33 434 0 / 0 3 27 0 2 90 1 0 0 0 0 0 0 0 0 0 0 0 0 0 0 0 0 0															1	0	0 0		0	0	1 0	1	26 0	5		-	-	1						
11/30 WASHINGTON 15 4 10 1 280 60 56 19 224 4 / 27 37 26 2 0 0 0 0 5-42.6 1 4 2 0 3 54 0 7 - 43 3/2 2 0 2 0 2/2 0/0 0/0 0/0 27:32  12/10 @ N.Y. Giants 12/17 @ Oakland 12/18 SEATILE 12/31 @ Philadelphia	11/19	PHILADELPHIA	17	8 9	9 0	38	3	60	215	33	168	0/0	27	14	0	3 1	8 0	6-45.8	0	0	4 0	1	22 0	3	- 30	0/0	5	2	2	1 '	1/1	3/4	0/1	29:29
12/10 @ N.Y. Giants 12/17 @ Oakland 12/24 SEATTLE 12/31 @ Philadelphia	11/23	L.A. CHARGERS	25	4 1	7 4	5°	5	66	81	33	434	0/0	33	27	0	2 9	0 1	0-0.0	0	0	2 0	1	16 0	5	- 56	1/0	4	0	3	1 '	1/4	0/0	1/2	36:05
12/17 @ Oakland 12/24 SEATTLE 12/31 @ Philadelphia	11/30	WASHINGTON	15	4 1	0 1	28	80	60	56	19	224	4 / 27	37	26	2	0	0 0	5-42.6	1	4	2 0	3	54 0	7	- 43	3/2	2	0	2	0 2	2/2	0/0	0/0	27:32
12/24 SEATTLE 12/31 @ Philadelphia	12/10	@ N.Y. Giants																				1												
12/31 @ Philadelphia	12/17	@ Oakland																																
	12/24	SEATTLE																																
2017 Totals   245 72 148 25   4,111 755   1,294 303   2,817 32 /264 410 282 7   9 259 3   44-45.4   11 58 19 0   26 570 0   68 - 515   17/9   34 7 23 4 23/29 3/5 17/22   29:55	12/31	@ Philadelphia																																
		2017 Totals	245	72 14	18 2	5 4,1	11	755	1,294	303	2,817	32 / 264	410	282	7	9 2	59 3	44-45.4	11	58	19 0	26	570 0	68	- 515	17/9	34	7	23	4 23	3/29	3/5	17/22	29:55

3rd DOWN	
EFFICIENCY	

9/10 N.Y. GIANTS	4/12 33.3%
9/17 @ Denver	9/15 60.0%
9/25 @ Arizona	8/18 44.4%
10/1 L.A. RAMS	5/13 38.5%

10/8 GREEN BAY	3/7	42.9%
10/22 @ San Francisco	6/13	46.2%
10/29 @ Washington	4/13	30.8%
11/5 KANSAS CITV	1/11	36.4%

11/12 @ Atlanta	7/13 53.8%
11/19 PHILADELPHIA	5/14 35.7%
11/23 L.A. CHARGERS	9/14 64.3%
11/30 WASHINGTON	6/14 42.9%

12/10 @ N.Y. Giants
12/17 @ Oakland
12/24 SEATTLE
12/31 @ Philadelpiha

SEASON	TOTAL
70 / 152	46.1%

## 2017 TEAM SCORING

				Cow	boys					Oppo	nents		
		1ST	2ND	3RD	4TH	ОТ	TOTAL	1ST	2ND	3RD	4TH	OT	TOTAL
9/10	N.Y. Giants	3	13	0	3	-	19	0	0	3	0	-	3
9/17	@ Denver	0	10	0	7	-	17	7	14	14	7	-	42
9/25	@ Arizona	0	7	7	14	-	28	7	0	7	3	-	17
10/1	L.A. RAMS	3	21	0	6	-	30	3	13	10	9	-	35
10/8	GREEN BAY	7	14	0	10	-	31	6	6	3	20	-	35
10/22	@ San Francisco	14	6	13	7	-	40	3	0	0	7	-	10
10/29	@ Washington	7	7	9	10	-	33	10	3	0	6	-	19
11/5	KANSAS CITY	7	7	7	7	-	28	0	10	7	0	-	17
11/12	@ Atlanta	7	0	0	0	-	7	3	7	7	10	-	27
11/19	PHILADELPHIA	6	3	0	0	-	9	7	0	16	14	-	37
11/23	L.A. CHARGERS	0	0	0	6	-	6	0	3	13	12	-	28
11/30	WASHINGTON	0	17	0	21	-	38	0	7	0	7	-	14
12/10	@ N.Y. Giants												
12/17	@ Oakland												
12/24	SEATTLE												
12/31	@ Philadelphia												
	2017 Totals	54	105	36	91	-	286	46	63	80	95	0	284

## 2017 INDIVIDUAL RUSHING

			Ezekiel Elliott					Alfr	ed Mo	rris			Ro	d Sm	ith			Dak	Pres	ott	
		NO.	YDS	AVG	LG	TD	NO.	YDS	AVG	LG	TD	NO.	YDS	AVG	LG	TD	NO.	YDS	AVG	LG	TD
9/10	N.Y. Giants	24	104	4.3	10	0	4	1	0.3	4	0						3	24	8.0	17	0
9/17	@ Denver	9	8	0.9	5	0						2	8	4.0	8	0	3	24	8.0	11	0
9/25	@ Arizona	22	80	3.6	30	1											3	16	5.3	10t	1
10/1	L.A. RAMS	21	85	4.0	16	1	2	76	38.0	70	0						3	25	8.3	12	0
10/8	GREEN BAY	29	116	4.0	25	0	2	10	5.0	5	0						4	37	9.3	21	1
10/22	@ San Francisco	26	147	5.7	25t	2	2	15	7.5	14	0	8	61	7.6	45	0	4	26	6.5	13	1
10/29	@ Washington	33	150	4.5	14	2	3	3	1.0	4	0						3	16	5.3	10	0
11/5	KANSAS CITY	27	93	3.4	11	1	1	11	11.0	11	0						3	27	9.0	13	1
11/12	@ Atlanta	R	ESERV	E/SUSI	PENDE	D	11	53	4.8	20	0	3	14	4.7	8	0	6	42	7.0	12	1
11/19	PHILADELPHIA	R	ESERV	E/SUSI	PENDE	D	17	91	5.4	22	0	8	11	1.4	5	0	2	10	5.0	11	0
11/23	L.A. CHARGERS	R	ESERV	E/SUSI	PENDE	D	9	36	4.0	6	0	9	41	4.6	9	1					
11/30	WASHINGTON	R	ESERV	E/SUSI	PENDE	D	27	127	4.7	15	1	10	27	2.7	10	1	5	28	5.6	13	0
12/10	@ N.Y. Giants																				
12/17	@ Oakland																				
12/24	SEATTLE																				
12/31	@ Philadelphia																				
	2017 Totals	191	783	4.1	30	7	78	423	5.4	70	1	40	162	4.1	45	2	39	275	7.1	21	5
	Career Totals	513	2,414	4.7	60t	22	1,225	5,379	4.4	70	32	42	167	4.0	45	2	96	557	5.8	21	11

			Darren	McF	addei	1		Rya	n Swi	tzer			Coc	per R	lush			Terran	ce Wi	lliams	•
		NO.	YDS	AVG	LG	TD	NO.	YDS	AVG	LG	TD	NO.	YDS	AVG	LG	TD	NO.	YDS	AVG	LG	TD
9/10	N.Y. Giants		IN	IACTIV	E								11	NACTIV	Έ						
9/17	@ Denver		IN	IACTIV	E								11	NACTIV	Έ						
9/25	@ Arizona		IN	IACTIV	E		1	3	3.0	3	0		11	NACTIV	Έ						
10/1	L.A. RAMS		IN	IACTIV	E		1	3	3.0	3	0		11	NACTIV	Έ						
10/8	GREEN BAY		IN	IACTIV	E								11	NACTIV	Έ						
10/22	@ San Francisco		IN	IACTIV	E		1	3	3.0	3	0	2	13	6.5	15	0					
10/29	@ Washington		IN	IACTIV	E								DID	NOT P	LAY						
11/5	KANSAS CITY		IN	IACTIV	E								DID	NOT P	LAY						
11/12	@ Atlanta	1	-2	-2.0	-2	0							DID	NOT P	LAY						
11/19	PHILADELPHIA		IN	IACTIV	E																
11/23	L.A. CHARGERS		IN	IACTIV	E		1	-4	-4.0	-4	0		DID	NOT P	LAY		1	6	6.0	6	0
11/30	WASHINGTON		RELE	ASED	11/26								DID	NOT P	LAY						
12/10	@ N.Y. Giants																				
12/17	@ Oakland																				
12/24	SEATTLE																				
12/31	@ Philadelphia																				
	2017 Totals	1	-2	-2.0	-2	0	4	5	1.3	3	0	2	13	6.5	15	0	1	6	6.0	6	0
	Career Totals	1,302	5,421	4.2	70t	28	4	5	1.3	3	0	2	13	6.5	15	0	4	10	2.5	6	0

## 2017 INDIVIDUAL RECEIVING

			De	z Brya	nt			Terran	ce Will	iams			Cole	Beas	ley			Jaso	n Wit	ten	
		NO.	YDS	AVG	LG	TD	NO.	YDS	AVG	LG	TD	NO.	YDS	AVG	LG	TD	NO.	YDS	AVG	LG	TD
9/10	N.Y. Giants	2	43	21.5	35	0	6	68	11.3	23	0	3	32	10.7	13	0	7	59	8.4	12t	1
9/17	@ Denver	7	59	8.4	15	1	4	17	4.3	6	0	4	33	8.3	10	0	10	97	9.7	28t	1
9/25	@ Arizona	2	12	6.0	15t	1	3	47	15.7	22	0	1	4	4.0	4	0	1	3	3.0	3	0
10/1	L.A. RAMS	5	98	19.6	36	0	4	34	8.5	13	0	3	17	5.7	12	0	1	9	9.0	9	0
10/8	GREEN BAY	5	52	10.4	15	1	2	14	7.0	10	0	4	23	5.8	12	2	8	61	7.6	14	0
10/22	@ San Francisco	7	63	9.0	27	1						1	24	24.0	24	0	4	54	13.5	18t	1
10/29	@ Washington	4	39	9.8	18	0	2	36	18.0	25	0	2	8	4.0	4	0	3	31	10.3	16	0
11/5	KANSAS CITY	6	73	12.2	21	0	9	141	15.7	56	0	4	24	6.0	7t	2	1	5	5.0	5	0
11/12	@ Atlanta	4	39	9.8	15	0	1	9	9.0	9	0	2	23	11.5	17	0	7	59	8.4	21	0
11/19	PHILADELPHIA	8	63	7.9	17	0	4	35	8.8	19	0	2	7	3.5	4	0	1	7	7.0	7	0
11/23	L.A. CHARGERS	3	37	12.3	18	0	4	54	13.5	38	0	2	19	9.5	12	0	7	44	6.3	8	0
11/30	WASHINGTON	5	61	12.2	24	1	2	21	10.5	11	0	2	14	7.0	8	0	1	8	8.0	8t	1
12/10	@ N.Y. Giants																				
12/17	@ Oakland																				
12/24	SEATTLE																				
12/31	@ Philadelphia											ĺ									
	2017 Totals	58	639	11.0	36	5	41	476	11.6	56	0	30	228	7.6	24	4	51	437	8.6	28t	4
	Career Totals	520	7,260	14.0	85t	72	218	3,267	15.0	82t	20	248	2,513	10.1	47	20	1,140	12,325	10.8	69	67

		Brice Butler						Ezel	ciel Elli	ott			Noa	h Brov	vn			Jam	es Har	nna	
		NO.	YDS	AVG	LG	TD	NO.	YDS	AVG	LG	TD	NO.	YDS	AVG	LG	TD	NO.	YDS	AVG	LG	TD
9/10	N.Y. Giants	1	30	30.0	30	0	5	36	7.2	30	0		II.	IACTIVE							
9/17	@ Denver	1	18	18.0	18	0	4	14	3.5	9	0										
9/25	@ Arizona	2	90	45.0	53	1	3	14	4.7	10	0	1	13	13.0	13	0					
10/1	L.A. RAMS	2	12	6.0	10t	1	4	54	13.5	31	1						1	28	28.0	28t	1
10/8	GREEN BAY	2	57	28.5	49	0	1	16	16.0	20	0										
10/22	@ San Francisco						1	72	72.0	72t	1										
10/29	@ Washington						1	4	4.0	4	0										
11/5	KANSAS CITY	1	6	6.0	6	0						11	NACTIVE	/INJURE	D-Thig	h					
11/12	@ Atlanta	1	30	30.0	30	0		RESERV	E/SUSPI	ENDED											
11/19	PHILADELPHIA	2	19	9.5	12	0		RESERV	E/SUSPI	ENDED		1	14	14.0	14	0					
11/23	L.A. CHARGERS	1	5	5.0	5	0		RESERV	E/SUSPI	ENDED											
11/30	WASHINGTON							RESERV	E/SUSPI	ENDED		1	-2	-2.0	-2	0					
12/10	@ N.Y. Giants																				
12/17	@ Oakland																				
12/24	SEATTLE																				
12/31	@ Philadelphia																ĺ				
	2017 Totals	13	267	20.5	53	2	19	210	11.1	72t	2	3	25	8.3	14	0	1	28	28.0	28t	1
	Career Totals	71	1,127	15.9	67	7	51	573	11.2	83t	3	3	25	8.3	14	0	34	314	9.2	29	1

			Kei	th Smi	th			Ro	d Smit	h			Dak	Presc	ott			Alfr	ed Mor	ris	
		NO.	YDS	AVG	LG	TD	NO.	YDS	AVG	LG	TD	NO.	YDS	AVG	LG	TD	NO.	YDS	AVG	LG	TD
9/10	N.Y. Giants																				
9/17	@ Denver																				
9/25	@ Arizona																				
10/1	L.A. RAMS																				
10/8	GREEN BAY	2	10	5.0	6	0	1	18	18.0	18	0	0	0	0.0	3	0					
10/22	@ San Francisco						1	5	5.0	5	0						1	9	9.0	9	0
10/29	@ Washington																				
11/5	KANSAS CITY																				
11/12	@ Atlanta	1	1	1.0	1	0	4	15	3.8	8	0										
11/19	PHILADELPHIA																				
11/23	L.A. CHARGERS						2	7	3.5	4	0						1	13	13.0	13	0
11/30	WASHINGTON																				
12/10	@ N.Y. Giants																				
12/17	@ Oakland																				
12/24	SEATTLE																				
12/31	@ Philadelphia																				
	2017 Totals	3	11	3.7	6	0	8	45	5.6	18	0	0	0	0.0	3	0	2	22	11.0	13	0
	Career Totals	6	31	5.2	14	0	10	55	5.5	18	0	0	0	0.0	3	0	52	398	7.7	26	0

			Geo	ff Swa	im			Rya	n Switz	zer	
		NO.	YDS	AVG	LG	TD	NO.	YDS	AVG	LG	TD
9/10	N.Y. Giants										
9/17	@ Denver										
9/25	@ Arizona										
10/1	L.A. RAMS										
10/8	GREEN BAY										
10/22	@ San Francisco	1	7	7.0	7	0	1	2	2.0	2	0
10/29	@ Washington	1	18	18.0	18	0	1	7	7.0	7	0
11/5	KANSAS CITY										
11/12	@ Atlanta										
11/19	PHILADELPHIA										
11/23	L.A. CHARGERS										
11/30	WASHINGTON										
12/10	@ N.Y. Giants										
12/17	@ Oakland										
12/24	SEATTLE										
12/31	@ Philadelphia										
	2017 Totals	2	25	12.5	18	0	2	9	4.5	7	0
	Career Totals	9	94	10.4	28	0	2	9	4.5	7	0

## 2017 INDIVIDUAL PASSING

	İ					Dak Pre	scott									Kellen M	oore				
		ATT	COMP	YDS	PCT	YDS/ATT	TD	INT	LG	SACKS	RATING	ATT	COMP	YDS	PCT	YDS/ATT	TD	INT	LG	SACKS	RATING
9/10	N.Y. Giants	39	24	268	61.5%	6.9	1	0	35	1 / 5	90.5					DID NOT F	PLAY				
9/17	@ Denver	50	30	238	60.0%	4.8	2	2	28t	2 / 10	68.6					DID NOT F	PLAY				
9/25	@ Arizona	18	13	183	72.2%	10.2	2	0	53	1 / 9	141.7					DID NOT F	PLAY				
10/1	L.A. RAMS	36	20	252	55.6%	7.0	3	1	36	2 / 1	93.8					DID NOT F	PLAY				
10/8	GREEN BAY	36	25	251	69.4%	7.0	3	1	49	1/6	105.2					DID NOT F	PLAY				
10/22	@ San Francisco	25	16	234	64.0%	9.4	3	0	72t	0/0	134.0					INACTI	/E				
10/29	@ Washington	22	14	143	63.6%	6.5	0	0	25	2/5	82.2				PI	RACTICE S	SQUAD				
11/5	KANSAS CITY	33	21	249	63.6%	7.5	2	0	56	1 / 5	106.8				PI	RACTICE S	SQUAD				
11/12	@ Atlanta	30	20	176	66.7%	5.9	0	0	30	8 / 50	82.1				PI	RACTICE S	SQUAD				
11/19	PHILADELPHIA	31	18	145	58.1%	4.7	0	3	19	4 / 32	30.4				PI	RACTICE S	SQUAD				
11/23	L.A. CHARGERS	27	20	179	74.1%	6.6	0	2	38	2 / 11	60.6				PI	RACTICE S	SQUAD				
11/30	WASHINGTON	22	11	102	50.0%	4.6	2	0	24	1/9	93.4				PI	RACTICE S	SQUAD				
12/10	@ N.Y. Giants																				
12/17	@ Oakland																				
12/24	SEATTLE																				
12/31	@ Philadelphia																				
	2017 Totals	369	232	2,420	62.9%	6.6	18	9	72t	25 / 143	87.9										
	Career Totals	828	543	6,087	65.6%	7.4	41	13	83t	50 / 286	97.3	104	61	779	58.7%	7.5	4	6	36	5 / 23	71.0

						Cooper	Rush				
		ATT	COMP	YDS	PCT	YDS/ATT	TD	INT	LG	SACKS	RATING
9/10	N.Y. Giants					INACT	IVE				
9/17	@ Denver					INACT	IVE				
9/25	@ Arizona					INACT	IVE				
10/1	L.A. RAMS					INACT	IVE				
10/8	GREEN BAY					INACT	IVE				
10/22	@ San Francisco	2	1	2	50.0%	1.0	0	0	2	0/0	56.3
10/29	@ Washington					DID NOT	PLAY				
11/5	KANSAS CITY					DID NOT	PLAY				
11/12	@ Atlanta					DID NOT	PLAY				
11/19	PHILADELPHIA	1	0	0	0.0%	0.0	0	0	0	0/0	39.6
11/23	L.A. CHARGERS					DID NOT	PLAY				
11/30	WASHINGTON					DID NOT	PLAY				
12/10	@ N.Y. Giants										
12/17	@ Oakland										
12/24	SEATTLE										
12/31	@ Philadelphia										
	2017 Totals	3	1	2	33.3%	0.7	0	0	2	0/0	42.4
	Career Totals	3	1	2	0	0.7	0	0	2	0/0	42.4

## 2017 INDIVIDUAL KICKING

## **PUNTING**

						Chris	Jone	s			
									OPP	RET	
		NO.	YDS	AVG	TB	IN20	LG	BL	RET	YDS	NET
9/10	N.Y. Giants	4	139	34.8	0	4	40	0	1	1	34.5
9/17	@ Denver	5	249	49.8	1	2	62	0	2	20	41.8
9/25	@ Arizona	7	311	44.4	0	4	56	0	2	4	43.9
10/1	L.A. RAMS	3	141	47.0	0	1	55	0	3	20	40.3
10/8	GREEN BAY	1	38	38.0	0	1	38	0	0	0	38.0
10/22	@ San Francisco	3	142	47.3	0	1	56	0	1	10	44.0
10/29	@ Washington	3	137	45.7	0	1	51	0	1	-1	46.0
11/5	KANSAS CITY	5	195	39.0	0	4	50	0	2	0	39.0
11/12	@ Atlanta	4	171	42.8	1	2	58	0	0	0	37.8
11/19	PHILADELPHIA	5	234	46.8	0	3	61	0	0	0	46.8
11/23	L.A. CHARGERS	5	208	41.6	0	4	57	0	0	0	41.6
11/30	WASHINGTON	5	211	42.2	0	1	45	0	1	4	41.4
12/10	@ N.Y. Giants										
12/17	@ Oakland										
12/24	SEATTLE										
12/31	@ Philadelphia										
	2017 Totals	50	2,176	43.5	2	28	62	0	13	58	41.6
	Career Totals	333	14,975	45.0	16	141	66	3	129	1,014	40.6

KICKING

								171	CKING						
			CO	WBO	/S					OPPON	NENTS	<b>;</b>			
		FIELD GOALS	11-19	20-29	30-39	40-49	50+	TOTAL	FIELD GOALS	11-19	20-29	30-39	40-49	50+	TOTAL
9/10	N.Y. Giants	Bailey (21,48,42,36)	0-0	1-1	1-1	2-2	0-0	4-4	Rosas (25)	0-0	1-1	0-0	0-0	0-0	1-1
9/17	@ Denver	Bailey (56)	0-0	0-0	0-0	0-0	1-1	1-1	McManus (49M)	0-0	0-0	0-0	0-1	0-0	0-1
9/25	@ Arizona								Dawson (36M,37)	0-0	0-0	1-2	0-0	0-0	1-2
10/1	L.A. RAMS	Bailey (34)	0-0	0-0	1-1	0-0	0-0	1-1	Zuerlein (49,44,44,30,28,43,33)	0-0	1-1	2-2	4-4	0-0	7-7
10/8	GREEN BAY	Bailey (43)	0-0	0-0	0-0	1-1	0-0	1-1	Crosby (22)	0-0	1-1	0-0	0-0	0-0	1-1
10/22	@ San Francisco								Gould (42)	0-0	0-0	0-0	1-1	0-0	1-1
10/29	@ Washington	Nugent (49M,36,48,27,37)	0-0	1-1	2-2	1-2	0-0	4-5	Rose (38,42,36B)	0-0	0-0	1-2	1-1	0-0	2-3
11/5	KANSAS CITY								Butker (38)	0-0	0-0	1-1	0-0	0-0	1-1
11/12	@ Atlanta	Nugent (38M)	0-0	0-0	0-1	0-0	0-0	0-1	Bryant (50,29)	0-0	1-1	0-0	0-0	1-1	2-2
11/19	PHILADELPHIA	Nugent (48,27,47)	0-0	1-1	0-0	2-2	0-0	3-3	Elliott (34M)	0-0	0-0	0-1	0-0	0-0	0-1
11/23	L.A. CHARGERS								Novak (35M,22)	0-0	1-1	0-1	0-0	0-0	1-2
11/30	WASHINGTON	Bailey (24)	0-0	1-1	0-0	0-0	0-0	1-1							
12/10	@ N.Y. Giants														
12/17	@ Oakland														
12/24	SEATTLE														
12/31	@ Philadelphia														
	2017 Totals		0-0	4-4	4-5	6-7	1-1	15-17		0-0	5-5	5-9	6-7	1-1	17-22

# 2017 INDIVIDUAL PUNT RETURNS

			R	yan S	witze	r			С	ole B	easle	v	
		NO.	YDS	AVG	FC	LG	TD	NO.	YDS	AVG	FC	LG	TD
9/10	N.Y. Giants	1	0	0.0	2	0	0						
9/17	@ Denver	1	19	19.0	0	19	0						
9/25	@ Arizona	4	43	10.8	1	21	0						
10/1	L.A. RAMS	1	0	0.0	0	0	0						
10/8	GREEN BAY	1	-1	-1.0	1	-1	0						
10/22	@ San Francisco	1	0	0.0	1	0	0						
10/29	@ Washington	2	19	9.5	0	11	0						
11/5	KANSAS CITY	2	1	0.5	1	1	0	0	0	0.0	1	0	0
11/12	@ Atlanta	1	11	11.0	0	11	0						
11/19	PHILADELPHIA	3	0	0.0	0	2	0	0	0	0.0	1	0	0
11/23	L.A. CHARGERS												
11/30	WASHINGTON	2	88	44.0	0	83t	1	0	0	0.0	3	0	0
12/10	@ N.Y. Giants												
12/17	@ Oakland												
12/24	SEATTLE												
12/31	@ Philadelphia												
	2017 Totals	19	180	9.5	6	83t	1	0	0	0.0	5	0	0
	Career Totals	19	180	9.5	6	83t	1	25	140	5.6	34	22	0

# 2016 INDIVIDUAL KICKOFF RETURNS

			Rya	n Swi	tzer			Ro	d Sm	ith	
		NO.	YDS	AVG	LG	TD	NO.	YDS	AVG	LG	TD
9/10	N.Y. Giants	2	42	21.0	25	0					
9/17	@ Denver										
9/25	@ Arizona	1	18	18.0	18	0					
10/1	L.A. RAMS	3	78	26.0	28	0					
10/8	GREEN BAY	1	25	25.0	25	0					
10/22	@ San Francisco	1	6	6.0	6	0					
10/29	@ Washington										
11/5	KANSAS CITY										
11/12	@ Atlanta	2	51	25.5	33	0					
11/19	PHILADELPHIA	4	147	36.8	61	0	1	20	20.0	20	0
11/23	L.A. CHARGERS	4	102	25.5	33	0					
11/30	WASHINGTON										
12/10	@ N.Y. Giants										
12/17	@ Oakland										
12/24	SEATTLE										
12/31	@ Philadelphia										
	2017 Totals	18	469	26.1	61	0	1	20	20.0	20	0
	Career Totals	18	469	26.1	61	0	4	56	14.0	20	0

# 2017 INDIVIDUAL INTERCEPTION RETURNS

			Anth	ony B	rown			Jour	dan L	ewis			Byr	on Jo	nes			Je	ff Hea	th	
		NO.	YDS	AVG	LG	TD	NO.	YDS	AVG	LG	TD	NO.	YDS	AVG	LG	TD	NO.	YDS	AVG	LG	TD
9/10	N.Y. Giants	1	0	0.0	0	0	INAC	TIVE/II	NJURE	D-Hams	string										
9/17	@ Denver						1	25	25.0	25	0										
9/25	@ Arizona																				
10/1	L.A. RAMS																				
10/8	GREEN BAY																				
10/22	@ San Francisco											1	21	21.0	21t	1					
10/29	@ Washington																				
11/5	KANSAS CITY																1	3	3.0	3	0
11/12	@ Atlanta																				
11/19	PHILADELPHIA																INAC <sup>*</sup>	TIVE/IN	JURED	-Concu	ussion
11/23	L.A. CHARGERS																				
11/30	WASHINGTON	1	16	16	16	0											1	14	14.0	14	0
12/10	@ N.Y. Giants																				
12/17	@ Oakland																				
12/24	SEATTLE																				
12/31	@ Philadelphia																				
	2017 Totals	2	16	8.0	16	0	1	25	25.0	25	0	1	21	21.0	21t	1	2	17	8.5	14	0
	Career Totals	3	16	5.3	16	0	2	25	12.5	25	0	2	21	21.0	21t	1	6	55	9.2	19	0

			Xavi	ier Wo	ods	
		NO.	YDS	AVG	LG	TD
9/10	N.Y. Giants					
9/17	@ Denver					
9/25	@ Arizona					
10/1	L.A. RAMS					
10/8	GREEN BAY					
10/22	@ San Francisco					
10/29	@ Washington					
11/5	KANSAS CITY					
11/12	@ Atlanta	1	7	7.0	7	0
11/19	PHILADELPHIA					
11/23	L.A. CHARGERS					
11/30	WASHINGTON					
12/10	@ N.Y. Giants					
12/17	@ Oakland					
12/24	SEATTLE					
12/31	@ Philadelphia					
	2017 Totals	1	7	7.0	7	0
	Career Totals	1	7	7.0	7	0

# 2017 INDIVIDUAL FUMBLE RECOVERIES

			Mali	ek Co	llins			Xavi	er Wo	ods		De	eMarc	us La	wren	се		Tyron	e Cra	wford	
		NO.	YDS	AVG	LG	TD	NO.	YDS	AVG	LG	TD	NO.	YDS	AVG	LG	TD	NO.	YDS	AVG	LG	TD
9/10	N.Y. Giants																				
9/17	@ Denver	1	6	6.0	6	0															
9/25	@ Arizona																				
10/1	L.A. RAMS																				
10/8	GREEN BAY																				
10/22	@ San Francisco						1	6	6.0	6	0	1	0	0.0	0	0	1	0	0.0	0	0
10/29	@ Washington											1	0	0.0	0	0					
11/5	KANSAS CITY																				
11/12	@ Atlanta																				
11/19	PHILADELPHIA																				
11/23	L.A. CHARGERS																				
11/30	WASHINGTON	1	0	0.0	0	0															
12/10	@ N.Y. Giants																				
12/17	@ Oakland																				
12/24	SEATTLE																				
12/31	@ Philadelphia																				
	2017 Totals	2	6	3.0	6	0	1	6	6.0	6	0	2	0	0.0	0	0	1	0	0.0	0	0
	Career Totals	3	6	2.0	6	0	1	6	6.0	6	0	2	0	0.0	0	0	3	0	0.0	0	0

			Bené	Benw	ikere		Loui	s-Phil	ippe L	.adou	ceur
		NO.	YDS	AVG	LG	TD	NO.	YDS	AVG	LG	TD
9/10	N.Y. Giants		11	NACTIV	E						
9/17	@ Denver		11	NACTIV	E						
9/25	@ Arizona										
10/1	L.A. RAMS										
10/8	GREEN BAY										
10/22	@ San Francisco										
10/29	@ Washington	1	0	0.0	0	0					
11/5	KANSAS CITY										
11/12	@ Atlanta										
11/19	PHILADELPHIA										
11/23	L.A. CHARGERS										
11/30	WASHINGTON						1	0	0.0	0	0
12/10	@ N.Y. Giants										
12/17	@ Oakland										
12/24	SEATTLE										
12/31	@ Philadelphia	I									
	2017 Totals	1	0	0.0	0	0	1	0	0.0	0	0
	Career Totals	2	0	0.0	0	0	2	0	0.0	0	0

							Richard A	sh							Chic	lobe Awu	zie			
			TA	CKL	ES			TKL/	QB	PASS	FOR		TAC	KLES			TKL/	QB	<b>PASS</b>	FOR
		SOLC	) - <i>F</i>	ASST		TOTA	L SKS	LOSS	PRES	DEF.	FUM.	SOLO	- AS	ST	TOTAL	SKS	LOSS	PRES	DEF.	FUM.
9/10	N.Y. Giants						PRACTICE SC	QUAD				4	-	0	4					
9/17	@ Denver						PRACTICE SC	QUAD												
9/25	@ Arizona						PRACTICE SC	QUAD							INACTIVE	INJURED-H	lamstring			
10/1	L.A. RAMS						PRACTICE SC	QUAD							INACTIVE	/INJURED-H	lamstring			
10/8	GREEN BAY						SIGNED 10/	/21				2	-	0	2					
10/22	@ San Francisco	0	-	1		1			1	1					INACTIVE	/INJURED-F	lamstring			
10/29	@ Washington	1	-	0		1		1(-3)							INACTIVE	/INJURED-H	lamstring			
11/5	KANSAS CITY								1							/INJURED-H				
11/12	@ Atlanta	1	-	1		2									INACTIVE	INJURED-F	lamstring			
11/19	PHILADELPHIA	1	-	0		1		1(-2)	1											
11/23	L.A. CHARGERS	1	-	1		2														
11/30	WASHINGTON	1	-	1		2						2	-	1	3				3	
12/10	@ N.Y. Giants																			
12/17	@ Oakland																			
12/24	SEATTLE																			
12/31	@ Philadelphia																			
	2017 Totals	5	-	4		9		2(-5)	3	1	-	8	-	1	9	-			3	
	Career Totals	7	-	7		14		3(-6)	3	1		8	-	1	9				3	

		B.	né Benwikere							Anti	hony Brov	vn			
		TACKLES		KL/ QB	PASS	FOR		TACKL	.ES	Allu	iony brov	TKL/	QB	PASS	FOR
		SOLO - ASST TOTAL			DEF.		SOLO			TOTAL	SKS	LOSS	PRES		
9/10	N.Y. Giants		INACTIVE				0	- 1		1				1	
9/17	@ Denver		INACTIVE				7	- 0		7				1	
9/25	@ Arizona						1	- 2		3					
10/1	L.A. RAMS						3	- 2		5		1(-2)		1	
10/8	GREEN BAY						4	- 0		4					
10/22	@ San Francisco						6	- 0		6					
10/29	@ Washington						3	- 1		4					
11/5	KANSAS CITY						4	- 0		4		1(-1)			
11/12	@ Atlanta						4	- 0		4				2	
11/19	PHILADELPHIA						3	- 0		3			1	1	
11/23	L.A. CHARGERS		INACTIVE				2	- 0		2					
11/30	WASHINGTON		INACTIVE				1	- 0		1				1	
12/10	@ N.Y. Giants														
12/17	@ Oakland														
12/24	SEATTLE														
12/31	@ Philadelphia														
	2017 Totals						38	- 6		44		2(-3)	1	7	
	Career Totals	89 - 20 109	1.0(-9) 4(	-9) 2	21	2	74	- 26		100		4(-12)	1	15	1

			_				Taco Charl	ton								Ma	liek Collir	าร			
			TA	CKL	ES.			TKL/	QB	PASS	FOR		TΑ	CKL	ES			TKL/	QB	<b>PASS</b>	FOR
		SOLC	) - /	ASS'	Г	TOTAL	SKS	LOSS	PRES	DEF.	FUM.	SOLO	- /	<b>4SS</b> 1	·	TOTAL	SKS	LOSS	PRES	DEF.	FUM.
9/10	N.Y. Giants											0	-	1		1			1		
9/17	@ Denver	0	-	1		1		1(-1)	1			2	-	0		2	0.5(-3)		1		
9/25	@ Arizona	1	-	0		1						2	-	1		3	2.0(-12)		2		
10/1	L.A. RAMS	0	-	1		1						1	-	0		1		1(-1)	1		
10/8	GREEN BAY											1	-	0		1					
10/22	@ San Francisco								2	1		2	-	1		3			3		
10/29	@ Washington	1	-	0		1						0	-	1		1			3		
11/5	KANSAS CITY	0	-	1		1	1.0(-3)												1		
11/12	@ Atlanta	1	-	0		1													1		
11/19	PHILADELPHIA	3	-	1		4													2		
11/23	L.A. CHARGERS											1	-	1		2			4		
11/30	WASHINGTON	2	-	0		2	1.0(-7)				1								1		
12/10	@ N.Y. Giants																				
12/17	@ Oakland																				
12/24	SEATTLE																				
12/31	@ Philadelphia																				
	2017 Totals	8	-	4		12	2.0(-10)	1(-1)	3	1	1	9	-	5		14	2.5(-15)	1(-1)	20		
	Career Totals	8	-	4		12	2.0(-10)	1(-1)	3	1	1	27	-	18		45	7.5(-51)	2(-4)	34		1

						Tv	rone Craw	ford								J	ustin Durar	nt			
			TA	CKLE	ΞS	٠,		TKL/	QB	PASS	FOR		TA	CKLI	ΞS	-		TKL/	QB	PASS	FOR
		SOLO	) - A	ASST	: '	TOTAL	SKS	LOSS	PRES	DEF.	FUM.	SOLO	- /	ASST	:	TOTAL	SKS	LOSS	PRES	DEF.	FUM.
9/10	N.Y. Giants	2	-	0		2			1			1	-	0		1					
9/17	@ Denver	0	-	3		3			1												
9/25	@ Arizona	1	-	2		3	1.0(-6)		4			1	-	1		2			1		
10/1	L.A. RAMS	1	-	0		1		1(-1)	3			1	-	1		2		1(-4)			
10/8	GREEN BAY	1	-	1		2	1.0(-8)		1			0	-	1		1					
10/22	@ San Francisco	1	-	2		3	1.0(-8)		2							INAC	TIVE/INJURED	-Groin			
10/29	@ Washington	2	-	1		3	1.0(-8)		1		1					INAC	TIVE/INJURED	-Groin			
11/5	KANSAS CITY								3								INACTIVE				
11/12	@ Atlanta	1	-	1		2			1								INACTIVE				
11/19	PHILADELPHIA	0	-	1		1			3			2	-	0		2		1(-2)			
11/23	L.A. CHARGERS	1	-	0		1			1			5	-	1		6		1(-3)			
11/30	WASHINGTON	2	-	2		4			3	1						INACTIV	E/INJURED-Co	oncussion			
12/10	@ N.Y. Giants																				
12/17	@ Oakland																				
12/24	SEATTLE																				
12/31	@ Philadelphia																				
	2017 Totals	12	-	13		25	4.0(-30)	1(-1)	24	1	1	10	-	4		14	·	3(-9)	1		
	Career Totals	86	-	74		160	16.5(-111)	13(-23)	102	3	2	586	-	237		823	4.5(-18)	35(-85)	22	23	4

					- 1/	F										1-66 1141-				
			T4 01		ĸ	avon Fraz		0.0	D400				01/1		•	Jeff Heath		0.0	D	F0B
			TACK				TKL/	QB	PASS	-			CKL				TKL/	QB		FOR
		SOLO	- ASS	ST	TOTAL	SKS	LOSS	PRES	DEF.	FUM.	SOLO	- /	ASST	·	TOTAL	SKS	LOSS	PRES	DEF.	FUM.
9/10	N.Y. Giants	2	- 0		2						3	-	2		5					
9/17	@ Denver	3	- 0		3						4	-	1		5				1	1
9/25	@ Arizona	1	- 0		1						4	-	1		5					
10/1	L.A. RAMS	3	- 0		3						8	-	0		8					
10/8	GREEN BAY					INACTIVE					3	-	2		5					
10/22	@ San Francisco	1	- 0		1					1	6	-	3		9		1(-3)			
10/29	@ Washington										3	-	0		3					
11/5	KANSAS CITY										1	-	0		1				1	
11/12	@ Atlanta	1	- 0		1						5	-	1		6			1		
11/19	PHILADELPHIA														INACTIVE	/INJURED-Co	oncussion			
11/23	L.A. CHARGERS										5	-	2		7					
11/30	WASHINGTON	6	- 1		7		1(-3)				2	-	3		5				1	
12/10	@ N.Y. Giants																			
12/17	@ Oakland																			
12/24	SEATTLE																			
12/31	@ Philadelphia																			
	2017 Totals	17	- 1		18		1(-3)			1	44	-	15		59		1(-3)	1	3	1
	Career Totals	17	- 3		20		1(-3)			1	126	-	55		181		1(-3)	2	11	2

						Ant	hony Hite	hens								D	avid Irving	1			
			TA	CKLE	ES		,	TKL/	QB	PASS	FOR		TA	CKLE	ES			TKL/	QB	<b>PASS</b>	FOR
		SOLO	) - /	ASST	·	TOTAL	SKS	LOSS	PRES	DEF.	FUM.	SOLO	- /	ASST		TOTAL	SKS	LOSS	PRES	DEF.	FUM.
9/10	N.Y. Giants					INACT	IVE/INJURI	D-Knee								RESE	RVE/SUSPEN	NDED			
9/17	@ Denver					INACT	IVE/INJURI	ED-Knee								RESE	RVE/SUSPEN	NDED			
9/25	@ Arizona					INACT	IVE/INJURI	ED-Knee								RESE	RVE/SUSPEN	NDED			
10/1	L.A. RAMS					INACT	IVE/INJURI	ED-Knee								RESE	RVE/SUSPEN	NDED			
10/8	GREEN BAY	6	-	2		8				1		1	-	1		2	2.0(-15)		3	1	
10/22	@ San Francisco	4	-	1		5		3(-8)	1			1	-	0		1	1.0(-12)		1		1
10/29	@ Washington	4	-	0		4											2.0(-11)	1(-2)	3	1	
11/5	KANSAS CITY	4	-	3		7						2	-	0		2	1.0(-5)		1	1	
11/12	@ Atlanta	10	-	2		12		2(-2)				2	-	1		3		2(-5)			
11/19	PHILADELPHIA	5	-	0		5		1(-1)	1			0	-	1		1			1	1	
11/23	L.A. CHARGERS	8	-	1		9			1			0	-	3		3			6		
11/30	WASHINGTON	12	-	3		15		2(-2)									1.0(-8)		4	2	
12/10	@ N.Y. Giants																				
12/17	@ Oakland																				
12/24	SEATTLE																				
12/31	@ Philadelphia																				
	2017 Totals	53	-	12		65		8(-13)	3	1		6	-	6		12	7.0(-51)	3(-7)	19	6	1
	Career Totals	240	-	114		354	3.5(-26)	18(-37)	18	8	1	18	-	19		37	11.5(-84)	10(-27)	59	11	5

						E	Byron Jon	es								Datone Jor	nes			
			TAC	KLE	S		•	TKL/	QB	<b>PASS</b>	FOR		TACKL	.ES			TKL/	QB	<b>PASS</b>	FOR
		SOLO	- A	SST.		TOTAL	SKS	LOSS	PRES	DEF.	FUM.	SOLO	- ASS	T	TOTAL	SKS	LOSS	PRES	DEF.	FUM.
9/10	N.Y. Giants	2	-	0		2														
9/17	@ Denver	3	-	0		3				1										
9/25	@ Arizona	3	-	0		3				2										
10/1	L.A. RAMS	5	-	1		6		1(-1)	1	1										
10/8	GREEN BAY	2	-	4		6			1											
10/22	@ San Francisco	6	-	0		6			1											
10/29	@ Washington	2	-	1		3				1										
11/5	KANSAS CITY	5	-	1		6														
11/12	@ Atlanta	8	-	0		8		2(-2)												
11/19	PHILADELPHIA	4	-	1		5														
11/23	L.A. CHARGERS	4	-	2		6										SIGNED 11/				
11/30	WASHINGTON	2	-	2		4										INACTIVE				
12/10	@ N.Y. Giants																			
12/17	@ Oakland																			
12/24	SEATTLE																			
12/31	@ Philadelphia																			
	2017 Totals	46	-	12		58		3(-3)	3	5		3	- 3		6					
	Career Totals	179	-	57	-	236		8(-13)	3	27	1	57	- 22		79	9.0(-58)	7(-19)	35	6	

						D-M										· I				
				0141		Delvi	arcus Lav		0.0	D				01/1	 2	Sean Lee	T141 /	0.0	D	
				CKL				TKL/		PASS				CKL			TKL/	QB	PASS	-
		SOLO	) - /	4SST	·	TOTAL	SKS	LOSS	PRES	DEF.	FUM.	SOLO	- /	ASST	 TOTAL	SKS	LOSS	PRES	DEF.	FUM.
9/10	N.Y. Giants	1	-	1		2	1.5(-10)	1(-1)	2			9	-	1	 10		1(-2)			
9/17	@ Denver	3	-	2		5	2.0(-29)		4		1	9	-	2	 11		1(-2)	1		
9/25	@ Arizona	2	-	0		2	3.0(-24)		7			9	-	2	 11		1(-1)			
10/1	L.A. RAMS	2	-	2		4	1.0(-11)	1(-4)	2		1				INACTIVE/	INJURED-H	lamstring			
10/8	GREEN BAY	0	-	1		1	1.0(-16)	1(-1)	1						INACTIVE/	'INJURED-F	lamstring			
10/22	@ San Francisco	1	-	2		3	1.0(-14)		1		1	4	-	4	 8		2(-2)			
10/29	@ Washington						1.0(-11)		3			6	-	1	 7			1		
11/5	KANSAS CITY	1	-	1		2			4			12	-	2	 14		2(-6)			
11/12	@ Atlanta	3	-	2		5	1.0(-11)		3			1	-	0	 1			1		
11/19	PHILADELPHIA	2	-	1		3		1(-2)	2	1					INACTIVE/	INJURED-H	lamstring			
11/23	L.A. CHARGERS	1	-	3		4		1(-1)							INACTIVE/	INJURED-H	lamstring			
11/30	WASHINGTON	2	-	0		2	2.0(-12)	1(-2)	5		1				INACTIVE/	INJURED-H	lamstring			
12/10	@ N.Y. Giants																			
12/17	@ Oakland																			
12/24	SEATTLE																			
12/31	@ Philadelphia																			
	2017 Totals	18	-	15		33	13.5(-138)	6(-11)	34	1	4	50	-	12	 62		7(-13)	3		
	Career Totals	57	-	51		108	22.5(-217)	18(-46)	84	1	6	548	-	220	 768	2.5(-16)	48(-109)	29	25	2

					Jo	ourdan Le							Justi	in March-Li				
				CKL			TKL/	QB	PASS			TACKLES			TKL/			FOR
		SOLC	) - <i>F</i>	ASST	 TOTAL	SKS	LOSS	PRES	DEF.	FUM.	SOLO	- ASST	TOTAL	SKS	LOSS	PRES	DEF.	FUM.
9/10	N.Y. Giants				INACTIV	E/INJURED	-Hamstrin	g										
9/17	@ Denver	3	-	0	 3				1									
9/25	@ Arizona	5	-	1	 6		1(-4)		1									
10/1	L.A. RAMS	2	-	0	 2		1(-1)											
10/8	GREEN BAY	5	-	3	 8				3					SIGNED 10/11				
10/22	@ San Francisco	4	-	0	 4													
10/29	@ Washington													INACTIVE				
11/5	KANSAS CITY	2	-	1	 3													
11/12	@ Atlanta								1					INACTIVE				
11/19	PHILADELPHIA	2	-	0	 2													
11/23	L.A. CHARGERS	1	-	0	 1				1					INACTIVE				
11/30	WASHINGTON	3	-	0	 3													
12/10	@ N.Y. Giants																	
12/17	@ Oakland																	
12/24	SEATTLE																	
12/31	@ Philadelphia																	
	2017 Totals	27	-	5	 32		2(-5)		7									
	Career Totals	27	-	5	 32		2(-5)		7		15	- 7	- 22		1(-2)		2	

					- п-	Mai									anda Maal				
			-		 ье	nson May		0.0	D400			T4 01		L	ewis Neal	T141 /	0.0	D	
				ACKL			TKL/		PASS			TAC				TKL/	QB	PASS	
		SOL	) -	ASST	 TOTAL	SKS	LOSS	PRES	DEF.	FUM.	SOLO	- AS	ST	TOTAL	SKS	LOSS	PRES	DEF.	FUM.
9/10	N.Y. Giants							2											
9/17	@ Denver	1	-	1	 2			1											
9/25	@ Arizona						1(-3)	1											
10/1	L.A. RAMS	1	-	1	 2			2											
10/8	GREEN BAY							1											
10/22	@ San Francisco					INACTIVE													
10/29	@ Washington	1	-	0	 1														
11/5	KANSAS CITY	0	-	1	 1								SIC	ENED TO TH	HE ACTIVE R	OSTER '	11/8		
11/12	@ Atlanta	0	-	3	 3		1(-5)	1									1		
11/19	PHILADELPHIA	0	-	2	 2						0	- 4		4					
11/23	L.A. CHARGERS	0	-	2	 2			1			0	- '		1		1(-2)	1		
11/30	WASHINGTON	3	-	1	 4			2			1	- (	)	1			1		
12/10	@ N.Y. Giants																		
12/17	@ Oakland																		
12/24	SEATTLE	1																	
12/31	@ Philadelphia	1																	
	2017 Totals	6	-	11	 17		2(-8)	11			1	- (	j	6		1(-2)	3		
	Career Totals	34	-	33	 67	8.0(-46)	11(-33)	26	1	2	1	- (	j	6		1(-2)	3		

							Brian Pri	ice							Daniel Ross				
			TA	CKL	ES			TKL/	QB	<b>PASS</b>	FOR		TACKLES			TKL/	QB	PASS	FOR
		SOLO	) - A	ASST	· '	TOTAL	SKS	LOSS	PRES	DEF.	FUM.	SOLO	- ASST	TOTAL	SKS	LOSS	PRES	DEF.	FUM.
9/10	N.Y. Giants								1										
9/17	@ Denver	0	-	2		2													
9/25	@ Arizona	2	-	2		4													
10/1	L.A. RAMS								1										
10/8	GREEN BAY								1										
10/22	@ San Francisco																		
10/29	@ Washington	0	-	1		1													
11/5	KANSAS CITY	0	-	1		1									SIGNED 11/11				
11/12	@ Atlanta					RES	ERVE/INJUR	RED-Knee							INACTIVE				
11/19	PHILADELPHIA														INACTIVE				
11/23	L.A. CHARGERS														INACTIVE				
11/30	WASHINGTON														INACTIVE				
12/10	@ N.Y. Giants																		
12/17	@ Oakland																		
12/24	SEATTLE																		
12/31	@ Philadelphia																		
	2017 Totals	2	-	6		8			3										
	Career Totals	2	-	6		8			3										

						Orla	ndo Scar	ndrick								Ja	ylon Smit	h			
			TAC	CKLE	ES			TKL/	QB	PASS	FOR		TΑ	CKL	ES		,	TKL/	QB	<b>PASS</b>	FOR
		SOLO	- A	SST		TOTAL	SKS	LOSS	<b>PRES</b>	DEF.	FUM.	SOLO	- /	ASST		TOTAL	SKS	LOSS	PRES	DEF.	FUM.
9/10	N.Y. Giants	1	-	0		1				1		6	-	3		9					1
9/17	@ Denver					INACT	IVE/INJURE	D-Hand				10	-	4		14					
9/25	@ Arizona	4	-	0		4				1		6	-	3		9					
10/1	L.A. RAMS	2	-	2		4		1(-2)				11	-	2		13			1		
10/8	GREEN BAY	3	-	1		4				1		6	-	3		9					
10/22	@ San Francisco	1	-	1		2				2		5	-	2		7	1.0(-13)				1
10/29	@ Washington	6	-	1		7		2(-5)		1		2	-	1		3			1	1	
11/5	KANSAS CITY	6	-	0		6						3	-	0		3			1		
11/12	@ Atlanta	5	-	0		5				1		2	-	0		2		1(-1)	1		
11/19	PHILADELPHIA	2	-	0		2						3	-	1		4		1(-2)			
11/23	L.A. CHARGERS	2	-	2		4						6	-	0		6		1(-2)		1	
11/30	WASHINGTON											6	-	3		9					
12/10	@ N.Y. Giants																				
12/17	@ Oakland																				
12/24	SEATTLE																				
12/31	@ Philadelphia																				
	2017 Totals	32	-	7		39	•	3(-7)		7	ĺ	66	-	22		88	1.0(-13)	3(-5)	4	2	2
	Career Totals	336	-	86		422	11.5(-69)	18(-42)	6	73	8	66	-	22		88	1.0(-13)	3(-5)	4	2	2

				-										17 1 14711				
				CI	harles Tap							===		Kyle Wilber				
			TACKLES			TKL/		PASS				KLES			TKL/		PASS	
		SOLO	- ASST	TOTAL	SKS	LOSS	PRES	DEF.	FUM.	SOLO	- AS	ST	TOTAL	SKS	LOSS	PRES	DEF.	FUM.
9/10	N.Y. Giants	0	- 1	1	1.0(-9)													
9/17	@ Denver	1	- 1	2						1	-	1	2					
9/25	@ Arizona				INACTIVE													
10/1	L.A. RAMS				INACTIVE													
10/8	GREEN BAY			RESE	RVE/INJUR	ED-Foot				0	-	1	1					
10/22	@ San Francisco									1	-	0	1			1		
10/29	@ Washington																	
11/5	KANSAS CITY																	
11/12	@ Atlanta																	
11/19	PHILADELPHIA																	
11/23	L.A. CHARGERS																	
11/30	WASHINGTON																	1
12/10	@ N.Y. Giants																	
12/17	@ Oakland																	
12/24	SEATTLE																	
12/31	@ Philadelphia																	
	2017 Totals	1	- 2	3	1.0(-9)					2	-	2	4			1		1
	Career Totals	1	- 2	3	1.0(-9)				_	69	- ;	35	104	3.5(-25)	3(-11)	20	1	3

						Da	mien Wil	son								Xav	ier Wood	S			
			TA	CKLE	ΞS			TKL/	QB	PASS	FOR		TA	CKLE	S			TKL/	QB	PASS	FOR
		SOLO	- A	SST		TOTAL	SKS	LOSS	PRES	DEF.	FUM.	SOLO	- /	ASST		TOTAL	SKS	LOSS	PRES	DEF.	FUM.
9/10	N.Y. Giants	4	-	0		4															
9/17	@ Denver	1	-	1		2						0	-	1		1					
9/25	@ Arizona	2	-	0		2				1		3	-	0		3				1	
10/1	L.A. RAMS	2	-	3		5			1			2	-	0		2				1	
10/8	GREEN BAY	2	-	0		2						1	-	0		1					
10/22	@ San Francisco	0	-	1		1	1.0(-1)		1										1		
10/29	@ Washington	1	-	1		2			1			4	-	0		4					
11/5	KANSAS CITY	4	-	1		5						2	-	0		2				1	
11/12	@ Atlanta	1	-	2		3						2	-	2		4					
11/19	PHILADELPHIA	0	-	1		1			1			4	-	1		5					
11/23	L.A. CHARGERS	1	-	0		1			1			2	-	0		2					
11/30	WASHINGTON	0	-	1		1						2	-	2		4			2		
12/10	@ N.Y. Giants																				
12/17	@ Oakland																				
12/24	SEATTLE																				
12/31	@ Philadelphia																				
	2017 Totals	18	-	11		29	1.0(-1)		5	1		22	-	6		28			3	3	
	Career Totals	48	-	23		71	1.5(-5)	6(-14)	9	2		22	-	6		28	•		3	3	

## 2017 SPECIAL TEAMS TACKLES

		Bené	Benv	vikere			An	tho	ny B	rown			Ka	von	Fra	zier			Jar	nes l	lann	а	
		TACKLES	3	FUM	Blk			KLES	-	FUM	Blk		TACK	LES		FUM	Blk	-	TACKL	ES	Fl	JM	Blk
		Solo - Ast -	- Tot	For-Rec	: Kck	Solo	- A	st	Tot	For-Rec	Kck	Solo	- Ast	1	ot I	For-Rec	Kck	Solo	- Ast	To	t For-	Rec	Kck
9/10	N.Y. Giants	IN	ACTIV	/E								1	- 1		2								
9/17	@ Denver	IN	ACTI\	/E								1	- 1		2								
9/25	@ Arizona					1	- (	)	1			1	- 0		1								
10/1	L.A. RAMS											1	- 0		1			1	- 0	1			
10/8	GREEN BAY													INAC	TIV	E							
10/22	@ San Francisco											1	- 0		1	1 - 0							
10/29	@ Washington			0 - 1		1	- (	)	1			1	- 1		2								
11/5	KANSAS CITY											1	- 0		1			1	- 0	1			
11/12	@ Atlanta																						
11/19	PHILADELPHIA																						
11/23	L.A. CHARGERS																						
11/30	WASHINGTON	IN.	ACTI\	/E																			
12/10	@ N.Y. Giants																						
12/17	@ Oakland																						
12/24	SEATTLE																						
12/31	@ Philadelphia																						
	2017 Totals			0 - 1		2	- (	)	2			7	- 3	'	10	1 - 0		2	- 0	2			
	Career Totals					4	- 2	2	6			11	- 3	′	14	1 - 0		23	- 10	3	3		

		Jeff Heath		В	yroı	n Jo	nes		L.P. La	douceur	Jourdan Lewis
		TACKLES FUM BIK		TACK	LES		FUM	Blk	TACKLES	FUM Blk	TACKLES FUM BIK
		Solo - Ast Tot For-Rec Kck	Solo	- As	t	Tot	For-Rec	Kck	Solo - Ast	Tot For-Rec Kck	Solo - Ast Tot For-Rec Kck
9/10	N.Y. Giants	0 - 1 1	2	- 0		2					INACTIVE/INJURED-Hamstring
9/17	@ Denver	1 - 0 1 1-0									
9/25	@ Arizona										
10/1	L.A. RAMS		2	- 1		3			0 - 1	1	
10/8	GREEN BAY										
10/22	@ San Francisco										
10/29	@ Washington		1	- 0		1					1 - 0 1
11/5	KANSAS CITY		1	- 0		1					
11/12	@ Atlanta	1 - 0 1									
11/19	PHILADELPHIA	INACTIVE/INJURED-Concussion									
11/23	L.A. CHARGERS										
11/30	WASHINGTON										
12/10	@ N.Y. Giants										
12/17	@ Oakland										
12/24	SEATTLE										
12/31	@ Philadelphia										
	2017 Totals	2 - 1 3 1-0	6	- 1		7			0 - 1	1	1 - 0 1
	Career Totals	30 - 10 40 2 - 0	10	- 3		13			14 - 15	26	1 - 0 1

		Justin M	arch-Lillard		K	eith	Sn	nith				Rod	Sm	nith			K	/le W	ilber	
		TACKLES	FUM BIK		TACK	LES		FUM	Blk		TACK	LES		FUM	Blk	-	TACKL	ES	FUM	Blk
		Solo - Ast	Tot For-Rec Kck	Solo	- As	t	Tot	For-Rec	Kck	Solo	- As	t	Tot	For-Rec	Kck	Solo	- Ast	To	t For-Re	c Kck
9/10	N.Y. Giants			0	- 1		1													
9/17	@ Denver									1	- 0		1			1	- 1	2		
9/25	@ Arizona			1	- 0		1			1	- 0		1							
10/1	L.A. RAMS			1	- 0		1			1	- 0		1			0	- 1	1		
10/8	GREEN BAY	SIGNE	D OCT. 11	1	- 0		1													
10/22	@ San Francisco	0 - 2	2													1	- 1	2		
10/29	@ Washington	INA	CTIVE	1	- 0		1	1 - 0												
11/5	KANSAS CITY									2	- 0		2							
11/12	@ Atlanta	INA	CTIVE																	
11/19	PHILADELPHIA			1	- 0		1													
11/23	L.A. CHARGERS															1	- 0	1		
11/30	WASHINGTON	INA	CTIVE																	
12/10	@ N.Y. Giants																			
12/17	@ Oakland																			
12/24	SEATTLE																			
12/31	@ Philadelphia																			
	2017 Totals	0 - 2	2	5	- 1		6	1 - 0		5	- 0		5			3	- 3	6		
	Career Totals	0 - 2	2	12	- 5		17	1 0		7	- 3		10			19	- 13	32	2 1-1	

				)an	nie	n W	/ilson				Xa۱	/ier	· Wo	oods	
			TΑ	CKL	ES		FUM	Blk		TΑ	CKL	ES		FUM	Blk
		Solo	-	Ast		Tot	For-Rec	Kck	Solo	-	Ast		Tot	For-Rec	Kck
9/10	N.Y. Giants														
9/17	@ Denver														
9/25	@ Arizona														
10/1	L.A. RAMS	2	-	0		2									
10/8	GREEN BAY														
10/22	@ San Francisco	2	-	0		2			1	-	0		1	0 - 1	
10/29	@ Washington														
11/5	KANSAS CITY														
11/12	@ Atlanta														
	PHILADELPHIA														
11/23	L.A. CHARGERS														
11/30	WASHINGTON														
12/10	@ N.Y. Giants														
12/17	@ Oakland														
12/24	SEATTLE														
12/31	@ Philadelphia														
	2017 Totals	4	-	0		4			1	-	0		1	0 - 1	
	Career Totals	11	-	8		19			1	-	0		1	0 - 1	

## **SNAP COUNT**

		9/10	9/17	9/25	10/1	10/8	10/22	10/29	11/5	11/12	11/19	11/23	11/30	12/10	12/17	12/24	12/31	Total S		Pct. S	naps
	OFFENSE	NYG	@ Den	@ Ari	LAR	GB	@ SF	@ Was	KC	@ Atl	PHI	LAC	WAS	@ NYG	@ Oak	SEA	@ Phi	Off.	ST	Off.	ST
	Total Plays-Off/ST	74 - 24	l		71 - 33		75 - 24		l		63 - 26		68 - 28					796	322	0.00/	0.00/
ω	Moore, Kellen	0 - 0	0 - 0	0 - 0	0 - 0	0 - 0	0 - 0	0 - 0	0 - 0	0 - 0	0 - 0	0 - 0	0 - 0					0	0	0.0%	0.0%
Ø	Prescott, Dak	74 - 0	71 - 0	l	71 - 0	74 - 0	12 - 0	68 - 0	67 - 0	63 - 0	60 - 0	l	68 - 0					730	0	91.7%	0.0%
	Rush, Cooper Elliott, Ezekiel	0 - 0	0 - 0	0 - 0	0 - 0	0 - 0	63 - 0 50 - 1	0 - 0 58 - 1	0 - 0	0 - 0	3 - 0	0 - 0	0 - 0					66	2	8.3%	0.0%
	McFadden, Darren	60 - 0 0 - 0	63 - 0	43 - 0	64 - 0	64 - 0	0 - 0	58 - 1	0 - 0	0 - 0	0 - 0	0 - 0	0 - 0					464	0	58.3% 0.1%	0.6%
_	Morris, Alfred	8 - 0	1 - 0	0 - 0	3 - 0	5 - 0	9 - 0	6 - 0	1 - 0	22 - 0	25 - 0	20 - 0	36 0					136	0	17.1%	0.0%
RB	Smith, Keith	2 - 6	2 - 14	l .		l .		11 - 17	1		1		1					81	180		55.9%
-	Smith, Rod	2 - 17	4 - 19		1 - 20		13 - 14		l		30 - 19		1					159	210	20.0%	65.2%
	Williams, Trey	2 - 17	- 13	0 20	1 - 20	0 10	10 - 10	0 10		00 10	00 10	04 10	0 - 0					0	0	0.0%	0.0%
	Beasley, Cole	52 - 0	57 - 0	25 - 0	31 - 0	37 - 0	34 - 1	27 - 0	45 - 2	41 - 0	32 - 2	42 - 0	38 3					461	8	57.9%	2.5%
	Brown, Noah	0 - 0	5 - 11	8 - 6	7 - 9	0 - 0	19 - 7	5 - 7	0 - 0	7 - 8	9 - 10		16 6					83	70		21.7%
2	Bryant, Dez	67 - 0	66 - 0		58 - 0	66 - 0	54 - 1	60 - 1	46 - 0	51 - 0	54 - 0	49 - 0	57 0					669	2	84.0%	0.6%
₹	Butler, Brice	35 - 0	22 - 2		22 - 0	22 - 0	23 - 1	18 - 0	27 - 1	22 - 0	18 - 0	16 - 0	12 0					244	4	30.7%	1.2%
	Switzer, Ryan	2 - 8	l	2 - 11				12 - 9	0 - 6	6 - 8	4 - 10		0 5					56	100	7.0%	31.1%
	Williams, Terrance	38 - 0		33 - 0	47 - 0	55 - 0	41 - 0	41 - 0	55 - 0	45 - 0	40 - 0	32 - 0	47 0					523	0	65.7%	0.0%
	Hanna, James	21 - 6	9 - 16		30 - 12		23 - 6	14 - 8	10 - 8	10 - 11	32 - 11	7 - 11	19 8					209	121	26.3%	37.6%
ш	Jarwin, Blake	0 - 0	0 - 0	0 - 0	l .	0 - 0	0 - 0	0 - 0	0 - 0	4 - 9	0 - 0	0 - 0	0 - 0					4	9	0.5%	2.8%
<b>=</b>	Swaim, Geoff	9 - 12	0 - 15	7 - 18	4 - 14	9 - 11	22 - 10	17 - 12	10 - 12	0 - 0	10 - 15		10 11					105	141		43.8%
	Witten, Jason	74 - 5	71 - 3	47 - 4	71 - 4	73 - 5	63 - 6	68 - 9	66 - 4	62 - 2	60 - 3	55 - 0	68 6					778	51	97.7%	15.8%
	Bell, Byron	0 - 5	0 - 3	0 - 4	0 - 4	0 - 5	0 - 0	0 - 0	0 - 0	17 - 2	63 - 3	0 - 0	0 6					80	32	10.1%	9.9%
	Collins, La'el	74 - 5	71 - 3	47 - 4	71 - 4	74 - 5	75 - 5	68 - 8	67 - 4	63 - 2	63 - 3	55 - 0	68 0					796	43	100.0%	13.4%
	Cooper, Jonathan	0 - 0	0 - 0	0 - 0	71 - 4	74 - 4	75 - 5	68 - 8	67 - 4	63 - 2	63 - 3	55 - 0	68 6					604	36	75.9%	11.2%
_	Frederick, Travis	74 - 5	71 - 3	47 - 4	71 - 4	74 - 5	75 - 5	68 - 8	67 - 4	63 - 2	63 - 3	55 - 0	68 5					796	48	100.0%	14.9%
0	Green, Chaz	74 - 5	71 - 3	47 - 4	0 - 0	0 - 1	12 - 5	0 - 8	6 - 4	46 - 2	0 - 3	0 - 0	0 6					256	41	32.2%	12.7%
	Looney, Joe	0 - 5	0 - 3	0 - 4	2 - 4	0 - 5	12 - 5	0 - 8	1 - 4	0 - 2	0 - 3	36 - 0	3 6					54	49	6.8%	15.2%
	Martin, Zack	74 - 5		l .	71 - 4	l .	63 - 5	l .	67 - 4		63 - 3		68 6					749	49	94.1%	15.2%
	Smith, Tyron	74 - 5	71 - 3	47 - 4	71 - 4	74 - 5	63 - 5	68 - 8	61 - 4	0 - 0	0 - 0	55 - 0	68 6					652	44	81.9%	13.7%
		9/10	9/17	9/25	10/1	10/8	10/22	10/29	11/5	11/12	11/19	11/23	11/30		12/17	12/24	12/31	Total S			
	Defense	NYG	@ Den	@ Ari	LAR	GB	@ SF	@ Was	KC	@ Atl	PHI	LAC		@ NYG	@ Oak	SEA	@ Phi	Def	ST	Def	ST
	Total Plays-Def/ST	56 - 24			69 - 33		66 - 24		57 - 25		64 - 26		60 - 28					782	322	40.00/	0.00/
	Ash, Richard Charlton, Taco	0 - 0 26 - 0	0 - 0	0 - 0	0 - 0	0 - 0	27 - 0 37 - 0	24 - 0 22 - 0	12 - 0 18 - 0	25 - 2 23 - 0	21 - 0 25 - 0	26 - 0 22 - 0	26 - 1					155 282	2 2	19.8% 36.1%	0.6%
	Collins, Maliek	50 - 1	l .	60 - 4	49 - 9	34 - 5	40 - 2	31 - 1	40 - 1	32 - 3	39 - 4	1	37 - 4					499	48	62.7%	14.9%
	Crawford, Tyrone	23 - 1		51 - 4	49 - 9	37 - 5	40 - 2	36 - 5	40 - 4	39 - 5	41 - 4	1	35 - 2					451	55		17.1%
	Irving, David	0 - 0	0 - 0	0 - 0	0 - 0	45 - 5	36 - 2	36 - 5	44 - 4	47 - 5	40 - 4	48 - 6	41 - 4					337	35	43.1%	10.9%
	Jones, Datone	0 - 0	0 - 0	0 - 0	0 - 0	43 - 3	30 - 2	30 - 3	44 - 4	47 - 3	40 - 4	40 - 0	0 - 0					0	0	0.0%	0.0%
	Lawrence, DeMarcus	34 - 1	45 - 7	56 - 4	48 - 9	49 - 5	52 - 2	37 - 5	42 - 4	42 - 5	39 - 4	46 - 6	35 - 3					525	55	66.0%	17.1%
Ճ	Mayowa, Benson	29 - 0	l .		35 - 0	23 - 0	0 - 0	27 - 0	1	27 - 0	23 - 0	36 - 0	1					316	2	39.7%	0.6%
	Moore, Damontre'	0 - 0	l .		21 - 11		0 - 0			- •								58	32	7.3%	9.9%
	Neal, Lewis	0 - 0	0 - 0	0 - 0	0 - 0	0 - 0	0 - 0	0 - 0	0 - 0	18 - 0	24 - 0	19 - 0	19 - 0					80	0	10.1%	0.0%
	Paea, Stephen	39 - 1	46 - 8	31 - 0	29 - 1	0 - 0	0 - 0	0 - 0	0 - 0	0 - 0	0 - 0	0 - 0	0 - 0					145	10	18.2%	3.1%
	Price, Brian	10 - 0	l	17 - 4	1	14 - 0	25 - 0	20 - 4	9 - 3	0 - 0	0 - 0	0 - 0	0 - 0					149	19	18.7%	5.9%
	Tapper, Charles	11 - 2	25 - 7	0 - 0	0 - 0	0 - 0	0 - 0	0 - 0	0 - 0	0 - 0	0 - 0	0 - 0	0 - 0					36	9	4.5%	2.8%
	Durant, Justin	2 - 0	1 - 0	32 - 0	48 - 0	27 - 1	0 - 0	0 - 0	0 - 0	0 - 0	25 - 0	24 - 0	0 - 0					159	1	20.0%	0.3%
	Hitchens, Anthony	0 - 0	0 0	0 - 0	0 - 0	50 - 4	41 - 1	26 - 0	28 - 1	62 - 10	49 - 4	66 - 6	57 - 4					379	30	47.6%	9.3%
	Lee, Sean	56 - 1	77 8	75 - 4	0 - 0	0 - 0	49 - 1	57 - 6	54 - 3	8 - 0	0 - 0	0 - 0	0 - 0					376	23	47.2%	7.1%
ıω	March-Lillard, Justin	0 - 0	0 - 0	0 - 0	0 - 0	0 - 0	0 - 5	0 - 0	0 - 7	0 - 0	0 - 5	0 - 0	0 - 7					0	24	0.0%	7.5%
-	Smith, Jaylon	36 - 0	68 0	54 - 0	69 - 9	33 - 0	32 - 0	17 - 0	17 - 0	50 - 0	36 - 1	38 - 0	44 - 0					494	10	62.1%	3.1%
	Wilber, Kyle	0 - 19	3 27	0 - 27	2 - 29	13 - 22	7 - 18	1 - 24	0 - 21	4 - 20	8 - 23	0 - 19	0 - 22					38	271	4.8%	84.2%
	Wilson, Damien	17 - 19	23 - 27	16 - 27	27 - 29	11 - 22	18 - 19		19 - 21		27 - 22	34 - 19	16 - 22					255	272	32.0%	84.5%
	Awuzie, Chidobe	38 - 13	5 - 2	0 - 0	0 - 0	9 - 1	0 - 0	0 - 0	0 - 0	0 - 0	1	5 - 9	1					110	47		14.6%
	Benwikere, Bené	0 - 0	l .		0 - 8			l .			0 - 14							4	100		31.1%
	Brown, Anthony	50 - 11	l		69 - 17	l .			1		62 - 6		1					704	138	88.4%	
m	Frazier, Kavon	18 - 18	l .	22 23	1	l .			1		11 - 19		1					125	196		60.9%
	Heath, Jeff	56 - 17	l .	78 22	1				1		0 - 0							624	196	78.4%	
	Jones, Byron	56 - 14	l .		1				57 - 10		1		1					732	147		45.7%
	Lewis, Jourdan	0 - 0 9 - 1			l .	l .		l .			43 - 2 62 - 2							514	28	64.6%	8.7%
	Scandrick, Orlando Woods, Xavier	9 - 1		l .	16 20	l .		l .										613 359	42 185	77.0% 45.1%	
		0 - 10	1 "	1.0 14	1.0 20	1 ''	1.0 - 11	15 18	1 15	152 - 15	13 10	1 12	1.0 - 10	I		I	1	1 500	.55	70	30 /0
		9/11	9/18	9/25	10/2	10/9	10/16	10/30	11/6	11/13	11/20	11/24	12/1	12/11	12/18	12/26	1/1/17	Total 9	Snane	Pct. S	naps
	Specialists	NYG	@ Den	9/25 @ Ari	LAR	GB	@ SF	@ Was	1	@ Atl	PHI	LAC	1	@ NYG		SEA	@ Phi	S	- 1	S <sup>-</sup>	
	Total Plays	24	30	31	33	27	24	33	25	22	26	19	28					32	- 1		
EC	Bailey, Dan	11	7	9	9	11	4	0	0	0	0	2	13					6	- 1	20.5	
SPE	Jones, Chris	9	8	11	8	6	8	11	9	7	8	5	11					10	- 1	31.4	
တ	Ladouceur, L.P.	9	8	11	7	6	8	11	9	7	8	5	11					10	- 1	31.1	
	Nugent, Mike		I	I	I	I	I	16	9	4	7	0	I	1		I	I	3	0	11.2	170

# 2017 INDIVIDUAL PARTICIPATION

Ask-Sitched	Player	9/10 NYG	9/17 @ Den	9/25 @ Ari	10/1 LAR	10/8 GB	10/22 @ SF	10/29 @ Was	11/5 KC	11/12 @ Atl	11/19 PHI	11/23 LAC	11/30 WAS		12/31 @ Phi	2017 GP - GS - DNP - I
Auszier, Chrischede P CEB I I P I I I I I P P CEB I S 0 - 0 - 0 - 0 - 0 - 0 - 0 - 0 - 0 - 0							_							WINIG WOOK SEA	W FIII	
Balley, Dalley  P  P  P  P  P  P  P  P  P  P  P  P  P								- i								
Seasing Coo				•				i	i							
Self-Byrond							-	WR	P		•					
Belevinters   Belevinters																
Brown, Annhony P C8 C8 C8 C8 C8 C8 C8 C8 C8 C8 C8 C9 P 12 0 0 0 0 0 0 0 0 0 0 0 0 0 0 0 0 0 0		D		P		P										<u> </u>
Brown, Plann A PS R9 PS PS PS PS PS PS PS PS PS PS PS PS PS	Brown, Anthony	Р		СВ	CB	СВ	СВ	CB	СВ	СВ	СВ					
Stroom, Noah D P P P D P P S P P P P P P P P P P D O - 0 - 0 - 0 - 0 - 0 - 0 - 0 - 0 - 0 -		Α														
Subset   P	Brown, Noah	D	Р	Р	Р	D	Р	Р	- 1	Р	Р	Р	Р			9 - 0 - 0 - 3
Büller, Birche P P P P P P P P P P P P P P P P P P P	Bryant, Dez	WR	WR	WR	WR	WR	WR	WR	WR	WR	WR	WR	WR			12 - 12 - 0 - 0
Chenfon, Taco  P P P P P P P P P P P P P P P P P P	Butler, Brice	Р	Р	Р	Р	Р	Р	Р	Р	Р	Р	Р	Р			12 - 0 - 0 - 0
Collins, Laries   RT   RT   RT   RT   RT   RT   RT   R	Carroll, Nolan	CB	CB	- 1	- 1	D	Α	Α	Α	Α	Α	Α	Α			2 - 2 - 0 - 3
Collem, Manieke DF DT DT DT DT DT DT DT DT DT DT DT DT DT	Charlton, Taco	Р	Р	Р	Р	Р	Р	Р	Р	Р	Р	Р	Р			12 - 0 - 0 - 0
Copper, Conjuntamen D D D D LO LG LG LG LG LG LG LG LG LG LG S - 9 - 9 - 0 - 3 Conjunt. Journal Lysian P P P D D D D D D D D D D D D D D D D	Collins, La'el	RT	RT	RT	RT	RT	RT	RT	RT	RT	RT	RT	RT			12 - 12 - 0 - 0
Crawbord, Tyrone  P P P DE DE DE DE DE DE DE DE DE DE DE DE DE	Collins, Maliek	DT	DT	DT	DT	DT	DT	DT	DT	DT	DT	DT	DT			12 - 12 - 0 - 0
Durart_Listins	Cooper, Jonathan	D	D	D	LG	LG	LG	LG	LG	LG	LG	LG	LG			9 - 9 - 0 - 3
Elburd, Sadeedem PS PS PS PS PS PS PS PS PS PS PS PS PS	Crawford, Tyrone	Р	Р	DE	DE	DE	DE	DE	DE	DE	DE	DE	DE			12 - 10 - 0 - 0
Elinott. Elember   Res	Durant, Justin	Р	Р	Р	WLB	Р	- 1	1	D	D	MLB	MLB	- 1			7 - 3 - 0 - 5
Ellent, Jayrone P D D A A A A A A A A A A A A A A A A A	Edwards, Kadeem	PS	PS	PS	PS	PS	PS	PS	PS	PS	PS	PS	PS			0 - 0 - 0 - 0
Frazieric Kavon P P P P P P P P P P P P P P P P P P P	Elliott, Ezekiel	RB	RB	RB	RB	RB	RB	RB	RB	RES	RES	RES	RES			8 - 8 - 0 - 0
Frederick, Travis C C C C C C C C C C C C C C C C C C C	Elliott, Jayrone					Α										
Garbers, Ricko    R	Frazier, Kavon															
Green, Aaron   A   A   A   A   A   A   A   A   A	Frederick, Travis															
Green, Chaze  LG LG LG N P P P P P LT P N P TE  Hanna, James TE P P TE TE  P P TE TE  P P TE  10 - 4 - 2 - 0 - 14 - 0 - 14 - 0 - 14 - 0 - 0 - 14 - 14	Gathers, Rico															
Hannel, James   TE   P   TE   TE   P   P   TE   TE	Green, Aaron															<del> </del>
Heath_Jeff  SS SS SS SS SS SS SS SS SS SS SS SS SS	Green, Chaz															
Hitchens, Amhorny   I   J   MLB MLB MLB MLB MLB MLB MLB MLB MLB MLB								-								
Inving_David																
Jamvin, Ellake PS PS PS PS PS PS PS PS PS PS PS PS PS P	Hitchens, Anthony															
Johnson, TreVom  A  A  A  A  B  B  B  B  B  B  B  B  B																
Jones, Byron FS FS FS FS FS FS FS FS FS FS FS FS FS																
Jones, Chris																
Jones   Jone	•															
Jones, Jarron																
Ladouscuri, Louis-Philippe																
Lawrence, DeMarcus   DE   DE   DE   DE   DE   DE   DE   D																
Lee, Sean																
Lenoir Lanee																
Lewis, Jourdan	,															
Looney, Joe		P5														
Maporiga, Stansly		ı D														
March-Lillard, Justin	•															
Martin, Zack																
Mayowa, Benson   DE   DE   P   P   P   D   P   P   P   P   P   P																
McFadden, Darren  D  D  D  D  D  D  D  D  D  D  D  D  D																
Moore, Camontret										-						
Mooris, Kellen																
Morris, Alfred																
Neal, Lewis																
Nzeocha, Mark  PS PS PS PS PS A A A A A A A A A A A A																
Paea, Stephen         DT         DT         DT         DT         I         IR																
Prescott, Dak  QB  QB  QB  QB  QB  QB  QB  QB  QB  Q																
Price, Brian         P         N         N         N         D <t< td=""><td></td><td></td><td></td><td></td><td></td><td></td><td></td><td></td><td></td><td></td><td></td><td></td><td></td><td></td><td></td><td>1 · · · · · · · · · · · · · · · · · · ·</td></t<>																1 · · · · · · · · · · · · · · · · · · ·
Ross, Daniel         A         A         A         A         A         A         A         A         A         A         A         A         A         A         A         A         A         A         D         D         D         D         C         0         -         0         0         -         0         0         0 <t< td=""><td></td><td></td><td></td><td></td><td></td><td></td><td></td><td></td><td></td><td></td><td></td><td></td><td></td><td></td><td></td><td></td></t<>																
Rush, Cooper D D D D D D P N N N P N N S P N N S Candrick, Orlando CB I CB CB CB CB CB CB CB CB CB CB CB CB CB	Ross, Daniel															
Scandrick, Orlando   CB																
Showers, Jameill																
Skipper, Dan	Showers, Jameill															_
Smith, Jaylon         MLB         MLB         MLB         MLB         MLB         MLB         MLB         SLB         P																
Smith, Keith         P         P         P         P         FB         P         <																
Smith, Rod         P																
Smith, Tyron         LT		Р		Р			Р	Р		P	Р					
Swaim, Geoff         P <t< td=""><td></td><td></td><td></td><td></td><td></td><td></td><td></td><td></td><td></td><td></td><td></td><td></td><td></td><td></td><td></td><td></td></t<>																
Switzer, Ryan         P         <	Swaim, Geoff															
Tapper, Charles P P P D D IR IR IR IR IR IR IR IR IR 0 - 0 - 0 - 2 Theaker, Nate PS PS A A A A A A A A A A A A A A A A A				Р												
Theaker, Nate PS PS A A A A A A A A A A A A A A A A A	Tapper, Charles															
Thomas, Duke IR IR IR IR IR IR IR IR IR IR IR IR IR	Theaker, Nate															
White, Marquez         PS	Thomas, Duke												IR			0 - 0 - 0 - 0
Wilber, Kyle       P <t< td=""><td>Vellano, Joe</td><td>Α</td><td>Α</td><td>Α</td><td>Α</td><td>Α</td><td>Α</td><td>Α</td><td>Α</td><td>PS</td><td>PS</td><td>PS</td><td>PS</td><td></td><td></td><td></td></t<>	Vellano, Joe	Α	Α	Α	Α	Α	Α	Α	Α	PS	PS	PS	PS			
Williams, Terrance         WR	White, Marquez															
Williams, Trey         A         B         P         S         D         B         D         B																
Wilson, Damien         SLB         P         SLB         P         SLB         SLB         P         SLB         WB         WB         WB         P         12         -         7         -         0         0           Witten, Jason         TE         TE         TE         TE         TE         TE         TE         12         -         12         -         0         0																
Witten, Jason TE TE TE TE TE TE TE TE TE TE TE TE TE	Williams, Trey															
	Witten, Jason Woods, Xavier	IE P	IE P	IE P	IE P	IE P	IE P	IE P	IE P	IE P	SS	SS	IE S			12 - 12 - 0 - 0

## Position abbreviation indicates start

P - Played, N - Did Not Play, D - Deactivated, I - Deactivated/Injured, IR - Reserve/Injured, IRR - Reserve/Injured-Return, RET - Reserve/Retired, RE - Reserve/Exempt PUP - Reserve/Physically Unable to Perform, PS - Practice Squad, A - Not on Roster, RES - Reserve/Suspended, NFI - Reserve/Non-Football Injury/Illness, DNR - Reserve/Did Not Report

## GAME-BY-GAME STARTERS AND INACTIVES

0	F	F	F	N	s	E

Date	Opponent	WR	LT	LG	С	RG	RT	WR	QB	RB	TE	WR
9/10	NYG	Bryant	Smith	Green	Frederick	Martin	L. Collins	Williams	Prescott	E. Elliott	Witten	Hanna <sup>^</sup>
9/17	@ Den	Bryant	Smith	Green	Frederick	Martin	L. Collins	Williams	Prescott	E. Elliott	Witten	Beasley
9/25	@ Ari	Bryant	Smith	Green	Frederick	Martin	L. Collins	Williams	Prescott	E. Elliott	Witten	Hanna <sup>^</sup>
10/1	LAR	Bryant	Smith	Cooper	Frederick	Martin	L. Collins	Williams	Prescott	E. Elliott	Witten	Hanna <sup>^</sup>
10/8	GB	Bryant	Smith	Cooper	Frederick	Martin	L. Collins	Williams	Prescott	E. Elliott	Witten	K. Smith@
10/22	@ SF	Bryant	Smith	Cooper	Frederick	Martin	L. Collins	Williams	Prescott	E. Elliott	Witten	Beasley
10/29	@ Was	Bryant	Smith	Cooper	Frederick	Martin	L. Collins	Williams	Prescott	E. Elliott	Witten	Beasley
11/5	KC	Bryant	Smith	Cooper	Frederick	Martin	L. Collins	Williams	Prescott	E. Elliott	Witten	Hanna <sup>^</sup>
11/12	@ Atl	Bryant	Green	Cooper	Frederick	Martin	L. Collins	Williams	Prescott	Morris	Witten	Hanna <sup>^</sup>
11/19	PHI	Bryant	Bell	Coooper	Frederick	Martin	L. Collins	Williams	Prescott	R. Smith	Witten	Beasley
11/23	LAC	Bryant	Smith	Coooper	Frederick	Martin	L. Collins	Williams	Prescott	Morris	Witten	K. Smith@
11/30	WAS	Bryant	Smith	Cooper	Frederick	Martin	L. Collins	Williams	Prescott	Morris	Witten	Hanna <sup>^</sup>
12/10	@ NYG	-										
12/17	@ Oak											
40/04	054											

<sup>^</sup> opened in a two tight end set & opened with three tight ends \$ opened with three tackles \*opened in two-tight end set #opened with two running backs @opened with fullback

#### **DEFENSE**

Date	Opponent	DE	DT	DT	DE	SLB	MLB	WLB	СВ	СВ	SS	FS
9/10	NYG	Lawrence	M. Collins	Paea	Mayowa	Wilson	J. Smith	Lee	Carroll	Scandrick	Heath	B. Jones
9/17	@ Den	Lawrence	M. Collins	Paea	Mayowa	Awuzie*	J. Smith	Lee	Carroll	Brown	Heath	B. Jones
9/25	@ Ari	Lawrence	M. Collins	Paea	T. Crawford	Lewis*	J. Smith	Lee	Brown	Scandrick	Heath	B. Jones
10/1	LAR	Lawrence	M. Collins	Paea	T. Crawford	Wilson	J. Smith	Durant	Brown	Scandrick	Heath	B. Jones
10/8	GB	Lawrence	M. Collins	Irving	T. Crawford	Lewis*	J. Smith	Hitchens	Brown	Scandrick	Heath	B. Jones
10/22	@ SF	Lawrence	M. Collins	Irving	T. Crawford	Wilson	Hitchens	Lee	Brown	Scandrick	Heath	B. Jones
10/29	@ Was	Lawrence	M. Collins	Irving	T. Crawford	Wilson	Hitchens	Lee	Brown	Scandrick	Heath	B. Jones
11/5	KC	Lawrence	M. Collins	Irving	T. Crawford	Lewis*	Hitchens	Lee	Brown	Scandrick	Heath	B. Jones
11/12	@ Atl	Lawrence	M. Collins	Irving	T. Crawford	Wilson	Hitchens	Lee	Brown	Scandrick	Heath	B. Jones
11/19	PHI	Lawrence	M. Collins	Irving	T. Crawford	Hitchens	Durant	Wilson	Brown	Scandrick	Woods	B. Jones
11/23	LAC	Lawrence	M. Collins	Irving	T. Crawford	Hitchens	Durant	Wilson	Brown	Scandrick	Heath	B. Jones
11/30	WAS	Lawrence	M. Collins	Irving	T. Crawford	J. Smith	Hitchens	Woods\$	<u>Awuzie</u>	Scandrick	Heath	B. Jones
12/10	@ NYG											

### INACTIVES

Date	Opponent							
9/10	NYG	Rush	McFadden	Benwikere	Lewis - I	Hitchens - I	Cooper	N. Brown
9/17	@ Den	Rush	McFadden	Benwikere	Scandrick-I	Hitchens - I	Cooper	J. Elliott
9/25	@ Ari	Rush	McFadden	Carroll - I	Awuzie - I	Hitchens - I	Cooper	Tapper
10/1	LAR	Rush	McFadden	Carroll - I	Awuzie - I	Hitchens - I	Lee - I	Tapper
10/8	GB	Rush	McFadden	Carroll - I	Frazier	Paea - I	Lee - I	N. Brown
10/22	@ SF	K. Moore	McFadden	Durant - I	Awuzie - I	D. Moore	Bell	Mayowa
10/29	@ Was	Bailey - I	McFadden	Durant - I	Awuzie - I	March-Lillard	Bell	<u>Jarwin</u>
11/5	KC	Bailey - I	McFadden	Durant	Awuzie - I	N. Brown - I	Bell	<u>Jarwin</u>
11/12	@ Atl	Bailey - I	T. Smith - I	Durant	Awuzie	March-Lillard	Swaim - I	Ross
11/19	PHI	Bailey - I	T. Smith - I	McFadden	Lee - I	Heath - I	<u>Jarwin</u>	Ross
11/23	LAC	Nugent	McFadden	Benwikere	Lee - I	March-Lillard	<u>Jarwin</u>	Ross
11/30	WAS	T. Williams	Durant - I	Benwikere	Lee - I	D. Jones	<u>Jarwin</u>	Ross
12/10	@ NYG							
12/17	@ Oak							

12/24 SEA 12/31 @ Phi

12/17

12/24

12/24

SEA 12/31 @ Phi

@ Oak

SEA 12/31 @ Phi

> Rookies Underlined I - Inactive due to injury

<sup>^</sup> opened with three cornerbacks & opened with five linebackers \$ opened with three safeties \* opened in a nickel package % opened with six defensive backs

## **BIG PLAYS - RECEIVING**

						20-PI	US YARI	PASSI	ING PLAY	<u>′S</u>					
<u>Date</u> 9/10	<u>Opp.</u> NYG	Otr 1 2 3 4	Passer Prescott Prescott Prescott Prescott	Receiver Butler Williams Bryant E. Elliott	Yds 30 23 35 30	Down- <u>Distance</u> 2-7 NYG 33 3-6 Dal 25 2-8 Dal 20 2-7 Dal 34	Drive Result FG Punt Punt Punt	<u>Date</u> 9/10	<u>Opp.</u> NYG	<u>Qtr</u> 3 4	Passer Manning Manning	OPPONENT  Receiver  Lewis  Engram	<u>Yds</u> 22 31	<b>Down-</b> <u>Distance</u> 3-11 NYG 24 1-10 NYG 10	Drive Result FG INT
9/17	@ Den	4	Prescott	Witten	28	2-13 Den 26	TD	9/17	@ Den	1 1	Siemian Siemian	D. Thomas E. Sanders	27 25	3-4 Den 28 2-10 Dal 45	TD TD
9/25	@ Ari	3 <b>4</b> 4	Prescott Prescott Prescott	Williams <b>Butler</b> Butler	22 <b>37</b> 53	2-10 Dal 25 <b>2-8 Ari 37</b> 1-10 Dal 25	Punt <b>TD</b> TD	9/25	@ Ari	1 1 1 3 4 4 4	Palmer Palmer Palmer Palmer Palmer Palmer Palmer Palmer	Gresham Ellington Ja. Brown Fitzgerald Fitzgerald Fitzgerald Golden	20 20 <b>25</b> <b>37</b> 24 24 21	1-10 Ari 18 2-7 Dal 44 3-11 Da 25 1-10 Ari 46 3-18 Ari 33 1-5 Ari 18 2-17 Dal 31	TD TD TD TD FG Downs Downs
10/1	LAR	1 2 <b>4</b>	Prescott Prescott Prescott	Bryant E. Elliott <b>Hanna</b>	36 31 <b>28</b>	1-10 Dal 20 3-3 LA 47 <b>1-10 LA 28</b>	FG TD TD	10/1	LAR	1 3 4	Goff Goff Goff	Higbee <b>Gurley</b> Kupp	29 <b>53</b> 24	1-10 LA 27 <b>1-10 LA 47</b> 2-14 Dal 34	FG TD FG
10/8	GB	1 4	Prescott Prescott	Butler Multiple	49 28	3-13 Dal 22 2-10 Dal 25	TD Game	10/8	GB	1	Rodgers Rodgers	Kendricks Bennett	24 33	2-4 Dal 36 2-3 GB 32	TD FG
10/22	@ SF	1 2 <b>3</b>	Prescott Prescott Prescott	Beasley Bryant E. Elliott	24 27 <b>72</b>	1-10 Dal 25 2-7 SF 48 <b>1-10 Dal 20</b>	Punt TD <b>TD</b>	10/22	@ SF	1	Beathard	Goodwin	48	1-10 SF 10	Punt
10/29	@ Was	1	Prescott	Williams	25	2-2 Was 38	TD	10/29	@ Was	1 2 2 3	Cousins Cousins Cousins	Crowder Crowder Thompson Grant	41 26 26 25	2-7 Dal 45 2-4 Was 33 2-13 Dal 44 3-7 Was 24	TD BFG BFG Fumble
11/5	KC	1 2 2	Prescott Prescott Prescott	Williams Bryant Williams	27 21 56	2-15 KC 33 3-15 Dal 13 1-10 Dal 34	TD TD TD	11/5	KC	2 2 <b>2</b>	Smith Smith Smith	Kelce Thomas Hill	22 22 <b>56</b>	1-10 KC 36 1-10 KC 18 <b>2-4 KC 43</b>	TD Punt <b>TD</b>
11/12	@ Atl	<b>2</b> 4	Prescott Prescott	<b>Butler</b> Witten	<b>30</b> 21	<b>3-10 Dal 31</b> 2-12 Dal 15	Punt Downs	11/12	@ Atl	3	Ryan Ryan	Gabriel J. Jones	34 24	3-5 Atl 33 1-10 Atl 42	TD TD
11/19	PHI							11/19	PHI	1 1 3	Wentz Wentz Wentz	Barner Jeffery Celek	22 22 28	1-10 Dal 26 2-4 Phi 29 3-1 Phi 34	TD Punt TD
11/23	LAC	4	Prescott	Williams	38	2-3 Dal 32	INT	11/23	LAC	1 1 1 2 3 3 3 4	Rivers Rivers Rivers Rivers Rivers Rivers Rivers Rivers	Benjamin Allen Henry Henry Ekeler T. Williams T. Williams Allen	46 32 27 22 38 31 27 42	3-10 LAC 30 2-14 LAC 15 1-10 LAC 47 3-4 Dal 29 3-2 LAC 42 3-11 LAC 29 1-10 LAC 27 3-6 Dal 42	MFG Downs Downs FG TD TD TD
11/30	WAS	3	Prescott	Bryant	24	3-6 Was 42	TD	11/30	WAS	2 <b>2</b> 3	Cousins Cousins Cousins	Crowder <b>Grant</b> Grant	33 <b>20</b> 24	3-6 Was 40 <b>3-3 Dal 20</b> 3-16 Was 24	TD <b>TD</b> Punt
12/10	@ NYG							12/10	@ NYG						
12/17	@ Oak							12/17	@ Oak						
12/24	SEA							12/24	SEA						
12/31	@ Phi							12/31	@ Phi						
			Total	24	]			l			Total	40			

bold indicates play resulted in a touchdown

## **BIG PLAYS - RUSHING**

				DALLAS		10-PL	.US YARI	RUSHI	NG PLAY	'S		OPPONENT			
<u>Date</u> 9/10	<u>Opp.</u> NYG	<u>Qtr</u> 2 2	Rusher E. Elliott Prescott	<u> </u>	<u>Yds</u> 10 17	Down- Distance 1-10 Dal 35 1-10 Dal 49	Drive Result TD FG	<u>Date</u> 9/10	<u>Opp.</u> NYG	<u>Qtr</u> 2	Rusher Darkwa	<u>9.7.6</u>	<u>Yds</u> 12	Down- <u>Distance</u> 1-10 NYG 9	<b>Drive Result</b> Punt
9/17	@ Den	4	Prescott		11	3-14 Den 18	Downs	9/17	@ Den	1 2 <b>3</b>	Anderson Charles Anderson		28 14 <b>23</b>	2-10 Den 33 2-4 Dal 45 <b>2-10 Dal 23</b>	MFG TD <b>TD</b>
9/25	@ Ari	2 2 3	E. Elliott Prescott E. Elliott		30 10 20	3-1 Dal 15 1-10 Ari 10 1-10 Ari 35	Punt TD TD	9/25	@ Ari		NONE				
10/1	LAR	1 1 2 3 3 4	E. Elliott E. Elliott Morris E. Elliott Prescott Prescott		15 10 70 16 12 12	2-1 LA 35 2-8 LA 23 1-10 Dal 25 2-10 Dal 14 2-8 Dal 27 3-10 Dal 40	FG TD TD Punt Punt Downs	10/1	LAR	1 3 3 3 4 4 4	Gurley Austin Austin Gurley Gurley Gurley Gurley Austin		11 14 14 17 16 12 11	1-10 LA 16 2-21 LA 10 2-5 LA 39 1-10 Dal 47 1-10 LA 10 2-8 Dal 43 1-10 Dal 31 2-16 Dal 26	FG Punt FG FG TD FG FG FG
10/8	GB	2 4 4 <b>4</b>	Prescott E. Elliott E. Elliott Prescott		21 25 11 <b>11</b>	3-5 Dal 48 1-10 Dal 25 1-10 50 <b>3-2 GB 11</b>	TD FG FG TD	10/8	GB	1 3 3 4 4	A. Jones A. Jones A. Jones A. Jones A. Jones A. Jones A. Rodgers		13 13 22 10 15 18	2-3 GB 32 1-10 Dal 16 1-10 GB 17 4-1 GB 48 2-10 Dal 47 3-8 Dal 30	TD FG TD TD TD TD
10/22	@ SF	1 1 2 3 3 4 4 4	E. Elliott E. Elliott Prescott E. Elliott Morris E. Elliott E. Elliott Rush R. Smith		14 25 13 13 14 14 10 15	1-10 SF 20 1-10 SF 25 2-10 Dal 14 1-10 Dal 32 2-15 Dal 34 1-10 SF 45 2-6 SF 25 3-3 Dal 26 1-10 Dal 41	TD TD Half TD TD TD Downs Downs	10/22	@ SF	1 1 2 2 4	Hyde Beathard Hyde Hyde Hyde		12 16 12 16 14	1-10 SF 23 3-1 Dal 42 2-10 SF 40 1-10 Dal 23 2-12 SF 23	FG FG Fumble Fumble TD
10/29	@ Was	1 3 3 4	E. Elliott E. Elliott E. Elliott Prescott		13 12 14 10	1-10 Was 13 2-10 Was 45 1-10 Was 46 3-1 Dal 46	TD FG FG FG	10/29	@ Was	2	Thompson Kelley		16 10	2-5 Dal 42 1-10 Was 25	BFG Game
11/5	KC	1 2 3 3 4	E. Elliott Prescott E. Elliott Prescott Morris		10 <b>10</b> 11 13 11	3-1 Dal 34 <b>3-10 KC 10</b> 2-3 Dal 42 2-10 KC 29 2-10 Dal 41	Punt TD TD TD TD TD	11/5	KC	1	Hill Hunt		12 19	2-10 KC 43 1-10 KC 49	FG TD
11/12	@ Atl	1 2 2 3 3 3	Prescott Prescott Prescott Morris Morris Morris		11 12 10 14 20 11	1-10 Atl 11 2-10 Dal 25 2-8 Dal 39 1-10 Dal 30 1-10 Dal 44 1-10 Atl 23	TD Fumble Fumble MFG MFG MFG	11/12	@ Atl	2 2 3 3 4 4	Coleman Gabriel Coleman Coleman Coleman Ward		19 15 17 18 13	2-10 Atl 35 1-10 Atl 20 1-10 Atl 25 1-10 Dal 33 2-6 Atl 47 2-2 Dal 32	TD Half TD TD FG FG
11/19	PHI	1 1 3 3	Morris Prescott Morris Morris		22 11 12 20	2-10 Dal 26 2-6 Phi 23 1-10 Dal 29 1-10 Dal 41	FG FG Punt Punt	11/19	PHI	<b>3</b> 3 4 4	Clement Ajayi Blount Clement		<b>11</b> 71 30 17	2-2 Dal 11 2-6 Phi 41 1-10 Phi 48 2-12 Phi 8	TD TD TD Punt
11/23	LAC		NONE					11/23	LAC	3	Gordon		11	1-10 LAC 41	TD
11/30	WAS	1 4 4 4	Prescott Morris Morris R. Smith		11	3-5 Dal 46 1-10 Dal 40 1-10 Was 45 1-10 Was 11		11/30	WAS	1	Perine		15	2-9 Was 34	Punt
12/10	@ NYG							12/10	@ NYG						
12/17	@ Oak							12/17	@ Oak						
12/24	SEA							12/24	SEA						
12/31	@ Phi		Total	48				12/31	@ Phi		Total	39	]		

bold indicates play resulted in a touchdown

## BIG PLAYS - RETURNS

30-PLUS YARD KICK RETURNS/10-PLUS YARD PUNT RETURNS/10-PLUS BLOC	KED KICK RETURNS
DALLAS	OPPONENT

				DALLAS								OFFUNENT			
<u>Date</u> 9/10		<u>Qtr</u>	KO/Punt NONE	Returner	Yds	Drive <u>Start</u>	Drive <u>Result</u>	<u>Date</u> 9/10	<u>Opp.</u> NYG	Qtr	KO/Punt NONE	Returner	<u>Yds</u>	Drive <u>Start</u>	Drive <u>Result</u>
9/17	@ Den	4	Punt	Switzer	19	Den 37	INT	9/17	@ Den	2	Punt	McKenzie	20	Den 49	TD
9/25	@ Ari	2	Punt	Switzer	21	Ari 33	TD	9/25	@ Ari		NONE				
10/1	LAR		NONE					10/1	LAR	2	КО	Cooper	66	Dal 35	FG
10/8	GB		NONE					10/8	GB		NONE				
10/2	2 @ SF		NONE					10/22	@ SF	1	Punt	Taylor	10	SF 24	Fumble
10/2	9 @ Was	2 4	Blocked FG Punt	Scandrick Switzer	86 11	Was 4 Dal 37	TD FG	10/29	@ Was		NONE				
11/5	KC		NONE					11/5	KC	3	KO	Thomas	30	KC 38	TD
11/1	2 @ Atl		KO Punt	Switzer Switzer	33 11	Dal 31 Dal 37	Punt Punt	11/12	@ Atl		NONE				
11/1	9 PHI	1 4	KO KO	Switzer Switzer	61 32	Phi 37 Dal 34	FG INT	11/19	PHI		NONE				
11/2	3 LAC	2	KO KO	Switzer Switzer	33 32	Dal 33 Dal 34	Punt Punt	11/23	LAC		NONE				
11/3	0 WAS	2	Punt	Switzer	83		TD	11/30	WAS		NONE				
12/1	0 @ NYG							12/10	@ NYG						
12/1	7 @ Oak							12/17	@ Oak						
12/2	4 SEA							12/24	SEA						
12/3	1 @ Phi							12/31	@ Phi						
					1								7		
			Total	11	J			I			Total	4	J		

							BI	G PLAY	S - RE	TURNS						
						LUS YAF	D INTERC	EPTION (	OR 10-P	LUS YARI	) FL	IMBLE RETU				
				DAI	<u>LAS</u>		Drive	Drive	I				<u>OPPONENT</u>		Drive	Drive
<u>Date</u> 9/10	<u>Opp.</u> NYG	Qtr	NONE	Re	eturner eturner	<u>Yds</u>	Start	Result	<u>Date</u> 9/10	<u>Opp.</u> NYG	Qtr	INT/FUM NONE	<u>Returner</u>	<u>Yds</u>	<u>Start</u>	Result
9/17	@ Den	3	INT	J.	Lewis	25	Den 39	TD	9/17	@ Den	3 <b>4</b>	INT INT	C. Harris A. Talib	23 <b>103</b>	Dal 23	TD <b>TD</b>
9/25	@ Ari		NONE						9/25	@ Ari		NONE				
10/1	LAR		NONE						10/1	LAR		NONE				
10/8	GB		NONE						10/8	GB	4	INT	D. Randall	21		TD
10/22	@ SF		NONE						10/22	@ SF		NONE				
10/29	@ Was	4	INT	В.	Jones	21		TD	10/29	@ Was		NONE				
11/5	KC		NONE						11/5	KC		NONE				
11/12	@ Atl		NONE						11/12	@ Atl		NONE				
11/19	PHI		NONE						11/19	PHI	4	FUM	N. Bradham	37		TD
11/23	LAC		NONE						11/23	LAC	4	INT	D. King	90		TD
11/30	WAS		NONE						11/30	WAS		NONE				
12/10	@ NYG								12/10	@ NYG						
12/17	@ Oak								12/17	@ Oak						
12/24	SEA								12/24	SEA						
12/31	@ Phi								12/31	@ Phi						
			Total		2	1						Total	5			

## SCORING PLAYS

					SCOR	ING PLAY					
			Clock	DALLAS Scoring Play	Score	I	<u> </u>		Clock	OPPONENT Scoring Play	Saara
<u>Date</u> 9/10	<u>Opp.</u> NYG	Qtr 1 2 2 2 2 4	Time 6:25		3-0 6-0 13-0 16-0 19-3	<u>Date</u> 9/10	<u>Opp.</u> NYG	<u>Qtr</u> 3	Time	( <u>Plays-Net Yards, Time</u> ) Rosas 25 FG (16-68, 9:44)	Score <u>Dal - Opp</u> 16-3
9/17	@ Den	2 2 4	12:39 0:02 14:24	Bryant 3 pass from Prescott (Bailey kick) (2-3, 0:46) Bailey 56 FG (8-37, 1:36) Witten 28 pass from Prescott (Bailey kick) (6-39, 2:35)	7-7 10-21 17-35	9/17	@ Den	1 2 2 3 3 4	5:54 1:38 7:56	E. Sanders 10 pass from Siemian (McManus kick) (8-78, 3:45) C. Anderson 16 pass from Siemian (McManus kick) (14-81, 6:4 E. Sanders 6 pass from Siemian (McManus kick) (8-51, 2:42) Green 2 pass from Siemian (McManus kick) (15-75, 7:04) Anderson 23 run (McManus kick) (2-23, 0:14) Talib 103 interception return (McManus kick)	0-7 5 7-14 7-21 10-28 10-35 17-42
9/25	@ Ari	2 3 4 4	1:11 8:31 11:52 4:57	Prescott 10 run (Bailey kick) (3-33, 1:10) Bryant 15 pass from Prescott (Bailey kick) (4-46, 1:58) Butler 37 pass from Prescott (Bailey kick) (5-50, 2:53) Elliott 8 run (Bailey kick) (4-75, 1:38)	7-7 14-7 21-14 28-17	9/25	@ Ari	1 3 4		Ja. Brown 25 pass from Palmer (Dawson kick) (8-82, 5:01) Fitzgerald 15 pass from Palmer (Dawson kick) (3-54, 1:32) Dawson 37 FG (5-50, 2:53)	0-7 14-14 21-17
10/1	LAR	1 2 2 2 4	14:05 10:53 1:51	Bailey 34 FG (7-64, 3:30) E. Elliott 10 pass from Prescott (Bailey kick) (15-81, 8:02) E. Elliott 1 run (Bailey kick) (4-75, 1:46) Butler 10 pass from Prescott (Bailey kick) (9-75, 4:42) Hanna 28 pass from Prescott (pass failed) (5-75, 2:30)	3-0 10-3 17-6 24-13 30-32	10/1	LAR	1 2 2 2 3 3 4 4 4	12:39 6:33 0:00 7:26 2:59 11:56 9:41	Zuerlein 49 FG (9-53, 4:23) Zuerlein 44 FG (5-9, 1:26) Kupp 7 pass from Goff (Zuerlein kick) (5-18, 1:56) Zuerlein 44 FG (8-49, 1:51) Zuerlein 30 FG (8-54, 3:15) Gurley 53 pass from Goff (Zuerlein kick) (4-90, 1:59) Zuerlein 28 FG (11-78, 4:26) Zuerlein 28 FG (14-78, 4:26) Zuerlein 33 FG (12-68, 5:16)	3-3 10-6 17-13 24-16 24-19 24-26 24-29 24-32 30-35
10/8	GB	1 2 2 4 4	8:24 13:37 6:10 11:45 1:13	Beasley 5 pass from Prescott (Bailey kick) (11-75, 5:24) Bryant 10 pass from Prescott (Bailey kick) (10-57, 5:56)	7-0 14-6 21-6 24-22 31-28	10/8	GB	1 2 3 4 4 4	0:54 11:09 14:54 9:56	D. Adams 10 pass from Rodgers (Missed PAT) (8-75, 4:23) A. Jones 7 run (Missed PAT) (13-75, 5:16) Crosby 22 FG (9-71, 3:51) Nelson 10 pass from Rodgers (Crosby kick) (14-88, 7:43) Randall 21 interception return (pass failed) D. Adams 12 pass from Rodgers (Crosby kick) (9-75, 1:02)	7-6 21-12 21-15 21-22 24-28 31-35
10/22	@ SF	1 1 2 3 3 4	7:56 10:26 10:58 0:43	E. Elliott 1 run (Bailey kick) (3-20, 1:18) E. Elliott 25 run (Bailey kick) (7-74, 3:28) Witten 18 pass from Prescott (pass failed) E. Elliott 72 pass from Prescott (Heath kick) (1-72, 0:14) Prescott 2 run (Missed PAT) (13-80, 7:44) Bryant 2 pass from Prescott (Heath kick) (8-29, 4:11)	7-0 14-0 20-3 27-3 33-3 40-3	10/22	@ SF	1 4		Gould 42 FG (9-53, 3:28) Beathard 4 run (Gould kick) (12-75, 4:35)	14-3 40-10
10/29	@ Was	1 2 3 3 4 4		E. Elliott 13 run (Nugent kick) (5-75, 2:41) E. Elliott 1 run (Nugent kick) (2-2, 0:39) Nugent 36 FG (9-27, 3:44) Nugent 48 FG (4-4, 2:08) Nugent 27 FG (10-48, 4:01) Nugent 37 FG (9-44, 4:53) B. Jones 21 interception return (Nugent kick)	7-3 14-13 17-13 20-13 23-13 26-13 33-19	10/29	@ Was	1 1 2 4	6:36 10:04	Rose 38 FG (4-9, 1:39) Kelley 1 run (Rose kick) (7-75, 3:56) Rose 42 FG (7-38, 2:53) Doctson 1 pass from Cousins (Missed PAT)	0-3 7-10 7-13 26-19
11/5	KC	1 2 3 4	2:36 0:13 3:29 8:58	Beasley 6 pass from Prescott (Nugent kick) (7-61, 3:58) Prescott 10 run (Nugent kick) (7-82, 1:31) E. Elliott 2 run (Nugent kick) (12-75, 5:37) Beasley 7 pass from Prescott (Nugent kick) (13-87, 6:46)	7-0 14-3 21-17 28-17	11/5	KC	2 2 3	0:00	Butker 38 FG (9-44, 5:08) Hill 56 pass from Smith (Butker kick) (2-63, 0:13) Kelce 2 pass from Smith (Butker kick) (9-62, 5:54)	7-3 14-10 17-14
11/12	@ Atl	1	6:19	Prescott 11 run (Nugent kick) (4-21, 1:30)	7-0	11/12	@ Atl	1 2 3 4 4	1:31 8:26 13:48	Bryant 50 FG (11-45, 6:19) Coleman 1 run (Bryant kick) (9-80, 3:25 Hardy 3 pass from Ryan (Bryant kick) (11-75, 6:34) Hooper 1 pass from Ryan (Bryant kick) (7-72, 3:41) Bryant 29 FG (8-46, 3:55)	7-3 7-10 7-17 7-24 7-27
11/19	PHI	1 1 2	3:16	Nugent 48 FG (4-7, 1:38) Nugent 27 FG (11-65, 5:47) Nugent 47 FG (15-59, 7:19)	3-0 6-7 9-7	11/19	PHI	1 3 3 4 4	10:56 5:40 12:02	Barner 4 run (Elliott kick) (8-75, 4:19) Clement 11 run (Wentz-Clement) T. Smith 11 pass from Wentz (Wentz-Jeffery) Jeffrey 17 pass from Wentz (pass failed) Bradham 37 fumble return (Wentz-Burton)	3-7 9-15 9-23 9-29 9-37
11/23	LAC	4	12:48	R. Smith 2 run (pass failed)	6-16	11/23	LAC	2 2 3 4 4	8:59 1:46 9:58	Novak 22 FG (14-66, 6:59) Henry 3 pass from Rivers (Missed PAT) (10-77, 6:01) T. Williams 27 pass from Rivers (Kaser kick) (8-92, 3:59) Allen 42 pass from Rivers (Missed PAT) (6-75, 2:50) King 90 interception return (Missed PAT)	0-3 0-9 0-16 6-22 6-28
11/30	WAS	2 2 2 4 4 4	5:29 3:46 14:53 4:55	Witten 8 pass from Prescott (Bailey kick) (11-59, 6:09) Bailey 24 FG (7-13, 4:14) Switzer 83 punt return (Bailey kick) Bryant 13 pass from Prescott (Bailey kick) (11-84, 5:28) Morris 1 run (Bailey kick) (10-75, 6:33) R. Smith 1 run (Bailey kick) (4-11, 1:39)	7-0 10-0 17-0 24-7 31-14 38-14	11/30	WAS	2		Grant 20 pass from Cousins (Rose kick) (9-75, 2:47) Doctson 14 pass from Cousins (Rose kick) (9-87, 3:25)	17-7 24-14
12/10	@ NYG					12/10	@ NYG				
12/17	@ Oak					12/17	@ Oak				
12/24	SEA					12/24	SEA				
12/31	@ Phi					12/31	@ Phi				

			TAKEAWAYS			
<u>Date</u> 9/10	<u>Opp</u> NYG	<u>W/L</u> W	Takeaway A. Brown intercepted an E. Manning pass at Dal 49	QTR 4	Org. Line of Scrimmage NYG 41	Result FG
9/17	@ Den	L	M. Collins recovered a T. Siemian fumble at Den 9 returned to Den 3 J. Lewis intercepted a T. Siemian pass at Dal 36 returned to Den 39	2 3	Den 25 Den 42	TD TD
9/25	@ Ari	W	NONE			
10/1	LAR	L	NONE			
10/8	GB	L	T. Frederick recovered a N. Perry fumble at GB 49 returned GB 38	4	Dal 25	Game
10/22	@ SF	W	X. Woods recovered a T. Taylor fumble at SF 26 returned to SF 20 D. Lawrence recovered a C. Beathard fumble at Dal 19 T. Crawford recovered a C. Beathard fumble at SF 29	1 2 3	Dal 30 Dal 5 SF 42	TD Half TD
10/29	@ Was	W	D. Lawrence recovered a K. Cousins fumble at Was 45 returned to Was 45 B. Benwikere recovered a C. Thompson fumble at Was 26 B. Jones intercepted a K. Cousins pass at Was 21 returned for TD	3 3 4	50 Dal 35 Was 16	FG FG TD
11/5	KC	W	J. Heath intercepted an A. Smith pass at Dal 36 returned to Dal 39	4	Dal 43	Punt
11/12	@ Atl	L	X. Woods intercepted a M. Ryan pass at Atl 28 returned to Atl 21	1	Atl 13	TD
11/19	PHI	L	NONE			
11/23	LAC	W	J. Heath intercepted a K. Cousins pass at Dal 2 returned to Dal 16 L.P. Ladouceur recovered a J. Crowder fumble at Was 43 M. Collins recovered a K. Cousins fumble at Was 19 A. Brown intercepted a K. Cousins pass at Was 38 returned to Was 22	1 1 2 4	Dal 16 Dal 25 Was 24 Was 25	Punt Punt FG TD
11/30	WAS					
12/10	@ NYG					
12/17	@ Oak					
12/24	SEA					
12/31	@ Phi					

			TURNOVERS	_		
<u>Date</u> 9/10	<u>Opp</u> NYG	W/L W	Takeaway NONE	QTR	Org. Line of Scrimmage	Result
9/17	@ Den	L	D. Prescott pass intercepted by C. Harris at Dal 46 returned to Dal 23 D. Prescott pass intercepted by A. Talib at Den -3 returned for TD	3 4	Dal 35 Den 6	TD TD
9/25	@ Ari	W	NONE			
10/1	LAR	L	R. Switzer fumble recovered by T. Hill at Dal 18 D. Prescott pass intercepted by M. Barron at Dal 33 returned to Dal 29	2 4	LA 37 Dal 22	TD FG
10/8	GB	L	D. Prescott pass intercepted by D. Randall at Dal 21 returned for TD J. Witten fumble recovered by N. Perry at GB 47 T. Frederick fumble recovered by Q. Rollins at GB 42	4 4 4	Dal 15 Dal 25 Dal 25	TD Game Game
10/22	@ SF	W	NONE			
10/29	@ Was	W	E. Elliott fumble recovered by J. Norman at Dal 29	1	Dal 25	FG
11/5	KC	W	NONE			
11/12	@ Atl	L	D. Prescott fumble recovered by A. Clayborn at Atl 44 D. Prescott fumble recovered by T. McKinley at Dal 27	2 4	Atl 39 Dal 35	Half Downs
11/19	PHI	L	D. Prescott pass intercepted by R. McLeod at Dal 28 returned to Dal 15 D. Prescott pass intercepted by R. Darby at Phi 49 returned to Dal 46 D. Prescott fumble recovered by N. Bradham returned for TD D. Prescott pass intercepted by M. Jenkins at Phi -5	1 2 4 4	Dal 20 Dal 18 Dal 45 Phi 11	MFG Punt TD Punt
11/23	LAC	L	D. Prescott pass intercepted by D. King at LAC 10 returned for TD D. Prescott pass intercepted by C. Hayward at LAC 43	4 4	LAC 13 Dal 39	TD Game
11/30	WAS	W	NONE			
12/10	@ NYG					
12/17	@ Oak					
12/24	SEA					
12/31	@ Phi					

## **FUMBLES**

## Regular Season

<u>Player</u>	Fumbles -Lost
Prescott	4 - 3
Frederick	2 - 1
E. Elliott	1 - 1
Switzer	1 - 1
Witten	1 - 1
Total	9 - 7
Opponent	17 - 9

## **PLUS/MINUS TURNOVER RATIO**

#### Regular Season

Totals	16 Takeaways	16 Turnovers	E
Second Half	9 Takeaways	11 Turnovers	-2
Overtime	0 Takeaways	0 Turnovers	Е
Fourth Quarter	5 Takeaways	10 Turnovers	-5
Third Quarter	4 Takeaways	1 Turnover	3
Second Quarter First Half	3 Takeaways 7 Takeaways	3 Turnovers 5 Turnovers	E 2
First Quarter	4 Takeaways	2 Turnovers	2

## TAKE-AWAY BREAKDOWN

			F	Regulai	r Seas	on					
		TAKE-AWAYS			POINTS OFF TAKE-AWAYS						
							Tot.	Tot.	Scoring	Pts./	
	INTs	Fumbles	Total		TDs	FGs	Scores	Pts	Pct.	Take-away	
Cowboys	7	9	16		7	4	11	61	68.8%	3.8	
Opponents	9	7	16		6	2	8	48	50.0%	3.0	

## FIRST DOWNS EARNED

Total First Downs (First downs on third and fourth downs)

Regular	Season
ncoivina	

<u>Player</u>	Rushing	Receiving	<u>Passing</u>	<u>Total</u>
Prescott	23 (11)		122 (43)	145 (54)
E. Elliott	45 (12)	4 (3)		49 (15)
Bryant		37 (14)		37 (14)
Williams	1 (1)	25 (7)		26 (8)
Witten		21 (6)		21 (6)
Morris	19			19
Beasley		17 (6)		17 (6)
R. Smith	10 (6)	3 (2)		13 (8)
Butler		8 (3)		8 (3)
Swaim		2 (1)		2 (1)
N. Brown		2		2
Hanna		1		1
Rush	1 (1)			1 (1)
K. Smith		1 (1)		1 (1)
Switzer		1 (1)		1 (1)
	99 (31)	122 (43)	122 (43)	343

Note - One awarded to the passer and receiver on a pass completion

#### THIRD DOWN EFFICIENCY

						DALLAS						
Date	Орр	3rd & 1	3rd & 2	3rd & 3	3rd &4	3rd & 5	3rd & 6	3rd & 7	3rd & 8	3rd & 9	3rd & 10+	Total
9/10	NYG	2/2	0 / 1	1 / 3	2/2	0 / 0	2 / 2	0 / 0	0 / 1	0/0	1 / 4	8 / 15
9/17	@ Den	1 / 1	0 / 0	0 / 1	1/3	0/0	1 / 4	0 / 0	0 / 0	0 / 1	0 / 4	3 / 14
9/25	@ Ari	1 / 1	0 / 0	1 / 1	0/0	0 / 1	0 / 1	0 / 0	0/0	0/0	0 / 5	2/9
10/1	LAR	1/1	0 / 0	1 / 1	1 / 1	0 / 1	0 / 1	3 / 5	0/0	0 / 1	1 / 3	7 / 14
10/8	GB	1/2	1 / 2	1 / 1	1 / 1	1 / 2	1 / 1	0 / 0	0 / 1	0/0	1 / 2	7 / 12
10/22	@ SF	2/2	2/2	1 / 1	1 / 1	1 / 2	0 / 0	0 / 1	0/0	0 / 1	0 / 1	7 / 11
10/29	@ Was	2/2	0 / 0	1 / 2	1 / 1	0 / 2	1/3	0 / 1	0/0	0/0	0/3	5 / 14
11/5	KC	2/3	1 / 1	1 / 2	1 / 1	0/0	0 / 0	0 / 2	0/0	0/0	2/3	7 / 12
11/12	@ Atl	0/0	1 / 1	0/0	0 / 0	1 / 1	0 / 1	1 / 1	0 / 1	0 / 1	2 / 5	5 / 11
11/19	PHI	0 /:0	1 / 2	0 / 1	1 / 2	1 / 2	0 / 1	0 / 1	0 / 1	0/0	0 / 4	3 / 14
11/23	LAC	3 /:3	1 / 1	0/0	0/0	0/0	1 / 1	1 / 1	0/0	0/3	0 / 2	6 / 11
11/30	WAS	2/2	0 / 2	1 / 1	0/0	2/2	1 / 2	0 / 2	1 / 1	0 / 1	0 / 1	7 / 14
12/10	@ NYG											
12/17	@ Oak											
12/24	SEA											
12/31	@ Phi											
	Totals	17 / 19 89.5%	7 / 12 58.3%	8 / 14 57.1%	9 / 12 75.0%	6 / 13 46.2%	7 / 17 41.2%	5 / 14 35.7%	1 / 5 20.0%	0 / 8 0.0%	7 / 37 18.9%	67 / 151 44.4%

3rd & 1-3 3rd & 4-6 3rd & 7-10+ 32 / 45 71.1% 22 / 42 13 / 64 52.4% 20.3%

					o	PPONENT						
Date	Орр	3rd & 1	3rd & 2	3rd & 3	3rd &4	3rd & 5	3rd & 6	3rd & 7	3rd & 8	3rd & 9	3rd & 10+	Total
9/10	NYG	2/2	0 / 1	1 / 1	0 / 2	0 / 1	0 / 0	0 / 0	0/0	0/0	1 / 5	4 / 12
9/17	@ Den	0/0	2/3	1 / 2	2/2	1 / 3	1 / 1	0/0	0/0	1 / 2	1 / 2	9 / 15
9/25	@ Ari	2/4	0 / 0	0/0	0/0	2 / 4	0 / 0	0 / 2	0 / 1	1 / 1	3 / 6	8 / 18
10/1	LAR	1/1	0 / 0	0/0	0 / 1	1 / 1	1 / 2	0 / 2	1 / 1	0 / 1	1 / 4	5 / 13
10/8	GB	0 / 1	0 / 0	0/0	0 / 1	1 / 1	0 / 1	0 / 0	1 / 1	1 / 1	0 / 1	3 / 7
10/22	@ SF	3/3	0 / 0	0 / 1	0/0	2/3	0 / 0	0/0	0 / 1	0 / 1	1 / 4	6 / 13
10/29	@ Was	0/0	0 / 0	1 / 1	0/0	1 / 1	1 / 3	1 / 3	0/0	0 / 1	0 / 4	4 / 13
11/5	KC	1 / 1	2/2	0/0	1 / 2	0 / 1	0 / 0	0/3	0/0	0/0	0 / 2	4 / 11
11/12	@ Atl	0/0	1 / 1	2/2	0 / 0	1 / 1	2 / 3	0 / 1	1 / 2	0 / 0	0/3	7 / 13
11/19	PHI	2/2	1 / 1	0 / 1	0/0	0 / 2	1 / 1	0 / 0	0 / 2	1 / 1	0 / 4	5 / 14
11/23	LAC	0/0	2/2	1 / 3	2/2	1 / 2	1 / 1	0 / 0	0/0	0 / 1	2/3	9 / 14
11/30	WAS	1 / 1	0 / 1	2/2	0 / 1	1 / 2	1 / 1	0 / 2	0 / 1	0/0	1 / 3	6 / 14
12/10	@ NYG											
12/17	@ Oak											
12/24	SEA											
12/31	@ Phi											
	Totals	12 / 15 80.0%	8 / 11 72.7%	8 / 13 61.5%	5 / 11 45.5%	11 / 22 50.0%	8 / 13 61.5%	1 / 13 7.7%	3 / 9 33.3%	4 / 9 44.4%	10 / 41 24.4%	70 / 157 44.6%

3rd & 1-3 3rd & 4-6 3rd & 7-10+ 24 / 46 18 / 72 28 / 39 71.8% 52.2% 25.0%

FOURTH DOWN EFFICIENCY

#### DALLAS OPPONENT 4th & 1 | 4th & 2 | 4th & 3 | 4th & 4 | 4th & 5+ | **Date** 9/10 **Opp** NYG Total 4th & 1 | 4th & 2 | 4th & 3 | 4th & 4 | 4th & 5+ Total 0/0 0 / 0 0 / 0 0 / 0 0 / 0 0 / 0 0 / 0 0 / 0 0 / 0 0 / 0 1 / 1 0 / 1 0 / 0 9/17 @ Den 1/1 0/0 0 / 1 1 / 2 2 / 5 0/0 0/0 0 / 0 0/0 0 / 0 0/0 0/0 0/0 0 / 0 0 / 0 0 / 0 0 / 0 0 / 1 0/0 0 / 0 0 / 1 9/25 0/0 @ Ari 1 / 1 0/0 0 / 1 1/2 0/0 0/0 0/0 10/1 10/8 LAR GB 0/0 0/0 0/0 0/0 0 / 0 3/3 0 / 0 0 / 0 0/0 0 / 0 3 / 3 1 / 0 / 0 0 / 0 0 / 0 0/0 1/ 1 10/22 @ SF 0 / 1 0/0 0/0 0/0 0/0 0 / 1 0 / 1 0/0 0/0 0 / 1 0/0 0 / 2 10/29 @ Was 0/0 0/0 0/0 0 / 0 1 / 1 0/0 0/0 0 / 0 0/0 11/5 0/0 0/0 0/0 0/0 0/0 0/0 0 / 0 0/0 0/0 0/0 0 / 1 11/12 @ Atl 0/0 0 / 0 0 / 0 0/0 0 / 1 0 / 1 0 / 0 0 / 0 0 / 0 0 / 0 0 / 1 0 / 1 11/19 PHI 0/0 0 / 0 0/0 0/0 0 / 1 0 / 1 0/0 0/0 0 / 0 0/0 1 / 1 1 / 1 11/23 LAC 0 / 0 0 / 0 0/0 0 / 0 0 / 0 0/0 0 / 0 0 / 0 0 / 0 0 / 0 0 / 1 0 / 1 0/0 0 / 1 0/0 0/0 0 / 0 0/0 0 / 1 0/0 0/0 11/30 WAS 0/0 0 / 1 0 / 1 @ NYG 12/10 @ Oak 12/17 12/24 SEA

7 / 15 0.0% | 0.0% | 50.0% | 0.0% | 46.7% | 50.0% | 0.0% | 0.0% |

42.9% 36.4%

0 / 1

12/31

@ Phi

6/6

### TIME SPENT

		Time	Pct	Time	Pct	Time	Pct	Tot
	Opponent	Tied	Tied	Lead	Lead	Behind	Behind	Time
9/10	N.Y. GIANTS	8:35	14.3	51:25	85.7	0:00	0.0	60:00
9/17	@ Denver	12:20	20.6	0:00	0.0	47:40	79.4	60:00
9/25	@ Arizona	20:56	34.9	17:10	28.6	21:54	36.5	60:00
10/1	L.A. RAMS	11:32	19.2	30:29	50.8	17:59	30.0	60:00
10/8	GREEN BAY	6:36	11.0	41:21	68.9	12:03	20.1	60:00
10/22	@ San Francisco	2:18	3.8	57:42	96.2	0:00	0.0	60:00
10/29	@ Washington	1:47	3.0	36:16	60.4	21:57	36.6	60:00
11/5	KANSAS CITY	12:24	20.7	41:59	70.0	5:37	9.4	60:00
11/12	@ Atlanta	8:41	14.5	19:48	33.0	31:31	52.5	60:00
11/19	PHILADELPHIA	1:38	2.7	9:18	15.5	49:04	81.8	60:00
11/23	L.A. CHARGERS	28:04	46.8	0:00	0.0	31:56	53.2	60:00
11/30	WASHINGTON	20:17	33.8	39:43	66.2	0:00	0.0	60:00
12/10	@ N.Y. Giants							
12/17	@ Oakland							
12/24	SEATTLE							
12/31	@ Philadelphia							
	Total Average	135:08	18.8	345:11	47.9	239:41	33.3	720:00
	Average/Game	11:	15	28:	45	19	:58	120:00
			Pos	stseason				

## QUARTERBACK DRIVE CHART

	Tot. Drives	TD	FG	Miss FG	Blk FG	Punt	Blk Punt	Downs	Fum	Int	Safety	Game/ Half	Tot Pts.	Score Pct	Pts/ Poss
D. Prescott	124	33	15	2	0	49	0	5	5	9	0	6	243	38.7	2.2
C. Rush	3	0	0	0	0	1	0	1	0	0	0	1	0	0.0	0.0
Cowboys Tot.	127	33	15	2	0	50	0	6	5	9	0	7	243	37.8	2.2
Opp. Totals	127	30	17	4	1	44	0	5	6	7	0	13	231	37.0	2.1

cf c frr

Italics include 2-pt conversion

### DRIVE RESULTS

							CO	WBOYS									
	Tot.	I	I	Miss	Block	I	Block			I	I	Game/	Tot	Score	Pts/	Avg. Drive	First Drive
Opponent	Drives	TD	FG	FG	FG	Punt	Punt	Downs	Fum	INT	Safety	Half	Pts.	Pct.	Poss.	Start	Result
N.Y. GIANTS	9	1	4	0	0	4	0	0	0	0	0	0	19	55.6	2.1	29	Punt
@ Denver	13	2	1	0	0	5	0	2	0	2	0	1	17	23.1	1.3	38	Punt
@ Arizona	12	4	0	0	0	7	0	0	0	0	0	1	28	33.3	2.3	29	Punt
L.A. RAMS	10	4	1	0	0	3	0	1	0	1	0	0	30	50.0	3.0	22	FG
GREEN BAY	9	4	1	0	0	1	0	0	1	1	0	1	31	55.6	3.4	26	TD
@ San Francisco	12	6	0	0	0	3	0	1	0	0	0	2	40	50.0	3.3	34	Punt
@ Washington	11	2	4	1	0	3	0	0	1	0	0	0	26	54.5	2.4	39	Fumble
KANSAS CITY	9	4	0	0	0	5	0	0	0	0	0	0	28	44.4	3.1	27	Punt
@ Atlanta	10	1	0	1	0	4	0	1	2	0	0	1	7	10.0	0.7	33	Punt
PHILADELPHIA	13	0	3	0	0	5	0	0	1	3	0	1	9	23.1	0.7	29	FG
L.A. CHARGERS	8	1	0	0	0	5	0	0	0	2	0	0	6	12.5	0.8	23	Punt
WASHINGTON	11	4	1	0	0	5	0	1	0	0	0	0	31	45.5	2.8	36	Punt
@ N.Y. Giants																	
@ Oakland																	
SEATTLE																	
@ Philadelphia																	
TOTALS	127	33	15	2	0	50	0	6	5	9	0	7	272	37.8	2.1	Dal 30.9	

0	Tot.	ТД	FG	Miss FG	Block FG		Block	ONENT	<b>.</b>	INT	0-6-6-	Game/	Tot	Score	Pts/	Avg. Drive	1
Opponent	Drives		FG			Punt		Downs	Fum	INI	Safety	_	Pts.	Pct.	Poss.	Start	Result
N.Y. GIANTS	10	0	1	0	0	6	0	0	0	1	0	2	3	10.0	0.3	16	Punt
@ Denver	12	5	0	1	0	3	0	0	1	1	0	1	35	41.7	2.9	27	TD
@ Arizona	12	2	1	1	0	6	0	1	0	0	0	1	17	25.0	1.4	22	TD
L.A. RAMS	12	2	7	0	0	2	0	0	0	0	0	1	35	75.0	2.9	35	FG
GREEN BAY	7	4	1	0	0	2	0	0	0	0	0	0	29	71.4	4.1	22	TD
@ San Francisco	10	1	1	0	0	4	0	2	2	0	0	0	10	20.0	1.0	23	Punt
@ Washington	13	2	2	0	1	3	0	0	2	1	0	2	20	30.8	1.5	30	FG
KANSAS CITY	10	2	1	0	0	5	0	0	0	1	0	1	17	30.0	1.7	23	Punt
@ Atlanta	10	3	2	0	0	2	0	1	0	1	0	1	27	50.0	2.7	30	INT
PHILADELPHIA	12	4	0	1	0	6	0	0	0	0	0	1	29	33.3	2.4	27	TD
L.A. CHARGERS	8	3	1	1	0	0	0	1	0	0	0	2	22	50.0	2.8	21	Miss FG
WASHINGTON	11	2	0	0	0	5	0	0	1	2	0	1	14	18.2	1.3	25	Punt
@ N.Y. Giants																	
@ Oakland																	
SEATTLE																	
@ Philadelphia																	
TOTALS	127	30	17	4	1	44	0	5	6	7	0	13	258	37.0	2.0	Opp 25.5	

## OPENING DRIVES

				DALLA	S COWBO	YS						OPPO	NENTS			
		FIRST	HALF			SECON	ID HALF			FIRST	HALF			SECO	ND HAL	F
Opponent	Plays	Yards	Time	Result	Plays	Yards	Time	Result	Plays	Yards	Time	Result	Plays	Yards	Time	Result
N.Y. GIANTS	8	33	3:53	Punt	5	40	3:38	Punt	3	-1	1:44	Punt	16	68	9:44	FG
@ Denver	3	9	1:50	Punt	2	10	1:28	INT	8	78	3:45	TD	15	75	7:04	TD
@ Arizona	3	3	1:54	Punt	5	26	2:45	Punt	8	82	5:01	TD	3	4	1:46	Punt
L.A. RAMS	7	64	3:30	FG	5	15	2:09	Punt	9	53	4:23	FG	3	3	1:50	Punt
GREEN BAY	12	72	6:36	TD	6	20	3:32	Punt	8	75	4:23	TD	9	71	3:51	FG
@ San Francisco	3	5	1:00	Punt	1	72	0:14	TD	3	1	1:18	Punt	9	47	3:48	Downs
@ Washington	1	4	0:08	Fumble	9	27	3:44	FG	4	9	1:39	FG	6	24	2:37	Fumble
KANSAS CITY	6	28	3:16	Punt	12	75	5:37	TD	3	1	1:39	Punt	9	62	5:54	TD
@ Atlanta	9	33	5:51	Punt	10	50	5:57	Miss FG	3	3	1:20	INT	11	75	6:34	TD
PHILADELPHIA	4	7	1:38	FG	5	32	:48	Punt	8	75	4:19	TD	8	75	4:04	TD
L.A. CHARGERS	3	9	2:02	Punt	7	22	3:14	Punt	8	70	4:00	Miss FG	10	77	6:01	TD
WASHINGTON	3	4	1:36	Punt	5	18	1:56	Punt	5	24	3:14	Punt	6	21	2:59	Punt
@ N.Y. Giants																
@ Oakland																
SEATTLE																
@ Philadelphia																

SCORI		DDI	\/E		
SCURII	VU	ואט	V C	LEN	и СПП

																			D/	ALL/	AS																				
	<	IO Ya	rds		10-	19 Y	ards	1 :	20-2	9 Ya	rds	30	-39	Yard	s	40	-49 Y	ard)	s	50	-59 Y	ards/		60-	69 Y	ards	70	)-79 °	<b>Yards</b>		80-8	9 Ya	ırds	9	0+ Y	'ards			TOT	AL	
Opponent	TD	FG	Т	ot	TD	FG	To	t T	D	FG	Tot	TD	F	G '	Tot	TD	FG	•	Tot	TD	FG	T C	ot '	TD	FG	Tot	TD	F	3 To	t T	D	FG	Tot	TD	F	G T	ot	TD	FG	3 1	Γot
N.Y. GIANTS	0	- 0	- 1	0	0 -	0	- 0	0	) -	0 -	- 0	0	- 1	-	1	0	- 1	-	1	0	- 2	- 2	2	1 -	0	- 1	0	- 0	- 0		) -	0	- 0	0	- (	) - (	0	1	- 4	-	5
@ Denver	1	- 0	-	1	0 -	0	- 0	10	) -	0 -	- 0	1	- 1	- 1	2	0	- 0	-	0	0	- 0	- (	) l	0 -	0	- 0	0	- 0	- 0	1 0	) -	0	- 0	0	- 0	) - (	0	2	- 1	-	3
@ Arizona	0	- 0	- 1	0	0 -	0	- 0	0	) -	0 -	- 0	1	- 0	) -	1	1	- 0	-	1	1	- 0	- '	1	0 -	0	0	1	- 0	- 1	(	) -	0	- 0	0	- (	) - (	0	4	- 0	-	4
L.A. RAMS	0	- 0	- (	0	0 -	. 0	- 0	0	) -	0 -	- 0	0	- 0	) -	0	0	- 0	-	0	0	- 0	- (		0 -	- 1	- 1	3	- C	- 3	1	١ -	0	- 1	0	- (	) - (	0	4	- 1	-	5
GREEN BAY	0	- 0	- 1	0	0 -	0	- 0	(	) -	0 -	- 0	0	- 0	) -	0	0	- 0	-	0	1	- 1	- 2	2	0 -	0	- 0	3	- 0	- 3	1	) -	0	- 0	0	- (	) -	0	4	- 1	-	5
@ San Francisco	0	- 0	- 1	0	0 -	0	- 0	2	- 2	0 -	- 2	0	- 0	) -	0	0	- 0	-	0	0	- 0	- (	)	2 -	0	- 2	0	- 0	- 0	1 2	2 -	0	- 2	0	- (	) - (	0	6	- 0	-	6
@ Washington	1	- 1	- :	2	0 -	0	- 0	0	) -	1 -	- 1	0	- 0	) -	0	0	- 2	-	2	0	- 0	- (	)	0 -	0	- 0	1	- 0	- 1	(	) -	0	- 0	0	- (	) - (	0	2	- 4	-	6
KANSAS CITY	0	- 0	- 1	0	0 -	0	- 0	0	) -	0 -	- 0	0	- 0	) -	0	0	- 0	-	0	0	- 0	- (	)	1 -	0	- 1	1	- 0	- 1	1 2	2 -	0	- 2	0	- (	) - (	0	4	- 0	-	4
@ Atlanta	0	- 0	- 1	0	0 -	. 0	- 0	1	-	0 -	- 1	0	- 0	) -	0	0	- 0	-	0	0	- 0	- (	)	0 -	0	- 0	0	- 0	- 0	1	) -	0	- 0	0	- (	) - (	0	1	- 0	-	1
PHILADELPHIA	0	- 1	-	1	0 -	0	- 0	0	) -	0 -	- 0	0	- 0	) -	0	0	- 0	-	0	0	- 0	- (	)	0 -	- 1	- 1	0	- 1	- 1	(	) -	0	- 0	0	- (	) - (	0	0	- 3	-	3
L.A. CHARGERS	0	- 0	- 1	0	0 -	0	- 0	10	) -	0 -	- 0	0	- 0	) -	0	0	- 0	-	0	0	- 0	- (	) l	0 -	0	- 0	0	- 0	- 0	1 1	1 -	0	- 1	0	- 0	) - (	0	1	- 0	-	1
WASHINGTON	0	- 0	- 1	0	1 -	- 1	- 2	0	) -	0 -	- 0	0	- 0	) -	0	0	- 0	-	0	1	- 0		1	0 -	0	- 0	1	- 0	- 1	-	1 -	0	- 1	0	- (	) - (	0	4	- 1	-	5
@ N.Y. Giants																														Т							П				
@ Oakland																																									
SEATTLE																																									
@ Philadelphia																																									
TOTALS	2	- 2		4	1 -	. 1	- 2	3	3 -	1 -	- 4	2	- 2	- 2	4	1	- 3	-	4	3	- 3	- (	6	4 -	- 2	- 6	10	- 1	- 1	1 7	7 -	0	- 7	0	- (	) - (	0	33	- 15	5 - 6	18

#### OPPONENTS

	<10	) Yar	ds	1	0-19	Yar	ds	20	-29 Y	ards	30	)-39 Y	ards		40-4	9 Ya			)-59		is	60	69 Y	ards	70	)-79 Y	ards	80	-89 Y	ards	90	+ Yaı	rds	1	тот	AL
Opponent	TD	FG	Tot	TD	F	G	Tot	TD	FG	Tot	TD	FG	To	t T	D	FG	Tot	TD	F	3	Tot	TD	FG	Tot	TD	FG	Tot	TD	FG	Tot	TD	FG	Tot	TD	FG	Tot
N.Y. GIANTS	0 -	0	- 0	0	- (	) -	0	0	- 0	- 0	0	- 0	- 0	) (	) -	0 -	- 0	0	- (	) -	0	0	- 1	- 1	0	- 0	- 0	0	- 0	- 0	0	- 0	- 0	0	- 1	- 1
@ Denver	0 -	0	- 0	0	- (	) -	0	1	- 0	- 1	0	- 0	- 0	) (	) -	0	- 0	1	- (	- (	1	0	- 0	- 0	2	- 0	- 2	1	- 0	- 1	0	- 0	- 0	5	- 0	- 5
@ Arizona	0 -	0	- 0	0	- (	) -	0	0	- 0	- 0	0	- 0	- 0	) (	) -	0	- 0	1	- 1	-	2	0	- 0	- 0	0	- 0	- 0	1	- 0	- 1	0	- 0	- 0	2	- 1	- 3
L.A. RAMS	0 -	2	- 2	1	- (	) -	1	0	- 0	- 0	0	- 0	- 0	) (	) -	1 -	- 1	0	- 2	· -	2	0	- 1	- 1	0	- 1	- 1	0	- 0	- 0	1 -	- 0	- 1	2	- 7	- 9
GREEN BAY	0 -	0	- 0	0	- (	) -	0	0	- 0	- 0	0	- 0	- 0	) (	) -	0	- 0	0	- (	) -	0	0	- 0	- 0	3	- 1	- 4	1	- 0	- 1	0	- 0	- 0	4	- 1	- 5
@ San Francisco	0 -	0	- 0	0	- (	) -	0	0	- 0	- 0	0	- 0	- 0	)   (	) -	0	- 0	0	- 1	-	1	0	- 0	- 0	1	- 0	- 1	0	- 0	- 0	0	- 0	- 0	1	- 1	- 2
@ Washington	0 -	1	- 1	0	- (	) -	0	0	- 0	- 0	0	- 1	- 1	1	) -	0	- 0	0	- 0	) -	0	0	- 0	- 0	2	- 0	- 2	0	- 0	- 0	0	- 0	- 0	2	- 2	- 4
KANSAS CITY	0 -	0	- 0	0	- (	) -	0	0	- 0	- 0	0	- 0	- 0	) (	) -	1 -	- 1	0	- (	۱ -	0	2	- 0	- 2	0	- 0	- 0	0	- 0	- 0	0	- 0	- 0	2	- 1	- 3
@ Atlanta	0 -	0	- 0	0	- (	) -	0	0	- 0	- 0	0	- 0	- 0	)   (	) -	2	- 2	0	- (	- (	0	0	- 0	- 0	2	- 0	- 2	1	- 0	- 1	0	- 0	- 0	3	- 2	- 5
PHILADELPHIA	0 -	0	- 0	0	- (	) -	0	0	- 0	- 0	0	- 0	- 0	)   (	) -	0	- 0	0	- (	- (	0	0	- 0	- 0	2	- 0	- 2	1	- 0	- 1	1	- 0	- 1	4	- 0	- 4
L.A. CHARGERS	0 -	0	- 0	0	- (	) -	0	0	- 0	- 0	0	- 0	- 0	)   (	) -	0	- 0	0	- (	- (	0	0	- 1	1	2	- 0	- 2	0	- 0	- 0	1 -	- 0	- 1	3	- 1	- 4
WASHINGTON	0 -	0	- 0	0	- (	) -	0	0	- 0	- 0	0	- 0	- 0	) (	) -	0	- 0	0	- 0	- (	0	0	- 0	- 0	1	- 0	- 1	1	- 0	- 1	0	- 0	- 0	2	- 0	- 2
@ N.Y. Giants																																				
@ Oakland																																				
SEATTLE																																				
@ Philadelphia																																				
TOTALS	0 -	3	- 3	1	- (	· -	1	1	- 0	- 1	0	- 1	- 1		) -	4	- 4	2	- 4	-	6	2	- 3	- 5	15	- 2	- 17	6	- 0	- 6	3	- 0	- 3	30	- 17	- 47

## WEEK-BY-WEEK NFL RANKINGS

			OFF	ENSE					DEF	ENSE		
		NFC Rank			NFL Rank			NFC Rank			NFL Rank	
	Total	Rush	Pass	Total	Rush	Pass	Total	Rush	Pass	Total	Rush	Pass
N.Y. GIANTS	2	1t	9	4	6t	10	4	1	6	7	1	14
@ Denver	8	9	7	14	19	10	7	10	7	14	18	12t
@ Arizona	12	12	12	19	22	18	5	9	9	10	13	18
L.A. RAMS	10	7	12	12	14	15	10	11	10	18	16	20
GREEN BAY	7	3	9	9	8	13	10	12	8	21	22	16
@ San Francisco	4	1	9	6	2	13	8	12	7	17	21	14
@ Washington	6	1	11	8	2	17	6	9	8	13	15	15
KANSAS CITY	6	1	11	8	2	17	7	6	8	14	12	15
@ Atlanta	7	1	13	11	2	20	9	7	8	15	12	14
PHILADELPHIA	9	3	15	14	4	26	8	13	7	15	22	13
L.A. CHARGERS	10	3	15	16	4	27	11	10	11	22	17	21
WASHINGTON	10t	3	15	18t	4	29	11	6	12	21	12	21
@ N.Y. Giants												
@ Oakland												
SEATTLE												
@ Philadelphia												

## INSIDE 20 EFFICIENCY

							cowi	BOYS								
					Miss		Blk/Miss	;							Score	Pts/
Opponent	Pos	TD	PAT	2-Pt.	PAT	FG	MFG	INT	Fum	Dwns	Half	Game	Pts	TD%	Pct.	Poss
N.Y. GIANTS	4	1	1	0	0	3	0	0	0	0	0	0	16	25.0	100.0	4.0
@ Denver	3	1	1	0	0	0	0	1	0	1	0	0	7	33.3	33.3	2.3
@ Arizona	3	3	3	0	0	0	0	0	0	0	0	0	21	100.0	100.0	7.0
L.A. Rams	4	3	3	0	0	1	0	0	0	0	0	0	24	75.0	100.0	6.0
GREEN BAY	4	4	4	0	0	0	0	0	0	0	0	0	28	100.0	100.0	7.0
@ San Francisco	6	4	2	0	1	0	0	0	0	1	0	1	26	66.7	66.7	4.3
@ Washington	5	2	2	0	0	3	0	0	0	0	0	0	23	40.0	100.0	4.6
KANSAS CITY	4	4	4	0	0	0	0	0	0	0	0	0	28	100.0	100.0	7.0
@ Atlanta	2	1	1	0	0	0	1	0	0	0	0	0	7	50.0	50.0	3.5
PHILADELPHIA	2	0	0	0	0	1	0	1	0	0	0	0	3	0.0	50.0	1.5
L.A. CHARGERS	2	1	0	0	0	0	0	1	0	0	0	0	6	50.0	50.0	3.0
WASHINGTON	5	4	4	0	0	1	0	0	0	0	0	0	31	80.0	100.0	6.2
@ N.Y. Giants																
@ Oakland																
SEATTLE																
@ Philadelphia																
TOTALS	44	28	25	0	1	9	1	3	0	2	0	1	220	63.6	84.1	5.0

							OPPO	NENT								
					Miss		Blk/Miss	;							Score	Pts/
Opponent	Pos	TD	PAT	2-Pt.	PAT	FG	FG	INT	Fum	Dwns	Half	Game	Pts	TD%	Pct.	Poss
N.Y. GIANTS	1	0	0	0	0	1	0	0	0	0	0	0	3	0.0	100.0	3.0
@ Denver	4	4	4	0	0	0	0	0	0	0	0	0	28	100.0	100.0	7.0
@ Arizona	4	2	2	0	0	0	1	0	0	1	0	0	14	50.0	50.0	3.5
L.A. Rams	4	1	1	0	0	3	0	0	0	0	0	0	16	25.0	100.0	4.0
GREEN BAY	5	4	2	0	2	1	0	0	0	0	0	0	29	80.0	100.0	5.8
@ San Francisco	2	1	1	0	0	0	0	0	1	0	0	0	7	50.0	50.0	3.5
@ Washington	3	2	1	0	1	0	1	0	0	0	0	0	13	66.7	66.7	4.3
KANSAS CITY	2	1	1	0	0	1	0	0	0	0	0	0	10	50.0	100.0	5.0
@ Atlanta	4	3	3	0	0	1	0	0	0	0	0	0	24	75.0	100.0	6.0
PHILADELPHIA	5	4	1	2	0	0	1	0	0	0	0	0	29	80.0	80.0	5.8
L.A. CHARGERS	5	1	0	0	1	1	1	0	0	1	0	1	9	20.0	40.0	1.8
WASHINGTON	2	1	1	0	0	0	0	1	0	0	0	0	7	50.0	50.0	3.5
@ N.Y. Giants																
@ Oakland																
SEATTLE																
@ Philadelphia																
TOTALS	41	24	17	2	4	8	4	1	1	2	0	1	189	58.5	78.0	4.6

						(	SOAL-	TO-G	)							
							cowi	BOYS								
					Miss										Score	Pts
Opponent	Pos	TD	PAT	2-Pt.	PAT	FG	MFG	INT	Fum	Dwns	Half	Game	Pts	TD%	Pct.	Pos
N.Y. GIANTS	1	0	0	0	0	1	0	0	0	0	0	0	3	0.0	100.0	3.0
@ Denver	2	1	1	0	0	0	0	1	0	0	0	0	7	50.0	50.0	3.5
@ Arizona	2	2	2	0	0	0	0	0	0	0	0	0	14	100.0	100.0	7.0
L.A. Rams	1	1	1	0	0	0	0	0	0	0	0	0	7	100.0	100.0	7.0
GREEN BAY	3	3	3	0	0	0	0	0	0	0	0	0	21	100.0	100.0	7.0
@ San Francisco	3	3	2	0	1	0	0	0	0	0	0	0	20	100.0	100.0	6.7
@ Washington	1	1	1	0	0	0	0	0	0	0	0	0	7	100.0	100.0	7.0
KANSAS CITY	4	4	4	0	0	0	0	0	0	0	0	0	28	100.0	100.0	7.0
@ Atlanta	0	0	0	0	0	0	0	0	0	0	0	0	0	0.0	0.0	0.0
PHILADELPHIA	0	0	0	0	0	0	0	0	0	0	0	0	0	0.0	0.0	0.0
L.A. CHARGERS	1	1	0	0	0	0	0	0	0	0	0	0	6	100.0	100.0	6.0
WASHINGTON	3	2	2	0	0	1	0	0	0	0	0	0	17	66.7	100.0	5.7
@ N.Y. Giants																
@ Oakland																
SEATTLE																
@ Philadelphia																
TOTALS	21	18	16	0	1	2	0	0	0	0	0	0	130	85.7	95.2	6.2

							OPPO	NENT								
					Miss										Score	Pts/
Opponent	Pos	TD	PAT	2-Pt.	PAT	FG	MFG	INT	Fum	Dwns	Half	Game	Pts	TD%	Pct.	Poss
N.Y. GIANTS	1	0	0	0	0	1	0	0	0	0	0	0	3	0.0	100.0	3.0
@ Denver	3	3	3	0	0	0	0	0	0	0	0	0	21	100.0	100.0	7.0
@ Arizona	1	0	0	0	0	0	0	0	0	1	0	0	0	0.0	0.0	0.0
L.A. Rams	2	1	1	0	0	1	0	0	0	0	0	0	10	50.0	100.0	5.0
GREEN BAY	3	2	1	0	1	1	0	0	0	0	0	0	16	66.7	100.0	5.3
@ San Francisco	2	1	1	0	0	0	0	0	1	0	0	0	7	50.0	50.0	3.5
@ Washington	2	2	1	0	1	0	0	0	0	0	0	0	13	100.0	100.0	6.5
KANSAS CITY	1	1	1	0	0	0	0	0	0	0	0	0	7	100.0	100.0	7.0
@ Atlanta	3	3	3	0	0	0	0	0	0	0	0	0	21	100.0	100.0	7.0
PHILADELPHIA	0	0	0	0	0	0	0	0	0	0	0	0	0	0.0	0.0	0.0
L.A. CHARGERS	3	1	0	0	1	1	0	0	0	0	0	1	9	33.3	66.7	3.0
WASHINGTON	0	0	0	0	0	0	0	0	0	0	0	0	0	0.0	0.0	0.0
@ N.Y. Giants																
@ Oakland																ĺ
SEATTLE																ĺ
@ Philadelphia																ĺ
TOTALS	21	14	11	0	3	4	0	0	1	1	0	1	107	66.7	85.7	5.1

## QUARTER BY QUARTER ANALYSIS

<u>DALLAS</u> <u>OPPONENT</u>

																-						
										1st	Quarte	er										
					1st		3rd Do	own		Pena	alties					1st		3rd Do	wn		Pena	Ities
	Pts	Yds	Rush	Pass	Dwns	Md	Att	Pct	TOP	No.	Yds	Pts	Yds	Rush	Pass	Dwns	Md	Att	Pct	TOP	No.	Yds
NYG	3	136	40	96	8	4	6	66.7%	12:14	0	0	0	4	3	1	0	0	2	0.0%	2:46	0	0
@ Den	0	51	12	39	2	1	4	25.0%	7:16	1	5	7	141	49	92	7	1	2	50.0%	7:44	0	0
@ Ari	0	3	0	3	0	0	1	0.0%	1:54	2	12	7	140	5	135	8	3	4	75.0%	13:06	0	0
LAR	3	127	45	82	7	1	3	33.3%	10:37	0	0	3	53	14	39	3	1	2	50.0%	4:23	1	5
GB	7	122	24	98	8	2	3	66.7%	10:37	0	0	6	75	23	52	4	0	0	0.0%	4:23	1	3
@ SF	14	125	76	49	8	0	2	0.0%	8:28	0	0	3	89	38	51	4	1	4	25.0%	6:32	1	17
@ Was	7	134	48	86	8	1	2	50.0%	9:25	3	30	10	69	8	61	4	1	2	50.0%	5:35	1	5
KC	7	99	23	76	5	1	3	33.3%	8:42	1	10	0	38	18	20	2	0	2	0.0%	6:18	1	5
@ Atl	7	49	19	30	5	1	2	50.0%	7:21	0	0	3	48	-3	51	3	2	4	50.0%	7:39	1	5
PHI	6	77	44	33	4	0	2	0.0%	7:52	2	10	7	101	30	71	7	0	2	0.0%	7:08	3	30
LAC	0	33	26	7	2	2	4	50.0%	7:14	1	13	0	148	3	145	6	1	2	50.0%	7:46	2	10
WAS	0	26	29	-3	1	1	5	20.0%	7:22	1	15	0	50	21	29	3	0	3	0.0%	7:38	2	0
@ NYG																						
@ Oak																						
SEA																						
@ Phi																						
Totals	54	982	386	596	58	14	37	37.8	8:15	11	95	46	956	209	747	51	10	29	34.5	6:45	13	80

										2nd	d Quart	er										
	1				1st		3rd Do	own	1	Pen	alties					1st		3rd Do	wn		Pena	ilties
	Pts	Yds	Rush	Pass	Dwns	Md	Att	Pct	TOP	No.	Yds	Pts	Yds	Rush	Pass	Dwns	Md	Att	Pct	TOP	No.	Yds
NYG	13	129	47	82	8	1	3	33.3%	8:19	2	20	0	45	20	25	2	0	3	0.0%	6:41	3	36
@ Den	10	46	0	46	3	0	2	0.0%	4:08	2	25	14	105	47	58	10	3	5	60.0%	10:52	0	0
@ Ari	7	54	41	13	5	1	3	33.3%	7:47	2	10	0	12	15	-3	2	1	4	25.0%	7:13	5	40
LAR	21	160	88	72	7	4	4	100.0%	7:23	2	10	13	78	34	44	7	2	4	50.0%	7:37	1	3
GB	14	101	37	64	8	2	3	66.7%	8:13	2	25	6	44	12	32	6	2	3	66.7%	6:47	1	5
@ SF	6	109	38	71	6	1	2	50.0%	6:43	2	16	0	69	30	39	6	2	3	66.7%	8:17	1	5
@ Was	7	32	17	15	1	0	3	0.0%	5:26	3	27	3	103	24	79	5	0	3	0.0%	9:34	1	2
KC	7	113	26	87	5	3	5	60.0%	6:56	2	30	10	150	2	148	5	0	3	0.0%	8:04	3	15
@ Atl	0	77	24	53	4	2	4	50.0%	7:25	5	54	7	76	44	32	8	2	3	66.7%	7:35	1	5
PHI	3	49	25	24	4	3	7	42.9%	10:37	0	0	0	14	5	9	0	0	4	0.0%	4:23	1	5
LAC	0	51	23	28	3	0	2	0.0%	6:13	2	14	3	80	6	74	4	2	5	40.0%	8:47	1	5
WAS	17	77	39	38	6	2	4	50.0%	9:30	1	5	7	79	12	67	3	3	5	60.0%	5:30	1	6
@ NYG																						
@ Oak																						
SEA																						
@ Phi																						
Totals	105	998	405	593	60	19	42	45.2	7:23	25	236	63	855	251	604	58	17	45	37.8	7:37	19	127

										3rc	I Quart	er										
	l				1st		3rd Do	own		Pen	alties	1				1st		3rd Do	own		Pena	alties
	Pts	Yds	Rush	Pass	Dwns	Md	Att	Pct	TOP	No.	Yds	Pts	Yds	Rush	Pass	Dwns	Md	Att	Pct	TOP	No.	Yds
NYG	0	40	6	34	1	0	1	0.0%	3:38	0	0	3	81	14	67	6	3	4	75.0%	11:22	1	5
@ Den	0	42	9	33	4	1	4	25.0%	7:31	3	20	14	98	53	45	7	5	5	100.0%	7:29	3	30
@ Ari	7	95	31	64	5	0	3	0.0%	7:51	2	10	7	78	16	62	3	1	3	33.3%	7:09	0	0
LAR	0	41	32	9	2	0	3	0.0%	6:34	0	0	10	151	77	74	6	0	2	0.0%	8:26	3	23
GB	0	20	1	19	1	1	2	50.0%	3:32	2	20	3	134	86	48	9	0	2	0.0%	11:28	2	10
@ SF	13	162	50	112	7	2	2	100.0%	7:58	1	10	0	58	13	45	5	2	4	50.0%	7:02	0	0
@ Was	9	81	49	32	5	2	5	40.0%	9:54	1	10	0	21	7	14	1	1	3	33.3%	5:06	2	10
KC	7	69	53	16	7	1	1	100.0%	6:21	2	25	7	54	37	17	5	2	3	66.7%	8:39	3	27
@ Atl	0	50	50	0	4	1	2	50.0%	5:57	0	0	7	142	36	106	7	3	3	100.0%	9:03	2	15
PHI	0	52	48	4	3	0	2	0.0%	5:38	1	5	16	188	125	63	6	4	4	100.0%	9:22	0	0
LAC	0	53	18	35	3	2	3	66.7%	5:00	2	20	13	169	32	137	8	4	4	100.0%	10:00	0	0
WAS	0	89	54	35	5	1	2	50.0%	7:17	0	0	0	52	8	44	3	1	3	33.3%	7:43	1	5
@ NYG @ Oak SEA @ Phi																						
Totals	36	794	401	393	47	11	30	36.7	6:26	14	120	80	1226	504	722	66	26	40	65.0	8:34	17	125

										4th C	Quarter	OT										
	I				1st	l	3rd Do	own	l	Pen	alties					1st		3rd Do	wn		Pena	ılties
	Pts	Yds	Rush	Pass	Dwns	Md	Att	Pct	TOP	No.	Yds	Pts	Yds	Rush	Pass	Dwns	Md	Att	Pct	TOP	No.	Yds
NYG	3	87	36	51	5	3	5	60.0%	10:03	3	30	0	103	-2	105	5	1	3	33.3%	4:57	2	14
@ Den	7	129	19	110	7	1	4	25.0%	7:15	2	19	7	36	29	7	2	0	3	0.0%	7:45	5	31
@ Ari	14	121	27	94	5	1	2	50.0%	6:13	3	44	3	102	13	89	9	3	7	42.9%	8:47	1	10
LAR	6	112	24	88	6	2	4	50.0%	4:54	2	35	9	130	43	87	8	2	5	40.0%	10:06	2	10
GB	10	165	101	64	9	2	4	50.0%	12:44	3	25	20	89	39	50	6	1	2	50.0%	2:16	2	20
@ SF	7	105	101	4	6	4	5	80.0%	9:41	2	10	7	74	22	52	8	1	2	50.0%	5:19	0	0
@ Was	10	60	55	5	4	2	4	50.0%	8:34	1	22	6	92	10	82	6	2	5	40.0%	6:26	1	15
KC	7	94	29	65	7	2	3	66.7%	9:18	0	0	0	81	11	70	5	2	3	66.7%	5:42	1	5
@ Atl	0	57	14	43	5	1	3	33.3%	7:11	0	0	10	70	55	15	4	0	3	0.0%	7:49	1	10
PHI	0	47	-5	52	3	0	3	0.0%	6:24	0	0	14	80	55	25	4	1	4	25.0%	8:36	2	25
LAC	6	110	12	98	6	2	2	100.0%	5:28	2	13	12	118	40	78	7	2	3	66.7%	9:32	2	41
WAS	21	83	60	23	9	3	3	100.0%	8:19	1	5	7	99	15	84	6	2	3	66.7%	6:41	3	32
@ NYG @ Oak SEA @ Phi																						
Totals	91	1170	473	697	72	23	42	54.8	8:00	19	203	95	1074	330	744	70	17	43	39.5	7:00	22	213

### HALF BY HALF ANALYSIS

DALLAS	OPPONENT

										19	st Half											
	Pts	Yds	Rush	Pass	1st Dwns	3i Md	rd Dov Att	vn Pct	ТОР	Pen No.	alties Yds	Pts	Yds	Rush	Pass	1st Dwns		rd Dow	n Pct	тор	Pena No.	lties Yds
NYG	16	265	87	178	16	5	9	55.6	20:33	2	20	0	49	23	26	2	0	5	0.0	9:27	3	36
@ Den	10	97	12	85	5	1	6	16.7	11:24	3	30	21	246	96	150	17	4	7	57.1	18:36	0	0
@ Ari	7	57	41	16	5	1	4	25.0	9:41	4	22	7	152	20	132	10	4	8	50.0	20:19	5	40
LAR	24	287	133	154	14	5	7	71.4	18:00	2	10	16	131	48	83	10	3	6	50.0	12:00	2	8
GB	21	223	61	162	16	4	6	66.7	18:50	2	25	12	119	35	84	10	2	3	66.7	11:10	2	8
@ SF	20	234	114	120	14	1	4	25.0	15:11	2	16	3	158	68	90	10	3	7	42.9	14:49	2	22
@ Was	14	166	65	101	9	1	5	20.0	14:51	6	57	13	172	32	140	9	1	5	20.0	15:09	2	7
KC	14	212	49	163	10	4	8	50.0	15:38	3	40	10	188	20	168	7	0	5	0.0	14:22	4	20
@ Atl	7	126	43	83	9	3	6	50.0	14:46	5	54	10	124	41	83	11	4	7	57.1	15:14	2	10
PHI	9	126	69	57	8	3	9	33.3	18:29	2	10	7	115	35	80	7	0	6	0.0	11:31	4	35
LAC	0	84	49	35	5	2	6	33.3	13:27	3	27	3	228	9	219	10	3	7	42.9	16:33	3	15
WAS	17	103	68	35	7	3	9	33.3	16:52	2	20	7	129	33	96	6	3	8	37.5	13:08	3	6
@ NYG																						
@ Oak																						
SEA																						
@ Phi																						
Totals	159	1980	791	1189	118	33	79	41.8	15:39	36	331	109	1811	460	1351	109	27	74	36.5	14:21	32	207

										2nd	Half/OT											
					1st	31	rd Dov			Pen	alties	l				1st		rd Dow			Pena	
	Pts	Yds	Rush	Pass	Dwns	Md	Att	Pct	TOP	No.	Yds	Pts	Yds	Rush	Pass	Dwns	Md	Att	Pct	TOP	No.	Yds
NYG	3	127	42	85	6	3	6	50.0	13:41	3	30	3	184	12	172	11	4	7	57.1	16:19	3	19
@ Den	10	88	9	79	7	1	6	16.7	14:46	5	45	28	203	100	103	17	8	10	80.0	15:14	8	61
@ Ari	14	149	72	77	10	1	6	16.7	14:04	4	20	7	90	31	59	5	2	7	28.6	15:56	5	40
LAR	21	201	120	81	9	4	7	57.1	11:28	2	10	23	229	111	118	13	2	6	33.3	18:32	4	26
GB	14	121	38	83	9	3	5	60.0	16:16	4	45	9	178	98	80	15	2	5	40.0	13:44	3	15
@ SF	19	271	88	183	13	3	4	75.0	17:39	3	26	0	127	43	84	11	4	7	57.1	12:21	1	5
@ Was	16	113	66	47	6	2	8	25.0	18:28	4	37	3	124	31	93	6	1	6	16.7	11:32	3	12
KC	14	182	79	103	12	4	6	66.7	15:39	4	55	17	204	39	165	10	2	6	33.3	14:21	6	42
@ Atl	0	127	74	53	8	3	6	50.0	13:08	5	54	14	218	80	138	15	5	6	83.3	16:52	3	20
PHI	3	101	73	28	7	3	9	33.3	12:02	1	5	16	202	130	72	6	4	8	50.0	17:58	1	5
LAC	0	104	41	63	6	2	5	40.0	10:28	4	34	16	249	38	211	12	6	9	66.7	19:32	1	5
WAS	17	166	93	73	11	3	6	50.0	15:36	1	5	7	131	20	111	6	4	8	50.0	14:24	2	11
@ NYG																						
@ Oak																						
SEA	l																					
@ Phi																						
Totals	141	1792	806	986	107	30	72	41.7	14:26	39	356	143	2081	755	1326	124	43	85	50.6	15:34	36	252

### YARDS GAINED BY DOWN

DALLAS	OPPONENT

		Ist Dov	vn	2	2nd Dow	n	:	3rd Do	wn		4th Dov	vn	1	Ist Dov	vn .	:	2nd Dov	vn	:	3rd Dov	vn	4	th Dov	vn
	Att	Yds	Avg	Att	Yds	Avg	Att	Yds	Avg	Att	Yds	Avg	Att	Yds	Avg	Att	Yds	Avg	Att	Yds	Avg	Att	Yds	Avg
NYG	30	134	4.5	26	166	6.4	15	92	6.1	0	0	0.0	21	85	4.0	19	87	4.6	12	55	4.6	1	6	6.0
@ Den	27	100	3.7	20	105	5.3	13	49	3.8	5	14	2.8	32	125	3.9	26	176	6.8	15	79	5.3	0	0	0.0
@ Ari	23	165	7.2	13	74	5.7	9	34	3.8	0	0	0.0	30	110	3.7	26	132	5.1	18	90	5.0	1	0	0.0
LAR	28	224	8.0	21	92	4.4	14	111	7.9	2	13	6.5	32	195	6.1	23	167	7.3	13	51	3.9	0	0	0.0
GB	31	135	4.4	26	136	5.2	12	132	11.0	3	5	1.7	28	130	4.6	22	172	7.8	7	30	4.3	1	10	10.0
@ SF	34	290	8.5	24	167	7.0	11	44	4.0	1	0	0.0	30	188	6.3	20	53	2.7	13	49	3.8	2	0	0.0
@ Was	27	147	5.4	20	107	5.4	15	49	3.3	1	4	4.0	24	57	2.4	20	135	6.8	13	82	6.3	1	11	11.0
KC	29	161	5.6	24	155	6.5	12	59	4.9	0	0	0.0	25	133	5.3	18	173	9.6	11	17	1.5	1	0	0.0
@ Atl	26	84	3.2	21	107	5.1	11	53	4.8	1	-11	-11.0	28	137	4.9	21	102	4.9	14	92	6.6	1	5	5.0
PHI	27	106	3.9	21	98	4.7	14	21	1.5	1	0	0.0	25	128	5.1	20	158	7.9	14	80	5.7	1	17	17.0
LAC	21	96	4.6	17	88	5.2	11	63	5.7	0	0	0.0	29	133	4.6	22	144	6.5	14	226	16.1	1	12	12.0
WAS	28	132	4.7	22	68	3.1	14	75	5.4	1	0	0.0	24	76	3.2	21	97	4.6	14	107	7.6	1	0	0.0
@ NYG																								
@ Oak																								
SEA																								
@ Phi																								
Totals	331	1,774	5.4	255	1,363	5.3	151	782	5.2	15	25	1.7	328	1,497	4.6	258	1,596	6.2	158	958	6.1	11	61	5.5

## PENALTY BREAKDOWN

DALLAS	OPPONENT

	Off.	Pen.	Def.	Pen.	Spec.	Tms	Tot	Tot.	Off.	Pen.	Def.	Pen.	Spec	. Tms	Tot	Tot.
	Pen	Yds	Pen.	Yds	Pen.	Yds	Pen	Yds.	Pen	Yds	Pen.	Yds	Pen.	Yds	Pen	Yds.
NYG	3	25	1	15	1	10	5	50	4	24	1	21	1	10	6	55
@ Den	5	30	2	24	1	15	8	69	3	25	4	30	1	6	8	61
@ Ari	5	27	4	49	0	0	9	76	2	20	4	30	0	0	6	50
LAR	1	10	3	35	0	0	4	45	2	10	3	13	2	18	7	41
GB	1	10	3	35	3	25	7	70	1	5	3	23	2	10	6	38
@ SF	2	20	2	10	1	6	5	36	0	0	2	22	0	0	2	22
@ Was	6	52	2	37	0	0	8	89	1	5	2	20	2	7	5	32
KC	1	10	1	12	3	43	5	65	7	35	1	17	0	0	8	52
@ Atl	2	20	2	24	1	10	5	54	2	20	1	5	2	10	5	35
PHI	0	0	2	10	0	0	2	10	0	0	2	15	1	15	3	30
LAC	3	30	4	30	0	0	7	60	3	15	2	41	0	0	5	56
WAS	2	10	1	15	0	0	3	25	2	11	4	32	1	0	7	43
@ NYG																
@ Oak																
SEA																
@ Phi																
Totals	31	244	27	296	10	109	68	649	27	170	29	269	12	76	68	515

## KICKOFF ANALYSIS

	Total	Opp. Returns	тв	Opp. Return Yards	Opp. Avg. Return	Opp. Avg. Starting Yard Line	Opp. Starts Inside 10	Opp. Returns over 20 yards
Bailey	38	15	23	354	23.6	23.8	niside 10	7
Nugent	19	8	11	190	23.8	24.7	0	7
Heath	5	3	2	50	16.7	23.4	Õ	1
Tot.	62	26	36	594	22.8	27.6	0	 15
Opp. Tot.	60	19	41	489	25.7	25.7	Ö	13

Does not include squibb, pooch and onside kicks

## **REPLAY CHALLENGES**

(1-2)

Game @ Ari	Situation 3-18 Ari 33	Play Palmer pass to Fitzgerald for 24 yards	Challenge Incomplete pass	<b>Decision</b> Upheld	<b>Drive Result</b> FG
GB	4-1 GB 20	Elliott 0 run	Spot of ball	Reversed	TD
Was	1-10 Was 25	Cousins pass to J. Crowder for 5 yards	Down by contact	Upheld	TD

#### Opponent

(2-4)

Game	Situation	Play	Challenge	Decision	Drive Result
@ Ari	2-18 Ari 33	Palmer pass incomplete to J. Nelson	Completed pass	Upheld	FG
LAR	1-10 Dal 25	Morris 71 run	Fumble	Upheld	TD
LAR	1-7 Dal 7	Goff pass incomplete to Woods	Completed pass	Upheld	TD
GB	3-5 GB 24	Prescott pass to Beasley for 5 yards	Spot of ball	Reversed	TD
@ SF	1-10 Dal 14	Prescott pass to Bryant for 17 yards	Incomplete pass	Reversed	TD
@ Atl	3-7 Atl 18	Prescott pass to R. Smith for 7 yards	Spot of ball	Upheld	TD

#### **Overturned Booth Review**

Game	Situation	Play	Challenge	Decision	Drive Result
@ Ari	1-10 Dal 25	Prescott pass to Butler for 75 yard touchdown	Down by contact	Reversed	TD
LAR	1-2 LA 2	Elliott 2 run for touchdown	Down by contact	Reversed	TD
LAR	1-10 Dal 46	Goff pass incomplete to Higbee	Completed pass	Reversed	FG
@ Was	1-10 Dal 23	K. Cousins pass intercepted by J. Smith	Incomplete pass	Reversed	TD
Phi	3-3 Dal 15	Wenz pass to Agholor for 15-yard touchdown	Down by contact	Reversed	TD

### 2017 RECORD WHEN

### Regular Season Record (6-6)

2-3

Home	3-4	On Fox	2-4	Plus Turnover Ratio	5-0
Away	3-2	Joe Buck, Troy Aikman, Erin Andrews	0-3	Even Turnover Ratio	1-1
On Turf	3-5	Thom Brennaman, Troy Aikman, Erin Andrews	2-0	Minus Turnover Ratio	0-5
On Grass	3-1	Chris Myers, Daryl Johnston, Laura Okmin	0-1		
In Dome	3-4	On CBS	1-1	Cowboys +300 Yards	4-2
Outside	3-2	On NBC	2-1	Cowboys -300 Yards	2-4
		On ESPN	1-0		
Noon Kickoff	0-1			Opponent +300 Yards	2-6
3:00 Kickoff	3-4			Opponent -300 Yards	4-0
Prime Time Kickoff	3-1	Ahead at Half	5-3		
		Tied at Half	1-0	Cowboys 25+ rushes	6-3
vs. NFC	5-4	Behind at Half	0-3	Cowboys -25 Rushes	0-3
vs. NFC East	3-1	Ahead after 3 Qtrs	5-1		
vs. Non-NFC East	3-5	Tied after 3 Qtrs.	1-0	Cowboys 150+ Rushing	3-2
vs. AFC West	1-2	Behind after 3 Qtrs.	0-5	Cowboys -150 Rushing	3-4
Won Toss	2-3	Outcome 7 pts. or Less	0-2	Opponent RB 100+ Rush	0-3
Lost Toss	4-3	Outcome 3 pts. or Less	0-0	Opponent RB -100 Rush	6-3
		In Overtime	0-0		
September	2-1			Cowboys 250+ Passing	1-1
October	2-2	Score 20 or more pts.	5-2	Cowboys -250 Passing	5-5
November	2-3	Hold opp. 20 or less pts.	6-0		
December	0-0	Score on 1st drive	0-3	Opponent 250+ Passing	2-1
		Opp. score on 1st drive	2-4	Opponent -250 Passing	4-5
		Score first	4-3		

Opp. Score first

## The Last Time...

#### -- OFFENSE --

#### **400 YARDS TOTAL OFFENSE**

By Cowboys - 408, vs. GB, 10/8/17 Playoffs - 414, vs. GB 1/15/17 By Opponents - 412, vs. LAR, 10/1/17 Playoffs - 429, vs. GB 1/15/17

500 YARDS TOTAL OFFENSE

By Cowboys - 501, at SF, 10/22/17

Playoffs - 528, vs. LA Rams, 12/28/80 By Opponents - 515, vs. LAC 11/23/17 Playoffs - Has never happened

#### -- PASSING --

## 300 YARDS PASSING BY A PLAYER

By Cowboys - Dak Prescott, 301, vs. Bal, 11/20/16 Playoffs - Dak Prescott, 302, vs. GB 1/15/17 By Opponents - Brian Hoyer, 317, vs. Chi, 9/25/16 Playoffs - Aaron Rodgers, 356, vs. GB 1/15/17

#### **400 YARDS PASSING BY A PLAYER**

By Cowboys - Kellen Moore, 435, vs. Wash, 1/3/16 Playoffs - Has never happened By Opponents - Phillip Rivers, 434, vs. LAC, 11/23/17 Playoffs - Has never happened

#### PASS PLAY OF 60-OR-MORE YARDS - All TDs

By Cowboys - Dak Prescott-to-Ezekiel Elliott, 72 yards, at SF, 10/22/17 Playoffs - Tony Romo-to-Terrance Williams, 76 yards, vs. Det 1/4/15 By Opponents - Eli Manning-to-Odell Beckham, 61 yards, at N.Y. Giants, 12/11/16 Playoffs - Michael Vick-to-Jeremy Maclin, 76 yards, vs. Phi, 1/9/10

#### PASS PLAY OF 80-OR-MORE YARDS - All TDs

By Cowboys - Dak Prescott-to-Ezekiel Elliott, 83 yards, at Pit, 11/13/16 Playoffs - Troy Aikman-to-Alvin Harper, 94 yards, vs. GB, 1/8/95 By Opponents - Drew Brees-to-C.J. Spiller, 80 yards, at NO, 10/4/15 Playoffs - Michael Vick-to-Jeremy Maclin, 76 yards, vs. Phi, 1/9/10

**40-OR-MORE PASS ATTEMPTS BY A PLAYER**By Cowboys - Dak Prescott, 45, vs. NYG, 9/11/16
Playoffs - Troy Aikman, 49, vs. Ari, 1/2/99
By Opponents - Carson Palmer, 48, at Ari, 9/25/17
Playoffs - Aaron Rodgers, 43, vs. GB 1/15/17

#### 50-OR-MORE PASS ATTEMPTS BY A PLAYER

By Cowboys - Dak Prescott, 50, at Den, 9/17/17 Playoffs - Troy Aikman, 53, at SF, 1/15/95 By Opponents - Kirk Cousins, 53, vs. Was, 11/24/16 Playoffs - Jim Kelly, 50, vs. Buf, 1/30/94, SB XXVIII

### 25-OR-MORE PASS COMPLETIONS BY A PLAYER

By Cowboys - Dak Prescott, 25, vs. GB, 10/8/17 Playoffs - Troy Aikman, 30, at SF, 1/15/95 By Opponents - Kirk Cousins, 26, vs. Was, 11/30/17 Playoffs - Aaron Rodgers, 28, vs. GB 1/15/17

#### 30-OR-MORE PASS COMPLETIONS BY A PLAYER

By Cowboys - Dak Prescott, 30, at Den, 9/17/17 Playoffs - Troy Aikman, 30, at SF, 1/15/95 By Opponents - Sam Bradford, 32, at Min, 12/1/16 Playoffs - Jim Kelly, 31, vs. Buf, 1/30/94, SB XXVIII

#### 4 TOUCHDOWN PASSES BY A PLAYER

By Cowboys - Tony Romo, 4, vs. Ind, 12/21/14
Playoffs - Troy Aikman, vs. Buf, 1/31/93, SB XXVII
By Opponents - Matt Flynn, 4, vs. GB, 12/15/13
Playoffs - Brett Favre, at Min, 1/17/10

#### -- RUSHING --

#### 200-OR-MORE NET YARDS RUSHING

By Cowboys - 265, at SF, 10/22/17 Playoffs - 255, vs. Min, 12/28/96 By Opponents - 215, vs. Phi, 11/19/17 Playoffs - 269, LARams, 1/4/86

**300-OR-MORE NET YARDS RUSHING**By Cowboys - 354, at Bal, 12/6/81
Playoffs - 338, vs. LARams, 12/28/80 By Opponents - 306, vs. Phi, 9/3/00 Playoffs - Has never happened

#### 100 YARDS RUSHING BY A PLAYER

By Cowboys - Alfred Morris, 127, vs. Was, 11/30/17 Playoffs - Ezekiel Elliott, 125, vs. GB 1/15/17 By Opponents - Aaron Jones, 125, vs. GB, 10/8/17 Playoffs - Eddie Lacy, 101, at GB, 1/11/15

#### 200 YARDS RUSHING BY A PLAYER

By Cowboys - DeMarco Murray, 253, vs StL, 10/23/11 Playoffs - Has never happened By Opponents - Alfred Morris, 200, at Wash, 12/30/12 Playoffs - Eric Dickerson, 248, at LARams, 1/4/86

#### **TWO 100-YARD RUSHERS**

By Cowboys - Emmitt Smith, 122, Chris Warren, 104, at Was, 10/4/98 Playoffs - Has never happened By Opponents - Le'Ron McClain, 139, Willis McGahee, 108, vs. Bal, 12/20/08 Playoffs - Has never happened

### 3 TOUCHDOWNS RUSHING BY A PLAYER

By Cowboys - Joseph Randle (37,1,1), vs. Atl, 9/27/15 Playoffs - Emmitt Smith (1, 5, 16), vs. GB, 1/14/96 By Opponents - Devonta Freeman (3, 2, 7), vs. Atl, 9/27/15 Playoffs - Larry Schreiber (1, 1, 1), at SF, 12/23/72

#### 3 DIFFERENT PLAYERS WITH A RUSHING TOUCHDOWN

By Cowboys - Lance Dunbar, Dak Prescott, Alfred Morris, vs. Chi, 9/25/16 Playoffs-Tony Dorsett, James Jones, Timmy Newsome, Ron Springs, vs. TB, 1/2/82 By Opponents - Mark Ingram, Darren Sproles, Pierre Thomas, at NO, 11/10/13 Playoffs - Has never happened

#### -- RECEIVING --

#### 10-OR-MORE RECEPTIONS BY A PLAYER

By Cowboys - Jason Witten, 10, at Den, 9/17/17
Playoffs - Jason Witten, 10, at Min, 1/17/10
By Opponents - Keenan Allen, 11, vs. LAC, 11/23/17
Playoffs - Andre Hastings, 10, vs. Pit, 1/28/96, SB XXX

#### 100 YARDS RECEIVING BY A PLAYER

By Cowboys - Terrance Williams, 141, vs KC, 11/5/17 Playoffs - Dez Bryant, 132, vs. GB 1/15/17 By Opponents - Jamison Crowder, 123, at Was, 10/30/17 Playoffs - Jared Cook, 104, vs. GB 1/15/17

## 150 YARDS RECEIVING BY A PLAYER

By Cowboys - Terrance Williams, 173, vs. Wash, 1/3/16 Playoffs - Raghib Ismail, 163, at Min, 1/9/00 By Opponents - Keenan Allen, 172, vs. LAC, 11/23/17 Playoffs - Andre Reed, 152, vs. Buf, 1/31/93, SB XXVII

#### **TWO 100-YARD RECEIVERS**

By Cowboys-Cole Beasley, 112, Dez Bryant, 104, vs. Phi 11/8/15 Playoffs - Michael Irvin, 111, Alvin Harper, 108, Jay Novacek, 104, vs. GB, 1/8/95 By Opponents - Victor Cruz, 118, Hakeem Nicks, 114, Rueben Randle, 101, vs. N.Y. Giants, 9/8/13 Playoffs - DaVonte Adams, 117; Randall Cobb, 116, at GB, 1/11/15

#### 3 TOUCHDOWN CATCHES BY A PLAYER

By Cowboys - Dez Bryant (4, 26, 25), at Phi, 12/14/14 Playoffs - Preston Pearson (18, 15, 19), at LA Rams, 1/14/76
By Opponents - Victor Cruz (70, 18, 10), vs. N.Y. Giants, 9/8/13
Playoffs - Sidney Rice, (47, 16, 45), at Min, 1/17/10

#### 100-YARD RUSHER AND 100-YARD RECEIVER IN A GAME

By Cowboys - Ezekiel Elliott, 114, Dez Bryant, 116, at Pit, 11/13/16 Playoffs - Ezekiel Elliott, 125, Dez Bryant, 132, vs. GB 1/15/17 By Opponents - Alfred Morris, 100, Jamison Crowder, 109, vs. Wash, 1/3/16 Playoffs - Eddie Lacy, 101, DaVonte Adams, 117, Randall Cobb, 116, at GB, 1/11/15

100-YARD RUSHER, 100-YARD RECEIVER, 300-YARD PASSER
By Cowboys - Ezekiel Elliott, 114, Dez Bryant, 116, Dak Prescott, 319, at Pit, 11/13/16
Playoffs - Ezekiel Elliott, 125, Dez Bryant, 132, Dak Prescott, 203, vs. GB 1/15/17
By Opponents - Matt Forte, 102, Brandon Marshall, 100, Josh McCown, 348, at Chi, 12/9/13
Playoffs - Eddie Lacy, 101, DaVonte Adams, 117, Randall Cobb, 116, Aaron
Rodgers, 316, at GB, 1/11/15

#### -- TOUCHDOWNS --

3 TOUCHDOWNS BY A PLAYER
By Cowboys - Ezekiel Elliott (2 rush, 1 rec) at SF, 10/22/17 Playoffs - Emmitt Smith (3 rush), vs. GB, 1/14/96 By Opponents - Devonta Freeman (3 rush), vs. Atl, 9/27/15 Playoffs - Sidney Rice (3 rec.), at Min, 1/17/10

#### 4 TOUCHDOWNS BY A PLAYER

By Cowboys - Terrell Owens (4 rec.), vs. Was, 11/18/07 Playoffs - Has never happened

By Opponents - Sterling Sharpe (4 rec.), vs. GB, 11/24/94 Playoffs - Has never happened

#### ONE RUSHING AND ONE RECEIVING TOUCHDOWN BY A PLAYER

By Cowboys - Ezekiel Elliott (2 rush, 1 rec.), at SF, 10/22/17 Playoffs - Emmitt Smith (1 rush, 1 rec.), vs. SF, 1/23/94 By Opponents -C.J. Anderson (1 rush, 1 rec.), at Den, 9/17/17 Playoffs - James Lofton (1 rush, 1 rec.) at GB, 1/16/83

#### ONE RUSH, ONE REC. AND ONE PASS TOUCHDOWN BY A PLAYER

By Cowboys - Dan Reeves (1 rush, 1 rec., 1 pass), vs. Phi, 12/10/67 Playoffs - Has never happened By Opponents - Has never happened

Playoffs - Has never happened

#### -- TURNOVERS --

## 2 INTERCEPTIONS BY A PLAYER

By Cowboys - Jeff Heath, at TB, 11/15/15 Playoffs - Larry Brown, vs. Pit, 1/28/96 By Opponents - L. Keuchly, vs. Car, 11/26/15 Playoffs - Aeneas Williams, vs. Ari, 1/2/99

### 3 INTERCEPTIONS BY A PLAYER

By Cowboys - Terence Newman, at Was, 12/14/03 Playoffs - Dennis Thurman, vs. GB, 1/16/83 By Opponents - Adrian Wilson, at Ari, 10/20/02 Playoffs - Has never happened

#### **NO TURNOVERS**

By Cowboys - Dal 38, Was 14, 11/30/17 Playoffs - Dal 27, Pit 17, 1/28/96, SB XXX By Opponents - Dal 6, LAC 28, 11/23/17 Playoffs - Dal 3, at Min 34, 1/17/10

#### **3-PLUS TAKEAWAYS**

By Cowboys - Dal 38, Was 14, 11/30/17 (four)
Playoffs - Dal 24, vs. Det 20, 1/4/15 (three)
By Opponents - Dal 9, vs. Phi 37, 11/19/17 (four)
Playoffs - Dal 3, at Min 34, 1/17/10 (three)

#### -- DEFENSE --

#### **HELD OPPONENT UNDER 200 YARDS TOTAL OFFENSE**

By Cowboys - 166, vs. TB, 9/23/12 Playoffs - 178, vs. Phi, 1/10/93 By Opponents - 195, at Phi, 1/1/17 Playoffs - 153, vs. Min, 12/30/73

#### **HELD OPPONENT UNDER 300 YARDS TOTAL OFFENSE**

By Cowboys - 285, at Was, 10/30/17 Playoffs - 230, vs. N.Y. Giants, 1/13/08 By Opponents - 247, vs. LAC, 11/23/17 Playoffs - 248, at Min, 1/17/10

#### -- PASSING DEFENSE --

#### **HELD OPPONENT UNDER 100 YARDS PASSING**

By Cowboys - 87, at Was., 12/30/12 Playoffs - 47, at LA Rams, 1/4/86 By Opponents - 93, vs. Was, 11/30/17 Playoffs - 63, vs. Min, 12/30/73

#### **HELD OPPONENT UNDER 150 YARDS PASSING**

By Cowboys - 140, at Mia, 11/22/15 Playoffs - 140, vs. N.Y. Giants, 1/13/08 By Opponents - 112, vs Phi, 11/19/17 Playoffs - 132, at Car, 1/3/04

#### -- RUSHING DEFENSE --

#### **HELD OPPONENT UNDER 50 YARDS RUSHING**

By Cowboys - 49, at Was, 10/30/17 Playoffs - 48, vs. GB, 1/14/96 By Opponents - 40, at Den, 9/17/17 Playoffs - Has never happened

#### HELD OPPONENT UNDER 100 YARDS RUSHING

By Cowboys - 56, vs. Was 11/30/17 Playoffs - 87, vs. GB 1/15/17 By Opponents - 79, vs. LAC, 11/23/17 Playoffs - 73, vs. Det 1/4/15

#### --SACKS--

#### **FIVE-OR-MORE SACKS**

By Cowboys - 5, at SF, 10/22/17 Playoffs - 5, vs. Phi, 1/7/96 By Opponents - 8, at ATL, 11/12/17 Playoffs - 6, vs. Det 1/4/15

#### **MULTIPLE SACK GAME BY A PLAYER**

By Cowboys - DeMarcus Lawrence, 2.0, vs. Was 11/30/17 Playoffs - DeMarcus Ware, 2.0, vs. Phi, 1/9/10 By Opponents - Derek Barnett, 2.0, vs. Phi, 11/19/17 Playoffs - Ndamukong Suh, 2.0, vs. Det, 1/4/15

#### INTERCEPTION RETURNED FOR A TOUCHDOWN

By Cowboys - Byron Jones, 21 yards, at Was, 10/30/17 Playoffs - George Teague, 29 yards, vs. Min, 12/28/96 By Opponents - D. King, 90 yards, vs. LAC, 11/23/17 Playoffs - Eric Davis, 44 yards, at SF, 1/15/95

#### **FUMBLE RETURNED FOR A TOUCHDOWN**

By Cowboys - Anthony Spencer, 5 yards, at Was, 12/28/14 Playoffs - James Was, 46 yards, vs. Buf, 1/30/94, SB XXVIII By Opponents - Nigel Bradham, 37 yards, vs. Phi, 11/19/17 Playoffs - Hugh Green, 60 yards, TB, 1/9/83

## -- SPECIAL TEAMS --

#### PUNT RETURNED FOR A TOUCHDOWN

By Cowboys - Ryan Switzer, 83 yards, vs. Was, 11/30/17 Playoffs - Golden Richards, 63 yards, vs. Min, 12/30/73 By Opponents - Damaris Johnson, 98 yards, vs. Phi, 12/2/12 Playoffs - Has never happened

#### KICKOFF RETURNED FOR A TOUCHDOWN

By Cowboys - Felix Jones, 98 yards, vs. Phi, 9/15/08 Playoffs - Miles Austin, 93 yards, at Sea, 1/6/07 By Opponents - Dwayne Harris, 100 yards, at NYG, 10/25/15 Playoffs - Vic Was, 97 yards, at SF, 12/23/72

#### **PUNT BLOCKED**

By Cowboys - Danny McCray, at Phi, 9/20/15 Playoffs - Darrick Brownlow, at Chi, 12/29/91 By Opponents - Steven Means, at Phi, 1/1/17 Playoffs - Bernardo Harris, vs. GB, 1/14/96

#### PUNT BLOCKED FOR A TOUCHDOWN

By Cowboys - Danny McCray, at Phi, (Kyle Wilber 26 yards), 9/20/15 Playoffs - Has never happened

By Opponents - Doug Baldwin, at Sea, (Mike Morgan, 25 yards), 10/12/14 Playoffs - Has never happened

#### **PUNT BLOCKED FOR A SAFETY**

By Cowboys - Carlos Polk punt blocked out of the end zone, vs. SF, 11/23/08 Playoffs - Has never happened By Opponents - Ron McGovern, at KC, 10/22/89 Playoffs - Reggie Harrison, vs. Pit, 1/18/76, SB X

#### FIELD GOAL BLOCKED

By Cowboys - Tyrone Crawford, at Was, 10/30/17 Playoffs - Aaron Mitchell, at Phi, 1/11/81 By Opponents - Chris Clemons, at Jax, 11/9/14 Playoffs - Datone Jones, at GB, 1/11/15

#### **BLOCKED FIELD GOAL RETURNED FOR A TOUCHDOWN**

By Cowboys - Patrick Watkins, vs. Min, 68 yards, (Chris Canty blk), 10/21/07 Playoffs - Has never happened By Opponents - William White, at Det, 55 yards, (Marc Spindler blk), 10/27/91 Playoffs - Has never happened

#### PAT KICK MISSED

By Cowboys - Jeff Heath, at SF, 10/22/17
Playoffs - Lin Elliott, at SF, 1/17/93
By Opponents - Nick Novak, Drew Kaser (two) vs. LAC, 11/23/17
Playoffs - Jan Stenerud, vs. GB, 1/16/83

#### PAT KICK BLOCKED

By Cowboys - Barry Church, at Chi, 12/4/14 Playoffs - Rod Hill, vs. GB, 1/16/83 By Opponents - Barry Cofield, at NYG, 11/14/10 Playoffs - Carl Eller, vs. Min, 1/1/78

### **ONSIDE KICK ATTEMPTED**

By Cowboys - at Was, 9/18/16 By Opponents - at Min, 12/1/16

#### **ONSIDE KICK SUCCESSFUL**

By Cowboys - at Was, 12/28/14, Barry Church recovered By Opponents - at Chi, 12/4/14, Dante Rosario recovered

#### -- SCORING --

#### SAFETY SCORED

By Cowboys - Alfred Morris tackled in end zone, vs. Wash, 1/3/16 Playoffs - Snap over Rohn Stark's head out of end zone, at Car, 1/5/97 By Opponents - Wilber holding in end zone (punt), at Jac, 11/9/14 Playoffs - Reggie Harrison punt blocked out of end zone, vs. Pit 1/18/76, SB X

#### TWO POINT ATTEMPT MADE

By Cowboys - Darren McFadden pass from Matt Cassel, vs. Car, 11/26/15 Playoffs - Dak Prescott rush, vs. GB 1/15/17 By Opponents - T. Burton pass from Carson Wentz, vs. Phi, 11/19/17

Playoffs - Cris Carter pass from Brad Johnson, vs. Min, 12/28/96

#### TWO POINT ATTEMPT FAILED

By Cowboys - Dak Prescott pass incomplete, vs. LAC, 11/23/17 Playoffs - Troy Aikman pass incomplete, at Car, 1/5/97 By Opponents - Carson Wentz pass incomplete, vs. Phi, 11/19/17 Playoffs - Aaron Rodgers pass incomplete, at GB, 1/11/15

#### **50 POINTS SCORED**

By Cowboys - Dal 51, vs. Sea, 7, 11/27/80 Playoffs - Dal 52, Buf 17, 1/30/92, SB XXVII By Opponents - Den 51, vs. Dal, 48, 10/6/13 Playoffs - Has never happened

#### **40 POINTS SCORED**

By Cowboys - Dal 40, SF 10, 10/22/17 Playoffs - Dal 40, vs. Min 15, 12/28/96 By Opponents - at Den 42, Dal, 17, 9/17/17 Playoffs - Has never happened

#### **WON BY 20-OR-MORE POINTS**

By Cowboys - Dal 38, Was 14, 11/30/17 Playoffs - at Dal 34, Phi 14, 1/9/10 By Opponents - Dal 6, LAC 28, 11/23/17 Playoffs - Dal 3, at Min 34, 1/17/10

#### SCORED 20-OR-MORE POINTS IN A QUARTER

By Cowboys - 21 points, 4th quarter, vs. Was, 11/30/17 Playoffs - 27 points, 2nd quarter, vs. Phi, 1/9/10 By Opponents - 20 points, 4th quarter, vs. GB, 10/8/17 Playoffs - 21 points, 1st quarter, at SF, 1/15/95

#### SCORED 20-OR-MORE POINTS IN A HALF

By Cowboys - 21 points, 2nd half, vs. Was 11/30/17 Playoffs - 27 points, 1st half, vs. Phi, 1/9/10 By Opponents - 25 points, 2nd half, vs. LAC 11/23/17 Playoffs - 21 points, 1st half, vs. GB 1/15/17

#### **TOUCHDOWN DRIVE OF 10-OR-MORE PLAYS**

By Cowboys - 11 plays (two times),10 plays, vs. Was, 11/30/17 Playoffs - 11 plays, vs. GB 1/15/17 By Opponents - 10 plays, vs. LAC, 11/23/17 Playoffs - 13 plays, vs. GB 1/15/17

#### TOUCHDOWN DRIVE OF 80-OR-MORE YARDS

By Cowboys - 84 yards, vs. Was, 11/30/17 Playoffs - 80 yards, vs. GB 1/15/17 By Opponents - 87 yards, vs. Was, 11/30/17 Playoffs - 90 yards, vs. GB 1/15/17

#### **TOUCHDOWN DRIVE OF FIVE-OR-MORE MINUTES**

By Cowboys - 6:09, 5:28, 6:33 vs. Was 11/30/17 Playoffs - 5:06, vs. GB 1/15/17 By Opponents - 6:01, vs. LAC 11/23/17 Playoffs - 5:24, vs. GB 1/15/17

#### **TOUCHDOWNS SCORED BY OFFENSE AND DEFENSE**

By Cowboys - 2 offense, 1 defense at Was, 10/30/17 Playoffs - 3 offense, 1 defense, at Min, 12/28/96 By Opponents - 3 offense, 1 defense, vs. LAC, 11/23/17 Playoffs - 4 offense, 1 defense, at SF, 1/15/95

#### TOUCHDOWNS SCORED BY OFFENSE, DEFENSE AND SPECIAL TEAMS

By Cowboys - 2 offense, 1 defense, 1 special teams, at Phi, 11/11/12 Playoffs - Has never happened

By Opponents - 1 offense, 1 defense, 1 special teams, at NYG, 10/25/15 Playoffs - Has never happened

### HELD OPPONENT WITHOUT A TOUCHDOWN

By Cowboys - Dal 19, vs. NYG 3, 9/10/17 Playoffs - Dal 38, vs. TB 0, 1/2/82 By Opponents - Dal 9, vs. Phi 37, 11/19/17 Playoffs - Dal 3, at Min 34, 1/17/10

#### **SHUTOUT AN OPPONENT**

By Cowboys - Dal 24, vs. Phi 0, 1/3/10 Playoffs - Dal 38, vs. TB 0, 1/2/82 By Opponents - Dal 0, at NE 12, 11/16/03 Playoffs - at LARams 20, Dal 0, 1/4/86

#### WON IN OVERTIME

By Cowboys - at Dal 29, Phi 23, 10/30/16 Playoffs - Has never happened By Opponents - Dal 27, Phi 33 OT, 11/8/15 Playoffs - Has never happened

#### SCORED A TOUCHDOWN ON FIRST DRIVE OF THE FIRST HALF

By Cowboys - at Dal 31, GB 35, 10/8/17 Playoffs - at Dal 40, Min 15, 12/28/96 By Opponents - Dal 9, vs. Phi 37, 11/19/17 Playoffs - at Dal 31, GB 34, 1/15/17

#### SCORED A TOUCHDOWN ON FIRST DRIVE OF THE SECOND HALF

By Cowboys - at Dal 28, KC 17, 11/5/17 Playoffs - Dal 28, at SF 38, 1/15/95 By Opponents - Dal 6, LAC 28, 11/23/17 Playoffs - at Dal 31, GB 34, 1/15/17

#### SCORED A TOUCHDOWN ON FIRST DRIVE OF BOTH HALVES

By Cowboys - at Dal 42, Det 21, 12/26/16 Playoffs - Dal 34, vs. Phil 10, 1/10/93 By Opponents - Dal 9, vs. Phi 37, 11/19/17 Playoffs - at Dal 31, GB 34, 1/15/17

#### SCORED A TD AND/OR FG ON FIRST DRIVE OF EITHER HALF

By Cowboys - Dal 30, at GB, 16, 10/16/16 - Td 1st, FG 2nd Playoffs - Dal 30, Buf 13, 1/30/94 - FG 1st, TD 2nd (SB XXVIII) By Opponents - Dal 9, Phi 37, 11/19/17 - TD 1st, TD 2nd Playoffs - Dal 20, at Sea 21, 1/6/07 - FG 1st, TD 2nd

### 12 GAME STATISTICAL COMPARISON 2017/2016

bold indicates Cowboys improvement

COWBOYS OFFENSE	2017	2016	Difference
Wins	6	11	-5
Losses	6	1	5
Points Scored	286	333	-47
Touchdowns	35	39	-4
Field Goals Made	31	21	10
Field Goals Attempted	32	23	9
Field Goal Percentage	96.9%	91.3%	5.6%
Third Down Efficiency	44.4%	46.1%	-1.7%
Net Yards per Game	328.7	395.7	-67.0
NFL Rank Net Yds. per Game	18	4	14
Average Plays per Game	62.8	64.1	-1.3
Average Yards per Play	5.2	6.2	-0.9
Rushing Yards per Game	138.8	155.8	-17.1
NFL Rank Rush Yds. per Game	4	2	2
Average Yards per Rush	4.7	4.8	-0.1
Rushing Attempts per Game	29.7	32.6	-2.9
Rushing Touchdowns	15	20	-5
Net Passing Yards per Game	189.9	239.8	-49.9
NFL Rank Net Pass Yds. per Game	29	19	10
Yards per Pass Attempt	6.51	8.28	-1.77
Passing Attempts	372	360	12
Passing Completions	233	244	-11
Completion Percentage	62.6%	67.8%	-5.1%
Passing Touchdowns	18	19	-1
Interceptions Thrown	9	2	7
Sacks Allowed	25	18	7
Fumbles	9	17	-8
Fumbles Lost	7	7	0
Penalties	68	79	-11
Penalty Yards	649	652	-3
Gross Punting Average	43.5	46.4	-2.9
Net Punting Average	41.6	40.7	0.9
Punt Return Average	9.5	8.8	0.7
Kickoff Return Average	25.7	21	4.7

COWBOYS DEFENSE/OPPONENTS	2017	2016	Difference
Points Allowed	284	228	56
Total Touchdowns Allowed	34	25	9
Field Goals Made	23	20	3
Field Goals Attempted	29	25	4
Field Goal Percentage	79.3%	80.0%	-0.7%
Third Down Efficiency	44.6%	41.4%	3.2%
Net Yards per Game	342.6	358.5	-15.9
NFL Rank Net Yds. per Game	21	18	3
Average Plays per Game	62.9	61.8	1.2
Average Yards per Play	5.4	5.8	-0.4
Rushing Yards per Game	107.8	82.3	25.6
NFL Rank Rush Yds. per Game	12	2	10
Average Yards per Rush	4.3	4.2	0.1
Rushing Attempts per Game	25.3	19.8	5.5
Rushing Touchdowns Allowed	7	5	2
Net Passing Yards per Game	234.8	276.3	-41.5
NFL Rank Net Pass Yds. per Game	21	29	-8
Yards per Pass Attempt	7.34	7.13	0.20
Passing Attempts	420	481	-61
Passing Completions	282	338	-56
Completion Percentage	67.1%	70.3%	-3.1%
Passing Touchdowns Allowed	23	20	3
Interceptions	7	4	3
Sacks	32	23	9
Fumbles Caused	17	20	-3
Fumbles Recovered	9	7	2
Penalties	68	71	-3
Penalty Yards	515	576	-61
Gross Punting Average	43.5	42.7	0.8
Net Punting Average	41.6	37.3	4.3
Punt Return Average	4.5	8.9	-4.4
Kickoff Return Average	21.9	23.0	-1.1

# **2017 Top Game Performances**

## LONGEST DRIVE

Most Plays (Dallas): Most Plays (Opponent):	17 vs. Green Bay Packers (10/8) 16 vs. N.Y. Giants (9/10) 16 at Arizona (9/25)	79 yards, 8:43 68 yards, 9:44 56 yards, 5:17
Most Yards (Dallas):	87 vs. Kansas City (11/5) 92 vs. L.A. Chargers (11/23)	13 plays, 6:46 8 plays, 3:59

Most Time (Dallas): 8:43 vs. Green Bay Packers (10/8) Most Time (Opponent): 9:44 vs. N.Y. Giants (9/10)

	LONGEST TOUCHDOWN DRIVE	
Most Plays (Dallas): Most Plays (Opponent):		79 yards, 8:43 75 yards, 7:04
Most Yards (Dallas): Most Yards (Opponents)		13 plays, 6:46 8 plays, 3:59
Most Time (Dallas): Most Time (Opponent):	8:43 vs. Green Bay Packers (10/8) 7:43 vs. Green Bay Packers (10/8)	17 plays, 79 yard 14 plays, 88 yard

17 plays, 79 yards 16 plays, 68 yards

L	ONGEST FIELD GOAL DRIVE	
Most Plays (Dallas): Most Plays (Opponent):		59 yards, 7:19 68 yards, 9:44 56 yards, 5:17
Most Yards (Dallas): Most Yards (Opponents):	65 vs. Philadelphia (11/19) 78 vs. L.A. Rams (10/1)	11 plays, 5:47 11 plays, 4:26
Most Time (Dallas): Most Time (Opponent):	7:38 vs. N.Y. Giants (9/10) 9:44 vs. N.Y. Giants (9/10)	14 plays, 41 yards 16 plays, 68 yards

SH	ORTEST TOUCHDOWN DRIV	E
Fewest Plays (Dallas): Fewest Plays (Opponent):	1 at San Francisco (10/22) 2 at Denver Broncos (9/17) 2 vs. Kansas City (11/5)	72 yards, 0:14 23 yards, 0:14 63 yards, 0:13
Fewest Yards (Dallas):Fewest Yards (Opponents):	2 at Washington (10/29) 23 at Denver Broncos (9/17)	2 plays, 0:39 2 plays, 0:14
Fewest Time (Dallas):Fewest Time (Opponent):	0:14 at San Francisco (10/22) 0:13 vs. Kansas City	1 play, 72 yard 2 plays, 63 yard

	SHORTEST FIELD GOAL DRIVE	Ξ
Fewest Plays (Dallas):Fewest Plays (Opponent):	4 vs. Philadelphia (11/19) 4 vs. L.A. Rams (10/1) 4 at Washington (10/29)	7 yards, 1:38 4 yards, 1:19 9 yards, 1:39
Fewest Yards (Dallas):Fewest Yards (Opponents):	7 vs. Philadelphia (11/19) 4 vs. L.A. Rams (10/1)	4 plays, 1:38 4 plays, 1:19
Fewest Time (Dallas): Fewest Time (Opponent):	1:14 vs. N.Y. Giants (9/10) 1:19 vs. L.A. Rams (10/1)	7 plays, 51 yard 4 plays, 4 yards

## LONGEST PLAYS FROM SCRIMMAGE

Rushing (Dallas):

70.....A. Morris vs. L.A. Rams (10/1) 45.....R. Smith at San Francisco (10/22)

30 .... E. Elliott at Arizona (9/25)

25 ..... E. Elliott vs. Green Bay (10/8) 25 ..... E. Elliott at San Francisco (10/22)

Rushing (Opponent): 71 ..... J. Ajayi vs. Philadelphia (11/19) 30....L. Blount vs. Philadelphia (11/19) 28.....C. Anderson at Denver (9/17)

23 ..... C. Anderson at Denver (9/17)

22 ..... A. Jones vs. Green Bay (10/8)

Pass Plays (Dallas):
72 .... D. Prescott-to-E. Elliott at San Francisco (10/22)
56 .... D. Prescott-to-T. Williams vs. Kansas City (11/5)
53 .... D. Prescott-to-B. Butler at Arizona (9/25)
49 .... D. Prescott-to-B. Butler vs. Green Bay (10/8)
38 .... D. Prescott-to-T. Williams vs. L.A. Chargers (11/23)

Pass Plays (Opponent):
56 .... A. Smith-to-T. Hill vs. Kansas City (11/5)
53 .... J. Goff-to-T. Gurley vs. L.A. Rams (10/1)
48 .... C. Beathard-to-M. Goodwin at San Francisco (10/22)

46.....P. Rivers-to-T. Benjamin vs. L.A. Chargers (11/23) 42.....P. RIvers-to-K. Allen vs. L.A. Chargers (11/23)

## RUSHING

Yards (Dallas): 150 .... E. Elliott at Washington (10/29) 147 .... E. Elliott at San Francisco (10/22) 127 .... A. Morris vs. Washington (11/30)

Yards (Opponent):

125 ..... T. Gurley vs. L.A. Rams (10/1) 121 ..... T. Gurley vs. L.A. Rams (10/1) 118 ..... C. Anderson at Denver (9/17)

Carries (Dallas):

33 .... E. Elliott at Washington (10/29)
29 .... E. Elliott vs. Green Bay (10/8)
27 .... Twice, last A. Morris vs. Washington (11/30)

Carries (Opponent):
25 ..... C. Anderson at Denver (9/17)
23 ..... T. Gurley vs. L.A. Rams (10/1)
21 ..... M. Gordon vs. L.A. Chargers (11/23)

Average - min. 10 attempts (Dallas):
5.7 .... E. Elliott at San Francisco (10/22)
5.4 .... A. Morris vs. Philadelphia (11/19)
4.8 .... A. Morris at Atlanta (11/12)

Average - min. 10 attempts (Opponent): 6.6.....A. Jones vs. Green Bay (10/8) 5.3....T. Gurley vs. L.A. Rams (10/1)

4.9 ..... C. Hyde at San Francisco (10/22)

## RECEIVING

Yards (Dallas):

98 .... D. Bryant vs. L.A. Rams (10/1) 97 .... J. Williams vs. L.A. Rams (10/1) 97 .... J. Witten at Denver (9/17)

Yards (Opponent): 172 .... K. Allen vs. L.A. Chargers (11/23) 149 .... L. Fitzgerald at Arizona (9/25)

123 ..... J. Crowder at Washington (10/29)

Receptions (Dallas):
10 .....J. Witten at Denver (9/17)

9.....T. Williams vs. Kansas City (11/5) 8.....Twice, last D. Bryant vs. Philadelphia (11/19)

Receptions (Opponent):

13 .... L. Fitzgerald at Arizona (9/25) 11 .... K. Allen vs. L.A. Chargers (11/23) 9 ..... Twice, last J. Crowder at Washington (10/29)

## **PASSING**

Yards (Dallas):

268 .... D. Prescott vs. N.Y. Giants (9/10), 24-of-39, 1 TD, 0 INT 252 .... D. Prescott vs. L.A. Rams (10/1), 20-of-36, 3 TD, 1 INT 251 .... D. Prescott vs. Green Bay (10/8), 25-of-36, 3 TD, 1 NT

Yards (Opponent):

434 .... P. Rivers vs. L.A. Chargers (11/23), 27-of-33, 3 TD, 0 INT 325 .... C. Palmer at Arizona (9/25), 29-of-48, 2 TD, 0 INT 263 .... K. Cousins at Washington (10/29), 26-of-39, 1 TD, 1 INT

#### Attempts (Dallas):

50.....D. Prescott at Denver (9/17), 30 com, 238 yds, 2 TD, 2 INT 39.....D. Prescott vs. N.Y. Giants (9/10), 24 com, 268 yds, 1 TD, 0 INT 36.....D. Prescott vs. L.A. Rams (10/1), 20 com, 252 yds, 3 TD, 1 INT

36 ..... D. Prescott vs. Green Bay (10/8), 25 com, 251 yds, 3 TD, 1 INT

Attempts (Opponent):

48 ..... C. Palmer at Arizona (9/25), 29 com, 325 yds, 2 TD, 0 INT 39 ..... K. Cousins at Washington (10/29), 26 com, 263 yds, 1 TD, 1 INT 38 ..... E. Manning vs. N.Y. Giants (9/10), 29 com, 220 yds, 0 TD, 1 INT 38 ..... C. Beathard at San Francisco (10/22), 22 com, 235 yds, 0 TD, 0 INT

Completions (Dallas):

30.....D. Prescott at Denver (9/17), 50 att, 238 yds, 2 TD, 2 INT 25.....D. Prescott vs. Green Bay (10/8), 36 att, 251 yds, 3 TD, 1 INT 24.....D. Prescott vs. N.Y. Giants (9/10), 39 att, 268 yds, 1 TD, 0 INT

Completions (Opponent):

29 ..... C. Palmer at Arizona (9/25), 48 att, 325 yds, 2 TD, 0 INT
29 ..... E. Manning vs. N.Y. Giants (9/10), 38 att, 220 yds, 0 TD, 1 INT
27 ..... P. Rivers vs. L.A. Chargers (11/23), 33 att, 434 yds, 3 TD, 0 INT

## RETURNS

### Long Kickoff Returns (Dallas):

61 .... R. Switzer vs. Philadelphia (11/19) 33 .... R. Switzer vs. L.A. Chargers (11/23) 32 .... R. Switzer vs. Philadelphia (11/19)

# Long Kickoff Returns (Opponents): 66.....P. Cooper vs. L.A. Rams (10/1) 30.....D. Thomas vs. Kansas City (11/5)

29 ..... B. Marshall vs. Washington (11/30)

Long Punt Returns (Dallas):

83.....R. Switzer vs. Washington (11/30) 21.....R. Switzer at Arizona (9/25)

19.....R. Switzer at Denver (9/17)

Long Punt Returns (Opponents): 20.....1. McKenzie at Denver (9/17) 10.....T. Taylor at San Francisco (10/22)

## SPECIAL TEAMS TACKLES

3.....B. Jones vs. L.A. Rams (10/1) 3.....K. Wilber vs. Washington (11/30)

2..... 11 times, last J. Heath vs. Washington (11/30)

## **TACKLES**

14 ..... J. Smith at Denver (9/17)

14.....S. Lee vs. Kansas City (11/5) 13....J. Smith vs. L.A. Rams (10/1) 11....S. Lee at Denver (9/17) 11....S. Lee at Arizona (9/25) 10....S. Lee vs. N.Y. Giants (9/10)

## **SACKS**

3.0 ..... D. Lawrence at Arizona (9/25)

2.0 .... D. Lawrence vs. N.Y. Giants (9/20) 2.0 .... M. Collins at Arizona (9/25) 2.0 .... D. Irving vs. Green Bay (10/8) 2.0 .... D. Irving at Washington (10/29) 2.0 .... D. Lawrence vs. Washington (11/30)

1.5 ..... D. Lawrence at Denver (9/17)

# **GAME-BY-GAME TACKLE LEADERS**

(based on coaches film)

			•	
vs. N.Y. Giants (9/10) 10 - S. Lee	9 - J. Smith	6 - N. Carroll	5 - J. Heath	4 - C. Awuzie; D. Wilson
at Denver (9/17)14 - J. Smith	11 - S. Lee	7 - A. Brown	5 - J. Heath	5 - D. Lawrence
at Arizona (9/25) 11 - S. Lee	9 - J. Smith	6 - J. Lewis	5 - J. Heath	4 - B. Price; O. Scandrick
vs. LA Rams (10/1)13 - J. Smith	8 - J. Heath	6 - B. Jones	5 - A. Brown, D. M	oore, D. Wilson
vs. Green Bay (10/8) 9 - J. Smith	8 - A. Hitchens	8 - J. Lewis	6 - B. Jones	5 - J. Heath
at San Francisco (10/22) 9 - J. Heath	8 - S. Lee	7 - J. Smith	6 - A. Brown	6 - B. Jones
at Washington (10/29) 7 - S. Lee	7 - O. Scandrick	4 - A. Brown	4 - A. Hitchens	4 - X. Woods
vs. Kansas City (11/5)14 - S. Lee	7 - A. Hitchens	6 - B. Jones	6 - O. Scandrick	5 - D. Wilson
at Atlanta (11/12) 12 - A. Hitchens	8 - B. Jones	6 - J. Heath	5 - O. Scandrick	5 - D. Lawrence
vs. Philadelphia (11/19) 5 - A. Hitchens	5 - D. Lawrence	5 - X. Woods	5 - B. Jones	4 - J. Smith;T. Charlton
vs. LA Chargers (11/23) 9 - A. Hitchens	7 - J. Heath	6 - J. Durant	6 - B. Jones	6 - J. Smith
vs. Washington (11/30) 15 - A. Hitchens	9 - J. Smith	7 - K. Frazier	5 - J. Heath	4 - T. Crawford, B. Jones, X Woods
at N.Y. Giants (12/10)				
at Oakland (10/17)				
vs. Seattle (12/24)				
at Philadelphia (12/31)				

# GAME-BY-GAME SPECIAL TEAMS TACKLE LEADERS

(based on coaches film)

(Substantial)											
vs. N.Y. Giants (9/10)2 - K. Frazier	2- B. Jones	1 - J. Heath	1 - K. Smith								
at Denver (9/17)2 - K. Frazier	2 - K. Wilber	1 - J. Heath	1 - R. Smith								
at Arizona (9/25) 1 - K. Frazier	1 - J. Heath	1 - K. Smith	1 - R. Smith								
vs. LA Rams (10/1)	2 - D. Wilson	1 - K. Frazier, J. Ha	anna, L.P. Ladouceur,	, K Smith, R. Smith,	K. Wilber						
vs. Green Bay (10/8) 1 - K. Smith	O IZ MEII	O D Miles	4 1/ Fue-ten	4 - V - M I-							
at San Francisco (10/22) 2 - J. March-Lillard	2K. Wilber	2 - D. Wilson	1 - K. Frazier	1 - X. Woods							
at Washington (10/29)2 - K. Frazier	1 - A. Brown	1 - B. Jones	1 - J. Lewis	1 - K. Smith	1 - X. Woods						
vs. Kansas City (11/5)2 - R. Smith	1 - K. Frazier	1 - J. Hanna	1 - B. Jones								
at Atlanta (11/12) 1 - J. Heath											
vs. Philadelphia (11/19) 1 - K. Smith											
vs. LA Chargers (11/23) 1 - K. Wilber											
vs. Washington (11/30)3 - K. Wilber	2 - J. Heath	1 - J. March-Lillard									
at N.Y. Giants (12/10)											
at Oakland (10/17)											
vs. Seattle (12/24)											
at Philadelphia (12/31)											

# **TOP TEAM PERFORMANCES**

Offensive Yards Gained: 501 ... at San Francisco (10/22) 440 ... vs. L.A. Rams (10/1) 408...vs. Green By (10/8)

#### **Points Scored:**

40...at San Francisco (10/22) 38...vs. Washington (11/30) 33...at Washington (10/29)

#### **Net Rush Yards Gained:**

265 ... at San Francisco (10/22) 189...vs. L.A. Rams (10/1) 182...vs. Washington (11/30)

#### **Net Pass Yards Gained:**

263...vs. N.Y. Giants (9/10) 251 ... vs. L.A. Rams (10/1) 245...vs. Green By (10/8)

#### Yards-Per-Play:

7.2...at San Francisco (10/22) 6.8...vs. L.A. Rams (10/1) 6.1 ... at Arizona (9/25)

<u>Time of Possession:</u> 35:06...vs. Green By (10/8) 34:14...vs. N.Y. Giants (9/10) 33:19...at Washington (10/29)

#### <u>Turnovers</u>

0...at San Francisco (10/22) 0...at Arizona (9/25) 0...vs. N.Y. Giants (9/10)

Defensive Yards Allowed: 233...vs. N.Y. Giants (9/10) 280...vs. Washington (11/30) 285...at Washington (10/29)

Points Allowed: 3...vs. N.Y. Giants (9/10) 10...at San Francisco (10/22) 14...vs. Washington (11/30)

Net Rush Yards Allowed: 35...vs. N.Y. Giants (9/10) 49...at Arizona (9/25) 56...vs. Washington (11/30)

#### **Net Pass Yards Allowed:**

168...vs. Philadelphia (11/19) 182...vs. Green By (10/8) 187...at San Francisco (10/22)

#### Yards-Per-Play Allowed:

4.4... at Arizona (9/25) 4.4... vs. N.Y. Giants (9/10) 4.5 ... at San Francisco (10/22)

Time of Possession: 24:54...vs. Green By (10/8) 25:46...vs. N.Y. Giants (9/10) 26:41 ... at Washington (10/29)

#### Takeaways:

4...vs. Washington (11/30) 3...at San Francisco (10/22) 3...at Washington (10/29)

# DALLAS COWBOYS 2017 100-YARD RUSHING/RECEIVING AND 300-YARD PASSING GAMES

100-YARD RUSHING GAMES												
COWBOYS							OPPONE	NTS				
Game Player	r Att.	Yds.	Avg.	Lg	TD	Game P	layer	Att.	Yds.	Avg.	Lg	TD
vs. N.Y. Giants (9/10) E. Ellio	ott 24	104	4.3	10	0	vs. N.Y. Giants (9/10)	None					
at Denver (9/17)None						at Denver (9/17)	.C. Anderson	25	118	4.7	28	1
at Arizona (9/25) None						at Arizona (9/25)	. None					
vs. LA Rams (10/1)None						vs. LA Rams (10/1)	T. Gurley	23	121	5.3	17	0
vs. Green Bay (10/8) E. Ellio	ott 29	116	4.0	26	0	vs. Green Bay (10/8)	. A. Jones	19	125	6.6	22	1
at San Francisco (10/22) E. Ellio	ott 26	147	5.7	25t	2	at San Francisco (10/22)	. None					
at Washington (10/29) E. Ellio	ott 33	150	4.5	14	2	at Washington (10/29)	. None					
vs. Kansas City (11/5) None						vs. Kansas City (11/5)	. None					
at Atlanta (11/12)None						at Atlanta (11/12)	. None					
vs. Philadelphia (11/19) None						vs. Philadelphia (11/19)	. None					
vs. LA Chargers (11/23) None						vs. LA Chargers (11/23)	. None					
vs. Washington (11/30) A. Mor	rris 27	127	4.7	15	1	vs. Washington (11/30)	. None					
at N.Y. Giants (12/10)						at N.Y. Giants (12/10)						
at Oakland (10/17)						at Oakland (10/17)						
vs. Seattle (12/24)						vs. Seattle (12/24)						

at Philadelphia (12/31).....

	100-IAND RECEIVING GAMES												
	COWBOY	/S					OPPONENTS						
Game	Player	Rec.	Yds.	Avg.	Lg	TD	Game	Player	Rec.	Yds.	Avg.	Lg	TD
vs. N.Y. Giants (9/1	0) None						vs. N.Y. Giants	s (9/10) None					
at Denver (9/17)	None						at Denver (9/1	7) None					
at Arizona (9/25)	None						at Arizona (9/2	5)L. Fitzgerald	13	149	11.5	37	1
vs. LA Rams (10/1)	)None						vs. LA Rams (	10/1) None					
vs. Green Bay (10/	8) None						vs. Green Bay	(10/8) None					
at San Francisco (*	10/22) None						at San Francis	co (10/22) None					
at Washington (10/	29) None						at Washington	(10/29) J. Crowder	9	123	13.7	41	0
vs. Kansas City (11	/5) T. Williams	9	141	15.7	56	0	vs. Kansas Cit	y (11/5) None					
at Atlanta (11/12)	None						at Atlanta (11/1	12) None					
vs. Philadelphia (11	1/19) None						vs. Philadelphi	a (11/19) None					
vs. LA Chargers (1	1/23) None						vs. LA Charge	rs (11/23) K. Allen	11	172	15.6	42t	1
vs. Washington (11	/30) None						vs. Washington	n (11/30) None					
at N.Y. Giants (12/1	10)						at N.Y. Giants	(12/10)					
at Oakland (10/17)							at Oakland (10	0/17)					
vs. Seattle (12/24)							vs. Seattle (12	/24)					
at Philadelphia (12	/31)						l at Philadelphia	a (12/31)					

300-YARD PASSING GAMES											
C	COWBOYS		OPPONENTS								
Game Play	ver Com-Att Yds TD Int Ra	ate Game	Player	Com-Att	Yds	TD	nt	Rate			
vs. N.Y. Giants (9/10) No		vs. N.Y. Giants	(9/10) None								
at Denver (9/17) No	one	at Denver (9/17	7) None								
at Arizona (9/25) No	one	at Arizona (9/25	5) C. Palmer	29-48	325	2	0	94.5			
vs. LA Rams (10/1) No	one	vs. LA Rams (1	0/1) None								
vs. Green Bay (10/8) No	one	vs. Green Bay	(10/8) None								
at San Francisco (10/22) No	one	at San Francisc	co (10/22) None								
at Washington (10/29) No	one	at Washington	(10/29) None								
vs. Kansas City (11/5) No	one	vs. Kansas City	/ (11/5) None								
at Atlanta (11/12) No	one	at Atlanta (11/1	2) None								
vs. Philadelphia (11/19) No	one	vs. Philadelphia	a (11/19) None								
vs. LA Chargers (11/23) No	one	vs. LA Chargers	s (11/23) P. Rivers	27-33	434	3	0	149.1			
vs. Washington (11/30) No	one	vs. Washington	(11/30)None								
at N.Y. Giants (12/10)		at N.Y. Giants (	12/10)								
at Oakland (10/17)		at Oakland (10/	/17)								
vs. Seattle (12/24)		vs. Seattle (12/	24)								
at Philadelphia (12/31)		at Philadelphia	(12/31)								

# **TOP-THREE RECEVING**

Receptions		Yards					
Game Player Rec. Yds. Avg. L	Lg T	TD	Game Player Rec. Yds. Avg. Lg TD				
vs. N.Y. Giants (9/10) J. Witten	2t -	1	vs. N.Y. Giants (9/10) T. Williams 68 11.3 23t 0				
		0	J. Witten7 59 8.4 12t 1				
		0	D. Bryant2 43 21.5 35 0				
, ,		1	at Denver (9/17)				
D. Bryant		1	D. Bryant7 59 8.4 15 1				
200010 )/ 2.11010 17 1111011 1			Beasley4 33 8.3 10 0				
` '		0	at Arizona (9/25) B. Butler 2 90 45.0 53 1				
E. Elliott3 14 4.7 10		0	T. Williams3 47 15.7 22 0				
Butler/Bryant 2		-	E. Elliott3 14 4.7 10 0				
vs. LA Rams (10/1)		0	vs. LA Rams (10/1)				
E. Elliott4 54 13.5 3		1	E. Elliott				
T. Williams4 34 8.5 13		0	T. Williams4 34 8.5 13 0				
vs. Green Bay (10/8) J. Witten		0	vs. Green Bay (10/8) J. Witten				
D. Bryant 5 52 10.4 1		1	B. Butler2 57 28.5 49 0				
C. Beasley		2	D. Bryant5 52 10.4 15 1				
at San Francisco (10/22) D. Bryant		1	at San Francisco (10/22) E. Elliott 1 72 72.0 72t 1				
		1	D. Bryant				
Six tied 1		-	J. Witten				
at Washington (10/29) D. Bryant		0	at Washington (10/29) D. Bryant				
J. Witten		0	T. Williams2 36 18.0 25 0				
Williams/Beasley 2		-	J. Witten				
		0	vs. Kansas City (11/5) T. Williams				
D. Bryant		0	D. Bryant				
		2	C. Beasley				
at Atlanta (11/12)		0	at Atlanta (11/12)				
D. Bryant4 39 9.8 19		0	D. Bryant4 39 9.8 15 0				
		0	B. Butler1 30 30.0 30 0				
vs. Philadelphia (11/19) D. Bryant		0	vs. Philadelphia (11/19) D. Bryant				
T. Williams4 35 8.8 19		0	T. Williams4 35 8.8 19 0				
Butler/Beasley2		-	B. Butler2 19 9.5 12 0				
J ,		0	vs. LA Chargers (11/23) T. Williams				
		0	J. Witten7 44 6.3 8 0				
D. Bryant3 37 12.3 18		0	D. Bryant3 37 12.3 18 0				
vs. Washington (11/30) D. Bryant 5 61 12.2 24		1	vs. Washington (11/30) D. Bryant				
T. Williams2 21 10.5 1		0	T. Williams2 21 10.5 11 0				
C. Beasley2 14 7.0 8	8 (	0	C. Beasley2 14 7.0 8 0				
at N.Y. Giants (12/10)			at N.Y. Giants (12/10)				
at Oakland (12/17)			at Oakland (12/17)				
vs. Seattle (12/24)			vs. Seattle (12/24)				
- FI ''							
at Philadelphia (12/31)			at Philadelphia (12/31)				

# TOP-THREE RUSHING

	Rushes						Yards						
Game	Player	Rush	Yds.	Avg.	Lg	TD	Game	Player	Rush	Yds.	Avg.	Lg	TD
vs. N.Y. Giants (9/10)			104	4.3	10	0	vs. N.Y. Giants (9/10)			104	4.3	10	0
	A. Morris		1	0.3	4	0		D. Prescott		24	8.0	17	0
- + D (0 (4 7)	D. Prescott		24	8.0	17	0		A. Morris		1	0.3	4	0
at Denver (9/17)			8	0.9	8	0	at Denver (9/17)			24	8.0	11	0
	D. Prescott		24	8.0	11	0		E. Elliott		8	0.9	5 8	0
at A ri- and (0/05)	R. Smith		8	4.0	8	0	at Arizona (O/OE)	R. Smith		8	4.0		1
at Arizona (9/25)			80	3.6	30	1 1	at Arizona (9/25)	E. Elliott D. Prescott		80 16	3.6 5.3	30 10t	1
	D. Prescott R. Switzer		16	5.3 3.0	10t 3	0		R. Switzer		3	3.0	3	0
vs. LA Rams (10/1)			3 85	4.0	3 16	1	vs. LA Rams (10/1)			85	4.0	16	1
VS. LA Hailis (10/1)	D. Prescott		25		12	0	VS. LA Hallis (10/1)	A. Morris		76	38.0	70	0
	A. Morris			8.3 38.0	70	0		D. Prescott		25	8.3	12	0
vs. Green Bay (10/8)			116	4.0	25	0	vs. Green Bay (10/8)			116	6.3 4.0	25	0
vs. Green Bay (10/6)	D. Prescott		37	9.3	21	1	vs. Green bay (10/6)	D. Prescott		37	9.3	21	1
	A. Morris		10	9.3 5.0	5	0		A. Morris		10	5.0	5	0
at San Francisco (10/22)			147	5.7	25t	2	at San Francisco (10/22)			147	5.7	25t	2
at Sail Francisco (10/22)	R. Smith		61	7.6	45	0	at Sait Hailcisco (10/22)	R. Smith		61	7.6	45	0
	D. Prescott		26	6.5	13	1		D. Prescott		26	6.5	13	1
at Washington (10/29)			150	4.5	14	2	at Washington (10/29)			150	4.5	14	2
at washington (10/29)	D. Prescott		16	5.3	10	0	at washington (10/29)	D. Prescott		16	5.3	10	0
	A. Morris		3	1.0	4	0		A. Morris		3	1.0	4	0
vs. Kansas City (11/5)			93	3.4	11	1	vs. Kansas City (11/5)			93	3.4	11	1
V3. Italisas Oity (11/5)	D. Prescott		27	9.0	13	1	vo. Ranoao Ony (1170)	D. Prescott		27	9.0	13	1
	A. Morris		11	11.0	11	Ö		A. Morris		11	11.0	11	Ö
at Atlanta (11/12)			53	4.8	20	0	at Atlanta (11/12)			53	4.8	20	0
at / tilanta (11/12)	D. Prescott		42	7.0	12	1	at / that ita (11/12)	D. Prescott		42	7.0	12	1
	R. Smith		14	4.7	8	0		R. Smith		14	4.7	8	0
vs. Philadelphia (11/19)			91	5.4	22	0	vs. Philadelphia (11/19)			91	5.4	22	0
· · · · · · · · · · · · · · · · · · ·	R. Smith		11	1.4	5	0		R. Smith		11	1.4	5	0
	D. Prescott		10	5.0	11	0		D. Prescott	2	10	5.0	11	0
vs. LA Chargers (11/23)			41	4.6	9	1	vs. LA Chargers (11/23)			41	4.6	9	1
	A. Morris		36	4.0	6	0		A. Morris		36	4.0	6	0
	Williams/Switzer.	1	-	_	_	-		Williams	1	6	6.0	6	0
vs. Washington (11/30)	A. Morris	. 27	127	4.7	15	1	vs. Washington (11/30)	. A. Morris	27	127	4.7	15	1
· · · · · · · · · · · · · · · · · · ·	R. Smith		27	2.7		1		D. Prescott		28		13	0
	D. Prescott		28	5.6		0		R. Smith		27		10	1
at N.Y. Giants (12/10)							at N.Y. Giants (12/10)		•				•
, ,							, ,						
at Oakland (12/17)							at Oakland (12/17)						
	-							•					
vs. Seattle (12/24)							vs. Seattle (12/24)						
(12/27)	•						13. 30atio (12/27)	•					
at Philadelphia (12/31)							at Philadelphia (12/31)						
/ (·=·3·/······							1 ( = 0 . /						

#### The 2017 Season at a Glance

#### Dallas 19, New York 3 AT&T Stadium, September 10, 2017 Attendance: 93.183

	1	2	3	4	Final
Giants	Ō	Ō	3	Ó	3
Cowboys	3	13	0	3	19

DAL -- FG Bailey 21
DAL -- FG Bailey 48
DAL -- Witten 12 pass from Prescott (Bailey kick)

DAL -- FG Bailey 42 NYG -- FG Rosas 25 DAL -- FG Bailey 36

First Downs		Cowboys
Total Net Yards		
Net Yards Rushing	35	129
Net Yards Passing	198	263
Atts-Comps		
Sacked/Yards	3-22	1-5
Had Intercepted	1	0
Punts-Average		
Fumbles-Lost		
Penalties-Yards		
Time of Possession	25:46	34:14

Rushing

**Giants** – Perkins, 7 for 16; Darkwa, 3 for 14; Shepard, 1 for 6; Manning, 1 for –1. **Cowboys** – Elliott, 24 for 104; Prescott, 3 for 24; Morris, 4 for 1.

Giants - Manning, 29-of-38, 220 yards, 0 TD 1 INT. **Cowboys** – Prescott, 24-of-39, 268 yards, 1 TD, 0 INT.

Receiving

Giants - Vereen, 9 for 51; Shepard, 7 for 44; Lewis, 4 for 54; Engraml, 4 for 44; Perkins. 2 for 9; Marshall, 1 for 10; Ellison, 1 for 9; Darkwa, 1 for -1. **Cowboys** — Witten, 7 for 59, 1 TD; Williams, 6 for 68; Elliot, 5 for 36; Beasley, 3 for 32; Bryant, 2 for 43; Butler, 1 for 30.

Dallas 17, Denver 42 Sports Authority Field at Mile High, September 17, 2017 Attendance: 76,919

	1	2	3	4	Final
Cowboys	0	10	0	7	17
Broncos	7	14	14	7	42

Sanders 10 pass from Siemian (McManus kick) Bryant 3 pass from Prescott (Bailey kick) Anderson 16 pass from Siemian (McManus kick) DFN DAI DEN Sanders 6 pass from Siemian (McManus kick) DEN DAL FG Bailey 56

DEN Green 2 pass from Siemian (McManus kick) DEN Anderson 23 run (McManus kick)

DAL Witten 28 pass from Prescott (McManus kick) Talib 103 interception return (McManus kick)

DEN IGNO TOO THE		
	Cowboys	Broncos
First Downs	16	26
Total Net Yards	268	380
Net Yards Rushing		
Net Yards Passing		
Atts-Comps		
Sacked/Yards	2-10	2-29
Had Intercepted	2	
Punts-Average	5-49.8	3-43.0
Fumbles-Lost		
Penalties-Yards	8-69	8-61
Time of Possession	26:10	33:50

Rushing

Cowboys – Prescott, 3 for 24; Elliott, 9 for 8; R. Smith, 2 for 8. Broncos – Anderson, 25 for 118, 1 TD; Charles, 9 for 46; Siemian, 5 for 14.

Passing
Cowboys - Prescott, 30-of-50, 238 yards, 2 TD, 2 INT.
Broncos - Siemian, 22-of-32, 231 yards, 4 TD, 1 INT.

**Receiving Cowboys** – Witten, 10 for 97, 1 TD; Bryant, 7 for 59, 1 TD; Beasley, 4 for 33; Williams, 4 for 17; Elliott, 4 for 14; Butler, 1 for 18. **Broncos** – Thomas, 6 for 71; Sanders, 6 for 62, 2 TD; Anderson, 3 for 36, 1 TD; Latimer, 2

for 22; Green, 2 for 11, 1 TD; Heuerman, 1 for 15; Fowler, 1 for 8; Charles, 1 for 6.

# Dallas 28, Arizona 17 University of Phoenix Stadium, September 26, 2017 Attendance: 65,102

Cowboys	0	<del>2</del>	<u>3</u> 7	14 14	Final 28
Cardinals	7	0	7	3	17

ARZ -- Ja. Brown 25 pass from Palmer (Dawson kick)
DAL -- Prescott 10 run (Bailey kick)
DAL -- Bryant 15 pass from Prescott (Bailey kick)
ARZ -- Fitzgerald 15 pass from Palmer (Dawson kick)
DAL -- Butler 37 pass from Prescott (Bailey kick)
ARZ -- FG Dawson 37
DAL -- Elliott 8 run (Bailey kick)

First Downs	Cowboys	Cardinals
Total Net Yards	273	332
Net Yards Rushing	99	49
Net Yards Passing	174	283
Atts-Comps	18-13	48-29
Sacked/Yards		
Had Intercepted	0	0
Punts-Average	7-44.4	6-45.2
Fumbles-Lost		
Penalties-Yards	9-70 22:45	5-50 36:15

Rushing

Cowboys - Elliott, 22 for 80, 1 TD; Prescott, 3 for 16, 1 TD; Switzer, 1 for 3

Cardinals – Ellington, 5 for 22; Johnson, 12 for 17; Palmer, 3 for 7; Williams, 1 for 3.

Passing
Cowboys – Prescott, 13-of-18, 183 yards, 2 TD, 0 INT.
Cardinals – Palmer, 29-of-48, 325 yards, 2 TD, 0 INT.

Receiving

Cowboys – Williams, 3 for 47; Elliott, 3 for 14; Butler, 2 for 90, 1 TD; Bryant, 2 for 12, 1 TD; Brown, 1 for 13; Beasly, 1 for 4; Witten, 1 for 3. Cardinals – Fitzgerald, 13 for 149, 1 TD; Ellington, 5 for 59; Gresham, 5 for 47; Ja. Brown, 2 for 27, 1 TD; Golden, 1 for 21; Niklas, 1 for 10; Williams, 1 for 8; Johnson, 1 for 4.

#### Los Angeles 35, Dallas 30 AT&T Stadium, October 1, 2017 Attendance: 91,869

Final 1 3 3 10 Rams 21 6 Cowboys 0

FG Bailey 34
FG Zuerlein 49
Elliott 10 pass from Prescott (Bailey kick)
FG Zuerlein 44
Elliott 1 run (Bailey kick)
Kupp 7 pass from Goff (Zuerlein kick)
Butler 10 pass from Prescott (Bailey kick)
FG Zuerlein 44
FG Zuerlein 30
Gurley 53 pass from Goff (Zuerlein kick)
FG Zuerlein 28
FG Zuerlein 28
FG Zuerlein 43
Hanna 28 pass from Prescott (pass failed)
FG Zuerlein 33

Rams

LATT TO Zuchem 66	Rame	Cowhove
First Downs	24	22 22
Total Net Yards	412	440
Total Net Yards Net Yards Rushing	168	189
Net Yards Passing Atts-Comps	244	251
Atts-Comps	36-21	36-20
Sacked/Yards	1/11	
Had Intercepted	0	<u>,,.</u> . <u>1</u>
Punts-Average Fumbles-Lost	2-54.0	3-47.0
Fumbles-Lost	<u>.</u> 1-9	
Penalties-Yards Time of Possession	/-41	4-45
Time of Possession	30:32	29:28

**Rushing Rams** — Gurley, 23 for 121; Austin, 6 for 48; Brown, 1 for 0; Goff, 1 for -1. **Cowboys** — Efliott, 21 for 85, 1 TD; Morris, 2 for 76; Prescott, 3 for 25; Switzer, 1 for 3.

**Passing Rams** — Goff, 21-of-36, 255 yards, 2 TD, 0 INT. **Cowboys** — Prescott, 20-of-36, 252 yards, 3 TD, 1 INT.

Rams — Gurley, 7 for 94, 1 TD; Kupp, 5 for 60, 1 TD; Higbee, 3 for 47; Woods, 2 for 17; Watkins, 1 for 17; Brown, 1 for 14; Everett, 1 for 8; Austin, 1 for -2.

Cowboys — Bryant, 5 for 98; Elliott, 4 for 54, 1 TD; Williams, 4 for 34; Beasley, 3 for 17; Butler, 2 for 12, 1 TD; Hanna, 1 for 28, 1 TD; Witten, 1 for 9.

#### Green Bay 35, Dallas 31 AT&T Stadium, October 8, 2017 Attendance: 93,329

**Final** 2 6 4 20 6 **Packers** Cowboys 7 14 n 10

Beasley 2 pass from Prescott (Bailey kick) Adams 10 pass from Rodgers (Crosby kick failed) Beasley 5 pass form Prescott (Bailey kick) Bryant 10 pass from Prescott (Bailey kick) Jones 7 run (Crosby kick failed)

DAL --GB --

ĞB FG Crosby 22

GB DAL --

GB

Nelson 10 pass from Rodgers (Crosby kick) FG Bailey 43 Randall 21 Int ret (Rodgers pass att. failed) Prescott 11 run (Bailey kick) Adams 12 pass from Rodgers (Crosby kick)

		Cowboys
First Downs	25	26
Total Net Yards		
Net Yards Rushing	160	163
Net Yards Passing		
Atts-Comps		
Sacked/Yards	4-39	1-6
Had Intercepted	0	1
Punts-Average	2-48.5	1-38.0
Fumbles-Lost	1-1	3-2
Penalties-Yards		
Time of Possession	24:54	35:06

**Rushing**Packers – Jones, 19 for 125, 1 TD; Rodgers, 4 for 32; Ripkowski, 1 for 2; Williams, 1 for 1.
Cowboys – Elliott, 29 for 116; Prescott, 4 for 37, 1 TD; Morris, 2 for 10.

Passing Packers – Rodgers, 19-of-29, 221 yards, 3 TD, 0 INT. Cowboys – Prescott, 25-of-36, 251 yards, 3 TD, 1 INT.

**Receiving Packers** – Adams, 7 for 66, 2 TD; Cobb, 4 for 29; Bennett, 3 for 53; Nelson, 2 for 24; 1 TD; Kendricks, 1 for 24; R. Rodgers, 1 for 16; Jones, 1 for 9. **Cowboys** — Witten, 8 for 61; Bryant, 5 for 52, 1 TD; Beasley, 4 for 23, 2 TD; Butler, 2 for 57; Williams, 2 for 14; K. Smith, 2 for 10; R. Smith, 1 for 18; Elliott, 1 for 16.

#### Dallas 33, Redskins 19 FedEx Field, October 30, 2017 Attendance: 78,428

**Final** 2 7 4 10 Cowboys 33 Redskins 10 3 0 6 19

WAS -- FG Rose 38

DAL -- Elliott 13 run (Nugent kick) WAS -- Kelley 1 run (Rose kick)

WAS -- FG Rose 42

DAL -- Elliott 1 run (Nugent kick) DAL -- FG Nugent 36

DAL -- FG Nugent 48 DAL -- FG Nugent 27 DAL -- FG Nugent 37

WAS -- Doctson 1 pass from Cousins (kick failed)

DAL -- Jones 21 Int return (Nugent kick)

First Downs	Cowboys	Redskins
First Downs		16
Total Net Yards	307	285
Net Yards Rushing	169	49
Net Yards Passing		
Atts-Comps	22-14	39-26
Sacked/Yards	2-5	4-27
Had Intercepted	0	1
Punts-Average		
Fumbles-Lost		
Penalties-Yards	8-89	5-32
Time of Possession		

Rushing

Cowboys – Elliott, 33 for 150, 2 TD; Prescott, 3 for 16; Morris, 3 for 3. Redskins – Kelley, 8 for 19, 1 TD; Thompson, 4 for 18; Crowder, 2 for 12. Passing

Cowboys - Prescott, 14-of-22, 143 yards, 0 TD, 0 INT. **Redskins** — Cousins, 26-of-39, 263 yards, 1 TD, 1 INT.

Receiving

Cowboys – Bryant, 4 for 39; Witten, 3 for 31; Williams, 2 for 36; Beasley, 2 for 8; Swaim, 1

for 18; Switzer, 1 for 7; Elliott, 1 for 4.

Redskins – Crowder, 9 for 123; Thompson, 8 for 76; Grant, 5 for 38; Davis, 2 for 20; Reed, 1 for 5; Doctson, 1 for 1, 1 TD.

#### Dallas 40, San Francisco 10 Levi's Stadium, October 22, 2017 Attendance: 70,133

**Final** 13 6 14 Cowboys 49ers

DAL --SF --

-- Elliott 1 run (Bailey kick)
-- Elliott 25 run (Bailey kick)
-- FG Gould 42
-- Witten 18 pass from Prescott (pass failed)
-- Elliott 72 pass from Prescott (Heath kick)
-- Prescott 2 run (Heath kick failed)
-- Bryant 2 pass from Prescott (Heath kick)
-- Beathard 4 run (Gould kick) ĎAL --DAL --

DAL --SF --

First Downs		<b>49ers</b>
Total Net Yards	501	290
Net Yards Rushing	265	103
Net Yards Passing	236	187
Atts-Comps	27-17	38-22
Sacked/Yards	0/0	5/48
Had Intercepted Punts-Average	0	0
Punts-Average	3-47.3	4-45.0
Fumbles-Lost	0-0	4-3
Penalties-Yards	5-36	2-22
Time of Possession	32:50	27:10

**Rushing Cowboys** — Elliott, 26 for 147, 2 TD; Smith, 8 for 61; Prescott, 4 for 26, 1 TD; Morris, 2 for 15; Rush, 2 for 13; Switzer, 1 for 3. **49ers** — Hyde, 14 for 68; Beathard, 5 for 30, 1 TD; Breida, 3 for 5.

**Passing Cowboys** – Prescott, 16-of-25, 234 yards, 3 TD, 0 INT; Rush, 1-of-2, 2 yards. **49ers** – Beathard, 22-of-38, 235 yards, 0 TD, 0 INT.

**Receiving Cowboys** — Bryant, 7 for 63, 1 TD; Witten, 4 for 54, 1 TD; Elliott, 1 for 72, 1 TD; Beasley, 1 for 24; Morris, 1 for 9; Swaim, 1 for 7; Smith, 1 for 5; Switzer, 1 for 2. **49ers** — Garcon, 5 for 49; Taylor, 5 for 39; Goodwin, 4 for 80; Hyde, 4 for 20; Kittle, 1 for 16; Robinson, 1 for 15; Celek, 1 for 11; Hikutini, 1 for 5.

### Dallas 28, Chiefs 17 AT&T Stadium, November 5, 2017 Attendance: 93,273

Final 10 Chiefs 0 0 Cowboys 7 7 7 28 7

DAL -- Beasley 6 pass from Prescott (Nugent kick)

KC -- FG Butker 38

DAL -- Prescott 10 run (Nugent kick) KC -- Hill 56 pass from Smith (Butker kick) -- Kelce 2 pass from Smith (Butker kick)

DAL -- Elliott 2 run (Nugent kick)

DAL -- Beasley 7 pass from Prescott (Nugent kick)

	00.0	Cowboys
First Downs	17	24
Total Net Yards	323	375
Net Yards Rushing	68	131
Net Yards Passing		
Atts-Comps		
Sacked/Yards		
Had Intercepted	1	0
Punts-Average		
Fumbles-Lost	0-0	0-0
Penalties-Yards	8-52	5-65
Time of Possession	28:43	31:17

Rushing

Chiefs — Hunt, 9 for 37; Smith, 5 for 19; Hill, 4 for 9; West, 1 for 3. Cowboys — Elliott, 27 for 93, 1 TD; Prescott, 3 for 27, 1 TD, Morris, 1 for 11.

**Passing** 

Chiefs - Smith, 25-of-34, 263 yards, 2 TD, 1 INT. **Cowboys** — Prescott, 21-of-33, 249 yards, 2 TD, 0 INT.

Receiving

Chiefs - Kelce, 7 for 73, 1 TD; West, 5 for 30; Hunt, 4 for 24; Thomas, 3 for 41; Hill, 2 for 64, 1 TD; Robinson, 2 for 18, Chesson, 1 for 10; Travis, 1 for 3.

Cowboys - Williams, 9 for 141; Bryant, 6 for 73; Beasley, 4 for 24, 2 TD; Butler, 1 for 6; Witten, 1

#### Dallas 7, Atlanta 27 Mercedes-Benz Stadium, November 12, 2017 Attendance: 73.761

**Final** Cowboys Falcons 7 10

DAL -- Prescott 11 run (Nugent kick)

ATL -- FG Bryant 50 ATL -- Coleman 1 run (Bryant kick)

ATL -- Hardy 3 pass from Ryan (Bryant kick)
ATL -- Hooper 1 pass from Ryan (Bryant kick)

ATL -- FG Bryant 29

	Cowboys	Falcons
First Downs		
Total Net Yards	233	336
Net Yards Rushing		
Net Yards Passing		
Atts-Comps		
Sacked/Yards		
Had Intercepted	0	1
Punts-Average	4-42.8	2-42.5
Fumbles-Lost		
Penalties-Yards		
Time of Possession		

**Rushing Cowboys** — Morris, 11 for 53; Prescott, 6 for 42, 1 TD; R. Smith, 3 for 14; McFadden, 1 for

Falcons – T. Coleman, 20 for 83, 1 TD; Ward, 9 for 23; Gabriel, 1 for 15; D. Coleman, 2 for 8; Freeman, 2 for 3.

**Passing** Cowboys – Prescott, 20-of-30, 176 yards, 0 TD, 0 INT. Falcons – Roethlisberger, 22-of-29, 215 yards, 2 TD, 1 INT.

Receiving

Cowboys - Witten, 7 for 59; Bryant, 4 for 39; R. Smith, 4 for 15; Beasley, 2 for 23; Butler, 1

for 30; Williams, 1 for 9; K. Smith, 1 for 1. **Falcons**—Jones, 6 for 57; Hooper, 6 for 49, 1 TD; Gabriel, 3 for 58; Sanu, 3 for 29; Hardy, 2 for 7, 1 TD; Toilolo, 1 for 10; Coleman, 1 for 5.

#### Dallas 6, Los Angeles 28 AT&T Stadium, November 23, 2017 Attendance: 93,012

	1	2	3	4	Finai
Chargers	0	3	13	12	28
Cowboys	0	0	0	6	6

LAC -- FG Novak 22

LAC -- Henry 3 pass from Rivers (kick failed)

LAC -- Ty. Williams 27 pass from Rivers (Kaser kick)

DAL -- R. Smith 2 run (pass failed)

LAC -- Allen 42 pass from Rivers (kick failed)

LAC -- King 90 Int return (kick failed)

	Chargers	Cowboys
First Downs	25	14 -
Total Net Yards	515	247
Net Yards Rushing	81	79
Net Yards Passing		
Atts-Comps		
Sacked/Yards		
Had Intercepted	0	2
Punts-Average		
Fumbles-Lost	0-0	0-0
Penalties-Yards		
Time of Possession		

Rushing

**Chargers** – Gordon, 21 for 65; Ekeler, 6 for 15; Benjamin, 1 for 6; Rivers, 5 for -5. **Cowboys** — R. Smith, 9 for 41, 1 TD; Morris, 9 for 36; Williams, 1 for 6; Switzer, 1 for -4.

**Passing** 

**Chargers** – Rivers, 27-of-33, 434 yards, 3 TD, 0 INT. Cowboys - Prescott, 20-of-27, 179 yards, 0 TD, 2 INT.

Receiving

Chargers - Allen, 11 for 172, 1 TD; Henry, 5 for 76, 1 TD; Ekeler, 3 for 55; Benjamin, 3 for 50; Gordon, 3 for 23; Ty. Williams, 2 for 58, 1 TD.

Cowboys - Witten, 7 for 44; Williams, 4 for 54; Bryant, 3 for 37; Beasley, 2 for 19; R. Smith, 2 for 7; Morris, 1 for 13; Butler, 1 for 5.

#### Dallas 9, Philadelphia 37 AT&T Stadium, November 19, 2017 Attendance: 93,247

	1	2	3	4	Final
Eagles	7	Ō	16	14	37
Cowbovs	6	3	0	0	9

FG Nugent 48 Barner 4 run (Elliott kick)

DAL

FG Nugent 27
FG Nugent 47
Clement 11 run (run good)
Smith 11 pass from Wentz (pass good)
Jeffery 17 pass from Wentz (pass failed)
Bradham 37 fumble return (pass good) PHI PHI

First Downs		Cowboys
Total Net Yards	383	225
Net Yards Rushing Net Yards Passing	215 168	112 113
Atts-Comps	27-14	32-18
Sacked/Yards Had Intercepted		
Punts-Average Fumbles-Lost	6-45.8	5-46.8
Penalties-Yards	3-30	2-10
Time of Possession	29:29	30:31

**Rushing Eagles** — Ajayi, 7 for 91; Blount, 13 for 57; Clement, 6 for 50, 1 TD; Wentz, 6 for 13; Barner, 1 for 4, 1 TD. \_ \_

**Cowboys** – Morris, 17 for 91; R. Smith, 8 for 11; Prescott, 2 for 10.

**Passing Eagles** – Flacco, 14-of-27, 168 yards, 2 TD, 0 INT. **Cowboys** – Prescott, 18-of-31, 145 yards, 0 TD, 3 INT; Rush, 0-of-1, 0 yards, 0 TD, 0 INT.

Receiving

Eagles — Jeffery, 4 for 67, 1 TD; Smith, 3 for 28, 1 TD; Ertz, 2 for 8; Celek, 1 for 28; Barner, 1 for 22; Ajayi, 1 for 10; Hollins, 1 for 7; Agholor, 1 for -2.

Cowboys — Bryant, 8 for 63; Williams, 4 for 35; Butler, 2 for 19; Beasley, 2 for 7; Brown, 1 for 14; Witten, 1 for 7.

#### Dallas 38, Washington 14 AT&T Stadium, November 30, 2017

Attendance: 91.712 3 Final

2 Redskins Ō n 14 Cowboys 0 17 0 21 38

DAL -- Witten 8 pass from Prescott (Bailey kick)

DAL -- FG Bailey 24

DAL -- Switzer 83 punt return (Bailey kick)
WAS -- Grant 20 pass from Cousins (Rose kick)
DAL -- Bryant 13 pass from Prescott (Bailey kick) WAS -- Doctson 14 pass from Cousins (Rose kick)

DAL -- Morris 1 run (Bailey kick)

DAL -- R. Smith 1 run (Bailey kick)

	Redskins	Cowboys
First Downs	15	21
Total Net Yards	280	275
Net Yards Rushing		
Net Yards Passing	224	93
Atts-Comps	37-26	22-11
Sacked/Yards		
Had Intercepted	2	0
Punts-Average	5-42.6	5-42.2
Fumbles-Lost		
Penalties-Yards	7-43	3-25
Time of Possession		

Rushing
Redskins – Perine, 12 for 38; Marshall, 4 for 12; Cousins, 3 for 6.

**Cowboys** – Morris, 27 for 127, 1 TD; Prescott, 5 for 28; R. Smith, 10 for 27, 1 TD.

**Passing Redskins** – Cousins, 26-of-37, 251 yards, 2 TD, 2 INT. Cowboys - Prescott, 11-of-22, 102 yards, 2 TD, 0 INT.

Receiving

Redskins – Grant, 5 for 76, 1 TD; Crowder, 5 for 67; Marshall, 5 for 24; Perine, 3 for 31; Doctson, 3 for 26, 1 TD; Paul, 3 for 12; Davis, 2 for 15. **Cowboys** – Bryant, 5 for 61, 1 TD; Williams, 2 for 21; Beasley, 2 for 14; Witten, 1 for 8, 1

TD; Brown, 1 for -2.

						20	17 SE	ASON	DRIV	E CH	IART	S					
Drive	Time Start	Time End	Elapsed Time	How Ball Obtained	Start Yd. Line	Plays/ Yards	Last Yd. Line	Result	Drive	Time Start	Time End	Elapsed Time	How Ball Obtained	Start Yd. Line	Plays/ Yards	Last Yd. Line	Result
1	15:00	11:07	3:53	Kickoff	DAL 24	8/33	NYG 43	Punt	1	11:07	9:23	1:44	Punt	NYG 6	3/-1	NYG 5	Punt
3	9:23 5:23	6:25 12:45	2:58 7:38	Punt Punt	DAL 46 DAL 29	9/51 14/51	NYG 3 NYG 30	FG FG	3	6:25 12:45	5:23 9:27	1:02 3:18	Kickoff Kickoff	NYG 25 NYG 11	3/5 5/23	NYG 30 NYG 34	Punt Punt
4	9:27	6:44	2:43	Punt	DAL 21	6/35	NYG 44	Punt	4 5	6:44	3:48	2:56	Punt	NYG 9	4/15	NYG 19	Punt
5 6	3:48 1:19	1:41 :05	2:07 1:14	Punt Punt	DAL 35 DAL 24	6/44 7/51	NYG 12 NYG 25	TD FG	6	1:41 0:05	1:19 0:00	0:22 0:05	Kickoff Kickoff	NYG 25 NYG 25	3/8 1/-1	NYG 33 NYG 25	Punt Half
7	5:16	1:38	3:38	Kickoff	DAL 18	5/40	NYG 42	Punt	7	15:00	5:16	9:44	Kickoff	NYG 25	16/68	DAL 7	FG
8 9	12:36 7:48	8:26 1:55	4:10 5:53	Punt INT	DAL 20 DAL 48	9/48 11/39	NYG 42 NYG 18	Punt FG	8	1:38 8:26	12:36 7:48	4:02 0:38	Punt Punt	NYG 10 NYG 10	8/25 2/31	NYG 45 NYG 41	Punt INT
	7.40	1.00	0.00	1111	DAL 40	11/00	141010	10	10	1:55	0:00	1:55	Kickoff	NYG 14	9/60	DAL 35	Game
				COWE	onve								BRONG	202			
1	15:00	13:10	1:50	Kickoff	DAL 25	3/9	DAL 34	Punt	1	13:10	9:25	3:45	Punt	DEN 22	8/78	DAL 10	TD
2 3	9:25 2:24	6:23 14:48	3:02 2:36	Kickoff Miss FG	DAL 25 DAL 39	4/15 6/22	DAL 40 DEN 39	Punt Punt	3	6:23 14:48	2:24 13:25	3:59 1:23	Punt Punt	DEN 6 DEN 20	10/63 3/-11	DAL 31 DEN 25	Miss FG Fumble
4	13:25	12:39	0:46	Fumble	DEN 3	2/3	DEN 3	TD	4	12:39	5:54	6:45	Kickoff	DEN 19	14/81	DAL 16	TD
5	5:54 1:38	4:20 0:02	1:34 1:36	Kickoff	DAL 25 DAL 25	3/-4 8/37	DAL 21 DEN 38	Punt FG	5 6	4:20 0:02	1:38 0:00	2:42 0:02	Punt Kickoff	DEN 49 DEN 25	8/51 1/-1	DAL 6 DEN 25	TD Half
7	7:56	6:28	1:28	Kickoff Kickoff	DAL 25	2/10	DEN 36	INT	7	15:00	7:56	7:04	Kickoff	DEN 25	15/75	DEN 25	TD
8	6:14	2:10	4:04	Kickoff	DAL 25	11/33	DEN 42	Downs	8	6:28	6:14	0:14	INT	DAL 23	2/23	DAL 23	TD
9 10	1:59 12:23	14:24 11:33	2:35 0:50	INT Punt	DEN 39 DAL 19	6/39 3/7	DEN 28 DAL 26	TD Punt	9 10	2:10 14:24	1:59 12:23	0:11 2:01	Downs Kickoff	DEN 42 DEN 25	1/0 3/8	DEN 42 DEN 33	INT Punt
11	6:13	3:46	2:27	Punt	DAL 35	8/58	DEN 7	Downs	11	11:33	6:13	5:20	Punt	DEN 6	6/24	<b>DEN 30</b>	Punt
12 13	3:22 0:53	0:53 0:00	2:29 0:53	Punt Kickoff	DEN 37 DAL 25	9/31 2/8	DEN 6 DAL 33	INT Game	12	3:46	3:22	0:24	Downs	DEN 7	3/3	DEN 10	Punt
		2.00	0.00														
1	9:59	8:05	1:54	COWE Kickoff	DAL 25	3/3	DAL 28	Punt	1	15:00	9:59	5:01	CARDIN Kickoff	ALS ARZ 18	8/82	DAL 25	TD
2	14:07	12:34	1:33	Miss FG	DAL 26	3/1	DAL 27	Punt	2	8:05	14:07	8:58	Punt	ARZ 20	15/62	DAL 18	Miss FG
3 4	9:28 2:21	4:24 1:11	5:04 1:10	Punt Punt	DAL 6 ARZ 33	7/45 3/33	ARZ 49 ARZ10	Punt TD	3	12:34 4:24	9:28 2:21	3:06 2:03	Punt Punt	ARZ 44 ARZ 10	6/15 3/-5	DAL 41 ARZ 5	Punt Punt
5	15:00	12:15	2:45	Kickoff	DAL 25	5/16	ARZ 49	Punt	5	1:11	0:00	1:11	Kickoff	ARZ 25	2/5	ARZ 24	Half
6	10:29	8:31	1:58	Punt	ARZ 46	4/46	ARZ 15	TD	6	12:15	10:29	1:46	Punt	ARZ 7	3/4	ARZ 11	Punt
7 8	5:45 3:13	4:45 1:05	1:00 2:08	Punt Kickoff	DAL 11 DAL 23	3/0 4/23	DAL 11 DAL 46	Punt Punt	7 8	8:31 4:45	5:45 3:13	2:46 1:32	Kickoff Punt	ARZ 22 ARZ 46	6/16 3/54	ARZ 38 DAL 15	Punt TD
9	14:45	11:52	2:53	Punt	50	5/50	ARZ 37	TD	9	1:05	14:45	1:20	Punt	ARZ 4	3/9	ARZ 13	Punt
10 11	6:35 4:03	4:57 2:57	1:38 1:06	Kickoff Punt	DAL 25 DAL 38	4/75 3/-3	ARZ 8 DAL 35	TD Punt	10 11	11:52 4:57	6:35 4:03	5:17 0:54	Kickoff Kickoff	ARZ 25 ARZ 25	16/56 3/-5	DAL 19 ARZ 20	FG Punt
12	0:36	0:00	0:36	Downs	DAL 3	1/-1	DAL 3	Game	12	2:57	0:36	2:21	Punt	ARZ 13	9/85	DAL 2	Downs
				COWE	BOYS				_				RAM	S			
1	15:00	11:30	3:30	Kickoff	DAL 20	7/64	LA 16 LA 10	FG	1	11:30	7:07 12:39	4:23	Kickoff	LA 16	9/53	DAL 31	FG
3	7:07 12:39	14:05 10:53	8:02 1:46	Kickoff Kickoff	DAL 19 DAL 25	15/81 4/75	LA 10 LA 1	TD TD	2	14:05 10:53	8:29	1:26 2:24	Kickoff Kickoff	DAL 35 LA 25	5/9 5/12	DAL 26 LA 37	FG Punt
4	6:33	1:51	4:42	Kickoff	DAL 25	9/75	LA 10	TD	4	8:29	6:33	1:56	Muffed Punt		5/18	DAL 7	TD
5 6	13:10 7:26	10:41 4:58	2:29 2:28	Punt Kickoff	DAL 14 DAL 25	5/15 5/22	DAL 29 DAL 47	Punt Punt	<u>5</u>	1:51 15:00	0:00 13:10	1:51 1:50	Kickoff Kickoff	LA 25 LA 21	8/49 3/3	DAL 26 LA 24	FG Punt
7	2:59	1:22	1:37	Kickoff	DAL 25	3/4	DAL 29	Punt	7	10:41	7:26	3:15	Punt	LA 34	8/54	DAL 12	FG
8 9	11:56 9:41	11:00 7:11	0:56 2:30	Kickoff Kickoff	DAL 21 DAL 25	3/1 5/75	DAL 22 LA 28	INT TD	8	4:58 1:22	2:59 11:56	1:59 4:26	Punt Punt	LA 10 LA 12	4/90 11/78	LA 47 DAL 10	TD FG
10	1:55	0:27	1:28	Kickoff	DAL 25		LA 48	Downs	10	11:00	9:41	1:19	INT	DAL 29	4/4	DAL 25	FG
									11 12	7:11 0:27	5:16 0:00	5:16 0:27	Kickoff Downs	LA 17 LA 39	12/68 1/-1	DAL 15 LA 39	FG Game
									<u> </u>	0.27	0.00	U.LI			., .	Littoo	Curric
1	15:00	8:24	6:36	COWE Kickoff	DAL 25	12/75	GB 2	TD	1	8:24	4:01	4:23	PACKE Kickoff	<b>RS</b> GB 25	8/75	DAL 10	TD
2	4:01	13:37	5:24	Kickoff	DAL 25	11/75	GB 5	TD	2	13:37	12:06	1:31	Kickoff	GB 25	3/-16	GB 9	Punt
3 4	12:06 0:54	6:10 0:00	5:56 0:54	Punt Kickoff	DAL 43 DAL 25	10/57 5/19	GB 10 50	TD Half	<u>3</u>	6:10 15:00	0:54 11:09	5:16 3:51	Kickoff Kickoff	GB 25 GB 25	13/75 9/71	DAL 7 DAL 4	TD FG
5	11:09	7:37	3:32	Kickoff	DAL 25	6/20	50	Punt	5	7:37	14:54	7:43	Punt	GB 25 GB 12	14/88	DAL 4 DAL 10	TD
6	14:54	11:45	3:09	Kickoff	DAL 25	8/50	GB 25	FG	6	11:45	10:37	1:08	Kickoff	GB 19	3/9	GB 28	Punt
, 8	10:37 9:56	9:56 1:13	0:41 8:43	Punt Kickoff	DAL 12 DAL 21	2/3 17/79	DAL 15 GB 11	INT TD	7	1:13	0:11	1:02	Kickoff	GB 25	9/75	DAL 12	TD
9	0:11	0:00	0:11	Kickoff	DAL 25	2/28	DAL 25	Fumble									
				COWE	BOYS								49ER	S			
1	15:00	14:00	1:00	Kickoff	DAL 25	3/5	DAL 30	Punt	1	12:42	11:24	1:18	Kickoff	SF 25	3/1	SF 26	Punt
2 3	14:00 11:24	12:42 7:56	1:18 3:28	Fumble Punt	SF 20 DAL 26	3/20 7/74	SF 1 SF 25	TD TD	2	7:56 2:15	4:28 0:29	3:28 1:46	Kickoff Punt	SF 23 SF 10	9/53 4/35	DAL 24 SF 45	FG Punt
J	4:28	2:15	2:13	Kickoff	DAL 25	4/30	SF 45	Punt	4	10:26	5:49	4:37	Kickoff	SF 14	7/28	SF 42	Punt
3 4	0:29	10:26	5:03 1:33	Punt Punt	DAL 14 DAL 6	12/86 3/3	SF 18 DAL 9	TD Punt	<u>5</u>	4:16 15:00	0:36 11:12	3:40 3:48	Punt Kickoff	SF 40 SF 25	9/41 9/47	DAL 5 DAL 28	Fumble Downs
5 5 6		4:16				5/0											
5 5 6 7	5:49 0:36	4:16 0:00	0:36	Fumble	DAL 19	4/28	DAL 45	Half	7	10:58	8:27	2:31	Kickoff	SF 28	6/7	SF 35	Punt
5 6 7	5:49 0:36 11:12	0:00 10:58	0:36 0:14	Fumble Downs	DAL 28	1/72	DAL 28	TD	8	0:43	0:00	0:43	Kickoff	SF 25	3/4	SF 42	Fumble
3 4 5 6 7 8 9	5:49 0:36	0:00	0:36	Fumble													

## 2017 SEASON DRIVE CHARTS, cont.

	Time	Time	Elapsed	How Ball	Start	Plays/	Last			Time	Time		How Ball	Start	Plays/	Last	
Drive	Start	End	Time	Obtained COWB	Yd. Line	Yards	Yd. Line	Result	Drive	Start	End	Time	Obtained REDSF	Yd. Line	Yards	Yd. Line	Result
1	15:00	14:52	0:08	Kickoff	DAL 25	1/4	DAL 25	Fumble	1	14:52	13:13	1:39	Fumble	DAL 29	4/9	DAL 20	FG
2	13:13	10:32	2:41	Kickoff	DAL 25	5/75	WAS 13	TD	2	10:32	6:36	3:56	Kickoff	WAS 25	7/75	DAL 1	TD
3 4	6:36 10:04	12:57 8:00	8:39 2:04	Kickoff Kickoff	DAL 25 DAL 25	14/44 3/-3	WAS 31 DAL 22	MISS FG Punt	3	12:57 8:00	10:04 2:59	2:53 5:01	Missed FG Punt	WAS 39 WAS 27	7/38 8/55	DAL 23 DAL 18	FG BLK FG
5	2:59	2:20	0:39	Blocked FG		2/2	WAS 1	TD	5	2:20	0:59	1:21	Kickoff	WAS 25	5/17	WAS 42	Punt
6	0:59	0:19	0:40	Punt	DAL 9	3/7	DAL 16	Punt	6	0:19	0:00	0:19	Kickoff	WAS 40	1/-7	WAS 40	Half
7	12:23	8:39	3:44	Fumble	WAS 45	9/27	WAS 18	FG FO	7	15:00	12:23	2:37	Punt	WAS 21	6/24	50	Fumble
8 9	8:31 4:40	6:23 0:38	2:08 4:02	Fumble Punt	WAS 26 DAL 43	4/-4 10/48	WAS 30 WAS 9	FG FG	8 9	8:39 6:23	8:31 4:40	0:08 1:43	Kickoff Kickoff	WAS 21	0/0 3/-2	WAS 19	Fumble Punt
10	13:36	8:43	4:53	Punt	DAL 37	9/44	WAS 19	FG	10	0:38	13:36	2:02	Kickoff	WAS 25	3/4	WAS 29	Punt
11	4:35	0:54	3:41	Kickoff	DAL 14	8/31	DAL 45	Punt	11	8:43	4:35	4:08	Kickoff	WAS 25	14/75	DAL 1	TD
									12 13	0:54 0:21	0:21 0:00	0:33 0:21	Punt Kickoff	WAS 12 WAS 25	2/4 1/10	WAS 16 WAS 25	INT
									13	0.21	0.00	0.21	NICKUII	WA3 23	1/10	WA3 23	Game
				COWB									CHIE				
1	15:00	11:44	3:16	Kickoff	DAL 25	6/28	KC 47	Punt	1	11:44	10:05	1:39	Punt	KC 13	3/1	KC 14	Punt
2 3	10:05 6:34	8:37 2:36	1:28 3:58	Punt Punt	DAL 37 DAL 39	3/0 7/61	DAL 37 KC 6	Punt TD	3	8:37 2:36	6:34 13:53	2:03 3:43	Punt Kickoff	KC 13 KC 25	3/2 7/33	KC 15 DAL 42	Punt Punt
4	13:53	12:27	1:26	Punt	DAL 20	3/3	DAL 23	Punt	4	12:27	7:19	5:08	Punt	KC 36	9/44	DAL 20	FG
5	7:19	3:20	3:59	Klckoff	DAL 25	8/28	KC 47	Punt	5	3:20	1:44	1:36	Punt	KC 18	4/25	KC 43	Punt
6 7	1:44 9:06	0:13 3:29	1:31 5:37	Punt	DAL 18 DAL 25	7/82 12/75	KC 10	TD TD	6	0:13 15:00	0:00 9:06	0:13 5:54	Kickoff Klckoff	KC 37 KC 38	2/63 9/62	KC 44 DAL 2	TD TD
8	0:44	8:58	6:46	Kickoff Punt	DAL 25	13/87	KC 7	TD	8	3:29	9:06 0:44	2:45	Kickoff	KC 38 KC 25	9/62 3/-6	KC 19	Punt
9	5:05	1:49	3:16	INT	DAL 39	6/18	KC 43	Punt	9	8:58	5:05	3:53	Kickoff	KC 22	10/35	DAL 43	INT
									10	1:49	0:00	1:49	Punt	KC 2	6/41	KC 35	Game
_				COWB	ove								EAL C	ONC			
1	15:00	9:09	5:51	Kickoff	DAL 25	9/33	ATL 42	Punt	1	9:09	7:49	1:20	FALCO Punt	ATL 10	3/3	ATL 13	INT
2	7:49	6:19	1:30	Int	ATL 21	4/21	ATL 11	TD	2	6:19	0:00	6:19	Kickoff	ATL 23	11/45	DAL 32	FG
3	15:00	10:57	4:03	Kickoff	DAL 31	6/27	ATL 42	Punt	3	10:57	6:55	4:02	Punt	ATL 2	7/20	ATL 22	Punt
4 5	6:55 1:31	4:56 0:08	1:59 1:23	Punt Kickoff	DAL 48 DAL 25	3/-6 8/31	DAL 42 ATL 39	Punt Fumble	4 5	4:56 0:08	1:31 0:00	3:25 0:08	Punt Fumble	ATL 20 ATL 44	9/80 2/0	DAL 1 ATL 44	TD Half
6	8:26	2:29	5:57	Kickoff	DAL 30	10/50	ATL 20	MISS FG	6	15:00	8:26	6:34	Kickoff	ATL 25	11/75	DAL 3	TD
7	13:48	12:23	1:25	Kickoff	DAL 25	3/-9	DAL 16	Punt	7	2:29	13:48	3:41	MISS FG	ATL 28	7/72	DAL 1	TD
8 9	8:28	4:11	4:17	Kickoff	DAL 17		ATL 20	Downs	8 9	12:23	8:28	3:55	Punt	ATL 43	8/46	DAL 11	FG
9 10	3:48 1:01	3:20 0:00	0:28 1:01	Punt Downs	DAL 27 DAL 26	2/0 2/14	DAL 35 DAL 34	Fumble Game	10	4:11 3:20	3:48 1:01	0:23 2:19	Downs Fumble	ATL 31 DAL 27	3/-2 5/1	ATL 29 DAL 31	Punt Downs
1	15:00	13:22	1:38	COWB Kickoff	OYS PHI 37	4/7	PHI 30	FG	1	13:22	9:03	4:19	EAGL Kickoff	PHI 25	8/75	DAL 4	TD
2	9:03	3:16	5:47	Kickoff	DAL 26	11/65	PHI 9	FG	2	3:16	1:21	1:55	Kickoff	PHI 23	5/32	DAL 45	Punt
3	1:21	1:07	0:14	Punt	DAL 20	2/0	DAL 20	INT	3	1:07	0:13	0:54	INT	DAL 15	4/-1	DAL 16	MISS FG
4	0:13 13:11	14:14	0:59	MISS FG	DAL 24	3/6	DAL 30	Punt	4 5	14:14 12:14	13:11	1:03	Punt	PHI 22	3/5 3/5	PHI 27 PHI 14	Punt
5 6	10:37	12:14 9:04	0:57 1:33	Punt Punt	DAL 28 DAL 25	3/2 3/-7	DAL 30 DAL 18	Punt INT	6	9:04	10:37 8:14	1:37 0:50	Punt INT	PHI 9 DAL 46	3/3	DAL 44	Punt Punt
7	8:14	0:55	7:19	Punt	DAL 12	15/59	PHI 29	FG	7	0:55	0:02	0:53	Kickoff	PHI 25	3/2	PHI 27	Punt
8	0:02	0:00	0:02	Punt	DAL 26	1/-1	DAL 26	Half	8	15:00	10:56	4:04	Kickoff	PHI 25	8/75	DAL 11	TD
9	10:56	8:08	2:48	Kickoff	DAL 29	5/32	PHI 39	Punt	9 10	8:08 2:50	5:40 12:02	2:28	Punt	PHI 10	5/90	DAL 11	TD TD
10 11	5:40 12:02	2:50 10:43	2:50 1:19	Kickoff Kickoff	DAL 25 DAL 40	5/20 3/-3	DAL 45 DAL 45	Punt Fumble	11	7:01	3:14	5:48 3:47	Punt INT	PHI 15 PHI 10	11/85 5/21	DAL 17 PHI 31	Punt
12	10:43	7:01	3:42	Kickoff	DAL 34	8/55	PHI 11	INT	12	1:51	0:00	1:51	Punt	PHI 25	3/-3	PHI 23	Game
13	3:14	1:51	1:23	Punt	DAL 24	3/-5	DAL 19	Punt									
				COWB	OVS								CHARG	EDS			
1	15:00	12:58	2:02	Kickoff	DAL 21	3/9	DAL 30	Punt	1	12:58	8:58	4:00	Punt	LAC 13	8/70	DAL 17	MISS FG
2	8:58	3:46	5:12	MISS FG	DAL 25	9/24	DAL 49	Punt	2	3:46	13:28	5:18	Punt	LAC 7	9/89	DAL 16	Downs
3	13:28	8:55 0:16	4:33	Downs	DAL 4	7/28	DAL 32	Punt	3 4	8:55	1:56	6:59	Punt	LAC 30	14/66 1/-1	DAL 4 LAC 16	FG
		0.10	1:40	Kickoff Kickoff	DAL 33 DAL 34	5/18 7/22	LAC 49 LAC 44	Punt Punt	5	0:16 15:00	0:00 8:59	0:16 6:01	Punt Kickoff	LAC 16 LAC 23	10/77	DAL 3	Half TD
5	1:56 8:59		3:14		D/ L O I				6	5:45	1:46	3:59	Punt	LAC 8	8/92	DAL 27	TD
5 6	1:56 8:59 1:46	5:45 12:48	3:14 3:58	Kickoff	DAL 19	9/81	LAC 2	TD									TD
5 6 7	8:59 1:46 9:58	5:45 12:48 7:41	3:58 2:17	Kickoff Kickoff	DAL 25	6/62	LAC 13	INT	7	12:48	9:58	2:50	Kickoff	LAC 25	6/75	DAL 42	
5 6 7 8	8:59 1:46	5:45 12:48	3:58	Kickoff						12:48 6:42	9:58 0:00		Kickoff INT			DAL 42 DAL 5	Game
5 6 7 8	8:59 1:46 9:58	5:45 12:48 7:41	3:58 2:17	Kickoff Kickoff	DAL 25 DAL 25	6/62	LAC 13	INT	7			2:50		LAC 25 LAC 43	6/75		
5 6 7 8	8:59 1:46 9:58 7:41	5:45 12:48 7:41 6:42	3:58 2:17 0:59	Kickoff Kickoff Klckoff  COWB	DAL 25 DAL 25 OYS DAL 25	6/62 3/14	DAL 29	INT INT	7 8 1	13:24	0:00	2:50 6:42 3:14	REDSI-	LAC 25 LAC 43 KINS WAS 33	6/75 12/51 5/24	DAL 5	Game Punt
7 8 1 2	8:59 1:46 9:58 7:41 15:00 10:10	5:45 12:48 7:41 6:42 13:24 8:52	3:58 2:17 0:59 1:36 1:18	Kickoff Kickoff Klckoff  COWB  Kickoff Punt	DAL 25 DAL 25  OYS DAL 25 DAL 10	6/62 3/14 3/4 3/-6	DAL 29 DAL 4	INT INT Punt Punt	7 8 1 2	6:42 13:24 8:52	0:00 10:10 6:01	2:50 6:42 3:14 2:51	REDSP Punt Punt	LAC 25 LAC 43 (INS WAS 33 DAL 49	6/75 12/51 5/24 7/33	DAL 5 DAL 43 DAL 16	Game Punt INT
5 6 7 8 1 2 3 4	8:59 1:46 9:58 7:41	5:45 12:48 7:41 6:42	3:58 2:17 0:59	Kickoff Kickoff Klckoff  COWB	DAL 25 DAL 25 OYS DAL 25	6/62 3/14	DAL 29	INT INT	7 8 1 2 3 4	13:24	0:00	2:50 6:42 3:14	REDSI-	LAC 25 LAC 43 KINS WAS 33	6/75 12/51 5/24	DAL 5	Game Punt
7 8 1 2	8:59 1:46 9:58 7:41 15:00 10:10 6:01 4:25 1:52	5:45 12:48 7:41 6:42 13:24 8:52 4:25 3:25 10:43	3:58 2:17 0:59 1:36 1:18 1:36 1:00 6:09	Kickoff Kickoff COWB Kickoff Punt INT Fumble Punt	DAL 25 DAL 25 DAL 25 DAL 10 DAL 16 WAS 43 DAL 41	3/4 3/-6 3/9 3/1 11/59	DAL 29 DAL 25 WAS 42 WAS 8	Punt Punt Punt Punt Punt TD	7 8 1 2 3 4 5	13:24 8:52 3:25 10:43 5:29	0:00 10:10 6:01 1:52 9:43 3:46	2:50 6:42 3:14 2:51 1:33 1:00 1:43	Punt Punt Punt Kickoff Kickoff	LAC 25 LAC 43 (INS WAS 33 DAL 49 WAS 1 WAS 18 WAS 25	6/75 12/51 5/24 7/33 3/8 3/1 3/3	DAL 43 DAL 16 WAS 9 WAS 24 WAS 28	Punt INT Punt Fumble Punt
7 8 1 2 3 4	8:59 1:46 9:58 7:41 15:00 10:10 6:01 4:25 1:52 9:43	5:45 12:48 7:41 6:42 13:24 8:52 4:25 3:25 10:43 5:29	3:58 2:17 0:59 1:36 1:18 1:36 1:00 6:09 4:14	Kickoff Kickoff COWB Kickoff Punt INT Fumble Punt Fumble	DAL 25 DAL 25 DAL 25 DAL 10 DAL 16 WAS 43 DAL 41 WAS 19	3/4 3/-6 3/9 3/1 11/59 7/13	DAL 29 DAL 25 WAS 42 WAS 8 WAS 6	Punt Punt Punt Punt Punt TD FG	7 8 1 2 3 4 5 6	13:24 8:52 3:25 10:43 5:29 3:46	0:00 10:10 6:01 1:52 9:43 3:46 0:59	2:50 6:42 3:14 2:51 1:33 1:00 1:43 2:47	REDSP Punt Punt Punt Kickoff Kickoff Kickoff	UNS  WAS 33 DAL 49 WAS 1 WAS 18 WAS 25 WAS 25	6/75 12/51 5/24 7/33 3/8 3/1 3/3 9/75	DAL 43 DAL 16 WAS 9 WAS 24 WAS 28 DAL 20	Punt INT Punt Fumble Punt TD
7 8 1 2 3 4	8:59 1:46 9:58 7:41 15:00 10:10 6:01 4:25 1:52 9:43 0:59	5:45 12:48 7:41 6:42 13:24 8:52 4:25 3:25 10:43 5:29 0:00	3:58 2:17 0:59 1:36 1:18 1:36 1:00 6:09 4:14 0:59	Kickoff Kickoff Klckoff  COWB Kickoff Punt INT Fumble Punt Fumble Kickoff	DAL 25 DAL 25 DAL 25 DAL 25 DAL 10 DAL 16 WAS 43 DAL 41 WAS 19 DAL 25	3/4 3/-6 3/9 3/1 11/59 7/13 6/24	DAL 29 DAL 25 WAS 42 WAS 8 WAS 6 DAL 49	Punt Punt Punt Punt TD FG Downs	7 8 1 2 3 4 5 6	13:24 8:52 3:25 10:43 5:29 3:46 15:00	0:00 10:10 6:01 1:52 9:43 3:46 0:59 12:01	2:50 6:42 3:14 2:51 1:33 1:00 1:43 2:47 2:59	Punt Punt Kickoff Kickoff Kickoff Kickoff	UNS  WAS 33 DAL 49 WAS 1 WAS 18 WAS 25 WAS 25 WAS 30	6/75 12/51 5/24 7/33 3/8 3/1 3/3 9/75 6/21	DAL 43 DAL 16 WAS 9 WAS 24 WAS 28 DAL 20 DAL 49	Punt INT Punt Fumble Punt TD
7 8 1 2 3 4	8:59 1:46 9:58 7:41 15:00 10:10 6:01 4:25 1:52 9:43	5:45 12:48 7:41 6:42 13:24 8:52 4:25 3:25 10:43 5:29	3:58 2:17 0:59 1:36 1:18 1:36 1:00 6:09 4:14	Kickoff Kickoff COWB Kickoff Punt INT Fumble Punt Fumble	DAL 25 DAL 25 DAL 25 DAL 10 DAL 16 WAS 43 DAL 41 WAS 19	3/4 3/-6 3/9 3/1 11/59 7/13	DAL 29 DAL 25 WAS 42 WAS 8 WAS 6	Punt Punt Punt Punt Punt TD FG	7 8 1 2 3 4 5 6	13:24 8:52 3:25 10:43 5:29 3:46	0:00 10:10 6:01 1:52 9:43 3:46 0:59	2:50 6:42 3:14 2:51 1:33 1:00 1:43 2:47	REDSP Punt Punt Punt Kickoff Kickoff Kickoff	UNS  WAS 33 DAL 49 WAS 1 WAS 18 WAS 25 WAS 25	6/75 12/51 5/24 7/33 3/8 3/1 3/3 9/75	DAL 43 DAL 16 WAS 9 WAS 24 WAS 28 DAL 20	Punt INT Punt Fumble Punt TD
7 8 1 2 3 4	8:59 1:46 9:58 7:41 15:00 10:10 6:01 4:25 1:52 9:43 0:59 12:01	5:45 12:48 7:41 6:42 13:24 8:52 4:25 3:25 10:43 5:29 0:00 10:05	3:58 2:17 0:59 1:36 1:18 1:36 1:00 6:09 4:14 0:59	Kickoff Kickoff Kickoff COWB Kickoff Punt INT Fumble Punt Fumble Kickoff Punt	DAL 25 DAL 25 DAL 25 DAL 10 DAL 16 WAS 43 DAL 41 WAS 19 DAL 25 DAL 13	3/4 3/-6 3/9 3/1 11/59 7/13 6/24 5/18	DAL 29 DAL 29 DAL 4 DAL 25 WAS 42 WAS 8 WAS 6 DAL 49 DAL 31	Punt Punt Punt Punt Punt For Downs Punt	7 8 1 2 3 4 5 6 7 8	13:24 8:52 3:25 10:43 5:29 3:46 15:00 10:05	0:00 10:10 6:01 1:52 9:43 3:46 0:59 12:01 5:21	2:50 6:42 3:14 2:51 1:33 1:00 1:43 2:47 2:59 4:44	REDSH Punt Punt Punt Kickoff Kickoff Kickoff Kickoff Punt	UNS WAS 33 DAL 49 WAS 1 WAS 25 WAS 25 WAS 24	5/24 7/33 3/8 3/1 3/3 9/75 6/21 7/26	DAL 43 DAL 16 WAS 9 WAS 24 WAS 28 DAL 20 DAL 49 50	Punt INT Punt Fumble Punt TD Punt Punt
7 8 1 2 3 4 5 6 7 8 9	8:59 1:46 9:58 7:41 15:00 10:10 6:01 4:25 1:52 9:43 0:59 12:01 5:21 11:28	13:24 8:52 4:25 3:25 10:43 5:29 0:00 10:05 14:53 4:55	3:58 2:17 0:59 1:36 1:18 1:36 1:00 6:09 4:14 0:59 1:56 5:28 6:33	Kickoff Kickoff Kickoff Kickoff Kickoff Funt INT Fumble Punt Fumble Kickoff Punt Kickoff	DAL 25 DAL 25 DAL 25 DAL 10 DAL 16 WAS 43 DAL 41 WAS 19 DAL 25 DAL 13 DAL 16 DAL 25	3/4 3/-6 3/9 3/1 11/59 7/13 6/24 5/18 11/84 10/75	DAL 29 DAL 25 WAS 42 WAS 8 WAS 6 DAL 49 DAL 31 WAS 13 WAS 1	Punt Punt Punt Punt TD FG Downs Punt TD TD TD	7 8 1 2 3 4 5 6 7 8 9 10	13:24 8:52 3:25 10:43 5:29 3:46 15:00 10:05 14:53 4:55	0:00 10:10 6:01 1:52 9:43 3:46 0:59 12:01 5:21 11:28 4:16	2:50 6:42 3:14 2:51 1:33 1:00 1:43 2:47 2:59 4:44 3:25 0:39	REDSH Punt Punt Kickoff Kickoff Kickoff Kickoff Kickoff Kickoff Kickoff Kickoff Kickoff Kickoff	UNS WAS 33 DAL 49 WAS 1 WAS 18 WAS 25 WAS 25 WAS 30 WAS 24 WAS 13 WAS 25	5/24 7/33 3/8 3/1 3/3 9/75 6/21 7/26 9/87 4/0	DAL 43 DAL 16 WAS 9 WAS 24 WAS 28 DAL 20 DAL 49 50 DAL 14 WAS 25	





# 2017 NON-MEDIA GUIDE BIOS



PRO: The Cowboys traded for Bené Benwikere before the start of the 2017 regular season in order to bolster a secondary that saw an influx of youth in the offseason. A fourth-year player, Benwikere was originally drafted by Carolina in the fifth round (148th overall) of the 2014 NFL Draft. He brings 27 games of NFL experience to the Cowboys defensive backfield, and has career totals of 109 tackles, two interceptions, 21 pass breakups, three fumble recoveries and one sack. After playing two-plus seasons with the Panthers, Benwikere was waived on Oct. 7, 2016 and acquired by Miami. He was inactive for three games and then waived by the Dolphins before signing to Miami's practice squad. Benwikere signed with Cincinnati in the 2017 offseason and spent the entire training camp with the Bengals. His zone coverage skills and experience should give him a chance to contribute immediately in the Dallas secondary.

TRANSACTION SUMMARY:

1. Traded to Dallas for a 2019 draft selection.

Traded to Dallas for a 2019 draft selection. Signed with Cincinnati.

9/2/17: 2/15/17: 11/8/16: 10/7/16:

Waived by Miami and signed to Miami's practice squad (11/10). Waived by Carolina and acquired by Miami (10/10). Drafted in the fifth round (148th overall) by Carolina. 5/10/14:

2017 (Cincinnati):

 Signed with Cincinnati as a free agent and spent the entire offseason and training camp with the Bengals before being traded to Dallas. 2016 (Carolina/Miami):

Played in four games for Carolina, totaling 10 tackles, one interception and four pass breakups.

Was released on Oct. 7 and acquired off waivers by the Dolphins, where he was a healthy scratch for three games before being released and added to Miami's practice squad for the remainder of the season.

Intercepted a Trevor Siemian pass in third quarter at Denver (9/8)

Recorded four tackles and a pass defensed against San Francisco (9/18). Tallied four tackles and two passes defensed at Atlanta (10/2).

2015 (Carolina):

2015 (Carolina):
Started four-of-13 games played for the Panthers and registered career-bests in tackles (61), sacks (one) and passes defensed (10) despite missing three games towards the end of the season with a leg injury.
Recorded eight tackles and two pass breakups in the season opener at Jacksonville (9/13).
Registered six tackles and a season-best three passes defensed against Green Bay (11/8).
Made five tackles and recorded his lone-career sack, taking down Kirk Cousins and forcing a fumble, which he recovered, against Washington (11/22).
Was placed on Passon delivered that forciting the forciting and forcing a fumble of the forciting taking the forciting taking the forcing and forcing a fumble of the forcing taking the forcing taking the forcing taking the forcing taking the forcing taking the forcing taking the forcing taking the forcing taking the forcing taking the forcing taking the forcing taking the forcing taking taking the forcing taking taking taking the forcing taking ta

- Was placed on Reserve/Injured (leg) for the final three games of the regular season, forcing him to miss the Panthers postseason Super Bowl run. **2014 (Carolina):**
- Finished his rookie season with 38 tackles, two fumble recoveries, seven pass breakups and an interception, despite missing six games with an ankle injury

Recorded five tackles, one pass breakup and recovered a fumble in the season opener at Tampa Bay (9/7).
Returned to the filed after missing six games due to an ankle injury and made three tackles and a pass breakup at Minnesota (11/30).
Had his lone interception of the year the following week at New Orleans (12/7) to go along with six tackles.
Started both postseason games for the Panthers, recording three tackles and a pass defensed.

COLLEGE:

Played in 47 games with 30 starts at San Jose State, finishing his career tied for first in school history with 14 interceptions as a two-time All-Conference selection at cornerback with 214 tackles, 22 pass breakups and three forced fumbles on his career resume. First-team All-Mountain West Conference choice as a senior in 2013, starting 11 games and pacing the Spartans with five interceptions and 11

passes defensed.

First-team All-Western Athletic Conference selection as a junior in 2012, finishing first in the conference and tied for second in the nation with seven interceptions to go along with four passes defensed and 67 tackles.

Played in 10 games with two starts as a sophomore in 2011, notching 18 tackles, one interception and three passes defensed. As a freshman in 2010, played in 13 games with nine starts and compiled 74 tackles, one interception, four passes defensed and two forced furthers.

- PERSONAL: Attended Serra High School in Gardena, Calif., where he finished first-team all-state and was credited with 65 tackles, five pass break-ups and five interceptions as a senior in 2009.

Three-sport letterwinner played basketball and was a sprinter and jumper in track and field. Majored in sociology at San Jose State.

				Е	BENW	KEF	RE'S	NFL	TOT	ALS								
			DEFENS Sks-			INT	TERCEP	TIONS	3		FU	MBLES	REC					
Year Team GP-GS	ST	AT	TT	Yds	Ls	Prs	PBU	FF	No	Yds	Avg	Lg	TD	No	Yds	Avg	Lg	TD
2014 Carolina 10-6	28	10 -	38	0.0(0)	0(0)	2	7	1	1	0	$0.\check{0}$	0	0	2	6	3.0	6	0
2015 Carolina 13-4	52	9 -	61	1.0(-9)	3(-8)	0	10	1	0	0	0.0	0	0	1	0	0.0	0	0
2016 Carolina 4-4	9	1 -	10	0.0(0)	1(-1)	0	4	0	1	1	1.0	1	0	0	0	0.0	0	0
Miami0-0	0	0 -	0	0.0(0)	Ò(O)	0	0	0	0	0	0.0	0	0	0	0	0.0	0	0_
Totals27-14	89	20 -	109	1.0(-9)	4(-9)	2	21	2	2	1	0.5	1	0	3	6	2.0	6	0
Playoffs 2014 Carolina2-2	2	1 -	3	0.0(0)	0(0)	0	1	0	0	0	0.0	0	0	0	0	0.0	0	0

					NIKER	E'S C	AREER G	AME-BY-GAME						
Game	ST		4 (C TT	arolina) Sks- Yds	Tkl/ Ls	QB Prs	PBU	Game	ST	2015 (Card	olina) cont Sks- Yds	t. Tkl/ Ls	QB Prs	PBU
W-@ TB 9/7 W-Det 9/14 L-Pit 9/21 L-@ Bal 9/28 W-Chi 10/5 T-@ Cin 10/12	5 0 3 0 2	0 - 1 - 1 - 2 - 1 - INA	5 1 4 2 3 CTIV	e/Injured	-Ankle	1 1	1 2	W-@ Dal 11/26 W- @ NO 12/6 W- Atl 12/13 W-@ NYG 12/20 L-@Atl 12/27 . W- TB 1/3	5 4 4	0 - 5 1 - 5 0 - 4 RESERVI RESERVI RESERVI	E/INJURED E/INJURED E/INJURED	1(-1) -LEG -LEG -LEG		1
L-@ GB 10/19 L-Sea 10/26 L-NO 10/30 L-@ Phi 11/10 L-Atl 11/16 L-@ Min 11/30 W-@ NO 12/7	2 4	INA INA INA	CTIV CTIV CTIV	E/INJURED E/INJURED E/INJURED E/INJURED E/INJURED	-Ankle -Ankle -Ankle		1	Totals  Playoffs W- Sea 1/17/16 W-Ari 1/28/16 L-@Den 2/7/16 Totals	52	RESERVI	E/INJURED E/INJURED E/INJURED	-LEG		10
W- TB 12/14 W-Cle 12/21 W-@ Atl 12/28 Totals	4 3 5	0 – 0 – 2 –	3 7 <b>38</b>			2	2 1 <b>7</b>	<b>Game</b> L-@ Den 9/8	<b>ST</b> 2 3	<b>2016 (C AT TT</b> 0 - 2	arolina) Sks- Yds	Tkl/ Ls	QB Prs	PBU
Playoffs W- Ari 1/3/14 . L-@ Sea 1/10/14 Totals	1 4 1 <b>2</b>	0 - 1 - <b>1 -</b>	1 2 <b>3</b>				1 1	W-SF 9/18 L- Min 9/25 L-@ Atl 10/2 <b>Totals</b>	3 0 4 <b>9</b>	$     \begin{array}{rrr}       1 - & 4 \\       0 - & 0 \\       0 - & 4 \\       \hline       1 - & 10     \end{array} $		1(-1)		1 2 4
Game W-@ Jac 9/13 W-Hou 9/20 W-NO 9/27 W-@ TB 10/4. W-@ Sea 10/18 W-Phi 10/25 W-Ind 11/2 W- GB 11/8 W-@ Ten 11/15 W-Was 11/22 .	<b>ST</b> 7 5 4 1 2 3 6 3 3 5	201 AT 1 - 1 - 0 - 0 - 0 - 2 - 3 - 0 - 0 -	TT 8651238635	arolina) Sks- Yds	<b>Tkl/ Ls</b> 1(-3)	QB Prs	<b>PBU</b> 2 1 1 2 3	W- Pit 10/16 W- Buf 10/23 W- NYJ 11/6 W-@SD 11/13 W-@ LA 11/20 W-SF 11/27 L-@ Bal 12/4 W-Ari 12/11 W-@ NYJ 12/17 W-@ Buf 12/24 L-NE 1/1		PRACTIC PRACTIC PRACTIC PRACTIC PRACTIC PRACTIC	TIVE ´ TIVE			



PRO: The Dallas Cowboys brought back veteran linebacker Justin Durant to infuse some leadership and add depth at the second level of their defense in 2017. The Cowboys originally landed Justin Durant through free agency in 2013. Durant, an 11th-year pro, first came to Dallas after starting 68 of his 79 career games, playing in both Jacksonville (2007-10) and Detroit (2011-12). He started six of the 10 games he played in 2013, missing five games with a hamstring injury that landed him on Reserve/Injured, and tallied 30 tackles. He was named a team captain for Dallas in 2014 but was injured and only played in six games, making 59 tackles and four tackles for loss. Durant signed with Atlanta in 2015, and was a solid presence in their defense, playing in 13 games and tallying 82 tackles. He returned to Dallas in 2016 and put up good numbers on defense, posting 54 tackles, six pressures and a sack. A former second round draft pick (48th overall) by Jacksonville in 2007, Durant has started 92-of-121 games played and has recorded 809 tackles, 4.5 sacks, 32 tackles for loss, 23 pass breakups and three interceptions over his career.

#### TRANSACTION SUMMARY:

7/20/17: 7/18/16: 2/8/16: Signed a one-year contract with Dallas. Signed a one-year contract with Dallas. Released by Atlanta.

3/10/15: 10/29/14: 12/17/13: Signed with Atlanta as an unrestricted free agent. Placed on Reserve/Injured with an elbow injury. Placed on Reserve/Injured with a hamstring injury

3/27/13: 7/29/11: Signed with Dallas as an unrestricted free agent through 2014.

Signed with Detroit as an unrestricted free agent.

4/28/07: Drafted in the second round (48th overall) by Jacksonville.

2016 (Dallas):

Played in 13 games for the Cowboys, tallying 54 tackles, six pressures, one sack and a tackle for loss. In his return to the Cowboys, was third on the defense with eight stops against the N.Y. Giants (9/11). Einished third on the defense with nine tackles with a pair of hurries at Green Bay (10/16).

Topped 800 career tackles, finishing with three along with a pressure and a breakup against Baltimore (11/20). Logged one tackle in the playoff game against Green Bay (1/15/17).

Played in 13 games and started 12, tallying 77 tackles, three pass breakups and three tackles for loss for the Falcons. Recorded eight tackles and forced a fumble in the season-opening win over Philadelphia (9/14), then racked up a season-high 10 tackles with a pass breakup at the N.Y. Giants (9/21). Picked up nine tackles against Dallas in Week 3 (9/27). Recorded eight tackles in back-to-back weeks at Carolino (10/10).

Recorded eight tackles in back-to-back weeks at Carolina (12/13) and at Jacksonville (12/20). Finished with five tackles in the season finale against New Orleans (1/3/16).

2014 (Dallas):

Finished sixth on the team with 59 tackles, but only appeared in six games before being placed on Reserve/Injured with an elbow injury. Finished second on the defense with 11 tackles along with a quarterback hurry and a breakup against San Francisco (9/7).

Led the team with nine tackles, an interception, a forced fumble and two pass breakups at New Orleans (9/28). Posted a team-high 11 tackles, a tackle for loss, a quarterback hurry and a pass deflection at Seattle (10/12).

Tied the team lead with eight tackles along with a team-high three stops for losses before injuring his arm in the second half against Washington (10/27). 2013 (Dallas):

Started six of the 10 games he played in his first year in Dallas and posted 30 tackles, two for losses, two pressures, a breakup, one forced fumble and a fumble recovery.

Made his Cowboys debut in the season-opening win against the N.Y. Giants (9/8) and finished with three stops.

Posted six tackles and forced a fumble that was recovered by Sean Lee as a part of a defense that held St. Louis (9/22) to 18 first half yards.

Had one tackle and recovered a fumble for a return of five yards in his return to Detroit (10/27).

- Tallied seven tackles, one for a loss and a breakup before an injured hamstring sidelined him in the third quarter at New Orleans (11/10).
- Tallied seven tackles, one for a loss and a breakup before an injured hamstring sidelined him in the third quarter at New Orleans (11/10). Returned to action after missing three games (hamstring) and tallied two tackles, one for a loss, before re-injuring his hamstring in the second quarter against Green Bay (12/15). Did not return and landed on Reserve/Injured two days later.

  2012 (Detroit):

  Started 14-of-16 games and was second on the defense with 103 tackles to go with a half sack, seven tackles for losses and three breakups. In the home-opening win over St. Louis (9/9), led the team with a season-best 12 tackles, one for a loss.

  Was third on the squad at San Francisco (9/16) with seven stops before posting four solo stops at Tennessee (9/23). Led the Lions for the second time with eight tackles, one for a loss, in the overtime win at Philadelphia (10/14). Second on the team with seven tackles while notching his half sack and a pass breakup at Chicago (10/22). Had seven tackles (second on the team) against Seattle (10/28) before leading the unit for consecutive games with seven tackles against Jacksonville (11/4) and nine at Minnesota (11/11).

  On Thanksgiving Day against Houston (11/22), posted eight stops, one for a loss, and a deflection.

  2011 (Detroit):

  Started 12 of the 13 games he played, missing three games with a concussion, and finished with 68 tackles, one sack, a forced fumble and

Started 12 of the 13 games he played, missing three games with a concussion, and finished with 68 tackles, one sack, a forced fumble and

a pass breakup.

- Part of a defense that gave up 56 rushing yards a season-low road rushing total at Tampa Bay (9/11). In the home opener against Kansas City (9/18), led the defense with 11 tackles. Added six tackles in Detroit's overtime win at Minnesota (9/25). Was inactive with a concussion at Dallas (10/2), against Chicago (10/10) and against San Francisco (10/16). Returned to the starting lineup against Atlanta (10/23) and notched four tackles and a pass breakup. At Denver (10/30) had two tackles while limiting the Broncos to just 117 net passing yards.

Led the defense with seven tackles, with one for a loss, at Chicago (11/30). Posted his first sack of the season to go with three tackles against Green Bay (11/24).

Forced a fumble and tallied seven stops at Oakland (12/18).

#### Justin Durant, cont.

- Added his second sack of the season with a team-best 11 tackles against San Diego (12/24).
  In the season-finale at Green Bay (1/1/12), led the defense with nine stops.
- In a wild card game at New Orleans (1/7/12), finished with nine tackles.

#### 2010 (Jacksonville):

 Started nine of the 10 games he played, missing six with ankle and groin injuries, and finished the season third on the defense with 99 tackles along with five tackles for losses, three breakups and a fumble recovery.

Tied for the team-high with 11 tackles, with one for a loss, in the opener against Denver (9/12) before posting three tackles, one for a loss, in

11 plays at San Diego (9/19).

Sprained his ankle at the Chargers and missed the next three games but returned against Tennessee (10/18) with 13 tackles. Recovered a fumble to help the Jaguars to the win against Houston (11/14).

 Had his fifth double-digit tackle game of the season with 10 tackles against Cleveland (11/21).
 Suffered a groin injury after posting nine tackles against Oakland (12/12) and was inactive for the remaining three games of the season.
 2009 (Jacksonville):

 Moved from outside linebacker to the middle and started and started for the career-high 13 games, missing three starts due to injury and finished second and the club with 135 tackles posting double digit tackles for the career high 13 games, missing three starts due to injury and finished second and the club with 135 tackles against 10 tackles against Cleveland (11/21). on the club with 135 tackles, posting double-digit tackle figures five times.

Added one sack, an interception, two tackles for losses, three pressures and a forced fumble.

Led the team in the season opener at Indianapolis (9/13) with 14 tackles, then bettered that total the next week with a team-high 15 stops with a forced fumble against Arizona (9/20).

Posted a team-best 10 tackles at Houston (9/27) before finishing the contest against Tennessee (10/4) with nine stops.

- Was inactive at Seattle (10/11) and against St. Louis (10/18) with a hip injury but returned at Tennessee with a career best 17 tackles, playing all 67 snaps.
- Had consecutive nine-tackle games against Kansas City (11/8) and at the N.Y. Jets (11/15) but was inactive against Buffalo (11/22) after suffering a concussion in the Jets game.

  Played at San Francisco (11/29) and tallied eight tackles before adding eight tackles, a sack, an interception and two pressures against Hous-

ton (12/6) to earn AFC Defensive Player of the Week.

Surpassed 100 tackles for the second straight season after racking up 13 stops against Miami (12/13) then finished the season with seven-tackle games at New England (12/27) and at Cleveland (1/3/10).

2008 (Jacksonville):

Started 12-of-14 games played and placed third on the team with 113 tackles. Led the team with seven tackles for lost yardage along with six passes defensed and a pressure. Added three special teams stops.

Named to the USA Today All-Joe Team.

Posted eight stops in the opener at Tennessee (9/7).

Injured his groin in a start against Buffalo (9/14) and missed games at Indianapolis (9/21) and against Houston (9/28). Returned to the field against Pittsburgh (10/5) and notched 10 stops and a pass breakup.

- Started at Denver (10/12) to finish with six tackles, one for a loss, and a breakup.

  Had 11 tackles in a start against Cleveland (10/26) then played all snaps with 12 tackles at Detroit (11/9).

  Posted nine tackles and two special teams stops against Tennessee (11/16) before leading the team with two tackles for losses against Minnesota (11/23).
- Added six tackles and a pressure against Green Bay (12/14) before racking up 10 tackles and a breakup against Indianapolis (12/18). Played the entire game and tallied a season-best 14 tackles in the finale at Baltimore (12/28).

2007 (Jacksonville):

After being selected in the second round (48th overall) in the NFL Draft, started eight of the 13 games he played and recorded 71 tackles, three stops for losses, one sack, and an interception.

Led the team in two postseason starts with 31 tackles.

Led the team in two postseason starts with 31 tackles.

Made his NFL debut as a reserve in the opener against Tennessee (9/9) and notched a pair of special teams tackles.

Earned his first career start against Atlanta (9/16) and had his first six defensive stops.

Took over as the full-time starter against Buffalo (11/25) when Mike Peterson suffered a season-ending injury prior to the game and intercepted his first career pass while leading the team with 11 tackles.

Tallied 11 tackles at Indianapolis (12/2) before posting a then career-best 13 stops at Pittsburgh (12/16).

Had his first career sack, along with a team-best 12 tackles against Oakland (12/23).

Started a wild card playoff game at Pittsburgh (1/5/08) and led the team with 17 tackles - second in team playoff history.

In the AFC Divisional Playoff Game at New England (1/12/08) finished second on the defense with 14 stops.

COLLEGE:

Became the first student/athlete in Mid-Eastern Athletic Conference history to earn MEAC Defensive Player of the Year honors three times Started 39 of the 43 games he played at middle linebacker for Hampton and left second in school history with 353 tackles while adding 10.0

sacks, three fumble recoveries and four interceptions.

#### **PERSONAL:**

- Lettered four years in football at Wilson Bay High School in Florence, S.C.
- Member of the all-state team and twice named to the all-area squad as well as a member of the school's national honor society.

Majored in sports management at Hampton.

#### **COMMUNITY:**

- 2013 Taste of the NFL: The Ultimate Cowboys Tailgate Party benefiting North Texas Food Bank. 2013-14 Dallas Cowboys U High School Camp.

- Annual Team Holiday Hospital Visits.

  Make-A-Wish Foundation of North Texas.
- Kick Off Luncheon.

## **DURANT'S NFL TOTALS**

				DEFEN		OB				IN <sup>*</sup>	TERCEP	TIONS			FU	MBLES	REC	
Year Team GP-GS	ST	AT	TT	Sks- Yds	Tkl/ Ls	QB Prs	PBU	FF	No	Yds	Avg	Lg	TD	No	Yds	Avg	Lg	TD
2007 Jacksonville 13-8	51	20 -	71	1.0(-6)	3(-7)	5	2	0	1	2	2.0	2	0	0	0	0.0	0	0
2008 Jacksonville 14-12	81	32 –	113	0.0(0)	7(-21)	1	6	0	0	0	0.0	0	0	0	0	0.0	0	0
2009 Jacksonville 13-13	90	45 —	135	1.0(-6)	2(-6)	3	1	1	1	27	27.0	27	0	0	0	0.0	0	0
2010 Jacksonville 10-9	71	28 –	99	0.0(0)	5(-7)	0	3	0	0	0	0.0	0	0	1	0	0.0	0	0
2011 Detroit 13-12	53	15 —	68	1.0(0)	5(-12)	2	1	1	0	0	0.0	0	0	0	0	0.0	0	0
2012 Detroit 16-14	82	21 –	103	0.5(-4)	7(-14)	2	3	0	0	0	0.0	0	0	0	0	0.0	0	0
2013 Dallas10-6	20	10 -	30	0.0(0)	2(-8)	2	1	1	0	0	0.0	0	0	1	5	5.0	5	0
2014 Dallas6-6	40	19 -	59	0.0(0)	4(-6)	2	4	2	1	1	1.0	1	0	1	0	0.0	0	0
2015 Atlanta13-12	55	22 –	77	0.0(0)	Ò(O)	0	2	1	0	0	0.0	0	0	0	0	0.0	0	0
2016 Dallas13-0	33	21 –	54	1.0(-2)	1(-1)	6	4	0	0	0	0.0	0	0	0	0	0.0	0	0
Totals 121-92	576	233 -	809	4.5(-18)	32(-76)	21	23	4	3	30	10.0	27	0	3	5	1.7	5	0
Playoffs																		
2007 Jacksonville 2-2	23	8 –	31	0.0(0)	4(-6)	-	1	0	0	0	0.0	0	0	0	0	0.0	0	0
2011 Detroit 1-1	6	3 -	9	0.0(0)	Ò(-)	-	0	0	0	0	0.0	0	0	2	0	0.0	0	0
2014 Dallas0-0		R	ESERV	E/INJURÉ	D-ELBÒŴ					RES	ERVE/IN	JURED			RES	SERVE/IN	JURED	)
2016 Dallas1-0	1	0 -	1	0.0(0)	0(0)	-	0	0	0	0	0.0	0	0	0	0	0.0	0	0
Totals 4-3	30	11 -	41	0.0(0)	4(-6)	-	1	0	0	0	0.0	0	0	2	0	0.0	0	0

			DI	IRANT	'S CA	REER G
			Sks-	t) Tkl/	QB	
ST	AT	TT	Yds	Ls	Prs	PBU
2	4 – 0 –	6		1(-1)		
	ĪN.	ACTI\	/E/INJURED	)-Knee		
-	•	_			2	
'		Ĭ		DED	۷	
Ω			L/SUSI LIV			
	2 –	11		1(-4)	2	1
	1 -	13	1.0/.6)	1(0)	4	
6	<u>1 – </u>	7			1	
51	20 –	/1	1.U(-b)	3(-7)	5	2
12	5 –	17		2(-3)		
23	8 –	31		4(-6)		
23	-		cksonville	)		
ST	2008 AT	3 (Jac	cksonville Sks- Yds	` '	QB Prs	PBU
	2008 AT 0 - 1 -	3 (Jac TT	Sks- Yds	) Tki/ Ls		PBU
<b>ST</b> 8 2	2008 AT 0 - 1 - IN	<b>TT</b> 8 3 ACTIV	Sks-	Tkl/ Ls		
<b>ST</b> 8 2	2008 AT 0 - 1 - IN. 5 -	<b>TT</b> 8 3 ACTIV	Sks- Yds /e/injured	Tkl/ Ls )-Groin )-Groin 1(-9)		<b>PBU</b>
<b>ST</b> 8 2	2008 AT 0 - 1 - IN IN 5 - 0 - 6 - 1 -	TT 8 3 ACTIN ACTIN 10 6 11	Sks- Yds /e/injured	Tkl/ Ls )-Groin )-Groin 1(-9)		
<b>ST</b> 8 2	2008 AT 0 - 1 - IN IN 5 - 0 - 6 - 1 -	TT 8 3 ACTIN ACTIN 10 6 11 9 12	Sks- Yds /e/injured	Tkl/ Ls )-Groin )-Groin 1(-9)		1
<b>ST</b> 8 2	2008 AT 0 - 1 - IN IN 5 - 0 - 6 - 1 -	8 (Jac TT 8 3 ACTIN ACTIN 10 6 11 9 12 9 7	Sks- Yds /e/injured	Tkl/ Ls )-Groin )-Groin 1(-9)		1
<b>ST</b> 8 2	2008 AT 0 - 1 - IN IN 5 - 0 - 6 - 1 -	TT 8 3 ACTIN ACTIN 10 6 11 9 12	Sks- Yds /e/injured	Tkl/ Ls )-Groin )-Groin 1(-9)		1
<b>ST</b> 8 2	2008 AT 0 - 1 - IN IN 5 - 0 - 6 - 1 -	B (Jac TT 8 3 ACTIN ACTIN 10 6 11 9 12 9 7 4 4	Sks- Yds /e/injured	Tkl/ Ls )-Groin )-Groin 1(-9)	Prs	1 1 2 1
<b>ST</b> 8 2 5 6 5 8 8 8 5 2 4 4 7	2008 AT 0 - 1 - IN.IN. 5 - 6 - 1 - 2 - 2 - 3 - 5 - 5 - 6 - 1 - 2 - 3 - 5 - 6 - 6 - 7 - 8 - 8 - 9 - 9 - 9 - 9 - 9 - 9 - 9 - 9	8 (Jac TT 8 3 ACTIN ACTIN 10 6 11 9 12 9 7 4 4 6 10	Sks- Yds /E/INJUREI /E/INJUREI	Tkl/ Ls )-Groin )-Groin 1(-9)	Prs	1 1
<b>ST</b> 8 2 5 6 5 8 8 8 5 2 4 4 7 9	2008 AT 0 - 1 - IN IN IN IN 5 - 6 - 1 - 2 - 2 - 2 - 3 - 3 - 32 - 32 - 32	8 (Jac TT 8 3 ACTIN 10 6 11 9 12 9 7 4 4 6 10 14 113	Sks- Yds  /E/INJURED /E/INJURED	7(-21)	Prs 1	1 1 2 1 1 1
<b>ST</b> 82 5658885244779 <b>81</b>	2008 AT 0 - 1 - IN. IN. 5 - 0 - 1 - 2 - 2 - 2 - 3 - 2008 AT 2009	3 (Jac TT 8 3 ACTIV ACTIV 10 6 11 9 12 9 7 4 4 6 10 14 1113 O (Jac	Sks- Yds /E/INJUREI /E/INJUREI	Tkl/ Ls D-Groin 1(-9) 1(-1) 1(-3) 1(-2) 1(-3) 2(-3)	Prs 1	1 1 2 1 1 1
<b>ST</b> 82 56588885244479 <b>81</b> 113	2008 AT 0 - 1 - IN. IN. 5 - 0 - 1 - 2 - 2 - 2 - 3 - 2008 AT 2009	3 (Jac TT 8 3 ACTIN 10 6 11 9 77 4 4 6 6 10 14 113 9 (Jac TT 14 15	Sks- Yds  /E/INJURED  /E/INJURED  Cksonville Sks-	) Tkl/ Ls )-Groin )-Groin 1(-9) 1(-1) 1(-3) 1(-2) 1(-3) 2(-3) 7(-21) ) Tkl/	Prs  1 QB	1 1 2 1 1 6
<b>ST</b> 82 56588885244779 <b>81</b>	2008 AT 0 - 1 - IN IN IN 5 1 - 2 - 2 - 2 - 2 - 3 - 2 - 2 - 2 - 3 - 2 - 2	8 (Jac 8 3 ACTIN 10 6 11 9 12 9 7 4 4 6 10 14 113 9 (Jac 11 15 10 9	Sks- Yds  /E/INJURED  /E/INJURED  Cksonville Sks- Yds	7(-21)  Tkl/Ls  D-Groin  1(-9) 1(-1) 1(-3) 1(-2) 1(-3) 2(-3)	Prs  1 QB	1 1 2 1 1 6
<b>ST</b> 82 5658885244479 <b>81</b> 1138	2008 AT 0 - 1 IN IN IN 5 - 0 - 1 - 2 - 2 - 2 - 3 - 2 - 2 - 2 - 3 - 1 IN IN IN IN IN IN IN IN IN IN IN IN IN	3 (Jac 8 3 ACTIN 10 6 11 9 12 9 7 4 4 6 10 14 113 13 O (Jac 10 9 14 15 10 9 10 ACTIN	Sks- Yds  /E/INJURED  /E/INJURED  Cksonville Sks-	7(-21)  Tkl/Ls  D-Groin  1(-9) 1(-1) 1(-3) 1(-2) 1(-3) 2(-3)	Prs  1 QB	1 1 2 1 1 6
	<b>51</b> 12 11	ST AT  2 4 - 2 0 - IN.  1 1 - 1 2 - RE  8 3 - 9 2 - 2 2 - 12 1 - 8 4 - 6 1 - 5  51 20 - 11 3 - 11 3 -	ST AT TT  2 4 - 6 2 0 - 2 INACTIN  1 1 - 2  1 2 - 3 RESERV  8 3 - 11 9 2 - 11 2 2 - 4 12 1 - 13 8 4 - 12 6 1 - 7 51 20 - 71  12 5 - 17 11 3 - 14	2007 (Jacksonville Sks- SKS- SKS- AT TT Yds  2 4 - 6 2 0 - 2	ST         AT         TT         Yds         Ls           2         4 - 6         1 (-1)         1 (-1)           1         1 - 2         1 (-1)           1         1 - 2         1 (-1)           1         2 - 3         1 (-1)           1         2 - 3         1 (-1)           1         2 - 3         1 (-2)           2         2 - 1         1 (-4)           9         2 - 11         1 (-4)           9         2 - 11         1 (-4)           9         2 - 14         1 (-4)           12         1 - 13         1 (-2)           6         1 - 7         1 (-6)         1 (-2)           6         1 - 7         1 (-6)         3 (-7)           12         5 - 17         2 (-3)           11         3 - 14         2 (-3)	ST AT TT Sks- Tkl/ QB Ls Prs  2 4 - 6 2 0 - 2 1(-1) INACTIVE/INJURED-Knee 1 1 - 2  1 2 - 3 2 INACTIVE RESERVE/SUSPENDED  8 3 - 11 1(-4) 9 2 - 11 2 2 2 - 4 12 1 - 13 8 4 - 12 1.0(-6) 1(-2) 1 6 1 - 7 1 51 20 - 71 1.0(-6) 3(-7) 5

ME-BY-GAME			acks	onville) c	ont.		
Game	ST	AT	ŢŢ	Sks-' Yds	Tkl/ Ls	QB Prs	PBU
W-@ NYJ 11/15 W-Buf 11/22 L-@ SF 11/29 W-Hou 12/6 L-Mia 12/13	3 6 8	5 – 2 – 5 –	8 8 13	JURED-Co 1.0(-6)	1(-2)	2	1
L-Ind 12/17 L-@ NE 12/27 L-@ Cle 1/3/10	6 3 1	3 – 4 – 6 –	9 7 7		1(-4)	1	
Totals	90	45 –	135	1.0(-6)	2(-6)	3	1
		2010	) (Ja	cksonville Sks-	e) Tkl/	QB	
Game W-Den 9/12 L-@ SD 9/19 L-Phi 9/26 W-Ind 10/3 W-@ Buf 10/10 L-Ten 10/18 L-@ KC 10/24 W-@ Dal 10/31 W-Hou 11/14.	5T 6 3 10 11 16 4	5 - 0 - IN, IN, 3 - 4 - 1 - 4 -	ACTI\ ACTI\ 13 15 17 8	Yds /E/INJURE /E/INJURE /E/INJURE	Ls 1(-1) 1(-1) D-Ankle D-Ankle D-Ankle 1(-1) 1(-2) 1(-1)	Prs	PBU
W-Cle 11/21 L-@ NYG 11/28 W-@ Ten 12/5 W-Oak 12/12 L-@ Ind 12/19 L-Was 12/26 L-@ Hou 1/2/11 Totals	9 6 3 3	IN. IN.	ΑÇΙΙ\	/E/INJURE /E/INJURE /E/INJURE	D-Groin		2 1
		20	011 (	Detroit)	` ,		
Game	SŢ		щ	Sks- Yds	Tki/ Ls	QB Prs	PBU
W-@ TB 9/11. W-KC 9/18 W-@ Min 9/25 W-@ Dal 10/2 W-Chi 10/10 L-SF 10/16 L-Atl 10/23	 	NACTIV	/E/INJ /E/INJ	JURED-Coi JURED-Coi JURED-Coi	ncussion		1
W-@ Den 10/30 L-@ Chi 11/13 W-Car 11/20 L-GB 11/24	2 7 2 1 2 0	0 – 0 – 0 –	4 7 2 3 2 0	1 0/0)	1(-3)		'
L-GB 11/24 L-@ NO 12/4 . W-Min 12/11 W-@ Oak 12/18 W-SD 12/24	2 0 5 8	2 - 0 - 0 - 2 - 3 -	2 0 7 11	1.0(0)	1(-1)		
L-@ GB 1/1/12 <b>Totals</b>	53	3 – 15 –	68	1.0(0)	` '		1
Playoffs	-			5(5)	-( <b></b> /		•
L-@ NO 1/7/12	6	3 –	9				

Justin Durant, cont.

			40 /5					0044 (D. I			
		20	12 (L	Detroit)	TLI/	ΛD		2014 (Dal		QB	
Game	ST	AT	TT	Sks- Yds	Tki/ Ls	QB Prs	PBU	Game ST AT TT	Sks Tkl, Yds Ls	Prs	PBU
W-StL 9/9	7	5 –	12	. 40	1(-2)		. 50	W-@ Phi 12/14 RESERV	E/INJURED-Elbov	V	. 50
L-@ SF 9/16	6	1 -	7					W-Ind 12/21 RESERV	E/INJURED-Elbov	V	
L-@ Ten 9/23.	4	0 –	4		1(-5)				E/INJURED-Elbov		
L-Min 9/30 W-@ Phi 10/14	5	1 – 0 –	6		2(-2) 1(-2)			Totals 40 19 – 59	4(-6	2	4
L-@ Chi 10/22	8 5 7	2 –	8 7	0.5(-4)	1(-2)		1	Playoffs			
W-Sea 10/28	7	0 –	7	0.5( 4)					E/INJURED-Elbov	V	
W-@ Jac 11/4	7	Ŏ —	7					L-@ GB 1/11/15 RESERV	E/INJURED-Elbov		
L-@ Min 11/11	6	3 –	9 5					Totals			
L-GB 11/18	4 7 2 3 2 5	1 -	5		1(-2) 1(-1)		4	0045 /8	\\		
L-Hou 11/22 L-Ind 12/2	7	1 – 0 –	8 2		1(-1)		1 1	2015 (A		QB	
L-@ GB 12/9	3	1 –	4				1	Game ST AT TT	Sks- Tkl, Yds Ls	Prs	PBU
L-@ Ari 12/16	2	i –	3					W-Phi 9/14 4 0 – 4	ius Ls	113	1 00
L-Atl 12/22		3 –	8					W-@ NYG 9/20 9 1 - 10			
<u>L-Chi 12/30</u>	4	2 –	6	0.5(4)	7/44			W-@ Dal 9/27 8 1 - 9			
Totals	82	21 –	103	0.5(-4)	7(-14)		3	W-Hou 10/4 1 0 – 1	/E/INTUIDED EIL		
		20	13 (1	Dallas)					/E/INJURED-Elbo <sup>,</sup> /E/INJURED-Elbo		
		20	10 (1	Sks-	Tkl/	QB		W-@ Ten 10/25 6 2 – 8	/E/INJUNED-EIDU	v	
Game	ST	AT	TT	Yds	Ls	Prs	PBU	L-TB 11/1 2 2 – 4			1
W-NYG 9/8	2	1 –	3					L-@ SF 11/8 INACTIV	/E/INJURED-Calf		
L-@ KC 9/15	3	1 –	4					L-Ind 11/22 7 2 – 9			
W-StL 9/22	4 1	2 –	6					L-Min 11/29 1 1 – 2 L-@ TB 12/6 4 1 – 5			
L-@SD 9/29 L-Den 10/6	ı	1 –	2 1 CTIN	/E/INJURE	D_Groin			L-@ TB 12/6 4 1 – 5 L-@ Car 12/13 3 5 – 8			
W-Was 10/13.		11 1/	70111	L/IINJUITL	D-GIOIII	1		L-@ Car 12/13 3 5 - 8 W-@ Jac 12/20 6 1 - 7			
W-@ Phi 10/20						'	1	W-Car 12/27 2 3 – 5 L-NO 1/3/16 2 3 – 5			1
L-@ Det 10/27	1	0 —	1					1 110 4 10 14 0 0 0 0			
W-Min 11/3	4	1 –	5		4(0)			Totals 55 22 - 77			2
W-Min 11/3 L-@ NO 11/10	4 4	1 – 3 –	5 7	/E/INI II IDE	1(-2)	rina	1	Totals 55 22 - 77	Tallae)		2
W-Min 11/3 L-@ NO 11/10 W-@ NYG 11/24	4 4	1 – 3 – IN	5 7 ACTI\	/E/INJURE /E/IN.II IRE	D-Hàmst	ring ring	1			⁄ ∩R	2
W-Min 11/3 L-@ NO 11/10 W-@ NYG 11/24 W-Oak 11/28	4 4	1 – 3 – IN	5 7 ACTIN ACTIN	/F/IN.JURF	D-Hàmst D-Hamst	rina	1	Totals 55 22 - 77 2016 (I	Sks- Tkl		_
W-Min 11/3 L-@ NO 11/10 W-@ NYG 11/24 W-Oak 11/28 L-@ Chi 12/9. L-GB 12/15	4 4	1 – 3 – IN, IN, IN,	5 7 ACTIN ACTIN ACTIN 2	/E/INJURE /E/INJURE	D-Hàmst D-Hamst D-Hamst 1(-6)	ring ring	1	Totals 55 22 - 77		QB Prs	PBU
W-Min 11/3 L-@ NO 11/10 W-@ NYG 11/24 W-Oak 11/28 L-@ Chi 12/9. L-GB 12/15 W-@ Was12/22	4 4	1 – 3 – IN, IN, 1 – RE	5 7 ACTIN ACTIN ACTIN 2 SERV	/E/INJURE /E/INJURE /E/INJURE	D-Hàmst D-Hamst D-Hamst 1(-6) D-Hamst	ring ring rina	1	Totals 55 22 - 77  2016 (I  Game ST AT TT  L-NYG 9/11 4 4 - 8 W-@ Was 9/18 1 3 - 4	Sks- Tkl	Prs	_
W-Min 11/3 L-@ NO 11/10 W-@ NYG 11/24 W-Oak 11/28 L-@ Chi 12/9. L-GB 12/15 W-@ Was12/22 L-Phi 12/29	1	1 – 3 – IN, IN, 1 – RE RE	5 7 ACTIN ACTIN 2 SERV SERV	/E/INJURE /E/INJURE	D-Hamst D-Hamst D-Hamst 1(-6) D-Hamst D-Hamst	ring ring ring ring		Totals 55 22 - 77  2016 (I  Game ST AT TT  L-NYG 9/11 4 4 - 8  W-@ Was 9/18 1 3 - 4  W-Chi 9/25 3 1 - 4	Sks- Tkl		PBU
W-Min 11/3 L-@ NO 11/10 W-@ NYG 11/24 W-Oak 11/28 L-@ Chi 12/9. L-GB 12/15 W-@ Was12/22	1	1 – 3 – IN, IN, 1 – RE	5 7 ACTIN ACTIN 2 SERV SERV	/E/INJURE /E/INJURE /E/INJURE	D-Hàmst D-Hamst D-Hamst 1(-6) D-Hamst	ring ring rina	1	Totals 55 22 - 77  2016 (I  Game ST AT TT  L-NYG 9/11 4 4 - 8  W-@ Was 9/18 1 3 - 4  W-Chi 9/25 3 1 - 4  W-@ SF 10/2. 0 2 - 2	Sks- Tkl	Prs	PBU
W-Min 11/3 L-@ NO 11/10 W-@ NYG 11/24 W-Oak 11/28 L-@ Chi 12/9. L-GB 12/15 W-@ Was12/22 L-Phi 12/29	1	1 – 3 – IN, IN, IN, 1 – RE RE	5 7 ACTIN ACTIN 2 SERV SERV	/E/INJURE /E/INJURE /E/INJURE <u>/E/INJURE</u>	D-Hamst D-Hamst D-Hamst 1(-6) D-Hamst D-Hamst	ring ring ring ring		Totals 55 22 - 77  2016 (I  Game ST AT TT  L-NYG 9/11 4 4 - 8  W-@ Was 9/18 1 3 - 4  W-Chi 9/25 3 1 - 4  W-@ SF 10/2. 0 2 - 2	Sks- Tkl	Prs 1	PBU
W-Min 11/3 L-@ NO 11/10 W-@ NYG 11/24 W-Oak 11/28 L-@ Chi 12/9. L-GB 12/15 W-@ Was12/22 L-Phi 12/29	1	1 – 3 – IN, IN, IN, 1 – RE RE	5 7 ACTIN ACTIN 2 SERV SERV	/E/INJURE /E/INJURE /E/INJURE	D-Hamst D-Hamst D-Hamst 1(-6) D-Hamst D-Hamst	ring ring ring ring		Totals 55 22 - 77  2016 (I  Game ST AT TT  L-NYG 9/11 4 4 - 8  W-@ Was 9/18 1 3 - 4  W-Chi 9/25 3 1 - 4  W-@ SF 10/2. 0 2 - 2	Sks- Tkl Yds Ls	<b>Prs</b> 1	PBU
W-Min 11/3 L-@ NO 11/10 W-@ NYG 11/24 W-Oak 11/28 L-@ Chi 12/9. L-GB 12/15 W-@ Was12/22 L-Phi 12/29 Totals	4 4 1 20	1 - 3 - IN, IN, IN, IN, T - RE RE TO - 20  AT	5 7 ACTIN ACTIN 2 SERV SERV 30 114 (I	/E/INJURE /E/INJURE /E/INJURE <u>/E/INJURE</u> <b>Dallas)</b>	D-Hàmst D-Hamst D-Hamst 1(-6) D-Hamst D-Hamst <b>2(-8)</b>	ring ring ring ring <b>2</b>		Totals 55 22 - 77  2016 (I  Game ST AT TT  L-NYG 9/11 4 4 - 8  W-@ Was 9/18 1 3 - 4  W-Chi 9/25 3 1 - 4  W-@ SF 10/2 0 2 - 2  W-Cin 10/9 6 1 - 7  W-@ GB 10/16 5 4 - 9  W-Phi 10/30 5 1 - 6  W-@ Cle 11/6 1 0 - 1	Sks- Tkl	<b>Prs</b> 1	PBU
W-Min 11/3 L-@ NO 11/10 W-@ NYG 11/24 W-Oak 11/28 L-@ Chi 12/9 U-GB 12/15 W-@ Was12/22 L-Phi 12/29 Totals	1 20	1 - 3 - IN, IN, IN, IN, IN, IN, IN, IN, IN, IN,	5 7 ACTIV ACTIV 2 SERV SERV 30 114 (I	/E/INJURE /E/INJURE /E/INJURE /E/INJURE Dallas) Sks Yds	D-Hàmst D-Hamst D-Hamst 1(-6) D-Hamst D-Hamst <b>2(-8)</b> Tkl/ Ls	ring ring ring ring 2 QB	1	Totals 55 22 - 77  2016 (I  Game ST AT TT  L-NYG 9/11 4 4 - 8  W-@ Was 9/18 1 3 - 4  W-Chi 9/25 3 1 - 4  W-@ SF 10/2 0 2 - 2  W-Cin 10/9 6 1 - 7  W-@ GB 10/16 5 4 - 9  W-Phi 10/30 5 1 - 6  W-@ Cle 11/6 1 0 - 1  W-@ Pit 11/13 2 1 - 3	Sks- Tkl, Yds Ls	Prs 1 2 2	<b>PBU</b>
W-Min 11/3 L-@ NO 11/10 W-@ NYG 11/24 W-Oak 11/28 L-@ Chi 12/9 U-@ Was12/22 L-Phi 12/29 Totals Game L-SF 9/7 W-@ Ten 9/14	4 4 1 20	1 - 3 - IN. IN. IN. IN. RE RE TO - 20  AT 3 - IN.	5 7 ACTIN ACTIN 2 SERV SERV 30 114 (I TT 11 ACTIN	/E/INJURE /E/INJURE /E/INJURE /E/INJURE Dallas) Sks Yds	D-Hàmst D-Hamst D-Hamst 1(-6) D-Hamst D-Hamst <b>2(-8)</b> Tkl/ Ls	ring ring ring 2  QB Prs	1 PBU	Totals 55 22 - 77  2016 (I  Game ST AT TT  L-NYG 9/11 4 4 - 8  W-@ Was 9/18 1 3 - 4  W-Chi 9/25 3 1 - 4  W-@ SF 10/2. 0 2 - 2  W-Cin 10/9 6 1 - 7  W-@ GB 10/16 5 4 - 9  W-Phi 10/30 5 1 - 6  W-@ Cle 11/6 1 0 - 1  W-@ Pit 11/13 2 1 - 3  W-Bal 11/20 1 2 - 3	Sks- Tkl, Yds Ls	<b>Prs</b> 1	PBU
W-Min 11/3 L-@ NO 11/10 W-@ NYG 11/24 W-Oak 11/28 L-@ Chi 12/9. L-GB 12/15 W-@ Was12/22 L-Phi 12/29 Totals	1 1 20 ST 8	1 - 3 - IN. IN. IN. IN. IN. RE RE TO - 20 AT 3 - IN. IN. IN. IN.	5 7 ACTIN ACTIN 2 SSERV SERV 30 114 (I TT 11 ACTIN ACTIN	/E/INJURE /E/INJURE /E/INJURE /E/INJURE Dallas) Sks Yds	D-Hàmst D-Hamst D-Hamst 1(-6) D-Hamst D-Hamst <b>2(-8)</b> Tkl/ Ls	ring ring ring 2  QB Prs	1 PBU	Totals 55 22 - 77  2016 (I  Game ST AT TT  L-NYG 9/11 4 4 - 8  W-@ Was 9/18 1 3 - 4  W-Chi 9/25 3 1 - 4  W-@ SF 10/2. 0 2 - 2  W-Cin 10/9 6 1 - 7  W-@ GB 10/16 5 4 - 9  W-Phi 10/30 5 1 - 6  W-@ Cle 11/6 1 0 - 1  W-@ Pit 11/13 2 1 - 3  W-Bal 11/20 1 2 - 3  W-Was 11/24. 2 0 - 2	Sks- Tkl, Yds Ls	Prs 1 2 2	<b>PBU</b>
W-Min 11/3 L-@ NO 11/10 W-@ NYG 11/24 W-Oak 11/28 L-@ Chi 12/9 W-@ Was12/22 L-Phi 12/29 Totals Game L-SF 9/7 W-@ Ten 9/14 W-@ StL 9/21 W-NO 9/28	1 1 20 ST 8	1 - 3 - IN, IN, IN, IN, IN, IN, IN, IN, IN, IN,	5 7 ACTIN ACTIN 2 SERV SERV 30 114 (I TT 11 ACTIN ACTIN 9	/E/INJURE /E/INJURE /E/INJURE /E/INJURE Dallas) Sks Yds	D-Hàmst D-Hamst D-Hamst 1(-6) D-Hamst D-Hamst <b>2(-8)</b> Tkl/ Ls	ring ring ring 2  QB Prs	1 PBU	Totals 55 22 - 77  2016 (I  Game ST AT TT  L-NYG 9/11 4 4 - 8  W-@ Was 9/18 1 3 - 4  W-Chi 9/25 3 1 - 4  W-@ SF 10/2 0 2 - 2  W-Cin 10/9 6 1 - 7  W-@ GB 10/16 5 4 - 9  W-Phi 10/30 5 1 - 6  W-@ Cle 11/6 1 0 - 1  W-@ Pit 11/13 2 1 - 3  W-Bal 11/20 1 2 - 3  W-Was 11/24 2 0 - 2  W-@ Min 12/1 INACTIVE/INJ	Sks- Tkl, Yds Ls	Prs 1 2 2	- <b>PBU</b> 1
W-Min 11/3 L-@ NO 11/10 W-@ NYG 11/24 W-Oak 11/28 L-@ Chi 12/9. L-GB 12/15 W-@ Was12/22 L-Phi 12/29 Totals	4 4 4 1 1 1 <b>20 ST</b> 8 8 8	1 - 3 - IN. IN. IN. IN. IN. RE RE TO - 20 AT 3 - IN. IN. IN. IN.	5 7 ACTIN ACTIN 2 SSERV SERV 30 114 (I TT 11 ACTIN ACTIN	/E/INJURE /E/INJURE /E/INJURE /E/INJURE Dallas) Sks Yds	D-Hàmst D-Hamst D-Hamst 1(-6) D-Hamst D-Hamst <b>2(-8)</b> Tkl/ Ls	ring ring ring 2  QB Prs	1 PBU	Totals 55 22 - 77  2016 (I  Game ST AT TT  L-NYG 9/11 4 4 - 8  W-@ Was 9/18 1 3 - 4  W-Chi 9/25 3 1 - 4  W-@ SF 10/2 0 2 - 2  W-Cin 10/9 6 1 - 7  W-@ GB 10/16 5 4 - 9  W-Phi 10/30 5 1 - 6  W-@ Cle 11/6 1 0 - 1  W-@ Pit 11/13 2 1 - 3  W-Bal 11/20 1 2 - 3  W-Was 11/24 2 0 - 2  W-@ Min 12/1 INACTIVE/INJ  L-@ NYG 12/11 1 1 - 2  W-TB 12/18 2 1 - 3	Sks- Tkl, Yds Ls  1(-1  1.0(-2)	Prs 1 2 2	<b>PBU</b>
W-Min 11/3 L-@ NO 11/10 W-@ NYG 11/24 W-Oak 11/28 L-@ Chi 12/9 W-@ Was12/22 L-Phi 12/29 Totals Game L-SF 9/7 W-@ Ten 9/14 W-@ StL 9/21 W-NO 9/28 W-Hou 10/5 W-@ Sea 10/12 W-NYG 10/19.	4 4 4 1 1 1 <b>20 ST</b> 8 8 8 6	1 - 3 - N. IN. IN. IN. IN. IN. IN. IN. IN. IN.	5 7 ACTIN ACTIN 2 SERV 30 30 114 (II TT 11 ACTIN 9 10 11 11	/E/INJURE /E/INJURE /E/INJURE /E/INJURE Dallas) Sks Yds	D-Hamst D-Hamst D-Hamst 1(-6) D-Hamst 2(-8)  Tkl/ Ls  D-Groin D-Groin	ring ring ring 2 QB Prs 1	<b>PBU</b> 1 2	Totals 55 22 - 77  2016 (I  Game ST AT TT  L-NYG 9/11 4 4 - 8  W-@ Was 9/18 1 3 - 4  W-Chi 9/25 3 1 - 4  W-@ SF 10/2 0 2 - 2  W-Cin 10/9 6 1 - 7  W-@ GB 10/16 5 4 - 9  W-Phi 10/30 5 1 - 6  W-@ Cle 11/6 1 0 - 1  W-@ Pit 11/13 2 1 - 3  W-Bal 11/20 1 2 - 3  W-Was 11/24 2 0 - 2  W-@ Min 12/1 1 1 - 2  W-B NYG 12/11 1 1 - 2  U-B NYG 12/11 1 1 - 3  W-Det 12/26 INACTIVE/INJ	Sks- Tkl, Yds Ls  1(-1  1.0(-2)  IURED-Hamstring	Prs 1 2 2	PBU 1 1 1
W-Min 11/3 L-@ NO 11/10 W-@ NYG 11/24 W-Oak 11/28 L-@ Chi 12/9 L-GB 12/15 W-@ Was12/22 L-Phi 12/29 Totals  Game L-SF 9/7 W-@ Ten 9/14 W-@ StL 9/21 W-NO 9/28 W-Hou 10/5 W-@ Sea 10/12 W-NYG 10/19. L-Was 10/27	4 4 4 1 1 1 <b>20 ST</b> 8 8 8	1 -	5 7 ACTIN ACTIN 2 SERV 30 114 (I TT 11 ACTIN 9 10 11 11 10 8	/E/INJURE /E/INJURE /E/INJURE /E/INJURE <b>Dallas)</b> Sks Yds /E/INJURE	D-Hamst D-Hamst D-Hamst 1(-6) D-Hamst D-Hamst 2(-8)  Tkl/ Ls  D-Groin D-Groin	ring ring ring 2 QB Prs 1	<b>PBU</b> 1 2	Totals 55 22 - 77  2016 (I  Game ST AT TT  L-NYG 9/11 4 4 - 8  W-@ Was 9/18 1 3 - 4  W-Chi 9/25 3 1 - 4  W-@ SF 10/2 0 2 - 2  W-Cin 10/9 6 1 - 7  W-@ GB 10/16 5 4 - 9  W-Phi 10/30 5 1 - 6  W-Phi 10/30 5 1 - 6  W-@ Pit 11/13 2 1 - 3  W-Bal 11/20 1 2 - 3  W-Was 11/24. 2 0 - 2  INACTIVE/INJ  L-@ NYG 12/11  W-TB 12/18 2 1 - 3  W-Det 12/26 INACTIVE/INJ  L-@ Phi 1//17  INACTIVE/INJ   Sks- Tkl, Yds Ls  1(-1  1.0(-2)  IURED-Hamstring  IURED-Elbow  IURED-Elbow	Prs 1 2 2 1	PBU 1 1 1 1 1	
W-Min 11/3 L-@ NO 11/10 W-@ NYG 11/24 W-Oak 11/28 L-@ Chi 12/9 L-GB 12/15 W-@ Was 12/22 L-Phi 12/29 Totals  Game L-SF 9/7 W-@ Ten 9/14 W-@ StL 9/21 W-NO 9/28 W-Hou 10/5 W-@ Sea 10/12 W-NYG 10/19. L-Was 10/27 L-Ari 11/2	4 4 4 1 1 <b>20 ST</b> 8 8 8 6 5 5	1 - 3 - INN INN INN INN INN INN INN INN INN I	5 7 ACTIN ACTIN 2 SERV 30 114 (I TT 11 10 8 SERV	/E/INJURE /E/INJURE /E/INJURE  Dallas) Sks Yds /E/INJURE	D-Hamst D-Hamst D-Hamst 1(-6) D-Hamst D-Hamst 2(-8)  Tkl/ Ls  D-Groin D-Groin 1(-2) 3(-4) D-Elbow	ring ring ring 2 QB Prs 1	<b>PBU</b> 1 2	Totals 55 22 - 77  2016 (I  Game ST AT TT  L-NYG 9/11 4 4 - 8  W-@ Was 9/18 1 3 - 4  W-Chi 9/25 3 1 - 4  W-@ SF 10/2 0 2 - 2  W-Cin 10/9 6 1 - 7  W-@ GB 10/16 5 4 - 9  W-Phi 10/30 5 1 - 6  W-Phi 10/30 5 1 - 6  W-@ Cle 11/6 1 0 - 1  W-@ Pit 11/13 2 1 - 3  W-Bal 11/20 1 2 - 3  W-Was 11/24 2 0 - 2  INACTIVE/INJ  L-@ NYG 12/11 1 1 - 2  W-TB 12/18 2 1 - 3  W-Det 12/26 INACTIVE/INJ  L-@ Phi 1//17 INACTIVE/INJ  INACTIVE/INJ	Sks- Tkl, Yds Ls  1(-1  1.0(-2)  IURED-Hamstring	Prs 1 2 2 1	PBU 1 1 1
W-Min 11/3 L-@ NO 11/10 W-@ NYG 11/24 W-Oak 11/28 L-@ Chi 12/9 W-@ Was12/22 L-Phi 12/29 Totals  Game L-SF 9/7 W-@ Ten 9/14 W-@ StL 9/21 W-NO 9/28 W-Hou 10/5 W-W-G 10/19 L-Was 10/19 L-Wri 11/2 W-@ Jac (Lon) 1	4 4 4 1 1 <b>20 ST</b> 8 8 8 6 5 5 11/9	1 - 3 - NN INN INN INN INN INN INN INN INN IN	5 7 ACTIV ACTIV 2 SERV 30 114 (I TT 11 ACTIV 9 10 11 10 8 SERV SERV	/E/INJURE /E/INJURE /E/INJURE  Dallas) Sks Yds /E/INJURE /E/INJURE	D-Hamst D-Hamst D-Hamst 1(-6) D-Hamst D-Hamst D-Hamst D-Hamst D-Groin 1(-2) 3(-4) D-Elbow D-Elbow	ring ring ring 2 QB Prs 1	<b>PBU</b> 1 2	Totals 55 22 - 77  2016 (I  Game	Sks- Tkl, Yds Ls  1(-1  1.0(-2)  IURED-Hamstring  IURED-Elbow  IURED-Elbow	Prs 1 2 2 1	PBU 1 1 1 1 1
W-Min 11/3 L-@ NO 11/10 W-@ NYG 11/24 W-Oak 11/28 L-@ Chi 12/9 W-@ Was12/22 L-Phi 12/29 Totals  Game L-SF 9/7 W-@ Ten 9/14 W-@ StL 9/21 W-NO 9/28 W-Hou 10/5 W-@ Sea 10/12 W-NYG 10/19. L-Was 10/27 L-Ari 11/2 W-@ Jac (Lon) 1 W-@ NYG 11/23	4 4 4 1 1 <b>20 ST</b> 8 8 8 6 5 5 11/9	1 - 3 - N. IN. IN. IN. IN. IN. IN. IN. IN. IN.	5 7 ACTIV ACTIV 2 SERV 30 114 (I TT 11 10 8 SERV 9 10 11 10 11 10 8 SERV SERV SERV SERV	/E/INJURE /E/INJURE /E/INJURE /E/INJURE  Dallas) Sks Yds /E/INJURE /E/INJURE	D-Hamst D-Hamst D-Hamst 1(-6) D-Hamst 2(-8)  Tkl/ Ls  D-Groin D-Groin  1(-2) 3(-4) D-Elbow D-Elbow D-Elbow	ring ring ring 2 QB Prs 1	<b>PBU</b> 1 2	Totals 55 22 - 77  2016 (I  Game ST AT TT  L-NYG 9/11 4 4 - 8  W-@ Was 9/18 1 3 - 4  W-Chi 9/25 3 1 - 4  W-G SF 10/2 0 2 - 2  W-Cin 10/9 6 1 - 7  W-@ GB 10/16 5 4 - 9  W-Phi 10/30 5 1 - 6  W-@ Cle 11/6 1 0 - 1  W-@ Pit 11/13 2 1 - 3  W-Bal 11/20 1 2 - 3  W-Bal 11/20 1 2 - 3  W-Wa Min 12/1  L-@ NYG 12/11 1 1 - 2  W-TB 12/18 2 1 - 3  W-Det 12/26 INACTIVE/INJ  Totals 33 21 54  Playoffs	Sks- Tkl, Yds Ls  1(-1  1.0(-2)  IURED-Hamstring  IURED-Elbow  IURED-Elbow	Prs 1 2 2 1	PBU 1 1 1 1 1
W-Min 11/3 L-@ NO 11/10 W-@ NYG 11/24 W-Oak 11/28 L-@ Chi 12/9 W-@ Was12/22 L-Phi 12/29 Totals  Game L-SF 9/7 W-@ Ten 9/14 W-@ StL 9/21 W-NO 9/28 W-Hou 10/5 W-W-G 10/19 L-Was 10/19 L-Wri 11/2 W-@ Jac (Lon) 1	4 4 4 1 1 <b>20 ST</b> 8 8 8 6 5 5 11/9	1 3	5 7 ACTIN ACTIN ACTIN 2 SERV 30 114 (I TT ACTIN 9 10 11 10 8 SERV SERV SERV SERV SERV SERV SERV SERV	/E/INJURE /E/INJURE /E/INJURE  Dallas) Sks Yds /E/INJURE /E/INJURE	D-Hamst D-Hamst D-Hamst 1(-6) D-Hamst 2(-8)  Tkl/ Ls  D-Groin D-Groin 1(-2) 3(-4) D-Elbow D-Elbow D-Elbow D-Elbow	ring ring ring 2 QB Prs 1	<b>PBU</b> 1 2	Totals 55 22 - 77  2016 (I  Game	Sks- Tkl, Yds Ls  1(-1  1.0(-2)  IURED-Hamstring  IURED-Elbow  IURED-Elbow	Prs 1 2 2 1	PBU 1 1 1 1 1



PRO: Datone Jones entered the NFL as a first round draft pick (26th overall) of the Green Bay Packers in 2013. He played in 59 games over four season for the Packers, and totaled 73 tackles with nine sacks and an interception. Green Bay declined to pick up Jones' fifth-year option on his rookie contract, and Jones signed with Minnesota to start the 2017 offseason. He was released before the first regular season game, and signed briefly with Detroit before joining San Francisco for three games, tallying six tackles for the 49ers. He comes to Dallas as a big body on the defensive line that can rotate at both defensive end and tackle under Rod Marinelli's defensive scheme. His ability to contribute on special teams, with two blocked field goals and a blocked PAT in his career, will be heavily valued as well.

TRANSACTION SUMMARY:

11/26/17: 10/24/17: 10/10/17: 3/14/17:

TRANSACTION SUMMARY:

1.1/26/17: Signed with Dallas.

1.0/24/17: Signed with San Francisco and released (11/21).

1.0/10/17: Signed with Detroit and released (10/18).

1.0/10/17: Signed with Detroit and released (9/8).

1.0/10/17: Signed with Minnesota and released (9/8).

1.0/10/17: Signed with Minnesota and released (9/8).

1.0/10/18: Drafted in first round (26th overall) by the Green Bay Packers.

1.0/18: Drafted in first round (26th overall) by the Green Bay Packers.

2.017 (Minnesota/Detroit/San Francisco):

2.016 (Green Bay):

2.016 (Green Bay):

2.016 (Green Bay):

2.017 (Winnesota/Detroit/San Francisco):

2.018 (Green Bay):

2.019 (Green Bay):

2.019 (Green Bay):

2.019 (Green Bay):

2.019 (Green Bay):

2.019 (Green Bay):

2.019 (Green Bay):

2.019 (Green Bay):

2.019 (Green Bay):

2.019 (Green Bay):

2.019 (Green Bay):

2.019 (Green Bay):

2.019 (Green Bay):

2.019 (Green Bay):

3.019 (Green Bay):

4.019 (Green Bay):

5.020 (Green Bay):

5.020 (Green Bay):

5.020 (Green Bay):

5.020 (Green Bay):

5.020 (Green Bay):

5.020 (Green Bay):

5.020 (Green Bay):

5.020 (Green Bay):

5.020 (Green Bay):

5.020 (Green Bay):

5.020 (Green Bay):

5.020 (Green Bay):

5.020 (Green Bay):

5.020 (Green Bay):

5.020 (Green Bay):

5.020 (Green Bay):

5.020 (Green Bay):

5.020 (Green Bay):

5.020 (Green Bay):

5.020 (Green Bay):

5.020 (Green Bay):

5.020 (Green Bay):

5.020 (Green Bay):

5.020 (Green Bay):

5.020 (Green Bay):

5.020

Blocked a field goal against St. Louis (10/11) in the regular season and in an NFC wild card game against Dallas (1/11/15).

2013 (Green Bay):

Appeared in all 16 games, totaling a career-best 3.5 sacks and 10 tackles with his lone career fumble recovery. Had a career-best 2.0 sacks against Philadelphia (11/10).

Blocked a PAT at Cincinnati (9/22).

COLLEGE:

A four-time letterman and three-year starter who appeared in 51 games with 43 starts during his career for the Bruins and finished with 148 tackles, 36.5 tackles for a loss, 13.5 sacks, five passes defensed, four forced fumbles and a fumble recovery.

Named second-team All-PAC 12 and Bruins Most Improved Player as a senior after leading the defensive line with 62 tackles and posting 6.5

Started all 14 contests, seeing time at end and tackle and led the team in sacks (3.0) and tackles for a loss (6.5) while leading the Bruins defensive line with 41 tackles in 2011 after redshirting one year.

Started all 13 games and earned Sophomore All-America honorable mention from CollegeFootballNews.com, finishing third on the team with 4.0

sacks and fourth on the squad with 11 tackles for a loss in 2009.

Appeared in 10 contests with two starts as a true freshman and was named to the Pac-10 All-Freshman Team by Rivals.com after registering 15 tackles on the season.

**PERSONAL:** Registered 91 tackles, 7.0 sacks, two fumble recoveries, nine quarterback hurries and three passes defensed as a senior at Compton, Calif., High School and was named second-team all-state by Cal-Hi Sports and a SuperPrep All-American.

As a junior, registered 60 tackles and four sacks

Also lettered four years in track and three years in basketball.

Earned his degree in history from UCLA.

#### JONES' NFL TOTALS **DEFENSE INTERCEPTIONS FUMBLES REC** Sks-QB TkI/ **GP-GS** Prs PBU AT TT **Lg** 0 TD **Year Team** ST Yds Ls FF No Yds TD No Yds Avg Avg Lg $0.\tilde{0}$ 0 2013 Green Bay...... 16-0 3 10 3.5(-16)0(0)7 0 0 0 0 0.00 1 0 0 2 0 0 0 1(-2) 4(-7) 0 0 2014 Green Bay...... 13-3 16 5 \_ 21 1.5(-7)4 1 18 18.0 18 0 0.0 2015 Green Bay...... 15-0 14 6 -20 3.0(-32) 12 0 0 0 0.0 0 0 0 0 0.0 0 0 2016 Green Bay...... 15-4 17 5 22 1.0(-3) 2(-10) 12 2 0 0 0 0.0 0 0 0 0 0.0 0 0 2017 San Francisco .... 0.0(0)0(0 0 0.0 Totals ......62-7 22 79 9.0(-58) 7(-19) 6 0 18 18.0 18 0 0 0.0 0 **Plavoffs** 2013 Green Bay..... 1-0 0 0 0 0.0(0)0(0)0 0 0 0 0 0.0 0 0 0 0 0.0 N 0 \_ 2014 Green Bay...... 2-0 3 1 \_ 4 0.5(-2)0(0)2 0 0 0 0 0.0 0 0 0 0.0 0 0 1 1 0.0(0)1 2015 Green Bay......2-0 0 \_ 1 0(0)0 0 0 0 0.0 0 0 0 0 0.0 0 0 3-0 2016 Green Bay..... 0(0)0.0 0 0 Totals ..... 8 0.5(-2)0(0) 0 0.0 0 0 0 0.0



PRO: Justin March-Lillard originally signed with the Kansas City Chiefs as a rookie free agent following the 2015 NFL Draft. He injured his knee in the preseason of his rookie year and was placed on inured reserve, but came back strong in 2016 and was named a starter for Chiefs defense. He started the first five games on 2016, tallying 22 tackles and two pass breakups before breaking his hand and again going on the Reserve/Injured list. He was waived by Kansas City during final cuts in 2017, and was claimed by the Miami Dolphins, where he played in two games without recording any stats. Seattle claimed him off waivers, and he appeared in one game for the Seahawks earlier this season in a reserve role. A good athlete with quickness and the ability to read and diagnose plays, March-Lillard will be counted on to play in special teams packages and as a reserve linebacker for the Cowboys.

#### TRANSACTION SUMMARY:

10/11/17: Signed with Dallas.
10/7/17: Waived by Seattle.
9/26/17: Waived by Miami and acquired off waivers by Seattle (9/27).
9/2/17: Waived by Kansas City and acquired off waivers by Miami (9/3).
5/11/15: Signed with Kansas City as rookie free agent.
2017 (Kansas City/Miami/Seattle):

\* Released by Kansas City during final cuts and was claimed off waivers by Miami, where he played in two games without tallying any stats for the Dolphins.

Released by Miami at the end of September and claimed by Seattle. Played in one game for the Seahawks without recording any stats. Signed with Dallas after his release from Seattle.

2016 (Kansas City):

Started five games for the Chiefs after winning a linebacker job in training camp, recording 22 tackles, one tackle for loss and two pass breakups before a broken hand landed him Reserve/Injured for the second straight season.

Tallied a career-best nine tackles against San Diego (9/11), before recording eight take downs and a tackle for loss at Houston (9/18) the

following week.

2015 (Kansas City):

 Signed with Kansas City as a rookie free agent but tore his meniscus in a preseason game and spent the year on Reserve/Injured.
 COLLEGE:
 Played in 46 games with 35 starts, recording 250 tackles, including 3.5 sacks and 14 tackles for loss in four seasons at Akron.
 Also had four interceptions, 14 pass breakups and two forced fumbles.
 Named a team captain as a senior and saw action in 11 games with 10 starts, finishing second on the team with 72 tackles, six tackles for Named a team captain as a serior and saw action in 11 games with 10 starts, informing second on the team in tackles with 80 and tied loss, eight breakups, two sacks, and two forced fumbles. Started all 12 games his junior campaign in 2013 and was named third-team All-MAC, finishing second on the team in tackles with 80 and tied for the team lead with three interceptions with 4.5 tackles for loss and one sack. Started 11 games and closed out the season third on the team in tackles, with 62, to go along with two tackles for loss and an interception as a sophomore in 2012. Played in all 12 games with two starts at linebacker as a freshman, registering 36 tackles.

PERSONAL:

\*\*PERSONAL:\*\*

Four-year letterwinner at Danville, Ill., High School where he earned first-team all-conference and all-area honors and was named all-area player of the year as a senior after he recorded 153 tackles.
 Also was a three-year letterwinner in basketball and a two-year letter-winner in baseball.

Earned his degree from Akron.

				MA	RCH-	LILL	ARD'	S N	L T	OTALS	3							
DEFENSE INTERCEPT Sks- Tkl/ OB															FU	MBLES	REC	
V				Sks-	Tkl/	QB	DDII			V.I.			TD		V-I-			TD
Year Team GP-GS	ST	ΑT	- 11	Yds	Ls	Prs	PBU	FF	No	Yds	Avg	Lg	TD	No	Yds	Avg	Lg	TD
2016 Kansas City 5-5	15	7 -	22	0.0(0)	1(-2)	0	2	0	0	0	$0.\overline{0}$	Ō	0	0	0	$0.\overline{0}$	Ō	0
2017 Miami2-0	0	0 -	0	0.0(0)	0(0)	0	0	0	0	0	0.0	0	0	0	0	0.0	0	0
Seattle 1-0	0	0 -	0	0.0(0)	0(0)	0	0	0	0	0	0.0	0	0	0	0	0.0	0	0_
Totals 8-5	15	7 -	22	0.0(0)	1(-2)	0	2	0	0	0	0.0	0	0	0	0	0.0	0	0



**PRO:** Brian Price originally signed with the Green Bay Packers as a rookie free agent following the 2016 NFL Draft. He spent the majority of his rookie season on the Packers practice squad, except for a two-game stint on their active roster, where he appeared in one game. The Cowboys acquired Price off waivers following the final cuts of 2017. He will come in and look to plug a hole in the Dallas defensive line as a run-stopping nose tackle.

#### TRANSACTION SUMMARY:

Acquired off waivers by Dallas.
Waived by Green Bay.
Activated from the practice squad, waived (10/15) and signed to Green Bay's practice squad (10/18).

/2/17: /22/16: /3/16: Waived by Green Bay and signed to Green Bay's practice squad (9/4). Signed with Green Bay as a rookie free agent.

5/6/16:

2017 (Green Bay):

• Re-signed with Green Bay as a free agent and spent the entire offseason and training camp with the Packers before being waived at the final

Claimed off waivers by Dallas Sept. 3.

2016 (Green Bay):


Signed with the Packers as a rookie free agent but released on the final cut date. Added to the Packers practice squad for the first few weeks of the season before signing to the active roster for two games. Made his NFL debut against Detroit (9/25) and was released two weeks later. Re-signed to the Packers practice squad where he spent the remainder of the season.

COLLEGE:
Played three seasons at Texas-San Antonio on the defensive line starting 13-of-31 contests and accumulated 81 tackles, six tackles for loss,

- Played three seasons at Texas-San Antonio on the defensive line statistics.
   Started all 10 games played as a senior in 2015, totaling 33 tackles, two stops for losses and a sack.
   Played nine games with one start as a junior in 2014, recording 23 tackles, three for losses, two sacks and three quarterback hits.
   Appeared in all 12 games and made two starts as a sophomore in 2013, posting 25 tackles.
   Ranked second on the team as a true freshman at Hancock Junior Colleg in Santa Maria, Calif., with 61 tackles, including four for a loss, and a half sack, on his way to earning second-team All-Northern Conference honors.

  PERSONAL:
- ence honors as a junior and senior...
- Earned two letters in track and field in shot put and discus.
- Earned his degree in communications from Texas-San Antonio.

						PRI	CE'S	S NF	L TO	TAL	S								
	PRICE'S NFL TOTALS  DEFENSE INTERCEPTIONS Sks- Tkl/ QB												3		FU	MBLES	REC		
<b>Year Team</b> 2016 Green Bay	<b>GP-GS</b> 1-0	<b>ST</b> 0	<b>AT</b> 0 -	<b>TT</b> 0	<b>Yds</b> 0.0(0)	<b>Ls</b> 0(0)	Prs 0	<b>PBU</b> 0	<b>FF</b> 0	<b>No</b> 0	<b>Yds</b> 0	<b>Avg</b> 0.0	<b>Lg</b> 0	<b>TD</b> 0	<b>No</b> 0	<b>Yds</b> 0	<b>Avg</b> 0.0	<b>Lg</b> 0	<b>TD</b> 0



PRO: Daniel Ross originally signed with the Houston Texans as a college free agent in the 2017 offseason after spending two seasons in the CFL. Ross played for the Edmonton Eskimos in 2014 before missing the 2015 season with an injury. He returned to Edmonton in 2016 but played in only one game with the team. Houston signed Ross following the 2017 draft, but he was released at the conclusion of training camp. He signed with Houston's practice squad and then to the Detroit Lions practice squad before landing with Kansas City's practice squad. Ross is a big body at defensive tackle and will provide Dallas with another option in their d-line rotation.

TRANSACTION SUMMARY:

1/11/17: Signed with Dallas.
/14/17: Released and signed to Kansas City's practice squad (9/19).
/8/17: Released and signed to Detroit's practice squad (9/11).
Released and signed to Detroit's practice squad (9/11).
Signed with Houston as a college free agent released (9/2) and signed to Houston's practice squad (9/3).

2017 (Houston/Detroit/Kansas City):
Signed with Houston as a college free agent after spending two seasons in the CFL. Was released by Houston during final cuts and spent time with Houston, Detroit and Kansas City on their practice squads before signing with Dallas Nov. 11.

CFL:

CFL:

Spent time with the Edmonton Eskimos and the Saskatchewan Roughriders in 2016, appearing in one game with Edmonton.

Missed all of 2015 with a knee injury.

Signed with Edmonton at age 20 after two years in community college and spent the 2014 season on the team's practice squad.

COLLEGE:

Played two seasons (2012-13) at Northeast Mississippi Community College in Booneville, Miss.


As a sophomore in 2013, recorded a defensive line-high 45 total tackles, 9.5 tackles for loss, one sack and one forced fumble.

Appeared in seven games as a freshman in 2012 and notched 21 total tackles, 5.5 tackles for loss and 1.5 sacks on the season.

PERSONAL:

Attended lefferstontown High School in Louisville, Ky, where he began playing football as a sophomore.

Attended Jefferstontown High School in Louisville, Ky., where he began playing football as a sophomore. Was also a standout basketball player, and at one time was ranked as the No. 2 forward/center prep prospect in the state of Kentucky.



PRO: Trey Williams signed to Dallas' active roster for the stretch run of 2017 after the Cowboys had to shuffle the roster due to Ezekiel Elliott's suspension. Williams originally signed with Washington as a rookie free agent in 2015 and bounced around several teams in his rookie season, finally seeing his first NFL action in the final two games of the season with the Colts, tallying two carries for 12 yards. He went to training camp with the Colts in 2016 but was released at the final cut date and spent 2016 out of football. He returned in 2017 with the Steelers, but was released after training camp and then signed to Dallas' practice squad midway through the season. Williams is a shifty and elusive runner in space who could bring value on passing downs and on special teams.

TRANSACTION SUMMARY:

11/2/17: Signed to Dallas' practice squad and activated (11/26)

who could bring value on passing downs and on special teams.

11/2/17: Signed with Pittsburgh and released (9/2).

214/17: Signed with Pittsburgh and released (9/2).

2214/17: Signed with Pittsburgh and released (9/2).

2214/17: Signed with Indianapolis.

12/21/15: Signed with Indianapolis off Miami's practice squad.

12/16/15: Released by Indianapolis off Miami's practice squad.

12/16/15: Released by New England and signed to Miami's practice squad (12/17).

11/30/15: Released and acquired off waivers by New England (12/1), released (12/10) and signed to New England's practice squad.

11/4/15: Signed with Dallas off Washington's practice squad (9/6), released (10/1) and re-signed (10/13).

12/16/15: Signed with Washington as a college free agent.

2017 (Pittsburgh/Dallas):

• Went to training camp with the Steelers but was released at the final cut date, then signed to Dallas' practice squad (11/2).

2015 (Mashington/Dallas/New England/Miami/Indianapolis):

• Went to training camp with the Colts but was released at the final cut date and spent the 2016 season out of football.

2015 (Mashington/Dallas/New England/Miami/Indianapolis):

• Signed with Washington as a rookie free agent and went to training camp, but was waived at the final cut date.

Immediately signed to the Redskins practice squad where he spent seven before signing with Dallas (11/4). He was released (11/30) and acquired off waivers by New England, released again (12/10) and signed to the Patriots practice squad (12/12).

• Signed to Miami's practice squad (12/17) after being released by the Patriots before signing with Indianapolis and appearing in the final two games with the Colts, tallying two rushes for 12 yards in his first NFL action.

• Finished his three-year career at Texas A&M with 36 games played, rushing for 1,343 yards and 18 touchdowns on 204 career carries (6.6 avag.), while adding 38 career receptions for 330 yards with one receiving touchdown.

• Finished his three-year career at Texas A&M with 36 games played, rushing for 1,3

Attended Dekaney High School in Houston, Texas, where he finished his high school career with 8,110 yards and 86 touchdowns on 935 carries to earn All- American status from *Parade* and *Sports Illustrated* while also being selected first-team all-state as a junior and senior. Majored in agriculture leadership and development.





ONE COWBOYS WAY 🖈 FRISCO, TEXAS 75034 🖈 P:972.497.4959 🖈 WWW.DALLASCOWBOYS.COM

# **2017 PLAYER BIO UPDATES** Week 14 at New York Giants

	76 F	Richa	ard A	sh, DT			
Sol		Tot	Sks/ Yds	Tkl/ Loss	QB Prs	PBU	FF-FR
<b>Last Week</b> 1 <b>2017</b> 5 <b>Career</b> 7	4 –	2 9 14		2(-5) 3(-6)	3	1 1	
<ul> <li>Signed to the at San Francis tackle, one pr at Washington</li> </ul>	sco (10/2 essure and (10/29)	<b>22)</b> Plad d a bre Had or	ayed in eakup. ne tackle	e and one			nad one
vs. Kansas Cit at Atlanta (11) vs. Philadelph	y (11/5)/ /12) Had a ia (11/19	Added a pair ( <b>))</b> Noto	a press of tackle ched two	ure. es. o tackles	, one	for a lo	oss, and

- vs. L.A. Chargers (11/23) Logged two tackles.
  vs. Washington (11/30) Added two tackles.
  Spent the first six weeks of the 2017 season on Dallas' practice
- Signed with Dallas at the end of 2016 off Jacksonville's practice squad and played in the season finale.
- Signed with Jacksonville as a rookie free agent following the 2015 NFL Draft and spent a majority of his rookie season on the practice squad.

	33 Ch	idob	e Aw	uzie, (	СВ									
Tackles Sks/ Tkl/ QB Solo Asst – Tot Yds Loss Prs PBU FF														
Last Week2	1 -	3				3								
<b>2017</b> 8	1 –	9				3								

- vs. N.Y. Giants (9/10) Made his NFL debut on defense and special
- teams and had four tackles.

  at Denver (9/17) Made his first career start but suffered a hamstring injury early that sidelined him for a majority of the contest. at Arizona (9/25) and vs. L.A. Rams (10/1) Inactive/Injured-Hamstring.
- vs. Green Bay (10/8) Saw time at safety and finished with two stops. at San Francisco (10/22), at Washington (10/29), vs. Kansas City (11/5) and at Atlanta (11/12) Inactive/Injured-hamstring. vs. Philadelphia (11/19) and vs. L.A. Chargers (11/23) Played
- on special teams
- vs. Washington (11/30) Started at corner and notched three tackles and his first three career pass breakups.
- Drafted in the second round (60th overall) in 2017 by Dallas. Played all defensive back positions for the Colorado Buffaloes.
- Started 41-of-47 collegiate games played.

5 Dan Bailey, K											
	Scorin	g			S	Dot					
PAT Last Week5-5 201721-21 Career271-271	<b>FG</b> 1-1 8-8 179-199	24 56 56	Pts 8 45 808	<b>No</b> 7 38 531	<b>Yds</b> 448 2,456 34,344	<b>TB</b> 4 23 287	Opp Ret 3 15 243	Ret Yds 54 330 5,330			
Field Goals         11-19           Last Week         0-0           2017         0-0           Career         4-4	<b>20-29</b> 1-1 2-2 41-42		<b>80-39</b> 0-0 2-2 58-60	<b>40-49</b> 0-0 3-3 51-57	<b>50</b> -0 0-0 1-1 25-3		<b>Total</b> 1-1 8-8 179-199	Pct 100.0 100.0 89.9			
<b>Solo Career</b> 9	• Asst • 5	- ' T	cial Tea ot 14		FR B	BP.	BFG	ВХР			

Selected as a team captain for the 2017 season.

vs. N.Y. Giants (9/10) Hit four field goals for the ninth time in his career - the most in team history and tied for fourth since 2011. It was his 27th game with at least three field goals made - the most in team history and fourth by a kicker since 2011. Hit his lone PAT try and had four touchbacks on six kickoffs.

at **Denver** (9/17) Tied his career long with a 56-yard field goal. at **Arizona** (9/25) Hit all four PATs.

vs. L.A. Rams (10/1) Played in his 100th career game and hit all three PAT tries and one field goal attempt (34 yards). His 177 field goals made are tied for third by an NFL kicker through 100 games. vs. Green Bay (10/8) Hit four PATs and his lone field goal try (43). at San Francisco (10/22) Hit two PATs before a groin injury sidelined him for the game Pacame the third Dallac Courbox, second kicker

him for the game. Became the third Dallas Cowboy - second kicker - to reach 800 career points.

at Washington (10/29), vs. Kansas City (11/5), at Atlanta (11/12) and vs. Philadelphia (11/19) Inactive/Injured-groin.

vs. L.A. Chargers (11/23) Kicked off twice with one touchback. vs. Washington (11/30) Hit all five PATs, his lone field goal try (24) and had four touchbacks on seven kickoffs.

Is the tops on the NFL's all-time field goal percentage list:

Player <i>Dan Bailey (2011-17)</i>	FGM 170	FGA 199	Pct. <i>89.9</i>
Justin Tucker (2012-17)	194	216	89.8
Stephen Gostkowski (2006-17)	332	380	87.4
Stephen Hauschka (2008-17)	213	244	87.3
Mike Vanderjagt (1998-06)	230	266	86.5

Dan Bailey, cont.

Has the club record for field goals made (179):

All-Time Dallas	Cowboys	s Field Go	als
Player	FGM	FGA	Pct.
Dan Bailey	179	199	8 <u>9.9</u>
Rafael Septien	162	226	71.7
Chris Boniol	81	93	87.1
Richie Cunningham	75	94	79.8
Mike Clark	69	119	58.8

• Is third on the Cowboys all-time scoring chart:

II-Time Dallas	Cowboys	Points Scored
<u>Player</u>	Points	
Emmitt Smith		1990-02
Rafael Septien	874	1978-86
Dan Bailey	808	2011-17
Tony Dorsett	516	1977-87

 In his first 100 games, made 177 field goals - tied for third by a kicker through his first 100 games:

Player	FGM	FGA	Pct.
Jan Stenerud (1967-74)	180	273	65.9
Mike Vanderjagt (1998-04)	179	205	87.3
Dan Carpenter (2006-17)	177	210	84.3
Dan Bailey (2011-17)	177	197	89.8

Led the team in scoring for the sixth overall and sixth consecutive season, finishing 2016 with 127 points.

Elected as a team captain for the 2016 season.

His 30 field goals made in 2015 are fourth in a season in team history and second in his career and his 93.8 field goal percentage (30-of-32) is tops in his career, second in team history.

Tied with Josh Brown for the lead in field goal percentage in 2015. Selected to his first career Pro Bowl in 2015.

Selected as a team captain for the 2015 season.

Selected to the PFWA All-NFC Team.
Hit 56 PATs in 2014 to tie Danny Villanueva (1966) for third in a season in team history.

Selected as a team cáptain for the 2014 season.

Signed a seven-year contract extension through 2020.

Chosen as a team captain for the 2013 season.
Converted 93.3% (28-of-30) of his field goal tries in 2013, setting the club season mark with six of 50-plus yards.
Went 29-of-31 on field goals in 2012 - then second in team history and tied for second in the NFL in 2012 in field goal percentage (93.5).
Selected to the All-Rookie team by Pro Football Writers of America.

Connected on 32-of-37 field goals as a rookie, setting a club rookie record for most field goals made in a season and tying Chris Boniol for second all-time in team history. His 37 attempts tied Richie Cun-

ningham for the second most attempts in a season.

Made six field goals in a game (vs. Washington, 9/26/11) - a single-game club rookie record for field goals and second all-time (be-

hind Boniol's seven).

 In 2011 had streak of 26 consecutive field goals made to tie for second in Cowboy history - tops among rookies. From 2013-14 established the club record with 30 straight field goals made. Then had a streak of 21 straight from 2014-15:

Consecutive Fig	eld Goals by a (	Cowboy
<u>Player</u>	<u>Consec. FGs</u>	<u>Year</u>
Dan Bailey	30	2013-14
Chris Boniol	27	1996
Chris Boniol	26	1995
Dan Bailey*	26	2011
Dan Bailey	21	2012-13
Dan Bailey	21	2014-15
Richie Cunningha	ım*18	1997
Nick Folk		2008-09
* ind	licates rookie	

 One-of-four rookie free agents to make the team in 2011, along with LB Alex Albright, C/G Kevin Kowalski and RB Phillip Tanner.

Was an individual state champion golfer at Southwest Covenant in Mustang, Okla.

	11	Cole	B	eas	sle	y, WF	3			
Last Week2	<b>c. Yds.</b> 2 14	7.0	. Lg 8		<b>TD</b>	Att.		shing Avg.	Lg	TD
<b>2017</b>		7.6 10.1	24 47		4 20	1	7	7.0	7	0
No. Last Week0		nt Retui Avg.	rns FC	<b>Lg</b>	<b>TD</b>	No.	Kickoff Yds.			TD
<b>2017</b> 0 <b>Career</b> 25	140	0.0 5.6	34	22	0	1	11	11.0	11	0
Att Career1	Com	Yds ()	P	ssing ct	<b>TD</b>	Int O	Lng	Sk/Yd		<b>Rtng</b> 39.6

Tied for second on the team with four touchdown catches.

vs. N.Y. Giants (9/10) Caught three passes for 32 yards - all three

39.6

converting first downs, including two on third down.

at Denver (9/17) Caught four passes for 33 yards.

at Arizona (9/25) Caught one pass for four yards.

vs. L.A. Rams (10/1) Had three receptions for 17 yards.

vs. Green Bay (10/8) Logged his fifth career multi-touchdown game, catching two on four receptions for 23 yards.

Career .....1

at San Francisco (10/22) Caught one pass for 24 yards. at Washington (10/29) Had eight yards on two receptions. vs. Kansas City (11/5) Caught four passes for 24 yards with two touchdowns - sixth career multi-receiving touchdown of his career,

second this season.

at Atlanta (11/12) Caught two passes for 23 yards.

vs. Philadelphia (11/19) Had two receptions for seven yards.

vs. L.A. Chargers (11/23) Caught two balls for 19 yards.

vs. Washington (11/30) Had a pair of catches for 14 yards.

 In 2016 led the team with career-highs in catches (75) and receiving yards (833). Second with five receiving scores, tying his carer-best. Also tops, fourth in the NFL, with 51 receiving first downs.

Had then career-highs in receptions (52 - fied for second), yards

(536 - third) and touchdowns (five - team-high) in 2015. Set then career-highs with 420 yards and four touchdowns in 2014. Saw extended playing time in 2013, rotating as the team's third receiver and started the first three games of his career, catching 39 passes for 368 yards with a pair of touchdowns. Finished his rookie season with 15 catches for 128 yards.

Was the only rookie free agent to make the active roster out of training camp in 2012.

Played four years at Southern Methodist University in Dallas, Texas.

## 75 Byron Bell, T

vs. N.Y. Giants (9/10) Made his Cowboys debut playing on field goal

at Denver (9/17), at Arizona (9/25) vs. L.A. Rams (10/1) and vs. Green Bay (10/8) Played on field goal units. at San Francisco (10/22), at Washington (10/29) and vs. Kan-

sas City (11/5) Inactive.

at Atlanta (11/12) Stepped in at left tackle in the fourth quarter with

Chaz Green struggling.

vs. Philadelphia (11/19) Had his first start as a Cowboy, starting in place of Tyron Smith (groin). Helped Alfred Morris rush for 91 yards on 17 carries (5.4).

vs. L.A. Chargers (11/23) Did not play. vs. Washington (11/30) Played on the field goal unit.

Signed a one-year contract as an unrestricted free agent with Dallas for 2017

Spent 2015-16 in Tennessee, starting all 16 games in 2015 and spending 2016 on IR with an ankle injury.

Played in 62 games with the Panthers, starting 56 and had three starts in three playoff games in four years (2011-14)

Signed with Carolina as a rookie free agent following the 2011 NFL

23 Bené Benwikere, CB										
Last Week	Solo	Tackles Asst –	Tot	Sks/ Yds INACTIVE	Tkl/ Loss	QB Prs	PBU	FF-FR		
2017 Career		20 –	109	1.0(-9)	4(-9)	2	21	0-1 2-4		

	Interceptions					Fumble Recoveries				
No.	Yds.	Avg.	Lg	TD	No.	Yds.	Avg.	Lg	TD	
Last Game		-	•				-	-		
2017					1	0	0.0	0	0	
Career2	1	0.5	1	0	4	6	1.5	6	0	

vs. N.Y. Giants (9/10) and at Denver (9/17) Inactive. at Arizona (9/25) Made his Cowboys debut on special teams. vs. L.A. Rams (10/1) and vs. Green Bay (10/8) Played on special

at San Francisco (10/22) Played on defense and special teams. at Washington (10/29) Recovered a fumble on kick coverage. vs. Kansas City (11/5), at Atlanta (11/12) and vs. Philadelphia

(11/19) Played on special teams.

vs. L.A. Chargers (11/23) and vs. Washington (11/30) Inactive.

• Acquired by Dallas in a 2017 trade with Cincinnati on the final cut date for a 2019 draft pick.

Signed with Cincinnati in 2017 after spending the first three years of his career in Carolina.

Tallied 109 tackles, one sack, 21 breakups, two interceptions, three fumble recoveries and two forced fumbles, starting 14-of-27 games for the Panthers

Selected in the fifth round (148th overall) by Carolina in 2014.

30 Anthony Brown, CB										
Solo Last Week1 201738	Tackles Asst – 0 – 6 –	<b>Tot</b> 1 44		(S/ IS	Tkl/ Loss 2(-3) 4(-12)	QB Prs	<b>PBU</b> 1 7	FF-FR		
No. Last Week		100 <b>ception</b> <b>Avg.</b> 16.0 8.0 5.3	ns Lg 16 16	<b>TD</b> 0 0 0 0	, ,		15 Recover Avg.			
S Last Week 2017 Career			ecial 7 Tot 2 6	Teams FF	FR	ВР	BFG	ВХР		

Tied for the team lead with seven breakups.

vs. N.Y. Giants (9/10) Saw time in nickel packages and took over for Orlando Scandrick (hand), finishing with one tackle and the first

takeaway of the season for Dallas (interception).

at Denver (9/17) Logged seven tackles and a breakup.

at Arizona (9/25) Had three stops on defense and one on special teams.

vs. L.A. Rams (10/1) Notched five tackles, one for a loss and a breakup.

vs. Green Bay (10/8) Added four tackles. at San Francisco (10/22) Notched six tackles. at Washington (10/29) Had four tackles with one on special teams.

vs. Kansas City (11/5) Logged four stops. at Atlanta (11/12) Notched four tackles and two breakups, including

one that was intercepted by Xavier Woods.

vs. Philadelphia (11/19) Had three tackles, a breakup and a hurry.

vs. L.A. Chargers (11/23) Added a pair of tackles.

vs. Washington (11/30) Played as a reserve and notched his 100th career tackle, finishing with one, along with a breakup and an intercept tackle. ception

Finished his rookie season sixth on the team with 56 tackles and fourth with eight breakups.

Drafted in the sixth round (189th overall) of the 2016 NFL Draft. Started each of his final 34 games at Purdue.

## 85 Noah Brown, WR

	Receiving						Rus	hing		
			Avg.		TD	Att.	Yds.	Avg.	Lg	TD
Last Week1	1	-2	-2.0	-2	0			-	-	
2017	3	25	8.3	14	0					

vs. N.Y. Giants (9/10) Inactive. at Denver (9/17) Made his NFL debut on offense and special teams. at Arizona (9/25) Had his first career catch - a 13-yarder.

vs. L.A. Rams (10/1) Played on offense and special teams. vs. Green Bay (10/8) Inactive.

at San Francisco (10/22) and at Washington (10/29) Played on

at San Francisco (10/22) and at Washington (10/29) Played on offense and special teams.
vs. Kansas City (11/5) Inactive/Injured-Thigh.
at Atlanta (11/12) Saw time on offense and special teams.
vs. Philadelphia (11/19) Caught one pass for 14 yards.
vs. L.A. Chargers (11/23) Played on offense and special teams.
vs. Washington (11/30) Had a catch for -2 yards.
Drafted in the seventh round (239th overall) in 2017 by Dallas.
Played just two years at Ohio State, missing one year with a broken leg. Started 12 of the 24 games he played and caught 33 passes for 411 yards with seven touchdowns. for 411 yards with seven touchdowns.

#### 88 Dez Bryant, WR

		R	eceiving			Rushing				
			Avg.	Lg	TD	Att.	Yds.	Avg.	Lg	TD
Last Week	5	61	12.2	24	1			_	_	
<b>2017</b> 5	8	639	11.0	36	5					
Career 52	0 7	,260	14.0	85t	72	5	1	0.2	6	0

	Punt Returns				Kickoff Returns					
No. Career42		<b>Avg.</b> 9.1				<b>No.</b> 15	<b>Yds.</b> 348		<b>Lg</b> 43	<b>TD</b> 0

Passing								
Att	Com	Yds	Pct	TD	Int	Lng	Sk/Yds	Rtng
Career1	1	10	100.0	1	0	10t	0/0	147.9

· Leads the team with 58 catches, 639 yards and five touchdown receptions.

 Became the club's leader in career touchdown receptions in the game against Washington (11/30). vs. N.Y. Giants (9/10) Caught two passes for 43 yards.

at Denver (9/17) Caught seven passes for 59 yards - both second on the team - with a touchdown.

at Arizona (9/25) Played in his 100th career game, catching two

at Arizona (9/25) Played in his 100th career game, catching two passes for 12 yards and a touchdown. Has the sixth-most receiving touchdowns (69) through a player's first 100 games in NFL history.
vs. L.A. Rams (10/1) Led the team with 5 catches for 98 yards.
vs. Green Bay (10/8) Had five catches for 52 yards and a touchdown. Moved into fifth in team history in receptions and became the second Dallas Cowboy with 70 career touchdown catches.
at San Francisco (10/22) Moved into third in team history with 490 career catches, finishing with a team-best seven receptions for 63 yards (second) and a touchdown. Tied Bob Hayes (71) for the most receiving touchdowns in team history receiving touchdowns in team history.

at Washington (10/29) Had four receptions (team-high) for 39 yards. vs. Kansas City (11/5) Reached 500 career catches (third Dallas Cowboy) and 7,000 career receiving yards (sixth Dallas Cowboy), finishing with six respections for 73 yards. Reached 500 catches in 105 career games - fastest Cowboy to 500. at Atlanta (11/12) Caught four passes for 39 yards. vs. Philadelphia (11/19) Had team-highs for catches (eight) and

52

49

vs. L.A. Chargers (11/23) Caught three passes for 37 yards. vs. Washington (11/30) Caught five passes for 61 yards with a touchdown to pass Bob Hayes (71) for the top spot on the club's career touchdown receptions list.

NFL Receiving Leaders					
Touchdowns					
Since 2012					
<u>Player</u>	<u>TDs</u>				
1. Dez Bryant	57				

2. Antonio Brown...

Four tied.

Jimmy Graham.. Demaryius Thomas ....

• In 2016 led the team with eight touchdown catches, was second with 796 yards and third with 50 catches.

 Named to his third Pro Bowl as a replacement for Julio Jones.

 Was limited to nine games in 2015 after breaking a bone in his foot in Week 1 and caught 31 passes for 401 yards with three scores.

Dez Bryant, cont.

 Underwent surgery to repair the bone in his foot on Sept. 14, missed the next five games, returned for eight then landed on Reserve/Injured on Dec. 30.

• Led the team in receptions (88 - 12th in the league), receiving yards (1,320 - eighth) and touchdowns (16 - career-high, club record and tops in the NFL) in 2014.

• Was named to the PFWA All-NFL and All-NFC teams

Was voted to the 2014 AP All-Pro team.
Earned his second consecutive trip to the Pro Bowl in 2014.

Established a single-season club record with 16 touchdown catches:

Cowboys Receivers 10-plus TDs (Season)						
<u>Player</u>	<u>TDs</u>	<u>Year</u>	<u>Player</u>	<u>TDs</u>	<u>Year</u>	
Dez Bryant	16	2014	Bob Hayes	12	1965	
Terrell Owens	15	2007	Lance Rentzel	12	1969	
Frank Clarke	14	1962	Dez Bryant	12	2012	
Bob Hayes	13	1966	Miles Austin	11	2009	
Terrell Ówens	13	2006	Laurent Robinso	n11	2011	
Dez Bryant	13	2013				

 In 2014 topped 1,000 yards for the third time overall (tied for third in team history) and consecutive (second).

Also reached 10 touchdowns - his third straight - to tie Terrell Owens

for second in team history

• Earned his first trip to the Pro Bowl in 2013, finishing with team and career-highs in receptions (93) and touchdowns (13) with a team-high 1,233 yards.

Led the team with 1,382 receiving yards with 12 touchdown receptions while his 92 catches were second on the team in 2012.

Is third in team history in receptions (520):

Player		Year	Player	Rec	Year
Jason Witten		2003-17	Emmitt Smith		1990-02
Michael Irvin	750	1988-99	Tony Hill	479	1977-86
Dez Bryant .	520	2010-17	Tony Dorsett	382	1977-87
Drew Pearson		1973-83	Bob Hayes	365	1965-74

 Reached his 400th catch in his 80th career game - the fastest of the previous five Cowboys to the mark:

<u>Player</u>	Games
Dez Bryant	80
Jason Witten	91
Michael Irvin	93
Tony Hill	118
Drew Pearson	126
Emmitt Smith	

Reached his 500th catch in his 105th career game - the fastest of the previous three Cowboys to the mark:

Plaver	Games
Dez Bryant	105
Jason Witten	107
Michael Irvin	108

His 224 receiving yards against New Orleans (12/23/12) established a single-game career-high, were fourth in team history and fifth in the NFL in 2012:

<u>Player</u>	<b>Yards</b>	Opp(Date)
Miles Austin	250	@KC (10/11/09)
Bob Hayes	246	@Was (11/13/66)
Frank Clarke	241	WAS (9/16/62)
Dez Bryant	224	NO (12/23/12)
Lance Rentzel	223	WAS (11/19/67)

• Ranks fourth, tied for seventh and 10th in team history for single-season receiving yards - 1,382 (2012), 1,320 (2014) and 1,233 (2013):

Player	Yards	Year	Player	Yards	Year
Michael Irvin	1,603	1995	Miles Austin		2009
Michael Irvin	1,523	1991	Dez Bryant	1,320	2014
Michael Irvin	1,396	1992	Michael Irvin	1,241	1994
Dez Bryant	1,382	2012	Dez Bryant	1,233	2013
Terrell Owens	1,355	2007	Bob Hayes	1,232	1966
Michael Irvin	1,330	1993	•		

First in team history with 72 career receiving touchdowns.

Player Dez Bryant	<u>TDs</u>		<u>Player</u> Frank Clarke	<u>TDs</u>	<u><b>Years</b></u> 1960-67
Bob Hayes  Jason Witten	71		Drew Pearson B. Joe DuPree	48	1973-83 1973-83
Michael Irvin Tony Hill	65	1988-99	Terrell Owens Miles Austin	38	2006-08 2006-13

 Reached 50 career touchdowns in 70 career games, second in team history and seventh in league history.

Da	llas Cowboys		NFL			
<u>Player</u>	Years	<u>Games</u>		<u>Years</u>	Games	
Bob Hayes	1965-74	66	Lance Alworth	1962-72	54	
Dez Bryant	2010-14	70	Randy Moss	1998-2012	59	
Frank Clarke	1960-67	93	R. Gronkowski	2010-14	59	
Michael Irvin	1988-99	109	Jerry Rice	1985-04	61	
Tony Hill	1977-86	129	T. McDonald	1957-68	63	
Jasón Witten	2003-14	170	Bob Hayes	1965-75	66	
			Dez Bryant		70	

• For his career, has 18 100-yard receiving games, with his last coming at Pittsburgh (11/13/16) with 116 yards:

_	Yards	Opp.	Date	Yards	Opp.	Date
	224	vs. NO	12/23/12	114	at Phi	12/14/14
	158	at Jac	11/9/14	113	vs. Phi	10/30/16
	153	vs. GB	12/15/13	110	vs. NYG	10/28/12
	151	vs. NYG	10/19/14	110	at Phi	10/20/13
	145	vs. Cle	11/18/12	105	vs. Chi	10/1/12
	145	vs. Was	11/22/12	104	at NYG	11/14/10
	141	at KC	9/15/13	104	vs. Phi	11/8/15
	141	vs. Den	10/6/13	103	at Tenn	9/14/14
	116	at Pit	11/16/16	102	at Was	9/18/16

Reached 5,000 career yards with 73 against Philadelphia (11/27/14). Did it in 71 games - the third-fastest Cowboy to 5,000 yards:

Player	Games
Bob Hayes	65
Michael Irvin	70
Dez Bryant	71

Finished second on the team in receptions (63), receiving yards (928) and touchdowns (seven) in 2011.

Recorded 45 catches (good for fourth on the team) for 561 yards (third) and six receiving touchdowns (third) while playing in only 12 games as a rookie in 2010.
His 45 catches were second among rookies in club history while his touchdown catches were third and his receiving yards fifth.

 Had two punt returns for touchdowns, finishing with a 14.3 average on 15 returns as a rookie.

Became the fifth club rookie with a punt return for a touchdown, just the

second with two and the fifth overall with more than one in a season. Was placed on Reserve/Injured on December 8, 2010 after fracturing the fibula in his right leg at Indianapolis and undergoing surgery on December 6.

Drafted in the first round (24th overall) of the 2010 NFL Draft out of Oklahoma State.

Dallas traded their 27th overall pick along with their third round choice to New England to land the receiver and a fourth round pick.

19 Brice Butler, WR										
Last Week		Re Yds.	ceiving Avg.		TD	Att.	Rus Yds.	hing Avg.	Lg	TD
2017 Career	13		20.5 15.9	53 67	2 7					

vs. N.Y. Giants (9/10) Caught a 30-yard pass to set up a field goal. at Denver (9/17) Played in his 50th career game and caught a pass for 18 yards

at Arizona (9/25) Caught two balls for a career-high 90 yards with a 37-yard touchdown catch.

vs. L.A. Rams (10/1) Caught two passes for 12 yards with a 10-yard touchdown. Topped 1,000 yards for his career.
vs. Green Bay (10/8) Had 57 yards on two catches.
at San Francisco (10/22) and at Washington (10/29) Played on

offense with no catches

offense with no catcnes.

vs. Kansas City (11/5) Caught one pass for six yards.

at Atlanta (11/12) Had a 30-yard reception.

vs. Philadelphia (11/19) Nabbed two passes for 19 yards.

vs. L.A. Chargers (11/23) Had one catch for five yards.

vs. Washington (11/30) Played on offense.

Played in all 16 games for the first time in his career in 2016 and caught 16 passes for 219 yards and three scores.

Played in seven games with two starts in 2015, catching 12 passes.

Played in seven games with two starts in 2015, catching 12 passes for 258 yards.

Brice Butler, cont.

• Traded from Oakland on Sept. 16, 2015 for 2016 draft picks.

Played in 15 games for Oakland in 2014 and caught 21 passes for 280 yards with two scores.

In 10 games with two starts as a rookie in 2013, caught nine passes for 103 yards.

Played his final collegiate year at San Diego State after transferring from USC.

Drafted in the seventh round (209th overall) of the 2013 Draft by Oakland.

97 Taco Charlton, DE							
Solo	Tackles Asst -	Tot	Sks/ Yds	Tkl/ Loss	QB Prs	PBU	FF-FR
<b>Last Week</b>	0 – 4 –	2 12	1.0(-7) 2.0(-10)	1(-1)	3	1	1-0 1-0

vs. N.Y. Giants (9/10) Made his NFL debut in the defensive line ro-

at Denver (9/17) Had his first career stats - a tackle, one tackle for

at Arizona (9/25) Logged a tackle.

vs. L.A. Rams (10/1) Assisted on a tackle.

vs. Green Bay (10/8) Played on defense.

at San Francisco (10/22) Had two pressures and a breakup.

at Washington (10/29) Posted one tackle.

vs. Kansas City (11/5) Logged the first sack of his career to go with one tackle

at Atlanta (11/12) Had one tackle.

vs. Philadelphia (11/19) Logged four tackles. vs. L.A. Chargers (11/23) Played on defense. vs. Washington (11/30) Posted two tackles, one sack and forced his first career fumble.

Drafted in the first round (28th overall) by Dallas in 2017. Started 15 of the 46 games he played at Michigan and tallied 18.5 sacks, 27.5 tackles for losses, 94 tackles and 16 hurries.

### 71 La'el Collins, T

- vs. N.Y. Giants (9/10) Made his first career pro start at right tackle after playing the previous two seasons at left guard. Helped Ezekiel Elliott rush for 104 yards on 24 carries as Dak Prescott was sacked just once on 40 drop backs. The offense controlled the clock for 34:14 and was eight-of-15 (53.3%) on third down.
- at Denver (9/17) The offense struggled as Elliott rushed for eight yards on nine runs and Prescott attempted a career-high 50 passes. at Arizona (9/25) The offense rushed 26 times for 99 yards with two

touchdowns (Prescott 10 yards and Elliott eight) while giving up one

sack on 19 drop backs

vs. L.A. Rams (10/1) Blocked for a run game that averaged 7.0 yards-per-carry (27 for 189) with one score as Prescott was sacked

ws. Green Bay (10/8) The ground game finished with 163 yards on 35 carries (4.7) as Elliott had his second 100-yard game of the season (116). Prescott was sacked just once on 37 drop backs and the team had the ball for 35:06.

at San Francisco (10/22) Dallas put up 501 yards of offense (265 on the ground) for the most since totaling 512 against Washington (1/3/16). It was the 20th time in team history the team reached 500 yards. Elliott rushed for a season-high 147 yards with two scores as Prescott added a third rushing score. The line also did not yield a sack on 27 pass attempts, including two by Cooper Rush, who made

his NFL debut in the fourth quarter. at Washington (10/29) Blocked for Elliott's career-high 33 carries for 150 yards with two touchdowns as the offense rushed 39 times

for 169 yards (4.3).

vs. Kansas City (11/5) Blocked for 131 rushing yards and two touchdowns as Prescott threw for 249 yards with a pair of scores. The offense reached 28 points for the sixth straight games - the second six-game streak in club history.

at Atlanta (11/12) Blocked for Alfred Morris' 4.8 yard-per-carry average and Prescott's 42 rushing yards and a rushing score as the

quarterback was also sacked a career-high eight times. **vs. Philadelphia (11/19)** Helped Morris average 5.4 yards-per-carry

(17 for 91)

vs. L.A. Chargers (11/23) The running game averaged 4.0 yardsper-carry (20 for 79) with one touchdown and Prescott completed 74.1% (20-of-27) with two sacks and two interceptions.
vs. Washington (11/30) Helped block for Morris' 14th career 100-yard game (127 yards - fourth in his career) as the club averaged

4.3 yards-per-carry (42 for 182). The offense allowed just one sack on 23 dropbacks. In 2016 placed on Reserve/Injured with a toe injury on Oct. 5.

As a rookie in 2015, earned the starting left guard job in Week 6 and started 11 of the 12 games he played.

One of just two rookie free agents (Lucky Whitehead) to make the active roster out of 2015 training camp.

Started at left guard (sophomore) then at left tackle (junior and senior) for Louisiana State.

Played in 45 games with 38 starts through his collegiate career.

96 Maliek Collins, DT									
Last Week	Solo	Tackles Asst –	Tot	Sks/ Yds	Tki/ Loss	QB Prs	PBU	F	<b>F-FR</b> 0-1
2017 Career	9 27	5 – 18 –	13 45	2.5(-15) 7.5(-51)	1(-1) 2(-4)	20 34			0-2 1-3
Last Week	No.	Interd Yds.	eption Avg.			umble f Yds.	Recove Avg.		TD
2017 Career					1 2	6 6	6.0 3.0	6 6	0

 Third on the defense with 20 pressures and fourth with 2.5 sacks. vs. N.Y. Giants (9/10) Had one tackle, a pressure and a half sack. at Denver (9/17) Recovered a fumble that led to a touchdown while adding two tackles and a pressure.

at Arizona (9/25) Logged three tackles, two sacks - his second ca-

at Arizona (9/25) Logged three tackles, two sacks - his second career multi-sack game - with two pressures.

vs. L.A. Rams (10/1) Posted one tackle, one for a loss and a hurry.

vs. Green Bay (10/8) Had a tackle.

at San Francisco (10/22) Logged three tackles and three hurries.

at Washington (10/29) Had one tackle and three pressures.

vs. Kansas City (11/5) and at Atlanta (11/12) Had one hurry.

vs. Philadelphia (11/19) Added two tackles and four pressures.

vs. L.A. Chargers (11/23) Notched two tackles and four hurries.

vs. Washington (11/30) Had one pressure and a fumble recovery.

• Finished 2016 second on the team fourth among league rookies

Finished 2016 second on the team, fourth among league rookies, with 5.0 sacks and third with 14 pressures.

Drafted in the third round (67th overall) of the 2016 NFL Draft.

Two-time All-Big Ten selection and team captain in 2015.

# 64 Jonathan Cooper, G

vs. N.Y. Giants (9/10), at Denver (9/17) and at Arizona (9/25) Inactive

vs. L.A. Rams (10/1) Made his Cowboys debut, starting at left guard in place of Chaz Green (did not play) and blocked for a ground game that averaged 7.0 yards-per-carry (27 for 189) with a touchdown as Prescott was sacked twice on 38 drop backs, throwing three touch downs on 36 total attempts.

vs. Green Bay (10/8) The ground game finished with 163 yards on 35 carries (4.7) as Elliott had his second 100-yard game of the sea-

son (116). Prescott was sacked just once on 37 drop backs and the team had the ball for 35:06. **at San Francisco (10/22)** Dallas put up 501 yards of offense (265 on the ground) for the most since totaling 512 against Washington (1/3/16). It was the 20th time in team history the team reached 500 yards. Elliott rushed for a season-high 147 yards with two scores as Prescott added a third rushing score. The line also did not yield a sack on 27 pass attempts, including two by Cooper Rush, who made his NFL debut in the fourth quarter.

at Washington (10/29) Blocked for Elliott's career-high 33 carries for 150 yards with two touchdowns as the offense rushed 39 times

for 169 yards (4.3).

vs. Kansas City (11/5) Blocked for 131 rushing yards and two touchdowns as Prescott threw for 249 yards with a pair of scores. The offense reached 28 points for the sixth straight games - the second six-game streak in club history.

at Atlanta (11/12) Blocked for Alfred Morris' 4.8 yard-per-carry average and Prescott's 42 rushing yards and a rushing score as the quarterback was also sacked a career-high eight times.

vs. Philadelphia (11/19) Helped Morris average 5.4 yards-per-carry (17 for 91).

vs. L.A. Chargers (11/23) The running game averaged 4.0 yardsper-carry (20 for 79) with one touchdown and Prescott completed 74.1% (20-of-27) with two sacks and two interceptions.

vs. Washington (11/30) Helped block for Morris' 14th career 100-yard game (127 yards - fourth in his career) as the club averaged

Jonathan Cooper, cont.

4.3 yards-per-carry (42 for 182). The offense allowed just one sack on 23 dropbacks.

Signed with Dallas on Jan. 4, 2017 to provide depth at guard through

the postseason.

Started three of the five games he played for the Browns before his release on Dec. 27, 2016

Spent 2015 with Arizona, starting nine-of-14 games played after starting two of the 10 games he played in 2014 for the Cardinals.

Drafted in the first round (seventh overall) of the 2013 NFL Draft by

Arizona but spent his rookie season on Reserve/Injured.

98 Tyrone Crawford, DT								
Last Week	<b>Solo</b> 2	Tackles Asst – 2 –	<b>Tot</b> 4	Sks/ Yds	Tkl/ Loss	QB Prs 3	<b>PBU</b>	FF-FR
2017 Career	12 86	13 – 74 –	25 160	4.0(-30) 16.5(-111)	1(-1) 13(-23)	24 102	1 3	1-0 2-2
	No.	Inter Yds.	ception Ava.		-	Fumble F Yds.	Recover Avg.	
Career			9-	- <b>3</b>	2	0	0.0	0 0
Special Teams Solo - Asst – Tot FF FR BP BFG BXP								
Last Game 2017 Career							1 2	

- Second on the team with 24 pressures and third with 4.0 sacks. Named NFC Special Teams Player of the Week (at Washington). Selected as a team captain for the 2017 season.

vs. N.Y. Giants (9/10) Had a pair of tackles and a pressure, playing in the line rotation

at Denver (9/17) Assisted on three tackles with one pressure.
at Arizona (9/25) Had three tackles, four hurries and a sack.
vs. L.A. Rams (10/1) Added a tackle, one for a loss and led the

offense with three hurries.

vs. Green Bay (10/8) Logged a pair of tackles, one sack and a hurry. at San Francisco (10/22) Posted three tackles, a sack and two hur-

ries. Had a sack in consecutive games for the first time in his career. **at Washington** (10/29) Logged a sack in his third straight gamelongest streak of his career - to go with three tackles, one pressure, a forced fumble and a blocked field goal. Named NFC Special Teams

Player of the Week for his blocked field goal.

vs. Kansas City (11/5) Had three hurries.

at Atlanta (11/12) Notched two tackles and one pressure.

vs. Philadelphia (11/19) Posted one tackle and three hurries.

vs. L.A. Chargers (11/23) Logged one tackle and one hurry.

vs. Washington (11/30) Added four tackles, three pressures and a

Completed 2016 third on the team with 4.5 sacks and second with

17 pressures and six tackles for losses. Finished 2015 third on the team with 27 pressures and a career-high 5.0 sacks and posted a career-best 44 tackles.

Signed a five-year contract extension on Sept. 12, 2015.

Was second on the defense with 29 pressures and tied for third with 3.0 sacks in 2014.

Was named the team's 2014 Ed Block Courage Award winner.
Placed on Reserve/Injured August 27, 2013 after rupturing his Achilles during training camp practice.

Drafted in the third round (81st overall) of the 2012 NFL Draft out of

Finished his two-year career at Boise State with 76 tackles, 13.5 sacks, 27.5 tackles for loss, two quarterback pressures, four forced fumbles and three fumble recoveries.

Played his first two years at Bakersfield Junior College.

Attended Catholic Central High School in Windsor, Ontario, Canada.

52 Justin Durant, LB									
	Solo	Tackles Asst -		Sks/ Yds	Tkl/ Loss	QB Prs	PBU	F	F-FR
Last Week 2017 Career	10	4 – 237 –	14	•	JURED-Co 3(-9) 35(-85)	ncussion 1 22	23		4-3
Career	<b>No.</b> 3	Fumble Yds.	Recov Avg. 1.7	eries Lg TI 5 (			eptions Avg. 10.0	<b>Lg</b> 27	<b>TD</b> 0

vs. N.Y. Giants (9/10) Added one tackle. at Denver (9/17) Played just one snap. at Arizona (9/25) Saw time on third downs and had two tackles and a hurry

vs. L.A. Rams (10/1) Started in place of Sean Lee (hamstring) and had two tackles, one for a loss.
vs. Green Bay (10/8) Posted a tackle.

at San Francisco (10/22) and at Washington (10/29) Inactive/

Injured-groin.

vs. Kansas City (11/5) and at Atlanta (11/12) Inactive
vs. Philadelphia (11/19) Started in the middle as Lee (hamstring) was inactive and had two tackles with one for a loss.

vs. L.A. Chargers (11/23) Logged six stops with one for a loss.

vs. Washington (11/30) Inactive/Injured-Concussion.

Re-signed with Dallas just before training camp in 2017 to provide

linebacker depth.

Finished 2016 seventh on the defense with 54 tackles. Signed with Atlanta in 2015 as an unrestricted free agent and started 12 of the 13 games he played, posting 77 tackles Placed on Reserve/Injured on Oct. 29, 2014 with an elbow injury.

Elected as a team captain for the 2014 season.

Started six-of-10 games played in his first season in Dallas before landing on Reserve/Injured (hamstring) on Dec. 17, 2013.

Signed with Dallas as an unrestricted free agent on March 27, 2013.

Finished second on the Lions team in 2012 with 103 tackles starting 14-of-16 games.

Played the first four years of his career with Jacksonville after being drafted by the Jaguars in the second round (48th overall) of the 2007 Draft out of Hampton.

## 21 Ezekiel Elliott, RB

	Rushing				Receiving				
Att.	Yds.	Avg.			Rec.		Avg.	Lg	TD
Last Week		-	R	ESERVE,	/SUSPENI	DED	-	-	
<b>2017</b> 191	783	4.1	30	7	19	210	11.1	72t	2
<b>Career</b> 513	2,414	4.7	60t	22	51	573	11.2	83t	3

Serving a six-game suspension
 vs. N.Y. Giants (9/10) Rushed 24 times for 104 yards, his eighth career 100-yard game. It was his 13th game with 20+ carries. Caught five passes for 36 yards. It was his 12th 100 scrimmage yard game, making him one of three NFL players with 12 in his first 16 career games - Eric Dickerson, 13 and Edgerrin Jahres, 12

at Denver (9/17) Rushed nine times for eight yards and caught four

passes for 14

at Arizona (9/25) Rushed 22 times for 80 yards (long of 30) and a touchdown while catching three passes for 14 yards.

vs. L.A. Rams (10/1) Rushed 21 times for 85 yards (4.0) and a touchdown and caught four passes for 54 yards with a score.

vs. Green Bay (10/8) Rushed for 116 yards on 29 carries and topped 2,000 career yards (15th Dallas Cowboy). Caught one pass for 16 yards.

at San Francisco (10/22) Rushed 26 times for 147 yards and two scores and caught one pass for a 72-yard touchdown. Had a career-high 219 scrimmage yards, and his 147 rushing yards are third in his career. It was his 10th career 100-yard outing and his sixth career multi-rushing touchdown game. With his receiving touchdown, it was his second career three-score game.

at Washington (10/29) Rushed a career-high 33 times for 150 yards (third in his career and third consecutive 100-yard game) with two touchdowns - his second straight, seventh career, multiple rushing touchdown game. Reached 20 career rushing touchdowns - 13th Dallas Cowboy to the mark - and did it in 22 career games, tying the third-fastest rusher to 20 touchdowns in league history.

vs. Kansas City (11/5) Rushed 27 times for 93 yards and a touch-down - his third straight game with a rushing score for the longest

streak in his career to date. For his career, has 11 100-yard rushing games, with his last coming at Washington (10/29/17) with 150 yards:

Yards	Att.	Opp.	Date	Ýards	Att.	Opp.	Date
159	23	vs. TB	12/18/16	134	15	Cin	10/9/16
157	28	at GB	10/16/16	116	29	GB	10/8/17
150	33	at Was	10/22/17	114	21	at Pit	11/13/16
147	26	at SF	10/22/17	107	24	at NYG	12/11/16
140	30	Chi	9/25/16	104	24	NYG	9/10/17
138	23	at SF	10/2/16				

- Tops in the NFL in rushing yards (1,631) and attempts (322), third with 15 touchdowns and third in scoring (96 points) in 2016.
- Became the fifth rookie since the 1970 merger to lead the NFL in

Ezekiel Elliott, cont.

rushing, joining Earl Campbell, George Rogers, Eric Dickerson and Edgerrin James.

Second in the NFL - third by a rookie in league history, with 1,994

total scrimmage yards.
Earned his first Pro Bowl selection and was named All-Pro first-team.
Along with Dak Prescott, they were the first rookie duo with at least 3,500 passing yards and at least 1,500 rushing yards. Also first pair in NFL history with 20-plus passing touchdowns and 15-plus rushing.

• Became the club's all-time leading rookie rusher in the first quarter against Baltimore (11/20).

Earned NFC Offensivé Player of the Week following his performance at Pittsburgh (11/13).
Earned NFC Rookie of the Month (October).

His 1,631 yards are third all-time among NFL rookies and tops among Dallas rookies:

NFL Rook	cie Rushi	ng Yards (s	season)	
Player, Year	Att	Yds `	Avg.	TD
Eric Dickerson, 1983	390	1,808	4.6	18
George Rogers, 1981		1,674	4.4	13
Ezekiel Elliott, 2016	322	1,631	5.1	15
Alfred Morris, 2012		1,613	4.8	13
Ottis Anderson, 1979	331	1,605	4.8	8
Dallas Cowboys Si	ingle-Sea	ison Rooki	e Rushing	g Yards
Player, Year	Att	ison Rooki Yds	e Rushin Avg.	g Yards TD
	Att			
Player, Year	Att 322	Yds	Avg.	TD
Player, Year Ezekiel Elliott, 2016	<b>Att</b> <b>322</b> 208	Yds 1,631	Avg. <i>5.1</i>	TD 15
Player, Year Ezekiel Elliott, 2016 Tony Dorsett, 1977 Calvin Hill, 1969 Emmitt Smith, 1990	Att 322 208 204 241	<b>Yds</b> <b>1,631</b> 1,007	<b>Avg.</b> <b>5.1</b> 4.8	<b>TD</b> <b>15</b> 12
Player, Year Ezekiel Elliott, 2016 Tony Dorsett, 1977 Calvin Hill, 1969	Att 322 208 204 241	<b>Yds</b> <b>1,631</b> 1,007 942	<b>Avg. 5.1</b> 4.8 4.6	<b>TD</b> <b>15</b> 12 8

Rushed for 159 yards - fourth in a game by a Cowboys rookie and 157 yards (fifth):

Cowboys Rookie Rushing Yards								
Player								
DeMarco Murray.	253	vs. St. Loùis, 10/23/11						
Tony Dorsett		vs. Philadelphia, 12/4/77						
Julius Jones		at Seattle, 12/6/04						
Ezekiel Elliott	159	vs. Tampa Bay, 12/18/16						
Ezekiel Elliott	157	at Green Bay, 10/16/16						
Calvin Hill	150	at Washington, 11/16/69						
Julius Jones	150	vs Chicago 11/25/04						

 His 209 scrimmage yards at Pittsburgh (11/13/16) made him the sixth Cowboys rookie to reach 200 yards in a game and tied for the

fourth-best single-game figure:

Yards From S	crimmage by a Co	wboys Roo	kie (single	-game)
<u>Player</u>	Opp(Date)	Rush	Rec	Total
Herschel Walker	Phi (12/14/86)	122	170	292
DeMarco Murray	StL (10/23/11)	253	0	253
Tony Dorsett	Phi (12/4/77) ′	206	24	230
Ezékiel Elliott	@Pit (11/13/16)	114	95	209
Julius Jones	@Sea (12/6/04)	198	11	209
	Ezekiel Ellio	tt, cont.		

• His 83-yard scoring catch-and-run at Pittsburgh (11/13/16) is the second-longest catch by a rookie and fifth-longest by a running back:

Longest Recept	ion (Dallas Cowboys	rookie
<u>Player</u>	Opp(Date)	<u>Yds</u>
Herschel Walker	vs. Phi (12/14/86)	84t
Ezekiel Elliott	at Pit (11/13/16)	83t
Bob Hayes	vs. Phi (10/10/65) vs. Den (10/6/13)	82t
Terrance Williams	vs. Den (10/6/13)	82t

- Drafted in the first round (fourth overall) of the 2016 NFL Draft.
- Just the second running back in team history selected with a top-five pick (Tony Dorsett, 2nd overall 1977).
- Second in Ohio State history with 3,961 rushing yards.

35 Kavon Frazier, S										
Solo	Tackle Asst		oţ	Sks/ Yds	Tkl/ Loss	QB Prs	PBU	FF-FR		
<b>Last Week</b>	1 1 3		/ 18		1(-3)			1-0 1-0		
Career 17	3	_	20		1(-3)			1-0		
	olo - A	lsst –		al Teams FF	FR	ВР	BFG	ВХР		
Last Week 2017 Career	 .7 - 11 -	3 -	10 14	1						

Leads the team with 10 special teams tackles.

vs. N.Y. Giants (9/10) Had two tackles on defense and a pair of special teams stops.

- at Denver (9/17) Had three tackles on defense and two on special teams
- at Arizona (9/25) Added one tackle on defense and one on special teams

- vs. L.A. Rams (10/1) Had three tackles, one on special teams.
  vs. Green Bay (10/8) Inactive.
  at San Francisco (10/22) Contributed one tackle on defense with one tackle and a forced fumble that led to a touchdown on special

- at Washington (10/29) Added a pair of special teams tackles.

  vs. Kansas City (11/5) Had a special teams stop.

  at Atlanta (11/12) Logged one tackle on defense.

  vs. Philadelphia (11/19) Played on defense and special teams.

  vs. L.A. Chargers (11/23) Played on special teams.

  vs. Washington (11/30) Saw extended time on defense and tallied seven tackles with his first career tackle for a loss.

   Played in nine games, mostly on special teams as a rookie
- Played in nine games, mostly on special teams as a rookie. Selected in the sixth round (212th overall) of the 2016 NFL Draft.
- Totaled 269 tackles in four seasons at Central Michigan.

### 72 Travis Frederick, C

vs. N.Y. Giants (9/10) Helped Ezekiel Elliott rush for 104 yards on 24 carries as Dak Prescott was sacked just once on 40 drop backs. The offense controlled the clock for 34:14 and was eight-of-15

(53.3%) on third down. **at Denver (9/17)** The offense struggled as Elliott rushed for eight vards on nine carries while Prescott attempted a career-high 50

at Arizona (9/25) The offense rushed 26 times for 99 yards with two touchdowns (Prescott 10 yards and Elliott eight) while giving up one

sack on 19 drop backs.

vs. L.A. Rams (10/1) Blocked for a ground game that averaged 7.0 yards-per-carry (27 for 189) with a touchdown as Prescott was a constant of the backs throwing three touchdowns on 36 sacked twice on 38 drop backs, throwing three touchdowns on 36

vs. Green Bay (10/8) The ground game finished with 163 yards on 35 carries (4.7) as Elliott had his second 100-yard game of the season (116). Prescott was sacked just once on 37 drop backs and the team had the ball for 35:06.

at San Francisco (10/22) Dallas put up 501 yards of offense (265 on the ground) for the most since totaling 512 against Washington (1/3/16). It was the 20th time in team history the team reached 500 yards. Elliott rushed for a season-high 147 yards with two scores as Prescott added a third rushing score. The line also did not yield a sack on 27 pass attempts, including two by Cooper Rush, who made

his NFL debut in the fourth quarter. at Washington (10/29) Blocked for Elliott's career-high 33 carries for 150 yards with two touchdowns as the offense rushed 39 times

for 169 yards (4.3).

vs. Kansas City (11/5) Blocked for 131 rushing yards and two touchdowns as Prescott threw for 249 yards with a pair of scores. The offense reached 28 points for the sixth straight games - the second

six-game streak in club history. **at Atlanta (11/12)** Blocked for Alfred Morris' 4.8 yard-per-carry average and Prescott's 42 rushing yards and a rushing score as the

quarterback was also sacked a career-high eight times. **vs. Philadelphia (11/19)** Helped Morris average 5.4 yards-per-carry (17 for 91

vs. L.A. Chargers (11/23) The running game averaged 4.0 yardsper-carry (20 for 79) with one touchdown and Prescott completed 74.1% (20-of-27) with two sacks and two interceptions.

vs. Washington (11/30) Helped block for Morris' 14th career 100-yard game (127 yards - fourth in his career) as the club averaged 4.3 yards-per-carry (42 for 182). The offense allowed just one sack on 23 dropbacks.

Earned his third Pro Bowl selection and was named first-team All-Pro.

Earned his third Pro bown selection and was harred his reteal All-Pro.
Elected as a team captain for the 2016 season.
Earned his second straight Pro Bowl selection after starting all 16 games for the third consecutive season in 2015.
Named to the 2014 PFWA All-NFL and All-NFC Teams.

- Started all 16 games for the second consecutive season in 2014 and selected to his first career Pro Bowl, the fifth center in team history to make the all-star game.
- Started all 16 games as a rookie in 2013, becoming the first rookie to start a game at center for Dallas since Al Johnson (2004) and the first to start a season opener since Andre Gurode (2002). Helped block for the first 1,000-yard rusher since Julius Jones in 2006. Named to the 2013 PFWA All-Rookie Team.

Was the club's first round draft choice (31st overall) in the 2013 NFL Draft out of Wisconsin.

#### Travis Frederick, cont.

Started 31-of-32 games played for the Badgers making school history as the first true freshman to start on the offensive line in the season opener, starting at center against Northern Illinois in 2009.
Redshirted in 2010 due to depth along the line, but started all 13 games in 2011 and 14 games in 2012.
Earned his degree in engineering mechanics with an emphasis in computer organization.

computer engineering.

#### 80 Rico Gathers, TE

- Placed on Reserve/Injured-Concussion on Sept. 3.
- Spent his entire rookie season on Dallas' practice squad.
- Drafted in the sixth round (217th overall) in 2016.

Played collegiate basketball at Baylor.

### 79 Chaz Green, G/T

vs. N.Y. Giants (9/10) Moved to left guard and made his first start at the position after spending the previous two seasons as a swing tackle. Helped Ezekiel Elliott rush for 104 yards on 24 carries as Dak Prescott was sacked just once on 40 drop backs. The offense controlled the clock for 34:14 and was eight-of-15 (53.3%) on third down. **at Denver (9/17)** The offense struggled as Elliott rushed for eight yards on nine carries while Prescott attempted a career-high 50

at Arizona (9/25) The offense rushed 26 times for 99 yards with two touchdowns (Prescott 10 yards and Elliott eight) while giving up one sack on 19 drop backs

vs. L.A. Rams (10/1) Did not play (hip).
vs. Green Bay (10/8) Played on special teams.
at San Francisco (10/22) Stepped in at left tackle late in the fourth quarter for Cooper Rush's NFL debut.
at Washington (10/29) Played on field goal units.
vs. Kansas City (11/5) Played on field goal units and stepped in for

Tyron Smith late in the fourth quarter.

at Átlanta (11/12) Blocked for Alfred Morris' 4.8 yard-per-carry average and Prescott's 42 rushing yards and a rushing score as the quarterback was also sacked a career-high eight times. Replaced by

- quarteroack was also sacked a career-night eight unles. Replaced by Byron Bell in the fourth quarter.

  vs. Philadelphia (11/19) Played on special teams.

  vs. L.A. Chargers (11/23) Did not play.

  vs. Washington (11/30) Played on the field goal unit.

   Placed on Reserve/Injured on Dec. 17, 2016 with a back injury.

   Started his rookie season on Reserve/PUP, activated on Dec. 2, 2015 and was inactive for the final nine games of the season.

   Placed on Pescard (PLIP on Seat 1 after suffering a hip injury in the
- Placed on Reserve/PUP on Sept. 1 after suffering a hip injury in the offseason
- Started 30-of-31 games played at Florida, seeing time at both tackle
- Originally drafted in the third round (91st overall) by Dallas in 2015.

#### 84 James Hanna, TE

	Receiving							
Rec.	Yds.	Ava.	La	TD				
Last Week	00	20.0	00±	4				
<b>2017</b> 1 <b>Career</b> 34	28 314	28.0 9.2	28t 29	1				

	Special Teams												
	Solo -	Asst	_	Tot	FF	FR	BP	BFG	BXP				
Last Week													
2017		. 0	_	2									
Caroar	22	10		22									

vs. N.Y. Giants (9/10) Started the game as the second tight end, helping Ezekiel Elliott rush for 104 yards on 24 carries.

at Denver (9/17) Played on offense and special teams.

at Arizona (9/25) Started the game as the second tight end.

vs. L.A. Rams (10/1) Started as the second tight end and caught one pass for a 28-yard touchdown - the first score of his career. Added a special teams tackle.

vs. Green Bay (10/8) Helped block for Elliott's 116 yards.

at San Francisco (10/22) Helped block for 501 yards of total of-fense - 265 on the ground (147 by Elliott) - with six total touchdowns (three receiving, three rushing).

at Washington (10/29) Helped Elliott rack up 150 yards rushing on a career-high 33 carries with two scores.
vs. Kansas City (11/5) Blocked for 131 rushing yards and two scores with one key tackle on special teams.
at Atlanta (11/12) Started as the second tight end as Alfred Morris averaged 4.8 yards-per-carry.
vs. Philadelphia (11/19) Aided Morris to a 5.4 yard-per-carry average (17 for 01)

age (17 for 91).

vs. L.A. Chargers (11/23) Played on offense and special teams.
vs. Washington (11/30) Started as the second tight end and helped
Morris to his 14th career 100-yard game (127 - fourth in his career).
• Placed on Reserve/PUP (knee) for the entire 2016 season.

Started eight of the 16 games he played in 2013 and caught 12 passes for 73 yards, registered three special teams tackles and helped block for the first 1,000-yard rusher since Julius Jones in 2006.

His 10 special tackles were fifth on the team in 2012

Drafted in the sixth round (186th overall) of the 2012 NFL Draft out of Oklahoma.

Played locally at Flower Mound, Texas, High School.

38 Jeff Heath, S										
Sol Last Week2	Tackles o Asst – 3 –			sks/ ′ds	Tkl/ Loss	QB Prs	PBU	F	F-FR	
<b>2017</b>	15 –	5 59 181			1(-3) 1(-3)	1 2	3 11		1-0 2-1	
	Inter	ception	ns		Fumble Recoveries					
No Last Week1	). <b>Yds</b> . 14	<b>Avg.</b> 14.0	<b>Lg</b> 14	<b>TD</b> 0	No.	Yds.	Avg.	Lg	TD	
<b>2017</b>		8.5 9.2	14 19	0 0	1	50	50.0	50t	1	
		_		_						

Special Teams											
	Solo -	Asst	_	Tot	FF	FR	BP	BFG	BXP		
Last Week	2 -	. 0	_	2							
2017	4 -	. 1	_	5	1						
Career	32 -	10	_	42	2						

		Scorii	Kickotts						
2017	<b>PAT</b> 2-3			Pts	<b>No</b> 5	<b>Yds</b> 308			<b>Yds</b> 50
		0 0	•	_	•	000	-	•	

 Fourth on the defense with 59 tackles and tied for the lead with two interceptions.

vs. N.Y. Giants (9/10) Had five tackles as a starting safety and added a special teams stop.

at Denver (9/17) Posted five tackles and a breakup while adding a stop on special teams.

at Arizona (9/25) Logged five tackles.

vs. L.A. Rams (10/1) Second on the team with eight tackles.

vs. Green Bay (10/8) Posted five tackles.

at San Francisco (10/22) Led the defense with nine tackles along with his first controller for the log linker of the log

with his first career tackle for a loss. Stepped in at place kicker after Dan Bailey suffered a groin injury in the first quarter. Finished twoof-three on PATs and had two touchbacks on five kickoffs. Became the first Dallas Cowboy non-kicker to score kicking points in a game since Dick Bielski in 1961. Heath was the first NFL positional player to do it since Wes Welker in 2010.

at Washington (10/29) Notched three tackles.

vs. Kansas City (11/5) Had one tackle and intercepted a pass late in the fourth quarter to and an complace attempt. It was the first pick

the fourth quarter to end an comeback attempt. It was the first pick thrown by Alex Smith on the season.

at Atlanta (11/12) Had six tackles, one breakup and a stop on spe-

cial teams before a concussion forced him from the game.

vs. Philadelphia (11/19) Inactive/Injured-Concussion
vs. L.A. Chargers (11/23) Logged seven tackles.
vs. Washington (11/30) Posted five tackles, a breakup and an interception.

Third with seven special teams tackles while posting 20 tackles and two breakups on defense in 2016.

Led the team with two interceptions and tied for the team high with nine special teams tackles in 2015.

Only undrafted rookie free agent to make the team out of training camp in 2013.

Replaced J.J. Wilcox as a starting safety, finishing with nine starts in all 16 games played and placing sixth on the defense with 60 tackles while leading special teams coverage units with 13 stops.

• Finished sixth on the team in preseason play with 14 tackles.

59 Anthony Hitchens, LB										
Solo Last Week 12	Tackles Asst – 3 –	<b>Tot</b> 15	Sks/ Yds	TkI/ Loss 2(-2)	QB Prs	PBU	FF-FR			
<b>2017</b> 53		65	3.5(-26)	8(-13) 16(-37)	3 18	1 8	1-0			
No. Career1	Interce Yds.	eption Avg. 8.0				Recoveri Avg.				
Special Teams Solo - Asst — Tot FF FR BP BFG BXP										
Career	.3 - 0	-	3							

Second on the defense with 65 tackles

Second on the detense with 65 tackles.
vs. N.Y. Giants (9/10), at Denver (9/17), at Arizona (9/25) and vs. L.A. Rams (10/1) Inactive/Injured-Knee.
vs. Green Bay (10/8) Made his season debut, starting at linebacker and logged eight tackles with one breakup.
at San Francisco (10/22) Played in his 50th career game and topped 300 career tackles, finishing with five and three stops for losses.
at Washington (10/29) Posted four tackles.
vs. Kansas City (11/5) Notched seven tackles.
at Atlanta (11/12) Led the defense with a season-high 12 tackles along with a pair of stops for losses.

along with a pair of stops for losses.

vs. Philadelphia (11/19) Starting on the strongside, logged five

tackles, one for a loss, and a pressure.

vs. L.A. Chargers (11/23) Had a team-high nine tackles with one

pressure, starting at strongside.

vs. Washington (11/30) Tied his single-game career-high with 12 solo tackles, finishing with 15 total - second in his career - with a pair of stops for losses.

Started all 16 games in the middle and logged his second career 100-tackle season in 2016 and third on the team with 104 tackles. Fourth on the team with 85 tackles and tied for sixth with 2.0 sacks

in 2015.

Finished with 100 tackles in 2014 - the first rookie since Roy Williams in 2002 to reach triple-digits.

Drafted in the fourth round (119th overall) of the 2014 NFL Draft.

Finished his lowa career with 270 tackles, playing all four seasons

with 24 starts in 42 games played.

Played linebacker, running back, kick and punter return at Clearview High School in Lorain, Ohio.

95 David Irving, DE										
Last Week	Solo	Tackles Asst –	Tot	Sks/ Yds	TkI/ Loss	QB Prs 4	<b>PBU</b> 2	FF-FR		
2017 Career		6 – 19 –	12 37	1.0(-8) 7.0(-51) 11.5(-84)	3(-7) 10(-27)	19 59		1-0 5-1		
	No.		Fumble I Yds.							
Career		Yds.	Avy.	Lg TD	1	0	0.0	0 0		
Special Teams										
Career		olo - Ass 	it –	Tot FF	FR	BP	BFG 1	ВХР		

Second on the team with 7.0 sacks and fourth with 19 pressures.

Reserve/Suspended for the first four games of 2017

vs. Green Bay (10/8) Made his season debut and had two sacks, two tackles, three hurries and a pass breakup.

at San Francisco (10/22) Had one tackle, one sack, three pressures, a breakup and a forced fumble.

at Washington (10/29) Had two sacks for his third straight game

with a sack - the longest streak of his career - with one stop for with a sack - the longest streak of his career - with one stop for a loss, three pressures and a pass breakup that was snagged by Byron Jones and returned 21 yards for a touchdown.

vs. Kansas City (11/5) Extended his career-long sack streak to four games to go with two tackles, a pressure and a breakup.

at Atlanta (11/12) Logged three tackles with two for losses.

vs. Philadelphia (11/19) Notched one tackle, one hurry and a breakup.

vs. L.A. Chargers (11/23) Had three tackles and a team-best six pressures

vs. Washington (11/30) Had one sack, four pressures and two breakups with one leading to an interception.

Led the team with 26 pressures and four forced fumbles in 2016

and named NFC Defensive Player of the Week (six).

- Played in 12 games with 14 tackles, a half sack, two tackles for losses and 14 pressures before a wrist injury landed him on Reserve/Injured on Dec. 30, 2015.
  Claimed off the Kansas City Chiefs practice squad on Sept. 29.

Signed as a rookie free agent with Kansas City following the 2015 NFL Draft.

Played in 32 games with eight starts at lowa State.

#### 89 Blake Jarwin, TE

Receiving Rec. Yds. Avg. ..... INACTIVE Lg TD Last Week ..... 2017..

• Signed to the active roster Oct. 26 at Washington (10/29) and vs. Kansas City (11/5) Inactive. at Atlanta (11/12) Made his NFL debut in the three-tight end package

and on special teams. vs. Philadelphia (11/19), vs. L.A. Chargers (11/23) and vs. Washington (11/30) Inactive.

Spent the first seven weeks of the season on Dallas' practice squad. Signed with Dallas as a rookie free agent following the 2017 NFL

Draft.

Played four years at Oklahoma State.

	31 Byron Jones, S											
	Solo	Tackles Asst –			Sks/ /ds	Tkl/ Loss	QB Prs	PBU	FF-FR			
Last Week 2017 Career	46	2 – 12 – 57 –	58			3(-3) 8(-13)	3	5 27	1-0			
Last Week	No.	Yds.	•		TD		umble l Yds.	Recove Avg.				
2017	1	21	21.0	21t	1							

Special Teams											
		-	Asst	-	Tot	FF	FR	BP	BFG	BXP	
Last Week											
Career	6	-	1	_	7						
Career	10	-	3	_	13						

Fifth on the defense with 58 tackles.

Career .....2

vs. N.Y. Giants (9/10) Had two stops on defense and two on special teams.

at Denver (9/17) Notched three tackles with a pass breakup. at Arizona (9/25) Posted six tackles and broke up two passes.

14.0

vs. L.A. Ram's (10/1) Logged six tackles, one for a loss, one pres-

sure and a breakup. Added a team-best three special teams stops.

vs. Green Bay (10/8) Logged six tackles and a pressure.

at San Francisco (10/22) Added six tackles and a hurry.

at Washington (10/29) Returned an interception 21 yards for a touchdown - his second career pick, first touchdown - and notched three tackles are breakup and a stap on special teams. three tackles, one breakup and a stop on special teams.

vs. Kansas City (11/5) Had six tackles and one on special teams at Atlanta (11/12) Second on the team with eight tackles along with two for losse

vs. Philadelphia (11/19) Posted five tackles. vs. L.A. Chargers (11/23) Added six stops. vs. Washington (11/30) Notched four tackles.

18

18.0 18

Topped 100 tackles for the first time in his career in 2016, placing fourth on the team with 102 tackles, tops with 10 special teams tackles and tied for the lead with 10 deflections. Led the team with 12 breakups and fifth with 76 tackles in 2015. Set a world record with his 12'3" broad jump at the NFL Combine. Started all four seasons at Connecticut at both cornerback and safety and had eight interceptions, 223 tackles and 18 pass breakups. Drafted by Dallas in the first round (27th overall) of the 2015 NFL Draft.

56 Datone Jones, DE											
Last Wash	Solo	Tackles Asst –	Tot	Sks/ Yds	Tkl/ Loss	QB Prs	PBU	FF-FR			
Last Week 2017 Career	3 57	3 – 22 –	6 79	9.0(-58)		35	6	0-1			
	No.	Interd Yds.	ceptior Ava.		No.	Fumble   Yds.	Recover Ava.				

0.0

Career ..... 1

Datone Jones, cont.

• Signed with Dallas on Nov. 26. vs. Washington (11/30) Inactive.

- Signed with San Francisco to start 2017 and played in three games for the 49ers.
- Spent the first four years of his career with the Packers, starting seven of the 59 games he played.
- Drafted in the first round (26th overall) by Green Bay in 2013.

#### 6 Chris Jones, P

Punting										
No	Yds	Avg	TB	IN2Õ	Lg	Blk	Ret	RetYds	Net	
Last Week5	211	42.2	0	1	45	0	1	4	41.4	
<b>2017</b> 50 <b>Career</b> 333		43.5 45.0		28 141	62 66	0 3	13 129	58 1,014	41.6 40.6	
	,					-		.,		

Special Teams											
	Solo -	Asst	_	Tot	FF	FR	BP	BFG	BXP		
Career	2 -	1	_	3							

	Rushing							
Att.	Yds.	Avg.	Lg	TD				
Career 1	30	30.0	3Ō	0				

vs. N.Y. Giants (9/10) Dropped all four of his punts inside the 20yard line, while limiting return man Dwayne Harris to just one yard. It

was his fourth game with at least four punts downed inside the 20. at **Denver (9/17)** Punted five times for a 49.8 gross, a 41.8 net with two downed inside the 20 and one touchback. at **Arizona (9/25)** Punted seven times with a gross of 44.4, net of 43.9 and four downed inside the 20 while limiting Patrick Peterson to the four parts on the returns

to just four yards on two returns. **vs. L.A. Rams** (10/1) Punted three times with a gross of 47.0 yards,

a net of 40.3 and one downed inside the 20. vs. Green Bay (10/8) Punted once for a 38-yard gross and net. at San Francisco (10/22) Averaged 47.3 yards with a net off 44.0 on three punts

at Washington (10/29) Punted three times for an average of 45.7 and net of 46.0

vs. Kansas City (11/5) Punted five times for a 39.0 gross and net average with four downed inside the 20.

at Atlanta (11/12) Punted four times for a 42.8 average with one touchback and a 37.8 net.

vs. Philadelphia (11/19) Punted five times with a gross and net of 46.8 yards with three downed inside the 20 and a long of 61.
vs. L.A. Chargers (11/23) Had five punts with a 41.6 net and gross

and four downed inside the 20.

vs. Washington (11/30) Punted five times witha 42.2 gross, a 41.4 net and one downed inside the 20.

 Had a career-high 45.9-yard gross average with a career-long 66-yard punt in 2016.

Second in the NFC, third in the NFL with a career-best net average of 42.5 in 2015.

Has the Dallas Cowboys all-time highest percentage of punts downed inside opponents' 20-yard line with 42.3% (141-of-333):

Inside 20 Percentage, Dallas Cowboys												
Player	Years	G	Punts	TB	In20	In20 Pct	TB Pct					
Chris Jones	. 2011-17	82	333	16	141	42.3	4.8					
Mat McBriar	2004-11	116	494	54	175	35.4	10.9					
John Jett	1993-96	64	253	22	87	34.4	8.7					
Toby Gowin	1997-03	64	338	41	106	31.4	12.1					
Mike Saxon	1985-92	124	591	68	166	28 1	11.5					

Mike Saxon..........1985-92 124 591 68 166 28.1 11.5
Played in all 16 games in 2013 for the first time in his career and averaged 45.0 yards-per-punt with a net of 39.1 and 30 downed inside the 20 (third in a season in club history).
Placed on Reserve/Injured on October 24, 2012 with a knee injury.
Filled in for Mat McBriar for two games in 2011, where he had 42.6 gross, 40.5 net and four punts downed inside the 20-yard line.

Attended 2011 training camp with Dallas as an undrafted rookie free agent out of Carson Newman.

#### 91 Louis-Philippe Ladouceur, LS

Special Teams											
	Solo	-	Asst	_	Tot	FF	FR	BP	BFG	BXP	
Last Week							1				
2017	0	-	1	_	1		1				
Career	14	-	15	_	29		1				

vs. N.Y. Giants (9/10) Clean snaps on four FGs, four punts and a PAT. at Denver (9/17) Had snaps on five punts, two PATs and a field goal. at Arizona (9/25) Provided clean snaps on seven punts and four PATs.

- vs. L.A. Rams (10/1) Snapped cleanly on three punts, three PATs and a field goal. Assisted on a special teams tackle.
- vs. Green Bay (10/8) Cleanly snapped on four PATs, one field goal and one punt
- at San Francisco (10/22) Snapped cleanly on five PATs and three
- at Washington (10/29) Snapped for new place kicker Mike Nugent's

- five field goals (four-of-five), three PATs and three punts.

  vs. Kansas City (11/5) Perfect on five punts and four PATs.

  at Atlanta (11/12) Was good on four punts, one PAT and one field
- vs. Philadelphia (11/19) Was clean on five punts and three field

vs. L.A. Chargers (11/23) Snapped cleanly on five punts. vs. Washington (11/30) Snapped cleanly on five punts, five PATs and one field goal while recovering a fumble on punt coverage.

Earned his first trip to the Pro Bowl in 2014 as a "need" player, designated by John Harbaugh and the Ravens coaching staff. Signed a five-year contract on February 28, 2013, keeping him in

Dallas through 2017.

Has snapped cleanly on 878 punts, 555 PATs and 388 field goals in his regular season and postseason career.

Originally went to camp with New Orleans as a rookie free agent out of California in 2005. Signed with Dallas in Week Four of the 2005 season.

Born in Montreal and grew up in Quebec. Speaks fluent French.

#### 90 DeMarcus Lawrence, DE

		Tacki	es		Sks/	TkI/	QB		
	Solo	Asst	_	Tot	Yds	Loss	Prs	PBU	FF-FR
Last Week	2	0	_	2	2.0(-12)	1(-2)	5		1-0
2017	18	15	_	33	13.5(-138)	6(-11)	34		4-2
Career	57	51	_	108	22.5(-217)	18(-46)	84		6-2

	Interceptions						Fumble Recoveries			
	No.	Yds.	Ävg.	Lg	TD	No.	Yds.	Avg.	Lg	TD
Last Week			•	-				•	_	
2017						2	0	0.0	0	0
Career						2	Ö	0.0	Õ	Ō

- Leads the NFL with 13.5 sacks and leads the team with 34 hurries.
  Named NFC Defensive Player of the Month (Septempter).
  Named NFC Defensive Player of the Week at Arizona (9/25).

vs. N.Y. Giants (9/10) Had two tackles, two sacks - his second ca-

reer multi-sack game - a tackle for a loss and two pressures.

at Denver (9/17) Had his third career - second consecutive - multi-sack game, finishing with two along with five tackles and four hurries. Forced a fumble on one sack that was recovered by Maliek Collins and led to a Dallas touchdown. He is one-of-five Cowboys to

have logged at least 4.0 sacks in the first two games of a season.

at Arizona (9/25) Had a career-best three sacks and seven hurries with four tackles. It was his fourth overall - third consecutive - multi-sack game and the first time a Cowboy had three sacks in a game since DeMarcus Ware (4.0, at Philadelphia, 10/30/11). Became the third NFL defender to post three straight multi-sack games to open a season, joining Mark Gastineau (1984) and Kevin Greene (4, 1998). Also is the first Cowboy to have three straight multi-sack games since Ware in 2011-12.

vs. L.A. Rams (10/1) Logged four tackles, one sack, one tackle for

loss, two pressures and a forced fumble.

vs. Green Bay (10/8) Logged a sack in his fifth straight game - the longest streak by a Cowboy since DeMarcus Ware had eight straight in 2012. Established a career-high with 8.5 sacks.

at San Francisco (10/22) Had a sack in his sixth straight game, extending his career-long streak, and becoming the ninth NFL defender (10th time) to record a sack in each of the first six games of a season. He also forced a fumble that he recovered on the sack to

as season. He also forced a furfible that he recovered on the sack to go with three tackles and a pressure.

at Washington (10/29) Had a sack in his seventh straight game becoming the second Cowboy, seventh NFL player with a sack in each of the first seven games of a season. Topped 10.0 sacks on the year - the 11th player for the 25th time in club history.

vs. Kansas City (11/5) Notched a team-best four hurries to go with

two tackles

at Atlanta (11/12) Had five tackles, three hurries and a sack.
vs. Philadelphia (11/19) Topped 100 career tackles, finishing with two along with one for a loss, two pressures and a breakup.
vs. L.A. Chargers (11/23) Posted four tackles with one for a loss.
vs. Washington (11/30) Logged his fifth career multi-sack game, finishing with two, along with two tackles, one for a loss, five pressures and a forced fumble that was recovered by Malick Collins. and a forced fumble that was recovered by Maliek Collins.

DeMarcus Lawrence, cont.
Played in just nine games in 2016 and logged eight tackles, a sack, three tackles for losses, 13 pressures and a forced fumble.
Led the team with 8.0 sacks, second with 31 hurries, third with eight stops for losses and eighth with 56 tackles in 2015.

Broke his foot in a training camp practice, underwent surgery and missed the first part of his rookie season after the club placed him on Reserve/Injured-Returnable on Sept. 2.

Activated from Reserve/Injured on Nov. 1

Drafted in the second round (34th overall) out of Boise State.

Started all 34 games through his last three collegiate seasons - including one at Butler Community College - and tallied 189 tackles and 32 sacks with 55 stops for losses.

	50 Sean Lee, LB												
Last Week	Solo	Tackles Asst –		Y	ks/ ds VE/IN.	<b>Tkl/</b> <b>Loss</b> JURED-Groi	QB Prs	PBU	FF-FR				
2017 Career	50 548	12 – 220 –	62 768	2.5	(-16)	7(-13) 48(-109)	3 29	25	2-4				
	No.	Inter Yds.	ception		TD		ımble F						
Career		305	25.4	<b>Lg</b> 74	<b>TD</b> 2	<b>NU.</b> 4	10 <b>3.</b>	<b>Avg.</b> 2.5	<b>Lg TD</b> 10 0				
Special Teams													

Leads the team with seven tackles for losses and is third with 62

Tot

17

BFG

**BXP** 

4 –

Solo - Asst -

....13 -

Career .....

- Selected as a team captain for the 2017 season. **vs. N.Y. Giants (9/10)** Led the team with 10 tackles along with a tackle for a loss
- at Denver (9/17) Second on the team with 11 tackles along with one
- stop for a loss and a pressure.

  at Arizona (9/25) Led the team with 11 tackles with one for a loss. vs. L.A. Rams (10/1) and vs. Green Bay (10/8) Inactive/In-
- at San Francisco (10/22) Had eight tackles with two for losses. at Washington (10/29) Tied for the team lead with seven tackles. vs. Kansa pair of store least least and team-high 14 tackles with an appropriate transfer of store least

with a pair of stops for losses. at Atlanta (11/12) Notched a tackle and a hurry before a hamstring

injury forced him from the game.

s. Philadelphia (11/19), vs. L.A. Chargers (11/23) and vs.

Washington (11/30) Inactive/Injured-Groin.

Led the team with 174 tackles and 12 tackles for losses in 2016

and named to the All-Pro first-team and second straight Pro Bowl.

Topped 100 tackles - his third consecutive and fourth time overall. Elected as a team captain for the 2016 season.

Earned his first career Pro Bowl nod as an injury replacement for Justin Houston (Kansas City) in 2015, leading the team with a career-high

156 tackles and 11 stops for losses.

Reached 100 tackles for the third time in his career.

Named NFC Defensive Player of the Week (Week 2 at Philadelphia)

- his third Player of the Week award.

Named a team captain for the 2015 season.

Suffered a season-ending knee injury in the club's first OTA practice in the spring of 2014 that landed him on Reserve/Injured.

In 2013 earned NFC Defensive Player of the Month (Oct.), leading the team in tackles (52 - coaching film), tackles for loss (three) and interceptions (three) while adding two hurries and four breakups. Posted double-digit tackles in all four games, including an 18-tackle game. It was his second career Defensive Player of the Month award.

Missed two games in 2013 with a hamstring injury, returned at Chicago (12/9) but suffered a neck injury and missed the final three games. Signed an contract extension on August 22, 2013, keeping him in

Dallas through 2019.
Placed on Reserve/Injured on October 24, 2012 with a toe injury.
Finished the season fourth on the team with 77 tackles.

Chosen a team captain for the 2012 season.

Led the team in tackles with 131 stops and tied for the team lead with eight tackles for losses and four interceptions in 2011.

Named NFC Defensive Player of the Month for his play in September

2011 becoming the first Cowboy player to earn the honor since the inception of the award in 1986.

Recorded a combined 22 tackles at the N.Y. Giants (12/11/16) for the most in team history:

Cowboys Single-game Tackle Totals 
 Sean Lee
 at N.Y. Giants, 12/11/16

 Lee Roy Jordan
 vs Philadelphia, 9/26/71

 Sean Lee
 at Seattle, 9/16/12
 21 21 21 21 Sean Lee.....at San Diego, 9/29/13 

and set a club record:

iub i	ccora.	
(	Cowboys Single-Game S	olo Tackles
17	Sean Lee	at N.Y. Giants, 12/11/16
16	Eugene Lockhart	vs Phoenix, 10/29/89
	Sean Lee	
15	Dexter Coakley	at Seattle, 12/16/01
	Dexter Coakley	
	Sean Lee	
	Sean Lee	
	Sean Lee	
14	Lee Roy Jordan	vs Philadelphia, 9/26/71
14	Brock Marion	at Green Bay, 11/23/97
14	Sean Lee	at N.Y. Giants, 9/5/12
	Sean Lee	
		10 1, 1, 1, 1, 11

 His four interceptions in 2011 and in 2013 are tied for fourth among linebackers in a season in franchise history:

Dalla	s Cowboys Inter	ceptions,	Season, Linel	oacker
	<u>Player</u>	<u>INTs</u>	<u>Season</u>	
	Lee Roy Jordan	6	1973	
	Lee Roy Jordan	6	1975	
	Chuck Howley	5	1971	
	Dexter Coakley	4	1999	
	Sean Lee	4	2011	
	Sean Lee	4	2013	
		1. 00	110	944 1 1

His four interceptions in 2011 and in 2013 are tied with eight others

for fifth among all active linebackers in a single season:

Played in 14 games as a rookie in 2010 and finished 11th on the team with 45 tackles while placing fifth with three tackles for losses and tied

for third with two interceptions - one returned for a touchdown. Was the club's second round (55th overall) draft choice in the 2010 NFL Draft out of Penn State.

		27 J	ourc	lan	Lev	vis, C	В		
	Solo	Tackles Asst –	Tot		ks/ ds	Tkl/ Loss	QB Prs	PBU	FF-FR
Last Week 2017		5 –	29			2(-5)		7	
	No.	Inter Yds.	ception Avg.		TD		umble F Yds.		
Last Week 2017		25	25.0	25	0				
	Sc	olo - Ass			Teams FF	FR	ВР	BFG	ВХР
Last Week 2017					••		_•	<b>.</b>	2

Tied for the team lead with seven pass breakups.

vs. N.Y. Giants (9/10) Inactive/Injured-Hamstring.

at Denver (9/17) Made his NFL debut and had his first career interception along with his first career breakup and the three tackles.

at Arizona (9/25) Had a secondary-best six tackles with his first career tackle for a loss and a breakup, making his first career start as Nolan Carroll (concussion) was inactive.

Nolan Carroll (concussion) was inactive.

vs. L.A. Rams (10/1) Had two tackles, one for a loss.
vs. Green Bay (10/8) Broke up three passes and had eight tackles.
at San Francisco (10/22) Notched four tackles.
at Washington (10/29) Logged his first career special teams stop.
vs. Kansas City (11/5) Notched three tackles.
at Atlanta (11/12) Broke up one pass.
vs. Philadelphia (11/19) Added a pair of tackles.
vs. L.A. Chargers (11/23) Had one tackle and a breakup.
vs. Washington (11/30)

• Drafted in the third round (92nd overall) by Dallas in 2017

Drafted in the third round (92nd overall) by Dallas in 2017. Started 30-of-48 games at Michigan and had 133 tackles and six interceptions with 45 breakups.

College teammate of Cowboys 2017 first round pick Taco Charlton.

### 73 Joe Looney, C

vs. N.Y. Giants (9/10) and at Denver (9/17) Saw time on field goal

at Arizona (9/25) Saw time on field goal units.
vs. L.A. Rams (10/1) Saw time on offense and field goal units.
vs. Green Bay (10/8) Saw time on special teams.
at San Francisco (10/22) Played on special teams and saw time at right guard late in the fourth quarter for Cooper Rush's NFL debut. at **Washington** (10/29) In his 50th career game, played on special

teams.

vs. Kansas City (11/5) Played mainly on special teams. at Atlanta (11/12) and vs. Philadelphia (11/19) Played on special

vs. L.A. Chargers (11/23) Stepped in at right guard in place of Zack Martin (concussion) in the second quarter and helped the running game average 4.0 yards-per-carry (20 for 79) with one touchdown and Prescott complete 74.1% (20-of-27) of his passes with two sacks and two interceptions.

vs. Washington (11/30) Played in the jumbo package and on the

field goal unit.

Signed with Dallas as an unrestricted free agent in 2016.

Started six-of-eight games played in Tennessee in 2015. Played two years with San Francisco (2013-14) and started four of the 19 games he played.

Drafted in the fourth round (117th overall) by San Francisco in 2012.

53 Justin	March-Lillard, LB

	Solo	Tackles Asst		Tot	Sks/ Yds	Tkl/ Loss	QB Prs	PBU	FF-FR
Last Week 2017									
Career	15	7	-	22		1(-2)		2	

Special Teams											
	Solo	-	Asst	-	Tot	FF	FR	BP	BFG	BXP	
Last Week	0	-	1	_	1						
2017	0	-	3	_	3						
Career	0	_	3	_	3						

• Signed with Dallas on Oct. 11 at San Francisco (10/22) Made his Cowboys debut on special teams and logged a pair of special teams tackles. at Washington (10/29) Inactive. vs. Kansas City (11/5) Played on special teams. at Atlanta (11/12) Inactive.

vs. Philadelphia (11/19) Did not play.
vs. L.A. Chargers (11/23) Inactive.
vs. Washington (11/30) Assisted on a special teams tackle.
• Spent the beginning of 2017 with the Dolphins and Seahawks and played in three games with no stats.

Originally signed with Kansas City as a rookie free agent in 2015, and spent the majority of his first two seasons on Reserve/Injured.

### 70 Zack Martin, G

vs. N.Y. Giants (9/10) Helped Ezekiel Elliott rush for 104 yards on 24 carries as Dak Prescott was sacked just once on 40 drop backs. The offense controlled the clock for 34:14 and was eight-of-15 (53.3%) on third down.

at Denver (9/17) Played in and started his 50th career game as the offense struggled as Elliott rushed for eight yards on nine carries while Prescott attempted a career-high 50 passes.

at Arizona (9/25) The offense rushed 26 times for 99 yards with two touchdowns (Prescott 10 yards and Elliott eight) while giving up one sack on 19 drop backs.

sack on 19 drop backs.

vs. L.A. Rams (10/1) Blocked for a run game that averaged 7.0 yards-per-carry (27 for 189) with a score as Prescott was sacked twice on 38 drop backs, throwing three touchdowns on 36 passes.

vs. Green Bay (10/8) The ground game finished with 163 yards on 35 carries (4.7) as Elliott had his second 100-yard game of the season (116). Prescott was sacked just once on 37 drop backs and the team had the ball for 35:06.

at San Francisco (10/22) Dallas put up 501 yards of offense (265 on the ground) for the most since totaling 512 against Washington (1/3/16). It was the 20th time in team history the team reached 500 yards. Elliott rushed for a season-high 147 yards with two scores as yards. Elliott rushed for a season-high 147 yards with two scores as Prescott added a third rushing score. The line also did not yield a sack on 27 pass attempts, including two by Cooper Rush, who made his NFL debut in the fourth quarter.

at Washington (10/29) Blocked for Elliott's career-high 33 carries for 150 yards with two touchdowns as the offense rushed 39 times for 169 yards (4.3)

vs. Kansas City (11/5) Blocked for 131 rushing yards and two touchdowns as Prescott threw for 249 yards with a pair of scores. The offense reached 28 points for the sixth straight games - the second six-game streak in club history

at Atlanta (11/12) Blocked for Alfred Morris' 4.8 yard-per-carry average and Prescott's 42 rushing yards and a rushing score as the quarterback was also sacked a career-high eight times. vs. *Philadelphia* (11/19) Helped Morris average 5.4 yards-per-carry

vs. L.A. Chargers (11/23) The running game averaged 4.0 yards-percarry (20 for 79) with one touchdown and Prescott completed 74.1% (20-of-27) with two sacks and two interceptions. Suffered a concus-

vs. Washington (11/30) Helped block for Morris' 14th career 100-yard game (127 yards - fourth in his career) as the club averaged 4.3 yards-per-carry (42 for 182). The offense allowed just one sack

on 23 dropbacks

Earned his third Pro Bowl selection and was named All-Pro first-team in 2016.

• Earned his second straight Pro Bowl selection in 2015 after starting

all 16 games for the second consecutive season. Started all 16 games in 2014, becoming the first rookie in club history to start every game at right guard, the fourth offensive line rookie and 14th overall rookie to notch starts in every game of a season. Was named to the AP All-Pro team - the only rookie in the NFL in

2014 and the third rookie in club history to receive the honor. Named to the PFWA All-NFC team.

Earned a trip to the Pro Bowl - the only offensive rookie in the NFL in 2014 to make the team and the first rookie offensive lineman in

team history to make the game. Selected in the first round (16th overall) of the 2014 NFL Draft.

Started all 52 games he played at Notre Dame - the longest tenured starter in school history - and was elected team captain twice. Started at both left tackle (50 games) and right (two), but can play

any position on the offensive line.

93 Benson Mayowa, DE									
Solo	Tackles Asst –	Tot	Sks/ Yds	Tkl/ Loss	QB Prs	PBU	FF-FR		

2(-8)

11

0

0.0

	No.			otions vg.		D No	Fumble F . Yds.	lecover Avg.		TD
Career	. 34	33	_	67	8.0(-46)	11(-33)	26	1	2	-3

vs. N.Y. Giants (9/10) Had two pressures as a starting end. at Denver (9/17) Logged two tackles and a hurry. at Arizona (9/25) Had a tackle for a loss and a pressure. vs. L.A. Rams (10/1) Posted two tackles and two hurries. vs. Green Bay (10/8) Logged one pressure. at San Francisco (10/22) Inactive. at Washington (10/29) Had one tackle.

11

vs. Kansas City (11/5) Added one stop. at Atlanta (11/12) Notched three tackles, one for a loss and a hurry. vs. Philadelphia (11/19) and vs. L.A. Chargers (11/23) Assisted on two tackles

vs. Washington (11/30) Notched four tackles and two pressures. Led the team with 6.0 sacks and tied for third with five stops for losses

in 2016.

Career ..... 2

Last Week ......3 **2017**......6

Career .....

Signed with Dallas as a restricted free agent in 2016.

Acquired by Oakland off waivers in 2014 and started three of the 28 games he played for the Raiders.

Played in only two games as a rookie in 2013.

Signed with Seattle as a rookie free agent in 2013.

-1 -0.5

## 17 Kellen Moore, QB

			Passin	q				
Att	Com	Yds	Pct	TD	Int	Lng	Sk/Yds	Rtng
Last Week		PR	ACTICE	SQUAD				
<b>2017</b> 104	61	779	58.7	4	6	36	5/23	71.0
Att.	R Yds.	lushing Avq.	Lq	TD				

Ŏ 0 Kellen Moore, cont.

Released Oct. 26 and re-signed to practice squad Oct. 27
vs. N.Y. Giants (9/10), at Denver (9/17), at Arizona (9/25), vs. L.A. Rams (10/1) vs. Green Bay (10/8) Did Not Play.
at San Francisco (10/22) Inactive.
Placed on Reserve/Injured on Aug. 30, 2016 with an ankle injury.
Signed to Dallas' practice squad following his release from the Lions on Sept. 8 and spent time between Dallas' active roster and practice squad before seeing his first career action, including a start in the

- squad before seeing his first career action, including a start in the final two weeks of the season
- Was a rookie free agent with Detroit in 2012, spending each of his three previous NFL seasons as the Lions third quarterback, inactive for all 48 regular season games.

46 Alfred Morris, RB												
Att.	<b>R</b> i <b>Yds.</b> 127	ushing Avg.	<b>Lg</b> 15	TD	Rec.		eiving Avg.	Lg	TD			
<b>Last Week</b> 27 <b>2017</b> 78 <b>Career</b> 1,225	423	5.4 4.4	70 70	1 32	2 52	22 398	11.0 7.7	13 26	0			
	Kicko	ff Retu	rns									

12.0

**Lg** 12

Yds. Avg.

12

Career ..... 1

vs. N.Y. Giants (9/10) Rushed four times for one yard. at Denver (9/17) Saw limited time on offense. at Arizona (9/25) Did not play. vs. L.A. Rams (10/1) Topped 5,000 career rushing yards after running this for 76 yards including a career long 70 yard input. ning twice for 76 yards, including a career-long 70-yard jaunt.

vs. Green Bay (10/8) Rushed twice for 10 yards.

at San Francisco (10/22) Rushed twice for 15 yards and caught

one pass for nine

at Washington (10/29) Rushed three times for three yards.

vs. Kansas City (11/5) Had one 11-yard run.

at Atlanta (11/12) Started in place of Ezekiel Elliott (suspended) and rushed for 53 yards on 11 carries (4.8 avg.).

vs. Philadelphia (11/19) Rushed 17 times for 91 yards (5.4).

vs. L.A. Chargers (11/23) Rushed nine times for 36 yards and caught one pass for 13

vs. Washington (11/30) Rushed for 127 yards (fourth in his career) on 27 carries (4.7 avg.) with one touchdown. It was his 14th career

100-yard outing - first as a Cowboy.
Signed with Dallas as an unrestricted free agent in 2016 and played in 14 games, rushing 69 times for 243 yards and two touchdowns. Rushed for at least 1,000 yards in each of his first three seasons.

- Started all 16 games for the Redskins as a rookie and established team rookie records in carries (335), yards (1,613) and touchdowns (13). Drafted in the sixth round (173rd overall) by Washington in 2012.

66 Lewis Neal, DT											
Solo	Tackles Asst –	Tot	Sks/ Yds	Tkl/ Loss	QB Prs	PBU	FF-FR				
Last Week1	0 -	1			1						
<b>2017</b> 1	5 –	6		1(-2)	3						

- Signed to the active roster from the practice squad on Nov. 8. at Atlanta (11/12) Made his NFL debut and logged a pressure. vs. Philadelphia (11/19) Notched his first career tackles (four as-
- vs. L.A. Chargers (11/23) Had one tackle, one for a loss and a pressure.

vs. Washington (11/30) Totaled one tackle and one hurry.

- Signed with Dallas as a rookie free agent following the 2017 NFL Draft.
- Spent the first nine weeks of the season on Dallas' practice squad.

4 Dak Prescott, QB											
Att         Com         Yds         Pct         Yds/Att         TD         Int         Lng         Sk/Yds         Rtng           Last Week        22         11         102         50.0         4.6         2         0         24         1/9         93.4           2017         369         232         2,420         62.9         6.6         18         9         72t         25/143         87.9           Career         828         543         6,087         65.6         7.4         41         13         83t         50/286         97.3											
Att. Last Week5		28 5	<b>vg. I</b> 5.6	L <b>g TD</b>		Rec.	Yds.	eiving Avg.	Lg	TD	
<b>2017</b>				21 5 21 11		0	0 0	0.0 0.0	3	0	

• Selected as a team captain for the 2017 season. **vs. N.Y. Giants (9/10)** Completed 24-of-39 passes (61.5%) for 268 yards with one touchdown. Added three runs for 24 yards. The 39 attempts tied for second in a game in his career.

at Denver (9/17) Became the first quarterback in NFL history to have five-or-less interceptions in his first 500 career attempts. Attempted a career-high 50 passes, completing 30 (second in his career) for 238 yards, two touchdowns and two interceptions. Became the 11th Cowboy to top 4,000 career passing yards and the 12th to reach 500 attempts. He is only the third Dallas quarterback to attempt at least 50 passes in game. His first interception ended a streak of 136

passes without an interception - third in his career. **at Arizona (9/25)** Completed 13-of-18 passes (72.2) for 183 yards with touchdowns. It was his 10th career game completing 70.0%-ormore of his passes. Also rushed for a touchdown on three runs for 16 yards to give him seven career rushing scores - fifth by a Cow-

boys quarterback

vs. L.A. Rams (10/1) Completed 20-of-36 passes (55.6) for 252 yards with a career-high tying three touchdowns and an interception. Rushed three times for 25 yards.

vs. Green Bay (10/8) Threw for 251 yards with three touchdowns and one interception on 25-of-36 passing. Logged consecutive three-touchdown games for the first time in his career. Rushed four

times for 37 yards with one touchdown.

at San Francisco (10/22) Completed 16-of-25 passes for 234 yards with three touchdowns and a 134.0 rating. Added four runs for 26 yards and a touchdown. Became the 10th Cowboy to reach 5,000 career passing yards. Logged his third straight game with three touchdown throws - the third Cowboy and the sixth time the feat has

been accomplished in team history. at Washington (10/29) Threw for 143 yards on 14-of-22 passing with no touchdowns and no interceptions for an 82.2 rating. Moved

into 10th in team history in career attempts.

vs. Kansas City (11/5) Went 21-of-33 passing for 249 yards with two touchdowns and a 106.8 rating. Rushed three times for 27 yards with a 10-yard touchdown. Became the third Cowboys quarterback to rush for 10 scores and became the second NFL passer (Cam Newton) with at least 35 passing touchdowns and 10 rushing touch-

downs in a player's first two seasons. at Atlanta (11/12) Went 20-of-30 for 176 yards while being sacked a career-high eight times. Also rushed six times for 42 yards with a score. Joined Dan Marino, Daunte Culpepper and Kurt Warner as the only four quarterbacks in NFL history with 50 combined (passing and rushing) touchdowns in the first 25 games of a page of

rushing) touchdowns in the first 25 games of a career.

vs. Philadelphia (11/19) Threw three interceptions and no touchdowns on 18-of-31 passing with a career-low 30.4 rating. Rushed two times for 10 yards.

vs. L.A. Chargers (11/23) Completed 20-of-27 passes for 179

yards with two interceptions

vs. Washington (11/30) Went 11-of-22 (50.0) passing for 102 yards with two touchdowns and no interceptions. Rushed five times for 28 yards (5.6)

The first Dallas quarterback to be named AP Offensive Rookie of the Year.

- Established NFL rookie records with a 104.9 rating and a 67.8 completion rate.
- Became the second player, first rookie, with 3,500-plus pass yards and less than five interceptions (Tom Brady, 2010 and 2016). Became the first rookie quarterback drafted in the fourth round-or-

later to start all 16 games of an NFL season. Tied for second in the NFL in interceptions (four), third in passer rating (104.9), fourth in completion percentage (67.8) and yards-per-

Earned his first Pro Bowl selection - first Dallas rookie quarterback.

Along with Elliott, they are the first rookie duo with at least 3,500 passing yards and at least 1,500 rushing yards. Also first pair in NFL history with 20-plus passing touchdowns and 15-plus rushing.

Finished the season tops in team history by a rookie in passing yards (3,667, sixth in the NFL among rookies), touchdowns (23, tied for third), completions (311, seventh) and attempts (459, 15th):

Dallas Cowboys Rookie Quarterbacks - Season (yards)												
Player, Year Átt	Comp.		Pct.	TD `	. Int	Rate						
D. Prescott, 2016 459	311	3,667	67.8	23	4	104.9						
T. Aikman, 1989293	155	1,749	52.9	9	18	55.7						
C. Hutchinson, 2002250	127	1,555	50.8	7	8	66.3						
S. Walsh, 1989219	110	1,371	50.2	5	9	60.5						
Q. Carter, 2001176	90	1,072	51.1	5	7	63.0						

Dak Prescott, cont.

 Attempted 176 passes before throwing his first interception to establish an NFL record for a player beginning his career:
Consecutive Pass Attempts/No Picks (to start a career)

Player, Team Yards Year Dak Prescott, Dal.. 176 2016\* Tom Brady, N.E. ......162 Carson Wentz, Phi .....134 2000-01 2016\* Warren Moon, Hou.....131 1984\* \*indicates rookie

Two times strung together five consecutive games with a rating of 100.0-or-better - tied for second in team history:

Consecutive 100.0 Rating Games (Cowboys history)

Player Season Games Tony Romo ..... Roger Staubach......1976 5 Tony Romo.....2014-15 Dak Prescott .....2016 5 (twice)

Had 11 100.0-rating games - most by a rookie in NFL history - and tops in team history:
100.0 Rating Games (Rookie, NFL history)

Player, Team Gam Dak Prescott, Dal...... 11 Games Season 2016 Russell Wilson, Sea.....9 2012 Robert Griffin III, Was .......... 8 2012
Ben Roethlisberger, Pit ......... 8 2004
Cowboys Single-Season 100.0-or-more Passer Rating Games

Dak Prescott, 2016 ...11

Troy Aikman, 1993 .........8 Troy Aikman, 1995 ........7

Player Gàmes Season Dak Prescott, ..... 9 2016 Troy Aikman.....8 1993 Tony Romo ... 2012

Drafted in the fourth round (135th overall) of the 2016 NFL Draft. Went 23-10 as a starter at Mississippi State and set 38 school records. Set Bulldogs records for passing yards (9,376), touchdowns (70), completions (734) and winning percentage (.697), to name a few.

### 92 Brian Price, DT

	Tackles		Sks/	Tkl/	QB		
Solo	Asst –	Tot	Yds	Loss	Prs	PBU	FF-FR
<b>2017</b> 2	6 –	8			3		
Career2	6 –	8			3		

Placed on Reserve/Injured with a knee injury on Nov. 8.
 vs. N.Y. Giants (9/10) Made his Cowboys debut in the line rotation and logged his first career stat - a quarterback pressure.

at Denver (9/17) Logged his first career tackles, finishing with two

assists.

at Arizona (9/25) Had four tackles.

vs. L.A. Rams (10/1) and vs. Green Bay (10/8) Had one hurry.

at San Francisco (10/22) Played in the line rotation without any stats.

at Washington (10/29) Assisted on a tackle.

vs. Kansas City (11/5) Assisted on a tackle then left the game with a knee injury in the fourth quarter.

vs. Washington (11/30)

• Acquired by Pallas off waivers from Green Bay in 2017

Acquired by Dallas off waivers from Green Bay in 2017.

Spent a majority of his rookie season on Green Bay's practice squad, but played in one game. Signed with the Packers as a rookie free agent in 2016.

#### 68 Daniel Ross, DT

Solo	Tackles Asst –	Tot	Sks/ Yds	Tkl/ Loss	QB Prs	PBU	FF-FR
2017 Career			INACT	IVE			

Signed off Kansas City's practice squad on Nov. 11.
 at Atlanta (11/12), vs. Philadelphia (11/19), vs. L.A. Chargers (11/23) and vs. Washington (11/30) Inactive.
 Signed with Houston as a rookie free agent following the 2017 NFL

Draft.

Spent time in the CFL (Edmonton Eskimos, 2014, 2016 and Saskatchewan Roughriders, 2016).

Played two seasons at N.E. Mississippi Community College.

#### 7 Cooper Rush, QB

Passing												
Att	Com	Yds	Pct	Yds/Att T	D Int	Lng	Sk/Yds	Rtng				
Last Week				DID NOT PLA		-		-				
<b>2017</b> 3	1	2	33.3	0.7	0 (	2	0/0	42.4				

Rushing Att. Yds. Avg. Lg TD Last Week ..... 2017..... 13 6.5 15

vs. N.Y. Giants (9/10), at Denver (9/17), at Arizona (9/25) vs. L.A. Rams (10/1) and vs. Green Bay (10/8) Inactive. at San Francisco (10/22) Made his NFL debut, late in the fourth

guarter and went one-of-two for two yards. Rushed twice for 13

at Washington (10/29), vs. Kansas City (11/5) and at Atlanta

(11/12) Did not play.

The only rookie free agent to make the club's roster out of camp.

vs. Philadelphia (11/19) Played late in the fourth quarter and had one incomplete pass

vs. L.A. Chargers (11/23) and vs. Washington (11/30) Did not

A four-year starter at Central Michigan, completing 1,022-of-1,648 passes (62.0%) for 12,894 yards with 90 touchdowns and 55 interceptions.

#### 32 Orlando Scandrick, CB

Last Week	Solo	Asst –	Tot	Yds	Loss	Prs	PBU	FF-FR	
2017 Career	. 32			11.5(-69)		6	7 73	8-1	
		Intoro	antiar	••	Eumble Descueries				

	IIILE	rceptioi	15		rullible necoveries				
No.	Yds.	Ävg.		TD	No.	Yds.	Avg.	Lg	TD
Career 8	42	5.3	40t	1	1	15	15.0	15	0

	Kic	turns	Special Teams						
No.	Yds.	Avg.	Lg	TD	Solo	-	Asst	-	Tot
Career 4	81	20.3	25	0	15	-	4	_	19

Tied for the team lead with seven pass breakups.

Tookloo

Ned for the team lead with seven pass breakups.
Selected as a team captain for the 2017 season.
N.Y. Giants (9/10) Had a tackle and a breakup before a hand injury took him from the game in the first half.
at Denver (9/17) Inactive/Injured-Hand.
at Arizona (9/25) Made four tackles and broke up one pass.
vs. L.A. Rams (10/1) Logged four stops with one for a loss.
vs. Green Bay (10/8) Had four tackles and a breakup.
at San Francisco (10/22) Had two tackles and two deflections.
at Washington (10/29) Topped 400 career tackles, finishing with seven and two for losses with one breakup. Returned a blocked field. seven and two for losses with one breakup. Returned a blocked field

ys. Kansas City (11/5) Added six tackles.

at Atlanta (11/12) Had five tackles and a breakup.

vs. Philadelphia (11/19) Added two tackles.

vs. L.A. Chargers (11/23) Had four stops.

vs. Washington (11/30) Suffered a back injury early, but finished

the game. Started 10 of the 12 games he played in 2016 and had 36 tackles, one sack and five breakups.

Missed the 2015 season after tearing an ACL in a training camp practice.

Was third with 11 breakups and eighth with 54 stops in 2014.
Had career-highs in 2013 in tackles (70), pass breakups (15) and interceptions (two), starting a career-high 15 games.
Placed on Reserve/Injured on December 8, 2012 with a hand injury.
Finished 2010 with 50 tackles, a pressure, and career-bests in sacks (2.5), tackles for losses (five) and pass breakups (eight).
Had 54 tackles in 2009 seeing most of his action as the nickel back.
Finished fifth on the team in 2008 with 12 special teams tackles.
Signed a five-year contract extension on August 25, 2011.
Fifth round draft choice (143rd overall) in 2008 out of Boise State.
Holds the school record with seven career blocked kicks, including

Holds the school record with seven career blocked kicks, including the school's single-season record with four blocked kicks in 2007.

	54 Jaylon Smith, LB												
Solo	Tackles Asst –	Tot	Sks/ Yds	Tkl/ Loss	QB Prs	PBU	FF-FR						
Last Week 6	3 -	9	ius	LUSS	113	1 00							
<b>2017</b> 66	22 –	88	1.0(-13)	3(-5)	4	2	2-0						

Leads the team with 88 tackles.

vs. N.Y. Giants (9/10) Made his NFL debut starting in the middle in place of Anthony Hitchens (knee) and finished second on the team with nine tackles along with a forced fumble. at Denver (9/17) Led the team with 14 tackles. at Arizona (9/25) Nine seven tackles.

vs. L.A. Rams (10/1) Was the team leader with 13 stops with his first career hurry

vs. Green Bay (10/8) Paced the team with nine stops. at San Francisco (10/22) Tallied seven tackles, his first career sack on which he also forced a fumble.

at Washington (10/29) Posted three tackles, one hurry and a break-

vs. Kansas City (11/5) Had three tackles and a pressure.

at Atlanta (11/12) Had two tackles, one for a loss and a pressure. vs. Philadelphia (11/19) Notched four tackles and one for a loss.

vs. L.A. Chargers (11/23) Had six tackles, one for a loss and a pass

vs. Washington (11/30) Second on the team with nine stops.

 Placed on Reserve/NFI to start the 2016 season, continuing his rehab from a knee injury suffered in the Fiesta Bowl.

Selected in the second round (34th overall) of the 2016 NFL Draft.

- All-American and Butkus Award winner in his last year at Notre Dame. Tallied 293 tackles, 24.5 for losses and 4.5 sacks through his colle-
- giate career. Brother, Rod, is a running back for the Cowboys.

#### 41 Keith Smith, FB Rushing Receiving Att. Yds. Avg. Lg TD No. Yds. Avg. Lg TD Last Week ..... 2017..... 6 14 3 Career ..... 2 5.2 2.5 3 0 **Special Teams** Solo - Asst -FR ΒP **BFG BXP** Tot Last Week ..... 2017..... Career ..... 12 Tackles Sks/ TkI/ QB Solo Asst -Tot Yds Prs **PBU** FF-FR Loss

vs. N.Y. Giants (9/10) Saw most of his time on special teams, posting one stop

at Denver (9/17) and at Arizona (9/25) Played mainly on special teams, logging one tackle against the Cardinals.

vs. L.A. Rams (10/1) Saw time on offense as a lead blocker while also playing on special teams, posting one tackle.

vs. Green Bay (10/8) Caught two passes for 10 yards and had one

tackle on special teams at San Francisco (10/22) Helped block for 501 yards of total offense - 265 on the ground (147 by Elliott) - with six total touchdowns

(three receiving, three rushing). at **Washington** (10/29) Blocked for Elliott's 150 yards on a career-high 30 carries with two touchdowns. Had a tackle and forced

Career ..... 5

fumble on kick coverage. vs. Kansas City (11/5) Helped lead the way for 131 rush yards and two score:

at Atlanta (11/12) Had a one-yard reception.

vs. Philadelphia (11/19) Made on tackle on special teams.
vs. L.A. Chargers (11/23) Saw time on offense and special teams.
vs. Washington (11/30) Helped Alfred Morris to his 14th career 100yard game (127 - fourth in his career).

Made the switch to fullback from linebacker in 2016 and helped open holes for the league's rushing leader.

Spent 2015 between the active roster and practice squad, playing in five games mainly on special teams.

Rookie free agent linebacker who spent his first season in 2014 between Dallas' practice squad and active roster.

Played in 10 games as a rookie.

Started 45 of the 49 games he played at San Jose State, compiling 476 tackles - second in school history.

	45 Rod Smith, RB													
Att. Last Week 10	F Yds. 27	Rushing Avg.		TD	No.		eiving Avg.	Lg	TD					
<b>2017</b>	162 167	4.1 4.0	45 45	2 2	8 10	45 55	5.6 5.5	18 18	0					
No.	Kick Yds.	off Reti Avg.		TD	Spe Sole		eams 1 sst		es Fot					
<b>Last Week</b>	20 56	20.0 14.0	20 26	0	5 7	-	0	_ 	5 10					

vs. N.Y. Giants (9/10) Saw most of his time on special teams. at Denver (9/17) Rushed two times for eight yards late in the fourth quarter and had a tackle on special teams.

at Arizona (9/25) Had a special teams tackle.

vs. L.A. Rams (10/1) Played on offense and special teams, logging one special teams stop.

vs. Green Bay (10/8) Caught one pass for 18 yards. at San Francisco (10/22) Saw extended time in the fourth guarter at San Francisco (10/22) Saw extended time in the fourth quarter and rushed eight times for 61 yards (both career-highs) with a career-long 45-yard run. Caught one pass for five yards.

at Washington (10/29) Played mainly on special teams.

vs. Kansas City (11/5) Had two stops on special teams.

at Atlanta (11/12) Rushed three times for 14 yards and caught four

vs. Philadelphia (11/19) Had his first career start and rushed eight times for 11 yards and returned one kickoff for 20 yards. vs. L.A. Chargers (11/23) Had his first career touchdown on a two-

yard run, finishing with nine carries for 41 yards and the score. Added two catches for seven yards.

vs. Washington (11/30) Rushed 10 times for 27 yards with a touch-

down - his second straight game with a rushing score. Moving back to running back after transitioning to fullback in 2016.

Played in seven games in 2016 then spent the remainder of the season on Dallas' practice squad. Signed with Seattle as a rookie free agent in 2015, played in one

game and was waived. Claimed off waivers by Dallas and played in 10 games, mainly on special teams (2015).

# 77 Tyron Smith, T

vs. N.Y. Giants (9/10) Helped Ezekiel Elliott rush for 104 yards on 24 carries as Dak Prescott was sacked just once on 40 drop backs. The offense controlled the clock for 34:14 and was eight-of-15

(53.3%) on third down. **at Denver (9/17)** The offense struggled as Elliott rushed for eight yards on nine runs while Prescott attempted a career-high 50 passes. at Arizona (9/25) The offense rushed 26 times for 99 yards with two

touchdowns (Prescott 10 yards and Elliott eight) while giving up one sack on 19 drop backs

vs. L.A. Rams (10/1) Blocked for a ground game that averaged 7.0 yards-per-carry (27 for 189) with a touchdown as Prescott was sacked twice on 38 drop backs, throwing three touchdowns on 36 total attempts.

vs. Green Bay (10/8) The ground game finished with 163 yards on 35 carries (4.7) as Elliott had his second 100-yard game of the season (116). Prescott was sacked just once on 37 drop backs and the team had the ball for 35:06.

at San Francisco (10/22) Dallas put up 501 yards of offense (265 on the ground) for the most since totaling 512 against Washington (1/3/16). It was the 20th time in team history the team reached 500 yards. Elliott rushed for a season-high 147 yards with two scores as Prescott added a third rushing score. The line also did not yield a sack on 27 pass attempts, including two by Cooper Rush, who made his NFL debut in the fourth quarter.

at Washington (10/29) Blocked for Elliott's career-high 33 carries for 150 yards with two touchdowns as the offense rushed 39 times

for 169 yards (4.3).

vs. Kansas City (11/5) Blocked for 131 rushing yards and two touchdowns as Prescott threw for 249 yards with a pair of scores. The offense reached 28 points for the sixth straight games - the second six-game streak in club history. Injured his groin late in the fourth. at Atlanta (11/12) and vs. Philadelphia (11/19) Inactive/In-

jured-groin.

vs. L.A. Chargers (11/23) Returned to start at left tackle as the running game averaged 4.0 yards-per-carry (20 for 79) with one touchdown and Prescott completed 74.1% (20-of-27) with two sacks and two interceptions.

Tyron Smith, cont.

vs. Washington (11/30) Helped block for Morris' 14th career 100-yard game (127 yards - fourth in his career) as the club averaged 4.3 yards-per-carry (42 for 182). The offense allowed just one sack on 23 dropbacks.

Earned his fourth Pro Bowl selection and named All-Pro first team in

2016.

• Earned his third straight Pro Bowl selection in 2015 after playing in all 16 games for the third consecutive season, fourth overall. Named to the PFWA All-NFL and All-NFC Teams.

Named to the 2014 AP All-Pro team.

Earned his second straight trip to the Pro Bowl in 2014. Was named Offensive Player of the Week (Week 6) after the offensive line's performance at Seattle. Murray rushed for 115 yards and a touchdown on 29 carries and Romo was 21-of-32 for 250 yards with two touchdowns. The offense controlled the ball for 37:39 and converted eight-of 14 (57.1) third downs.

Started all 16 games at left tackle in 2013 and earned his first career trip to the Pro Bowl.

Was rewarded for his consistent play during the team's 2014 training camp, signing an eight-year contract extension, keeping him in Dallas through 2023.

 Moved to left tackle in 2012 and started all 15 games he played, missing one game with an ankle injury. Helped offense rack up 5,994 net yards - third in a season in team history, as Romo threw for a career-high and club record 4,903 yards. Selected to the 2011 All-Rookie team by PFWA.

- Started all 16 games at right tackle as a rookie becoming the first rookie to start all 16 games along the offensive line since Rob Petitti in 2005 and third overall - as the offense racked up 6,008 yards on the season, good for the second-most in franchise history (6,390 in 2009).
- Drafted in the first round (ninth overall) of the 2011 Draft out of USC.
- Marked just the fourth time in team history, and first time since 1981, the Cowboys selected an offensive lineman in the first round
- Became the second-highest offensive lineman drafted in Dallas history behind John Niland, who was selected fifth in the 1966 Draft.

Started the final 24 games of his career at USC at right tackle.

#### 87 Geoff Swaim, TE

		Receiving									
	Rec.	Yds.	Avg.	Lg	TD						
Last Week			•	-							
2017	2	25	12.5	18	0						
Career	9	94	10.4	28	0						

vs. N.Y. Giants (9/10) Saw time as the third tight end, helping Ezekiel Elliott to 104 rushing yards on 24 carries. at Denver (9/17) and at Arizona (9/25) Played on special teams.

vs. L.A. Rams (10/1) Saw time as the third tight end and on special

vs. Green Bay (10/8) Helped block for a 4.7 yard-per-carry average (35 for 163

at San Francisco (10/22) Helped block for 501 yards of total offense - 265 on the ground (147 by Elliott) - with six total touchdowns (three

receiving, three rushing). Also caught one pass for seven yards. **at Washington (10/29)** Had an 18-yard reception and helped block for Elliott's 150 yards and two touchdowns on 33 carries. **vs. Kansas City (11/5)** Helped lead the way for 131 rush yards and two scores

at Atlanta (11/12) Inactive/Injured-Knee
vs. Philadelphia (11/19) Helped Alfred Morris average 5.4 yardsper-carry (17 for 91).

vs. L.A. Chargers (11/23) Played on offense and special teams. vs. Washington (11/30) Helped Alfred Morris to his 14th career 100-yard game (127 - fourth in his career).

Placed on Reserve/Injured with a pectoral injury on Nov. 16, 2016. Played in four games with one start as a rookie in 2015, seeing time in multiple tight end sets.

Began at Butte College, playing two years before transferring.

- Finished his collegiate career at Texas, starting all 13 games as a senior and nine-of-13 as a junior. In four seasons, caught 27 passes for 195 yards and four scores. Dallas traded a 2016 draft pick for another seventh round pick to
- draft Swaim (246th overall).

#### 10 Ryan Switzer, WR

Ruching

	110	GEIVING			Huəlling					
Last Week	Yds.	Avg.	Lg	TD	Att.	Yds.	Avg.	Lg	TD	
2017	9	4.5	7	0	4	5	1.3	3	0	
	Vioko	ff Dotu	mo			Dunt E	Onturno			

Receiving

		Kick	off Ret	turns		Punt Returns					
	No.	Yds.	Avg.	Lg	TD	No.	Yds.	Avg.	FC	Lg	TD
Last Week			-	-		2	88	44.Õ	0	83t	1
2017	.18	469	26.1	61	0	19	180	9.5	6	83t	1

vs. N.Y. Giants (9/10) Made his NFL debut as the team's return man, finishing with one punt return for no yards and two kickoff returns for 42 yards

at Denver (9/17) Returned a punt 19 yards. at Arizona (9/25) Had a rush for three yards, four punt returns for 43 with a long of 21 and one kickoff return for 18.

vs. L.A. Rams (10/1) Rushed once for three yards, returned three kicks 78 and lost a fumble on a punt return.

vs. Green Bay (10/8) Returned one kickoff 25 yards and one punt

at San Francisco (10/22) Caught his first career pass (on Cooper Rush's first career completion) for two yards.

at Washington (10/29) Caught one pass for seven yards, returned a short kickoff six and had two punt returns for 19 yards.

vs. Kansas City (11/5) Returned two punts for one yard.
at Atlanta (11/12) Had an 11-yard punt return and took a pair of kickoffs 51 yárds

vs. Philadelphia (11/19) Returned four kickoffs 147 yards (career-high) with a long of 61. It was the most return yards by a Cowboy since Miles Austin had 148 against New Orleans (12/10/06).

vs. L.A. Chargers (11/23) Had four kickoff returns for 102 yards

- and one rush for -4 yards.

  vs. Washington (11/30) Had his first career score, taking a punt return 83 yards to mark the first Cowboys rookie to return a punt for a score since 2010, and first by any Cowboy since 2013. It was the seventh-longest punt return in club history - fourth-longest by a
- Drafted in the fourth round (133rd overall) by Dallas in 2017.
- Had a conference record with seven career punt returns for touch-downs, including an NCAA record five in one year while playing at North
- Set school marks for receptions (244), receiving yards (2,907) and punt return yards (1,082)

## 99 Charles Tapper, DE

Solo	Tackles Asst –	Tot	Sks/ Yds	Tkl/ Loss	QB Prs	PBU	FF-FR
<b>2017</b> 1 <b>Career</b> 1	2 – 2 –	3	1.0(-9) 1.0(-9)				

• Placed on Reserve/Injured with a foot injury on Oct. 5, 2017. **vs. N.Y. Giants (9/10)** Made his NFL debut in the line rotation and logged his first career sack and his first career tackle. at Denver (9/17) Notched two tackles. at Arizona (9/25) and vs. L.A. Rams (10/1) Inactive.

- Placed on Reserve/Injured with a back injury on Sept. 28, 2016. Selected in the fourth round (101st overall) of the 2016 NFL Draft.
- Played all four years at Oklahoma and posted 138 tackles, 15.5 sacks and 27 tackles for losses.
- Was a standout basketball player for Nike Baltimore Elite.

# 51 Kyle Wilber, LB

					- ,			
	Solo	Tacki Assi	Tot	Sks/ Yds	Tkl/ Loss	QB Prs	PBU	FF-FR
Last Week 2017 Career	2			3.5(-25)	3(-11)	1 20	1	2-5

	Fumble Recoveries										
Caraar	No.	Yd	S.	Avg	. Lg	TD	No.	Yds.	Avg.	Lģ	TD
Career				s	pecial	Teams	3	ı	0.5	1	U
				_	Tot	FF	FR	BP	BFG		BXP
Last Week	2	-	1	_	3	1					
2017	5				9	1					
Career	21	-	14	_	35	2	1				

Kyle Wilber, cont.

vs. N.Y. Giants (9/10) Played on special teams. at Denver (9/17) Had two tackles on defense and two on special teams.

at Arizona (9/25) Played on defense and special teams. vs. L.A. Rams (10/1) Had a special teams tackle. vs. Green Bay (10/8) Made one tackle on defense.

at San Francisco (10/22) Made one tackle and a hurry on defense while adding two stops on special teams.

at Washington (10/29) and vs. Kansas City (11/5) Played mainly on special teams

at Atlanta (11/12) and vs. Philadelphia (11/19) Played on defense and special teams

vs. L.A. Chargers (11/23) Had one tackle on special teams.
vs. Washington (11/30) On special teams, notched three tackles and forced a fumble that was recovered by L.P. Ladouceur.

Plays both linebacker and defensive end.

Tied for the team lead with nine special teams stops in 2015.

Played in all 16 games with the first six starts of his career in 2013, finishing with 42 tackles, two sacks, 14 pressures, a forced fumble and two fumble recoveries.

Saw time as both a defensive end and linebacker in 2013, earning his first career start at end in place of DeMarcus Ware (quad) at Philadelphia (10/20).

Moved to linebacker for the remainder of the season for the game at

the N.Y. Giants (11/24). Appeared in 10 games as a rookie in 2012.

Played in the first preseason game before suffering a thumb injury which required surgery.

Drafted in the fourth round (113th overall) of the 2012 NFL Draft out of Wake Forest.

#### 83 Terrance Williams, WR

		Re	ceiving		Rushing					
	Rec.	Yds.	Avg.	Lg	TD	Att.	Yds.	Avg.	Lg	TD
Last Week	2	21	10.5	11	0			-	-	
2017	41	476	11.6	56	0	1	6	6.0	6	0
Career	218	3,267	15.0	82t	20	4	10	2.5	6	0
		Specia	l Team	IS						

151 21.6 0 2 Second on the team with 476 receiving vards and third with 41 re-

0

Solo -

Asst

Tot

ceptions. vs. N.Y. Giants (9/10) Led the team with 68 yards and finished second with six catches. Five catches went for a first down, including three on third down.

three on third down.

at Denver (9/17) Caught four passes for 17 yards.

at Arizona (9/25) Had three receptions for 47 yards.

vs. L.A. Rams (10/1) Caught four balls for 34 yards.

vs. Green Bay (10/8) Caught a pair of passes for 14 yards.

at San Francisco (10/22) Did not have a catch.

at Washington (10/29) Became the 18th player in club history to top 3,000 career receiving yards, going for 36 on two receptions.

vs. Kansas City (11/5) Led the team with a career-high nine receptions and 141 yards (third in his career).

at Atlanta (11/12) Caught one pass for nine yards.

vs. Philadelphia (11/19) Had four receptions for 35 yards.

vs. L.A. Chargers (11/23) Caught four passes for 54 yards (tops on the team) and rushed once for six yards.

vs. Washington (11/30) Caught two balls for 21 yards.

vs. Washington (11/30) Caught two balls for 21 yards.
Finished fourth on the team in 2016 with 44 catches and 594 yards and was third with four touchdown catches.
Led the team with a career-high 840 yards, tied for second with 52 catches and three touchdowns in 2015.
Finished second on the team with eight touchdowns, third with 621 yards and tied for fourth with 37 catches in 2014.
Started eight games (of 16 played) in multiple receiver sets as a content of the played of the played.

yards and tied for fourth with 37 catches in 2014.

Started eight games (of 16 played) in multiple receiver sets as a rookie in 2013 and caught 44 passes (tied for fourth among club rookies) for 736 yards (fourth) and five touchdowns (tied for fourth). Had 151 receiving yards against Denver (10/6) - the most by a Cowboys rookie since Antonio Bryant's 170 at Washington (12/29/02) and the sixth-most by a rookie in franchise history.

His first career touchdown catch came on an 82-yard catch-and-run against Denver (10/6) – it was the fourth-longest catch in recent team history and tied for the third-longest by a club rookie.

Drafted in the third round (74th overall) of the 2013 Draft by Dallas.. Finished his college career with 202 receptions for 3,334 yards (16.5 avg.) and 27 touchdowns while amassing 4,693 all-purpose yards, setting a Baylor school career-record.

Starred at W.T. White High School in Dallas, Texas.

### 34 Trey Williams, RB

	R		Rece	iving					
Att. Last Week2017		Avg.		TD Nactive	No.		Avg.	Lg	TD
Career2	12	6.0	12	0					

Activated from Dallas' practice squad on Nov. 26.
vs. Washington (11/30) Inactive.
Saw time on the practice squads of Washington, Dallas, New England, Miami and Indianapolis.
Prepped in Houston and Played three years at Texas A&M

Originally signed with Washington as a rookie free agent following the 2015 NFL Draft.

#### 57 Damien Wilson, LB

ΛR

	Solo	Asst		Tot	Yds	Loss	Prs	PBU	FF-FR
Last Week 2017 Career		1 11 23	_ _ _	1 29 71	1.0(-1) 1.5(-5)	6(-14)	5 9	1 2	
Last Week	Sc	olo - <i>I</i>	Asst		ecial Team Tot FF	s FR	ВР	BFG	ВХР
2017		4 -	0	_	4				

Career ...... 11 - 8 -

vs. N.Y. Giants (9/10) Had four tackles as a starting linebacker. at Denver (9/17) Contributed two tackles. at Arizona (9/25) Broke up one pass and had two tackles. vs. L.A. Rams (10/1) Had one hurry and five tackles to go with a pair

vs. L.A. Rams (10/1) Had one hurry and five tackles to go with a pair of special teams stops.
vs. Green Bay (10/8) Added two tackles.
at San Francisco (10/22) Had one tackle, a pressure and his first career full sack while adding two special teams stops.
at Washington (10/29) Notched two tackles.
vs. Kansas City (11/5) Posted five tackles.
vs. Kansas City (11/12) Added three tackles.
vs. Philadelphia (11/19) Was in on one tackle with a hurry.
vs. L.A. Chargers (11/23) Had one tackle and a hurry.
vs. Washington (11/30) Added one tackle.

• Had the first six starts of his career in 2016 and had 35 tackles, four for losses, three pressures a breakup and a half sack. for losses, three pressures a breakup and a half sack.

Had six special teams tackles in 2016.

Third on the team with nine special teams stops in 2015.

As a senior at Minnesota, led the team with 119 tackles, posting 197 in two years

Transferred to UM from Jones County Junior College as a junior after

starting at Alcorn State as a freshman.

Drafted in the fourth round (127th overall) by Dallas in 2015.

#### 82 Jason Witten, TE

	Receiving					Special Teams				
	Rec.	Yds.	Avg.	Lg	TD	Solo		Asst		Tot
Last Week	1	8	8.0	8t	1					
2017		437	8.6	28t	4					
Career	. 1,140	12,325	10.8	69	67	2	-	0	_	2
	Att	Com	Yds	Passi Pct	ing TD	Int	Lng	Sk/\	/ds	Rtng

100.0 Second on the team with 510 catches, third with 437 yards and tied

0/0

for second with four touchdown catches. Selected as a team captain for the 2017 season.

vs. N.Y. Giants (9/10) Became the team's all-time receiving yards leader, passing Michael Irvin (11,904) on an 11-yard catch in the second quarter. Led the team with seven catches for 59 yards (second). Tied Ed Jones (224) for the most games played in franchise history. Also passed Tim Brown (1,094) for sixth on the NFL's receptions list. at **Denver (9/17)** Played in his club record 225th career game and

led the team with 10 catches - his 11th career double-digit catch game - and 97 yards with a touchdown. Became the second NFL tight end to reach 12,000 career yards and the 26th player. Moved into fourth on the NFL's all-time receptions list.

at Arizona (9/25) Caught one pass for three yards.

vs. L.A. Rams (10/1) Had one reception for nine yards.
vs. Green Bay (10/8) Led the team with eight catches and 61 yards.

Career ..

Jason Witten, cont.

at San Francisco (10/22) Caught four passes for 54 yards with an 18-yard one-handed touchdown catch. Claimed sole possession of third place in career touchdown catches (66) in team history.

at Washington (10/29) Caught three passes for 31 yards.

vs. Kansas City (11/5) Had one reception for five yards.

at Atlanta (11/12) Led the team in receptions (seven) and yards (59).

Reached 40 catches on the season for the 14th time overall (tied for third and the eighth player with at least 14) and 14th consecutive

season (fifth player, second tight end).

vs. Philadelphia (11/19) Had a seven-yard reception.

vs. L.A. Chargers (11/23) Led the team with seven catches for 44 yards. Topped 50 catches on the season for the 14th overall and l 4th consecutive season.

vs. Washington (11/30) Caught one pass for an eight-yard score.

• Has played in the most games (235) with the most career (225) and

consecutive (175) starts in team history.

Has played in 231 consecutive regular season games - the second-longest active streak in the NFL (Shane Lechler, 250) and has started 175 consecutive regular season games - the second-longest active streak in the NFL (Philip Rivers, 188).

All-Time Dallas Cowboys

• Second on the team in 2016

goot douve out										
All-Time Dallas Cowboys Receiving Leaders										
Recep	Receptions									
Jason Witten     Michael Irvin     Dez Bryant     Drew Pearson     Emmitt Smith	750 520 489	(2003-17) (1988-99) (2010-17) (1973-83) (1990-02)								
Receiving Yards										
Jason Witten     Michael Irvin     Tony Hill     Drew Pearson     Bob Hayes	11,904 7,988 7,822	(2003-17) (1988-99) (1977-86) (1973-83) (1965-74)								

with 69 catches, third with 673 yards and fourth with three touchdowns.

Elected as a team captain for

the 2016 season.

 Led the team in receptions for the eighth time in his career, finishing with 77, was second with 713 yards and tied for second with

three receiving scores in 2015.

• Selected by his teammates as a captain for the 2015 season. Hit 60 touchdown catches, becoming the third Cowboy and sixth NFL tight end to the mark.

For his career, 627 of his 1,140 receptions have resulted in a first down, including 222 that converted a third down or fourth down.
Owns the team-record with a catch in 131 consecutive regular season games, which ended at Minnesota (12/1/16). He has caught a pass in 229-of-235 career regular-season games.
Has a streak of 115 straight home games with a catch - the second-longest streak among NFL tight ends in league history.
Earned his 10th trip to the Pro Bowl as an injury replacement for Julius Thomas (Denver). Tied with Mel Renfro and Larry Allen for the second-most Pro Bowl selections in team history.

second-most Pro Bowl selections in team history.

Selected by his teammates as a team captain for the 2014 season. Had a reception in 76 consecutive regular season games - a streak that ended at NY Giants (11/2/08).

Earned his ninth Pro Bowl trip (as a replacement for Julius Thomas) in 2013 after catching 73 passes for 851 yards and eight touchdowns. Chosen as a team captain for the 2013 NFL season.

Led the team with 110 catches and was second on the team with

1,039 receiving yards. Third in the NFC and fifth in the NFL in receptions (110), while his 1,039 receiving yards were 12th in the NFC and 20th in the NFL - all

are tops among tight ends. Was selected to his eighth career Pro Bowl in 2012 tying Emmitt Smith for the fifth-most appearances in franchise history.

Suffered a lacerated spleen in the first preseason game at Oakland (8/13/12) causing him to miss the rest of the preseason.

Chosen a team captain for the 2012 NFL season. Led the team in receptions (79) - for the fifth straight season and sixth overall - and receiving yards (942) while finishing fourth with five touchdown receptions.

His 79 catches marked his sixth season with 75-or-more receptions, the second-most among tight ends in NFL history and his fifth consecutive season, the most by a tight end in league history. Tied for 11th in the NFC (fourth among tight ends) and tied for 15th in the NFL (fifth) with 79 receptions.

His team-high 942 receiving yards is good for 16th in the NFC (second among tight ends) and 29th in the NFL (third). Chosen a team captain for the 2011 NFL season.

Signed a five-year contract extension on September 10, 2011 that

will keep him with the Cowboys through 2017. Was selected to his seventh consecutive Pro Bowl appearance, in 2010, marking the most appearances by a tight end and the sixthmost overall in club history.

Led the team in receptions for the fourth straight season with his 94 catches for 1,002 receiving yards - topping 1,000 yards for the third time in his career - and nine touchdowns, establishing a career-high, in 2010.
 Finished second in the NFC and third in the NFL with 94 receptions -

tops among tight ends in 2010.

His 1,002 receiving yards were 10th in the NFC and 17th in the NFL,

tops among tight ends.
His nine touchdowns also tied Billy Joe DuPree (1978) for the club season mark in touchdown catches by a tight end.

Voted a team captain by his teammates for the 2010 season.

Named to his sixth consecutive Pro Bowl in 2009.

His 1,030 receiving yards were good for 10th in the NFC, tops among tight ends, and 21st in the NFL, third among tight ends.

His 94 receptions were third in the NFC, tops among tight ends, and ninth in the NFL - second among tight ends.

Led the team with 84 receptions and was second with 1,030 yards.

Named to fifth consecutive Pro Bowl - second as a starter - in 2008. Selected as an NFL Alumni 2008 Player of the Year honoree; one-

of-10 current players selected by former players.
Was named second-team All-Pro after the 2008 season.
Named to his fifth consecutive Pro Bowl in 2008, joining Jay Novacek (five times) as the only two tight ends in team history to make five appearances

One of four club tight ends - Novacek, Doug Cosbie (three) and Billy Joe DuPree (three) - to make multiple appearances in the Pro Bowl. Was one-of-13 Cowboys selected in 2007 - a team and NFL record. Named to the All-NFL Team by the Pro Football Writers in 2007.

Third in the NFC in 2007 (first among tight ends) - 10th in the league (second among tight ends) with 96 receptions. In 2007 ranked 14th in the league with 1,145 receiving yards - sec-

ond among tight ends. His 110 catches in 2012 are good for the most in season in club history while his 1,145 receiving yards from 2007 were the most in club history by a tight end. Now owns the top-nine single-season marks for receptions and receiving yards by a tight end in club history.

Single-Season Cowboys Tight End Receiving Records

Receiving Yards

	เเดิดอิหเเดเเจ		nicuciving raius
1.	Jason Witten, 2012110	1.	Jason Witten, 20071,145
2.	Jason Witten, 200796	2.	Jason Witten, 20121,039
3.	Jason Witten, 200994	3.	Jason Witten, 20091,030
	Jason Witten, 201094	4.	Jason Witten, 20101,002
5.	Jason Witten, 200487	5.	Jason Witten, 2004980
6.	Jason Witten, 200881	6.	Jason Witten, 2008952
7.	Jason Witten, 201179	7.	Jason Witten, 2011942
8.	Jason Witten, 201577	8.	Jason Witten, 2013851
9.	Jason Witten, 201373	9.	Doug Cosbie, 1985793
10.	Jason Witten, 2013, 201669	10.	Doug Cosbie, 1984789
12.	Jay Novacek, 199268	11.	Jason Witten, 2005757
13.	Jason Witten, 199266	12.	Jason Witten, 2006754
14.	Doug Cosbie, 198564		
	Jason Witten, 2006, 201464		

Tight ends through 100 career games (receptions):

Player	Rec.	Yards	Avg.	TD
Kellen Winslow	497	6,330	12.7	43
Jason Witten	457	5,194	11.4	26
Ozzie Newsome	410	5,258	12.8	32
Tony Gonzalez	410	4,869	11.9	39
Shannon Sharpe.	367	4,551	12.4	28
Frank Wycheck	328	3,408	10.4	16

Tight ends through 200 career games (receptions):

Player	Kec.	Yarus	AVG.	עו
Jason Witten	992	10.947	11.0	59
Tony Gonzalez	968	11,523	11.9	81
Shannon Sharpe	797	9,836	12.3	61
Jackie Smith		7,918	16.5	40
Pete Metzelaars	349	3,396	9.7	29
1 000				o / = /

Reached 1,000 career receptions at Washington (12/7/15) to make him the second tight end - 12th player - in league history to reach 1,000 career receptions. Witten did it in 203 games – the fastest of the two tight ends and the sixth-fastest:

Player Games to 1,000 Rec.

Jason Witten......203 Tony Gonzalez......207

His 110 receptions in 2012 established a single-season record by a tight end in NFL history surpassing Tony Gonzalez - 102. With his 40-plus catches in 2017, Witten is second among tight ends - tied for third overall - with 14 seasons of 40-or-more catches:

Tight Ends Career 40+ Catch Seasons
16..... Tony Gonzalez, 1998-2013
14 ... Jason Witten, 2004-17
11..... Shannon Sharpe, 1992-98, 2000-03

11..... Antonio Gates, 2004-14

9..... Jeremy Shockey, 2002-10

#### Among all-time club pass catchers, Witten's eight 800-yard seasons and his seven consecutive are good for second. Jason Witten, cont. NFL Pass Catchers 40+ Catch Seasons (overall and consecutive) 16.... Tony Gonzalez, 1998-2013 14..... Terrell Owens, 1997-2010 13..... Hines Ward, 1999-2011 13.... Anguan Boldin, 2003-16 800-plus yard seasons -Dallas Cowboys Player Total Consecutive Michael Irvin......11 Jason Witten.....8 8 (1991-98) *7 (2007-13)* 4 (1978-81) 13...... Anguan Boldin, 2003-16 14..... Larry Fitzgerald, 2004-17 14.... Jason Witten, 2004-17 14.... Jason Witten, 2004-17 • With his 50-plus catches in 2017, Witten is second among tight ends - tied for third overall - with 14 seasons of 50-or-more catches: NFL Pass Catchers 50+ Catch Seasons (overall and consecutive) 16..... Tony Gonzalez, 1998-2013 Dallas Cowboys 8,000-yard club 15..... Anguan Boldin, 2003-16 15..... Anguan Boldin, 2003-16 14.... Larry Fitzgerald, 2004-17 14... Jason Witten, 2004-17 With his 60-plus catches in 2016, Witten is second among tight ends - third overall - with 13 season of 60-or-more catches: NFL Pass Catchers 60+ Catch Seasons NFL Pass Catchers 60+ Catch Seasons ceiving yards: **Overall Consecutive** Jerry Rice .....17 Tony Gonzalez.....15 league tight ends NFL Tight End 8,000-yard club by games 1. Jason Witten (2003-12).......147 2. Tony Gonzalez (1997-12)......149 3. Shannon Sharpe (1990-03)...178 Jason Witten ... 13 13 With his 70-plus catches in 2015, second among tight ends in NFL history with nine career. He is also the second tight end with seven consecutive seasons of 70-or-more catches: Tight Ends Career 70+ Catch Seasons Player Consecutive Total **Dallas Cowboys 9,000-yard club**1. Michael Irvin (1988-99) .. 11,904 2. Jason Witten (2003-14)..... 9,018 Tony Gonzalez .....9 ceiving yards: NFL Tight End 9,000-yard club 96 – Jason Witten, 2007 94 -- Jason Witten, 2009 87 – Jason Witten, 2004 85 – Terrell Owens, 2006

94 – Jason Witten, 2010 93 – Michael Irvin, 1991 93 – Dez Bryant, 2013 80 - Raghib Ismail, 1999 Recorded his fourth career 90-plus catch season in 2012, with 92, marking the most 90-plus catch seasons in team history with four. His four are also tied for sixth all-time in NFL history.
 His 18 receptions against NY Giants (10/28/12) established a single-game team record for receptions:

 Dallas Cowboys Single-Game Receptions

81 – Terrell Owens, 2007 81 – Jason Witten, 2008

Jason Witten, vs. N.Y. Giants, 10/28/12 Jason Witten, at Detroit, 12/9/07 Jason Witten, at N.Y. Giants, 12/6/09

13 Lance Rentzel, vs. Washington, 11/19/67
13 Jason Witten, vs. Chicago, 10/1/12
13 Dez Bryant, at Baltimore, 10/14/12
12 Jason Witten, vs. Philadelphia, 12/29/13\*

Tied with four others - Irvin, two times (93 and 96), E. Smith (92) and D. Bryant (2012)

His nine touchdown receptions in 2010 are tied for the most among

club tight ends in a season:

Cowboys Tight End Touchdown Leaders - season

Billy Joe Dupree, 1978 Jason Witten, 2010 Jason Witten, 2013

Reached 800 receiving yards vs Philadelphia (12/29/13) to record his eighth season with 800-yards-or-more is second all-time among tight ends. He now has seven consecutive seasons, tied with Tony Gonzalez.

800-plus yard seasons by a Tight End

Player Total

Tony Gonzalez.....11 Jason Witten.....8 Shannon Sharpe......6 Antonio Gates ......5

 Reached 8,000 career receiving yards against Chicago (10/1/12) to become just the second Dallas Cowboy: Michael Irvin (1988-99)

Jason Witten (2003-12)

• Also joined the following NFL tight ends to reach 8,000 career re-NFL Tight End 8,000-yard club

1. Tony Gonzalez (1997-12)...... 13,603
2. Shannon Sharpe (1990-03)... 10,060
3. Jason Witten (2003-12)....... 8,097

• Witten reached 8,000 yards in 147 games, the fastest among Reached 9,000 career receiving yards against N.Y. Giants (9/8/13) to become just the second Dallas Cowboy: Also joined the following NFL tight ends to reach 9,000 career re-1. Tony Gonzalez (1997-13)......15,127 2. Shannon Sharpe (1990-03)...10,060 3. Jason Witten (2003-14)........9,018 • Witten reached 9,000 yards in 160 games, the fastest among league tight ends: NFL Tight End 9,000-yard club by games
1. Jason Witten (2003-13)....... 160
2. Tony Gonzalez (1997-12)....... 163 among league tight ends:

NFL Tight End 10,000-yard club by games

1. Tony Gonzalez (1997-12).......177

2. Jason Witten (2003-14).......180 

4. Drew Pearson ......489 (1973-83)

Jason Witten, cont.

Third on the club's all-time touchdown receptions list with 67.

All-Time						Lis
1.	Dez Brya	nt	72	(2010	)-17)	
	Roh Have			11065		

		25 2	Xavi	er '	Woo	ods, S	;			
Last Week		Tackles Asst - 2 - 6 -	<b>Tot</b> 4 28		ks/ ds	Tkl/ Loss	<b>QB Prs</b> 2 3	<b>PBU</b> 3	_	<b>F-FR</b> 0-1
Last Week	<b>No.</b> 1	Interd Yds. 7	ceptior Avg. 7.0	Lg 7	0	No.	umble F Yds.	Recover Avg.	ies Lg	TD
2017 Last Week	Sc	7 <b>olo - Ass</b>  2 - 0		7 ecial Tot	0 Teams FF	1 FR	6 <b>BP</b>	6.0 <b>BFG</b>	6 I	0 <b>BXP</b>

vs. N.Y. Giants (9/10) Made his NFL debut on special teams. at Denver (9/17) Had his first career stat - an assisted tackle. at Arizona (9/25) Posted three tackles with one pass breakup. vs. L.A. Rams (10/1) Had a pair of tackles and a breakup. vs. Green Bay (10/8) Logged one tackle. at San Francisco (10/22) Had one pressure and his first career special teams stats - a tackle and a fumble recovery. at Washington (10/29) Had four tackles on defense and one stop on special teams.

on special teams.

vs. Kansas City (11/5) Added two tackles and a breakup.

at Atlanta (11/12) Notched four tackles and had his first career in-

vs. Philadelphia (11/19) Had his first career start with Jeff Heath

(concussion) inactive and notched five tackles. vs. L.A. Chargers (11/23) Added two tackles. vs. Washington (11/30) Had four tackles along with a pair of quarterback hurries.

Drafted in the sixth round (191st overall) by Dallas in 2016. Had 14 career picks while at Louisiana Tech. Added 277 tackles, 18 breakups, six forced fumbles, starting 51-of-53 games.