BALTIMORE RAVENS PRESS RELEASE

UNDER ARMOUR PERFORMANCE CENTER | TWINNING DRIVE | OWINGS MILLS, MD 21117 PH: 410-701-4000 | BALTIMORERAVENS.COM | TWITTER: @RAVENS

TWO-TIME WORLD CHAMPIONS: SUPER BOWL XXXV (2000) & SUPER BOWL XLVII (2012)



# **BALTIMORE RAVENS** AT Pittsburgh Steelers 🥳 (10-2)



WEEK 14 - SUNDAY, DEC. 10, 2017 8:30 p.m. ET - Heinz Field (68.400)

# JUST THE FACTS

• Ravens-Steelers - it's still the NFL's best rivalry, and it heats back up again when Baltimore (7-5) visits Pittsburgh (10-2) for a Sunday Night Football showdown. Kickoff for this primetime battle from Heinz Field is set for 8:30 p.m. Winners of three straight (and four of their past five), the Ravens aim to avenge a 26-9, Week 4 loss to the Steelers, who have won seven-consecutive games.

• Pittsburgh owns the regular season series lead, 23-20. However, Baltimore has won five of the past eight (and six of the past nine when including playoffs). In that Week 4 tilt earlier this season, after facing a 19-0 deficit, QB Joe Flacco led the Ravens on two scoring drives. However, he then threw 2 fourth-quarter INTs that helped solidify Pittsburgh's win, finishing 31-of-49 for 235 yards and 1 TD.

• Last Sunday, Baltimore produced a season high in points when it upended the Detroit Lions, 44-20, at M&T Bank Stadium. The Ravens' offense was stellar, with Flacco completing 23 of 36 passes for 269 yards, 2 TDs and 0 INTs. WR Mike Wallace caught 5 passes for 116 yards, while RB Alex Collins rushed for 75 yards and 2 TDs. Baltimore's defense was also stout, registering 3 sacks and forcing 3 turnovers, including a 45-yard "pick-6" from S Eric Weddle.

• The Ravens have earned a playoff berth in six of the past nine full seasons. Since John Harbaugh's arrival in 2008, Baltimore has posted the NFL's fourth-most total victories (102), won the league's secondmost playoff games (10), advanced to three AFC Championship contests, and in 2012, captured the World Championship in SB XLVII.

### WEEKLY SCHEDULE -

Wed. Dec. 6:	12:40 p.m Coach Harbaugh & Players at Podium 1:55 p.m Practice / Media Viewing 3:40 p.m Open Locker Room
Thur. Dec. 7:	12:40 p.m Three Coordinators at Podium 1:55 p.m Practice / Media Viewing 3:40 p.m Open Locker Room
Fri. Dec. 8:	11:15 a.m Practice / Media Viewing 12:45 p.m Coach Harbaugh & Open Locker Room

# WEDNESDAY CONFERENCE CALLS

Ravens: John Harbaugh at 1 p.m. Steelers: Ben Roethlisberger at 11 a.m. & Mike Tomlin at 12:55 p.m.

# - CALLING THE ACTION -

### Television: NBC Sunday Night Football / WBAL Ch. 11 (Baltimore)

- Al Michaels (play-by-play) - Cris Collinsworth (analyst)

- Michele Tafoya (sideline) - Fred Gaudelli (producer)

- Drew Esocoff (director)

National Radio: Westwood One

- Kevin Kugler (play-by-play) - Jason Taylor (analyst)

Local Radio: WBAL (1090 AM) & 98Rock (97.9 FM) - Stan White / Jarret Johnson (analysts) - Gerry Sandusky (PBP)

### **COACH HARBAUGH SAYS**

#### JOHN HARBAUGH ON WEEKLY IMPROVEMENT PAYING OFF LATE IN THE SEASON:


"It's a team game, and every game is going to play out differently. Next week is going to be a different game than this week. We have to find a way to win the next game, using all three phases. Pulling together and doing your best, really, that's what it's all about. Getting a little bit better [each week] at this time of year goes a long way. If you continue to improve in every area, just a little bit, it will pay off for us."

# INJURY UPDATE

Starters on Injured Reserve include Pro Bowl RG Marshal Yanda (ankle), LG Alex Lewis (shoulder), DE Brent Urban (foot) and CB Tavon Young (knee). The Ravens have used both of their Injured Reserve -Designated for Return allowances, activating RB Danny Woodhead and CB Maurice Canady. In the victory over Detroit, standout CB Jimmy Smith tore an Achilles and will miss the remainder of the season.

# NOTE THE QUOTE

Joe Flacco on building confidence by playing meaningful December games: "It's late in the season; it's December. We pride ourselves on playing good football in December. [The season] hasn't been ideal to this point, but we have set ourselves up to the point where we are playing meaningful December football, and that's one of the goals at the end of the day. We're going to continue to do that, and yes, [the Detroit win], late in the year versus a team that's also trying to make a push for the playoffs, can definitely do a lot for our confidence."



Kevin Byrne - Senior V.P. Public/Community Relations 🔳 Chad Steele - V.P. of Public Relations 🔳 Patrick Gleason - Director of Public Relations 🔳 Tom Valente - Public Relations Manager Marisol Renner - Publications/Public Relations Specialist 
Megan Boyle - Public Relations Intern David Wolf - Public Relations Intern



# 2017 RAVENS INFORMATION

	2017	SLHED	ULE & RES	ULIS	) (	(-5)
Date		Oppone	nt	F	Re	sult/Time
Sun.	Sept. 10	at Cincir	nnati Bengals	۱	Ν	20-0
Sun.	Sept. 17	CLEVELA	AND BROWNS	١	Ν	24-10
Sun.	Sept. 24	at Jacks	onville Jaguars		L	7-44
Sun.	Oct. 1	PITTSBU	IRGH STEELERS	5	L	9-26
Sun.	Oct. 8	at Oakla	ind Raiders	۱	Ν	30-17
Sun.	Oct. 15	CHICAG	O BEARS		L	24-27 (OT)
Sun.	Oct. 22	at Minn	esota Vikings		L	16-24
Thurs.	Oct. 26	MIAMI	DOLPHINS	١	Ν	40-0
Sun.	Nov. 5	at Tenne	essee Titans		L	20-23
Sun.	Nov. 12	BYE				
Sun.	Nov. 19	at Greer	n Bay Packers	۱	Ν	23-0
Mon.	Nov. 27	HOUSTO	ON TEXANS	۱	Ν	23-16
Sun.	Dec. 3	DETROIT	T LIONS	١	Ν	44-20
Sun.	Dec. 10	at Pittsb	ourgh Steelers	8	3:3	0 p.m. (NBC)
Sun.	Dec. 17*	at Cleve	land Browns	1	1:0	)0 p.m.
Sat.	Dec. 23	INDIANA	APOLIS COLTS	2	1:3	80 p.m. (NFLN)
Sun.	Dec. 31*	CINCINN	NATI BENGALS	1	1:0	0 p.m.
*Flexible	e Scheduling	Games	Home Games ir	CAPS		All Times Eastern

# SPOTLIGHT: S ERIC WEDDLE



**Wt:** 200 Ht: 5-11 Exp. (NFL/Ravens): 11/2 College: Utah Hometown: Fontana, CA

Your season-long beard has become a trademark. How did that become a thing? "It started five years ago. I

saw a picture of my dad – he was 20 or 21 – in Mexico fishing. He had 20 Dorado at his feet, and he had this big ol' beard. I'd never really grown a beard before. So, I wondered, 1) Could I grow a beard? And 2) If I can, I have to beat my dad. That's how that started, and everyone thought it was the next craze; people loved it."

You speak highly of Ravens director of performance Steve Saunders. Explain why. "Once the season came around, we started our own program. It really helped me. I work out five days a week. Monday is a full-body right after the game, with a run and a lift. Tuesday I do legs. Wednesday I do upper body. Thursday is for explosive movement with core. Friday I do arms - that's our ritual; it's called 'Armageddon.' Saturday is for stretch and warmup for the game. I've never felt this healthy, because he is taking me to a new level."

How has it been with the addition of S Tony Jefferson? "I love his personality, ambition, how sincere he is and that he's not a guy who thinks he's arrived – he's very willing to learn. He's confident and exudes that energy to everyone. When he got here, we instantly clicked. He's the little brother I never had. I see so much potential in him."

Describe the Ravens' defense: "Relentless, tenacious, physical, hardworking and tough."

What makes Ravens-Steelers special? "It's usually two great teams going at it, and usually the division is on the line. It's a playoff atmosphere. There's so much history behind it. I was on the outside looking in up until last year, but as a football fan, you always look forward to watching that game on Sunday Night Football. You always knew they were going to play on Sunday night, and it always came down to the wire. Someone was always going to make a big play, whether it was Troy [Polamalu], Ed [Reed], 'Sizz' [Terrell Suggs] or Joe [Flacco]. It's one of the few rivalries that still matter in this league."

What are the challenges with playing at Heinz Field? "Pittsburgh is one of the greatest places to play because of their fans. The biggest challenge is just weathering the storm. There are certain points in the game where you can feel it; you can feel a momentum change. You just have to weather that storm for a few plays, and then everything calms back down. They play that song, 'Renegade' by Styx, and it's like something clicks. Those are the things you have to get through. We have some veterans on this team that can calm the young guys down when things start getting crazy."

# ATOP THE TURNOVER GAME

The Ravens have produced the NFL's No. 1 turnover differential with a +14 mark. Baltimore has also registered a league-high 29 takeaways, including 11 over the past three games (all wins).

#### 2017 TURNOVER DIFFERENTIAL 1. Baltimore . . . . . +14

- 2. Jacksonville . . . . . +12 3. LA Chargers . . . . . +11
- **2017 TURNOVERS FORCED** 1. Baltimore ..... 29

# 2. Jacksonville . . . . . . . . 27

3. Philadelphia.....22

# **DEFENSE WILL SCORE**

The Ravens have produced 4 defensive touchdown returns (including S Eric Weddle's 45-yard pick-6 last Sunday) this season, tying Houston for third in the NFL. The 4 D-TDs tie (2011) for the most by Baltimore over the past nine seasons.

### **DEFENSIVE TOUCHDOWNS / 2017 NFL SEASON**

<u>Rk.</u> <u>Team</u>	<u>D-TDs</u>	<u>INTs</u>	<u>FRs</u>
1. Jacksonville Jaguars	6	2	4
2. Detroit Lions	5	3	2
3. Baltimore Ravens	4	3	1
Houston Texans	4	2	2

# **CHART OF THE WEEK**

#### NFL'S BEST RECORDS IN NOV., DEC. & JAN (John Harbaugh Era / Since 2008)

(**************************************			
<u>Rk.</u> <u>Team</u>	<u>Record</u>	<u>Pct.</u>	
1. New England Patriots	62-19	.765	
2. Pittsburgh Steelers	57-26	.687	
3. Indianapolis Colts	55-29	.655	
4. Baltimore Ravens	54-31	.635	
5. Carolina Panthers	51-32	.614	

# NUMBERS TO RAVE ABOUT

# 3

Consecutive games RB Alex Collins has rushed for a TD, posting 4 total in those contests. His 705 rushing yards rank 11th in the NFL.

Consecutive games OLB Terrell Suggs has posted at least 1 sack, tallying 6 total QB drops in those contests.

# 6-2

The Ravens' record this season when rushing for at least 100 yards. Baltimore is 5-0 when rushing for at least 135 yards.

# 23

FGs made by K Justin Tucker on his last 24 attempts. He is 26-of-29 overall, with misses coming from 58, 62 & 46 (blocked) yards.

# 31

Punts inside the 20 for **P Sam Koch**, ranking as the NFL's most. (Dallas' Chris Jones is next with 28.)

	20	017	AFC	NORT	H STAI	VDIN	GS		
<u>Teams</u>	<u>w</u>	Ŀ	Ι	<u>Home</u>	<u>Road</u>	<u>Div.</u>	<u>Con.</u>	PF	<u>PA</u>
Pittsburgh	10	2		4-1		4-0	7-1	281	213
Baltimore	7	5	0	4-2	3-3		5-3		
Cincinnati	5	7		3-3	2-4	2-3	5-6	219	238
Cleveland	0	12	0	0-6	0-6	0-4	0-10	176	308

# **QUOTH THE RAVENS**

## S ERIC WEDDLE ON WHAT THE LIONS WIN & OFFENSE'S PERFORMANCE DOES FOR THE TEAM'S CONFIDENCE:

"We're a confident bunch, and I think over the last three weeks, we've been building towards the team that we envisioned, and we're playing well at the right time. That's the biggest thing. The team that's playing the best in December, and is most healthy and strong going down the stretch, usually gets in [the playoffs] and makes noise. We haven't done anything yet. We're just still in the mix. We're still trying to find our way. Our offense really showed [Sunday] that they can carry us in stretches when we need it. Going forward, these last four games, we're going to need that high level of play every week."

# Legendary LB Ray Lewis on the recent play of OLB Terrell Suggs and the Ravens' defense:

"A lot of the great defenses I was on, Terrell Suggs was there. When you think about it, he came in as a young kid, getting experience playing with me and Ed Reed. Now guess what? He's that guy. The same focus, the same leadership that starts with Terrell Suggs starts to trickle down. When you bring in veterans like Eric Weddle – and the knowledge of a C.J. Mosley – and combine all of those things with the athletic ability they all have, what you get is a tremendous defense."

### OLB Terrell Suggs on his legacy as a Raven:

"From the moment I played my first snap in the NFL, I've only been one type of player, one brand of player. I cherish and relish every game. I love being a Raven, and it's who I am. It's in my DNA. Like I said before, I only know one way to play. And that's The Raven Way."

# WR Mike Wallace on how good this team can be if the offense is clicking like in the Lions win:

"We can be Super Bowl-good. I said it last week and the week before: Our defense is championship-ready. It's about our offense being championship-ready. If we do our part, we'll get there. If we don't, we won't get there. But I have all the confidence in the world in my guys. I love these guys, and I know we'll go in the right direction when we need to, which is right now. Stay tuned."

### DT Willie Henry on playing with OLB Terrell Suggs:

"What is it like playing with a first-ballot Hall of Famer? It is like something you dreamt about. It makes you realize with a lot of hard work and dedication, one day you'll be lining up next to one of the best to ever do it that you can call your teammate and get after the quarterback. That is something I love to do as much as him. So, it is good when you can play next to a guy that has been playing for 15 years and does the same thing you do – get after the quarterback."

# Special teams captain DB/LB Anthony Levine Sr. on the importance Baltimore stresses on special teams:

"We win games on special teams, and to be a Raven, you've got to be great on special teams. If you want to be here, you've got to make an impact, and that's what we're doing. On special teams, we're trying to take over a game."

#### Former Steelers CB Ike Taylor on the Ravens:

"You have a stingy defense – a young stingy defense that is led by a fountain of youth kind of guy with Terrell Suggs and with a good running game. The Baltimore Ravens are not bad. You want to talk about one of the scariest teams, I believe, in the AFC? It would be this team right here, the Baltimore Ravens, because they have a coach who knows and can adjust for playoff January football."

# *The MMQB*'s Peter King on naming S Eric Weddle one of his Defensive Players of Week 13:

"Weddle, 32, showed a little bit of everything he's brought to Baltimore in his nearly two years since leaving the Chargers in free agency in the 44-20 win over Detroit. And he showed how much he has left. On a safety blitz early in the second quarter, he sacked Matthew Stafford from the blind side, popping the ball loose. The Ravens recovered and returned it to the Detroit 36. In the second half, Weddle picked off a Lion pass and returned it 45 yards for an insurance score. Big day for a valuable player."

#### Lions head coach Jim Caldwell on the Ravens' defense:

"They obviously get their hands on a lot of balls, either stripping it from guys that are going to run with it or knocking it loose or interceptions. It is a very talented bunch. They put pressure on your quarterback making him throw a little bit before he wants to or a little bit higher than he wants to. They have guys back there that have really good ball skills, and they give you all kinds of problems. Obviously, with [Terrell] Suggs coming off the edge and with [Matthew] Judon coming off the edge, they can create some problems with you."

#### Dean Pees on second-year DT Willie Henry's emergence:

"The guy is really a smart football player – very knowledgeable. I think he is playing well, and he is playing hard – it is all of those things. But really, behind the scenes, he really has a great grasp of what we are trying to do gameplan-wise and has really excellent football knowledge. That is always a really good thing."

#### CB Brandon Carr on rookie CB Marlon Humphrey:

"He just has to get more experience, but all the intangibles are there. He is smart, physical and can run. He is willing to take his lumps, and he is going to be OK. Losing Jimmy [Smith] hurts, but the next guy has to be ready to play."



# **RAVENS / OPPONENT INFORMATION**

# 2017 RANKINGS

	D	EFENSE			
	Rav	/ens	Stee	elers	
<u>Category</u>	<u>Stats</u>	<u>Rank</u>	<u>Stats</u>	<u>Rank</u>	
Total Defense	311.3	7	294.7	4	
Rush Defense	112.7	16	98.8	8	
Pass Defense	198.6	3	195.8	2	
Points Per Game	17.3	3	17.8	5	
3rd-Down Def. %	34.0	5	35.9	8t	
4th-Down Def. %	33.3	9t	31.3	7t	
Red Zone Def. (TD%)	46.9	8	51.9	13	

	0	FFENSE		
	Rav	/ens	Stee	elers
<u>Category</u>	<u>Stats</u>	<u>Rank</u>	<u>Stats</u>	<u>Rank</u>
Total Offense	288.5	30	367.6	7
Rush Offense	115.5	12t	103.1	20
Pass Offense	173.0	31	264.5	4
Points Per Game	23.3	13	23.4	12
3rd-Down Off. %	32.5	30	39.2	14
4th-Down Off. %	66.7	4t	50.0	12t
Red Zone Off. (TD%)	54.1	17t	45.7	26

	٦	ГЕАМ		
	Rav	ens	Stee	elers
<u>Category</u>	<u>Stats</u>	<u>Rank</u>	<u>Stats</u>	<u>Rank</u>
Turnover Ratio	+14	1	-1	18t
Penalties	69	4t	82	20
Penalty Yards	585	3	693	14

### SERIES HISTORY

• Series history: Steelers lead regular season, 23-20 (3-1 playoffs). Baltimore has won six of the last nine overall games (including playoffs) in the series.

• Under John Harbaugh: Ravens are 11-11 (including playoffs).

#### **RESULTS SINCE 2008 / JOHN HARBAUGH ERA**

112.	JOEIS SINCE LO		SHERA
<u>Date</u>	Location	<u>Result</u>	<u>Attendance</u>
09-29-08	Pittsburgh	Steelers, 23-20 (OT)	64,038
12-14-08	Baltimore	Steelers, 13-9	71,502
01-18-09**	Pittsburgh	Steelers, 23-14	65,350
11-29-09	Baltimore	Ravens, 20-17 (OT)	71,314
12-27-09	Pittsburgh	Steelers, 23-20	64,068
10-03-10	Pittsburgh	Ravens, 17-14	64,729
12-05-10	Baltimore	Steelers, 13-10	71,418
01-15-11^^	Pittsburgh	Steelers, 31-24	64,879
09-11-11	Baltimore	Ravens, 35-7	71,434
11-06-11	Pittsburgh	Ravens, 23-20	64,851
11-18-12	Pittsburgh	Ravens, 13-10	63,446
12-02-12	Baltimore	Steelers, 23-20	71,442
10-20-13	Pittsburgh	Steelers, 19-16	62,295
11-28-13	Baltimore	Ravens, 22-20	71,005
09-11-14	Baltimore	Ravens, 26-6	71,181
11-02-14	Pittsburgh	Steelers, 43-23	63,971
01-03-15~	Pittsburgh	Ravens, 30-17	62,780
10-01-15	Pittsburgh	Ravens, 23-20 (OT)	63,929
12-27-15	Baltimore	Ravens, 20-17	71,261
11-06-16	Baltimore	Ravens, 21-14	71,286
12-25-16	Pittsburgh	Steelers, 31-27	66,276
10-01-17	Baltimore	Steelers, 26-9	71,126
** AFC Champ	ionship ^^ Divisi	onal Playoff ~ Wild Card	

#### All-time series results appear on pages 306-307 of the Ravens' media guide.

# 2017 RAVENS-STEELERS LEADERS

PASSING YARD	<u>S (TDs/INTs)</u>
Joe Flacco 2,144 (11/11)	B. Roethlisberger 3,238 (22/13)
Ryan Mallett 56 (2/0)	Robert Golden 44 (0/0)
RUSHING YA	
Alex Collins 705 (4.9)	Le'Veon Bell 1,057 (3.9)
Javorius Allen 422 (3.5)	James Conner 125 (4.6)
RECEIVING YAR	
Mike Wallace 487 (34) Jeremy Maclin 391 (36)	Antonio Brown 1,296 (88) JuJu Smith-Schuster 585 (37)
Benjamin Watson 347 (45)	Le'Veon Bell
POIN	
Justin Tucker	Chris Boswell 107
Javorius Allen24	Antonio Brown56
Alex Collins24	Le'Veon Bell
INTERCEPTIO	
Eric Weddle 5 (72)	Ryan Shazier
Brandon Carr 3 (57) Jimmy Smith 3 (58)	Mike Hilton2 (45) Seven Players1 (n/a)
SACKS ()	, , , ,
Terrell Suggs 10.5 (-67)	Cameron Heyward 9 (-60)
Matthew Judon 6 (-54)	Vince Williams 7 (-56)
TACKLES	(SOLO)
C.J. Mosley 101 (72)	Ryan Shazier
Patrick Onwuasor 63 (47)	Vince Williams 66 (49)
Tony Jefferson 55 (37)	Sean Davis 61 (48)
GROSS PUN	
Sam Koch 45.8 (41.3)	Jordan Berry43.3 (39.3)
FIELD GOA	
Justin Tucker26/29 (89.7)	Chris Boswell 28/31 (90.3)
PUNT RETURN M. Campanaro 249 (13.8)	YARDS (AVG.) Antonio Brown 61 (5.5)
,	
KICKOFF RETURN	
Bobby Rainey (NOR)338 (30.7)	Terrell Watson 140 (20.0)

### 2017 TALE OF THE TAPE

Category	<u>Ravens</u>	<u>Steelers</u>
Record	7-5	10-2
Current Streak	Won 3	Won 7
Points Scored	280	281
TDs Scored	29	28
Rushing TDs Scored		
Passing TDs Scored		
TDs on Returns		
Points Against		
TDs Allowed		
Rushing TDs Allowed		
Passing TDs Allowed		
TDs on Returns Allowed		
Time of Poss. Avg		
KOR Avg. For		
KOR Avg. Against	19.5	20.9
PR Avg. For		
PR Avg. Against		
Sacks		
Sacks Allowed		
Interceptions		
Interceptions Thrown		
Own Fumbles Lost		
Opp. Fumbles Recovered	9	4



# **RAVENS / OPPONENT INFORMATION**

### **TOP RAVENS-STEELERS CONNECTIONS**

#### **PRO CONNECTIONS**

• Ravens **WR Mike Wallace** was selected by the Steelers in the third round of the 2009 draft and spent four years in Pittsburgh.

• Baltimore **LB Steven Johnson** was with the Steelers for the 2016 season and played for Pittsburgh for one game in 2017 before signing with the Ravens.

• Injured Reserve **CB Brandon Boykin** spent the 2015 season on the Steelers' team.

• Steelers **RB Fitzgerald Toussaint** started his career as a rookie free agent with the Ravens in 2014.

• Steelers **LB James Harrison** was signed to the Ravens' offseason roster in 2004.

• Steelers inside linebackers coach Jerry Olsavsky (1998) and defensive backs coach Carnell Lake (2001) played the final seasons of their NFL careers with the Ravens.

• Steelers WRs coach **Richard Mann** served in the same capacity for the Baltimore Colts (1982-84) and Ravens (1997-98). In 1985, Mann was hired as the wide receivers/tight ends coach for the Browns, where he coached Ravens GM/executive vice president and Hall of Fame TE **Ozzie Newsome** (1978-90).

#### **COLLEGE CONNECTIONS**

• Steelers **S Sean Davis** (2011-15) and **WR Darius Heyward-Bey** (2005-08) played at Maryland.

• Ravens **QB Joe Flacco** originally began his collegiate career at Pitt (2003-04) before transferring to Delaware (2005-07).

• Ravens defensive coordinator **Dean Pees** was the head coach at Kent State (1998-2003) when Steelers **LB James Harrison** played for the Golden Flashes from 1998-2001.

• Ravens offensive line coach **Joe D'Alessandris** (O-line, 1996) head coach **John Harbaugh** (tight ends, 1987) and wide receivers coach **Bobby Engram** (WRs, 2012-13) all coached at the University of Pittsburgh.

• Steelers practice squad **S** Jordan Dangerfield attended Towson, where he played with Ravens **RB** Terrance West.

• Ravens rookie LB Bam Bradley (IR) played at Pitt.

#### **HOMETOWN CONNECTIONS**

• Steelers **WR Darrius Heyward-Bey** is from Silver Spring, MD, and graduated from The McDonogh School (Owings Mills, MD), while Steelers **CB Joe Haden** prepped at Friendly (Fort Washington, MD) HS.

• Ravens SE/SW area scout Kevin Weidl was born in Pittsburgh, where he attended Mt. Lebanon HS and was a standout QB.

## STANDOUTS VS. STEELERS

#### **TOTALS INCLUDE PLAYOFF GAMES**

	TOTALS INCLODE FLATOFF GAMES	
	QB JOE FLACCO	
	• In 2016's game at Pittsburgh, Flacco was 30-of-44 for 262 yar 1 TD and 1 INT.	ds,
L	• He has thrown at least 1 TD in 10-straight games vs. Pittsburg	gh.
	• In his last seven games at Heinz Field, Flacco has completed 6 percent of his passes, averaging 241.7 yards per contest with TDs and 3 INTs. He is 4-3 in these games.	
L	LB C.J. MOSLEY	
	GTTSoloASINTTDFFFRSk-Yds87048221-280310-0• In Week 4's loss to Pittsburgh, Mosley tallied 12 tackles solo), including 2 for loss, and 1 FF.	90 3 (10
H	OLB TERRELL SUGGS	
	GTTSoloASINTTDFFFRSk-Yds2910067333-1204219.5-143.5• Suggs' 14.5 career sacks (regular season) against the Steel are the second most (Cle 18) he has against any opponent.•• Suggs has sacked QB Ben Roethlisberger 16.5 times (includ playoffs), the most any NFL defender has dropped the QB.	
	WR MIKE WALLACE	
	GRec.YdsAvg.LGTDs1st241621913.795t28• Wallace tallied a 95-yard TD catch (the longest offensive pin Ravens history) in 2016's Week 9's win over Pittsburgh at MBank Stadium.	
	• In Week 4's defeat to Pittsburgh, he posted 6 catches for yards and 1 TD.	55

TE BENJAMIN WATSON							
G	Rec.	<u>Yds</u>	<u>Avg.</u>	<u>LG</u>	<u>TDs</u>	<u>1st</u>	<u>25+</u>
10	37	369	10.0	23	2	19	0
• In Week 4's loss to Pittsburgh, he posted 5 catches for 43 yards.							

DI BRANDON WILLIAMS									
<u>G</u>	<u>TT</u>	<u>Solo</u>	<u>AS</u>	<u>INT</u>	<u>TD</u>	<u>FF</u>	<u>FR</u>	<u>Sk-Yds</u>	<u>PD</u>
8	23	15	8	0-0	0	0	0	2-10	1
• Ir	n eight	career g	games a	igainst t	he Ste	elers	, Willia	ams has po	sted
4 T	FL, inc	luding 2	sacks.						

# RAVENS 44, LIONS 20 · WEEK 13 RECAP / DEC. 3 · M&T BANK STADIUM

The Ravens took a 20-0 halftime lead and fought back with a team-record-tying 24 points in the fourth quarter on their way to a key 44-20 victory over the Lions at M&T Bank Stadium. Those are the most points scored by the Ravens in 2017. It was Baltimore's third win in a row and fourth in the last five games, keeping them in the current playoff picture. The Ravens' defense stole the ball 3 times, each leading to scores: a second-quarter strip-sack led to a **QB Joe Flacco**-to-**DL/FB Patrick Ricard** TD; a fourth-quarter INT set up a game-clinching **RB Alex Collins'** TD, and **S Eric Weddle** closed the contest with a 45-yard INT-TD. Flacco threw for 2 TDs and 269 yards. He helped the Ravens to a 20-0 intermission lead with a 1-yard TD toss to **TE Benjamin Watson** and the Ricard throw. Flacco completed 23 of 36, directing an offense that did not turn the ball over. The Ravens took a 3-0, first-quarter advantage on **K Justin Tucker**'s 38-yard FG. Tucker added a 46-yarder at the end of the half. The third quarter belonged to the Lions. QB Matthew Stafford directed two 7-play TD drives, the first ending with a RB Theo Riddick 4-yard TD and second that saw rookie RB Tion Green scamper 6 yards to the end zone. With the score at 20-13, the Ravens roared back with a spectacular 9-play drive that finished with a Collins' 7-yard TD. Stafford, who was in the throes of a team-record consecutive completed pass run of 20, brought the Lions back, finishing with a 1-yard TD throw to LB Nick Bellore. A 51-yard Tucker FG gave the Ravens a 30-20 lead with 6:54 remaining. A **CB Marlon Humphrey** INT led to another Collins TD (6 yards) before Weddle's game-ending "pick-6" off QB Jake Rudock, who replaced an injured Stafford (hand). **WR Mike Wallace** caught 5 for 116 yards, all in the first half. His 66-yard catch to the Lions' 1-yard line set up Baltimore's first TD. **CB Jimmy Smith**, who was having a Pro Bowl-type season, left the game with a torn Achilles.

# **RAVENS WINNING WAYS**

# TOP FRANCHISES / SINCE 2000

#### **TOTAL WINS**

- 1. New England Patriots . . 236 2. Pittsburgh Steelers.... 200 3. Indianapolis Colts. . . . 191
- 4. Green Bay Packers . . . . 189 5. BALTIMORE RAVENS . . . 179
- Philadelphia Eagles ... 179

#### WINNING SEASONS

- 1. New England Patriots . . 16 2. Green Bay Packers . . . . 14
- 3. Indianapolis Colts. . . . . 13
- Pittsburgh Steelers....13
- 5. BAL., Den., Phi., Sea. . . . . 11
- (does not include 2017 season)

# SUPER BOWL BERTHS

1. New England Patriots7
2. New York Giants3
Pittsburgh Steelers3
Seattle Seahawks 3
5. BALTIMORE RAVENS 2
Car., Den., Ind 2

#### **PLAYOFF BERTHS**

1. New England Patric	ots14
2. Indianapolis Colts.	13
Green Bay Packers	13
4. Pittsburgh, Seattle	11

6. BALTIMORE, Philadelphia...10

#### **SUPER BOWL TITLES**

1. New England Patriots 5
2. BALTIMORE RAVENS 2
New York Giants2
Pittsburgh Steelers2
5. Den., GB, Ind., 1
NO. Sea., TB

#### PLAYOFF GAMES

1. New England Patriots 34
2. Green Bay Packers 24
Indianapolis Colts 24
Pittsburgh Steelers 24
5. BALTIMORE, Seattle 23

#### **CONF. TITLE GAMES**

1. New England Patriots 11	
2. Pittsburgh Steelers 6	
3. Philadelphia Eagles 5	
4. BALTIMORE RAVENS 4	
Green Bay Packers 4	
Indianapolis Colts 4	

#### PLAYOFF WINS

1. New England Patriots 25
2. BALTIMORE RAVENS 15
Pittsburgh Steelers15
4. Seattle Seahawks13

5. Green Bay, Indianapolis. . 12

TOTAL WINS 1. New England Patriots . . 131 2. Pittsburgh Steelers. . . . 111 3. Green Bay Packers . . . 108

# SUPER BOWL CHAMPIONS



#### LB Ray Lewis - 2000 Super Bowl XXXV MVP

In a magnificent effort showcasing thrilling performances by their defense, offense and special teams units, the Baltimore Ravens won Super Bowl XXXV with a 34-7 victory over the New York Giants. Allowing the Giants a meager 152 total net yards, New York's attack crossed midfield just twice, while Baltimore's "D" posted 4 INTs. LB Ray Lewis was named the game's MVP, capping an accolade-filled season in which he was also tabbed the NFL's Defensive Player of the Year.



# QB Joe Flacco - 2012 Super Bowl XLVII MVP

Baltimore defeated San Francisco, 34-31, in Super Bowl XLVII, capturing franchise's second World the Championship. After an amazing firsthalf performance, the Ravens took a commanding 28-6 lead. But following a bizarre, 34-minute power outage that halted play, the 49ers stormed back into contention. Clinging to a 34-29 edge late in the game, the Ravens stood firm on a pivotal goal-line stand, jamming SF on four-straight plays inside the 7-yard line. QB Joe Flacco was named the game's MVP.

# PLAYOFF PERFORMERS

#### PLAYOFF WINNING PERCENTAGE (Since 1970 Merger)

<u>Rk.</u> <u>Team</u>	<b>Record</b>	Pct.
1. BALTIMORE RAVENS**	15-8	.652
<ol><li>New England Patriots****</li></ol>	31-18	.633
3. New York Giants****	20-12	.625
<ol> <li>San Francisco 49ers****</li> </ol>	30-19	.612
<ol><li>Pittsburgh Steelers*****</li></ol>	36-23	.610
* Number of Super Bowl Titles		

# **JOHN HARBAUGH ERA** (SINCE 2008)

### PLAYOFF BERTHS

1. Green Bay Packers 8
New England Patriots8
3. BALTIMORE RAVENS 6
Cincinnati Bengals 6
Indianapolis Colts6
Pittsburgh Steelers6
Seattle Seahawks 6

#### AFC TI

1. New England Patriots 6
2. BALTIMORE RAVENS 3
Pittsburgh Steelers 3
4. Denver Broncos

### Indianapolis Colts. . . . . . 2

### **REG. SEASON WINS**

1. New England Patriots 1	20
2. Pittsburgh Steelers 1	03
3. Green Bay Packers	99
4. New Orleans Saints	93

#### 5. BALTIMORE RAVENS .... 92

- Atlanta Falcons......92
- 7. Denver, Indianapolis ... 90

# **PLAYOFF GAMES** 1. New England Patriots . . 17

- 2. Green Bay Packers . . . . 16
- 3. BALTIMORE RAVENS . . . . 15 4. Seattle Seahawks . . . . . 14

# 5. Pittsburgh Steelers. . . . 13

### **PLAYOFF ROAD WINS**

- . BALTIMORE RAVENS . . . . 7
- 2. Green Bay Packers . . . . . 5 3. New York Jets . . . . . . . . . 4
- 5. NY Giants, Philadelphia . . 2
  - Pittsburgh, Seattle . . . . . 2

### **REG. SEASON HOME WINS**

- 1. New England Patriots. . 66 2. Green Bay Packers .... 59 3. BALTIMORE RAVENS ..... 58
- 4. Pittsburgh Steelers . . . . 56
- 5. New Orleans Saints . . . . 53
  - Seattle Seahawks . . . . . 53
  - 7. Minnesota Vikings . . . . . 52

# SUPER BOWL SUCCESS

The Baltimore Ravens are one of four franchises (New England, NY Giants and Pittsburgh) to win multiple Super Bowls since 2000.

4. BALTIMORE RAVENS . . . 102 5. New Orleans Saints . . . . 98 6. Denver, Seattle . . . . . . . 96

### **PLAYOFF WINS**

- 1. New England Patriots . . 11 2. BALTIMORE RAVENS . . . . 10
- 3. Green Bay Packers ...... 9
- Seattle Seahawks . . . . . . 9
- 5. Pittsburgh Steelers. . . . . 8

TLE GAMES	
nd Patriots 6	1

- - 4. San Francisco 49ers . . . . 3



# HEAD COACH JOHN HARBAUGH

# ALL-TIME RAVENS COACHING RECORDS

John Harbaugh is the third head coach in Baltimore Ravens history. He is the franchise's all-time winningest coach (102 total victories), with Brian Billick (85) ranking second.

<u>Coach</u>	<u>Seasons</u>	<u>Reg. Season</u>	<u>Playoffs</u>	<u>Total</u>
John Harbaugh	2008-17	92-64	10-5	102-69
Brian Billick	1999-2007	80-64	5-3	85-67
Ted Marchibroda	1996-98	16-31-1	n/a	16-31-1

### HARBAUGH HEAD COACHING RECORDS (2008-17)

- Overall Career Record . . . 102-69
- Regular Season Record . . . 92-64

- Home Playon Games.....2-
- Road Playoff Games. . . . . . 7-5

• vs. Pit. ... 11-11 (includ. playoffs)

Super Bowl Record .....1-0

# RAVENS WINS UNDER HARBAUGH

Including playoffs (10-5), the Ravens are 102-69 since **John Harbaugh** became head coach in 2008, producing the NFL's fourth-most total victories. "Harbs" has led the Ravens to 92 regular season wins, tying (Atl.) for fifth most since 2008.

### TOTAL NFL WINS / INCLUDING PLAYOFFS (Since Harbaugh's 2008 Baltimore Arrival)

<u>Rk.</u>	<u>Team</u>	Total Wins
1.	New England Patriots	131
2.	Pittsburgh Steelers	111
3.	Green Bay Packers	108
4.	Baltimore Ravens	102
5.	New Orleans Saints	98

# HARBAUGH SEASON -BY-SEASON

Year	<u>Record</u>	<u>Playoffs (Result)</u>
2017	7-5	TBD
2016	8-8	No Playoff Berth
2015	5-11	No Playoff Berth
2014	10-6	1-1 (Advanced to Divisional Round)
2013	8-8	No Playoff Berth
2012	10-6	4-0 (won Super Bowl XLVII)
2011	12-4	1-1 (Advanced to AFC Championship)
2010	12-4	1-1 (Advanced to Divisional Round)
2009	9-7	1-1 (Advanced to Divisional Round)
2008	11-5	2-1 (Advanced to AFC Championship)

# HARBS IS HISTORICALLY GOOD

MOST PLAYOFF WINS BY A COACH / FIRST NINE SEASONS (Since 1970 Merger)

	(				
<u>Coach (Team)</u>	Playoff Wins	<u>Seasons</u>			
Joe Gibbs (Was.)	11	1981-89			
John Harbaugh (Bal.)	10	2008-16			
George Seifert (SF, Car.)	10	1989-96, '99			

THE HARBAUGH FILE

SEASONS

Ravens: 10th NFL: 20th

John Harbaugh has led the Ravens to a playoff berth in six (2008-12 & 2014) of his nine full seasons in Baltimore, and in 2012, captured the franchise's second Super Bowl title. Under his guidance, the Ravens have secured an appearance in three AFC Championships (2008, 2011 & 2012).

#### Here are several Harbaugh quick hits:

• The Ravens are one of seven teams with at least six playoff berths in the past nine seasons (2008-16): GB (8), NE (8), Bal. (6), Cin. (6), Ind. (6), Pit. (6) & Sea. (6).

• The Ravens' 10 playoff wins since 2008 rank second only to New England's 11.

• "Harbs" is the only head coach in NFL history to win a playoff game in each of his first four and five seasons.

• John and his brother, Jim (formerly of the 49ers), are the only head coaches to advance to three conference title games in the first five years as NFL bosses.

• Harbaugh is the only coach in NFL history to win a playoff game in six of the first seven seasons of a coaching career.

• In 2012, Harbaugh became the third coach (with Bill Cowher & Chuck Knox) since the 1970 merger to guide his team to the playoffs in each of his first five seasons.

• Harbaugh owns the second-most playoff wins (10, tied) by a coach in his first nine seasons (since the 1970 merger).

• With the Ravens' 2014 playoff berth, Harbaugh became one of eight coaches in NFL history to make the postseason in six of their first seven seasons coaching.

• For coaches to make the playoffs in at least six of their first nine years, "Harbs" is one of five active coaches to do so (Pete Carroll, Mike McCarthy, Andy Reid & Mike Tomlin).

• Harbaugh, Tom Landry (Dal.) and Tom Coughlin (Jax./NYG) own the most road playoff wins (7) by a HC in NFL history.



# HEAD COACH JOHN HARBAUGH

# ACTIVE HEAD COACH WINNING PERCENTAGE

John Harbaugh owns the sixth-best winning percentage (.596) among active coaches, compiling a 102-69 record (including playoffs). For coaches who've coached a minimum of 90 games, Harbaugh's record is fifth best.

#### ACTIVE HEAD COACHES / CAREER WINNING PERCENTAGE (Totals Include Regular Season and Playoff Games / Min. 40 Games)

	• • • • • • • • • •	0			- /
<u>Rk.</u>	<u>Coach</u>	<u>Team</u>	<u>Seasons</u>	<u>Record</u>	<u>Pct.</u>
1.	Bill Belichick	Cle./NE	1991-95, 2000-17	273-127	.683
2.	Mike Tomlin	Steelers	2007-17	121-65	.650
3.	Mike McCarthy	Packers	2006-17	130-75-1	.634
4.	Bruce Arians	Cardinals	2013-17	47-31	.603
5.	Sean Payton	Saints	2006-17	109-73	.599
6.	John Harbaugh	Ravens	2008-17	102-69	.596
7.	Pete Carroll	NYJ/NE/Sea.	'94, '97-99, '10-17	121-83-1	.593
8.	Andy Reid	Phi./KC	1999-2017	190-132-1	.590

### TRENDS UNDER HARBS

On grass
Artificial turf
September
October
November
December
January 3-2
Leading at halftime73-17
Leading After 3 quarters 81-14
When scoring first
Positive or even turnover ratio 73-26
Scoring 20 or more points75-26
Scoring 30 or more points
Totaling 350 or more net yards 48-22
Rushing for 150 or more yards 28-5
Holding opp. under 250 net yards 32-6
Holding opp. under 21 points75-14
Holding opp. under 15 points 55-6

# POSTSEASON SUCCESS: ACTIVE COACHES

PLAYOFFS WIN PERCENTAGE			
<u>Rk.</u> Coach	<u>Rec. Pct.</u>		
1. Bill Belichick	26-10 .722		
2. John Harbaugh	10-5 .667		
Dan Quinn	2-1 .667		
4. Sean Payton	6-4 .600		
5. Pete Carroll	10-7 .588		

**SUPER BOWL TITLES** 

1. Bill Belichick	.5
2. John Harbaugh	. 1
Pete Carroll	.1
Mike McCarthy	.1
Sean Payton	.1
Mike Tomlin	.1

#### HARBAUGH'S PATH TO THE NFL Team Position **Years Baltimore Ravens Head Coach** 2008-17 Philadelphia Eagles Secondary 2007 Philadelphia Eagles Special Teams Coord. 1998-2006 Indiana University DBs/Special Teams Coord. 1997 University of Cincinnati Assistant Head Coach 1995-96 University of Cincinnati TEs/OLBs/RBs/Special Teams 1989-94 Morehead State DBs/ST Coord./S&C Coach 1988 University of Pittsburgh Tight Ends 1987 **Graduate Assistant** 1984-86 Western Michigan







# **ROSBURG LEADS RAVENS SPECIALISTS**

**SEASONS RAVENS: 10TH NFL: 17TH** Special teams coordinator/associate head coach **Jerry Rosburg** has guided a stellar special teams group since arriving in Baltimore in 2008. Below are several standout notes about the coach and his successful group of specialists:

#### SIX PRO BOWLERS

• Six Ravens have earned eight combined Pro Bowl honors while playing for Rosburg: ST Brendon Ayanbadejo (2008), K Billy Cundiff (2010), RS Jacoby Jones (2012), K Justin Tucker (2013 & 2016), LS Morgan Cox (2015 & 2016) and P Sam Koch (2015).

#### Prime Kicker & Punter

• Two-time Pro Bowl **K Justin Tucker**, who Rosburg scouted and helped sign as a rookie free agent, owns the NFL's most FGs (194) since entering the NFL in 2012. With an 89.8% career success mark, "Tuck" is the second-most accurate kicker in league history (194-of-216 on FGAs). Earning his first Pro Bowl nod in 2015, **P Sam Koch**'s 46.7 gross average ranked No. 9 in the NFL that season, while his 42.9 net average was No. 2. In 2014, Koch posted the NFL's No. 3 gross (47.4) and No. 1 net (43.3) averages, both career highs and Ravens records.

#### **RAVENS' BIG RETURNS**

• Led by Pro Bowl RS Jacoby Jones in the 2012 Super Bowl season, Baltimore ranked first in the NFL in KOR average (27.3). Jones, who became the first player ever to record dual KORs of at least 105 yards in a career, tied for a league-leading 3 kick return TDs (2 KORs & 1 PR). He also tied an NFL record for longest KOR in a Super Bowl with his 108-yard KOR-TD. (In 2014's game at Pit., he added another 108-yarder to his resume, marking 4 total KOR-TDs over 100 yards in his career.)

#### 2017: RAVENS RETURN GAMES SOARS IN WEEK 6 VS. CHICAGO

• In Week 6 vs. Chicago, for the first time in franchise history, the Ravens returned a kickoff and punt return for a TD in the same game. RB Bobby Rainey Jr. posted a 96-yard KOR-TD, while **WR Michael Campanaro** registered a 77-yard PR-TD. The Ravens are the first NFL team to have KOR and PR touchdowns in the same game since 2013, when Detroit and Kansas City each accomplished the feat on 12/8/13.

# **BALTIMORE BLOCK PARTY**

Since 2014, the Ravens have produced the NFL's second-most blocked kicks (12, tied), including an NFL-high (tied) 4 in 2016.

MOST BLOCKED KICKS (Since 2014)			MOST BLOCKE (2016 Sea	
Rk.       Team         1.       Miami         2.       Baltimore         New England, Phil	12	1.	Team Baltimore Miami Five Teams	4

#### RAVENS' NFL-HIGH 12 BLOCKS: BREAKDOWN (SINCE 2014)

Total Blocks         12         1st Qtr.         2           FG Blocks         6         2nd Qtr.         1           PAT Blocks.         3         3rd Qtr.         3           Punt Blocks.         3         4th Qtr.         6	When Winning 2 When Tied 2
--	-------------------------------







Ravens Kickoff Return TDs NFL's Second Most Since 2011

NFL's Second Most (tied, KC) Since 2011

### FIVE STRAIGHT IN THE TOP 5

In the past five full seasons (2012-16), the Ravens' special teams units have consistently been acknowledged as one of the league's best. In the annual special teams report from senior NFL writer Rick Gosselin, Baltimore has ranked in the NFL's Top 5 for five-straight seasons.(Gosselin's report is recognized by NFL teams as a special teams measuring stick.)

#### RAVENS SPECIAL TEAMS RANKINGS IN RICK GOSSELIN'S ANNUAL REPORT (Past Five Full Seasons)

<u>Season</u>	Ranking
2016	5th
2015	1st
2014	5th
2013	5th
2012	2nd

No other NFL team has been in the Top 5 in each of the past five full seasons.

### **TOP KOR AVERAGE**

Since 2008, when **Jerry Rosburg** became the Ravens' ST coordinator, Baltimore owns the NFL's No. 1 KOR average (25.3).

#### NFL KICKOFF RETURN AVERAGE (Since 2008 / Rosburg's Baltimore Tenure)

<u>Rk.</u>	<u>Team</u>	<u>KOR</u>	<u>Yards</u>	<u>Avg.</u>	Long	<u>TDs</u>
1.	<b>Baltimore Ravens</b>	432	10,940	25.3	108t	7
2.	Minnesota Vikings	494	12,132	24.6	109t	10
3.	Atlanta Falcons	368	8,809	23.9	102t	1
4.	Seattle Seahawks	443	10,548	23.8	105t	5
	New York Jets	487	11,575	23.8	107t	6



# **MARTY MORNHINWEG & OFFENSIVE NOTES**

# MARTY MANS THE OFFENSE

**Marty Mornhinweg** was elevated to offensive coordinator on Oct. 10, 2016. A 23-year NFL coaching veteran, Mornhinweg, who joined Baltimore as QBs coach in 2015, is a former head coach of the Lions (2001-02). He has also served as offensive coordinator for the New York Jets (2013-14), Philadelphia Eagles (2004-12) and San Francisco 49ers (1997-2000).

#### Five Pro Bowlers

• Throughout his NFL coaching career, five quarterbacks have earned Pro Bowl honors under Mornhinweg's direction: Michael Vick, Donovan McNabb, Steve Young, Jeff Garcia and Brett Favre.

SEASONS Ravens: 3rd NFL: 23rd

# MARTY'S NFL COORDINATOR ROLES

#### 1997-2000: 49ers - Offensive Coordinator/QBs Coach

- During this span, SF offense ranked third in total net yards (364.6 ypg), including third in rushing (131.4 ypg) and fifth in passing (233.2 ypg).
- In 1999, the 49ers boasted the NFL's No. 1 rush offense (130.9 ypg).
- In 1998, SF offense ranked No. 1 in the NFL (425.0 ypg), including first in rushing (159.0 ypg) and second in passing (266.0 ypg).

#### 2004-12: Eagles – Offensive Coordinator/Asst. Head Coach

- Under Mornhinweg, 10 offensive players earned a total of 17 Pro Bowl honors. Philly set a then-franchise best with 6,386 total net yards in 2011.
- In his first season (2004) guiding the offense, Philadelphia advanced to Super Bowl XXXIX.

#### 2013-14: NY Jets - Offensive Coordinator

- Jets ranked third in the NFL rush offense (138.7 ypg) during this span.
- In 2014, helped guide a rushing attack that finished third in the NFL (142.5 ypg) behind RBs Chris Ivory and Chris Johnson.

### 2016: Baltimore Ravens – Offensive Coordinator

• QB Joe Flacco threw for a franchise-record 4,317 yards.

# TOP "O" UNDER HARBAUGH

The Ravens' Top 6 all-time single-game offensive outputs have come during the John Harbaugh/QB Joe Flacco Era, including a 496-yard performance vs. Miami with Marty Mornhinweg as O.C. in 2016.

#### RAVENS TOP TOTAL NET YARDS (Single-Game History)

<u>Yards</u>	Game/Date	<u>Results</u>
553	09/25/11 at STL	W, 37-7
548	12/13/09 vs. Det.	W, 48-3
533	12/23/12 vs. NYG	W, 33-14
503	09/23/12 vs. NE	W, 31-30
501	09/13/09 vs. KC	W, 38-24
496	12/04/16 vs. Mia.	W, 38-6

BALTIMORE RAVENS MOST TOTAL YARDS			
(Since 2012 / Past Five Years)			
12/23/12 vs. NYG 533			
09/23/12 vs. NE503			
12/04/16 vs. Mia 496			
09/20/15 at Oak 493			
10/12/14 at TB 475			
09/28/14 vs. Car454			

# **RUN GAME QUICK HITS**

- ✓ Under John Harbaugh (since 2008), the Ravens have averaged the NFL's 13th-most rushing yards per game (115.2).
- ✓ Since 2008, the Ravens' 135 rushing TDs rank ninth in the NFL.
- ✓ Under Harbaugh, when rushing for at least 125 yards in a game, the Ravens have produced a 49-9 record. Baltimore is 28-5 when rushing for at least 150 yards during the Harbaugh Era.

### **RAVENS' BEST MARKS**

With **Marty Mornhinweg** as a member of the Ravens' coaching staff (QBs coach in 2015 & O.C. for much of 2016), Baltimore tallied the Top 2 net passing yards seasons in team history. (The Ravens also posted the second-most net yards in team history in 2015.)

**RAVENS "O" OUTPUT / SINGLE-SEASON HISTORY** 

NET PASSING YARDS		TOTAL NET YARDS	
<u>Year</u>	<u>Yards</u>	<u>Year</u>	<u>Yards</u>
2015	4,271	2014	5,838
2016	4,100	2015	5,749
1996	3,978	1996	5,723

### PRIME PROTECTION

Since 2014 (a 60-game span), Baltimore's 99 sacks permitted rank as the NFL's second fewest. The Ravens have allowed zero sacks in 15 games since 2014, a mark that ties (Oak. & NYG) for the NFL's most.

#### NFL'S FEWEST SACKS ALLOWED / SINCE 2014

<u>Rk.</u>	<u>Team</u>	Sacks
1.	Oakland Raiders	97
2.	Baltimore Ravens	99
3.	Pittsburgh Steelers	103

#### ZERO SACKS ALLOWED / GAMES / SINCE 2014

Baltimore Ravens 1	5
Oakland Raiders1	5
New York Giants1	5
Minnesota Vikings1	4



RB Alex Collins' YPC Rushing Average (No. 6 in 2017 among RBs)



Least 135 Rushing Yards

(All Victories)



Rushing Yards by RB Alex Collins (NFL's 11th-best mark)



Rushing Yards Per Game by Ravens in 2017 (NFL's 12th-best, tied, Chi.)



# **DEAN PEES & DEFENSIVE NOTES**

# PEES A PREMIER DEFENSIVE COORDINATOR

Defensive coordinator **Dean Pees** led the Ravens' seventh-ranked defense (322.1 ypg) in 2016, marking the sixth time a defense has finished in the NFL's Top 10 with Pees at the helm (despite only nine years of D.C. experience). Dating back to 1990 (the past 27 seasons), Pees ranks first (tied, Jim Bates) in percentage of Top 10 finishes (.667) as a defensive coordinator.

# PERCENTAGE OF TOP 10 FINISHES AS A DEFENSIVE COORDINATOR / SINCE 1990 (Minimum Six Years of Coordinator Experience)

<u>Rk.</u>	Defensive Coordinator (Teams)	Pct. of Top 10 Finishes	
1.	Dean Pees (NE/Bal.)	.667	(6 of 9)
	Jim Bates (Atl./Mia./GB/Den./TB)	.667	(6 of 9)
3.	Monte Kiffin (Min./NO/TB/Dal.)	.647	(11 of 17)
4.	Dave Campo (Dal./Cle.)	.571	(4 of 7)
	Marvin Lewis (Bal./Was.)	.571	(4 of 7)
	Tim Lewis (Pit./NYG)	.571	(4 of 7)

# **DEFENSIVE QUICK HITS**

- ✓ The Ravens are one of three teams (Denver & Seattle) to finish in the Top 10 on defense in each of the past three full seasons.
- ✓ Ranking seventh overall (322.1 ypg) in 2016, it marked the 12th time in the past 14 seasons that Baltimore boasted a Top 10 unit.
- ✓ In 2016. Baltimore extended its NFL record to 21-consecutive seasons of not permitting over 4.0 yards per carry (3.7 average).

# SHUT 'EM DOWN

The Ravens have posted an NFL-high 13 shutouts since their 1996 inception, a mark that includes three opponent "blankings" this season. Baltimore is the fifth team - and first since 2003 (NE) - in the past 30 years to record at least three shutouts in a season.

MOST SHUTO (Since 1996 / Ravens		MOST SHUTOUTS IN A SEASO (Past 30 Years)		
<u>Rk. Team</u>	<u>Shutouts</u>	<u>Rk.</u>	<u>Team</u>	<u>Shutouts</u>
1. Baltimore Ravens	13	1.	Baltimore (2000)	4
2. San Francisco 49e	rs11	2.	Baltimore (2017)	3
Seattle Seahawks	11		New England (2003	) 3
4. New England Patr	iots10		San Francisco (2001	L) 3
5. Pittsburgh Steeler	s10		Washington (1991)	3

# **GET 'EM OUT**

Since **Dean Pees** was named "D" coordinator in 2012. Baltimore has forced the NFL's fifth-most three-&-outs (275).

### **DEFENSIVE THREE-AND-OUTS / SINCE 2012**

<u>Rk.</u>	<u>Team</u>	3-&-Out Drives
1.	Denver Broncos	310
2.	Houston Texans	282
3.	Arizona Cardinals	279
4.	New York Jets	276
5.	Baltimore Ravens	275

# 2017 DEFENSIVE NUMBERS TO RAVE ABOUT

SEASONS

RAVENS: 8TH

**NFL: 14**TH

20

A league-best interceptions by the Ravens' defense, including 2 in Week 13's win over Detroit.

# 29

Total takeaways (20 INTs & 9 FRs) by the Ravens, ranking as the NFL's most in 2017.

# 68.2

Defensive passer rating for Baltimore, ranking as the NFL's second-best mark (Jax., 65.6) entering Week 14.

### RAVENS "D" UNDER HARBAUGH (SINCE '08)

Dean Pees leads a defensive unit that, during the John Harbaugh Era (2008-17), has been superb.

POINTS PER GAME ALLOWED	TOUCHDOWNS ALLOWED
1. Pittsburgh 18.7	1. Baltimore 312
2. Baltimore 19.0	Pittsburgh 312
3. New England 19.4	3. Seattle
TOTAL NET YARDS ALLOWED	OPPONENT PASSER RATING
1. Pittsburgh 306.1	1. Baltimore79.1
2. Baltimore 316.5	2. Cincinnati 80.2
3. NY Jets 317.6	3. Buffalo 80.9
RUSHING YARDS ALLOWED	THIRD-DOWN DEFENSE
1. Pittsburgh 92.8	1. Houston 35.6
2. Baltimore 98.0	2. Baltimore35.9
3. NY Jets 100.8	3. Denver

# **QUITE THE TAKEAWAY PACE**


The Ravens have tallied an NFL-high 29 takeaways this season, including a league-best 20 INTs. The 29 forced turnovers tie (2006) for the second most through the first 12 games of a season in Ravens franchise history. (Baltimore had 34 in 2000.)

#### Former Ravens LB Ray Lewis on the Ravens' defense (Nov. 29, 2017):

"Look, let's just give credit to Dean Pees and what he's been doing with defenses for ages. When you see this defense play, they are aggressive, they are physical, and they are telling people, 'We can absolutely beat you up.' That's always been our simple motto: You want to come in and act cute? We're coming in to punch you in the mouth. And that's what the Ravens are doing."



# **OZZIE NEWSOME / PERSONNEL NOTES**



# THE WIZARDRY OF OZ

Ozzie Newsome's legacy is unlike any the game has seen. Known throughout all of sports as a premier leader, Newsome is a Hall of Fame player, the architect of Baltimore's 2000 and 2012 Super Bowl championship teams and an elite personnel evaluator who became the NFL's first African American GM.

### **OZZIE NEWSOME CAREER SNAPSHOT**

- NFL's first African American General Manager (promoted in 2002)
- Architect of Ravens 2000 & 2012 Super Bowl Championship Teams
- NFL Executive of the Year (2000)
- Pro Football Hall of Fame (class of 1999)
- State of Alabama Hall of Fame (class of 1995)
- National Football Foundation College Hall of Fame and NCAA Hall of Fame (class of 1994)
- 13-Year NFL Tight End with Cleveland Browns (1978-90)
- Three-Time Pro Bowler (1981, 1984-85)
- Four-Time Cleveland Touchdown Club Offensive Player of the Year
- Current Member of Two Major NFL Policy-Making Groups: Competition Committee and Player Care Foundation Board

# FIRST-ROUND FINDS

Led by Ozzie Newsome, the Ravens have selected 22 players in the NFL Draft's first round. These picks have earned 58 combined Pro Bowls, many All-Rookie honors, multiple Defensive Player of the Year Awards and two Super Bowl MVP honors.

RAVENS ALL-TIME FIRST-ROUND DRAFT PICKS				
<u>Year</u>	<u>Name</u>	<u>Pick</u>	<u>Pro Bowls</u>	
1996	T Jonathan Ogden*	4	11	
1996	LB Ray Lewis* ++ ~	26	13	
1997	LB Peter Boulware*	4	4	
1998	CB Duane Starks*	10		
1999	CB Chris McAlister*	10	3	
2000	RB Jamal Lewis*=	5	1	
2000	WR Travis Taylor	10		
2001	TE Todd Heap*	31	2	
2002	S Ed Reed* +	24	9	
2003	OLB Terrell Suggs* +	10	6	
2003	QB Kyle Boller	19		
2005	WR Mark Clayton*	22		
2006	DT Haloti Ngata*	12	5	
2007	G Ben Grubbs*	29	2	
2008	QB Joe Flacco <sup>^</sup> ~	18		
2009	T Michael Oher*	23		
2011	CB Jimmy Smith	27		
2013	S Matt Elam	32		
2014	LB C.J. Mosley*	17	2	
2015	WR Breshad Perriman	26		
2016	T Ronnie Stanley	6		
2017	CB Marlon Humphrey	16		
* All-Rookie Team ^ Rookie of the Year ( <i>NFL.com</i> Fan Vote) ~ Super Bowl MVP + Defensive Player of the Year Awards				

= Offensive Player of the Year Award

### HOMEGROWN PRO BOWLERS

<u>Year Drafted (Rd.)</u>	<u>Name</u>	Pro Bowls
1996 (1st)	LB Ray Lewis	13
1996 (1st)	T Jonathan Ogden	11
2002 (1st)	S Ed Reed	9
2003 (1st)	OLB Terrell Suggs	6
2007 (3rd)	G Marshal Yanda	6
2006 (1st)	DT Haloti Ngata	5
1997 (1st)	OLB Peter Boulware	4
1999 (1st)	CB Chris McAlister	3
2008 (2nd)	RB Ray Rice	3
2015 (RFA)	LS Morgan Cox #	2
2001 (1st)	TE Todd Heap	2
1996 (5th)	WR/RS Jermaine Lewis	2
2007 (4th)	FB Le'Ron McClain	2
2014 (1st)	LB C.J. Mosley	2
2000 (6th)	OLB Adalius Thomas	2
2012 (RFA)	K Justin Tucker #	2
2007 (1st)	G Ben Grubbs	1
2013 (4th)	FB Kyle Juszczyk	1
2006 (6th)	P Sam Koch	1
2000 (1st)	RB Jamal Lewis	1
2002 (RFA)	LB Bart Scott #	1
Undrafted rookie free	agent <b>Bold</b> indicates	2016 Pro Bowler



"Really, Ozzie is an ambassador for the NFL, period. I think about three 'C's' when I think about Ozzie: classy, consistency and championships. That's what I think about. We're all chasing Ozzie Newsome, man. He doesn't talk about it, but go in his office, he's got skins on the wall. He doesn't have to talk about it. His resume says it all for him." - Jerry Reese, Giants GM



# **OZZIE NEWSOME / PERSONNEL NOTES**

# **AN ELITE CLUB**

The Baltimore Ravens have won two Super Bowl titles during their 21-year history, capturing the Lombardi Trophy in 2000 and 2012. Baltimore is just one of four NFL franchises to win multiple World Championships since 2000.

Q	MOST SUPER BOWL CHAMPIONSHIPS (Since 2000 Season)			
	Titles Team Seasons			
	5	New England Patriots	2001, '03-04, '14, '16	
SUPER BOWL	2	Baltimore Ravens	2000, '12	
<b>VIVI</b>	2	New York Giants	2007, '11	
ALVI	2	Pittsburgh Steelers	2005, '08	

### CONSISTENT CONTENDERS

The Baltimore Ravens have earned 10 playoff berths in their history (2014, 2012, 2011, 2010, 2009, 2008, 2006, 2003, 2001, 2000). Baltimore's 10 berths from 2000-16 rank fourth in the AFC and tie (Philadelphia) for sixth overall in the NFL.

#### MOST NFL PLAYOFF BERTHS (2000-16 / Past 17 Full Seasons)

- <u>AFC</u> 14 - New England
- 13 Indianapolis
- 11 Pittsburgh 10 - Baltimore
- NFC 13 - Green Bay 11 - Seattle
- 10 Philadelphia
  - 8 NY Giants

# **PLAYOFFS SINCE 2008**

Baltimore is one of seven teams to earn a playoff berth six of the past nine seasons. In each of those respective playoff years, the Ravens won at least one playoff games.

#### MOST NFL PLAYOFF BERTHS/ 2008-16 / PAST NINE SEASONS

<u>Berths</u>	<u>Team</u>	<u>Seasons</u>
8	Green Bay Packers	2009-16
8	New England Patriots	2009-16
6	Baltimore Ravens	2008-12, 2014
6	Cincinnati Bengals	2009, 2011-15
6	Indianapolis Colts	2008-10, 2012-14
6	Pittsburgh Steelers	2008, 2010-11, 2014-16
6	Seattle Seahawks	2010, 2012-16

# RAVENS "20/20" CLUB

The Ravens' "20/20 Club" includes members of the team's personnel staff who started with the Ravens as young assistants and grew into evaluators with more input. The term "20/20" refers to hiring 20-year-olds for \$20,000. But according to Ozzie Newsome: "The guys actually started when they were a little older than 20 and for more than \$20,000, but that's what we call them."

#### **RAVENS "20/20 CLUB" GRADUATES / CURRENT SCOUTS**

· · ·		
<u>Name</u>	Joined Ravens	<u>Current Title</u>
George Kokinis (Cle.	) 1991	Senior Personnel Assistant
Eric DeCosta	1996	Assistant General Manager
Joe Hortiz	1998	Director of College Scouting
Chad Alexander	1999	Asst. Dir. of Pro Personnel
Mark Azevedo	2005	Northeast Area Scout
David Blackburn	2007	West Area Scout
Andrew Raphael	2013	Southeast Area Scout
Brandon Berning	2015	Midwest/SW Area Scout

# UNDRAFTED GEMS

Undrafted rookie free agents LB Bam Bradley, CB Jaylen Hill, FB/DL Patrick Ricard made the Ravens' 2017 Week 1 roster. Their statuses marked the 14th-straight season a RFA has made Baltimore's roster, tying for the NFL's second-longest active streak.

#### CONSECUTIVE SEASONS W/ ROOKIE FA ON WEEK 1 ROSTER (Current NFL Streaks)

<u>Rk.</u>	Team	Seasons
1.	Indianapolis Colts	18
2.	Baltimore Ravens	14
	Developed Never Freedowed	4.4

Denver, New England 14

# **ROOKIE FREE AGENTS**

The Ravens have a history of unearthing rookie free agent gems. On their Week 14 roster, Baltimore has 14 players who entered the NFL as RFAs. Of those, nine were originally signed by the Ravens.

#### **ORIGINAL RAVENS ROOKIE FA SIGNINGS / WEEK 14 ROSTER**

2010: LS Morgan Cox 2012: K Justin Tucker 2014: T James Hurst 2016: LB Patrick Onwuasor 2016: DT Michael Pierce

2016: G/C Matt Skura 2017: CB Jaylen Hill 2017: FB/DL Patrick Ricard 2017: G Maurquice Shakir

# RAVENS SUCCESS ACROSS THE DRAFT BOARD

- Jonathan Ogden ('96), Ray Lewis ('96), Peter Boulware ('97), Chris McAlister ('99), Jamal Lewis ('00), Todd Heap ('01), Ed Reed 1st -('02), Terrell Suggs ('03), Haloti Ngata ('06), Joe Flacco ('08), Jimmy Smith ('11), C.J. Mosley ('14), Ronnie Stanley ('16)
- 2nd Jamie Sharper ('97), Ray Rice ('08), Torrey Smith ('11), Courtney Upshaw ('12), Kelechi Osemele ('12), Timmy Jernigan ('14)
- 🔁 📥 Casey Rabach ('01), Marshal Yanda ('07), Lardarius Webb ('09), Brandon Williams ('13), Crockett Gillmore ('14)
- 4th Edwin Mulitalo ('99), Jarret Johnson ('03), Le'Ron McClain ('07), Dennis Pitta ('10), Kyle Juszczyk ('13), Alex Lewis ('16), Tavon Young ('16)
- 5th Jermaine Lewis ('96), Dawan Landry ('06), Arthur Jones ('10), Pernell McPhee ('11), Rick Wagner ('13), John Urschel ('14)
- Gth Adalius Thomas ('00), Chester Taylor ('02), Sam Koch ('06), Haruki Nakamura ('08), Tyrod Taylor ('11)
- 7th DeAngelo Tyson ('12), Michael Campanaro ('14)
- REA Mike Flynn ('97), Priest Holmes ('97), Will Demps ('02), Bart Scott ('02), Ma'ake Kemoeatu ('02), Jameel McClain ('08), Dannell Ellerbe ('09), Morgan Cox ('10), Justin Tucker ('12), Zach Orr ('14), Michael Pierce ('16)



# **IRONMEN & TURNOVER NOTES**

# NFL IRONMEN

Among active NFL players, Ravens P Sam Koch (188) & CB Brandon Carr (156) each rank third and second at their respective positions for current streaks of most consecutive games played. Koch's streak also ranks as the longest in Ravens history.

<b>CONSECUTIVE GAMES PLAYED / CURRENT NFL STREAKS</b>		
PUNTERS	CORNERBACKS	

- 1. Shane Lechler (Hou.) . . 250
- 1. William Gay (Pit.).....172 2. Brandon Carr (Bal.) ... 156
- 2. Donnie Jones (Phi.) ... 204 3. Sam Koch (Bal.) ..... 188
- 3. Patrick Peterson (Ari.) . . 108 4. Brett Kern (Ten.).....156
  - 4. Justin Bethel (Ari.) . . . . . 92

# CARR IS THE IRON HORSE

Ravens CB Brandon Carr's 156-consecutive starts rank as the NFL's longest active streak among defensive players, and it stands fourth overall among all NFL position players.

#### NFL CONSECUTIVE GAMES STARTED / CURRENT STREAKS

<u>Rk.</u> <u>Player</u>	<u>Games</u>			
1. Philip Rivers (LAC)	188			
2. Jason Witten (Dal.)	175			
3. Donald Penn (Oak.)	168			
4. Brandon Carr (Bal.)	156*			
5. Andy Levitre (Atl.)	140			
6. Glover Quin (Det.)	128			
* longest streak among NEL defenders				

### RAVENS IRONMEN

#### **RAVENS CONSECUTIVE GAMES PLAYED / CURRENT STREAKS**

<u>Rk.</u> <u>Plaver</u>	<u>Games</u>
1. Sam Koch	188
2. Justin Tucker	92
3. Anthony Levine Sr.	76

3. Anthony Levine Sr.

#### **RAVENS CONSECUTIVE GAMES PLAYED / ALL-TIME STREAKS**

<u>Rk.</u>	<u>Player</u>	<u>Games</u>	<u>Years</u>
1.	Sam Koch	188	2006-present
2.	Jarret Johnson	129	2003-11
3.	Joe Flacco	122	2008-2015
4.	Peter Boulware	111	1997-2003
5.	Matt Stover	110	2002-08

#### BALTIMORE RAVENS MOST ALL-TIME GAMES PLAYED

<u>Rk.</u>	<u>Player</u>	<u>Games</u>	Years
1.	Ray Lewis	228	1996-2012
2.	Terrell Suggs	209	2003-present
3.	Matt Stover	207	1996-2008
4.	Sam Koch	188	2006-present
5.	Jonathan Ogden	177	1996-2007
6.	Ed Reed	160	2002-12
7.	Joe Flacco	150	2008-present
8.	Marshal Yanda	146	2007-present
9.	Jarret Johnson	143	2003-11
10.	Chris McAlister	135	1999-2008
	Haloti Ngata	135	2006-14
12.	Kelly Gregg	134	2001-10
13.	Mike Flynn	133	1998-2007
	Todd Heap	133	2001-10

# **TURNOVER MARGIN SINCE 2008**

<u>Rk.</u>	<u>Team</u>	<u>TakeAways</u>	<u>Give-Aways</u>	Turnover Diff.
1.	New England	278	152	+126
2.	Green Bay	277	176	+101
3.	Baltimore*	261	218	+43
4.	Seattle	251	209	+42
5.	Kansas City	245	205	+40
6.	Atlanta	241	207	+34
7.	Carolina	271	239	+32
	San Francisco	240	208	+32

\* Ravens (+14) rank No. 1 in the NFL in 2017.

### 2017 TURNOVER DIFFERENTIAL

 The Ravens' +14 turnover ratio ranks No. 1 in the NFL. Baltimore's 29 total takeaways (20 INTs & 9 FRs) also rank No. 1.

• The 29 forced turnovers tie (2006) for the second most through the first 12 games of a season in Ravens franchise history. (Baltimore had 34 in 2000.)

• The Ravens' 20 interceptions rank No. 1 in the NFL, entering Week 14. (Eagles and Jaguars are second with 16.)

• After registering a +4 turnover ratio in Week 1 at Cincy, the Ravens followed up that performance with a +3 outing vs. Cleveland. In each game, Baltimore produced 5 takeaways, marking the first time in franchise history the Ravens have boasted back-to-back games forcing 5 turnovers.

TURNOVER TABLE SINCE 2000				
<u>Year</u>	<u>TA/TO</u>	<u>Plus/Minus</u>	<u>Record</u>	
2017	29/15	+14	7-5	
2016	28/23	+5	8-8	
2015	14/28	-14	5-11	
2014	22/20	+2	10-6	
2013	24/29	-5	8-8	
2012	25/16	+9	10-6	
2011	26/24	+2	12-4	
2010	27/20	+7	12-4	
2009	32/22	+10	9-7	
2008	34/21	+13	11-5	
2007	23/40	-17	5-11	
2006	40/23	+17	13-3	
2005	26/36	-10	6-10	
2004	34/23	+11	9-7	
2003	41/38	+3	10-6	
2002	31/32	-1	7-9	
2001	28/36	-8	10-6	
2000	49/26	+23	12-4	
Total	533/472	+61	164-120	

# RAVENS ARE...

Since 2000, here are the Ravens' records in a game:
When turnover ratio is +2 or better
When turnover ratio is +1 or better 107-16
When turnover ratio is even
When turnover ratio is negative 27-81

Note: Since 2000, the Ravens own a 75-5 record when posting at least a +2 turnover margin in a game, with the only losses coming in 2010 (23-20 OT at NE), 2012 (24-23 at Phi.), 2014 (34-33 vs. SD) and twice in 2016 (27-23 at NYG & 30-23 at NE).



# THAT M&T MAGIC

# AT HOME UNDER HARBAUGH

### Under John Harbaugh (since 2008) the Ravens own the NFL's third-best home winning percentage (.744), going 58-20 at M&T Bank Stadium.

#### NFL'S BEST REGULAR SEASON HOME RECORDS (John Harbaugh Era / Since 2008)

<u>Rk.</u>	<u>Team</u>	<u>Record</u>	Pct.
	New England Patriots	66-12	.846
2.	Green Bay Packers	59-19-1	.753
3.	Baltimore Ravens	58-20	.744
4.	Pittsburgh Steelers	56-21	.727
5.	New Orleans/Seattle	53-25	.679

### **RAVENS DOMINATE AT HOME**

Simply put, the Ravens have been dominant at home since the day they arrived in Baltimore. Below are the Ravens' respective home records and corresponding NFL rankings during several periods.

#### **RAVENS HOME RECORDS / NFL RANKINGS**

Time Period (Milestone)	Record	<u>NFL Rank</u>
Since 2010 (Past Eight Seasons)	46-16	4
Since 2008 (John Harbaugh's Arrival)	58-20	3
Since 2000 (First Super Bowl Season)	104-38	2
Since 1998 (M&T Bank Stadium Opened)	112-46	3
Since 1996 (Team's Inception)	119-54-1	5

# TOP "D" AT HOME

Baltimore has permitted an NFLbest 16.4 ppg at home during the John Harbaugh Era. Under "Harbs," the Ravens are 29-0 at home when allowing 10 points or fewer. In 18 of those games, the Ravens gave up no more than 7 points.

FEWEST POINTS/GAME			
ALLOWED AT HOME			
(Since 2008)			
Rk. Team PPG			

1.	Baltimore16.4
2.	Seattle 17.7
3.	Pittsburgh 17.9

# **RAVENS DEFENSE AT HOME (SINCE 2008)**





# Yards Per **Game Allowed** (NFL's Second Fewest)

# **M&T BANK STADIUM FAST FACTS**

✓ Dating back to 2008, the Ravens have outscored opponents 1,938 to 1,280 at home. In their 58 wins during this span, the margin of victory has been a strong 14.2 points per game.

AT HOME. RAVENS ARE...

• Under John Harbaugh, the Ravens are 18-3 in November home games, producing the NFL's best record. The Ravens have won 16 of their past 18 home games during the month.

• Under Harbaugh, the Ravens are 15-2 in September home games. The Ravens have won 18 of their past 20 home games in the month of September.

• The Ravens are 15-7 at home in the month of December under Harbaugh and 35-15 in such games during their history.

• Under coach Harbaugh, the Ravens are 21-8 in home games played against AFC North foes.

- Baltimore has won 16 of its last 21 home games vs. AFC North foes.
- Baltimore has won 19 of its last 23 home games vs. NFC teams.

• The Ravens are 12-3 at home all time against teams from the West Coast (Oak. – 5-1, SD – 3-1, SF – 2-0 and Sea. – 2-1).

• In the Ravens' history, Baltimore has hosted 17 games when the temperature was below 40 degrees. Impressively, the Ravens are 15-2 in these contests, winning 15 of the past 16.

# **QUITE THE HOME HISTORY**

The Ravens' "D" has been stout at home for many seasons. Since 2003, Baltimore ranks first in fewest points allowed per game (16.3) among home teams. The Ravens have also registered the top mark in terms of fewest yards allowed per game (292.6).

#### **BEST NFL DEFENSES AT HOME / SINCE 2003**

TOTAL DEFENSE           (Fewest Yards Allowed)           1. Baltimore         292.6           2. Pittsburgh         294.6           3. NY Jets         305.7	POINTS PER GAME (Fewest Allowed)           1. Baltimore         16.3           2. New England         17.2           3. Seattle         17.5
INTERCEPTIONS (Most in NFL) 1. Baltimore	SACKS           (Most in NFL)           1. Minnesota         324           2. Baltimore.         317           3. Seattle         307           4. LA Rams.         306

✓ In 2017, the Ravens boast the NFL's No. 5 scoring defense at home, allowing just 16.5 points per game.

# ALL-TIME RESULTS / TRENDS

# **RAVENS ALL-TIME RECORDS**

	Overall Record	Home	Away
Overall			
In M&T Bank Stadium (since 1998)	112-46		n/a
Coached by Ted Marchibroda			5-19
Coached by Brian Billick			30-42
Coached by John Harbaugh			34-44
vs. AFC Teams	145-123		53-75
vs. AFC Central (1996-2001)			13-14
On Monday Night Football - ABC/ESPN	12-11		7-9
On NBC/ESPN - Sunday Night or Thursday Night	16-13	12-5	4-8
		6-0	
		n/a	
<b>Note:</b> Baltimore has played in Houston's Reliant/NRG Three of those games at Reliant Stadium (12/13/10, 1	Stadium five times (3-2), In 0/21/12 & 12/21/14) came	dy's Lucas Oil Stadium twice (0-2) and Dallas' Texas Stad when the roof was closed, meaning those games were	dium once (1-0). "indoors," while
the other games listed are considered "outdoors" due	e to open roofs.		
In August			0-0
In December			13-23
In January			2-4

# RAVENS RESULTS WHEN...

Team	Since 2000	Since 2008 2017
Record		
vs. AFC North (since 2002)	54-39	36-21 2-1
vs. AFC	123-90	69-47 5-3
vs. NFC		
Home	104-38	58-20 4-2
Away	60-82	34-44 3-3
On grass	74-63	36-27 6-4
Artificial turf		
Outdoors		
Indoors		
September		
October		
November		
December		
January	5-3	3-2 0-0
Leading at halftime		
Trailing at halftime		
Tied at halftime		
Tied after 3 quarters		
Leading After 3 quarters	139-16	81-14 7-0
Trailing after 3 quarters	23-97	10-51 0-5
Decided by 7 points or less		
Decided by 3 points or less	39-37	23-23 0-2
When scoring first	114-35	68-20 6-1
When not scoring first		24-44 1-4
Positive or even turnover ratio	137-38	73-26 7-1
Negative turnover ratio	27-82	19-38 0-4
Winning penalty ratio	/5-4/	44-21 5-2
Losing penalty ratio		
Overtime		
When returning a KOR for a TD .		
When returning a PR for a TD	8-3	4-1 0-1

<u>Offense</u>	<u>Since 2000</u>	Since 2008	<u>2017</u>
Scoring 20 or more points	126-41	75-26	7-2
Scoring 30 or more points	55-6	35-4	3-0
Having 20 or more first downs	71-44	49-25	2-1
Totaling 350 or more net yards	73-37	48-22	2-0
At least 35 minutes time of poss.			
Rushing for 150 or more yards			
When not throwing an INT			
With a 100-yard rusher			
Without a 100-yard rusher			
With a 100-yard receiver			
Without a 100-yard receiver			
With a 300-yard passer			
Without a 300-yard passer			
		, , , , , ,	
<u>Defense</u>	<u>Since 2000</u>	<u>Since 2008</u>	<u>2017</u>
When scoring a defensive TD	41-7	19-5	3-0
When returning an INT for a TD	33-3	15-2	2-0
When returning a fumble for a TD			
Recording 3 or more sacks			
Holding opp. under 250 net yards			
Holding opp. under 21 points			
Holding opp. under 15 points			
Allowing a 100-yard rusher			
		10 10	

	TERRELL SU	JGGS I	OTES	
	SUGGS SIZZL	ES		
	time sacks leader (12 the season, has pro	25.0), owns duced a tea	ensive Player of the Year and R 6 QB drops in his last four game m-high 10.5 sacks (his seventh ranks No. 2 in career Ravens tacl	s, and for year with
55 SUGGS	RAVENS ALL-TIME SAC	кs	RAVENS ALL-TIME TACK	LES
15TH SEASON	<u>Rk.</u> Player (Years)	Sacks	<u>Rk.</u> Player (Years)	<b>Tackles</b>
6 Pro Bowls 2011 NFL DPOY	<ol> <li>Terrell Suggs (2003-17)</li> <li>Peter Boulware (1997-2003)</li> <li>Michael McCrary (1997-2014)</li> </ol>	,	1. Ray Lewis (1996-2012) 2. Terrell Suggs (2003-17) 3. Kelly Gregg (2001-10)	2,643 <b>894</b> 721
6-3, 265 Outside Linebacker	<ol> <li>4. Ray Lewis (1996-2012)</li> <li>5. Adalius Thomas (2000-06)</li> </ol>	41.5 38.5	4. Ed Reed (2002-12) 5. Haloti Ngata (2006-14)	661 528

"Man, he's a Hall of Famer to me. The guy is ridiculous. I have the utmost respect for him. I loved him when he was in college. I love watching him play in the NFL. He's one of the best to ever do it." - Derek Carr, Raiders QB

SUGGS' STANDINGS				
SUGGS' CAREER SACKS (Most vs. a Single Team)	RAVENS SACKS LEADERS (2017 Season)	RAVENS SACKS LEADERS (Single-Season Records)	RAVENS FORCED FUMBLES (Career Leaders)	
<ol> <li>Cleveland Browns18</li> <li>Pittsburgh Steelers 14.5</li> <li>Cincinnati Bengals12.5</li> <li>Miami Dolphins8.5</li> <li>Note: Including playoffs, Suggs has totaled 19.5 sacks vs. Pittsburgh.</li> </ol>	1. Terrell Suggs         10.5           2. Matthew Judon         6           3. Willie Henry         2.5           4. Tyus Bowser         2           Tony Jefferson         2           A. Levine, L. Webb         2	1. Elvis Dumervil (2014)17 2. Peter Boulware (2001)15 3. Michael McCrary (1998) 14.5 4. Terrell Suggs (2011)14 5. Trevor Pryce (2006)13 6. Terrell Suggs (2014, 2003) 12	1. Terrell Suggs         3           2. Ray Lewis         2           3. Adalius Thomas         1           4. Peter Boulware         1           5. Ed Reed         1           6. Jarret Johnson         1	
ACTIVE NFL :	SACK LEADERS	A PLAYOFF	PERFORMER	
	r sacks rank third among active		.5 sacks in the playoffs, producin	

players, as do his 889 yards lost. Suggs had a team-, career- and AFC-high 14 sacks in 2011. He posted 10 QB drops during the 2013 campaign, 12 in 2014, 8 in 2016 and has 10.5 so far in 2017.

### **NFL SACKS LEADERS / ACTIVE PLAYERS**

<u>Rk.</u>	<u>Player</u>	<u>Sacks</u>	<u>Yards</u>	
1.	Julius Peppers (Car.)	152.0	910.5	
2.	Dwight Freeney (Det.)	125.5	953.5	
3.	Terrell Suggs (Bal.)	125.0	889. <b>0</b>	
4.	Elvis Dumervil (SF)	104.5	678.5	
5.	Tamba Hali (KC)	89.5	591.5	
	Cameron Wake (Mia.)	89.5	566.0	
7.	James Harrison (Pit.)	82.5	526.5	
	Von Miller (Den.)	82.5	518.5	
9.	Clay Matthews (GB)	78.5	499.5	
10.	J.J. Watt (Hou.)	76.0	519.0	
	-			

# SUGGS FAST FACTS

- ✓ The Ravens are 72-29 all time when Suggs records at least a halfsack and 20-1 when he tallies 2-or-more sacks.
- ✓ The Ravens are 5-0 when he posts 3 sacks.
- ✓ Suggs is the only active NFL player with 800 tackles, 100 sacks & 30 FFs.

a mark that ranks third in all-time NFL postseason history.

#### **NFL POSTSEASON SACKS LEADERS / ALL TIME**

<u>Rk. Player</u>	Sacks	<u>Yards</u>
1. Willie McGinest	16.0	113.5
2. Bruce Smith	14.5	109.5
3. Terrell Suggs	12.5	79.0

#### SUGGS SURPASSES 200

MOST REGULAR SEASON GAMES PLAYED	<b>ACTIVE DEFENDERS</b>
----------------------------------	-------------------------

217

214

209

<u>Rk.</u>	<u> Player (Year Entered NFL)</u>	<u>Games</u>
1.	DE Julius Peppers (2002)	246

- 2. CB Terence Newman (2003)
- 3. DE Dwight Freeney (2002)
- 4. OLB Terrell Suggs (2003)

### SUGGS A STRIP-SACK ARTIST

### **MOST CAREER STRIP-SACKS / ACTIVE NFL PLAYERS**

- Rk. Players Strip-Sacks 37
- 1. Julius Peppers (Car.)
- 2. Dwight Freeney (Det.) 35 30
- 3. Terrell Suggs (Bal.)

Note: Suggs has 4 strip-sacks in 2017, ranking No. 2 in the NFL (Jaguars Yannick Ngakoue - 6).



**5 FLACCO** 

**10**TH SEASON

SUPER BOWL

XLVII MVP 6-6, 245 Quarterback

# JOE FLACCO NOTES

# THE FRANCHISE QUARTERBACK

In 2016, **QB Joe Flacco** set a Ravens' single-season franchise record for passing yards (4,317), which also ranked as the NFL's seventh most (second in the AFC). Flacco now owns four of the Top 5 passing yards campaigns in team history. In 2016, he also set Baltimore's single-season completions record (436), breaking his previous record (362 in 2013).

RAVENS CAREER PASSING LEADERS						
<u>Att</u>	<u>Cmp</u>	<u>Pct</u>	<u>Yards</u>	<u>TDs</u>	<u>INTs</u>	<u>Rate</u>
5,129	3,167	61.7	34,783	<b>193</b>	128	83.9
1,311	746	56.9	7,846	45	44	71.9
1,019	596	58.5	7,148	51	34	82.8
		AttCmp5,1293,1671,311746	AttCmpPct5,1293,16761.71,31174656.9	Att         Cmp         Pct         Yards           5,129         3,167         61.7         34,783           1,311         746         56.9         7,846	AttCmpPctYardsTDs5,1293,16761.734,7831931,31174656.97,84645	AttCmpPctYardsTDsINTs5,1293,16761.734,7831931281,31174656.97,8464544

# PLAYOFF PERFECTION

Super Bowl XLVII MVP **QB Joe Flacco** was masterful during the Ravens' 2012 playoff run, completing 73 of 126 passes for 1,140 yards, 11 TDs and 0 INTs to produce a 117.2 passer rating. Flacco joined Hall of Fame QB Joe Montana (1989) as the only players to produce 11 TDs and 0 INTs during an NFL postseason.

#### JOE FLACCO STATISTICS / 2012 PLAYOFFS

<u>Game (Opp./Rd.)</u>	<u>Cmp-Att</u>	<u>Pct.</u>	<u>Yards</u>	<u>TDs</u>	<u>INTs</u>	<u>Rate</u>
1/06/13 vs. Ind. (WC)	12-23	52.2	282	2	0	125.6
1/12/13 at Den. (Div.)	18-34	52.9	331	3	0	116.2
1/20/13 at NE (AFC)	21-36	58.3	240	3	0	106.3
2/03/13 at SF (SB)	22-33	66.6	287	3	0	124.2
Totals (Record: 4-0)	73-126	57.9	1,140	11	0	117.2

# FLACCO POSTSEASON QUICK HITS

- ✓ Flacco, Joe Montana (1989) and Kurt Warner (2008) are the only QBs in NFL history to throw 11 TDs in a single postseason. Neither Flacco nor Montana threw an INT.
- ✓ In the Ravens' last 10 playoff games (since the 2010 season), Flacco is 196-of-327 for 2,563 yards, 24 TDs and 4 INTs (104.1 rating). He has led the Ravens to a 7-3 record in these contests.
- ✓ In Baltimore's last six playoff games (5-1 record), Flacco has thrown 17 TDs and 2 INTs. Completing 119 of 200 passes for 1,691 yards, he owns a magnificent 111.1 QB rating.
- ✓ Flacco has thrown at least 2 TDs in eight-straight playoff games, marking the longest streak in NFL postseason history.

### **QUARTERBACK WINS**

#### MOST TOTAL WINS BY QBs

(Includes Playoffs / Since 2008)					
<u>Rk.</u>	<u>Player</u>	<u>Record</u>			
1.	Tom Brady	.118-36			
	Aaron Rodgers				
3.	Ben Roethlisberger	.102-51			

### 

	Ιυσι κεάυ	lar jeajun m	INJ DI QDS
(	First <i>SEVEI</i>	V Seasons / NI	L History)
<u>Rk.</u>	<u>Player</u>		<u>Wins</u>
		10000 4 4	

1.	Joe Flacco	(2008-14)	)	72
2	Tom Brady	12000 06	1	70

Iom Brady (2000-06) . . . . . . . 70
 Ben Roethlisberger (2004-10). . 69

#### **MOST REGULAR SEASON WINS BY QB**s

(First *EIGHT* Seasons / NFL History) Rk Player Wins

riayer	
Tom Brady (2000-07)	. 86
Ben Roethlisberger (2004-11).	. 80
Peyton Manning (1998-2005).	. 80
Jim Kelly (1986-93)	. 76
Joe Flacco (2008-15)	. 75
MOST REGULAR SEASON WINS BY	<b>QB</b> s
MOST REGULAR SEASON WINS BY (First NINE Seasons / NFL Histo	
(First NINE Seasons / NFL Histo Player	vry) <u>Wins</u>
(First NINE Seasons / NFL Histo	vry) <u>Wins</u>
	Tom Brady (2000-07) Ben Roethlisberger (2004-11). Peyton Manning (1998-2005). Jim Kelly (1986-93)

- 5. Joe Flacco (2008-16) ...... 83

# **QB PLAYOFF VICTORIES**

#### PLAYOFF WINS (Active QBs / Since 2008)

- 1. Tom Brady. . . . . . . . . . . . 11
- 2. Joe Flacco ..... 10
- 3. Aaron Rodgers ......9
- 4. Ben Roethlisberger ..... 8

#### ROAD PLAYOFF WINS (By QBs / NFL History)

- 1. Joe Flacco ...... 7
- 2. E. Manning, A. Rodgers . . . 5
- B. Roethlisberger . . . . . 5
- 5. L. Dawson, J. Delhomme . . 4
- M. Sanchez, R. Staubach . . 4

# **QB/HC DUOS**

MOST REGULAR SEASON STARTS BY A QUARTERBACK / ENTIRE CAREER WITH SAME HEAD COACH (NFL History)

- Rk. Quarterback/Head Coach (Years) Starts
- 1. Tom Brady/Bill Belichick (2001-present) 247
- 2. Terry Bradshaw/Chuck Knoll (1970-83) 158
- 3. Joe Flacco/John Harbaugh (2008-present) 150



# **JOE FLACCO NOTES**

# JOE'S RAVENS PASSING RECORDS

#### **300-YARD PASSING GAMES** (Ravens Single Seasons)

	1	,
<u>Rk.</u>	<u> Player (Year)</u>	<u>Games</u>
1.	Joe Flacco (2015)	5
	Joe Flacco (2014)	5
	Joe Flacco (2012)	5
	Vinny Testaverde (1996)	5
	1 EL (2016 2011)	

4. Joe Flacco (2016, 2011).....4

300-YARD PASSING GAMES (Ravens Career History)				
<u>Rk.</u>	<u> Player (Year)</u>	<u>Games</u>		
1.	Joe Flacco (2008-17)			

- V. Testaverde (1996-97).....8 2.
- Steve McNair (2006-07) . . . . . . . 2 3.
  - Jeff Blake (2002) .....2
  - Eric Zeier (1996-97).....2

#### MOST PASSES WITHOUT AN INT (Ravens History)

- Rk. Player (Year) Passes 1. Joe Flacco (2016)..... 176 Eric Zeier (1997-98)..... 175 2. Steve McNair (2006) . . . . . . . . . . . . 162 3. 4. Joe Flacco (2010) ..... 137
- 5. Joe Flacco (2014, 2012)..... 126

# MORF RAVENS RECORDS

MORE NAVENS RECORDS							
RAVENS SINGLE-GAME PASSING YARDS							
Yards	Playe	<u>r</u>	(0	pp./Dat	e)		
429	Vinny	Testaverde		STL, 10,		96	
389	Joe Fla	ассо	at	STL, 9/2	5/11		
385	Joe Fla	ассо		Min., 10			
384	Joe Fla	ассо	at	Oak., 9/	20/1	5	
382	Joe Fla	ассо	vs.	NE, 9/2	3/12		
	_						
RAVENS SINGLE-SEASON PASSING YARDS							
Rk. Player (Year)		<u>Cmp-Att</u>	Pct.	<u>Yards</u>	<u>TD</u>	<u>INT</u>	<u>Rate</u>
1. Joe Flacco ('1	L6)	436-672	64.9	4,317	20	15	83.5
2 V Testaverde	('96)	325-549	59.2	4.177	33	19	88.7

1. JOE Flacco (*16)	436-672	64.9	4,317	20	15	83.5
2. V. Testaverde ('96)	325-549	59.2	4,177	33	19	88.7
3. Joe Flacco ('14)	344-554	62.0	3,986	27	12	91.0
4. Joe Flacco ('13)	362-614	59.0	3,912	19	22	73.1
5. Joe Flacco ('12)	317-531	59.7	3,817	22	10	87.7







# QUARTERBACK IRONMAN

Prior to his knee injury in 2015, QB Joe Flacco made 122-straight regular season starts, the sixth-longest streak in NFL history.

#### MOST CONSECUTIVE STARTS / QUARTERBACKS / NFL HISTORY **Games**

<u>Rk.</u>	<u>Player</u>	(Years)	
------------	---------------	---------	--

- 1. Brett Favre (1992-2010) 297 210
- 2. Eli Manning (2004-2017)
- 3. Peyton Manning (1998-2011) 208
- 4. Philip Rivers (2006-present) 188
- 5. Matt Ryan (2009-present) 127
- 6. Joe Flacco (2008-15) 122

# RAVENS RECORD & FLACCO...


With 300 passing yards 18-12 With 3-or-more TD passes13-3 When not throwing an INT 52-14 With at loat 4 comps 25+ vards 9.4	vs. AFC North         34-20           vs. AFC.         67-44           vs. NFC         23-16           us Sostember         23-11
With at least 4 comps. 25+ yards 9-4 With at least a 100 QB rating 39-6 With at least a 110 QB rating 22-3 When not sacked 18-6	In September         22-11           In October         16-22           In November         29-12           In December/January         23-15
Playing in < 40 degree weather11-6	In season's final four games 20-12

### GAME-WINNING DRIVES: 26 (24 REGULAR SEASON & 2 PLAYOFFS)

	GAME-WINNING DRIVES II	N FOURTH QUARTER OR OVERTIME (26 TO	OTAL)	
Date/Opp.	Drive Length	<u>Scoring Play</u>	<u>Time Left</u>	<u>Score</u>
11/02/08 at Cle.	5 plays, 59 yards in 1:54	Stover 22-yard field goal	5:36	30-27
01/10/09 at Ten. (Div.)	9 plays, 51 yards in 3:30	Stover 43-yard field goal	<i>0:53</i>	<i>13-10</i>
09/13/09 vs. KC	8 plays, 74 yards in 3:15	Clayton 31-yard pass from Flacco	2:06	38-24
11/29/09 vs. Pit.	6 plays, 17 yards in 3:23	Cundiff 29-yard field goal	6:42 (OT)	20-17
09/26/10 vs. Cle.	10 plays, 69 yards in 5:41	Boldin 27-yard pass from Flacco	9:13	21-17
10/03/10 at Pit.	4 plays, 40 yards in 0:36	Houshmandzadeh 18-yard pass from Flacco	0:32	17-14
10/24/10 vs. Buf.	4 plays, 9 yards in 1:58	Cundiff 38-yard field goal	10:54 (OT)	37-34
12/19/10 vs. NO	5 plays, 66 yards in 1:31	Cundiff 32-yard field goal	10:03	27-24 (30-24 final)
10/30/11 vs. Ari.	5 plays, 37 yards in 0:52	Cundiff 25-yard field goal	0:00	30-27
11/06/11 at Pit.	13 plays, 92 yards in 2:16	T. Smith 26-yard pass from Flacco	0:08	23-20
11/24/11 vs. SF	16 plays, 76 yards in 7:34	Pitta 8-yard pass from Flacco	14:56	13-6 (16-6 final)
09/23/12 vs. NE 11/04/12 at Cle. 11/25/12 at SD 01/12/13 at Den. (Div.)	7 plays, 70 yards in 1:55 9 plays, 81 yards in 4:22 12 plays, 40 yards in 3:09 12 plays, 69 yards in 3:49 3 plays, 77 yards in :38 6 plays, 16 yards in 2:33	Tucker 27-yard field goal T. Smith 19-yard pass from Flacco Tucker 38-yard field goal Tucker 38-yard field goal J. Jones 70-yard pass from Flacco Tucker 47-yard field goal	0:00 4:26 0:00 1:07 (OT) 0:31 13:18 (20T)	31-30 22-15 (25-15 final) 13-13 16-13 <i>35-35</i> <i>38-35</i>
10/06/13 at Mia.	7 plays, 34 yards in 2:25	Tucker 44-yard field goal	1:42	26-23
11/10/13 vs. Cin.	8 plays, 28 yards in 4:34	Tucker 46-yard field goal	5:27 (OT)	20-17
12/08/13 vs. Min.	5 plays, 80 yards in 0:41	M. Brown 9-yard pass from Flacco	0:04	29-26
12/16/13 at Det.	7 plays, 24 yards in 1:43	Tucker 61-yard field goal	0:38	18-16
09/21/14 at Cle.	6 plays, 37 yards in 1:58	Tucker 32-yard field goal	0:00	23-21
12/28/14 vs. Cle.	2 plays, 69 yards in :50	T. Smith 16-yard pass from Flacco	7:33	13-10 (20-10 final)
10/01/15 at Pit. 11/01/15 vs. SD 11/22/15 vs. STL	7 plays, 45 yards in :58 8 plays, 32 yards in 4:33 9 plays, 59 yards in 2:27 5 plays, 12 yards in :54	J. Tucker 42-yard field goal J. Tucker 52-yard field goal J. Tucker 39-yard field goal J. Tucker 47-yard field goal	0:03 5:08 (OT) 0:00 0:00	20-20 23-20 29-26 16-13
09/18/16 at Cle.	5 plays, 27 yards in 2:35	J. Tucker 49-yard field goal	11:19	22-20 (25-20 final)
09/25/16 at Jax.	8 plays, 22 yards in 1:57	J. Tucker 54-yard field goal	1:02	19-17



# **MIKE WALLACE NOTES**



"You bring him here to an organization like the Ravens – the culture here, the toughness, the kind of guys we have in our locker room and just the men of character we have throughout the building – I think he has thrived in that environment."

- Bobby Engram, Ravens WRs Coach

### **CLUB 95**

In 2016's win vs. Pittsburgh, **WR Mike Wallace** became the third player in NFL history to post 2 TD catches of 95-or-more yards when he produced the longest offensive play in Ravens regular season history with a 95-yard catch and sprint.

#### PLAYERS WITH TWO-CAREER 95-PLUS-YARD TOUCHDOWN RECEPTIONS / NFL HISTORY

#### **Player**

John Taylor (SF) Gus Tinsley (Chi.) Mike Wallace (Pit./Bal.) Lengths/Years 95 in 1989 & 97 in 1991 97 in 1937 & 98 in 1938 95 in both 2011 & 2016

# LONG BALL LOVE

#### 50-YARD RECEPTIONS (Since 2016)

- 1. Mike Wallace . . . . . 8
- 2. Brandin Cooks .....6

# Marguise Goodwin . . 6

- 4. Several Players . . . . . 5

# a BALL LUVE

#### 50-YARD RECEPTIONS (Since 2009)

- 1. DeSean Jackson..... 36 2. Mike Wallace......26

# A SELECT GROUP

**WR Mike Wallace** and A.J. Green are the only active NFL players to produce at least 500 catches, 50 receiving TDs and sport a 14.5 ypc average in their careers. (Wallace has an impressive 56 TDs, including 3 in 2017, 520 catches and a 15.0 average.)

#### ACTIVE PLAYERS WITH 500 CATCHES, 50 RECEIVING TDS & A 14.5 YARDS-PER-CATCH AVERAGE

<u>Player</u>	<u>Rec.</u>	<u>Yards</u>	<u>Avg.</u>	<u>LG</u>	<u>TDs</u>
Mike Wallace (Bal.)	<b>520</b>	7,811	<b>15.0</b>	95t	56
A.J. Green (Cin.)	541	8,021	14.8	82t	57

# WALLACE QUICK HITS

- ✓ In Week 5's 30-17 win at Oakland, Wallace set a Ravens' single-game receiving yards-per-catch average (44.3) when he posted 133 yards on 3 receptions. On the day, Wallace reeled in 27-, 54-, 52-yard bombs from QB Joe Flacco.
- ✓ In 2016, Wallace tallied a team-high 1,017 receiving yards and 4 TDs on 72 receptions, posting the third 1K campaign of his career.
- ✓ Wallace's 95-yard TD catch and run on 11/6 vs. Pittsburgh is the longest offensive play in Ravens regular season history and was the NFL's second-longest play from scrimmage in 2016.

8
Catches of 50+ Yards
NFL's Most
Since 2016



YPC Avg. Ninth Among Active Players



Catches of 50+ Yards Second Among Active Players Since 2009



Receptions Ravens' Second Most in 2016



Catches of 25+ Yards Sixth (Tied) Among Active Players Since 2009



Receiving Yards Ravens' Team High in 2017

# RAVENS LONGEST PLAYS

### LONGEST OFFENSIVE PLAYS / RAVENS HISTORY

<u>Yards</u>	Players Involved	<u>Game</u>
95t	Joe Flacco to Mike Wallace	11/6/16 vs. Pit.
92	Eric Zeier to Derrick Alexander	12/7/97 vs. Sea.
87t	Steve McNair to Mark Clayton	12/10/06 at KC

# **RAVENS CATCHES OF 50+ YARDS**

2016 NFL SEASON			
<u>Feam</u>	<u> 50+ Yd. Rec.</u>		
Miami	11		
New England	8		
San Diego	8		
Washington	8		
Baltimore, Atlant	ta 7		

RAVENS SINGLE SEASONS			
<u>Year</u>	<u>50+ Yd. Rec.</u>		
1998	8		
1999	8		
<b>2016</b>	7		
2013	6		
1996, 2010	5		

# **C.J. MOSLEY NOTES**

	MOSLEY MANS THE MIDDLE	
--	------------------------	--

NFL DEFENDERS W/ 400 TACKLES, 5 INTS & 5 SACKS / SINCE 2014					
<u>Player (Team)</u>	<b>Tackles</b>	<u>INTs</u>	Sacks		
Luke Kuechly (Car.)	462	9	6.0		
C.J. Mosley (Bal.)	438	8	8.0		
Telvin Smith (Jax.)	428	7	6.5		

# C.J.'s STOPS

LB C.J. Mosley, Baltimore's 2014 first-round draft pick and a two-time Pro Bowler, has produced the NFL's sixth-most total tackles (438) over the past four seasons.

NFL'S TACKLE LEADERS (Since 2014)			
<u>Rk.</u>	<u>Player (Team)</u>	<b>Tackles</b>	
1.	Bobby Wagner (Sea.)	498	
2.	Luke Kuechly (Car.)	462	
3.	Preston Brown (Buf.)	460	
4.	Lavonte David (TB)	451	
5.	K.J. Wright (Sea.)	439	
6.	C.J. Mosley (Bal.)	438	
7.	Lawrence Timmons (Mia.)	432	
8.	Telvin Smith (Jax.)	428	
9.	Demario Davis (NYJ)	400	
10.	Karlos Dansby (Ari.)	384	



## **MOSLEY: A TACKLE MACHINE**

Two-time Pro Bowler LB C.J. Mosley ranks fifth (tied) in the NFL in total tackles (101) entering Week 14. He has also tallied 8 TFL, 2 INTs (1 for a 63-yard TD), 1 sack, 2 FFs and 2 FRs.

NFL'S TACKLES LEADERS / 2017 SEASON				
<u>Rk.</u>	<u>Player</u>	<u>Total Tackles</u>	<u>Solo</u>	
	Zach Brown (Was.)	117	79	
2.	Bobby Wagner (Sea.)	113	85	
3.	Joe Schobert (Cle.)	111	67	
4.	Blake Martinez (GB)	109	76	
5.	C.J. Mosley (Bal.)	101	72	
	Christian Kirksey (Cle.)	101	63	

# **MOSLEY QUICK HITS**

- ✓ In 2016, Mosley tallied 92 stops, 5 TFL, 4 INTs, 8 PD and 1 FF, earning the second Pro Bowl honor of his career.
- ✓ Mosley was the NFL's only player with at least 125 tackles, 3 sacks and 2 INTs in 2014, when he finished second to DT Aaron Donald in the 2014 NFL Defensive Rookie of the Year voting.
- ✓ Mosley (2014), Daryl Smith (2013) & Ray Lewis (1998, 1999, 2000 & 2001) are the only Raven defenders to register at least 115 tackles, 3 sacks and 2 INTs in a single season.
- ✓ Mosley is the first-ever Ravens rookie to earn Pro Bowl honors (2014).



Since 2014



2017 NFL Defenders w/ 100 tackles, 2 INTs & 1 sack (Mosley & Bobby Wagner)



**Total Tackles Ravens Most in 2017** (5th, tied in NFL)



**Pro Bowls** for Mosley in Just **Three Full Seasons** 

<b>'BACKER THEFTS</b>					
<b>LB C.J. Mosley</b> has produced the NFL's second-most INTs by an LB (8) since Mosley entered the NFL in 2014. Mosley has 2 thefts in 2017, including a 63-yard pick-6 in Week 8 vs. the Dolphins.	INTS / NFL LINEBACKERS (Since 2014)           1. Luke Kuechly (Car.)9           2. C.J. Mosley (Bal.)8           3. Thomas Davis (Car.)7           Jordan Hicks (Phi.)7           Ryan Shazier (Pit.)7           Telvin Smith (Jax.)7	INTS / RAVENS LINEBACKERS (All-Time Career Leaders)1. Ray Lewis	INTs / RAVENS LINEBACKERS (Single-Season History)           1. Ray Lewis (2003)         6           2. C.J. Mosley (2016)         6           3. Zachary Orr (2016)         6           Ray Lewis (3 times)         6           Daryl Smith (2013)         6		



73 YANDA

**11**TH SEASON

6 Pro Bowls

6-3.305

GUARD

# YANDA, B. WILLIAMS & JUDON NOTES



G Marshal Yanda, who in Week 2 sustained an ankle injury and will miss the remainder of the season on Injured Reserve, owns sixcareer Pro Bowls, which ties (OLB Terrell Suggs) for fourth in Ravens history. Yanda's six-straight All-Star nods also rank as the NFL's second-longest active streak among linemen (first by guards).

P	MOST PRO BOWLS (Ravens History)
	LB Ray Lewis 13
	T Jonathan Ogden 11
	S Ed Reed9
	OLB Terrell Suggs 6
	G Marshal Yanda 6

#### **CONSECUTIVE PRO BOWLS** Active NFL Streaks by **O-Linemen**

T Joe Thomas (Cle.) ..... 10 G Marshal Yanda (Bal.) ....6 T Trent Williams (Was.) . . . 5 T Tyron Smith (Dal.) . . . . . 4

6

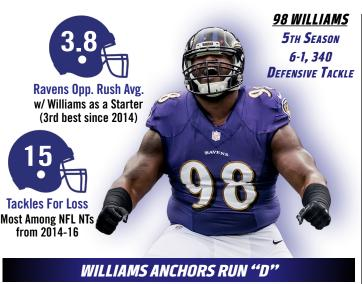
"Of the many traits that have marked Yanda as a great player over the years, one is his ability to shift positions without losing effectiveness. That versatility is a product of his intelligence and his underappreciated athleticism. He's also a straight-up tough dude, much like Terrell Suggs on the other side of the ball. Only the elite of the elite guards earn serious Hall of Fame consideration. Yanda belongs in that realm." - Childs Walker, The Baltimore Sun

## PERENNIAL PRO BOWLER

The 2016 campaign marked the sixth-consecutive Pro Bowl invite for **G** Marshal Yanda. The 11-year veteran has played in 146 games (135 starts) during his career, ranking as the second-most games played among offensive linemen in Ravens history (Jonathan Ogden - 177). Prior to the 2015 campaign, Ravens' season ticket holders voted Yanda as one of the Top 10 players in the franchise's 20-year existence.

MOST PRO BOWLS / ACTIVE NFL OFFENSIVE LINEMEN			
<u>Rk.</u> <u>Player (Team)</u>	Pro Bowls		
<ol> <li>T Joe Thomas (Cle.)</li> </ol>	10		
<ol><li>T Jason Peters (Phi.)</li></ol>	9		
3. C Nick Mangold (FA)	7		
4. G Marshal Yanda (Bal.)	6		

G Jahri Evans (GB)



DT Brandon Williams continues to be a powerful force in the trenches, serving as an anchor for the Ravens' defensive line. Williams missed Weeks 3-6 (four games) this season with a toe injury. During that time, Baltimore struggled to stop the run. Over the past five games, however, with Williams at full strength, the Ravens have been stout battling opposing ground games.

RUSHING YPG ALLOWED			
(Since Week 8 / Past 5 Games)			
1. Tennessee Titans 66.6			
2. Baltimore Ravens 67.0			
3. Philadelphia Eagles 69.6			

RUSHING AVG. YPC ALLOWED (Since Week 8 / Past 5 Games)	
1. Baltimore Ravens 2.94	
2. Seattle Seahawks 3.09	
3. Philadelphia Eagles 3.19	



NFL DEFENDERS / 2017 SEASON (w/ at Least 40 Tackles, 10 TFL, 5 Sacks, 1 FF & 1 FR)

· ·						
<u>Defender</u>	<b>Tackles</b>	<u>TFL</u>	<u>Sacks</u>	<u>FFs</u>	<u>FRs</u>	
Calais Campbell (Jax.)	46	10	12.5	3	1	
Jadeveon Clowney (Hou.)	40	18	9	2	2	
Melvin Ingram (LAC)	41	15	8.5	1	2	
Matthew Judon (Bal.)	41	12	6	1	1	
Demarcus Lawrence (Dal.	) 50	13	13.5	4	2	
Kahlil Mack (Oak.)	56	11	7.5	1	1	



**23 JEFFERSON** 

**5TH SEASON** 

5-11, 215

SAFETY

# JEFFERSON, WOODHEAD & CARR NOTES



In 2016, **S Tony Jefferson**'s 13 tackles for loss led all NFL defensive backs. The 13 TFL rank as the NFL's most by a DB in a season since the stat began being tracked in 2008. Since 2015, Jefferson leads the NFL in TFL by a DB, with 23 such stops.

**Tackles for Loss** 

23

20

17

17

#### MOST TACKLES FOR LOSS / NFL DEFENSIVE BACKS / SINCE 2015

- <u>Rk. Player</u>
- Tony Jefferson (Bal.)
   Tyrann Mathieu (Ari.)
- Reshad Jones (Mia.) Kenny Vaccaro (NO)

"No disrespect to any of the guys I've played with, but it's nice not to have to explain why I do certain things or why I'm doing this in this coverage. From Day One, [Jefferson] already had a feel for how I play and how to work off me. ... It frees me up a lot more mentally. I don't have to tell him after each play why I did this or, before the snap, say, 'Let's do this.' He already knows. That is just light years ahead of most guys I've played with. I've loved every guy I've played with, but he's just on another level."

- Eric Weddle, Ravens Safety



# SAM KOCH NOTES

# SOARING WITH SAM

Pro Bowl P Sam Koch owns a 45.3 career gross average and 39.6 career net, both marks that rank first in Ravens history. In 2014, Koch posted a career-high and Ravens franchise-record 47.4-yard gross average and a 43.3-yard net average, shattering his previous personal bests.

#### CAREER GROSS PUNTING AVG. (Ravens History) Rk. Player Avg.

- 1. Sam Koch.....45.3
- 2. Greg Montgomery .....43.2

CAREER NET PUNTIN	G AVG.
(Ravens History	)
<u>Rk.</u> Player	<u>Av</u>

- 1. Sam Koch ..... 39.6
- 2. Greg Montgomery ... 37.2
- 3. Kyle Richardson..... 35.4

"He's a unique punter. He's changing the way the game is going to be played. It's remarkable to me that more have not necessarily followed the lead. Perhaps that's an indication of how difficult it is to do what he's doing. because you don't see much of it – even from the highly-skilled professionals that we see on a weekly basis."

- Jerry Rosburg, Ravens Special Teams Coordinator

# SAM IN THE 20

P Sam Koch is the Ravens' all-time leader in punts inside the 20 (currently has 348 during his career). In 2010, he posted a career-high 39 boots inside the 20, which were the NFL's second most and tie for 11th best all time in league history.

#### \* In 2017, Koch's 31 punts inside the 20 rank No. 1 in the NFL. \*

PUNTS INSIDE THE 2 (Ravens History)	F	
<u>Rk.</u> Player	<u>In 20</u>	<u>Rk.</u> P
1. Sam Koch	348	1. S
2. Kyle Richardson	128	2. 0
3. Dave Zastudil	89	3. K
4. Greg Montgomery	47	E

PUNTS INSIDE THE 20 (2017 NFL Season)			
<u>Rk.</u>	<u>Player (Team)</u>	<u>In 20</u>	
1.	Sam Koch (Bal.)	. 31	
2.	Chris Jones (Dal.)	. 28	
3.	Kevin Huber (Cin.)	. 27	
	Bradley Pinion (SF)	. 27	

### RAVENS IRONMAN

### **RAVENS CONSECUTIVE GAMES PLAYED / ALL-TIME STREAKS**

<u>Rk.</u>	<u>Player</u>	<u>Games</u>	<u>Years</u>
1.	Sam Koch	188	2006-present
2.	Jarret Johnson	129	2003-11
3.	Joe Flacco	122	2008-2015

#### BALTIMORE RAVENS MOST ALL-TIME GAMES PLAYED

<u>Rk.</u> Player	<u>Games</u>	<u>Years</u>
1. Ray Lewis	228	1996-2012
2. Terrell Suggs	209	2003-present
3. Matt Stover	207	1996-2008
4. Sam Koch	188	2006-present
5. Jonathan Ogden	177	1996-2007

## 4 KOCH **12**TH SEASON **1 Pro Bowl** 6-1.222 PUNTER

### PINNING 'EM DEEP

Dating back to 2006, when he entered the NFL, P Sam Koch's 348 punts inside the 20 rank second in the NFL.

#### NFL PUNTS INSIDE THE 20 / SINCE 2006

<u>Rk.</u>	P	ay

<u> Rk.</u>	<u>Player</u>	<u>In 20</u>
1.	Dustin Colquitt (KC)	388
2.	Sam Koch (Bal.)	348
3.	Andy Lee (Ari.)	326

3. Andy Lee (Ari.)

Koch earned AFC Special Teams Player of the Week honors (Week 12 vs. Hou.) for placing 5 punts inside the 20, booting a 51.3 gross average and completing a 22-yard first-down pass on a fake punt.

# PRO BOWL PUNTER



In his 10th season (2015), P Sam Koch was finally named to his first Pro Bowl, as the standout punter's net average (42.9) ranked No. 2 in the NFL, while his gross average (46.7) was ninth. Koch also dominated the league in 2014, producing the No. 1 net (43.3) and No. 3 gross (47.4) averages.

## NOTE THE QUOTE

### ESPN.com's Kevin Seifert on Sam Koch's arsenal of punts:

"Some are designed to hook toward the sideline with maximum hang time. Others use an intentionally low trajectory to aid coverage teams. He has a knuckler and one kick that drops, from the returner's perspective, roughly in the shape of the letter "S." He's debuted a "boomerang" punt that does just what you would imagine it might. Most, but not all, of these punts are intended to discourage a clean catch and minimize the return.

"It's not unusual for NFL punters to develop a "changeup" of sorts, but no one has ever had multiple options at the ready. ... The NFL changes every day, but there are only a few moments in each generation when it transforms. This is one of them. In plain sight, Sam Koch and the Ravens have introduced a new way to punt."

	• •	
	19	
:/::::		
•	50	4

Punts In 20

NFL's Fourth Most

Since 2014



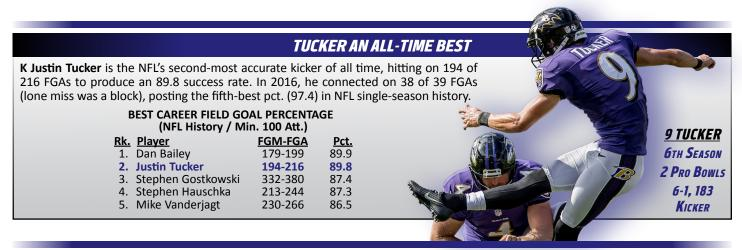


Net Punt Average NFL's Fifth Best Since 2014

Gross Punt Average NFL's 10th Best Since 2014



# JUSTIN TUCKER NOTES



*"We've got the best kicker in the league. There's no doubt about it. It's great to have a kicker with ice in his veins."* — Terrell Suggs, Ravens OLB

	TUCKER'S CAREER STATS									
<u>Year</u>	<u>1-19</u>	<u>20-29</u>	<u>30-39</u>	<u>40-49</u>	<u>50+</u>	<u>Total</u>	<u>Pct.</u>	<u>LG</u>	PAT	<u>Pts</u>
2012	0-0	8-8	8-8	10-13	4-4	30-33	90.9	56	42-42	132
2013	0-0	10-10	12-13	10-11	6-7	38-41	92.7	61	26-26	140
2014	0-0	10-10	11-11	4-4	4-9	29-34	85.3	55	42-42	129
2015	0-0	10-10	9-9	10-11	4-10	33-40	82.5	52	29-29	128
2016	0-0	4-4	10-11	14-14	10-10	38-39	97.4	57	27-27	141
<u>2017</u>	0-0	7-7	6-6	8-9	5-7	26-29	89.7	57	26-26	104
Totals	0-0	49-49	56-58	56-62	33-47	194-216	89.8	61	192-192	774

# A TREMENDOUS 2016

In 2016, All-Pro **K Justin Tucker** connected on 38 of 39 FGAs (lone miss was a block), posting the fifth-best percentage in NFL single-season history. In addition to making 35-straight FGs at one point (tied for fifth-best streak ever), here are several facts about his remarkable season, which is arguably the best ever by a kicker:

- ✓ Tucker's 38 FGs made ranked No. 1 in the NFL. He was also 27-of-27 on PATs. An NFL single-season record 24 of Tucker's 38 FGs made in 2016 came from 40 yards or beyond.
- ✓ Tucker's 10 FGs of 50-plus yards are a Ravens' single-season record. They tie (Blair Walsh, 2012) for the most in NFL history. (Tucker was a perfect 10-for-10 from 50 yards and out during the 2016 season.)
- ✓ Tucker's 141 points ranked second in the league only behind Atlanta's Matt Bryant (158).
- ✓ In Week 12 vs. Cincy, Tucker became just the ninth kicker in league history to make 3 FGs of 50-plus yards in a single game (52, 57 & 54). He is also the first kicker in NFL history to make 3 FGs of 50-plus yards in the first half of a game. (These feats earned him AFC ST POW honors.)

#### **BEST FG PERCENTAGE / NFL SINGLE-SEASON HISTORY**

<u>Rk.</u>	<u>Player (Team)</u>	FGM-FGA	<u>Pct.</u>
1.	Gary Anderson (1998)	35-35	100.0
	Mike Vanderjagt (2003)	37-37	100.0
	Jeff Wilkins (2000)	17-17	100.0
	Tony Zendejas (1991)	17-17	100.0
5.	Justin Tucker (2016)	38-39	97.4



### **TUCKER TIDBITS**

- ✓ Since PATs were moved back in 2015, Tucker (82-of-82) and Dan Bailey (92-of-92) are the only kickers yet to miss.
- ✓ Tucker is a four-time AFC Special Teams Player of the Month, which ranks one more than legends S Ed Reed & K Matt Stover for the most POM awards in Ravens history. (Tucker has also earned seven AFC Special Teams Player of the Week honors.) "Tuck" earned his fourth POM award in Nov. 2017, going 8-for-8 on FGAs and 6-for-6 on PATs.
- ✓ Tucker's 6 FGs on 12/16/13 at Det. set a team record and a single-game NFL high in 2013. Against the Lions, he became the first NFL kicker ever to connect from the 20-, 30-, 40-, 50- & 60-yard range in a game.
- ✓ Tucker's 93.2 career FG% when kicking on grass (96-of-103) ranks as the NFL's best of all time. (The next best is Dan Bailey at 87.7%.)
- ✓ Tucker's 92.2 career FG% (94-of-102) in the second half/overtime ranks as the NFL's best second half/OT mark of all time.



# **JUSTIN TUCKER & ERIC WEDDLE NOTES**

# **TUCK'S CHART TALK**

#### MOST FIELD GOALS MADE / SINCE 2012

0311	UST FIELD GUALS WADE / SINCE 20					
<u>Rk.</u>	<u> Player (Team)</u>	<u>FGM</u>				
1.	Justin Tucker (Bal.)	194				
2.	Stephen Gostkowski (NE)	191				
3.	Stephen Hauschka (Buf.)	172				
4.	Adam Vinatieri (Ind.)	165				
5.	Matt Bryant (Atl.)	158				
SEST NFL FIELD GOAL PERCENTAGE						

#### В (2016 Season)

<u>Rk.</u>	Player (Team)	<u>FGM-FGA</u>	<u>Pct.</u>
1.	Justin Tucker (Bal.)	38-39	97.4
2.	Matt Bryant (Atl.)	34-37	91.9
3.	Ryan Succop (Ten.)	22-24	91.7
4.	Stephen Hauschka (Sea.	) 33-37	89.2
5.	Cairo Santos (KC)	31-35	88.6
6.	Two Players	27-31	87.1

#### **MOST NFL POINTS / SINCE 2012**

<u>Rk.</u>	<u>Player (Team)</u>	<u>Points</u>
1.	Stephen Gostkowski (NE)	867
2.	Justin Tucker (Bal.)	774
3.	Stephen Hauschka (Buf.)	739
4.	Adam Vinatieri (Ind.)	709
5.	Matt Bryant (Atl.)	707

5. Matt Bryant (Atl.)

#### **BEST FIELD GOAL PERCENTAGE / ROOKIES** (NFL History)

<u>Rk.</u>	<u>Player (Year)</u>	FGM-FGA	<u>Pct.</u>
1.	Blair Walsh (2012)	35-38	92.1
2.	Justin Tucker (2012)	30-33	90.9
3.	Cody Parkey (2014)	32-36	88.9
	Alex Henery (2011)	24-27	88.9
5.	Chandler Catanzaro (2014	l) 29-33	87.9
6.	Dan Bailey (2011)	32-37	86.5

#### CONSECUTIVE FIELD GOALS MADE (All-Time NFL Streaks)

Rk.	Kicker (Years)	FGs Made
	Adam Vinatieri (2015-16)	44
2.	Mike Vanderjagt (2002-04)	42
3.	Gary Anderson (1997-98)	40
4.	Matt Stover (2005-06)	36
5.	Justin Tucker (2015-16)	35
	Adam Vinatieri (2013-14)	35

	BEST FIELD GOAL PERCENTAGE					
	(Ravens Single-Seas	son History)				
<u>Rk.</u>	<u> Player (Year)</u>	FGM-FGA	<u>Pct.</u>			
1.	Justin Tucker (2016)	38-39	97.4			
2.	Matt Stover (2006)	28-30	93.3			
3.	Justin Tucker (2013)	38-41	92.7			
4.	Justin Tucker (2012)	30-33	90.9			
5.	Matt Stover (2004)	29-32	90.6			
(min. 16 att.)						

# TUCKER'S GAME-WINNERS

# 12

#### Career game-winning FGs by K Justin Tucker:

- 2016: Week 3 at Jax., 53 yards
- 2016: Week 2 at Cle., 49 yards
- 2015: Week 11 vs. STL, 47 yards
- 2015: Week 8 vs. SD, 39 yards
- 2015: Week 4 at Pit., 52 yards OT
- 2014: Week 3 at Cle., 32 yards
- 2013: Week 15 at Det., 61 yards • 2013: Week 10 vs. Cin., 46 yards OT
- 2013: Week 5 at Mia., 44 yards
- 2012: Div. at Den., 47 yards 20T
- 2012: Week 12 at SD, 38 yards OT
- 2012: Week 3 vs. NE, 27 yards

"He's very valuable. I'm a Justin Tucker guy, along with Morgan [Cox, snapper] and Sam [Koch, holder]. It's a team effort in there with the protection, and those guys do a good job. But when it's all said and done, the kicker is key. He's the guy that's going to knock it through the uprights, and there's nobody better than Justin Tucker." - John Harbaugh, Ravens Head Coach

# THE SECONDARY'S SERGEANT

S Eric Weddle's 28-career INTs rank third among active safeties. In his first year (2016) as a Raven, he earned Pro Bowl honors by producing a team-high 4 picks (tied, C.J. Mosley) and 89 tackles. The four-time All-Star has already posted 5 INTs this season, ranking as a team high and tying (Micah Hyde) for second in the NFL.

#### **NFL INTERCEPTIONS LEADERS / ACTIVE NFL SAFETIES**

		-		
<u>Rk.</u>	<u> Player (Team)</u>	<u>INTs</u>	<u>Yards</u>	<u>TDs</u>
1.	DeAngelo Hall (Was.)	43	838	5
2.	Reggie Nelson (Oak.)	35	483	1
3.	Eric Weddle (Bal.)	28	454	4
4.	Mike Adams (Car.)	27	326	2
5.	Jairus Byrd (Car.)	25	468	2
	Earl Thomas (Sea.)	25	392	2

#### **INTERCEPTIONS LEADERS / SAFETIES / SINCE 2016**

<u>Rk.</u>	<u>Player (Team)</u>	<u>INTs</u>	<u>Yards</u>	<u>TDs</u>	
1.	Eric Weddle (Bal.)	9	164	1	
2.	Micah Hyde (Buf.)	8	75	0	
3.	Ha Ha Clinton-Dix (GB)	7	78	0	
	Landon Collins (NYG)	7	93	1	
5.	Five Players	6	n/a	n/a	



**Active NFL Safety** (Weddle) w/ at least 900 tackles, 25 INTs & 5 sacks



w/ 25 INTs & 85 PD

32 WEDDLE

**11**TH SEASON

4 Pro Bowls

5-11, 200

SAFETY



**Team-Leading INTs** in 2017 (9 total as a Raven)



# **RAVENS IN OUR COMMUNITY**

### SALUTE TO SERVICE GAME

The Baltimore Ravens honored local military service members during their Salute to Service game on Nov. 27, when the Ravens hosted the Houston Texans. Prior to the game, members of the Army Golden Knights airborne parachute team circled the skies above M&T Bank Stadium before making their grand entrance and landing on the field. During player introductions, 12 members of the United States Navy, who had previously won the Coca-Cola Military Combine, were given the chance to carry the American flag out of the home tunnel, while leading their favorite Ravens players onto the field. To conclude the pregame festivities, over 100 active service members were selected from all five military branches to present an American flag that stretched across the field during the national anthem. To thank the miliitary members for their service, the Ravens also provided them with complimentary game tickets and special edition military coins.



### **MY CAUSE MY CLEATS**

During week 13 of the NFL season, players throughout the league had the unique opportunity to showcase charitable organizations and initiatives that they support off the field. Severeal players, including **QB Joe Flacco** and **DT Brandon Williams**, participated in this year's *My Cause My Cleats* program by customizing their cleats for the Dec. 3 game to feature the logos of Special Olympics Maryland and the Westport Homes Boys and Girls Club, respectively. *My Cause My Cleats* is a league-wide initiative that encourages players to share what organizations they work with in order to better their communities. Following the game, every pair of decorated cleats will be auctioned off by the NFL with the proceeds benefitting each player's respective charity.





### COMMUNITY QUARTERBACK

On Dec. 3, the Ravens honored this year's recipients of the 2017 Community Quarterback Award. Funded by the NFL Foundation and the Ravens Foundation, Inc., the award honors individuals who exhibit leadership, dedication and commitment to bettering their local communities. Each Community Quarterback winner received complimentary tickets for themselves and a guest, a personalized Ravens jersey and a \$4,000 grant to help aid their respective nonprofit organization. Charles Dawson of the North Harford County Recreation Council, Karli Crenshaw of Grass Roots Rescue and Rees Draminski of TeCanal were all honored during an on-field recognition ceremony when the Ravens hosted the Detroit Lions.





# JOHN HARBAUGH MONDAY PRESS CONFERENCE: WEEK 14 AT STEELERS

### Head Coach John Harbaugh

**Opening statement:** "OK, good to see everybody – appreciate you being here. We're fresh off the last game and put that one away by noon this morning. We're on to the next opponent, which is the Steelers. So, we're hard at work preparing for them – a team we know well, and a team that we're looking forward to playing in their place on Sunday night. So, that's where we're at. What do you have?"

**Can you address the report that CB Jimmy Smith got a suspension for PEDs and will be serving it during IR?** *(David Ginsburg)* "Well, I haven't had an update, per se, on when he'll be serving it. But, we did get informed of that very recently, that there was a suspension. That's really all we know. So, I assume that if that's the report, then he's probably going to serve it over the next four weeks."

**So, the plan going forward is he'll just be on IR and serve the suspension?** *(Jerry Coleman)* "I don't really know the details of it. It is what it is. He'll be on IR; I know that. However the rules work with that, that's the way it'll play out."

Is it something you had the chance to address with him before the injury or after the injury? (*Jerry Coleman*) "I knew about it before the injury. Ozzie [Newsome] had told me about it a day or two ago. So, we knew about it."

I know you can't be with these players all the time, obviously, but CB Jimmy Smith is the third player this year to be suspended for performance enhancement or substance abuse. Is this something you address regularly, or is this something that at the beginning of the season you address and try to get the guys aware of the consequences? (*Jamison Hensley*) "It's addressed by the league, mostly. I think the league, the trainers, they bring people in that talk to them about what the rules are and educate the guys. The agents are very involved in that – what supplements they can and can't use. The guys are very vigilant, for the most part, on that, and sometimes they make mistakes. There's a broad array of different things that guys can get involved with, different supplements and things like that. I'm really not well-versed on it. It's not something that I spend a lot of time studying. I was not very good at chemistry in high school. I didn't like it, and I was happy to sneak by with my 'C.' (*laughter*) To me, it's the player's responsibility to do it. If they want to play, they're going to be very vigilant about that and do a good job with it. That's the way most coaches are, and that's really all you can do. It's pro football."

Going back to yesterday's game, QB Joe Flacco was upright most of the game, didn't get sacked. What did you see from the offensive line? What did they do well yesterday? (Todd Karpovich) "They blocked better. The offensive line blocked better. That's the simple answer to a much more complicated proposition – which is handling all of the blitzes and pressures and the one-on-one matchups that you have. A week ago, we dealt with a great pass rusher [Jadeveon Clowney] and how to figure [him] out during the game, how they had changed up their scheme a little bit to free him up. This week, I thought right from the get-go our guys did a really good job with technique. We handled the actual rushers really well. I thought our guys just blocked really well. One of the things we did a lot better is we handled twists in games a lot better. I thought our guys did a great job of passing off some of the pressures. We stopped the penetrator, passed off the looper really well, and it really made a big difference for us. Whenever [Detroit] blitzed us, we did a really good job of getting a head on a hat. One time that comes to mind right away ... They were bringing a [defensive] end on Ronnie [Stanley], and the end tried to get Ronnie's attention. They brought the corner off the edge, and then the end dropped. Ronnie was able to make the adjustment from the dropping in and get out on the corner and get him blocked. Those are just little things that happen and different kinds of scenarios that come up for those guys that they handled really well."

What have you seen from CB Maurice Canady? It seems like his role has increased, despite not a whole lot of experience. Do you envision him getting more practice reps on the outside as that third guy behind CB Brandon Carr and CB Marlon Humphrey? (*Luke Jones*) "Well, yes we could. Maurice Canady, he'll be in the rotation. He plays inside and outside. He also plays safety. Maurice is a versatile guy. He has played really well. He is a guy that we've always really had a lot of hope for, because he came in and did really well. He's been injured a little bit on and off. You see him out there healthy, playing fast. He plays with a high, high motor. He's a very instinctive player. I see him playing a lot in the upcoming games, and it will probably be inside and outside as we go by package and by need."



We know how you feel about OLB Terrell Suggs as a player, but can you talk about him calling the defense over in the fourth quarter? (*Ed Lee*) "It's great he did that. He's a leader, and they listen to him. At some point in time, you have to find a way to corral things up a little bit. There are going to be streaks in our league. Quarterbacks are going to get a hot hand sometimes. Defenses get a hot hand sometimes, and sometimes you have to find a way to break through and get control of the situation. There's nobody better on our team to do it than Terrell Suggs – that's why he's such a good leader."

A couple players talked about playing their best football in December and that being the goal of every team. Have you seen a steady building process to where you are now? You're coming off a couple of your better games all season. (Jeff Zrebiec) "Sure, that's something we talk about a lot around here. It's the way we organize the whole program – to play our best in December and January. Our guys take that very seriously, and that's the goal. We're just starting in December. So, we've had one game out of five, and we'll see what we're able to do with this. But, that's definitely our aspiration."

**Was QB Joe Flacco wearing a knee brace yesterday? Or, has he shed the brace? (Jerry Coleman)** "I don't know. I didn't notice. Was he?" (*Reporter: "Yes."*) "I only notice the knee brace when he slides. Other than that, I don't notice it." (*Reporter: "Did you notice his post-game meal?"*) "No." (*Reporter: "He was eating his hand, like Tampa Bay quarterback Jameis Winston. Have you seen the video of that yet?"*) "No. He ate his hand?" (*Reporter: "Well, he was sucking his fingers."*) "Oh, I'm not going to repeat that." (*Reporter: "He ate a 'W."*) "I have no comment on that."

**How about the celebrations? Were you amused by them?** *(Jerry Coleman)* "I did [enjoy them]! I saw the one last night – the tug-of-war. I appreciate the tug-of-war – that was my favorite." (*Reporter: "What about the Eric Weddle salute to Kobe Bryant?"*) "I didn't see that one. They always have the NBA arguments, and I don't pay too much attention. I don't start watching the NBA until the playoffs. I have no idea what's going on with that. (laughter) Is Kobe still playing?" (laughter) (*Reporter: "No, he retired a few years ago. When you're watching the game film, you're not looking at the celebrations."*) "They don't have them on the game film. The game film cuts off."

**Right now, you trail the Steelers by 2.5 games, and you're 1.5 [games] ahead of the Bengals.** *(Jamison Hensley)* "I knew this question was coming. Who are you rooting for? That's a tough question. If they both could lose, that's what I'd be rooting for. But, one of them has to lose, so that's good."

Three weeks ago, you were under .500, and now you have a little momentum. What has really been the difference? Particularly yesterday, it certainly seemed like it was the most complete game of the year. What has been the difference in these weeks? (David Ginsburg) "We have played better. We have found a way to win. It is just week-to-week. Again, those ... You ask me those questions pretty much every week – those big-picture, very thought-inspiring and provoking questions – and I rarely have an answer for you, do I? Because it is just kind of week-to-week; we are just trying to find a way to win a game. A little bit of improvement goes a long way this time of year, and that is really all we are trying to do along with figuring out how to neutralize whatever our opponent does well and maximize what we think our guys can do. And really, win the game – that is all we are doing. What goes into it or what the big-picture stuff is, it is just week-to-week. It is all different; every game is different. We didn't play Matthew Stafford a week ago, and we won't be playing him next week and what they do – what this team does. They [the Lions] are behind us. They are in the rearview mirror, and we have to get ready for the next one, and that is the team we know – that is Ben [Roethlisberger] and that whole company of guys. After that, it will be the Browns, and they will present very serious challenges. You guys [media] won't take them seriously, but we will, because we know how good they are and the danger that they present. That is next week, so that is not even in our mind right now. We focus on the task at hand, and that is really all we [do]. You only have so much energy, and that is kind of what we try to focus on."

Just to play off of that question, the offense had to produce in the second half to fend off the Lions, and it did. Do you see that the offense is getting where it wants to be and QB Joe Flacco, if he does not have to protect the lead, he has the ability to build on it. (*David Ginsburg*) "That is fine. That is your article that you guys [media] write, and we do not care about that. What we care about is what we need to do to win that game and the fact that we knew we could do it. It is the fact of getting there and doing it. The good news is we did it when we had to, which was in this game. Because you are right – the Lions were making a run, and our offense needed to step up, and they did. I'm really proud of them for that. It was not like we were sitting there going, 'Well, we hope we can do that.' We are working every single day to do it. We try to do it every game in



every area. What we are focused on is this week getting *that* much better in every area that we can and put the best team we can out there on Sunday to try to win a game."

How much did you like seeing DL/FB Patrick Ricard getting an opportunity to catch a touchdown, and what have you seen from him and his development? Obviously, playing offense is still pretty new to him relative to his past. *(Luke Jones)* "It was great. It was a touchdown; that is what I was happy about. But Patrick has good hands. It was really no doubt in our minds that he would catch it if we threw it to him. That play has been in [the playbook] the whole season. We have other plays for him that are in, too, so stay tuned. He has good hands. He is really a pretty darn good athlete. He is a weapon – a newfound weapon."

**Do you think there has been any change? Was there a turn for this team after the bye week? (Jerry Coleman)** "As I said – I'll just keep saying it – it is week-to-week. It is week-to-week. All the big turnaround, 'When did the turnaround happen?' questions – I don't know, and I don't care. It does not matter to us. That is for you guys to look at. You look at that and see what you think. That is cool; I like that. If I have time, I'll read it. That is it. That stuff does not matter to us. We do not think about it that way."

**Do you believe in momentum?** (*Jerry Coleman*) "I believe in winning the next game. That is what I believe in. Is momentum a philosophy? Is it a belief system? Is it a religion? What is it? Is it ideology? What is it? Is it natural phenomena?" (*laughter*) (*Reporter: "That is a very deep question."*) "You just posed the question! I am supposed to sit up here and figure out what momentum is now. Do I believe in it? I believe in God. I believe in America. I believe in family, and I believe in football. Momentum? OK. I believe it exists. Yes, OK, it exists."

**Does the presence of CB Jaylen Hill and CB Maurice Canady make you better equipped to overcome an injury at cornerback because you have more depth there than the past?** *(Jeff Zrebiec)* "Yes, compared to previous years, certainly. We are much better able to handle the injury to Jimmy. We are much better able to handle that than we have been in the past. We will bring up Stanley [Jean-Baptiste], and he will be up off of the practice squad, and we will roll."

After the game, RB Alex Collins ... We were told that he was dealing with migraines. Is that something he has been battling a lot this year, and does that affect his availability, whether that is practice or games? (Jamison Hensley) "I do not want to get into all of that. If he wants to answer that, he can. I can tell you this: Migraines are very real, and they are tough. But that would be a better question for him, probably."

What did you see of S Chuck Clark? It was the first time we saw him play extensively on defense. What did you like out of what he did? (*Jeff Zrebiec*) "Yes, Chuck played well. That is a really good observation. He flies around, he is a really smart player – a real physical player. He can run. Chuck is an up-and-comer, and he has been doing it on special teams all year, and he played well on defense. I could see his role expanding."

**OLB Matthew Judon, for the first five games, didn't have a sack. He now has four sacks in the last four games. Can you just talk about his progress? (Ed Lee)** "Matt continues to improve. He has played well all year. Whenever he got the sacks, I didn't even know when it was. He has been playing very well all year. I do think he continues to improve every single day. I have said it before: I think he is a star in the making because of how hard he works, how smart he is and how talented he is. We will just have to see how it plays out. I sure hope it works out that way for the Ravens and for Matt."

# ALPHABETICAL ROSTER

R

0

			<u>A</u>					
No.	Name	Pos.	Ht.	Wt.	Birthdate	Exp.	College	Hometown
37	Allen, Javorius	RB	6-0	222	8/27/91	3	Southern California	Miccosukee, FL
61	Bowanko, Luke	C/G	6-6	300	6/13/91	4	Virginia	Clifton, VA
54	-		6-3		5/23/95			
	Bowser, Tyus	OLB	6-3 6-4	240		R	Houston	Tyler, TX
86	Boyle, Nick	TE		270	2/17/93	3	Delaware	Sussex, NJ
12	Campanaro, Michael	WR/RS	5-9	191	1/25/91	4	Wake Forest	Clarksville, MD
26	Canady, Maurice	CB	6-1	193	5/26/94	2	Virginia	Richmond, VA
24	Carr, Brandon	CB	6-0	210	5/19/86	10	Grand Valley State	Flint, MI
36	Clark, Chuck	S	6-0	210	4/19/95	R	Virginia Tech	Suffolk, VA
34	Collins, Alex	RB	5-10	210	8/26/94	2	Arkansas	Ft. Lauderdale, FL
51	Correa, Kamalei	LB	6-3	241	4/27/94	2	Boise State	Honolulu, HI
46	Cox, Morgan	LS	6-4	235	4/26/86	8	Tennessee	Collierville, TN
94	Davis, Carl	DT	6-5	321	3/2/92	3	lowa	Detroit, MI
70	Donnal, Andrew	G/T	6-6	310	3/3/92	3	lowa	Monclova, OH
71	Eluemunor, Jermaine	G/T	6-4	338	12/13/94	R	Texas A&M	London, England
5	Flacco, Joe	QB	6-6	245	1/16/85	10	Delaware	Audubon, NJ
69	Henry, Willie	DT	6-3	308	3/20/94	2	Michigan	Cleveland, OH
43	Hill, Jaylen	CB	5-10	178	5/26/94	R	Jacksonville State	Marietta, GA
43 77		Т	5-10 6-7	330	3/22/87			-
	Howard, Austin					8	Northern Iowa	Davenport, IA
29	Humphrey, Marlon	CB	6-0	197	7/8/96	R	Alabama	Hoover, AL
74	Hurst, James	G/T	6-5	317	12/17/91	4	North Carolina	Plainfield, IN
38	Jean-Baptiste, Stanley	CB	6-3	218	4/12/90	3	Nebraska	Miami, FL
23	Jefferson, Tony	S	5-11	215	1/27/92	5	Oklahoma	Chula Vista, CA
66	Jensen, Ryan	G/C	6-4	319	5/27/91	4	Colorado State-Pueblo	Fort Morgan, CO
58	Johnson, Steven	ILB	6-1	237	3/28/88	6	Kansas	Wallingford, PA
99	Judon, Matthew	OLB	6-3	263	8/15/92	2	Grand Valley State	West Bloomfield, MI
92	Kaufusi, Bronson	DE	6-6	285	7/6/91	2	BYU	Provo, UT
4	Koch, Sam	P	6-1	222	8/13/82	12	Nebraska	Seward, NE
41	Levine Sr., Anthony	DB/LB	5-11	209	3/27/87	6	Tennessee State	Winston-Salem, NC
18	Maclin, Jeremy	WR	6-0	198	5/11/88	9	Missouri	Kirkwood, MO
15	Mallett, Ryan	QB	6-6	250	6/5/88	7	Arkansas	Texarkana, TX
88	Mayle, Vince	TE/WR	6-2	247	6/12/91	2	Washington State	Sacramento, CA
10	Moore, Chris	WR/RS	6-1	204	6/16/93	2	Cincinnati	Tampa, FL
57	Mosley, C.J.	ILB	6-2	250	6/19/92	4	Alabama	Mobile, AL
48	Onwuasor, Patrick	ILB	6-0	227	8/22/92	2	Portland State	Inglewood, CA
11	Perriman, Breshad	WR	6-2	215	9/10/93	3	Central Florida	Lithonia, GA
97	Pierce, Michael	DT	6-0	340	11/6/92	2	Samford	Daphne, AL
42	Ricard, Patrick	DL/FB	6-3	304	5/27/94	R	Maine	Spencer, MA
76	Shakir, Maurquice	G	6-4	313	10/14/93	R	Middle Tennessee State	Los Angeles, CA
68	Skura, Matt	G/C	6-3	313	2/17/93	1	Duke	Columbus, OH
90	Smith, Za'Darius	OLB	6-4	275	9/8/92	3	Kentucky	Greenville, AL
79	Stanley, Ronnie	T	6-6	320	3/18/94	2	Notre Dame	Las Vegas, NV
55	Suggs, Terrell	OLB	6-3	265	10/11/82	15	Arizona State	Chandler, AZ
9	Tucker, Justin	K	6-1	183	11/21/89	6	Texas	Austin, TX
17	Wallace, Mike	WR	6-0	200	8/1/86	9	Mississippi	New Orleans, LA
	-							
82	Watson, Benjamin	TE	6-3	251	12/18/80	14	Georgia	Rock Hill, SC
21	Webb, Lardarius	DB/RS	5-10	185	10/12/85	9	Nicholls State	Opelika, AL
32	Weddle, Eric	S	5-11	200	1/4/85	11	Utah	Alta Loma, CA
28	West, Terrance	RB	5-10	225	1/28/91	4	Towson	Baltimore, MD
98	Williams, Brandon	DT	6-1	340	2/21/89	5	Missouri Southern St.	Kirkwood, MO
87	Williams, Maxx	TE	6-4	257	4/12/94	3	Minnesota	Waconia, MN
56	Williams, Tim	OLB	6-3	260	11/12/93	R	Alabama	Baton Rouge, LA
39	Woodhead, Danny	RB	5-8	204	1/25/85	9	Chadron State	North Platte, NE
93	Wormley, Chris	DE	6-5	300	10/25/93	R	Michigan	Toledo, OH
	<i>"</i>						0	
	tice Squad							
16	Adeboyejo, Quincy	WR	6-3	197	5/26/95	R	Mississippi	Cedar Hill, TX
85	Bell, Kenny	WR	6-1	188	2/25/92	2	Nebraska	Boulder, CO
45	Crockett, John	RB	6-0	215	2/16/92	2	North Dakota State	Minneapolis, MN
31	Daniel, Robertson	CB	6-1	205	10/1/91	1	BYU	San Jose, CA
78	Joseph, Dieugot	Т	6-6	300	3/21/94	R	Florida International	Orlando, FL
95	Lewis-Moore, Kapron	DT	6-4	315	1/24/90	4	Notre Dame	Weatherford, TX
62	Moore, Steven	T	6-6	303	9/28/93	R	California	Elk Grove, CA
44	Ortiz, Ricky	FB	6-0	233	4/15/94	R	Oregon State	Corona, CA
59	Sankey, Darnell	ILB	6-2	250	10/11/94	1	Sacramento State	Sacramento, CA
7	Woodrum, Josh	QB	6-3	230	11/7/92	1	Liberty	Roanoke, VA
/	woourum, josh	QВ	0-5	231	11/7/92	T	Liberty	Roalloke, VA
Injur	ed Reserve							
35	Boykin, Brandon	CB	5-10	173	7/13/90	6	Georgia	Fayetteville, GA
53	Bradley, Bam	ILB	5-11	237	6/26/94	R	Pittsburgh	Trotwood, OH
30	Dixon, Kenneth	RB	5-10	223	1/21/94	2	Louisiana Tech	Strong, AR
80	Gillmore, Crockett	TE	6-6	266	11/16/91	4	Colorado State	Bushland, TX
	-							
60 72	Kublanow, Brandon	C C/T	6-2	300	4/5/95	R	Georgia	Atlanta, GA
72	Lewis, Alex	G/T	6-6	315	4/21/92	2	Nebraska	Tempe, AZ
50	McClellan, Albert	LB	6-2	250	6/4/86	7	Marshall	Lakeland, FL
67	Nembot, Stephane	Т	6-6	320	12/7/91	2	Colorado	Douala, Cameroon
65	Siragusa, Nico	G	6-4	320	5/10/94	R	San Diego State	San Diego, CA
22	Smith, Jimmy	CB	6-2	210	7/26/88	7	Colorado	Colton, CA
96	Urban, Brent	DE	6-7	300	5/5/91	4	Virginia	Mississauga, ON, CAN
6	White, Tim	WR	5-10	181	7/15/94	R	Arizona State	Los Angeles, CA
73	Yanda, Marshal	G/T	6-3	305	9/15/84	11	lowa	Anamosa, IA
25	Young, Tavon	CB	5-9	177	3/14/94	2	Temple	Oxon Hill, MD

# NUMERICAL ROSTER

3

As of Dec. 5

								-			Games -	
No.	Name	Pos.	Ht.	Wt.	Birthdate	Exp.	College	How Acq.	P	S	DNP	INA
4 5	Sam Koch Joe Flacco	P QB	6-1 6-6	222 245	8/13/82 1/16/85	12 10	Nebraska Delaware	D6a '06 D1 '08	12 12	0 12	0 0	0 0
9	Justin Tucker	K	6-1	183	11/21/89	6	Texas	FA '12	12	0	0	0
10	Chris Moore	WR/RS	6-1	204	6/16/93	2	Cincinnati	D4b '16	9	2	0	3
11	Breshad Perriman	WR	6-2	215	9/10/93	3	Central Florida	D1 '15	9	2	0	3
12	Michael Campanaro	WR/RS	5-9 6-6	191	1/25/91	4	Wake Forest	D7 '14 FA '15	9 2	0 0	0 10	3 0
15 17	Ryan Mallett Mike Wallace	QB WR	6-0 6-0	250 200	6/5/88 8/1/86	7 9	Arkansas Mississippi	FA 15 FA 16	11	10	10	1
18	Jeremy Maclin	WR	6-0	198	5/11/88	9	Missouri	FA '17	10	10	0	2
21	Lardarius Webb	DB/RS	5-10	185	10/12/85	9	Nicholls State	D3 '09	12	2	0	0
23	Tony Jefferson	S	5-11	215	1/27/92	5	Oklahoma	UFA (ARI) '17	12	12	0	0
24	Brandon Carr	CB	6-0	210	5/19/86	10	Grand Valley State	UFA (DAL) '17	12	12	0	0 0
26 28	Maurice Canady Terrance West	CB RB	6-1 5-10	193 225	5/26/94 1/28/91	2 4	Virginia Towson	D6b '16 FA '15	4 5	1 4	0 0	7
29	Marlon Humphrey	CB	6-0	197	7/8/96	R	Alabama	D1 '17	12	1	0	ó
32	Eric Weddle	S	5-11	200	1/4/85	11	Utah	UFA (SD) '16	12	12	0	0
34	Alex Collins	RB	5-10	210	8/26/94	2	Arkansas	FA '17	11	8	0	0
36 37	Chuck Clark Javorius Allen	S RB	6-0 6-0	210 222	4/19/95	R 3	Virginia Tech Southern California	D6 '17 D4b '15	11 12	0 0	0 0	1 0
38	Stanley Jean-Baptiste	СВ	6-3	222	8/27/91 4/12/90	3	Nebraska	FA '17	0	0	0	0
39	Danny Woodhead	RB	5-8	204	1/25/85	9	Chadron State	UFA (SD) '17	4	Õ	Õ	Õ
41	Anthony Levine Sr.	DB/LB	5-11	209	3/27/87	6	Tennessee State	FA '12	12	0	0	0
42	Patrick Ricard	DL/FB	6-3	304	5/27/94	R	Maine	FA '17	12	0	0	0
43 46	Jaylen Hill Morgan Cox	CB LS	5-10 6-4	178 235	5/26/94 4/26/86	R 8	Jacksonville State Tennessee	FA '17 FA '10	3 12	0 0	0 0	9 0
40	Patrick Onwuasor	ILB	6-0	235	8/22/92	2	Portland State	FA '16	12	9	0	0
51	Kamalei Correa	LB	6-3	241	4/27/94	2	Boise State	D2 '16	12	3	Õ	Õ
54	Tyus Bowser	OLB	6-3	240	5/23/95	R	Houston	D2 '17	12	0	0	0
55	Terrell Suggs	OLB	6-3	265	10/11/82	15	Arizona State	D1a '03	12	12	0	0
56 57	Tim Williams C.J. Mosley	OLB ILB	6-3 6-2	260 250	11/12/93 6/19/92	R 4	Alabama Alabama	D3b '17 D1 '14	7 12	0 12	0 0	5 0
58	Steven Johnson	ILB	6-1	230	3/28/88	6	Kansas	FA '17	7	0	0	0
61	Luke Bowanko	C	6-6	300	6/13/91	4	Virginia	TR (JAX) '17	, 12	1	Õ	õ
66	Ryan Jensen	G/C	6-4	319	5/27/91	4	Colorado State-Pueblo		12	12	0	0
68	Matt Skura	G/C	6-3	313	2/17/93	1	Duke	FA '16	8	8	0	2
69 70	Willie Henry Andrew Donnal	DT G/T	6-3 6-6	308 310	3/20/94 3/3/92	2 3	Michigan Iowa	D4d '16 WAV (LAR) '17	10 2	2 0	0 1	2 8
70	Jermaine Eluemunor	G/T	6-4	338	12/13/94	R	Texas A&M	D5 '17	2	2	0	8 4
74	James Hurst	G/T	6-5	317	12/17/91	4	North Carolina	FA '14	12	12	Õ	Ō
76	Maurquice Shakir	G	6-4	313	10/14/93	R	Middle Tennessee State		0	0	0	4
77	Austin Howard	T	6-7	330	3/22/87	8	Northern Iowa	FA '17	12	12	0	0
79 82	Ronnie Stanley Benjamin Watson	T TE	6-6 6-3	320 251	3/18/94 12/18/80	2 14	Notre Dame Georgia	D1 '16 UFA (NO) '16	11 12	11 10	0 0	1 0
86	Nick Boyle	TE	6-4	270	2/17/93	3	Delaware	D5a '15	11	9	0	1
87	Maxx Williams	TE	6-4	257	4/12/94	3	Minnesota	D2 '15	7	5	0	5
88	Vince Mayle	TE/WR	6-2	247	6/12/91	2	Washington State	WAV (DAL) '16		0	0	0
90	Za'Darius Smith	OLB	6-4	275	9/8/92	3 2	Kentucky	D4a '15	11	3 1	0 0	1 9
92 93	Bronson Kaufusi Chris Wormley	DE DE	6-6 6-5	285 300	7/6/91 10/25/93	Z R	BYU Michigan	D3 '16 D3a '17	3 5	2	0	9 7
94	Carl Davis	DT	6-5	321	3/2/92	3	lowa	D3 '15	11	6	Ő	, 1
97	Michael Pierce	DT	6-0	340	11/6/92	2	Samford	FA '16	12	10	0	0
98	Brandon Williams	DT	6-1	340	2/21/89	5	Missouri Southern St.		8	8	0	4
99	Matthew Judon	OLB	6-3	263	8/15/92	2	Grand Valley State	D5 '16	12	9	0	0
	ice Squad											
7	Josh Woodrum	QB	6-3	231	11/7/92 5/20/05	1	Liberty	FA '17	0	0 0	0	0 0
16 31	Quincy Adeboyejo Robertson Daniel	WR CB	6-3 6-1	197 205	5/26/95 10/1/91	R 1	Mississippi BYU	FA '17 FA '16	0 0	0	0 0	0
44	Ricky Ortiz	FB	6-0	233	4/15/94	Ŕ	Oregon State	FA '17	Ő	ŏ	0	Ő
45	John Crockett	RB	6-0	215	2/16/92	2	North Dakota State	FA '17	0	0	0	0
59	Darnell Sankey	ILB	6-2	250	10/11/94	1	Sacramento State	FA '17	0	0	0	0
62	Steven Moore	T	6-6	303	9/28/93	R	California	FA '17	0	0	0	0
78 85	Dieugot Joseph Kenny Bell	T WR	6-6 6-1	300 188	3/21/94 2/25/92	R 2	Florida International Nebraska	FA '17 FA '16	0 0	0 0	0 0	1 0
95	Kapron Lewis-Moore	DT	6-4	315	1/24/90	4	Notre Dame	FA '17	0	0	0	0
Iniur	•											
6	e <b>d Reserve</b> Tim White	WR	5-10	181	7/15/94	R	Arizona State	FA '17	0	0	0	0
22	Jimmy Smith	CB	6-2	210	7/26/88	7	Colorado	D1 '11	12	12	0	Ō
25	Tavon Young	CB	5-9	177	3/14/94	2	Temple	D4a '16	0	0	0	0
30	Kenneth Dixon	RB	5-10 5-10	223	1/21/94	2	Louisiana Tech	D4e '16	0	0	0	0
35 50	Brandon Boykin Albert McClellan	CB LB	5-10 6-2	173 250	7/13/90 6/4/86	6 7	Georgia Marshall	UFA (CHI) '17 FA '10	0 0	0 0	0 0	0 0
53	Bam Bradley	ILB	5-11	230	6/26/94	R	Pittsburgh	FA '17	2	0	0	0
60	Brandon Kublanow	C	6-2	300	4/5/95	R	Georgia	FA '17	0	0	0	0
65	Nico Siragusa	G	6-4	320	5/10/94	R	San Diego State	D4 '17	0	0	0	0
67 72	Stephane Nembot	T C/T	6-6	320	12/7/91	2	Colorado	FA '16	0	0	0	0
72 73	Alex Lewis Marshal Yanda	G/T G/T	6-6 6-3	315 305	4/21/92 9/15/84	2 11	Nebraska Iowa	D4c '16 D3b '07	0 2	0 2	0 0	0 0
80	Crockett Gillmore	TE	6-6	266	11/16/91	4	Colorado State	D3b '14	0	0	0	0
96	Brent Urban	DE	6-7	300	5/5/91	4	Virginia	D4a '14	3	3	Ő	0

<u>QU</u>	ARTERBACKS (2)
5	Flacco, Joe
15	Mallett, Ryan
\ <b>\</b> /\I	DE RECEIVERS (5)
10	Moore, Chris.
11	Perriman, Breshad.
12	
	Campanaro, Michael WR/RS
17	Wallace, Mike WR
18	Maclin, Jeremy WR
RUI	NNING BACKS (4)
28	West, Terrance
34	Collins, Alex
37	Allen, Javorius
39	Woodhead, Danny
55	
<u>TIG</u>	HT ENDS (4)
82	Watson, Benjamin TE
86	Boyle, Nick TE
87	Williams, Maxx TE
88	Mayle, Vince
OFF	ENSIVE LINE (9)
61	Bowanko, Luke C/G
66	Jensen, Ryan G/C
68	Skura, Matt
70	Donnal, Andrew G/T
71	Eluemunor, Jermaine
74	Hurst, James
76	Shakir, Maurquice
77	Howard, Austin
	Stanley, Ronnie
79	
SEC	ONDARY (10)
21	Webb, Lardarius DB/RS
23	Jefferson, Tony
24	Carr, Brandon CB
26	Canady, Maurice CB
29	Humphrey, Marlon.
32	Weddle, Eric
36	Clark, Chuck
38	Jean-Baptiste, Stanley.
58 41	
. –	Levine Sr., Anthony DB/LB
43	Hill, Jaylen CB
<u>SPE</u>	CIALISTS (3)
4	Koch, Sam
9	Tucker, Justin
46	Cox, Morgan LS

#### LINEBACKERS (9)

	Onwuasor, Patric								.ILB
51	Correa, Kamalei								. LB
54	Bowser, Tyus								OLB
55	Suggs, Terrell								OLB
56	Williams, Tim .								OLB
57	Mosley, C.J								.ILB
58	Johnson, Steven	•				•	•		.ILB
90	Smith, Za'Darius								OLB
99	Judon, Matthew								OLB

#### DEFENSIVE LINE (7)

Ricard, Patrick DL/FE	3
Henry, Willie DI	Γ
Kaufusi, Bronson DE	Ξ
Wormley, Chris DE	Ξ
Davis, Carl	Γ
Pierce, Michael D1	Γ
Williams, Brandon DI	Γ
	Ricard, Patrick       DL/FE         Henry, Willie       DI         Kaufusi, Bronson       DI         Wormley, Chris       DI         Davis, Carl       DI         Pierce, Michael       DI         Williams, Brandon       DI

#### PRACTICE SQUAD (10)

7	Woodrum, Josh QB	
16	Adeboyejo, Quincy WR	
31	Robertson Daniel CB	
44	Ortiz, Ricky	
45	Crockett, John	
59	Sankey, Darnell	
62	Moore, Steven	
78	Joseph, Dieugot	
	Bell, Kenny WR	
95	Lewis-Moore, Kapron DT	

## RESERVE / INJURED (14)

6	White, Tim WR	
22	Smith, Jimmy CB	5
25	Young, Tavon CB	
30	Dixon, Kenneth	
35	Boykin, Brandon CB	
50	McClellan, Albert LB	
53	Bradley, Bam	
60	Kublanow, Brandon	
65	Siragusa, Nico G	
67	Nembot, Stephane	
72	Lewis, Alex G/T	
73	Yanda, Marshal G/T	•
80	Gillmore, Crockett TE	
96	Urban, Brent DE	

# 2017 COACHING STAFF

John Harbaugh Jerry Rosburg Special Teams C	
Marty Mornhinweg Offensive	
	-
Dean Pees	Defensive Coordinator
Richard Angulo	Assistant Offensive Line
Juney Barnett	. Strength & Conditioning Coach
Andy Bischoff	Offensive Assistant
Randy Brown	Specialists Coach
Joe Cullen	Defensive Line Coach
Joe D'Alessandris	Offensive Line Coach
Bobby Engram	Wide Receivers Coach

Thomas Hammock	Running Backs Coach
Chris Hewitt	Secondary Coach
Chris Horton	Assistant Special Teams Coach
Mike Macdonald	Defensive Backs Coach
Don Martindale	Linebackers Coach
Greg Roman Senior Offensive	e Assistant / Tight Ends Coach
Steve Saunders	Director of Performance
Craig Ver SteegOffer	sive Assistant / Quarterbacks
Matt Weiss	Offensive Assistant
Drew Wilkins A	ssistant Defensive Line Coach

				Updated by Raven	s PR staff o	n Dec. 5		
OFFEN	ISE							
WR	10	Chris Moore	12	Michael Campanaro				
WR	17	Mike Wallace	11	Breshad Perriman				
WR	18	Jeremy Maclin						
LT	79	Ronnie Stanley	74	James Hurst				
LG	74	James Hurst	61	Luke Bowanko	70	Andrew Donnal		
С	66	Ryan Jensen	61	Luke Bowanko				
RG	68	Matt Skura	61	Luke Bowanko	71	Jermaine Eluemunor*		
RT	77	Austin Howard	74	James Hurst	76	Maurquice Shakir		
TE	82	Benjamin Watson	86	Nick Boyle	87	Maxx Williams	88	Vince Mayle
QB	5	Joe Flacco	15	Ryan Mallett				
RB	34	Alex Collins	39	Danny Woodhead	37	Javorius Allen	28	Terrance West
							42	Patrick Ricard (FB)
DEFEN DT	98	Brandon Williams	69	Willie Henry				
NT	97	Michael Pierce	93	Chris Wormley	42	Patrick Ricard		
DE	94	Carl Davis	92	Bronson Kaufusi				
RUSH	55	Terrell Suggs	90	Za'Darius Smith	<u>56</u>	Tim Williams		
MLB	57	C.J. Mosley	58	Steven Johnson				
WLB	48	Patrick Onwuasor	51	Kamalei Correa				
SLB	99	Matthew Judon	54	Tyus Bowser				
LCB	24	Brandon Carr	43	Jaylen Hill				
SS	23	Tony Jefferson	41	Anthony Levine Sr.				
FS	32	Eric Weddle	21	Lardarius Webb	36	Chuck Clark		
RCB	26	Maurice Canady - or -	<u>29</u>	Marlon Humphrey	38	Stanley Jean-Baptiste		
SPECI	AL TE	AMS						
Р	4	Sam Koch						
v	0	Justin Tuckor						

DTUCULDT

Р	4	Sam Koch				
к	9	Justin Tucker				
н	4	Sam Koch				
LS	46	Morgan Cox				
KOR	10	Chris Moore	34	Alex Collins	12	Michael Campanaro
PR	12	Michael Campanaro	21	Lardarius Webb		

Missed Previous Game w/ Injury\*

**Rookies Underlined** 

#### PRONUNCIATION GUIDE

PLAYERS: Quincy Adeboyejo (add-ah-BOY-joe); Javorius Allen (juh-VAR-us); Luke Bowanko (boh-WAIN-koh); Michael Campanaro (camp-ah-NAIR-oh); Maurice Canady (CAN-uh-dee); Kamalei Correa (KAH-mah-lay, corr-A-uh); Jermaine Eluemunor (EE-lew-mun-or); Dieugot Joseph (jeh-GO); Matthew Judon (JOO-don); Bronson Kaufusi (cow-FOO-see); Sam Koch (Cook); Anthony Levine Sr. (luh-VEEN); Vince Mayle (MAY-lee); Stephane Nembot (steff-ON, NAME-bot); Patrick Onwuasor (o-WAH-so); Za'Darius Smith (zuh-DARE-ee-us); Lardarius Webb (lahr-DARE-ee-us); Marshal Yanda (YAWN-da); Tavon Young (TAY-von); COACHES: Richard Angulo (an-GOO-low); Andy Bischoff (BISH-off); Joe D'Alessandris (dell-ah-SAN-dress); Marty Mornhinweg (MORNING-wig); Craig Ver Steeg (ver-STEGG)

# 3-01-

# HOW THE RAVENS ARE BUILT

# BY YEAR SIGNED

BY DRAFT ROUND
DY UKAFI KUUNU

	BY YEAR SIGNED	
YEAR 2003	PLAYER OLB Terrell Suggs	ACQ. D1a
2005	P Sam Koch	D1a D6a
2007		D0a D3b
	G/T Marshal Yanda [Injured Reserve] QB Joe Flacco	
2008		D1
2009	DB Lardarius Webb	D3
2010	LS Morgan Cox LB Albert McClellan [Injured Reserve]	RFA <i>RFA</i>
2011	CB Jimmy Smith [Injured Reserve]	D1
2012	DB/LB Anthony Levine Sr. K Justin Tucker	FA RFA
2013	G/C Ryan Jensen DT Brandon Williams	D6b D3
2014	WR/RS Michael Campanaro	D7
	TE Crockett Gillmore [Injured Reserve]	D3b
	OL James Hurst	RFA
	LB C.J. Mosley	D1 D4a
	DE Brent Urban [Injured Reserve]	
2015	RB Javorius Allen TE Nick Boyle	D4b D5a
	DT Carl Davis	DSa D3
	QB Ryan Mallett	FA
	WR Breshad Perriman	D1
	OLB Za'Darius Smith RB Terrance West	D4a FA
	TE Maxx Williams	D2
2016	CB Maurice Canady	D6b
	OLB Kamalei Correa	D2
	RB Kenneth Dixon [Injured Reserve]	D4e
	DT Willie Henry OLB Matthew Judon	D4d D5
	DE Bronson Kaufusi	D3
	G/T Alex Lewis [Injured Reserve]	D4c
	TE Vince Mayle	WAV (Dal.)
	WR Chris Moore T Stephane Nembot [Injured Reserve]	D4b <i>RFA</i>
	ILB Patrick Onwuasor	RFA
	DT Michael Pierce	RFA
	G/C Matt Skura	FA
	T Ronnie Stanley WR Mike Wallace	D1 FA
	TE Benjamin Watson	UFA (NO)
	S Eric Weddle	UFA (SD)
	CB Tavon Young [Injured Reserve]	D4a
2017	C Luke Bowanko	TR (Jax.)
	OLB Tyus Bowser CB Brandon Boykin [Injured Reserve]	D2 UFA (Chi.)
	LB Bam Bradley [Injured Reserve]	RFA
	CB Brandon Carr	UFA (Dal.)
	S Chuck Clark	D6
	RB Alex Collins G/T Andrew Donnal	FA WAV (LAR)
	G/T Andrew Donnal G Jermaine Eluemunor	WAV (LAR) D5
	CB Jaylen Hill	RFA
	T Austin Howard	FA
	CB Marlon Humphrey	D1 FA
	CB Stanley Jean-Baptiste S Tony Jefferson	UFA (Ari.)
	ILB Steven Johnson	FA
	G/C Brandon Kublanow [Injured Reserve]	RFA
	WR Jeremy Maclin	FA
	FB/DL Patrick Ricard G Maurquice Shakir	RFA RFA
	G Nice Siragusa [Injured Reserve]	D4
	WR Tim White [Injured Reserve]	RFA
	OLB Tim Williams	D3b
	RB Danny Woodhead	UFA (SD)

BY DRAFT	ROUND	
<b>1st ROUND (8)</b> OLB Terrell Suggs TE Benjamin Watson QB Joe Flacco WR Jeremy Maclin <i>CB Jimmy Smith [Injured Reserve]</i>	TEAM Baltimore New England Baltimore Philadelphia Baltimore	YEAR 2003 (10th) 2004 (32nd) 2008 (18th) 2009 (19th) 2011 (27th)
LB C.J. Mosley WR Breshad Perriman T Ronnie Stanley CB Marlon Humphrey 2nd ROUND (5)	Baltimore Baltimore Baltimore Baltimore	2014 (17th) 2015 (26th) 2016 (6th) 2017 (16th)
S Eric Weddle CB Stanley Jean-Baptiste TE Maxx Williams OLB Kamalei Correa OLB Tyus Bowser	San Diego New Orleans Baltimore Baltimore Baltimore	2007 2014 2015 2016 2017
<b>3rd ROUND (9)</b> <i>G/T Marshal Yanda [Injured Reserve]</i> WR Mike Wallace CB/RS Lardarius Webb QB Ryan Mallett DT Brandon Williams <i>TE Crockett Gillmore [Injured Reserve]</i> RB Terrance West DT Carl Davis DE Bronson Kaufusi DE Chris Wormley OLB Tim Williams	Baltimore Pittsburgh Baltimore New England Baltimore Baltimore Baltimore Baltimore Baltimore Baltimore Baltimore Baltimore	2007 2009 2011 2013 2014 2014 2014 2015 2016 2017 2017
<b>4th ROUND (6)</b> <i>CB Brandon Boykin [Injured Reserve]</i> <i>DE Brent Urban [Injured Reserve]</i> RB Javorius Allen G/T Andrew Donnal TE Vince Mayle OLB Za' Darius Smith DT Willie Henry <i>RB Kenneth Dixon [Injured Reserve]</i> <i>G/T Alex Lewis [Injured Reserve]</i> WR Chris Moore <i>CB Tavon Young [Injured Reserve]</i> <i>G Nico Siragusa [Injured Reserve]</i>	Philadelphia Baltimore Baltimore St. Louis Cleveland Baltimore Baltimore Baltimore Baltimore Baltimore Baltimore Baltimore Baltimore	2012 2014 2015 2015 2015 2015 2016 2016 2016 2016 2016 2016 2017
<b>5th ROUND (5)</b> CB Brandon Carr TE Nick Boyle RB Alex Collins OLB Matthew Judon G Jermaine Eluemunor	Kansas City Baltimore Seattle Baltimore Baltimore	2008 2015 2016 2016 2017
6th ROUND (5) P Sam Koch OL Ryan Jensen C Luke Bowanko CB Maurice Canady S Chuck Clark	Baltimore Baltimore Jacksonville Baltimore Baltimore	2006 2013 2014 2016 2017
7th ROUND (1) WR/RS Michael Campanaro	Baltimore	2014
UNDRAFTED (14) RB Danny Woodhead LS Morgan Cox DB Anthony Levine Sr. T Austin Howard <i>LB Albert McClellan [Injured Reserve]</i> ILB Steven Johnson K Justin Tucker S Tony Jefferson OL James Hurst T Stephane Nembot [Injured Reserve] ILB Patrick Onwuasor DT Michael Pierce G/C Matt Skura LB Bam Bradley [Injured Reserve]	NY Jets Baltimore Green Bay Philadelphia Baltimore Denver Baltimore Baltimore Baltimore Baltimore Baltimore Baltimore	2009 2010 2010 2010 2012 2012 2012 2013 2014 2016 2016 2016 2016 2016 2016
CB Jaylen Hill G/C Brandon Kublanow [Injured Reserve] FB/DL Patrick Ricard G Maurquice Shakir WR Tim White [Injured Reserve]	Baltimore Baltimore Baltimore Baltimore Baltimore	2017 2017 2017 2017 2017 2017

# 2017 TRANSACTIONS

- Jan. 2: Signed WR Kenny Bell, G Jarell Broxton, RB Stephen Houston, G Jarrod Pughsley, C Matt Skura and QB Dustin Vaughan to reserve future contracts.
- Jan. 4: Signed CB Robertson Daniel to a reserve future contract.
- Jan. 31: Signed DB Otha Foster and LB Boseko Lokombo to reserve future contracts.
- March 7: Terminated the contracts of vested veterans S Kendrick Lewis and CB Shareece Wright.
- March 8: Terminated the contract of vested veteran OLB Elvis Dumervil.
- March 10: Terminated the contract of vested veteran DB Lardarius Webb; Signed UFAs S Tony Jefferson and RB Danny Woodhead.
- Marh 13: Re-signed unrestricted free agents DB/LB Anthony Levine Sr. and NT Brandon Williams.
- March 15: Re-signed unrestricted free agent QB Ryan Mallett; Traded C Jeremy Zuttah and a 2017 sixth-round pick (198th overall) to San Francisco in exchange for a for a 2017 sixth-round choice (186th overall).
- March 20: Signed unrestricted free agent CB Brandon Carr.
- April 4: Traded DT Timmy Jernigan and the 99th-overall selection (a thirdround compensatory choice) in the 2017 NFL Draft to the Philadelphia Eagles in exchange for the 74th pick in the 2017 draft.
- April 6: Re-signed restricted free agent WR/RS Michael Campanaro.
- April 11: Re-signed free agent DB Lardarius Webb.
- April 19: Re-signed restricted free agents T James Hurst and G/C Ryan Jensen; Re-signed exclusive rights free agent WR Chris Matthews.
- April 25: Re-signed exclusive rights free agent OLB Brennen Beyer.
- April 26: Re-signed exclusive rights free agents WR/RS Keenan Reynolds and G De'Ondre Wesley.
- May: 2 Waived LB Cavellis Luckett; Signed 2017 NFL Draft choices OLB Tyus Bowser, S Chuck Clark, G/T Jermaine Eluemunor, CB Marlon Humphrey and G Nico Siragusa; Signed rookie free agents P Kenny Allen, WR Quincy Adeboyejo, WR C.J. Board, ILB Bam Bradley, DE Omarius Bryant, CB Carlos Davis, S Daniel Henry, C Brandon Kublanow, RB Taquan Mizzell, FB Ricky Ortiz, WR Tim Patrick, ILB Donald Payne, DE Patrick Ricard, G Maurquice Shakir, QB Zach Terrell and WR Tim White.
- May 8: Re-signed restricted free agent RB Terrance West and exclusive rights free agent CB Sheldon Price; Waived DE Omarius Bryant, RB Stephen Houston and QB Zach Terrell.
- May 9: Re-signed exclusive rights free agent LB Patrick Onwuasor.
- May 12: Re-signed exclusive rights free agent LB Lamar Louis.
- May 15: Signed undrafted rookie free agents LB Randy Allen, WR Aaron Bailey, CB Jaylen Hill and T Roubbens Joseph.
- May 18: Signed 2017 NFL Draft choices OLB Tim Williams and DE Chris Wormley.
- June 5: Terminated the contract of vested veteran (failed physical) CB Kyle Arrington; Signed free agent CB Brandon Boykin and Al-Hajj Shabazz.
- June 6: Waived (injured) CB Carlos Davis, who reverted to Injured Reserve; Signed free agent TE Ryan Malleck.
- June 7: Terminated the contract of vested veteran TE Dennis Pitta (injury waiver); Signed free agent TE Barrett Burns.
- June 8: Waived (injury settlement) CB Carlos Davis.
- June 13: Waived TE Barrett Burns; Signed free agent WR Jeremy Maclin
- July 19: Placed WR Aaron Bailey and DE Patrick Ricard on Active/Physically Unable to Perform; Waived (injured) DB Daniel Henry, who reverted to Injured Reserve.
- July 21: Placed WR/RS Michael Campanaro and CB Tavon Young on Active/ Physically Unable to Perform; Waived (injured) WR Aaron Bailey, who reverted to Injured Reserve; Signed free agents CB Reggie Porter and WR Griff Whalen.
- July 24: Waived (injury settlement) DB Daniel Henry.
- July 26: Signed free agent RB Bobby Rainey; Activated DE Patrick Ricard from Active/Physically Unable to Perform.
- July 28: Placed G/C John Urschel on the Exempt/Left Squad list; Signed free agent QB David Olson; Waived (injury settlement) WR Aaron Bailey.
- July 30: Waived WR Tim Patrick and signed free agent TE Larry Donnell.
- July 31: Waived QB David Olson and signed free agent QB Josh Woodrum; Activated WR/RS Michael Campanaro from Active PUP.
- Aug. 4: Waived (injured) C Brandon Kublanow and signed rookie free agent C Derrick Nelson; Waived (injured) TE Crockett Gillmore and signed free agent T Austin Howard; Gillmore and Kublanow both reverted to Injured Reserve.
- Aug. 7: Waived (injured) CB Al-Hajj Shabazz, who reverted to Injured Reserve but then reached an injury settlement, and signed free agent CB Trevin Wade.
- Aug. 14: Waived QB Dustin Vaughn and signed QB Thaddeus Lewis.
- Aug. 18: Waived (injured) WR Kenny Bell, who later reached an injury settlement, and re-signed G/C Jeremy Zuttah.
- Aug. 20: Waived LB Lamar Louis.
- Aug. 28: Signed LS Taybor Pepper.
- Sept. 1: Waived the following players: P/K Kenny Allen, LB Randy Allen, WR C.J. Board, G Jarrell Broxton, DB Otha Foster, T Roubbens Joseph, C Derrick Nelson, LS Taybor Pepper, G Jarrod Pughsley, WR/RS Keenan Reynolds, FB/ RB Lorenzo Taliaferro and G/T De'Ondre Wesley; Terminated the contracts of

vested veterans: TE Larry Donnell, QB Thaddeus Lewis, RB Bobby Rainey CB Trevin Wade, WR Griff Whalen and G/C Jeremy Zuttah; Placed RB Kenneth Dixon, G/T Alex Lewis, LB Albert McClellan, G Nico Siragusa, WR Tim White and CB Tavon Young on Injured Reserve; Traded a 2018 conditional seventh-round pick to Arizona in exchange for G/C Tony Bergstrom.

- Sept. 2: Waived the following players: WR Quincy Adeboyejo, LB Boseko Lokombo, TE Ryan Malleck, WR Chris Matthews, RB Taquan Mizzell, FB Ricky Ortiz, ILB Donald Payne, CB Reggie Porter, G Maurquice Shakir, G/C Matt Skura and QB Josh Woodrum; Waived (injured) OLB Brennen Beyer, CB Robertson Daniel and T Stephane Nembot (who all revertd to Injured Reserve); Placed CB Brandon Boykin on Injured Reserve; Traded an undisclosed draft pick to Jacksonville in exchange for C Luke Bowanko.
- Sept. 3: Signed the following players to the practice sqaud: WR Quincy Adeboyejo, LB Boseko Lokombo, TE Ryan Malleck, FB Ricky Ortiz, CB Reggie Porter and G Maurquice Shakir.
- Sept. 4: Placed CB Maurice Canady on Injured Reserve; Re-signed WR Chris Matthews.
- Sept. 5: Signed RB Alex Collins, CB Tony McRae and G/C Matt Skura to the practice squad.
- Sept. 6: Reached an injury settlement with OLB Brennen Beyer.
- Sept. 7 Reached an injury settlement with CB Robertson Daniel.
- Sept. 12: Waived TE Ryan Malleck from the practice squad and re-signed QB Josh Woodrum to the practice squad.
- Sept. 14: Placed RB Danny Woodhead on Injured Reserve and signed RB Jeremy Langford from the practice squad to the active roster.
- Sept. 17: Placed CB Sheldon Price on Injured Reserve and waived RB Jeremy Langford; Signed Alex Collins and CB Tony McRae from the practice sqaud to the 53-man roster.
- Sept. 18: Signed S Ronald Martin to the practice squad.
- Sept. 19: Placed LB Bam Bradley and G Marshal Yanda on Injured Reserve; Signed G/C Matt Skura from the practice sqaud and T Dieugot Joseph off Chicago's practice squad to the 53-man roster; Re-signed RB Jeremy Langford to the practice squad; Signed LB Nicholas Grigsby and G Arie Kouandjio to the practice squad.
- Sept. 20: Signed CB Josh Thornton to the practice squad after CB Reggie Porter was signed to Cleveland's active roster.
- Sept. 21: Placed RB Jeremy Langford on Practice Squad Injured Reserve and signed RB John Crockett to the practice squad.
- Sept. 26: Waived OLB Boseko Lokombo from the practice squad.
- Sept. 27: Reached an injury settlement with RB Jeremy Langford; Re-signed TE Ryan Malleck to the practice squad; Placed DE Brent Urban on Injured Reserve and signed LB Jonathan Freeny to the 53-man roster.
- Oct. 3: Placed FB Ricky Ortiz on practice squad Injured Reserve and waived CB Josh Thornton from the practice squad; Signed TE Gabe Holmes and CB Stanley Jean-Baptiste to the practice squad. (The team later reached an injury settlement with Ortiz.)
- Oct. 10: Terminated the practice squad contracts of TE Ryan Malleck and CB Ronald Martin; Waived T Dieugot Joseph; Signed DT Kapron Lewis-Moore and C Derrick Nelson to the practice squad and re-signed RB Bobby Rainey to the active roster.
- Oct. 12: Terminated the practice squad contract of C Derrick Nelson and resigned T Dieugot Joseph to the practice squad.
- Oct. 17: Terminated the contract of LB Jonathan Freeny and signed free agent LB Steven Johnson.
- Oct. 19: Terminated the contract of vested veteran G Tony Bergstrom and resigned WR Griff Whalen; Terminated CB Sheldon Price from Injured Reserve.
- Oct. 21: Waived CB Tony McRae and re-signed G Tony Bergstrom to the active roster.
- Oct. 23: Terminated the contract of vested veteran G Tony Bergstrom and signed TE Gavin Escobar to the active roster.
- Oct. 24: Waived TE Gabe Holmes from the practice squad and re-signed WR Kenny Bell to the practice squad.
- Oct. 31: Terminated the contract of vested veteran WR Griff Whalen; Signed G Maurquice Shakir from the practice squad to the active roster; Signed G Jason King and T Steven Moore to the practice squad following the Shakir move and T Arie Kouandijo being signed to Washington's active roster on Oct. 28.
- Nov. 3: Waived (injured) WR Chris Matthews, who reverted to Injured Reserve but then reached an injury settlement, and activated CB Maurice Canady from Injured Reserve-Designated for Return.
- Nov. 13: Waived veteran RB Bobby Rainey after being awarded G/T Andrew Donnal off waivers from the LA Rams.
- Nov. 14: Waived G Jason King from the practice squad and re-signed FB Ricky Ortiz to the practice squad.
- Nov. 18: Waived TE Gavin Escobar and activated RB Danny Woodhead from Injured Reserve - Designated for Return.
- Nov. 29: Signed ILB Darnell Sankey to the practice squad after ILB Nicholas Grigsby was signed to New England's active roster.
- Dec. 5: Placed CB Jimmy Smith on Injured Reserve; Activated CB Stanley Jean-Baptiste from the practice squad to the 53-man roster and re-signed CB Robertson Daniel to the practice squad.

#### (Bold denotes first time player has joined the Ravens.)

# **PARTICIPATION CHART**

		c.				i	÷	.e			'n			÷	ų	Cin.	RE	GULAR	SEASC	)N
_	9/10 at Cin.	9/17 vs. Cle.	9/24 at Jax.*	10/1 vs. Pit.	10/8 at Oak.	10/15 vs. Chi	10/22 at Min.	10/26 vs. Mia.	11/5 at Ten.	11/19 at GB	11/27 vs. Hou.	12/3 vs. Det.	12/10 at Pit.	12/17 at Cle.	12/23 vs. Ind.	12/31 vs. Ci	GAMES PLAYED	GAMES STARTED	PLAY	
Player Adeboyejo, Quincy	PS	PS	PS	PS	PS	PS	PS	PS	PS	PS	PS	PS	2	2	4	- <u>2</u>	0	0	0	
Allen, Javorius Bell, Kenny	X NOR	X NOR	X NOR	X NOR	X NOR	X NOR	X NOR	X PS	X PS	X PS	X PS	X PS					12 0	0	0	0
Bergstrom, Tony	Х	Х	INA	INA	INA	Х	Х	NOR	NOR	NOR	NOR	NOR					4	0	0	3
Bowanko, Luke Bowser, Tyus	X X	X	X	X	X	X X	X X	X X	X	LG X	X	X X					12 12	1	0	0
Boykin, Brandon	IR	IR	IR	IR	IR	IR	IR	IR	IR	IR	IR	IR					0	0	0	0
Boyle, Nick	TE	Х	TE	TE	TE	TE	TE	TE	INA	TE	Х	TE					11	9	0	1
Bradley, Bam Campanaro, Michael	X X	X	IR X	IR X	IR X	IR X	IR X	IR INA	IR INA	IR X	IR INA	IR X					2	0	0	0
Canady, Maurice	IR	IR	IR	IR	IR	IR	IR	IR	Х	CB	Х	Х					4	1	0	0
Carr, Brandon Clark, Chuck	LCB X	LCB X	LCB X	LCB X	LCB X	LCB X	LCB X	LCB X	LCB INA	LCB X	LCB X	LCB X					12 11	12 0	0	0
Collins, Alex	PS	X	x	RB	X	RB	RB	RB	RB	RB	RB	RB					11	8	0	0
Correa, Kamalei	WLB	WLB	Х	WLB	Х	Х	Х	Х	Х	Х	Х	Х					12	3	0	0
Cox, Morgan Crockett, John	X NOR	X NOR	X PS	X PS	X PS	X PS	X PS	X PS	X PS	X PS	X PS	X PS					12 0	0	0	0
Davis, Carl	Х	Х	Х	DT	DT	INA	Х	DE	DE	Х	DE	DE					11	6	0	1
Dixon, Kenneth Donnal, Andrew	IR NOR	IR NOR	IR NOR	IR NOR	IR NOR	IR NOR	IR NOR	IR NOR	IR NOR	IR DNP	IR X	IR X					0	0	0	0
Escobar, Gavin	NOR	NOR	NOR	NOR	NOR	NOR	NOR	X	X	NOR	NOR	NOR					2	0	0	0
Eluemunor, Jermaine	INA	INA	X	X	X	RG	RG	X	X	X	INA	INA					8	2	0	4
Flacco, Joe Freeny, Jonathan	QB NOR	QB NOR	QB NOR	QB X	QB X	QB X	QB NOR	QB NOR	QB NOR	QB NOR	QB NOR	QB NOR					12 3	12 0	0	0
Gillmore, Crockett	IR	IR	IR	IR	IR	IR	IR	IR	IR	IR	IR	IR					0	0	0	0
Grigsby, Nicholas Henry, Willie	NOR INA	NOR INA	PS X	PS X	PS X	PS DT	PS X	PS X	PS X	PS DT	PS X	NOR X					0 10	0	0	0
Henry, Wille Hill, Jaylen	INA	INA	INA	INA	INA	INA	X	X	X	INA	NA INA	NA INA					10	2	0	2
Holmes, Gabe	NOR	NOR	NOR	NOR	PS	PS	PS	NOR	NOR	NOR	NOR	NOR					0	0	0	0
Howard, Austin Humphrey, Marlon	RT X	RT X	RT X	RT X	RT DB	RT X	RT X	RT X	RT X	RT X	RT X	RT X					12 12	12 1	0	0
Hurst, James	LG	LG	LG	LG	LG	LG	LG	LG	LG	LT	LG	LG					12	12	0	0
Jean-Baptiste, Stanley Jefferson, Tony	NOR	NOR	NOR	NOR	PS	PS SS	PS	PS	PS SS	PS	PS SS	PS SS					0 12	0 12	0	0
Jensen, Ryan	SS C	SS C	SS C	SS C	SS C	55 C	SS C	SS C	55 C	SS C	55 C	55 C					12	12	0	0
Johnson, Steven	NOR	NOR	NOR	NOR	NOR	NOR	Х	Х	Х	Х	Х	Х					6	0	0	0
Joseph, Dieugot Judon, Matthew	NOR SLB	NOR SLB	INA X	INA SLB	INA X	PS SLB	PS SLB	PS SLB	PS SLB	PS X	PS SLB	PS SLB					0 12	0	0	3
Kaufusi, Bronson	INA	INA	INA	DE	INA	Х	Х	INA	INA	INA	INA	INA					3	1	0	9
King, Jason	NOR	NOR	NOR	NOR	NOR	NOR	NOR	NOR	PS	NOR	NOR	NOR					0	0	0	0
Koch, Sam Kouandjio, Arie	X NOR	X NOR	X PS	X PS	X PS	X PS	X PS	X PS	X NOR	X NOR	X NOR	X NOR					12 0	0	0	0
Kublanow, Brandon	IR	IR	IR	IR	IR	IR	IR	IR	IR	IR	IR	IR					0	0	0	0
Langford, Jeremy Levine Sr., Anthony	PS X	NOR X	IR X	NOR X	NOR X	NOR X	NOR X	NOR X	NOR X	NOR X	NOR X	NOR X					0 12	0	0	0
Lewis, Alex	IR	IR	IR	IR	IR	IR	IR	IR	IR	IR	IR	IR					0	0	0	0
Lewis-Moore, Kapron Lokombo, Boseko	NOR PS	NOR PS	NOR PS	NOR NOR	NOR NOR	PS NOR	PS NOR	PS NOR	PS NOR	PS NOR	PS NOR	PS NOR					0	0	0	0
Maclin, Jeremy	WR	WR	WR	WR	WR	INA	INA	WR	WR	WR	WR	WR					10	10	0	2
Malleck, Ryan	PS	NOR	NOR	PS	PS	NOR	NOR	NOR	NOR	NOR	NOR	NOR					0	0	0	0
Mallett, Ryan Martin, Ronald	DNP NOR	DNP NOR	X PS	DNP PS	DNP PS	DNP NOR	DNP NOR	X NOR	DNP NOR	DNP NOR	DNP NOR	DNP NOR					2	0	10 0	0
Matthews, Chris	Х	Х	X	Х	X	X	INA	INA	IR	IR	IR	IR					6	0	0	2
Mayle, Vince McClellan, Albert	X IR	X	X	X IR	X	X IR	X IR	X IR	X IR	X	X	X					12 0	0	0	0
McRae, Tony	PS	IR X	IR X	X	IR X	X	NOR	NOR	NOR	IR NOR	IR NOR	IR NOR					5	0	0	0
Moore, Chris	Х	INA	Х	INA	INA	Х	WR	Х	Х	Х	WR	Х					9	2	0	3
Moore, Steven Mosley, C.J.	NOR MLB	NOR MLB	NOR MLB	NOR MLB	NOR MLB	NOR MLB	NOR MLB	NOR MLB	PS MLB	PS MLB	PS MLB	PS MLB					0 12	0 12	0	0
Nembot, Stephane	IR	IR	IR	IR	IR	IR	IR	IR	IR	IR	IR	IR					0	0	0	0
Onwuasor, Patrick Ortiz, Ricky	X PS	X PS	WLB PS	X PS	WLB NOR	WLB NOR	WLB NOR	WLB NOR	WLB NOR	WLB	WLB PS	WLB PS					12 0	9 0	0	0
Perriman, Breshad	X	X	X	X	X	WR	INA	WR	X	PS INA	X	INA					9	2	0	3
Pierce, Michael	NT	Х	DT	NT	NT	NT	NT	NT	NT	Х	NT	NT					12	10	0	0
Porter, Reggie Price, Sheldon	PS INA	PS IR	NOR IR	NOR IR	NOR IR	NOR IR	NOR NOR	NOR NOR	NOR NOR	NOR NOR	NOR NOR	NOR NOR					0	0	0	0
Rainey, Bobby	NOR	NOR	NOR	NOR	NOR	X	X	X	X	NOR	NOR	NOR					4	0	0	0
Ricard, Patrick Sankey, Darnell	X	X	X	X	X	X	X	X	X	X	X	X PS					12	0	0	0
Shakir, Maurquice	NOR PS	NOR PS	NOR PS	NOR PS	NOR PS	NOR PS	NOR PS	NOR PS	NOR INA	NOR INA	NOR INA	INA					0	0	0	0
Siragusa, Nico	IR	IR	IR	IR	IR	IR	IR	IR	IR	IR	IR	IR					0	0	0	0
Skura, Matt Smith, Jimmy	PS RCB	PS RCB	RG RCB	RG RCB	RG RCB	INA RCB	INA RCB	RG RCB	RG RCB	RG RCB	RG RCB	RG RCB					8 12	8 12	0	2
Smith, Za'Darius	X	INA	SLB	X	SLB	X	X	X	X	SLB	X	X					11	3	0	1
Stanley, Ronnie	LT	LT	LT	LT	LT	LT	LT	LT	LT	INA	LT	LT					11	11	0	1
Suggs, Terrell Tucker, Justin	RUSH X	RUSH X	RUSH X	RUSH X	RUSH X	RUSH X	RUSH X	RUSH X	RUSH X	RUSH X	RUSH X	RUSH X					12 12	12 0	0	0
Thornton, Josh	NOR	NOR	PS	PS	NOR	NOR	NOR	NOR	NOR	NOR	NOR	NOR					0	0	0	0
Urban, Brent Wallace, Mike	DE X	DE WR	DE WR	IR WR	IR WR	IR WR	IR WR	IR INA	IR WR	IR WR	IR WR	IR WR					3 11	3 10	0	0
Watson, Benjamin	TE	TE	TE	TE	TE	TE	TE	TE	TE	Х	TE	Х					12	10	0	0
Webb, Lardarius	X	DB	DB	X	X	X	X	X	X	X	X	X					12	2	0	0
Weddle, Eric West, Terrance	FS RB	FS RB	FS RB	FS X	FS RB	FS INA	FS INA	FS INA	FS INA	FS INA	FS INA	FS INA					12 5	12 4	0	0
Whalen, Griff	NOR	NOR	NOR	NOR	NOR	NOR	Х	Х	NOR	NOR	NOR	NOR					2	0	0	0
White, Tim Williams, Brandon	IR	IR	IR	IR	IR	IR	IR	IR	IR	IR	IR	IR					0	0	0	0
Williams, Brandon Williams, Maxx	DT TE	DT TE	INA INA	INA INA	INA INA	INA X	DT INA	DT INA	DT TE	DT TE	DT X	DT TE					8	8 5	0	4
Williams, Tim	INA	Х	Х	Х	Х	INA	INA	INA	INA	Х	Х	Х					7	0	0	5
Woodhead, Danny Woodrum, Josh	X NOR	IR PS	IR PS	IR PS	IR PS	IR PS	IR PS	IR PS	IR PS	X PS	X PS	X PS					4	0	0	0
Wormley, Chris	INA	INA	INA	INA	Х	DE	DE	Х	Х	INA	INA	INA					5	2	0	7
Yanda, Marshal	RG	RG	IR	IR	IR	IR	IR	IR	IR	IR	IR	IR					2	2	0	0
Young, Tavon	IR	IR	IR	IR	IR	IR	IR	IR	IR	IR	IR	IR	I				0	0	0	0

Position in Caps = Starter; X = Played/Substituted; IR = Injured Reserve; NOR = Not on Roster; PS = Practice Squad \*Game Played In London

ш
ŝ
ш
H
Θ

3

GAME	WR	5	ГG	ပ	BG	RT	Ë	WR	QB	BB	WR	OTER
Sept. 10 at Cincinnati	Maclin	Stanley	Hurst	Jensen Yanda	Yanda	Howard	Watson n/a	n/a	Flacco	West	Boyle (TE)	M. Williams (TE)
Sept. 17 vs. Cleveland	Maclin	Stanley	Hurst	Jensen Yanda	Yanda	Howard	Watson	Wallace	Flacco	West	n/a	M. Williams (TE)
Sept. 24 at Jacksonville Maclin	Maclin	Stanley	Hurst	Jensen	Skura	Howard	Watson	Wallace	Flacco	West	n/a	Boyle (TE)
Oct. 1 vs. Pittsburgh	Maclin	Stanley	Hurst	Jensen	Skura	Howard	Watson	Wallace	Flacco	Collins	n/a	Boyle (TE)
Oct. 8 at Oakland	Maclin	Stanley	Hurst	Jensen	Skura	Howard	Watson	Wallace	Flacco	West	n/a	Boyle (TE)
Oct. 15 vs. Chicago	Perriman	Stanley	Hurst	Jensen	Eluemunc	<b>Eluemunor</b> Howard	Watson	Wallace	Flacco	Collins	n/a	Boyle (TE)
Oct. 22 at Minnesota	Moore	Stanley	Hurst	Jensen	Eluemuno	Eluemunor Howard	Watson	Wallace	Flacco	Collins	n/a	Boyle (TE)
Oct. 26 vs. Miami	Maclin	Stanley	Hurst	Jensen	Skura	Howard	Watson	Perriman	Flacco	Collins	n/a	Boyle (TE)
Nov. 5 at Tennessee	Maclin	Stanley	Hurst	Jensen	Skura	Howard	Watson	Wallace	Flacco	Collins	n/a	M. Williams (TE)
Nov. 19 at Green Bay	Maclin	Hurst	Bowanko	o Jensen	Skura	Howard	Boyle	Wallace	Flacco	Collins	n/a	M. Williams (TE)
Nov. 27 vs. Houston	Maclin	Stanley	Hurst	Jensen	Skura	Howard	Watson	Wallace	Flacco	Collins	Moore	n/a
Dec. 3 vs. Detroit	Maclin	Stanley	Hurst	Jensen	Skura	Howard	Boyle	Wallace	Flacco	Collins	n/a	M. Williams (TE)
Dec. 10 at Pittsburgh												
Dec. 17 at Cleveland												
Dec. 23 vs. Indianapolis												
Dec. 31 vs. Cincinnati												

# DEFENSE

GAME	DT	DE	NT	SAM	MIKE	WILL	RUSH	RCB	LCB	SS	FS	OTHER
Sept. 10 at. Cincinnati	B. Williams Urban		Pierce		Mosley	Correa	Suggs	J. Smith	Carr	Jefferson	Weddle	
Sept. 17 vs. Cleveland	B. Williams Urban	Urban	n/a	Judon	Mosley	Correa	Suggs	J. Smith	Carr	Jefferson	Weddle	Webb (DB)
Sept. 24 at Jacksonville Pierce	Pierce	Urban n/a			Mosley	Onwuasor	Suggs	J. Smith	Carr	Jefferson	Weddle	Webb (DB)
Oct. 1 vs. Pittsburgh	Davis	Kaufusi Pierce		Judon	Mosley	Correa	Suggs	J. Smith	Carr	Jefferson	Weddle	n/a
Oct. 8 at Oakland	Davis	n/a	Pierce		Mosley	Onwuasor		J. Smith	Carr	Jefferson	Weddle	Humphrey (CB)
Oct. 15 vs. Chicago	Henry	Wormley Pierce		Judon	Mosley	Onwuasor		J. Smith	Carr	Jefferson	Weddle	n/a
Oct. 22 at Minnesota	B. Williams Wormley Pierce	Wormley	Pierce	Judon	Mosley	Onwuasor		J. Smith	Carr	Jefferson	Weddle	n/a
Oct. 26 vs. Miami	B. Williams Davis	Davis	Pierce		Mosley	Onwuasor	Suggs	J. Smith	Carr	Jefferson	Weddle	n/a
Nov. 5 at Tennessee	B. Williams Davis	Davis	Pierce		Mosley	Onwuasor		J. Smith	Carr	Jefferson	Weddle	n/a
Nov. 19 at Green Bay	B. Williams Henry		n/a	Z. Smith	Mosley	Onwuasor		J. Smith	Carr	Jefferson	Weddle	Canady (DB)
Nov. 27 vs. Houston	B. Williams Davis	Davis	Pierce	Judon	Mosley	Onwuasor	Suggs	J. Smith	Carr	Jefferson	Weddle	
Dec. 3 vs. Detroit	B. Williams Davis	Davis	Pierce	Judon	Mosley	Onwuasor	Suggs	J. Smith	Carr	Jefferson	Weddle	
Dec. 10 at Pittsburgh												
Dec. 17 at Cleveland												
Dec. 23 vs. Indianapolis												
Dec. 31 vs. Cincinnati												

Bold denotes first NFL start

# GAME-BY-GAME STARTERS

# 2017 STATISTICS

	-					<u> </u>		
WON 7, LOST	5							
09/10 W 20-		at C	inc	inna	+ i	55,	254	L
09/17 W 24-1		Clev				70,		
09/24 L 7-4					ille	84,		
10/01 L 9-2		Pitt			ттте	71,		
		at 0						
10/08 W 30-1				ana		54,		
10/15 L 24-2			-			70,		
10/22 L 16-2		at M		esot	a	66,		
10/26 W 40-		Miam				70,		
11/05 L 20-2	3	at T	'enn	esse	e	67,		
11/19 W 23-	0	at G	ree	n Ba	У	77,	945	5
11/27 W 23-1	6	Hous	ton			70,	357	7
12/03 W 44-2	0	Detr	oit			70,	500	)
12/10		at P	itt	sbur	gh			
12/17		at C	lev	elan	d			
12/23		Indi						
12/31		Cinc						
10/01		01110		Balt		Op	n.	
TOTAL FIRST				22			р. 11	
	DOMIND			7				
Rushing							66	
Passing				11			22	
Penalty			_	2			23	
3rd Down:		Att	5	4/16		55/1		
3rd Down F				32.		34		
4th Down:		Att		8/1		4/		
4th Down P	ct.			66.	7	33	.3	
POSSESSION A				30:0		30:	00	
TOTAL NET YA	RDS			346	2	37	35	
Avg. Per G	lame			288.	5	311	.3	
Total Plays				77	3	7	68	
Avg. Per P	lay			4.	5	4	.9	
NET YARDS RU				138	6	13	52	
Avg. Per G				115.		112	.7	
Total Rush				34			46	
NET YARDS PA				207		23		
Avg. Per G				173.		198		
Sacked/Yar		a+		3/16		33/2		
Gross Yard		5C	2	223		26		
Att./Compl		~	40	5/26		389/2		
Completion			10	64.		505/2		
Had Interc				1			20	
PUNTS/AVERAG			66	/45.		59/45		
NET PUNTING				/41.		59/40		
PENALTIES/YA			0	9/58		76/5		
FUMBLES/BALL	LOST			15/		17		
TOUCHDOWNS				2			22	
Rushing					9		9	
Passing				1			12	
Returns					7		1	
* SCORE BY P	PERIOD	S		Q2		Q4	от	PTS
TEAM			40	100	29	111	0	280
OPPONENTS	-		36	68		44	-	207
						FG	0	PTS
* SCORING				0 0				104
Tucker	0		0		6/26	26/29		
Tucker Allen	4	2	2	0	6/26	26/29	0	24
Tucker Allen Collins	4 4	2 4	2 0	0 0	6/26	26/29	0 0	24
Tucker Allen Collins Maclin	4 4 3	2 4 0	2 0 3	0 0 0	6/26	26/29	0 0 0	24 18
Tucker Allen Collins	4 4	2 4 0	2 0	0 0	6/26	26/29	0 0	24
Tucker Allen Collins Maclin	4 4 3	2 4 0 0	2 0 3	0 0 0	6/26	26/29	0 0 0	24 18
Tucker Allen Collins Maclin Wallace	4 4 3 3	2 4 0 0 0	2 0 3 3	0 0 0 0	6/26	26/29	0 0 0	24 18 18
Tucker Allen Collins Maclin Wallace Watson	4 4 3 3 3	2 4 0 0 0 0	2 0 3 3 3	0 0 0 0	6/26	26/29	0 0 0 0	24 18 18 18
Tucker Allen Collins Maclin Wallace Watson C. Moore	4 4 3 3 2	2 4 0 0 0 0 0	2 0 3 3 1	0 0 0 0 1	6/26	26/29	0 0 0 0 0	24 18 18 18 12
Tucker Allen Collins Maclin Wallace Watson C. Moore J. Smith West	4 4 3 3 2 2	2 4 0 0 0 0 0 2	2 0 3 3 1 0	0 0 0 0 1 2	6/26	26/29	0 0 0 0 0 0	24 18 18 12 12 12
Tucker Allen Collins Maclin Wallace Watson C. Moore J. Smith West Campanaro	4 3 3 2 2 2	2 4 0 0 0 0 0 2 0	2 0 3 3 1 0 0	0 0 0 1 2 0	6/26	26/29	0 0 0 0 0 0	24 18 18 12 12 12 6
Tucker Allen Collins Maclin Wallace Watson C. Moore J. Smith West Campanaro Mayle	4 3 3 2 2 2 1 1	2 4 0 0 0 0 0 2 0 1	2 0 3 3 1 0 0 0 0	0 0 0 1 2 0 1 0	6/26	26/29	0 0 0 0 0 0 0 0	24 18 18 12 12 12 6
Tucker Allen Collins Maclin Wallace Watson C. Moore J. Smith West Campanaro Mayle Mosley	4 4 3 3 2 2 2 1 1 1	2 4 0 0 0 0 0 2 0 1 0	2 0 3 3 1 0 0 0 0 0	0 0 0 1 2 0 1 0 1 0	6/26	20/29	0 0 0 0 0 0 0 0 0	24 18 18 12 12 12 6 6
Tucker Allen Collins Maclin Wallace Watson C. Moore J. Smith West Campanaro Mayle Mosley Rainey	4 3 3 2 2 2 2 1 1 1 1	2 4 0 0 0 0 0 2 0 1 0 0	2 0 3 1 0 0 0 0 0 0	0 0 0 1 2 0 1 0 1 1	6/26	20/29	0 0 0 0 0 0 0 0 0 0 0 0	24 18 18 12 12 12 6 6 6
Tucker Allen Collins Maclin Wallace Watson C. Moore J. Smith West Campanaro Mayle Mosley Rainey Ricard	4 3 3 2 2 2 2 1 1 1 1 1 1	2 4 0 0 0 0 0 2 0 1 0 0 0 0 0	2 0 3 3 1 0 0 0 0 0 0 1	0 0 0 1 2 0 1 0 1 0 1 0	6/26	20/29	0 0 0 0 0 0 0 0 0 0 0 0 0 0	24 18 18 12 12 12 6 6 6 6
Tucker Allen Collins Maclin Wallace Watson C. Moore J. Smith West Campanaro Mayle Mosley Rainey Ricard Weddle	4 4 3 3 2 2 2 2 1 1 1 1 1 1 1 1	2 4 0 0 0 0 0 2 0 1 0 0 0 0 0 0 0 0	2 0 3 3 1 0 0 0 0 0 0 0 1 0	0 0 0 1 2 0 1 0 1 1 0 1 1	6/26	20/29	0 0 0 0 0 0 0 0 0 0 0 0 0 0 0	24 18 18 12 12 6 6 6 6 6 6
Tucker Allen Collins Maclin Wallace Watson C. Moore J. Smith West Campanaro Mayle Mosley Rainey Ricard Weddle Boyle	4 4 3 3 2 2 2 2 2 1 1 1 1 1 1 1 1 1 0	2 4 0 0 0 0 2 0 1 0 0 0 0 0 0 0 0 0 0	2 0 3 3 1 0 0 0 0 0 0 0 1 0 0	0 0 0 1 2 0 1 0 1 0 1 0 1 0			0 0 0 0 0 0 0 0 0 0 0 0 0 0 0 0	24 18 18 12 12 12 6 6 6 6 6 6 6 6 6 6 6 6 6 6 6
Tucker Allen Collins Maclin Wallace Watson C. Moore J. Smith West Campanaro Mayle Mosley Rainey Ricard Weddle Boyle <b>TEAM</b>	4 4 3 3 2 2 2 2 2 1 1 1 1 1 1 1 1 2 9 2 9	2 4 0 0 0 0 2 0 1 0 0 0 0 0 0 0 0 0 9	2 0 3 3 1 0 0 0 0 0 0 0 0 0 1 0 0 1 0 0 1	0 0 0 1 2 0 1 0 1 0 1 0 1 0 7 2	6/26	26/29	0 0 0 0 0 0 0 0 0 0 0 0 0 0 0 0 0 0 0	244 188 188 122 122 122 66 66 66 66 66 62 280
Tucker Allen Collins Maclin Wallace Watson C. Moore J. Smith West Campanaro Mayle Mosley Rainey Ricard Weddle Boyle TEAM OPPONENTS	4 4 3 3 2 2 2 2 2 2 1 1 1 1 1 1 1 1 2 9 22	2 4 0 0 0 0 2 0 1 0 0 0 0 0 0 0 0 0 0 9 9	2 0 3 3 1 0 0 0 0 0 0 0 0 0 1 0 0 1 0 0 1 1 3 12	0 0 0 1 2 0 1 0 1 0 1 0 1 0 7 2 1 1	6/26 8/21	26/29 19/22	0 0 0 0 0 0 0 0 0 0 0 0 0 0 0 0 0 0 0	24 18 18 12 12 12 12 12 12 12 12 12 12 12 12 12
Tucker Allen Collins Maclin Wallace Watson C. Moore J. Smith West Campanaro Mayle Mosley Rainey Ricard Weddle Boyle <b>TEAM</b> <b>OPPONENTS</b> <b>2-Pt Conv:</b> E	4 4 3 3 2 2 2 2 1 1 1 1 1 1 1 1 1 2 9 22 20yle,	2 4 0 0 0 2 0 1 0 0 0 0 0 0 0 0 0 9 9 9 7 EA	2 0 3 3 1 0 0 0 0 0 0 0 0 0 1 0 0 1 3 12 1 2 1	0 0 0 1 2 0 1 0 1 0 1 0 1 0 7 2 1 1 -3,	6/26 8/21 OPPOI	26/29 19/22 NENTS	0 0 0 0 0 0 0 0 0 0 0 0 0 0 0 0 0 0 0	24 18 18 12 12 12 12 12 12 12 12 12 12 12 12 12
Tucker Allen Collins Maclin Wallace Watson C. Moore J. Smith West Campanaro Mayle Mosley Rainey Ricard Weddle Boyle TEAM OPPONENTS 2-Pt Conv: E SACKS: Suggs	4 4 3 3 2 2 2 2 1 1 1 1 1 1 1 1 2 9 22 3 0 9 22 3 0 9 10.5	2 4 0 0 0 2 0 1 0 0 0 0 0 0 0 0 9 9 9 TEA , Ju	2 0 3 3 1 0 0 0 0 0 0 1 0 0 0 1 3 12 M 1 don	0 0 0 1 2 0 1 0 1 0 1 0 7 2 1 1 0 7 2 1 1 0 5 7 2 1 1 0 5 7 6 , ~	6/26 8/21 OPPOI Henry	26/29 19/22 NENTS Y 2.5,	0 0 0 0 0 0 0 0 0 0 0 0 0 0 0 0 0 0 0	24 18 18 12 12 12 12 12 12 12 12 12 12 12 12 12
Tucker Allen Collins Maclin Wallace Watson C. Moore J. Smith West Campanaro Mayle Mosley Rainey Ricard Weddle Boyle <b>TEAM</b> <b>OPPONENTS</b> <b>2-Pt Conv:</b> E	4 4 3 3 2 2 2 2 1 1 1 1 1 1 1 1 2 9 22 2 0 2 9 22 3 0 9 10.5 5 6 10.5 5 6 10.5	2 4 0 0 0 2 0 1 0 0 0 0 0 0 0 0 0 0 0 0 0 0	2 0 3 3 1 0 0 0 0 0 0 1 0 0 0 1 3 12 12 12 12 don 0, L	0 0 0 0 1 2 0 1 0 1 0 1 0 0 7 2 1 1 0 7 2 1 1 -3, - 6,	6/26 8/21 OPPOI Henry e 2,	26/29 19/22 VENTS ₩ 2.5, Webb	0 0 0 0 0 0 0 0 0 0 0 0 0 0 0 0 0 0 0	2 1 1 1 1 1 1 1 28 20

6

* RUSHING	No			Long	TD 4
Collins Allen	144 121	705 422	4.9 3.5	50 37	4 2
West	39	138	3.5	13	2
Flacco	17	53	3.1	25	0
Woodhead	9	37	4.1	10	0
Campanaro	4	33	8.3	19	0
Wallace	1	4	4.0	4	0
Mayle Rainey	2 1	2 2	1.0 2.0	2t 2	1 0
M. Williams	1	2	2.0	2	0
Mallett	4	-3	8	0	0
C. Moore	2	-9	-4.5	-4	0
TEAM	345	1386	4.0	50	9
OPPONENTS	346	1352	3.9	58	9
* RECEIVING Watson	<b>No</b> 45	. Yds 347	<b>Avg</b> 7.7	Long 33	TD 3
Allen	45	204	4.9	33 14	2
Maclin	36	391	10.9	48t	3
Wallace	34	487	14.3	66	3
Boyle	21	160	7.6	14	0
Woodhead	14	91	6.5	13	0
M. Williams	13	80	6.2	17	0
C. Moore	12 12	165 91	13.8 7.6	23 18	1 0
Campanaro Collins	12	75	6.8	27	0
Perriman	7	54	7.7	14	0
Rainey	5	18	3.6	12	0
Whalen	4	23	5.8	9	0
Matthews	3	25	8.3	12	0
West	2	23	11.5	15	0
Ricard	2	4	2.0	3t 66	1
TEAM OPPONENTS	263 230	2238 2612	8.5 11.4	49	13 12
* INTERCEPTIONS	No.	Yds	Avg		TD
Weddle	5	72	14.4	45t	1
J. Smith	3	58	19.3	50t	1
Carr	3	57	19.0	33	0
Mosley	2	94	47.0	63t	1
Humphrey Webb	2 2	33 10	16.5 5.0	18 10	0 0
Bowser	1	27	27.0	27	0
Jefferson	1	13	13.0	13	Ő
Levine	1	8	8.0	8	0
TEAM	20	372	18.6	63t	3
OPPONENTS	11	216	19.6	90t	1
* PUNTING Koch			Net TB 1.3 3	31 6'	
TEAM			L.3 3	31 6	
OPPONENTS			0.1 1	12 6	
* PUNT RETURNS	Ret F		- 3	Long	
Campanaro	18 13				
Rainey		0 23			0
Webb Whalen			7 3.5 2 2.0		0 0
TEAM	23 23				t 1
OPPONENTS	26 1				0
* KICKOFF RETURNS	No.	Yds	Avg I		TD
Rainey	11	338	30.7	96t	1
C. Moore	5	136	27.2	35	0
Campanaro	2	46	23.0	29	0
Collins Mayle	2 2	50 43	25.0 21.5	27 29	0 0
TEAM	22	613	21.5 27.9	29 96t	1
OPPONENTS	21	409	19.5	37	ō
* FIELD GOALS	1-19 20-2		-39 40-		50+
Tucker	0/0 7/	76,	/6 8/		5/7
TEAM	0/0 7/		6 8/		5/7
OPPONENTS	0/0 4/4		/ <b>7 6</b> /		2/3
<b>Tucker:</b> (25G,25G)(5 44G)(27G,31G,50G)(4					
49G)(32G,39G,23G)(5					,
	a 00a) (27	~ 40	4 4 9 9 1 4 4		~ 4 ~

49G)(32G,39G,23G)(53G,31G,49G)(38G,46G,51G OPP: ()(38G)(23G,45G,29G)(31G,49G,44N)(32G)(24G, 40G)(52G,51G,43G,43G,34G,32G)(50N)(48G)()(25G,

Z. Smith 1.5, Mosley 1, Onwuasor 1, Pierce 1, 36G,(32G,91G,43G, Weddle 1, Davis 0.5, TEAM 33, OPPOMENTS 23 FUM/LOST: Flacco 5/0, Campanaro 3/0, Collins 2/2, Jensen 1/0, Mallett 1/0, Watson 1/0, West 1/1, M. Williams 1/1

* PASSING	Att	Cmp	Yds	Cmp%	Yds/Att	TD	TD%	Int	Int%	Long	SK/Lost	Rating
Flacco	387	252	2144	65.1	5.54	11	2.8	11	2.8	66	23/162	77.1
Mallett	16	9	56	56.3	3.50	2	12.5	0	0.0	12	0/0	103.1
Koch	2	2	38	100.0	19.00	0	0.0	0	0.0	22	0/0	118.8
TEAM	405	263	2238	64.9	5.53	13	3.2	11	2.7	66	23/162	78.6
OPPONENTS	389	230	2612	59.1	6.71	12	3.1	20	5.1	49	33/229	68.2

# 2017 DEFENSIVE STATISTICS

			fro	m Press Bo	ox Stats					
Name	Total	Solo	Assists	Sacks	Yds.	INT	Yds.	PD	FF	FR
Mosley, C.J.	101	72	29	1	13	2	94	2	2	2
Onwuasor, Patrick	63	47	16	1	1	0	0	2	1	1
Jefferson, Tony	55	37	18	2	9	1	13	1	0	0
Weddle, Eric	52	42	10	1	7	5	72	7	2	0
Judon, Matthew	41	36	5	6	54	0	0	2	1	1
Carr, Brandon	40	34	6	0	0	3	57	7	0	0
Pierce, Michael	40	27	13	1	5	0	0	0	0	2
Suggs, Terrell	36	28	8	10.5	67	0	0	3	4	0
Webb, Lardarius	35	33	2	2	13	2	10	4	1	0
Smith, Jimmy	28	26	2	0	0	3	58	9	0	1
Henry, Willie	27	19	8	2.5	15	0	0	5	0	2
Humphrey, Marlon	25	21	4	0	0	2	33	8	0	0
Williams, Brandon	22	15	7	0	0	0	0	1	0	0
Smith, Za'Darius	17	10	7	1.5	15	0	0	1	0	0
Davis, Carl	16	11	5	0.5	7	0	0	0	0	0
Levine Sr., Anthony	11	9	2	2	16	1	8	1	0	0
Canady, Maurice	8	5	3	0	0	0	0	1	0	0
Correa, Kamalei	8	6	2	0	0	0	0	1	0	0
Bowser, Tyus	7	6	1	2	7	1	27	3	0	0
Williams, Tim	6	5	1	0	0	0	0	0	0	0
Ricard, Patrick	5	3	2	0	0	0	0	0	0	0
Wormley, Chris	5	5	0	0	0	0	0	0	0	0
Kaufusi, Bronson	4	1	3	0	0	0	0	0	0	0
Urban, Brent	4	3	1	0	0	0	0	1	0	0
Clark, Chuck	3	3	0	0	0	0	0	1	0	0
Hill, Jaylen	1	1	0	0	0	0	0	1	0	0
Totals	660	505	155	33	229	20	372	61	11	9



# 2017 SPECIAL TEAMS TACKLES

#### from Press Box Stats

						Blocked	
Name	Total	Solo	Assists	FF	FR	Kicks	
Levine Sr., Anthony	9	5	4	0	0	0	
Mayle, Vince	6	6	0	0	0	0	
Correa, Kamalei	5	3	2	0	0	0	
Clark, Chuck	5	5	0	0	0	0	
Allen, Javorius	4	3	1	0	0	0	
Matthews, Chris	4	4	0	0	0	0	
Judon, Matthew	3	1	2	0	0	0	
Bowser, Tyus	2	2	0	0	0	0	
Canady, Maurice	2	2	0	0	0	0	
Freeny, Jonathan	2	2	0	0	0	0	
Johnson, Steven	2	1	1	0	0	0	
Onwuasor, Patrick	2	2	0	0	0	0	
Cox, Morgan	1	1	0	0	0	0	
Kaufusi, Bronson	1	1	0	0	0	0	
McRae, Tony	1	1	0	0	0	0	
Moore, Chris	1	1	0	0	0	0	
Webb, Lardarius	1	1	0	0	0	0	
Tucker, Justin	1	1	0	0	0	0	
Totals	52	42	10	0	0	0	



# 2017 SINGLE-GAME BESTS

- Tackles: Sacks: Interceptions: Passes Defensed: Forced Fumbles: Fumble Recoveries: Snecial Teams Tackl
- 12 by Matthew Judon vs. Chi. (10/15) and C.J. Mosley vs. Hou. (11/27) and vs. Pit. (10/1)
  2 by three different players; last by Terrell Suggs vs. Hou. (11/27)
- 1 by nine different players; last by Marlon Humphrey and Eric Weddle vs. Det. (12/3)
- 4 by Brandon Carr vs. Cle. (9/17)
- 1 by six different players; last by Eric Weddle vs. Det. (12/3)
- by six different players; last by Willie Henry vs. Det. (12/3)
- Special Teams Tackles: 3 by Chris Matthews vs. Chi. (10/15)

# BALTIMORE RAVENS 2017 REGULAR SEASON GAME BY GAME OFFENSIVE STATISTICS

Points         20         24         7         9         30         24         16         40         20         23         23         24           1st Qtr         3         7         0         0         14         0         3         7         3         0         0         3           2nd Qtr         14         14         0         0         10         3         3         13         3         6         17         17           3rd Qtr         3         0         0         0         10         3         0         0         0         0           4th Qtr         3         0         0         6         14         7         20         14         10         6         24           Overtime         0         0         0         0         0         0         0         0         22         22         22         55           PATs (MA)         202         0.1         0.0         0.1         100         11         100         0         0         0         22         25         55           Seleiss         0         0         0         0         0	
ts Qtr       3       7       0       0       14       0       0       3       0       0       3         2nd Qtr       14       14       0       0       10       3       3       13       3       6       77       17         3rd Qtr       3       0       0       9       0       7       3       0       7       6       7         3rd Qtr       3       0       0       9       0       7       3       0       7       0       0         4th Qtr       0       3       7       0       0       0       0       0       0       0       0         Observine       1-10       1-20       0-10       0-10       0-02       0-11       0-14       0-02       0-14       00       0	
Name 2nd Chr1414001033133617173rd Chr3009073007003rd Chr03706147201410624Overtime000000000000Ds (ku-P-Rei)11-101-200-100-200-110-230-2011-102-202552PT Convs (MA)000000000000000FGs (MA)2212000100000000000Safeties0000000000000First Downs17241214155419241478Passing5164115419241478Sid Down Conv (MA)6/144/115/137/143/186/163/136/163/143/143/145/12Sid Down Conv Pct4/346/140/10/1510%0%10%0%10%0%10%10%10%10%10%10%10%10%10%10%10%10%10%10%	
Name           Sid Otr         3         0         0         0         0         0         0           4th Otr         0         3         7         0         6         14         7         20         14         10         6         24           Overtime         0         0         0         0         0         0         0         0         0         0         0           Dis (Ru-P-Ret)         11-10         12-20         0-1-10         0-1-10         20-01         0-0-23         0-2-0         11-10         20-00         22-21           PATS (M/A)         22         33         1/1         0/0         23/3         0/20         11-10         20-00         22-22         25/5           PATS (M/A)         0/0         0/0         0/0         0/1         0/0         0/1         0/0	
Arch Curr         0         3         7         0         6         14         7         20         14         10         6         24           Overtime         0	
Overtime00000000000TDs (Ru-P-Ret)1-1-01-2-00-1-02-0-10-0-20-1-00-2-30-2-01-1-02-0-02-2-1PATs (M/A)2/23/31/10/03/31/11/14/42/22/22/25/52PT Convs (M/A)0/00/00/00/00/10/00/10/00/00/00/0FGs (M/A)2/21/20/01/23/33/33/32/32/23/33/33/3Safeties0000000000/00/0First Downs172/4121/81916192/41/4172/4Rushing876411551691<3	
Definition         Definition <thdefinition< th="">         Definition         Definiti</thdefinition<>	
Parts (MA) $2/2$ $3/3$ $1/1$ $0/0$ $3/3$ $1/1$ $1/1$ $4/4$ $2/2$ $2/2$ $2/2$ $5/5$ 2PT Convs (M/A) $0/0$ $0/0$ $0/0$ $0/0$ $0/0$ $0/0$ $0/0$ $0/0$ $0/0$ $0/0$ FGS (M/A) $2/2$ $1/2$ $0/0$ $1/2$ $3/3$ $3/3$ $3/3$ $2/3$ $2/2$ $3/3$ $3/3$ $3/3$ Safeties $0$ $0$ $0$ $0$ $0$ $0$ $0$ $0$ $0$ $0/0$ First Downs $17$ $24$ $12$ $18$ $19$ $16$ $16$ $19$ $24$ $14$ $17$ $24$ Rushing $8$ $7$ $6$ $4$ $11$ $5$ $4$ $9$ $4$ $4$ $7$ $8$ Passing $5$ $16$ $4$ $14$ $8$ $9$ $10$ $7$ $19$ $7$ $7$ $13$ Penalty $4$ $1$ $2$ $0$ $0$ $2$ $2$ $3$ $1$ $3$ $3$ $3$ 3rd Down Conv (M/A) $6/14$ $4/11$ $3/11$ $5/13$ $7/14$ $3/18$ $6/16$ $3/13$ $6/16$ $3/14$ $3/14$ $5/12$ 3rd Down Conv (M/A) $0/0$ $0/0$ $0/0$ $0/1$ $1/2$ $0/0$ $1/1$ $1/1$ $0/0$ $3/4$ $1/1$ $2/2$ $0/0$ the Down Conv (M/A) $0/0$ $0/0$ $0/0$ $0/0$ $0/0$ $1/1$ $1/1$ $0/0$ $3/4$ $1/1$ $2/$	
2PT Convs (M/A) $00'$ $00'$ $00'$ $00'$ $00'$ $11'$ $00'$ $01'$ $00'$ $00'$ $00'$ $00'$ FGs (M/A) $22'$ $11'$ $00'$ $11'$ $31'$ $31'$ $31'$ $21'$ $31'$	
FGs (M/A) $2/2$ $1/2$ $0/0$ $1/2$ $3/3$ $3/3$ $3/3$ $2/3$ $2/2$ $3/3$ $3/3$ $3/3$ $3/3$ Safeties0000000000000First Downs172412181916161924141724Rushing8764115494478Passing51641489107197713Penalty4122002231133/33/33fd Down Conv (M/A)6/144/113/115/137/143/186/163/136/163/143/145/123fd Down Conv (M/A)6/144/113/115/137/143/186/163/136/163/143/145/123fd Down Conv (M/A)0-00/00/10/20/01/11/10/03/41/12/20/04th Down Conv (M/A)0-00/00/00/00/00/00/00/00/00/00/00/00/04th Down Conv Pct0/00/00/00/00/00/00/00/00/00/00/00/00/04th Down Conv Pct0/00/00/00/00/00/00/00/0<	
Safeties       0       0       0       0       0       0       0       0       0       0       0       0       0         First Downs       17       24       12       18       19       16       16       19       24       14       17       24         Rushing       8       7       6       4       11       5       4       9       4       4       7       8         Passing       5       16       4       14       8       9       10       7       19       7       7       13         Penalty       4       1       2       0       0       2       2       3       1       3       3       3         3rd Down Conv (M/A)       6/14       4/11       3/13       7/14       3/18       6/16       3/13       6/16       3/14       3/14       5/12         3rd Down Conv (M/A)       6/0       0/0       0/1       0/2       0/0       1/1       1/1       0/0       3/4       1/1       2/12       0/0         4th Down Conv (M/A)       0/0       0/0       0/1       0/2       0/0       1/1       1/1       0/0       3	
First Downs $17$ $24$ $12$ $18$ $19$ $16$ $16$ $19$ $24$ $14$ $17$ $24$ Rushing $8$ $7$ $6$ $4$ $11$ $5$ $4$ $9$ $4$ $4$ $7$ $8$ Passing $5$ $16$ $4$ $14$ $8$ $9$ $0$ $7$ $19$ $7$ $7$ $13$ Penalty $4$ $1$ $2$ $0$ $0$ $2$ $2$ $3$ $1$ $3$ $3$ $3$ 3rd Down Conv (M/A) $6/14$ $4/11$ $3/11$ $5/13$ $7/14$ $3/18$ $6/16$ $3/13$ $6/16$ $3/14$ $3/14$ $5/12$ 3rd Down Conv (M/A) $6/0$ $0/0$ $0/1$ $0/2$ $0/0$ $1/1$ $1/1$ $0/0$ $3/4$ $1/1$ $2/2$ $0/0$ 4th Down Conv (M/A) $0.0$ $0/0$ $0/1$ $0/2$ $0/0$ $1/1$ $1/1$ $0/0$ $3/4$ $1/1$ $2/2$ $0/0$ 4th Down Conv Pct $0/0$ </td <td></td>	
Rushing8764115494478Passing51641489107197713Penalty4120022313333rd Down Conv (M/A)6/144/113/115/137/143/186/163/136/163/143/145/123rd Down Conv (M/A)6/144/113/115/137/143/186/163/136/163/143/145/123rd Down Conv Pct43%36%27%39%50%17%38%23%38%21%21%42%4th Down Conv M/A)0-00/00/10/20/01/11/10/03/41/12/20/04th Down Conv Pct0%0%0%100%0%7%100%100%100%	
Passing51641489107197713Penalty4120022313333rd Down Conv (M/A)6/144/113/115/137/143/186/163/136/163/143/145/123rd Down Conv (M/A)6/144/113/115/137/143/186/163/136/163/143/145/123rd Down Conv (M/A)0-00/00/10/20/01/11/10/03/41/12/20/04th Down Conv (M/A)0-00/00/00/00/0100%100%0%75%100%100%100%	
Penalty         4         1         2         0         0         2         2         3         1         3         3         3           3rd Down Conv (M/A)         6/14         4/11         3/11         5/13         7/14         3/18         6/16         3/13         6/16         3/14         3/14         5/12           3rd Down Conv (M/A)         6/14         4/11         3/11         5/13         7/14         3/18         6/16         3/13         6/16         3/14         3/14         5/12           3rd Down Conv Pct         43%         36%         27%         39%         50%         17%         38%         23%         38%         21%         21%         42%           4th Down Conv (M/A)         0-0         0/0         0/1         0/2         0/0         1/1         1/1         0/0         3/4         1/1         2/2         0/0           4th Down Conv Pct         0%         0%         0%         10%         10%         0%         75%         100%         10%         0%	
3rd Down Conv (M/A)       6/14       4/11       3/11       5/13       7/14       3/18       6/16       3/13       6/16       3/14       3/14       5/12         3rd Down Conv (M/A)       43%       36%       27%       39%       50%       17%       38%       23%       38%       21%       21%       42%         4th Down Conv (M/A)       0-0       0/0       0/1       0/2       0/0       1/1       1/1       0/0       3/4       1/1       2/2       0/0         4th Down Conv Pct       0%       0%       0%       10%       10%       0%       75%       100%       10%       0%	
3rd Down Conv Pct       43%       36%       27%       39%       50%       17%       38%       23%       38%       21%       21%       42%         4th Down Conv (M/A)       0-0       0/0       0/1       0/2       0/0       1/1       1/1       0/0       3/4       1/1       2/2       0/0         4th Down Conv Pct       0%       0%       0%       0%       10%       0%       75%       100%       10%       0%	
4th Down Conv (M/A)         0-0         0/0         0/1         0/2         0/0         1/1         1/1         0/0         3/4         1/1         2/2         0/0           4th Down Conv Pct         0%         0%         0%         100%         100%         75%         100%         100%         0%	
4th Down Conv Pct         0%         0%         0%         0%         100%         100%         0%         75%         100%         100%         0%	
Total Net Yords 268 337 186 288 365 291 208 205 341 210 204 370	 
Total Net Yards 268 337 186 288 365 291 208 295 341 219 294 370	
Total Off. Plays         60         68         54         68         65         70         64         62         77         57         65         63	
Avg. Gain Per Play 4.5 5.0 3.4 4.2 5.6 4.2 3.3 4.8 4.4 3.8 4.5 5.9	
Net Yards Rushing 157 136 134 82 143 125 64 174 73 58 139 101	
Total Rushing Plays 42 32 25 15 39 26 20 40 22 26 31 27	
Avg. Gain Per Av	
Net Yards Passing 111 201 52 206 222 166 144 121 268 161 155 269	
Times Sacked 1 2 2 4 0 3 5 0 2 3 1 0	
Yards Lost on Sacks 10 16 12 29 0 14 42 0 9 22 8 0	
Gross Yards Passing 121 217 64 235 222 180 186 121 277 183 163 269	
Pass Attempts 17 34 27 49 26 41 39 22 53 28 33 36	
Pass Completions 9 25 14 31 19 24 27 13 35 22 21 23	
Completion Pct 52.9% 73.5% 51.9% 63.3% 73.1% 58.5% 69.2% 59.1% 66.0% 78.6% 63.6% 63.9%	
Avg. Gain Per Pass         6.2         5.6         1.8         3.9         8.5         3.8         3.3         5.5         4.9         5.2         4.6         7.5	
Gross Punting Average         41.7         47.0         44.4         39         55.0         48.2         45.0         41.4         51.3         41.8	
Touchbacks 0 1 1 0 0 0 0 0 0 1 0 0	
Inside20 2 4 1 2 1 2 1 4 2 5 5 2	
Punts Blocked 0 0 0 0 0 0 0 0 0 0 0 0 0 0 0	
Net Punting Average 39.3 43 41.3 41.4 36.7 48.9 34.3 44.0 39.5 37.3 47.8 39.0	
Punt Returns 3 3 0 1 2 5 0 3 2 1 0 3	
Punt Return Yards 23 19 0 0 19 132 0 9 22 28 0 28	
Punt Return Avg. 7.7 6.3 0.0 0.0 9.5 26.4 0.0 3.0 11.0 28.0 0.0 9.3	
Fair Catches         1         1         2         1         2         1         4         1         4         2         2	 
Kickoff Returns 0 0 0 4 0 5 5 1 1 1 2 3	
Kickoff Return Yards         0         0         96         0         191         113         26         22         35         50         80	
Kickoff Return Avg. 0.0 0.0 0.0 24.0 0.0 38.2 22.6 26.0 22.0 35.0 25.0 26.7	
Time of Possession 34:00 33:24 25:57 24:31 33:43 31:09 27:59 31:14 32:22 30:03 29:44 29:51	

# BALTIMORE RAVENS 2017 REGULAR SEASON GAME BY GAME DEFENSIVE STATISTICS

Game	9/10 @ Cin.	9/17 vs. Cle.	9/24 @ Jax.	10/1 vs. Pit.	10/8 @ Oak.	10/15 vs. Chi.	10/22 @ Min.	10/26 vs. Mia.	11/5 vs. Ten.	11/19 @ GB	11/27 vs. Hou.	12/3 vs. Det.	12/10 @ Pit.	12/17 @ Cle.	12/23 vs. Ind.	12/31 vs. Cin.
Points	0	10	44	26	17	27	24	0	23	0	16	20				
1st Qtr	0	0	10	3	3	0	3	0	10	0	7	0				
2nd Qtr	0	7	13	16	7	10	6	0	6	0	3	0				
3rd Qtr	0	3	14	0	7	7	9	0	0	0	3	13				
4th Qtr	0	0	7	7	0	7	6	0	7	0	3	7				
Overtime	0	0	0	0	0	3	0	0	0	0	0	0				
TDs (Ru-P-Ret)	0-0-0	0-1-0	1-4-0	2-1-0	1-1-0	0-2-1	1-0-0	0-0-0	1-2-0	0-0-0	1-0-0	2-1-0				
PATs (M/A)	0-0	1-1	5-5	2-2	2-2	3-3	0-1	0-0	2-3	0-0	1-1	2-3				
2PT Convs (M/A)	0-0	0-0	0-0	0-1	0-0	0-0	0-0	0-0	0-0	0-0	0-0	0-0				
FGs (M/A)	0-0	1-1	3-3	2-3	1-1	2-2	6-6	0-1	1-1	0-0	3-3	0-1				
Safeties	0	0	0	0	0	0	0	0-0	0	0	0	0				
First Downs	14	20	24	22	15	18	17	13	14	16	20	18				
Rushing	3	6	7	10	7	10	5	3	3	5	4	3				
Passing	8	12	13	10	8	5	11	9	10	11	11	14				
Penalty	3	2	4	2	0	3	1	1	1	0	5	1				
3rd Down Conv (M/A)	4-13	2-12	3-12	7-15	6-12	5-17	7-15	4-15	3-11	4-13	6-14	4-13				
3rd Down Conv Pct	30.8%	16.7%	25%	47%	50%	29%	47%	27%	27%	31%	43%	31%				
4th Down Conv (M/A)	0-1	1-2	2-2	0-0	0-1	0-0	0-0	0-2	0-0	1-4	0-0	0-0				
4th Down Conv Pct	0%	50%	100%	0%	0%	0%	0%	0%	0%	25%	0%	0%				
Total Net Yards	221	386	410	381	245	342	357	196	257	265	303	372				
Total Off. Plays	58	66	68	73	54	75	64	66	52	67	64	61				
Avg. Gain Per Play	3.8	5.8	6.0	5.2	4.5	4.6	5.6	3.0	4.9	4.0	4.7	6.1				
Net Yards Rushing	77	93	166	173	108	231	169	45	71	75	66	78				
Total Rushing Plays	22	21	35	42	25	54	33	19	21	25	25	24				
Avg. Gain Per Rush	3.5	4.4	4.7	4.1	4.3	4.3	5.1	2.4	3.4	3.0	2.6	3.3				
Net Yards Passing	144	293	244	208	137	111	188	151	186	190	237	294				
Times Sacked	5	3	0	1	3	4	0	3	3	6	2	3				
Yards Lost on Sacks	26	7	0	8	22	23	0	25	32	49	15	22				
Gross Yards Passing	170	300	244	216	159	134	188	176	218	239	252	316				
Pass Attempts	31	42	33	30	26	17	31	44	28	36	37	34				
Pass Completions	16	20	20	18	13	9	20	25	19	21	22	27				
Completion Pct	51.6%	47.6%	60.6%	60.0%	50.0%	52.9%	64.5%	56.8%	67.9%	58.3%	59.5%	79.4%				
Avg. Gain Per Pass	4.0	6.5	7.4	6.7	4.7	5.3	6.1	3.2	6.0	4.5	6.1	7.9				
Interceptions	4	4	0	1	0	0	1	2	1	3	2	2				
Fumbles / Fum. Lost	1-1	2-1	0-0	1-0	1-1	4-2	0-0	0-0	0-0	4-2	2-1	2-1				
Penalties	9	11	9	8	3	5	4	7	3	5	6	6				
Penalty Yards	66	65	70	60	24	44	47	43	39	53	36	45				
Punts	5	4	3	4	4	9	2	8	5	5	4	6				
Gross Punting Average	42.4	52.3	50.0	37.5	49.3	46.7	46.0	41.0	51.2	40.4	43.5	45.8				
Touchbacks	0	0	0	0	1	0	0	0	0	0	0	0				
Inside20	1	0	1	1	0	3	0	0	3	1	1	1				
Punts Blocked	0	0	0	0	0	0	0	0	0	0	0	0				
Net Punting Average	37.8	47.5	50.0	37.5	39.5	32.0	46.0	39.9	46.8	34.8	43.5	41.2				
Punt Returns	3	1	2	2	1	4	3	2	2	2	2	2				
Punt Return Yards	14	0	2	15	7	43	83	5	22	9	21	14				
Punt Return Avg.	4.7	0.0	1.0	7.5	7.0	10.8	27.7	2.5	11.0	4.5	10.5	7.0				
Fair Catches	2	1	1	1	0	0	0	0	1	2	3	2				
Kickoff Returns	1	1	1	2	1	5	1	1	1	2	3	2				
Kickoff Return Yards	11	18	12	36	31	105	20	15	4	48	67	42				
Kickoff Return Avg.	11.0	18.0	12.0	18.0	31.0	21.0	20.0	15.0	4.0	24.0	22.3	21.0				
Time of Possession	26:00	26:36	34:03	35:29	26:17	36:45	32:01	28:46	27:38	29:57	30:16	30:09				