

NEWS RELEASE

ONE COWBOYS WAY * FRISCO, TEXAS 75034 * P:972.497.4959 * WWW.DALLASCOWBOYS.COM

REGULAR SEASON GAME #14
SUNDAY, DECEMBER 17, 2017
DALLAS COWBOYS AT OAKLAND RAIDERS
OAKLAND-ALEMEDA COUNTY COLISEUM – 7:30 P.M. (CST)

PUBLIC RELATIONS CONTACTS

		rdalrymple@dallascowboys.net
Scott Agulnek97	2-497-4956	sagulnek@dallascowboys.net
Dave Abbruzese 97	2-497-4355	dabbruzese@dallascowboys.net
Emily Robbins97	2-497-4359	erobbins@dallascowboys.net
Whitney Faulkner97	2-497-4955	wfaulkner@dallascowboys.net
Cameron Kelly97	2-497-4252	ckelly@dallascowboys.net
	Scott AguInek97 Joe Trahan97 Dave Abbruzese97 Emily Robbins97 Whitney Faulkner97	

QUICK FACTS:

Dallas Cowboys (7-6)

OAKLAND RAIDERS (6-7)

Series Record:

Oakland leads the series 6-5

Last Meeting:

@ Dallas 31, Oakland 24, Nov. 28, 2013

Last Meeting in Oakland:

Oakland 19, Dallas 13, Oct. 2, 2005

Last Cowboys Win:

@ Dallas 31, Oakland 24, Nov. 28, 2013

Series Streak:

Dallas has won the last two.

RADIO & TELEVISION

RADIC

KRLD-FM - 105.3 The Fan

Play-by-Play: Brad Sham Analyst: Babe Laufenberg Sideline Reporter: Kristi Scales

Tune into 105.3 The Fan for pregame and postgame coverage before and after every Dallas Cowboys game.

KMVK-FM 107.5 Mega (Spanish)

Play-by-Play: Victor Villalba Analyst: Luis Perez
Compass Media Network (National)

Play-by-Play: Kevin Ray

Analyst: Danny White

TELEVISION

NBC Sports - KXAS NBC 5 in Dallas/Fort Worth
Play-by-Play: Al Michaels

Analyst: Cris Collinsworth

Sideline Reporter: Michele Tafoya

Cowboys Special Edition KTVT CBS11 in Dallas/Ft. Worth 11:00 p.m. Saturday night

The Jason Garrett Show KTVT CBS11 in Dallas/Ft. Worth Saturdays at 11:30 p.m.

Dallas Cowboys Postgame Show KTVT CBS11 in Dallas/Ft. Worth 11:00 p.m. following every Cowboys game

Cowboys OT TXA 21 in Dallas/Ft. Worth 7:00 p.m. Game days

Somos Cowboys Telemundo 39 in Dallas/Ft. Worth Saturday 10:30 p.m.

2017 COWBOYS MEDIA GUIDE

Visit the Dallas Cowboys media portal for updated schedules, game notes, game books, flip cards, etc: http://media.dallascowboys.com. To download the Dallas Cowboys 2017 Media Guide in PDF form, go to the following link: http://www.dallascowboys.com/sites/dallascowboys.com/files/2017_dallas_cowboys_media_guide.pdf.

COWBOYS & RAIDERS

Series Notables:

* The Cowboys and Raiders have met 11 times with Oakland holding a 6-5 advantage.

* Oakland is one-of-seven teams that Dallas does not hold a series advantage over, joining Baltimore, Cleveland, Denver, Green Bay, Jacksonville (series tied) and Miami (series tied).

* Only Jacksonville (six), Baltimore (five) and Houston (four) have faced the Cowboys fewer than the 11 times Oakland has. Dallas has also faced Kansas City and the LA Chargers 11 times each.

 Eight of the 11 games have been decided by seven points-orless.

A Cowboys Win Would:

* Up Dallas' win streak to three games - tied for the longest streak of the season.

* Close out the Cowboys 2017 record against the AFC West at 2-2, and up it to 24-23 overall.

 * Snap a two-game losing streak in Oakland and serve as Dallas' first win there since the 1995 season (11/19).

 Serve as Dallas' 32nd win on Sunday Night Football, most alltime.

THIS WEEK'S SCHEDULE

Tuesday, Dec. 12

4:00 p.m. Locker room open

Wednesday, Dec. 13

10:35 a.m. Coach Garrett press conference

11:15 a.m. Practice - first portion open to local media

12:30 p.m. Coach Del Rio conference call

1:45 p.m. Locker room open

Thursday, Dec. 14

10:35 a.m. Coach Garrett press conference

11:15 a.m. Practice - first portion open to local media

1:20 p.m. Coordinators available Locker room open

Friday, Dec. 15

10:35 a.m. Coach Garrett press conference

11:25 a.m. Practice - first portion open to local media

12:45 p.m. Locker room open

Saturday, Dec. 16

1:00 p.m. Team travel to Oakland

Sunday, Dec. 17

7:30 p.m. Kickoff at Oakland

★ JERRY JONES ★ Owner/President/General Manager, 1989-Present 2017 Pro Football Hall of Fame Inductee

Recognized around the NFL as one of his era's most influential and passionate owners, Jerry Jones was selected for induction to the Pro Football Hall of Fame as a contributor in February of 2017 and completed his trek to Canton with the unveiling of his Hall of Fame bust and induction ceremony on August 5, 2017.

Fame bust and induction ceremony on August 5, 2017.

In addition to becoming the first NFL owner to lead his franchise to three Super Bowl titles (1992, 93 and 95) in a four year period of time, Jones' efforts in the areas of sports marketing, promotion, stadium development, and network television negotiations created a lasting imprint on the landscape of the NFL and the American sports culture.

Since his purchase of the Cowboys in 1989, the team has won 10 division titles, while advancing to the postseason 14 times

and reaching the NFC Championship game four times.

As Dallas' general manager, Jones has overseen personnel efforts that include the acquisition of 47 different players who have combined for a collective total of 142 Pro Bowl appearances. Six Cowboys players from Jones' tenure of ownership have been inducted into the Pro Football Hall of Fame -- Troy Aikman, Michael Irvin, Emmitt Smith, Deion Sanders, Larry Allen and Charles Haley - while Jones has served as the presenter for three of those men: Irvin, Smith and Allen.

The lasting landmarks to Jones' legacy of promoting and protecting the future of the sport of football can be seen in the conception and construction of AT&T Stadium in Arlington, Texas and The Star in Frisco, Texas. The stadium, which opened in 2009, has a capacity of over 100,000 and is the largest and most technologically sound indoor/outdoor stadium in the world. The Star, which serves as the world training headquarters for the Dallas Cowboys, is a state-of-the-art venue that enjoys a first-of-its-kind partnership with its surrounding community in Frisco, Texas, and the young men and women who compete in athletics at the high school and youth sports levels.

On the league level, Jones has served lengthy stints on nearly every significant NFL ownership committee, including the Competition Committee, the Broadcast Committee, the Management Council's Executive Committee, the Health and Safety Advisory Committee, and he is currently the chairman of the NFL Network and Pro Football Hall of Fame Committees.

Born on October 13, 1942, Jones' connections to the game of football go back to his playing days at North Little Rock High School. He then earned a scholarship to play at the University of Arkansas where he was a co-captain of the 1964 Razorbacks' national championship team.

Jones, who became the 15th NFL owner to be selected for induction into the Hall of Fame, is the only man in football history to both play for a collegiate national championship football team and own a Super Bowl winning club.

Jones was born on Oct. 13, 1942 in Los Angeles, Calif.

JONES' ACCOMPLISHMENTS:

- ★ Super Bowl XXVII, XXVIII and XXX Titles
- ★ A collective total of more than 100 years served on
- ★ 15 different NFL ownership committees (1989-present)
- ★ Opening of AT&T Stadium in Arlington, TX (2009)
- ★ Sports Executive of the Year, SBJ (2009)
- * AT&T Stadium, SBJ's Sports Facility of the Year (2009)
- ★ NFL Executive of the Year, PFWA (2014)
- ★ Opening of The Star in Frisco, TX (2016)
- ★ Lifetime Achievement Award Winner, SBJ (2017)
- ★ Partnership with Salvation Army (1997-present)





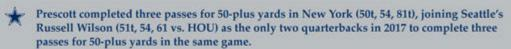
DALLAS COWBOYS (7-6) AT OAKLAND RAIDERS (6-7) SUNDAY, DEC. 17, 2017 7:30 P.M. CST

Player Spotlight

4 DAK PRESCOTT

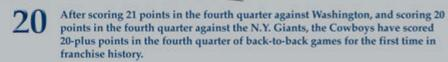
Dak Prescott threw three touchdown passes on Sunday against the Giants, giving him eight career games with at least three touchdowns through the air. In his career, Prescott has posted 44 passing touchdowns to only 13 interceptions, a TD/INT ratio of 3.38, which ranks second all-time among quarterbacks with at least 500 pass attempts:

Rk	Player	Season	Att	Cmp	Pct	TD	Int	TD/Int %
1	Aaron Rodgers	2005-2017(13)	4850	3162	65.2	310	75	4.13
2	Dak Prescott	2016-2017(2)	858	563	65.6	44	13	3.38
3	Tom Brady	2000-2017(18)	8662	5544	64	482	156	3.09
4	Russell Wilson	2012-2017(6)	2754	1769	64.2	156	56	2.79
5	Tyrod Taylor	2011-2017(7)	1177	736	62.5	49	18	2.72
6	Derek Carr	2014-2017(4)	2152	1323	61.5	99	41	2.41
7	Colin Kaepernick	2011-2016(6)	1692	1011	59.8	72	30	2.4
8	Carson Wentz	2016-2017(2)	1047	644	61.5	49	21	2.33
9	Steve Young	1985-1999(15)	4149	2667	64.3	232	107	2.17
10	Peyton Manning	1998-2015(17)	9380	6125	65.3	539	251	2.15



Prescott is only the eighth quarterback since the 1970 merger to post mulitple games (2) with 300 passing yards, three scoring throws and no intercpetions in his first two NFL seasons, joining Dan Marino (3), Derek Carr (2), Tony Eason (2), Jeff Garcia (2), Jared Goff (2), Trevor Siemian (2), and Kurt Warner (2).





Rod Smith became the first player in NFL history to have both an 80-plus yard touchdown reception and a rushing touchdown in the fourth quarter of a single game, taking a pass from Prescott 81 yards for a touchdown and then scoring on a 15-yard rush later in the final quarter at New York. Smith's 113 receiving yards in the game are the ninth most by a Cowboys running back.

The Cowboys offense recorded 222 yards after the catch in Sunday's win at the N.Y. Giants, the seventh-highest total league-wide in 2017 and the fourth-highest by a Cowboys offense since 1992 (265 - 11/22/12 vs. WAS; 251 - 10/6/13 vs. DEN; 231 - 12/29/13 vs. PHI).

The Cowboys earned their 500th regular season win at New York, becoming the second-fastest team to reach 500 wins in 879 games, trailing only Chicago's 863 games. The victory gave Jerry Jones his 250th regular season win as the Dallas Cowboys Owner, President and General Manager since purchasing the team in 1989.



2017 RANKINGS AND UPCOMING MILESTONES

With the 2017 season in its home stretch, the following information pertains to the most current team rankings, upcoming milestones, last week's notes and page location in the release for the remainder of the information:

2017 DALLAS COWBOYS CURRENT TEAM RANKINGS:

* The Dallas rushing attack ranks third in the NFL with an average of 137.5 rushing yards-per-game. The Cowboys are also tops in the league with 105 rushing first downs and are third with 16 rushing touchdowns. (RUSHING TO THE TOP - page 15).

* The Cowboys have 50 big-play runs of 10-or-more yards to tie for second in the league. Dallas also has 10 rushes of 20+ yards to tie for eighth (RUSHING TO THE TOP - page 15).

* The Dallas offense boasts 23 drives of five-or-more minutes - tied for third in the NFL in 2017. The unit also has posted the most touchdowns (12) and second-most points (97) during drives of five-or-more minutes (DRIVE FOR FIVE - page 15).

* The Cowboys offense has racked up 24 total drives of 10 plays-or-more - tied for 10th in the NFL. Additionally, the unit's 12 touchdowns on those drives are tied for the league lead, while their 100 total points are fourth (TEN PLAYS-OR-MORE - page 15).

* The Dallas offense has scored on 53 of its 140 drives for a 37.9% scoring efficency rate to place ninth in the NFL, while boasting the fourth-highest touchdown efficiency rate (26.4%) and boasts the third-most touchdown drives (37) (FINISHING DRIVES WITH SCORES - page 15).

The Cowboys have the fourth-highest red zone touchdown effeciency rate in the NFL (63.0), while their 29 touchdowns in the red zone are fourth and 230 total points rank sixth (**RED ALERT - page 15**).

Dallas' offense is fourth in the league with a 44.8 third down percentage (74-of-165) (**THIRD-AND-NO PROBLEM - page 15**).

The Cowboys defense has collected 32.0 sacks to tie for 13th in the league (**SACK ATTACK - page 21**).

2017 DALLAS COWBOYS CURRENT INDIVIDUAL RANKINGS:

QB Dak Prescott is tied for 10th in the NFL in passing touchdowns (21) (DAKOTA THE DUDE - page 10).

Prescott's five rushing touchdowns are tied for the most by a quarterback in the NFL in 2017 (RAYNE MAN - page 11).

DE DeMarcus Lawrence is second in the NFL with 13.5 sacks (TANK ON A ROLL - page 21).

P Chris Jones is tied for second in the NFL with 29 punts downed inside the opponent's 20-yard line (THE PUNT-ISHER - page 23).

KR Ryan Switzer ranks third in the NFL with a 26.0 average and is sixth with 519 kickoff return yards. He is also sixth overall in total return yardage (716) - all tops among rookies (SWITZ BEATZ - page 23).

2017 DALLAS COWBOYS UPCOMING MILESTONES - INDIVIDUAL:

Dez Bryant - WR

Dez Bryant (currently at 61) needs nine receptions to reach 70 catches on the season for the fourth time of his career - first since 2014 - and

the third-most 70-reception seasons in team history.

* Bryant (currently at 712) needs 88 yards to reach 800 receiving yards on the season for the fifth time of his career - first since 2014 - and tie the fifth-most seasons with 800 receiving yards by a Cowboy in franchise history.

* Bryant (currently at 452) needs five points to top Bob Hayes (456) for fifth all-time in total points in team history.

* Bryant (currently at 73) needs two touchdowns to become the 34th player in NFL history to reach 75 career receiving touchdowns.

<u>Jeff Heath - S</u>
* Jeff Heath (currently at two) needs one interception to extend his career-long streak of consecutive games with a pick to three.

- Chris Jones P
 Chris Jones (currently at 29) needs two punts downed inside the 20-yard line to surpass his own career-best of 30 set in 2013 and tie Toby Gowin (31 1998) for the second-best performance during a single season in team history.
 Jones (currently at 142) needs three punts downed inside the opponents' 20-yard line to surpass Danny White (144) for third on the club's all-time career list.
- DeMarcus Lawrence DE

 DeMarcus Lawrence (13.5) needs one sack to pass Jim Jeffcoat (1986) and DeMarcus Ware (2007) both with 14.0 for the fourthmost sacks in a single season in team history. With 2.0 sacks he ties Ware (15.5 2010) for third (TANK ON A ROLL page 21).
- * Sean Lee (currently at 82) needs 18 tackles to reach 100 for the fifth time of his career third consecutive (FOLLOW THE LEE-DER - page 21).
- Dak Prescott (currently at 6,419) needs 137 yards to surpass Steve Pelluer (6,555) for seventh on the club's all-time passing yards list (THE DAK KNIGHT RISES page 11).

 Prescott (currently at 2,752) needs 249 yards to reach 3,000 passing yards on the 2017 season. By doing so, he would become the fifth Dallas quarterback to pass for 3,000 yards in at least two seasons. He also would become the fifth quarterback seventh time to reach that mark in at least two consecutive seasons.

 By reaching 3,000 yards on the season he would also become the first reaching 1,000 yards on the season he would also become the first reaching 1,000 yards on the season he would also become the first reaching 1,000 yards on the season he would also become the first reaching 1,000 yards on the season he would also become the first reaching 1,000 yards on the season he would also become the first reaching 1,000 yards on the season he would also become the first reaching 1,000 yards on the season he would also become the first reaching 1,000 yards on the season he would also become the first reaching 1,000 yards on the season he would also become the first reaching 1,000 yards on the season he would also become the first reaching 1,000 yards on the season he would also become the first reaching 1,000 yards on the season he would also become the first reaching 1,000 yards on the season he would also become the first reaching 1,000 yards on the season he would also become the first reaching 1,000 yards on the season yards 1,000 yards 1,000

By reaching 3,000 yards on the season, he would also become the first quarterback in franchise history to pass for at least 3,000 yards in each of his first two seasons, and the 11th signal caller in NFL history to do so.

Prescott (currently at 44) needs two touchdowns to surpass Eddie LeBaron (45) for seventh on the club's all-time passing touchdowns list (THE DAK KNIGHT RISES - page 11).

Prescott (currently at 21) needs three touchdown passes to top his rookie total of 23 in 2016 and establish a career-high.

Prescott (currently at 21) needs three touchdown passes to top his rookie total of 23 in 2016 and establish a career-high. The prescott (currently at eight) needs one game with at least three touchdown passes and one-or-fewer interceptions to tie Dan Marino (nine) for the most by an NFL quarterback in his first two seasons. Prescott (currently at five) needs two rushing touchdowns to surpass his 2016 total (six) for the most rushing scores by a Cowboys quarterback during a single season in franchise history (RAYNE MAN - page 11). Prescott (currently at 288) needs 12 yards to become the fourth quarterback in team history - sixth time overall - to rush for 300 yards in a single season, and the first time since Troy Aikman (302) in 1989. With 15 yards (currently at 288) he will pass Troy Aikman (302 - 1989) for fifth; with 27 he passes Steve Pelluer (314 - 1988) for fourth; with 29 yards he moves into third place over Roger Staubach (316 - 1975); with 33 he tops Staubach's 1974 total (320) for second; with 56 he overtakes Staubach's 1971 performance (343) for the most rushing yards by a Dallas quarterback in a single season. Prescott (currently at 519) needs 51 rushing yards to pass Tony Romo (620) for the fifth-most career rushing yards by a Dallas quarterback (RAYNE MAN - page 11).

Jaylon Smith (currently at 94) needs six tackles to reach 100 for the season for the first time of his career (JAYLON'S "CLEAR EYE VIEW" - page 21).

Jason Witten (currently at 457) needs 43 receiving yards to reach 500 yards on the season for the 14th season of his career to become the 10th player - second tight end - in NFL history to reach that mark in at least 14 seasons. He would also become the fifth player - second tight end - to post at least 500 receiving yards in 14 consecutive seasons (500x13 - page 18). Witten (currently at 52) needs eight receptions to give him 60 on the season for his 14th overall season to become the third player in NFL history - second tight end - to reach that mark in at least 14 seasons and serve as the third-most most seasons with 60-plus receptions in league history by any player. He would also become the second player - second tight end - to post 60 receptions in at least 14 consecutive seasons (50x14 - page 17).

2017 MOST RECENT NOTES - AT N.Y. GIANTS

2017 DALLAS COWBOYS MOST RECENT NOTES AT N.Y. GIANTS (12/10) - TEAM:

The Cowboys earned their 500th regular season win to become the 12th team to reach that number, and reached that mark in 879 games, trailing only Chicago's 863 games for the fastest. Overall, Dallas owns a 500-373-6 record (regular season) (GETTING TO FIVE HUNDRED - page 6)

The win also served as Dallas' 21st series sweep - most against any opponent, the first over the Giants since the 2014 season and the first time since the 2013 season the Cowboys swept two NFC East opponents in the same season (Washington).

It also ended a two-game losing streak in New York to mark the club's first win there since the 2014 season (11/23).

The Cowboys improved their record in the NFC East to 4-1, and 6-4 overall in the NFC

Dallas' passing attack averaged 11.1 yards-per-attempt, the highest since at the N.Y. Giants (11/14/10).

The Cowboys posted 454 total net yards - the second-highest by the team in 2017.

Dallas had three plays of 50 yards-or-more - the most since 1994, the longest this stat can be researched at this time.

2017 DALLAS COWBOYS MOST RECENT NOTES AT N.Y. GIANTS (12/10) - INDIVIDUAL:

Jerry Jones - Owner, President & GM

The victory gave Jerry Jones his 250th regular season win as the Dallas Cowboys Owner, President and General Manager since purchasing the team in 1989. The Cowboys are now 250-211 under Jones' ownership in the regular season.

Dan Bailey - K

Dan Bailey's two field goal attempts allowed him to become the 102nd player in NFL history - second Dallas Cowboy (Rafael Septien - 226) - to attempt 200 for his career (201).

Cole Beasley - WR

Cole Beasley caught three passes for 59 yards, including a career-long catch of 54 yards in the fourth quarter that set up Dallas' goahead touchdown.

Dez Bryant - WR

Dez Bryant caught three passes for 73 yards and a touchdown.

Bryant's 73 receiving yards gave him 7,333 for his career to surpass Bob Hayes (7,295) for fifth all-time in team history (BY DEZIGN

Bryant (1,000) became the fifth Cowboy to record 1,000 career receiving yards against the Giants.

- Bryant's three receptions gave him 61 on the season to give him his fifth career season with at least 60 receptions first since 2014 and are good for the third-most all-time in team history (88 GOOD FOR 60 - page 20).
- Bryant's 50-yard touchdown reception in the second quarter marked his 10th career score to travel over 50 yards. He is the fourth Cowboy to post 10-or-more receiving touchdowns over 50 yards, joining Frank Clarke, Bob Hayes and Michael Irvin. It was also his longest since he hauled in another 50-yarder at Pittsburgh (11/13/16) (BRYANT GOES THE DISTANCE page 20).

Sean Lee recorded his fifth career 20-tackle game with 20 stops (according to coaches film) against the Giants (FOLLOW THE LEE-**DER - page 21).**

Dak Prescott - QB

- Dak Prescott completed 20-of-30 passes for a career-high 332 yards with three touchdowns and no interceptions for a 137.1 rating fourth-highest of his career.
- It was Prescott's eighth career game with at least three touchdown passes sixth-most in team history. It was also his 15th career game with at least two passing scores to break a tie with Eddie LeBaron for seventh (QB'S MULTIPLE TDs - page 10).
- Prescott's three touchdown passes gave him 21 on the season to become the fifth quarterback in team history to post at least two 20-touchdown seasons, and he was also the fifth Cowboys signal caller - sixth time - to reach that mark in consecutive seasons (IN HIS EARLY TWENTIES - page 12).
- Prescott rushed for 13 yards on six carries to top his 2016 rushing yards total (282) and establish a career-high (288) for the sixth-highest rushing output by a Cowboys quarterback in a single season (RAYNE MAN page 11).

Rod Smith - RB

- Rod Smith rushed six times for 47 yards and a touchdown, and caught five passes for 113 yards both career-highs and his first career receiving touchdown, a career-long 81-yard catch and score.

 Smith caught only the fourth career touchdown pass from Prescott to a running back, and he became the first not named Ezekiel Elliott.
- Smith became the ninth Cowboy running back 14th time to notch a 100-yard receiving game, and the first since Lance Dunbar totaled 100 yards against Atlanta (9/27/15) (LIĞHTNING ROD - page 14).

www.dallascowboys.com

For breaking news, press releases, historical information, statistics and rosters, visit the official website of the Dallas Cowboys, www. dallascowboys.com. Updated daily, www.dallascowboys.com has the most extensive information on upcoming games, including video of weekly press conferences and audio of weekly conference calls. The Cowboys website is also a great place to find information on the players and coaches, order tickets for upcoming games and order merchandise from the Cowboys Pro Shop.

HEAD COACHES

JASON GARRETT (66-54, 7th Year)

Jason Garrett was named the eighth head coach in Dallas Cowboys history on January 5, 2011. Garrett became the first former Dallas Cowboys player to become the team's head coach. As a backup quarterback during his playing career in Dallas, he started nine-of-23 games played and was a member of teams that won six division titles and three Super Bowl championships.

Garrett was elevated to the Cowboys top job after taking over as the team's interim head coach midway through 2010. He guided the club to a 5-3 mark to finish the season after the team started 1-7. He led Dallas to an 8-8 record, narrowly missing the playoffs and an NFC East Division title in each his first three full seasons as head coach (2011-13). Garrett guided the 2014 squad to an NFL-best tying 12-4 record, the club's 22nd Division title - 18th NFC East title - 31st postseason appearance and 34th playoff win. His team fought through adversity in 2015, especially on the injury front where they endured injuries to Tony Romo, Dez Bryant and Orlando Scandrick amongst others, while slipping to 4-12 on the season. The team bounced back under Garrett in 2016, completing the club's largest one-season turnaround in franchise history with a nine-game difference, finishing with a 13-3 record in 2016. The record included beginning the season 0-1 and going on to win 11 straight games - the longest single-season win streak in team history. Garrett's Cowboys won their second division championship with him at the helm, while earning the NFC's top overall seed and hosting an NFC Divisional Playoff Game for the first time since 2007. He was named AP Coach of the Year for his team's 2016 accomplishments.

From 2007-13, when Garrett was brought oncc as the Cowboys offensive coordinator, the unit finished among the NFL's top-10 in total offense in five of his seven years at the helm: 2013 (10th), 2012 (6th), 2010 (10th), 2009 (2nd) and 2007 (2nd). The team has set single-season records in a handful of categories, including topping 6,000 net yards for the first four times in franchise history (2009-6,390; 2011 - 6,008; 2014 - 6,138 and 2016 - 6,027). Since his arrival in 2007, not only has the team set single-season records in numerous offensive categories, but the club's cumulative numbers for gross passing yards (39,993) and total points (3,919) represent the best totals over a 10-year span in the history of the organization while the club's 58,567 total net yards are second.

JACK DEL RIO (97-95, 13th Year, 25-21 OAK)

Jack Del Rio was named the 19th head coach in Oakland Raiders history on January 15, 2015 and is in his 32nd year in the NFL, 21st season coaching and third season with the Raiders. Last year he led the Raiders to their first 12-win season since 2000 and first postseason berth since 2002. Following the team's appearance in the Wild Card Playoffs, an NFL-high seven Raiders were named to the AFC Pro Bowl squad, two earned spots on the Associated Press All-Pro First-Team and Khalil Mack was named Defensive Player of the Year. In Del Rio's first season with the Raiders in 2015, he helped the team more than double the previous year's win total. He joined the Raiders after spending three seasons (2012-14) as the Denver Broncos defensive coordinator. While with the Broncos, Del Rio was part of three-straight AFC West titles and helped lead Denver to an appearance in Super Bowl XLVIII following the 2013 campaign. Del Rio was interim head coach (weeks 10-13) in 2013 while John Fox underwent a heart procedure, posting a 3-1 record. Prior to joining the Broncos in 2012, Del Rio spent nine seasons at the helm in Jacksonville. During his head coaching tenure (2003-11), the Jaguars made two playoff appearances in 2005 and 2007, highlighted by the club's first postseason win in eight seasons with a victory against Pitts burgh in a 2007 AFC Wild Card Game. His defenses have ranked in the top-six in the NFL in yards-per-game allowed in 10 of his 20 seasons as a position coach, coordinator or head coach. During that time, Del Rio has coached 28 players to a total of 40 Pro Bowl selections. He served as Carolina's defensive coordinator in 2002 and as linebackers coach for Baltimore (1999-2001). Del Rio began his coaching career with the New Orleans Saint's under Head Coach Mike Ditka, serving as an assistant strength coach in 1997 before moving on to coach the linebackers in 1998. A veteran of 11 seasons as an NFL linebacker, he was selected in the third round (68th overall) of the 1985 NFL Draft by New Orleans and went on to make the NFL's All-Rookie Team and earn the Saints Rookie of the Year award. Following two seasons in New Orleans (1985-86) he played for Kansas City (1987-88), Dallas (1989-91) and Minnesota (1992-95). He led the Vikings in tackles for three consecutive years and was selected to the Pro Bowl in 1994. For his career, he played 160 games in the regular season and totaled 1,078 tackles 12.0 sacks and 13 interceptions.

ALL-TIME WINNING TRADITION

The Dallas Cowboys currently own the league's highest alltime regular season winning percentage by current NFL teams:

Highest Win Pe	rcen	tage - NFL	Reg	ular Seasor
Team	W	L	T	Pct.
Dallas	500	373	6	.573
Green Bay	737	559	37	.568
Chicago	748	577	42	.564
Miami	445	348	4	.561
New England	486	386	9	.557

Dallas' combined winning percentage of .572 in both the regular and postseasons is tops in the league:

Highest Win Percenta	ge - N	FL Regula	ar Sea	son & Postseason
Team	W	L	Т	Pct.
Dallas	. 534	400	6	.572
Green Bay	. 771	581	37	.570
Chicago	. 765	595	42	.562
New England	. 518	405	9	.561
Miami		369	4	.557

* Since 1972, ties have been calculated as half-win and half loss. Prior to 1972 tie games were ignored in calculating a team's winning percentage. Ties since 1972: Dallas (0), Miami (1) Chicago (1), Minnesota (3), Green Bay (7).

GETTING TO FIVE HUNDRED

The Dallas Cowboys notched the franchise's 500th regular season win after a victory at the N.Y. Giants (12/10/17). Dallas reached that mark in 879 games, second-fastest all-time in NFL history only to Chicago's league-best 863 games. The win also served as Jerry Jones' 250th regular season win as the Dallas Cowboys Owner, President and General Manager:

Fastest to 500 Wins (Regular Season) - NFL History All-Time

Team	Founded	500th Win	Gms	Win Total
Chicago	1920	11/17/85	863	748-577-42
Dallas	1960	9/28/14	879	500-373-6
San Francisco	1950	10/20/13	929	525-460-14
N.Y. Giants	1925	12/11/94	935	686-583-33
Indianapolis .	1953	12/5/16	946	505-451-7
Green Bay	1921	11/13/94	962	737-559-37
LA Rams	1937	11/18/07	969	553-558-21
Washington	1932	9/12/04	979	591-580-28
Pittsburgh	1933	9/16/07	998	612-537-20
Philadelphia.	1933	11/15/10	1,059	561-589-25
Detroit	1930	10/2/11	1,125	551-647-32
Arizona	1920	9/30/12	1,228	548-729-40

500 COMBINED WINS

With the win against New Orleans (9/28/14), the Dallas Cowboys earned their 500th team win (including postseason), becoming the 11th team in NFL history (now at 13 teams) to reach that mark. They did it in 880 games, the second-fastest team to reach that total:

Fastest to 500 Wins (Reg. & Postseason) - NFL History

Team	Founded	500th Win	Gms	Win Total
Chicago		11/17/85	870	765-595-42
Dallas		9/28/14	880	534-400-6
New England		12/4/16	911	518-404-9
San Francisco		10/9/11	937	555-480-14
N.Y. Giants	1925	10/17/93	941	710-608-33
Indianapolis	1953	9/28/14	951	527-474-7
Green Bay		10/10/93	960	771-581-37
Washington.		11/20/00	962	614-599-28
LA Rams		12/5/04	964	572-582-21
Pittsburgh	1933	12/18/04	1,002	648-561-20
Philadelphia	1933	12/28/04	1,068	580-610-25
Detroit	1930	12/12/10	1,135	558-660-32
Arizona	1920	12/11/11	1,234	555-738-40

A WINNING TREND

The Dallas Cowboys entered the 2017 season as one-of-12 teams in the league with at least 490 regular season wins. At the N.Y. Giants (12/10), Dallas became just the 12th team with 500 regular season wins with a victory over the Giants. Dallas is currently 12th on the NFL's all-time regular season wins list:

Chicago	748	LA Rams	553
Green Bay	737	Detroit	551
N.Y. Giants	686	Arizona	548
Pittsburgh	612	San Francisco	525
Washington	591	Indianapolis	505
Philadelphia	561	Dallas	500

WINNING HEAD COACH

Under Dallas Cowboys Head Coach Jason Garrett's direction, the team secured its second NFC East divisional title with a 13-3 record in 2016, and he was named AP Coach of the Year. He also had an 11-game win streak to establish the longest single-season win streak in franchise history. Garrett won his 50th regular season game at Green Bay (10/16/16) to become only the second head coach in franchise history to reach 50 wins. He tied his personal best with the club's 12th win of the season against Tampa Bay (12/18/16) - tied the second-most wins by a Cowboys head coach. It also marked Garrett's second 12-win season to give him the third-most 12-plus win seasons by a Dallas head coach. He then bettered his personal-best with his 13th win against Detroit (12/26/16), while tying Jimmy Johnson (1992) and Wade Phillips (2007) for the most wins by a Cowboys head coach in a single season.

Garrett wrapped up the 2014 regular season with a record of 12-4 - the fifth coach to reach 12 wins-or-better in a season in team history. He also secured his first NFC East Division title as the head coach. Against the N.Y. Giants (10/19/14), Garrett passed former head coaches Bill Parcells and Phillips (both with 34) with his 35th regular season win to place fourth in team history. He passed Barry Switzer (40) for third with his 41st victory at Washington (12/28/14), then tied Johnson (44) for the second-most victories at Miami (11/22/15), and passed Johnson at Washington (12/7/15).

Including his 7-6 record in the 2017 season, Garrett's current regular season record as the head coach of the Dallas Cowboys stands at 65-52, with the second-most wins all-time in team history:

Most Regular Season Wins by a Cowboys Head Coach							
Coach							
Tom Landry		250	162	6	.605		
Jason Garrett*	. 2010-17	65	52	0	.555		
Jimmy Johnson	. 1989-93	44	36	0	.550		
Barry Switzer	. 1994-97	40	24	0	.625		
Bill Parcells	. 2003-06	34	30	0	.531		
Wade Phillips	. 2007-10	34	22	0	.607		
Chan Gailey	. 1998-99	18	14	0	.563		
Dave Campo		15	33	0	.313		

*Record under Coach Garrett includes games as interim head coach in 2010 (5-3).

WAY OUT WEST

By virtue of the NFL schedule, the Dallas Cowboys faced the AFC West this season. The Cowboys last faced the AFC West in 2013 and finished 1-3 against the division. Following a 42-17 loss to Denver in Week 2, a 28-17 win over Kansas City in Week 9 and a 28-6 loss to the LA Chargers in Week 12, Dallas is 1-2 against the AFC West in 2017. The Cowboys will close out their AFC West schedule at the Oakland Raiders this week.

Dallas owns a 23-23 record against the AFC West:

Dallas vs. AFC West						
				Long	Long	Cur.
W	L	Т	Pct.	Win Str.	Loss St	tr. Str.
Kansas City 7	4	0	.636	2	1	W1
LA Chargers 6	5	0	.545	3	3	L3
Oakland 5	6	0	.455	2	3	W2
Denver5	8	0	.454	3	5	L6
Totals 23	23	0	.500	-	-	L1

FIRST TIME...LAST TIME

The first time these two clubs met was the final game of the 1974 season. The Cowboys traveled to Oakland in the their inaugural matchup and were defeated 27-23 by the Raiders on Dec. 14 in front of 45,850 to close the season at 8-6.

The last time these two clubs met was on Thanksgiving Day in 2013 - the second time the teams had met on Turkey Day. The Cowboys downed the Raiders 31-24 with 87,572 in attendance at AT&T Stadium.

2017 STATISTICAL COMPARISON

(league ran	King)	
, ,	Cowboys	Raiders
Record	7-6	6-7
Scoring Avg. (NFL rank)		20.3 (21t)
Opp. Scoring Avg. (NFL rank)	22.6 (17t)	23.3 (20)
Total Off. (NFL rank)		329.4 (19)
Rushing Off. (NFL rank)		91.5 (26t)
Passing Off. (NFL rank)	200.8 (25)	237.8 (15)
Total Def. (NFL rank)	341.6 (17)	350.8 (22)
Rushing Def. (NFL rank)	107.4 (11)	109.5 (16)
Passing Def. (NFL rank)		241.2 (25)
Kickoff Return Avg	25.7 (3)	21.5 (14)
Punt Return Avg	9.4 (10)	5.6 (27)
Turnover Margin	+2 (15t)	-10 (30)
Penalties	76 ` ´	87 ` ´
Penalty Yards	700	769
Opp. Penalties	75	80
Opp. Penalty Yards	584	719

ALL-TIME STAT COMPARISON

This week's game marks the 12th game between Dallas and Oakland. Below is a brief look into the stats of the series:

	TEAM TOTALS	
	<u>Cowboys</u>	<u>Raiders</u>
Wins	5	6
Points	256	222
Total Net Yards	3,652	3,433
Net Rushing Yards	1,425	1,302
Net Passing Yards		2,131

SINGLE-GAME TEAM-HIGHS

	Co	<u>syodwc</u>	Ra	<u>iiders</u>
Points	38	10/23/83	40	10/23/83
Total Net Yards	494	11/26/09	519	10/23/83
Net Rushing Yards	195	11/26/09	219	10/23/83
Net Rushing Yards Net Passing Yards	299	11/26/09	309	11/19/95

SINGLE-GAME INDIVIDUAL HIGHS Cowboys Raiders

Passing Yards
309 - T. Romo 11/26/09 318 - M. Wilson 10/23/83
Rushing Yards

152 - E. Smith 10/25/92 126 - L. Jordan 10/2/05 **Receiving Yards**

145 - M. Austin 11/26/09 161 - T. Brown 11/19/95

SERIES HISTORY

Dallas and Oakland have squared off 11 times, with Oakland holding a 6-5 advantage. Dallas lost the first-ever meeting, then took a win in the second. The Cowboys have taken the last two games of the series. Below is a look at the outcome of each of the 11 series games:

		Dal		I		Dal	
Date	Loc.	W/L	Score	Date	Loc.	W/L	Score
12/14/74	Oak	L	23-27	9/27/98	Dal	L	12-13
12/7/80	Oak	W	19-13	10/7/01	Oak	L	21-28
10/23/83	Dal	L	38-40	10/2/05	Oak	L	13-19
11/9/86	Dal	L	13-17	11/26/09	Dal	W	24-7
10/25/92	LA	W	28-13	11/28/13	Dal	W	31-24
11/19/95	Oak	W	34-21	l			

INSIDE THE SERIES HISTORY

Dallas and Oakland first met in 1974 and have played each other just 11 times in total.

In the 11 total games of the series there has been:

- Three games decided by double-digits all Cowboys wins
- Eight games decided by a touchdown-or-less
- A 17-point win by Dallas (11/26/09) biggest Cowboys win
- A seven-point loss by Dallas (10/7/01) biggest Cowboys loss
- One Sunday night game, one Saturday game, one season finale - all Dallas losses
- Two Thanksgiving Day Games both Dallas wins in 2009 & 2013
- 256 points scored by Dallas, 222 allowed A 2-3 home record for Dallas and 3-3 road record

SUNDAY NIGHT LIGHTS

This week's game against the Oakland Raiders is Dallas' lastof-three scheduled Sunday night **Cowboys Top Sunday**

contests in 2017

No team in the NFL has played more Sunday Night games than Dallas' 62 (N.Y. Giants are closest with 52), and Dallas' 31 wins are the most on Sunday Night by any team.

The Cowboys had a six-game Sunday Night win streak - the longest Sunday night win streak in club history - snapped in 2009. Twice, Dallas won three straight - their first

Night Opponents N.Y. Giants..... 13 Philadelphia11 Washington.....8 New Orleans..... Arizona (Phoenix).....4 L.A./St. Louis Rams...4

three Sunday Night games and three games spanning 1991-1995. The Cowboys lost eight consecutive Sunday Night games - six on the road - from 1999-2006 for their longest series losing streak. The Cowboys won three-of-four Sunday Night contests in 2016, and are 1-1 in 2017 on SNF

Dallas has played 32 Sunday Night road games (14-18). This week's matchup marks the second time the Cowboys will meet the Raiders on Sunday night, and the first since the 1983 season.

Dallas has faced the N.Y. Giants (13 times) more than any

other opponent.

PICK A DAY, ANY DAY

This week's game is Dallas' fifth and final scheduled primetime game in 2017. This season is the 12th straight in which Dallas plays threeor-more primetime games.

In total, Dallas has played in 163 primetime kickoffs - 82 Monday night, five on Thursday, one each Wednesday and Friday, 12 Saturday and 62 on Sunday. The Cowboys

Cowboys Night	Record
Monday	47-35
Wednesday	1-0
Thursday	4-1
Friday	0-1
Saturday	6-6
Sunday	
Total	

hold an 89-74 record in primetime games. Dallas' longest primetime win streak was 11 games (2006-08) and its longest losing streak was six (2010-11). Dallas won 12 straight primetime road games from 2005-09. The Cowboys were 5-1 in 2016, and are 3-1 in 2017.

PLAYER HIGHLIGHTS VS. RAIDERS

Dan Bailey - K

In one game against Oakland (11/28/13) hit a 19-yard field goal and four PATs.

Dez Bryant - WR

Caught seven passes for 61 yards and a touchdown in one game against Oakland (11/28/13).

Brice Butler - WR

Entered the NFL as a 2013 seventh round draft pick by Oakland and made 30 receptions for 383 yards (12.8 avg.) and two touchdowns in two seasons (2013-14).

Justin Durant - LB

Totaled 28 tackles, a sack, a tackle for loss and a quarterback pressure in three games while with Jacksonville (two games) and Detroit.

Benson Mavowa - DE

Spent one season with the Raiders in 2014 and tallied 15 tackles, a sack, two tackles for loss, two quarterback pressures and a pass breakup.

Alfred Morris - RB

Rushed 16 times for 71 yards (4.4 avg.) in one game against Oakland (9/29/13) while with Washington.

Orlando Scandrick - CB

In two games made nine tackles and three pass breakups. Jason Witten - TE

Caught 13 passes for 209 yards (16.1 avg.) in three games.

DATING GAME

This week's game at the Oakland Raiders is being played on Dec. 17. In the 57 years of Cowboys football, there have been seven Dec. 17 games. The Cowboys hold a 3-4 record when playing on Dec. 17. They have faced Washington, the New York Giants, the New York Jets, Miami and Tampa Bay. Dallas' first-ever Dec. 17 game came in 1961, a 34-24 loss to Washington. Its last Dec. 17 game was in 2011, a 31-15 victory over Tampa Bay:

Date	Opp/ Loc.	W/L	Score	Date	Opp/ Loc.	W/L	Score	
12/17/61	@Was	: L	24-34	12/17/95	NYG	W	21-20	
12/17/72	ŇYG	L	3-23	12/17/00	NYG	L	13-17	
12/17/78	@NYJ	W		12/17/11			31-15	
12/17/84	@Mia	L	21-28		_			

DALLAS vs. AFC

The Dallas Cowboys record against opponents in the AFC is 100-75 since the NFL merger in 1970, the most wins and best win percentage (.571) by an NFC club. Dallas finished 4-0 against the AFC North in 2016, and is 1-2 in 2017:

NFC Team With Most Wins Vs. AFC - Since NFL Merger

Team W	L	Т	Win%
Dallas100	75	0	.571
Philadelphia97	77	2	.557
San Francisco97	84	0	.536
St. Louis/L.A Rams. 90	90	0	.500
Chicago88	90	0	.494
Minnesota88	89	0	.497

AT&T STADIUM RECORD WHEN...

In 2017, the Dallas Cowboys hold a 3-4 record at home, and overall, boast a 37-34 regular season record, a 2-1 postseason record, and a 39-35 overall mark inside AT&T Stadium.

The Cowboys finished their eighth regular season in what is now AT&T Stadium with a 7-1 mark in 2016 - including a stadium-record seven-game win streak - to establish the best home record by a Cowboys team since the stadium opened in 2009:

Most Single Season Wins at AT&T Stadium - Dallas Cowboys

Season	Wins	Wins		
2016	7	7	7-1	
2009	6	5	6-2	
2011	5	4	5-3	
2013	5	3	5-3	

Dallas' first game at the venue was on Sept. 20, 2009 - a 31-33 loss to the N.Y. Giants. The club's first win came a week later with a 21-7 decision over Carolina. Overall, Dallas owns a 39-35 record - 2-1 postseason - in AT&T Stadium. Below is a breakdown of the club's record on their home turf:

Regular season	37-34
Postseason	
Overall	39-35

September	Regular	Post
October	7-11	
December	6-8	0.4
January	2-1	2-1
Playing at noon	12-8	4.4
Playing at 3:30 Playing in prime time	12-16	1-1 1-0
Thursday Saturday Sunday Monday	0-2 29-24	1-0 1-1
Fully closed stadium Fully open stadium Roof open, doors closed Roof closed, doors open	7-7 2-4	2-1
Playing against the NFC EastPlaying against the NFC (non-NFC East Playing against the AFC)13-13	1-0 1-1

Team-by-team								
Team	W	L	Pct	Team	W	L	Pct	
Arizona	0	1	.000	Minnesota	1	0	1.000	
Atlanta	Ĭ.	1	.500	New Englan		Ž	.000	
Baltimore	1	0	1.000	New Orlean		2	.333	
Buffalo		0	1.000	N.Y. Giants.	4	5	.444	
Carolina	1	1	.500	N.Y. Jets		1	.000	
Chicago		2	.333	Oakland	2	0	1.000	
Cincinnati		0	1.000	Philadelphia	3	6	.333	
Cleveland	1	0	1.000	Pittsburgh	1	0	1.000	
Denver	0	1	.000	San Francis	co0	1	.000	
Detroit		1	.667	Seattle		1	.667	
Green Bay	0	2	.000	Tampa Bay.	2	0	1.000	
Houston	1	0	1.000	Tennesseé.	0	1	.000	
Indianapolis		0	1.000	Washington	6	3	.667	
Jacksonville	0	1	.000					
Kansas City		0	1.000	Postseason				
LA/SD Chargers.	0	2	.000	Detroit		0	1.000	
LA/StL Rams	2	1	.667	Green Bay	0	1	.000	
Miami	1	0	1.000	Philadelphia		0	1.000	

Tables by tables

Dallas recently had an eight-game home win streak from Sept. 25, 2016 through Sept. 10, 2017 that tied the fifth-longest home win streak in franchise history, longest at AT&T Stadium:

Most Consecutive Home Wins - Dallas Cowboys

nsec. Wins	Dates
18	Dates 12/20/98 - 12/12/99
11	9/29/91 - 11/1/92
10	10/11/71 - 11/12/72
9	11/23/75 - 11/25/76
8	11/18/96 - 11/16/97
8	12/20/98 - 12/12/99
8	9/25/16 - 9/10/17

ON THE ROAD TO SUCCESS

Since the AFC/NFC merger in 1970, the Dallas Cowboys boast the most road wins (192) and highest win percentage (.519) in the NFL. Dallas is 4-2 in road games in 2017:

Most Road Wins Since 1970

Team	W	L	Т	Win%
Dallas1	92	178	0	.519
Pittsburgh1	88	182	1	.508
Miami1		184	1	.504
New England1	84	187	0	.496
San Francisco 1		187	1	495

The Cowboys finished the 2014 regular season with an undefeated 8-0 record on the road - the only squad with a perfect mark away from home in the NFL. The Cowboys eight road wins were the most in team history during the regular season since the NFL began a 16-game schedule. They were the second team in franchise history to win all road games in a season, joining the 1968 team, which won all seven of its road games during a 14-game season. In NFL history, they were the sixth team since the 1970 NFL merger to form a perfect 8-0 record on the road, joining the 2007 New England Patriots, the 2001 St. Louis Rams, the 1984, 1989 and the 1990 San Francisco 49ers.

Dallas continued its road victory streak into 2015, winning the first contest away from home at Philadelphia (9/20) before falling to the Saints at New Orleans (10/4) in overtime, ending the road run. Dating back to the Cowboys final road game of the 2013 season at Washington (12/22), Dallas won 10 consecutive regular season road games to tie a franchise-high with both the 2006-07 and 1968-69 squads for the longest road win streak in team history.

On the league level, the 10-game road streak also tied the seventh-longest streak in NFL history:

Most Consecutive Road Wins - NFL History

Team	Consec. Road Win
San Francisco	18, 1988-1990
New England	12, 2006-08
L.A./SD Chargers	11, 1960-61
San Francisco	
Pittsburgh	11, 2004-05
Indianapolis	
Chicago Bears	
Dallas	
New Orleans	10, 1987-88
Dallas	10, 2006-07
Dallas	10, 2013-15

SOLD OUT STADIUMS

The Cowboys have played in front of sold out stadiums in 452 of their last 454 games (including playoffs) and in 254 consecutive games. They played in front of sold out crowds in 153 consecutive games at Texas Stadium (including playoffs) - dating back to Dec. 16, 1990 against Phoenix, their last home non-sellout. Dallas opened what is now named AT&T Stadium with the largest crowd to witness a regular season NFL game with 105,121 tickets distributed and have 74 straight sellouts (including playoffs). The Cowboys have sold out each of their last 226 home games.

On the road, Dallas has played in front of sold out crowds in 126 straight games (including playoffs), dating back to its last road non-sellout - at Arizona (10/20/02).

DAK'S RECORD WHEN...

Since taking over as Dallas' starting quarterback in 2016, Dak Prescott has compiled a 20-9 regular season record in 29 career

starts, and is 0-1 in the postseason.

Below is a look at Prescott's record under several different

circumstances:

		Re	gular	Post
Playing at home: Playing on the roa	ad:	10	-4	0-1
Playing indoors: . Playing outdoors:			-5 -4	0-1
Playing against th Playing against th Playing against th	e NFC East: le NFC (non- le AFC:	7 NFC East):8	-4 -3 -2	0-1
Playing on artifician Playing on natura	al turf: I grass:		2-7 -2	0-1
Offense totals over 3 Throws for 200-29	00 yards:	3	-0	0-1 0-1
Throws only one that Completes 60.0%	n one touchd	own:1	2-3	0-1 0-1
Throws no interce Throws one interce Throws more than	ception:	2	-2	0-1
Records at least				0-1
Sacked one time- Sacked more than				0-1
September: October: November: December: January:			-2 -3 -1	0-1
Team W	L Pct	by-team Team	W L	Pct
Arizona	0 1.000 1 .000 0 1.000 0 1.000 0 1.000 0 1.000 1 .000 0 1.000	LA Rams Minnesota N.Y. Giants Philadelphia Pittsburgh San Francisc Tampa Bay Washington	0 11 02 21 21 0 02 01 0	.000 1.000 .500 .333 1.000 1.000
Kansas City1 LA Chargers0	0 1.000 1 .000	Postseason Green Bay	0 1	.000

DAKOTA THE DUDE

Dakota "Dak" Prescott's rookie season was an amazement to the league as the first-year NFL signal caller quickly proved that he belonged. At the conclusion of the regular season, he ranked in the top-five amongst league passers, as he was third in quarterback rating (104.9) and fourth in completion percentage (67.8)

and yards-per-attempt (7.99).

In 2017 Prescott is currently tied for 10th in passing touchdowns (21), 15th in quarterback rating (91.6), tied for 15th in completion percentage (63.2), 16th in passing yards (2,752), 17th in completions (252) and 18th in attempts (399):

2017 N	IFL P	assing	Leade	rs - TD	s		
Player	Att	Cmp	Pct	Yds	TD	Int	Rate
Carson Wentz, Phi	.440	265	60.2	3,296	33	7	101.9
Russell Wilson, Sea	.473	293	61.9	3,527	29	11	95.5
Tom Brady, NE	.481	324	67.4	3,865	27	6	105.2
Ben Roethlisberger	.502	318	63.3	3,744	24	13	91.1
Philip Rivers, LAC	.462	290	62.8	3,611	23	7	97.2
Alex Smith, KC	.436	293	67.2	3,507	23	5	104.4
Matt Stafford, Det	.468	307	65.6	3,683	23	9	97.9
Kirk Cousins, Was	.440	290	65.9	3,440	22	9	97.7
Jared Goff, LAR	.418	260	62.2	3,383	22	6	99.2
Dak Prescott, Dal	.399	252	63.2	2,752	21	9	91.6
Andy Dalton, Cin	.389	236	60.7	2,747	21	9	90.4

PRESCOTT TARGETS

In the midst of his young career, Dak Prescott has completed 563-of-858 passes for 6,419 yards with 44 touchdowns in 29 regular season games played behind center. Below is a breakdown of Dak's targets by position and player:

Position Breakdown							
Comp. WR337 TE132	Yds 4,215 1,273	TD 31 9	Comp. RB86 FB8	Yds 893 38	TD 4 0		
Player Com J. Witten	rer Brea Yds 1,120 1,508 1,075 1,077 573 483 103 162 86	kdown TD 7 14 9 3 3 5 0 1	A by Completions Player Com A. Morris 7 K. Smith 3 G. Escobar 3 J. Hanna 2 L. Whitehead 2 D. McFadden 2 R. Switzer 1	Yds 53 34 25 23 44 40 6 7	TD 0 0 0 1 1 0 0 0 0		

Prescott has thrown 44 touchdown passes - eighth all-time in team history. Below is a look at his individual touchdown totals:

Player	TDs	Player	TDs
Dez Bryant Cole Beasley			
Jason Witten Brice Butler	7	James Hanna Rod Smith	
Ezekiel Elliott			

*italics indicate current Cowboy

QB 1'S TOUCHDOWN BREAKDOWN

Dak Prescott has thrown 44 touchdown passes. Below is a look at Dak's touchdown totals by quarter, down and distance:

Quarter		Distance
1st Quarter 7	1st Down 16	0-9 Yards16
2nd Quarter 17	2nd Down 17	10-19 Yards12
3rd Quarter 5	3rd Down 11	20-29 Yards9
4th Quarter 14	4th Down 0	30-39 Yards2
OT 1		40-49 Yards0
		50+ Yards5

QB'S MULTIPLE TDs

In seven games last season, Dak Prescott tossed at least two touchdown scores to tie for fourth by a rookie in NFL history. After eight multi-touchdown games in 2017, he currently ranks seventh in franchise history for the most career games with at least two touchdown passes:

Multiple-touchdown games - Cowboys Career						
Player ·	Gameš i	Player Craig Morton	Games			
Tony Romo	79	Craig Morton	21			
Roger Staubach	48	Dak Prescott	15			
Danny White	44	Eddie LeBaron	14			
Trov Áikman	43	Drew Bledsoe	8			
Don Meredith	41	Steve Pelluer	8			

Prescott also notched four games with three-plus touchdown passes in 2016 that tied the most by a rookie quarterback in NFL history. It also tied the eighth-most in the NFL in 2016 by any league quarterback.

After four more in 2017, his total currently places him sixth on the team's all-time three-touchdown games list:

Three-touchdown games - Cowboys Career					
Player		Player	Games		
Tony Romo	40	Don Meredith	14		
Danny White	20	Troy Aikman	10		
Danny White Roger Staubach	17	Dak Prescott	8		

This season Prescott had a streak of three consecutive games with at least three touchdowns to tie the longest in team history:

Consecutive Games	With 3-plus TD	Passes - Dallas Cowboys
Player	Consec. Game	es Dates
Don Meredith	3	10/27/63-11/10/63
Don Meredith	3	12/11/65-9/18/66
Tony Romo	3	11/4/07-11/18/07
Tony Romo		9/28/08-10/12/08
Tony Romo		12/4/14-12/21/14
Dak Prescott		10/1/17-10/22/17

PRESCOTT RATINGS AT 100.0

Dak Prescott turned in not only one of the finest seasons by an NFL rookie quarterback in 2016, but also by any Dallas Cowboy in franchise history. His 104.9 rating was the second-highest in a single season by a Cowboys signal caller:

Highest QB Rating I	by a	Dalla	s Cov	vboy - S	ingle) Sea	ason
Player	Att	Com	Pct	Yds	ΤĎ	Int	Rate
Tony Romo (2014) 4	135	304	69.9	3,705	34	9	113.2
Dak Prescott (2016) 4	159	311	67.8	3,667	23	4	104.9
Roger Staubach (1971)2	211	126	59.7	1,882	15	4	104.8

He established the most games with a 100.0 rating by any Cowboys quarterback in a single season in team history following his 11th game with a 100.0 rating against Detroit (12/26/16):

Most Games with 100.0 QB R	ating - Dallas	Cowboys	Season
Dlaver	Camaa	Casasa	
Dak Prescott*	11	2016	
Tony Romo	10	2007	
Toný Romo	10	2014	
*denot	es rookie		

Prescott has posted five games in 2017, and his 16 career games with at least a 100.0 rating are seventh all-time in team history:

Games with 100.0 QB Rating - Cowboys Career					
Player	Games	_l Player	Games		
Tony Romo	67	Craig Morton	24		
Troy Aikman	44	Don Meredith	23		
Roger Staubach	37	Dak Prescott			
Danny White	33				

THE DAK KNIGHT RISES

In his second pro season, Dak Prescott continues to ascend the Dallas Cowboys passing charts. All-time he ranks seventh in wins (20) and completions (563), eighth in passing touchdowns (44) and passing yards (6,419) and ninth in attempts (858):

Dallas Cowboys All-Time QB Chart

Dallas Comboys A	III-TIIIC QD OIIGIL
WINS AS STARTER	PASSING YARDS
Troy Aikman 94 Roger Staubach 85 Tony Romo 78 Danny White 62 Don Meredith 47 Craig Morton 32 Dak Prescott 20	Tony Romo
ATTEMPTS	Bux 1 10000tt
Troy Aikman 4,715 Tony Romo 4,335 Roger Staubach 2,958 Danny White 2,950 Don Meredith 2,308 Craig Morton 1,308 Steve Pelluer 922 Quincy Carter 902 Dak Prescott 858	PASSING TOUCHDOWNS Tony Romo 247 Troy Aikman 165 Danny White 155 Roger Staubach 153 Don Meredith 135 Craig Morton 80 Eddie LeBaron 45 Dak Prescott 44
COMPLETIONS Troy Aikman 2,898 Tony Romo 2,829 Danny White 1,761 Roger Staubach 1,685 Don Meredith 1,170 Craig Morton 685 Dak Prescott 563	

RAYNE MAN

Rayne Dakota "Dak" Prescott has proven to be a threat with his feet during his young career, and in his second pro season his five rushing scores are tied for the most by any league quarterback in 2017. Additionally, his 24 first downs are fourth and his career-high 288 rushing yards are seventh:

2017 NFL Rushing TD Leaders - QB									
Player	Att	Yards	Avg	Long	TD	1st			
D. Prescott, Dal	45	288	6.4	21	5	24			
C. Newton. Car		585	5.8	69	5	35			
D. Kizer, Cle	61	315	5.1	20	5	23			
M. Mariota, Ten			4.9	34t	5	16			
J. McCown, NYJ		124	3.3	22	5	14			

Prescott's five rushing touchdowns in 2017 are tied for the second-most by a Dallas quarterback during a single season. Prescott notched six rushing touchdowns as a rookie to top Don Meredith (5 - 1966) for the most by a Cowboys quarterback in a single season in franchise history:

Most Rushing TDs By a D	allas	Cowboys	s QB	 Single 	Seas	on
Player	Att	Yards	Avg	Long	TD	
Dak Prescott, 2016	57	282	4.9	18	6	
Don Meredith, 1966	38	242	6.3	22	5	
Dak Prescott, 2017	39	275	7.0	21	5	

Prescott has scored 11 rushing touchdowns to become only the third Cowboys quarterback - 21st player overall - to top that mark in a career, joining Don Meredith (15) and Roger Staubach (20). He ranks third in rushing touchdowns (11), sixth in rushing yards (570) and eighth in carries (102) amongst Cowboys quarterbacks all-time:

All-Time Dallas Cowboys	QB C	areer Rus	shing	Leader	s - Y	ards
Player		Yards				
Roger Staubach					20	
Don Meredith	242		5.0		15	
Troy Aikman	327	1.016	3.1	25 27	9	
Steve Pelluer		709	5.9	27	4	
Tony Romo	238	620	2.6	21	5	
Dak Prescott		570	5.6	21	11	

He topped his 2016 total and established a single-season career best in rushing yards at the N.Y. Giants (12/10/17) and now owns the sixth-highest rushing output by a Cowboys quarterback in a single season in team history:

Most Rushing Yds By a D	allas	Cowboys	QB	- Single	Sea	son
Player	Att	Yards	Avg	Long	TD	
Roger Staubach, 1971	41	343	8.3	31	2	
Roger Staubach, 1974	47	320	6.8	29	3	
Roger Staubach, 1975	55	316	5.7	17	4	
Steve Pelluer, 1988	51	314	6.1	27	2	
Troy Aikman, 1989	38	302	7.9	25	0	
Dak Prescott, 2017		288	6.4	21	5	
Dak Prescott, 2016		282	4.9	18	6	

As a threat with his arm and his legs, Prescott has posted five career games with at least two passing touchdowns and one rushing touchdown for the second-most such games in team history by a Dallas signal caller:

Most Games w/2-Plus Pass TDs &	1 Rush TD - Dallas Cowboys
Player	Games
Roger Staubach	6
Dak Prescott	5
Don Meredith	

On the league level, Prescott's five games with at least two passing scores and at least one rushing score are the most by any quarterback over the last two seasons:

1 Rush TD - NFL 2016-17
Games
5
4
3
3
2

For his career, Prescott joins Cam Newton as the only two quarterbacks in NFL history to pass for at least 40 touchdowns and rush for at least 10 rushing touchdowns through a player's first two seasons:

QBs w/40 Pass TDs & 10 R	ush TDs - 1st	2 NFL Seasons
Player		Rush TDs
C. Newton, Car 2011-1	1240	22
D. Prescott, Dal 2016	-1744	11

IN HIS EARLY TWENTIES

At the N.Y. Giants (12/10/17), Dak Prescott topped 20 touchdowns on the season. By doing so, he became the fifth quarterback in team history to post at least two 20-touchdown seasons, and also the fifth - sixth time - to reach that mark in consecutive seasons:

Most Seasons with at least 20	Passing	TDs - Dallas Cowboys
Player	Total	Consec.
Tony Romo	7	4 (2011-14), 3 (07-09)
Danny White	4	2 (1980-81)
Don Meredith		2 (1965-66)
Roger Staubach	3	2 (1978-79)
Dak Prescott	2*	2 (2016-17)
Troy Aikman	1	,
Drew Bledsoe		
	4	

*indicates current streak

Craig Morton.....1

DAK TO THE FUTURE

The Dallas Cowboys selected Rayne Dakota "Dak" Prescott in the fourth round of the 2016 NFL Draft (135th overall). Following injuries at the quarterback position during the preseason to Kellen Moore and Tony Romo that opened the way for him to start, Prescott never looked back, setting multiple franchise rookie quarterback records along the way. He started all 16 games of the 2016 season for Dallas to become the first rookie quarterback drafted in the fourth round-or-later in NFL history to accomplish that feat, while his 13-3 record is the best in franchise history by a rookie and tied the most wins by an NFL rookie in league history.

Amongst league quarterbacks in 2016, Prescott finished the

regular season ranked third in quarterback rating (104.9) and fourth in completion percentage (67.8) and yards-per-attempt (7.99), while completing 311-of-459 passes for 3,667 yards with 23 touchdowns and four interceptions. He led all NFL rookies in wins (13), completion percentage, passing touchdowns, rating, rushing touchdowns (six) and rushing yards (282) en route to becoming the first Cowboys quarterback to be named the Associated Press Offensive Rookie of the Year.

Dallas Cowbovs Rookie Season Records Established - Dak Prescott

Team Record Set	Total
Total QB Wins	
Consec. QB Wins	
Passing Yards3	
Attempts	.459
Completions	. 311
Completion %	67.8*
Passing TDs	23
Fewest INTs Thrown	4^^
Most Pass Attempts. w/o INT	04.9"
Most Company/200 plus Doss Vds	. 1/0"
Most Games w/300-plus Pass Yds Consec. Games w/225+ Pass Yds	∠
Compa w/100 0 OP Pating	1U 11*∧
Games w/100.0 QB Rating Consec. Games w/100.0 QB Rating	I I
Games w/70.0 Completion %	o*^
Consec. Games w/70.0 Completion %	3 4*
Most Games w/2-plus Pass TDs	'
Consec. Games w/2-plus Pass TDs	5*
Most Games w/3-plus Pass TDs	4
Consec. Games w/1 TD pass and no INTs	
Consec. Games w/300+ Pass Yds, 2 TDs, 0 INTs	
Rushing TDs by QB	
Rushing Attempts by QB	57

*indicates NFL rookie record ^indicates overall team record

Dallas Cowboys Rookie Records Established - Single Game Record/Opp./Date **Record Set**

	32, vs. TB, 12/18/16
Attempts	45, vs. NYG, 9/11/16
Long Pass	83t, @ Pit, 11/13/16
Cmp. %	88.9*, vs. TB, 12/18/16
Pass TDs	
	148.3. vs. Det. 12/26/16

PASS NO PICK NFL RECORDS

Dak Prescott's 3.38 touchdown/interception ratio over the last two seasons (2016-17) is the fifth-best by any NFL quarterback:

NFL Passing Leaders, TD	/INT Ra	tio - 201	6-17
Player	TD	INT	TD/INT
Tom Brady, NE	55	8	6.88
Aaron Rodgers, GB	53	10	5.30
Aaron Rodgers, GB Sam Bradford, Min	23	5	4.60
Colin Kaepernick, SF	16	4	4.00
Colin Kaepernick, SF Dak Prescott, Dal	44	13	3.38

Prescott established numerous records as a rookie last season, including the fewest interceptions thrown to begin a career (176) in NFL history. He has continued as a record-setter during his second pro season, and thus far in 2017 Prescott has set the following records:

Dak Prescott QB Records Set - 2017	
Team Record Set	Total
Fewest INTs First 17 games	4*
Five-or-Fewer INTs in 1st 500 Attempts	4*
QB To Reach 25 TDs w/Fewest INTs	4*
Consec. Games w/3-Plus Pass TDs & Rush TD	
*indicates NFL record	
^indicates team record	

Earlier this season Prescott threw an interception in the third quarter at Denver (9/17) to end his streak of passes without an interception at 136 attempts. That was Prescott's third streak of 100-plus attempts without an interception, and the third-longest of his career (176, 171, 136, 126). He then went on a streak of 126 passes without an interception, his fourth such streak, until it ended on his eighth pass against Philadelphia (11/19). In total, Prescott owns two of the top-five longest streaks in

team history:

Most Pass Attempts w/o Player Troy Aikman	INT - Dallas	Cowboys QB
Player	Attempts	Season
Trov Aikman	216	1999
Trov Aikman	184	1995
Dak Prescott*	176	2016
Tony Romo	174	2013
Dak Prescott*	171	2016
*indicate	es rookie	

DAK ATTACK

Dallas Cowboys fourth round pick Dak Prescott commenced his assault on the Dallas Cowboys rookie record books in 2016. Starting each of the club's 16 games - the only Dallas rookie quarterback to do so - he completed 311-of-459 passes (67.8%) for 3,667 yards with 23 touchdowns and four interceptions for a 104.9 rating while boasting a 13-3 record, allowing him to make his mark as the best performance by a Cowboys rookie quarterback:

Dallas Cowboys Rookie OB Chart

Dalias Cowboys Rookie QB Chart					
ATTEMPTS Dak Prescott, 2016 459 Troy Aikman, 1989 293 Chad Hutchinson, 2002 250 Steve Walsh, 1989 219 Quincy Carter, 2001 176	QB RATING AS STARTER Dak Prescott, 2016104.9 C. Hutchinson, 200266.3 Quincy Carter, 200163.0 Steve Walsh, 198960.5 Troy Aikman, 198955.7				
COMPLETIONS Dak Prescott, 2016 311 Troy Aikman, 1989 155 Chad Hutchinson, 2002 127 Steve Walsh, 1989 110 Quincy Carter, 200190	COMPLETION PCT. Dak Prescott, 2016 67.8 Troy Aikman, 1989 52.9 Quincy Carter, 2001 51.4 Chad Hutchinson, 2002. 50.8 Steve Walsh, 1989 50.2				
PASSING YARDS Dak Prescott, 20163,667 Troy Aikman, 19891,749 C. Hutchinson, 20021,555 Steve Walsh, 19891,371 Quincy Carter, 20011,072	TOTAL QB GP/GS Dak Prescott, 201616/16 Troy Aikman, 1989 11/11 Chad Hutchinson, 20029/9 Quincy Carter, 20018/8 Steve Walsh, 19898/5				
PASSING TOUCHDOWNS Dak Prescott, 2016 23 Troy Aikman, 1989 9 Chad Hutchinson, 2002 7 Steve Walsh, 1989 5 Quincy Carter, 2001 5 Kevin Sweeney, 1987 4	WINS AS STARTER D. Prescott, 201613 (13-3) Q. Carter, 20013 (3-5) C. Hutchinson, 2002 2 (2-7) K. Sweeney, 1987 2 (2-0) R. Staubach, 1969 1 (1-0) Steve Walsh, 1989 1 (1-4)				

THE BOOK OF EZEKIEL

For only the second time in franchise history, the Dallas Cowboys used a top-five pick on a running back when they chose Ezekiel Elliott out of Ohio State with the fourth overall selection in the 2016 NFL Draft. Dallas selected Tony Dorsett with the second pick in the 1977 NFL Draft.
Elliott led the NFL in yards (1,631), attempts (322) and runs of

10-plus (48), was third in rushing touchdowns (15) - all tops by a rookie rusher - and was sixth in rushing average (5.1) in 2016.

In 2017 Elliott has 191 carries for 783 yards and eight touch-

In his first season, Elliott produced seven 100-yard rushing games - most by a Cowboys rookie, tied for seventh by a league rookie all-time and tied for the most in the NFL in 2016.

In 2017 he has added four more 100-yard outings to give him

11 for his career for fifth all-time in team history.

Dallas is 9-2 when Elliott tops 100 yards on the ground:

Ezekiel Elliott 100-yard Rush Games

	(11 total)								
Yds	Opp	W/L	Date `	Yds	Орр	W/L	Date		
159	.TB	W	12/18/16	134	CIN	W	10/9/16		
157	@GB	W	10/16/16	116	GB	L	10/8/17		
150	. @Was	s W	10/29/17	114	@Pit	W	11/13/16		
147	. @SF	W	10/22/17	107	@NYG	L	12/11/16		
140	. ČHI	W	9/25/16	104	ÑYG	W	9/10/17		
138	. @SF	W	10/2/16						
Most Career 100-Yard Rushing Games - Dallas Cowboys									

Player 100-Yard Games Emmitt Smith76 Tony Dorsett......43 DeMarco Murray19 Calvin Hill.....16

Elliott also set a franchise rookie record with 12 games with 20plus carries, which was also the most by any NFL rusher in 2016. He now has 19 career games with 20-plus carries - including seven games in 2017 - and the Cowboys are 15-4 during those contests:

Ezekiel Elliott..... 11

Ezekiel Elliott 20-plus Carry Games (19 total)

ı	Opp	Date	Att	Yds	Ŵ/L	Opp	Date	Att	Yds	W/L
ı	@Was	.10/19/17	33	150	W	TĖ	.12/18/16	23	159	W
		.9/25/16				PHI	.10/30/16	22	96	W
ı	GB	.10/8/17	29	116	L	@Ari	.9/25/17	22	80	W
ı	@GB	.10/16/16	28	157	W	@Was	.9/18/16	21	83	W
ı	@SF	.10/22/17	26	147	W	@Pit	.11/13/16	21	114	W
ı	KC	.11/5/17	27	93	W		. 10/1/17			
ı	BAL	.11/20/16	25	97	W	NYG	.9/11/16	20	51	L
ı	@NYG	12/11/16	24	107	L	WAS	.11/20/16	20	97	W
ı	ŇYG	. 9/10/17	24	104	W	@Min.	. 12/1/16	20	86	W
ı	@SF	.10/2/16	23	138	W					
ı	_					ı				

KEEP IT '100'

Ezekiel Elliott has topped the 100-yard rushing mark four times in 2017 to tie the second-most by an NFL rusher this season:

Most 100-Yard Rushing Games - NFL 2017 **Plaver** Leonard Fournette, Jac.....5 Jordan Howard, Chi.....5 Kareem Hunt, KC.....5

Ezekiel Elliott, Dal.....4 Todd Gurley, LAR.....4 Mark Ingram, NO4 LeSean McCoy, Buf.....4

Elliott had seven 100-yard rushing games in 2016, and collectively, his 11 over the past two seasons are tied for the second-most in the NFL:

Most 100-Yard Rushing Games - NFL, 2016-17 Games **Player** Jordan Howard, Chi......12 Ezekiel Elliott, Dal.....11 LeSean McCoy, Buf.....11

KING ZEKE

Ezekiel Elliott won the NFL's rushing title in 2016 despite only playing in 15 games. Elliott rushed for 1,631 yards and outpaced the second-place rusher, Chicago's Jordan Howard (1,313), by 318 yards. It marked the sixth time that a Cowboy has led the league in rushing, the third overall rusher from Dallas, joining Emmitt Smith (1991-93, 95) and DeMarco Murray (2014), and the first rookie in franchise history to win the NFL rushing title. In NFL history, Elliott became the 16th rookie, sixth in the Super Bowl era - fifth since the NFL merger - and first since Edgerrin James in 1999, to win the league's rushing title:

Dallas Cowboys To Win NFL Rushing Title						
Player	Games		Yards	Avg	TD	
Emmitt Smith, 1991	16	365	1,563	4.3	12	
Emmitt Smith, 1992	16	373	1,713	4.6	18	
Emmitt Smith, 1993	14	283	1,486	5.3	9	
Emmitt Smith, 1995	16	377	1,773	4.7	25	
DeMarco Murray, 2014	16	392	1,845	4.7	13	

Ezekiel Elliott*, 2016...... 15 *indicates rookie

322

1.631

5.1

15

On the league level, Elliott came close to challenging Eric Dickerson's 33-year old NFL rookie rushing record, but ultimately fell short, finishing with the third-highest total in league history:

Most Yards by an NFL Rookie RB - Single Season							
Player	Season	Atts	Yards	Avg	TD		
Eric Dickerson, LAR	1983	390	1,808	4.6	18		
George Rogers, NO		378	1,674	4.4	13		
Ezekiel Elliott, Dal	2016	322	1,631	5.1	15		

Elliott's totals in 2016 - 322 rushing attempts for 1,631 yards and 15 touchdowns - also placed him amongst the franchise's top-10 rushing season performances. He finished fourth in rushing touchdowns, fifth in rushing yards and 10th in rush attempts - all tops by a rookie:

Most Rush Yards by a Dalla	as Cowbo	ys RB	- Single	Season		
Player	Games					
DeMarco Murray, 2014	16	392	1,845	4.7		
Emmitt Smith, 1995	16	377	1,773	4.7		
Emmitt Smith, 1992	16	373	1,713	4.5		
Tony Dorsett, 1981		342	1,646	4.8		
Ezekiel Elliott,* 2016	15	322	1,631	5.1		
*indicates rookie						

Along the way, Elliott set numerous team - and league - rookie records:

Dallas Cowboys Rookie Season Records	Established - Ezekiel Elliott
Team Řecord Set	Total
Duching Varda	4 604

Consec. 100-Yard Rushing Games...... 4 Most Games w/20-plus Carries 12 Rushing TDs...... 15

> *indicates NFL rookie record ^indicates overall team record

ZEKE & DESTROY

Ezekiel Elliott is a focal point of the Dallas Cowboys offense. His 993 total scrimmage yards (783 rush; 210 rec.) and 49 total first downs are currently tops on the team.

Elliott established a career-high with 219 total scrimmage yards (147 rush; 72 receiving) at San Francisco (10/22/17). It was the most yards from scrimmage since DeMarco Murray logged 228 at Chicago (12/4/14). It was Elliott's second game with at least 200 yards from scrimmage to tie the fourth-most by a player in toom birton. in team history:

Most Games With 200-Plus Scrimmage Yards - Dallas Cowboys Games Player Emmitt Smith4

DeMarco Murray4 Herschel Walker 3
Tony Dorsett 2
Julius Jones 2 Ezekiel Elliott.....2

On the league level, Elliott is tied for the second-most games with 200-plus scrimmage yards over the last two seasons:

Most Games With 200-Plus Scrimmage Yards - NFL, 2016-17 Player Games

 Flayer
 Gain

 Jay Ajayi, Mia/Phi
 3

 Ezekiel Elliott, Dal
 2

 Le'Veon Bell, Pit
 2

 Julio Jones, Atl
 2

Elliott compiled 11 games with 100-plus yards from scrimmage in 2016 - tied for third by a rookie in NFL history - and his 16 total games over the last two seasons are the third-most in the NFL during that span:

Most 100-Yard Games from Scrimmage - NFL, 2016-17 Player Games

 Flayer
 Game

 Le'Veon Bell, Pit
 19

 LeSean McCoy, Buf
 17

 Ezekiel Elliott, Dal
 16

 Jordan Howard, Chi
 15
 David Johnson, Ari......15

In total, Elliott's 1,994 yards from scrimmage were the third-highest by a rookie in NFL history:

Most Yards From Scrimmage by a Rookie - NFL Season Rush Rec To Dickerson, LA Rams 1,808 404 2,2 rrin James, Ind 1999 1,553 586 2,1 **Total** 2,212 2,139 Player 363 1,994 1,631

It was also the fifth-highest by any Dallas Cowboy in a single season in franchise history:

_Most Yards From Scrimma	age by a C	owboy	- Single	Season
Plaver	Season	Rush	Rec	Total
DeMarco Murray	2014	1,845	416	2,261
Emmitt Smith	1995	1.773	375	2.148
Emmitt Smith	1992	1.713	335	2.048
Herschel Walker	1988	1.514	505	2.019
Fzekiel Flliott* Dal		1 631		1 994

*denotes rookie

LIGHTNING ROD

Rod Smith has begun to show sparks of his big-play ability for Dallas in 2017 at the running back position. The third-year veteran had his biggest impact yet in a game at the N.Y. Giants (12/10), rushing six times for 47 yards while also catching five passes for 113 yards - both career-highs - and his first career receiving touchdown on a career-long 81-yard catch-and-run. Both of his scores came in the fourth quarter as he became the first player in NFL history to have both an 80-plus yard touchdown reception

and a rushing score in the fourth quarter of a single game.

Smith became the ninth Cowboys running back - 14th time

to notch a 100-yard receiving game, first since Lance Dunbar against Atlanta (9/27/15), and the ninth-highest tally in team history:

Most Rec. Yards by a RB - Dal	las Co	wboys, Single Game
Running Back Herschel Walker	Yds	Opp/Date
Herschel Walker	170	vs Phi, 12/14/86
Herschel Walker	155	vs Was, 10/12/86

Rod Smith.....113

VS Was, 10/12/86 @ NYG, 11/2/86 @ Ari, 10/12/08 VS TB, 10/9/83 VS NYG, 9/18/66 @ LAR, 11/18/90 VS Atl, 11/5/67 @ NYG, 12/10/17 Herschel Walker148 Marion Barber128 Ron Springs126 Dan Reeves120 Emmitt Smith117 Dan Reeves 114

EAT, ZEKE, EAT

In 2016 Ezekiel Elliott posted five multi-touchdown games for the Cowboys, the most by a rookie in team history, and tied for second overall by an NFL rookie rusher.

With three multi-touchdown games in 2017 thus far, his eight games are tied for the most multi-score games - most multi-rushing touchdown games (seven) - in the league since last season:

Most Multi-Touchdown Games - NFL, 2016-17 Games Player Ezekiel Elliott, Dal8 David Johnson, Ari8 LeSean McCoy, Buf6

Elliott has two multi-rushing touchdown games in 2017 to give him seven total for his career for fifth all-time in team history:

Most Multi-Rushing TD (Games - Dallas Cowboys
Player	Games
Emmitt Smith	35
Tony Dorsett	14
Marion Barber III	10
Don Perkins	8
Ezekiel Elliott	7

At San Francisco (10/22) he recorded his second career game with at least three touchdowns (two rushing; one receiving) to become the 12th player in team history to record at least two career games with at least three touchdowns:

Most Games With 3-Plus TDs - Dallas Cowboys

Player	Game
Emmitt Smith	10
Bob Hayes	3
Calvin Hill	3
Dez Bryant	2
Frank Ćlarke	
Michael Irvin	2
Terrell Owens	2
Drew Pearson	2
Dan Reeves	2
Ron Springs	2
Duane Thomas	2
Ezekiel Elliott	

His two games with at least three scores are tied for the most in the league over the last two seasons (2016-17):

> Most Games With 3-Plus TDs - NFL, 2016-17 Player Games Ezekiel Elliott, Dal2
> Antonio Brown, Pit......2 Michael Crabtree, Oak2 David Johnson, Ari2

CHOOSE YOUR RUNNER

One of the strengths of the Dallas Cowboys is its depth at the running back position. In Dallas' stable of rushers behind 2016 league rushing champion Ezekiel Elliott are a strong mix, with veteran rusher Alfred Morris, and youth and upside with Rod Smith and Trey Williams.

Morris was signed away from divisional rival Washington in 2016 and has served as Elliott's primary back up this season. For his career, he has posted three 1,000-yard seasons, including a Redskins rookie record 1,613 rushing yards in 2012. Smith, the brother of Cowboys linebacker Jaylon Smith, was acquired off waivers from Seattle in 2015 and has seen action mainly on special teams in the last three seasons while flashing as a runner in the preseason and limited snaps in 2017. Williams is in his second stint with the Cowboys, having previously spent time on the club's roster during the 2015 season but didn't play in a game.

Below is the 2017 season and career breakdown of each player in the Cowboys group of runners behind Elliott:

2017 Dallas	Cowboys	Rus	shing	Leaders	- RBs	behind	l Elliott
Player	GP	GS	Atts	Yards	Avg	Lng	TD
A. Morris	12	4	97	485	5.0	7Ŏ	1
R. Smith	13	1	46	209	4.5	45	3
T. Williams	0	0	0	0	0.0	0	0

Career Rushing - Current Dallas Cowboys RBs							
Player	GP	ĞS	Atts	Yards 5,441	Avg	Lng	TD
A. Morris	90	68	1,244	5,441	4.4	7 0	32
R. Smith	31	1	48	214	4.5	45	3
T. Williams	2	0	2	12	6.0	12	0

RUSHING TO THE TOP

Over the last few seasons, the Dallas Cowboys have established an identity on offense with their rushing attack, finishing each of the previous three seasons (2014-2nd; 2015-9th; 2016-2nd) in the top-10 in the NFL in rushing. The Cowboys accomplished the same feat in 2016, finishing second in the league by averaging 149.8 yards-per-game.

Dallas continues to turn to its offensive strength in 2017, as the unit is third in the league in rushing yards-per-game:

2017 NFL Team Rushing Leaders - Yards-Per-Game						
Team	Att	Yards	Avg	TD	1st	Yds/Gm
Jacksonville	436	1,950	4.4	13	83	150.0
Philadelphia	407	1,859	4.5	9	94	143.0
Dallas		1,787	4.6	16	105	137.5
New Orleans	359	1,761	4.9	19	91	135.5
Carolina	397	1.749	4.4	14	97	134.5

Dallas leads the league in rushing first downs (105):

2017 NFL Team Rushing	Leaders - 1st Downs
Team	1st
Dallas	105
Carolina	97
Philadelphia	94
New Orleans	91
Baltimore	86

The Cowboys also boast the third-most rushing touchdowns (16) in the NFL:

2017 NFL Team Rushing	Leaders - Touchdowns
Team	TDs
New Orleans	19
Tennessee	17
Dallas	16

The Cowboys 50 runs of 10-plus yards are tied for second in the NFL, and their 10 runs of 20-plus yards are tied for eighth:

2017 Big Rush Plays,	, 10+ Yards - NFL
Team	10+ Yd Runs
Philadelphia	57
Dallasٰ	50
Seattle	50

2017 Big Rush Plays,	
Team	20+ Yd Runs
Philadelphia	17
Buffalo	16
New Orleans	15
Minnesota	13
Jacksonville	12
Tennessee	
Kansas City	11
Dallas	10
Carolina	10
Chicago	10
LA Chargers	
Seattle	

DRIVE FOR FIVE

Dallas currently is tied for third with 23 total drives of five-ormore minutes. The Cowboys have also posted the most touchdowns (12) and second-most points (97) during drives of five-ormore minutes:

	Off	5 Min	5 Min	5 Min	5 Min
Team	Poss.	Drives	Scores	TDs	Points
Carolina	146	25	19	8	88
Philadelphia	153	24	16	7	75
Dallas	140	23	17	12	97
Atlanta	130	23	20	10	100
Jacksonville	158	22	17	6	73

TEN PLAYS-OR-MORE

Along with the timing of their drives, the Dallas Cowboys offense also consistently put together drives of 10-or-more plays, as the unit's 12 touchdowns on 10-play drives is tied for the league lead, while their 100 total points are fourth and their 24 total drives are tied for 10th in the NFL in 2017:

Off	10-Play		10-Play	
Team Poss.		Scores	TDs	Points
San Francisco 152	27	24	8	104
Tampa Bay145	27	21	9	97
Atlanta130	26	19	9	93
Denver 160	26	20	12	107
Philadelphia 153	26	22	9	101
Carolina146	25	20	9	95
Cleveland150	25	15	8	77
Green Bay 138	25	19	10	95
New Orleans 141	25	20	7	88
Dallas140	24	18	12	100
Three teams	22			

FINISHING DRIVES WITH SCORES

The Dallas offense has scored on 53-of-140 drives for a 37.9% scoring efficency rate to place ninth in the league in 2017:

Highest Scorin	g Effec	iency Rate	- NFL 2017
Team	Poss.	Scores	Score%
New England.	. 141	69	48.9
LA Rams	. 149	71	47.7
New Orleans	. 141	64	45.4
Philadelphia	. 153	68	44.4
Pittsburgh	. 146	63	43.2
Kansas City	. 144	62	43.1
Atlanta	. 130	55	42.3
Minnesota	. 147	60	42.3
Dallas	. 140	53	37.9

Dallas has also produced the fourth-highest touchdown efficiency rate in the NFL, finishing drives with a touchdown 26.4% of the time, and also boasts the third-most touchdown drives (37):

Highest TD	Efficiency	y Rate - I	NFL 2017
Team	Poss.	TD	TD%
Philadelphia	153	43	28.1
New England	141	38	27.0
New Orleans	141	38	27.0
Dallas	140	37	26.4

RED ALERT

The Cowboys have made the most of their opportunities in the redzone in 2017, scoring a touchdown on 29-of-46 trips (63.0%) to place fourth in the league. Additionally, Dallas' 29 touchdowns in the red zone are fourth and 230 points are tied for sixth in the NFL:

Red Zone	TD Effe	ciency	Rate	- NFL	Offe	nse 20°	17
Team	Poss.	Pts	TD	TD%	FG	Score	s Pct
Philadelphia	46	242	31	67.4	9	40	87.0
Oakland	27	145	18	66.7	6	24	88.9
Green Bay	37	193	24	64.9	9	33	89.2
Dallas	46	230	29	63.0	10	39	84.8

3RD-AND-NO PROBLEM

The Cowboys offense has been successful on 74-of-165 third downs (44.8%), good for fourth in the NFL in 2017:

Third Down Conversions - NFL Offense 2017						
	3rd Down	3rd Do	wn 3rd Dowr	1		
Team	Att	Conv.	Pct.			
Atlanta	153	71	46.4			
Minnesota	176	81	46.0			
Philadelphia	192	87	45.3			
Dallas	165	74	44.8			

78

42.9

Carolina 182

WITTEN IN HISTORY

After being selected in the third round of the 2003 NFL Draft by the Dallas Cowboys, Jason Witten steadily climbed Dallas' all-time receiving yards charts and is now the club's all-time leader in receptions (1,141) and receiving yards (12,345).

He most recently topped the club's all-time receiving yards list in the 2017 season opener against the N.Y. Giants (9/10), sur-

passing Michael Irvin (11,904) at home:

Α	II-Time Cowboys Receiving	Yards List
1.	Jason Witten 12,345	(2003-17)
2.	Michael Irvin 11,904	(1988-99)
3.	Tony Hill7,988	(1977-86)
4.	Drew Pearson 7,822	(1973-83)
5.	Dez Bryant 7,333	(2010-17)

Among his 12,345 yards are 21 games in which he reached 100 yards - a club tight end record. His 21 100-yard outings are tied for fourth all-time among league tight ends since 1970:

	Cowboys	100-yard	NFL	100-yard
	Tight End	Games	Tight End	Games
1.	Jason Witter	า 21	 Tony Gonzalez 	31
2.	Doug Cosbie	4	Rob Gronkowski	25
	Jay Novacek	4	Kellen Winslow,	Sr24
	•		4. Jason Witten	21
			Antonio Gates	21

In 2012 at Atlanta (11/4) Witten surpassed Michael Irvin for the top spot on Dallas' all-time receptions chart:

All-Time Cowboys Receptions List					
1.	Jason Witten	1,141	(2003-17)		
2.	Michael Irvin	750	(1988-99)		
3.	Dez Bryant	523	(2010-17)		
4.	Drew Pearson.	489	(1973-83)		
5	Emmitt Smith	486	(1990-02)		

Among all active NFL tight ends, Witten has caught the most passes (1,141) for the most yards (12,345):

All Active Tight Ends - NFL					
	Rec.	Player	Yards		
Jason Witten 1,	141	Jason Witten	. 12,345		
Antonio Gates	916	Antonio Gates			
Greg Olsen		Greg Olsen	7,403		
Jimmy Graham	551	Vernon Davis	6,992		
Vernon Davis	542	Rob Gronkowsk			

LEADING MAN

Already placing in the top-two in career receptions and receiving yards all-time among league tight ends, Jason Witten is moving up the NFL's all-time receptions and receiving yards charts among all position players. Witten opened 2017 ranked seventh in receptions (1,089) and 27th in receiving yards (11,888).

He surpassed Tim Brown (1,094) for sixth on the league's all-time receptions list against the N.Y. Giants (9/10). At Denver (9/17) Witten moved up to fourth past Cris Carter (1,101) and Marvin Harrison (1,102).

Amongst league receiving yards leaders, Witten topped Derrick Mason (12,061) and Hines Ward (12,083) for 24th against Green Bay (10/8), Charlie Joiner (12,146) for 23rd at San Francisco (10/22), Brandon Marshall (12,215) for 22nd at Atlanta (11/12) and Jimmy Smith (12,287) for 21st against the LA Chargers (11/23):

,	NFL Career Receptions Leaders		NFL Career Receiving Yards Leaders
1.	Jerry Rice 1,549	1.	Jerry Rice22,895
2.	Tony Gonzalez 1,325	2.	Terrell Owens15,934
3.	Larry Fitzgerald* 1,212		Larry Fitzgerald* .15,311
4.	Jason Witten* 1,141		
	ŕ	19.	Irving Fryar12,785
			Art Monk12,721
		21.	Jason Witten*12,345

^{*} indicates active players

CLIMBING THE TE CHARTS

Since entering the league in 2003, Jason Witten has provided Dallas with the full package at tight end. In his 15th season, Witten has caught 1,141 passes for 12,345 yards - both franchise bests - and 68 touchdowns. He is the NFL's second all-time leading tight end in career receptions and receiving yards:

	· · · · · · · · · · · · · · · · · · ·
NFL Career Receptions Leaders (TEs)	NFL Career Receiving Yards Leaders (TEs)
 Tony Gonzalez 1,325 Jason Witten* 1,141 Antonio Gates* 916 Shannon Sharpe 815 Ozzie Newsome 662 	1. Tony Gonzalez 15,127 2. Jason Witten* 12,345 3. Antonio Gates* 11,371 4. Shannon Sharpe 10,060 5. Ozzie Newsome 7,980 active players

<u>TE's</u> TDs

Jason Witten topped Billy Joe DuPree (41) for the most receiving touchdowns by a Dallas Cowboys tight end against Chicago (10/1) in 2012:

All-Time Cowboys Receiving Touchdown List - Tight Ends

1.	Jason Witten68	(2003-17)
2.	Billy Joe DuPree41	(1973-83)
3.	Doug Cosbie30	(1979-88)
4.	Jay Novacek22	(1990-95)
5.	Pettis Norman 14	(1962-70)

Since then, he has moved up Dallas' all-time receiving touchdowns chart, and he recently surpassed Michael Irvin (65) at San Francisco (10/22) for third amongst all Cowboys receivers:

All-Time Cowboys Receiving Touchdown List

1.	Dez Bryant	73	(2010-17)
	Bob Hayes		(1965-74)
	Jason Witten		(2003-17)
4.	Michael Irvin	65	(1988-99)
5.	Tony Hill	51	(1977-86)

MORE TE's TDs

Amongst all NFL tight ends, Jason Witten is currently tied for fourth on the league's all-time receiving touchdowns list at the position, third amongst active tight ends:

Tight End			Tight End		
Antonio Gates* 1	112	2003-17	Vernon Davis*	59	2006-17
Tony Gonzalez	111	1997-13	Wesley Walls	54	1989-03
R.Gronkowski*			Dallas Clark		
Jason Witten*	.68	2003-17	Dave Casper	52	1974-84
Jimmy Graham*	.68	2010-17	Greg Olsen*	52	2007-17
Shannon Sharpe			Ben Coates	50	1991-00
Jerry Smith					

*indicates active player

JASON WITTEN VS. THE AFC WEST

This week the Dallas Cowboys take on the Oakland Raiders as the team closes out play against the entire AFC West division in 2017. Veteran Jason Witten has faced the Raiders three times during his career and has tallied 13 receptions for 209 yards.

Below are Witten's totals against all AFC West foes:

Team G	P Rec	Yds	Avg	TD
Denver	4 30	331	11.Ŏ	3
Kanas City	4 16	157	9.8	1
LA Chargers	4 17	148	8.7	0
Oakland		209	16.1	0
Totals1	5 76	845	11.1	4

THAT'S A BUNCH OF WITT

After coming into the league as Dallas' third round draft pick in 2003, Jason Witten has strung together a Hall of Fame career. He has appeared in the most Pro Bowls by a Cowboys tight end (10, seven consecutive - 2004-10 and three consecutive 2012-14), and is tied for the second-most by any Dallas player in team history, is tops on the club's all-time receptions and receiving yards charts. In 2012 he took the top spot on the club's receptions chart from Michael Irvin at Atlanta (11/4). Witten took 151 games to reach the top of the team's receptions chart which was faster than Irvin (159). When compared to the two other NFL tight ends with at least 750 catches - Tony Gonzalez and Shannon Sharpe - Witten also reached the mark faster - Gonzalez (163 games), Sharpe (169).

He surpassed 1,000 career receptions at Washington (12/7/15) with five catches against the Redskins, reaching that mark in his 203rd game to become the sixth-fastest NFL player to do so, and

the fastest tight end.

In 2012 Witten notched a club-record 18-catch game against the N.Y. Giants (10/28). His 18 receptions tied for third in a game in NFL history and were the most by a tight end in league history:

Single-Game Cowboys Receptions					
Player	No.	Opp (Date)			
Jason Witten	18	NYG (10/28/12)			
Jason Witten	15	@ Det (12/9/07)			
Jason Witten	14	@ NYG (12/6/09)			
Lance Rentzel	13	Was (11/19/67)			
Jason Witten	13	Chi (10/1/12)			
Dez Bryant	13	@ Bal (10/14/12)			

Single-Game Receptions					
NFL History		NFL History (TEs)			
Player	Rec.	l Player	Rec.		
Brandon Marshall	21	Jason Witten	18		
Terrell Owens	20	Jason Witten	15		
Brandon Marshall	18	Zach Ertz	15		
Jason Witten	18	Kellen Winslow	15		

Witten hauled in 10 passes at Denver (9/17) to mark his 11th career game with 10-or-more receptions - most by a Dallas Cowboy and the second-most by any NFL tight end:

Most Career Games w/10-plus Receptions - Dallas Cowboys		
Player	Games	
Jason Witten	11	
Michael Irvin	7	
Miles Austin	5	
Dez Bryant	4	

40x14

Jason Witten is known to be a reliable source for receptions for a quarterback. Nine games into the 2017 season Witten once again hit the 40-catch mark after seven receptions at Atlanta (11/12). He became the eighth player to post 14 seasons with at least 40 receptions, and with 14 consecutive seasons, he is one of five players - second tight end - to reach that milestone:

Most Consecutive 40-plus Catch Seasons - NFL			
Player	Total	Consec.	Years
Tony Gonzalez (TE)	16	16	1998-13
Terrell Owens (WR)	14	14	1997-10
Anguan Boldin* (WR)	14	14	2003-16
Larry Fitzgerald* (WR)	14	14	2004-17
Jason Witten* (TE)	14	14	2004-17
*indicates current streak			

50x14

With seven catches against the LA Chargers (11/23), Jason Witten topped 50 catches for the 14th season to become the fifth player in NFL history to do so. He also became the fourth player - second tight end (Tony Gonzalez) - in NFL history to post 14 consecutive seasons with 50-or-more receptions:

Most Consecutive 50-Plus Catch Seasons - NFL			
Player	Total	Consec.	
Tony Gonzalez (TE)	16	16	
Anguan Boldin	14	14	
Larry Fitzgerald	14	14	
Larry Fitzgerald Jason Witten (TE)	14	14	

60x13

Against Tampa Bay (12/18/16), Jason Witten caught 10 passes to allow him to surpass 60 catches for the year - his 13th overall and 13th consecutive season with 60 receptions.

Witten became the third NFL player - second tight end - in league history with at least 13 60-plus catch seasons. He is also only the second player - second tight end - with 13 straight. Witten is the only Dallas Cowboy with 13 60-catch seasons:

60-Plus Catch	Season	s - NFL
Player		Consec.
Jerry Rice	17	11
Tony Gonzalez	15	15
Jason Witten	13	13

70x9

Jason Witten topped 70 catches against the N.Y. Jets (12/19/15). Witten has nine overall and seven consecutive 70-catch season - both second all-time among league tight ends:

70-Plus Catch Seasons by a Tight End				
Tight End		Consec.		
Tony Gonzalez	14	11		
Jason Witten	9	7		
Antonio Gates	6	4		
Shannon Sharpe	5	2		

80x6

With his nine catches on Thanksgiving Day against Washington (11/22/12), Jason Witten passed 80 catches for the sixth time in his career. Witten's six 80+ catch seasons are second to Tony Gonzalez (eight) for the most by a tight end in league history.

	80+ Catch
Tight End	Seasons
Tony Gonzalez	8
Jason Witten	6
Todd Christensen	4
Jimmy Graham	4
Kellen Winslow, Sr	3
Shannon Sharpe	3

90x4

Jason Witten reached 90 catches in 2012 for the fourth time in his career. Witten's four 90-catch seasons are second to Tony Gonzalez (five) for the most 90-catch seasons by a tight end in league history. Witten had 90-plus catches in 2009 and 2010 to join Gonzalez as the only tight ends with consecutive 90-catch seasons.

90-Catch Seasons (Tight Ends)				
Tight End Rec	Year	Tight End	Year	
Jason Witten 110	2012		2009	
Tony Gonzalez 102	2004	Jason Witten 94	2010	
Dallas Clark 100	2009	Delanie Walker 94	2015	
Tony Gonzalez 99	2007	Tony Gonzalez 93	2000	
Jimmy Graham 99	2011	Tony Gonzalez 93	2012	
Ben Čoates 96	1994	T. Christensen 92	1983	
Tony Gonzalez 96	2008	Rob Gronkowski 90	2011	
Jason Witten 96	2007	Martellus Bennett. 90	2014	
T.Christensen 95	1986			

100x21

Jason Witten holds the club tight end record with 21 career 100-yard games:

Witten's 100-yard games

Yds Opp Date	Yds Opp Date	Yds Opp Date
167 NYG 10/28/12	121 DEN 10/6/13	110 PHI 9/15/08
156 @NYG12/6/09	117 @Was 12/27/09	110 @NYJ 9/11/11
140 WAS 12/19/10	116 NYG 9/9/07	108 PHI 12/2/12
138 @Det 12/9/07	115 Sea 11/27/08	107 Oak 11/26/09
135 PHI 12/29/13	113 PHI 12/16/07	103 @Buf 10/8/07
134 @Cle 11/6/16	112 @GB 10/24/04	102 @SF 9/18/11
133 PHI 11/15/04	112 CHI 10/1/12	102 MIN 11/3/13

Top-Five Dallas Cowboys Tight End Receiving Days Player Yards Opp Date Jason Witten 167 NYG 10/28/12 Doug Cosbie 159 @Det 9/15/85 Jason Witten 156 @NYG 12/6/09 Jason Witten 140 WAS 12/19/10 Jason Witten 138 @Det 12/9/07

500x13

Jason Witten's 37 yards against Baltimore (11/20/16) put him over the 500-yard mark. The 2016 season was Witten's 13th career and 13th consecutive 500-yard season. He is the eighth NFL player - third tight end - with 13 career and 13 straight. He is the only player in team history with 13 500-yard seasons.

500-plus yard seasons NFL Tight End Cowboys History yer Tot Consec. Player Consec. Tot **Player** Jason Witten.. 13 Tony Hill......9 Tony Gonzalez.... 16 16 **13 13** Jason Witten 13 13 Drew Pearson ... 9 8 Antonio Gates13 8 Michael Irvin

600x13

Jason Witten topped 600 yards for the 2016 season with a 51-yard performance against Tampa Bay (12/18/16). Witten has reached the 600-yard mark 13 times overall and consecutively. His 13 overall are second all-time among league tight ends and second for consecutive seasons among the same group. His 13 are the most in team history:

600-plus yard seasons				
NFL Tight En	d ·	Cowboy		
Player Tot	Consec.	Player	Tot	Cónsec.
Tony Gonzalez16	16	Jason Witte	n13	13
Jason Witten13	13	Michael Irvin	9	8
		Tony Hill		4
		Bob Hayes	7	7
		Drew Péarso	n7	6

700x12

Jason Witten had 58 yards against Washington (1/3/16) to put him over 700 yards for the 12th time in his career and 12th consecutive season. He is the second tight end in NFL history to reach 12 seasons, and the first to do it in 12 straight. He also has the most overall and most consecutive 700-plus yard seasons in team history:

7	700-plus ya	rd seasons	
NFL Tight E	nd ˙ Š	Cowboys H	istory
	Consec.		Consec.
Tony Gonzalez 14	11	Jason Witten 12	12
Jason Witten 12	12	Michael Irvin 8	8
		Tony Hill8	4
		Drew Pearson6	6
		Dez Bryant 6	4

800x7

With a 135-yard game against Philadelphia (12/29/13), Jason Witten reached the 800-yard mark for the season for the eighth time in his career. He had a streak of seven consecutive 800-plus yard seasons, tying Tony Gonzalez for the most all-time among tight ends. His eight total is good for second:

800-plus yard sea Tight End	sons (N	FL tight end)
Tight End	Total	Consec.
Tony Gonzalez	13	7
Jason Witten	8	7
Antonio Gates	7	4
Shannon Sharpe	6	2

900x6

Jason Witten reached the 900-yard mark in 2012 during Week 15. He has topped 900 yards seven times in his career and in six straight seasons. His seven are second to Tony Gonzalez (nine) while his six straight are tied with Gonzalez':

900-plus yard seas	sons (N	FL tight end)
Player	Totaí	Consec.
Tony Gonzalez	9	6
Jason Witten	7	6
Antonio Gates	5	4

1,000x4

Jason Witten closed out the 2012 season with 1,039 yards - second on the team and tops among league tight ends. It was his fourth career 1,000-yard season. Witten tied Tony Gonzalez for the most 1,000-yard seasons by a tight end in league history:

1,000-plus yard seaso	ns (NFL tight end)
Tight End	Seasons
Tony Gonzalez	4
Jason Witten	4
Five players	3

CATCH STREAK COMES TO AN END

Dating back to Nov. 16, 2008, Jason Witten made at least one catch in 130 consecutive games, most in franchise history. He passed Michael Irvin (117) with one catch at Buffalo (12/27/15) for the all-time record. The last game that Witten did not have a catch was at the N.Y. Giants (11/2/08), and during that time he posted 678 receptions for 7,236 yards (10.7 avg.) and 39 touchdowns until that streak came to an end at Minnesota (12/1/16) when he failed to make a reception for the first time in 130 games. Dez Bryant also had an 85-game streak that ended at Philadelphia (1/1/17):

Most Consecutive Games, Pass	Reception	- Dallas Cowboys
Player	Games	Years
Jason Witten		2008-16
Michael Irvin		1990-98
Dez Bryant	85	2010-16

I AM IRON MAN

Jason Witten is in his 15th season - all with the Cowboys - to tie Ed Jones (1974-78, 1980-89), Bill Bates (1983-97) and Mark Tuinei (1983-97) for the most seasons played in team history. He has played in a team-record 232 consecutive games out of a possible 236 games in his career, missing just one game due to a broken jaw against Arizona (10/5/03), and it is currently the second-longest streak amongst all active NFL players:

Most Consecutive Games	Played - Dallas Cowboys
Player	Games
Jason Witten, 2	003-17*232
Bob Lilly, 1961-7	4196
Dale Héllestrae,	1990-02176
*indicates c	urrent streak

Witten overtook Ed Jones (224) for the most career games played in team history at Denver (9/17/17) and is now at 236:

Most Games Playe	d - Dallas Cowboys
Player	Games
Jason Witten, 2 Ed Jones, 1974-7	003-17236
Ed Jones, 1974-7	8, 1980-89 224
Bill Bates, 1983-	97217

Witten also has a current streak of 176 consecutive games started, and it is the second-longest active streak in the NFL:

	-
Most Consecutive Games	Started - Dallas Cowboys
Player	Starts
Jason Witten, 2	006-17*176
Lee Roy Jordán,	1966-76154
Cornell Green, 1	964-74145
*indicates c	urrent streak

He has made 226 career starts for the most in team history:

Most Games Started	- Dallas Cowboys
Player	Starts
Jason Witten, 200	03-17226
Ed Jones, 1974-78	, 1980-89203
Fmmitt Smith 199	n-2002 199

WITTEN AT 700 AND 8,000

In 2012 Jason Witten became the third tight end in league history to reach 700 career receptions (9/16). He did it in 145 career games - the fastest of the previous two.

Tight Ends games to 700 career receptions Player **Games** Jason Witten...... 145 Tony Gonzalez 154 Shannon Sharpe...... 178

Witten then topped 8,000 career yards (10/1) to become the third tight end to reach the mark. He did it in 147 games - the fastest of the previous two. Antonio Gates then bettered Witten's speed to 8,000 yards, reaching the mark in his 137th game on Oct. 15:

Tight Ends games to 8,000 career receiving yards Player Games Antonio Gates137

Jason Witten.....147 Tony Gonzalez149

WITTEN AT 800 AND 9,000

In the 2012 season finale, Jason Witten caught his 800th career pass. He became just the third tight end in league history to reach that figure. He reached 800 in 159 games - faster than the previous two. Witten entered 2013 52 yards shy of 9,000 career yards, and he became the third tight end in NFL history to reach the mark with a touchdown catch in the second quarter of the opener. He again did it faster than the previous two:

Tight Ends games to 800 receptions and 9,000 yards 800 Rec. 9,000 yards

Player	Games	Player	Games
Jason Witten	159	Jason Witten	160
Tony Gonzalez	171	Tony Gonzalez.	163
Shannon Sharpe	202	Shannon Sharp	e 183

WITTEN AT 900 AND 10,000

On a 34-yard catch in the third quarter against Houston (10/5/14), Jason Witten hit 10,000 career receiving yards. By reaching that milestone, he became the third tight end in NFL reaching that milestone, he became the third tight end in NFL history, the 41st overall player in league history and the second Dallas Cowboy (Michael Irvin) to reach that mark. Witten reached the 10,000-yard plateau in his 180th career game to become the second-fastest tight end to get to that point. The very next week at Seattle (10/12), Witten caught two passes to up his career total receptions to 900, becoming only the second tight end in NFL history, first Dallas Cowboy and 16th overall player to do so. He reached that mark in his 181st game, the fastest tight end - and eighth-fastest player overall - in NFL history to reach that mark. Witten also became only the 16th player in NFL history to reach Witten also became only the 16th player in NFL history to reach both 900 career receptions and 10,000 career receiving yards:

Tight Ends games to 900 receptions and 10,000 yards 900 Rec. 10.000 vards

000 1100.		10,000 yarao	
Player	Games	Player	Games
Jason Witten	181	Tony Gonzalez	<u> 177</u>
Tony Gonzalez	188	Jas'on Witten.	180
Shannon Sharpe.	203		

WITTEN AT 1,000 AND 11,000

Jason Witten reached 11,000 career receiving yards after posting 36 yards against Carolina (11/26/15). He became only the second tight end in NFL history, 32nd overall player in league history and the second Cowboy (Michael Irvin) to reach that plateau. Witten reached 11,000 career yards in his 202nd game to serve as the second-fastest tight end to get to that mark. In his next game at Washington (12/7/15), Witten crossed the 1,000 career reception mark after hauling in five passes. By doing so, he became the 12th player in NFL history, second tight end and first Cowboy, while becoming the sixth-fastest player - fastest tight end - to reach that mark. He also became the 12th player in NFL history to reach both 1,000 career receptions and 11,000 career receiving yards: receiving yards:

Tight Ends games to 1,000 r		eceptions and 11,0	00 yards
1,000 Rec.		11,000 yar	ds
Player	Games	Player	Games
Jason Witten	203	Tony Gonzalez	191
Tony Gonzalez	207	Jason Witten	202

WITTEN AT 1,100 AND 12,000

Jason Witten hit more career receiving marks at Denver (9/17/17) with his 1,100 reception and 12,000 receiving yards. He became only the second NFL tight end (Tony Gonzalez – 15,127) to reach 12,000 career receiving yards, the first Dallas Cowboy and the 26th overall player in NFL history. He reached 12,000 career receiving yards in his 225th game - second-fastest by a tight end in NFL history (Gonzalez - 210). He became the fastest tight end in NFL history - second overall to hit that mark - to reach 1,100 receptions - doing it in 225 games compared to Gonzalez's 1229 games. 229 games:

Tight Ends games to 1,100 receptions and 12,000 yards 1,100 Rec. 12,000 vards

1,100100.		12,000 yarao	
Player	Games	Player	Games
Jason Witten	225	Tony Gonzalez	210
Tony Gonzalez	229	Jason Witten	225

BY DEZIGN

Dallas traded up in the 2010 NFL Draft to select Dez Bryant in the first round with the 24th overall pick, the Dallas Cowboys have seen nothing but production from the wide receiver. Bryant has steadily improved in each season of his career while earning three Pro Bowl nods (2013-14, 16).

His most successful seasons came in 2012-14. In 2012 he led the team with 1,382 yards (fourth in club history) and 12 touchdowns (tied for fifth) on 92 catches (seventh), then in 2013 was the team leader in receptions (93) yards (1,233) and touchdowns (13). He continued in 2014 where he left off, leading the team with 88 receptions for 1,320 yards and a franchise-best 16 touchdowns.

Bryant leads the team with 61 catches for 712 yards and six scores in 2017. This season he established a franchise record after

hauling in his 72nd touchdown against Washington (11/30).

In his eighth season, Bryant's totals place him in the top-five of the team's career receiving charts with 523 receptions for 7,333 yards and a franchise-record 73 touchdowns:

Dallas Cowboys All-Time Receiving Leaders

1/C/Chrinia		Iaius	
Player (Years)	Rec	Player (Years)	Yds
Jason Witten (2003-17).		Jason Witten (2003-17)	
Michael Irvin (1988-99)	. 750	Michael Irvin (1988-99	3).11,904
Dez Bryant (2010-17)	. 523	Tony Hill (1977-86)	7,988
Drew Pearson (1973-83).	489	Drew Pearson (1973-8	3). 7,822
Emmitt Smith (1990-02)	486	Dez Bryant (2010-17)) 7,333
		*	

Touchdowns Player (Years)	TDs
Dez Bryant (2010-17)	73
Bob Hayes (1965-74)	71 68 65

88, <u>88, 88</u>

With the selection of Dez Bryant in the first round of the 2010 NFL Draft, the Dallas Cowboys added to their lineage of home-grown talent at wide receiver. Bryant was issued the jersey num-ber 88 to follow in the footsteps of two of the previous 88s in club history - Drew Pearson (1973-83) and Michael Irvin (1988-99). In Dallas, Bryant has looked to follow in the footsteps of two former great 82's who finished their carroers ranking attents the all

In Dallas, Bryant has looked to follow in the footsteps of two former great 88's who finished their careers ranking atop the all-time career receiving lists for the Cowboys. Pearson made 489 receptions (fourth) for 7,822 yards (fourth) and 48 touchdowns (seventh) in 156 career games, while Irvin played in 159 games and caught 750 passes (second) for 11,904 yards (second) and 65 touchdowns (fourth).

In the 2017 season, Bryant has made 61 receptions for 712 yards and six touchdowns. He has 523 receptions (third) for 7,333 yards (fifth) and 73 touchdowns (first) during 110 career games. Below is a comparison between the Cowboys 88s after 110 games.

games:

GP	Rec	Yds	Avg	TD
Drew Pearson 110	360	6,062	16.8	35
Michael Irvin 110	517	8,366	16.2	50
Dez Bryant 110	523	7 333	14 0	73

DEZ-STRUCTIVE

Since entering the league as the Dallas Cowboys first round draft choice in 2010, Dez Bryant has continued his rise each season as arguably one of the league's best receivers. He has reached the century mark in 18 career games, and has steadily improved his output in each season of his early pro career.

He added three 100-yard outings in 2016. To date, Bryant's 18 career 100-yard outings are good for sixth in team history:

Career 100-Yard Receiving Games - Dallas Cowboys Player Games Michael Irvin 47

Tony Hill 26 Bob Hayes 23 Jason Witten 21 Drew Pearson..... 19 Dez Bryant..... 18

Dez Bryant 100-yard Games (18 total)

Yds Opp	Date `	ı Yds Opp	Date
224 NO	12/23/12	114 @Phi	12/14/14
158 @Jac	11/9/14	113 PHI	10/30/16
153 GB	12/15/13	110 NYG	10/28/12
151 NYG	10/19/14	110 @Phi	10/20/13
145 CLE	11/18/12	105 ČHI	10/1/12
145 WAS	11/22/12	104 @NYG	11/14/10
141 @KC	9/15/13	104PHI	11/8/15
141 DEN	10/6/13	103@Ten	9/14/14
116 @Pit	11/13/16	102@Was	9/18/16

A GRAND FOR DEZ

With six catches for 82 yards at Chicago (12/4/14), Dez Bryant topped 1,000 yards on the season for the third time in his career. He accomplished the feat in 2012 with 1,382 yards, and had 1,233 in 2013. Bryant's 1,000-yard season in 2014 marked the 31st in franchise history, and he became the 12th different Cowboy to top 1,000 yards in a season. His mark of 1,320 yards in 2014 tied for seventh in a season in team history:

Dallas Cowboys 1,000-yard Seasons

Player	Yards	Year	Player	Yards	Year
Michael Irvin	1,603	1995	Raghib Ismail.		1999
Michael Irvin		1991	Drew Pearson	1,087	1974
Michael Irvin	1,396	1992	Tony Hill	1,062	1979
Dez Bryant	1,382	2012	Michael Irvin	1,057	1998
Terrell Öwens .	1,355	2007	Tony Hill	1,055	1980
Michael Irvin	1,330	1993	Terrell Owens	1,052	2008
Miles Austin	1,320	2009	Terry Glenn	1,047	2006
Dez Bryant	1,320	2014	Frank Clarke	1,043	1962
Michael Irvin	1,241	1994	Miles Austin	1,041	2009
Dez Bryant		2013	Jason Witten	1,039	2012
Bob Hayes	1,232	1966	Jason Witten		2009
Michael Irvin		1997	Drew Pearson	1,026	1979
Terrell Owens .		2006	Lance Rentzel		1968
Jason Witten		2007	Bob Hayes		1965
Terry Glenn		2005	Jason Witten	1,002	2010
∣ Toný Hill	1,113	1985			

FASTEST TO 500

After hauling in six passes against Kansas City (11/5), Dez Bryant moved past the 500 career receptions plateau. By doing so, he became the third player in team history to reach that mark and by doing it in his 105th career game, he became the fastest player in team history to get there: player in team history to get there:

Fastest to 500 Career Rece	ptions - Dallas Cowboys
Player	Games
Deź Bryant	105
Jason Witten	
Michael Irvin	108

88 GOOD FOR 50

Dez Bryant reached 50 receptions on the season for the sixth time of his career against the LA Chargers (11/23). His six seasons with 50 catches ranks third all-time in team history:

Most Seasons With 50 Rece Player	ptions - Dallas Cowboys Seasons
Jason Witten	14
Michael Irvin	
Dez Bryant	6

88 GOOD FOR 60

Dez Bryant reached 60 receptions on the 2017 season for the fifth time of his career - first since 2014 - at the N.Y. Giants (12/10). His five seasons with 60 catches ranks third all-time in team history:

Most Seasons With 60 Rec	eptions - Dallas Cowboys
Plaver	Seasons
Jason Witten	13
Michael Irvin	8
Dez Bryant	5

'X' MARKS THE SPOT

At Arizona (9/25) Bryant played in his 100th career game and caught his 69th career touchdown - sixth-most by any NFL receiver all-time during their first 100 games:

Most Receiving TDs at 100 Games Player	TDs
Jerry Rice	87
Don Hutson	86
Randy Moss	84
Lance Alworth	78
Rob Gronkowski*	
Dez Bryant*	69

*Indicates current player

In 2014 Dez Bryant found the endzone a franchise-high 16 times to lead the NFL. He finished the 2013 season with 13 scores to tie for third in the league, was third in 2012 with 12 touchdowns, tied for sixth in 2011 with nine and logged six scores in 2010 - third amongst rookies. Bryant led the team in 2016 with eight touchdowns, and he has six in 2017.

Since entering the league in 2010, Bryant's 73 scores are the second-most receiving touchdowns - most by a wide receiver - in the NFL during that timespan:

> Most Receiving TDs since 2010 - NFL Player TDs Rob Gronkowski, NE (TE) 75 Dez Bryant, Dal 73

DEZZLING PERFORMANCES

Dez Bryant has recorded the most multi-touchdown receiving games in a single season in franchise history with four in both the 2012 and 2014 seasons, while also recording three games in 2013.

In 2016 Bryant notched two multi-score games, including the 15th of his career that tied Bob Hayes (15) for the most in franchise history after hauling in two more against Detroit (12/26):

> **Dallas Cowboys Multi-TD Rec Games** Cowboys Season Cowboys Career

COMPONS Season		COWDOYS Career		
Player	Games	Year	Player	Games
Dez Bryant			Bob Hayes	15
Dez Bryant			Dez Bryant	15
Frank Clarke			Frank Clarke	
Frank Clarke			Tony Hill	
Bob Hayes			Michael Irvin	
Bob Hayes	3	1966	Drew Pearson	
Bob Hayes	3	1967	Lance Rentzel	
Bob Hayes			Terrell Owens	6
Terrell Owen				
L. Robinson				
Dez Bryant	3	2013	l	

BRYANT GOES THE DISTANCE

Dez Bryant hauled in a 50-yard touchdown in the second quarter at the N.Y. Giants (12/10/17) to notch his 10th career score to travel over 50 yards. With that catch, he became the fourth Cowboy - tied for the third-most - to post 10-or-more receiving touchdowns over 50 yards in a career:

Most 50-Plus Yard TD Rec	eptions - Dallas Cowboys
Player	Seasons
Bob Hayes	19
Frank Clarke	
Michael Irvin	10
Dez Bryant	10

FOLLOW THE LEE-DER

Dallas Cowboys linebacker Sean Lee returned to the field in 2015, this time coming back from a torn ACL he suffered in a spring practice that took away his 2014 season. Before that, Lee had bounced back in 2013 to tally a team-best 123 tackles after

landing on Reserve/Injured with a toe injury in 2012.

Having manned the middle linebacker spot since his rookie season, Lee moved to a new position in 2015 with a shift over to the weakside spot to further utilize his speed and playmaking ability in the Cowboys 4-3 defense. Lee led the squad with a 156 tackles along with his first career sacks (2.5), a team-high 11 tackles for loss six pressures, an interception and five page breaking. les for loss, six pressures, an interception and five pass breakups. He was named to his first Pro Bowl as an injury replacement for

Justin Houston (Kansas City).

Lee led the 2016 team with 174 tackles and 12 tackles for loss - both career-highs - along with four quarterback pressures, two pass breakups and a fumble recovery. In 2017 he is currently second on the team with 82 tackles along with a team-high tying sight tackles for loss with two prossures.

eight tackles for loss with two pressures.

Lee notched his fifth career game with at least 20 tackles with 20 stops at the N.Y. Giants (12/10):

Sean Lee 20-plus Tackle	Games -	Cowbo	oys (coaches film)
Game	ST	AT	TT
@ Sea, 9/16/12	15 -	6 –	21
@ SD, 9/29/13			
vs Was, 11/24/16			

@ NYG, 12/11/16 ... 17 - 5 - 22 @ **NYG, 12/10/17 ... 15 - 5 - 20**

For his career, he has posted four seasons - two consecutive - with 100-plus tackles:

Sean Lee 100-plus Tackle Seasons - Dallas Cowboys Year ST AT TT

Icai			
2011	91	- 40	- 131
2013	95	- 28	- 123
2015	. 109	- 47	– 156
2016	. 120	- 54	- 174

*Lee missed the 2014 season with a knee injury

Known to always be around the ball, Lee has collected 13 interceptions since entering the league as Dallas' 2010 second round draft choice to mark the most on the team and second amongst league linebackers in the NFL during that span. His 13 are also tied for fourth among linebackers in team history. Lee has intercepted a career-high four passes twice in a season during his career - leading the team in 2013 and tying for the team lead in 2011 - to tie for sixth in a single-season in team history:

Most INTs by a Cowboys Linebacker - Career

Player	INTs
Lee Roy Jordan, 1963-76	32
Chuck Howley, 1961-73	24
Jerry Tubbs, 1960-66	15
Dave Edwards, 1963-75	
Sean Lee 2010-17	13

00an 200, 2010 11 mm	
Most INTs by an NFL	Linebacker - 2010-17
Player	INTs
Luke Kuechly, Car	15
Sean Lee, Dal	13

JAYLON'S "CLEAR EYE VIEW"

The Dallas Cowboys took a leap of faith when they drafted Notre Dame linebacker Jaylon Smith with their second round selection (34th overall) of the 2017 NFL Draft. The All-American and Butkus award winner suffered a knee injury in the Fiesta Bowl in his final collegiate game, and subsequently missed his entire rookie season rehabbing the injury on Dallas' Reserve/NFI list. Smith, through his "Clear Eye View" motto, stayed determined

and made a miraculous return to the field during the Cowboys 2017 offseason activities, to his first game action in the preseason and finally making his much anticipated debut during the regular

Smith currently leads the Dallas defense with 94 tackles - from coaches film - on the 2017 season:

2017 Dallas Cowboys Defensive Leaders - Tackles

riayei			\sim 1			
Jaylon Smith	71	-	23	_	94	
Sean Lee	65	-	17	_	82	
Anthony Hitchens	63	-	16	_	79	
Jeff Heáth	52	_	16	_	68	
Byron Jones						

TANK ON A ROLL

Defensive end DeMarcus "Tank" Lawrence opened the 2017 season on an absolute tear and is currently second in the NFL with a career-best 13.5 sacks:

2017 NFL Sack Leaders

Player	Sacks
Chandler Jones, Ari	14.0
DeMarcus Lawrence, Dal	
Everson Griffen, Min	13.0
Calais Campbell, Jac	12.5
Joey Bosa, LAC	11.5

Lawrence's career-high 13.5 sacks are the sixth-most by a Dallas defender during a single season:

Most Sacks in Single Season, Since 1982 - Dallas Cowboys Season Sacks Player

i luyei	Ocason	Ouch
DeMarcus Ware	2008	20.0
DeMarcus Ware	2011	19.5
DeMarcus Ware	2010	15.5
Jim Jeffcoat	1986	14.0
DeMarcus Ware	2007	14.0
DeMarcus Lawrence	2017	13.5

With at least one sack in the first seven games of the Cowboys 2017 season to establish a career-long streak, Lawrence became the seventh player, second Dallas Cowboy (DeMarcus Ware -2008), to post a sack in his team's first seven games of a season in NFL history since sacks became official in 1982. It was also the seventh-longest in league history:

Most Consecutive Games With A Sack - NFL, Since 1982

Player	Seasons	Games	
Simon Fletcher, Den	1992-93	10	
DeMarcus Ware, Dal2	2007-08	10	
Bruce Smith, Buf	1986-87	9	
Kevin Greene, SF/Car	1997-98	9	
Dwight Freeney, Ind2		9	
Everson Griffen, Min		8	
DeMarcus Lawrence		7	

SACK ATTACK

Fueled by DeMarcus Lawrence, who leads the NFL in sacks (13.5), the Dallas Cowboys defense is currently tied for 13th with 32.0 quarterback takedowns in 2017:

NFL Team Sack Leaders - 2017

Team	Sacks
Jacksonville	47.0
Pittsburgh	41.0
Carolina	40.0
LA Rams	40.0
LA Chargers	37.0
Tennessee	
Baltimore	36.0
Cincinnati	36.0
Chicago	35.0
Philadelphia	35.0
Atlanta	34.0
New Orleans	34.0
Dallas	32.0
Minnesota	
Seattle	32.0

DAN THE MAN

Dan Bailey came to Dallas in 2011 as a rookie free agent and immediately earned his spot as the club's place kicker, finishing the season 32-of-37 (86.5%) on field goals for the second-best field goal percentage by a rookie in franchise history. His 32 field goals made were also a club rookie record. He had a streak of 26 consecutive made which were the most by a rookie in NFL history.

In 2017, Bailey is nine-of-11 on field goals and has made 24

PATs for 51 total points.

For his career, Bailey has converted 180-of-202 tries (89.1%). and his field goals made are the most in team history. Bailey has also hit 274 PAT tries - second in franchise history:

Dallas Cowboys	Career	Kicking	Chart
d Goals Made		PΔ	Te MAD

Field Goals Made	PATS MADE
Dan Bailey 180	Rafael Septien 388
Rafael Septien 162	Dan Bailey 274
Chris Boniol81	Mike Clark180
Richie Cunningham75	Nick Folk131
Mike Clark69	Danny Villanueva125
	Toni Fritsch 119
Field Goal Percentage	Chris Boniol 118
Dan Bailey89.1	Efren Herrera106
Chris Boniol87.1	Billy Cundiff100
Eddie Murray83.3	
Richie Cunningham79.8	
Nick Folk79.0	

MAKING THE POINT

Dan Bailey has been a scoring machine since entering the league in 2011 as the former undrafted free agent has totaled 814 points to rank third in team history:

All-Time Cowbovs Points Leaders

1.	Emmitt Smith, RB	986	(1990-02)
2.	Rafael Septien, K	874	(1978-86)
3.	Dan Bailey, K		(2011-17)
4.	Tony Dorsett, RB	516	(1977-87)
5.		456	(1965-74)

BAILEY'S BOOTS

For his career, Dan Bailey has recorded 27 games with threeor-more field goals - the most in team history. He also has ninegames with four-or-more field goals - tops in team history.

Dallas Cowboys Career

Games with 3+ FGs Made		Games with 4+ FGs Made		
Players	Games	Players	Games	
Dan Bailey	27	Dan Bailey	9	
Rafael Septien	21	Chris Boniol		
Richie Cunningham.		Richie Cunninghai	m3	
Chris Boniol		Eddie Murray		
Eddie Murray	7	Five others		
Toni Fritsch				

He opened 2017 with four field goals against the N.Y. Giants (9/10), and since 2011 has posted the seventh-most games with three-plus field goals and is tied for the seventh-most games with four-plus field goals:

Since 2011 - NFL

Most Games with 3+ FGs		Most Games with 4+ FGs		
Players	Games	Players	Games	
S. Ğostkowski, NE	37	S. Janikowski,	Oak12	
J. Tucker, Bal	34	J. Tucker, Bal.	12	
M. Bryant, Atl	32	N. Novak, SD/I	Hou/LAC.11	
G. Gano, Was/Car	30	G. Zuerlein, LA	\R11	
S. Hauschka, Sea/But	f28	P. Dawson, Cle		
A. Vinatieri, Ind	28	S. Hauschka, S	Sea/Buf10	
D. Bailey, Dal	27	D. Bailey, Dal	9	
		S. Gostkowski	, NE9	
		R. Succop, KC		
		B. Walsh, Min/	Sea9	

BAILEY FROM 50

For his career, Dan Bailey is 25-of-38 (65.8) from 50-plus yards, and sits atop the club's charts for 50-yarders in a season (six - 2013) and career, while he also boasts a franchise-long 56-yard field goal that he's hit three times, but most recently at Denver (9/17/17). He also boasts the 11th-highest percentage of field goals from this range in NFL history.

Bailey has hit two 50+ field goals in a game four times (three times in 2013), including most recently in the 2016 season opener against the N.Y. Giants (9/11/16), to tie Eddie Murray (at Minneso-

ta, 12/12/93) for the most in a single game.

Bailey was three-of-six in 2016 from 50 yards. He tied his career-long with a 56-yarder at Denver (9/17) for the 2017 season.

GAME-WINNING KICKS

In his rookie season, Dan Bailey was called upon six times to win or tie the game with his foot. Four times he came through for Dallas. Bailey's four game-winning field goals were the most by a Dallas Cowboy in a single season and the most by a rookie in NFL history.

In 2012 Bailey had four opportunities to do the same, and he came through in three games including two in overtime. He added one game-winner in 2013 with a 35-yarder at the N.Y. Giants (11/24). Bailey was one-of-two during the 2014 season.

His only game-winner of the 2015 season came at Washington (12/7) where he nailed a 54-yarder - tied for the second-longest kick of his career, and the longest game-winner of his career.

In team history, there have now been 39 instances in which a kicker was true on a game-winning field goal with 2:00-or-less left in the fourth quarter or in overtime.

Bailey has rang true with 10 game-winners - and a franchise-best five in overtime - to serve as the most in team history:

Dallas Cowboys Game-Winning Field Goals

Time I oft

Player	Opp, Date	Yards	Score	Time Left
Greene	PİT, 9/17/61	27	27-24	0:00
Greene	@NYG, 10/29/61	32	17-16	1:23
Villanueva	@Was, 11/13/66	37	31-30	0:19
Fritsch	@StL, 11/7/71	26	16-13	1:53
Fritsch	@Chi, 9/16/73	11	20-17	1:26
Herrera	STL, 11/13/74	20	17-14	0:04
Fritsch	@Phi, 10/26/75	42	20-17	0:01
Herrera	BAL, 9/26/76	32	30-27	0:03
Septien	@StL, 10/15/78	47	24-21	3:28-OT
Septien	@StL, 9/2/79	27	22-21	1:16
Septien	@NYG, 11/4/79	22	16-14	0:03
Septien	TB,10/9/81	42	27-24	4:38-OT
Septien	NO, 10/21/84	41	30-27	3:42-OT
Septien	NE, 11/22/84	23	20-17	0:04
Septien	@Phi, 10/19/86	38	17-14	0:02
Murray	@NYG, 1/2/94	41	16-13	4:16-OT
Boniol	NYG, 12/17/95	35	21-20	0:00
Boniol	@SF, 11/10/96	29	20-17	0:00
Cunningham	WAS, 11/16/97	42	17-14	0:04
Seder	@Car, 10/1/00	24	16-13	11:08-OT
Seder	WAS, 10/15/01	26	9-7	0:00
Cundiff	@StL, 9/29/02	48	13-10	0:00
Cundiff	@NYG, 9/15/03	25	35-32	9:04-OT
Cundiff	PHI, 10/12/03	28	23-21	1:11
Cortez	NYG, 10/16/05	45	16-13	3:47-OT
Gramatica	@NYG, 12/2/06	46	23-20	0:06
Folk	@Buf, 10/8/07	53	25-24	0:02
Buehler	@Ind, 12/5/10	38	38-35	8:01-OT
Buehler	WAS, 12/19/10	39	33-30	0:55
Bailey	@SF, 9/18/11	19	27-24	12:10-OT
Bailey	WAS, 9/26/11	40	18-16	1:52
Bailey	@Was, 11/20/11	39	27-24	5:47-OT
Bailey	MIA, 11/24/11	28	20-19	0:00
Bailey	CLE, 11/18/12	38	23-20	6:07-OT
Bailey	@Cin, 12/9/12	40	20-19	0:00
Bailey	PIT, 12/16/12	21	27-24	13:36-OT
Bailey	@NYG, 11/24/13	35	24-21	0:00
Bailey	HOU, 10/5/14	49	20-17	7:45-OT
Bailey	@Was, 12/7/15	54	19-16	0:09

Dlavor

ACCURATE & DEADLY

After connecting on his first field goal at Seattle (10/12/14), Dan Bailey reached 100 career field goals made. His trek to 100 was made during his 54th career game allowing him to 100 was made during his 54th career game allowing him to 100 was made. was made during his 54th career game, allowing him to become the third-fastest kicker in NFL history to get to that milestone:

Fastest to 100 Career Field Goals Made - NFL Player Games Justin Tucker50 Jan Stenerud..... Dan Bailey 54

By reaching 100 career field goals made, Bailey's stats qualified amongst league record books for accuracy. He is now 180-of-202 on field goals for a connection percentage of 89.1 that makes him the second-most accurate kicker in NFL history:

Player J. Tucker [^] , Bal		GP 93	FGM 195	FGA 217	PCT 89.9
D. Bailey^, Dal S. Gostkowski^, NE S. Hauschka^, Buf R. Gould^, SF	2006-17 2008-17	105 181 130 189	180 334 213 316	202 382 244 365	89.1 87.4 87.3 86.6
	^indicates	active p	layer		

Against the LA Rams (10/1/17), Bailey played in his 100th game and hit a field goal to give him 177 at the centrury mark of games played to tie for the third-most field goals made:

Most Field Goals Made in First 100 Games Played - NFL

	OIT
Jan Stenerud	 180
Mike Vanderjagt	 179
Dan Carpenter	 177
Dan Bailey	177

THE PUNT-ISHER

Dallas Cowboys punter Chris Jones serves as a weapon in the kicking game, and for his career he boasts a 45.0 gross average and a net average of 40.6, with 141 punts downed inside the 20-yard line - good for fourth all-time in team history.

In 2017 Jones is tied for second in the league with 29 punts downed inside the opponent's 20-yard line:

2017 NFL Punting	Leaders	- In 20)
Player	Punt	TB	In20
Sam Koch, Bal	69	3	33
Chris Jones, Dal	54	3	29
Kevin Huber, Cin	68	3	29
Bradley Pinion, SF		1	29
Matt Haack, Mia	73	4	28

Jones is tops all-time amongst NFL punters in percentage punts downed inside the 20-yard line (min. 100 punts) with a 42:14 mark:

Punts Downed Inside	the Opp 2	20-Yard L	ine - NF	FL History
Player	Years	Punts	In20	In20% [*]
Chris Jones^, Dal	2011-17	337	142	42.14
Jordan Berry [^] , Pit	2015-17	180	75	41.67
Dustin Colquitt', KC	. 2005-17	1,022	417	40.80
Matt Bosher, Atl	. 2011-17	406	161	39.66
Johnny Hekker [^] , LAR	. 2012-17	483	191	39.54

^ indicates active player % Min. 100 punts

SWITZ BEATZ

Rookie Ryan Switzer was drafted in the fourth round (133rd overall) of the 2017 NFL Draft to help improve Dallas' return game. Entering Week 15, Switzer is third in the NFL with a 26.0 kickoff return average, is sixth with 519 kickoff return yards - tops amongst all rookies - and 14th with 197 punt return yards. Overall, his 716 total return yards place him sixth in the league, most amongst rookies: amongst rookies:

2017 NFL Ki								
Player PR	Yds	Avq	TD	KR	Yds	Avg	TD	TotYds
Cooper, LAR22	262	11.9	0	28	793	28.3	1	1,055
Lockett, Sea29	171	5.9	0	27	675	25.0	0	846
Roberts, Atl18				32	707	22.1	Ó	844
Erickson, Cin32			Ó	27	575	21.3	Ó	813
Davis, GB17			Ō	25	601	24.0	0	800
Switzer, Dal*21			1	20	519	26.0	Ŏ	716
, , ,		*indica	ites r	ookie	,			

OH CAPTAIN, MY CAPTAIN

As voted on by the team, the following players were named captains for the 2017 season:

2017 Dallas Cowboys Captains Player Position Dan Bailey Kicker Tyrone Crawford Defensive End Sean Lee Linebacker Dak Prescott Quarterback Orlando Scandrick Cornerback Jason Witten Tight End

2017 DRAFT CLASS

The Dallas Cowboys drafted nine players - seven defensive, two offensive - in the 2017 NFL Draft. It was the fourth consecutive season the team leaned more towards defense, as 24 of the last 35 picks by Dallas in the last four drafts (2014-17) have been on that side of the ball. The new class started off with Dallas' first round choice - defensive end Taco Charlton - who was selected with the 28th overall pick out of Michigan.

Of the nine players chosen by Dallas, six made the final roster entering Week One while one (Marquez White) was signed to the club's practice squad and two released (Jordan Carrell, Joey Ivie). Below is a look at each of Dallas' picks in the 2017 Draft:

Round	#	Player	Position	College					
First	28	Taco Charlton	DE	Michigan					
Second	60	Chidobe Awuzie	СВ	Colorado					
Third	92	Jourdan Lewis	СВ	Michigan					
Fourth	133	Ryan Switzer	WR	North Carolina					
Sixth	191	Xavier Woods	S	Louisiana Tech					
Sixth	216	Marquez White	CB	Florida State					
Seventh	228	Joey Ivie	DT	Florida					
Seventh	239	Noáh Brown	WR	Ohio State					
Seventh	246	Jordan Carrell	DT	Colorado					
*Bold indicates made final roster									

WELCOME TO DALLAS

Beginning with the start of free agency, Dallas added their share of new faces to compete for a chance to become a Cowboy in 2017. The following players mark the new additions and subtractions during the 2017 season:

PLAYERS SIGNED

1		PLATE	くう シリグルドカ	
	Player Byron Bell Bene' Benwikere Datone Jones Justin March-Lillard Brian Price Daniel Ross Trey Williams	Position T CB DE LB DT DT RB	Ex-Team Tennessee Carolina San Francisco Kansas City Green Bay Kansas City Indianapolis	2016 GP/GS 16/16% 4/4+@ 15/4+^ 5/5+\$ 1/0+& 0/0+! 0/0+@
ı		ΡΙ ΔΥΕΡ	RS LOST	
	Player Brandon Carr Barry Church Morris Claiborne Jack Crawford Ryan Davis Lance Dunbar Gavin Escobar Ronald Leary Terrell McClain Mark Sanchez J.J. Wilcox	Position CB S CB CB DE DE DE DE DDE DDE RB TE G DT QB S		2016 GP/GS 16/16 12/12 7/7 16/10 9/0 13/0 16/1 13/12 15/15 2/0 13/4

+ Indicates players acquired after final cuts.
% Byron Bell played in 16 games with Tennessee in 2015 but spent the 2016 season on Reserve/Injured with an ankle injury.
^ Datone Jones played in three games with San Francisco in 2017, but played in 15 games with four starts for Green Bay in 2016.

\$ March-Lillard played in two games with Miami and one with

Seattle in 2017. & Brian Price played one game with Green Bay in 2016. ! Daniel Ross was signed off Kansas City's practice squad as a

rookie free agent.

@ Trey WIlliams did not play in 2016, but played in 2 games with Indianapolis in 2015.



2017 UNOFFICIAL DALLAS COWBOYS DEPTH CHART

as of Dec. 11, 2017

	OFFENSE											
WR LT LG C RG RT	_ _ _ _	88 77 64 72 70 71	Dez Bryant Tyron Smith Jonathan Cooper Travis Frederick Zack Martin La'el Collins	19 79 79 73 73	Brice Butler Chaz Green Chaz Green Joe Looney Joe Looney	75	Byron Bell					
TE WR WR QB	- - - -	82 11 83 4	Jason Witten Cole Beasley Terrance Williams Dak Prescott	75 84 10 85 7	Byron Bell James Hanna Ryan Switzer Noah Brown Cooper Rush	87	Geoff Swaim	<u>89</u>	Blake Jarwin			
RB FB	_	-	Alfred Morris Keith Smith	4 5	Rod Smith	34	Trey Williams					
					DEFENS	Ξ						
DE DT	_	90 96	DeMarcus Lawrence Maliek Collins	93 66	Benson Mayowa Lewis Neal	56	Datone Jones					
DT DE	_	95	David Irving	76	Richard Ash	<u>68</u>	Daniel Ross					
SLB MLB WLB CB CB SS FS		98 57 59 50 <u>27</u> 33 32 38 31	Tyrone Crawford Damien Wilson Anthony Hitchens Sean Lee Jourdan Lewis Chidobe Awuzie Orlando Scandrick Jeff Heath Byron Jones	97 51 54 52 23 30 35 25	Taco Charlton Kyle Wilber Jaylon Smith Justin Durant Bené Benwikere Anthony Brown Kavon Frazier Xavier Woods	53	Justin March-Lillard					
. 0				<u>=v</u>	SPECIAL TE	ΔMS	3					

6 Chris Jones K 5 Dan Bailey

91 Louis Philippe Ladouceur LS

6 Chris Jones Н

KOR -10 Ryan Switzer Jourdan Lewis

11 10 Ryan Switzer Cole Beasley PR 27 Jourdan Lewis

<u>rookies underlined</u> [injured players]

PRONUNCIATION GUIDE

CHIDOBE AWUZIE	CHID-oh-bay ah-WOOZ-yay	DAYTONE Jones	DAY-tone
BENÉ BENWIKERE	buh-NAY ben WICK-er-ee	Louis-Philippe LADOUCEUR.	.LAH-doo-sahr
LA'EL Collins	—.	Benson MAYOWA	
MALIEK Collins		XAVIER Wood	
KAVON Frazier	KAY-von		LON Zay VCC CI

COACHING STAFF

Head Coach: Jason Garrett

Assistants: Joe Baker (secondary), Brett Bech (asst. strength and conditioning), Rich Bisaccia (asst. head coach/special teams coordinator), Ben Bloom (assistant coach/special projects), Gary Brown (running backs), Stephen Brown (offensive assistant), Marc Colombo (asst. offensive line), Derek Dooley (wide receivers), Matt Eberflus (passing game coordinator/linebackers), Greg Jackson (safeties), Leon Lett (defensive tackles), Scott Linehan (offensive coordinator), Steve Loney (tight ends), Rod Marinelli (defensive coordinator/defensive line), Keith O'Quinn (asst. special teams), Frank Pollack (offensive line), Kendall Smith (asst. strength and conditioning), Kyle Valero (asst. wide receivers), Turner West (defensive assistant), Wade Wilson (quarterbacks), Mike Woicik (strength and conditioning coordinator).

DALLAS COWBOYS 2017 ALPHABETICAL ROSTER (Dec. 11, 2017) BIRTH- NFL

76 Ash, Richard	NO		POS	HGT	WGT	BIRTH- DATE	NFL EXP	COLLEGE	HIGH SCHOOL HOMETOWN
Sealey Cole									
11 Beasley, Cole									
75 Bell, Byron		Reasley Cole							
Benwikere, Bené CB 6-0 195 93/91 4 San Jose State Fontana, Calif.									
Brown, Anthony C8 S-11 196 12/15/93 2 Purdue Tampa, Fila.	23		ĊB						
Bryant, Dez WR 6-2 220 114/8/8 8 Oklahoma State Lufkin, Texas Norross, Ga San Diseo State Norross, Ga San Diseo, Carlon State Norross, Carlo			CB		196		2		Tampa, Fla.
19 Buller, Brice					225				
97 Charlfon, Taco DE 6-6 270 117/794 R Michigañ T1 Collins, Mainek DT 6-2 308 4/8/95 2 North Carolina SCHINS, Mainek DT 6-2 308 4/8/95 2 North Carolina SCHINS, Mainek DT 6-2 308 4/8/95 2 North Carolina SCHINS, Mainek DT 6-2 308 4/8/95 2 North Carolina Florence, S.C. Grad 6-1 220 9/21/96 11 Florence, S.C. Grad 7-6 5-3 318 4/8/92 3 North Carolina Sharon, Wis. Tarpa, Fla. Hamps, James TE 6-4 220 3/18/91 5 Wisconsin Sharon, Wis. Tarpa, Fla. Hamps, James TE 6-4 220 3/18/91 5 Wisconsin Sharon, Wis. Tarpa, Fla. Hamps, James T1 6-4 220 8/11/94 6 Oklahoma Florence, S.C. Grad 6-1 200 8/11/94 6 Oklahoma Florence, S.C. Grad 7-16/94 8 Oklahoma Florence, S.C. Grad 7-16/94 8 Oklahoma Florence, S.C. Grad 1-10/94 1 Okwa North Carolina North Carolina Florence, S.C. Grad Rapids, Mich. Sharon, Wis. Tarpa, Fla. Flower Month Carolina Florence, S.C. Grad 1-10/94 1 Okwa North Carolina North Carolina North Carolina North Carolina Florence, S.C. Grad 1-10/94 1 Okwa North Carolina North Carol					220				
71 Collins, Laiel T 6-4 320 7/26/93 3 Louisiana State Baton Rouge, La Kansas City, Mo. 64 Cooper, Jonathan DT 6-2 308 4/895 North Carolina Kansas City, Mo. 64 Cooper, Jonathan DT 6-2 308 1/19/90 5 North Carolina Kansas City, Mo. 64 Cooper, Jonathan DT 6-2 308 1/19/90 5 North Carolina Kansas City, Mo. 64 Cooper, Jonathan DT 6-2 308 1/19/90 5 North Carolina Kansas City, Mo. 64 Cooper, Jonathan DT 6-2 308 1/19/90 5 North Carolina Kansas City, Mo. 64 Cooper, Jonathan DT 6-2 308 1/19/94 2 Central Michigan Grand Rapids, Mich. 54 Cooper, Jonathan DT 6-2 308 1/19/94 2 Central Michigan Grand Rapids, Mich. 54 Cooper, Jonathan DT 6-2 308 1/19/94 2 Central Michigan Grand Rapids, Mich. 54 Cooper, Jonathan DT 6-2 308 1/19/94 2 Central Michigan Grand Rapids, Mich. 54 Cooper, Jonathan DT 6-2 308 1/19/94 2 Central Michigan Grand Rapids, Mich. 54 Cooper, Jonathan DT 6-2 308 1/19/94 2 Central Michigan Grand Rapids, Mich. 54 Cooper, Jonathan DT 6-2 308 1/19/94 2 Central Michigan Grand Rapids, Mich. 54 Cooper, Jonathan DT 6-2 308 1/19/94 2 Central Michigan Grand Rapids, Mich. 54 Cooper, Jonathan DT 6-2 308 1/19/94 2 Central Michigan Grand Rapids, Mich. 54 Cooper, Jonathan DT 6-2 308 1/19/94 2 Central Michigan Grand Rapids, Mich. 54 Cooper, Jonathan DT 6-2 308 1/19/94 2 Central Michigan Grand Rapids, Mich. 54 Cooper, Jonathan DT 6-2 308 1/19/94 2 Central Michigan Grand Rapids, Mich. 54 Cooper, Jonathan DT 6-2 308 1/19/94 2 Central Michigan Cooper, Jonathan DT 6-2 308 1/19/94 2 Central Michigan Cooper, Jonathan DT 6-2 308 1/19/94 2 Central Michigan Cooper, Jonathan DT 6-2 308 1/19/94 2 Central Michigan Cooper, Jonathan DT 6-2 308 1/19/95 2 Central Michigan Cooper, Jonathan DT 6-2 309 1/19/95 2 Central Michigan Cooper, Jonathan DT 6-3 305 3/19/95 3 North Carolina Cooper, Jonathan DT 6-3 305 3/19/95 3 North Carolina Cooper, Jonathan DT 6-3 305 3/19/95 3 North Carolina Cooper, Jonathan DT 6-3 305 3/19/95 3 North Carolina Cooper, Jonathan DT 6-3 305 3/19/95 3 North Carolina Cooper, Jonathan DT 6-3 305 3/19/95 3 North Carolina Cooper, Jon									
96 Collins, Mallek DT 6-2 308 4/8/95 2 Nebraska Kansas City, Mo. Morth Carolina Wilmington, N.C. 95 Crawford, Tyrone D. 6-4 230 1/19/99 6 North Carolina Wilmington, N.C. 95 Crawford, Tyrone D. 6-4 280 1/19/99 6 North Carolina Wilmington, N.C. 95 Crawford, Tyrone D. 6-4 280 1/19/99 6 North Carolina Wilmington, N.C. 95 Crawford, Tyrone D. 6-4 280 1/19/99 6 North Carolina Wilmington, N.C. 95 Crawford, Tyrone D. 6-4 280 1/19/99 6 North Carolina Wilmington, N.C. 95 Crawford, Tyrone D. 6-4 280 1/19/99 1 Control Tyrone, N.C. 95 Crawford, Tyrone D. 6-4 280 1/19/99 1 Control Tyrone, N.C. 95 Crawford, Tyrone D. 6-4 280 1/19/99 1 Control Tyrone, N.C. 95 Crawford, Tyrone D. 95 Crawford, Tyron					320				
64 Cooper, Jonathan G 6-2 308 1/19/90 5 North Carolina Wilmington, N.C. 95 Crawford, Tyrone D L 6-4 290 1/12/298 6 Bolses State Windsor, Ontario 52 Durant, Justin L B 6-0 230 9/21/85 11 Hampton Florence, S.C. 53 Flazer, Kavforn S C 6-1 230 9/21/85 12 Hampton Florence, S.C. 54 Florence, S.C. 57 Green, Chaz G/T 6-5 318 4/8/82 3 Florida Florence, S.C. 57 Green, Chaz G/T 6-5 318 4/8/82 3 Florida Florence, S.C. 58 Heath, Jeff S 6-1 212 5/14/91 5 Saginaw Valley State Lake Onton, Mich. 59 Hitchens, Anthony L B 6-5 290 8/18/93 4 lowa State Sale Lake Onton, Mich. 50 Floring, David D 6-6 290 8/18/93 8 lowa State Sale Lake Onton, Mich. 50 Junes, Bland T E 6-5 290 8/18/93 8 lowa State Sale Lake Onton, Mich. 50 Junes, Bland T E 6-5 290 8/18/93 8 lowa State Sale Lake Onton, Mich. 50 Junes, Datone D E 6-5 280 8/18/93 8 lowa State Sale Lake Onton, Mich. 51 Janes, Bland T E 6-5 290 8/18/93 8 lowa State Sale Lake Onton, Mich. 52 Jones, Datone D E 6-5 280 8/18/93 8 lowa State Sale Lake Onton, Mich. 53 Janes, Datone D E 6-5 286 3/13/81 13 California Political State Sta			-		308		2		
98 Crawford, Tyrone DL 6-4 290 11/22/89 6 Boise State Windsof, Ontario Durant, Justin L8 6-1 230 9/21/85 11 Hampfuchigan Florence, S.C. 6.3 5 Frazier, Kayon S 6-0 200 8/11/94 2 Central Michigan Grand Rapids, Mich. Sherick, Travis C 6-6 320 8/11/94 2 Central Michigan Grand Rapids, Mich. Sherick, Travis C 6-6 320 8/11/94 2 Central Michigan Grand Rapids, Mich. Sherick, Travis C 6-6 320 8/11/94 2 Central Michigan Grand Rapids, Mich. Sherick, Travis C 6-6 320 8/11/94 2 Central Michigan Grand Rapids, Mich. Sherick, Travis C 6-6 320 8/11/94 8 Oklahoma Sherick, Mich. Sherick, Travis C 6-6 320 8/11/94 8 Oklahoma State Lorain, Ohio Sherick, Mich. Sheric							5		
36 Frazier, Kavon S 6-0 220 8/11/94 2 Centrial Michigan Grand Rapids, Mich. Service Control of the Control of				6-4	290	11/22/89	6	Boise State	Windsor, Ontario
Frederick, Travis					230				
Fragman					220		2		
Heath, Jeff S									
Hitchens, Anthony									
95 Irving, David DL 6-7 290 8/18/93 3 lowa State San Jacinto, Calif.					235				
Second Color					290				
Fig.		Jarwin, Blake			260			Oklahoma State	
56 Jones, Datone DE 6-5 288 7/24/90 5 UCLA Los Angeles, Calif.					205				New Britain, Conn.
91 Ladouceur, Louis-Philippe LS 6-5 256 3/13/81 13 California Pointe-Claire, Quebec 90 Lawrence, DeMarcus DE 6-3 255 4/28/92 4 Boise State Alken, S.C. 50 Lee, Sean CR 5-10 195 8/31/95 R Michigan Detroit, Mich. 73 Looney, Joe C 6-3 315 8/31/95 R Michigan Detroit, Mich. 173 Looney, Joe C 6-3 315 8/31/95 R Michigan Detroit, Mich. 174 Lake Worth, Fla. 175 March-Lillard, Justin LB 6-0 222 7/5/93 3 Akron Danville, III. 175 March-Lillard, Justin LB 6-0 222 7/5/93 Akron Danville, III. 175 Marth, Jack G 6 6-4 315 11/20/90 4 Notre Dame Indianapolis, Ind. 184 Morth, Fla. 185 March-Lillard, Justin LB 6-0 222 7/5/93 Akron Danville, III. 185 March-Lillard, Justin LB 6-0 222 7/5/93 Akron Danville, III. 185 March-Lillard, Justin LB 6-0 222 7/5/93 Akron Danville, III. 185 March-Lillard, Justin LB 6-0 222 7/5/93 Akron Danville, III. 185 March-Lillard, Justin LB 6-0 222 7/5/93 Akron Danville, III. 185 March-Lillard, Justin LB 6-0 222 7/5/93 Akron Danville, III. 185 March-Lillard, Justin LB 6-0 223 7/7/95 R Louislana State Wilson, N.C. 4 Prescott, Dak QB 6-2 238 7/29/93 2 Mississippl State Wilson, N.C. 4 Prescott, Dak QB 6-3 225 11/21/93 R Central Michigan Charlotte, Mich. 23 Scandrick, Orlando CB 5-10 186 2/10/87 10 Boise State Los Alamitos, Calif. 54 Smith, Jaylon LB 6-2 245 6/14/95 1 Notre Dame Carlotte, Mich. 25 Mith, Lyron T 6-5 320 12/12/90 7 Southern Carlotte, Mich. 25 Mith, Lyron T 7 6-5 320 12/12/90 7 Southern Carlotte, Mich. 25 Mith, Lyron T 7 6-5 320 12/12/90 7 Southern Carlotte, Mich. 25 Michigan, Jarrenace WR 6-4 245 4/28/89 6 Wake Forest Apopka, Fla. 34 Williams, Tervance WR 6-4 245 5/28/93 3 National Park Park Park Park Park Park Park Park					205				
Decoration Dec					288			UCLA California	
Decomposition Leg									
Lewis, Jourdan					205 245				
73 Looney, Joe C G-3 315 8/31/90 5 Wake Forest Lake Worth, Fla. 53 March-Lillard, Justin LB G-0 222 7/5/93 3 Akron Danville, Ill. 170 Martin, Zack G G-4 315 11/20/90 4 Notre Dame Indianapolis, Ind. 193 Mayowa, Benson DE G-3 265 8/3/91 5 Idaho Indianapolis, Ind. 193 Mayowa, Benson DE G-3 265 8/3/91 5 Idaho Indianapolis, Ind. 193 Mayowa, Benson DE G-3 265 8/3/91 5 Idaho Indianapolis, Ind. 193 Mayowa, Benson DE G-3 265 8/3/91 5 Idaho Indianapolis, Ind. 193 Mayowa, Benson DE G-3 265 8/3/91 5 Idaho Indianapolis, Ind. 193 Mayowa, Benson DE G-3 265 8/3/91 5 Idaho Indianapolis, Ind. 193 Mayowa, Benson DE G-3 265 17/95/8 6 Florida Atlantic Pensacola, Fla. 194 Mississippi State Haughton, La. 194 Mississippi State Mississippi State Mississippi State Mississippi State Mississippi State M									
53 March-Lillard, Justin LB 6-0 222 7/5/93 3 Akron Danville, Ill. 70 Martin, Zack G 6-4 315 11/20/90 4 Notre Dame Indianapolis, Ind. 93 Mayowa, Benson DE 6-3 265 8/3/91 5 Idaho Inglewood, Calif. 46 Morris, Alfred RB 5-10 222 12/12/88 6 Florida Atlantic Pensacola, Fla. 66 Neal, Lewis DT 6-0 280 5/17/95 R Louisiana State Wilson, N.C. 4 Prescott, Dak QB 6-2 238 7/29/93 R Mississippi State Haughton, La. 68 Ross, Daniel DT 6-3 305 3/5/93 R N.E. Mississippi C.C. 7 Rush, Cooper QB 6-3 225 11/21/93 R Central Michigan Charlotte, Mich. 32 Scandrick, Orlando CB 5-10 196 1/12/19/87 10 Boise State Los Alamitos, Calif. 54 Smith, Jaylon LB 6-2 245 6/14/95 1 Notre Dame Fort Wayne, Ind. 41 Smith, Keth FB 6-0 240 4/9/92 4 San Jose State Covina, Calif. 45 Smith, Rod RB 6-3 235 1/10/92 3 Ohio State Joplin, Mo. 77 Smith, Tyron T 6-5 320 12/12/90 3 Texas Chico, Calif. 87 Swaim, Geoff TE 6-4 260 9/16/93 3 Texas Chico, Calif. 80 Switzer, Ryan WR 5-8 185 11/4/94 R North Carolina Charleston, W.Va. 51 Wilber, Kyle LB 6-4 245 4/26/89 6 Wake Forest Apopka, Fla. 83 Williams, Terrance WR 6-2 210 9/8/89 6 Wake Forest Apopka, Fla. 84 Williams, Terrance WR 6-2 210 9/8/89 1 Baylor Dallas, Texas State Oxiona, Calif. 87 Wilson, Damien LB 6-1 245 5/28/93 3 Minnesota Gloster, Miss. 82 Witten, Jason TE 6-6 263 5/6/82 15 Tennessee Elizabethton, Tenn. 87 Edwards, Kadeem G 6-4 315 1/24/91 1 Texas A&M Spring, Texas State Oxiona, Charleston, W. A. 88 Brown, Brian RG 6-0 204 10/22/94 R Rechmond Richmond Robert, Miss. 81 Brown, Brian RG 6-0 207 1/12/89 6 Boise State Proser, Wash. 82 Showers, Jamell S 6-0 220 9/10/95 R Weber Illinois Chicago, Ill. 81 Handrone WR 6-0 200 7/12/89 6 Boise State Proser, Wash. 82 Showers, Jamell S 6-0 220 9/10/29/94 R Profinal Rechmond Robert, N.Y. 84 Lenoir, Lance WR 6-0 210 2/9/95 R Weber Illinois Chicago, Ill. 85 Forese, Jamell S 6-6 285 1/7/94 1 Texas Christian San Antonio, Texas Showers, Jamell S 6-0 220 9/10/29/94 R Profinal Rechmond Rechester, N.Y. 85 Forese, Jamel S 6-6 285 1/7/94 1 Texas Christian San Antonio, Texas Midd					315				
70 Martin, Zack G 6-4 315 11/20/90 4 Notre Dame Indianapolis, Ind. 93 Mayowa, Benson DE 6-3 265 8/3/91 5 Idaho Inglewood, Calif. 46 Morris, Alfred RB 5-10 222 12/12/88 6 Florida Atlantic Pensacola, Fla. 66 Neal, Lewis DT 6-0 280 5/17/95 R Louisiana State Wilson, N.C. 4 Prescott, Dak QB 6-2 238 7/29/93 2 Mississippi State Haughton, La. 68 Ross, Daniel DT 6-3 305 3/5/93 R N.E. Mississippi State Haughton, La. 10 Louisville, Ky. C. 7 Rush, Cooper QB 6-3 225 11/21/93 R Central Michigan Charlotte, Mich. 32 Scandrick, Orlando CB 5-10 196 21/0/87 10 Boise State Los Alamitos, Calif. 54 Smith, Jaylon LB 6-2 245 6/14/95 1 Notre Dame Fort Wayne, Ind. 41 Smith, Keith FB 6-0 240 4/8/92 4 San Jose State Los Alamitos, Calif. 45 Smith, Rod RB 6-3 235 11/10/92 3 Ohio State Jopin, Mo. 77 Smith, Tyron T 6-5 320 12/12/90 7 Southern Califron Valley, Calif. 61 Swith, Tyron T 6-4 280 9/16/93 3 Texas Ohio State Jopin, Mo. 77 Smith, Tyron T 6-5 420 9/16/93 3 Texas Ohio State Jopin, Mo. 78 Swaim, Geoff TE 6-4 260 9/16/93 3 Texas Ohio State Jopin, Mo. 78 Swaim, Geoff TE 6-4 260 9/16/93 5 Baylor Charleston, W.Va. 51 Wilber, Kyle LB 6-4 245 4/26/89 6 Wake Forest Apopka, Fla. 83 Williams, Tersance WR 6-2 210 9/8/89 5 Baylor Dallas, Texas Si Williams, Tersance WR 6-2 210 9/8/89 5 Baylor Dallas, Texas Si Williams, Tersance WR 6-2 2210 9/8/89 1 Texas A&M Spring, Texas Si Williams, Terance WR 6-2 235 5/6/82 15 Tennessee State Si Louis, Morroe, La. 78 Edwards, Kadeem G 6-4 315 1/24/91 1 Texas Christian San Antonio, Texas Si Johnson, Tre von LB 6-1 235 2/10/95 R Louisiana Tech Morroe, La. 81 Fordia State Dallas, Texas Si Johnson, Tre von LB 6-1 235 2/10/95 R Weber State St. Louis, MO Reserve, La. 12 Espen Dallas, Texas Middletown, Conn. 12 Espen Dallas, Texas Middle					222				
93 Mayowa Benson DE 6-3 265 8/3/91 5 Idaho Inglewood, Calif. 46 Moris, Alfred RB 5-10 222 12/12/88 6 Florida Atlantic Pensacola, Fla. 66 Neal, Lewis DT 6-0 280 5/17/95 R Louisiana State Wilson, N.C. 4 Prescott, Dak QB 6-2 238 7/29/93 2 Mississippi State Haughton, La. 68 Ross, Daniel DT 6-3 305 3/5/93 R N.E. Mississippi State Haughton, La. 68 Ross, Daniel DT 6-3 305 3/5/93 R N.E. Mississippi State Haughton, La. 69 Ross, Daniel DT 6-3 305 3/5/93 R N.E. Mississippi State Haughton, La. 60 Ross, Daniel DT 6-3 305 3/5/93 R N.E. Mississippi State Louisville, Ky. 7 Rush, Cooper QB 6-3 225 11/21/93 R Central Michigan Charlotte, Mich. 61 Smith, Jaylon LB 6-2 245 6/14/95 1 Notre Dame Fort Wayne, Ind. 62 Scandrick, Orlando CB 5-10 196 2/10/87 10 Boise State Los Alamitos, Calif. 63 Smith, Laylon LB 6-2 245 6/14/95 1 Notre Dame Fort Wayne, Ind. 64 Smith, Rod RB 6-3 235 11/10/92 3 Ohio State Covina, Calif. 65 Smith, Tyron T 6-5 320 12/12/90 7 Southern California Moreno Valley, Calif. 67 Swaim, Geoff TE 6-4 260 9/16/93 3 Texas Chico, Calif. 68 Williams, Terrance WR 6-2 210 9/8/89 6 Wake Forest Apopka, Fla. 69 Williams, Trey RB 5-8 200 12/11/92 1 Texas A&M Spring, Texas Spring	70				315	11/20/90	4	Notre Dame	Indianapolis, Ind.
66 Neal, Lewis DT 6-0 280 5/17/9/5 R Louisiana State Wilson, N.C. 4 Prescott, Dak QB 6-2 238 7/29/93 2 Mississippi State Haughton, La. 68 Ross, Daniel DT 6-3 305 3/5/93 R N.E. Mississippi C.C. Louisville, Ky. 7 Rush, Cooper QB 6-3 225 11/21/193 R Central Michigan Charlotte, Mich. 32 Scandrick, Orlando CB 5-10 196 2/10/87 10 Boise State Los Alamitos, Calif. 54 Smith, Jaylon LB 6-2 245 6/14/95 1 Notre Dame Fort Wayne, Ind. 41 Smith, Keith FB 6-0 240 4/8/92 4 San Jose State Covina, Calif. 45 Smith, Tyron T 6-5 320 12/12/90 7 Southern California Moreno Valley, Calif. 3 New York Calif. 10 Switzer, Ryan WR 5-8 185 11/49/9 7 Southern California Moreno Valley, Calif. 10 Switzer, Ryan WR 5-8 185 11/49/4 R North Carolina Charleston, W.Va. 51 Williams, Terrance WR 6-2 210 9/8/89 6 Wake Forest Apopka, Fla. 83 Williams, Trery RB 5-8 200 12/11/19/2 1 Texas A&M Spring, Texas 57 Wilson, Damien LB 6-1 245 5/28/93 3 Minnesota Gloster, Miss. 82 Witten, Jason TE 6-6 263 5/6/82 15 Tennessee Elizabethton, Tenn. 25 Woods, Xavier S 5-11 202 7/26/95 R Louisiana Tech Monroe, La. PRACTICE SQUAD 18 Brown, Brian WR 6-0 204 10/22/94 R Richmond RB Charlos, Moreno, La. 86 Calif. 12 North Carolina Charleston, Flan. 12 North Carolina Charleston, Flan. 12 North Carolina Charleston, Flan. 12 North Carolina Charleston, Monroe, La. 12 North Carolina Charleston, W.Ya. 12 North Carolina Charleston, W.Ya. 12 North Carolina Charleston, Monroe, La. 12 North Carolina Charleston, Monroe, La. 12 North Carolina Charleston, Monroe, La. 12 North Carolina Charleston, Tenn. 12 North Carolina Charleston, Monroe, La. 12 North Carolina Charleston, Monroe, La. 12 North Carolina Charleston, Tenn. 12 North Carolina Charleston, Monroe, La. 12 North Carolina Charleston, Monroe, Monroe	93								Inglewood, Calif.
4 Prescott, Dak QB 6-2 238 7/29/93 2 Mississippi State Haughton, La. 68 Ross, Daniel DT 6-3 305 3/5/93 R N.E. Mississippi Cc. Louisville, Ky. 7 Rush, Cooper QB 6-3 225 11/21/193 R Central Michigan Charlotte, Mich. 22 Candrick, Orlando CB 5-10 196 2/10/87 10 Bose State Los Alamitos, Calif. 54 Smith, Jaylon LB 6-2 245 6/14/95 1 Notre Dame Fort Wayne, Ind. 41 Smith, Keith FB 6-0 240 4/8/92 4 San Jose State Covina, Calif. 45 Smith, Rod RB 6-3 235 17/10/92 3 Ohio State Joplin, Mo. 77 Smith, Tyron T 6-5 320 12/12/90 7 Southern California Moreno Valley, Calif. 10 Switzer, Ryan WR 5-8 185 11/4/94 R Notre Carolina Charleston, W.Va. 11 Williams, Terrance WR 6-2 210 9/8/89 6 Wake Forest Apopka, Fla. 83 Williams, Terrance WR 6-2 210 9/8/89 6 Wake Forest Apopka, Fla. 83 Williams, Terrance WR 6-2 210 9/8/89 6 Baylor Dallas, Texas 34 Williams, Terrance WR 6-2 210 9/8/89 1 Baylor Dallas, Texas 25 Woods, Xavier S 5-11 202 7/26/95 R Louisiana Tech Monroe, La. 7 Green, Aaron RB 6-1 235 5/1/29/91 1 Tennessee Elizabethton, Tenn. 25 Woods, Xavier S 5-11 202 7/26/95 R Louisiana Tech Monroe, La. 37 Green, Aaron RB 5-11 206 10/15/92 1 Texas State San Antonio, Texas S Johnson, Tre Von LB 6-1 235 2/10/95 R Western Illinois Chicago, Ill. 17 Moore, Kellen QB 6-0 200 7/12/89 6 Boise State Prosser, Wash. 18 Brown, Johnson, Tre Von LB 6-1 235 2/10/95 R Western Illinois Chicago, Ill. 17 Moore, Kellen QB 6-0 228 7/22/95 2 Ohio State St. Louis, Mo. RESERVE/INJURED 80 Gathers, Rico TE 6-8 285 11/7/94 1 Baylor Reserve, La. Middletown, Conn. 55 Paea, Stephen DT 6-3 318 6/24/94 1 Baylor Auckland, New Zealand 29 Price, Brian DT 6-3 318 6/24/94 1 Texas San Antonio, Largayetta, Auckland, New Zealand 29 Price, Brian DT 6-3 318 6/24/94 1 Texas San Antonio Lafeytet, Ind. Auckland, New Zealand 29 Price, Brian DT 6-3 318 6/24/94 1 Texas San Antonio Lafeytet, Ind. Auckland, New Zealand Lafeytte, Ind. Auckland, Ne					222				
68 Ross, Daniel DT 6-3 305 3/5/93 R N.E. Mississippi C.C. Louisville, Ky. 7 Rush, Cooper QB 6-3 225 11/21/93 R Central Michigan Charlotte, Mich. 32 Scandrick, Orlando CB 5-10 196 2/10/87 10 Boise State Los Alamitos, Calif. 54 Smith, Jaylon LB 6-2 245 6/14/95 1 Notre Dame Fort Wayne, Ind. 41 Smith, Keith FB 6-0 240 4/8/92 4 San Jose State Covina, Calif. 45 Smith, Rod RB 6-3 235 1/10/92 3 Ohio State Joplin, Mo. 77 Smith, Tyron T 6-5 320 1/21/19/90 7 Southern California Moreno Valley, Calif. 87 Swaim, Geoff TE 6-4 240 9/6/89 6 Wake Forest Apopka, Fla. 19 Wilzer, Ryle LB 6-4 2					280				
The control of the							2		
Secondrick, Orlando		′ _			305 225		R R		
54 Smith, Jaylon LB 6-2 245 6/14/95 1 Notre Dame Fort Wayne, Ind. 41 Smith, Rod RB 6-0 240 4/8/92 3 Ohio State Covina, Calif. 45 Smith, Rod RB 6-3 235 1/10/92 3 Ohio State Joplin, Mo. 77 Smith, Tyron T 6-5 320 12/12/90 7 Southern California Moreno Valley, Calif. 87 Swaim, Geoff TE 6-4 260 9/16/93 3 Texas Chico, Calif. 10 Switzer, Ryan WR 5-8 185 11/4/94 R North Carolina Charleston, W.Va. 4 Milliams, Terrance WR 6-2 210 9/8/89 5 Baylor Dallas, Texas 34 Williams, Terrance WR 6-2 210 9/8/89 5 Baylor Dallas, Texas 57 Wilson, Damien LB 6-1 245 5/28/93									
41 Smith, Keith FB 6-0 240 4/8/92 4 San Jose State Covina, Calif. 45 Smith, Rod RB 6-3 235 1/10/92 3 Ohio State Joplin, Mo. 77 Smith, Tyron T 6-5 320 12/12/90 7 Southern California Moreno Valley, Calif. 87 Swaim, Geoff TE 6-4 260 9/16/93 3 Texas Chico, Calif. 10 Switzer, Ryan WR 5-8 185 11/4/94 R North Carolina Chico, Calif. 51 Wilber, Kyle LB 6-4 245 4/26/89 6 Wake Forest Apopka, Fla. 33 Williams, Terrance WR 6-2 210 9/8/89 5 Baylor Dallas, Texas 57 Wilson, Damien LB 6-1 245 5/28/93 3 Minnesota Gloster, Miss. 82 Witten, Jason TE 6-6 263 5/6/82					245				
77 Smith, Tyron T 6-5 320 12/12/90 7 Southern California Moreno Valley, Calif. 87 Swaim, Geoff TE 6-4 260 9/16/93 3 Texas Chico, Calif. 10 Switzer, Ryan WR 5-8 185 11/4/94 R North Carolina Charleston, W.Va. 51 Wilber, Kyle LB 6-4 245 4/26/89 6 Wake Forest Apopka, Fla. 33 Williams, Terrance WR 6-2 210 9/8/89 5 Baylor Dallas, Texas 57 Wilson, Damien LB 6-1 245 5/28/93 3 Minnesota Gloster, Miss. 82 Witten, Jason TE 6-6 263 5/6/82 15 Tennessee Elizabethton, Tenn. PRACTICE SQUAD 18 Brown, Brian WR 6-0 204 10/22/94 R Richmond Richmond Va. 78 Edwards, Kadeem G	41				240		4	San Jose State	
87 Swaim, Geoff TE 6-4 260 9/16/93 3 Texas Chico, Calif. 10 Switzer, Ryan WR 5-8 185 11/4/94 R North Carolina Charleston, W.Va. 51 Wilber, Kyle LB 6-4 245 4/26/89 6 Wake Forest Apopka, Fla. 83 Williams, Terrance WR 6-2 210 9/8/89 5 Baylor Dallas, Texas 57 Wilson, Damien LB 6-1 245 5/28/93 3 Minnesota Gloster, Miss. 82 Witten, Jason TE 6-6 263 5/6/82 15 Tennessee Elizabethton, Tenn. 25 Woods, Xavier S 5-11 202 7/26/95 R Louisiana Tech Monroe, La. PRACTICE SQUAD 18 Brown, Brian WR 6-0 204 10/22/94 R Richmond Richmond Va. 78 Edwards, Kadeem G 6-					235				
10									
51 Wilber, Kyle LB 6-4 245 4/26/89 6 Wake Forest Apopka, Fla. 33 Williams, Terrance WR 6-2 210 9/8/89 5 Baylor Dallas, Texas 34 Williams, Tery RB 5-8 200 12/11/92 1 Texas A&M Spring, Texas 57 Wilson, Damien LB 6-1 245 5/28/93 3 Minnesota Gloster, Miss. 82 Witten, Jason TE 6-6 263 5/6/82 15 Tennessee Elizabethton, Tenn. 25 Woods, Xavier S 5-11 202 7/26/95 R Louisiana Tech Monroe, La. PRACTICE SQUAD 18 Brown, Brian WR 6-0 204 10/22/94 R Richmond Richmond Va. 78 Edwards, Kadeem G 6-4 315 1/24/91 1 Tensessee State Sanford, Fla. 37 Green, Aaron RB <td< td=""><td></td><td></td><td></td><td></td><td></td><td>9/16/93</td><td></td><td></td><td></td></td<>						9/16/93			
83 Williams, Terrance WR 6-2 210 9/8/89 5 Baylor Dallas, Texas 34 Williams, Trey RB 5-8 200 12/11/92 1 Texas A&M Spring, Texas 57 Wilson, Damien LB 6-1 245 5/28/93 3 Minnesota Gloster, Miss. 82 Witten, Jason TE 6-6 263 5/6/82 15 Tennessee Elizabethton, Tenn. 25 Woods, Xavier S 5-11 202 7/26/95 R Louisiana Tech Monroe, La. PRACTICE SQUAD 18 Brown, Brian WR 6-0 204 10/22/94 R Richmond Richmond Va. 8 Edwards, Kadeem G 6-4 315 1/24/91 1 Tennessee State Sanford, Fla. 37 Green, Aaron RB 5-11 206 10/15/92 1 Texas Christian San Antonio, Texas 58 Johnson, Tre'von LB </td <td></td> <td></td> <td></td> <td></td> <td></td> <td></td> <td></td> <td></td> <td></td>									
34 Williams, Trey RB 5-8 200 12/11/92 1 Texas A&M Spring, Texas 57 Wilson, Damien LB 6-1 245 5/6/82 15 Tennessee Elizabethton, Tenn. 25 Woods, Xavier S 5-11 202 7/26/95 R Louisiana Tech Monroe, La. PRACTICE SQUAD 18 Brown, Brian WR 6-0 204 10/22/94 R Richmond Richmond Va. 78 Edwards, Kadeem G 6-4 315 1/24/91 1 Tennessee State Sanford, Fla. 37 Green, Aaron RB 5-11 206 10/15/92 1 Texas Christian San Antonio, Texas 58 Johnson, Tre'von LB 6-1 235 2/10/95 R Weber State St. Louis, MO 62 Jones, Jarron T 6-6 320 3/11/94 R Notre Dame Rochester, N.Y. 14 Lenoir, Lance W									
57 Wilson, Damíen LB 6-1 245 5/28/93 3 Minnesota Glostěr, Miss. 82 Witten, Jason TE 6-6 263 5/6/82 15 Tennessee Elizabethton, Tenn. 25 Woods, Xavier S 5-11 202 7/26/95 R Louisiana Tech Monroe, La. PRACTICE SQUAD 18 Brown, Brian WR 6-0 204 10/22/94 R Richmond Richmond Va. 78 Edwards, Kadeem G 6-4 315 1/24/91 1 Tennessee State Sanford, Fla. 37 Green, Aaron RB 5-11 206 10/15/92 1 Texas Christian San Antonio, Texas 58 Johnson, Tre'von LB 6-1 235 2/10/95 R Weber State St. Louis, MO 62 Jones, Jarron T 6-6 320 3/11/94 R Notre Dame Rochester, N.Y. 14 Lenoir, Lance WR								Texas A&M	
82 Witten, Jason TE 6-6 263 5/6/82 15 Tennessee Elizabethton, Tenn. Monroe, La. PRACTICE SQUAD 18 Brown, Brian WR 6-0 204 10/22/94 R Richmond Richmond Va. 78 Edwards, Kadeem G 6-4 315 1/24/91 1 Tennessee State Sanford, Fla. 37 Green, Aaron RB 5-11 206 10/15/92 1 Texas Christian San Antonio, Texas 58 Johnson, Tre'von LB 6-1 235 2/10/95 R Weber State St. Louis, MO 62 Jones, Jarron T 6-6 320 3/11/94 R Notre Dame Rochester, N.Y. 14 Lenoir, Lance WR 6-0 210 2/9/95 R Western Illinois Chicago, Ill. 17 Moore, Kellen QB 6-0 200 7/12/89 6 Boise State Prosser, Wash. 28 Showers, Jameill<	57	Wilson, Damien					3		Gloster, Miss.
PRACTICE SQUAD			TE		263	5/6/82			Elizabethton, Tenn.
18 Brown, Brian WR 6-0 204 10/22/94 R Richmond Richmond Va. 78 Edwards, Kadeem G 6-4 315 1/24/91 1 Tennessee State Sanford, Fla. 37 Green, Aaron RB 5-11 206 10/15/92 1 Texas Christian San Antonio, Texas 58 Johnson, Tre'von LB 6-1 235 2/10/95 R Weber State St. Louis, MO 62 Jones, Jarron T 6-6 320 3/11/94 R Notre Dame Rochester, N.Y. 14 Lenoir, Lance WR 6-0 210 2/9/95 R Western Illinois Chicago, Ill. 17 Moore, Kellen QB 6-0 200 7/12/89 6 Boise State Prosser, Wash. 28 Showers, Jameill S 6-2 222 9/6/91 1 Texas-El Paso Killeen, Texas 67 Vellano, Joe DT 6-2 300	25	Woods, Xavier	S	5-11	202	7/26/95	R	Louisiana Tech	Monroe, La.
18 Brown, Brian WR 6-0 204 10/22/94 R Richmond Richmond Va. 78 Edwards, Kadeem G 6-4 315 1/24/91 1 Tennessee State Sanford, Fla. 37 Green, Aaron RB 5-11 206 10/15/92 1 Texas Christian San Antonio, Texas 58 Johnson, Tre'von LB 6-1 235 2/10/95 R Weber State St. Louis, MO 62 Jones, Jarron T 6-6 320 3/11/94 R Notre Dame Rochester, N.Y. 14 Lenoir, Lance WR 6-0 210 2/9/95 R Western Illinois Chicago, Ill. 17 Moore, Kellen QB 6-0 200 7/12/89 6 Boise State Prosser, Wash. 28 Showers, Jameill S 6-2 222 9/6/91 1 Texas-El Paso Killeen, Texas 67 Vellano, Joe DT 6-2 300	DD 4.0	TIOT COLLAD							
78 Edwards, Kadeem G 6-4 315 1/24/91 1 Tennessee State Sanford, Fla. 37 Green, Aaron RB 5-11 206 10/15/92 1 Texas Christian San Antonio, Texas 58 Johnson, Tre'von LB 6-1 235 2/10/95 R Weber State St. Louis, MO 62 Jones, Jarron T 6-6 320 3/11/94 R Notre Dame Rochester, N.Y. 14 Lenoir, Lance WR 6-0 210 2/9/95 R Western Illinois Chicago, Ill. 17 Moore, Kellen QB 6-0 200 7/12/89 6 Boise State Prosser, Wash. 28 Showers, Jameill S 6-2 222 9/6/91 1 Texas-El Paso Killeen, Texas 67 Vellano, Joe DT 6-2 300 10/30/88 3 Maryland Rexford, N.Y. 39 White, Marquez CB 6-0 190 <			MD	6.0	204	10/22/04	D	Dishmond	Dishmond Vo
37 Green, Aaron RB 5-11 206 10/15/92 1 Texas Christian San Antonio, Texas 58 Johnson, Tre'von LB 6-1 235 2/10/95 R Weber State St. Louis, MO 62 Jones, Jarron T 6-6 320 3/11/94 R Notre Dame Rochester, N.Y. 14 Lenoir, Lance WR 6-0 210 2/9/95 R Western Illinois Chicago, Ill. 17 Moore, Kellen QB 6-0 200 7/12/89 6 Boise State Prosser, Wash. 28 Showers, Jameill S 6-2 222 9/6/91 1 Texas-El Paso Killeen, Texas 67 Vellano, Joe DT 6-2 300 10/30/88 3 Maryland Rexford, N.Y. 39 White, Marquez CB 6-0 190 10/29/94 R Flordia State St. Louis, Mo. RESERVE/SUSPENDED 21 Elliott, Ezekiel					20 4 315	10/22/9 4 1/24/01			
58 Johnson, Tre'von LB 6-1 235 2/10/95 R Weber State St. Louis, MO 62 Jones, Jarron T 6-6 320 3/11/94 R Notre Dame Rochester, N.Y. 14 Lenoir, Lance WR 6-0 210 2/9/95 R Western Illinois Chicago, Ill. 17 Moore, Kellen QB 6-0 200 7/12/89 6 Boise State Prosser, Wash. 28 Showers, Jameill S 6-2 222 9/6/91 1 Texas-El Paso Killeen, Texas 67 Vellano, Joe DT 6-2 300 10/30/88 3 Maryland Rexford, N.Y. 39 White, Marquez CB 6-0 190 10/29/94 R Flordia State Dothan, Ala. RESERVE/INJURED 80 Gathers, Rico TE 6-6 285 1/7/94 1 Baylor Reserve, La. 26 Thomas, Duke CB					206				
62 Jones, Jarron T 6-6 320 3/11/94 R Notre Dame Rochester, N.Y. 14 Lenoir, Lance WR 6-0 210 2/9/95 R Western Illinois Chicago, Ill. 17 Moore, Kellen QB 6-0 200 7/12/89 6 Boise State Prosser, Wash. 28 Showers, Jameill S 6-2 222 9/6/91 1 Texas-El Paso Killeen, Texas 67 Vellano, Joe DT 6-2 300 10/30/88 3 Maryland Rexford, N.Y. 39 White, Marquez CB 6-0 190 10/29/94 R Flordia State Dothan, Ala. RESERVE/SUSPENDED 21 Elliott, Ezekiel RB 6-0 228 7/22/95 2 Ohio State St. Louis, Mo. RESERVE/INJURED 80 Gathers, Rico TE 6-6 285 1/7/94 1 Baylor Reserve, La.	58				235				
14 Lenoir, Lance WR 6-0 210 2/9/95 R Western Illinois Chicago, Ill. 17 Moore, Kellen QB 6-0 200 7/12/89 6 Boise State Prosser, Wash. 28 Showers, Jameill S 6-2 222 9/6/91 1 Texas-El Paso Killeen, Texas 67 Vellano, Joe DT 6-2 300 10/30/88 3 Maryland Rexford, N.Y. 39 White, Marquez CB 6-0 190 10/29/94 R Flordia State Dothan, Ala. RESERVE/SUSPENDED 21 Elliott, Ezekiel RB 6-0 228 7/22/95 2 Ohio State St. Louis, Mo. RESERVE/INJURED 80 Gathers, Rico TE 6-6 285 1/7/94 1 Baylor Reserve, La. 26 Thomas, Duke CB 5-10 192 5/21/94 1 Texas Middletown, Conn. 55	62				320		R		Rochester, N.Y.
28 Showers, Jameill S 6-2 222 9/6/91 1 Texas-El Paso Killeen, Texas 67 Vellano, Joe DT 6-2 300 10/30/88 3 Maryland Rexford, N.Y. 39 White, Marquez CB 6-0 190 10/29/94 R Flordia State Dothan, Ala. RESERVE/SUSPENDED 21 Elliott, Ezekiel RB 6-0 228 7/22/95 2 Ohio State St. Louis, Mo. RESERVE/INJURED 80 Gathers, Rico TE 6-6 285 1/7/94 1 Baylor Reserve, La. 26 Thomas, Duke CB 5-10 192 5/21/94 1 Texas Middletown, Conn. 55 Paea, Stephen DT 6-1 295 5/11/88 7 Oregon State Auckland, New Zealand 92 Price, Brian DT 6-3 318 6/24/94 1 Texas-San Antonio Lafayette, Ind.	14	Lenoir, Lance	WR		210		R		Chicago, III.
67 Vellano, Joe					200				Prosser, Wash.
39 White, Marquez CB 6-0 190 10/29/94 R Flordia State Dothan, Ala. RESERVE/SUSPENDED 21 Elliott, Ezekiel RB 6-0 228 7/22/95 2 Ohio State St. Louis, Mo. RESERVE/INJURED 80 Gathers, Rico TE 6-6 285 1/7/94 1 Baylor Reserve, La. 26 Thomas, Duke CB 5-10 192 5/21/94 1 Texas Middletown, Conn. 55 Paea, Stephen DT 6-1 295 5/11/88 7 Oregon State Auckland, New Zealand 92 Price, Brian DT 6-3 318 6/24/94 1 Texas-San Antonio Lafayette, Ind.				6-2	222	9/6/91			Killeen, Texas
RESERVE/SUSPENDED 21 Elliott, Ezekiel RB 6-0 228 7/22/95 2 Ohio State St. Louis, Mo. RESERVE/INJURED 80 Gathers, Rico TE 6-6 285 1/7/94 1 Baylor Reserve, La. 26 Thomas, Duke CB 5-10 192 5/21/94 1 Texas Middletown, Conn. 55 Paea, Stephen DT 6-1 295 5/11/88 7 Oregon State Auckland, New Zealand 92 Price, Brian DT 6-3 318 6/24/94 1 Texas-San Antonio Lafayette, Ind.									
21 Elliott, Ezekiel RB 6-0 228 7/22/95 2 Ohio State St. Louis, Mo. RESERVE/INJURED 80 Gathers, Rico TE 6-6 285 1/7/94 1 Baylor Reserve, La. 26 Thomas, Duke CB 5-10 192 5/21/94 1 Texas Middletown, Conn. 55 Paea, Stephen DT 6-1 295 5/11/88 7 Oregon State Auckland, New Zealand 92 Price, Brian DT 6-3 318 6/24/94 1 Texas-San Antonio Lafayette, Ind.	39	write, Marquez	СБ	0-0	190	10/29/94	K	Flordia State	Dollian, Ala.
RESERVE/INJURED 80 Gathers, Rico TE 6-6 285 1/7/94 1 Baylor Reserve, La. 26 Thomas, Duke CB 5-10 192 5/21/94 1 Texas Middletown, Conn. 55 Paea, Stephen DT 6-1 295 5/11/88 7 Oregon State Auckland, New Zealand 92 Price, Brian DT 6-3 318 6/24/94 1 Texas-San Antonio Lafayette, Ind.			RB	6-0	228	7/22/95	2	Ohio State	St. Louis. Mo.
80 Gathers, Rico TE 6-6 285 1/7/94 1 Baylor Reserve, La. 26 Thomas, Duke CB 5-10 192 5/21/94 1 Texas Middletown, Conn. 55 Paea, Stephen DT 6-1 295 5/11/88 7 Oregon State Auckland, New Zealand 92 Price, Brian DT 6-3 318 6/24/94 1 Texas-San Antonio Lafayette, Ind.		·				-			,
26 Thomas, Duke CB 5-10 192 5/21/94 1 Texas Middletown, Conn. 55 Paea, Stephen DT 6-1 295 5/11/88 7 Oregon State Auckland, New Zealand 92 Price, Brian DT 6-3 318 6/24/94 1 Texas-San Antonio Lafayette, Ind.			TE	6.6	205	1/7/04	4	Dovdor	December 1 -
55 Paea, Stephen DT 6-1 295 5/11/88 7 Oregon State Auckland, New Zealand 92 Price, Brian DT 6-3 318 6/24/94 1 Texas-San Antonio Lafayette, Ind.			CB		∠00 102				
92 Price, Brian DT 6-3 318 6/24/94 1 Texas-San Antonio Lafayette, Ind.	20 55	Paea Stenhen			295				
	92	Price. Brian			318				Lafavette, Ind.
		Tapper, Charles			270	5/7/93			

DALLAS COWBOYS 2017 NUMERICAL ROSTER (Dec. 11, 2017)

NO		POS	HGT	WGT	AGE	NFL EXP	COLLEGE	HOW ACQ	2017 GP-GS-DNP-IA
4	Dak Prescott	QB	6-2	238	24	2 7	Mississippi State	D4b-'16	12 -12 - 0 - 0 8 - 0 - 0 - 4
5 6	Dan Bailey Chris Jones	K P	6-0 6-0	195 205	29 28	6	Oklahoma State Carson Newman	FA-'11 FA-'11	12 - 0 - 0 - 4
7	Cooper Rush	QB	6-3	225	24	Ř	Central Michigan	FA-'17	2 - 0 - 5 - 5
10	Ryan Switzer	WR	5-8	185	23	<u>R</u>	North Carolina	D4-'17	12 - 0 - 0 - 0
11 19	Cole Beasley Brice Butler	WR WR	5-8 6-3	180 220	28 27	6 5		FA-'12	12 - 4 - 0 - 0 11 - 0 - 0 - 1
23	Bené Benwikere	CB	6-0	195	26	4	San Diego State San Jose State	T(Oak)-'15 T(Cin)-'17	9 - 0 - 0 - 3
25	Xavier Woods	S	5-11	202	22	Ŕ	Louisiana Tech	D6a-'17	12 - 3 - 0 - 0
27	Jourdan Lewis	CB	5-10	195	22	<u>R</u>	Michigan	D3-'17	11 - 4 - 0 - 1
30 31	Anthony Brown Byron Jones	CB S	5-11 6-0	196 205	23 25	2 3	Purdue Connecticut	D6a-'16 D1-'15	12 - 9 - 0 - 0 12 -12 - 0 - 0
32	Orlando Scandrick	ČВ	5-10	196	30	10	Boise State	D5-'08	10 -10 - 0 - 2
33	Chidobe Awuzie	CB	6-0	202	22	Ŗ	Colorado	D2-'17	6 - 3 - 0 - 6
34 35	Trey Williams Kavon Frazier	RB S	5-7 6-0	200 220	25 23	<u>1</u>	Texas A&M Central Michigan	FA-'17 D6b-'16	<u>0 - 0 - 0 - 2</u> 11 - 0 - 0 - 1
38	Jeff Heath	S	6-0 6-1	212	23 26	5	Saginaw Valley State	FA-'13	11 - 0 - 0 - 1
41	Keith Smith	FB	6-0	240	25	4	San Jose State	FA-'15	12 - 2 - 0 - 0
45	Rod Smith	RB	6-3	235	25	2	Ohio State	FA-'15	12 - 1 - 0 - 0
<u>46</u> 50	Alfred Morris Sean Lee	RB LB	5-10 6-2	222 245	29 31	6 8	Florida Atlantic Penn State	UFA(Was)-'16 D2-'10	<u>11 - 3 - 1 - 0</u> 8 - 8 - 0 - 4
50 51	Kyle Wilber	LB	6-4	245	28	6	Wake Forest	D4a-'12	12 - 0 - 0 - 0
52	Jústin Durant	LB	6-1	230	32	11	Hampton	FA-'16	6 - 2 - 0 - 6
53	Justin March-Lillard	LB	6-0	222	24	3	Akron	FA-'17	8 - 0 - 0 - 2
<u>54</u> 56	Jaylon Smith Datone Jones	LB DE	6-2 6-5	245 288	22 27	<u>1</u>	Notre Dame UCLA	D2-'16 FA-'17	<u>12 - 6 - 0 - 0</u> 4 - 0 - 0 - 1
57	Damien Wilson	LB	6-1	245	24	3	Minnesota	D4-'15	12 - 6 - 0 - 0
59	Anthony Hitchens	LB	6-0	235	25	4	Iowa	D4-'14	8 - 8 - 0 - 4
64	Jonathan Cooper	G	6-2	308	27	5	North Carolina	FA-'16	9 - 9 - 0 - 3
66 68	Lewis Neal Daniel Ross	DT DT	6-0 6-3	280 305	22 24	R R	Louisiana State N.E. Mississippi C.C.	FA-'17 PS(KC)-'17	<u>4 - 0 - 0 - 0</u> 0 - 0 - 0 - 4
70	Zack Martin	Ğ	6-4	315	27	4	Notre Dame	D1-'14	12 -12 - 0 - 0
71	La'el Collins	T	6-4	320	24	3	Louisiana State	FA-'15	12 -12 - 0 - 0
72 73	Travis Frederick	C C	6-4 6-3	320 315	26 27	5 5	Wisconsin Wake Forest	D1-'13 UFA(Ten)-'16	12 -12 - 0 - 0 12 - 0 - 0 - 0
75 75	Joe Looney Byron Bell	Ť	6-5	320	28	7	New Mexico	UFA(Ten)-'17	9 - 1 - 0 - 3
76	Richard Ash	DT	6-3	320	25	1	Western Michigan	FA-'16	7 - 1 - 0 - 0
77	Tyron Smith	T O/T	6-5	320	27	7	Southern California	D1-'11	10 -10 - 0 - 2
79 82	Chaz Green Jason Witten	G/T TE	6-5 6-6	318 263	25 35	3 15	Florida Tennessee	D3-'15 D3-'03	11 - 4 - 1 - 0 12 -12 - 0 - 0
83	Terrance Williams	WR	6-2	210	28	5	Baylor	D3a-'13	12 -12 - 0 - 0
84	James Hanna	TE	6-4	260	28	6	Oklahoma	D6-'12	12 - 6 - 0 - 0
85 87	Noah Brown Geoff Swaim	WR TE	6-2 6-4	225 260	21 24	R 3	Ohio State Texas	D7b-'17 D7c-'15	9 - 0 - 0 - 3 11 - 0 - 0 - 1
88	Dez Bryant	WR	6- 4 6-2	220	2 4 29	3 8	Oklahoma State	D1-'10	12 -12 - 0 - 0
89	Blake Jarwin	TE	6-5	260	23	Ř	Oklahoma State	FA-'17	1 - 0 - 0 - 5
90	DeMarcus Lawrence	DE	6-3	265	25	4	Boise State	D2-'14	12 -12 - 0 - 0
91 93	Louis-Philippe Ladouceu Benson Mayowa	DE	6-5 6-3	256 265	36 26	13 5	California Idaho	FA-'05 RFA(Oak)-'16	12 - 0 - 0 - 0 11 - 2 - 0 - 1
95	David Irving	DL	6-7	290	24	3	Iowa State	PS(KC)-'15	7 - 7 - 0 - 1
96	Maliek Collins	DT	6-2	308	22	2	Nebraska	D3-`16´	12 -12 - 0 - 0
97 98	Taco Charlton Tyrone Crawford	DE DL	6-6 6-4	270 290	23 28	R 6	Michigan Boise State	D1-'17 D3-'12	12 - 0 - 0 - 0 12 -10 - 0 - 0
90	Tyrone Clawlold	DL	0-4	290	20	O	Doise State	D3- 12	12 -10 - 0 - 0
	TICE SQUAD								
14	Lance Lenoir	WR	6-0	210	22	R	Western Illinois Boise State	FA-'17	0 - 0 - 5 - 1
17 18	Kellen Moore Brian Brown	QB WR	6-0 6-0	200 204	28 23	6 R	Richmond	FA-'15 FA-'17	0 - 0 - 5 - 1
28	Jameill Showers	S	6-2	222	26	î	Texas-El Paso	FA-'15	
37	Aaron Green	RB	5-11	206	25	1	Texas Christian	FA-'17	
39 58	Marquez White Tre'von Johnson	CB LB	6-0 6-1	190 235	23 22	R R	Florida State Weber State	D6b-'17 FA-'17	
62	Jarron Jones	T	6-6	320	23	Ŕ	Notre Dame	FA-'17	
67	Joe Vellano	DΤ	6-2	300	29	3	Maryland	FA-'17	
78	Kadeem Edwards	G	6-4	315	26	1	Tennessee State	FA-'16	
RESE	RVE/SUSPENDED								
21	Ezekiel Elliott	RB	6-0	228	22	2	Ohio State	D1-'16	8 - 8 - 0 - 0
RESE	RVE/INJURED								
26	Duke Thomas	СВ	5-10	192	23	1	Texas	FA-'17	
55	Stephen Paea	DT	6-1	295	29	7	Oregon State	UFA(Cle)-'17	4 - 4 - 0 - 1
80 92	Rico Gathers Brian Price	TE DT	6-6 6-3	285 318	23 23	1 1	Baylor Texas-San Antonio	D6d-'16 W(GB)-'17	8 - 0 - 0 - 0
99	Charles Tapper	DE	6-2	270	24	2	Oklahoma	D4a-'16	3 3 5 - 0

DALLAS COWBOYS 2017 POSITIONAL ROSTER (Dec. 11, 2017)

NO NAME	POS	HGT	WGT	AGE	NFL EXP	COLLEGE	HOW ACQ
Quarterback (2) 4 Dak Prescott 7 Cooper Rush	QB QB	6-2 6-3	238 225	24 24	2 R	Mississippi State Central Michigan	D4b-'16 FA-'17
Running Back (4) 34 Trey Williams 41 Keith Smith 45 Rod Smith 46 Alfred Morris	RB FB RB RB	5-7 6-0 6-3 5-10	200 240 235 222	25 25 25 29	1 4 2 6	Texas A&M San Jose State Ohio State Florida Atlantic	FA-'17 FA-'15 FA-'15 UFA(Was)-'16
Wide Receiver (6) 10 Ryan Switzer 11 Cole Beasley 19 Brice Butler 83 Terrance Williams 85 Noah Brown 88 Dez Bryant	WR WR WR WR WR	5-8 5-8 6-3 6-2 6-2 6-2	185 180 220 210 225 220	23 28 27 28 21 29	R 6 5 5 R 8	North Carolina Southern Methodist San Diego State Baylor Ohio State Oklahoma State	D4-'17 FA-'12 T(Oak)-'15 D3a-'13 D7b-'17 D1-'10
Tight End (4) 82 Jason Witten 84 James Hanna 87 Geoff Swaim 89 Blake Jarwin	TE TE TE TE	6-6 6-4 6-4 6-5	263 260 260 260	35 28 24 23	15 6 3 R	Tennessee Oklahoma Texas Oklahoma State	D3-'03 D6-'12 D7c-'15 FA-'17
Offensive Line (8) 64 Jonathan Cooper 70 Zack Martin 71 La'el Collins 72 Travis Frederick 73 Joe Looney 75 Byron Bell 77 Tyron Smith 79 Chaz Green	G G T C C T T G/T	6-2 6-4 6-4 6-3 6-5 6-5 6-5	308 315 320 320 315 320 320 318	27 27 24 26 27 28 27 25	5 4 3 5 5 7 7	North Carolina Notre Dame Louisiana State Wisconsin Wake Forest New Mexico Southern California Florida	FA-'16 D1-'14 FA-'15 D1-'13 UFA(Ten)-'16 UFA(Ten)17 D1-'11 D3-'15
Defensive Line (10) 56 Datone Jones 66 Lewis Neal 76 Richard Ash 90 DeMarcus Lawrence 93 Benson Mayowa 95 David Irving 96 Maliek Collins 97 Taco Charlton 98 Tyrone Crawford 68 Daniel Ross	DE DT DE DE DL DT DE DL DT DE DL	6-5 6-0 6-3 6-3 6-3 6-7 6-2 6-6 6-4 6-3	288 280 320 265 265 290 308 270 290 305	27 22 25 25 26 24 22 23 28 24	5 R 1 4 5 3 2 R 6 R	UCLA Louisiana State Western Michigan Boise State Idaho Iowa State Nebraska Michigan Boise State N.E. Mississippi C.C.	FA-'17 FA-'16 D2-'14 RFA(Oak)-'16 PS(KC)-'15 D3-'16 D1-'17 D3-'12 PS(KC)-'17
Linebackers (7) 50 Sean Lee 51 Kyle Wilber 52 Justin Durant 53 Justin March-Lillard 54 Jaylon Smith 57 Damien Wilson 59 Anthony Hitchens	LB LB LB LB LB LB	6-2 6-4 6-1 6-0 6-2 6-1 6-0	245 245 230 222 245 245 235	31 28 32 24 22 23 25	8 6 11 3 1 3 4	Penn State Wake Forest Hampton Akron Notre Dame Minnesota Iowa	D2-'10 D4a-'12 FA-'16 FA-'17 D2-'16 D4-'15 D4-'14
Defensive Backs (9) 23 Bené Benwikere 25 Xavier Woods 27 Jourdan Lewis 30 Anthony Brown 31 Byron Jones 32 Orlando Scandrick 33 Chidobe Awuzie 35 Kavon Frazier 38 Jeff Heath	CB S CB CB S CB CB S S	6-0 5-11 5-10 5-11 6-0 5-10 6-0 6-0 6-1	195 202 195 196 205 196 202 220 212	25 22 22 23 25 30 22 23 26	4 R R 2 3 10 R 2 5	San Jose State Louisiana Tech Michigan Purdue Connecticut Boise State Colorado Central Michigan Saginaw Valley State	T(Cin)-'17 D6a-'17 D3-'17 D6a-'16 D1-'15 D5-'08 D2-'17 D6b-16 FA-'13
Specialists (3) 5 Dan Bailey 6 Chris Jones 91 Louis-Philippe Ladouceur	K P LS	6-0 6-0 6-5	195 205 256	29 28 36	7 6 13	Oklahoma State Carson Newman California	FA-'11 FA-'11 FA-'05

HOW THE COWBOYS WERE BUILT

FROM THE DRAFT (31):

2003 - Jason Witten (3rd, Tennessee)

2008 - Orlando Scandrick (5th, Boise State)

2010 - Dez Bryant (1st, Oklahoma State) Sean Lee (2nd, Penn State)

2011 - Tyron Smith (1st, Southern California)

2012 - Tyrone Crawford (3rd, Boise State) Kyle Wilber (4th, Wake Forest) James Hanna (6th, Oklahoma)

2013 - Travis Frederick (1st, Wisconsin) Terrance Williams (3rd, Baylor)

2014 - Zack Martin (1st, Notre Dame) DeMarcus Lawrence (2nd, Boise State) Anthony Hitchens (4th, Iowa)

2015 - Byron Jones (1st, Connecticut) Chaz Green (3rd, Florida) Damien Wilson (4th, Minnesota) Geoff Swaim (7th, Texas)

2016 - Ezekiel Elliott (1st, Ohio State)@ Jaylon Smith (2nd, Notre Dame) Maliek Collins (3rd, Nebraska) Charles Tapper (4th, Oklahoma)^ Dak Prescott (4th, Mississippi State) Anthony Brown (6th, Purdue) Kavon Frazier (6th, Central Michigan) Rico Gathers (6th, Baylor)^

2017 - Taco Charlton (1st, Michigan)
 Chidobe Awuzie (2nd, Colorado)
 Jourdan Lewis (3rd, Michigan)
 Ryan Switzer (4th, North Carolina)
 Xavier Woods (6th, Louisiana Tech)
 Noah Brown (7th, Ohio State)

SIGNED AS FREE AGENTS (19):

2005 - Louis-Philippe Ladouceur (California)

2011 - *Dan Bailey (Oklahoma State) *Chris Jones (Carson Newman)

2012 - *Cole Beasley (Southern Methodist)

2013 - *Jeff Heath (Saginaw Valley State)

2015 - Kellen Moore (Boise State) *La'el Collins (Louisiana State)

2016 - Justin Durant (Hampton) #Joe Looney (Tennessee, Wake Forest) #Alfred Morris (Washington, Florida Atlantic) %Benson Mayowa (Oakland, Idaho)

2017 - #Byron Bell (Tennessee, New Mexico)
Justin March-Lillard (Akron)
Datone Jones (UCLA)
#Stephen Paea (Cleveland, Oregon State)^
Duke Thomas (Texas)^
Trey Williams (Texas A&M)
*Blake Jarwin (Oklahoma State)
*Cooper Rush (Central Michigan)

IN TRADES (2):

2015 - Brice Butler (San Diego State from Oakland)

2017 - Bene' Benwikere (San Jose State from Cincinnati)

WAIVERS (1):

2015 - Brian Price (Texas-San Antonio from Green Bay)^

PRACTICE SQUAD (2):

2015 - David Irving (Iowa State from Kansas City)

2017 - Daniel Ross (N.E. Mississippi C.C. from Kansas City)

- Unrestricted Free Agent

% - Restricted Free Agent

* - Undrafted Free Agent

^ - Reserve/Injured

& - Reserve/PUP or Reserve/NFI


@ - Reserve/Suspended

CONTRACT STATUS Signed Signed Signed **Plaver** Thru **Plaver Plaver** Thru Awuzie, Chidobe...... 2020 Hanna, James 2018 Prescott, Dak......2019 Price, Brian 2017 Bailey, Dan 2020 Heath, Jeff 2019 Hitchens, Anthony......2017 Ross, Daniel 2018 Irving, David......2017 Rush, Cooper 2019 Jones, Chris......2021 Smith, Keith 2017 Smith, Rod 2018 Smith, Tyron 2023 Swaim, Geoff 2018 Switzer, Ryan 2020 Jones, Datone2018 Bryant, Dez......2019 Butler, Brice 2017 Ladouceur, L.P......2017 Lawrence, DeMarcus......2017 Collins, La'el2020 Lee, Sean 2019 Tapper, Charles2019 Collins, Maliek 2019 Lewis, Jourdan 2020 Cooper, Jonathan 2017 Thomas, Duke 2018 Looney, Joe 2017 Crawford, Tyrone 2020 Wilber, Kyle......2017 March-Lillard, Justin 2018 Williams, Terrance 2020 Williams, Trey 2018 Wilson, Damien 2018 Martin, Zack......2018 Mayowa, Benson......2018 Frazier, Kavon 2019 Moore, Kellen 2017 Frederick, Travis.......2023 Morris, Alfred 2017 Witten, Jason...... 2020 Gathers, Rico......2019 Woods, Xavier 2020 Neal, Lewis......2018 Green, Chaz 2018 Paea, Stephen......2017

Dallas Cowboys 2017 Season Contracts

	OFFENSE	2017	2018	2019	2020	2021	2022	2023	2024	CONTRACT DETAILS
	Prescott, Dak				UFA					Signed four-year rookie contract in 2016
QB	Moore, Kellen		UFA							Signed one-year contract in 2017
١٥	Rush, Cooper				RFA	UFA				Signed three-year rookie contract in 2017
	Elliott, Ezekiel*				5th YR OPT	UFA				Signed four-year rookie contract in 2016
	Morris, Alfred		UFA							Signed two-year contract in 2016
SB	Smith, Keith		RFA	UFA						Signed two-year contract in 2016
_	Smith, Rod			UFA						Signed two-year contract in 2017
	Williams, Trey			RFA	UFA					Signed a two-year contract in 2017
	Beasley, Cole			UFA						Signed four-year contract in 2015
	Bryant, Dez				UFA					Signed five-year contract in 2015
N/S	Butler, Brice		UFA							Signed one-year contract in 2017
	Brown, Noah					UFA				Signed four-year rookie contract in 2017
	Switzer, Ryan					UFA				Signed four-year rookie contract in 2017
	Williams, Terrance					UFA				Signed four-year contract in 2017
	Hanna, James			UFA						Signed a three-year contract in 2016
l	Jarwin, Blake				RFA	UFA				Signed a three-year contract in 2017
世	Gathers, Rico*				RFA	UFA				Signed a three-year contract in 2017
Ι'	Swaim, Geoff			UFA						Signed four-year rookie contract in 2015
	Witten, Jason						UFA			Signed four-year contract extension in 2017
	Bell, Byron		UFA							Signed one-year contract in 2017
	Collins, La'el				UFA					Signed two-year contract extension in 2017
	Cooper, Jonathan		UFA							Signed one-year contract in 2017
	Frederick, Travis								UFA	Signed six-year contract extension in 2016
0	Green, Chaz			UFA						Signed four-year rookie contract in 2015
	Looney, Joe		UFA							Signed two-year contract in 2016
	Martin, Zack		5th YR OPT	UFA						Signed four-year rookie contract in 2014
	Smith, Tyron								UFA	Signed eight-year contract extension in 2014

	DEFENSE	2017	2018	2019	2020	2021	2022	2023	2024	CONTRACT DETAILS
	Charlton, Taco					5th YR OPT	UFA			Signed four-year rookie contract in 2017
	Collins, Maliek				UFA					Signed four-year rookie contract in 2016
	Crawford, Tyrone					UFA				Signed five-year contract extension in 2015
	Irving, David		RFA	UFA						Signed one-year contract in 2017
	Jones, Datone			UFA						Signed a two-year contract in 2017
_	Lawrence, DeMarcus		UFA							Signed four-year rookie contract in 2014
₽	Mayowa, Benson			UFA						Signed three-year contract in 2016
	Neal, Lewis			ERFA	RFA	UFA				Signed a two-year contract in 2017
	Paea, Stephen*		UFA							Signed one-year contract in 2017
	Price, Brian		ERFA	ERFA	RFA	UFA				Signed one-year contract in 2017
	Ross, Daniel			ERFA	RFA	UFA				Signed a two-year contract in 2017
	Tapper, Charles*				UFA					Signed four-year rookie contract in 2016
	Durant, Justin		UFA							Signed one-year contract in 2017
	Hitchens, Anthony		UFA							Signed four-year rookie contract in 2014
	Lee, Sean				UFA					Signed six-year contract extension in 2013
19	March-Lillard, Justin			UFA						Signed a two-year contract in 2017
	Smith, Jaylon				RFA	UFA				Signed four-year rookie contract in 2016
	Wilber, Kyle		UFA							Re-signed two-year contract in 2016
	Wilson, Damien			UFA						Signed four-year rookie contract in 2015
	Awuzie, Chidobe					UFA				Signed four-year rookie contract in 2017
	Benwikere, Bené		UFA							Signed one-year contract in 2017
	Brown, Anthony				UFA					Signed four-year rookie contract in 2016
l	Frazier, Kavon				UFA					Signed four-year rookie contract in 2016
DB	Heath, Jeff				UFA					Signed four-year contract in 2016
	Jones, Byron			5th YR OPT	UFA					Signed four-year rookie contract in 2015
	Lewis, Jourdan					UFA				Signed four-year rookie contract in 2017
	Scandrick, Orlando				UFA					Signed one-year extension following five-year contract signed in 2013
	Thomas, Duke*			ERFA	RFA	UFA				Signed two-year contract in 2017



Player is under contract for season
Player will be an un-restricted free agent
Player will be a restricted free agent
Player has a fifth-year option available on their rookie contract
Player has a fifth-year option available on their rookie contract
Player will be an exclusive rights free agent
Player is currently on a reserve list

WHEN THE COWBOYS WERE BUILT

Here's a look at when they came to the NFL and the Cowboys

1st Round (9)

[24] Dez Bryant (2010)

[9] Tyron Smith (2011)

[7] Jonathan Cooper (2013-Ari)

[26] Datone Jones (2013-GB)

[31] Travis Frederick (2013)

[16] Zack Martin (2014)

[27] Byron Jones (2015)

[4] Ezekiel Elliott (2016)

[28] Taco Charlton (2017)

2nd Round (6)

[48] Justin Durant (2007-Jac)

[55] Sean Lee (2010)

[53] Stephen Paea (2011-Chi)

[34] DeMarcus Lawrence (2014)

[34] Jaylon Smith (2016)

[60] Chidobe Awuzie (2017)

3rd Round (6)

[69] Jason Witten (2003)

[81] Tyrone Crawford (2012)

[74] Terrance Williams (2013)

[91] Chaz Green (2015)

[67] Maliek Collins (2016)

[92] Jourdan Lewis (2017)

4th Round (7)

[113] Kyle Wilber (2012)

[117] Joe Looney (2012-SF)

[119] Anthony Hitchens (2014)

[127] Damien Wilson (2015)

[101] Charles Tapper (2016) [135] Dak Prescott (2016)

[133] Ryan Switzer (2017)

5th Round (3)

[143] Orlando Scandrick (2008)

[148] Bene' Benwikere (2014-Car)

[191] Xavier Woods (2017)

6th Round (4)

[173] Alfred Morris (2012-Was)

[186] James Hanna (2012)

[189] Anthony Brown (2016)

[212] Kavon Frazier (2016)

7th Round (3)

[209] Brice Butler (2013-Oak)

[246] Geoff Swaim (2015)

[239] Noah Brown (2017)

Undrafted (18)

L.P. Ladouceur (2005-NO)

Dan Bailey (2011)

Byron Bell (2011-Car)

Chris Jones (2011) Cole Beasley (2012)

Kellen Moore (2012-Det)

Jeff Heath (2013)

Benson Mayowa (2013-Sea)

Keith Smith (2014)

La'el Collins (2015) David Irving (2015-KC)

Justin March-Lillard (2015-KC)

Trey Williams (2015-Was)

Brian Price (2016-GB) Blake Jarwin (2017)

Lewis Neal (2017)

Daniel Ross (2017-Hou)

Cooper Rush (2017)

WHEN THEY GOT TO THE COWBOYS

2003 (1)

Jason Witten, Round 3

2005 (1)

Louis-Philippe Ladouceur, free agent

2008 (1)

Orlando Scandrick, Round 5

2010 (2)

Dez Bryant, Round 1 Sean Lee, Round 2

2011 (3)

Tyron Smith, Round 1 Dan Bailey, undrafted free agent Chris Jones, undrafted free agent

2012 (4)

Tyrone Crawford, Round 3 Kyle Wilber, Round 4 James Hanna, Round 6 Cole Beasley, undrafted free agent

2013 (3)

Travis Frederick, Round 1 Terrance Williams, Round 3 Jeff Heath, undrafted free agent

2014 (4)

Zack Martin, Round 1 DeMarcus Lawrence, Round 2 Anthony Hitchens, Round 4 Keith Smith, undrafted free agent

2015 (8)

Byron Jones, Round 1 Chaz Green, Round 3 Damien Wilson, Round 4 Geoff Swaim, Round 7 Kellen Moore, free agent Brice Butler, trade (Oak) La'el Collins, undrafted free agent David Irving, practice squad (KC)

2016 (13)

Ezekiel Elliott, Round 1 Jaylon Smith, Round 2 Máliek Collins, Round 3 Charles Tapper, Round 4 Dak Prescott, Round 4 Anthony Brown, Round 6 Kavon Frazier, Round 6 Rico Gathers, Round 6 Jonathan Cooper, free agent Justin Durant, free agent Joe Looney, UFA (Ten) Alfred Morris, UFA (Was) Benson Mayowa, RFA (Óak)

2017 (18)

Taco Charlton, Round 1 Chidobe Awuzie, Round 2 Jourdan Lewis, Round 3 Ryan Switzer, Round 4 Xavier Woods, Round 6 Noah Brown, Round 7 Byron Bell, UFA (Ten) Datone Jones, FA Justin March-Lillard, FA Stephen Paea, UFA (Cle) Trey Williams, FA Bene' Benwikere, trade (Cin) Brian Price, waivers (GB) Duke Thomas, free agent Blake Jarwin, undrafted free agent Lewis Neal, undrafted free agent Cooper Rush, undrafted free agent Daniel Ross, practice squad (KC)

- 2017 TRANSACTIONS BY DATE Jan. 3 .Signed John Lotulelei as a future. Signed Clay DeBord, Kadeem Edwards, Shaquelle Evans, Jeremiah George, Connor Hamlett, Lenny Jones, Jeremiah McKinnon, Sammy Seamster, Jameill Showers, Rod Smith, Duke Thomas and Zach Wood as futures. Jan. 16 Signed Rico Gathers and Andy Jones as futures.

 Signed Quincy McDuffie and Uzoma Nwachukwu as futures.

 Signed Ryan Seymour.

 Renegotiated Brice Butler.

 Re-signed Terrance Williams.

 Signed Nolan Carroll, Damontre Moore, and Stephen Paea. Jan. 17 Jan. 31. Feb. 15. March 8 March 11 March 13 Re-signed **Jonathan Cooper** and **Darren McFadden**. Re-signed **Kellen Moore**. Signed **Byron Bell**. March 16 March 20 March 24 March 28 Signed Jason Witten to a contract extension through 2021. Release Tony Romo. Signed David Irving. April 4 April 12 Placed Ryan Seymour on Reserve/Retired. Signed Robert Blanton.
 Placed Doug Free on Reserve/Retired.
 Signed Sam Irwin-Hill. April 17. April 25 April 26 April 27 May 12 .Waived Shaquelle Evans Signed draft picks Chidobe Awuzie, Noah Brown, Jordan Carrell, Taco Charlton, Joey Ivie, Ryan Switzer, Marquez White and Xavier Woods. Signed Austin Appleby, Woody Baron, Michael Coe, Kennan Gilchrist, Blake Jarwin, Joseph Jones, Levon Myers, Lewis Neal, Cooper Rush, Nate Theaker, Jahad Thomas and Lucas Wacha. . Waived Michael Coe, Jeremiah George and Levon Myers (Injured). Signed Darnell Leslie and M.J. McFarland. May 16 May 17 May 24 Signed Dan Skipper.
 Signed Ruben Carter . Waived Quincy McDuffie. Signed Ross Burbank.
 . Waived Austin Appleby and claimed Zac Dysert off waivers from Arizona.
 . Waived M.J. McFarland and signed Lance Lenoir. June 2 June 5 June 13 Signed draft pick Jourdan Lewis. June 29 July 20 July 22 .Waived Jeremiah McKinnon. Signed Justin Durant. .Placed Richard Ash on Active/PUP and Justin Durant on Active/NFI. July 24 July 25 July 27 Waived Lucky Whitehead.
 Signed La'el Collins to a two-year extension.
 Waive/Injured Jahad Thomas and signed Ronnie Hillman. July 29. .Waived/Injured Zac Dysert and signed Javontee Herndon and Luke McCown. Signed Chris Jones to a four-year contract extension.

 Waived/Injured Connor Hamlett and waived Javontee Herndon. Signed M.J. McFarland and Corey Washington. Aug. 9.... Aug. 15.. Aug. 16.. .Waived Ruben Carter and Lucas Wacha. Signed Dejaun Butler and John Green.
 .Waived/Injured John Lotulelei and Corey Washington. Signed Karel Hamilton and Lamar Louis.
 .Placed Leon McFadden on Reserve/Injured. Aug. 25. Aug. 29. Aug. 30.. Signed Brandon Brown-Dukes Released Robert Blanton, Emmett Cleary, Ronnie Hillman, Kellen Moore and Luke McCown. Waived Richard Ash, Woody Baron, Brandon Brown-Dukes, Brian Brown, Ross Burbank, Dejaun Butler, Jordan Carrell, Kadeem Edwards, Kennan Gilchrist, John Green, Karel Hamilton, Sam Irwin-Hill, Joey Ivie, Blake Jarwin, Andy Jones, Joseph Jones, Lenny Jones, Lance Lenoir, Darnell Leslie, Lamar Louis, M.J. McFarland, Lewis Neal, Uzoma Nwachukwu, Sammy Seamster, Jameill Showers, Dan Skipper, Nate Theaker, Marquez White and Zach Wood. Injury Settled Clay DeBord. Placed Duke Thomas on Reserve/Injured. Placed David Irving and Damontre' Moore on Reserve/Suspended. Aquired Bene' Benwickere in a trade with Cincinnati. Released Cedric Thronton and waived Mark Nzeocha. Claimed Brian Price off waivers from Green Bay and acquired Jayrone Elliott in a trade with Green Bay. Signed Richard Ash, Brian Brown, Kadeem Edwards, Blake Jarwin, Lance Lenoir, Lewis Neal, Jameill Showers, Dan Skipper, Nate Theaker and Marquez White to the practice squad. Sept. 3.... Signed **Kellen Moore**. Released **Brian Brown** from the practice squad and signed **Mark Nzeocha** to the practice squad. Released **Jameill Showers** from the practice squad and signed **Brian Brown** to the practice squad. Waived **Jayrone Elliott**, released **Nate Theaker** from the practice squad and signed **Jameill Showers** to the practice squad. Sept. 5.... Sept. 12.. Sept. 19.. Sept. 20. Sept. 26. Sept. 27. Activated **Damontre' Moore** from Reserve/Suspended, released **Dan Skipper** from the practice squad and signed **Jarron Jones** to the practice squad. **Mark Nzeocha** signed to San Francisco. Signed **Tre'von Johnson** to the practice squad. Oct. 5 Oct. 7 Placed Charles Tapper on Reserve/Injured with a foot injury. Activated David Irving from Reserve/Suspended. Released Nolan Carroll and signed Justin March-Lillard.
 Placed Stephen Paea on Reserve/Injured with a knee injury.
 Signed Richard Ash to the active roster from the practice squad. Oct. 11. Oct. 13 Oct. 21 Oct. 24 Released Damontre' Moore and signed Mike Nugent. Oct. 25 Oct. 26 Oct. 27 Signed **Stansly Maponga** to the practice squad.

 Released **Kellen Moore** and signed **Blake Jarwin** to the active roster from the practice squad. Signed Kellen Moore to the practice squad. Oct. 31 Nov. 2. .Placed Ezekiel Elliott on Reserve/Suspended. Released Stansly Maponga from the practice squad and signed Trey Williams to the practice squad. Nov. 8 Placed Brian Price on Reserve/Injured. Signed Lewis Neal from the practice squad and signed Joe Vellano to the practice squad.

- ...Signed Daniel Ross off Kansas City's practice squad. ..Released Darren McFadden and Mike Nugent. Signed Datone Jones. Signed Trey Williams from the practice squad and signed Aaron Green to the practice Nov. 26 ...

2017 TRANSACTIONS BY PLAYER

	ZOTT TRANSACTIONS DITLATE	
APPLEBY, Austin - QB	GREEN, John - CB	MYERS, Levon
5/12Signed	8/16Signed	5/12Signed
6/5Waived	9/2Waived	5/16Waived/Injured
ASH, Richard - DT	HAMILTON, Karel - WR	NEAL, Lewis - DE
7/22Placed on Active/PUP	8/25Signed	5/12Signed
7/29Passed physical	9/2Waived	9/2Waived
9/2Waived	HAMLETT, Connor - TE	9/3Signed to the practice squad
9/3Signed to the practice squad 10/21Signed	1/16Signed as a future 8/15Waived/Injured	11/8Signed
AWUZIE, Chidobe - CB	HERNDON, Javontee - WR	NUGENT, Mike - K 10/24Signed
4/28Drafted in the second round	7/29Signed	11/26Released
5/12Signed	8/15Waived	NWACHUKWU, Uzoma - WR
BARON, Woody - DT	HILLMAN, Ronnie - RB	1/31Signed as a future
5/12Signed	7/27Signed	9/2Waived
9/2Waived	9/2Released	NZEOCHA, Mark - LB
BELL. Byron - T	IRVING, David - DE	9/3Waived
3/24Signed BENWIKERE, Bene' - CB	4/12Signed	9/5Signed to the practice squad 9/26Signed with San Francisco
BENWIKERE, Bene' - CB	4/12Signed 9/2Reserve/Suspended	9/26Signed with San Francisco
9/2Acuired in a trade (Cin) for 2019 pick	10/7Activated	PAEA, Stephen - DT
BLANTON, Robert - S	IRWIN-Hill, Sam - P	3/13Signed as an unrestricted free agent 10/13Placed on Reserve/Injured
4/27Signed	I 4/26Signed	10/13Placed on Reserve/Injured
9/2Released	9/2Waived	PRICE, Brian - DT
BROWN-DUKES, Brandon - RB	IVIE, Joey - DT	9/3Claimed off Waivers (GB)
Aug. 30Signed 9/2Waived	4/29Drafted in the seventh round	11/8Placed on Reserve/Injured
BROWN, Brian - WR	5/12Signed	ROMO, Tony - QB
5/12Signed	9/2Waived JARWIN, Blake - TE	4/4Released ROSS, Daniel - DT
9/2Waived	5/12Signed	11/11Signed off Kansas City's practice squad
9/3 Signed to the practice squad	9/2Waived	RUSH, Cooper - QB
9/3Signed to the practice squad 9/5Released	9/3Signed to the practice squad	I 5/12 Signed
9/12Signed to the practice squad	1 10/26Signed to the active roster	SEAMSTER, Sammy - CB
9/12Signed to the practice squad BROWN, Noah - WR	JOHNSON, Tre'von - LB	1/16Signed as a future
4/29Drafted in the seventh round	JOHNSON, Tre'von - LB 9/27Signed to the practice squad	9/2Waived
5/12Signed	JONES, Andy - WR	SEYMOUR, Ryan - G
BURBANK, Řoss - G	1/17Signed as a future	l 2/15 Signed
6/2 Signed	9/2Waived	4/17Reserve/Retired
9/2Waived	JONES, Chris - P	SHOWERS, Jameill - DB
BUTLER, Brice - WR	8/9Signed a four-year contract extension	1/16Signed as a future
3/8Renegotiated BUTLER, Dejaun - CB	JONES, Datone - DE	9/2Waived
BUILER, Dejaun - CB	11/26Signed_	9/3Signed to the practice squad
8/16Signed	JONES, Jarron - T	9/12Released
9/2Waived	9/20Signed to the practice squad JONES, Joseph - LB	9/19Signed to the practice squad
CARRELL, Jordan - DT	JUNES, JOSEPH - LB	SKIPPER, Dan - T
4/29Drafted in the seventh round 5/12Signed	5/12Signed 9/2Waived	5/17Signed 9/2Waived
9/2Waived	JONES, Lenny - DE	9/3Signed to the practice squad
CARROLL, Nolan - CB	1/16Signed as a future	9/20Released
3/13Signed as an unrestricted free agent	9/2Waived	SMITH, Rod - FB
10/11Released	LENOIR, Lance - WR	1/16Signed as a future
CARTER, Ruben - G	6/13Signed	SWITZER, Ryan - WR
5/24Signed	l 9/2Waived	4/29Drafted in the fourth round
8/16Waived	9/3Signed to the practice squad	5/12Signed
CHARLTON, Taco - DE	LESLIE, Darnell - DE	TAPPER, Charles - DE 10/5Placed on Reserve/Injured
4/27Drafted in the first round	5/16Signed	10/5Placed on Reserve/Injured
5/12Signed	9/2Waived	THEAKER, Nate - G
CLEARY-Emmett - T	LEWIS, Jourdan - CB	5/12Signed
9/2Released	4/28Drafted in the seventh round	9/2Waived
COE, Michael - C	6/29Signed	9/3Signed to the practice squad
5/12Signed	LOTULELEI, John - LB	9/19Released
5/16Waived	1/3Signed as a future	THOMAS, Duke - CB
COLLINS, La'el - T 7/25Signed a two-year extension	8/25Waived/Injured LOUIS, Lamar - LB	1/16Signed as a future 9/2Reserve/Injured
COOPER, Jonathan - G	8/25Signed	THOMAS, Jahad - RB
3/16Re-signed	9/2Waived	5/12Signed
DeBORD, Clay - G	MAPONGA, Stansly - DE	7/27Waived/Injured
1/16Signed as a future	10/25Signed to the practice squad	THORNTON, Cedric - DT
9/2Injury Settlement	11/2Released	9/3Waived
DURANT, Justin - LB	MARCH-LILLARD, Justin - LB	VELLANO, Joe - DT
7/20Signed	10/11Signed	11/8Signed to the practice squad
7/22Placed on Active/NFI	McCOWN, Luke - QB	WACHA, Lucas - LB
DYSERT, Zac - QB	7/29Signed	5/12Signed
6/5Claimed off Waivers (Ari)	9/2Released	8/16Waived
7/29Waived/Injured EDWARDS, Kadeem - G	McFADDEN, Leon - CB 8/29Placed on Reserve/Injured	WASHINGTON, Corey - WR
1/16Signed as a future	McDUFFIE, Quincy - WR	8/25 Waiyed/Injured
9/2Waived	1/31Signed as a future	8/15Signed 8/25Waived/Injured WHITE, Marquez - CB
9/3Signed to the practice squad	6/2Waived	4/29Drafted in the sixth round
ELLIOTT. Ezekiel - RB	McFADDEN, Darren - RB	5/12Signed
10/31Placed on Reserve/Suspended	3/16Ře-signed	9/2Waived
ELLIOTT, Jayrone - LB	11/26Released	9/3Signed to the practice squad
9/3 Acquired in a trade (GB) for a 2018 pick	McFADDEN, Leon - CB	WHITEHEAD, Lucky - WR
9/19Waived EVANS, Shaquelle - WR	8/29Placed on Reserve/Injured	7/24Waived
EVANS, Shaquelle - WR	McFARLAND, M.J TE	WILLIAMS, Terrance - WR
1/16Signed as a future	5/16Signed	3/11Re-signed
4/27Waived	6/13Waived 8/15Signed	WILLIAMS, Trey - RB
FREE, Doug - T 4/25Reserve/Retired	9/2Waived	11/2Signed to the practice squad 11/26Signed to the active roster
GATHERS, Rico - TE	McKINNON, Jeremiah - CB	WITTEN, Jason -TE
1/17Signed as a future	1/16Signed as a future	4/28Signed to a four-year extension
9/2Placed on Reserve/Injured	1/16Śigned as a future 7/20Waived	4/28Signed to a four-year extension WOOD, Zach - LS
GEORGE, Jeremiah - LB	MOORE, Damontre' - DE	1/16Signed as a future
1/16Signed as a future	3/13Signed as an unrestricted free agent	9/2Waived
1/16Signed as a future 5/16Waived	3/13Signed as an unrestricted free agent 9/2Reserve/Suspended	WOODS, Xavier - S
GILCHRIST, Kennan - LB	9/18Activated	4/29Drafted in the sixth round
5/12Signed	10/24Released MOORE, Kellen - QB	5/12Signed
9/2	MOURE, Kellen - QB	
GREEN, Aaron - RB	3/20Re-signed	
11/26Signed to the practice squad	9/2Released 9/5Signed	
	10/26Released	
	10/27Signed to the practice squad	
	1 10/27oighou to the practice squad	



DALLAS COWBOYS 2017 STATISTICS

Game	13
------	----

W 9/10 N.Y. GIANTS 19-3 L 9/17 at Denver 17-42 W 9/25 at Arizona 28-17 L 10/1 L.A. RAMS 30-35 L 10/8 GREEN BAY 31-35 Sun. 10/15 Bye W 10/22 at San Francisco 40-10 W 10/29 at Washington 33-19 W 11/5 KANSAS CITY 28-17	93,183
W 9/25 at Arizona 28-17 L 10/1 L.A. RAMS 30-35 L 10/8 GREEN BAY 31-35 Sun. 10/15 Bye W 10/22 at San Francisco 40-10 W 10/29 at Washington 33-19	70 010
L 10/1 L.A. RAMS 30-35 L 10/8 GREEN BAY 31-35 Sun. 10/15 Bye W 10/22 at San Francisco 40-10 W 10/29 at Washington 33-19	76,919
L 10/8 GREEN BAY 31-35 Sun. 10/15 Bye W 10/22 at San Francisco 40-10 W 10/29 at Washington 33-19	65,102
Sun. 10/15 Bye W 10/22 at San Francisco 40-10 W 10/29 at Washington 33-19	91,869
W 10/22 at San Francisco 40-10 W 10/29 at Washington 33-19	93,329
W 10/29 at Washington 33-19	
•	70,133
W 11/5 KANGAG CITY 28-17	78,428
W 11/3 KANSAS CITT 20-17	93,273
L 11/12 at Atlanta 7-27	73,761
L 11/19 PHILADELPHIA 9-37	93,247
L 11/23 L.A. CHARGERS 6-28	93,012
W 11/30 WASHINGTON 38-14	91,712
W 12/10 at N.Y. Giants 30-10	78,125
Sun. 12/17 at Oakland 7:30 p	o.m.
Sun. 12/24 SEATTLE 3:25 p	o.m.
Sun. 12/31 @ Philadelphia 12:00	p.m.
TEAM STATISTICS DALLAS	

TEAM STATISTICS	DALLAS	OPP
TEAM STATISTICS First Downs	256	266
Rushing	105	78
Passing	134	159
Penalty	17	29
Third Down-Made/Att	74/165	76/173
Third Down Efficiency	44.8%	43.9%
Fourth Down-Made/Att	7/15	4/11
Total Net Yards	4,398	4,441
Avg. Per Game	338.3	341.6
Total Plays		
Avg. Per Play		
Net Yards Rushing	1,787	1,396
Avg. Per Game	137.5	107.4
Total Rushes	387	332
Avg. Per Rush	4.6	4.2
Net Yards Passing	2,611	3,045
Avg. Per Game	200.8	234.2
Sacked/Yards Lost	25/143	32/264
Gross Yards		
Attempts/Completions	.402/253	466/313
Pct. of Completions	62.9	67.2
Had Intercepted	9	9
Punts/Average	54/43.8	52/45.1
Net Punting Average	41.7	39.0
Punt Return/Avg	23/9.4	14/3.9
Kickoff Return/Avg	21/25.7	30/21.3
Interception Return/Avg	9/10.9	9/28.8
Penalties/Yards	76/700	75/584
Fumbles/Ball Lost		
Touchdowns	39	35
Rushing	16	7
Passing	21	24
Returns	2	4
Extra Points/Attempts	34/36	24/30
Two Point Conversion/Att.	0/3	3/5
Field Goals/Atts	16/20	18/23
Avg. Time of Possession	29:51	30:09

SCORE BY QUARTER	RS 1	2	3	4	от	Т
Cowboys	57	112	36	111		316
Opponents	46	73	80	95		294

	Gai	116 13			
RUSHING Elliott Morris Prescott R. Smith C. Rush Switzer T. Williams McFadden Cowboys Opponents	97 45 46 2 4 1 1 387 332	YDS 783 485 288 209 13 5 6 -2 1,787 1,396	AVG 4.1 5.0 6.4 4.5 6.5 1.3 6.0 -2.0 4.6 4.2	21 45 15 3 6 -2 70	77 1 5 3 0 0 0 0 0 16 7
RECEIVING Bryant Witten T. Williams Beasley Elliott Butler R. Smith Morris K. Smith N. Brown Hanna Swaim Switzer Prescott	REC 61 52 44 33 19 13 13 5 4 3 2 2	YDS 712 457 501 287 210 267 158 45 14 25 44 25 9	AVG 11.7 8.8 11.4 8.7 11.1 20.5 12.2 9.0 3.5 8.3 22.0 12.5 4.5 0.0	50t 28t 56 54 72t 53 81t 13 6 14 28t 18 7 3	TD 6 5 0 4 2 2 1 0 0 0 1 0 0 0
Cowboys Opponents	253 313	2,754 3,309	10.9 10.6	81t 56t	21 24
INTERCEPTI J. Heath A. Brown J. Lewis B. Jones S Lee X. Woods Cowboys Opponents	NO 3 2 1 1 1 1 1 9 9	YDS 20 16 25 21 9 7 98 259		LG 14 16 25 21t 9 7 25 103t	TD 0 0 0 1 0 0 1 3
C. Jones		43.8			

PUNTING	NO YDS	AVG TB	20	LG	BLNET
C. Jones	54 2,366	43.8 3	29	62	0 41.7
Cowboys	54 2,366	43.8 3	29	62	0 41.7
Opps	52 2,345	45.1 5	17	62	0 39.0

PUNI RETURNS	NO	YDS	AVG	FC	LG	טו
Switzer	21	197	9.4	7	83t	1
Beasley	2	19	9.5	5	15	0
Cowboys	23	216	9.4	12	83t	1
Opponents	14	55	3.9	19	20	0

KICKOFF RETURNS	NO	YDS	AVG	LG	TD
Switzer	20	519	26.0	61	0
R. Smith	1	20	20.0	20	0
Cowboys	21	539	25.7	61	0
Opponents	30	638	21.3	66	0

FIELD GOALS	11-19	20-29	30-39	40-49	50+
Bailey	0-0	3-3	2-2	3-3	1-3
Nugent	0-0	2-2	2-3	3-4	0-0
Cowboys	0-0	5-5	4-5	6-7	1-3
Opponents	0-0	5-5	6-10	6-7	1-1
	FIELD GOALS Bailey Nugent Cowboys Opponents	Bailey 0-0 Nugent 0-0 Cowboys 0-0	Bailey 0-0 3-3 Nugent 0-0 2-2 Cowboys 0-0 5-5	Bailey 0-0 3-3 2-2 Nugent 0-0 2-2 2-3 Cowboys 0-0 5-5 4-5	Nugent 0-0 2-2 2-3 3-4 Cowboys 0-0 5-5 4-5 6-7

Bailey:(21,48,42,36);(56);();(34);(43);():();(24); (21,53RU,50WR)

Nugent: (49WL,36,48,27,37);();(38RU);(48,27,47) Opp: (25);(49WR);(36WR,37);(49,44,44,30,28,43,33) ;(22);(42);(38,42,36B);(38);(50,29);(34WR);(35WR,22) ;(39)

SCORING	R	Р	RT	2	FG	PAT	s	ΤP
Elliott	7	2	0	0	0/0	0/0	0	54
Bailey	0	0	0	0	9/11	24/25	0	51
Bryant	0	6	0	0	0/0	0/0	0	36
Prescott	5	0	0	0	0/0	0/0	0	30
Witten	0	5	0	0	0/0	0/0	0	30
Nugent	0	0	0	0	7/9	8/8	0	29
Beasley	0	4	0	0	0/0	0/0	0	24
R. Smith	2	1	0	0	0/0	0/0	0	24
Butler	0	2	0	0	0/0	0/0	0	12
Hanna	0	1	0	0	0/0	0/0	0	6
B. Jones	0	0	1#	0	0/0	0/0	0	6
Morris	1	0	0	0	0/0	0/0	0	6
Switzer	0	0	1\$	0	0/0	0/0	0	6
Heath	0	0	0	0	0/0	2/3	0	2
Dal. Tot.	16	21	2	0.	16/20	34/36	0	316
Opp. Tot.	7	24	4 *	0	18/23	24/30	0	294

^{*}A. Talib 103 INT return (at Den 9/17)

2-pt Conversions: Dallas 0/3, Opponents 3/5

Sacks: Lawrence 13.5; Irving 7.0; T. Crawford 4.0; M. Collins 2.5; T. Charlton 2; J. Smith 1.0; Tapper 1.0; Wilson 1.0. **Total: 32.0**

Fumbles: Prescott 4; Frederick 2; Elliott 1; Switzer 1; Witten 1. **Total: 9**

Fumbles Lost: Prescott 3; Elliott 1; Frederick 1; Switzer 1; Witten 1. **Total: 7**

Opp. Fum. Recoveries: Lawrence 2; M. Collins 2; Benwikere 1; T. Crawford 1; Frederick 1; Ladouceur 1; Woods 1. **Total: 9**

					AVG		PCT		PCT			
PASSING	ATT	COMP	YDS	PCT	ATT	TD	TD	INT	INT	LG	SKS/YDS	RATING
Prescott	399	252	2,752	63.2	6.9	21	5.3	9	2.3	81t	25/143	91.6
Rush	3	1	2	33.3	0.7	0	0.0	0	0.0	2	0/0	42.4
Cowboys	402	253	2,754	62.9	6.9	21	5.2	9	2.2	81t	25/143	91.2
Opponents	466	313	3 309	67.2	7 1	24	52	9	19	56t	32/264	96.7

^{*}D. Randall 21 INT return (vs. GB 10/8)

^{*}N. Bradham 37 fum return (vs. PHI 11/19)

^{*}D. King 90 INT return (vs. LAC 11/23) #B. Jones 21 INT return (at WAS 10/29)

^{\$}R. Switzer 83 punt return (vs. WAS 11/30)

	DALLAS COWBOYS 2017 DEFENSIVE STATISTICS										
						(from coaching fi	lm)				
		•	Tackl	es			Tkl/	QB		Pass	Fumbles
	Player Solo	o -	Ast.		Total	Sacks	Loss	Pres	Int	Def	ForRec.
1.	Smith, Jaylon71	-	23		94	1.0(-13)	3(-5)	4		2	2-0
2.	Lee, Sean65	-	17		82		8(-22)	3	1	1	
3.	Hitchens, Anthony63	-	16		79		8(-13)	3		2	1-0
4.	Heath, Jeff52		16		68		1(-3)	1	3	4	1-0
5.	Jones, Byron48	-	17		65		3(-3)	3	1	5	
6.	Brown, Anthony39	-	6		45		2(-3)	1	2	7	_
7.	Scandrick, Orlando32	-	7		39		3(-7)			7	
8.	Lewis, Jourdan32	-	6		38		2(-5)		1	10	
9.	Lawrence, DeMarcus22		16		38	13.5(-138)	6(-11)	39		1	4-2
<u>10.</u>	Wilson, Damien20	-	13		33	1.0(-1)		5		1	
11.	Woods, Xavier22	-	10		32		1(-2)	4	1	4	0-1
12.	Crawford, Tyrone14	-	13		27	4.0(-30)	1(-1)	25		1	1-1
13.	Frazier, Kavon20	-	2		22		1(-3)				1-0
14.	Mayowa, Benson9	-	12		21		2(-8)	13			
<u>15.</u>	Charlton, Taco	-	4		15	2.0(-10)	1(-1)	5		1	1-0
16.			4		14		3(-9)	1			
17.	Collins, Maliek9	-	5		14	2.5(-15)	1(-1)	20			0-2
18.	Awuzie, Chidobe11	-	2		13					5	
19.	Ash, Richard7	-	6		13		2(-5)	3		1	
20.	Irving, David6	-	6		12	7.0(-51)	3(-7)	19		6	1-0
21.	Price, Brian2	-	6		8			3			
22.	Neal, Lewis1	-	7		8		1(-2)	3			
23.	Carroll, Nolan4	-	3		7						
	Moore, Damontre'4	-	3		7			4			
<u>25.</u>	Paea, Stephen1	-	6		7		2(-4)	1			
26.	Wilber, Kyle2	-	2		4			1			1-0
27.	Jones, Datone1	-	2		3		1(-2)				
	Tapper, Charles1		2		3	1.0(-9)					
29.	Benwikere, Bené										0-1
	Smith, Keith										1-0

SACKS

1. Lawrence, DeMarcus	13.5(-138)
2. Irving, David,	7.0 (-51)
3. Crawford, Tyrone	4.0 (-30)
4. Collins, Maliek	2.5 (-15)
5. Charlton, Taco	2.0 (-10)

FUMBLE RECOVERIES

1. Collins, Maliek	2
Lawrence, DeMarcus	2
3. Benwikere, Bené	1
Crawford, Tyrone	1
Woods, Xavier	

TACKLES/LOSS

1. Lee, Sean8 (-22)
Hitchens, Anthony8 (-13)
3. Lawrence, DeMarcus 6 (-11)
4. Durant, Justin
Irving, David3 (-7)
Scandrick, Orlando3 (-7)
Smith, Jaylon3 (-5)
Jones, Byron3 (-3)

SPECIAL TEAMS

(fron	n coacl	ning	film)					
1	Tackles								
Player Solo	-	Ast.		Total	ForRec.	Kick			
1. Jones, Byron9	-	1		10					
2. Frazier, Kavon7	-	3		10	1-0				
3. Wilber, Kyle 5	-	4		9	1-0				
4. Smith, Keith 5	-	3		8	1-0				
_5. Heath, Jeff5	-	1		6	1-0				
6. Smith, Rod 5	-	0		5					
7. March-Lillard, Justin 2	-	3		5					
8. Wilson, Damien 4	-	0		4					
9. Brown, Anthony 2	-	0		2					
Hanna, James2	-	0		2					
Woods, Xavier 2	-	0		2	0-1				
12. Lewis, Jourdan 1	-	0		1					
13. Ladouceur, L.P 0	-	1		1	0-1				
14. Benwikere, Bené					0-1				

QB PRESSURES

1. Lawrence, DeMarcus	39
2. Crawford, Tyrone	25
3. Collins, Maliek	20
4. Irving, David	19
5. Mayowa, Benson	13

PASSES DEFENSED

1. Lewis, Jourdan	10
2. Scandrick, Orlando	7
Brown, Anthony	7
4. Irving, David	
5. Awuzie, Chidobe	5
Jones. Bvron	

INTERCEPTIONS

1. Heath, Jeff	
2. Brown, Anthony	2
3. Jones, Byron	
Lee, Sean	1
Lewis, Jourdan	1
Woods Yavier	1

FORCED FUMBLES

1. Lawrence, DeMarcus4
2. Smith, Jaylon2
3. Charlton, Taco1
Crawford, Tyrone1
Frazier, Kavon1
Heath, Jeff1
Hitchens, Anthony1
Irving, David1
Smith Keith 1

2017 TEAM STATS

COWBOYS

		П	FIDO	T DOM	/NIO	1 -	OTAL OF	- I	DUIO			DAGG	21110			18.0	T DV D	_	DUNTO.	DIII	NT DE	TUDNO	1//	RETUR	10	PE	·	FUM.				0001	21110			
	FIRST DOWNS TOTAL OFF. RUSHING								PASS			INT BY DAL.			PUNTS	PUNT RETURNS			- 11		· II											.				
		Т	R	Pa	Pe	YD	S PL	YS	YDS	ATT	YDS	SK/YD	ATT	COM	ı	NO	YDS	TD	NO-AVG	NO	YDS	FC TD	NO	YDS	TD	NO-	YDS	NO/LT	TD	TDr	TDp '	TDrt	PAT	2-PT	FG	T.O.P.
9/10	N.Y. Giants	22	9	12	1	39	2 7	71	129	31	263	1 / 5	29	24	0	1	0	0	4-34.8	1	0	2 0	2	42	0	5 -	50	0/0	1	0	1	0	1/1	0/0	4/4	34:14
9/17	@ Denver	16	1	12	3	26	3 6	66	40	14	228	2 / 10	50	30	2	1	25	0	5-49.8	1	19	0 0	0	0	0	8 -	69	0/0	2	0	2	0	2/2	0/0	1/1	26:10
9/25	@ Arizona	15	6	7	2	27	3 4	15	99	26	174	1/9	18	13	0	0	0	0	7-44.4	4	43	1 0	1	18	0	9 -	76	0/0	4	2	2	0	4/4	0/0	0/0	23:45
10/1	L.A. RAMS	22	9	12	1	44) 6	35	189	27	252	2 / 1	36	20	1	0	0	0	3-47.0	1	0	0 0	3	78	0	4 -	45	1/1	4	1	3	0	3/3	0/1	1/1	29:28
10/8	GREEN BAY	26	10	15	1	40	3 7	72	163	35	246	1 / 6	36	25	1	0	0	0	1-38.0	1	-1	1 0	1	25	0	7 -	70	3/2	4	1	3	0	4/4	0/0	1/1	35:06
10/22	@ San Francisco	27	14	12	1	50	1 7	70	265	43	26	0 / 0	27	17	0	0	0	0	3-47.3	1	0	1 0	0	0	0	5 -	36	0/0	6	3	3	0	4/5	0/1	0/0	32:50
10/29	@ Washington	18	8	9	1	30	7 6	33	169	39	138	2/5	22	14	0	1	21	1	3-45.7	2	19	0 0	1	6	0	8 -	89	1/1	3	2	0	1	3/3	0/0	4/5	33:19
11/5	KANSAS CITY	24	10	13	1	37	5 6	35	131	31	244	1 / 5	33	21	0	0	0	0	5-39.0	2	1	2 0	0	0	0	5 -	65	0/0	4	2	2	0	4/4	0/0	0/0	31:17
11/12	@ Atlanta	18	9	9	0	23	3 5	59	107	21	126	8 / 50	30	20	0	1	7	0	4-42.8	1	11	0 0	2	51	0	5 -	54	2/2	1	1	0	0	1/1	0/0	0/1	27:54
11/19	PHILADELPHIA	14	6	7	1	22	5 6	33	112	27	113	4 / 32	32	18	3	0	0	0	5-46.8	3	0	1 0	5	167	0	2 -	10	1/1	0	0	0	0	0/0	0/0	3/3	30:31
11/23	L.A. CHARGERS	14	4	8	2	24	7 4	19	79	20	168	2 / 11	27	20	2	0	0	0	5-41.6	0	0	0 0	4	102	0	7 -	60	1/0	1	1	0	0	0/0	0/1	0/0	23:55
11/30	WASHINGTON	21	13	6	2	27	5 6	35	182	42	93	1/9	22	11	0	2	30	0	5-42.2	2	88	3 1	0	0	0	3 -	25	0/0	5	2	2	1	5/5	0/0	1/1	32:28
12/10	@ N.Y. Giants	19	6	12	1	45	1 6	31	122	31	332	0 / 0	30	20	0	2	12	0	4-47.5	4	36	1 0	2	50	0	8 -	51	0/0	4	1	3	0	3/4	0/0	1/3	27:07
12/17	@ Oakland																																			
12/24	SEATTLE																																			
12/31	@ Philadelphia																																			1 1
	2017 Totals	256	105	134	17	4,39	8 8	14	1,787	387	2,403	25 / 143	392	253	9	8	95	1	54-43.8	23	216	12 1	21	539	0	76 -	700	9/7	39	16	21	2	34/36	0/3	16/20	29:51

3rd DOWN EFFICIENCY

9/10 N.Y. GIANTS	8/15	53.3%
9/17 @ Denver	3/14	21.4%
9/25 @ Arizona	2/9	22.2%
10/1 L.A. RAMS	7/14	50.0%

10/8 GREEN BAY	7/12 58.3%
10/22 @ San Francisco	7/11 63.6%
10/29 @ Washington	5/14 35.7%
11/5 KANGAG CITY	7/12 50 20/

11/12 @ Atlanta	5/11 45.5%
11/19 PHILADELPHIA	3/14 21.4%
11/23 L.A. CHARGERS	6/11 54.5%
11/30 WASHINGTON	7/14 50.0%

12/10 @ N.Y. Giants	7/14 50.0%
12/17 @ Oakland	
12/24 SEATTLE	
12/31 @ Philadelpiha	

SEASON	TOTAL
74 / 165	44.8%

	OI I OILLII O																																	
			FIRST	DOW	NS	TOTA	AL OFF.	RUS	HING		PAS	SING			IN ⁻	T BY OF	PP	PUNTS	PUI	NT RE	TURNS	KC	RETURNS		PEN.	FUM.				SCO	RING			
		Т	R	Pa	Pe	YDS	PLYS	YDS	ATT	YDS	SK/YD	ATT	COM	- 1	NO	YDS	TD	NO-AVG	NO	YDS	FC TD	NO	YDS TO)	NO-YDS	NO/LT	TD	TDr	TDp	TDrt	PAT	2-PT	FG	T.O.P.
9/10	N.Y. Giants	13	2	10	1	233	53	35	12	198	3 / 22	28	29	1	0	0	0	6-44.8	1	1	3 0	2	42 0		6 - 55	1/0	0	0	0	0	0/0	0/0	1/1	25:46
9/17	@ Denver	26	11	12	3	380	73	178	39	202	2 / 29	32	22	1	2	126	1	3-43.0	2	20	0 0	1	25 0		8 - 61	2/1	6	1	4	1	6/6	0/0	0/1	33:50
9/25	@ Arizona	22	2	15	5	332	75	49	21	283	6 / 42	48	29	0	0	0	0	6-45.21	1	4	2 0	2	40 0		6 - 50	0/0	2	0	2	0	2/2	0/0	1/2	36:15
10/1	L.A. RAMS	24	9	14	1	412	68	168	31	244	1 / 11	36	21	0	1	4	0	2-54.0	3	20	0 0	4	123 0		7 - 41	1/0	2	0	2	0	2/2	0/0	7/7	30:32
10/8	GREEN BAY	25	9	13	3	342	58	160	25	182	4 / 39	29	19	0	1	21	1	2-48.5	0	0	0 0	1	17 0		6 - 38	1/1	5	1	3	1	2/4	0/1	1/1	24:54
10/22	@ San Francisco	23	9	12	2	290	65	103	22	187	5 / 48	38	22	0	0	0	0	4-45.0	1	10	1 0	4	63 0		2 - 22	4/3	1	1	0	0	1/1	0/0	1/1	27:10
10/29	@ Washington	16	3	11	2	285	58	49	15	236	4 / 27	39	26	1	0	0	0	3-46.7	1	-1	1 0	3	61 0		5 - 32	4/2	2	1	1	0	1/2	0/0	2/3	26:41
11/5	KANSAS CITY	17	4	12	1	323	55	68	19	255	2/8	34	25	1	0	0	0	5-46.2	1	0	3 0	3	81 0		8 - 52	0/0	2	0	2	0	2/2	0/0	1/1	28:43
11/12	@ Atlanta	22	7	13	2	336	64	132	34	204	1 / 11	29	22	1	0	0	0	2-42.5	0	0	1 0	1	26 0		5 - 35	0/0	3	1	2	0	3/3	0/0	2/2	32:06
11/19	PHILADELPHIA	17	8	9	0	383	60	215	33	168	0/0	27	14	0	3	18	0	6-45.8	0	0	4 0	1	22 0		3 - 30	0/0	5	2	2	1	1/1	3/4	0/1	29:29
11/23	L.A. CHARGERS	25	4	17	4	515	66	81	33	434	0/0	33	27	0	2	90	1	0-0.0	0	0	2 0	1	16 0		5 - 56	1/0	4	0	3	1	1/4	0/0	1/2	36:05
11/30	WASHINGTON	15	4	10	1	280	60	56	19	224	4 / 27	37	26	2	0	0	0	5-42.6	1	4	2 0	3	54 0		7 - 43	3/2	2	0	2	0	2/2	0/0	0/0	27:32
12/10	@ N.Y. Giants	21	6	11	4	330	75	102	29	228	0 / 0	46	31	2	0	0	0	8-43.4	1	-3	0 0	4	68 0		7 - 69	1/0	1	0	1	0	1/1	0/0	1/1	32:53
12/17	@ Oakland																																	
12/24	SEATTLE																																	
12/31	@ Philadelphia																																	
	2017 Totals	266	78	159	29	4,441	830	1,396	332	3,045	32 / 264	456	313	9	9	259	3	52-45.1	12	55	19 0	30	638 0		75 - 584	18/9	35	7	24	4	24/30	3/5	18/23	30:09

3rd DOWN	
EFFICIENCY	

9/10 N.Y. GIANTS	4/12 33.3%
9/17 @ Denver	9/15 60.0%
9/25 @ Arizona	8/18 44.4%
10/1 L.A. RAMS	5/13 38.5%

10/8 GREEN BAY	3/7	42.9%
10/22 @ San Francisco	6/13	46.2%
10/29 @ Washington	4/13	30.8%
11/5 KANSAS CITY	4/11	36.4%

11/12 @ Atlanta	7/13 53.8%
11/19 PHILADELPHIA	5/14 35.7%
11/23 L.A. CHARGERS	9/14 64.3%
11/30 WASHINGTON	6/14 42.9%

12/10 @ N.Y. Giants	6/16	37.5%
12/17 @ Oakland		
12/24 SEATTLE		
12/31 @ Philadelpiha		

SEASON	TOTAL
76 / 173	43.9%

2017 TEAM SCORING

				Cow	boys					Oppo	nents		
		1ST	2ND	3RD	4TH	OT	TOTAL	1ST	2ND	3RD	4TH	OT	TOTAL
9/10	N.Y. Giants	3	13	0	3	-	19	0	0	3	0	-	3
9/17	@ Denver	0	10	0	7	-	17	7	14	14	7	-	42
9/25	@ Arizona	0	7	7	14	-	28	7	0	7	3	-	17
10/1	L.A. RAMS	3	21	0	6	-	30	3	13	10	9	-	35
10/8	GREEN BAY	7	14	0	10	-	31	6	6	3	20	-	35
10/22	@ San Francisco	14	6	13	7	-	40	3	0	0	7	-	10
10/29	@ Washington	7	7	9	10	-	33	10	3	0	6	-	19
11/5	KANSAS CITY	7	7	7	7	-	28	0	10	7	0	-	17
11/12	@ Atlanta	7	0	0	0	-	7	3	7	7	10	-	27
11/19	PHILADELPHIA	6	3	0	0	-	9	7	0	16	14	-	37
11/23	L.A. CHARGERS	0	0	0	6	-	6	0	3	13	12	-	28
11/30	WASHINGTON	0	17	0	21	-	38	0	7	0	7	-	14
12/10	@ N.Y. Giants	0	10	0	20	-	30	0	10	0	0	-	10
12/17	@ Oakland												
12/24	SEATTLE												
12/31	@ Philadelphia												
	2017 Totals	54	115	36	111	-	316	46	73	80	95	0	294

2017 INDIVIDUAL RUSHING

			Ezel	kiel El	liott			Alfr	ed Mo	rris			Ro	d Sm	ith			Dak	Preso	cott	
		NO.	YDS	AVG	LG	TD	NO.	YDS	AVG	LG	TD	NO.	YDS	AVG	LG	TD	NO.	YDS	AVG	LG	TD
9/10	N.Y. Giants	24	104	4.3	10	0	4	1	0.3	4	0						3	24	8.0	17	0
9/17	@ Denver	9	8	0.9	5	0						2	8	4.0	8	0	3	24	8.0	11	0
9/25	@ Arizona	22	80	3.6	30	1											3	16	5.3	10t	1
10/1	L.A. RAMS	21	85	4.0	16	1	2	76	38.0	70	0						3	25	8.3	12	0
10/8	GREEN BAY	29	116	4.0	25	0	2	10	5.0	5	0						4	37	9.3	21	1
10/22	@ San Francisco	26	147	5.7	25t	2	2	15	7.5	14	0	8	61	7.6	45	0	4	26	6.5	13	1
10/29	@ Washington	33	150	4.5	14	2	3	3	1.0	4	0						3	16	5.3	10	0
11/5	KANSAS CITY	27	93	3.4	11	1	1	11	11.0	11	0						3	27	9.0	13	1
11/12	@ Atlanta	R	ESERV	E/SUSI	PENDE	D	11	53	4.8	20	0	3	14	4.7	8	0	6	42	7.0	12	1
11/19	PHILADELPHIA	R	ESERV	E/SUSI	PENDE	D	17	91	5.4	22	0	8	11	1.4	5	0	2	10	5.0	11	0
11/23	L.A. CHARGERS	R	ESERV	E/SUSI	PENDE	D	9	36	4.0	6	0	9	41	4.6	9	1					
11/30	WASHINGTON	R	ESERV	E/SUSI	PENDE	D	27	127	4.7	15	1	10	27	2.7	10	1	5	28	5.6	13	0
12/10	@ N.Y. Giants	R	ESERV	E/SUSI	PENDE	D	19	62	3.3	9	0	6	47	7.8	15t	1	6	13	2.2	8	0
12/17	@ Oakland																				
12/24	SEATTLE																				
12/31	@ Philadelphia																				
	2017 Totals	191	783	4.1	30	7	97	485	5.0	70	1	46	209	4.5	45	3	45	288	6.4	21	5
	Career Totals	513	2,414	4.7	60t	22	1,244	5,441	4.4	70	32	48	214	4.5	45	3	102	570	5.6	21	11

			Darren	McF	addei	1		Rya	n Swi	tzer			Coc	per R	ush		1	Terran	ce Wi	lliams	•
		NO.	YDS	AVG	LG	TD	NO.	YDS	AVG	LG	TD	NO.	YDS	AVG	LG	TD	NO.	YDS	AVG	LG	TD
9/10	N.Y. Giants		IN	IACTIV	E								11	NACTIV	Έ						
9/17	@ Denver		IN	IACTIV	E								11	NACTIV	Έ						
9/25	@ Arizona		IN	IACTIV	E		1	3	3.0	3	0		11	NACTIV	Έ						
10/1	L.A. RAMS		IN	IACTIV	E		1	3	3.0	3	0		11	NACTIV	Έ						
10/8	GREEN BAY		IN	IACTIV	E								11	NACTIV	Έ						
10/22	@ San Francisco		IN	IACTIV	E		1	3	3.0	3	0	2	13	6.5	15	0					
10/29	@ Washington		IN	IACTIV	E								DID	NOT P	LAY						
11/5	KANSAS CITY		IN	IACTIV	E								DID	NOT P	LAY						
11/12	@ Atlanta	1	-2	-2.0	-2	0							DID	NOT P	LAY						
11/19	PHILADELPHIA		IN	IACTIV	E																
11/23	L.A. CHARGERS		IN	IACTIV	E		1	-4	-4.0	-4	0		DID	NOT P	LAY		1	6	6.0	6	0
11/30	WASHINGTON		RELE	ASED	11/26								DID	NOT P	LAY						
12/10	@ N.Y. Giants												DID	NOT P	LAY						
12/17	@ Oakland																				
12/24	SEATTLE																				
12/31	@ Philadelphia																				
	2017 Totals	1	-2	-2.0	-2	0	4	5	1.3	3	0	2	13	6.5	15	0	1	6	6.0	6	0
	Career Totals	1,302	5,421	4.2	70t	28	4	5	1.3	3	0	2	13	6.5	15	0	4	10	2.5	6	0

2017 INDIVIDUAL RECEIVING

			Dez	Brya	nt			Terran	ce Will	iams			Cole	Beas	ley			Jaso	n Wit	ten	
		NO.	YDS	AVG	LG	TD	NO.	YDS	AVG	LG	TD	NO.	YDS	AVG	LG	TD	NO.	YDS	AVG	LG	TD
9/10	N.Y. Giants	2	43	21.5	35	0	6	68	11.3	23	0	3	32	10.7	13	0	7	59	8.4	12t	1
9/17	@ Denver	7	59	8.4	15	1	4	17	4.3	6	0	4	33	8.3	10	0	10	97	9.7	28t	1
9/25	@ Arizona	2	12	6.0	15t	1	3	47	15.7	22	0	1	4	4.0	4	0	1	3	3.0	3	0
10/1	L.A. RAMS	5	98	19.6	36	0	4	34	8.5	13	0	3	17	5.7	12	0	1	9	9.0	9	0
10/8	GREEN BAY	5	52	10.4	15	1	2	14	7.0	10	0	4	23	5.8	12	2	8	61	7.6	14	0
10/22	@ San Francisco	7	63	9.0	27	1						1	24	24.0	24	0	4	54	13.5	18t	1
10/29	@ Washington	4	39	9.8	18	0	2	36	18.0	25	0	2	8	4.0	4	0	3	31	10.3	16	0
11/5	KANSAS CITY	6	73	12.2	21	0	9	141	15.7	56	0	4	24	6.0	7t	2	1	5	5.0	5	0
11/12	@ Atlanta	4	39	9.8	15	0	1	9	9.0	9	0	2	23	11.5	17	0	7	59	8.4	21	0
11/19	PHILADELPHIA	8	63	7.9	17	0	4	35	8.8	19	0	2	7	3.5	4	0	1	7	7.0	7	0
11/23	L.A. CHARGERS	3	37	12.3	18	0	4	54	13.5	38	0	2	19	9.5	12	0	7	44	6.3	8	0
11/30	WASHINGTON	5	61	12.2	24	1	2	21	10.5	11	0	2	14	7.0	8	0	1	8	8.0	8t	1
12/10	@ N.Y. Giants	3	73	24.3	50t	1	3	25	8.3	10	0	3	59	19.7	54	0	1	20	20.0	20t	1
12/17	@ Oakland																				
12/24	SEATTLE																				
12/31	@ Philadelphia																				
	2017 Totals	61	712	11.7	50t	6	44	501	11.4	56	0	33	287	8.7	54	4	52	457	8.8	28t	5
	Career Totals	523	7,333	14.0	85t	73	221	3,292	14.9	82t	20	251	2,572	10.2	54	20	1,141	12,345	10.8	69	68

			Brid	e Butl	ler			Ezel	ciel Elli	ott			Noa	h Brov	vn			Jam	es Har	nna	
		NO.	YDS	AVG	LG	TD	NO.	YDS	AVG	LG	TD	NO.	YDS	AVG	LG	TD	NO.	YDS	AVG	LG	TD
9/10	N.Y. Giants	1	30	30.0	30	0	5	36	7.2	30	0		II.	IACTIVE							
9/17	@ Denver	1	18	18.0	18	0	4	14	3.5	9	0										ļ
9/25	@ Arizona	2	90	45.0	53	1	3	14	4.7	10	0	1	13	13.0	13	0					ļ
10/1	L.A. RAMS	2	12	6.0	10t	1	4	54	13.5	31	1						1	28	28.0	28t	1
10/8	GREEN BAY	2	57	28.5	49	0	1	16	16.0	20	0										
10/22	@ San Francisco						1	72	72.0	72t	1										ļ
10/29	@ Washington						1	4	4.0	4	0										ļ
11/5	KANSAS CITY	1	6	6.0	6	0						11	NACTIVE	/INJURE	D-Thig	h					
11/12	@ Atlanta	1	30	30.0	30	0		RESERV	E/SUSPI	ENDED											
11/19	PHILADELPHIA	2	19	9.5	12	0		RESERV	E/SUSPI	ENDED		1	14	14.0	14	0					ļ
11/23	L.A. CHARGERS	1	5	5.0	5	0		RESERV	E/SUSPI	ENDED											ļ
11/30	WASHINGTON							RESERV	E/SUSPI	ENDED		1	-2	-2.0	-2	0					ļ
12/10	@ N.Y. Giants							RESERV	E/SUSPI	ENDED							1	16	16.0	16	0
12/17	@ Oakland																				ļ
12/24	SEATTLE																				ļ
12/31	@ Philadelphia																				ļ
	2017 Totals	13	267	20.5	53	2	19	210	11.1	72t	2	3	25	8.3	14	0	2	44	22.0	28t	1
	Career Totals	71	1,127	15.9	67	7	51	573	11.2	83t	3	3	25	8.3	14	0	35	330	9.4	29	1

			Kei	th Smi	th			Ro	d Smit	h			Dak	Presc	ott			Alfr	ed Mor	ris	
		NO.	YDS	AVG	LG	TD	NO.	YDS	AVG	LG	TD	NO.	YDS	AVG	LG	TD	NO.	YDS	AVG	LG	TD
9/10	N.Y. Giants																				
9/17	@ Denver																				
9/25	@ Arizona																				
10/1	L.A. RAMS																				
10/8	GREEN BAY	2	10	5.0	6	0	1	18	18.0	18	0	0	0	0.0	3	0					
10/22	@ San Francisco						1	5	5.0	5	0						1	9	9.0	9	0
10/29	@ Washington																				
11/5	KANSAS CITY																				
11/12	@ Atlanta	1	1	1.0	1	0	4	15	3.8	8	0										
11/19	PHILADELPHIA																				
11/23	L.A. CHARGERS						2	7	3.5	4	0						1	13	13.0	13	0
11/30	WASHINGTON																				
12/10	@ N.Y. Giants	1	3	3.0	3	0	5	113	22.6	81t	1						3	23	7.7	11	0
12/17	@ Oakland																				
12/24	SEATTLE																				
12/31	@ Philadelphia																				
	2017 Totals	4	14	3.5	6	0	13	158	12.2	81t	1	0	0	0.0	3	0	5	45	9.0	13	0
	Career Totals	7	34	4.9	14	0	15	168	11.2	81t	1	0	0	0.0	3	0	55	421	7.7	26	0

			Geo	ff Swa	im			Rya	n Switz	zer	
		NO.	YDS	AVG	LG	TD	NO.	YDS	AVG	LG	TD
9/10	N.Y. Giants										
9/17	@ Denver										
9/25	@ Arizona										
10/1	L.A. RAMS										
10/8	GREEN BAY										
10/22	@ San Francisco	1	7	7.0	7	0	1	2	2.0	2	0
10/29	@ Washington	1	18	18.0	18	0	1	7	7.0	7	0
11/5	KANSAS CITY										
11/12	@ Atlanta										
11/19	PHILADELPHIA										
11/23	L.A. CHARGERS										
11/30	WASHINGTON										
12/10	@ N.Y. Giants										
12/17	@ Oakland										
12/24	SEATTLE										
12/31	@ Philadelphia										
	2017 Totals	2	25	12.5	18	0	2	9	4.5	7	0
	Career Totals	9	94	10.4	28	0	2	9	4.5	7	0

2017 INDIVIDUAL PASSING

	İ					Dak Pres	scott								1	Kellen M	oore				
		ATT	COMP	YDS	PCT	YDS/ATT	TD	INT	LG	SACKS	RATING	ATT	COMP	YDS	PCT	YDS/ATT	TD	INT	LG	SACKS	RATING
9/10	N.Y. Giants	39	24	268	61.5%	6.9	1	0	35	1 / 5	90.5					DID NOT F	PLAY				
9/17	@ Denver	50	30	238	60.0%	4.8	2	2	28t	2 / 10	68.6					DID NOT F	PLAY				
9/25	@ Arizona	18	13	183	72.2%	10.2	2	0	53	1 / 9	141.7					DID NOT F	PLAY				
10/1	L.A. RAMS	36	20	252	55.6%	7.0	3	1	36	2 / 1	93.8					DID NOT F	PLAY				
10/8	GREEN BAY	36	25	251	69.4%	7.0	3	1	49	1/6	105.2					DID NOT F	PLAY				
10/22	@ San Francisco	25	16	234	64.0%	9.4	3	0	72t	0/0	134.0					INACTI\	/E				
10/29	@ Washington	22	14	143	63.6%	6.5	0	0	25	2/5	82.2				PF	RACTICE S	QUAD				
11/5	KANSAS CITY	33	21	249	63.6%	7.5	2	0	56	1 / 5	106.8				PF	RACTICE S	QUAD				
11/12	@ Atlanta	30	20	176	66.7%	5.9	0	0	30	8 / 50	82.1				PF	RACTICE S	QUAD				
11/19	PHILADELPHIA	31	18	145	58.1%	4.7	0	3	19	4 / 32	30.4				PF	RACTICE S	QUAD				
11/23	L.A. CHARGERS	27	20	179	74.1%	6.6	0	2	38	2 / 11	60.6				PF	RACTICE S	QUAD				
11/30	WASHINGTON	22	11	102	50.0%	4.6	2	0	24	1 / 9	93.4				PI	RACTICE S	QUAD				
12/10	@ N.Y. Giants	30	20	332	66.7%	11.1	3	0	81t	0/0	137.1				PI	RACTICE S	QUAD				
12/17	@ Oakland																				
12/24	SEATTLE																				
12/31	@ Philadelphia																				
	2017 Totals	399	252	2,752	63.2%	6.9	21	9	81t	25 / 143	91.6										
	Career Totals	858	563	6,419	65.6%	7.5	44	13	83t	50 / 286	98.7	104	61	779	58.7%	7.5	4	6	36	5 / 23	71.0

						Cooper	Rush				
		ATT	COMP	YDS	PCT	YDS/ATT	TD	INT	LG	SACKS	RATING
9/10	N.Y. Giants					INACT	IVE				
9/17	@ Denver					INACT	IVE				
9/25	@ Arizona					INACT	IVE				
10/1	L.A. RAMS					INACT	IVE				
10/8	GREEN BAY					INACT	IVE				
10/22	@ San Francisco	2	1	2	50.0%	1.0	0	0	2	0/0	56.3
10/29	@ Washington					DID NOT	PLAY				
11/5	KANSAS CITY					DID NOT	PLAY				
11/12	@ Atlanta					DID NOT	PLAY				
11/19	PHILADELPHIA	1	0	0	0.0%	0.0	0	0	0	0/0	39.6
11/23	L.A. CHARGERS					DID NOT	PLAY				
11/30	WASHINGTON					DID NOT	PLAY				
12/10	@ N.Y. Giants					DID NOT	PLAY				
12/17	@ Oakland										
12/24	SEATTLE										
12/31	@ Philadelphia										
	2017 Totals	3	1	2	33.3%	0.7	0	0	2	0/0	42.4
	Career Totals	3	1	2	0	0.7	0	0	2	0/0	42.4

2017 INDIVIDUAL KICKING

PUNTING

						Chris	Jone	s			
									OPP	RET	
		NO.	YDS	AVG	TB	IN20	LG	BL	RET	YDS	NET
9/10	N.Y. Giants	4	139	34.8	0	4	40	0	1	1	34.5
9/17	@ Denver	5	249	49.8	1	2	62	0	2	20	41.8
9/25	@ Arizona	7	311	44.4	0	4	56	0	2	4	43.9
10/1	L.A. RAMS	3	141	47.0	0	1	55	0	3	20	40.3
10/8	GREEN BAY	1	38	38.0	0	1	38	0	0	0	38.0
10/22	@ San Francisco	3	142	47.3	0	1	56	0	1	10	44.0
10/29	@ Washington	3	137	45.7	0	1	51	0	1	-1	46.0
11/5	KANSAS CITY	5	195	39.0	0	4	50	0	2	0	39.0
11/12	@ Atlanta	4	171	42.8	1	2	58	0	0	0	37.8
11/19	PHILADELPHIA	5	234	46.8	0	3	61	0	0	0	46.8
11/23	L.A. CHARGERS	5	208	41.6	0	4	57	0	0	0	41.6
11/30	WASHINGTON	5	211	42.2	0	1	45	0	1	4	41.4
12/10	@ N.Y. Giants	4	190	47.5	1	1	58	0	1	-3	43.3
12/17	@ Oakland										
12/24	SEATTLE										
12/31	@ Philadelphia										
	2017 Totals	54	2,366	43.8	3	29	62	0	14	55	41.7
	Career Totals	337	15,165	45.0	17	142	66	3	130	1,011	40.6

KICKING

								Ni	CKING						
			CO	WBO	/S					OPPON	IENTS	3			
		FIELD GOALS	11-19	20-29	30-39	40-49	50+	TOTAL	FIELD GOALS	11-19	20-29	30-39	40-49	50+	TOTAL
9/10	N.Y. Giants	Bailey (21,48,42,36)	0-0	1-1	1-1	2-2	0-0	4-4	Rosas (25)	0-0	1-1	0-0	0-0	0-0	1-1
9/17	@ Denver	Bailey (56)	0-0	0-0	0-0	0-0	1-1	1-1	McManus (49M)	0-0	0-0	0-0	0-1	0-0	0-1
9/25	@ Arizona								Dawson (36M,37)	0-0	0-0	1-2	0-0	0-0	1-2
10/1	L.A. RAMS	Bailey (34)	0-0	0-0	1-1	0-0	0-0	1-1	Zuerlein (49,44,44,30,28,43,33)	0-0	1-1	2-2	4-4	0-0	7-7
10/8	GREEN BAY	Bailey (43)	0-0	0-0	0-0	1-1	0-0	1-1	Crosby (22)	0-0	1-1	0-0	0-0	0-0	1-1
10/22	@ San Francisco								Gould (42)	0-0	0-0	0-0	1-1	0-0	1-1
10/29	@ Washington	Nugent (49M,36,48,27,37)	0-0	1-1	2-2	1-2	0-0	4-5	Rose (38,42,36B)	0-0	0-0	1-2	1-1	0-0	2-3
11/5	KANSAS CITY								Butker (38)	0-0	0-0	1-1	0-0	0-0	1-1
11/12	@ Atlanta	Nugent (38M)	0-0	0-0	0-1	0-0	0-0	0-1	Bryant (50,29)	0-0	1-1	0-0	0-0	1-1	2-2
11/19	PHILADELPHIA	Nugent (48,27,47)	0-0	1-1	0-0	2-2	0-0	3-3	Elliott (34M)	0-0	0-0	0-1	0-0	0-0	0-1
11/23	L.A. CHARGERS								Novak (35M,22)	0-0	1-1	0-1	0-0	0-0	1-2
11/30	WASHINGTON	Bailey (24)	0-0	1-1	0-0	0-0	0-0	1-1							
12/10	@ N.Y. Giants	Bailey (21,53M,50M)	0-0	1-1	0-0	0-0	0-2	1-2	Rosas (39)	0-0	0-0	1-1	0-0	0-0	1-1
12/17	@ Oakland														
12/24	SEATTLE														
12/31	@ Philadelphia														
	2017 Totals		0-0	5-5	4-5	6-7	1-3	16-19		0-0	5-5	6-10	6-7	1-1	18-23

2017 INDIVIDUAL PUNT RETURNS

			R	yan S	witze	er			С	ole B	easle	v	
		NO.	YDS	AVG	FC	LG	TD	NO.	YDS	AVG	FC	LG	TD
9/10	N.Y. Giants	1	0	0.0	2	0	0						
9/17	@ Denver	1	19	19.0	0	19	0						
9/25	@ Arizona	4	43	10.8	1	21	0						
10/1	L.A. RAMS	1	0	0.0	0	0	0						
10/8	GREEN BAY	1	-1	-1.0	1	-1	0						
10/22	@ San Francisco	1	0	0.0	1	0	0						
10/29	@ Washington	2	19	9.5	0	11	0						
11/5	KANSAS CITY	2	1	0.5	1	1	0	0	0	0.0	1	0	0
11/12	@ Atlanta	1	11	11.0	0	11	0						
11/19	PHILADELPHIA	3	0	0.0	0	2	0	0	0	0.0	1	0	0
11/23	L.A. CHARGERS												
11/30	WASHINGTON	2	88	44.0	0	83t	1	0	0	0.0	3	0	0
12/10	@ N.Y. Giants	2	17	8.5	1	10	0	2	19	9.5	0	15	0
12/17	@ Oakland												
12/24	SEATTLE												
12/31	@ Philadelphia												
	2017 Totals	21	197	9.4	7	83t	1	2	19	9.5	5	15	0
	Career Totals	21	197	9.4	7	83t	1	27	159	5.9	34	22	0

2016 INDIVIDUAL KICKOFF RETURNS

			Rya	n Swi	tzer			Ro	d Sm	ith	
		NO.	YDS	AVG	LG	TD	NO.	YDS	AVG	LG	TD
9/10	N.Y. Giants	2	42	21.0	25	0					
9/17	@ Denver										
9/25	@ Arizona	1	18	18.0	18	0					
10/1	L.A. RAMS	3	78	26.0	28	0					
10/8	GREEN BAY	1	25	25.0	25	0					
10/22	@ San Francisco	1	6	6.0	6	0					
10/29	@ Washington										
11/5	KANSAS CITY										
11/12	@ Atlanta	2	51	25.5	33	0					
11/19	PHILADELPHIA	4	147	36.8	61	0	1	20	20.0	20	0
11/23	L.A. CHARGERS	4	102	25.5	33	0					
11/30	WASHINGTON										
12/10	@ N.Y. Giants	2	50	25.0	28	0					
12/17	@ Oakland										
12/24	SEATTLE										
12/31	@ Philadelphia										
	2017 Totals	20	519	26.0	61	0	1	20	20.0	20	0
	Career Totals	20	519	26.0	61	0	4	56	14.0	20	0

2017 INDIVIDUAL INTERCEPTION RETURNS

			Anth	ony B	rown		Jourdan Lewis						Byr	on Jo	nes			Je	ff Hea	th	
		NO.	YDS	AVG	LG	TD	NO.	YDS	AVG	LG	TD	NO.	YDS	AVG	LG	TD	NO.	YDS	AVG	LG	TD
9/10	N.Y. Giants	1	0	0.0	0	0	INAC	CTIVE/I	NJUREI	D-Ham	string										
9/17	@ Denver						1	25	25.0	25	0										
9/25	@ Arizona																				
10/1	L.A. RAMS																				
10/8	GREEN BAY																				
10/22	@ San Francisco											1	21	21.0	21t	1					
10/29	@ Washington																				
11/5	KANSAS CITY																1	3	3.0	3	0
11/12	@ Atlanta																				
11/19	PHILADELPHIA																INAC [*]	TIVE/IN	JURED	-Concu	ussion
11/23	L.A. CHARGERS																				
11/30	WASHINGTON	1	16	16	16	0											1	14	14.0	14	0
12/10	@ N.Y. Giants																1	3	3.0	3	0
12/17	@ Oakland																				
12/24	SEATTLE																				
12/31	@ Philadelphia																				
	2017 Totals	2	16	8.0	16	0	1	25	25.0	25	0	1	21	21.0	21t	1	3	20	6.7	14	0
	Career Totals	3	16	5.3	16	0	2	25	12.5	25	0	2	21	21.0	21t	1	7	58	8.3	19	0

			Xavi	er Wo	ods			S	ean Le	e	
		NO.	YDS	AVG	LG	TD	NO.	YDS	AVG	LG	TD
9/10	N.Y. Giants										
9/17	@ Denver										
9/25	@ Arizona										
10/1	L.A. RAMS						INAC	CTIVE/II	NJUREI	D-Ham	string
10/8	GREEN BAY						INAC	CTIVE/II	NJUREI	D-Ham	string
10/22	@ San Francisco										
10/29	@ Washington										
11/5	KANSAS CITY										
11/12	@ Atlanta	1	7	7.0	7	0					
11/19	PHILADELPHIA						INAC	CTIVE/II	NJUREI	D-Ham	string
11/23	L.A. CHARGERS						INAC	TIVE/II	NJUREI	D-Ham	string
11/30	WASHINGTON						INAC	CTIVE/II	NJUREI	D-Ham	string
12/10	@ N.Y. Giants						1	9	9.0	9	0
12/17	@ Oakland										
12/24	SEATTLE										
12/31	@ Philadelphia										
	2017 Totals	1	7	7.0	7	0	1	9	9.0	9	0
	Career Totals	1	7	7.0	7	0	13	314	24.2	74	2

2017 INDIVIDUAL FUMBLE RECOVERIES

			Mali	ek Co	llins			Xavi	er Wo	ods		De	eMarc	us La	wren	се		Tyron	e Cra	wford	
		NO.	YDS	AVG	LG	TD	NO.	YDS	AVG	LG	TD	NO.	YDS	AVG	LG	TD	NO.	YDS	AVG	LG	TD
9/10	N.Y. Giants																				
9/17	@ Denver	1	6	6.0	6	0															
9/25	@ Arizona																				
10/1	L.A. RAMS																				
10/8	GREEN BAY																				
10/22	@ San Francisco						1	6	6.0	6	0	1	0	0.0	0	0	1	0	0.0	0	0
10/29	@ Washington											1	0	0.0	0	0					
11/5	KANSAS CITY																				
11/12	@ Atlanta																				
11/19	PHILADELPHIA																				
11/23	L.A. CHARGERS																				
11/30	WASHINGTON	1	0	0.0	0	0															
12/10	@ N.Y. Giants																				
12/17	@ Oakland																				
12/24	SEATTLE																				
12/31	@ Philadelphia																				
	2017 Totals	2	6	3.0	6	0	1	6	6.0	6	0	2	0	0.0	0	0	1	0	0.0	0	0
	Career Totals	3	6	2.0	6	0	1	6	6.0	6	0	2	0	0.0	0	0	3	0	0.0	0	0

			Bené	Benw	ikere		Loui	s-Phil	ippe L	.adou	ceur
		NO.	YDS	AVG	LG	TD	NO.	YDS	AVG	LG	TD
9/10	N.Y. Giants		11	NACTIV	E						
9/17	@ Denver		11	NACTIV	E						
9/25	@ Arizona										
10/1	L.A. RAMS										
10/8	GREEN BAY										
10/22	@ San Francisco										
10/29	@ Washington	1	0	0.0	0	0					
11/5	KANSAS CITY										
11/12	@ Atlanta										
11/19	PHILADELPHIA										
11/23	L.A. CHARGERS										
11/30	WASHINGTON						1	0	0.0	0	0
12/10	@ N.Y. Giants										
12/17	@ Oakland										
12/24	SEATTLE										
12/31	@ Philadelphia	I									
	2017 Totals	1	0	0.0	0	0	1	0	0.0	0	0
	Career Totals	2	0	0.0	0	0	2	0	0.0	0	0

							Richard A	sh								Chido	be Awu	zie			
			TA	CKLE	ES			TKL/	QB	PASS	FOR		TAC	KLES	3			TKL/	QB	PASS	FOR
		SOLC) - <i>F</i>	ASST	·	TOTA	L SKS	LOSS	PRES	DEF.	FUM.	SOLO	- A	SST.	TO	OTAL	SKS	LOSS	PRES	DEF.	FUM.
9/10	N.Y. Giants						PRACTICE SC	QUAD				4	-	0		4					
9/17	@ Denver						PRACTICE SC	QUAD													
9/25	@ Arizona						PRACTICE SC	QUAD							IN.	ACTIVE/IN	IJURED-H	lamstring			
10/1	L.A. RAMS						PRACTICE SC	QUAD							IN.	ACTIVE/IN	JURED-H	lamstring			
10/8	GREEN BAY						SIGNED 10/	/21				2	-	0	-	2					
10/22	@ San Francisco	0	-	1		1			1	1					IN.	ACTIVE/IN	IJURED-H	lamstring			
10/29	@ Washington	1	-	0		1		1(-3)							IN.	ACTIVE/IN	IJURED-H	lamstring			
11/5	KANSAS CITY								1						IN.	ACTIVE/IN	IJURED-H	lamstring			
11/12	@ Atlanta	1	-	1		2									IN.	ACTIVE/IN	IJURED-H	lamstring			
11/19	PHILADELPHIA	1	-	0		1		1(-2)	1												
11/23	L.A. CHARGERS	1	-	1		2															
11/30	WASHINGTON	1	-	1		2						2	-	1		3				3	
12/10	@ N.Y. Giants	2	-	2		4						3	-	1		4				2	
12/17	@ Oakland																				
12/24	SEATTLE																				
12/31	@ Philadelphia																				
	2017 Totals	7	-	6		13		2(-5)	3	1	-	11	-	2		13				5	
	Career Totals	9	-	9		18		3(-6)	3	1		11	-	2		13				5	

				В	ené Benwil	cere								Ant	hony Brov	vn			
		T.	ACKLES			TKL/	QB	PASS	FOR		T/	CKL	ES		•	TKL/	QB	PASS	FOR
		SOLO -	ASST	- TOTAL	SKS	LOSS	PRES	DEF.	FUM.	SOLO		ASST	·	TOTAL	SKS	LOSS	PRES	DEF.	FUM.
9/10	N.Y. Giants				INACTIVE					0	-	1		1				1	
9/17	@ Denver				INACTIVE					7	-	0		7				1	
9/25	@ Arizona									1	-	2		3					
10/1	L.A. RAMS									3	-	2		5		1(-2)		1	
10/8	GREEN BAY									4	-	0		4					
10/22	@ San Francisco									6	-	0		6					
10/29	@ Washington									3	-	1		4					
11/5	KANSAS CITY									4	-	0		4		1(-1)			
11/12	@ Atlanta									4	-	0		4				2	
11/19	PHILADELPHIA									3	-	0		3			1	1	
11/23	L.A. CHARGERS				INACTIVE					2	-	0		2					
11/30	WASHINGTON				INACTIVE					1	-	0		1				1	
12/10	@ N.Y. Giants									1	-	0		1					
12/17	@ Oakland																		
12/24	SEATTLE																		
12/31	@ Philadelphia																		
	2017 Totals							-		39	-	6		45		2(-3)	1	7	
	Career Totals	89 -	20 -	- 109	1.0(-9)	4(-9)	2	21	2	75	-	26		101		4(-12)	1	15	1

							Taco Charl	ton								Ma	liek Collir	ıs			
			TΑ	CKL	ES			TKL/	QB	PASS	FOR		TΑ	CKL	ES			TKL/	QB	PASS	FOR
		SOLO) - /	4SS 1	Г	TOTAL	SKS	LOSS	PRES	DEF.	FUM.	SOLO	- /	ASS1		TOTAL	SKS	LOSS	PRES	DEF.	FUM.
9/10	N.Y. Giants											0	-	1		1			1		
9/17	@ Denver	0	-	1		1		1(-1)	1			2	-	0		2	0.5(-3)		1		
9/25	@ Arizona	1	-	0		1						2	-	1		3	2.0(-12)		2		
10/1	L.A. RAMS	0	-	1		1						1	-	0		1		1(-1)	1		
10/8	GREEN BAY											1	-	0		1					
10/22	@ San Francisco								2	1		2	-	1		3			3		
10/29	@ Washington	1	-	0		1						0	-	1		1			3		
11/5	KANSAS CITY	0	-	1		1	1.0(-3)												1		
11/12	@ Atlanta	1	-	0		1													1		
11/19	PHILADELPHIA	3	-	1		4													2		
11/23	L.A. CHARGERS											1	-	1		2			4		
11/30	WASHINGTON	2	-	0		2	1.0(-7)				1								1		
12/10	@ N.Y. Giants	3	-	0		3			2												
12/17	@ Oakland																				
12/24	SEATTLE																				
12/31	@ Philadelphia																				
	2017 Totals	11	-	4		15	2.0(-10)	1(-1)	5	1	1	9	-	5		14	2.5(-15)	1(-1)	20		
	Career Totals	11	-	4		15	2.0(-10)	1(-1)	5	1	1	27	-	18		45	7.5(-51)	2(-4)	34		1

						T	rone Craw	ford								J	ustin Durar	nt			
			TΑ	CKLE	ES			TKL/	QB	PASS	FOR		TΑ	CKL	ES			TKL/	QB	PASS	FOR
		SOLO	- A	ASST		TOTAL	SKS	LOSS	PRES	DEF.	FUM.	SOLO	- /	ASST		TOTAL	SKS	LOSS	PRES	DEF.	FUM.
9/10	N.Y. Giants	2	-	0		2			1			1	-	0		1					
9/17	@ Denver	0	-	3		3			1												
9/25	@ Arizona	1	-	2		3	1.0(-6)		4			1	-	1		2			1		
10/1	L.A. RAMS	1	-	0		1		1(-1)	3			1	-	1		2		1(-4)			
10/8	GREEN BAY	1	-	1		2	1.0(-8)		1			0	-	1		1					
10/22	@ San Francisco	1	-	2		3	1.0(-8)		2							INACT	TIVE/INJURED	-Groin			
10/29	@ Washington	2	-	1		3	1.0(-8)		1		1					INACT	TIVE/INJURED	-Groin			
11/5	KANSAS CITY								3								INACTIVE				
11/12	@ Atlanta	1	-	1		2			1								INACTIVE				
11/19	PHILADELPHIA	0	-	1		1			3			2	-	0		2		1(-2)			
11/23	L.A. CHARGERS	1	-	0		1			1			5	-	1		6		1(-3)			
11/30	WASHINGTON	2	-	2		4			3	1						INACTIVE	E/INJURED-Co	ncussion			
12/10	@ N.Y. Giants	2	-	0		2			1						INA	CTIVE/IN	IJURED-Concu	ussion/IIIne	ess		
12/17	@ Oakland																				
12/24	SEATTLE																				
12/31	@ Philadelphia																				
	2017 Totals	14	-	13		27	4.0(-30)	1(-1)	25	1	1	10	-	4		14	•	3(-9)	1		
	Career Totals	88	-	74		162	16.5(-111)	13(-23)	103	3	2	586	-	237		823	4.5(-18)	35(-85)	22	23	4

						17-	F										1-66 1141-				
						Ka	avon Frazi		0.0	D400				01/1			Jeff Heath		0.0	D	
				KLE				TKL/	QB	PASS	-			CKL				TKL/	QB		FOR
		SOLO	- AS	SST.	'	TOTAL	SKS	LOSS	PRES	DEF.	FUM.	SOLO	- /	ASST	·	TOTAL	SKS	LOSS	PRES	DEF.	FUM.
9/10	N.Y. Giants	2	-	0		2						3	-	2		5					
9/17	@ Denver	3	-	0		3						4	-	1		5				1	1
9/25	@ Arizona	1	-	0		1						4	-	1		5					
10/1	L.A. RAMS	3	-	0		3						8	-	0		8					
10/8	GREEN BAY						INACTIVE					3	-	2		5					
10/22	@ San Francisco	1	-	0		1					1	6	-	3		9		1(-3)			
10/29	@ Washington											3	-	0		3					
11/5	KANSAS CITY											1	-	0		1				1	
11/12	@ Atlanta	1	-	0		1						5	-	1		6			1		
11/19	PHILADELPHIA															INACTIVE	E/INJURED-C	oncussion			
11/23	L.A. CHARGERS											5	-	2		7					
11/30	WASHINGTON	6	-	1		7		1(-3)				2	-	3		5				1	
12/10	@ N.Y. Giants	3	-	1		4						8	-	1		9				1	
12/17	@ Oakland																				
12/24	SEATTLE																				
12/31	@ Philadelphia																				
	2017 Totals	20	-	2		22		1(-3)			1	52	-	16		68		1(-3)	1	4	1
	Career Totals	20	-	4		24		1(-3)			1	134	-	56		190		1(-3)	2	12	2

						Ant	hony Hito	hens									David Irving	1			
			TΑ	CKLE	ΞS		,	TKL/	QB	PASS	FOR		TΑ	CKL	ΞS			TKL/	QB	PASS	FOR
		SOLC) - <i>F</i>	ASST	·	TOTAL	SKS	LOSS	PRES	DEF.	FUM.	SOLO	- /	ASST	·	TOTAL	SKS	LOSS	PRES	DEF.	FUM.
9/10	N.Y. Giants					INACT	IVE/INJUR	D-Knee								RESE	RVE/SUSPEN	NDED			
9/17	@ Denver					INACT	IVE/INJURE	ED-Knee								RESE	RVE/SUSPEN	NDED			
9/25	@ Arizona					INACT	IVE/INJURE	ED-Knee								RESE	RVE/SUSPEN	NDED			
10/1	L.A. RAMS					INACT	IVE/INJURE	ED-Knee								RESE	RVE/SUSPEN	NDED			
10/8	GREEN BAY	6	-	2		8				1		1	-	1		2	2.0(-15)		3	1	
10/22	@ San Francisco	4	-	1		5		3(-8)	1			1	-	0		1	1.0(-12)		1		1
10/29	@ Washington	4	-	0		4											2.0(-11)	1(-2)	3	1	
11/5	KANSAS CITY	4	-	3		7						2	-	0		2	1.0(-5)		1	1	
11/12	@ Atlanta	10	-	2		12		2(-2)				2	-	1		3		2(-5)			
11/19	PHILADELPHIA	5	-	0		5		1(-1)	1			0	-	1		1			1	1	
11/23	L.A. CHARGERS	8	-	1		9			1			0	-	3		3			6		
11/30	WASHINGTON	12	-	3		15		2(-2)									1.0(-8)		4	2	
12/10	@ N.Y. Giants	10	-	4		14				1	1					INACTIVE	/INJURED-Co	oncussion			
12/17	@ Oakland																				
12/24	SEATTLE																				
12/31	@ Philadelphia																				
	2017 Totals	63	-	16		79		8(-13)	3	2	1	6	-	6		12	7.0(-51)	3(-7)	19	6	1
	Career Totals	250	-	118		368	3.5(-26)	18(-37)	18	9	2	18	-	19		37	11.5(-84)	10(-27)	59	11	5

						E	Byron Jon	es								Datone Jone	s			
			TAC	CKLE	S		•	TKL/	QB	PASS	FOR		TACK	CLES			TKL/	QB	PASS	FOR
		SOLO	- A	SST.		TOTAL	SKS	LOSS	PRES	DEF.	FUM.	SOLO	- AS	ST	TOTAL	SKS	LOSS	PRES	DEF.	FUM.
9/10	N.Y. Giants	2	-	0		2														
9/17	@ Denver	3	-	0		3				1										
9/25	@ Arizona	3	-	0		3				2										
10/1	L.A. RAMS	5	-	1		6		1(-1)	1	1										
10/8	GREEN BAY	2	-	4		6			1											
10/22	@ San Francisco	6	-	0		6			1											
10/29	@ Washington	2	-	1		3				1										
11/5	KANSAS CITY	5	-	1		6														
11/12	@ Atlanta	8	-	0		8		2(-2)												
11/19	PHILADELPHIA	4	-	1		5														
11/23	L.A. CHARGERS	4	-	2		6										SIGNED 11/26				
11/30	WASHINGTON	2	-	2		4										INACTIVE				
12/10	@ N.Y. Giants	2	-	5		7						1	- 2		3		1(-2)			
12/17	@ Oakland																			
12/24	SEATTLE																			
12/31	@ Philadelphia																			
	2017 Totals	48	-	17		65		3(-3)	3	5		4	- 5		9		1(-2)			
	Career Totals	181	-	62		243		8(-13)	3	27	1	58	- 2	4	82	9.0(-58)	8(-21)	35	6	

					DaM	arcus Law	/#A 10 A A									Sean Lee				
			Τ.	CKLE	 Dew	arcus Law	TKL/	QB	PASS	FOR		Τ.	CKLE	-	•	Sean Lee	TKL/	QB	DACC	FOR
		0010			TOTAL	0140				-	0010				TOTAL	0140				
		SOLC) - <i>F</i>	1881	 TOTAL	SKS	LOSS	PRES	DEF.	FUM.	SOLO	- /	ASST		TOTAL	SKS	LOSS	PRES	DEF.	FUM.
9/10	N.Y. Giants	1	-	1	 2	1.5(-10)	1(-1)	2			9	-	1		10		1(-2)			
9/17	@ Denver	3	-	2	 5	2.0(-29)		4		1	9	-	2		11		1(-2)	1		
9/25	@ Arizona	2	-	0	 2	3.0(-24)		7			9	-	2		11		1(-1)			
10/1	L.A. RAMS	2	-	2	 4	1.0(-11)	1(-4)	2		1					INACTIVE	/INJURED-H	lamstring			
10/8	GREEN BAY	0	-	1	 1	1.0(-16)	1(-1)	1							INACTIVE	/INJURED-F	lamstring			
10/22	@ San Francisco	1	-	2	 3	1.0(-14)		1		1	4	-	4		8		2(-2)			
10/29	@ Washington					1.0(-11)		3			6	-	1		7			1		
11/5	KANSAS CITY	1	-	1	 2			4			12	-	2		14		2(-6)			
11/12	@ Atlanta	3	-	2	 5	1.0(-11)		3			1	-	0		1			1		
11/19	PHILADELPHIA	2	-	1	 3		1(-2)	2	1						INACTIVE	/INJURED-H	lamstring			
11/23	L.A. CHARGERS	1	-	3	 4		1(-1)								INACTIVE	/INJURED-H	lamstring			
11/30	WASHINGTON	2	-	0	 2	2.0(-12)	1(-2)	5		1					INACTIVE	/INJURED-H	lamstring			
12/10	@ N.Y. Giants	4	-	1	 5			5			15	-	5		20		1(-9)		1	
12/17	@ Oakland																			
12/24	SEATTLE																			
12/31	@ Philadelphia																			
	2017 Totals	22	-	16	 38	13.5(-138)	6(-11)	39	1	4	65	-	17		82		8(-22)	3	1	
	Career Totals	61	-	52	 113	22.5(-217)	18(-46)	89	1	6	563	-	225		788	2.5(-16)	49(-118)	29	26	2

						Jo	ourdan Le								stin March-L				
				CKL				TKL/		PASS			TACKLES			TKL/			FOR
		SOLC) - <i>F</i>	ASST	·	TOTAL	SKS	LOSS	PRES	DEF.	FUM.	SOLO	- ASST	 TOTA 	AL SKS	LOSS	PRES	DEF.	FUM.
9/10	N.Y. Giants					INACTIV	E/INJURED-	Hamstrin	g										
9/17	@ Denver	3	-	0		3				1									
9/25	@ Arizona	5	-	1		6		1(-4)		1									
10/1	L.A. RAMS	2	-	0		2		1(-1)											
10/8	GREEN BAY	5	-	3		8				3					SIGNED 10/11				
10/22	@ San Francisco	4	-	0		4													
10/29	@ Washington														INACTIVE				
11/5	KANSAS CITY	2	-	1		3													
11/12	@ Atlanta									1					INACTIVE				
11/19	PHILADELPHIA	2	-	0		2													
11/23	L.A. CHARGERS	1	-	0		1				1					INACTIVE				
11/30	WASHINGTON	3	-	0		3													
12/10	@ N.Y. Giants	5	-	1		6				3									
12/17	@ Oakland																		
12/24	SEATTLE																		
12/31	@ Philadelphia																		
	2017 Totals	32	-	6		38		2(-5)		10									
	Career Totals	32	-	6		38		2(-5)		10		15	- 7 -	- 22		1(-2)		2	

						-										anda Nasa				
			_			Be	nson May								L	_ewis Neal				
				ACKL				TKL/	QB	PASS	FOR		TACK				TKL/		PASS	
		SOL	0 -	ASST	ī	TOTAL	SKS	LOSS	PRES	DEF.	FUM.	SOLO	- AS	ST	TOTAL	SKS	LOSS	PRES	DEF.	FUM.
9/10	N.Y. Giants								2											
9/17	@ Denver	1	-	1		2			1											
9/25	@ Arizona							1(-3)	1											
10/1	L.A. RAMS	1	-	1		2			2											
10/8	GREEN BAY								1											
10/22	@ San Francisco						INACTIVE													
10/29	@ Washington	1	-	0		1														
11/5	KANSAS CITY	0	-	1		1								SIC	ENED TO T	HE ACTIVE F	ROSTER 1	11/8		
11/12	@ Atlanta	0	-	3		3		1(-5)	1									1		
11/19	PHILADELPHIA	0	-	2		2						0	- 4		4					
11/23	L.A. CHARGERS	0	-	2		2			1			0	- 1		1		1(-2)	1		
11/30	WASHINGTON	3	-	1		4			2			1	- 0)	1			1		
12/10	@ N.Y. Giants	3	-	1		4			2			0	- 2	2	2					
12/17	@ Oakland																			
12/24	SEATTLE																			
12/31	@ Philadelphia																			
	2017 Totals	9	-	12		21		2(-8)	13			1	- 7		8		1(-2)	3		
	Career Totals	37	-	34		71	8.0(-46)	11(-33)	28	1	2	1	- 7		8		1(-2)	3		

							Brian Pri	ce							Daniel Ross				
			TA	CKL	ES			TKL/	QB	PASS	FOR		TACKLES			TKL/	QB	PASS	FOR
		SOLO) - A	ASST	· '	TOTAL	SKS	LOSS	PRES	DEF.	FUM.	SOLO	- ASST	TOTAL	SKS	LOSS	PRES	DEF.	FUM.
9/10	N.Y. Giants								1										
9/17	@ Denver	0	-	2		2													
9/25	@ Arizona	2	-	2		4													
10/1	L.A. RAMS								1										
10/8	GREEN BAY								1										
10/22	@ San Francisco																		
10/29	@ Washington	0	-	1		1													
11/5	KANSAS CITY	0	-	1		1									SIGNED 11/11				
11/12	@ Atlanta					RES	ERVE/INJUR	ED-Knee							INACTIVE				
11/19	PHILADELPHIA														INACTIVE				
11/23	L.A. CHARGERS														INACTIVE				
11/30	WASHINGTON														INACTIVE				
12/10	@ N.Y. Giants														INACTIVE				
12/17	@ Oakland																		
12/24	SEATTLE																		
12/31	@ Philadelphia																		
	2017 Totals	2	-	6		8			3										
	Career Totals	2	-	6		8			3				•						

						Orla	ndo Scar	ndrick								Ja	ylon Smit	h			
			TAC	CKLE	ES			TKL/	QB	PASS	FOR		TA	CKL	ES		,	TKL/	QB	PASS	FOR
		SOLO) - A	SST.		TOTAL	SKS	LOSS	PRES	DEF.	FUM.	SOLO	- /	ASST		TOTAL	SKS	LOSS	PRES	DEF.	FUM.
9/10	N.Y. Giants	1	-	0		1				1		6	-	3		9					1
9/17	@ Denver					INACT	IVE/INJURE	ED-Hand				10	-	4		14					
9/25	@ Arizona	4	-	0		4				1		6	-	3		9					
10/1	L.A. RAMS	2	-	2		4		1(-2)				11	-	2		13			1		
10/8	GREEN BAY	3	-	1		4				1		6	-	3		9					
10/22	@ San Francisco	1	-	1		2				2		5	-	2		7	1.0(-13)				1
10/29	@ Washington	6	-	1		7		2(-5)		1		2	-	1		3			1	1	
11/5	KANSAS CITY	6	-	0		6						3	-	0		3			1		
11/12	@ Atlanta	5	-	0		5				1		2	-	0		2		1(-1)	1		
11/19	PHILADELPHIA	2	-	0		2						3	-	1		4		1(-2)			
11/23	L.A. CHARGERS	2	-	2		4						6	-	0		6		1(-2)		1	
11/30	WASHINGTON											6	-	3		9					
12/10	@ N.Y. Giants					INACT	IVE/INJURI	ED-Back				5	-	1		6					
12/17	@ Oakland																				
12/24	SEATTLE																				
12/31	@ Philadelphia																				
	2017 Totals	32	-	7		39		3(-7)		7	ĺ	71	-	23		94	1.0(-13)	3(-5)	4	2	2
	Career Totals	336	-	86		422	11.5(-69)	18(-42)	6	73	8	71	-	23		94	1.0(-13)	3(-5)	4	2	2

					aarlaa Tan								V	yle Wilber				
			TACKLES	CI	narles Tap	TKL/	QB	PASS	EOD		ТΛ	CKLE	N.	yle wilber	TKL/	QB	PASS	EOB
			- ASST	TOTAL	CKC	LOSS			FUM.	2010			TOTAL	CIC	LOSS			
		SOLU		TOTAL	SKS	LUSS	PRES	DEF.	FUIVI.	SOLO	- /	ASST.	 TOTAL	SKS	LUSS	PRES	DEF.	FUIVI.
9/10	N.Y. Giants	0	- 1	1	1.0(-9)								_					
9/17	@ Denver	1	- 1	2						1	-	1	 2					
9/25	@ Arizona				INACTIVE													
10/1	L.A. RAMS				INACTIVE													
10/8	GREEN BAY			RESE	RVE/INJURE	D-Foot				0	-	1	 1					
10/22	@ San Francisco									1	-	0	 1			1		
10/29	@ Washington																	
11/5	KANSAS CITY																	
11/12	@ Atlanta																	
11/19	PHILADELPHIA																	
11/23	L.A. CHARGERS																	
11/30	WASHINGTON																	1
12/10	@ N.Y. Giants																	
12/17	@ Oakland																	
12/24	SEATTLE																	
12/31	@ Philadelphia																	
	2017 Totals	1	- 2	3	1.0(-9)					2	-	2	 4			1		1
	Career Totals	1	- 2	3	1.0(-9)					69	-	35	 104	3.5(-25)	3(-11)	20	1	3

						Da	mien Wil	son								Xav	ier Wood	s			
			TΑ	CKLE	S			TKL/	QB	PASS	FOR		TΑ	CKLE	ES			TKL/	QB	PASS	FOR
		SOLC) - A	SST.		TOTAL	SKS	LOSS	PRES	DEF.	FUM.	SOLO	- /	ASST		TOTAL	SKS	LOSS	PRES	DEF.	FUM.
9/10	N.Y. Giants	4	-	0		4															
9/17	@ Denver	1	-	1		2						0	-	1		1					
9/25	@ Arizona	2	-	0		2				1		3	-	0		3				1	
10/1	L.A. RAMS	2	-	3		5			1			2	-	0		2				1	
10/8	GREEN BAY	2	-	0		2						1	-	0		1					
10/22	@ San Francisco	0	-	1		1	1.0(-1)		1										1		
10/29	@ Washington	1	-	1		2			1			4	-	0		4					
11/5	KANSAS CITY	4	-	1		5						2	-	0		2				1	
11/12	@ Atlanta	1	-	2		3						2	-	2		4					
11/19	PHILADELPHIA	0	-	1		1			1			4	-	1		5					
11/23	L.A. CHARGERS	1	-	0		1			1			2	-	0		2					
11/30	WASHINGTON	0	-	1		1						2	-	2		4			2		
12/10	@ N.Y. Giants	2	-	2		4						0	-	4		4		1(-2)	1	1	
12/17	@ Oakland																				
12/24	SEATTLE																				
12/31	@ Philadelphia																				
	2017 Totals	20	-	13		33	1.0(-1)		5	1	ĺ	22	-	10		32		1(-2)	4	4	
	Career Totals	50	-	25		75	1.5(-5)	6(-14)	9	2		22	-	10		32	•	1(-2)	4	4	

2017 SPECIAL TEAMS TACKLES

		Bené	Benv	vikere			An	tho	ny B	rown			Ka	von	Fra	zier			Jar	nes l	lann	а	
		TACKLES	3	FUM	Blk			KLES	-	FUM	Blk		TACK	LES		FUM	Blk	-	TACKL	ES	Fl	JM	Blk
		Solo - Ast -	- Tot	For-Rec	: Kck	Solo	- A	st	Tot	For-Rec	Kck	Solo	- Ast	1	ot I	For-Rec	Kck	Solo	- Ast	To	t For-	Rec	Kck
9/10	N.Y. Giants	IN	ACTIV	/E								1	- 1		2								
9/17	@ Denver	IN	ACTI\	/E								1	- 1		2								
9/25	@ Arizona					1	- ()	1			1	- 0		1								
10/1	L.A. RAMS											1	- 0		1			1	- 0	1			
10/8	GREEN BAY													INAC	TIV	E							
10/22	@ San Francisco											1	- 0		1	1 - 0							
10/29	@ Washington			0 - 1		1	- ()	1			1	- 1		2								
11/5	KANSAS CITY											1	- 0		1			1	- 0	1			
11/12	@ Atlanta																						
11/19	PHILADELPHIA																						
11/23	L.A. CHARGERS																						
11/30	WASHINGTON	IN.	ACTI\	/E																			
12/10	@ N.Y. Giants																						
12/17	@ Oakland																						
12/24	SEATTLE																						
12/31	@ Philadelphia																						
	2017 Totals			0 - 1		2	- ()	2			7	- 3	'	10	1 - 0		2	- 0	2			
	Career Totals					4	- 2	2	6			11	- 3	′	14	1 - 0		23	- 10	3	3		

		Jeff Heath		By	/ror	n Jo	nes		L.P. La	ado	uceur	Jourdan Lewis
		TACKLES FUM BIK		TACK	LES		FUM	Blk	TACKLES		FUM B	IK TACKLES FUM BIK
		Solo - Ast Tot For-Rec Kck	Solo	- As	t	Tot	For-Rec	Kck	Solo - Ast	Tot	For-Rec K	ck Solo - Ast Tot For-Rec Kck
9/10	N.Y. Giants	0 - 1 1	2	- 0		2						INACTIVE/INJURED-Hamstring
9/17	@ Denver	1 - 0 1 1-0										
9/25	@ Arizona											
10/1	L.A. RAMS		2	- 1		3			0 - 1	1		
10/8	GREEN BAY											
10/22	@ San Francisco											
10/29	@ Washington		1	- 0		1						1 - 0 1
11/5	KANSAS CITY		1	- 0		1						
11/12	@ Atlanta	1 - 0 1										
11/19	PHILADELPHIA	INACTIVE/INJURED-Concussion										
11/23	L.A. CHARGERS											
11/30	WASHINGTON	2 - 0 2									0 - 1	
12/10	@ N.Y. Giants	1 - 0 1	3	- 0		3						
12/17	@ Oakland											
12/24	SEATTLE											
12/31	@ Philadelphia											
	2017 Totals	5 - 1 6 1-0	9	- 1		10			0 - 1	1	0 - 1	1 - 0 1
	Career Totals	33 - 10 43 2 - 0	13	- 3		16			14 - 15	26	0 - 1	1 - 0 1

		Justin M	arch-Lillard		K	eith	Sn	nith				Rod	Sm	iith			K	yle V	Vilb	er	
		TACKLES	FUM Blk		TACK	LES		FUM	Blk		TACK	LES		FUM	Blk		TACKL	ES.		FUM	Blk
		Solo - Ast	Tot For-Rec Kck	Solo	- Ast	t	Tot	For-Rec	Kck	Solo	- Ast	t	Tot	For-Rec	Kck	Solo	- Ast	T	ot F	or-Rec	Kck
9/10	N.Y. Giants			0	- 1		1														
9/17	@ Denver									1	- 0		1			1	- 1	:	2		
9/25	@ Arizona			1	- 0		1			1	- 0		1								
10/1	L.A. RAMS			1	- 0		1			_1	- 0		1			0	- 1		1		
10/8	GREEN BAY	SIGNE	D OCT. 11	1	- 0		1														
10/22	@ San Francisco	0 - 2	2													1	- 1	:	2		
10/29	@ Washington	INA	CTIVE	1	- 0		1	1 - 0													
11/5	KANSAS CITY									2	- 0		2								
11/12	@ Atlanta	INA	CTIVE																		
11/19	PHILADELPHIA			1	- 0		1														
11/23	L.A. CHARGERS															1 -	- 0		1		
11/30	WASHINGTON	0 - 1	1													2	- 1	;	3	1 - 0	
12/10	@ N.Y. Giants	2 - 0	2	0	- 2		2														
12/17	@ Oakland																				
12/24	SEATTLE																				
12/31	@ Philadelphia																				
	2017 Totals	2 - 3	5	5	- 3		8	1 - 0		5	- 0		5			5	- 4	- !	9	1 - 0	
	Career Totals	2 - 3	5	12	- 7		19	1 0		7	- 3		10			21	- 14	3	55	2 - 1	

			ηW	/ilson				Xav	/ier	· Wo	ods				
			TΑ	CKL	ES.		FUM	Blk		TΑ	CKL	ES		FUM	Blk
		Solo	-	Ast		Tot	For-Rec	Kck	Solo	-	Ast		Tot	For-Rec	Kck
9/10	N.Y. Giants														
9/17	@ Denver														
9/25	@ Arizona														
10/1	L.A. RAMS	2	-	0		2									
10/8	GREEN BAY														
10/22	@ San Francisco	2	-	0		2			1	-	0		1	0 - 1	
10/29	@ Washington														
11/5	KANSAS CITY														
11/12	@ Atlanta														
11/19	PHILADELPHIA														
11/23	L.A. CHARGERS														
11/30	WASHINGTON														
12/10	@ N.Y. Giants														
12/17	@ Oakland														
12/24	SEATTLE														
12/31	@ Philadelphia														
	2017 Totals	4	-	0		4			1	-	0		1	0 - 1	
	Career Totals	11	-	8		19			1	-	0		1	0 - 1	
	•	. —							. —						

SNAP COUNT

		9/10	9/17	9/25	10/1	10/8	10/22	10/29	11/5	11/12	11/19	11/23	11/30	12/10	12/17	12/24	12/31	Total S	Snaps	Pct. S	naps
	OFFENSE	NYG	@ Den	@ Ari	LAR	GB	@ SF	@ Was	кс	@ Atl	PHI	LAC	WAS	@ NYG	@ Oak	SEA	@ Phi	Off.	ST	Off.	ST
	Total Plays-Off/ST Moore, Kellen	74 - 24 0 - 0	71 - 30 0 - 0	47 - 31 0 - 0	71 - 33 0 - 0	l	75 - 24 0 - 0	l	67 - 25		63 - 26 0 - 0	55 - 19 0 - 0	68 - 28 0 - 0	63 - 30 0 - 0				859	352 0	0.00/	0.00/
Ω	Prescott, Dak	0 - 0 74 - 0	0 - 0 71 - 0	47 - 0	71 - 0	0 - 0 74 - 0	12 - 0	0 - 0 68 - 0	0 - 0 67 - 0	0 - 0 63 - 0	60 - 0	55 - 0	68 - 0	63 - 0				793	0	0.0% 92.3%	0.0%
Ø	Rush, Cooper	0 - 0	0 - 0	0 - 0	0 - 0	0 - 0	63 - 0	0 - 0	0 - 0	0 - 0	3 - 0	0 - 0	0 - 0	0 - 0				66	0	7.7%	0.0%
	Elliott, Ezekiel	60 - 0	63 - 0	43 - 0	64 - 0	64 - 0	50 - 1	58 - 1	62 - 0	0 - 0	0 - 0	0 - 0	0 - 0	0 - 0				464	2	54.0%	0.6%
	McFadden, Darren	0 - 0	0 - 0	0 - 0	0 - 0	0 - 0	0 - 0	0 - 0	0 - 0	1 - 0	0 - 0	0 - 0						1	0	0.1%	0.0%
	Morris, Alfred	8 - 0	1 - 0	0 - 0	3 - 0	5 - 0	9 - 0	6 - 0	1 - 0	22 - 0	25 - 0	20 - 0	36 0	33 - 0				169	0	19.7%	0.0%
P	Smith, Keith	2 - 6	2 - 14	5 - 17	7 - 18	l	13 - 14	11 - 17	11 - 14		1	3 - 13		9 - 17				90	197	10.5%	56.0%
	Smith, Rod	2 - 17	4 - 19	3 - 23	1 - 20	3 - 16	13 - 16	3 - 19	1 - 17	38 - 15	30 - 19	34 - 13						188	228	21.9%	64.8%
	Williams, Trey												0 - 0	0 - 0				0	0	0.0%	0.0%
	Beasley, Cole	52 - 0 0 - 0	57 - 0 5 - 11	25 - 0 8 - 6	31 - 0 7 - 9	37 - 0 0 - 0	34 - 1 19 - 7	27 - 0 5 - 7	45 - 2 0 - 0	41 - 0 7 - 8	32 - 2 9 - 10	42 - 0 7 - 6	38 - 3 16 - 6	29 - 3 24 - 10				490	11	57.0%	3.1%
œ	Brown, Noah Bryant, Dez	67 - 0	66 - 0	41 - 0	58 - 0	66 - 0	54 - 1	60 - 1	46 - 0	51 - 0	54 - 0	49 - 0	57 - 0	49 - 0				107 718	80 2	12.5% 83.6%	22.7% 0.6%
₹	Butler, Brice	35 - 0	22 - 2	7 - 0	22 - 0	22 - 0	23 - 1	l	27 - 1	22 - 0	18 - 0	16 - 0	12 - 0	0 - 0				244	4	28.4%	1.1%
	Switzer, Ryan	2 - 8	6 - 10		8 - 11	3 - 10	11 - 6	12 - 9	0 - 6	6 - 8	4 - 10	2 - 6	0 - 5	2 - 8				58	108	6.8%	30.7%
	Williams, Terrance	38 - 0	49 - 0	33 - 0	47 - 0	55 - 0	41 - 0	41 - 0	55 - 0	45 - 0	40 - 0	32 - 0	47 - 0	35 - 0				558	0	65.0%	0.0%
	Hanna, James	21 - 6	9 - 16	14 - 11	30 - 12	20 - 13	23 - 6	14 - 8	10 - 8	10 - 11	32 - 11	7 - 11	19 - 8	20 - 7				229	128	26.7%	36.4%
ш	Jarwin, Blake	0 - 0	0 - 0	0 - 0	0 - 0	0 - 0	0 - 0	0 - 0	0 - 0	4 - 9	0 - 0	0 - 0	0 - 0	0 - 0				4	9	0.5%	2.6%
-	Swaim, Geoff	9 - 12	0 - 15	l		l	22 - 10	l	10 - 12		10 - 15		10 - 11					127	154	14.8%	43.8%
	Witten, Jason	74 - 5	71 - 3	47 - 4	71 - 4	73 - 5	63 - 6	68 - 9	66 - 4	62 - 2	60 - 3	55 - 0	68 - 6	63 - 7				841	58	97.9%	16.5%
	Bell, Byron	0 - 5	0 - 3	0 - 4	0 - 4	0 - 5	0 - 0	0 - 0	0 - 0	17 - 2	63 - 3	0 - 0	0 - 6	0 - 7				80	39	9.3%	11.1%
	Collins, La'el Cooper, Jonathan	74 - 5 0 - 0	71 - 3	47 - 4	71 - 4 71 - 4	74 - 5 74 - 4	75 - 5 75 - 5	68 - 8 68 - 8	67 - 4 67 - 4	63 - 2 63 - 2	63 - 3 63 - 3	55 - 0 55 - 0	68 - 0 68 - 6	63 - 0 63 - 7				859 667	43 43	100.0% 77.6%	12.2% 12.2%
	Frederick, Travis	74 - 5	71 - 3	47 - 4	71 - 4	74 - 5	75 - 5	68 - 8	67 - 4	63 - 2	63 - 3	55 - 0	68 - 5	63 - 7				859	55		
	Green, Chaz	74 - 5	71 - 3	47 - 4	0 - 0	0 - 1	12 - 5	0 - 8	6 - 4	46 - 2	0 - 3	0 - 0	0 - 6	0 - 7				256	48	29.8%	13.6%
	Looney, Joe	0 - 5	0 - 3	0 - 4	2 - 4	0 - 5	12 - 5	0 - 8	1 - 4	0 - 2	0 - 3	36 - 0	3 - 6	0 - 7				54	56	6.3%	15.9%
	Martin, Zack	74 - 5	71 - 3	47 - 4	71 - 4	74 - 5	63 - 5	68 - 8	67 - 4	63 - 2	63 - 3	20 - 0	68 - 6	63 - 7				812	56	94.5%	15.9%
	Smith, Tyron	74 - 5	71 - 3	47 - 4	71 - 4	74 - 5	63 - 5	68 - 8	61 - 4	0 - 0	0 - 0	55 - 0	68 - 6	63 - 7				715	51	83.2%	14.5%
	Defense	9/10	9/17	9/25	10/1	10/8	10/22	10/29	11/5	11/12	11/19	11/23	11/30	12/10	12/17	12/24	12/31	Total S		Pct. S	
	Defense Total Plays-Def/ST	NYG 56 - 24	@ Den 77 - 30	@ Ari 81 - 31	LAR 69 - 33	GB 60 - 27	@ SF	@ Was	KC 57 - 25	@ Atl	PHI 64 - 26	LAC 68 - 19	WAS 60 - 28	@ NYG 80 - 30	@ Oak	SEA	@ Phi	Def 862	ST 352	Def	ST
	Ash, Richard	0 - 0	0 - 0	0 - 0	0 - 0	0 - 0	27 - 0	24 - 0	12 - 0	25 - 2	21 - 0	26 - 0	20 - 0	42 - 4				197	6	22.9%	1.7%
	Charlton, Taco	26 - 0	33 - 1	20 - 0	22 - 0	8 - 0	37 - 0	22 - 0	18 - 0	23 - 0	25 - 0	22 - 0	26 - 1	25 - 0				307	2	35.6%	0.6%
	Collins, Maliek	50 - 1	48 - 8	60 - 4	49 - 9	34 - 5	40 - 2	31 - 1	40 - 1	32 - 3	39 - 4	39 - 6	37 - 4	57 - 3				556	51	64.7%	14.5%
	Crawford, Tyrone	23 - 1	37 - 8	51 - 4	40 - 9	37 - 5	40 - 2	36 - 5	40 - 4	39 - 5	41 - 4	32 - 6	35 - 2	46 - 3				497	58	57.7%	16.5%
	Irving, David	0 - 0	0 - 0	0 - 0	0 - 0	45 - 5	36 - 2	36 - 5	44 - 4	47 - 5	40 - 4	48 - 6	41 - 4	0 - 0				337	35	39.1%	9.9%
	Jones, Datone												0 - 0	21 - 0				21	0	2.4%	0.0%
占	Lawrence, DeMarcus	34 - 1	45 - 7	56 - 4	48 - 9	49 - 5	52 - 2	37 - 5	42 - 4		39 - 4	46 - 6	35 - 3	59 - 4				584	59	68.0%	16.8%
_	Mayowa, Benson Moore, Damontre'	29 - 0	40 - 0	31 - 0	35 - 0 21 - 11	23 - 0 11 - 11	0 - 0	27 - 0	19 - 0	27 - 0	23 - 0	36 - 0	26 - 2	41 - 1				357 58	3 32	41.6% 6.8%	0.9% 9.1%
	Neal, Lewis	0 - 0	0 - 0	0 - 0	0 - 0	0 - 0	0 - 0	0 - 0	0 - 0	18 - 0	24 - 0	19 - 0	19 - 0	27 - 1				107	1	12.5%	0.3%
	Paea, Stephen	39 - 1	46 - 8	31 - 0	29 - 1	0 - 0	0 - 0	0 - 0	0 - 0	0 - 0	0 - 0	0 - 0	0 - 0	0 - 0				145	10	16.9%	2.8%
	Price, Brian	10 - 0	33 - 0		21 - 8	14 - 0	25 - 0	20 - 4	9 - 3	0 - 0	0 - 0	0 - 0	0 - 0	0 - 0				149	19	17.3%	5.4%
	Tapper, Charles	11 - 2	25 - 7	0 - 0	0 - 0	0 - 0	0 - 0	0 - 0	0 - 0	0 - 0	0 - 0	0 - 0	0 - 0	0 - 0				36	9	4.2%	2.6%
	Durant, Justin	2 - 0	1 - 0	32 - 0	48 - 0	27 - 1	0 - 0	0 - 0	0 - 0	0 - 0	25 - 0	24 - 0	0 - 0	0 - 0				159	1	18.5%	0.3%
	Hitchens, Anthony	0 - 0	0 0	0 - 0	0 - 0	50 - 4	41 - 1	26 - 0	28 - 1	62 - 10	1	66 - 6	57 - 4	59 - 2				438	32	51.0%	9.1%
m	Lee, Sean	56 - 1	77 8	75 - 4	0 - 0	0 - 0	49 - 1	57 - 6	54 - 3	8 - 0	0 - 0	0 - 0	0 - 0	66 - 2				442	25	51.5%	7.1%
=	March-Lillard, Justin	0 - 0	0 - 0	0 - 0	0 - 0	0 - 0	0 - 5	0 - 0	0 - 7	0 - 0	0 - 5	0 - 0	0 - 7	0 - 10				0	34	0.0%	9.7%
	Smith, Jaylon Wilber, Kyle	36 - 0 0 - 19	68 0 3 27	54 - 0 0 - 27	69 - 9 2 - 29	33 - 0	32 - 0	17 - 0	17 - 0	50 - 0	36 - 1 8 - 23	38 - 0	44 - 0	30 - 0 0 - 22				524 38	10 293	61.0% 4.4%	2.8% 83.2%
	Wilson, Damien	17 - 19	l .			l					27 - 22							276	295		83.8%
	Awuzie, Chidobe	38 - 13	5 - 2	0 - 0	0 - 0		0 - 0	0 - 0		0 - 0			53 - 7					168	48	19.6%	13.6%
	Benwikere, Bené	0 - 0	0 - 0	0 - 12	0 - 8	0 - 16		l	l .		0 - 14		1					4	115	0.5%	32.7%
	Brown, Anthony	50 - 11			69 - 17	l		l	l .		62 - 6		1					731	148		42.0%
Ф	Frazier, Kavon	18 - 18	l		22 19	l		l	l .		11 - 19		1					160	215		61.1%
Ճ	Heath, Jeff	56 - 17	l		55 20	l		l	l .		0 - 0 64 - 8		1					701	212	81.6%	60.2%
	Jones, Byron Lewis, Jourdan	56 - 14 0 - 0	l	48 1	61 16 56 0	l		l	l .		43 - 2		1					780 592	167 29	90.8% 68.9%	47.4% 8.2%
	Scandrick, Orlando	9 - 1	l .	69 3		l		l	l .		62 - 2		1					613	42		11.9%
	Woods, Xavier	0 - 13	l			l		l	l .		64 - 16		1					422	191	49.1%	
	Specialists	9/11 NYG	9/18 @ Den	9/25 @ Ari	10/2 LAR	10/9 GB	10/16 @ SF	10/30 @ Was	11/6 KC	11/13 @ Atl	11/20 PHI	11/24 LAC	12/1 WAS	12/11 @ NYG	12/18	12/26 SEA	1/1/17 @ Phi	Total S	- 1	Pct. S	
	Total Plays	24	30	31	33	27	24	33	25	22	26	19	28	30	- Jun	V-A	<u> </u>	35	_		
ပ္ပ	Bailey, Dan	11	7	9	9	11	4	0	0	0	0	2	13	13				79	- 1	22.4	
PE	Jones, Chris	9	8	11	8	6	8	11	9	7	8	5	11	11				11	- 1	31.8	
S	Ladouceur, L.P. Nugent, Mike	9	8	11	7	6	8	11 16	9	7	8	5	11	11				31	- 1	31.5 10.2	
	ragent, wike		ı	1	ı	1	I	110	1 9	17	1 '	10	1	ı			1	1 31	۰ ۱	10.4	_ /0

2017 INDIVIDUAL PARTICIPATION

Player	9/10 NYG	9/17 @ Den	9/25 @ Ari	10/1 LAR	10/8 GB	10/22 @ SF	10/29 @ Was	11/5 KC	11/12 @ Atl	11/19 PHI	11/23 LAC	11/30 WAS	12/10 12/17 @ NYG @ Oak	12/24 12/31 SEA @ Phi	2017 GP - GS - DNP - I
Ash, Richard	PS	PS	PS	PS	PS	P	P P	P	P	P	P	P	DT DT	SEA WEFIII	8 - 1 - 0 - 0
Awuzie, Chidobe	P	CB	I	I	P	- ī	- i	- [Ī	P	P	СВ	CB		7 - 3 - 0 - 6
Bailey, Dan	Р	P	P	P	Р	P	i	i	i	i i	Р	P	P		9 - 0 - 0 - 4
Beasley, Cole	Р	WR	Р	Р	Р	WR	WR	P	P	WR.	Р	Р	P		13 - 4 - 0 - 0
Bell, Byron	Р	P	Р	Р	Р	D	D	D	Р	LT	N.	P	Р		9 - 1 - 1 - 3
Benwikere, Bené		D	P	P	P	P	P	P	P	P	D	D	P		9 - 0 - 0 - 4
Brown, Anthony	P	CB	СВ	CB	СВ	СВ	CB	СВ	СВ	СВ	СВ	P	P		13 - 10 - 0 - 0
Brown, Brian	Α	PS	PS	PS	PS	PS	PS	PS	PS	PS	PS	PS	PS		0 - 0 - 0 - 0
Brown, Noah	D	Р	Р	Р	D	Р	Р	- 1	Р	Р	Р	Р	Р		10 - 0 - 0 - 3
Bryant, Dez	WR	WR	WR	WR	WR	WR	WR	WR	WR	WR	WR	WR	WR		13 - 13 - 0 - 0
Butler, Brice	Р	Р	Р	Р	Р	Р	Р	Р	Р	Р	Р	Р	I		12 - 0 - 0 - 1
Carroll, Nolan	CB	CB	- 1	1	D	Α	Α	Α	Α	Α	Α	Α	Α		2 - 2 - 0 - 3
Charlton, Taco	Р	Р	Р	Р	Р	Р	Р	Р	Р	Р	Р	Р	Р		13 - 0 - 0 - 0
Collins, La'el	RT	RT	RT	RT	RT	RT	RT	RT	RT	RT	RT	RT	RT		13 - 13 - 0 - 0
Collins, Maliek	DT	DT	DT	DT	DT	DT	DT	DT	DT	DT	DT	DT	DT		13 - 13 - 0 - 0
Cooper, Jonathan	D	D	D	LG	LG	LG	LG	LG	LG	LG	LG	LG	LG		10 - 10 - 0 - 3
Crawford, Tyrone	Р	Р	DE	DE	DE	DE	DE	DE	DE	DE	DE	DE	DE		13 - 11 - 0 - 0
Durant, Justin	Р	Р	Р	WLB	Р	- 1	1	D	D	MLB	MLB	- 1	1		7 - 3 - 0 - 6
Edwards, Kadeem	PS	PS	PS	PS	PS	PS	PS	PS	PS	PS	PS	PS	PS		0 - 0 - 0 - 0
Elliott, Ezekiel	RB	RB	RB	RB	RB	RB	RB	RB	RES	RES	RES	RES	RES		8 - 8 - 0 - 0
Elliott, Jayrone	Р	D	Α	Α	Α	Α	Α	Α	Α	Α	Α	Α	Α		1 - 0 - 0 - 1
Frazier, Kavon	Р	Р	Р	Р	- 1	Р	Р	Р	Р	Р	Р	Р	P		12 - 0 - 0 - 1
Frederick, Travis	С	С	С	С	С	С	С	С	С	С	С	С	С		13 - 13 - 0 - 0
Gathers, Rico	IR	IR	IR	IR	IR	IR	IR	IR	IR	IR	IR	IR	IR		0 - 0 - 0 - 0
Green, Aaron	Α	Α	Α	Α	Α	Α	Α	Α	Α	Α	Α	PS	PS		0 - 0 - 0 - 0
Green, Chaz	LG	LG	LG	N	Р	Р	Р	Р	LT	Р	N	Р	Р		11 - 4 - 2 - 0
Hanna, James	TE	Р	TE	TE	Р	Р	Р	TE	TE	Р	Р	TE	P		13 - 6 - 0 - 0
Heath, Jeff	SS	SS	SS	SS	SS	SS	SS	SS	SS	- 1	SS	SS	SS		12 - 12 - 0 - 1
Hitchens, Anthony	- 1	- 1	- 1	1	MLB	MLB	MLB	MLB	MLB	SLB	SLB	MLB	MLB		9 - 9 - 0 - 4
Irving, David	RES	RES	RES	RES	DT	DT	DT	DT	DT	DT	DT	DT	I		8 - 8 - 0 - 1
Jarwin, Blake	PS	PS	PS	PS	PS	PS	D	D	Р	D	D	D	D		1 - 0 - 0 - 6
Johnson, Tre'von	Α	Α	Α	PS	PS	PS	PS	PS	PS	PS	PS	PS	PS		0 - 0 - 0 - 0
Jones, Byron	FS	FS	FS	FS	FS	FS	FS	FS	FS	FS	FS	FS	FS		13 - 13 - 0 - 0
Jones, Chris	Р	Р	Р	Р	Р	Р	Р	Р	Р	Р	Р	Р	Р		13 - 0 - 0 - 0
Jones, Datone	A	Α	A	A	Α	A	A	Α	A	Α	Α	D	P		4 - 0 - 0 - 1
Jones, Jarron	A	Α	PS	PS	PS	PS	PS	PS	PS	PS	PS	PS	PS		0 - 0 - 0 - 0
Ladouceur, Louis-Philippe	Р	P	P	P	Р	P	P	P	Р	P	Р	Р	P		13 - 0 - 0 - 0
Lawrence, DeMarcus	DE	DE	DE	DE	DE	DE	DE	DE	DE	DE	DE	DE	DE		13 - 13 - 0 - 0
Lee, Sean	WLB	WLB	WLB	I	I	WLB	WLB	WLB	WLB	I	I	I	WLB		8 - 8 - 0 - 5
Lenoir, Lance	PS	PS	PS	PS	PS	PS	PS	PS	PS	PS	PS	PS	PS		0 - 0 - 0 - 0
Lewis, Jourdan	P	P P	P P	P P	CB P	P P	P P	CB P	P P	P P	P P	P P	CB P		12 - 3 - 0 - 1
Looney, Joe															
Maponga, Stansly	A	A	A	A	A	A P	PS	A	A	A	A	A P	A P		
March-Lillard, Justin	A	A	A RG	A RG	A RG	RG	D RG	P RG	D RG	P RG	D RG	RG	RG		
Martin, Zack	RG DE	RG DE	P	P	P	D RG	P	P	P	P	P	P	P RG		
Mayowa, Benson McFadden, Darren	DE	D	D	D	D	D	D	D	P	D	D	A	A		12 - 2 - 0 - 1
Moore, Damontre'	RES	RES	P	P	P	D	A	A	A	A	A	A	A		3 - 0 - 0 - 1
Moore, Kellen	N	N	N	N	N	D	PS	PS	PS	PS	PS	PS	PS		0 - 0 - 5 - 1
Morris, Alfred	P	P	N	P	P	P	P	Р	RB	RB	RB	RB	RB		12 - 5 - 1 - 0
Neal, Lewis	PS	PS	PS	PS	PS	PS	PS	PS	P	P	P	P	P		5 - 0 - 0 - 0
Nzeocha, Mark	PS	PS	PS	A	A	A	A	A	A	A	A	A	A		0 - 0 - 0 - 0
Paea, Stephen	DT	DT	DT	DT	î	IR	IR	IR	IR	IR	IR	İR	IR		4 - 4 - 0 - 1
Prescott, Dak	QB	QB	QB	QB	QB	QB	QB	QB	QB	QB	QB	QB	QB		13 - 13 - 0 - 0
Price, Brian	P	P	P	P	P	P	P	P	IR	IR	IR	IR	IR		8 - 0 - 0 - 0
Ross, Daniel	A	A	A	A	Ä	A	A	A	D	D	D	D	D		0 - 0 - 0 - 5
Rush, Cooper	D	D	D	D	D	P	N	N	N	P	N	N	N		2 - 0 - 6 - 5
Scandrick, Orlando	СВ	ĭ	CB	СВ	СВ	CB	CB	СВ	СВ	CB	СВ	СВ	ï		11 - 11 - 0 - 2
Showers, Jameill	PS	Ä	PS	PS	PS	PS	PS	PS	PS	PS	PS	PS	PS		0 - 0 - 0 - 0
Skipper, Dan	PS	PS	A	Α	Α	A	A	Α	A	Α	Α	A	A		0 - 0 - 0 - 0
Smith, Jaylon	MLB	MLB	MLB	MLB	SLB	P	P	P	P	P	P	SLB	P		13 - 6 - 0 - 0
Smith. Keith	P	P	P	P	FB	P	P	Р	P	P	FB	P	FR		13 - 3 - 0 - 0
Smith, Rod	P	P	P	P	P	P	P	P	P	P	P	P	P		13 - 0 - 0 - 0
Smith, Tyron	ĹT	ĹT	ĹT	ĹT	ĹT	ĹT	ĹT	ĹT	i	i	ĹT	ĹT	LT		11 - 11 - 0 - 2
Swaim, Geoff	P	P	P	P	P	P	P	P	i	P	P	P	P		12 - 0 - 0 - 1
Switzer, Ryan	P	P	P	P	P	P	P	P	P	P	P	P	P		13 - 0 - 0 - 0
Tapper, Charles	P	P	D	D	İR	İR	İR	İR	IR	İR	IR	İR	iR		2 - 0 - 0 - 2
Theaker, Nate	PS	PS	A	A	A	A	A	A	A	A	A	A	A		0 - 0 - 0 - 0
Thomas, Duke	IR	IR	IR	IR	IR	IR	IR	IR	İR	IR	İR	İR	IR .		0 - 0 - 0 - 0
Vellano, Joe	Α	A	A	Α	Α	Α	Α	Α	PS	PS	PS	PS	PS		0 - 0 - 0 - 0
White, Marquez	PS	PS	PS	PS	PS	PS	PS	PS	PS	PS	PS	PS	PS		0 - 0 - 0 - 0
Wilber, Kyle	Р	Р	Р	Р	Р	Р	Р	Р	Р	Р	Р	Р	Р		13 - 0 - 0 - 0
Williams, Terrance	WR	WR	WR	WR	WR	WR	WR	WR	WR	WR	WR	WR	WR		13 - 13 - 0 - 0
Williams, Trey	Α	Α	Α	Α	Α	Α	Α	PS	PS	PS	PS	D	D		0 - 0 - 0 - 2
Wilson, Damien	SLB	P	Р	SLB	Р	SLB	SLB	P	SLB	WLB	WLB	P	P		13 - 7 - 0 - 0
Witten, Jason	TE	TE	TE	TE	TE	TE	TE	TE	TE	TE	TE	TE	TE		13 - 13 - 0 - 0
Woods, Xavier	Р	Р	Р	Р	Р	Р	Р	Р	Р	CB	Р	S	СВ		13 - 3 - 0 - 0

Position abbreviation indicates start

P - Played, N - Did Not Play, D - Deactivated, I - Deactivated/Injured, IR - Reserve/Injured, IRR - Reserve/Injured-Return, RET - Reserve/Retired, RE - Reserve/Exempt PUP - Reserve/Physically Unable to Perform, PS - Practice Squad, A - Not on Roster, RES - Reserve/Suspended, NFI - Reserve/Non-Football Injury/Illness, DNR - Reserve/Did Not Report

GAME-BY-GAME STARTERS AND INACTIVES

0	F	F	F	N	s	E

Date	Opponent	WR	LT	LG	С	RG	RT	WR	QB	RB	TE	WR
9/10	NYG	Bryant	Smith	Green	Frederick	Martin	L. Collins	Williams	Prescott	E. Elliott	Witten	Hanna [^]
9/17	@ Den	Bryant	Smith	Green	Frederick	Martin	L. Collins	Williams	Prescott	E. Elliott	Witten	Beasley
9/25	@ Ari	Bryant	Smith	Green	Frederick	Martin	L. Collins	Williams	Prescott	E. Elliott	Witten	Hanna [^]
10/1	LAR	Bryant	Smith	Cooper	Frederick	Martin	L. Collins	Williams	Prescott	E. Elliott	Witten	Hanna [^]
10/8	GB	Bryant	Smith	Cooper	Frederick	Martin	L. Collins	Williams	Prescott	E. Elliott	Witten	K. Smith@
10/22	@ SF	Bryant	Smith	Cooper	Frederick	Martin	L. Collins	Williams	Prescott	E. Elliott	Witten	Beasley
10/29	@ Was	Bryant	Smith	Cooper	Frederick	Martin	L. Collins	Williams	Prescott	E. Elliott	Witten	Beasley
11/5	KC	Bryant	Smith	Cooper	Frederick	Martin	L. Collins	Williams	Prescott	E. Elliott	Witten	Hanna [^]
11/12	@ Atl	Bryant	Green	Cooper	Frederick	Martin	L. Collins	Williams	Prescott	Morris	Witten	Hanna [^]
11/19	PHI	Bryant	Bell	Coooper	Frederick	Martin	L. Collins	Williams	Prescott	R. Smith	Witten	Beasley
11/23	LAC	Bryant	Smith	Coooper	Frederick	Martin	L. Collins	Williams	Prescott	Morris	Witten	K. Smith@
11/30	WAS	Bryant	Smith	Cooper	Frederick	Martin	L. Collins	Williams	Prescott	Morris	Witten	Hanna [^]
12/10	@ NYG	Bryant	Smith	Cooper	Frederick	Martin	L. Collins	Williams	Prescott	Morris	Witten	K. Smith@
12/17	@ Oak	-										_

DEFENSE

Date	Opponent	DE	DT	DT	DE	SLB	MLB	WLB	СВ	СВ	SS	FS
9/10	NYG	Lawrence	M. Collins	Paea	Mayowa	Wilson	J. Smith	Lee	Carroll	Scandrick	Heath	B. Jones
9/17	@ Den	Lawrence	M. Collins	Paea	Mayowa	Awuzie*	J. Smith	Lee	Carroll	Brown	Heath	B. Jones
9/25	@ Ari	Lawrence	M. Collins	Paea	T. Crawford	Lewis*	J. Smith	Lee	Brown	Scandrick	Heath	B. Jones
10/1	LAR	Lawrence	M. Collins	Paea	T. Crawford	Wilson	J. Smith	Durant	Brown	Scandrick	Heath	B. Jones
10/8	GB	Lawrence	M. Collins	Irving	T. Crawford	Lewis*	J. Smith	Hitchens	Brown	Scandrick	Heath	B. Jones
10/22	@ SF	Lawrence	M. Collins	Irving	T. Crawford	Wilson	Hitchens	Lee	Brown	Scandrick	Heath	B. Jones
10/29	@ Was	Lawrence	M. Collins	Irving	T. Crawford	Wilson	Hitchens	Lee	Brown	Scandrick	Heath	B. Jones
11/5	KC	Lawrence	M. Collins	Irving	T. Crawford	Lewis*	Hitchens	Lee	Brown	Scandrick	Heath	B. Jones
11/12	@ Atl	Lawrence	M. Collins	Irving	T. Crawford	Wilson	Hitchens	Lee	Brown	Scandrick	Heath	B. Jones
11/19	PHI	Lawrence	M. Collins	Irving	T. Crawford	Hitchens	Durant	Wilson	Brown	Scandrick	Woods	B. Jones
11/23	LAC	Lawrence	M. Collins	Irving	T. Crawford	Hitchens	Durant	Wilson	Brown	Scandrick	Heath	B. Jones
11/30	WAS	Lawrence	M. Collins	Irving	T. Crawford	J. Smith	Hitchens	Woods*	<u>Awuzie</u>	Scandrick	Heath	B. Jones
12/10	@ NYG	Lawrence	M. Collins	Ash	T. Crawford	Woods*	Hitchens	Lee	Lewis	<u>Awuzie</u>	Heath	B. Jones
12/17	@ Oak											

INACTIVES

Date	Opponent							
9/10	NYG	Rush	McFadden	Benwikere	Lewis - I	Hitchens - I	Cooper	N. Brown
9/17	@ Den	Rush	McFadden	Benwikere	Scandrick-I	Hitchens - I	Cooper	J. Elliott
9/25	@ Ari	Rush	McFadden	Carroll - I	Awuzie - I	Hitchens - I	Cooper	Tapper
10/1	LAR	Rush	McFadden	Carroll - I	Awuzie - I	Hitchens - I	Lee - I	Tapper
10/8	GB	Rush	McFadden	Carroll - I	Frazier	Paea - I	Lee - I	N. Brown
10/22	@ SF	K. Moore	McFadden	Durant - I	Awuzie - I	D. Moore	Bell	Mayowa
10/29	@ Was	Bailey - I	McFadden	Durant - I	Awuzie - I	March-Lillard	Bell	<u>Jarwin</u>
11/5	KC	Bailey - I	McFadden	Durant	Awuzie - I	N. Brown - I	Bell	<u>Jarwin</u>
11/12	@ Atl	Bailey - I	T. Smith - I	Durant	Awuzie	March-Lillard	Swaim - I	Ross
11/19	PHI	Bailey - I	T. Smith - I	McFadden	Lee - I	Heath - I	<u>Jarwin</u>	Ross
11/23	LAC	Nugent	McFadden	Benwikere	Lee - I	March-Lillard	<u>Jarwin</u>	Ross
11/30	WAS	Tr. Williams	Durant - I	Benwikere	Lee - I	D. Jones	<u>Jarwin</u>	Ross
12/10	@ NYG	Tr. Williams	Durant - I	Scandrick - I	Butler - I	Irving - I	<u>Jarwin</u>	Ross
12/17	@ Oak							
12/24	SEA							

12/24 SEA 12/31 @ Phi

12/24 SEA 12/31 @ Phi

12/31 @ Phi

Rookies Underlined
I - Inactive due to injury

BIG PLAYS - RECEIVING

						20-PI	US YAR	D PASS	ING PLAY	'S					
<u>Date</u> 9/10	<u>Орр.</u> NYG	1 2 3 4	Prescott Prescott Prescott Prescott Prescott	Receiver Butler Williams Bryant E. Elliott	Yds 30 23 35 30	Down- <u>Distance</u> 2-7 NYG 33 3-6 Dal 25 2-8 Dal 20 2-7 Dal 34	Drive Result FG Punt Punt Punt	<u>Date</u> 9/10	<u>Орр.</u> NYG	<u>Qtr</u> 3 4	Passer Manning Manning	OPPONENT Receiver Lewis Engram	<u>Yds</u> 22 31	Down- <u>Distance</u> 3-11 NYG 24 1-10 NYG 10	Drive Result FG INT
9/17	@ Den	4	Prescott	Witten	28	2-13 Den 26	TD	9/17	@ Den	1 1	Siemian Siemian	D. Thomas E. Sanders	27 25	3-4 Den 28 2-10 Dal 45	TD TD
9/25	@ Ari	3 4 4	Prescott Prescott Prescott	Williams Butler Butler	22 37 53	2-10 Dal 25 2-8 Ari 37 1-10 Dal 25	Punt TD TD	9/25	@ Ari	1 1 1 3 4 4 4	Palmer Palmer Palmer Palmer Palmer Palmer Palmer Palmer	Gresham Ellington Ja. Brown Fitzgerald Fitzgerald Fitzgerald Golden	20 25 37 24 24 21	1-10 Ari 18 2-7 Dal 44 3-11 Da 25 1-10 Ari 46 3-18 Ari 33 1-5 Ari 18 2-17 Dal 31	TD TD TD TG Downs Downs
10/1	LAR	1 2 4	Prescott Prescott Prescott	Bryant E. Elliott Hanna	36 31 28	1-10 Dal 20 3-3 LA 47 1-10 LA 28	FG TD TD	10/1	LAR	1 3 4	Goff Goff Goff	Higbee Gurley Kupp	29 53 24	1-10 LA 27 1-10 LA 47 2-14 Dal 34	FG TD FG
10/8	GB	1 4	Prescott Prescott	Butler Multiple	49 28	3-13 Dal 22 2-10 Dal 25	TD Game	10/8	GB	1 3	Rodgers Rodgers	Kendricks Bennett	24 33	2-4 Dal 36 2-3 GB 32	TD FG
10/22	@ SF	1 2 3	Prescott Prescott Prescott	Beasley Bryant E. Elliott	24 27 72	1-10 Dal 25 2-7 SF 48 1-10 Dal 20	Punt TD TD	10/22	@ SF	1	Beathard	Goodwin	48	1-10 SF 10	Punt
10/29	@ Was	1	Prescott	Williams	25	2-2 Was 38	TD	10/29	@ Was	1 2 2 3	Cousins Cousins Cousins	Crowder Crowder Thompson Grant	41 26 26 25	2-7 Dal 45 2-4 Was 33 2-13 Dal 44 3-7 Was 24	TD BFG BFG Fumble
11/5	KC	1 2 2	Prescott Prescott Prescott	Williams Bryant Williams	27 21 56	2-15 KC 33 3-15 Dal 13 1-10 Dal 34	TD TD TD	11/5	KC	2 2 2	Smith Smith Smith	Kelce Thomas Hill	22 22 56	1-10 KC 36 1-10 KC 18 2-4 KC 43	TD Punt TD
11/12	@ Atl	2 4	Prescott Prescott	Butler Witten	30 21	3-10 Dal 31 2-12 Dal 15	Punt Downs	11/12	@ Atl	3 3	Ryan Ryan	Gabriel J. Jones	34 24	3-5 Atl 33 1-10 Atl 42	TD TD
11/19	PHI							11/19	PHI	1 1 3	Wentz Wentz Wentz	Barner Jeffery Celek	22 22 28	1-10 Dal 26 2-4 Phi 29 3-1 Phi 34	TD Punt TD
11/23	LAC	4	Prescott	Williams	38	2-3 Dal 32	INT	11/23	LAC	1 1 2 3 3 3 4	Rivers Rivers Rivers Rivers Rivers Rivers Rivers Rivers	Benjamin Allen Henry Henry Ekeler T. Williams T. Williams Allen	46 32 27 22 38 31 27 42	3-10 LAC 30 2-14 LAC 15 1-10 LAC 47 3-4 Dal 29 3-2 LAC 42 3-11 LAC 29 1-10 LAC 27 3-6 Dal 42	MFG Downs Downs FG TD TD TD
11/30	WAS	3	Prescott	Bryant	24	3-6 Was 42	TD	11/30	WAS	2 2 3	Cousins Cousins Cousins	Crowder Grant Grant	33 20 24	3-6 Was 40 3-3 Dal 20 3-16 Was 24	TD TD Punt
12/10	@ NYG	2 4 4 4	Prescott Prescott Prescott Prescott	Bryant Beasley Witten R. Smith	50 54 20 81	2-6 50 3-2 Dal 26 1-10 NYG 20 3-3 Dal 19		12/10	@ NYG	2	Manning	Engram	35	1-10 NYG 44	TD
12/17	@ Oak							12/17	@ Oak						
12/24	SEA							12/24	SEA						
12/31	@ Phi							12/31	@ Phi						
			Total	28							Total	41]		

bold indicates play resulted in a touchdown

BIG PLAYS - RUSHING

						10-PL	.US YARI	RUSH	ING PLAY	rs					
<u>Date</u> 9/10	<u>Opp.</u> NYG	Qtr 2 2	Rusher E. Elliott Prescott	<u>DALLAS</u>	<u>Yds</u> 10 17	Down- <u>Distance</u> 1-10 Dal 35 1-10 Dal 49	Drive Result TD FG	<u>Date</u> 9/10	<u>Opp.</u> NYG	<u>Qtr</u> 2	Rusher Darkwa	<u>OPPONENT</u>	<u>Yds</u> 12	Down- <u>Distance</u> 1-10 NYG 9	Drive Result Punt
9/17	@ Den	4	Prescott		11	3-14 Den 18	Downs	9/17	@ Den	1 2 3	Anderson Charles Anderson		28 14 23	2-10 Den 33 2-4 Dal 45 2-10 Dal 23	MFG TD TD
9/25	@ Ari	2 2 3	E. Elliott Prescott E. Elliott		30 10 20	3-1 Dal 15 1-10 Ari 10 1-10 Ari 35	Punt TD TD	9/25	@ Ari		NONE				
10/1	LAR	1 1 2 3 3 4	E. Elliott E. Elliott Morris E. Elliott Prescott Prescott		15 10 70 16 12 12	2-1 LA 35 2-8 LA 23 1-10 Dal 25 2-10 Dal 14 2-8 Dal 27 3-10 Dal 40	FG TD TD Punt Punt Downs	10/1	LAR	1 3 3 3 4 4 4	Gurley Austin Austin Gurley Gurley Gurley Gurley Austin		11 14 14 17 16 12 11	1-10 LA 16 2-21 LA 10 2-5 LA 39 1-10 Dal 47 1-10 LA 10 2-8 Dal 43 1-10 Dal 31 2-16 Dal 26	FG Punt FG FG TD FG FG
10/8	GB	2 4 4 4	Prescott E. Elliott E. Elliott Prescott		21 25 11 11	3-5 Dal 48 1-10 Dal 25 1-10 50 3-2 GB 11	TD FG FG TD	10/8	GB	1 3 3 3 4 4	A. Jones A. Jones A. Jones A. Jones A. Jones A. Jones A. Rodgers		13 13 22 10 15 18	2-3 GB 32 1-10 Dal 16 1-10 GB 17 4-1 GB 48 2-10 Dal 47 3-8 Dal 30	TD FG TD TD TD TD
10/22	@ SF	1 1 1 2 3 3 4 4 4	E. Elliott E. Elliott Prescott E. Elliott Morris E. Elliott E. Elliott Rush R. Smith		14 25 13 13 14 14 10 15 45	1-10 SF 20 1-10 SF 25 2-10 Dal 14 1-10 Dal 32 2-15 Dal 34 1-10 SF 45 2-6 SF 25 3-3 Dal 26 1-10 Dal 41	TD TD TD Half TD TD TD Downs Downs	10/22	@ SF	1 1 2 2 4	Hyde Beathard Hyde Hyde Hyde		12 16 12 16 14	1-10 SF 23 3-1 Dal 42 2-10 SF 40 1-10 Dal 23 2-12 SF 23	FG FG Fumble Fumble TD
10/29	@ Was	1 3 3 4	E. Elliott E. Elliott E. Elliott Prescott		13 12 14 10	1-10 Was 13 2-10 Was 45 1-10 Was 46 3-1 Dal 46	TD FG FG FG	10/29	@ Was	2 4	Thompson Kelley		16 10	2-5 Dal 42 1-10 Was 25	BFG Game
11/5	KC	1 2 3 3 4	E. Elliott Prescott E. Elliott Prescott Morris		10 10 11 13 11	3-1 Dal 34 3-10 KC 10 2-3 Dal 42 2-10 KC 29 2-10 Dal 41	Punt TD TD TD TD TD	11/5	KC	1	Hill Hunt		12 19	2-10 KC 43 1-10 KC 49	FG TD
11/12	@ Atl	1 2 2 3 3 3	Prescott Prescott Prescott Morris Morris Morris		11 12 10 14 20 11	1-10 Atl 11 2-10 Dal 25 2-8 Dal 39 1-10 Dal 30 1-10 Dal 44 1-10 Atl 23	TD Fumble Fumble MFG MFG MFG	11/12	@ Atl	2 2 3 3 4 4	Coleman Gabriel Coleman Coleman Coleman Ward		19 15 17 18 13	2-10 Atl 35 1-10 Atl 20 1-10 Atl 25 1-10 Dal 33 2-6 Atl 47 2-2 Dal 32	TD Half TD TD FG FG
11/19	PHI	1 1 3 3	Morris Prescott Morris Morris		22 11 12 20	2-10 Dal 26 2-6 Phi 23 1-10 Dal 29 1-10 Dal 41	FG FG Punt Punt	11/19	PHI	3 3 4 4	Clement Ajayi Blount Clement		11 71 30 17	2-2 Dal 11 2-6 Phi 41 1-10 Phi 48 2-12 Phi 8	TD TD TD Punt
11/23	LAC		NONE					11/23	LAC	3	Gordon		11	1-10 LAC 41	TD
11/30	WAS	1 4 4 4	Prescott Morris Morris R. Smith		13 15 11 10	3-5 Dal 46 1-10 Dal 40 1-10 Was 45 1-10 Was 11		11/30	WAS	1	Perine		15	2-9 Was 34	Punt
12/10	@ NYG	4 4	R. Smith		15 15	1-10 Dal 22 3-4 NYG 15	Punt TD	12/10	@ NYG	3 4	Gallman Gallman		13 10	1-10 NYG 22 3-4 NYG 42	
12/17	@ Oak							12/17	@ Oak						
12/24	SEA							12/24	SEA						
12/31	@ Phi		Total	50	1			12/31	@ Phi		Total	41	7		
						hold indi	aataa nlav	roculted	in a toucho	laun		•	-		

bold indicates play resulted in a touchdown

BIG PLAYS - RETURNS

30-PLUS YARD KICK RETURNS/10-PLUS YARD PUNT RETURNS/10-PLUS BLOCKED KICK RETURNS DALLAS OPPONENT

				DALLAS								OPPONENT			
<u>Date</u> 9/10	<u>Орр.</u> NYG	Qtr	KO/Punt NONE	Returner	<u>Yds</u>	Drive <u>Start</u>	Drive <u>Result</u>	<u>Date</u> 9/10	<u>Орр.</u> NYG	Qtr	KO/Punt NONE	Returner	<u>Yds</u>	Drive <u>Start</u>	Drive <u>Result</u>
9/17	@ Den	4	Punt	Switzer	19	Den 37	INT	9/17	@ Den	2	Punt	McKenzie	20	Den 49	TD
9/25	@ Ari	2	Punt	Switzer	21	Ari 33	TD	9/25	@ Ari		NONE				
10/1	LAR		NONE					10/1	LAR	2	KO	Cooper	66	Dal 35	FG
10/8	GB		NONE					10/8	GB		NONE				
10/22	@ SF		NONE					10/22	@ SF	1	Punt	Taylor	10	SF 24	Fumble
10/29	@ Was	2 4		Scandrick Switzer	86 11	Was 4 Dal 37	TD FG	10/29	@ Was		NONE				
11/5	KC		NONE					11/5	KC	3	KO	Thomas	30	KC 38	TD
11/12	@ Atl	2		Switzer Switzer	33 11	Dal 31 Dal 37	Punt Punt	11/12	@ Atl		NONE				
11/19	PHI	1 4		Switzer Switzer	61 32	Phi 37 Dal 34	FG INT	11/19	PHI		NONE				
11/23	LAC	2		Switzer Switzer	33 32	Dal 33 Dal 34	Punt Punt	11/23	LAC		NONE				
11/30	WAS	2	Punt	Switzer	83		TD	11/30	WAS		NONE				
12/10	@ NYG	3 4	Punt Punt	Beasley Switzer	15 10	Dal 26 Dal 28	Punt TD	12/10	@ NYG		NONE				
12/17	@ Oak							12/17	@ Oak						
12/24	SEA							12/24	SEA						
12/31	@ Phi							12/31	@ Phi						
													_		
			Total	13				l			Total	4	J		

						ВІ	G PLAY	S - RE	TURNS	5					
				20- DALLAS	PLUS YAI			OR 10-P	LUS YAR	D FL	JMBLE RETU	JRN <u>OPPONENT</u>			
<u>Date</u> 9/10	<u>Орр.</u> NYG	Qtr	INT/FUM NONE	Returner	Yds	Drive <u>Start</u>	Drive <u>Result</u>	<u>Date</u> 9/10	<u>Орр.</u> NYG	<u>Qtr</u>	INT/FUM NONE	Returner	<u>Yds</u>	Drive <u>Start</u>	Drive <u>Result</u>
9/17	@ Den	3	INT	J. Lewis	25	Den 39	TD	9/17	@ Den	3 4	INT INT	C. Harris A. Talib	23 103	Dal 23	TD TD
9/25	@ Ari		NONE					9/25	@ Ari		NONE				
10/1	LAR		NONE					10/1	LAR		NONE				
10/8	GB		NONE					10/8	GB	4	INT	D. Randall	21		TD
10/22	@ SF		NONE					10/22	@ SF		NONE				
10/29	@ Was	4	INT	B. Jones	21		TD	10/29	@ Was		NONE				
11/5	KC		NONE					11/5	KC		NONE				
11/12	@ Atl		NONE					11/12	@ Atl		NONE				
11/19	PHI		NONE					11/19	PHI	4	FUM	N. Bradham	37		TD
11/23	LAC		NONE					11/23	LAC	4	INT	D. King	90		TD
11/30	WAS		NONE					11/30	WAS		NONE				
12/10	@ NYG		NONE					12/10	@ NYG		NONE				
12/17	@ Oak							12/17	@ Oak						
12/24	SEA							12/24	SEA						
12/31	@ Phi							12/31	@ Phi						
			T-4-1		_						T-4-1		_		
			Total	2				I			Total	5			

SCORING PLAYS

		_	_		2001						
				<u>DALLAS</u>	SCOR	ING PLAY	<u>rs</u>			<u>OPPONENT</u>	
<u>Date</u> 9/10	<u>Opp.</u> NYG	Qtr 1 2 2 2 4		(Plays-Net Yards, Time) Bailey 21 FG (9-51, 2:58) Bailey 48 FG (14-41, 7:38) Witten 12 pass from Prescott (Bailey kick) (6-65, 2:07)	Score <u>Dal - Opp</u> 3-0 6-0 13-0 16-0 19-3	<u>Date</u> 9/10	<u>Opp.</u> NYG	Qtr 3			Score Dal - Opp 16-3
9/17	@ Den	2 2 4	0:02	Bryant 3 pass from Prescott (Bailey kick) (2-3, 0:46) Bailey 56 FG (8-37, 1:36) Witten 28 pass from Prescott (Bailey kick) (6-39, 2:35)	7-7 10-21 17-35	9/17	@ Den	1 2 2 3 3 4	5:54 1:38 7:56	E. Sanders 10 pass from Siemian (McManus kick) (8-78, 3:45) C. Anderson 16 pass from Siemian (McManus kick) (14-81, 6:4 E. Sanders 6 pass from Siemian (McManus kick) (8-51, 2:42) Green 2 pass from Siemian (McManus kick) (15-75, 7:04) Anderson 23 run (McManus kick) (2-23, 0:14) Talib 103 interception return (McManus kick)	0-7 5 7-14 7-21 10-28 10-35 17-42
9/25	@ Ari	2 3 4 4		Prescott 10 run (Bailey kick) (3-33, 1:10) Bryant 15 pass from Prescott (Bailey kick) (4-46, 1:58) Butler 37 pass from Prescott (Bailey kick) (5-50, 2:53) Elliott 8 run (Bailey kick) (4-75, 1:38)	7-7 14-7 21-14 28-17	9/25	@ Ari	1 3 4		Ja. Brown 25 pass from Palmer (Dawson kick) (8-82, 5:01) Fitzgerald 15 pass from Palmer (Dawson kick) (3-54, 1:32) Dawson 37 FG (5-50, 2:53)	0-7 14-14 21-17
10/1	LAR	1 2 2 2 4	14:05	Bailey 34 FG (7-64, 3:30) E. Elliott 10 pass from Prescott (Bailey kick) (15-81, 8:02) E. Elliott 1 run (Bailey kick) (4-75, 1:46) Butler 10 pass from Prescott (Bailey kick) (9-75, 4:42) Hanna 28 pass from Prescott (pass failed) (5-75, 2:30)	3-0 10-3 17-6 24-13 30-32	10/1	LAR	1 2 2 2 3 3 4 4 4	12:39 6:33 0:00 7:26 2:59 11:56 9:41	Zuerlein 49 FG (9-53, 4:23) Zuerlein 44 FG (5-9, 1:26) Kupp 7 pass from Goff (Zuerlein kick) (5-18, 1:56) Zuerlein 44 FG (8-49, 1:51) Zuerlein 30 FG (8-54, 3:15) Gurley 53 pass from Goff (Zuerlein kick) (4-90, 1:59) Zuerlein 28 FG (11-78, 4:26) Zuerlein 28 FG (11-78, 4:26) Zuerlein 33 FG (12-68, 5:16)	3-3 10-6 17-13 24-16 24-19 24-26 24-29 24-32 30-35
10/8	GB	1 2 2 4 4	6:10	Beasley 2 pass from Prescott (Bailey kick) (13-75, 6:36) Beasley 5 pass from Prescott (Bailey kick) (11-75, 5:24) Bryant 10 pass from Prescott (Bailey kick) (10-57, 5:56) Bailey 43 FG (8-50, 3:09) Prescott 11 run (Bailey kick) (11-79, 8:43)	7-0 14-6 21-6 24-22 31-28	10/8	GB	1 2 3 4 4 4	0:54 11:09 14:54	D. Adams 10 pass from Rodgers (Missed PAT) (8-75, 4:23) A. Jones 7 run (Missed PAT) (13-75, 5:16) Crosby 22 FG (9-71, 3:51) Nelson 10 pass from Rodgers (Crosby kick) (14-88, 7:43) Randall 21 interception return (pass failed) D. Adams 12 pass from Rodgers (Crosby kick) (9-75, 1:02)	7-6 21-12 21-15 21-22 24-28 31-35
10/22	@ SF	1 1 2 3 3 4	7:56 10:26 10:58 0:43	E. Elliott 1 run (Bailey kick) (3-20, 1:18) E. Elliott 25 run (Bailey kick) (7-74, 3:28) Witten 18 pass from Prescott (pass failed) E. Elliott 72 pass from Prescott (Heath kick) (1-72, 0:14) Prescott 2 run (Missed PAT) (13-80, 7:44) Bryant 2 pass from Prescott (Heath kick) (8-29, 4:11)	7-0 14-0 20-3 27-3 33-3 40-3	10/22	@ SF	1 4		Gould 42 FG (9-53, 3:28) Beathard 4 run (Gould kick) (12-75, 4:35)	14-3 40-10
10/29	@ Was	1 2 3 3 3 4 4		E. Elliott 13 run (Nugent kick) (5-75, 2:41) E. Elliott 1 run (Nugent kick) (2-2, 0:39) Nugent 36 FG (9-27, 3:44) Nugent 48 FG (4-4, 2:08) Nugent 27 FG (10-48, 4:01) Nugent 37 FG (9-44, 4:53) B. Jones 21 interception return (Nugent kick)	7-3 14-13 17-13 20-13 23-13 26-13 33-19	10/29	@ Was	1 1 2 4	6:36 10:04	Rose 38 FG (4-9, 1:39) Kelley 1 run (Rose kick) (7-75, 3:56) Rose 42 FG (7-38, 2:53) Doctson 1 pass from Cousins (Missed PAT)	0-3 7-10 7-13 26-19
11/5	KC	1 2 3 4	2:36 0:13 3:29 8:58	Beasley 6 pass from Prescott (Nugent kick) (7-61, 3:58) Prescott 10 run (Nugent kick) (7-82, 1:31) E. Elliott 2 run (Nugent kick) (12-75, 5:37) Beasley 7 pass from Prescott (Nugent kick) (13-87, 6:46)	7-0 14-3 21-17 28-17	11/5	KC	2 2 3	0:00	Butker 38 FG (9-44, 5:08) Hill 56 pass from Smith (Butker kick) (2-63, 0:13) Kelce 2 pass from Smith (Butker kick) (9-62, 5:54)	7-3 14-10 17-14
11/12	@ Atl	1	6:19	Prescott 11 run (Nugent kick) (4-21, 1:30)	7-0	11/12	@ Atl	1 2 3 4 4	1:31 8:26 13:48	Bryant 50 FG (11-45, 6:19) Coleman 1 run (Bryant kick) (9-80, 3:25 Hardy 3 pass from Ryan (Bryant kick) (11-75, 6:34) Hooper 1 pass from Ryan (Bryant kick) (7-72, 3:41) Bryant 29 FG (8-46, 3:55)	7-3 7-10 7-17 7-24 7-27
11/19	PHI	1 1 2	3:16	Nugent 48 FG (4-7, 1:38) Nugent 27 FG (11-65, 5:47) Nugent 47 FG (15-59, 7:19)	3-0 6-7 9-7	11/19	PHI	1 3 3 4 4	10:56 5:40 12:02	Barner 4 run (Elliott kick) (8-75, 4:19) Clement 11 run (Wentz-Clement) T. Smith 11 pass from Wentz (Wentz-Jeffery) Jeffrey 17 pass from Wentz (pass failed) Bradham 37 fumble return (Wentz-Burton)	3-7 9-15 9-23 9-29 9-37
11/23	LAC	4	12:48	R. Smith 2 run (pass failed)	6-16	11/23	LAC	2 2 3 4 4	8:59 1:46	Novak 22 FG (14-66, 6:59) Henry 3 pass from Rivers (Missed PAT) (10-77, 6:01) T. Williams 27 pass from Rivers (Kaser kick) (8-92, 3:59) Allen 42 pass from Rivers (Missed PAT) (6-75, 2:50) King 90 interception return (Missed PAT)	0-3 0-9 0-16 6-22 6-28
11/30	WAS	2 2 2 4 4 4	5:29 3:46	Switzer 83 punt return (Bailey kick) Bryant 13 pass from Prescott (Bailey kick) (11-84, 5:28)	7-0 10-0 17-0 24-7 31-14 38-14	11/30	WAS	2 4		Grant 20 pass from Cousins (Rose kick) (9-75, 2:47) Doctson 14 pass from Cousins (Rose kick) (9-87, 3:25)	17-7 24-14
12/10	@ NYG	1 2 4 4 4	1:38 7:38 4:08		3-0 10-10 17-10 23-10 30-10	12/10	@ NYG	2 2		Rosas 39 FG (17-62, 9:24) Ellison 1 pass from Manning (Rosas kick) (8-68, 4:17)	3-3 3-10
12/17	@ Oak					12/17	@ Oak				
12/24	SEA					12/24	SEA				
12/31	@ Phi					12/31	@ Phi				

			TAKEAWAYS			
<u>Date</u> 9/10	<u>Opp</u> NYG	W/L W	Takeaway A. Brown intercepted an E. Manning pass at Dal 49	QTR 4	Org. Line of Scrimmage NYG 41	Result FG
9/17	@ Den	L	M. Collins recovered a T. Siemian fumble at Den 9 returned to Den 3 J. Lewis intercepted a T. Siemian pass at Dal 36 returned to Den 39	2 3	Den 25 Den 42	TD TD
9/25	@ Ari	W	NONE			
10/1	LAR	L	NONE			
10/8	GB	L	T. Frederick recovered a N. Perry fumble at GB 49 returned GB 38	4	Dal 25	Game
10/22	@ SF	W	X. Woods recovered a T. Taylor fumble at SF 26 returned to SF 20 D. Lawrence recovered a C. Beathard fumble at Dal 19 T. Crawford recovered a C. Beathard fumble at SF 29	1 2 3	Dal 30 Dal 5 SF 42	TD Half TD
10/29	@ Was	W	D. Lawrence recovered a K. Cousins fumble at Was 45 returned to Was 45 B. Benwikere recovered a C. Thompson fumble at Was 26 B. Jones intercepted a K. Cousins pass at Was 21 returned for TD	3 3 4	50 Dal 35 Was 16	FG FG TD
11/5	KC	W	J. Heath intercepted an A. Smith pass at Dal 36 returned to Dal 39	4	Dal 43	Punt
11/12	@ Atl	L	X. Woods intercepted a M. Ryan pass at Atl 28 returned to Atl 21	1	Atl 13	TD
11/19	PHI	L	NONE			
11/23	LAC	W	NONE			
11/30	WAS	W	J. Heath intercepted a K. Cousins pass at Dal 2 returned to Dal 16 L.P. Ladouceur recovered a J. Crowder fumble at Was 43 M. Collins recovered a K. Cousins fumble at Was 19 A. Brown intercepted a K. Cousins pass at Was 38 returned to Was 22	1 1 2 4	Dal 16 Dal 25 Was 24 Was 25	Punt Punt FG TD
12/10	@ NYG	W	S. Lee intercepted an E. Manning pass at NYG 30 returned to NYG 21 J. Heath intercepted an E. Manning pass at NYG 17 returned to NYG 20	4 4	NYG 24 NYG 49	TD Game
12/17	@ Oak					
12/24	SEA					
12/31	@ Phi					

			TURNOVERS			
<u>Date</u> 9/10	<u>Opp</u> NYG	W/L W	<u>Takeaway</u> NONE	QTR	Org. Line of Scrimmage	Result
9/17	@ Den	L	D. Prescott pass intercepted by C. Harris at Dal 46 returned to Dal 23 D. Prescott pass intercepted by A. Talib at Den -3 returned for TD	3 4	Dal 35 Den 6	TD TD
9/25	@ Ari	W	NONE			
10/1	LAR	L	R. Switzer fumble recovered by T. Hill at Dal 18 D. Prescott pass intercepted by M. Barron at Dal 33 returned to Dal 29	2 4	LA 37 Dal 22	TD FG
10/8	GB	L	D. Prescott pass intercepted by D. Randall at Dal 21 returned for TD J. Witten fumble recovered by N. Perry at GB 47 T. Frederick fumble recovered by Q. Rollins at GB 42	4 4 4	Dal 15 Dal 25 Dal 25	TD Game Game
10/22	@ SF	W	NONE			
10/29	@ Was	W	E. Elliott fumble recovered by J. Norman at Dal 29	1	Dal 25	FG
11/5	KC	W	NONE			
11/12	@ Atl	L	D. Prescott fumble recovered by A. Clayborn at Atl 44 D. Prescott fumble recovered by T. McKinley at Dal 27	2 4	Atl 39 Dal 35	Half Downs
11/19	PHI	L	D. Prescott pass intercepted by R. McLeod at Dal 28 returned to Dal 15 D. Prescott pass intercepted by R. Darby at Phi 49 returned to Dal 46 D. Prescott fumble recovered by N. Bradham returned for TD D. Prescott pass intercepted by M. Jenkins at Phi -5	1 2 4 4	Dal 20 Dal 18 Dal 45 Phi 11	MFG Punt TD Punt
11/23	LAC	L	D. Prescott pass intercepted by D. King at LAC 10 returned for TD D. Prescott pass intercepted by C. Hayward at LAC 43	4 4	LAC 13 Dal 39	TD Game
11/30	WAS	W	NONE			
12/10	@ NYG					
12/17	@ Oak					
12/24	SEA					
12/31	@ Phi					

FUMBLES

Regular Season

<u>Player</u>	Fumb	les	-Lost
Prescott	4	-	3
Frederick	2	-	1
E. Elliott	1	-	1
Switzer	1	-	1
Witten	1	-	1
Total	9	-	7
Opponent	18	_	9

PLUS/MINUS TURNOVER RATIO

Regular Season

Totals	18 Takeawavs	16 Turnovers	2
Second Half	11 Takeaways	11 Turnovers	Е
Overtime	0 Takeaways	0 Turnovers	Ε
Fourth Quarter	7 Takeaways	10 Turnovers	-3
Third Quarter	4 Takeaways	1 Turnover	3
First Half	7 Takeaways	5 Turnovers	2
Second Quarter	3 Takeaways	3 Turnovers	Ε
First Quarter	4 Takeaways	2 Turnovers	2

TAKE-AWAY BREAKDOWN

Regular Season

		TAKE-AWAYS			POINTS OFF TAKE-AWAYS							
				_		Tot.	Tot.	Scoring	Pts./			
	INTs	Fumbles	Total	TDs	FGs	Scores	Pts	Pct.	Take-away			
Cowboys	9	9	18	8	4	12	68	66.7%	3.8			
Opponents	9	7	16	6	2	8	48	50.0%	3.0			

FIRST DOWNS EARNED

Total First Downs (First downs on third and fourth downs)

Regular Season

<u>Player</u>	Rushing	Receiving	<u>Passing</u>	<u>Total</u>
Prescott	24 (12)		134 (48)	158 (60)
E. Elliott	45 (12)	4 (3)		49 (15)
Bryant		40 (14)		40 (14)
Williams	1 (1)	26 (6)		27 (7)
Morris	22	1		23
Witten		22 (6)		22 (6)
Beasley		19 (8)		19 (8)
R. Smith	12 (7)	6 (5)		18 (12)
Butler		8 (3)		8 (3)
Swaim		2 (1)		2 (1)
N. Brown		2		2
Hanna		2		2
Rush	1 (1)			1 (1)
K. Smith		1 (1)		1 (1)
Switzer		1 (1)		1 (1)

Note - One awarded to the passer and receiver on a pass completion

134 (48)

134 (48)

373 --

105 (33)

THIRD DOWN EFFICIENCY

						DALLAS						
Date	Орр	3rd & 1	3rd & 2	3rd & 3	3rd &4	3rd & 5	3rd & 6	3rd & 7	3rd & 8	3rd & 9	3rd & 10+	Total
9/10	NYG	2/2	0 / 1	1/3	2 / 2	0 / 0	2 / 2	0 / 0	0 / 1	0 / 0	1 / 4	8 / 15
9/17	@ Den	1/1	0 / 0	0 / 1	1 / 3	0/0	1 / 4	0 / 0	0/0	0 / 1	0 / 4	3 / 14
9/25	@ Ari	1/1	0 / 0	1 / 1	0/0	0 / 1	0 / 1	0 / 0	0/0	0 / 0	0 / 5	2/9
10/1	LAR	1 / 1	0 / 0	1 / 1	1 / 1	0 / 1	0 / 1	3 / 5	0/0	0 / 1	1 / 3	7 / 14
10/8	GB	1/2	1 / 2	1 / 1	1 / 1	1 / 2	1 / 1	0 / 0	0 / 1	0 / 0	1 / 2	7 / 12
10/22	@ SF	2/2	2/2	1 / 1	1 / 1	1 / 2	0 / 0	0 / 1	0/0	0 / 1	0 / 1	7 / 11
10/29	@ Was	2/2	0 / 0	1 / 2	1 / 1	0 / 2	1 / 3	0 / 1	0/0	0 / 0	0/3	5 / 14
11/5	KC	2/3	1 / 1	1 / 2	1 / 1	0/0	0 / 0	0 / 2	0/0	0/0	2/3	7 / 12
11/12	@ Atl	0/0	1 / 1	0/0	0 / 0	1 / 1	0 / 1	1 / 1	0 / 1	0 / 1	2 / 5	5 / 11
11/19	PHI	0 /:0	1 / 2	0 / 1	1 / 2	1 / 2	0 / 1	0 / 1	0 / 1	0/0	0 / 4	3 / 14
11/23	LAC	3 /:3	1 / 1	0/0	0/0	0/0	1 / 1	1 / 1	0/0	0/3	0 / 2	6 / 11
11/30	WAS	2/2	0 / 2	1/1	0/0	2/2	1 / 2	0 / 2	1 / 1	0 / 1	0 / 1	7 / 14
12/10	@ NYG	1/1	1 / 1	2/3	1 / 1	0 / 4	0 / 1	1 / 1	1 / 1	0 / 0	0 / 1	7 / 14
12/17	@ Oak											
12/24	SEA											
12/31	@ Phi											
	Totals	18 / 20	8 / 13	10 / 17	10 / 13	6 / 17	7 / 18	6 / 15	2 / 6	0 / 8	7 / 38	74 / 165
		90.0%	61.5%	58.8%	76.9%	35.3%	38.9%	40.0%	33.3%	0.0%	18.4%	44.8%

 3rd & 1-3
 3rd & 4-6
 3rd & 7-10+

 36 / 50
 23 / 48
 15 / 67

 72.0%
 47.9%
 22.4%

					0	PPONENT						
Date	Орр	3rd & 1	3rd & 2	3rd & 3	3rd &4	3rd & 5	3rd & 6	3rd & 7	3rd & 8	3rd & 9	3rd & 10+	Total
9/10	NYG	2/2	0 / 1	1 / 1	0 / 2	0 / 1	0 / 0	0 / 0	0/0	0/0	1 / 5	4 / 12
9/17	@ Den	0/0	2/3	1 / 2	2/2	1 / 3	1 / 1	0 / 0	0/0	1 / 2	1 / 2	9 / 15
9/25	@ Ari	2/4	0 / 0	0/0	0/0	2 / 4	0 / 0	0 / 2	0 / 1	1 / 1	3 / 6	8 / 18
10/1	LAR	1 / 1	0 / 0	0/0	0 / 1	1 / 1	1 / 2	0 / 2	1 / 1	0 / 1	1 / 4	5 / 13
10/8	GB	0 / 1	0 / 0	0/0	0 / 1	1 / 1	0 / 1	0 / 0	1 / 1	1 / 1	0 / 1	3 / 7
10/22	@ SF	3/3	0 / 0	0 / 1	0/0	2/3	0 / 0	0 / 0	0 / 1	0 / 1	1 / 4	6 / 13
10/29	@ Was	0/0	0 / 0	1 / 1	0/0	1 / 1	1 / 3	1 / 3	0/0	0 / 1	0 / 4	4 / 13
11/5	KC	1 / 1	2 / 2	0/0	1 / 2	0 / 1	0 / 0	0/3	0/0	0/0	0 / 2	4 / 11
11/12	@ Atl	0/0	1 / 1	2/2	0 / 0	1 / 1	2 / 3	0 / 1	1 / 2	0 / 0	0/3	7 / 13
11/19	PHI	2/2	1 / 1	0 / 1	0/0	0 / 2	1 / 1	0 / 0	0 / 2	1 / 1	0 / 4	5 / 14
11/23	LAC	0/0	2 / 2	1/3	2/2	1 / 2	1 / 1	0 / 0	0/0	0 / 1	2/3	9 / 14
11/30	WAS	1 / 1	0 / 1	2/2	0 / 1	1 / 2	1 / 1	0 / 2	0 / 1	0/0	1 / 3	6 / 14
12/10	@ NYG	1 / 1	1 / 4	0 / 0	4 / 4	0 / 1	0 / 0	0 / 0	0 / 1	0 / 2	0 / 3	6 / 16
12/17	@ Oak											
12/24	SEA											
12/31	@ Phi											
	Totals	13 / 16	9 / 15	8 / 13	9 / 15	11 / 23	8 / 13	1 / 13	3 / 10	4 / 11	10 / 44	76 / 173
		81.3%	60.0%	61.5%	60.0%	47.8%	61.5%	7.7%	30.0%	36.4%	22.7%	43.9%

 3rd & 1-3
 3rd & 4-6
 3rd & 7-10+

 30 / 44
 28 / 51
 18 / 78

 68.2%
 54.9%
 23.1%

				FC	URTH	DOWN	EFFIC	IENCY					
				DAL	LAS						OPPONENT		
Date	Орр	4th & 1	4th & 2	4th & 3	4th &4	4th & 5+	Total	4th & 1	4th & 2	4th & 3	4th &4	4th & 5+	Total
9/10	NYG	0/0	0 / 0	0/0	0/0	0 / 0	0 / 0	0 / 0	0/0	0/0	0 / 0	1 / 1	1 / 1
9/17	@ Den	1/1	0/0	0 / 1	1 / 2	0 / 1	2 / 5	0 / 0	0/0	0/0	0 / 0	0/0	0/0
9/25	@ Ari	0/0	0 / 0	0/0	0/0	0 / 0	0 / 0	0 / 0	0 / 1	0/0	0/0	0/0	0 / 1
10/1	LAR	1/1	0 / 0	0/0	0/0	0 / 1	1 / 2	0 / 0	0/0	0/0	0/0	0/0	0 / 0
10/8	GB	3/3	0 / 0	0 / 0	0 / 0	0 / 0	3 / 3	1 / 1	0/0	0 / 0	0 / 0	0/0	1 / 1
10/22	@ SF	0/0	0 / 0	0/0	0/0	0 / 1	0 / 1	0 / 1	0/0	0 / 0	0 / 1	0/0	0 / 2
10/29	@ Was	1 1	0 / 0	0/0	0/0	0 / 0	1/1	0 / 0	0/0	0/0	0/0	1 / 1	1 / 1
11/5	KC	0/0	0 / 0	0/0	0/0	0/0	0 / 0	0 / 0	0/0	0/0	0 / 0	0 / 1	0 / 1
11/12	@ Atl	0/0	0 / 0	0/0	0 / 0	0 / 1	0 / 1	0 / 0	0/0	0/0	0 / 0	0 / 1	0 / 1
11/19	PHI	0/0	0 / 0	0/0	0/0	0 / 1	0 / 1	0 / 0	0/0	0/0	0/0	1 / 1	1 / 1
11/23	LAC	0/0	0 / 0	0/0	0/0	0 / 0	0 / 0	0 / 0	0/0	0 / 0	0/0	0 / 1	0 / 1
11/30	WAS	0/0	0 / 1	0/0	0/0	0 / 0	0 / 1	0 / 0	0/0	0/0	0 / 0	0 / 1	0 / 1
12/10	@ NYG	0/0	0 / 0	0/0	0 / 0	0 / 0	0 / 0	0 / 0	0/0	0/0	0 / 0	0/0	0 / 0
12/17	@ Oak												
12/24	SEA												
12/31	@ Phi												
	Totals	6 / 6 100.0%	0 / 1 0.0%	0 / 1 0.0%	1 / 2 50.0%	0 / 5 0.0%	7 / 15 46.7%	1 / 2 50.0%	0 / 1 0.0%	0 / 0 0.0%	0 / 1 0.0%	3 / 7 42.9%	4 / 11 36.4%

TIME SPENT

		Time	Pct	Time	Pct	Time	Pct	Tot
	Opponent	Tied	Tied	Lead	Lead	Behind	Behind	Time
9/10	N.Y. GIANTS	8:35	14.3	51:25	85.7	0:00	0.0	60:00
9/17	@ Denver	12:20	20.6	0:00	0.0	47:40	79.4	60:00
9/25	@ Arizona	20:56	34.9	17:10	28.6	21:54	36.5	60:00
10/1	L.A. RAMS	11:32	19.2	30:29	50.8	17:59	30.0	60:00
10/8	GREEN BAY	6:36	11.0	41:21	68.9	12:03	20.1	60:00
10/22	@ San Francisco	2:18	3.8	57:42	96.2	0:00	0.0	60:00
10/29	@ Washington	1:47	3.0	36:16	60.4	21:57	36.6	60:00
11/5	KANSAS CITY	12:24	20.7	41:59	70.0	5:37	9.4	60:00
11/12	@ Atlanta	8:41	14.5	19:48	33.0	31:31	52.5	60:00
11/19	PHILADELPHIA	1:38	2.7	9:18	15.5	49:04	81.8	60:00
11/23	L.A. CHARGERS	28:04	46.8	0:00	0.0	31:56	53.2	60:00
11/30	WASHINGTON	20:17	33.8	39:43	66.2	0:00	0.0	60:00
12/10	@ N.Y. Giants	42:29	70.8	17:02	28.4	0:29	0.8	60:00
12/17	@ Oakland							
12/24	SEATTLE							
12/31	@ Philadelphia							
	Total Average	177:37	22.8	362:13	46.4	240:10	30.8	780:00
	Average/Game	13:	39	27:	51	18	:28	700:00
			Pos	eteoaeon				

QUARTERBACK DRIVE CHART

	Tot.			Miss	Blk		Blk					Game/	Tot	Score	Pts/
	Drives	TD	FG	FG	FG	Punt	Punt	Downs	Fum	Int	Safety	Half	Pts.	Pct	Poss
D. Prescott	137	37	16	4	0	54	0	5	5	9	0	8	270	38.7	2.2
C. Rush	3	0	0	0	0	1	0	1	0	0	0	1	0	0.0	0.0
Cowboys Tot.	140	37	16	4	0	55	0	6	5	9	0	9	270	37.9	2.2
Opp. Totals	139	31	18	4	1	52	0	5	6	9	0	13	240	35.3	1.9

cf c frr

Italics include 2-pt conversion

DRIVE RESULTS

							CO	WBOYS									
Opponent	Tot. Drives	TD	FG	Miss FG	Block FG	Punt	Block Punt	Downs	Fum	INT	Safety	Game/ Half	Tot Pts.	Score Pct.	Pts/ Poss.	Avg. Drive Start	First Drive Result
N.Y. GIANTS	9	1	4	0	0	4	0	0	0	0	0	0	19	55.6	2.1	29	Punt
@ Denver	13	2	1	0	0	5	0	2	0	2	0	1	17	23.1	1.3	38	Punt
@ Arizona	12	4	0	0	0	7	0	0	0	0	0	1	28	33.3	2.3	29	Punt
L.A. RAMS	10	4	1	0	0	3	0	1	0	1	0	0	30	50.0	3.0	22	FG
GREEN BAY	9	4	1	0	0	1	0	0	1	1	0	1	31	55.6	3.4	26	TD
@ San Francisco	12	6	0	0	0	3	0	1	0	0	0	2	40	50.0	3.3	34	Punt
@ Washington	11	2	4	1	0	3	0	0	1	0	0	0	26	54.5	2.4	39	Fumble
KANSAS CITY	9	4	0	0	0	5	0	0	0	0	0	0	28	44.4	3.1	27	Punt
@ Atlanta	10	1	0	1	0	4	0	1	2	0	0	1	7	10.0	0.7	33	Punt
PHILADELPHIA	13	0	3	0	0	5	0	0	1	3	0	1	9	23.1	0.7	29	FG
L.A. CHARGERS	8	1	0	0	0	5	0	0	0	2	0	0	6	12.5	0.8	23	Punt
WASHINGTON	11	4	1	0	0	5	0	1	0	0	0	0	31	45.5	2.8	36	Punt
@ N.Y. Giants	13	4	1	2	0	4	0	0	0	0	0	2	30	38.5	2.3	25	FG
@ Oakland																	
SEATTLE																	
@ Philadelphia																	
TOTALS	140	37	16	4	0	54	0	6	5	9	0	9	302	37.9	2.2	Dal 30.4	

							OPF	ONENT									
	Tot.			Miss	Block		Block					Game/	Tot	Score	Pts/	Avg. Drive	First Drive
Opponent	Drives	TD	FG	FG	FG	Punt	Punt	Downs	Fum	INT	Safety	Half	Pts.	Pct.	Poss.	Start	Result
N.Y. GIANTS	10	0	1	0	0	6	0	0	0	1	0	2	3	10.0	0.3	16	Punt
@ Denver	12	5	0	1	0	3	0	0	1	1	0	1	35	41.7	2.9	27	TD
@ Arizona	12	2	1	1	0	6	0	1	0	0	0	1	17	25.0	1.4	22	TD
L.A. RAMS	12	2	7	0	0	2	0	0	0	0	0	1	35	75.0	2.9	35	FG
GREEN BAY	7	4	1	0	0	2	0	0	0	0	0	0	29	71.4	4.1	22	TD
@ San Francisco	10	1	1	0	0	4	0	2	2	0	0	0	10	20.0	1.0	23	Punt
@ Washington	13	2	2	0	1	3	0	0	2	1	0	2	20	30.8	1.5	30	FG
KANSAS CITY	10	2	1	0	0	5	0	0	0	1	0	1	17	30.0	1.7	23	Punt
@ Atlanta	10	3	2	0	0	2	0	1	0	1	0	1	27	50.0	2.7	30	INT
PHILADELPHIA	12	4	0	1	0	6	0	0	0	0	0	1	29	33.3	2.4	27	TD
L.A. CHARGERS	8	3	1	1	0	0	0	1	0	0	0	2	22	50.0	2.8	21	Miss FG
WASHINGTON	11	2	0	0	0	5	0	0	1	2	0	1	14	18.2	1.3	25	Punt
@ N.Y. Giants	12	1	1	0	0	8	0	0	0	2	0	0	10	16.7	0.8	24	FG
@ Oakland																	
SEATTLE																	
@ Philadelphia																	
TOTALS	139	31	18	4	1	52	0	5	6	9	0	13	268	35.3	1.9	Opp 25.4	

OPENING DRIVES

				DALLA	S COWBO	/S						OPPO	NENTS			
		FIRST	HALF			SECON	ID HALF			FIRST	HALF			SECO	ND HAL	F
Opponent	Plays	Yards	Time	Result	Plays	Yards	Time	Result	Plays	Yards	Time	Result	Plays	Yards	Time	Result
N.Y. GIANTS	8	33	3:53	Punt	5	40	3:38	Punt	3	-1	1:44	Punt	16	68	9:44	FG
@ Denver	3	9	1:50	Punt	2	10	1:28	INT	8	78	3:45	TD	15	75	7:04	TD
@ Arizona	3	3	1:54	Punt	5	26	2:45	Punt	8	82	5:01	TD	3	4	1:46	Punt
L.A. RAMS	7	64	3:30	FG	5	15	2:09	Punt	9	53	4:23	FG	3	3	1:50	Punt
GREEN BAY	12	72	6:36	TD	6	20	3:32	Punt	8	75	4:23	TD	9	71	3:51	FG
@ San Francisco	3	5	1:00	Punt	1	72	0:14	TD	3	1	1:18	Punt	9	47	3:48	Downs
@ Washington	1	4	0:08	Fumble	9	27	3:44	FG	4	9	1:39	FG	6	24	2:37	Fumble
KANSAS CITY	6	28	3:16	Punt	12	75	5:37	TD	3	1	1:39	Punt	9	62	5:54	TD
@ Atlanta	9	33	5:51	Punt	10	50	5:57	Miss FG	3	3	1:20	INT	11	75	6:34	TD
PHILADELPHIA	4	7	1:38	FG	5	32	:48	Punt	8	75	4:19	TD	8	75	4:04	TD
L.A. CHARGERS	3	9	2:02	Punt	7	22	3:14	Punt	8	70	4:00	Miss FG	10	77	6:01	TD
WASHINGTON	3	4	1:36	Punt	5	18	1:56	Punt	5	24	3:14	Punt	6	21	2:59	Punt
@ N.Y. Giants	16	73	7:46	FG	3	5	1:37	Punt	17	62	9:24	FG	8	37	3:58	Punt
@ Oakland																
SEATTLE																
@ Philadelphia																

SCORING DRIVE LENGTH

																		D/	ALL/	AS																		
	<1	0 Ya	rds	10)-19	Yard	ds	20	-29 Y	ards	30	0-39	Yard	ab	40	-49 Y	ard:	s	50	-59 Y	ards	6	0-69	Yar	rds	70	-79 Y	ards	80)-89 Y	ards/	9	0+ Y	ards		Т	OTAI	L
Opponent	TD	FG	Tot	TD	F	G	Tot	TD	FG	Tot	TD	F	G	Tot	TD	FG	3 1	Γot	TD	FG	To	t TD) F	FG	Tot	TD	FG	Tot	TD	FG	To:	TD	FC	3 T	ot 1	ΓD	FG	Tot
N.Y. GIANTS	0	- 0	- 0	0	- (0 -	0	0	- 0	- 0	0	- '	1 -	1	0	- 1	-	1	0	- 2	- 2	1	-	0 -	- 1	0	- 0	- 0	0	- 0	- 0	0	- 0	- (0	1 -	4	- 5
@ Denver	1	- 0	- 1	0	- (0 -	0	0	- 0	- 0	1	- 1	1 -	2	0	- 0	-	0	0	- 0	- 0	0	-	0 -	. 0	0	- 0	- 0	0	- 0	- 0	0	- 0	- (o	2 -	1	- 3
@ Arizona	0	- 0	- 0	0	- (0 -	0	0	- 0	- 0	1	- (0 -	1	1	- 0	-	1	1	- 0	- 1	0	-	0	0	1	- 0	- 1	0	- 0	- 0	0	- 0	- (0	4 -	0	- 4
L.A. RAMS	0	- 0	- 0	0	- (0 -	0	0	- 0	- 0	0	- (0 -	0	0	- 0	-	0	0	- 0	- 0	0	-	1 -	- 1	3	- 0	- 3	1	- 0	- 1	0	- 0	- (o c	4 -	1	- 5
GREEN BAY	0	- 0	- 0	0	- (0 -	0	0	- 0	- 0	0	- (0 -	0	0	- 0	-	0	1	- 1	- 2	0	-	0 -	0	3	- 0	- 3	0	- 0	- 0	0	- 0	- (0	4 -	1	- 5
@ San Francisco	0	- 0	- 0	0	- (0 -	0	2	- 0	- 2	0	- (0 -	0	0	- 0	-	0	0	- 0	- 0	2	-	0 -	- 2	0	- 0	- 0	2	- 0	- 2	0	- 0	- (0	6 -	0	- 6
@ Washington	1	- 1	- 2	0	- (0 -	0	0	- 1	- 1	0	- (0 -	0	0	- 2	-	2	0	- 0	- 0	0	-	0 -	. 0	1	- 0	- 1	0	- 0	- 0	0	- 0	- (o	2 -	4	- 6
KANSAS CITY	0	- 0	- 0	0	- (0 -	0	0	- 0	- 0	0	- (0 -	0	0	- 0	-	0	0	- 0	- 0	1	-	0 -	- 1	1	- 0	- 1	2	- 0	- 2	0	- 0	- (0	4 -	0	- 4
@ Atlanta	0	- 0	- 0	0	- (0 -	0	1	- 0	- 1	0	- (0 -	0	0	- 0	-	0	0	- 0	- 0	0	-	0 -	. 0	0	- 0	- 0	0	- 0	- 0	0	- 0	- (0	1 -	0	- 1
PHILADELPHIA	0	- 1	- 1	0	- (0 -	0	0	- 0	- 0	0	- (0 -	0	0	- 0	-	0	0	- 0	- 0	0	-	1 -	- 1	0	- 1	- 1	0	- 0	- 0	0	- 0	- (o	0 -	3	- 3
L.A. CHARGERS	0	- 0	- 0	0	- (0 -	0	0	- 0	- 0	0	- (0 -	0	0	- 0	-	0	0	- 0	- 0	0	-	0 -	. 0	0	- 0	- 0	1	- 0	- 1	0	- 0	- (o	1 -	0	- 1
WASHINGTON	0	- 0	- 0	1	- '	1 -	2	0	- 0	- 0	0	- (0 -	0	0	- 0	-	0	1	- 0	- 1	0	-	0 -	. 0	1	- 0	- 1	1	- 0	- 1	0	- 0	- (0	4 -	1	- 5
@ N.Y. Giants	0	- 0	- 0	0	- (0 -	0	1	- 0	- 1	0	- (0 -	0	0	- 0	-	0	0	- 0	- 0	0	-	0 -	0	1	- 1	- 2	2	- 0	- 2	0	- 0	- (0	4 -	1	- 5
@ Oakland																																						
SEATTLE																																						
@ Philadelphia																																						
TOTALS	2	- 2	- 4	1	- '	1 -	2	4	- 1	- 5	2	- 2	2 -	4	1	- 3	•	4	3	- 3	- 6	4	-	2 -	- 6	11	- 2	- 13	9	- 0	- 9	0	- 0	- (0 3	37 -	16	- 53

OPPONENTS <10 Yards</p>
10-19 Yards
10-19 Yards
20-29 Yards
30-39 Yards
30-39 Yards
40-49 Yards
50-59 Yards
60-69 Yards
70-79 Yards
80-89 Yards
90+ Yards
90+ Yards
TOTAL
TOTAL
TO FG
Tot
TD
FG
Tot
TD
FG
Tot
TD
FG
Tot
TD
FG
Tot
TD
FG
Tot
TD
FG
Tot
TD
FG
Tot
TD
FG
Tot
TD
FG
Tot
TD
FG
Tot
TD
FG
Tot
TD
FG
Tot
TD
FG
Tot
TD
FG
Tot
TD
FG
Tot
TD
FG
Tot
TD
FG
Tot
TD
FG
Tot
TD
FG
Tot
TD
FG
Tot
TD
FG
Tot
TD
FG
Tot
TD
FG
Tot
TD
FG
Tot
TD
FG
Tot
TD
FG
Tot
TD
FG
Tot
TD
FG
Tot
TD
FG
Tot
TD
FG
Tot
TD
FG
Tot
TD
FG
Tot
TD
FG
Tot
TD
FG
Tot
TD
FG
Tot
TD
FG
Tot
TD
FG
Tot
TD
FG
Tot
TD
FG
Tot
TD
FG
Tot
TD
FG
Tot
TD
FG
Tot
TD
FG
Tot
TD
FG
Tot
TD
FG
Tot
TD
FG
Tot
TD
FG
Tot
TD
FG
Tot
TD
FG
Tot
TD
FG
Tot
TD
FG
Tot
TD
FG
Tot
TD
FG
Tot
TD
FG
Tot
TD
FG
Tot
TD
FG
Tot
TD
FG Opponent 0 - 0 - 0 **0 - 1 - 1** 0 - 0 - 0 **5 - 0 - 5** N.Y. GIANTS @ Denver @ Arizona L.A. RAMS 2 - 1 - 3 2 - 7 - 9 0 - 0 - 0 1 - 0 - 1 0 - 0 - 0 0 - 0 - 0 0 - 0 - 0 0 - 0 - 0 0 - 0 - 0 0 - 0 - 0 0 - 0 - 0 0 - 1 - 1 0 - 2 - 2 0 - 0 - 0 0 - 0 - 0 0 - 0 - 0 0 - 1 - 1 0 - 0 - 0 0 - 0 - 0 0 - 1 - 1 0 - 0 - 0 0 - 0 - 0 0 - 0 - 0 0 - 1 - 1 3 - 1 - 4 1 - 0 - 1 2 - 0 - 2 0 - 0 - 0 1 - 0 - 1 0 - 0 - 0 0 - 0 - 0 - 2 - 0 0 - 0 - 0 - 0 -4 - 1 - 5 1 - 1 - 2 2 - 2 - 4 GREEN BAY @ San Francisco 0 - 0 - 0 0 0 - 1 - 1 0 - 0 - 0 0 - 1 - 1 0 - 0 - 0 0 - 0 @ Washington KANSAS CITY 0 - 0 - 0 0 - 0 - 0 0 - 0 - 0 0 - 0 - 0 2 - 0 - 2 0 - 0 - 0 2 - 0 - 2 0 - 1 1 2 - 0 - 2 1 - 0 - 1 1 - 0 - 1 0 - 0 - 0 0 - 0 - 0 1 - 0 @ Atlanta 4 - 0 - 4 3 - 1 - 4 PHILADELPHIA L.A. CHARGERS WASHINGTON 1 - 0 - 1 0 - 0 - 0 @ Oakland SEATTLE @ Philadelphia 0 - 3 - 3 | 1 - 0 - 1 | 1 - 0 - 1 | 0 - 1 - 1 | 0 - 4 - 4 | 2 - 4 - 6 | 3 - 4 - 7 | 15 - 2 - 17 | 6 - 0 - 6 | 3 - 0 - 3 | 31 - 18 - 49

WEEK-BY-WEEK NFL RANKINGS

			OFF	ENSE			-		DEF	ENSE		
		NFC Rank			NFL Rank			NFC Rank			NFL Rank	
	Total	Rush	Pass	Total	Rush	Pass	Total	Rush	Pass	Total	Rush	Pass
N.Y. GIANTS	2	1t	9	4	6t	10	4	1	6	7	1	14
@ Denver	8	9	7	14	19	10	7	10	7	14	18	12t
@ Arizona	12	12	12	19	22	18	5	9	9	10	13	18
L.A. RAMS	10	7	12	12	14	15	10	11	10	18	16	20
GREEN BAY	7	3	9	9	8	13	10	12	8	21	22	16
@ San Francisco	4	1	9	6	2	13	8	12	7	17	21	14
@ Washington	6	1	11	8	2	17	6	9	8	13	15	15
KANSAS CITY	6	1	11	8	2	17	7	6	8	14	12	15
@ Atlanta	7	1	13	11	2	20	9	7	8	15	12	14
PHILADELPHIA	9	3	15	14	4	26	8	13	7	15	22	13
L.A. CHARGERS	10	3	15	16	4	27	11	10	11	22	17	21
WASHINGTON	10t	3	15	18t	4	29	11	6	12	21	12	21
@ N.Y. Giants	9t	2	14	15t	3	25	9	6	12	17	11	23
@ Oakland												
SEATTLE												
@ Philadelphia												

INSIDE 20 EFFICIENCY

							COWE	BOYS								
Opponent	Pos	ТД	PAT	2-Pt.	Miss PAT	FG	Blk/Miss MFG	INT	Fum	Dwns	Half	Game	Pts	TD%	Score Pct.	Pts/ Poss
N.Y. GIANTS	4	1	1	0	0	3	0	0	0	0	0	0	16	25.0	100.0	4.0
@ Denver	3	1	1	0	0	0	0	1	0	1	0	0	7	33.3	33.3	2.3
@ Arizona	3	3	3	0	0	0	0	0	0	0	0	0	21	100.0	100.0	7.0
L.A. Rams	4	3	3	0	0	1	0	0	0	0	0	0	24	75.0	100.0	6.0
GREEN BAY	4	4	4	0	0	0	0	0	0	0	0	0	28	100.0	100.0	7.0
@ San Francisco	6	4	2	0	1	0	0	0	0	1	0	1	26	66.7	66.7	4.3
@ Washington	5	2	2	0	0	3	0	0	0	0	0	0	23	40.0	100.0	4.6
KANSAS CITY	4	4	4	0	0	0	0	0	0	0	0	0	28	100.0	100.0	7.0
@ Atlanta	2	1	1	0	0	0	1	0	0	0	0	0	7	50.0	50.0	3.5
PHILADELPHIA	2	0	0	0	0	1	0	1	0	0	0	0	3	0.0	50.0	1.5
L.A. CHARGERS	2	1	0	0	0	0	0	1	0	0	0	0	6	50.0	50.0	3.0
WASHINGTON	5	4	4	0	0	1	0	0	0	0	0	0	31	80.0	100.0	6.2
@ N.Y. Giants @ Oakland SEATTLE	2	1	1	0	0	1	0	0	0	0	0	0	10	50.0	100.0	5.0
@ Philadelphia																
TOTALS	46	29	26	0	1	10	1	3	0	2	0	1	230	63.0	84.8	5.0

							OPPO	NENT								
					Miss		Blk/Miss	•							Score	1
Opponent	Pos	TD	PAT	2-Pt.	PAT	FG	FG	INT	Fum	Dwns	Half	Game	Pts	TD%	Pct.	P
N.Y. GIANTS	1	0	0	0	0	1	0	0	0	0	0	0	3	0.0	100.0	
@ Denver	4	4	4	0	0	0	0	0	0	0	0	0	28	100.0	100.0	
@ Arizona	4	2	2	0	0	0	1	0	0	1	0	0	14	50.0	50.0	
L.A. Rams	4	1	1	0	0	3	0	0	0	0	0	0	16	25.0	100.0	
GREEN BAY	5	4	2	0	2	1	0	0	0	0	0	0	29	80.0	100.0	
@ San Francisco	2	1	1	0	0	0	0	0	1	0	0	0	7	50.0	50.0	
@ Washington	3	2	1	0	1	0	1	0	0	0	0	0	13	66.7	66.7	
KANSAS CITY	2	1	1	0	0	1	0	0	0	0	0	0	10	50.0	100.0	
@ Atlanta	4	3	3	0	0	1	0	0	0	0	0	0	24	75.0	100.0	
PHILADELPHIA	5	4	1	2	0	0	1	0	0	0	0	0	29	80.0	80.0	
L.A. CHARGERS	5	1	0	0	1	1	1	0	0	1	0	1	9	20.0	40.0	
WASHINGTON	2	1	1	0	0	0	0	1	0	0	0	0	7	50.0	50.0	
@ N.Y. Giants	2	1	1	0	0	1	0	0	0	0	0	0	10	50.0	100.0	
@ Oakland																
SEATTLE																
@ Philadelphia																
TOTALS	43	25	18	2	4	9	4	1	1	2	0	1	199	58.1	79.1	

						G	GOAL-	TO-G)							
							cowi	BOYS								
0	l B 1	TD		l o 54	Miss	FG		l 1517	l	l s	1		B4-	l TD 0/	Score	Pts/
Opponent	Pos		PAT	2-Pt.	PAT		MFG	INT	Fum	Dwns	Half	Game	Pts	TD%	Pct.	Poss
N.Y. GIANTS	1 1	0	0	0	0	1	0	0	0	0	0	0	3	0.0	100.0	3.0
@ Denver	2	1	1	0	0	0	0	1	0	0	0	0	7	50.0	50.0	3.5
@ Arizona	2	2	2	0	0	0	0	0	0	0	0	0	14	100.0	100.0	7.0
L.A. Rams	1	1	1	0	0	0	0	0	0	0	0	0	7	100.0	100.0	7.0
GREEN BAY	3	3	3	0	0	0	0	0	0	0	0	0	21	100.0	100.0	7.0
@ San Francisco	3	3	2	0	1	0	0	0	0	0	0	0	20	100.0	100.0	6.7
@ Washington	1	1	1	0	0	0	0	0	0	0	0	0	7	100.0	100.0	7.0
KANSAS CITY	4	4	4	0	0	0	0	0	0	0	0	0	28	100.0	100.0	7.0
@ Atlanta	0	0	0	0	0	0	0	0	0	0	0	0	0	0.0	0.0	0.0
PHILADELPHIA	0	0	0	0	0	0	0	0	0	0	0	0	0	0.0	0.0	0.0
L.A. CHARGERS	1	1	0	0	0	0	0	0	0	0	0	0	6	100.0	100.0	6.0
WASHINGTON	3	2	2	0	0	1	0	0	0	0	0	0	17	66.7	100.0	5.7
@ N.Y. Giants	1	0	0	0	0	1	0	0	0	0	0	0	3	0.0	100.0	3.0
@ Oakland																
SEATTLE																
@ Philadelphia																
TOTALS	22	18	16	0	1	3	0	0	0	0	0	0	133	81.8	95.5	6.0

							OPPO	NENT								
					Miss	1									Score	P
Opponent	Pos	TD	PAT	2-Pt.	PAT	FG	MFG	INT	Fum	Dwns	Half	Game	Pts	TD%	Pct.	P
N.Y. GIANTS	1	0	0	0	0	1	0	0	0	0	0	0	3	0.0	100.0	
@ Denver	3	3	3	0	0	0	0	0	0	0	0	0	21	100.0	100.0	
@ Arizona	1	0	0	0	0	0	0	0	0	1	0	0	0	0.0	0.0	
L.A. Rams	2	1	1	0	0	1	0	0	0	0	0	0	10	50.0	100.0	
GREEN BAY	3	2	1	0	1	1	0	0	0	0	0	0	16	66.7	100.0	
@ San Francisco	2	1	1	0	0	0	0	0	1	0	0	0	7	50.0	50.0	
@ Washington	2	2	1	0	1	0	0	0	0	0	0	0	13	100.0	100.0	
KANSAS CITY	1	1	1	0	0	0	0	0	0	0	0	0	7	100.0	100.0	
@ Atlanta	3	3	3	0	0	0	0	0	0	0	0	0	21	100.0	100.0	
PHILADELPHIA	0	0	0	0	0	0	0	0	0	0	0	0	0	0.0	0.0	
L.A. CHARGERS	3	1	0	0	1	1	0	0	0	0	0	1	9	33.3	66.7	
WASHINGTON	0	0	0	0	0	0	0	0	0	0	0	0	0	0.0	0.0	
@ N.Y. Giants	1	1	1	0	0	0	0	0	0	0	0	0	7	100.0	100.0	П
@ Oakland																
SEATTLE																
@ Philadelphia																
TOTALS	22	15	12	0	3	4	0	0	1	1	0	1	114	68.2	86.4	

QUARTER BY QUARTER ANALYSIS

<u>DALLAS</u> <u>OPPONENT</u>

																-						
										1st	Quarte	er										
					1st		3rd Do	own		Pen	alties					1st		3rd Do	wn		Pena	Ities
	Pts	Yds	Rush	Pass	Dwns	Md	Att	Pct	TOP	No.	Yds	Pts	Yds	Rush	Pass	Dwns	Md	Att	Pct	TOP	No.	Yds
NYG	3	136	40	96	8	4	6	66.7%	12:14	0	0	0	4	3	1	0	0	2	0.0%	2:46	0	0
@ Den	0	51	12	39	2	1	4	25.0%	7:16	1	5	7	141	49	92	7	1	2	50.0%	7:44	0	0
@ Ari	0	3	0	3	0	0	1	0.0%	1:54	2	12	7	140	5	135	8	3	4	75.0%	13:06	0	0
LAR	3	127	45	82	7	1	3	33.3%	10:37	0	0	3	53	14	39	3	1	2	50.0%	4:23	1	5
GB	7	122	24	98	8	2	3	66.7%	10:37	0	0	6	75	23	52	4	0	0	0.0%	4:23	1	3
@ SF	14	125	76	49	8	0	2	0.0%	8:28	0	0	3	89	38	51	4	1	4	25.0%	6:32	1	17
@ Was	7	134	48	86	8	1	2	50.0%	9:25	3	30	10	69	8	61	4	1	2	50.0%	5:35	1	5
KC	7	99	23	76	5	1	3	33.3%	8:42	1	10	0	38	18	20	2	0	2	0.0%	6:18	1	5
@ Atl	7	49	19	30	5	1	2	50.0%	7:21	0	0	3	48	-3	51	3	2	4	50.0%	7:39	1	5
PHI	6	77	44	33	4	0	2	0.0%	7:52	2	10	7	101	30	71	7	0	2	0.0%	7:08	3	30
LAC	0	33	26	7	2	2	4	50.0%	7:14	1	13	0	148	3	145	6	1	2	50.0%	7:46	2	10
WAS	0	26	29	-3	1	1	5	20.0%	7:22	1	15	0	50	21	29	3	0	3	0.0%	7:38	2	0
@ NYG	3	58	30	28	6	2	3	66.7%	7:46	2	11	0	59	27	32	5	3	3	100.0%	7:14	2	25
@ Oak																						
SEA																						
@ Phi																						
Totals	57	1040	416	624	64	16	40	40.0	8:13	13	106	46	1015	236	779	56	13	32	40.6	6:47	15	105

										2nd	d Quart	er										
	1				1st		3rd Do	own		Pen	alties					1st		3rd Do	wn		Pena	Ities
	Pts	Yds	Rush	Pass	Dwns	Md	Att	Pct	TOP	No.	Yds	Pts	Yds	Rush	Pass	Dwns	Md	Att	Pct	TOP	No.	Yds
NYG	13	129	47	82	8	1	3	33.3%	8:19	2	20	0	45	20	25	2	0	3	0.0%	6:41	3	36
@ Den	10	46	0	46	3	0	2	0.0%	4:08	2	25	14	105	47	58	10	3	5	60.0%	10:52	0	0
@ Ari	7	54	41	13	5	1	3	33.3%	7:47	2	10	0	12	15	-3	2	1	4	25.0%	7:13	5	40
LAR	21	160	88	72	7	4	4	100.0%	7:23	2	10	13	78	34	44	7	2	4	50.0%	7:37	1	3
GB	14	101	37	64	8	2	3	66.7%	8:13	2	25	6	44	12	32	6	2	3	66.7%	6:47	1	5
@ SF	6	109	38	71	6	1	2	50.0%	6:43	2	16	0	69	30	39	6	2	3	66.7%	8:17	1	5
@ Was	7	32	17	15	1	0	3	0.0%	5:26	3	27	3	103	24	79	5	0	3	0.0%	9:34	1	2
KC	7	113	26	87	5	3	5	60.0%	6:56	2	30	10	150	2	148	5	0	3	0.0%	8:04	3	15
@ Atl	0	77	24	53	4	2	4	50.0%	7:25	5	54	7	76	44	32	8	2	3	66.7%	7:35	1	5
PHI	3	49	25	24	4	3	7	42.9%	10:37	0	0	0	14	5	9	0	0	4	0.0%	4:23	1	5
LAC	0	51	23	28	3	0	2	0.0%	6:13	2	14	3	80	6	74	4	2	5	40.0%	8:47	1	5
WAS	17	77	39	38	6	2	4	50.0%	9:30	1	5	7	79	12	67	3	3	5	60.0%	5:30	1	6
@ NYG	7	115	23	92	5	1	3	33.3%	5:21	3	15	10	106	21	85	7	0	3	0.0%	9:39	2	10
@ Oak																						
SEA																						
@ Phi																						
Totals	112	1113	428	685	65	20	45	44.4	7:14	28	251	73	961	272	689	65	17	48	35.4	7:46	21	137

3rd Quarter																						
	ı				1st		3rd Do	own		Pen	alties	ı				1st		3rd Do	ıwn		Pena	alties
	Pts	Yds	Rush	Pass	Dwns	Md	Att	Pct	TOP	No.	Yds	Pts	Yds	Rush	Pass		Md	Att	Pct	TOP	No.	Yds
NYG	0	40	6	34	1	0	1	0.0%	3:38	0	0	3	81	14	67	6	3	4	75.0%	11:22	1	5
@ Den	0	42	9	33	4	1	4	25.0%	7:31	3	20	14	98	53	45	7	5	5	100.0%	7:29	3	30
@ Ari	7	95	31	64	5	0	3	0.0%	7:51	2	10	7	78	16	62	3	1	3	33.3%	7:09	0	0
LAR	0	41	32	9	2	0	3	0.0%	6:34	0	0	10	151	77	74	6	0	2	0.0%	8:26	3	23
GB	0	20	1	19	1	1	2	50.0%	3:32	2	20	3	134	86	48	9	0	2	0.0%	11:28	2	10
@ SF	13	162	50	112	7	2	2	100.0%	7:58	1	10	0	58	13	45	5	2	4	50.0%	7:02	0	0
@ Was	9	81	49	32	5	2	5	40.0%	9:54	1	10	0	21	7	14	1	1	3	33.3%	5:06	2	10
KC	7	69	53	16	7	1	1	100.0%	6:21	2	25	7	54	37	17	5	2	3	66.7%	8:39	3	27
@ Atl	0	50	50	0	4	1	2	50.0%	5:57	0	0	7	142	36	106	7	3	3	100.0%	9:03	2	15
PHI	0	52	48	4	3	0	2	0.0%	5:38	1	5	16	188	125	63	6	4	4	100.0%	9:22	0	0
LAC	0	53	18	35	3	2	3	66.7%	5:00	2	20	13	169	32	137	8	4	4	100.0%	10:00	0	0
WAS	0	89	54	35	5	1	2	50.0%	7:17	0	0	0	52	8	44	3	1	3	33.3%	7:43	1	5
@ NYG	0	68	14	54	3	1	3	33.3%	7:46	1	10	0	72	36	36	4	1	4	25.0%	7:14	1	10
@ Oak																						
SEA																						
@ Phi																						
Totals	36	862	415	447	50	12	33	36.4	6:32	15	130	80	1298	540	758	70	27	44	61.4	8:28	18	135

	4th Quarter/OT																					
	Pts	Yds	Rush	Page	1st Dwns	Md	3rd Do	own Pct	тор	Pen No.	alties Yds	Pts	Yds	Rush	Pass	1st		3rd Do	wn Pct	тор	Pena No.	ilties Yds
NYG	3	87	36	51	5	3	5	60.0%	10:03	3	30	0	103	-2	105	5	1	3	33.3%	4:57	2	14
@ Den	7	129	19	110	7	1	4	25.0%	7:15	2	19	7	36	29	7	2	0	3	0.0%	7:45	5	31
@ Ari	14	121	27	94	5	1	2	50.0%	6:13	3	44	3	102	13	89	9	3	7	42.9%	8:47	1	10
LAR	6	112	24	88	6	2	4	50.0%	4:54	2	35	9	130	43	87	8	2	5	40.0%	10:06	2	10
GB	10	165	101	64	9	2	4	50.0%	12:44	3	25	20	89	39	50	6	1	2	50.0%	2:16	2	20
@ SF	7	105	101	4	6	4	5	80.0%	9:41	2	10	7	74	22	52	8	1	2	50.0%	5:19	0	0
@ Was	10	60	55	5	4	2	4	50.0%	8:34	1	22	6	92	10	82	6	2	5	40.0%	6:26	1	15
KC	7	94	29	65	7	2	3	66.7%	9:18	0	0	0	81	11	70	5	2	3	66.7%	5:42	1	5
@ Atl	0	57	14	43	5	1	3	33.3%	7:11	0	0	10	70	55	15	4	0	3	0.0%	7:49	1	10
PHI	0	47	-5	52	3	0	3	0.0%	6:24	0	0	14	80	55	25	4	1	4	25.0%	8:36	2	25
LAC	6	110	12	98	6	2	2	100.0%	5:28	2	13	12	118	40	78	7	2	3	66.7%	9:32	2	41
WAS	21	83	60	23	9	3	3	100.0%	8:19	1	5	7	99	15	84	6	2	3	66.7%	6:41	3	32
@ NYG	20	213	55	158	5	3	5	60.0%	6:14	2	15	0	93	18	75	5	2	6	33.3%	8:46	2	24
@ Oak																						
SEA																						
@ Phi																						
Totals	111	1383	528	855	77	26	47	55.3	7:52	21	218	95	1167	348	819	75	19	49	38.8	7:08	24	237

HALF BY HALF ANALYSIS

<u>DALLAS</u> <u>OPPONENT</u>

										1:	st Half											
	Pts	Yds	Rush	Pass	1st Dwns	3i Md	rd Dov	vn Pct	ТОР	Pen No.	alties Yds	Pts	Yds	Rush	Pass	1st Dwns		rd Dowi	n Pct	тор	Pena No.	lties Yds
NYG	16	265	87	178	16	5	9	55.6	20:33	2	20	0	49	23	26	2	0	5	0.0	9:27	3	36
@ Den	10	97	12	85	5	1	6	16.7	11:24	3	30	21	246	96	150	17	4	7	57.1	18:36	0	0
@ Ari	7	57	41	16	5	1	4	25.0	9:41	4	22	7	152	20	132	10	4	8	50.0	20:19	5	40
LAR	24	287	133	154	14	5	7	71.4	18:00	2	10	16	131	48	83	10	3	6	50.0	12:00	2	8
GB	21	223	61	162	16	4	6	66.7	18:50	2	25	12	119	35	84	10	2	3	66.7	11:10	2	8
@ SF	20	234	114	120	14	1	4	25.0	15:11	2	16	3	158	68	90	10	3	7	42.9	14:49	2	22
@ Was	14	166	65	101	9	1	5	20.0	14:51	6	57	13	172	32	140	9	1	5	20.0	15:09	2	7
KC	14	212	49	163	10	4	8	50.0	15:38	3	40	10	188	20	168	7	0	5	0.0	14:22	4	20
@ Atl	7	126	43	83	9	3	6	50.0	14:46	5	54	10	124	41	83	11	4	7	57.1	15:14	2	10
PHI	9	126	69	57	8	3	9	33.3	18:29	2	10	7	115	35	80	7	0	6	0.0	11:31	4	35
LAC	0	84	49	35	5	2	6	33.3	13:27	3	27	3	228	9	219	10	3	7	42.9	16:33	3	15
WAS	17	103	68	35	7	3	9	33.3	16:52	2	20	7	129	33	96	6	3	8	37.5	13:08	3	6
@ NYG	10	173	53	120	11	3	6	50.0	13:07	5	26	10	165	48	117	12	3	6	50.0	16:53	4	35
@ Oak																						
SEA																						
@ Phi																						
Totals	169	2153	844	1309	129	36	85	42.4	15:27	41	357	119	1976	508	1468	121	30	80	37.5	14:33	36	242

										2nd	Half/OT											
	l				1st	31	rd Dov	vn		Pen	alties	l				1st	3	rd Dow	n		Pena	Ities
	Pts	Yds	Rush	Pass	Dwns	Md	Att	Pct	TOP	No.	Yds	Pts	Yds	Rush	Pass	Dwns	Md	Att	Pct	TOP	No.	Yds
NYG	3	127	42	85	6	3	6	50.0	13:41	3	30	3	184	12	172	11	4	7	57.1	16:19	3	19
@ Den	10	88	9	79	7	1	6	16.7	14:46	5	45	28	203	100	103	17	8	10	80.0	15:14	8	61
@ Ari	14	149	72	77	10	1	6	16.7	14:04	4	20	7	90	31	59	5	2	7	28.6	15:56	5	40
LAR	21	201	120	81	9	4	7	57.1	11:28	2	10	23	229	111	118	13	2	6	33.3	18:32	4	26
GB	14	121	38	83	9	3	5	60.0	16:16	4	45	9	178	98	80	15	2	5	40.0	13:44	3	15
@ SF	19	271	88	183	13	3	4	75.0	17:39	3	26	0	127	43	84	11	4	7	57.1	12:21	1	5
@ Was	16	113	66	47	6	2	8	25.0	18:28	4	37	3	124	31	93	6	1	6	16.7	11:32	3	12
KC	14	182	79	103	12	4	6	66.7	15:39	4	55	17	204	39	165	10	2	6	33.3	14:21	6	42
@ Atl	0	127	74	53	8	3	6	50.0	13:08	5	54	14	218	80	138	15	5	6	83.3	16:52	3	20
PHI	3	101	73	28	7	3	9	33.3	12:02	1	5	16	202	130	72	6	4	8	50.0	17:58	1	5
LAC	0	104	41	63	6	2	5	40.0	10:28	4	34	16	249	38	211	12	6	9	66.7	19:32	1	5
WAS	17	166	93	73	11	3	6	50.0	15:36	1	5	7	131	20	111	6	4	8	50.0	14:24	2	11
@ NYG	7	183	37	146	8	2	6	33.3	14:00	4	25	10	178	57	121	11	1	7	14.3	16:00	3	20
@ Oak																						
SEA																						
@ Phi																						
Totals	148	1975	843	1132	115	32	78	41.0	14:24	43	381	153	2259	812	1447	135	44	92	47.8	15:36	39	272

YARDS GAINED BY DOWN

						DAL	LAS						İ				0	PPONE	NT					
	1	1st Dow	/n	2	2nd Dow	'n	:	3rd Do	wn	l	4th Dov	/n	1	1st Dov	vn	2	nd Do	wn		3rd Dov	vn	4	th Dov	wn
	Att	Yds	Avg	Att	Yds	Avg	Att	Yds	Avg	Att	Yds	Avg	Att	Yds	Avg	Att	Yds	Avg	Att	Yds	Avg	Att	Yds	Avg
NYG	30	134	4.5	26	166	6.4	15	92	6.1	0	0	0.0	21	85	4.0	19	87	4.6	12	55	4.6	1	6	6.0
@ Den	27	100	3.7	20	105	5.3	13	49	3.8	5	14	2.8	32	125	3.9	26	176	6.8	15	79	5.3	0	0	0.0
@ Ari	23	165	7.2	13	74	5.7	9	34	3.8	0	0	0.0	30	110	3.7	26	132	5.1	18	90	5.0	1	0	0.0
LAR	28	224	8.0	21	92	4.4	14	111	7.9	2	13	6.5	32	195	6.1	23	167	7.3	13	51	3.9	0	0	0.0
GB	31	135	4.4	26	136	5.2	12	132	11.0	3	5	1.7	28	130	4.6	22	172	7.8	7	30	4.3	1	10	10.0
@ SF	34	290	8.5	24	167	7.0	11	44	4.0	1	0	0.0	30	188	6.3	20	53	2.7	13	49	3.8	2	0	0.0
@ Was	27	147	5.4	20	107	5.4	15	49	3.3	1	4	4.0	24	57	2.4	20	135	6.8	13	82	6.3	1	11	11.0
KC	29	161	5.6	24	155	6.5	12	59	4.9	0	0	0.0	25	133	5.3	18	173	9.6	11	17	1.5	1	0	0.0
@ Atl	26	84	3.2	21	107	5.1	11	53	4.8	1	-11	-11.0	28	137	4.9	21	102	4.9	14	92	6.6	1	5	5.0
PHI	27	106	3.9	21	98	4.7	14	21	1.5	1	0	0.0	25	128	5.1	20	158	7.9	14	80	5.7	1	17	17.0
LAC	21	96	4.6	17	88	5.2	11	63	5.7	0	0	0.0	29	133	4.6	22	144	6.5	14	226	16.1	1	12	12.0
WAS	28	132	4.7	22	68	3.1	14	75	5.4	1	0	0.0	24	76	3.2	21	97	4.6	14	107	7.6	1	0	0.0
@ NYG	27	154	5.7	20	105	5.3	14	195	13.9	0	0	0.0	32	174	5.4	27	88	3.3	16	68	4.3	0	0	0.0
@ Oak																								
SEA																								
@ Phi																								
Totals	358	1,928	5.4	275	1,468	5.3	165	977	5.9	15	25	1.7	360	1.671	4.6	285	1,684	5.9	174	1.026	5.9	11	61	5.5

PENALTY BREAKDOWN

				DA	LLAS							OPP	ONENT	-		
	Off. Pen	Pen. Yds	Def. Pen.	Pen. Yds	Spec. Pen.	Tms Yds	Tot Pen	Tot. Yds.		Pen. Yds	Def. Pen.	Pen. Yds		. Tms Yds	Tot Pen	Tot. Yds.
NYG	3	25	1	15	1	10	5	50	4	24	1	21	1	10	6	55
@ Den	5	30	2	24	1	15	8	69	3	25	4	30	1	6	8	61
@ Ari	5	27	4	49	0	0	9	76	2	20	4	30	0	0	6	50
LAR	1	10	3	35	0	0	4	45	2	10	3	13	2	18	7	41
GB	1	10	3	35	3	25	7	70	1	5	3	23	2	10	6	38
@ SF	2	20	2	10	1	6	5	36	0	0	2	22	0	0	2	22
@ Was	6	52	2	37	0	0	8	89	1	5	2	20	2	7	5	32
KC	1	10	1	12	3	43	5	65	7	35	1	17	0	0	8	52
@ Atl	2	20	2	24	1	10	5	54	2	20	1	5	2	10	5	35
PHI	0	0	2	10	0	0	2	10	0	0	2	15	1	15	3	30
LAC	3	30	4	30	0	0	7	60	3	15	2	41	0	0	5	56
WAS	2	10	1	15	0	0	3	25	2	11	4	32	1	0	7	43
@ NYG @ Oak	1	10	6	31	1	10	8	51	3	30	1	15	3	24	7	69
SEA @ Phi	-	0.5.4	-		- 44	440						20.1		400		=0.4
Totals	32	254	33	327	11	119	76	700	30	200	30	284	15	100	75	584

KICKOFF ANALYSIS

	Total	Opp. Returns	тв	Opp. Return Yards	Opp. Avg. Return	Opp. Avg. Starting Yard Line	Opp. Starts Inside 10	Opp. Returns over 20 yards
Bailey	44	19	25	432	22.7	23.7	0	10
Nugent	19	8	11	190	23.8	24.7	0	7
Heath	5	3	2	50	16.7	23.4	0	1
Tot.	68	30	38	672	22.4	27.2	0	18
Opp. Tot.	63	21	42	539	25.7	25.7	0	15

Does not include squibb, pooch and onside kicks

REPLAY CHALLENGES

(1-2)

Game	Situation	Play	Challenge	Decision	Drive Result
@ Ari	3-18 Ari 33	Palmer pass to Fitzgerald for 24 yards	Incomplete pass	Upheld	FG
GB	4-1 GB 20	Elliott 0 run	Spot of ball	Reversed	TD
Was	1-10 Was 25	Cousins pass to J. Crowder for 5 yards	Down by contact	Upheld	TD

Opponent

(2-4)

Game	Situation	Play	Challenge	Decision	Drive Result
@ Ari	2-18 Ari 33	Palmer pass incomplete to J. Nelson	Completed pass	Upheld	FG
LAR	1-10 Dal 25	Morris 71 run	Fumble	Upheld	TD
LAR	1-7 Dal 7	Goff pass incomplete to Woods	Completed pass	Upheld	TD
GB	3-5 GB 24	Prescott pass to Beasley for 5 yards	Spot of ball	Reversed	TD
@ SF	1-10 Dal 14	Prescott pass to Bryant for 17 yards	Incomplete pass	Reversed	TD
@ Atl	3-7 Atl 18	Prescott pass to R. Smith for 7 yards	Spot of ball	Upheld	TD

Overturned Booth Review

Game	Situation	Play	Challenge	Decision	Drive Result
@ Ari	1-10 Dal 25	Prescott pass to Butler for 75 yard touchdown	Down by contact	Reversed	TD
LAR	1-2 LA 2	Elliott 2 run for touchdown	Down by contact	Reversed	TD
LAR	1-10 Dal 46	Goff pass incomplete to Higbee	Completed pass	Reversed	FG
@ Was	1-10 Dal 23	K. Cousins pass intercepted by J. Smith	Incomplete pass	Reversed	TD
Phi	3-3 Dal 15	Wenz pass to Agholor for 15-yard touchdown	Down by contact	Reversed	TD

2017 RECORD WHEN

Regular Season Record (7-6)

Home	3-4	On Fox	3-4	Plus Turnover Ratio	6-0
Away	4-2	Joe Buck, Troy Aikman, Erin Andrews	0-3	Even Turnover Ratio	1-1
On Turf	4-5	Thom Brennaman, Troy Aikman, Erin Andrews		Minus Turnover Ratio	0-5
On Grass	3-1	Kevin Burkhardt, Charles Davis, Pam Oilver	1-0		
In Dome	3-4	Chris Myers, Daryl Johnston, Laura Okmin	0-1	Cowboys +300 Yards	5-2
Outside	4-2	On CBS	1-1	Cowboys -300 Yards	2-4
Name IZinte	4.4	On NBC	2-1	0	
Noon Kickoff	1-1	On ESPN	1-0	Opponent +300 Yards	3-6
3:00 Kickoff	3-4			Opponent -300 Yards	4-0
Prime Time Kickoff	3-1				
		Ahead at Half	5-3	Cowboys 25+ rushes	7-3
vs. NFC	6-4	Tied at Half	2-0	Cowboys -25 Rushes	0-3
vs. NFC East	4-1	Behind at Half	0-3		
vs. Non-NFC East	3-5	Ahead after 3 Qtrs	5-1	Cowboys 150+ Rushing	3-2
vs. AFC West	1-2	Tied after 3 Qtrs.	2-0	Cowboys -150 Rushing	4-4
		Behind after 3 Qtrs.	0-5		
Won Toss	3-3			Opponent RB 100+ Rush	0-3
Lost Toss	4-3	Outcome 7 pts. or Less	0-2	Opponent RB -100 Rush	7-3
		Outcome 3 pts. or Less	0-0		
September	2-1	In Overtime	0-0	Cowboys 250+ Passing	2-1
October	2-2			Cowboys -250 Passing	5-5
November	2-3	Score 20 or more pts.	6-2		
December	1-0	Hold opp. 20 or less pts.	7-0	Opponent 250+ Passing	2-1
		Score on 1st drive	1-3	Opponent -250 Passing	5-5
		Opp. score on 1st drive	3-4		
		Score first	5-3		
		Opp. Score first	2-3		
		* *			

The Last Time...

-- OFFENSE --

400 YARDS TOTAL OFFENSE

By Cowboys - 454, vs. NYG, 12/10/17 Playoffs - 414, vs. GB 1/15/17 By Opponents - 412, vs. LAR, 10/1/17 Playoffs - 429, vs. GB 1/15/17

500 YARDS TOTAL OFFENSE

By Cowboys - 501, at SF, 10/22/17

Playoffs - 528, vs. LA Rams, 12/28/80 By Opponents - 515, vs. LAC 11/23/17 Playoffs - Has never happened

-- PASSING --

300 YARDS PASSING BY A PLAYER

By Cowboys - Dak Prescott, 332, at NYG, 12/10/17 Playoffs - Dak Prescott, 302, vs. GB 1/15/17 By Opponents - Brian Hoyer, 317, vs. Chi, 9/25/16 Playoffs - Aaron Rodgers, 356, vs. GB 1/15/17

400 YARDS PASSING BY A PLAYER

By Cowboys - Kellen Moore, 435, vs. Wash, 1/3/16 Playoffs - Has never happened By Opponents - Phillip Rivers, 434, vs. LAC, 11/23/17 Playoffs - Has never happened

PASS PLAY OF 60-OR-MORE YARDS - All TDs

By Cowboys - Dak Prescott-to-Ezekiel Elliott, 72 yards, at SF, 10/22/17 Playoffs - Tony Romo-to-Terrance Williams, 76 yards, vs. Det 1/4/15 By Opponents - Eli Manning-to-Odell Beckham, 61 yards, at N.Y. Giants, 12/11/16 Playoffs - Michael Vick-to-Jeremy Maclin, 76 yards, vs. Phi, 1/9/10

PASS PLAY OF 80-OR-MORE YARDS - All TDs

By Cowboys - Dak Prescott-to-Rod Smith, 81 yards, at NYG, 12/10/17 Playoffs - Troy Aikman-to-Alvin Harper, 94 yards, vs. GB, 1/8/95 By Opponents - Drew Brees-to-C.J. Spiller, 80 yards, at NO, 10/4/15 Playoffs - Michael Vick-to-Jeremy Maclin, 76 yards, vs. Phi, 1/9/10

40-OR-MORE PASS ATTEMPTS BY A PLAYER
By Cowboys - Dak Prescott, 45, vs. NYG, 9/11/16
Playoffs - Troy Aikman, 49, vs. Ari, 1/2/99
By Opponents - Eli Manning, 46, at NYG, 12/10/17 Playoffs - Aaron Rodgers, 43, vs. GB 1/15/17

50-OR-MORE PASS ATTEMPTS BY A PLAYER

By Cowboys - Dak Prescott, 50, at Den, 9/17/17 Playoffs - Troy Aikman, 53, at SF, 1/15/95 By Opponents - Kirk Cousins, 53, vs. Was, 11/24/16 Playoffs - Jim Kelly, 50, vs. Buf, 1/30/94, SB XXVIII

25-OR-MORE PASS COMPLETIONS BY A PLAYER

By Cowboys - Dak Prescott, 25, vs. GB, 10/8/17 Playoffs - Troy Aikman, 30, at SF, 1/15/95 By Opponents - Kirk Cousins, 26, vs. Was, 11/30/17 Playoffs - Aaron Rodgers, 28, vs. GB 1/15/17

30-OR-MORE PASS COMPLETIONS BY A PLAYER

By Cowboys - Dak Prescott, 30, at Den, 9/17/17 Playoffs - Troy Aikman, 30, at SF, 1/15/95 By Opponents - Eli Manning, 31, at NYG, 12/10/17 Playoffs - Jim Kelly, 31, vs. Buf, 1/30/94, SB XXVIII

4 TOUCHDOWN PASSES BY A PLAYER

By Cowboys - Tony Romo, 4, vs. Ind, 12/21/14
Playoffs - Troy Aikman, vs. Buf, 1/31/93, SB XXVII
By Opponents - Matt Flynn, 4, vs. GB, 12/15/13
Playoffs - Brett Favre, at Min, 1/17/10

-- RUSHING --

200-OR-MORE NET YARDS RUSHING

By Cowboys - 265, at SF, 10/22/17 Playoffs - 255, vs. Min, 12/28/96 By Opponents - 215, vs. Phi, 11/19/17 Playoffs - 269, LARams, 1/4/86

300-OR-MORE NET YARDS RUSHINGBy Cowboys - 354, at Bal, 12/6/81
Playoffs - 338, vs. LARams, 12/28/80 By Opponents - 306, vs. Phi, 9/3/00 Playoffs - Has never happened

100 YARDS RUSHING BY A PLAYER

By Cowboys - Alfred Morris, 127, vs. Was, 11/30/17 Playoffs - Ezekiel Elliott, 125, vs. GB 1/15/17 By Opponents - Aaron Jones, 125, vs. GB, 10/8/17 Playoffs - Eddie Lacy, 101, at GB, 1/11/15

200 YARDS RUSHING BY A PLAYER

By Cowboys - DeMarco Murray, 253, vs StL, 10/23/11 Playoffs - Has never happened By Opponents - Alfred Morris, 200, at Wash, 12/30/12 Playoffs - Eric Dickerson, 248, at LARams, 1/4/86

TWO 100-YARD RUSHERS

By Cowboys - Emmitt Smith, 122, Chris Warren, 104, at Was, 10/4/98 Playoffs - Has never happened By Opponents - Le'Ron McClain, 139, Willis McGahee, 108, vs. Bal, 12/20/08 Playoffs - Has never happened

3 TOUCHDOWNS RUSHING BY A PLAYER

By Cowboys - Joseph Randle (37,1,1), vs. Atl, 9/27/15 Playoffs - Emmitt Smith (1, 5, 16), vs. GB, 1/14/96 By Opponents - Devonta Freeman (3, 2, 7), vs. Atl, 9/27/15 Playoffs - Larry Schreiber (1, 1, 1), at SF, 12/23/72

3 DIFFERENT PLAYERS WITH A RUSHING TOUCHDOWN

By Cowboys - Lance Dunbar, Dak Prescott, Alfred Morris, vs. Chi, 9/25/16 Playoffs-Tony Dorsett, James Jones, Timmy Newsome, Ron Springs, vs. TB, 1/2/82 By Opponents - Mark Ingram, Darren Sproles, Pierre Thomas, at NO, 11/10/13 Playoffs - Has never happened

-- RECEIVING --

10-OR-MORE RECEPTIONS BY A PLAYER

By Cowboys - Jason Witten, 10, at Den, 9/17/17
Playoffs - Jason Witten, 10, at Min, 1/17/10
By Opponents - Keenan Allen, 11, vs. LAC, 11/23/17
Playoffs - Andre Hastings, 10, vs. Pit, 1/28/96, SB XXX

100 YARDS RECEIVING BY A PLAYER

By Cowboys - Rod Smith, 113, at NYG, 12/10/17
Playoffs - Dez Bryant, 132, vs. GB 1/15/17
By Opponents - Jamison Crowder, 123, at Was, 10/30/17
Playoffs - Jared Cook, 104, vs. GB 1/15/17

150 YARDS RECEIVING BY A PLAYER

By Cowboys - Terrance Williams, 173, vs. Wash, 1/3/16 Playoffs - Raghib Ismail, 163, at Min, 1/9/00 By Opponents - Keenan Allen, 172, vs. LAC, 11/23/17 Playoffs - Andre Reed, 152, vs. Buf, 1/31/93, SB XXVII

TWO 100-YARD RECEIVERS

By Cowboys-Cole Beasley, 112, Dez Bryant, 104, vs. Phi 11/8/15 Playoffs - Michael Irvin, 111, Alvin Harper, 108, Jay Novacek, 104, vs. GB, 1/8/95 By Opponents - Victor Cruz, 118, Hakeem Nicks, 114, Rueben Randle, 101, vs. N.Y. Giants, 9/8/13 Playoffs - DaVonte Adams, 117; Randall Cobb, 116, at GB, 1/11/15

3 TOUCHDOWN CATCHES BY A PLAYER

By Cowboys - Dez Bryant (4, 26, 25), at Phi, 12/14/14 Playoffs - Preston Pearson (18, 15, 19), at LA Rams, 1/14/76
By Opponents - Victor Cruz (70, 18, 10), vs. N.Y. Giants, 9/8/13
Playoffs - Sidney Rice, (47, 16, 45), at Min, 1/17/10

100-YARD RUSHER AND 100-YARD RECEIVER IN A GAME

By Cowboys - Ezekiel Elliott, 114, Dez Bryant, 116, at Pit, 11/13/16 Playoffs - Ezekiel Elliott, 125, Dez Bryant, 132, vs. GB 1/15/17 By Opponents - Alfred Morris, 100, Jamison Crowder, 109, vs. Wash, 1/3/16 Playoffs - Eddie Lacy, 101, DaVonte Adams, 117, Randall Cobb, 116, at GB, 1/11/15

100-YARD RUSHER, 100-YARD RECEIVER, 300-YARD PASSER
By Cowboys - Ezekiel Elliott, 114, Dez Bryant, 116, Dak Prescott, 319, at Pit, 11/13/16
Playoffs - Ezekiel Elliott, 125, Dez Bryant, 132, Dak Prescott, 203, vs. GB 1/15/17
By Opponents - Matt Forte, 102, Brandon Marshall, 100, Josh McCown, 348, at Chi, 12/9/13
Playoffs - Eddie Lacy, 101, DaVonte Adams, 117, Randall Cobb, 116, Aaron
Rodgers, 316, at GB, 1/11/15

-- TOUCHDOWNS --

3 TOUCHDOWNS BY A PLAYER
By Cowboys - Ezekiel Elliott (2 rush, 1 rec) at SF, 10/22/17 Playoffs - Emmitt Smith (3 rush), vs. GB, 1/14/96 By Opponents - Devonta Freeman (3 rush), vs. Atl, 9/27/15 Playoffs - Sidney Rice (3 rec.), at Min, 1/17/10

4 TOUCHDOWNS BY A PLAYER

By Cowboys - Terrell Owens (4 rec.), vs. Was, 11/18/07 Playoffs - Has never happened

By Opponents - Sterling Sharpe (4 rec.), vs. GB, 11/24/94 Playoffs - Has never happened

ONE RUSHING AND ONE RECEIVING TOUCHDOWN BY A PLAYER

By Cowboys - Rod Smith (1 rush, 1 rec.), at NYG, 12/10/17 Playoffs - Emmitt Smith (1 rush, 1 rec.), vs. SF, 1/23/94 By Opponents -C.J. Anderson (1 rush, 1 rec.), at Den, 9/17/17 Playoffs - James Lofton (1 rush, 1 rec.) at GB, 1/16/83

ONE RUSH, ONE REC. AND ONE PASS TOUCHDOWN BY A PLAYER

By Cowboys - Dan Reeves (1 rush, 1 rec., 1 pass), vs. Phi, 12/10/67 Playoffs - Has never happened By Opponents - Has never happened

Playoffs - Has never happened

-- TURNOVERS --

2 INTERCEPTIONS BY A PLAYER

By Cowboys - Jeff Heath, at TB, 11/15/15 Playoffs - Larry Brown, vs. Pit, 1/28/96 By Opponents - L. Keuchly, vs. Car, 11/26/15 Playoffs - Aeneas Williams, vs. Ari, 1/2/99

3 INTERCEPTIONS BY A PLAYER

By Cowboys - Terence Newman, at Was, 12/14/03 Playoffs - Dennis Thurman, vs. GB, 1/16/83 By Opponents - Adrian Wilson, at Ari, 10/20/02 Playoffs - Has never happened

NO TURNOVERS

By Cowboys - Dal 30, NYG 10, 12/10/17 Playoffs - Dal 27, Pit 17, 1/28/96, SB XXX By Opponents - Dal 6, LAC 28, 11/23/17 Playoffs - Dal 3, at Min 34, 1/17/10

3-PLUS TAKEAWAYS

By Cowboys - Dal 38, Was 14, 11/30/17 (four)
Playoffs - Dal 24, vs. Det 20, 1/4/15 (three)
By Opponents - Dal 9, vs. Phi 37, 11/19/17 (four)
Playoffs - Dal 3, at Min 34, 1/17/10 (three)

-- DEFENSE --

HELD OPPONENT UNDER 200 YARDS TOTAL OFFENSE

By Cowboys - 166, vs. TB, 9/23/12 Playoffs - 178, vs. Phi, 1/10/93 By Opponents - 195, at Phi, 1/1/17 Playoffs - 153, vs. Min, 12/30/73

HELD OPPONENT UNDER 300 YARDS TOTAL OFFENSE

By Cowboys - 285, at Was, 10/30/17 Playoffs - 230, vs. N.Y. Giants, 1/13/08 By Opponents - 247, vs. LAC, 11/23/17 Playoffs - 248, at Min, 1/17/10

-- PASSING DEFENSE --

HELD OPPONENT UNDER 100 YARDS PASSING

By Cowboys - 87, at Was., 12/30/12 Playoffs - 47, at LA Rams, 1/4/86 By Opponents - 93, vs. Was, 11/30/17 Playoffs - 63, vs. Min, 12/30/73

HELD OPPONENT UNDER 150 YARDS PASSING

By Cowboys - 140, at Mia, 11/22/15 Playoffs - 140, vs. N.Y. Giants, 1/13/08 By Opponents - 112, vs Phi, 11/19/17 Playoffs - 132, at Car, 1/3/04

-- RUSHING DEFENSE --

HELD OPPONENT UNDER 50 YARDS RUSHING

By Cowboys - 49, at Was, 10/30/17 Playoffs - 48, vs. GB, 1/14/96 By Opponents - 40, at Den, 9/17/17 Playoffs - Has never happened

HELD OPPONENT UNDER 100 YARDS RUSHING

By Cowboys - 56, vs. Was 11/30/17 Playoffs - 87, vs. GB 1/15/17 By Opponents - 79, vs. LAC, 11/23/17 Playoffs - 73, vs. Det 1/4/15

--SACKS--

FIVE-OR-MORE SACKS

By Cowboys - 5, at SF, 10/22/17 Playoffs - 5, vs. Phi, 1/7/96 By Opponents - 8, at ATL, 11/12/17 Playoffs - 6, vs. Det 1/4/15

MULTIPLE SACK GAME BY A PLAYER

By Cowboys - DeMarcus Lawrence, 2.0, vs. Was 11/30/17 Playoffs - DeMarcus Ware, 2.0, vs. Phi, 1/9/10 By Opponents - Derek Barnett, 2.0, vs. Phi, 11/19/17 Playoffs - Ndamukong Suh, 2.0, vs. Det, 1/4/15

INTERCEPTION RETURNED FOR A TOUCHDOWN

By Cowboys - Byron Jones, 21 yards, at Was, 10/30/17 Playoffs - George Teague, 29 yards, vs. Min, 12/28/96 By Opponents - D. King, 90 yards, vs. LAC, 11/23/17 Playoffs - Eric Davis, 44 yards, at SF, 1/15/95

FUMBLE RETURNED FOR A TOUCHDOWN

By Cowboys - Anthony Spencer, 5 yards, at Was, 12/28/14 Playoffs - James Was, 46 yards, vs. Buf, 1/30/94, SB XXVIII By Opponents - Nigel Bradham, 37 yards, vs. Phi, 11/19/17 Playoffs - Hugh Green, 60 yards, TB, 1/9/83

-- SPECIAL TEAMS --

PUNT RETURNED FOR A TOUCHDOWN

By Cowboys - Ryan Switzer, 83 yards, vs. Was, 11/30/17 Playoffs - Golden Richards, 63 yards, vs. Min, 12/30/73 By Opponents - Damaris Johnson, 98 yards, vs. Phi, 12/2/12 Playoffs - Has never happened

KICKOFF RETURNED FOR A TOUCHDOWN

By Cowboys - Felix Jones, 98 yards, vs. Phi, 9/15/08 Playoffs - Miles Austin, 93 yards, at Sea, 1/6/07 By Opponents - Dwayne Harris, 100 yards, at NYG, 10/25/15 Playoffs - Vic Was, 97 yards, at SF, 12/23/72

PUNT BLOCKED

By Cowboys - Danny McCray, at Phi, 9/20/15 Playoffs - Darrick Brownlow, at Chi, 12/29/91 By Opponents - Steven Means, at Phi, 1/1/17 Playoffs - Bernardo Harris, vs. GB, 1/14/96

PUNT BLOCKED FOR A TOUCHDOWN

By Cowboys - Danny McCray, at Phi, (Kyle Wilber 26 yards), 9/20/15 Playoffs - Has never happened

By Opponents - Doug Baldwin, at Sea, (Mike Morgan, 25 yards), 10/12/14 Playoffs - Has never happened

PUNT BLOCKED FOR A SAFETY

By Cowboys - Carlos Polk punt blocked out of the end zone, vs. SF, 11/23/08 Playoffs - Has never happened By Opponents - Ron McGovern, at KC, 10/22/89 Playoffs - Reggie Harrison, vs. Pit, 1/18/76, SB X

FIELD GOAL BLOCKED

By Cowboys - Tyrone Crawford, at Was, 10/30/17 Playoffs - Aaron Mitchell, at Phi, 1/11/81 By Opponents - Chris Clemons, at Jax, 11/9/14 Playoffs - Datone Jones, at GB, 1/11/15

BLOCKED FIELD GOAL RETURNED FOR A TOUCHDOWN

By Cowboys - Patrick Watkins, vs. Min, 68 yards, (Chris Canty blk), 10/21/07 Playoffs - Has never happened By Opponents - William White, at Det, 55 yards, (Marc Spindler blk), 10/27/91 Playoffs - Has never happened

PAT KICK MISSED

By Cowboys - Dan Bailey, at NYG, 12/10/17
Playoffs - Lin Elliott, at SF, 1/17/93
By Opponents - Nick Novak, Drew Kaser (two) vs. LAC, 11/23/17
Playoffs - Jan Stenerud, vs. GB, 1/16/83

PAT KICK BLOCKED

By Cowboys - Barry Church, at Chi, 12/4/14 Playoffs - Rod Hill, vs. GB, 1/16/83 By Opponents - Barry Cofield, at NYG, 11/14/10 Playoffs - Carl Eller, vs. Min, 1/1/78

ONSIDE KICK ATTEMPTED

By Cowboys - at Was, 9/18/16 By Opponents - at Min, 12/1/16

ONSIDE KICK SUCCESSFUL

By Cowboys - at Was, 12/28/14, Barry Church recovered By Opponents - at Chi, 12/4/14, Dante Rosario recovered

-- SCORING --

SAFETY SCORED

By Cowboys - Alfred Morris tackled in end zone, vs. Wash, 1/3/16 Playoffs - Snap over Rohn Stark's head out of end zone, at Car, 1/5/97 By Opponents - Wilber holding in end zone (punt), at Jac, 11/9/14 Playoffs - Reggie Harrison punt blocked out of end zone, vs. Pit 1/18/76, SB X

TWO POINT ATTEMPT MADE

By Cowboys - Darren McFadden pass from Matt Cassel, vs. Car, 11/26/15 Playoffs - Dak Prescott rush, vs. GB 1/15/17 By Opponents - T. Burton pass from Carson Wentz, vs. Phi, 11/19/17

Playoffs - Cris Carter pass from Brad Johnson, vs. Min, 12/28/96

TWO POINT ATTEMPT FAILED

By Cowboys - Dak Prescott pass incomplete, vs. LAC, 11/23/17 Playoffs - Troy Aikman pass incomplete, at Car, 1/5/97 By Opponents - Carson Wentz pass incomplete, vs. Phi, 11/19/17 Playoffs - Aaron Rodgers pass incomplete, at GB, 1/11/15

50 POINTS SCORED

By Cowboys - Dal 51, vs. Sea, 7, 11/27/80 Playoffs - Dal 52, Buf 17, 1/30/92, SB XXVII By Opponents - Den 51, vs. Dal, 48, 10/6/13 Playoffs - Has never happened

40 POINTS SCORED

By Cowboys - Dal 40, SF 10, 10/22/17 Playoffs - Dal 40, vs. Min 15, 12/28/96 By Opponents - at Den 42, Dal, 17, 9/17/17 Playoffs - Has never happened

WON BY 20-OR-MORE POINTS

By Cowboys - Dal 30, NYG 10, 12/10/17 Playoffs - at Dal 34, Phi 14, 1/9/10 By Opponents - Dal 6, LAC 28, 11/23/17 Playoffs - Dal 3, at Min 34, 1/17/10

SCORED 20-OR-MORE POINTS IN A QUARTER

By Cowboys - 20 points, 4th quarter, at NYG, 12/10/17 Playoffs - 27 points, 2nd quarter, vs. Phi, 1/9/10 By Opponents - 20 points, 4th quarter, vs. GB, 10/8/17 Playoffs - 21 points, 1st quarter, at SF, 1/15/95

SCORED 20-OR-MORE POINTS IN A HALF

By Cowboys - 20 points, 2nd half, at NYG 12/10/17 Playoffs - 27 points, 1st half, vs. Phi, 1/9/10 By Opponents - 25 points, 2nd half, vs. LAC 11/23/17 Playoffs - 21 points, 1st half, vs. GB 1/15/17

TOUCHDOWN DRIVE OF 10-OR-MORE PLAYS

By Cowboys - 11 plays (two times),10 plays, vs. Was, 11/30/17 Playoffs - 11 plays, vs. GB 1/15/17 By Opponents - 10 plays, vs. LAC, 11/23/17 Playoffs - 13 plays, vs. GB 1/15/17

TOUCHDOWN DRIVE OF 80-OR-MORE YARDS

By Cowboys - 82 yards, 88 yards, at NYG, 12/10/17 Playoffs - 80 yards, vs. GB 1/15/17 By Opponents - 87 yards, vs. Was, 11/30/17 Playoffs - 90 yards, vs. GB 1/15/17

TOUCHDOWN DRIVE OF FIVE-OR-MORE MINUTES

By Cowboys - 6:09, 5:28, 6:33 vs. Was 11/30/17 Playoffs - 5:06, vs. GB 1/15/17 By Opponents - 6:01, vs. LAC 11/23/17 Playoffs - 5:24, vs. GB 1/15/17

TOUCHDOWNS SCORED BY OFFENSE AND DEFENSE

By Cowboys - 2 offense, 1 defense at Was, 10/30/17 Playoffs - 3 offense, 1 defense, at Min, 12/28/96 By Opponents - 3 offense, 1 defense, vs. LAC, 11/23/17 Playoffs - 4 offense, 1 defense, at SF, 1/15/95

TOUCHDOWNS SCORED BY OFFENSE, DEFENSE AND SPECIAL TEAMS

By Cowboys - 2 offense, 1 defense, 1 special teams, at Phi, 11/11/12 Playoffs - Has never happened

By Opponents - 1 offense, 1 defense, 1 special teams, at NYG, 10/25/15 Playoffs - Has never happened

HELD OPPONENT WITHOUT A TOUCHDOWN

By Cowboys - Dal 19, vs. NYG 3, 9/10/17 Playoffs - Dal 38, vs. TB 0, 1/2/82 By Opponents - Dal 9, vs. Phi 37, 11/19/17 Playoffs - Dal 3, at Min 34, 1/17/10

SHUTOUT AN OPPONENT

By Cowboys - Dal 24, vs. Phi 0, 1/3/10 Playoffs - Dal 38, vs. TB 0, 1/2/82 By Opponents - Dal 0, at NE 12, 11/16/03 Playoffs - at LARams 20, Dal 0, 1/4/86

WON IN OVERTIME

By Cowboys - at Dal 29, Phi 23, 10/30/16 Playoffs - Has never happened By Opponents - Dal 27, Phi 33 OT, 11/8/15 Playoffs - Has never happened

SCORED A TOUCHDOWN ON FIRST DRIVE OF THE FIRST HALF

By Cowboys - at Dal 31, GB 35, 10/8/17 Playoffs - at Dal 40, Min 15, 12/28/96 By Opponents - Dal 9, vs. Phi 37, 11/19/17 Playoffs - at Dal 31, GB 34, 1/15/17

SCORED A TOUCHDOWN ON FIRST DRIVE OF THE SECOND HALF

By Cowboys - at Dal 28, KC 17, 11/5/17 Playoffs - Dal 28, at SF 38, 1/15/95 By Opponents - Dal 6, LAC 28, 11/23/17 Playoffs - at Dal 31, GB 34, 1/15/17

SCORED A TOUCHDOWN ON FIRST DRIVE OF BOTH HALVES

By Cowboys - at Dal 42, Det 21, 12/26/16 Playoffs - Dal 34, vs. Phil 10, 1/10/93 By Opponents - Dal 9, vs. Phi 37, 11/19/17 Playoffs - at Dal 31, GB 34, 1/15/17

SCORED A TD AND/OR FG ON FIRST DRIVE OF EITHER HALF

By Cowboys - Dal 30, at GB, 16, 10/16/16 - Td 1st, FG 2nd Playoffs - Dal 30, Buf 13, 1/30/94 - FG 1st, TD 2nd (SB XXVIII) By Opponents - Dal 9, Phi 37, 11/19/17 - TD 1st, TD 2nd Playoffs - Dal 20, at Sea 21, 1/6/07 - FG 1st, TD 2nd

13 GAME STATISTICAL COMPARISON 2017/2016

bold indicates Cowboys improvement

COWBOYS OFFENSE	2017	2016	Difference
Wins	7	11	-4
Losses	6	2	4
Points Scored	316	340	-24
Touchdowns	39	40	-1
Field Goals Made	16	21	-5
Field Goals Attempted	20	24	-4
Field Goal Percentage	80.0%	87.5%	-7.5%
Third Down Efficiency	44.8%	42.3%	2.5%
Net Yards per Game	338.3	385.2	-46.9
NFL Rank Net Yds. per Game	15	5	10
Average Plays per Game	62.6	64.2	-1.5
Average Yards per Play	5.4	6.0	-0.6
Rushing Yards per Game	137.5	152.2	-14.7
NFL Rank Rush Yds. per Game	3	2	1
Average Yards per Rush	4.6	4.8	-0.1
Rushing Attempts per Game	30.9	30.5	0.4
Rushing Touchdowns	16	20	-4
Net Passing Yards per Game	200.8	233.1	-32.2
NFL Rank Net Pass Yds. per Game	25	20	5
Yards per Pass Attempt	6.85	7.93	-1.08
Passing Attempts	402	397	5
Passing Completions	253	261	-8
Completion Percentage	62.9%	65.7%	-2.8%
Passing Touchdowns	21	20	1
Interceptions Thrown	9	4	5
Sacks Allowed	25	21	4
Fumbles	9	19	-10
Fumbles Lost	7	8	-1
Penalties	76	84	-8
Penalty Yards	700	706	-6
Gross Punting Average	43.8	45.7	-1.9
Net Punting Average	41.7	40.5	1.2
Punt Return Average	9.4	7.7	1.7
Kickoff Return Average	25.7	20.1	5.6

COWBOYS DEFENSE/OPPONENT	2017	2016	Difference
Points Allowed	294	238	56
Total Touchdowns Allowed	35	26	9
Field Goals Made	18	21	-3
Field Goals Attempted	23	26	-3
Field Goal Percentage	78.3%	80.8%	-2.5%
Third Down Efficiency	43.9%	39.0%	4.9%
Net Yards per Game	341.6	350.9	-9.3
NFL Rank Net Yds. per Game	17	16	1
Average Plays per Game	63.8	61.9	1.9
Average Yards per Play	5.4	5.7	-0.3
Rushing Yards per Game	107.4	83.1	24.3
NFL Rank Rush Yds. per Game	11	2	9
Average Yards per Rush	4.2	4.0	0.2
Rushing Attempts per Game	25.5	20.8	4.8
Rushing Touchdowns Allowed	7	5	2
Net Passing Yards per Game	234.2	267.8	-33.6
NFL Rank Net Pass Yds. per Game	23	28	-5
Yards per Pass Attempt	7.10	7.12	-0.02
Passing Attempts	466	509	-43
Passing Completions	313	355	-42
Completion Percentage	67.2%	69.7%	-2.6%
Passing Touchdowns Allowed	24	21	3
Interceptions	9	5	4
Sacks	32	26	6
Fumbles Caused	18	24	-6
Fumbles Recovered	9	9	0
Penalties	75	78	-3
Penalty Yards	584	626	-42
Gross Punting Average	45.1	42.8	2.3
Net Punting Average	39.0	38.1	0.9
Punt Return Average	3.9	8.0	-4.1
Kickoff Return Average	21.3	22.7	-1.4

2017 Top Game Performances

LONGEST DRIVE

Most Plays (Dallas): Most Plays (Opponent):	17 vs. Green Bay Packers (10/8) 17 at N. Y. Giants (12/10)	79 yards, 8:43 62 yards, 9:24
Most Yards (Dallas):	88 at N. Y. Giants (12/10)	3 plays, 0:25
Most Yards (Opponents):	92 vs. L.A. Chargers (11/23)	8 plays, 3:59

Most Time (Dallas): 8:43 vs. Green Bay Packers (10/8)	17 plays, 79 yards
Most Time (Opponent): 9:44 vs. N.Y. Giants (9/10)	16 plays, 68 yards

LONGEST TOUCHDOWN DRIVE

LONGEST FIELD GOAL DRIVE

Most Plays (Dallas): 16 at N. Y. Giants (12/10) Most Plays (Opponent): 17 at N. Y. Giants (12/10)	73 yards, 7:46 62 yards, 9:24
Most Yards (Dallas): 73 at N. Y. Giants (12/10) Most Yards (Opponents): 78 vs. L.A. Rams (10/1)	16 plays, 7:46 11 plays, 4:26
Most Time (Dallas):	16 plays, 73 yards 16 plays, 68 yards

SHORTEST TOUCHDOWN DRIVE

Fewest Plays (Dallas):Fewest Plays (Opponent):	1 at San Francisco (10/22) 2 at Denver Broncos (9/17) 2 vs. Kansas City (11/5)	72 yards, 0:14 23 yards, 0:14 63 yards, 0:13
Fewest Yards (Dallas):Fewest Yards (Opponents):	2 at Washington (10/29) 23 at Denver Broncos (9/17)	2 plays, 0:39 2 plays, 0:14
Fewest Time (Dallas): Fewest Time (Opponent):	0:14 at San Francisco (10/22) 0:13 vs. Kansas City	1 play, 72 yards 2 plays, 63 yards

SHORTEST FIELD GOAL DRIVE

Fewest Plays (Dallas): 4 vs. Philadelphia (11/19) Fewest Plays (Opponent): 4 vs. L.A. Rams (10/1) 4 at Washington (10/29)	7 yards, 1:38 4 yards, 1:19 9 yards, 1:39
Fewest Yards (Dallas):7 vs. Philadelphia (11/19) Fewest Yards (Opponents):4 vs. L.A. Rams (10/1)	4 plays, 1:38 4 plays, 1:19
Fewest Time (Dallas): 1:14 vs. N.Y. Giants (9/10) Fewest Time (Opponent): 1:19 vs. L.A. Rams (10/1)	7 plays, 51 yards 4 plays, 4 yards

LONGEST PLAYS FROM SCRIMMAGE

Rushing (Dallas):

70.....A. Morris vs. L.A. Rams (10/1) 45.....R. Smith at San Francisco (10/22)

30 E. Elliott at Arizona (9/25)

25 E. Elliott vs. Green Bay (10/8)

25 E. Elliott at San Francisco (10/22)

Rushing (Opponent): 71 J. Ajayi vs. Philadelphia (11/19) 30....L. Blount vs. Philadelphia (11/19) 28....C. Anderson at Denver (9/17)

23..... C. Anderson at Denver (9/17)

22 A. Jones vs. Green Bay (10/8)

Pass Plays (Dallas):
81 D. Prescott-to-R. Smith at N.Y. Giants (12/10)
72 D. Prescott-to-E. Elliott at San Francisco (10/22)
56 D. Prescott-to-T. Williams vs. Kansas City (11/5)
54 D. Prescott-to-C. Beasley at N.Y. Giants (12/10)
53 D. Prescott-to-B. Butler at Arizona (9/25)

Pass Plays (Opponent):
56 A. Smith-to-T. Hill vs. Kansas City (11/5)
53 J. Goff-to-T. Gurley vs. L.A. Rams (10/1)
48 C. Beathard-to-M. Goodwin at San Francisco (10/22)

46.....P. Rivers-to-T. Benjamin vs. L.A. Chargers (11/23) 42.....P. Rivers-to-K. Allen vs. L.A. Chargers (11/23)

RUSHING

Yards (Dallas): 150 E. Elliott at Washington (10/29) 147 E. Elliott at San Francisco (10/22) 127 A. Morris vs. Washington (11/30)

Yards (Opponent):

125 T. Gurley vs. L.A. Rams (10/1) 121 T. Gurley vs. L.A. Rams (10/1) 118 C. Anderson at Denver (9/17)

Carries (Dallas):

33 E. Elliott at Washington (10/29)
29 E. Elliott vs. Green Bay (10/8)
27 Twice, last A. Morris vs. Washington (11/30)

Carries (Opponent):
25 C. Anderson at Denver (9/17)
23 T. Gurley vs. L.A. Rams (10/1)
21 M. Gordon vs. L.A. Chargers (11/23)

Average - min. 10 attempts (Dallas):
5.7 E. Elliott at San Francisco (10/22)
5.4 A. Morris vs. Philadelphia (11/19)
4.8 A. Morris at Atlanta (11/12)

Average - min. 10 attempts (Opponent): 6.6.....A. Jones vs. Green Bay (10/8) 5.3.....T. Gurley vs. L.A. Rams (10/1)

4.9 Twice, last W. Gallman at N.Y. Giants (12/10)

RECEIVING

Yards (Dallas):
141 T. Williams vs. Kansas City (11/5)
113 R. Smith at N.Y. Giants (12/10)
98 D. Bryant vs. L.A. Rams (10/1)

Yards (Opponent): 172 K. Allen vs. L.A. Chargers (11/23) 149 L. Fitzgerald at Arizona (9/25)

123 J. Crowder at Washington (10/29)

Receptions (Dallas):
10.....J. Witten at Denver (9/17)
9.....T. Williams vs. Kansas City (11/5)
8.....Twice, last D. Bryant vs. Philadelphia (11/19)

Receptions (Opponent):

13 L. Fitzgerald at Arizona (9/25) 11 K. Allen vs. L.A. Chargers (11/23) 9 Twice, last J. Crowder at Washington (10/29)

PASSING

Yards (Dallas):

332 D. Prescott at N.Y. Giants (12/10), 20-of-30, 3 TD,0 INT 268 D. Prescott vs. N.Y. Giants (9/10), 24-of-39, 1 TD, 0 INT 252 D. Prescott vs. L.A. Rams (10/1), 20-of-36, 3 TD, 1 INT

Yards (Opponent):

434 P. Rivers vs. L.A. Chargers (11/23), 27-of-33, 3 TD, 0 INT 325 C. Palmer at Arizona (9/25), 29-of-48, 2 TD, 0 INT 263 K. Cousins at Washington (10/29), 26-of-39, 1 TD, 1 INT

Attempts (Dallas):
50.....D. Prescott at Denver (9/17), 30 com, 238 yds, 2 TD, 2 INT 39....D. Prescott vs. N.Y. Giants (9/10), 24 com, 268 yds, 1 TD, 0 INT 36....D. Prescott vs. L.A. Rams (10/1), 20 com, 252 yds, 3 TD, 1 INT

36 D. Prescott vs. Green Bay (10/8), 25 com, 251 yds, 3 TD, 1 INT

Attempts (Opponent):

48 C. Palmer at Arizona (9/25), 29 com, 325 yds, 2 TD, 0 INT 46 E. Manning at N.Y. Giants (12/10), 31 com, 228 yds, 1 TD, 2 INT 39 K. Cousins at Washington (10/29), 26 com, 263 yds, 1 TD, 1 INT

Completions (Dallas):

30.... D. Prescott at Denver (9/17), 50 att, 238 yds, 2 TD, 2 INT 25..... D. Prescott vs. Green Bay (10/8), 36 att, 251 yds, 3 TD, 1 INT 24..... D. Prescott vs. N.Y. Giants (9/10), 39 att, 268 yds, 1 TD, 0 INT

Completions (Opponent):
31E. Manning at N.Y. Giants (12/10), 46 att, 228 yds, 1 TD, 2 INT 29C. Palmer at Arizona (9/25), 48 att, 325 yds, 2 TD, 0 INT 29E. Manning vs. N.Y. Giants (9/10), 38 att, 220 yds, 0 TD, 1 INT

RETURNS

Long Kickoff Returns (Dallas):
61 R. Switzer vs. Philadelphia (11/19)
33 R. Switzer vs. L.A. Chargers (11/23)
32 R. Switzer vs. Philadelphia (11/19)

Long Kickoff Returns (Opponents): 66.....P. Cooper vs. L.A. Rams (10/1) 30.....D. Thomas vs. Kansas City (11/5)

29B. Marshall vs. Washington (11/30)

Long Punt Returns (Dallas):
83 R. Switzer vs. Washington (11/30)
21 R. Switzer at Arizona (9/25)

Long Punt Returns (Opponents): 20.....1. McKenzie at Denver (9/17) 10.....T. Taylor at San Francisco (10/22)

SPECIAL TEAMS TACKLES

3....B. Jones vs. L.A. Rams (10/1)
3....K. Wilber vs. Washington (11/30)
3....B. Jones at N.Y. Giants (12/10)
2....13 times, last J. March-Lillard & K. Smith at N.Y. Giants (12/10)

TACKLES

20 S. Lee at N.Y. Giants (12/10)

11 S. Lee at Denver (9/17)

11 S. Lee at Arizona (9/25)

SACKS

3.0 D. Lawrence at Arizona (9/25)

2.0 D. Lawrence vs. N.Y. Giants (9/20) 2.0 M. Collins at Arizona (9/25) 2.0 D. Irving vs. Green Bay (10/8) 2.0 D. Irving at Washington (10/29) 2.0 D. Lawrence vs. Washington (11/30)

GAME-BY-GAME TACKLE LEADERS

(based on coaches film)

9 - J. Smith	6 - N. Carroll	5 - J. Heath	4 - C. Awuzie; D. Wilson
11 - S. Lee	7 - A. Brown	5 - J. Heath	5 - D. Lawrence
9 - J. Smith	6 - J. Lewis	5 - J. Heath	4 - B. Price; O. Scandrick
8 - J. Heath	6 - B. Jones	5 - A. Brown, D. M	oore, D. Wilson
8 - A. Hitchens	8 - J. Lewis	6 - B. Jones	5 - J. Heath
8 - S. Lee	7 - J. Smith	6 - A. Brown	6 - B. Jones
7 - O. Scandrick	4 - A. Brown	4 - A. Hitchens	4 - X. Woods
7 - A. Hitchens	6 - B. Jones	6 - O. Scandrick	5 - D. Wilson
8 - B. Jones	6 - J. Heath	5 - O. Scandrick	5 - D. Lawrence
5 - D. Lawrence	5 - X. Woods	5 - B. Jones	4 - J. Smith;T. Charlton
7 - J. Heath	6 - J. Durant	6 - B. Jones	6 - J. Smith
9 - J. Smith	7 - K. Frazier	5 - J. Heath	4 - T. Crawford, B. Jones, X Woods
14 - A. Hitchens	9 - J. Heath	7 - B. Jones	6 - J. Smith
	11 - S. Lee 9 - J. Smith 8 - J. Heath 8 - A. Hitchens 8 - S. Lee 7 - O. Scandrick 7 - A. Hitchens 8 - B. Jones 5 - D. Lawrence 7 - J. Heath 9 - J. Smith	11 - S. Lee 7 - A. Brown 9 - J. Smith 6 - J. Lewis 8 - J. Heath 6 - B. Jones 8 - A. Hitchens 8 - J. Lewis 7 - O. Scandrick 4 - A. Brown 7 - A. Hitchens 6 - B. Jones 8 - B. Jones 6 - J. Heath 5 - D. Lawrence 5 - X. Woods 7 - J. Heath 6 - J. Durant 9 - J. Smith 7 - K. Frazier	11 - S. Lee 7 - A. Brown 5 - J. Heath 9 - J. Smith 6 - J. Lewis 5 - J. Heath 8 - J. Heath 6 - B. Jones 5 - A. Brown, D. M 8 - A. Hitchens 8 - J. Lewis 6 - B. Jones 8 - S. Lee 7 - J. Smith 6 - A. Brown 7 - O. Scandrick 4 - A. Brown 4 - A. Hitchens 7 - A. Hitchens 6 - B. Jones 6 - O. Scandrick 8 - B. Jones 6 - J. Heath 5 - O. Scandrick 5 - D. Lawrence 5 - X. Woods 5 - B. Jones 7 - J. Heath 6 - J. Durant 6 - B. Jones 9 - J. Smith 7 - K. Frazier 5 - J. Heath

GAME-BY-GAME SPECIAL TEAMS TACKLE LEADERS

(based on coaches film)

			•		
vs. N.Y. Giants (9/10)2 - K. Frazier	2- B. Jones	1 - J. Heath	1 - K. Smith		
at Denver (9/17)2 - K. Frazier	2 - K. Wilber	1 - J. Heath	1 - R. Smith		
at Arizona (9/25) 1 - K. Frazier	1 - J. Heath	1 - K. Smith	1 - R. Smith		
vs. LA Rams (10/1)3 - B. Jones	2 - D. Wilson	1 - K. Frazier, J. Ha	nna, L.P. Ladouceur,	K Smith, R. Smith, I	K. Wilber
vs. Green Bay (10/8) 1 - K. Smith		•	,	,	
at San Francisco (10/22) 2 - J. March-Lillard	2K. Wilber	2 - D. Wilson	1 - K. Frazier	1 - X. Woods	
at Washington (10/29) 2 - K. Frazier	1 - A. Brown	1 - B. Jones	1 - J. Lewis	1 - K. Smith	1 - X. Woods
vs. Kansas City (11/5)2 - R. Smith	1 - K. Frazier	1 - J. Hanna	1 - B. Jones		
at Atlanta (11/12) 1 - J. Heath					
vs. Philadelphia (11/19) 1 - K. Smith					
vs. LA Chargers (11/23) 1 - K. Wilber					
vs. Washington (11/30) 3 - K. Wilber	2 - J. Heath	1 - J. March-Lillard			
at N.Y. Giants (12/10) 3 - B. Jones	2 - J. March-Lillard	2 - K. Smith	1 - J. Heath		
at Oakland (10/17)					
vs. Seattle (12/24)					
at Philadelphia (12/31)					
at i illiadolphia (12/01)					

TOP TEAM PERFORMANCES

Offensive Yards Gained: 501 ... at San Francisco (10/22) 454 ... at N.Y. Giants (12/10) 440 ... vs. L.A. Rams (10/1)

Points Scored:

40...at San Francisco (10/22) 38...vs. Washington (11/30) 33...at Washington (10/29)

Net Rush Yards Gained:

265 ... at San Francisco (10/22) 189...vs. L.A. Rams (10/1) 182...vs. Washington (11/30)

Net Pass Yards Gained:

332...at N.Y. Giants (12/10) 263...vs. N.Y. Giants (9/10) 251 ... vs. L.A. Rams (10/1)

Yards-Per-Play: 7.4...at N.Y. Giants (12/10) 7.2... at San Francisco (10/22) 6.8...vs. L.A. Rams (10/1)

<u>Time of Possession:</u> 35:06...vs. Green By (10/8) 34:14...vs. N.Y. Giants (9/10) 33:19...at Washington (10/29)

<u>Turnovers</u>

0...Six times, last at N.Y. Giants (12/10) 1....at Washington (10/29)

2....Three times, last at Atlanta (11/12)

Defensive Yards Allowed: 233...vs. N.Y. Giants (9/10) 280...vs. Washington (11/30) 285...at Washington (10/29)

Points Allowed: 3...vs. N.Y. Giants (9/10) 10...at San Francisco (10/22) 10...at N.Y. Giants (12/10)

Net Rush Yards Allowed: 35...vs. N.Y. Giants (9/10) 49...at Arizona (9/25) 56...vs. Washington (11/30)

Net Pass Yards Allowed:

168...vs. Philadelphia (11/19) 182...vs. Green By (10/8) 187...at San Francisco (10/22)

Yards-Per-Play Allowed:

4.4...at Arizona (9/25) 4.4...vs. N.Y. Giants (9/10) 4.4... at N.Y. Giants (12/10)

<u>Time of Possession:</u> 24:54...vs. Green By (10/8) 25:46...vs. N.Y. Giants (9/10) 26:41 ... at Washington (10/29)

Takeaways:

4...vs. Washington (11/30) 3...at San Francisco (10/22) 3...at Washington (10/29)

DALLAS COWBOYS 2017 100-YARD RUSHING/RECEIVING AND 300-YARD PASSING GAMES

100-YARD RUSHING GAMES												
CO	WBOYS					OPPONENTS						
Game Playe	er Att.	Yds.	Avg.	Lg	TD	Game Player	Att.	Yds.	Avg.	Lg	TD	
vs. N.Y. Giants (9/10) E. Ell	iott 24	104	4.3	10	0	vs. N.Y. Giants (9/10) None						
at Denver (9/17)None						at Denver (9/17)	25	118	4.7	28	1	
at Arizona (9/25) None						at Arizona (9/25)None						
vs. LA Rams (10/1)None						vs. LA Rams (10/1)T. Gurley	23	121	5.3	17	0	
vs. Green Bay (10/8) E. Ell	iott 29	116	4.0	26	0	vs. Green Bay (10/8) A. Jones	19	125	6.6	22	1	
at San Francisco (10/22) E. Ell	iott 26	147	5.7	25t	2	at San Francisco (10/22) None						
at Washington (10/29) E. Ell	iott 33	150	4.5	14	2	at Washington (10/29) None						
vs. Kansas City (11/5) None						vs. Kansas City (11/5) None						
at Atlanta (11/12) None						at Atlanta (11/12) None						
vs. Philadelphia (11/19) None						vs. Philadelphia (11/19) None						
vs. LA Chargers (11/23) None						vs. LA Chargers (11/23) None						
vs. Washington (11/30) A. Mo	orris 27	127	4.7	15	1	vs. Washington (11/30) None						
at N.Y. Giants (12/10) None						at N.Y. Giants (12/10) None						
at Oakland (10/17)						at Oakland (10/17)						
vs. Seattle (12/24)						vs. Seattle (12/24)						

at Philadelphia (12/31).....

	Τ,	JU-		עע	N	Ľ	FIVING	UAMES					
	COMBO	/S					OPPONENTS						
Game	Player	Rec.	Yds.	Avg.	Lg	TD	Game	Player	Rec.	Yds.	Avg.	Lg	TD
vs. N.Y. Giants (9/1	10) None						vs. N.Y. Giants (9/	/10) None					
at Denver (9/17)	None						at Denver (9/17)	None					
at Arizona (9/25)	None						at Arizona (9/25).	L. Fitzgerald	13	149	11.5	37	1
vs. LA Rams (10/1)) None						vs. LA Rams (10/	1) None					
vs. Green Bay (10/	/8) None						vs. Green Bay (10	0/8) None					
at San Francisco (10/22) None						at San Francisco	(10/22) None					
at Washington (10/	/29) None						at Washington (10)/29)J. Crowder	9	123	13.7	41	0
vs. Kansas City (11	1/5) T. Williams	9	141	15.7	56	0	vs. Kansas City (1	11/5) None					
at Atlanta (11/12)	None						at Atlanta (11/12)	None					
vs. Philadelphia (1	1/19) None						vs. Philadelphia (1	11/19) None					
vs. LA Chargers (1	1/23) None						vs. LA Chargers (11/23) K. Allen	11	172	15.6	42t	1
vs. Washington (11	1/30) None						vs. Washington (1	1/30) None					
at N.Y. Giants (12/	10) R. Smith	5	113	22.6	81t	1	at N.Y. Giants (12	/10) None					
at Oakland (10/17))						at Oakland (10/17	')					
vs. Seattle (12/24)							vs. Seattle (12/24)					
at Philadelphia (12	2/31)						at Philadelphia (1)	2/31)					

	COMBO	YS				OPPONENTS						
Game	Player	Com-Att	Yds	TD	Int Rate	Game	Player	Com-Att	Yds	TD	Int	Rate
vs. N.Y. Giants (9/1						vs. N.Y. Giants (9/1	0) None					
at Denver (9/17)	None					at Denver (9/17)	None					
at Arizona (9/25)	None					at Arizona (9/25)	C. Palmer	29-48	325	2	0	94.5
vs. LA Rams (10/1)) None					vs. LA Rams (10/1)) None					
vs. Green Bay (10/	/8) None					vs. Green Bay (10/	8) None					
at San Francisco (10/22) None					at San Francisco (10/22) None					
at Washington (10/	/29) None					at Washington (10/	29) None					
vs. Kansas City (11	1/5) None					vs. Kansas City (11	/5) None					
at Atlanta (11/12)	None					at Atlanta (11/12)	None					
vs. Philadelphia (1	1/19) None					vs. Philadelphia (1	1/19) None					
vs. LA Chargers (1	1/23) None					vs. LA Chargers (1	1/23) P. Rivers	27-33	434	3	0	149.
vs. Washington (11	/30) None					vs. Washington (11	/30) None					
at N.Y. Giants (12/	10) D.Prescott	20-30	332	3	0 137.1	at N.Y. Giants (12/	10) None					
at Oakland (10/17)						at Oakland (10/17)						
vs. Seattle (12/24)						vs. Seattle (12/24)						
at Philadelphia (12	/31)					at Philadelphia (12	/31)					

TOP-THREE RECEVING

	Receptio	ns			Yards								
Game	Player .		Yds.	Avg.	Lg	TD	Game	Player	Rec.	Yds.	Avg.	Lg	TD
vs. N.Y. Giants (9/10)			59	8.4	12t	1	vs. N.Y. Giants (9/10)	T. William	s6	68	11.3	23t	0
	T. Williams	6	68	11.3	23	0		J. Witten.	7	59	8.4	12t	1
	E. Elliott	5	36	7.2	30	0			2	43	21.5	35	0
at Denver (9/17)	. J. Witten	10	97	9.7	28t	1	at Denver (9/17)			97	9.7		1
	D. Bryant		59	8.4	15	1			7	59	8.4		1
	Beasley/Elliott/Willia								4	33	8.3	10	0
at Arizona (9/25)			47	15.7	22	0	at Arizona (9/25)			90	45.0	53	1
	E. Elliott		14	4.7	10	0			s3	47	15.7	22	0
	Butler/Bryant		-	-	-	-			3	14	4.7	10	0
vs. LA Rams (10/1)	•		98	19.6	36	0	vs. LA Rams (10/1)			98	19.6	36	0
	E. Elliott		54	13.5	31	1			4	54	13.5	31	1
	T. Williams		34	8.5	13	0			s4	34	8.5	13	0
vs. Green Bay (10/8)			61	7.6	14	0	vs. Green Bay (10/8)			61	7.6	14	0
	D. Bryant		52	10.4	15	1			2	57	28.5	49	0
	C. Beasley		23	5.8	12	2			5	52	10.4	15	1
at San Francisco (10/22)			63	9.0	27	1	at San Francisco (10/22)			72	72.0	72t	1
	J. Witten		54	13.5	18t	1		•	7	63	9.0	27	1
	Six tied		-	-	-	-			4	54	13.5	18t	1
at Washington (10/29)	•		39	9.8	18	0	at Washington (10/29)			39	9.8	18	0
	J. Witten		31	10.3	16	0			s2	36	18.0	25	0
	Williams/Beasley		-	-	-	-			3	31	10.3	16	0
vs. Kansas City (11/5)			141	15.7	56	0	vs. Kansas City (11/5)			141	15.7	56	0
	D. Bryant		73	12.2	21	0			6	73	12.2	21	0
	C. Beasley		24	6.0	7t	2			y4	24	6.0	7t	2
at Atlanta (11/12)			59	8.4	21	0	at Atlanta (11/12)			59	8.4	21	0
	D. Bryant		39	9.8	15	0		•	4	39	9.8	15	0
	R. Smith		15	3.8	8	0			1	30	30.0	30	0
vs. Philadelphia (11/19)			63	7.9	17	0	vs. Philadelphia (11/19)			63	7.9	17	0
	T. Williams		35	8.8	19	0			s4	35	8.8	19	0
	Butler/Beasley.				-	-			2	19	9.5	12	0
vs. LA Chargers (11/23)			44	6.3	8	0	vs. LA Chargers (11/23)			54	13.5	38	0
	T. Williams		54	13.5	38	0			7	44	6.3	8	0
	D. Bryant		37	12.3	18	0			3	37	12.3		0
vs. Washington (11/30)			61	12.2	24	1	vs. Washington (11/30)	-		61	12.2		1
	T. Williams		21	10.5	11	0			s2	21	10.5		0
	C. Beasley		14	7.0	8	0			y2	14	7.0	8	0
at N.Y. Giants (12/10)			113		81t	1	at N.Y. Giants (12/10)			113	22.6		1
	Bryant/Beasley/Williams/N		-	-	-	-		-	3	73	24.3		1
	Witten/Hanna/K. Sm	ith 1	-	-	-	-			y3	59	19.7	54	0
at Oakland (12/17)							at Oakland (12/17)						
vs. Seattle (12/24)							vs. Seattle (12/24)						
at Philadelphia (12/31)							at Philadelphia (12/31)						

TOP-THREE RUSHING

	Rushes						Yards						
Game	Player		Yds.	Avg.	Lg	TD	Game	Player		Yds.	Avg.	Lg	TD
vs. N.Y. Giants (9/10)			104	4.3	10	0	vs. N.Y. Giants (9/10)			104	4.3	10	0
	A. Morris		1	0.3	4	0		D. Prescott.		24	8.0	17	0
	D. Prescott		24	8.0	17	0		A. Morris		1	0.3	4	0
at Denver (9/17)			8	0.9	8	0	at Denver (9/17)	D. Prescott.		24	8.0	11	0
	D. Prescott		24	8.0	11	0		E. Elliott		8	0.9	5	0
(0.05)	R. Smith		8	4.0	8	0		R. Smith		8	4.0	8	0
at Arizona (9/25)	. E. Elliott		80	3.6	30	1	at Arizona (9/25)	E. Elliott		80	3.6	30	1
	D. Prescott		16	5.3	10t	1		D. Prescott.		16	5.3	10t	1
La LA Dama (40/4)	R. Switzer		3	3.0	3	0	I A Dama (40/4)	R. Switzer		3	3.0	3	0
vs. LA Rams (10/1)			85	4.0	16	1	vs. LA Rams (10/1)			85	4.0	16	1
	D. Prescott		25	8.3	12	0		A. Morris		76	38.0	70	0
O (40/0)	A. Morris			38.0	70	0	Oraca Barr (10/0)	D. Prescott.		25	8.3	12	0
vs. Green Bay (10/8)			116	4.0	25	0	vs. Green Bay (10/8)			116	4.0	25	0
	D. Prescott		37	9.3	21	1		D. Prescott.		37	9.3	21	1
- + O Francis (40/00)	A. Morris		10	5.0	5	0	-+ 0 5 (40/00)	A. Morris		10	5.0	5	0
at San Francisco (10/22)			147	5.7	25t	2	at San Francisco (10/22)			147	5.7	25t	2
	R. Smith		61	7.6	45	0		R. Smith		61	7.6	45	0
(40/00)	D. Prescott		26	6.5	13	1		D. Prescott.		26	6.5	13	1
at Washington (10/29)			150	4.5	14	2	at Washington (10/29)			150	4.5	14	2
	D. Prescott		16	5.3	10	0		D. Prescott.		16	5.3	10	0
L(0) (44/5)	A. Morris		3	1.0	4	0	Kanaaa Oita (44 (5)	A. Morris		3	1.0	4	0
vs. Kansas City (11/5)			93	3.4	11	1	vs. Kansas City (11/5)			93	3.4	11	1
	D. Prescott		27	9.0	13	1		D. Prescott.		27	9.0	13	1
	A. Morris		11	11.0	11	0		A. Morris		11	11.0	11	0
at Atlanta (11/12)			53	4.8	20	0	at Atlanta (11/12)			53	4.8	20	0
	D. Prescott		42	7.0	12	1		D. Prescott.		42	7.0	12	1
DI 11 1 1 1 1 1 1 1 1 1 1 1 1 1 1 1 1 1	R. Smith		14	4.7	8	0	Dhila dalahia (44/40)	R. Smith		14	4.7	8	0
vs. Philadelphia (11/19)			91	5.4	22	0	vs. Philadelphia (11/19)			91	5.4	22	0
	R. Smith		11	1.4	5	0		R. Smith		11	1.4	5	0
(44/00)	D. Prescott		10	5.0	11	0		D. Prescott.		10	5.0	11	0
vs. LA Chargers (11/23)			41	4.6	9	1	vs. LA Chargers (11/23)			41	4.6	9	1
	A. Morris		36	4.0	6	0		A. Morris		36	4.0	6	0
	Williams/Switzer.		-	-	-	-		Williams		6	6.0	6	0
vs. Washington (11/30)			127	4.7		1	vs. Washington (11/30)			127	4.7		1
	R. Smith		27	2.7	10	1		D. Prescott.		28		13	0
	D. Prescott		28	5.6		0		R. Smith		27	2.7		1
at N.Y. Giants (12/10)			62	3.3	9	0	at N.Y. Giants (12/10)			62	3.3	9	0
	R. Smith		47	7.8		1		R. Smith		47		15t	1
	D. Prescott	6	13	2.2	8	0		D. Prescott.	6	13	2.2	8	0
at Oakland (12/17)							at Oakland (12/17)						
vs. Seattle (12/24)							vs. Seattle (12/24)						
at Philadelphia (12/31)							at Philadelphia (12/31)						

The 2017 Season at a Glance

Dallas 19, New York 3 AT&T Stadium, September 10, 2017 Attendance: 93.183

	1	2	3	4	Final
Giants	Ō	Ō	3	Ó	3
Cowboys	3	13	0	3	19

DAL -- FG Bailey 21
DAL -- FG Bailey 48
DAL -- Witten 12 pass from Prescott (Bailey kick)

DAL -- FG Bailey 42 NYG -- FG Rosas 25 DAL -- FG Bailey 36

First Downs		Cowboys
Total Net Yards		
Net Yards Rushing	35	129
Net Yards Passing	198	263
Atts-Comps		
Sacked/Yards	3-22	1-5
Had Intercepted	1	0
Punts-Average		
Fumbles-Lost		
Penalties-Yards		
Time of Possession	25:46	34:14

Rushing

Giants – Perkins, 7 for 16; Darkwa, 3 for 14; Shepard, 1 for 6; Manning, 1 for –1. **Cowboys** – Elliott, 24 for 104; Prescott, 3 for 24; Morris, 4 for 1.

Giants - Manning, 29-of-38, 220 yards, 0 TD 1 INT. **Cowboys** – Prescott, 24-of-39, 268 yards, 1 TD, 0 INT.

Receiving

Giants - Vereen, 9 for 51; Shepard, 7 for 44; Lewis, 4 for 54; Engraml, 4 for 44; Perkins. 2 for 9; Marshall, 1 for 10; Ellison, 1 for 9; Darkwa, 1 for -1. **Cowboys** — Witten, 7 for 59, 1 TD; Williams, 6 for 68; Elliot, 5 for 36; Beasley, 3 for 32; Bryant, 2 for 43; Butler, 1 for 30.

Dallas 17, Denver 42 Sports Authority Field at Mile High, September 17, 2017 Attendance: 76,919

	1	2	3	4	Final
Cowboys	0	10	0	7	17
Broncos	7	14	14	7	42

Sanders 10 pass from Siemian (McManus kick) Bryant 3 pass from Prescott (Bailey kick) Anderson 16 pass from Siemian (McManus kick) DFN DAI DEN Sanders 6 pass from Siemian (McManus kick) DEN DAL FG Bailey 56

DEN Green 2 pass from Siemian (McManus kick) DEN Anderson 23 run (McManus kick)

DAL Witten 28 pass from Prescott (McManus kick) Talib 103 interception return (McManus kick)

DEN IGNO TOO THE		
	Cowboys	Broncos
First Downs	16	26
Total Net Yards	268	380
Net Yards Rushing		
Net Yards Passing		
Atts-Comps		
Sacked/Yards	2-10	2-29
Had Intercepted	2	
Punts-Average	5-49.8	3-43.0
Fumbles-Lost		
Penalties-Yards	8-69	8-61
Time of Possession	26:10	33:50

Rushing

Cowboys – Prescott, 3 for 24; Elliott, 9 for 8; R. Smith, 2 for 8. Broncos – Anderson, 25 for 118, 1 TD; Charles, 9 for 46; Siemian, 5 for 14.

Passing
Cowboys - Prescott, 30-of-50, 238 yards, 2 TD, 2 INT.
Broncos - Siemian, 22-of-32, 231 yards, 4 TD, 1 INT.

Receiving Cowboys – Witten, 10 for 97, 1 TD; Bryant, 7 for 59, 1 TD; Beasley, 4 for 33; Williams, 4 for 17; Elliott, 4 for 14; Butler, 1 for 18. **Broncos** – Thomas, 6 for 71; Sanders, 6 for 62, 2 TD; Anderson, 3 for 36, 1 TD; Latimer, 2

for 22; Green, 2 for 11, 1 TD; Heuerman, 1 for 15; Fowler, 1 for 8; Charles, 1 for 6.

Dallas 28, Arizona 17 University of Phoenix Stadium, September 26, 2017 Attendance: 65,102

Cowboys	0	2	<u>3</u> 7	14 14	Final 28
Cardinals	7	0	7	3	17

ARZ -- Ja. Brown 25 pass from Palmer (Dawson kick)
DAL -- Prescott 10 run (Bailey kick)
DAL -- Bryant 15 pass from Prescott (Bailey kick)
ARZ -- Fitzgerald 15 pass from Palmer (Dawson kick)
DAL -- Butler 37 pass from Prescott (Bailey kick)
ARZ -- FG Dawson 37
DAL -- Elliott 8 run (Bailey kick)

First Downs	Cowboys	Cardinals
Total Net Yards	273	332
Net Yards Rushing	99	49
Net Yards Passing	174	283
Atts-Comps	18-13	48-29
Sacked/Yards		
Had Intercepted	0	0
Punts-Average	7-44.4	6-45.2
Fumbles-Lost		
Penalties-Yards	9-70 22:45	5-50 36:15

Rushing

Cowboys - Elliott, 22 for 80, 1 TD; Prescott, 3 for 16, 1 TD; Switzer, 1 for 3

Cardinals – Ellington, 5 for 22; Johnson, 12 for 17; Palmer, 3 for 7; Williams, 1 for 3.

Passing

Cowboys – Prescott, 13-of-18, 183 yards, 2 TD, 0 INT.

Cardinals – Palmer, 29-of-48, 325 yards, 2 TD, 0 INT.

Receiving

Cowboys – Williams, 3 for 47; Elliott, 3 for 14; Butler, 2 for 90, 1 TD; Bryant, 2 for 12, 1 TD; Brown, 1 for 13; Beasly, 1 for 4; Witten, 1 for 3. Cardinals – Fitzgerald, 13 for 149, 1 TD; Ellington, 5 for 59; Gresham, 5 for 47; Ja. Brown, 2 for 27, 1 TD; Golden, 1 for 21; Niklas, 1 for 10; Williams, 1 for 8; Johnson, 1 for 4.

Los Angeles 35, Dallas 30 AT&T Stadium, October 1, 2017 Attendance: 91,869

Final 1 3 3 10 Rams 21 6 Cowboys 0

FG Bailey 34
FG Zuerlein 49
Elliott 10 pass from Prescott (Bailey kick)
FG Zuerlein 44
Elliott 1 run (Bailey kick)
Kupp 7 pass from Goff (Zuerlein kick)
Butler 10 pass from Prescott (Bailey kick)
FG Zuerlein 44
FG Zuerlein 30
Gurley 53 pass from Goff (Zuerlein kick)
FG Zuerlein 28
FG Zuerlein 28
FG Zuerlein 43
Hanna 28 pass from Prescott (pass failed)
FG Zuerlein 33

Rams

LATT TO Zuchem 66	Rame	Cowhove
First Downs	24	22 22
Total Net Yards	412	440
Total Net Yards Net Yards Rushing	168	189
Net Yards Passing Atts-Comps	244	251
Atts-Comps	36-21	36-20
Sacked/Yards	1/11	2/1
Had Intercepted	0	1
Punts-Average Fumbles-Lost	2-54.Q	3-47.0
Fumbles-Lost	<u>.</u> 1 <u>-</u> 0	
Penalties-Yards Time of Possession	/-41	4-45
TITTLE OF POSSESSION	30.32	29:28

Rushing Rams — Gurley, 23 for 121; Austin, 6 for 48; Brown, 1 for 0; Goff, 1 for -1. **Cowboys** — Efliott, 21 for 85, 1 TD; Morris, 2 for 76; Prescott, 3 for 25; Switzer, 1 for 3.

Passing Rams — Goff, 21-of-36, 255 yards, 2 TD, 0 INT. **Cowboys** — Prescott, 20-of-36, 252 yards, 3 TD, 1 INT.

Rams — Gurley, 7 for 94, 1 TD; Kupp, 5 for 60, 1 TD; Higbee, 3 for 47; Woods, 2 for 17; Watkins, 1 for 17; Brown, 1 for 14; Everett, 1 for 8; Austin, 1 for -2.

Cowboys — Bryant, 5 for 98; Elliott, 4 for 54, 1 TD; Williams, 4 for 34; Beasley, 3 for 17; Butler, 2 for 12, 1 TD; Hanna, 1 for 28, 1 TD; Witten, 1 for 9.

Green Bay 35, Dallas 31 AT&T Stadium, October 8, 2017 Attendance: 93,329

Final 2 6 4 20 6 **Packers** Cowboys 7 14 n 10

Beasley 2 pass from Prescott (Bailey kick) Adams 10 pass from Rodgers (Crosby kick failed) Beasley 5 pass form Prescott (Bailey kick) Bryant 10 pass from Prescott (Bailey kick) Jones 7 run (Crosby kick failed)

DAL --GB --

ĞB FG Crosby 22

GB DAL --

GB

Nelson 10 pass from Rodgers (Crosby kick) FG Bailey 43 Randall 21 Int ret (Rodgers pass att. failed) Prescott 11 run (Bailey kick) Adams 12 pass from Rodgers (Crosby kick)

		Cowboys
First Downs	25	26
Total Net Yards		
Net Yards Rushing	160	163
Net Yards Passing		
Atts-Comps		
Sacked/Yards	4-39	1-6
Had Intercepted	0	1
Punts-Average	2-48.5	1-38.0
Fumbles-Lost	1-1	3-2
Penalties-Yards		
Time of Possession	24:54	35:06

RushingPackers – Jones, 19 for 125, 1 TD; Rodgers, 4 for 32; Ripkowski, 1 for 2; Williams, 1 for 1.
Cowboys – Elliott, 29 for 116; Prescott, 4 for 37, 1 TD; Morris, 2 for 10.

Passing Packers – Rodgers, 19-of-29, 221 yards, 3 TD, 0 INT. Cowboys – Prescott, 25-of-36, 251 yards, 3 TD, 1 INT.

Receiving Packers – Adams, 7 for 66, 2 TD; Cobb, 4 for 29; Bennett, 3 for 53; Nelson, 2 for 24; 1 TD; Kendricks, 1 for 24; R. Rodgers, 1 for 16; Jones, 1 for 9. **Cowboys** — Witten, 8 for 61; Bryant, 5 for 52, 1 TD; Beasley, 4 for 23, 2 TD; Butler, 2 for 57; Williams, 2 for 14; K. Smith, 2 for 10; R. Smith, 1 for 18; Elliott, 1 for 16.

Dallas 33, Redskins 19 FedEx Field, October 30, 2017 Attendance: 78,428

Final 2 7 4 10 Cowboys 33 Redskins 10 3 0 6 19

WAS -- FG Rose 38

DAL -- Elliott 13 run (Nugent kick) WAS -- Kelley 1 run (Rose kick)

WAS -- FG Rose 42

DAL -- Elliott 1 run (Nugent kick) DAL -- FG Nugent 36

DAL -- FG Nugent 48 DAL -- FG Nugent 27 DAL -- FG Nugent 37

WAS -- Doctson 1 pass from Cousins (kick failed)

DAL -- Jones 21 Int return (Nugent kick)

First Downs	Cowboys	Redskins
First Downs		16
Total Net Yards	307	285
Net Yards Rushing	169	49
Net Yards Passing		
Atts-Comps	22-14	39-26
Sacked/Yards	2-5	4-27
Had Intercepted	0	1
Punts-Average		
Fumbles-Lost		
Penalties-Yards	8-89	5-32
Time of Possession	33:19	26:41

Rushing

Cowboys – Elliott, 33 for 150, 2 TD; Prescott, 3 for 16; Morris, 3 for 3. Redskins – Kelley, 8 for 19, 1 TD; Thompson, 4 for 18; Crowder, 2 for 12. Passing

Cowboys - Prescott, 14-of-22, 143 yards, 0 TD, 0 INT. **Redskins** — Cousins, 26-of-39, 263 yards, 1 TD, 1 INT.

Receiving

Cowboys – Bryant, 4 for 39; Witten, 3 for 31; Williams, 2 for 36; Beasley, 2 for 8; Swaim, 1

for 18; Switzer, 1 for 7; Elliott, 1 for 4.

Redskins – Crowder, 9 for 123; Thompson, 8 for 76; Grant, 5 for 38; Davis, 2 for 20; Reed, 1 for 5; Doctson, 1 for 1, 1 TD.

Dallas 40, San Francisco 10 Levi's Stadium, October 22, 2017 Attendance: 70,133

Final 13 6 14 Cowboys 49ers

DAL --SF --

-- Elliott 1 run (Bailey kick)
-- Elliott 25 run (Bailey kick)
-- FG Gould 42
-- Witten 18 pass from Prescott (pass failed)
-- Elliott 72 pass from Prescott (Heath kick)
-- Prescott 2 run (Heath kick failed)
-- Bryant 2 pass from Prescott (Heath kick)
-- Beathard 4 run (Gould kick) ĎAL --DAL --

DAL --SF --

First Downs		49ers
Total Net Yards	501	290
Net Yards Rushing	265	103
Net Yards Passing	236	187
Atts-Comps	27-17	38-22
Sacked/Yards	0/0	5/48
Had Intercepted Punts-Average	0	0
Punts-Average	3-47.3	4-45.0
Fumbles-Lost	0-0	4-3
Penalties-Yards	5-36	2-22
Time of Possession	32:50	27:10

Rushing Cowboys — Elliott, 26 for 147, 2 TD; Smith, 8 for 61; Prescott, 4 for 26, 1 TD; Morris, 2 for 15; Rush, 2 for 13; Switzer, 1 for 3. **49ers** — Hyde, 14 for 68; Beathard, 5 for 30, 1 TD; Breida, 3 for 5.

Passing Cowboys – Prescott, 16-of-25, 234 yards, 3 TD, 0 INT; Rush, 1-of-2, 2 yards. **49ers** – Beathard, 22-of-38, 235 yards, 0 TD, 0 INT.

Receiving Cowboys — Bryant, 7 for 63, 1 TD; Witten, 4 for 54, 1 TD; Elliott, 1 for 72, 1 TD; Beasley, 1 for 24; Morris, 1 for 9; Swaim, 1 for 7; Smith, 1 for 5; Switzer, 1 for 2. **49ers** — Garcon, 5 for 49; Taylor, 5 for 39; Goodwin, 4 for 80; Hyde, 4 for 20; Kittle, 1 for 16; Robinson, 1 for 15; Celek, 1 for 11; Hikutini, 1 for 5.

Dallas 28, Chiefs 17 AT&T Stadium, November 5, 2017 Attendance: 93,273

Final 10 Chiefs 0 0 Cowboys 7 7 7 28 7

DAL -- Beasley 6 pass from Prescott (Nugent kick)

KC -- FG Butker 38

DAL -- Prescott 10 run (Nugent kick) KC -- Hill 56 pass from Smith (Butker kick) -- Kelce 2 pass from Smith (Butker kick)

DAL -- Elliott 2 run (Nugent kick)

DAL -- Beasley 7 pass from Prescott (Nugent kick)

	00.0	Cowboys
First Downs	17	24
Total Net Yards	323	375
Net Yards Rushing	68	131
Net Yards Passing		
Atts-Comps		
Sacked/Yards		
Had Intercepted	1	0
Punts-Average		
Fumbles-Lost	0-0	0-0
Penalties-Yards	8-52	5-65
Time of Possession	28:43	31:17

Rushing

Chiefs — Hunt, 9 for 37; Smith, 5 for 19; Hill, 4 for 9; West, 1 for 3. Cowboys - Elliott, 27 for 93, 1 TD; Prescott, 3 for 27, 1 TD, Morris, 1 for 11.

Passing

Chiefs - Smith, 25-of-34, 263 yards, 2 TD, 1 INT. **Cowboys** — Prescott, 21-of-33, 249 yards, 2 TD, 0 INT.

Receiving

Chiefs - Kelce, 7 for 73, 1 TD; West, 5 for 30; Hunt, 4 for 24; Thomas, 3 for 41; Hill, 2 for 64, 1 TD; Robinson, 2 for 18, Chesson, 1 for 10; Travis, 1 for 3.

Cowboys - Williams, 9 for 141; Bryant, 6 for 73; Beasley, 4 for 24, 2 TD; Butler, 1 for 6; Witten, 1

Dallas 7, Atlanta 27 Mercedes-Benz Stadium, November 12, 2017 Attendance: 73.761

Final Cowboys Falcons 7 10

DAL -- Prescott 11 run (Nugent kick)

ATL -- FG Bryant 50 ATL -- Coleman 1 run (Bryant kick)

ATL -- Hardy 3 pass from Ryan (Bryant kick)
ATL -- Hooper 1 pass from Ryan (Bryant kick)

ATL -- FG Bryant 29

	Cowboys	Falcons
First Downs		
Total Net Yards	233	336
Net Yards Rushing		
Net Yards Passing		
Atts-Comps		
Sacked/Yards		
Had Intercepted	0	1
Punts-Average	4-42.8	2-42.5
Fumbles-Lost		
Penalties-Yards	5-54	5-35
Time of Possession		

Rushing Cowboys — Morris, 11 for 53; Prescott, 6 for 42, 1 TD; R. Smith, 3 for 14; McFadden, 1 for

Falcons – T. Coleman, 20 for 83, 1 TD; Ward, 9 for 23; Gabriel, 1 for 15; D. Coleman, 2 for 8; Freeman, 2 for 3.

Passing Cowboys – Prescott, 20-of-30, 176 yards, 0 TD, 0 INT. Falcons – Roethlisberger, 22-of-29, 215 yards, 2 TD, 1 INT.

Receiving

Cowboys - Witten, 7 for 59; Bryant, 4 for 39; R. Smith, 4 for 15; Beasley, 2 for 23; Butler, 1

for 30; Williams, 1 for 9; K. Smith, 1 for 1. **Falcons**—Jones, 6 for 57; Hooper, 6 for 49, 1 TD; Gabriel, 3 for 58; Sanu, 3 for 29; Hardy, 2 for 7, 1 TD; Toilolo, 1 for 10; Coleman, 1 for 5.

Dallas 6, Los Angeles 28 AT&T Stadium, November 23, 2017 Attendance: 93,012

	1	2	3	4	Finai
Chargers	0	3	13	12	28
Cowboys	0	0	0	6	6

LAC -- FG Novak 22

LAC -- Henry 3 pass from Rivers (kick failed)

LAC -- Ty. Williams 27 pass from Rivers (Kaser kick)

DAL -- R. Smith 2 run (pass failed)

LAC -- Allen 42 pass from Rivers (kick failed)

LAC -- King 90 Int return (kick failed)

	Chargers	Cowboys
First Downs	25	14 -
Total Net Yards	515	247
Net Yards Rushing	81	79
Net Yards Passing		
Atts-Comps		
Sacked/Yards		
Had Intercepted	0	2
Punts-Average		
Fumbles-Lost	0-0	0-0
Penalties-Yards		
Time of Possession		

Rushing

Chargers — Gordon, 21 for 65; Ekeler, 6 for 15; Benjamin, 1 for 6; Rivers, 5 for -5. **Cowboys** — R. Smith, 9 for 41, 1 TD; Morris, 9 for 36; Williams, 1 for 6; Switzer, 1 for -4.

Passing

Chargers – Rivers, 27-of-33, 434 yards, 3 TD, 0 INT. Cowboys - Prescott, 20-of-27, 179 yards, 0 TD, 2 INT.

Receiving

Chargers – Allen, 11 for 172, 1 TD; Henry, 5 for 76, 1 TD; Ekeler, 3 for 55; Benjamin, 3 for 50; Gordon, 3 for 23; Ty. Williams, 2 for 58, 1 TD.

Cowboys - Witten, 7 for 44; Williams, 4 for 54; Bryant, 3 for 37; Beasley, 2 for 19; R. Smith, 2 for 7; Morris, 1 for 13; Butler, 1 for 5.

Dallas 9, Philadelphia 37 AT&T Stadium, November 19, 2017 Attendance: 93,247

	1	2	3	4	Final
Eagles	7	Ō	16	14	37
Cowbovs	6	3	0	0	9

FG Nugent 48 Barner 4 run (Elliott kick)

DAL

FG Nugent 27
FG Nugent 47
Clement 11 run (run good)
Smith 11 pass from Wentz (pass good)
Jeffery 17 pass from Wentz (pass failed)
Bradham 37 fumble return (pass good) PHI PHI

First Downs		Cowboys
Total Net Yards	383	225
Net Yards Rushing Net Yards Passing	215 168	112 113
Atts-Comps	27-14	32-18
Sacked/Yards Had Intercepted		
Punts-Average Fumbles-Lost	6-45.8	5-46.8
Penalties-Yards	3-30	2-10
Time of Possession	29:29	30:31

Rushing Eagles — Ajayi, 7 for 91; Blount, 13 for 57; Clement, 6 for 50, 1 TD; Wentz, 6 for 13; Barner, 1 for 4, 1 TD. _ .

Cowboys – Morris, 17 for 91; R. Smith, 8 for 11; Prescott, 2 for 10.

Passing Eagles – Flacco, 14-of-27, 168 yards, 2 TD, 0 INT. **Cowboys** – Prescott, 18-of-31, 145 yards, 0 TD, 3 INT; Rush, 0-of-1, 0 yards, 0 TD, 0 INT.

Receiving

Eagles — Jeffery, 4 for 67, 1 TD; Smith, 3 for 28, 1 TD; Ertz, 2 for 8; Celek, 1 for 28; Barner, 1 for 22; Ajayi, 1 for 10; Hollins, 1 for 7; Agholor, 1 for -2.

Cowboys — Bryant, 8 for 63; Williams, 4 for 35; Butler, 2 for 19; Beasley, 2 for 7; Brown, 1 for 14; Witten, 1 for 7.

Dallas 38, Washington 14 AT&T Stadium, November 30, 2017

Attendance: 91.712 3 Final

2 Redskins Ō n 14 Cowboys 0 17 0 21 38

DAL -- Witten 8 pass from Prescott (Bailey kick)

DAL -- FG Bailey 24

DAL -- Switzer 83 punt return (Bailey kick)
WAS -- Grant 20 pass from Cousins (Rose kick)
DAL -- Bryant 13 pass from Prescott (Bailey kick) WAS -- Doctson 14 pass from Cousins (Rose kick)

DAL -- Morris 1 run (Bailey kick)

DAL -- R. Smith 1 run (Bailey kick)

	Redskins	Cowboys
First Downs	15	21
Total Net Yards	280	275
Net Yards Rushing		
Net Yards Passing	224	93
Atts-Comps	37-26	22-11
Sacked/Yards		
Had Intercepted	2	0
Punts-Average	5-42.6	5-42.2
Fumbles-Lost		
Penalties-Yards	7-43	3-25
Time of Possession		

Rushing
Redskins – Perine, 12 for 38; Marshall, 4 for 12; Cousins, 3 for 6.

Cowboys – Morris, 27 for 127, 1 TD; Prescott, 5 for 28; R. Smith, 10 for 27, 1 TD.

Passing Redskins – Cousins, 26-of-37, 251 yards, 2 TD, 2 INT. Cowboys - Prescott, 11-of-22, 102 yards, 2 TD, 0 INT.

Receiving

Redskins – Grant, 5 for 76, 1 TD; Crowder, 5 for 67; Marshall, 5 for 24; Perine, 3 for 31; Doctson, 3 for 26, 1 TD; Paul, 3 for 12; Davis, 2 for 15. **Cowboys** – Bryant, 5 for 61, 1 TD; Williams, 2 for 21; Beasley, 2 for 14; Witten, 1 for 8, 1

TD; Brown, 1 for -2.

Dallas 30, N.Y. Giants 10 MetLife Stadium, December 10, 2017 Attendance: 78,125

2 7 4 20 3 0 Final Cowboys 3 30 Giants 10 0 0 0 10

DAL -- FG Bailey 21 NYG -- FG Rosas 39

NYG -- Ellison 1 pass from Manning (Rosas kick) DAL -- Bryant 50 pass from Prescott (Bailey kick)
DAL -- Witten 20 pass from Prescott (Bailey kick)
DAL -- R. Smith 81 pass from Prescott (Bailey kick failed)

DAL -- R. Smith 15 run (Bailey kick)

	Cowboys	Giants
First Downs	19	21
Total Net Yards	454	330
Net Yards Rushing	122	102
Net Yards Passing	332	228
Atts-Comps	30-20	46-31
Sacked/Yards	0/0	0/0
Had Intercepted	0	2
Punts-Average	4-47.5	8-43.4
Fumbles-Lost	0-0	1-0
Penalties-Yards	8-51	7-69
Time of Possession	27:07	32:53

Rushing

Cowboys - Morris, 19 for 62; R. Smith, 6 for 47, 1 TD; Prescott, 6 for 13. **Giants** — Gallman, 12 for 59; Darkwa, 10 for 29; Vereen, 6 for 23; Shepard, 1 for -9.

Passing

Cowboys - Prescott, 20-of-30, 332 yards, 3 TD, 0 INT Giants - Manning, 31-of-46, 228 yards, 1 TD, 2 INT

Receiving

Cowboys – R. Smith, 5 for 113, 1 TD; Bryant, 3 for 73, 1 TD; Beasley, 3 for 59; Williams, 3 for 25; Morris, 3 for 23; Witten, 1 for 20, 1 TD; Hanna, 1 for 16; K. Smith, 1 for 3. Giants - Lewis, 7 for 46; Gallman, 7 for 40; Engram, 4 for 54; Ellison, 4 for 20, 1 TD; Vereen, 3 for 24; Shepard, 2 for 16; Darkwa, 2 for 15; Powe, 2 for 13.

						20	17 SE	ASON	DRIV	E CH	IART	S					
Drive	Time Start	Time End	Elapsed Time	How Ball Obtained	Start Yd. Line	Plays/ Yards	Last Yd. Line	Result	Drive	Time Start	Time End	Elapsed Time	How Ball Obtained	Start Yd. Line	Plays/ Yards	Last Yd. Line	Result
1	15:00	11:07	3:53	Kickoff	DAL 24	8/33	NYG 43	Punt	1	11:07	9:23	1:44	Punt	NYG 6	3/-1	NYG 5	Punt
2 3	9:23 5:23	6:25 12:45	2:58 7:38	Punt Punt	DAL 46 DAL 29	9/51 14/51	NYG 3 NYG 30	FG FG	3	6:25 12:45	5:23 9:27	1:02 3:18	Kickoff Kickoff	NYG 25 NYG 11	3/5 5/23	NYG 30 NYG 34	Punt Punt
4	9:27	6:44	2:43	Punt	DAL 21	6/35	NYG 44	Punt	4 5	6:44	3:48	2:56	Punt	NYG 9	4/15	NYG 19	Punt
5 6	3:48 1:19	1:41 :05	2:07 1:14	Punt Punt	DAL 35 DAL 24	6/44 7/51	NYG 12 NYG 25	TD FG	6	1:41 0:05	1:19 0:00	0:22 0:05	Kickoff Kickoff	NYG 25 NYG 25	3/8 1/-1	NYG 33 NYG 25	Punt Half
7	5:16	1:38	3:38	Kickoff	DAL 18	5/40	NYG 42	Punt	7	15:00	5:16	9:44	Kickoff	NYG 25	16/68	DAL 7	FG
8 a	12:36 7:48	8:26 1:55	4:10 5:53	Punt INT	DAL 20 DAL 48	9/48 11/39	NYG 42 NYG 18	Punt FG	8 9	1:38 8:26	12:36 7:48	4:02 0:38	Punt Punt	NYG 10 NYG 10	8/25 2/31	NYG 45 NYG 41	Punt INT
	7.40	1.00	0.00	1141	DAL 40	11/00	141010	10	10	1:55	0:00	1:55	Kickoff	NYG 14	9/60	DAL 35	Game
				COWE	OVE								BRONG	202			
1	15:00	13:10	1:50	Kickoff	DAL 25	3/9	DAL 34	Punt	1	13:10	9:25	3:45	Punt	DEN 22	8/78	DAL 10	TD
2 3	9:25 2:24	6:23 14:48	3:02 2:36	Kickoff Miss FG	DAL 25 DAL 39	4/15 6/22	DAL 40 DEN 39	Punt Punt	3	6:23 14:48	2:24 13:25	3:59 1:23	Punt Punt	DEN 6 DEN 20	10/63 3/-11	DAL 31 DEN 25	Miss FG Fumble
4	13:25	12:39	0:46	Fumble	DEN 3	2/3	DEN 3	TD	4	12:39	5:54	6:45	Kickoff	DEN 19	14/81	DAL 16	TD
5	5:54 1:38	4:20 0:02	1:34 1:36	Kickoff	DAL 25 DAL 25	3/-4 8/37	DAL 21 DEN 38	Punt FG	5 6	4:20 0:02	1:38 0:00	2:42 0:02	Punt Kickoff	DEN 49 DEN 25	8/51 1/-1	DAL 6 DEN 25	TD Half
7	7:56	6:28	1:28	Kickoff Kickoff	DAL 25	2/10	DEN 36	INT	7	15:00	7:56	7:04	Kickoff	DEN 25	15/75	DEN 25	TD
8	6:14	2:10	4:04	Kickoff	DAL 25	11/33	DEN 42	Downs	8	6:28	6:14	0:14	INT	DAL 23	2/23	DAL 23	TD
9 10	1:59 12:23	14:24 11:33	2:35 0:50	INT Punt	DEN 39 DAL 19	6/39 3/7	DEN 28 DAL 26	TD Punt	9 10	2:10 14:24	1:59 12:23	0:11 2:01	Downs Kickoff	DEN 42 DEN 25	1/0 3/8	DEN 42 DEN 33	INT Punt
11	6:13	3:46	2:27	Punt	DAL 35	8/58	DEN 7	Downs	11	11:33	6:13	5:20	Punt	DEN 6	6/24	DEN 30	Punt
12 13	3:22 0:53	0:53 0:00	2:29 0:53	Punt Kickoff	DEN 37 DAL 25	9/31 2/8	DEN 6 DAL 33	INT Game	12	3:46	3:22	0:24	Downs	DEN 7	3/3	DEN 10	Punt
			0.00														
1	9:59	8:05	1:54	COWE Kickoff	DAL 25	3/3	DAL 28	Punt	1	15:00	9:59	5:01	CARDIN Kickoff	ALS ARZ 18	8/82	DAL 25	TD
2	14:07	12:34	1:33	Miss FG	DAL 26	3/1	DAL 27	Punt	2	8:05	14:07	8:58	Punt	ARZ 20	15/62	DAL 18	Miss FG
3 ⊿	9:28 2:21	4:24 1:11	5:04 1:10	Punt Punt	DAL 6 ARZ 33	7/45 3/33	ARZ 49 ARZ10	Punt TD	3 4	12:34 4:24	9:28 2:21	3:06 2:03	Punt Punt	ARZ 44 ARZ 10	6/15 3/-5	DAL 41 ARZ 5	Punt Punt
5	15:00	12:15	2:45	Kickoff	DAL 25	5/16	ARZ 49	Punt	5	1:11	0:00	1:11	Kickoff	ARZ 25	2/5	ARZ 24	Half
6	10:29	8:31	1:58	Punt	ARZ 46	4/46	ARZ 15	TD	6	12:15	10:29	1:46	Punt	ARZ 7	3/4	ARZ 11	Punt
7 8	5:45 3:13	4:45 1:05	1:00 2:08	Punt Kickoff	DAL 11 DAL 23	3/0 4/23	DAL 11 DAL 46	Punt Punt	7 8	8:31 4:45	5:45 3:13	2:46 1:32	Kickoff Punt	ARZ 22 ARZ 46	6/16 3/54	ARZ 38 DAL 15	Punt TD
9	14:45	11:52	2:53	Punt	50	5/50	ARZ 37	TD	9	1:05	14:45	1:20	Punt	ARZ 4	3/9	ARZ 13	Punt
10 11	6:35 4:03	4:57 2:57	1:38 1:06	Kickoff Punt	DAL 25 DAL 38	4/75 3/-3	ARZ 8 DAL 35	TD Punt	10 11	11:52 4:57	6:35 4:03	5:17 0:54	Kickoff Kickoff	ARZ 25 ARZ 25	16/56 3/-5	DAL 19 ARZ 20	FG Punt
12	0:36	0:00	0:36	Downs	DAL 3	1/-1	DAL 3	Game	12	2:57	0:36	2:21	Punt	ARZ 13	9/85	DAL 2	Downs
				COWE	BOYS								RAM	S			
1	15:00	11:30	3:30	Kickoff	DAL 20	7/64	LA 16 LA 10	FG	1	11:30	7:07 12:39	4:23	Kickoff	LA 16	9/53	DAL 31	FG
3	7:07 12:39	14:05 10:53	8:02 1:46	Kickoff Kickoff	DAL 19 DAL 25	15/81 4/75	LA 10	TD TD	2	14:05 10:53	8:29	1:26 2:24	Kickoff Kickoff	DAL 35 LA 25	5/9 5/12	DAL 26 LA 37	FG Punt
4	6:33	1:51	4:42	Kickoff	DAL 25	9/75	LA 10	TD	4	8:29	6:33	1:56	Muffed Punt		5/18	DAL 7	TD
5 6	13:10 7:26	10:41 4:58	2:29 2:28	Punt Kickoff	DAL 14 DAL 25	5/15 5/22	DAL 29 DAL 47	Punt Punt	<u>5</u>	1:51 15:00	0:00 13:10	1:51 1:50	Kickoff Kickoff	LA 25 LA 21	8/49 3/3	DAL 26 LA 24	FG Punt
7	2:59	1:22	1:37	Kickoff	DAL 25	3/4	DAL 29	Punt	7	10:41	7:26	3:15	Punt	LA 34	8/54	DAL 12	FG
8 9	11:56 9:41	11:00 7:11	0:56 2:30	Kickoff Kickoff	DAL 21 DAL 25	3/1 5/75	DAL 22 LA 28	INT TD	8	4:58 1:22	2:59 11:56	1:59 4:26	Punt Punt	LA 10 LA 12	4/90 11/78	LA 47 DAL 10	TD FG
10	1:55	0:27	1:28	Kickoff	DAL 25		LA 48	Downs	10	11:00	9:41	1:19	INT	DAL 29	4/4	DAL 25	FG
									11 12	7:11 0:27	5:16 0:00	5:16 0:27	Kickoff Downs	LA 17 LA 39	12/68 1/-1	DAL 15 LA 39	FG Game
										0.27	0.00	U.LI			., .	Littoo	Cume
1	15:00	8:24	6:36	COWE Kickoff	DAL 25	12/75	GB 2	TD	1	8:24	4:01	4:23	PACKE Kickoff	RS GB 25	8/75	DAL 10	TD
2	4:01	13:37	5:24	Kickoff	DAL 25	11/75	GB 5	TD	2	13:37	12:06	1:31	Kickoff	GB 25	3/-16	GB 9	Punt
3 4	12:06 0:54	6:10 0:00	5:56 0:54	Punt Kickoff	DAL 43 DAL 25	10/57 5/19	GB 10 50	TD Half	3	6:10 15:00	0:54 11:09	5:16 3:51	Kickoff Kickoff	GB 25 GB 25	13/75 9/71	DAL 7 DAL 4	TD FG
5	11:09	7:37	3:32	Kickoff	DAL 25	6/20	50	Punt	5	7:37	14:54	7:43	Punt	GB 25 GB 12	14/88	DAL 4 DAL 10	TD
6	14:54	11:45	3:09	Kickoff	DAL 25	8/50	GB 25	FG	6	11:45	10:37	1:08	Kickoff	GB 19	3/9	GB 28	Punt
, 8	10:37 9:56	9:56 1:13	0:41 8:43	Punt Kickoff	DAL 12 DAL 21	2/3 17/79	DAL 15 GB 11	INT TD	7	1:13	0:11	1:02	Kickoff	GB 25	9/75	DAL 12	TD
9	0:11	0:00	0:11	Kickoff	DAL 25	2/28	DAL 25	Fumble									
				COWE	BOYS								49ER	S			
1	15:00	14:00	1:00	Kickoff	DAL 25	3/5	DAL 30	Punt	1	12:42	11:24	1:18	Kickoff	SF 25	3/1	SF 26	Punt
'	14:00 11:24	12:42 7:56	1:18 3:28	Fumble Punt	SF 20 DAL 26	3/20 7/74	SF 1 SF 25	TD TD	2	7:56 2:15	4:28 0:29	3:28 1:46	Kickoff Punt	SF 23 SF 10	9/53 4/35	DAL 24 SF 45	FG Punt
3	4:28	2:15	2:13	Kickoff	DAL 25	4/30	SF 45	Punt	4	10:26	5:49	4:37	Kickoff	SF 14	7/28	SF 42	Punt
3 4	0.20	10:26	5:03 1:33	Punt Punt	DAL 14 DAL 6	12/86 3/3	SF 18 DAL 9	TD Punt	<u>5</u>	4:16 15:00	0:36 11:12	3:40 3:48	Punt Kickoff	SF 40 SF 25	9/41 9/47	DAL 5 DAL 28	Fumble Downs
3 4 5 6	0:29 5:49	4:16															
3 4 5 6 7	5:49 0:36	4:16 0:00	0:36	Fumble	DAL 19	4/28	DAL 45	Half	7	10:58	8:27	2:31	Kickoff	SF 28	6/7	SF 35	Punt
3 4 5 6 7	5:49 0:36 11:12	0:00 10:58	0:36 0:14	Fumble Downs	DAL 19 DAL 28	1/72	DAL 28	TD	8	0:43	0:00	0:43	Kickoff	SF 25	3/4	SF 42	Fumble
3 4 5 6 7 8 9	5:49 0:36	0:00	0:36	Fumble	DAL 19												

2017 SEASON DRIVE CHARTS, cont.

	Time	Time	Elapsed	How Ball	Start	Plays/	Last	L		Time	Time		How Ball	Start	Plays/	Last	
Drive	Start	End	Time	Obtained COWB	Yd. Line	Yards	Yd. Line	Result	Drive	Start	End	Time	Obtained REDS#	Yd. Line	Yards	Yd. Line	Result
1	15:00	14:52	0:08	Kickoff	DAL 25	1/4	DAL 25	Fumble	1	14:52	13:13	1:39	Fumble	DAL 29	4/9	DAL 20	FG
2	13:13	10:32	2:41	Kickoff	DAL 25	5/75	WAS 13	TD	2	10:32	6:36	3:56	Kickoff	WAS 25	7/75	DAL 1	TD
3 4	6:36 10:04	12:57 8:00	8:39 2:04	Kickoff Kickoff	DAL 25 DAL 25	14/44 3/-3	WAS 31 DAL 22	MISS FG Punt	3	12:57 8:00	10:04 2:59	2:53 5:01	Missed FG Punt	WAS 39 WAS 27	7/38 8/55	DAL 23 DAL 18	FG BLK FG
5	2:59	2:20	0:39			2/2	WAS 1	TD	5	2:20	0:59	1:21	Kickoff	WAS 25	5/17	WAS 42	Punt
6	0:59	0:19	0:40	Punt	DAL 9	3/7	DAL 16	Punt	6	0:19	0:00	0:19	Kickoff	WAS 40	1/-7	WAS 40	Half
7	12:23	8:39	3:44	Fumble	WAS 45	9/27	WAS 18	FG	7	15:00	12:23	2:37	Punt	WAS 21	6/24	50	Fumble
8 9	8:31 4:40	6:23 0:38	2:08 4:02	Fumble Punt	WAS 26 DAL 43	4/-4 10/48	WAS 30 WAS 9	FG FG	8 9	8:39 6:23	8:31 4:40	0:08 1:43	Kickoff Kickoff	WAS 21	0/0 3/-2	WAS 19	Fumble Punt
10	13:36	8:43	4:53	Punt	DAL 37	9/44	WAS 19	FG	10	0:38	13:36	2:02	Kickoff	WAS 25	3/4	WAS 29	Punt
11	4:35	0:54	3:41	Kickoff	DAL 14	8/31	DAL 45	Punt	11	8:43	4:35	4:08	Kickoff	WAS 25	14/75	DAL 1	TD
									12 13	0:54 0:21	0:21 0:00	0:33 0:21	Punt	WAS 12	2/4 1/10	WAS 16	INT
									13	0.21	0.00	0.21	Kickoff	WAS 25	1/10	WAS 25	Game
				COWB	OYS								CHIE	FS			
1	15:00	11:44	3:16	Kickoff	DAL 25	6/28	KC 47	Punt	1	11:44	10:05	1:39	Punt	KC 13	3/1	KC 14	Punt
3	10:05 6:34	8:37 2:36	1:28 3:58	Punt Punt	DAL 37 DAL 39	3/0 7/61	DAL 37 KC 6	Punt TD	<u>2</u> 3	8:37 2:36	6:34 13:53	2:03 3:43	Punt Kickoff	KC 13 KC 25	3/2 7/33	KC 15 DAL 42	Punt Punt
4	13:53	12:27	1:26	Punt	DAL 20	3/3	DAL 23	Punt	4	12:27	7:19	5:08	Punt	KC 36	9/44	DAL 20	FG
5	7:19	3:20	3:59	Klckoff	DAL 25	8/28	KC 47	Punt	5	3:20	1:44	1:36	Punt	KC 18	4/25	KC 43	Punt
<u>ნ</u> 7	1:44 9:06	0:13 3:29	1:31 5:37	Punt	DAL 18 DAL 25	7/82 12/75	KC 10	TD TD	6	0:13 15:00	0:00 9:06	0:13 5:54	Kickoff Klckoff	KC 37	2/63 9/62	DAL 2	TD TD
8	0:44	8:58	6:46	Kickoff Punt	DAL 25	13/87	KC 7	TD	8	3:29	0:44	2:45	Kickoff	KC 38 KC 25	9/62 3/-6	KC 19	Punt
9	5:05	1:49	3:16	INT	DAL 39	6/18	KC 43	Punt	9	8:58	5:05	3:53	Kickoff	KC 22	10/35	DAL 43	INT
									10	1:49	0:00	1:49	Punt	KC 2	6/41	KC 35	Game
				COWB	ove								FALCO	ONC.			
1	15:00	9:09	5:51	Kickoff	DAL 25	9/33	ATL 42	Punt	1	9:09	7:49	1:20	FALCO Punt	ATL 10	3/3	ATL 13	INT
2	7:49	6:19	1:30	Int	ATL 21	4/21	ATL 11	TD	2	6:19	0:00	6:19	Kickoff	ATL 23	11/45	DAL 32	FG
3	15:00	10:57	4:03	Kickoff	DAL 31	6/27	ATL 42	Punt	3	10:57	6:55	4:02	Punt	ATL 2	7/20	ATL 22	Punt
4 5	6:55 1:31	4:56 0:08	1:59 1:23	Punt Kickoff	DAL 48 DAL 25	3/-6 8/31	DAL 42 ATL 39	Punt Fumble	4 5	4:56 0:08	1:31 0:00	3:25 0:08	Punt Fumble	ATL 20 ATL 44	9/80 2/0	DAL 1 ATL 44	TD Half
6	8:26	2:29	5:57	Kickoff	DAL 30	10/50	ATL 20	MISS FG	6	15:00	8:26	6:34	Kickoff	ATL 25	11/75	DAL 3	TD
7	13:48	12:23	1:25	Kickoff	DAL 25	3/-9	DAL 16	Punt	7	2:29	13:48	3:41	MISS FG	ATL 28	7/72	DAL 1	TD
8 9	8:28	4:11	4:17	Kickoff	DAL 17		ATL 20	Downs	8 9	12:23	8:28	3:55	Punt	ATL 43	8/46	DAL 11	FG
9 10	3:48 1:01	3:20 0:00	0:28	Punt	DAL 27	2/0	DAL 35	Fumble	9	4:11	3:48	0:23	Downs	ATL 31	3/-2	ATL 29	Punt
			1:01	Downs	DAL 26	2/14	DAL 34	Game	10	3:20	1:01	2:19	Fumble	DAL 27	5/1	DAL 31	Downs
10	1.01	0.00	1:01	Downs	DAL 26	2/14	DAL 34	Game	10	3:20	1:01	2:19	Fumble	DAL 27	5/1	DAL 31	Downs
1				COWB	OYS								EAGL	.ES			
1 2	15:00 9:03	13:22	1:38	COWB	OYS PHI 37	4/7	PHI 30	FG	1	3:20 13:22 3:16	9:03	4:19	EAGL Kickoff	.ES PHI 25	5/1 8/75 5/32	DAL 4	Downs TD Punt
1 2 3	15:00 9:03 1:21	13:22 3:16 1:07	1:38 5:47 0:14	COWBO Kickoff Kickoff Punt	OYS PHI 37 DAL 26 DAL 20	4/7 11/65 2/0	PHI 30 PHI 9 DAL 20	FG FG INT	1 2 3	13:22 3:16 1:07	9:03 1:21 0:13	4:19 1:55 0:54	EAGL Kickoff Kickoff INT	.ES PHI 25 PHI 23 DAL 15	8/75 5/32 4/-1	DAL 4 DAL 45 DAL 16	TD Punt MISS FG
1 2 3 4	15:00 9:03 1:21 0:13	13:22 3:16 1:07 14:14	1:38 5:47 0:14 0:59	COWB Kickoff Kickoff Punt MISS FG	OYS PHI 37 DAL 26 DAL 20 DAL 24	4/7 11/65 2/0 3/6	PHI 30 PHI 9 DAL 20 DAL 30	FG FG INT Punt	1 2 3 4	13:22 3:16 1:07 14:14	9:03 1:21 0:13 13:11	4:19 1:55 0:54 1:03	EAGL Kickoff Kickoff INT Punt	PHI 25 PHI 23 DAL 15 PHI 22	8/75 5/32 4/-1 3/5	DAL 4 DAL 45 DAL 16 PHI 27	TD Punt MISS FG Punt
1 2 3 4 5	15:00 9:03 1:21 0:13 13:11	13:22 3:16 1:07 14:14 12:14	1:38 5:47 0:14 0:59 0:57	COWBO Kickoff Kickoff Punt MISS FG Punt	OYS PHI 37 DAL 26 DAL 20 DAL 24 DAL 28	4/7 11/65 2/0 3/6 3/2	PHI 30 PHI 9 DAL 20 DAL 30 DAL 30	FG FG INT Punt Punt	1 2 3 4 5	13:22 3:16 1:07 14:14 12:14	9:03 1:21 0:13 13:11 10:37	4:19 1:55 0:54 1:03 1:37	EAGL Kickoff Kickoff INT Punt Punt	PHI 25 PHI 23 DAL 15 PHI 22 PHI 9	8/75 5/32 4/-1 3/5 3/5	DAL 4 DAL 45 DAL 16 PHI 27 PHI 14	TD Punt MISS FG Punt Punt
1 2 3 4 5 6 7	15:00 9:03 1:21 0:13	13:22 3:16 1:07 14:14	1:38 5:47 0:14 0:59	COWB Kickoff Kickoff Punt MISS FG	OYS PHI 37 DAL 26 DAL 20 DAL 24	4/7 11/65 2/0 3/6	PHI 30 PHI 9 DAL 20 DAL 30	FG FG INT Punt	1 2 3 4	13:22 3:16 1:07 14:14	9:03 1:21 0:13 13:11	4:19 1:55 0:54 1:03	EAGL Kickoff Kickoff INT Punt	PHI 25 PHI 23 DAL 15 PHI 22	8/75 5/32 4/-1 3/5	DAL 4 DAL 45 DAL 16 PHI 27	TD Punt MISS FG Punt
1 2 3 4 5 6 7	15:00 9:03 1:21 0:13 13:11 10:37 8:14 0:02	13:22 3:16 1:07 14:14 12:14 9:04 0:55 0:00	1:38 5:47 0:14 0:59 0:57 1:33 7:19 0:02	Kickoff Kickoff Punt MISS FG Punt Punt Punt Punt Punt Punt Punt	PHI 37 DAL 26 DAL 20 DAL 24 DAL 28 DAL 25 DAL 12 DAL 26	4/7 11/65 2/0 3/6 3/2 3/-7 15/59 1/-1	PHI 30 PHI 9 DAL 20 DAL 30 DAL 30 DAL 18 PHI 29 DAL 26	FG FG INT Punt Punt INT FG Half	1 2 3 4 5 6 7	13:22 3:16 1:07 14:14 12:14 9:04 0:55 15:00	9:03 1:21 0:13 13:11 10:37 8:14 0:02	4:19 1:55 0:54 1:03 1:37 0:50 0:53 4:04	EAGL Kickoff Kickoff INT Punt Punt INT Kickoff Kickoff	PHI 25 PHI 23 DAL 15 PHI 22 PHI 9 DAL 46 PHI 25	8/75 5/32 4/-1 3/5 3/5 3/2 3/2 8/75	DAL 4 DAL 45 DAL 16 PHI 27 PHI 14 DAL 44 PHI 27 DAL 11	TD Punt MISS FG Punt Punt Punt Punt TD
1 2 3 4 5 6 7 8	15:00 9:03 1:21 0:13 13:11 10:37 8:14 0:02	13:22 3:16 1:07 14:14 12:14 9:04 0:55 0:00 8:08	1:38 5:47 0:14 0:59 0:57 1:33 7:19 0:02	Kickoff Kickoff Punt MISS FG Punt Punt Punt Punt Punt Kickoff	OYS PHI 37 DAL 26 DAL 20 DAL 24 DAL 28 DAL 25 DAL 12 DAL 26 DAL 29	4/7 11/65 2/0 3/6 3/2 3/-7 15/59 1/-1 5/32	PHI 30 PHI 9 DAL 20 DAL 30 DAL 30 DAL 18 PHI 29 DAL 26 PHI 39	FG FG INT Punt Punt INT FG Half	1 2 3 4 5 6 7	13:22 3:16 1:07 14:14 12:14 9:04 0:55 15:00 8:08	9:03 1:21 0:13 13:11 10:37 8:14 0:02 10:56 5:40	4:19 1:55 0:54 1:03 1:37 0:50 0:53 4:04 2:28	EAGL Kickoff Kickoff INT Punt Punt INT Kickoff Kickoff	PHI 25 PHI 23 DAL 15 PHI 22 PHI 9 DAL 46 PHI 25 PHI 25 PHI 10	8/75 5/32 4/-1 3/5 3/5 3/2 3/2 8/75 5/90	DAL 4 DAL 45 DAL 16 PHI 27 PHI 14 DAL 44 PHI 27 DAL 11 DAL 11	TD Punt MISS FG Punt Punt Punt Punt TD TD
1 2 3 4 5 6 7 8 9	15:00 9:03 1:21 0:13 13:11 10:37 8:14 0:02 10:56 5:40	13:22 3:16 1:07 14:14 12:14 9:04 0:55 0:00 8:08 2:50	1:38 5:47 0:14 0:59 0:57 1:33 7:19 0:02 2:48 2:50	COWBO Kickoff Kickoff Punt MISS FG Punt Punt Punt Punt Kickoff Kickoff	PHI 37 DAL 26 DAL 20 DAL 24 DAL 28 DAL 25 DAL 12 DAL 26 DAL 29 DAL 25	4/7 11/65 2/0 3/6 3/2 3/-7 15/59 1/-1 5/32 5/20	PHI 30 PHI 9 DAL 20 DAL 30 DAL 30 DAL 18 PHI 29 DAL 26 PHI 39 DAL 45	FG INT Punt Punt INT FG Half Punt	1 2 3 4 5 6 7 8 9	13:22 3:16 1:07 14:14 12:14 9:04 0:55 15:00 8:08 2:50	9:03 1:21 0:13 13:11 10:37 8:14 0:02 10:56 5:40 12:02	4:19 1:55 0:54 1:03 1:37 0:50 0:53 4:04 2:28 5:48	EAGL Kickoff Kickoff Kickoff INT Punt Punt INT Kickoff Kickoff Punt Punt	PHI 25 PHI 23 DAL 15 PHI 22 PHI 9 DAL 46 PHI 25 PHI 25 PHI 10 PHI 15	8/75 5/32 4/-1 3/5 3/5 3/2 3/2 8/75 5/90 11/85	DAL 4 DAL 45 DAL 16 PHI 27 PHI 14 DAL 44 PHI 27 DAL 11 DAL 11	TD Punt MISS FG Punt Punt Punt Punt TD TD TD
1 2 3 4 5 6 7 8	15:00 9:03 1:21 0:13 13:11 10:37 8:14 0:02	13:22 3:16 1:07 14:14 12:14 9:04 0:55 0:00 8:08	1:38 5:47 0:14 0:59 0:57 1:33 7:19 0:02	Kickoff Kickoff Punt MISS FG Punt Punt Punt Punt Punt Kickoff	PHI 37 DAL 26 DAL 20 DAL 24 DAL 28 DAL 25 DAL 12 DAL 26 DAL 29 DAL 25 DAL 30 DAL 31	4/7 11/65 2/0 3/6 3/2 3/-7 15/59 1/-1 5/32	PHI 30 PHI 9 DAL 20 DAL 30 DAL 30 DAL 18 PHI 29 DAL 26 PHI 39	FG FG INT Punt Punt INT FG Half	1 2 3 4 5 6 7	13:22 3:16 1:07 14:14 12:14 9:04 0:55 15:00 8:08	9:03 1:21 0:13 13:11 10:37 8:14 0:02 10:56 5:40	4:19 1:55 0:54 1:03 1:37 0:50 0:53 4:04 2:28	EAGL Kickoff Kickoff INT Punt Punt INT Kickoff Kickoff	PHI 25 PHI 23 DAL 15 PHI 22 PHI 9 DAL 46 PHI 25 PHI 25 PHI 10	8/75 5/32 4/-1 3/5 3/5 3/2 3/2 8/75 5/90	DAL 4 DAL 45 DAL 16 PHI 27 PHI 14 DAL 44 PHI 27 DAL 11 DAL 11	TD Punt MISS FG Punt Punt Punt Punt TD TD
1 2 3 4 5 6 7 8 9 10	15:00 9:03 1:21 0:13 13:11 10:37 8:14 0:02 10:56 5:40 12:02	13:22 3:16 1:07 14:14 12:14 9:04 0:55 0:00 8:08 2:50 10:43	1:38 5:47 0:14 0:59 0:57 1:33 7:19 0:02 2:48 2:50 1:19	COWBI Kickoff Kickoff Punt MISS FG Punt Punt Punt Punt Kickoff Kickoff Kickoff	PHI 37 DAL 26 DAL 20 DAL 24 DAL 28 DAL 25 DAL 12 DAL 26 DAL 29 DAL 25 DAL 40	4/7 11/65 2/0 3/6 3/2 3/-7 15/59 1/-1 5/32 5/20 3/-3	PHI 30 PHI 9 DAL 20 DAL 30 DAL 30 DAL 18 PHI 29 DAL 26 PHI 39 DAL 45 DAL 45	FG FG INT Punt Punt INT FG Half Punt Punt Funt Funt Funt	1 2 3 4 5 6 7 8 9	13:22 3:16 1:07 14:14 12:14 9:04 0:55 15:00 8:08 2:50 7:01	9:03 1:21 0:13 13:11 10:37 8:14 0:02 10:56 5:40 12:02 3:14	4:19 1:55 0:54 1:03 1:37 0:50 0:53 4:04 2:28 5:48 3:47	EAGL Kickoff Kickoff INT Punt Punt INT Kickoff Kickoff Funt Punt INT KICKOFF Punt INT	PHI 25 PHI 23 DAL 15 PHI 22 PHI 9 DAL 46 PHI 25 PHI 10 PHI 15 PHI 10	8/75 5/32 4/-1 3/5 3/5 3/2 3/2 8/75 5/90 11/85 5/21	DAL 4 DAL 45 DAL 16 PHI 27 PHI 14 DAL 44 PHI 27 DAL 11 DAL 11 DAL 17 PHI 31	TD Punt MISS FG Punt Punt Punt Punt TD TD TD Punt
1 2 3 4 5 6 7 8 9 10 11 12	15:00 9:03 1:21 0:13 13:11 10:37 8:14 0:02 10:56 5:40 12:02 10:43	13:22 3:16 1:07 14:14 12:14 9:04 0:55 0:00 8:08 2:50 10:43 7:01	1:38 5:47 0:14 0:59 0:57 1:33 7:19 0:02 2:48 2:50 1:19 3:42	COWBI Kickoff Kickoff Punt MISS FG Punt Punt Punt Kickoff Kickoff Kickoff Kickoff Funt Kickoff Kickoff Kickoff Funt	PHI 37 DAL 26 DAL 20 DAL 24 DAL 25 DAL 12 DAL 26 DAL 25 DAL 12 DAL 26 DAL 29 DAL 25 DAL 34 DAL 34 DAL 24	4/7 11/65 2/0 3/6 3/2 3/-7 15/59 1/-1 5/32 5/20 3/-3 8/55	PHI 30 PHI 9 DAL 20 DAL 30 DAL 30 DAL 18 PHI 29 DAL 26 PHI 39 DAL 45 DAL 45 PHI 11	FG FG INT Punt Punt INT FG Half Punt Punt Fumble INT	1 2 3 4 5 6 7 8 9	13:22 3:16 1:07 14:14 12:14 9:04 0:55 15:00 8:08 2:50 7:01	9:03 1:21 0:13 13:11 10:37 8:14 0:02 10:56 5:40 12:02 3:14	4:19 1:55 0:54 1:03 1:37 0:50 0:53 4:04 2:28 5:48 3:47	EAGL Kickoff Kickoff INT Punt Punt INT Kickoff Kickoff Funt Punt INT Funt Punt Punt INT Punt	PHI 25 PHI 23 DAL 15 PHI 22 PHI 9 DAL 45 PHI 9 DAL 45 PHI 10 PHI 15 PHI 10 PHI 15	8/75 5/32 4/-1 3/5 3/5 3/2 3/2 8/75 5/90 11/85 5/21	DAL 4 DAL 45 DAL 16 PHI 27 PHI 14 DAL 44 PHI 27 DAL 11 DAL 11 DAL 17 PHI 31	TD Punt MISS FG Punt Punt Punt Punt TD TD TD Punt
1 2 3 4 5 6 7 8 9 10 11 12	15:00 9:03 1:21 0:13 13:11 10:37 8:14 0:02 10:56 5:40 12:02 10:43	13:22 3:16 1:07 14:14 12:14 9:04 0:55 0:00 8:08 2:50 10:43 7:01	1:38 5:47 0:14 0:59 0:57 1:33 7:19 0:02 2:48 2:50 1:19 3:42	COWBI Kickoff Kickoff Punt MISS FG Punt Punt Punt Kickoff Kickoff Kickoff Kickoff Kickoff Kickoff Kickoff COWBI	PHI 37 DAL 26 DAL 20 DAL 24 DAL 25 DAL 12 DAL 26 DAL 25 DAL 12 DAL 26 DAL 29 DAL 25 DAL 34 DAL 34 DAL 24	4/7 11/65 2/0 3/6 3/2 3/-7 15/59 1/-1 5/32 5/20 3/-3 8/55	PHI 30 PHI 9 DAL 20 DAL 30 DAL 30 DAL 18 PHI 29 DAL 26 PHI 39 DAL 45 DAL 45 PHI 11	FG FG INT Punt Punt INT FG Half Punt Punt Fumble INT	1 2 3 4 5 6 7 8 9	13:22 3:16 1:07 14:14 12:14 9:04 0:55 15:00 8:08 2:50 7:01	9:03 1:21 0:13 13:11 10:37 8:14 0:02 10:56 5:40 12:02 3:14	4:19 1:55 0:54 1:03 1:37 0:50 0:53 4:04 2:28 5:48 3:47	EAGL Kickoff Kickoff INT Punt Punt INT Kickoff Kickoff Funt Punt INT KICKOFF Punt INT	PHI 25 PHI 23 DAL 15 PHI 22 PHI 9 DAL 45 PHI 9 DAL 45 PHI 10 PHI 15 PHI 10 PHI 15	8/75 5/32 4/-1 3/5 3/5 3/2 3/2 8/75 5/90 11/85 5/21	DAL 4 DAL 45 DAL 16 PHI 27 PHI 14 DAL 44 PHI 27 DAL 11 DAL 11 DAL 17 PHI 31	TD Punt MISS FG Punt Punt Punt Punt TD TD TD Punt
1 2 3 4 5 6 7 8 9 10 11 12	15:00 9:03 1:21 0:13 13:11 10:37 8:14 0:02 10:56 5:40 12:02 10:43 3:14	13:22 3:16 1:07 14:14 12:14 9:04 0:55 0:00 8:08 2:50 10:43 7:01 1:51	1:38 5:47 0:14 0:59 0:57 1:33 7:19 0:02 2:48 2:50 1:19 3:42 1:23	COWBI Kickoff Punt MISS FG Punt Punt Punt Punt Kickoff Kickoff Kickoff Kickoff Kickoff Kickoff Kickoff Miss FG	PHI 37 DAL 26 DAL 20 DAL 24 DAL 25 DAL 12 DAL 26 DAL 25 DAL 12 DAL 26 DAL 29 DAL 25 DAL 25 DAL 34 DAL 34 DAL 24	4/7 11/65 2/0 3/6 3/2 3/-7 15/59 1/-1 5/32 5/20 3/-3 8/55 3/-5	PHI 30 PHI 9 DAL 20 DAL 30 DAL 18 PHI 29 DAL 26 PHI 39 DAL 45 PHI 11 DAL 19	FG FG INT Punt INT FG Half Punt Fumble INT Punt Punt Punt Punt	1 2 3 4 5 6 6 7 8 9 10 11 12 12	13:22 3:16 1:07 14:14 12:14 9:04 0:55 15:00 8:08 2:50 7:01 1:51	9:03 1:21 0:13 13:11 10:37 8:14 0:02 10:56 5:40 12:02 3:14 0:00	4:19 1:55 0:54 1:03 1:37 0:50 0:53 4:04 2:28 5:48 3:47 1:51	EAGL Kickoff Kickoff INT Punt Punt INT Kickoff Kickoff Punt Punt Punt Punt Punt Punt Punt Punt	PHI 25 PHI 23 DAL 15 PHI 22 PHI 9 DAL 46 PHI 25 PHI 10 PHI 15 PHI 10 PHI 25 BERS LAC 13 LAC 7	8/75 5/32 4/-1 3/5 3/5 3/2 3/2 8/75 5/90 11/85 5/21 3/-3	DAL 4 DAL 45 DAL 16 PHI 27 PHI 14 DAL 11 DAL 11 DAL 11 DAL 17 PHI 23	TD Punt MISS FG Punt Punt Punt TD TD TD TD Funt Game MISS FG Downs
1 2 3 4 5 6 7 8 9 10 11 12	15:00 9:03 1:21 0:13 13:11 10:37 8:14 0:02 10:56 5:40 12:02 10:43 3:14	13:22 3:16 1:07 14:14 12:14 9:04 0:55 0:00 8:08 2:50 10:43 7:01 1:51	1:38 5:47 0:14 0:59 0:57 1:33 0:02 2:48 2:50 1:19 2:22 1:23	COWBI Kickoff Kickoff Punt MISS FG Punt Punt Punt Kickoff Kickoff Kickoff Kickoff Funt COWBI Kickoff MISS FG Downs	PHI 37 DAL 26 DAL 20 DAL 24 DAL 25 DAL 25 DAL 26 DAL 26 DAL 25 DAL 26 DAL 29 DAL 25 DAL 40 DAL 34 DAL 24 OYS DAL 21 DAL 25 DAL 21 DAL 25 DAL 41	4/7 11/65 2/0 3/6 3/2 3/-7 15/59 1/-1 5/32 5/20 3/-3 8/55 3/-5	PHI 30 PHI 9 DAL 20 DAL 30 DAL 18 PHI 29 DAL 26 PHI 39 DAL 45 DAL 45 DAL 45 DAL 49	FG FG INT Punt Punt INT FG Half Punt Fumble INT Punt Punt Punt Punt	1 2 3 4 5 6 6 7 8 9 10 11 12 12 2 3	13:22 3:16 1:07 14:14 12:14 9:05 15:00 8:08 2:50 7:01 1:51	9:03 1:21 0:13 13:11 10:37 8:14 0:02 10:56 5:40 12:02 3:14 0:00	4:19 1:55 0:54 1:03 1:37 0:53 4:04 2:28 5:48 3:47 1:51 4:00 5:18 6:59	EAGL Kickoff Kickoff INT Punt Punt INT Kickoff Kickoff Vunt Punt INT Punt Punt Punt Punt Punt Punt Punt	PHI 25 PHI 27 PHI 27 PHI 28 PHI 22 PHI 9 DAL 46 PHI 25 PHI 25 PHI 10 PHI 15 PHI 10 PHI 25 PHI 10 PHI 25	8/75 5/32 4/-1 3/5 3/5 3/2 8/75 5/90 11/85 5/21 3/-3 8/70 9/89 14/66	DAL 4 DAL 45 DAL 16 PHI 27 PHI 14 DAL 42 DAL 11 DAL 11 DAL 11 DAL 17 PHI 31 DAL 17 DAL 16 DAL 4	TD Punt MISS FG Punt Punt Punt TD TD TD TD Game MISS FG Downs FG
1 2 3 4 5 6 7 8 9 10 11 12	15:00 9:03 1:21 0:13 13:11 10:37 8:14 0:02 10:56 5:40 12:02 10:43 3:14 15:00 8:58 13:28 1:56	13:22 3:16 1:07 14:14 12:14 9:04 0:55 0:00 8:08 2:50 10:43 7:01 1:51 12:58 3:46 8:55 0:16	1:38 5:47 0:14 0:59 0:57 1:33 7:19 0:02 2:48 2:50 1:19 3:42 1:23	COWBI Kickoff Funt MISS FG Punt Punt Punt Kickoff Kickoff Kickoff Kickoff Kickoff Kickoff Kickoff Dunt COWBI Kickoff MISS FG Downs Kickoff	PHI 37 DAL 26 DAL 20 DAL 24 DAL 25 DAL 12 DAL 26 DAL 25 DAL 34 DAL 25 DAL 40 DAL 34 DAL 24 OYS DAL 21 DAL 25 DAL 24 OYS DAL 21 DAL 25 DAL 34 DAL 34	4/7 11/65 2/0 3/6 3/2 3/-7 15/59 1/-1 5/32 5/20 3/-3 8/55 3/-5	PHI 30 PHI 9 DAL 20 DAL 30 DAL 18 PHI 29 DAL 26 PHI 39 DAL 45 DAL 45 DAL 45 DAL 45 DAL 45 DAL 32 DAL 32 DAL 32 DAL 32	FG FG INT Punt Punt INT FG Half Punt Funt Fumble INT Punt Punt Punt Punt Punt Punt Punt Punt	1 2 3 4 5 6 7 8 9 10 11 12	13:22 3:16 1:07 14:14 12:14 12:14 0:55 15:00 8:08 2:50 7:01 1:51	9:03 1:21 0:13 13:11 10:37 8:14 0:02 10:56 5:40 12:02 3:14 0:00 8:58 13:28 1:56 0:00	4:19 1:55 0:54 1:03 1:37 0:50 0:53 4:04 2:28 3:47 1:51 4:00 5:18 6:59 0:16	Kickoff Kickoff INT Punt Punt INT Kickoff Kickoff Kickoff Funt Punt INT Punt INT Punt INT Punt INT Punt INT Punt Punt Punt Punt Punt	PHI 25 PHI 23 DAL 15 PHI 22 PHI 92 PHI 95 PHI 95 PHI 95 PHI 15 PHI 10 PHI 15 PHI 10 PHI 25 LAC 13 LAC 7 LAC 30 LAC 16	8/75 5/32 4/-1 3/5 3/5 3/2 3/2 3/2 8/75 5/90 11/85 5/21 3/-3	DAL 4 DAL 45 DAL 16 PHI 27 PHI 14 DAL 44 PHI 27 DAL 11 DAL 11 DAL 17 PHI 31 PHI 23 DAL 17 DAL 16 DAL 17 DAL 16 DAL 16 DAL 16 DAL 16 DAL 16 DAL 16 DAL 16	TD Punt MISS FG Punt Punt Punt TD TD TD TD Punt Game MISS FG Downs FG Half
1 2 3 4 5 6 7 8 9 10 11 12	15:00 9:03 1:21 0:13 13:11 10:37 8:14 0:02 10:56 5:40 12:02 10:43 3:14	13:22 3:16 1:07 14:14 12:14 9:04 0:55 0:00 8:08 2:50 10:43 7:01 1:51	1:38 5:47 0:14 0:59 0:57 1:33 0:02 2:48 2:50 1:19 2:22 1:23	COWBI Kickoff Kickoff Punt MISS FG Punt Punt Punt Kickoff Kickoff Kickoff Kickoff Funt COWBI Kickoff MISS FG Downs	PHI 37 DAL 26 DAL 20 DAL 24 DAL 25 DAL 25 DAL 26 DAL 26 DAL 25 DAL 26 DAL 29 DAL 25 DAL 40 DAL 34 DAL 24 OYS DAL 21 DAL 25 DAL 21 DAL 25 DAL 41	4/7 11/65 2/0 3/6 3/2 3/-7 15/59 1/-1 5/32 5/20 3/-3 8/55 3/-5	PHI 30 PHI 9 DAL 20 DAL 30 DAL 18 PHI 29 DAL 26 PHI 39 DAL 45 DAL 45 DAL 45 DAL 49	FG FG INT Punt Punt INT FG Half Punt Fumble INT Punt Punt Punt Punt	1 2 3 4 5 6 6 7 8 9 10 11 12 12 2 3	13:22 3:16 1:07 14:14 12:14 9:05 15:00 8:08 2:50 7:01 1:51	9:03 1:21 0:13 13:11 10:37 8:14 0:02 10:56 5:40 12:02 3:14 0:00	4:19 1:55 0:54 1:03 1:37 0:53 4:04 2:28 5:48 3:47 1:51 4:00 5:18 6:59	EAGL Kickoff Kickoff INT Punt Punt INT Kickoff Kickoff Vunt Punt INT Punt Punt Punt Punt Punt Punt Punt	PHI 25 PHI 27 PHI 27 PHI 28 PHI 22 PHI 9 DAL 46 PHI 25 PHI 25 PHI 10 PHI 15 PHI 10 PHI 25 PHI 10 PHI 25	8/75 5/32 4/-1 3/5 3/5 3/2 8/75 5/90 11/85 5/21 3/-3 8/70 9/89 14/66	DAL 4 DAL 45 DAL 16 PHI 27 PHI 14 DAL 42 DAL 11 DAL 11 DAL 11 DAL 17 PHI 31 DAL 17 DAL 16 DAL 4	TD Punt MISS FG Punt Punt Punt TD TD TD TD Game MISS FG Downs FG
1 2 3 4 5 6 7 8 9 10 11 12 13	15:00 9:03 1:21 0:13 13:11 10:37 10:56 5:40 12:02 10:43 3:14 15:00 8:58 13:28 1:56 8:59 1:46 9:58	13:22 3:16 1:07 14:14 12:14 9:04 0:55 0:00 8:08 2:50 10:43 7:01 1:51 12:58 3:46 8:55 0:16 5:45 12:48 7:41	1:38 5:47 0:14 0:59 0:57 1:33 7:39 0:02 2:48 2:50 1:19 3:42 1:23 2:02 5:12 4:33 1:40 3:18 3:58 2:17	COWBI Kickoff Punt MISS FG Punt Punt Punt Punt Kickoff Kickoff Kickoff Kickoff Miss FG Downs Kickoff Kickoff Miss FG Kickoff Kickoff Kickoff Kickoff Kickoff Kickoff Kickoff Kickoff Kickoff Kickoff Kickoff Kickoff Kickoff	PHI 37 DAL 26 DAL 20 DAL 24 DAL 25 DAL 12 DAL 26 DAL 25 DAL 25 DAL 25 DAL 25 DAL 25 DAL 25 DAL 25 DAL 25 DAL 34 DAL 24 OYS DAL 21 DAL 25 DAL 4 DAL 33 DAL 34 DAL 34 DAL 34 DAL 34 DAL 34 DAL 34 DAL 34 DAL 34 DAL 35	4/7 11/65 2/0 3/6 3/2 3/-7 15/59 1/-1 5/32 5/20 3/-3 8/55 3/-5 3/-5 9/24 7/28 5/18 7/22 9/81 6/62	PHI 30 PHI 9 DAL 20 DAL 30 DAL 18 PHI 29 DAL 26 PHI 39 DAL 45 PHI 11 DAL 19 DAL 45 PHI 11 DAL 19	FG FG INT Punt Punt FG Half Punt Punt Punt Punt Punt Punt Punt Punt	1 2 3 4 5 6 7 8 9 10 11 12 1 2 3 4 4 5 6 7 7	13:22 3:16 1:07 14:14 12:14 9:04 0:55 15:00 8:08 2:50 7:01 1:51 12:58 3:46 8:55 0:16 15:05 15:45 12:48	9:03 1:21 0:13 13:11 10:37 8:14 0:02 10:56 5:40 12:02 3:14 0:00 8:58 13:28 1:56 0:00 8:59 1:46 9:58	4:19 1:55 0:54 1:03 1:37 0:50 0:53 4:04 2:28 5:48 3:47 1:51 4:00 5:18 6:59 0:16 6:01 3:59 2:50	EAGL Kickoff Kickoff INT Punt Punt INT Kickoff Kickoff Punt Punt INT Punt Punt INT Punt Kickoff Punt Funt Funt Funt Funt Funt Funt Funt Kickoff Funt Kickoff	PHI 25 PHI 27 PHI 27 PHI 27 PHI 22 PHI 25 PHI 25 PHI 25 PHI 25 PHI 25 PHI 10 PHI 25 PHI 15 PHI 15 PHI 15 PHI 16 PHI 25 EERS LAC 13 LAC 7 LAC 30 LAC 16 LAC 23 LAC 28 LAC 28 LAC 25	8/75 5/32 4/-1 3/5 3/5 3/2 8/75 5/90 11/85 5/21 3/-3 8/70 9/89 14/66 1/-1 10/77 8/92 6/75	DAL 4 DAL 45 DAL 16 PHI 27 PHI 14 DAL 11 DAL 11 DAL 11 DAL 17 PHI 23 DAL 17 DAL 16 DAL 4 LAC 16 DAL 4 LAC 16 DAL 4 DAL 27 DAL 42	Punt MISS FG Punt Punt Punt Punt TD TD TD Game MISS FG Downs FG Half TD TD TD TD TD TD TD TD TD TD TD TD TD
1 2 3 4 5 6 7 8 9 10 11 12 13	15:00 9:03 1:21 0:13 13:11 10:37 8:14 0:02 10:56 5:40 12:02 10:43 3:14 15:00 8:58 13:28 1:56 1:59 1:46	13:22 3:16 1:07 14:14 12:14 9:04 0:55 0:00 8:08 2:50 10:43 7:01 1:51 12:58 3:46 8:55 0:16 5:45	1:38 5:47 0:14 0:59 0:57 1:33 7:19 0:02 2:48 2:50 1:19 3:42 1:23 2:02 5:12 4:33 1:44 3:58	COWBI Kickoff Punt MISS FG Punt Punt Punt Punt Kickoff Kickoff Kickoff Kickoff Kickoff Miss FG Downs Kickoff Kickoff Kickoff Miss FG Kickoff Kickoff Kickoff Kickoff Kickoff Kickoff Kickoff Kickoff Kickoff Kickoff Kickoff	OYS PHI 37 DAL 26 DAL 20 DAL 24 DAL 28 DAL 25 DAL 12 DAL 26 DAL 29 DAL 25 DAL 40 DAL 34 DAL 24 OYS DAL 21 DAL 25 DAL 40 DAL 34 DAL 34 DAL 33 DAL 34 DAL 34	4/7 11/65 2/0 3/6 3/2 3/-7 15/59 1/-1 5/32 5/20 3/-3 8/55 3/-5 3/-5 9/24 7/28 5/12 9/81	PHI 30 PHI 9 DAL 20 DAL 30 DAL 30 DAL 18 PHI 29 DAL 26 PHI 39 DAL 45 DAL 45 DAL 45 DAL 45 DAL 49 DAL 30 DAL 32 LAC 44 LAC 2	FG FG INT Punt Punt INT FG Half Punt Fumble INT Punt Punt Punt Punt Punt Punt Punt Punt	1 2 3 4 5 6 6 7 8 9 10 11 12 2 3 4 4 5 6 6	13:22 3:16 1:07 14:14 12:14 12:55 15:00 8:08 2:50 7:01 1:51 12:58 3:46 8:55 0:16 15:00 5:45	9:03 1:21 0:13 13:11 10:37 8:14 0:02 10:56 5:40 12:02 3:14 0:00 8:58 13:28 1:56 0:00 8:59 1:46	4:19 1:55 0:54 1:03 1:37 0:50 0:53 4:04 2:28 5:48 3:47 1:51	EAGL Kickoff Kickoff INT Punt Punt INT Kickoff Kickoff Punt Punt Punt Punt Punt Punt Funt Punt Funt Punt Punt Punt Punt Punt Punt Punt P	PHI 25 PHI 27 PHI 22 PHI 22 PHI 25 PHI 25 PHI 25 PHI 25 PHI 25 PHI 10 PHI 15 PHI 15 PHI 15 PHI 25 LAC 13 LAC 7 LAC 30 LAC 16 LAC 23 LAC 8	8/75 5/32 4/-1 3/5 3/5 3/2 3/2 8/75 5/90 11/85 5/21 3/-3 8/70 9/89 14/66 1/-1 10/77 8/92	DAL 4 DAL 45 DAL 16 PHI 27 PHI 14 DAL 11 DAL 11 DAL 11 DAL 17 PHI 23 DAL 17 DAL 16 DAL 4 LAC 16 DAL 4 LAC 16 DAL 27	Punt MISS FG Punt Punt Punt Punt TD TD TD Funt Game MISS FG Downs FG Half TD TD TD TD TD TD TD TD TD TD TD TD TD
1 2 3 4 5 6 7 8 9 10 11 12 13	15:00 9:03 1:21 0:13 13:11 10:37 10:56 5:40 12:02 10:43 3:14 15:00 8:58 13:28 1:56 8:59 1:46 9:58	13:22 3:16 1:07 14:14 12:14 9:04 0:55 0:00 8:08 2:50 10:43 7:01 1:51 12:58 3:46 8:55 0:16 5:45 12:48 7:41	1:38 5:47 0:14 0:59 0:57 1:33 7:39 0:02 2:48 2:50 1:19 3:42 1:23 2:02 5:12 4:33 1:40 3:18 3:58 2:17	COWBI Kickoff Punt MISS FG Punt Punt Punt Punt Kickoff Kickoff Kickoff Kickoff Miss FG Downs Kickoff Kickoff Miss FG Kickoff Kickoff Kickoff Kickoff Kickoff Kickoff Kickoff Kickoff Kickoff Kickoff Kickoff Kickoff Kickoff	OYS PHI 37 DAL 26 DAL 20 DAL 24 DAL 28 DAL 25 DAL 12 DAL 26 DAL 25 DAL 40 DAL 34 DAL 24 OYS DAL 21 DAL 25 DAL 41 DAL 25 DAL 21 DAL 25 DAL 42 DAL 25 DAL 25 DAL 21 DAL 25 DAL 25 DAL 21 DAL 25 DAL 4 DAL 25 DAL 25 DAL 25 DAL 25 DAL 25 DAL 25 DAL 25 DAL 25 DAL 25 DAL 25 DAL 25 DAL 25 DAL 25 DAL 25 DAL 25 DAL 25	4/7 11/65 2/0 3/6 3/2 3/-7 15/59 1/-1 5/32 5/20 3/-3 8/55 3/-5 3/-5 9/24 7/28 5/18 7/22 9/81 6/62	PHI 30 PHI 9 DAL 20 DAL 30 DAL 18 PHI 29 DAL 26 PHI 39 DAL 45 PHI 11 DAL 19 DAL 45 PHI 11 DAL 19	FG FG INT Punt Punt FG Half Punt Punt Punt Punt Punt Punt Punt Punt	1 2 3 4 5 6 7 8 9 10 11 12 1 2 3 4 4 5 6 7 7	13:22 3:16 1:07 14:14 12:14 9:04 0:55 15:00 8:08 2:50 7:01 1:51 12:58 3:46 8:55 0:16 15:05 15:45 12:48	9:03 1:21 0:13 13:11 10:37 8:14 0:02 10:56 5:40 12:02 3:14 0:00 8:58 13:28 1:56 0:00 8:59 1:46 9:58	4:19 1:55 0:54 1:03 1:37 0:50 0:53 4:04 2:28 5:48 3:47 1:51 4:00 5:18 6:59 0:16 6:01 3:59 2:50	EAGL Kickoff Kickoff INT Punt Punt INT Kickoff Kickoff Punt Punt INT Punt Punt INT Punt CHARG Punt Punt Punt Funt Punt Funt Punt Kickoff Funt Kickoff Funt Funt Funt Funt Kickoff Funt Kickoff	PHI 25 PHI 27 PHI 27 PHI 29 PHI 29 PHI 29 PHI 25 PHI 25 PHI 25 PHI 25 PHI 15 PHI 10 PHI 25 PHI 10 PHI 25 LAC 13 LAC 7 LAC 30 LAC 16 LAC 23 LAC 8 LAC 23 LAC 43	8/75 5/32 4/-1 3/5 3/5 3/2 8/75 5/90 11/85 5/21 3/-3 8/70 9/89 14/66 1/-1 10/77 8/92 6/75	DAL 4 DAL 45 DAL 16 PHI 27 PHI 14 DAL 11 DAL 11 DAL 11 DAL 17 PHI 23 DAL 17 DAL 16 DAL 4 LAC 16 DAL 4 LAC 16 DAL 4 DAL 27 DAL 42	Punt MISS FG Punt Punt Punt Punt TD TD TD Game MISS FG Downs FG Half TD TD TD TD TD TD TD TD TD TD TD TD TD
1 2 3 4 5 6 7 8 9 10 11 12 13	15:00 9:03 1:21 0:13 13:11 10:02 10:56 5:40 12:02 10:43 3:14 15:00 8:58 13:28 1:56 8:59 7:41 15:00	13:22 3:16 1:07 14:14 12:14 9:04 0:55 0:00 8:08 2:50 10:43 7:01 1:51 12:58 3:46 8:55 0:16 5:45 12:48 7:41 6:42	1:38 5:47 0:14 0:59 0:57 1:33 7:19 0:02 2:48 2:50 1:19 3:42 1:23 2:02 5:12 4:33 1:40 3:14 3:58 2:17 0:59	COWBI Kickoff Punt MISS FG Punt Punt Punt Punt Kickoff Kickoff Kickoff Kickoff Kickoff Miss FG Downs Kickoff Kickoff Kickoff Miss FG COWBI Kickoff	OYS PHI 37 DAL 26 DAL 20 DAL 24 DAL 28 DAL 25 DAL 12 DAL 26 DAL 29 DAL 25 DAL 25 DAL 25 DAL 40 DAL 34 DAL 24 OYS DAL 21 DAL 25 DAL 4 DAL 25 DAL 4 DAL 25 DAL 4 DAL 25 DAL 4 DAL 25 DAL 4 DAL 25 DAL 4 DAL 25 DAL 4 DAL 25 DAL 4 DAL 25 DAL 25 DAL 4 DAL 25 DAL 25 DAL 25 DAL 25 DAL 25 DAL 25 DAL 25 DAL 25	4/7 11/65 2/0 3/6 3/2 3/-7 15/59 1/-1 5/32 5/20 3/-3 8/55 3/-5 3/-5 3/-9 9/24 7/28 5/18 7/22 9/81 6/62 3/14	PHI 30 PHI 9 DAL 20 DAL 30 DAL 18 PHI 29 DAL 26 PHI 39 DAL 45 PHI 11 DAL 19 DAL 30 DAL 49 DAL 32 LAC 49 LAC 42 LAC 13 DAL 39	FG FG INT Punt Punt INT FG Half Punt Fumble INT Punt Punt Punt Punt Punt Punt Punt Punt	1 2 3 4 5 6 7 8 9 10 11 12 2 3 4 5 6 7 8 8 9 11 1 1 1 1 1 1 1 1 1 1 1 1 1 1 1	13:22 3:16 1:07 14:14 12:14 9:04 9:05 15:00 8:08 2:50 7:01 1:51 12:58 3:46 8:55 0:16 15:00 5:45 12:48 6:42	9:03 1:21 0:13 13:11 10:37 8:14 0:02 10:56 5:40 12:02 3:14 0:00 8:58 13:28 1:56 0:00 8:59 1:46 9:58 0:00	4:19 1:55 0:54 1:03 1:37 0:50 0:53 4:04 2:28 5:48 3:47 1:51 4:00 5:18 6:59 0:16 6:01 3:59 2:50 6:42	EAGL Kickoff Kickoff INT Punt Punt INT Kickoff Kickoff Punt Punt Punt Punt Punt Punt Funt Punt Punt Punt Punt Punt Punt Punt P	PHI 25 PHI 27 PHI 27 PHI 28 PHI 29 PHI 29 PHI 25 PHI 25 PHI 25 PHI 25 PHI 10 PHI 25 PHI 10 PHI 25 PH	8/75 5/32 4/-1 3/5 3/5 3/2 3/2 8/75 5/90 11/85 5/21 3/-3 8/70 9/89 14/66 1/-1 10/77 8/92 6/75 12/51	DAL 4 DAL 45 DAL 16 PHI 27 PHI 14 DAL 17 DAL 11 DAL 17 PHI 23 DAL 17 DAL 16 DAL 4 LAC 16 DAL 4 LAC 16 DAL 4 LAC 16 DAL 5 DAL 17 DAL 16 DAL 17 DAL 16 DAL 5 DAL 27 DAL 15 DAL 15 DAL 16 DAL 4 LAC 16 DAL 5 DAL 42 DAL 5	Punt TD Punt Punt Punt Punt Punt TD TD TD Funt Game MISS FG Downs FG Half TD TD TD TD TD TD TD TD TD TD TD TD TD
1 1 2 2 3 4 5 6 6 7 7 8 9 9 10 11 12 13 4 15 6 6 7 7 8	15:00 9:03 1:21 0:13 13:11 10:37 8:14 0:02 10:56 5:40 12:02 10:43 3:14 15:00 8:59 1:46 9:58 7:41	13:22 3:16 1:07 14:14 12:14 9:04 0:55 0:00 8:08 2:50 10:43 7:01 1:51 12:58 3:46 8:55 0:16 5:45 12:48 7:41 6:42	1:38 5:47 0:14 0:59 0:57 1:33 7:19 0:02 2:48 2:50 1:19 3:42 1:23 2:02 5:12 4:33 1:40 3:14 3:58 2:17 0:59	COWBI Kickoff Funt MISS FG Punt Punt Punt Punt Kickoff	OYS PHI 37 DAL 26 DAL 20 DAL 24 DAL 25 DAL 12 DAL 25 DAL 25 DAL 40 DAL 24 DAL 24 DAL 25 DAL 40 DAL 34 DAL 24 OYS DAL 21 DAL 25 DAL 41 DAL 25 DAL 42 DAL 25 DAL 41 DAL 25 DAL 41 DAL 25 DAL 4 DAL 33	4/7 11/65 2/0 3/6 3/2 3/-7 15/59 1/-1 5/32 5/20 3/-3 8/55 3/-5 3/9 9/24 5/18 7/22 9/81 6/62 3/14	PHI 30 PHI 9 DAL 20 DAL 30 DAL 30 DAL 18 PHI 29 DAL 26 PHI 39 DAL 45 DAL 45 DAL 45 PHI 11 DAL 19 DAL 30 DAL 30 DAL 32 LAC 49 LAC 2 LAC 13 DAL 39	FG FG INT Punt Punt INT FG Half Punt Fumble INT Punt Punt Punt Punt Punt Punt Punt Punt	1 2 3 4 5 6 7 8 9 10 11 12 1 2 3 4 5 6 7 7 8 9 10 11 12 12 12 13 14 15 16 17 17 18 18 18 18 18 18 18 18 18 18 18 18 18	13:22 3:16 1:07 14:14 12:14 9:04 0:55 15:00 8:08 2:50 7:01 1:51 12:58 3:46 8:55 0:16 15:00 5:45 12:48 6:42	9:03 1:21 0:13 13:11 10:37 8:14 0:02 10:56 5:40 12:02 3:14 0:00 8:58 13:28 1:56 0:00 8:59 1:46 9:58 0:00	4:19 1:55 0:54 1:03 1:37 0:50 0:53 4:04 2:28 3:47 1:51 4:00 5:18 6:59 0:16 6:01 3:59 0:16 6:42	EAGL Kickoff Kickoff INT Punt Punt INT Kickoff Kickoff Punt Punt INT Punt INT Punt INT Punt INT Punt INT Punt INT Punt INT Punt INT Punt Punt Punt Punt Punt Punt Punt Punt	PHI 25 PHI 27 PHI 27 PHI 28 PHI 29 PHI 29 PHI 25 PHI 25 PHI 25 PHI 25 PHI 10 PHI 15 PHI 10 PHI 25 LAC 13 LAC 7 LAC 30 LAC 16 LAC 23 LAC 43 CINS WAS 33 DAL 49	8/75 5/32 4/-1 3/5 3/5 3/2 3/2 8/75 5/90 11/85 5/21 3/-3 8/70 9/89 14/66 1/-1 10/77 8/92 6/75 12/51	DAL 4 DAL 45 DAL 16 PHI 27 PHI 14 DAL 14 DAL 11 DAL 11 DAL 11 DAL 17 PHI 31 PHI 23 DAL 17 DAL 16 DAL 3 DAL 2 DAL 5 DAL 5	TD Punt MISS FG Punt Punt Punt TD TD TD TD Punt Game MISS FG Downs FG Half TD TD TD TD TD TD TD TD TD TD TD TD TD
1 2 3 4 5 6 7 8 9 10 11 12 13	15:00 9:03 1:21 0:13 13:11 10:37 8:14 0:02 10:56 5:40 12:02 10:43 3:14 15:00 8:58 13:28 1:56 8:59 1:46 9:58 7:41	13:22 3:16 1:07 14:14 12:14 9:04 0:55 0:00 8:08 2:50 10:43 7:01 1:51 12:58 3:46 8:55 0:16 5:45 12:48 7:41 6:42	1:38 5:47 0:14 0:59 0:57 1:33 7:19 0:02 2:48 2:50 1:19 3:42 1:23 2:02 5:12 4:33 1:40 3:14 3:58 2:17 0:59	COWBI Kickoff Punt MISS FG Punt Punt Punt Punt Kickoff Funt Kickoff Kickoff Kickoff Kickoff Kickoff Kickoff Kickoff Kickoff Kickoff Kickoff Kickoff Kickoff	OYS PHI 37 DAL 26 DAL 20 DAL 24 DAL 28 DAL 25 DAL 12 DAL 26 DAL 29 DAL 25 DAL 40 DAL 34 DAL 24 OYS DAL 21 DAL 25 DAL 40 DAL 25 DAL 25 DAL 40 DAL 25 DAL 25 DAL 25 DAL 40 DAL 25 DAL 25 DAL 25 DAL 40 DAL 25 DAL 25 DAL 40 DAL 25 DAL 21 DAL 25 DAL 40 DAL 33 DAL 34 DAL 35 DAL 36 DAL 36 DAL 36 DAL 36 DAL 36 DAL 36 DAL 37 DAL 37 DAL 37 DAL 38 DAL 38	4/7 11/65 2/0 3/6 3/2 3/-7 15/59 1/-1 5/32 5/20 3/-3 8/55 3/-5 3/9 9/24 7/28 5/18 7/22 9/81 6/62 3/14	PHI 30 PHI 9 DAL 20 DAL 30 DAL 30 DAL 18 PHI 29 DAL 26 PHI 39 DAL 45 PHI 11 DAL 19 DAL 45 PLI 29 DAL 32 LAC 44 LAC 2 LAC 13 DAL 39 DAL 39 DAL 39 DAL 39	FG FG INT Punt Punt INT FG Half Punt Fumble INT Punt Punt Punt Punt Punt Punt Punt Punt	1 2 3 4 5 6 6 7 8 9 10 11 12 2 3 4 4 5 6 6 7 8 8 1 2 2 3	13:22 3:16 1:07 14:14 12:14 9:04 0:55 15:00 8:08 2:50 7:01 1:51 12:58 3:46 8:55 0:16 15:00 5:45 12:48 6:42	9:03 1:21 0:13 13:11 10:37 8:14 0:02 10:56 5:40 12:02 3:14 0:00 8:58 13:28 1:56 0:00 8:59 1:46 9:58 0:00	4:19 1:55 0:54 1:03 1:37 0:50 0:53 4:04 2:28 5:48 3:47 1:51 4:00 5:18 6:59 2:50 6:42	EAGL Kickoff Kickoff INT Punt Punt INT Kickoff Kickoff Funt Punt INT Punt INT Punt INT Funt Funt Funt Funt Funt Funt Funt Funt	PHI 25 PHI 27 PHI 27 PHI 27 PHI 29 PHI 29 PHI 25 PHI 25 PHI 25 PHI 25 PHI 25 PHI 10 PHI 25 PHI 10 PHI 25 PHI 10 PHI 25 LAC 13 LAC 7 LAC 30 LAC 16 LAC 23 LAC 8 LAC 25 LAC 48 LAC 25 LAC 49 WAS 1	8/75 5/32 4/-1 3/5 3/5 3/2 3/2 3/2 8/75 5/90 11/85 5/21 3/-3 8/70 9/89 14/66 1/-1 10/77 8/92 6/75 12/51	DAL 4 DAL 45 DAL 16 PHI 27 PHI 14 PHI 27 DAL 11 DAL 11 DAL 17 PHI 31 PHI 23 DAL 16 DAL 16 DAL 16 DAL 16 DAL 17 DAL 16 DAL 17 DAL 16 DAL 27 DAL 27 DAL 27 DAL 5 DAL 5	MISS FG Downs FG Half TD TD Funt Game MISS FG Downs FG Half TD TD TD TD TD TD TD TD TD TD TD TD TD
1 1 2 2 3 4 5 6 6 7 7 8 9 9 10 11 12 13 4 15 6 6 7 7 8	15:00 9:03 1:21 0:13 13:11 10:37 8:14 0:02 10:56 5:40 12:02 10:43 3:14 15:00 8:58 13:28 1:56 8:59 1:46 7:41 15:00 10:10 6:01 4:25 1:52	13:22 3:16 1:07 14:14 12:14 9:04 0:55 0:00 8:08 2:50 10:43 7:01 1:51 12:58 3:46 8:55 0:16 5:45 12:48 7:41 6:42	1:38 5:47 0:14 0:59 0:57 1:33 7:19 0:02 2:48 2:50 1:19 3:42 1:23 2:02 5:12 4:33 1:40 3:14 3:14 3:15 1:36 1:36 1:36 1:36 1:00 6:09	COWBI Kickoff Punt MISS FG Punt Punt Punt Kickoff Funt INT Fumble Punt	OYS PHI 37 DAL 26 DAL 20 DAL 24 DAL 28 DAL 25 DAL 12 DAL 25 DAL 40 DAL 24 OYS DAL 21 DAL 25 DAL 41 DAL 25 DAL 41 DAL 25 DAL 41 DAL 33 DAL 34 DAL 25 DAL 4 DAL 33 DAL 34 DAL 25 DAL 4 DAL 33 DAL 34 DAL 19 DAL 25 DAL 4 DAL 35 DAL 4 DAL 36 DAL 37 DAL 38 DAL 39 DAL 31 DAL 34 DAL 39 DAL 35 DAL 40 DAL 36 DAL 36 DAL 37 DAL 37 DAL 38 DAL 38 DAL 39 DAL 35 DAL 36 DAL 36 DAL 36 DAL 37 DAL 37 DAL 37 DAL 38 DA	4/7 11/65 2/0 3/6 3/2 3/-7 15/59 1/-1 5/32 5/20 3/-3 8/55 3/-5 3/-5 3/-9 9/24 7/28 5/18 7/22 9/81 6/62 3/14	PHI 30 PHI 9 DAL 20 DAL 30 DAL 18 PHI 29 DAL 26 DAL 45 DAL 45 PHI 11 DAL 19 DAL 30 DAL 49 DAL 32 LAC 49 LAC 44 LAC 24 UAC 32 DAL 39 DAL 39	FG FG INT Punt Punt INT FG Half Punt Fumble INT Punt Punt Punt Punt Punt Punt Punt Punt	1 2 3 4 5 6 7 8 9 10 11 12 2 3 4 5 6 7 8 9	13:22 3:16 1:07 14:14 12:14 9:04 0:55 15:00 8:08 8:08 2:50 7:01 1:51 12:58 3:46 8:55 0:16 15:00 5:45 12:48 6:42	9:03 1:21 0:13 13:11 10:37 8:14 0:02 10:56 5:40 12:02 3:14 0:00 8:58 13:28 13:28 13:28 13:66 0:00 8:59 1:46 0:00	4:19 1:55 0:54 1:03 1:37 0:50 0:53 4:04 2:28 3:47 1:51 4:00 5:18 6:59 0:16 6:01 3:59 0:16 6:01 3:14 2:51 1:33 1:00 1:43	EAGL Kickoff Kickoff INT Punt Punt Punt Kickoff Funt Punt INT Punt Funt Funt Funt Punt Punt Funt Punt Punt Funt Punt Funt Punt Funt Funt Funt Funt Funt Funt Kickoff INT Funt Funt Kickoff INT Funt Funt Funt Kickoff INT	PHI 25 PHI 27 PHI 27 PHI 27 PHI 29 PHI 29 PHI 25 PHI 25 PHI 25 PHI 25 PHI 25 PHI 10 PHI 10 PHI 15 PHI 10 PHI 25 LAC 13 LAC 7 LAC 16 LAC 23 LAC 43 WAS 33 DAL 49 WAS 1 WAS 18 WAS 25	8/75 5/32 4/-1 3/5 3/5 3/2 3/2 8/75 5/90 11/85 5/21 3/-3 8/70 9/89 14/66 1/-1 10/77 8/92 6/75 12/51	DAL 4 DAL 45 DAL 16 PHI 27 PHI 14 DAL 44 PHI 27 DAL 11 DAL 11 DAL 17 PHI 31 PHI 23 DAL 17 DAL 16 DAL 17 DAL 16 DAL 17 DAL 16 DAL 3 DAL 20 DAL 5 DAL 42 DAL 5 DAL 44 WAS 24 WAS 28	TD Punt MISS FG Punt Punt Punt TD TD TD TD Punt Game MISS FG Downs FG Half TD TD TD TD TD TD TD TD TD TD TD TD TD
1 2 3 4 5 6 6 7 8 9 10 11 12 13 13 1 2 3 4 4 5 6 6 7 8 8 1 1 2 3 3 4 4 1 1 2 3 3 4 4 1 1 2 1 3 1 1 2 1 3 1 1 2 1 3 1 1 2 1 3 1 1 2 1 3 1 1 1 2 1 3 1 1 1 1	15:00 9:03 1:21 0:13 13:11 10:37 8:14 0:02 10:56 5:40 12:02 10:43 3:14 15:00 8:59 1:46 9:58 7:41 15:00 10:10 6:01 4:25 9:43	13:22 3:16 1:07 14:14 12:14 9:04 0:55 0:00 8:08 2:50 10:43 7:01 1:51 12:58 3:46 8:55 0:16 5:45 12:48 7:41 6:42	1:38 5:47 0:14 0:59 0:57 1:33 7:19 0:02 2:48 2:50 1:19 3:42 1:23 2:02 5:12 4:33 3:14 3:58 2:17 0:59	COWBI Kickoff Punt MISS FG Punt Punt Punt Punt Kickoff Funt COWBI Kickoff Funt Fumble	OYS PHI 37 DAL 26 DAL 20 DAL 24 DAL 28 DAL 25 DAL 12 DAL 25 DAL 40 DAL 34 DAL 24 OYS DAL 21 DAL 25 DAL 21 DAL 25 DAL 21 DAL 25 DAL 40 DAL 25 DAL 21 DAL 25 DAL 41 DAL 25 DAL 41 DAL 33 DAL 34 DAL 34 DAL 34 DAL 35 DAL 41 DAL 25 DAL 45 DAL 25 DAL 45 DAL 25 DAL 47 DAL 25 DAL 47 DAL 36 DAL 37 DAL 37 DAL 37 DAL 38	4/7 11/65 2/0 3/6 3/2 3/-7 15/59 1/-1 5/32 5/20 3/-3 8/55 3/-5 3/9 9/24 7/28 5/18 7/22 9/81 6/62 3/14	PHI 30 PHI 9 DAL 20 DAL 30 DAL 30 DAL 18 PHI 29 DAL 26 PHI 39 DAL 45 DAL 45 DAL 45 PHI 11 DAL 19 DAL 30 DAL 42 LAC 2 LAC 44 LAC 2 LAC 13 DAL 39 DAL 39 DAL 25 WAS 42 WAS 6	FG FG INT Punt Punt INT FG Half Punt Fumble INT Punt Punt Punt Punt Punt Punt Punt Punt	1 2 3 4 5 6 6 7 8 8 9 10 11 12 2 3 4 4 5 6 6 7 8 8 9 10 11 12 1 1 1 1 1 1 1 1 1 1 1 1 1 1 1	13:22 3:16 1:07 14:14 12:14 9:04 0:55 15:00 8:08 2:50 7:01 1:51 12:58 3:46 8:55 0:16 15:00 5:45 12:48 6:42 13:24 8:52 3:25 10:43 5:29 3:46	9:03 1:21 0:13 13:11 10:37 8:14 0:02 10:56 5:40 12:02 3:14 0:00 8:58 13:28 1:56 0:00 8:59 1:46 9:58 0:00	4:19 1:55 0:54 1:03 1:37 0:50 0:53 4:04 2:28 5:48 3:47 1:51 4:00 5:18 6:59 0:16 6:01 3:59 6:42 3:14 2:51 1:33 1:00 1:43 2:47	EAGL Kickoff Kickoff INT Punt Punt INT Kickoff Kickoff Punt Punt INT Punt INT Punt INT Punt INT Punt INT Punt CHARG Punt Punt Punt Punt Funt Funt Funt Funt Kickoff INT REDSi Kickoff	PHI 25 PHI 27 PHI 27 PHI 28 PHI 29 PHI 29 PHI 29 PHI 25 PHI 25 PHI 10 PHI 25 PHI 10 PHI 25 PHI 10 PHI 25 PHI 10 PHI 25 LAC 13 LAC 7 LAC 30 LAC 16 LAC 23 LAC 8 LAC 23 LAC 43 WAS 33 DAL 49 WAS 1 WAS 18 WAS 25 WAS 25	8/75 5/32 4/-1 3/5 3/5 3/2 3/2 8/75 5/90 11/85 5/21 3/-3 8/70 9/89 14/66 1/-1 10/77 8/92 6/75 12/51	DAL 4 DAL 45 DAL 16 PHI 27 PHI 14 DAL 11 DAL 11 DAL 11 DAL 17 PHI 31 PHI 23 DAL 16 DAL 3 DAL 26 DAL 3 DAL 5 DAL 5	MISS FG Punt Punt Punt Punt TD TD TD TD Punt Game MISS FG Half TD TD TD TD TD TD TD TD TD TD TD TD TD
1 2 3 4 5 6 6 7 8 9 10 11 12 13 13 1 2 3 4 4 5 6 6 7 8 8 1 1 2 3 3 4 4 1 1 2 3 3 4 4 1 1 2 1 3 1 1 2 1 3 1 1 2 1 3 1 1 2 1 3 1 1 2 1 3 1 1 1 2 1 3 1 1 1 1	15:00 9:03 1:21 0:13 13:11 10:37 8:14 0:02 10:56 5:40 12:02 10:43 3:14 15:00 8:58 13:28 1:56 8:59 1:46 9:58 7:41 15:00 10:10 6:01 4:25 1:59	13:22 3:16 1:07 14:14 12:14 9:04 0:55 0:00 8:08 2:50 10:43 7:01 1:51 12:58 3:46 8:55 0:16 5:45 12:48 7:41 6:42 13:24 8:52 4:25 3:25 10:43	1:38 5:47 0:14 0:59 0:57 1:33 7:19 0:02 2:48 2:50 1:19 3:42 1:23 2:02 5:12 4:33 1:40 3:14 3:58 2:17 0:59	COWBI Kickoff Punt MISS FG Punt Punt Punt Punt Kickoff	OYS PHI 37 DAL 26 DAL 20 DAL 24 DAL 28 DAL 25 DAL 12 DAL 26 DAL 29 DAL 25 DAL 40 DAL 34 DAL 24 OYS DAL 21 DAL 25 DAL 21 DAL 25 DAL 40 DAL 34 DAL 24	4/7 11/65 2/0 3/6 3/2 3/-7 15/59 1/-1 5/32 5/20 3/-3 8/55 3/-5 3/-5 3/9 9/24 7/28 5/18 7/22 9/81 6/62 3/14	PHI 30 PHI 9 DAL 20 DAL 30 DAL 30 DAL 18 PHI 29 DAL 26 PHI 39 DAL 45 PHI 11 DAL 19 DAL 30 DAL 49 DAL 32 LAC 44 LAC 2 LAC 43 DAL 39 DAL 39 DAL 39 DAL 39 DAL 39 DAL 39 DAL 39 DAL 39 DAL 39 DAL 39 DAL 39 DAL 39 DAL 39 DAL 39 DAL 39 DAL 39 DAL 39 DAL 39 DAL 49 DAL 29 DAL 4 DAL 25 WAS 8 WAS 6 DAL 49	FG FG INT Punt Punt INT FG Half Punt Fumble INT Punt Punt Punt Punt Punt Punt Punt Punt	1 2 3 4 5 6 7 8 9 10 11 12 1 2 3 4 4 5 6 6 7 8 8 1 2 2 3 4 4 5 6 6 7	13:22 3:16 1:07 14:14 12:14 9:04 0:55 15:00 8:08 2:50 7:01 1:51 12:58 3:46 8:55 0:16 15:00 5:45 12:48 6:42 13:24 8:52 3:25 10:43 5:29 3:46 15:00	8:58 1:26 0:00 10:10 8:58 10:00 8:59 1:46 9:58 0:00 8:59 1:46 9:58 0:00 10:10 6:01 1:52 9:43 3:46 9:59 12:01	4:19 1:55 0:54 1:03 1:37 0:50 0:53 4:04 2:28 5:48 3:47 1:51 4:00 5:18 6:59 0:16 6:01 3:59 2:50 6:42	EAGL Kickoff Kickoff INT Punt Punt INT Kickoff Kickoff Punt Punt INT Punt INT Punt INT Punt INT Punt Funt Punt Funt Punt Funt Punt Funt Funt Funt Kickoff Funt Kickoff Funt Kickoff Kickoff Kickoff Kickoff Kickoff Kickoff	PHI 25 PHI 27 PHI 27 PHI 27 PHI 29 PHI 29 PHI 25 PHI 25 PHI 25 PHI 25 PHI 25 PHI 25 PHI 10 PHI 25 PHI 10 PHI 25 PHI 10 PHI 25 LAC 13 LAC 7 LAC 30 LAC 16 LAC 23 LAC 8 LAC 23 LAC 8 LAC 23 LAC 43 WAS 33 DAL 49 WAS 1 WAS 18 WAS 25 WAS 30	8/75 5/32 4/-1 3/5 3/5 3/2 3/2 3/2 8/75 5/90 11/85 5/21 3/-3 8/70 9/89 14/66 1/-1 10/77 8/92 6/75 12/51	DAL 4 DAL 45 DAL 16 PHI 27 PHI 14 PHI 27 DAL 11 DAL 11 DAL 11 DAL 17 PHI 31 PHI 23 DAL 16 DAL 3 DAL 27 DAL 42 DAL 5 DAL 43 DAL 16 WAS 9 WAS 24 WAS 28 DAL 49 DAL 49	MISS FG Downs FG Half TD TD Funt Game MISS FG Downs FG Half TD TD TD TD TD TD TD TD TD TD TD TD TD
1 2 3 4 5 6 6 7 8 9 10 11 12 13 13 1 2 3 4 4 5 6 6 7 8 8 1 1 2 3 3 4 4 1 1 2 3 3 4 4 1 1 2 1 3 1 1 2 1 3 1 1 2 1 3 1 1 2 1 3 1 1 2 1 3 1 1 1 2 1 3 1 1 1 1	15:00 9:03 1:21 0:13 13:11 10:37 8:14 0:02 10:56 5:40 12:02 10:43 3:14 15:00 8:58 13:28 1:56 8:59 1:46 9:58 7:41 15:00 6:01 4:25 1:52 9:43 0:02 10:43 10:43 10:46 10:40	13:22 3:16 1:07 14:14 12:14 9:04 0:55 0:00 8:08 2:50 10:43 7:01 1:51 12:58 3:46 8:55 0:16 5:45 12:48 7:41 6:42 13:24 8:52 3:25 10:43 5:29 0:00 10:43	1:38 5:47 0:14 0:59 0:57 1:33 7:19 0:02 2:48 2:50 1:19 3:42 1:23 2:02 5:12 4:33 1:40 3:14 3:58 2:17 0:59	COWBI Kickoff Punt MISS FG Punt Punt Punt Punt Kickoff Kickoff Kickoff Kickoff Kickoff Kickoff Kickoff Kickoff Kickoff Kickoff MISS FG Downs Kickoff Kickoff Kickoff Kickoff Kickoff Kickoff Kickoff Fickoff Kickoff Kickoff Fickoff Kickoff Fickoff Kickoff Fickoff Fickoff Punt Fumble Fumble Kickoff Punt Fumble Funt Fumble Funt	OYS PHI 37 DAL 26 DAL 20 DAL 24 DAL 28 DAL 25 DAL 12 DAL 26 DAL 29 DAL 25 DAL 40 DAL 34 DAL 25 DAL 25 DAL 34 DAL 25 DAL 25 DAL 25 DAL 26 DAL 27 DAL 25 DAL 26 DAL 27 DAL 25 DAL 26 DAL 27 DAL 25 DAL 26 DAL 27 DAL 25 DAL 33 DAL 34 DAL 35 DAL 36 DAL 36 DAL 37 DAL 37 DAL 37 DAL 38 DAL 38 DAL 39 DAL 36 DAL 36 DAL 37 DAL 37 DAL 37 DAL 38 DAL 38 DAL 38 DAL 38 DAL 38 DAL 38 DAL 38 DAL 38 DAL 38 DAL 39 DAL 35 DAL 36 DAL 36 DAL 37 DAL 37 DAL 37 DAL 38 DAL 3	4/7 11/65 2/0 3/6 3/2 3/-7 15/59 1/-1 5/32 5/20 3/-3 8/55 3/-5 3/9 9/24 7/28 5/18 7/22 9/81 6/62 3/14 3/4 3/-6 3/9 3/1 11/59 7/13 6/24 5/18	PHI 30 PHI 9 DAL 20 DAL 30 DAL 30 DAL 18 PHI 29 DAL 26 PHI 39 DAL 45 DAL 45 DAL 45 PHI 11 DAL 19 DAL 30 DAL 49 DAL 32 LAC 44 LAC 2 LAC 13 DAL 39 DAL 39 DAL 39 DAL 39 DAL 39 DAL 39 DAL 39 DAL 39 DAL 39 DAL 39 DAL 39 DAL 39 DAL 39 DAL 39 DAL 39 DAL 39 DAL 39 DAL 39 DAL 39	FG FG INT Punt Punt INT FG Half Punt Punt Fumble INT Punt Punt Punt Punt Punt Punt Punt Punt	1 2 3 4 5 6 6 7 8 8 1 2 3 4 5 6 6 7 8 8 1 2 3 4 5 6 6 7 8 8 1 7 8 8 1 7	13:22 3:16 1:07 14:14 12:14 9:04 0:55 15:00 8:08 2:50 7:01 1:51 12:58 3:46 8:55 0:16 15:00 5:45 12:48 6:42 13:24 8:52 10:43 5:29 3:46	9:03 1:21 0:13 13:11 10:37 8:14 0:02 10:56 5:40 12:02 3:14 0:00 8:58 13:28 1:56 0:00 8:59 1:46 9:58 0:00 10:10 6:01 1:52 9:43 3:46 0:59 12:01 5:21	4:19 1:55 0:54 1:03 1:37 0:50 0:53 4:04 2:28 5:48 3:47 1:51 4:00 5:18 6:59 2:50 6:42 3:14 2:51 1:33 1:00 1:43 2:47 2:59 4:44	EAGL Kickoff Kickoff INT Punt Punt Punt Kickoff Kickoff Funt Punt INT Punt Kickoff Funt Punt Funt Funt Punt Punt Funt Funt Funt Funt Funt Kickoff Funt Kickoff Funt Kickoff Kickoff Kickoff Funt Funt Funt Funt Kickoff Funt Funt Funt Funt Funt Funt Funt Funt	ES PHI 25 PHI 27 PHI 22 PHI 29 PHI 25 PHI 25 PHI 25 PHI 25 PHI 25 PHI 10 PHI 25 PHI 10 PHI 25 PHI 10 PHI 25 PHI 10 PHI 25 PHI 10 PHI 25 PHI 25 PHI 10 PHI 25 PHI 10 PHI 25 PHI 10 PHI 25 PHI 10 PHI 25 PHI 10 PHI 25 PHI 10 PHI 25 PHI 10 PHI 25 PHI 10 PHI 25 PHI 10 PHI 25 PHI 10 PHI 25 PHI 10 PHI 25 PHI 10 PHI 25 PHI 10 PHI 25 PHI 10 PHI 25 PHI 10 PHI 25	8/75 5/32 4/-1 3/5 3/5 3/2 3/2 8/75 5/90 11/85 5/21 3/-3 8/70 9/89 14/66 1/-1 10/77 8/92 6/75 12/51 5/24 7/33 3/8 3/1 3/3 9/75	DAL 4 DAL 45 DAL 16 PHI 27 PHI 14 PHI 27 DAL 11 DAL 11 DAL 11 PHI 31 PHI 23 DAL 16 DAL 4 DAL 16 DAL 17 DAL 16 DAL 16 DAL 4 DAL 5 DAL 4 DAL 5 DAL 4 DAL 5 DAL 4 DAL 5 DAL 4 DAL 5 DAL 42 DAL 5 DAL 43 DAL 5 DAL 43 DAL 44 DAL 5 DAL 44 DAL 5 DAL 49 DAL 50 DAL 49 50	MISS FG Downs FG Half TD TD Funt Game MISS FG Downs FG Downs FG Half TD TD TD TD TD TD TD TD TD TD TD TD TD
1 2 3 4 5 6 6 7 8 9 10 11 12 13 13 1 2 3 4 4 5 6 6 7 8 8 1 1 2 3 3 4 4 1 1 2 3 3 4 4 1 1 2 1 3 1 1 2 1 3 1 1 2 1 3 1 1 2 1 3 1 1 2 1 3 1 1 1 2 1 3 1 1 1 1	15:00 9:03 1:21 0:13 13:11 10:37 8:14 0:02 10:56 5:40 12:02 10:43 3:14 15:00 8:58 13:28 1:56 8:59 1:46 9:58 7:41 15:00 10:10 6:01 4:25 1:59	13:22 3:16 1:07 14:14 12:14 9:04 0:55 0:00 8:08 2:50 10:43 7:01 1:51 12:58 3:46 8:55 0:16 5:45 12:48 7:41 6:42 13:24 8:52 4:25 3:25 10:43	1:38 5:47 0:14 0:59 0:57 1:33 7:19 0:02 2:48 2:50 1:19 3:42 1:23 2:02 5:12 4:33 3:14 3:58 2:17 0:59	COWBI Kickoff Punt MISS FG Punt Punt Punt Punt Kickoff	OYS PHI 37 DAL 26 DAL 20 DAL 24 DAL 28 DAL 25 DAL 12 DAL 26 DAL 29 DAL 25 DAL 40 DAL 34 DAL 24 OYS DAL 21 DAL 25 DAL 21 DAL 25 DAL 40 DAL 34 DAL 24	4/7 11/65 2/0 3/6 3/2 3/-7 15/59 1/-1 5/32 5/20 3/-3 8/55 3/-5 3/-5 3/9 9/24 7/28 5/18 7/22 9/81 6/62 3/14	PHI 30 PHI 9 DAL 20 DAL 30 DAL 30 DAL 18 PHI 29 DAL 26 PHI 39 DAL 45 PHI 11 DAL 19 DAL 30 DAL 49 DAL 32 LAC 44 LAC 2 LAC 43 DAL 39 DAL 39 DAL 39 DAL 39 DAL 39 DAL 39 DAL 39 DAL 39 DAL 39 DAL 39 DAL 39 DAL 39 DAL 39 DAL 39 DAL 39 DAL 39 DAL 39 DAL 39 DAL 49 DAL 29 DAL 4 DAL 25 WAS 8 WAS 6 DAL 49	FG FG INT Punt Punt FG Half Punt Fumble INT Punt Punt Punt Punt Punt Punt Punt Punt	1 2 3 4 5 6 7 8 9 10 11 12 3 3 4 4 5 6 6 7 8 8 9 10 10 10 10 10 10 10 10 10 10 10 10 10	13:22 3:16 1:07 14:14 12:14 9:04 0:55 15:00 8:08 2:50 7:01 1:51 12:58 3:46 8:55 0:16 15:00 5:45 12:48 6:42 13:24 8:52 3:25 10:43 5:29 3:46 15:00	8:58 1:26 0:00 10:10 8:58 10:00 8:59 1:46 9:58 0:00 8:59 1:46 9:58 0:00 10:10 6:01 1:52 9:43 3:46 9:59 12:01	4:19 1:55 0:54 1:03 1:37 0:50 0:53 4:04 2:28 5:48 3:47 1:51 4:00 5:18 6:59 0:16 6:01 3:59 2:50 6:42	EAGL Kickoff Kickoff INT Punt Punt INT Kickoff Kickoff Punt Punt INT Punt INT Punt INT Punt INT Punt Funt Punt Funt Punt Funt Punt Funt Funt Funt Kickoff Funt Kickoff Funt Kickoff Kickoff Kickoff Kickoff Kickoff Kickoff	PHI 25 PHI 27 PHI 27 PHI 27 PHI 29 PHI 29 PHI 25 PHI 25 PHI 25 PHI 25 PHI 25 PHI 25 PHI 10 PHI 25 PHI 10 PHI 25 PHI 10 PHI 25 LAC 13 LAC 7 LAC 30 LAC 16 LAC 23 LAC 8 LAC 23 LAC 8 LAC 23 LAC 43 WAS 33 DAL 49 WAS 1 WAS 18 WAS 25 WAS 30	8/75 5/32 4/-1 3/5 3/5 3/2 3/2 3/2 8/75 5/90 11/85 5/21 3/-3 8/70 9/89 14/66 1/-1 10/77 8/92 6/75 12/51	DAL 4 DAL 45 DAL 16 PHI 27 PHI 14 PHI 27 DAL 11 DAL 11 DAL 11 DAL 17 PHI 31 PHI 23 DAL 16 DAL 3 DAL 27 DAL 42 DAL 5 DAL 43 DAL 16 WAS 9 WAS 24 WAS 28 DAL 49 DAL 49	MISS FG Downs FG Half TD TD Funt Game MISS FG Downs FG Half TD TD TD TD TD TD TD TD TD TD TD TD TD
1 1 2 2 3 4 4 5 6 6 7 7 8 8 9 9 1 1 2 2 3 3 4 4 5 6 6 7 7 8 8 9 9 1 1 2 3 3 4 4 5 6 6 7 7 8 8 9 9 1 1 2 3 3 4 4 5 6 6 7 8 8 9 9 1 1 2 3 3 4 4 5 6 6 7 7 8 8 9 9 1 1 1 2 3 3 4 4 5 6 6 7 7 8 8 9 9 1 1 1 2 3 3 4 4 5 6 6 7 7 8 8 9 9 1 1 1 1 1 1 1 1 1 1 1 1 1 1 1 1	15:00 9:03 1:21 0:13 13:11 10:37 8:14 0:02 10:56 5:40 12:02 10:43 3:14 15:00 8:58 13:28 1:56 8:59 1:46 8:59 1:41 15:00 10:10 6:01 4:25 1:52 9:43 0:59 12:01 5:21	13:22 3:16 1:07 14:14 12:14 9:04 0:55 0:00 8:08 2:50 10:43 7:01 1:51 12:58 3:46 8:55 0:16 5:45 12:48 7:41 6:42 13:24 8:52 4:25 3:25 10:43 5:29 0:00 10:05 14:53	1:38 5:47 0:14 0:59 0:57 1:33 7:19 0:02 2:48 2:50 1:19 3:42 1:23 2:02 5:12 4:33 1:40 3:14 3:14 3:14 3:15 1:36 1:36 1:36 1:36 1:36 1:56 5:28	COWBI Kickoff Punt MISS FG Punt Punt Punt Kickoff Kickoff Kickoff Kickoff Kickoff Kickoff Kickoff Kickoff Kickoff Kickoff Kickoff Kickoff Kickoff Kickoff MISS FG Downs Kickoff Kickoff Kickoff Kickoff Kickoff Kickoff Funt INT Fumble Punt Fumble Punt Punt	OYS PHI 37 DAL 26 DAL 20 DAL 24 DAL 28 DAL 25 DAL 12 DAL 25 DAL 40 DAL 24 OYS DAL 21 DAL 25 DAL 21 DAL 25 DAL 33 DAL 34 DAL 25 DAL 40 DAL 35 DAL 31 DAL 25 DAL 41 DAL 33 DAL 34 DAL 25 DAL 41 DAL 25 DAL 41 DAL 25 DAL 41 DAL 25 DAL 41 DAL 25 DAL 25 DAL 41 DAL 25 DAL 25 DAL 41 DAL 25 DAL 25 DAL 25 DAL 31 DAL 16	4/7 11/65 2/0 3/6 3/2 3/-7 15/59 1/-1 5/32 5/20 3/-3 8/55 3/-5 3/9 9/24 7/28 5/18 7/22 9/81 6/62 3/14 3/4 3/-6 3/9 3/1 11/59 7/13 6/24 5/18	PHI 30 PHI 9 DAL 20 DAL 30 DAL 18 PHI 29 DAL 25 DAL 45 DAL 45 PHI 11 DAL 19 DAL 30 DAL 49 DAL 32 LAC 49 LAC 44 LAC 24 VAS 42 WAS 42 WAS 8 WAS 6 DAL 43 WAS 13	FG FG INT Punt Punt INT FG Half Punt Punt Fumble INT Punt Punt Punt Punt Punt Punt Punt TD INT INT INT INT FG D D D S FG FG D S FG FG FG FG FG FG FG FG FG FG FG FG FG	1 2 3 4 5 6 7 8 9 10 11 12 2 3 4 4 5 6 7 8 8 9 10 7 8 8 9 10 10 10 10 10 10 10 10 10 10 10 10 10	13:22 3:16 1:07 14:14 12:14 9:04 0:55 15:00 8:08 8:08 2:50 7:01 1:51 12:58 3:46 15:00 5:45 12:48 6:42 13:24 8:52 3:25 10:43 10:43 10:05 10	9:03 1:21 0:13 13:11 10:37 10:22 10:56 5:40 12:02 3:14 0:00 8:58 13:28 13:28 13:28 13:66 0:00 8:59 1:46 0:00 10:10 6:01 1:58 0:00	4:19 1:55 0:54 1:03 1:37 0:50 0:53 4:04 2:28 3:47 1:51 4:00 5:18 6:59 0:16 6:01 3:59 0:16 6:01 3:59 0:16 1:43 2:47 2:51 1:33 1:00 1:43 2:47 2:59 4:44 3:25	EAGL Kickoff Kickoff INT Punt Punt Punt Kickoff Punt Punt Punt INT Punt CHARG Punt Punt Punt Punt Punt Funt Punt Funt Punt Kickoff INT REDSP Punt Punt Kickoff	PHI 25 PHI 27 PHI 27 PHI 27 PHI 27 PHI 27 PHI 25 PHI 25 PHI 25 PHI 25 PHI 25 PHI 10 PHI 10 PHI 15 PHI 10 PHI 25 LAC 13 LAC 7 LAC 30 LAC 16 LAC 23 LAC 43 WAS 33 DAL 49 WAS 1 WAS 18 WAS 25 WAS 26 WAS 26 WAS 26 WAS 26 WAS 30 WAS 24 WAS 13	8/75 5/32 4/-1 3/5 3/5 3/2 3/2 8/75 5/90 11/85 5/21 3/-3 8/70 9/89 14/66 1/-1 10/77 8/92 6/75 12/51 5/24 7/33 3/8 3/1 3/3 9/75 6/21 6/26 9/87	DAL 4 DAL 45 DAL 16 PHI 27 PHI 14 DAL 14 DAL 11 DAL 11 DAL 17 PHI 31 PHI 23 DAL 17 DAL 16 DAL 6 DAL 17 DAL 16 DAL 16 DAL 16 DAL 3 DAL 16 WAS 24 WAS 24 WAS 28 DAL 20 DAL 49 50 DAL 14	TD Punt Punt TD TD TD TD TD TD TD TD TD TD TD TD TD

						2017	SEAS	ON DR	IVI	E C	HAR	TS, c	ont.					
Drive	Time Start	Time End	Elapsed Time	How Ball Obtained	Start Yd. Line		Last Yd. Line	Result		Drive	Time Start	Time End	Elapsed Time	How Ball Obtained	Start Yd. Line	Plays/ Yards	Last Yd. Line	Result
5	Totalt	12	1	COWE		1	1.0.20	rtocait	l	51110	Total t	120	1	GIAN		1.0.00	1. 0. 20	i toodit
1	15:00	7:14	7:46	Kickoff	DAL 24	16/73	NYG 3	FG	7	1	7:14	12:50	9:24	Kickoff	NYG 17	17/62	DAL 21	FG
2	12:50	9:41	3:09	Kickoff	DAL 30	8/35	NYG 35	MISS FG	2	2	9:41	7:52	1:49	MISS FG	NYG 43	4/20	DAL 37	Punt
3	7:52	6:24	1:28	Punt	DAL 20	3/6	DAL 26	Punt		3	6:24	2:07	4:17	Punt	NYG 32	8/68	DAL 1	TD
4	2:07	1:38	0:29	Kickoff	DAL 25	4/75	50	TD	4	4	1:38	0:15	1:23	Kickoff	NYG 24	5/21	NYG 45	Punt
5	0:15	0:00	0:15	Punt	DAL 15	1/-1	DAL 15	Half		5	15:00	11:02	3:58	Kickoff	NYG 10	8/37	NYG 47	Punt
ô	11:02	9:25	1:37	Punt	DAL 26	3/5	DAL 31	Punt	6	6	9:25	7:27	1:58	Punt	NYG 18	6/27	NYG 45	Punt
7	7:27	2:12	5:15	Punt	DAL 20	10/48	NYG 32	MISS FG	7	7	2:12	0:54	1:18	MISS FG	NYG 40	3/8	NYG 48	Punt
8	0:54	14:03	1:51	Punt	DAL 18	3/9	DAL 27	Punt	8	8	14:03	12:33	1:30	Punt	NYG 31	3/8	NYG 39	Punt
9	12:33	11:05	1:28	Punt	DAL 22	4/20	DAL 42	Punt	9	9	11:05	9:29	1:36	Punt	NYG 20	3/7	NYG 27	Punt
10	9:29	7:38	1:51	Punt	DAL 18	4/82	NYG 20	TD	•	10	7:38	4:33	3:05	Kickoff	NYG 25	8/29	DAL 46	Punt
11	4:33	4:08	0:25	Punt	DAL 12	3/88	DAL 19	TD	1	11	4:08	3:16	0:52	Kickoff	NYG 9	3/15	NYG 24	INT
12	3:16	2:57	0:19	INT	NYG 21	3/21	NYG 15	TD		12	2:57	1:14	1:43	Kickoff	NYG 25	8/24	NYG 49	INT
13	1:14	0:00	1:14	INT	DAL 20	2/-2	DAL 19	Game										





2017 NON-MEDIA GUIDE BIOS



PRO: The Cowboys traded for Bené Benwikere before the start of the 2017 regular season in order to bolster a secondary that saw an influx of youth in the offseason. A fourth-year player, Benwikere was originally drafted by Carolina in the fifth round (148th overall) of the 2014 NFL Draft. He brings 27 games of NFL experience to the Cowboys defensive backfield, and has career totals of 109 tackles, two interceptions, 21 pass breakups, three fumble recoveries and one sack. After playing two-plus seasons with the Panthers, Benwikere was waived on Oct. 7, 2016 and acquired by Miami. He was inactive for three games and then waived by the Dolphins before signing to Miami's practice squad. Benwikere signed with Cincinnati in the 2017 offseason and spent the entire training camp with the Bengals. His zone coverage skills and experience should give him a chance to contribute immediately in the Dallas secondary.

TRANSACTION SUMMARY:

1. Traded to Dallas for a 2019 draft selection.

Traded to Dallas for a 2019 draft selection.

9/2/17: 2/15/17: 11/8/16: 10/7/16: Signed with Cincinnati.

Waived by Miami and signed to Miami's practice squad (11/10). Waived by Carolina and acquired by Miami (10/10). Drafted in the fifth round (148th overall) by Carolina. 5/10/14:

2017 (Cincinnati):

 Signed with Cincinnati as a free agent and spent the entire offseason and training camp with the Bengals before being traded to Dallas. 2016 (Carolina/Miami):

Played in four games for Carolina, totaling 10 tackles, one interception and four pass breakups.

Was released on Oct. 7 and acquired off waivers by the Dolphins, where he was a healthy scratch for three games before being released and added to Miami's practice squad for the remainder of the season.

Intercepted a Trevor Siemian pass in third quarter at Denver (9/8)

Recorded four tackles and a pass defensed against San Francisco (9/18). Tallied four tackles and two passes defensed at Atlanta (10/2).

2015 (Carolina):

2015 (Carolina):
Started four-of-13 games played for the Panthers and registered career-bests in tackles (61), sacks (one) and passes defensed (10) despite missing three games towards the end of the season with a leg injury.
Recorded eight tackles and two pass breakups in the season opener at Jacksonville (9/13).
Registered six tackles and a season-best three passes defensed against Green Bay (11/8).
Made five tackles and recorded his lone-career sack, taking down Kirk Cousins and forcing a fumble, which he recovered, against Washington (11/22).
Was placed on Passon delivered that forcities the forcities and the forcities of th

- Was placed on Reserve/Injured (leg) for the final three games of the regular season, forcing him to miss the Panthers postseason Super Bowl run. **2014 (Carolina):**
- Finished his rookie season with 38 tackles, two fumble recoveries, seven pass breakups and an interception, despite missing six games with an ankle injury

Recorded five tackles, one pass breakup and recovered a fumble in the season opener at Tampa Bay (9/7).
Returned to the filed after missing six games due to an ankle injury and made three tackles and a pass breakup at Minnesota (11/30).
Had his lone interception of the year the following week at New Orleans (12/7) to go along with six tackles.
Started both postseason games for the Panthers, recording three tackles and a pass defensed.

COLLEGE:

Played in 47 games with 30 starts at San Jose State, finishing his career tied for first in school history with 14 interceptions as a two-time All-Conference selection at cornerback with 214 tackles, 22 pass breakups and three forced fumbles on his career resume. First-team All-Mountain West Conference choice as a senior in 2013, starting 11 games and pacing the Spartans with five interceptions and 11

passes defensed. First-team All-Western Athletic Conference selection as a junior in 2012, finishing first in the conference and tied for second in the nation with seven interceptions to go along with four passes defensed and 67 tackles.

Played in 10 games with two starts as a sophomore in 2011, notching 18 tackles, one interception and three passes defensed. As a freshman in 2010, played in 13 games with nine starts and compiled 74 tackles, one interception, four passes defensed and two forced furthers.

- PERSONAL: Attended Serra High School in Gardena, Calif., where he finished first-team all-state and was credited with 65 tackles, five pass break-ups and five interceptions as a senior in 2009.

Three-sport letterwinner played basketball and was a sprinter and jumper in track and field. Majored in sociology at San Jose State.

				Е	BENW	KEF	RE'S	NFL	TOT	ALS								
				DEFENS Sks-	SE Tkl/	QB				INT	TERCEP	TIONS	3		FU	MBLES	REC	
Year Team GP-GS	ST	AT	TT	Yds	ĹŚ	Prs	PBU	FF	No	Yds	Avg	Lg	TD	No	Yds	Avg	Lg	TD
2014 Carolina 10-6	28	10 -	38	0.0(0)	0(0)	2	7	1	1	0	$0.\check{0}$	0	0	2	6	3.0	6	0
2015 Carolina 13-4	52	9 -	61	1.0(-9)	3(-8)	0	10	1	0	0	0.0	0	0	1	0	0.0	0	0
2016 Carolina 4-4	9	1 -	10	0.0(0)	1(-1)	0	4	0	1	1	1.0	1	0	0	0	0.0	0	0
Miami0-0	0	0 -	0	0.0(0)	Ò(O)	0	0	0	0	0	0.0	0	0	0	0	0.0	0	0_
Totals27-14	89	20 -	109	1.0(-9)	4(-9)	2	21	2	2	1	0.5	1	0	3	6	2.0	6	0
Playoffs 2014 Carolina2-2	2	1 -	3	0.0(0)	0(0)	0	1	0	0	0	0.0	0	0	0	0	0.0	0	0

					NIKER	E'S C	AREER G	AME-BY-GAME						
Game	ST		4 (C TT	arolina) Sks- Yds	Tkl/ Ls	QB Prs	PBU	Game	ST	2015 (Card	olina) cont Sks- Yds	t. Tkl/ Ls	QB Prs	PBU
W-@ TB 9/7 W-Det 9/14 L-Pit 9/21 L-@ Bal 9/28 W-Chi 10/5 T-@ Cin 10/12	5 0 3 0 2	0 - 1 - 1 - 2 - 1 - INA	5 1 4 2 3 CTIV	e/Injured	-Ankle	1 1	1 2	W-@ Dal 11/26 W- @ NO 12/6 W- Atl 12/13 W-@ NYG 12/20 L-@Atl 12/27 . W- TB 1/3	5 4 4	0 - 5 1 - 5 0 - 4 RESERVI RESERVI RESERVI	E/INJURED E/INJURED E/INJURED	1(-1) -LEG -LEG -LEG		1
L-@ GB 10/19 L-Sea 10/26 L-NO 10/30 L-@ Phi 11/10 L-Atl 11/16 L-@ Min 11/30 W-@ NO 12/7	2 4	INA INA INA	CTIV CTIV CTIV	E/INJURED E/INJURED E/INJURED E/INJURED E/INJURED	-Ankle -Ankle -Ankle		1	Totals Playoffs W- Sea 1/17/16 W-Ari 1/28/16 L-@Den 2/7/16 Totals	52	RESERVI	E/INJURED E/INJURED E/INJURED	-LEG		10
W- TB 12/14 W-Cle 12/21 W-@ Atl 12/28 Totals	4 3 5	0 – 0 – 2 –	3 7 38			2	2 1 7	Game L-@ Den 9/8	ST 2 3	2016 (C AT TT 0 - 2	arolina) Sks- Yds	Tkl/ Ls	QB Prs	PBU
Playoffs W- Ari 1/3/14 . L-@ Sea 1/10/14 Totals	1 4 1 2	0 - 1 - 1 -	1 2 3				1 1	W-SF 9/18 L- Min 9/25 L-@ Atl 10/2 Totals	3 0 4 9	$ \begin{array}{rrr} 1 - & 4 \\ 0 - & 0 \\ 0 - & 4 \\ \hline 1 - & 10 \end{array} $		1(-1)		1 2 4
Game W-@ Jac 9/13 W-Hou 9/20 W-NO 9/27 W-@ TB 10/4. W-@ Sea 10/18 W-Phi 10/25 W-Ind 11/2 W- GB 11/8 W-@ Ten 11/15 W-Was 11/22 .	ST 7 5 4 1 2 3 6 3 3 5	201 AT 1 - 1 - 0 - 0 - 0 - 2 - 3 - 0 - 0 -	TT 8651238635	arolina) Sks- Yds	Tkl/ Ls 1(-3)	QB Prs	PBU 2 1 1 2 3	W- Pit 10/16 W- Buf 10/23 W- NYJ 11/6 W-@SD 11/13 W-@ LA 11/20 W-SF 11/27 L-@ Bal 12/4 W-Ari 12/11 W-@ NYJ 12/17 W-@ Buf 12/24 L-NE 1/1		PRACTIC PRACTIC PRACTIC PRACTIC PRACTIC PRACTIC	TIVE ´ TIVE			



PRO: The Dallas Cowboys brought back veteran linebacker Justin Durant to infuse some leadership and add depth at the second level of their defense in 2017. The Cowboys originally landed Justin Durant through free agency in 2013. Durant, an 11th-year pro, first came to Dallas after starting 68 of his 79 career games, playing in both Jacksonville (2007-10) and Detroit (2011-12). He started six of the 10 games he played in 2013, missing five games with a hamstring injury that landed him on Reserve/Injured, and tallied 30 tackles. He was named a team captain for Dallas in 2014 but was injured and only played in six games, making 59 tackles and four tackles for loss. Durant signed with Atlanta in 2015, and was a solid presence in their defense, playing in 13 games and tallying 82 tackles. He returned to Dallas in 2016 and put up good numbers on defense, posting 54 tackles, six pressures and a sack. A former second round draft pick (48th overall) by Jacksonville in 2007, Durant has started 92-of-121 games played and has recorded 809 tackles, 4.5 sacks, 32 tackles for loss, 23 pass breakups and three interceptions over his career.

TRANSACTION SUMMARY:

7/20/17: 7/18/16: 2/8/16: Signed a one-year contract with Dallas. Signed a one-year contract with Dallas. Released by Atlanta.

3/10/15: 10/29/14: 12/17/13: Signed with Atlanta as an unrestricted free agent. Placed on Reserve/Injured with an elbow injury. Placed on Reserve/Injured with a hamstring injury

3/27/13: 7/29/11: Signed with Dallas as an unrestricted free agent through 2014.

Signed with Detroit as an unrestricted free agent.

4/28/07: Drafted in the second round (48th overall) by Jacksonville.

2016 (Dallas):

Played in 13 games for the Cowboys, tallying 54 tackles, six pressures, one sack and a tackle for loss. In his return to the Cowboys, was third on the defense with eight stops against the N.Y. Giants (9/11). Einished third on the defense with nine tackles with a pair of hurries at Green Bay (10/16).

Topped 800 career tackles, finishing with three along with a pressure and a breakup against Baltimore (11/20). Logged one tackle in the playoff game against Green Bay (1/15/17).

Played in 13 games and started 12, tallying 77 tackles, three pass breakups and three tackles for loss for the Falcons. Recorded eight tackles and forced a fumble in the season-opening win over Philadelphia (9/14), then racked up a season-high 10 tackles with a pass breakup at the N.Y. Giants (9/21). Picked up nine tackles against Dallas in Week 3 (9/27). Recorded eight tackles in back-to-back weeks at Carolino (10/10).

Recorded eight tackles in back-to-back weeks at Carolina (12/13) and at Jacksonville (12/20). Finished with five tackles in the season finale against New Orleans (1/3/16).

2014 (Dallas):

Finished sixth on the team with 59 tackles, but only appeared in six games before being placed on Reserve/Injured with an elbow injury. Finished second on the defense with 11 tackles along with a quarterback hurry and a breakup against San Francisco (9/7).

Led the team with nine tackles, an interception, a forced fumble and two pass breakups at New Orleans (9/28). Posted a team-high 11 tackles, a tackle for loss, a quarterback hurry and a pass deflection at Seattle (10/12).

Tied the team lead with eight tackles along with a team-high three stops for losses before injuring his arm in the second half against Washington (10/27). 2013 (Dallas):

Started six of the 10 games he played in his first year in Dallas and posted 30 tackles, two for losses, two pressures, a breakup, one forced fumble and a fumble recovery.

Made his Cowboys debut in the season-opening win against the N.Y. Giants (9/8) and finished with three stops.

Posted six tackles and forced a fumble that was recovered by Sean Lee as a part of a defense that held St. Louis (9/22) to 18 first half yards.

Had one tackle and recovered a fumble for a return of five yards in his return to Detroit (10/27).

- Tallied seven tackles, one for a loss and a breakup before an injured hamstring sidelined him in the third quarter at New Orleans (11/10).
- Tallied seven tackles, one for a loss and a breakup before an injured hamstring sidelined him in the third quarter at New Orleans (11/10). Returned to action after missing three games (hamstring) and tallied two tackles, one for a loss, before re-injuring his hamstring in the second quarter against Green Bay (12/15). Did not return and landed on Reserve/Injured two days later.

 2012 (Detroit):

 Started 14-of-16 games and was second on the defense with 103 tackles to go with a half sack, seven tackles for losses and three breakups. In the home-opening win over St. Louis (9/9), led the team with a season-best 12 tackles, one for a loss.

 Was third on the squad at San Francisco (9/16) with seven stops before posting four solo stops at Tennessee (9/23). Led the Lions for the second time with eight tackles, one for a loss, in the overtime win at Philadelphia (10/14). Second on the team with seven tackles while notching his half sack and a pass breakup at Chicago (10/22). Had seven tackles (second on the team) against Seattle (10/28) before leading the unit for consecutive games with seven tackles against Jacksonville (11/4) and nine at Minnesota (11/11).

 On Thanksgiving Day against Houston (11/22), posted eight stops, one for a loss, and a deflection.

 2011 (Detroit):

 Started 12 of the 13 games he played, missing three games with a concussion, and finished with 68 tackles, one sack, a forced fumble and

Started 12 of the 13 games he played, missing three games with a concussion, and finished with 68 tackles, one sack, a forced fumble and

a pass breakup.

- Part of a defense that gave up 56 rushing yards a season-low road rushing total at Tampa Bay (9/11). In the home opener against Kansas City (9/18), led the defense with 11 tackles. Added six tackles in Detroit's overtime win at Minnesota (9/25). Was inactive with a concussion at Dallas (10/2), against Chicago (10/10) and against San Francisco (10/16). Returned to the starting lineup against Atlanta (10/23) and notched four tackles and a pass breakup. At Denver (10/30) had two tackles while limiting the Broncos to just 117 net passing yards.

Led the defense with seven tackles, with one for a loss, at Chicago (11/30). Posted his first sack of the season to go with three tackles against Green Bay (11/24).

Forced a fumble and tallied seven stops at Oakland (12/18).

Justin Durant, cont.

- Added his second sack of the season with a team-best 11 tackles against San Diego (12/24).
 In the season-finale at Green Bay (1/1/12), led the defense with nine stops.
- In a wild card game at New Orleans (1/7/12), finished with nine tackles.

2010 (Jacksonville):

 Started nine of the 10 games he played, missing six with ankle and groin injuries, and finished the season third on the defense with 99 tackles along with five tackles for losses, three breakups and a fumble recovery.

Tied for the team-high with 11 tackles, with one for a loss, in the opener against Denver (9/12) before posting three tackles, one for a loss, in

11 plays at San Diego (9/19).

Sprained his ankle at the Chargers and missed the next three games but returned against Tennessee (10/18) with 13 tackles. Recovered a fumble to help the Jaguars to the win against Houston (11/14).

 Had his fifth double-digit tackle game of the season with 10 tackles against Cleveland (11/21).
 Suffered a groin injury after posting nine tackles against Oakland (12/12) and was inactive for the remaining three games of the season.
 2009 (Jacksonville):

 Moved from outside linebacker to the middle and started and started for the career-high 13 games, missing three starts due to injury and finished second and the club with 135 tackles posting double digit tackles for the career high 13 games, missing three starts due to injury and finished second and the club with 135 tackles against 10 tackles against Cleveland (11/21). on the club with 135 tackles, posting double-digit tackle figures five times.

Added one sack, an interception, two tackles for losses, three pressures and a forced fumble.

Led the team in the season opener at Indianapolis (9/13) with 14 tackles, then bettered that total the next week with a team-high 15 stops with a forced fumble against Arizona (9/20).

Posted a team-best 10 tackles at Houston (9/27) before finishing the contest against Tennessee (10/4) with nine stops.

- Was inactive at Seattle (10/11) and against St. Louis (10/18) with a hip injury but returned at Tennessee with a career best 17 tackles, playing all 67 snaps.
- Had consecutive nine-tackle games against Kansas City (11/8) and at the N.Y. Jets (11/15) but was inactive against Buffalo (11/22) after suffering a concussion in the Jets game.

 Played at San Francisco (11/29) and tallied eight tackles before adding eight tackles, a sack, an interception and two pressures against Hous-

ton (12/6) to earn AFC Defensive Player of the Week.

Surpassed 100 tackles for the second straight season after racking up 13 stops against Miami (12/13) then finished the season with seven-tackle games at New England (12/27) and at Cleveland (1/3/10).

2008 (Jacksonville):

Started 12-of-14 games played and placed third on the team with 113 tackles. Led the team with seven tackles for lost yardage along with six passes defensed and a pressure. Added three special teams stops.

Named to the USA Today All-Joe Team.

Posted eight stops in the opener at Tennessee (9/7).

Injured his groin in a start against Buffalo (9/14) and missed games at Indianapolis (9/21) and against Houston (9/28). Returned to the field against Pittsburgh (10/5) and notched 10 stops and a pass breakup.

- Started at Denver (10/12) to finish with six tackles, one for a loss, and a breakup.

 Had 11 tackles in a start against Cleveland (10/26) then played all snaps with 12 tackles at Detroit (11/9).

 Posted nine tackles and two special teams stops against Tennessee (11/16) before leading the team with two tackles for losses against Minnesota (11/23).
- Added six tackles and a pressure against Green Bay (12/14) before racking up 10 tackles and a breakup against Indianapolis (12/18). Played the entire game and tallied a season-best 14 tackles in the finale at Baltimore (12/28).

2007 (Jacksonville):

After being selected in the second round (48th overall) in the NFL Draft, started eight of the 13 games he played and recorded 71 tackles, three stops for losses, one sack, and an interception.

Led the team in two postseason starts with 31 tackles.

Led the team in two postseason starts with 31 tackles.

Made his NFL debut as a reserve in the opener against Tennessee (9/9) and notched a pair of special teams tackles.

Earned his first career start against Atlanta (9/16) and had his first six defensive stops.

Took over as the full-time starter against Buffalo (11/25) when Mike Peterson suffered a season-ending injury prior to the game and intercepted his first career pass while leading the team with 11 tackles.

Tallied 11 tackles at Indianapolis (12/2) before posting a then career-best 13 stops at Pittsburgh (12/16).

Had his first career sack, along with a team-best 12 tackles against Oakland (12/23).

Started a wild card playoff game at Pittsburgh (1/5/08) and led the team with 17 tackles - second in team playoff history.

In the AFC Divisional Playoff Game at New England (1/12/08) finished second on the defense with 14 stops.

COLLEGE:

Became the first student/athlete in Mid-Eastern Athletic Conference history to earn MEAC Defensive Player of the Year honors three times Started 39 of the 43 games he played at middle linebacker for Hampton and left second in school history with 353 tackles while adding 10.0

sacks, three fumble recoveries and four interceptions.

PERSONAL:

- Lettered four years in football at Wilson Bay High School in Florence, S.C.
- Member of the all-state team and twice named to the all-area squad as well as a member of the school's national honor society.

Majored in sports management at Hampton.

COMMUNITY:

- 2013 Taste of the NFL: The Ultimate Cowboys Tailgate Party benefiting North Texas Food Bank. 2013-14 Dallas Cowboys U High School Camp.

- Annual Team Holiday Hospital Visits.

 Make-A-Wish Foundation of North Texas.
- Kick Off Luncheon.

DURANT'S NFL TOTALS

				DEFEN		OB				IN [*]	TERCEP	TIONS			FU	MBLES	REC	
Year Team GP-GS	ST	AT	TT	Sks- Yds	Tkl/ Ls	QB Prs	PBU	FF	No	Yds	Avg	Lg	TD	No	Yds	Avg	Lg	TD
2007 Jacksonville 13-8	51	20 -	71	1.0(-6)	3(-7)	5	2	0	1	2	2.0	2	0	0	0	0.0	0	0
2008 Jacksonville 14-12	81	32 –	113	0.0(0)	7(-21)	1	6	0	0	0	0.0	0	0	0	0	0.0	0	0
2009 Jacksonville 13-13	90	45 —	135	1.0(-6)	2(-6)	3	1	1	1	27	27.0	27	0	0	0	0.0	0	0
2010 Jacksonville 10-9	71	28 –	99	0.0(0)	5(-7)	0	3	0	0	0	0.0	0	0	1	0	0.0	0	0
2011 Detroit 13-12	53	15 —	68	1.0(0)	5(-12)	2	1	1	0	0	0.0	0	0	0	0	0.0	0	0
2012 Detroit 16-14	82	21 –	103	0.5(-4)	7(-14)	2	3	0	0	0	0.0	0	0	0	0	0.0	0	0
2013 Dallas10-6	20	10 -	30	0.0(0)	2(-8)	2	1	1	0	0	0.0	0	0	1	5	5.0	5	0
2014 Dallas6-6	40	19 –	59	0.0(0)	4(-6)	2	4	2	1	1	1.0	1	0	1	0	0.0	0	0
2015 Atlanta13-12	55	22 –	77	0.0(0)	Ò(O)	0	2	1	0	0	0.0	0	0	0	0	0.0	0	0
2016 Dallas13-0	33	21 –	54	1.0(-2)	1(-1)	6	4	0	0	0	0.0	0	0	0	0	0.0	0	0
Totals 121-92	576	233 -	809	4.5(-18)	32(-76)	21	23	4	3	30	10.0	27	0	3	5	1.7	5	0
Playoffs																		
2007 Jacksonville 2-2	23	8 –	31	0.0(0)	4(-6)	-	1	0	0	0	0.0	0	0	0	0	0.0	0	0
2011 Detroit 1-1	6	3 -	9	0.0(0)	Ò(-)	-	0	0	0	0	0.0	0	0	2	0	0.0	0	0
2014 Dallas0-0		R	ESERV	E/INJURÉ	D-ELBÒŴ					RES	ERVE/IN	JURED			RES	SERVE/IN	JURED)
2016 Dallas1-0	1	0 -	1	0.0(0)	0(0)	-	0	0	0	0	0.0	0	0	0	0	0.0	0	0
Totals 4-3	30	11 -	41	0.0(0)	4(-6)	-	1	0	0	0	0.0	0	0	2	0	0.0	0	0

			DI	IRANT	'S CA	REER G
			Sks-	t) Tkl/	QB	
ST	AT	TT	Yds	Ls	Prs	PBU
2	4 – 0 –	6		1(-1)		
	ĪN.	ACTI\	/E/INJURED)-Knee		
-	•	_			2	
'		Ĭ		DED	۷	
Ω			L/SUSI LIV			
	2 –	11		1(-4)	2	1
	1 -	13	1.0/.6)	1(0)	4	
6	<u>1 – </u>	7			1	
51	20 –	/1	1.U(-b)	3(-7)	5	2
12	5 –	17		2(-3)		
23	8 –	31		4(-6)		
23	-		cksonville)		
ST	2008 AT	3 (Jac	cksonville Sks- Yds	` '	QB Prs	PBU
	2008 AT 0 - 1 -	3 (Jac TT	Sks- Yds) Tki/ Ls		PBU
ST 8 2	2008 AT 0 - 1 - IN	TT 8 3 ACTIV	Sks-	Tkl/ Ls		
ST 8 2	2008 AT 0 - 1 - IN. 5 -	TT 8 3 ACTIV	Sks- Yds /e/injured	Tkl/ Ls)-Groin)-Groin 1(-9)		PBU
ST 8 2	2008 AT 0 - 1 - IN IN 5 - 0 - 6 - 1 -	TT 8 3 ACTIN ACTIN 10 6 11	Sks- Yds /e/injured	Tkl/ Ls)-Groin)-Groin 1(-9)		
ST 8 2	2008 AT 0 - 1 - IN IN 5 - 0 - 6 - 1 -	TT 8 3 ACTIN ACTIN 10 6 11 9 12	Sks- Yds /e/injured	Tkl/ Ls)-Groin)-Groin 1(-9)		1
ST 8 2	2008 AT 0 - 1 - IN IN 5 - 0 - 6 - 1 -	8 (Jac TT 8 3 ACTIN ACTIN 10 6 11 9 12 9 7	Sks- Yds /e/injured	Tkl/ Ls)-Groin)-Groin 1(-9)		1
ST 8 2	2008 AT 0 - 1 - IN IN 5 - 0 - 6 - 1 -	TT 8 3 ACTIN ACTIN 10 6 11 9 12	Sks- Yds /e/injured	Tkl/ Ls)-Groin)-Groin 1(-9)		1
ST 8 2	2008 AT 0 - 1 - IN IN 5 - 0 - 6 - 1 -	B (Jac TT 8 3 ACTIN ACTIN 10 6 11 9 12 9 7 4 4	Sks- Yds /e/injured	Tkl/ Ls)-Groin)-Groin 1(-9)	Prs	1 1 2 1
ST 8 2 5 6 5 8 8 8 5 2 4 4 7	2008 AT 0 - 1 - IN.IN. 5 - 6 - 1 - 2 - 2 - 3 - 5 - 5 - 6 - 1 - 2 - 3 - 5 - 6 - 6 - 7 - 8 - 8 - 9 - 9 - 9 - 9 - 9 - 9 - 9 - 9	8 (Jac TT 8 3 ACTIN ACTIN 10 6 11 9 12 9 7 4 4 6 10	Sks- Yds /E/INJUREI /E/INJUREI	Tkl/ Ls)-Groin)-Groin 1(-9)	Prs	1 1
ST 8 2 5 6 5 8 8 8 5 2 4 4 7 9	2008 AT 0 - 1 - IN IN IN IN 5 - 6 - 1 - 2 - 2 - 2 - 3 - 3 - 32 - 32 - 32	8 (Jac TT 8 3 ACTIN 10 6 11 9 12 9 7 4 4 6 10 14 113	Sks- Yds /E/INJURED /E/INJURED) Tkl/ Ls)-Groin)-Groin 1(-9) 1(-1) 1(-3) 1(-2) 1(-3) 2(-3)	Prs 1	1 1 2 1 1 1
ST 82 5658885244779 81	2008 AT 0 - 1 - IN. IN. 5 - 0 - 1 - 2 - 2 - 2 - 2 - 3 - 2 - 3 - 2 - 2 - 2	3 (Jac TT 8 3 ACTIV ACTIV 10 6 11 9 12 9 7 4 4 6 10 14 1113 O (Jac	Sks- Yds /E/INJUREI /E/INJUREI	Tkl/ Ls D-Groin 1(-9) 1(-1) 1(-3) 1(-2) 1(-3) 2(-3)	Prs 1	1 1 2 1 1 1
ST 82 56588885244479 81 113	2008 AT 0 - 1 - IN. IN. 5 - 0 - 1 - 2 - 2 - 2 - 2 - 3 - 2 - 3 - 2 - 2 - 2	3 (Jac TT 8 3 ACTIN 10 6 11 9 77 4 4 6 6 10 14 113 9 (Jac TT 14 15	Sks- Yds /E/INJURED /E/INJURED Cksonville Sks-) Tkl/ Ls)-Groin)-Groin 1(-9) 1(-1) 1(-3) 1(-2) 1(-3) 2(-3) 7(-21)) Tkl/	Prs 1 QB	1 1 2 1 1 6
ST 82 56588885244779 81	2008 AT 0 - 1 - IN IN IN 5 1 - 2 - 2 - 2 - 2 - 3 - 2 - 2 - 2 - 3 - 2 - 2	8 (Jac 8 3 ACTIN 10 6 11 9 12 9 7 4 4 6 10 14 113 9 (Jac 11 15 10 9	Sks- Yds /E/INJURED /E/INJURED Cksonville Sks- Yds	7(-21) Tkl/Ls D-Groin 1(-9) 1(-1) 1(-3) 1(-2) 1(-3) 2(-3)	Prs 1 QB	1 1 2 1 1 6
ST 82 5658885244479 81 1138	2008 AT 0 - 1 IN IN 5 - 0 - 1 - 2 - 2 - 2 - 3 - 2 - 2 - 2 - 3 - 1 IN IN IN 3 - 2 - 2 - 2 - 3 - 1 IN IN IN IN IN IN IN IN IN IN IN IN IN	3 (Jac 8 3 ACTIN 10 6 11 9 12 9 7 4 4 6 10 14 113 13 O (Jac 10 9 14 15 10 9 10 ACTIN	Sks- Yds /E/INJURED /E/INJURED Cksonville Sks-	7(-21) Tkl/Ls D-Groin 1(-9) 1(-1) 1(-3) 1(-2) 1(-3) 2(-3)	Prs 1 QB	1 1 2 1 1 6
	51 12 11	ST AT 2 4 - 2 0 - IN. 1 1 - 1 2 - RE 8 3 - 9 2 - 2 2 - 12 1 - 8 4 - 6 1 - 5 51 20 - 11 3 - 11 3 -	ST AT TT 2 4 - 6 2 0 - 2 INACTIN 1 1 - 2 1 2 - 3 RESERV 8 3 - 11 9 2 - 11 2 2 - 4 12 1 - 13 8 4 - 12 6 1 - 7 51 20 - 71 12 5 - 17 11 3 - 14	2007 (Jacksonville Sks- SKS- SKS- AT TT Yds 2 4 - 6 2 0 - 2	ST AT TT Yds Ls 2 4 - 6 1 (-1) 1 (-1) 1 1 - 2 1 (-1) 1 1 - 2 1 (-1) 1 2 - 3 1 (-1) 1 2 - 3 1 (-1) 1 2 - 3 1 (-2) 2 2 - 1 1 (-4) 9 2 - 11 1 (-4) 9 2 - 11 1 (-4) 9 2 - 14 1 (-4) 12 1 - 13 1 (-2) 6 1 - 7 1 (-6) 1 (-2) 6 1 - 7 1 (-6) 3 (-7) 12 5 - 17 2 (-3) 11 3 - 14 2 (-3)	ST AT TT Sks- Tkl/ QB Ls Prs 2 4 - 6 2 0 - 2 1(-1) INACTIVE/INJURED-Knee 1 1 - 2 1 2 - 3 2 INACTIVE RESERVE/SUSPENDED 8 3 - 11 1(-4) 9 2 - 11 2 2 2 - 4 12 1 - 13 8 4 - 12 1.0(-6) 1(-2) 1 6 1 - 7 1 51 20 - 71 1.0(-6) 3(-7) 5

ME-BY-GAME			acks	onville) c	ont.		
Game	ST	AT	ŢŢ	Sks-' Yds	Tkl/ Ls	QB Prs	PBU
W-@ NYJ 11/15 W-Buf 11/22 L-@ SF 11/29 W-Hou 12/6 L-Mia 12/13	3 6 8	5 – 2 – 5 –	8 8 13	JURED-Co 1.0(-6)	1(-2)	2	1
L-Ind 12/17 L-@ NE 12/27 L-@ Cle 1/3/10	6 3 1	3 – 4 – 6 –	9 7 7		1(-4)	1	
Totals	90	45 –	135	1.0(-6)	2(-6)	3	1
		2010) (Ja	cksonville Sks-	e) Tkl/	QB	
Game W-Den 9/12 L-@ SD 9/19 L-Phi 9/26 W-Ind 10/3 W-@ Buf 10/10 L-Ten 10/18 L-@ KC 10/24 W-@ Dal 10/31 W-Hou 11/14.	5T 6 3 10 11 16 4	5 - 0 - IN, IN, 3 - 4 - 1 - 4 -	ACTI\ ACTI\ 13 15 17 8	Yds /E/INJURE /E/INJURE /E/INJURE	Ls 1(-1) 1(-1) D-Ankle D-Ankle D-Ankle 1(-1) 1(-2) 1(-1)	Prs	PBU
W-Cle 11/21 L-@ NYG 11/28 W-@ Ten 12/5 W-Oak 12/12 L-@ Ind 12/19 L-Was 12/26 L-@ Hou 1/2/11 Totals	9 6 3 3	IN. IN.	ΑÇΙΙ\	/E/INJURE /E/INJURE /E/INJURE	D-Groin		2 1
		20	011 (Detroit)	` ,		
Game	SŢ		щ	Sks- Yds	Tki/ Ls	QB Prs	PBU
W-@ TB 9/11. W-KC 9/18 W-@ Min 9/25 W-@ Dal 10/2 W-Chi 10/10 L-SF 10/16 L-Atl 10/23	 	NACTIV	/E/INJ /E/INJ	JURED-Coi JURED-Coi JURED-Coi	ncussion		1
W-@ Den 10/30 L-@ Chi 11/13 W-Car 11/20 L-GB 11/24	2 7 2 1 2 0	0 – 0 – 0 –	4 7 2 3 2 0	1 0/0)	1(-3)		'
L-GB 11/24 L-@ NO 12/4 . W-Min 12/11 W-@ Oak 12/18 W-SD 12/24	2 0 5 8	2 - 0 - 0 - 2 - 3 -	2 0 7 11	1.0(0)	1(-1)		
L-@ GB 1/1/12 Totals	53	3 – 15 –	68	1.0(0)	` '		1
Playoffs	-			5(5)	-(/		•
L-@ NO 1/7/12	6	3 –	9				

Justin Durant, cont.

			40 (5				usuii Du	· · · · · · · · · · · · · · · · · · ·	
		20	12 (L	Detroit)	TLI/	ΩD		2014 (Dallas) cont. Sks Tkl/ QB	
Game	ST	AT	TT	Sks- Yds	Tki/ Ls	QB Prs	PBU	Sks Tkl/ QB Game ST AT TT Yds Ls Prs	PBU
W-StL 9/9	7	5 –	12		1(-2)		. 50	W-@ Phi 12/14 RESERVE/INJURED-Elbow	. 50
L-@ SF 9/16	6	1 –	7					W-Ind 12/21 RESERVE/INJURED-Elbow	
L-@ Ten 9/23.	4	0 –	4		1(-5)			W-@ Was 12/28 RESERVE/INJURED-Elbow	
L-Min 9/30 W-@ Phi 10/14	5	1 – 0 –	6		2(-2) 1(-2)			Totals 40 19 – 59 4(-6) 2	4
L-@ Chi 10/22	8 5 7	0 – 2 –	8 7	0.5(-4)	1(-2)		1	Playoffs	
W-Sea 10/28	7	0 –	7	0.5(4)			'	W-Det 1/4/15 . RESERVE/INJURED-Elbow	
W-@ Jac 11/4	7	Ŏ —	7					L-@ GB 1/11/15 RESERVE/INJURED-Elbow	
L-@ Min 11/11	6	3 –	9 5					Totals	
L-GB 11/18	4 7 2 3 2 5	1 -	5		1(-2) 1(-1)		4	0045 (8414-)	
L-Hou 11/22 L-Ind 12/2	7	1 – 0 –	8 2		1(-1)		1 1	2015 (Atlanta) Sks- Tkl/ QB	
L-@ GB 12/9	3	1 –	4				'	Sks- Tkl/ QB Game ST AT TT Yds Ls Prs	PBU
L-@ Ari 12/16	2	i –	3					W-Phi 9/14 4 0 – 4	1 00
L-Atl 12/22		3 –	8					W-@ NÝG 9/20 9 1 – 10	
<u>L-Chi 12/30</u>	4	2 –	6	0.5(.4)	7/ 44\			W-@ Dal 9/27 8 1 - 9	
Totals	82	21 –	103	0.5(-4)	7(-14)		3	W-Hou 10/4 1 0 – 1	
		20	13 (Г	Dallas)				W-Was 10/11 . INACTIVE/INJURED-Elbow L-@ NO 10/15 INACTIVE/INJURED-Elbow	
			., (.	Sks-	Tkl/	QB		W-@ Ten 10/25 6 2 – 8	
Game		AT	TT	Yds	Ls	Prs	PBU	L-TB 11/1 2 2 – 4	1
W-NYG 9/8	2	1 –	3					L-@ SF 11/8 INACTIVE/INJURED-Calf	
L-@ KC 9/15	3	1 –	4					L-Ind 11/22 7 2 – 9	
W-StL 9/22 L-@SD 9/29	4 1	2 – 1 –	6 2					L-Min 11/29 1 1 – 2 L-@ TB 12/6 4 1 – 5	
L-@SD 9/29 L-Den 10/6	ı	I —	∆CŢI\/	/E/INJURE	D-Groin			L-@ Car 12/13 3 5 - 8	
W-Was 10/13.		11 1/	10111	L/ II VOOI IL	D GIOIII	1		L-@ Car 12/13 3 5 – 8 W-@ Jac 12/20 6 1 – 7	
W-@ Phi 10/20							1	W-Car 12/27 2 3 – 5	1
L-@ Det 10/27	1	0 –	1						
W-Min 11/3	4	1 –	5						
I @ NO 11/10	- 1				1/ 0\		4	Totals 55 22 - 77	2
L-@ NO 11/10 W-@ NYG 11/24	4 1	3 -	7	/F/IN.II IRF	1(-2) D-Hamst	rina	1		2
W-@ NYG 11/24	4	3 – IN/ IN/	7 ACTIV ACTIV	/E/INJURE /F/INJURF	D-Hàmst D-Hamst	rina	1	2016 (Dallas)	2
L-@ NO 11/10 W-@ NYG 11/24 W-Oak 11/28 L-@ Chi 12/9.	4	3 – IN/ IN/	7 ACTIV ACTIV	/E/INJURE /E/INJURE /E/INJURE	D-Hàmst D-Hamst	rina	1		_
W-@ NYG 11/24 W-Oak 11/28 L-@ Chi 12/9. L-GB 12/15	1	3 – IN/ IN/ 1 –	7 ACTIV ACTIV ACTIV 2	/E/INJURE /E/INJURE	D-Hamst D-Hamst D-Hamst 1(-6)	ring ring	1	2016 (Dallas) Sks- Tkl/ QB Game ST AT TT Yds Ls Prs L-NYG 9/11 4 4 - 8	PBU
W-@ NYG 11/24 W-Oak 11/28 L-@ Chi 12/9. L-GB 12/15 W-@ Was12/22	1	3 – IN/ IN/ IN/ 1 – RE	7 ACTIV ACTIV ACTIV 2 SERV	/E/INJURE /E/INJURE 'E/INJURE	D-Hàmst D-Hamst D-Hamst 1(-6) D-Hamstr	ring ring rina	1	2016 (Dallas) Sks- Game ST AT TT Yds Ls Prs L-NYG 9/11 4 4 - 8 W-@ Was 9/18 1 3 - 4	_
W-@ NYG 11/24 W-Oak 11/28 L-@ Chi 12/9. L-GB 12/15 W-@ Was12/22 L-Phi 12/29	1	3 – IN/ IN/ 1 – RE RE	7 ACTIV ACTIV ACTIV 2 SERV SERV	/E/INJURE /E/INJURE	D-Hàmśt D-Hamst D-Hamst 1(-6) D-Hamstr D-Hamstr	ring ring ring ring	·	2016 (Dallas) Sks- Tkl/ QB	PBU
W-@ NYG 11/24 W-Oak 11/28 L-@ Chi 12/9. L-GB 12/15 W-@ Was12/22	1	3 – IN/ IN/ IN/ 1 – RE	7 ACTIV ACTIV ACTIV 2 SERV SERV	/E/INJURE /E/INJURE 'E/INJURE	D-Hàmst D-Hamst D-Hamst 1(-6) D-Hamstr	ring ring rina	1	2016 (Dallas) Sks- Tkl/ QB	PBU
W-@ NYG 11/24 W-Oak 11/28 L-@ Chi 12/9. L-GB 12/15 W-@ Was12/22 L-Phi 12/29	1	3 – IN/ IN/ 1 – RE RE	7 ACTIV ACTIV 2 SERV SERV 30	/E/INJURE /E/INJURE /E/INJURE /E/INJURE	D-Hàmśt D-Hamst D-Hamst 1(-6) D-Hamstr D-Hamstr	ring ring ring ring	·	2016 (Dallas) Sks- Tkl/ QB	PBU
W-@ NYG 11/24 W-Oak 11/28 L-@ Chi 12/9. L-GB 12/15 W-@ Was12/22 L-Phi 12/29	1	3 – IN/ IN/ 1 – RE RE	7 ACTIV ACTIV 2 SERV SERV 30	/E/INJURE /E/INJURE 'E/INJURE	D-Hàmśt D-Hamst D-Hamst 1(-6) D-Hamstr D-Hamstr	ring ring ring ring	1	2016 (Dallas) Sks- Tkl/ QB Sks- Tkl/ QB Sks-	PBU
W-@ NYG 11/24 W-Oak 11/28 L-@ Chi 12/9. L-GB 12/15 W-@ Was12/22 L-Phi 12/29 Totals	1 20 ST	3 - IN/ IN/ 1 - RE RE 10 - 20	7 ACTIV ACTIV 2 SERV 30 14 (I	/E/INJURE /E/INJURE /E/INJURE <u>E/INJURE</u> Dallas)	D-Hàmst D-Hamst D-Hamst 1(-6) D-Hamstr D-Hamstr 2(-8)	ring ring ring 2 QB Prs	1 PBU	2016 (Dallas) Game ST AT TT Yds Ls Prs L-NYG 9/11 4 4 - 8 4 1 <	PBU
W-@ NYG 11/24 W-Oak 11/28 L-@ Chi 12/9. L-GB 12/15 W-@ Was12/22 L-Phi 12/29 Totals	1 20	3 - IN/ IN/ IN/ IN/ IN/ 1 - RE RE TO - 20 AT 3 -	7 ACTIV ACTIV 2 SERV 30 14 (E TT	/E/INJURE /E/INJURE E/INJURE E/INJURE Dallas) Sks Yds	D-Hàmst D-Hamst D-Hamst 1(-6) D-Hamstr D-Hamstr 2(-8) Tkl/ Ls	ring ring ring ring 2	1	Color Colo	PBU
W-@ NYG 11/24 W-Oak 11/28 L-@ Chi 12/9 L-GB 12/15 W-@ Was12/22 L-Phi 12/29 Totals Game L-SF 9/7 W-@ Ten 9/14	1 20 ST	3 - IN/ IN/ IN/ IN/ IN/ IN/ IN/ IN/ T - RE RE TO - 20 AT 3 - IN/	7 ACTIV ACTIV 2 SERV SERV 30 114 (E TT 11 ACTIV	/E/INJURE /E/INJURE /E/INJURE Dallas) Sks Yds	D-Hàmst D-Hamst D-Hamst 1(-6) D-Hamstr D-Hamstr 2(-8) Tkl/ Ls	ring ring ring 2 QB Prs	1 PBU	Color Colo	PBU
W-@ NYG 11/24 W-Oak 11/28 L-@ Chi 12/9 L-GB 12/15 W-@ Was12/22 L-Phi 12/29 Totals Game L-SF 9/7 W-@ Ten 9/14 W-@ StL 9/21	1 20 ST 8	3 - IN/ IN/ IN/ IN/ IN/ IN/ IN/ IN/ IN/ IN/	7 ACTIV ACTIV 2 SERV SERV 30 14 (I TT 11 ACTIV ACTIV	/E/INJURE /E/INJURE E/INJURE E/INJURE Dallas) Sks Yds	D-Hàmst D-Hamst D-Hamst 1(-6) D-Hamstr D-Hamstr 2(-8) Tkl/ Ls	ring ring ring 2 QB Prs	1 PBU	Color Colo	PBU
W-@ NYG 11/24 W-Oak 11/28 L-@ Chi 12/9 L-GB 12/15 W-@ Was 12/22 L-Phi 12/29 Totals Game L-SF 9/7 W-@ Ten 9/14 W-@ StL 9/21 W-NO 9/28 W-Hou 10/5	1 20 ST 8	3 - IN/ IN/ IN/ IN/ IN/ IN/ IN/ IN/ IN/ IN/	7 ACTIV ACTIV 2 SERV SERV 30 114 (E TT 11 ACTIV	/E/INJURE /E/INJURE /E/INJURE Dallas) Sks Yds	D-Hàmst D-Hamst D-Hamst 1(-6) D-Hamstr D-Hamstr 2(-8) Tkl/ Ls	ring ring ring 2 QB Prs	1 PBU	Company Comp	PBU
W-@ NYG 11/24 W-Oak 11/28 L-@ Chi 12/9 L-GB 12/15 W-@ Was12/22 L-Phi 12/29 Totals Game L-SF 9/7 W-@ Ten 9/14 W-@ StL 9/21 W-NO 9/28 W-Hou 10/5 W-@ Sea 10/12	1 20 ST 8 8 8	3 - IN/ IN/ IN/ IN/ IN/ IN/ IN/ IN/ IN/ IN/	7 ACTIV ACTIV 2 SERVY 30 114 (I TT 11 ACTIV ACTIV 9 10 11	/E/INJURE /E/INJURE /E/INJURE Dallas) Sks Yds	D-Hàmst D-Hamst D-Hamst 1(-6) D-Hamstr D-Hamstr 2(-8) Tkl/ Ls	ring ring ring 2 QB Prs	1 PBU	Company	PBU 1
W-@ NYG 11/24 W-Oak 11/28 L-@ Chi 12/9 L-GB 12/15 W-@ Was12/22 L-Phi 12/29 Totals Game L-SF 9/7 W-@ Ten 9/14 W-@ StL 9/21 W-NO 9/28 W-Hou 10/5 W-@ Sea 10/12 W-NYG 10/19.	20 ST 8	3 - IN/IN/IN/IN/IN/IN/IN/IN/IN/IN/IN/IN/IN/I	7 ACTIV ACTIV 2 SERV 30 114 (E TT 11 ACTIV 9 10 11 10	/E/INJURE /E/INJURE /E/INJURE Dallas) Sks Yds	D-Hämst D-Hamst D-Hamst 1(-6) D-Hamstr 2(-8) Tkl/ Ls D-Groin D-Groin	ring ring ring 2 2 QB Prs 1	PBU 1 2	Company	PBU 1 1
W-@ NYG 11/24 W-Oak 11/28 L-@ Chi 12/9 L-GB 12/15 W-@ Was12/22 L-Phi 12/29 Totals Game L-SF 9/7 W-@ Ten 9/14 W-@ StL 9/21 W-NO 9/28 W-Hou 10/5 W-@ Sea 10/12 W-NYG 10/19. L-Was 10/27	1 20 ST 8 8 8	3 - IN/IN/IN/IN/IN/IN/IN/IN/IN/IN/IN/IN/IN/I	7 ACTIV ACTIV 2 SERV 30 114 (E TT 11 ACTIV 9 10 11 10 8	(E/INJURE (E/INJURE E/INJURE (E/INJURE (E/INJURE (E/INJURE (E/INJURE	D-Hämst D-Hamst D-Hamst 1(-6) D-Hamstr 2(-8) Tkl/ Ls D-Groin D-Groin	ring ring ring 2 2 QB Prs 1	PBU 1 2	Company	PBU 1 1 1 1
W-@ NYG 11/24 W-Oak 11/28 L-@ Chi 12/9 L-GB 12/15 W-@ Was12/22 L-Phi 12/29 Totals Game L-SF 9/7 W-@ Ten 9/14 W-@ StL 9/21 W-N0 9/28 W-Hou 10/5 W-@ Sea 10/12 W-NYG 10/19. L-Was 10/27 L-Ari 11/2	20 ST 8 8 8 6 5	3 - INA INA INA INA INA INA INA INA INA INA	7 ACTIV ACTIV ACTIV 2 SERV 30 114 (E TT 11 ACTIV 9 10 11 10 8 SERV	/E/INJURE /E/INJURE E/INJURE E/INJURE Dallas) Sks Yds /E/INJURE	D-Hämst D-Hamst D-Hamst 1(-6) D-Hamst D-Hamstr 2(-8) Tkl/ Ls D-Groin D-Groin 1(-2) 3(-4) D-Elbow	ring ring ring 2 2 QB Prs 1	PBU 1 2	Company	PBU 1 1
W-@ NYG 11/24 W-Oak 11/28 L-@ Chi 12/9 L-GB 12/15 W-@ Was12/22 L-Phi 12/29 Totals Game L-SF 9/7 W-@ Ten 9/14 W-@ StL 9/21 W-NO 9/28 W-Hou 10/5 W-@ Sea 10/12 W-NYG 10/19. L-Was 10/27 L-Ari 11/2 W-@ Jac (Lon) 1	20 ST 8 8 8 6 6 5	3 - INN INN INN INN INN INN INN INN INN I	7 ACTIVACTIV 2 SERVY 30 114 (E TT 11 ACTIV 9 10 110 11 8 SERV SERV SERV SERV SERV SERV SERV SERV	/E/INJURE /E/INJURE /E/INJURE /E/INJURE /Dallas) Sks Yds /E/INJURE /E/INJURE	D-Hämst D-Hamst D-Hamst 1(-6) D-Hamstr 2(-8) Tkl/ Ls D-Groin D-Groin 1(-2) 3(-4) D-Elbow D-Elbow D-Elbow	ring ring ring 2 2 QB Prs 1	PBU 1 2	Company	PBU 1 1 1 1
W-@ NYG 11/24 W-Oak 11/28 L-@ Chi 12/9 L-GB 12/15 W-@ Was12/22 L-Phi 12/29 Totals Game L-SF 9/7 W-@ Ten 9/14 W-@ StL 9/21 W-NO 9/28 W-Hou 10/5 W-W Sea 10/12 W-NYG 10/19. L-Was 10/27 L-Ari 11/2 W-@ Jac (Lon) 1 W-@ NYG 11/23 L-Phi 11/27	20 ST 8 8 8 6 6 5	3 - INN INN INN INN INN INN INN INN INN I	7 ACTIV ACTIV 2 SERV 30 14 (I TT 11 ACTIV 9 10 11 10 8 SERV SERV SERV SERV SERV SERV SERV	/E/INJURE /E/INJURE /E/INJURE /E/INJURE /BASS /BASS /BASS /E/INJURE /E/INJURE /E/INJURE /E/INJURE /E/INJURE	D-Hämst D-Hamst D-Hamst 1(-6) D-Hamstr 2(-8) Tkl/ Ls D-Groin D-Groin 1(-2) 3(-4) D-Elbow D-Elbow D-Elbow D-Elbow	ring ring ring 2 2 QB Prs 1	PBU 1 2	Company	PBU 1 1 1 1
W-@ NYG 11/24 W-Oak 11/28 L-@ Chi 12/9 L-GB 12/15 W-@ Was 12/22 L-Phi 12/29 Totals Game L-SF 9/7 W-@ Ten 9/14 W-@ StL 9/21 W-NO 9/28 W-Hou 10/5 W-@ Sea 10/12 W-NYG 10/19. L-Was 10/27 L-Ari 11/2 W-@ Jac (Lon) 1 W-@ NYG 11/23	20 ST 8 8 8 6 6 5	3 - INN INN INN INN INN INN INN INN INN I	7 ACTIV ACTIV 2 SERV 30 14 (I TT 11 ACTIV 9 10 11 10 8 SERV SERV SERV SERV SERV SERV SERV	/E/INJURE /E/INJURE /E/INJURE /E/INJURE /Dallas) Sks Yds /E/INJURE /E/INJURE	D-Hämst D-Hamst D-Hamst 1(-6) D-Hamstr 2(-8) Tkl/ Ls D-Groin D-Groin 1(-2) 3(-4) D-Elbow D-Elbow D-Elbow D-Elbow	ring ring ring 2 2 QB Prs 1	PBU 1 2	Company	PBU 1 1 1 1



PRO: Datone Jones entered the NFL as a first round draft pick (26th overall) of the Green Bay Packers in 2013. He played in 59 games over four season for the Packers, and totaled 73 tackles with nine sacks and an interception. Green Bay declined to pick up Jones' fifth-year option on his rookie contract, and Jones signed with Minnesota to start the 2017 offseason. He was released before the first regular season game, and signed briefly with Detroit before joining San Francisco for three games, tallying six tackles for the 49ers. He comes to Dallas as a big body on the defensive line that can rotate at both defensive end and tackle under Rod Marinelli's defensive scheme. His ability to contribute on special teams, with two blocked field goals and a blocked PAT in his career, will be heavily valued as well.

TRANSACTION SUMMARY:

11/26/17: 10/24/17: 10/10/17: 3/14/17:

TRANSACTION SUMMARY:

1.1/26/17: Signed with Dallas.

1.0/24/17: Signed with San Francisco and released (11/21).

1.0/10/17: Signed with Detroit and released (10/18).

1.0/10/17: Signed with Detroit and released (9/8).

1.0/10/17: Signed with Minnesota and released (9/8).

1.0/10/17: Signed with Minnesota and released (9/8).

1.0/10/18: Drafted in first round (26th overall) by the Green Bay Packers.

1.0/18: Drafted in first round (26th overall) by the Green Bay Packers.

2.017 (Minnesota/Detroit/San Francisco):

2.018: Signed with Minnesota and released at the start of the regular season, at which point he signed with Detroit (10/10). He was released by Detroit (10/18) and signed with San Francisco (10/24), where he played in three games and tallied six tackles before being released (11/21).

2.016 (Green Bay):

2.016 (Green Bay):

2.017: Played in all three playoff contests, helping the Packers advance to the NFC title game at Atlanta (1/12/17), and posted three playoff tackles.

2.018: Played in 15 games after being suspended for the season opener and recorded 20 tackles with 3.0 sacks and three passes defensed.

2.019: Played in both playoff contests – at Washington (1/10/16) and at Arizona (1/16/16).

2.014: Green Bay):

2.015: Started three games and saw time in 13, registering 21 tackles and 1.5 sacks, along with his only career interception, which he returned for 18 yards.

2.016: Played in 5 feld goal against 5t Levis (10/11) in the regular season and in an NEC wild early game against Dellay (1/11/15).

Blocked a field goal against St. Louis (10/11) in the regular season and in an NFC wild card game against Dallas (1/11/15).

2013 (Green Bay):

Appeared in all 16 games, totaling a career-best 3.5 sacks and 10 tackles with his lone career fumble recovery. Had a career-best 2.0 sacks against Philadelphia (11/10).

Blocked a PAT at Cincinnati (9/22).

COLLEGE:

A four-time letterman and three-year starter who appeared in 51 games with 43 starts during his career for the Bruins and finished with 148 tackles, 36.5 tackles for a loss, 13.5 sacks, five passes defensed, four forced fumbles and a fumble recovery.

Named second-team All-PAC 12 and Bruins Most Improved Player as a senior after leading the defensive line with 62 tackles and posting 6.5

Started all 14 contests, seeing time at end and tackle and led the team in sacks (3.0) and tackles for a loss (6.5) while leading the Bruins defensive line with 41 tackles in 2011 after redshirting one year.

Started all 13 games and earned Sophomore All-America honorable mention from CollegeFootballNews.com, finishing third on the team with 4.0

sacks and fourth on the squad with 11 tackles for a loss in 2009.

Appeared in 10 contests with two starts as a true freshman and was named to the Pac-10 All-Freshman Team by Rivals.com after registering 15 tackles on the season.

PERSONAL: Registered 91 tackles, 7.0 sacks, two fumble recoveries, nine quarterback hurries and three passes defensed as a senior at Compton, Calif., High School and was named second-team all-state by Cal-Hi Sports and a SuperPrep All-American.

As a junior, registered 60 tackles and four sacks

Also lettered four years in track and three years in basketball.

Earned his degree in history from UCLA.

JONES' NFL TOTALS **DEFENSE INTERCEPTIONS FUMBLES REC** Sks-QB TkI/ **GP-GS** Prs PBU AT TT **Lg** 0 TD **Year Team** ST Yds Ls FF No Yds TD No Yds Avg Avg Lg $0.\tilde{0}$ 0 2013 Green Bay...... 16-0 3 10 3.5(-16)0(0)7 0 0 0 0 0.00 1 0 0 2 0 0 0 1(-2) 4(-7) 0 0 2014 Green Bay...... 13-3 16 5 _ 21 1.5(-7)4 1 18 18.0 18 0 0.0 2015 Green Bay...... 15-0 14 6 -20 3.0(-32) 12 0 0 0 0.0 0 0 0 0 0.0 0 0 2016 Green Bay...... 15-4 17 5 22 1.0(-3) 2(-10) 12 2 0 0 0 0.0 0 0 0 0 0.0 0 0 2017 San Francisco 0.0(0)0(0 0 0.0 Totals62-7 22 79 9.0(-58) 7(-19) 6 0 18 18.0 18 0 0 0.0 0 **Plavoffs** 2013 Green Bay..... 1-0 0 0 0 0.0(0)0(0)0 0 0 0 0 0.0 0 0 0 0 0.0 N 0 _ 2014 Green Bay...... 2-0 3 1 _ 4 0.5(-2)0(0)2 0 0 0 0 0.0 0 0 0 0.0 0 0 1 1 0.0(0)1 2015 Green Bay......2-0 0 _ 1 0(0)0 0 0 0 0.0 0 0 0 0 0.0 0 0 3-0 2016 Green Bay..... 0(0)0.0 0 0 Totals 8 0.5(-2)0(0) 0 0.0 0 0 0 0.0



PRO: Justin March-Lillard originally signed with the Kansas City Chiefs as a rookie free agent following the 2015 NFL Draft. He injured his knee in the preseason of his rookie year and was placed on inured reserve, but came back strong in 2016 and was named a starter for Chiefs defense. He started the first five games on 2016, tallying 22 tackles and two pass breakups before breaking his hand and again going on the Reserve/Injured list. He was waived by Kansas City during final cuts in 2017, and was claimed by the Miami Dolphins, where he played in two games without recording any stats. Seattle claimed him off waivers, and he appeared in one game for the Seahawks earlier this season in a reserve role. A good athlete with quickness and the ability to read and diagnose plays, March-Lillard will be counted on to play in special teams packages and as a reserve linebacker for the Cowboys.

TRANSACTION SUMMARY:

10/11/17: Signed with Dallas.
10/7/17: Waived by Seattle.
9/26/17: Waived by Miami and acquired off waivers by Seattle (9/27).
9/2/17: Waived by Kansas City and acquired off waivers by Miami (9/3).
5/11/15: Signed with Kansas City as rookie free agent.
2017 (Kansas City/Miami/Seattle):

* Released by Kansas City during final cuts and was claimed off waivers by Miami, where he played in two games without tallying any stats for the Dolphins.

Released by Miami at the end of September and claimed by Seattle. Played in one game for the Seahawks without recording any stats. Signed with Dallas after his release from Seattle.

2016 (Kansas City):

Started five games for the Chiefs after winning a linebacker job in training camp, recording 22 tackles, one tackle for loss and two pass breakups before a broken hand landed him Reserve/Injured for the second straight season.

Tallied a career-best nine tackles against San Diego (9/11), before recording eight take downs and a tackle for loss at Houston (9/18) the

following week.

2015 (Kansas City):

 Signed with Kansas City as a rookie free agent but tore his meniscus in a preseason game and spent the year on Reserve/Injured.
 COLLEGE:
 Played in 46 games with 35 starts, recording 250 tackles, including 3.5 sacks and 14 tackles for loss in four seasons at Akron.
 Also had four interceptions, 14 pass breakups and two forced fumbles.
 Named a team captain as a senior and saw action in 11 games with 10 starts, finishing second on the team with 72 tackles, six tackles for Named a team captain as a serior and saw action in 11 games with 10 starts, informing second on the team in tackles with 80 and tied loss, eight breakups, two sacks, and two forced fumbles. Started all 12 games his junior campaign in 2013 and was named third-team All-MAC, finishing second on the team in tackles with 80 and tied for the team lead with three interceptions with 4.5 tackles for loss and one sack. Started 11 games and closed out the season third on the team in tackles, with 62, to go along with two tackles for loss and an interception as a sophomore in 2012. Played in all 12 games with two starts at linebacker as a freshman, registering 36 tackles.

PERSONAL:

PERSONAL:

Four-year letterwinner at Danville, Ill., High School where he earned first-team all-conference and all-area honors and was named all-area player of the year as a senior after he recorded 153 tackles.
 Also was a three-year letterwinner in basketball and a two-year letter-winner in baseball.

Earned his degree from Akron.

				MA	RCH-	LILL	ARD'	S N	L T	OTALS	3							
				DEFENS	SE					INT	ERCEP	TIONS			FU	MBLES	REC	
v				Sks-	Tkl/	QB	DD11							١	w.,	_		TD
Year Team GP-GS	ST	AT	- 11	Yds	Ls	Prs	PBU	FF	No	Yds	Avg	Lg	TD	No	Yds	Avg	Lg	TD
2016 Kansas City 5-5	15	7 -	22	0.0(0)	1(-2)	0	2	0	0	0	$0.\overline{0}$	Ō	0	0	0	$0.\overline{0}$	Õ	0
2017 Miami2-0	0	0 -	0	0.0(0)	0(0)	0	0	0	0	0	0.0	0	0	0	0	0.0	0	0
Seattle 1-0	0	0 -	0	0.0(0)	0(0)	0	0	0	0	0	0.0	0	0	0	0	0.0	0	0
Totals 8-5	15	7 -	22	0.0(0)	1(-2)	0	2	0	0	0	0.0	0	0	0	0	0.0	0	0



PRO: Brian Price originally signed with the Green Bay Packers as a rookie free agent following the 2016 NFL Draft. He spent the majority of his rookie season on the Packers practice squad, except for a two-game stint on their active roster, where he appeared in one game. The Cowboys acquired Price off waivers following the final cuts of 2017. He will come in and look to plug a hole in the Dallas defensive line as a run-stopping nose tackle.

TRANSACTION SUMMARY:

Acquired off waivers by Dallas.
Waived by Green Bay.
Activated from the practice squad, waived (10/15) and signed to Green Bay's practice squad (10/18).

/2/17: /22/16: /3/16: Waived by Green Bay and signed to Green Bay's practice squad (9/4). Signed with Green Bay as a rookie free agent.

5/6/16:

2017 (Green Bay):

• Re-signed with Green Bay as a free agent and spent the entire offseason and training camp with the Packers before being waived at the final

Claimed off waivers by Dallas Sept. 3.

2016 (Green Bay):


Signed with the Packers as a rookie free agent but released on the final cut date. Added to the Packers practice squad for the first few weeks of the season before signing to the active roster for two games. Made his NFL debut against Detroit (9/25) and was released two weeks later. Re-signed to the Packers practice squad where he spent the remainder of the season.

COLLEGE:
Played three seasons at Texas-San Antonio on the defensive line starting 13-of-31 contests and accumulated 81 tackles, six tackles for loss,

- Played three seasons at Texas-San Antonio on the defensive line statistics.
 Started all 10 games played as a senior in 2015, totaling 33 tackles, two stops for losses and a sack.
 Played nine games with one start as a junior in 2014, recording 23 tackles, three for losses, two sacks and three quarterback hits.
 Appeared in all 12 games and made two starts as a sophomore in 2013, posting 25 tackles.
 Ranked second on the team as a true freshman at Hancock Junior Colleg in Santa Maria, Calif., with 61 tackles, including four for a loss, and a half sack, on his way to earning second-team All-Northern Conference honors.

 PERSONAL:
 Where he played defensive tackle and center and earned all-state, all-area and all-conference.
- ence honors as a junior and senior...
- Earned two letters in track and field in shot put and discus.
- Earned his degree in communications from Texas-San Antonio.

						PRI	CE'S	S NF	L TO	TAL	S								
					DEFENS Sks-	SE Tkl/	QB				IN	TERCEP	TIONS	3		FU	MBLES	REC	
Year Team 2016 Green Bay	GP-GS 1-0	ST 0	AT 0 -	TT 0	Yds 0.0(0)	Ls 0(0)	Prs 0	PBU 0	FF 0	No 0	Yds 0	Avg 0.0	Lg 0	TD 0	No 0	Yds 0	Avg 0.0	Lg 0	TD 0



PRO: Daniel Ross originally signed with the Houston Texans as a college free agent in the 2017 offseason after spending two seasons in the CFL. Ross played for the Edmonton Eskimos in 2014 before missing the 2015 season with an injury. He returned to Edmonton in 2016 but played in only one game with the team. Houston signed Ross following the 2017 draft, but he was released at the conclusion of training camp. He signed with Houston's practice squad and then to the Detroit Lions practice squad before landing with Kansas City's practice squad. Ross is a big body at defensive tackle and will provide Dallas with another option in their d-line rotation.

TRANSACTION SUMMARY:

1/11/17: Signed with Dallas.
/14/17: Released and signed to Kansas City's practice squad (9/19).
/8/17: Released and signed to Detroit's practice squad (9/11).
Released and signed to Detroit's practice squad (9/11).
Signed with Houston as a college free agent released (9/2) and signed to Houston's practice squad (9/3).

2017 (Houston/Detroit/Kansas City):
Signed with Houston as a college free agent after spending two seasons in the CFL. Was released by Houston during final cuts and spent time with Houston, Detroit and Kansas City on their practice squads before signing with Dallas Nov. 11.

CFL:

CFL:

Spent time with the Edmonton Eskimos and the Saskatchewan Roughriders in 2016, appearing in one game with Edmonton.

Missed all of 2015 with a knee injury.

Signed with Edmonton at age 20 after two years in community college and spent the 2014 season on the team's practice squad.

COLLEGE:

Played two seasons (2012-13) at Northeast Mississippi Community College in Booneville, Miss.


As a sophomore in 2013, recorded a defensive line-high 45 total tackles, 9.5 tackles for loss, one sack and one forced fumble.

Appeared in seven games as a freshman in 2012 and notched 21 total tackles, 5.5 tackles for loss and 1.5 sacks on the season.

PERSONAL:

Attended lefferstontown High School in Louisville, Ky, where he began playing football as a sophomore.

Attended Jefferstontown High School in Louisville, Ky., where he began playing football as a sophomore. Was also a standout basketball player, and at one time was ranked as the No. 2 forward/center prep prospect in the state of Kentucky.



PRO: Trey Williams signed to Dallas' active roster for the stretch run of 2017 after the Cowboys had to shuffle the roster due to Ezekiel Elliott's suspension. Williams originally signed with Washington as a rookie free agent in 2015 and bounced around several teams in his rookie season, finally seeing his first NFL action in the final two games of the season with the Colts, tallying two carries for 12 yards. He went to training camp with the Colts in 2016 but was released at the final cut date and spent 2016 out of football. He returned in 2017 with the Steelers, but was released after training camp and then signed to Dallas' practice squad midway through the season. Williams is a shifty and elusive runner in space who could bring value on passing downs and on special teams.

TRANSACTION SUMMARY:

11/2/17: Signed to Dallas' practice squad and activated (11/26)

who could bring value on passing downs and on special teams.

11/2/17: Signed with Pittsburgh and released (9/2).

214/17: Signed with Pittsburgh and released (9/2).

2214/17: Signed with Pittsburgh and released (9/2).

2214/17: Signed with Indianapolis.

12/21/15: Signed with Indianapolis off Miami's practice squad.

12/16/15: Released by Indianapolis off Miami's practice squad.

12/16/15: Released by New England and signed to Miami's practice squad (12/17).

11/30/15: Released and acquired off waivers by New England (12/1), released (12/10) and signed to New England's practice squad.

11/4/15: Signed with Dallas off Washington's practice squad (9/6), released (10/1) and re-signed (10/13).

12/16/15: Signed with Washington as a college free agent.

2017 (Pittsburgh/Dallas):

• Went to training camp with the Steelers but was released at the final cut date, then signed to Dallas' practice squad (11/2).

2015 (Mashington/Dallas/New England/Miami/Indianapolis):

• Went to training camp with the Colts but was released at the final cut date and spent the 2016 season out of football.

2015 (Mashington/Dallas/New England/Miami/Indianapolis):

• Signed with Washington as a rookie free agent and went to training camp, but was waived at the final cut date.

Immediately signed to the Redskins practice squad where he spent seven before signing with Dallas (11/4). He was released (11/30) and acquired off waivers by New England, released again (12/10) and signed to the Patriots practice squad (12/12).


• Signed to Miami's practice squad (12/17) after being released by the Patriots before signing with Indianapolis and appearing in the final two games with the Colts, tallying two rushes for 12 yards in his first NFL action.

• Finished his three-year career at Texas A&M with 36 games played, rushing for 1,343 yards and 18 touchdowns on 204 career carries (6.6 avag.), while adding 38 career receptions for 330 yards with one receiving touchdown.

• Finished his three-year career at Texas A&M with 36 games played, rushing for 1,3

Attended Dekaney High School in Houston, Texas, where he finished his high school career with 8,110 yards and 86 touchdowns on 935 carries to earn All- American status from *Parade* and *Sports Illustrated* while also being selected first-team all-state as a junior and senior. Majored in agriculture leadership and development.





ONE COWBOYS WAY \star FRISCO, TEXAS 75034 🖈 P:972.497.4959 🖈 WWW.DALLASCOWBOYS.COM

2017 PLAYER BIO UPDATES Week 15 at Oakland Raiders

76 Richard Ash, DT										
	Tackles Asst –	Tot	Sks/ Yds	Tkl/ Loss	QB Prs	PBU	FF-FR			
Last Week	2 – 6 – 9 –	4 13 18		2(-5) 3(-6)	3	1 1				
Signed to the a at San Francisc tackle, one pre at Washington (vs. Kansas City at Atlanta (11/1 vs. Philadelphia a hurry. vs. L.A. Charge vs. Washington at N.Y. Giants (2	co (10/2 ssure and 10/29) (11/5) / (2) Had a (11/19 rs (11/2	22) Plad a bre Had ore Added I pair o I) Noto	ayed in eakup. ee tackle a press of tackle ehed two	e and one ure. es. o tackles o tackles	e for a , one	loss. for a lo				

- Spent the first six weeks of the 2017 season on Dallas' practice squad. Signed with Dallas at the end of 2016 off Jacksonville's practice
- squad and played in the season finale.
- Signed with Jacksonville as a rookie free agent following the 2015 NFL Draft and spent a majority of his rookie season on the practice

33 Chidobe Awuzie, CB										
Solo	Tackles Asst –	Tot	Sks/ Yds	Tkl/ Loss	QB Prs	PBU	FF-FR			
Last Week	1 – 2 –	4 13				2 5				

- vs. N.Y. Giants (9/10) Made his NFL debut on defense and special teams and had four tackles.
- at Denver (9/17) Made his first career start but suffered a hamstring injury early that sidelined him for a majority of the contest.
- at Arizona (9/25) and vs. L.A. Rams (10/1) Inactive/Injured-Hamstring. vs. Green Bay (10/8) Saw time at safety and finished with two stops. at San Francisco (10/22), at Washington (10/29), vs. Kansas City (11/5) and at Atlanta (11/12) Inactive/Injured-hamstring. vs. Philadelphia (11/19) and vs. L.A. Chargers (11/23) Played on special teams
- on special teams
- vs. Washington (11/30) Started at corner and notched three tackles
- and his first three career pass breakups.

 at N.Y. Giants (12/10) Started at corner and had four tackles with two breakups, one resulting in a Sean Lee interception to seal the win. Drafted in the second round (60th overall) in 2017 by Dallas.
- Played all defensive back positions for the Colorado Buffaloes.
- Started 41-of-47 collegiate games played.

5 Dan Bailey, K										
Scoring						Kickoffs				
Last Week 2017 Career	PAT 3-4 24-25 274-275	FG 1-3 9-11 180-202	21 56 56	Pts 6 51 814	No 6 44 537	Yds 379 2,835 34,723	TB 2 25 289	Opp Ret 4 19 247	Ret Yds 68 398 5,398	
Field Goals Last Week	11-19	20-29	3	80-39	40-49	50-	+	Total	Pct	
2017 Career		2-2 41-42	į	2-2 58-60	3-3 51-57	1-1 25-3		8-8 179-199	100.0 89.9	
Career	Solo 9		- ˙ T	cial Tea ot 14		FR B	BP.	BFG	ВХР	

Selected as a team captain for the 2017 season.

vs. N.Y. Giants (9/10) Hit four field goals for the ninth time in his career - the most in team history and tied for fourth since 2011. It was his 27th game with at least three field goals made - the most in team history and fourth by a kicker since 2011. Hit his lone PAT try and had four touchbacks on six kickoffs.

at Denver (9/17) Tied his career long with a 56-yard field goal. at Arizona (9/25) Hit all four PATs.

vs. L.A. Rams (10/1) Played in his 100th career game and hit all three PAT tries and one field goal attempt (34 yards). His 177 field goals made are tied for third by an NFL kicker through 100 games. vs. Green Bay (10/8) Hit four PATs and his lone field goal try (43). at San Francisco (10/22) Hit two PATs before a groin injury sidelined him for the group December to third Dellac Cauthon accordingly.

him for the game. Became the third Dallas Cowboy - second kicker - to reach 800 career points.

at Washington (10/29), vs. Kansas City (11/5), at Atlanta (11/12) and vs. Philadelphia (11/19) Inactive/Injured-groin.

vs. L.A. Chargers (11/23) Kicked off twice with one touchback. vs. Washington (11/30) Hit all five PATs, his lone field goal try (24) and had four touchbacks on seven kickoffs.

at N.Y. Giants (12/10) Went one-of-three on field goals, making from 21 and missing from 53 and 50. Also missed his first career PAT try, snapping a streak of 273 made

Is the second on the NFL's all-time field goal percentage list:

Player	FGM	FGA	Pct.
Justin Tucker (2012-17)	195	217	89.9
Dan Bailey (2011-17)	180	202	89.1
Stephen Gostkowski (2006-17)	334	382	87.4
Stephen Hauschka (2008-17)		244	87.3
Robbie Gould (2005-17)		365	86.6

Dan Bailey, cont.

• Has the club record for field goals made (179):

All-Time Dallas	Cowboys	s Field Go	als
Player	FGM	FGA	Pct.
Dan Bailey	179	199	8 <u>9.9</u>
Rafael Septien	162	226	71.7
Chris Boniol	81	93	87.1
Richie Cunningham	75	94	79.8
Mike Clark	69	119	58.8

Is third on the Cowboys all-time scoring chart:

II-lime Dallas	Cowboys Poi	nts Scored
<u>Player</u>	<u>Points</u>	Years
Emmitt Smith	986	1990-02
Rafael Septien	874	1978-86
Dan Bailey	814	2011-17
Tony Dorsett	516	1977-87

 In his first 100 games, made 177 field goals - tied for third by a kicker through his first 100 games:

Player	FGM	FGA	Pct.
Jan Stenerud (1967-74)	180	273	65.9
Mike Vanderjagt (1998-04)	179	205	87.3
Dan Carpenter (2006-17)	177	210	84.3
Dan Bailey (2011-17)	177	197	89.8

Led the team in scoring for the sixth overall and sixth consecutive season, finishing 2016 with 127 points.

Elected as a team captain for the 2016 season.

His 30 field goals made in 2015 are fourth in a season in team history and second in his career and his 93.8 field goal percentage (30-of-32) is tops in his career, second in team history.

Tied with Josh Brown for the lead in field goal percentage in 2015. Selected to his first career Pro Bowl in 2015.

Selected as a team captain for the 2015 season.

Selected to the PFWA All-NFC Team.
Hit 56 PATs in 2014 to tie Danny Villanueva (1966) for third in a season in team history.

Selected as a team captain for the 2014 season.

Signed a seven-year contract extension through 2020.

Chosen as a team captain for the 2013 season.
Converted 93.3% (28-of-30) of his field goal tries in 2013, setting the club season mark with six of 50-plus yards.
Went 29-of-31 on field goals in 2012 - then second in team history and tied for second in the NFL in 2012 in field goal percentage (93.5).
Selected to the All-Rookie team by Pro Football Writers of America.

Connected on 32-of-37 field goals as a rookie, setting a club rookie record for most field goals made in a season and tying Chris Boniol for second all-time in team history. His 37 attempts tied Richie Cun-

ningham for the second most attempts in a season.

• Made six field goals in a game (vs. Washington, 9/26/11) - a single-game club rookie record for field goals and second all-time (be-

hind Boniol's seven).

 In 2011 had streak of 26 consecutive field goals made to tie for second in Cowboy history - tops among rookies. From 2013-14 established the club record with 30 straight field goals made. Then had a streak of 21 straight from 2014-15:

Consecutive Fig	eld Goals by a (Cowboy
<u>Player</u>	<u>Consec. FGs</u>	<u>Year</u>
Dan Bailey	30	2013-14
Chris Boniol	27	1996
Chris Boniol	26	1995
Dan Bailey*	26	2011
Dan Bailey	21	2012-13
Dan Bailey	21	2014-15
Richie Cunningha	m*18	1997
Nick Folk		2008-09
* ind	icates rookie	

 One-of-four rookie free agents to make the team in 2011, along with LB Alex Albright, C/G Kevin Kowalski and RB Phillip Tanner.

Was an individual state champion golfer at Southwest Covenant in Mustang, Okla.

		11	Cole	B	ea	sle	y, WF	}			
Last Week 2017	3 . 33	Ro Yds. 59 287 2.572	eceivin Avg. 19.7 8.7 10.2		Í	TD 0 4 20	Att.		shing Avg.	Lg	TD
	lo. .2	,-	nt Retu Avg. 9.5 9.5	rns FC 0 5	Lg 15 15	TD 0 0	No.	Kickoff Yds.			TD
Career2		159	5.9	34	22	0	1	11	11.0	11	0
Af Career	tt 1	Com 0	Yds 0	P	ssin ('ct).0	TD	Int 0	Lng O	Sk/Yd		Rtng 39.6

Third on the team with four touchdown catches.

vs. N.Y. Giants (9/10) Caught three passes for 32 yards - all three

converting first downs, including two on third down.

at Denver (9/17) Caught four passes for 33 yards.

at Arizona (9/25) Caught one pass for four yards.

vs. L.A. Rams (10/1) Had three receptions for 17 yards.

vs. Green Bay (10/8) Logged his fifth career multi-touchdown game, catching two on four receptions for 23 yards.

at San Francisco (10/22) Caught one pass for 24 yards. at Washington (10/29) Had eight yards on two receptions. vs. Kansas City (11/5) Caught four passes for 24 yards with two

touchdowns - sixth career multi-receiving touchdown of his career,

at Atlanta (11/12) Caught two passes for 23 yards.

vs. Philadelphia (11/19) Had two receptions for seven yards.

vs. L.A. Chargers (11/23) Caught two balls for 19 yards.

vs. Washington (11/30) Had a pair of catches for 14 yards.

at N.Y. Giants (12/10) Caught three passes for 59 yards, including a career-long 54-yarder that set up Dallas' go-ahead touchdown. Also returned two purple for 19 yards. returned two punts for 19 yards.

 In 2016 led the team with career-highs in catches (75) and receiving yards (833). Second with five receiving scores, tying his carer-best. Also tops, fourth in the NFL, with 51 receiving first downs.

Had then career-highs in receptions (52 - tied for second), yards

(536 - third) and touchdowns (five - team-high) in 2015.
Set then career-highs with 420 yards and four touchdowns in 2014.
Saw extended playing time in 2013, rotating as the team's third receiver and started the first three games of his career, catching 39 passes for 368 yards with a pair of touchdowns.

Finished his rookie season with 15 catches for 128 yards.

Was the only rookie free agent to make the active roster out of training camp in 2012.

Played four years at Southern Methodist University in Dallas, Texas.

75 Byron Bell, T

- vs. N.Y. Giants (9/10) Made his Cowboys debut playing on field goal
- at Denver (9/17), at Arizona (9/25) vs. L.A. Rams (10/1) and vs. Green Bay (10/8) Played on field goal units.
 at San Francisco (10/22), at Washington (10/29) and vs. Kansas City (11/5) Inactive.
 at Atlanta (11/12) Stepped in at left tackle in the fourth quarter with

Chaz Green struggling.

vs. Philadelphia (11/19) Had his first start as a Cowboy, starting in place of Tyron Smith (groin). Helped Alfred Morris rush for 91 yards on 17 carries (5.4)

vs. L.A. Chargers (11/23) Did not play. vs. Washington (11/30) and at N.Y. Giants (12/10) Played on the field goal unit.

Signed a one-year contract as an unrestricted free agent with Dallas for 2017.

Byron Bell, cont.

Spent 2015-16 in Tennessee, starting all 16 games in 2015 and

spending 2016 on IR with an ankle injury.
Played in 62 games with the Panthers, starting 56 and had three starts in three playoff games in four years (2011-14)

Signed with Carolina as a rookie free agent following the 2011 NFL Draft.

23 Bené Benwikere, CB										
Lest Week	Solo	Tackles Asst –	Tot	Sks/ Yds	Tkl/ Loss	QB Prs	PBU	FF-FR		
Last Week 2017 Career		20 –	109	1.0(-9)	4(-9)	2	21	0-1 2-4		

	Inte	rceptior	18		Fumble Recoveries				
No. Last Game	Yds.	Avg.	Lg	TD	No.	Yds.	Avg.	Lg	TD
2017					1	0	0.0	0	0
Career 2	1	0.5	1	0	4	6	1.5	6	0

vs. N.Y. Giants (9/10) and at Denver (9/17) Inactive. at Arizona (9/25) Made his Cowboys debut on special teams.

vs. L.A. Rams (10/1) and vs. Green Bay (10/8) Played on special

at San Francisco (10/22) Played on defense and special teams.
at Washington (10/29) Recovered a fumble on kick coverage.
vs. Kansas City (11/5), at Atlanta (11/12) and vs. Philadelphia (11/19) Played on special teams.
vs. L.A. Chargers (11/23) and vs. Washington (11/30) Inactive.
at N.Y. Giants (12/10) Played on special teams.
• Acquired by Dallas in a 2017 trade with Cincinnati on the final cut date for a 2019 draft pick.
• Signed with Cincinnati in 2017 after spending the first three years of

Signed with Cincinnati in 2017 after spending the first three years of his career in Carolina.

Tallied 109 tackles, one sack, 21 breakups, two interceptions, three fumble recoveries and two forced fumbles, starting 14-of-27 games for the Panthers

Selected in the fifth round (148th overall) by Carolina in 2014.

30 Anthony Brown, CB										
	Solo	Tackles Asst –			ks/ ds	Tkl/ Loss	QB Prs	PBU	FF-FR	
Last Week 2017 Career			1 45 101			2(-3) 4(-12)	1 1	1 8 16	1-0	
Interceptions No. Yds. Avg. Lg TD						F No.		Recoveri Avg.		
Last Week 2017 Career	2	16 16	8.0 5.3	16 16	0					
Special Teams Solo - Asst – Tot FF FR BP BFG BXP										
Last Week 2017		.2 - 0	_	2						

Tied for second on the team with eight breakups.

vs. N.Y. Giants (9/10) Saw time in nickel packages and took over for Orlando Scandrick (hand), finishing with one tackle and the first takeaway of the season for Dallas (interception).

at Denver (9/17) Logged seven tackles and a breakup.

at Arizona (9/25) Had three stops on defense and one on special teams.

vs. L.A. Rams (10/1) Notched five tackles, one for a loss and a

vs. Green Bay (10/8) Added four tackles.
at San Francisco (10/22) Notched six tackles.
at Washington (10/29) Had four tackles with one on special teams.
vs. Kansas City (11/5) Logged four stops.
at Atlanta (11/12) Notched four tackles and two breakups, including

one that was intercepted by Xavier Woods.

vs. Philadelphia (11/19) Had three tackles, a breakup and a hurry.
vs. L.A. Chargers (11/23) Added a pair of tackles.
vs. Washington (11/30) Played as a reserve and notched his 100th career tackle, finishing with one, along with a breakup and an inter-

at N.Y. Giants (12/10) Added one tackle and a breakup

Finished his rookie season sixth on the team with 56 tackles and fourth with eight breakups.

Drafted in the sixth round (189th overall) of the 2016 NFL Draft.

Started each of his final 34 games at Purdue.

85 Noah Brown, WR

								,	
	Receiving			Rushing					
	Yds.	Avg.	Lg	TD	Att.	Yds.	Avg.	Lg	TD
Last Week 2017	25	8.3	14	0					

vs. N.Y. Giants (9/10) Inactive. at Denver (9/17) Made his NFL debut on offense and special teams. at Arizona (9/25) Had his first career catch - a 13-yarder. vs. L.A. Rams (10/1) Played on offense and special teams. vs. Green Bay (10/8) Inactive. at San Francisco (10/22) and at Washington (10/29) Played on offense and special teams

offense and special teams.

vs. Kansas City (11/5) Inactive/Injured-Thigh.

at Atlanta (11/12) Saw time on offense and special teams.

vs. Philadelphia (11/19) Caught one pass for 14 yards.

vs. L.A. Chargers (11/23) Played on offense and special teams.

vs. Washington (11/30) Had a catch for -2 yards.

at N.Y. Giants (12/10) Played on offense and special teams.

• Drafted in the seventh round (239th overall) in 2017 by Dallas.

Played just two years at Ohio State, missing one year with a broken leg. Started 12 of the 24 games he played and caught 33 passes for 411 yards with seven touchdowns.

88 Dez Bryant WR

oo bez biyant, wit										
Last Week		Yds. 73	24.3	Lg 50t	TD	Att.		hing Avg.	Lg	TD
2017 Career	. 61 523	712 7,333	11.7 14.0	50t 85t	6 73	5	1	0.2	6	0
Career	Vo.	Pu Yds . 384	nt Retur Avg. 9.1	FC L	.g TD 93t 2	No. 15	Kickoff Yds. 348	Return Avg. 23.2	Lg 43	TD
	tt	Com	Yds	Pass Pct	ing	Int	Lng	Sk/Yd		itng
Career	1	1	10	100.0	1	0	10t	0/		47.9

 Leads the team with 61 catches. 712 vards and six touchdown receptions.

• Became the club's leader in career touchdown receptions in the game against Washington (11/30).

vs. N.Y. Giants (9/10) Caught two passes for 43 yards. at Denver (9/17) Caught seven passes for 59 yards - both second on the team - with a touchdown.

at Arizona (9/25) Played in his 100th career game, catching two passes for 12 yards and a touchdown. Has the sixth-most receiving touchdowns (69) through a player's first 100 games in NFL history.

vs. L.A. Rams (10/1) Led the team with 5 catches for 98 yards.
vs. Green Bay (10/8) Had five catches for 52 yards and a touchdown. Moved into fifth in team history in receptions and became the second Dallas Cowboy with 70 career touchdown catches.
at San Francisco (10/22) Moved into third in team history with 490

career catches, finishing with a team-best seven receptions for 63 yards (second) and a touchdown. Tied Bob Hayes (71) for the most

receiving touchdowns in team history. **at Washington (10/29)** Had four receptions (team-high) for 39 yards. vs. Kansas City (11/5) Reached 500 career catches (third Dallas Cowboy) and 7,000 career receiving yards (sixth Dallas Cowboy), finishing with six receptions for 73 yards. Reached 500 catches in 105 career games - fastest Cowboy to 500. **at Atlanta (11/12)** Caught four passes for 39 yards. **vs. Philadelphia (11/19)** Had team-highs for catches (eight) and

yards (63)

vs. L.A. Chargers (11/23) Caught three passes for 37 yards. vs. Washington (11/30) Caught five passes for 61 yards with a touchdown to pass Bob Hayes (71) for the top spot on the club's career touchdown receptions list.

at N.Y. Giants (12/10) Caught three passes for 73 yards, including a 50-yard scoring catch-and-run. It was his 10th touchdown catch of at least 50 yards - fourth in team history. Moved into fifth in team history in receiving yards, passing Bob Hayes (7,295).
In 2016 led the team with eight touchdown catches, was second with 796 yards and third with 50 catches.

Named to his third Pro Bowl as a replacement for Julio Jones.

Dez Bryant, cont.

NFL Receiving Leaders Touchdowns Since 2012				
<u>Player</u> 1. Dez Bryant	TDs 58			
Antonio Brown Jimmy Graham	57			
4. A.J. Green Demaryius Thomas	50			

 Was limited to nine games in 2015 after breaking a bone in his foot in Week 1 and caught 31 passes for 401 yards with three scores.

• Underwent surgery to repair the bone in his foot on Sept. 14, missed the next five games, returned for eight then landed on Reserve/Injured on Dec. 30.

• Led the team in receptions (88 - 12th in the league), receiving yards (1,320 - eighth)

and touchdowns (16 - career-high, club record and tops in the NFL) in 2014.

Was named to the PFWA All-NFL and All-NFC teams

Was voted to the 2014 AP All-Pro team. Earned his second consecutive trip to the Pro Bowl in 2014.

2013

Established a single-season club record with 16 touchdown catches:

Cowboys Receivers 10-plus TDs (Season) <u>Piayer</u> Bob Hayes <u>Player</u> TDs <u>Year</u> Dez Bryant. 1969 Terrell Owens 15 2007 Lance Rentzel 12 Frank Clarke..... 1962 Dez Bryant..... 12 2012 Bob Hayes.....13 1966 Miles Áustin.....11 2009 Terrell Öwens 2006 Laurent Robinson...... 11 2011

• In 2014 topped 1,000 yards for the third time overall (tied for third in team history) and consecutive (second).

Also reached 10 touchdowns - his third straight - to tie Terrell Owens

Dez Bryant...... 13

For second in team history.
 Earned his first trip to the Pro Bowl in 2013, finishing with team and career-highs in receptions (93) and touchdowns (13) with a teamhigh 1,233 yards.

Led the team with 1,382 receiving yards with 12 touchdown receptions while his 92 catches were second on the team in 2012.

Is third in team history in receptions (520):

<u>Player</u>	Rec	<u>Year</u>	<u>Player</u>	Rec	<u>Year</u>
Jason Witten	1,141	2003-17	Emmitt Smith	486	1990-02
Michael Irvin	750	1988-99	Tony Hill	479	1977-86
Dez Bryant	523	2010-17	Tony Dorsett	382	1977-87
Drew Pearson		1973-83	Bob Hayes	365	1965-74

 Reached his 400th catch in his 80th career game - the fastest of the previous five Cowboys to the mark:

<u> Player</u>	<u>Games</u>
Dez Bryant	80
Jason Witten	91
Michael Irvin	93
Tony Hill	118
Drew Pearson	126
Emmitt Smith	133

· Reached his 500th catch in his 105th career game - the fastest of the previous three Cowboys to the mark:

<u>Player</u>	Games
Dez Bryant	105
Jason Witten	
Michael Irvin	108

 His 224 receiving yards against New Orleans (12/23/12) established a single-game career-high, were fourth in team history and fifth in the NFL in 2012:

<u>Player</u>	<u>Yards</u>	Opp(Date)
Miles Austin	250	@KC (10/11/09)
Bob Hayes	246	@Was (11/13/66)
Frank Clarke	241	WAS (9)/16/62)
Dez Bryant	224	NO (12/23/12) WAS (11/19/67)
Lance Rentzel	223	WAS (11/19/67)

 Ranks fourth, tied for seventh and 10th in team history for single-season receiving yards - 1,382 (2012), 1,320 (2014) and 1,233 (2013):

		· · · · · · · · · · · · · · · · · · ·	_,, _,	,,	(-0-0)
Player	Yards	Year	Player	Yards	Year
Michael Irvin	1,603	1995	Miles Austin	1,320	2009
Michael Irvin	1,523	1991	Dez Bryant	1,320	2014
Michael Irvin	1,396	1992	Michael Irvin	1,241	1994
Dez Bryant	1,382	2012	Dez Bryant	1,233	2013
Terrell Owens	1,355	2007	Bob Hayes	1,232	1966
Michael Irvin	1 220	1002	•		

First in team history with 73 career receiving touchdowns.

Thot in tourn motory with 70 our our receiving touchaethier					
<u>Player</u>	TDs	<u>Years</u>	Player	<u>TDs</u>	<u>Years</u>
Dez Bryant	73	2010-17	Frank Clarke	50	1960-67
Bob Hayes		1965-74	Drew Pearson	48	1973-83
Jason Witten	68	2003-16	B. Joe DuPree		1973-83
Michael Irvin	65	1988-99	Terrell Owens		2006-08
Tony Hill	51	1977-86	Miles Austin	34	2006-13

• Reached 50 career touchdowns in 70 career games, second in team history and seventh in league history.

Dal	las Cowboys		N	IFL	
<u>Player</u>		Games		<u>Years</u>	<u>Games</u>
Bob Hayes	1965-74	66	Lance Alworth	. 1962-72	54
Dez Bryant	2010-14	70	Randy Moss	. 1998-2012	59
Frank Clarke	1960-67	93	R. Gronkowski	. 2010-14	59
Michael Irvin	1988-99	109	Jerry Rice	. 1985-04	61
Tony Hill	1977-86	129	T. McDonald	. 1957-68	63
Jason Witten	2003-14	170	Bob Hayes	. 1965-75	66
			Dez Bryant	. 2010-14	70

• For his career, has 18 100-yard receiving games, with his last coming at Pittsburgh (11/13/16) with 116 yards:

	, = 0, = 0,	,		
Opp.	Date	Yards	Opp.	Date
vs. NO	12/23/12	114	at Phi	12/14/14
at Jac	11/9/14	113	vs. Phi	10/30/16
vs. GB	12/15/13	110	vs. NYG	10/28/12
vs. NYG	10/19/14	110	at Phi	10/20/13
vs. Cle	11/18/12	105	vs. Chi	10/1/12
vs. Was	11/22/12	104	at NYG	11/14/10
at KC	9/15/13	104	vs. Phi	11/8/15
vs. Den	10/6/13	103	at Tenn	9/14/14
at Pit	11/16/16	102	at Was	9/18/16
	vs. NO at Jac vs. GB vs. NYG vs. Cle vs. Was at KC vs. Den	Opp. Date vs. NO 12/23/12 at Jac 11/9/14 vs. GB 12/15/13 vs. NYG 10/19/14 vs. Cle 11/18/12 vs. Was 11/22/12 at KC 9/15/13 vs. Den 10/6/13	vs. NO 12/23/12 114 at Jac 11/9/14 113 vs. GB 12/15/13 110 vs. NYG 10/19/14 110 vs. Cle 11/18/12 105 vs. Was 11/22/12 104 at KC 9/15/13 104 vs. Den 10/6/13 103	Opp. Date Yards Opp. vs. NO 12/23/12 114 at Phi at Jac 11/9/14 113 vs. Phi vs. GB 12/15/13 110 vs. NYG vs. NYG 10/19/14 110 at Phi vs. Cle 11/18/12 105 vs. Chi vs. Was 11/22/12 104 at NYG at KC 9/15/13 104 vs. Phi vs. Den 10/6/13 103 at Tenn

 Reached 5,000 career yards with 73 against Philadelphia (11/27/14). Did it in 71 games - the third-fastest Cowboy to 5,000 yards:

Player	Games
Bob Hayes	65
Michael Irvin	70
Dez Brvant	

Finished second on the team in receptions (63), receiving yards (928) and touchdowns (seven) in 2011.

Recorded 45 catches (good for fourth on the team) for 561 yards (third) and six receiving touchdowns (third) while playing in only 12 games as a rookie in 2010.
His 45 catches were second among rookies in club history while his touchdown catches were third and his receiving yards fifth.

Had two punt returns for touchdowns, finishing with a 14.3 average

on 15 returns as a rookie.

Became the fifth club rookie with a punt return for a touchdown, just the

second with two and the fifth overall with more than one in a season. Was placed on Reserve/Injured on December 8, 2010 after fracturing the fibula in his right leg at Indianapolis and undergoing surgery on December 6.

Drafted in the first round (24th overall) of the 2010 NFL Draft out of Oklahoma State.

Dallas traded their 27th overall pick along with their third round choice to New England to land the receiver and a fourth round pick.

19 Brice Butler, WR										
Re	ceiving			Rus	hing					
Yds.	Avg. Lg	TD	Att.	Yds.	Avg.	Lg	TD			
007	INACTI	ve/injuf	RED-Foot							

vs. N.Y. Giants (9/10) Caught a 30-yard pass to set up a field goal. at Denver (9/17) Played in his 50th career game and caught a pass for 18 yards

at Arizona (9/25) Caught two balls for a career-high 90 yards with a 37-yard touchdown catch.

vs. L.A. Rams (10/1) Caught two passes for 12 yards with a 10-yard touchdown. Topped 1,000 yards for his career.
vs. Green Bay (10/8) Had 57 yards on two catches.
at San Francisco (10/22) and at Washington (10/29) Played on

15.9

offense with no catches

vs. Kansas City (11/5) Caught one pass for six yards. at Atlanta (11/12) Had a 30-yard reception. vs. Philadelphia (11/19) Nabbed two passes for 19 yards. vs. L.A. Chargers (11/23) Had one catch for five yards. vs. Washington (11/30) Played on offense. at N.Y. Giants (12/10) Inactive/Injured in all 16 games for the first time in his career in 2.

Rec

Last Week **2017**......13 Career 71 1,127

Played in all 16 games for the first time in his career in 2016 and caught 16 passes for 219 yards and three scores.

Played in seven games with two starts in 2015, catching 12 passes for 258 yards.

Traded from Oakland on Sept. 16, 2015 for 2016 draft picks. Played in 15 games for Oakland in 2014 and caught 21 passes for 280 yards with two scores.

In 10 games with two starts as a rookie in 2013, caught nine passes for 103 yards.

Brice Butler, cont.

- Played his final collegiate year at San Diego State after transferring from USC
- Drafted in the seventh round (209th overall) of the 2013 Draft by Oakland.

97 Taco Charlton, DE											
Solo	Tackles Asst –	Tot	Sks/ Yds	Tkl/ Loss	QB Prs	PBU	FF-FR				
Last Week3	0 –	3			2						
2017 11	4 –	15	2.0(-10)	1(-1)	5	1	1-0				

- vs. N.Y. Giants (9/10) Made his NFL debut in the defensive line ro-
- at Denver (9/17) Had his first career stats a tackle, one tackle for

- at Denver (9/17) Had this first career stats a tackle, one tackle to a loss and a pressure.

 at Arizona (9/25) Logged a tackle.

 vs. L.A. Rams (10/1) Assisted on a tackle.

 vs. Green Bay (10/8) Played on defense.

 at San Francisco (10/22) Had two pressures and a breakup.

 at Washington (10/29) Posted one tackle.

 vs. Kansas City (11/5) Logged the first sack of his career to go with one tackle.
- at Atlanta (11/12) Had one tackle.

- vs. Philadelphia (11/19) Logged four tackles. vs. L.A. Chargers (11/23) Played on defense. vs. Washington (11/30) Posted two tackles, one sack and forced his first career fumble
- at N.Y. Giants (12/10) Notched three tackles with two hurries.
- Drafted in the first round (28th overall) by Dallas in 2017
- Started 15 of the 46 games he played at Michigan and tallied 18.5 sacks, 27.5 tackles for losses, 94 tackles and 16 hurries.

71 La'el Collins, T

- vs. N.Y. Giants (9/10) Made his first career pro start at right tackle after playing the previous two seasons at left guard. Helped Ezekiel Elliott rush for 104 yards on 24 carries as Dak Prescott was sacked just once on 40 drop backs. The offense controlled the clock for 34:14 and was eight-of-15 (53.3%) on third down. **at Denver (9/17)** The offense struggled as Elliott rushed for eight yards on pipe rups and Prescott attempted a carroor high 50 passes.
- yards on nine runs and Prescott attempted a career-high 50 passes. at Arizona (9/25) The offense rushed 26 times for 99 yards with two touchdowns (Prescott 10 yards and Elliott eight) while giving up one
- sack on 19 drop backs.

 vs. L.A. Rams (10/1) Blocked for a run game that averaged 7.0 yards-per-carry (27 for 189) with one score as Prescott was sacked twice on 38 drop-backs, throwing three touchdowns on 36 attempts.

 vs. Green Bay (10/8) The ground game finished with 163 yards on 35 carries (4.7) as Elliott had his second 100-yard game of the sea-
- son (116). Prescott was sacked just once on 37 drop backs and the team had the ball for 35:06. **at San Francisco (10/22)** Dallas put up 501 yards of offense (265 on the ground) for the most since totaling 512 against Washington (1/3/16). It was the 20th time in team history the team reached 500 yards. Elliott rushed for a season-high 147 yards with two scores as Prescott added a third rushing score. The line also did not yield a sack on 27 pass attempts, including two by Cooper Rush, who made his NFL debut in the fourth quarter.
- at Washington (10/29) Blocked for Elliott's career-high 33 carries for 150 yards with two touchdowns as the offense rushed 39 times for 169 yards (4.3)
- vs. Kansas City (11/5) Blocked for 131 rushing yards and two touchdowns as Prescott threw for 249 yards with a pair of scores. The offense reached 28 points for the sixth straight games the second
- six-game streak in club history. at Atlanta (11/12) Blocked for Alfred Morris' 4.8 yard-per-carry average and Prescott's 42 rushing yards and a rushing score as the quarterback was also sacked a career-high eight times.
- vs. Philadelphia (11/19) Helped Morris average 5.4 yards-per-carry (17 for 91).
- vs. L.A. Chargers (11/23) The running game averaged 4.0 yardsper-carry (20 for 79) with one touchdown and Prescott completed 74.1% (20-of-27) with two sacks and two interceptions.
- vs. Washington (11/30) Helped block for Morris 14th career 100-yard game (127 yards fourth in his career) as the club averaged 4.3 yards-per-carry (42 for 182). The offense allowed just one sack
- on 23 dropbacks. at N.Y. Giants (12/10) Blocked for Prescott's career-high 332 yards with three touchdowns on 20-of-30 passing. The offense did not

- yield a sack as Prescott had three touchdowns of 20-plus yards and two of 50-or-more (50, 81).
- In 2016 placed on Reserve/Injured with a toe injury on Oct. 5.

 As a rookie in 2015, earned the starting left guard job in Week 6 and started 11 of the 12 games he played.
- One of just two rookie free agents (Lucky Whitehead) to make the active roster out of 2015 training camp.
- Started at left guard (sophomore) then at left tackle (junior and senior) for Louisiana State.
- Played in 45 games with 38 starts through his collegiate career.

	96 Maliek Collins, DT										
Leet Week	Solo	Tackles Asst –	Tot	Sks/ Yds	Tkl/ Loss	QB Prs	PBU	F	F-FR		
Last Week 2017 Career	9 27	5 – 18 –	13 45	2.5(-15) 7.5(-51)	1(-1) 2(-4)	20 34			0-2 1-3		
Loot Wook	No.	Interd Yds.	eption Avg.			umble F Yds.	Recove Avg.		TD		
Last Week 2017 Career					2 3	6 6	3.0 2.0	6 6	0		

- Third on the defense with 20 pressures and fourth with 2.5 sacks. vs. N.Y. Giants (9/10) Had one tackle, a pressure and a half sack. at Denver (9/17) Recovered a fumble that led to a touchdown while adding two tackles and a pressure.
- at Arizona (9/25) Logged three tackles, two sacks his second ca-

- at Arizona (9/25) Logged three tackles, two sacks his second career multi-sack game with two pressures.

 vs. L.A. Rams (10/1) Posted one tackle, one for a loss and a hurry.

 vs. Green Bay (10/8) Had a tackle.

 at San Francisco (10/22) Logged three tackles and three hurries.

 at Washington (10/29) Had one tackle and three pressures.

 vs. Kansas City (11/5) and at Atlanta (11/12) Had one hurry.

 vs. Philadelphia (11/19) Added two tackles and four pressures.

 vs. L.A. Chargers (11/23) Notched two tackles and four hurries.

 vs. Washington (11/30) Had one pressure and a fumble recovery.

 at N.Y. Giants (12/10) Played on defense.

 Finished 2016 second on the team, fourth among league rookies.
- Finished 2016 second on the team, fourth among league rookies, with 5.0 sacks and third with 14 pressures.

 Drafted in the third round (67th overall) of the 2016 NFL Draft.
- Two-time All-Big Ten selection and team captain in 2015.

64 Jonathan Cooper, G

- vs. N.Y. Giants (9/10), at Denver (9/17) and at Arizona (9/25) Inactive
- vs. L.A. Rams (10/1) Made his Cowboys debut, starting at left guard in place of Chaz Green (did not play) and blocked for a ground game that averaged 7.0 yards-per-carry (27 for 189) with a touchdown as Prescott was sacked twice on 38 drop backs, throwing three touchdowns on 36 total attempts.
- vs. Green Bay (10/8) The ground game finished with 163 yards on 35 carries (4.7) as Elliott had his second 100-yard game of the season (116). Prescott was sacked just once on 37 drop backs and the team had the ball for 35:06.
- at San Francisco (10/22) Dallas put up 501 yards of offense (265 on the ground) for the most since totaling 512 against Washington (1/3/16). It was the 20th time in team history the team reached 500 yards. Elliott rushed for a season-high 147 yards with two scores as Prescott added a third rushing score. The line also did not yield a sack on 27 pass attempts, including two by Cooper Rush, who made
- his NFL debut in the fourth quarter. at Washington (10/29) Blocked for Elliott's career-high 33 carries for 150 yards with two touchdowns as the offense rushed 39 times for 169 yards (4.3)
- vs. Kansas City (11/5) Blocked for 131 rushing yards and two touchdowns as Prescott threw for 249 yards with a pair of scores. The offense reached 28 points for the sixth straight games the second six-game streak in club history.
- at Atlanta (11/12) Blocked for Alfred Morris' 4.8 yard-per-carry average and Prescott's 42 rushing yards and a rushing score as the
- quarterback was also sacked a career-high eight times. vs. Philadelphia (11/19) Helped Morris average 5.4 yards-per-carry (17 for 91)
- vs. L.A. Chargers (11/23) The running game averaged 4.0 yardsper-carry (20 for 79) with one touchdown and Prescott completed 74.1% (20-of-27) with two sacks and two interceptions.
- vs. Washington (11/30) Helped block for Morris' 14th career 100-yard game (127 yards fourth in his career) as the club averaged

Jonathan Cooper, cont.

4.3 yards-per-carry (42 for 182). The offense allowed just one sack on 23 dropbacks.

at N.Y. Giants (12/10) Blocked for Prescott's career-high 332 yards with three touchdowns on 20-of-30 passing. The offense did not yield a sack as Prescott had three touchdowns of 20-plus yards and two of 50-or-more (50, 81).

Signed with Dallas on Jan. 4, 2017 to provide depth at guard through

the postseason.

Started three of the five games he played for the Browns before his release on Dec. 27, 2016

Spent 2015 with Arizona, starting nine-of-14 games played after starting two of the 10 games he played in 2014 for the Cardinals. Drafted in the first round (seventh overall) of the 2013 NFL Draft by

Arizona but spent his rookie season on Reserve/Injured.

98 Tyrone Crawford, DT										
Last Week	Solo 2			Sks/ Yds	Tki/ Loss	QB Prs	PBU	FF-FR		
2017 Career				4.0(-30) 16.5(-111)	1(-1) 13(-23)	25 103	1 3	1-0 2-2		
Career	No.			ns Lg TD		umble F Yds. 0	Avg.	Lg TD		
	Special Teams Solo - Asst – Tot FF FR BP BFG BXP									
Last Game 2017 Career							1 2			

- Second on the team with 25 pressures and third with 4.0 sacks.
 Named NFC Special Teams Player of the Week (at Washington).
 Selected as a team captain for the 2017 season.
 vs. N.Y. Giants (9/10) Had a pair of tackles and a pressure, playing in the line rotation.
- at Denver (9/17) Assisted on three tackles with one pressure. at Arizona (9/25) Had three tackles, four hurries and a sack. vs. L.A. Rams (10/1) Added a tackle, one for a loss and led the

offense with three hurries.

vs. Green Bay (10/8) Logged a pair of tackles, one sack and a hurry. at San Francisco (10/22) Posted three tackles, a sack and two hurries. Had a sack in consecutive games for the first time in his career. at Washington (10/29) Logged a sack in his third straight game -

longest streak of his career - to go with three tackles, one pressure, a forced fumble and a blocked field goal. Named NFC Special Teams Player of the Week for his blocked field goal.

vs. Kansas City (11/5) Had three hurries.

at Atlanta (11/12) Notched two tackles and one pressure.

vs. Philadelphia (11/19) Posted one tackle and three hurries.

vs. L.A. Chargers (11/23) Logged one tackle and one hurry.

vs. Washington (11/30) Added four tackles, three pressures and a

 at N.Y. Giants (12/10) Posted two tackles and a hurry.
 Completed 2016 third on the team with 4.5 sacks and second with 17 pressures and six tackles for losses

Finished 2015 third on the team with 27 pressures and a career-high 5.0 sacks and posted a career-best 44 tackles.

Signed a five-year contract extension on Sept. 12, 2015.

Was second on the defense with 29 pressures and tied for third with 3.0 sacks in 2014.

Was named the team's 2014 Ed Block Courage Award winner. Placed on Reserve/Injured August 27, 2013 after rupturing his Achilles during training camp practice.
Drafted in the third round (81st overall) of the 2012 NFL Draft out of

Boise State.

Finished his two-year career at Boise State with 76 tackles, 13.5 sacks, 27.5 tackles for loss, two quarterback pressures, four forced fumbles and three fumble recoveries.

Played his first two years at Bakersfield Junior College.

Attended Catholic Central High School in Windsor, Ontario, Canada.

52 Justin	Dura	ant, LB	3
ackles	Sks/	TkI/	(

TkI/

QB

	Solo	Asst	–	Tot	Yds	Loss	Prs	PBU	FF-FR
Last Week				IN.	IACTIVE/IN	JURED-Cor	cussion		
2017	10	4	_	14		3(-9)	1		
Career	. 586	237	_	823	4.5(-18)	35(-85)	22	23	4-3
				Recove				eptions	

	Fumble Recoveries					Interceptions				
	No.	Yds.	Avg.	Lg	TD	No.	Yds.	Avg.	Lg	TD
Career	3	5	1.7	5	0	3	30	10.Õ	27	0

Tackles

vs. N.Y. Giants (9/10) Added one tackle. at Denver (9/17) Played just one snap. at Arizona (9/25) Saw time on third downs and had two tackles and

vs. L.A. Rams (10/1) Started in place of Sean Lee (hamstring) and had two tackles, one for a loss. vs. Green Bay (10/8) Posted a tackle.

at San Francisco (10/22) and at Washington (10/29) Inactive/

Injured-groin.

vs. Kansas City (11/5) and at Atlanta (11/12) Inactive

vs. Philadelphia (11/19) Started in the middle as Lee (hamstring)

was inactive and had two tackles with one for a loss.

vs. L.A. Chargers (11/23) Logged six stops with one for a loss. vs. Washington (11/30) and at N.Y. Giants (12/10) Inactive/Injured-Concussion.

Re-signed with Dallas just before training camp in 2017 to provide linebacker depth.

Finished 2016 seventh on the defense with 54 tackles.

Signed with Atlanta in 2015 as an unrestricted free agent and started 12 of the 13 games he played, posting 77 tackles Placed on Reserve/Injured on Oct. 29, 2014 with an elbow injury.

Elected as a team captain for the 2014 season.

Started six-of-10 games played in his first season in Dallas before

landing on Reserve/Injured (hamstring) on Dec. 17, 2013. Signed with Dallas as an unrestricted free agent on March 27, 2013. Finished second on the Lions team in 2012 with 103 tackles starting

14-of-16 games.

Played the first four years of his career with Jacksonville after being drafted by the Jaguars in the second round (48th overall) of the 2007 Draft out of Hampton.

21 Ezekiel Elliott, RB

Rushing					Receiving				
Att.	Yds.	Avg.	Lg	TD		Yds.	Avg.	Lg	TD
Last Week		-	RI	ESERVE,	/SUSPENI	DED	_	_	
2017 191	783	4.1	30	7	19	210	11.1	72t	2
Career 513	2.414	4.7	60t	22	51	573	11.2	83t	3

• Serving a six-game suspension vs. N.Y. Giants (9/10) Rushed 24 times for 104 yards, his eighth career 100-yard game. It was his 13th game with 20+ carries. Caught five passes for 36 yards. It was his 12th 100 scrimmage yard game, making him one of three NFL players with 12 in his first 16 career

games - Eric Dickerson, 13 and Edgerrin James, 12 at Denver (9/17) Rushed nine times for eight yards and caught four

passes for 14

at Arizona (9/25) Rushed 22 times for 80 yards (long of 30) and a touchdown while catching three passes for 14 yards.

vs. L.A. Rams (10/1) Rushed 21 times for 85 yards (4.0) and a

touchdown and caught four passes for 54 yards with a score.

vs. Green Bay (10/8) Rushed for 116 yards on 29 carries and topped 2,000 career yards (15th Dallas Cowboy). Caught one pass

for 16 yards.

at San Francisco (10/22) Rushed 26 times for 147 yards and two scores and caught one pass for a 72-yard touchdown. Had a career-high 219 scrimmage yards, and his 147 rushing yards are third in his career. It was his 10th career 100-yard outing and his sixth career multi-rushing touchdown game. With his receiving touchdown, it was his second career three-score game.

Ezekiel Elliott, cont.

at Washington (10/29) Rushed a career-high 33 times for 150 yards (third in his career and third consecutive 100-yard game) with two touchdowns - his second straight, seventh career, multiple rushing touchdown game. Reached 20 career rushing touchdowns - 13th Dallas Cowboy to the mark - and did it in 22 career games, tying the

third-fastest rusher to 20 touchdowns in league history.

vs. Kansas City (11/5) Rushed 27 times for 93 yards and a touchdown - his third straight game with a rushing score for the longest streak in his career to date.

• For his career, has 11 100-yard rushing games, with his last coming at Weshington (10/20/17) with 150 yards:

at Washington (10/29/17) with 150 yards:

Yards	Att.	Opp.	Date	Ýards	Att.	Opp.	Date
159	23	vs. TB	12/18/16	134	15	Cin	10/9/16
157	28	at GB	10/16/16	116	29	GB	10/8/17
150	33	at Was	10/22/17	114	21	at Pit	11/13/16
147	26	at SF	10/22/17	107	24	at NYG	12/11/16
140	30	Chi	9/25/16	104	24	NYG	9/10/17
138	23	at SF	10/2/16				

Tops in the NFL in rushing yards (1,631) and attempts (322), third with 15 touchdowns and third in scoring (96 points) in 2016.
Became the fifth rookie since the 1970 merger to lead the NFL in

rushing, joining Earl Campbell, George Rogers, Eric Dickerson and Edgerrin James

Second in the NFL - third by a rookie in league history, with 1,994

Second in the NFL - third by a rookie in league history, with 1,994 total scrimmage yards.
Earned his first Pro Bowl selection and was named All-Pro first-team.
Along with Dak Prescott, they were the first rookie duo with at least 3,500 passing yards and at least 1,500 rushing yards. Also first pair in NFL history with 20-plus passing touchdowns and 15-plus rushing.
Became the club's all-time leading rookie rusher in the first quarter against Baltimore (11/20).
Earned NFC Offensive Player of the Week following his performance at Pittchurgh (11/11).

at Pittsburgh (11/13).

Earned NFC Rookie of the Month (October).

His 1,631 yards are third all-time among NFL rookies and tops among Dallas rookies: NFL Rookie Rushing Yards (season)

Player, Year	Αtt	Y as	AVG.	עו
Eric Dickerson, 1983	390	1,808	4.6	18
George Rogers, 1981	378	1,674	4.4	13
Ezekiel Elliott, 2016 .	322	1.631	5.1	15
Alfred Morris, 2012		1,613	4.8	13
Ottis Anderson, 1979	331	1,605	4.8	8
D-II 0 0!			- D	VI-
Dallas Cowboys Si	ngie-Sea	ason Kooki	e Kusning	g yaras
Player, Year	Att	ason Kooki Yds	e Kusnini Avg.	g yaras TD
Player, Year	Att			
	Att 322	Yds	Avg.	TD
Player, Year Ezekiel Elliott, 2016 . Tony Dorsett, 1977	Att 322 208	Yds 1,631	Avg. ` <i>5.1</i>	TD 15
Player, Year <i>Ezekiel Elliott, 2016 .</i>	Att 322 208 204	Yds 1,631 1,007	Avg. 5.1 4.8	TD 15 12

Rushed for 159 yards - fourth in a game by a Cowboys rookie and 157 yards (fifth):

Cowboys R	Cowboys Rookie Rushing Yards											
Player	Yards	Opp (Date)										
DeMarco Murray	253	vs. St. Loùis, 10/23/11										
Tony Dorsett		vs. Philadelphia, 12/4/77										
Julius Jones		at Seattle, 12/6/04										
Ezekiel Elliott		vs. Tampa Bay, 12/18/16										
Ezekiel Elliott		at Green Bay, 10/16/16										
Calvin Hill		at Washington, 11/16/69										
Julius Jones		vs. Chicago, 11/25/04										

 His 209 scrimmage yards at Pittsburgh (11/13/16) made him the sixth Cowboys rookie to reach 200 yards in a game and tied for the fourth-best single-game figure:

Yards From S	Scrimmage by a Co	owboys Rook	cie (singl	e-game)
<u>Player</u>	<u>Opp(Date)</u>	<u>Rush</u>	<u>Rec</u>	<u>Total</u>
Herschel Walker	Phi (12/14/86)	122	170	292
DeMarco Murray	StL (10/23/11)	253	0	253
Tony Dorsett	Phi (12/4/77) [*]	206	24	230
Ezékiel Elliott	@Pit (11/13/16)	114	95	209
Julius Jones	@Sea (12/6/04) ^	198	11	209
				4040

• His 83-yard scoring catch-and-run at Pittsburgh (11/13/16) is the second-longest catch by a rookie and fifth-longest by a running back:

Longest Recept	ion (Dallas Cowboys	rookie
<u>Player</u>	Opp(Date)	Yds
Herschel Walker	vs. Phi (12/14/86)	84t
Ezekiel Elliott	at Pit (11/13/16)	83t
Bob Hayes	vs. Phi (10/10/65)	82t
Terrance Williams	vs. Den (10/6/13)	82t

Drafted in the first round (fourth overall) of the 2016 NFL Draft.

Just the second running back in team history selected with a top-five pick (Tony Dorsett, 2nd overall 1977).
Second in Ohio State history with 3,961 rushing yards.

35 Kavon Frazier, S										
Solo	Tackles Asst –	Tot	Sks/ Yds	Tkl/ Loss	QB Prs	PBU	FF-FR			
Last Week	1 – 2 – 4 –	4 22 24		1(-3)			1-0 1-0			
S Last Week	olo - Assi		ecial Tean Tot Fl		ВР	BFG	ВХР			
2017 Career		_ _	10 1 14 1							

• Second on the team with 10 special teams tackles. **vs. N.Y. Giants (9/10)** Had two tackles on defense and a pair of special teams stops.

at Denver (9/17) Had three tackles on defense and two on special

at Arizona (9/25) Added one tackle on defense and one on special

vs. L.A. Rams (10/1) Had three tackles, one on special teams.
vs. Green Bay (10/8) Inactive.
at San Francisco (10/22) Contributed one tackle on defense with one tackle and a forced fumble - that led to a touchdown - on special

teams
at Washington (10/29) Added a pair of special teams tackles.
vs. Kansas City (11/5) Had a special teams stop.
at Atlanta (11/12) Logged one tackle on defense.
vs. Philadelphia (11/19) Played on defense and special teams.
vs. L.A. Chargers (11/23) Played on special teams.
vs. Washington (11/30) Saw extended time on defense and tallied seven tackles with his first career tackle for a loss.
at N.Y. Giants (12/10) Had four tackles on defense.
• Played in nine games, mostly on special teams as a rookie.

Played in nine games, mostly on special teams as a rookie. Selected in the sixth round (212th overall) of the 2016 NFL Draft. Totaled 269 tackles in four seasons at Central Michigan.

72 Travis Frederick, C

vs. N.Y. Giants (9/10) Helped Ezekiel Elliott rush for 104 yards on 24 carries as Dak Prescott was sacked just once on 40 drop backs. The offense controlled the clock for 34:14 and was eight-of-15 (53.3%) on third down. at **Denver (9/17)** The offense struggled as Elliott rushed for eight

yards on nine carries while Prescott attempted a career-high 50

at Arizona (9/25) The offense rushed 26 times for 99 yards with two touchdowns (Prescott 10 yards and Elliott eight) while giving up one sack on 19 drop backs.

vs. L.A. Rams (10/1) Blocked for a ground game that averaged 7.0 yards-per-carry (27 for 189) with a touchdown as Prescott was sacked twice on 38 drop backs, throwing three touchdowns on 36 total attempts.

vs. Green Bay (10/8) The ground game finished with 163 yards on 35 carries (4.7) as Elliott had his second 100-yard game of the season (116). Prescott was sacked just once on 37 drop backs and the team had the ball for 35:06.

at San Francisco (10/22) Dallas put up 501 yards of offense (265 on the ground) for the most since totaling 512 against Washington (1/3/16). It was the 20th time in team history the team reached 500 yards. Elliott rushed for a season-high 147 yards with two scores as Prescott added a third rushing score. The line also did not yield a sack on 27 pass attempts, including two by Cooper Rush, who made his NFL debut in the fourth quarter. his NFL debut in the fourth quarter. at Washington (10/29) Blocked for Elliott's career-high 33 carries

for 150 yards with two touchdowns as the offense rushed 39 times for 169 yards (4.3).

vs. Kansas City (11/5) Blocked for 131 rushing yards and two touch-downs as Prescott threw for 249 yards with a pair of scores. The offense reached 28 points for the sixth straight games - the second six-game streak in club history.

at Atlanta (11/12) Blocked for Alfred Morris' 4.8 yard-per-carry average and Prescott's 42 rushing yards and a rushing score as the quarterback was also sacked a career-high eight times.

vs. Philadelphia (11/19) Helped Morris average 5.4 yards-per-carry

vs. Philadelphia (11/19) Helped Morris average 5.4 yards-per-carry (17 for 91).

Travis Frederick, cont.

vs. L.A. Chargers (11/23) The running game averaged 4.0 yardsper-carry (20 for 79) with one touchdown and Prescott completed 74.1% (20-of-27) with two sacks and two interceptions.

vs. Washington (11/30) Helped block for Morris' 14th career 100-yard game (127 yards - fourth in his career) as the club averaged 4.3 yards-per-carry (42 for 182). The offense allowed just one sack on 23 dropbacks

at N.Y. Giants (12/10) Blocked for Prescott's career-high 332 yards with three touchdowns on 20-of-30 passing. The offense did not yield a sack as Prescott had three touchdowns of 20-plus yards and

two of 50-or-more (50, 81).

Earned his third Pro Bowl selection and was named first-team All-Pro.

Elected as a team captain for the 2016 season.

Earned his second straight Pro Bowl selection after starting all 16 games for the third consecutive season in 2015.

Named to the 2014 PFWA All-NFL and All-NFC Teams.

Started all 16 games for the second consecutive season in 2014 and selected to his first career Pro Bowl, the fifth center in team history to make the all-star game.

Started all 16 games as a rookie in 2013, becoming the first rookie to start a game at center for Dallas since Al Johnson (2004) and the first to start a season opener since Andre Gurode (2002).

Helped block for the first 1,000-yard rusher since Julius Jones in 2006. Named to the 2013 PFWA All-Rookie Team.

Was the club's first round draft choice (31st overall) in the 2013

NFL Draft out of Wisconsin.

Started 31-of-32 games played for the Badgers making school history as the first true freshman to start on the offensive line in the season opener, starting at center against Northern Illinois in 2009. Redshirted in 2010 due to depth along the line, but started all 13

games in 2011 and 14 games in 2012

Earned his degree in engineering mechanics with an emphasis in computer engineering.

80 Rico Gathers, TE

- Placed on Reserve/Injured-Concussion on Sept. 3.
- Spent his entire rookie season on Dallas' practice squad.
- Drafted in the sixth round (217th overall) in 2016.
- Played collegiate basketball at Baylor.

79 Chaz Green, G/T

vs. N.Y. Giants (9/10) Moved to left guard and made his first start at the position after spending the previous two seasons as a swing tackle. Helped Ezekiel Elliott rush for 104 yards on 24 carries as Dak Prescott was sacked just once on 40 drop backs. The offense controlled the clock for 34:14 and was eight-of-15 (53.3%) on third down.

at Denver (9/17) The offense struggled as Elliott rushed for eight yards on nine carries while Prescott attempted a career-high 50

passes.

at Arizona (9/25) The offense rushed 26 times for 99 yards with two touchdowns (Prescott 10 yards and Elliott eight) while giving up one sack on 19 drop backs.

vs. L.A. Rams (10/1) Did not play (hip).
vs. Green Bay (10/8) Played on special teams.
at San Francisco (10/22) Stepped in at left tackle late in the fourth at Vashington (10/22) Stepped in at left tackle late in the fourth quarter for Cooper Rush's NFL debut.

at Washington (10/29) Played on field goal units.

vs. Kansas City (11/5) Played on field goal units and stepped in for Tyron Smith late in the fourth quarter.

at Atlanta (11/12) Blocked for Alfred Morris' 4.8 yard-per-carry avantaged Processes 4.2 yard-per-carry

erage and Prescott's 42 rushing yards and a rushing score as the quarterback was also sacked a career-high eight times. Replaced by Byron Bell in the fourth quarter.

vs. Philadelphia (11/19) Played on special teams. vs. L.A. Chargers (11/23) Did not play. vs. Washington (11/30) and at N.Y. Giants (12/10) Played on the field goal unit.

Placed on Reserve/Injured on Dec. 17, 2016 with a back injury.

- Started his rookie season on Reserve/PUP, activated on Dec. 2, 2015 and was inactive for the final nine games of the season.
- Placed on Reserve/PUP on Sept. 1 after suffering a hip injury in the
- Started 30-of-31 games played at Florida, seeing time at both tackle spots
- Originally drafted in the third round (91st overall) by Dallas in 2015.

84 James Hanna, TE

	Rec.	Yds.	Avg.	Lg	TD
Last Week	1	16	16.0	16	0
2017	2	44	22.0	28t	1
Career	35	330	9.4	29	1

Last Week		-	Asst	Special Tot	FR	ВР	BFG	ВХР
2017 Career	1		-	_				

vs. N.Y. Giants (9/10) Started the game as the second tight end, helping Ezekiel Elliott rush for 104 yards on 24 carries. at Denver (9/17) Played on offense and special teams. at Arizona (9/25) Started the game as the second tight end.

vs. L.A. Rams (10/1) Started as the second tight end and caught one pass for a 28-yard touchdown - the first score of his career. Added a special teams tackle.

vs. Green Bay (10/8) Helped block for Elliott's 116 yards. at San Francisco (10/22) Helped block for 501 yards of total offense - 265 on the ground (147 by Elliott) - with six total touchdowns

(three receiving, three rushing). **at Washington** (10/29) Helped Elliott rack up 150 yards rushing on a careier-high 33 carries with two scores.

vs. Kansas City (11/5) Blocked for 131 rushing yards and two scores with one key tackle on special teams.

at Atlanta (11/12) Started as the second tight end as Alfred Morris averaged 4.8 yards-per-carry.

vs. Philadelphia (11/19) Aided Morris to a 5.4 yard-per-carry average (17 for 91)

vs. L.A. Chargers (11/23) Played on offense and special teams. vs. Washington (11/30) Started as the second tight end and helped Morris to his 14th career 100-yard game (127 - fourth in his career).

at N.Y. Giants (12/10) Caught one pass for 16 yards while blocking for 122 rush yards and a touchdown on 31 runs.

Placed on Reserve/PUP (knee) for the entire 2016 season.

Started eight of the 16 games he played in 2013 and caught 12 passes for 73 yards, registered three special teams tackles and helped block for the first 1,000-yard rusher since Julius Jones in 2006.

His 10 special tackles were fifth on the team in 2012

Drafted in the sixth round (186th overall) of the 2012 NFL Draft out of Oklahoma.

Played locally at Flower Mound, Texas, High School.

	38 Jeff Heath, S												
Solo ast Week8	Tackles Asst –	Tot	Sks/ Yds	Tkl/ Loss	QB Prs	PBU 1	FF-FR						
017 52 areer 134	16 – 56 –	68 190		1(-3) 1(-3)	1 2	4 12	1-0 2-1						

	Interceptions				Fumble Recoveries				
No.	Yds.	Avg.	Lg	TD	No.	Yds.	Avg.	Lg	TD
Last Week1	3	3.0	3	0			-	-	
2017 3	20	6.7	14	0					
Career 7	58	8.3	19	0	1	50	50.0	50t	1

Special Teams Solo - Asst FR ΒP **BFG BXP** FF Tot Last Week1 -0 Career33 -2

		Scorii	1g		Kickoffs				
2017	PAT . 2-3	FG 0-0	Lng 0	Pts 2	No 5	Yds 308	TB 2	Ret 3	Yds 50

Fourth on the defense with 68 tackles and leads with three intercep-

vs. N.Y. Giants (9/10) Had five tackles as a starting safety and added a special teams stop.

at Denver (9/17) Posted five tackles and a breakup while adding a

stop on special teams.

at Arizona (9/25) Logged five tackles.

vs. L.A. Rams (10/1) Second on the team with eight tackles.

vs. Green Bay (10/8) Posted five tackles.

at San Francisco (10/22) Led the defense with nine tackles along

with his first career tackle for a loss. Stepped in at place kicker after

Jeff Heath, cont.

Dan Bailey suffered a groin injury in the first quarter. Finished twoof-three on PATs and had two touchbacks on five kickoffs. Became the first Dallas Cowboy non-kicker to score kicking points in a game since Dick Bielski in 1961. Heath was the first NFL positional player to do it since Wes Welker in 2010.

at Washington (10/29) Notched three tackles. vs. Kansas City (11/5) Had one tackle and intercepted a pass late in the fourth quarter to end an comeback attempt. It was the first pick thrown by Alex Smith on the season.

at Atlanta (11/12) Had six tackles, one breakup and a stop on special teams before a concussion forced him from the game.

vs. Philadelphia (11/19) Inactive/Injured-Concussion vs. L.A. Chargers (11/23) Logged seven tackles. vs. Washington (11/30) Posted five tackles, a breakup and an inter-

at N.Y. Giants (12/10) Led the secondary (third on the team) with nine tackles along with a breakup and an interception - his second straight game with a pick. Added a special teams tackle.

Third with seven special teams tackles while posting 20 tackles and

two breakups on defense in 2016.

Led the team with two interceptions and tied for the team high with nine special teams tackles in 2015.

Only undrafted rookie free agent to make the team out of training

camp in 2013.

Replaced J.J. Wilcox as a starting safety, finishing with nine starts in all 16 games played and placing sixth on the defense with 60 tackles while leading special teams coverage units with 13 stops.

Finished sixth on the team in preseason play with 14 tackles.

59 Anthony Hitchens, LB									
Solo Last Week10 201763 Career250		14	Sks/ Yds 3.5(-26)	TkI/ Loss 8(-13) 18(-37)	QB Prs 3 18	PBU 1 2 9	FF-FR 1-0 2-0 2-0		
No. Career1	Interc Yds. 8	eption Avg. 8.0	Lg TD 8 0	No.		Recoveri Avg.			
So	olo - Asst	- '			ВР	BFG	ВХР		

Third on the defense with 79 tackles and tied for the lead with eight stops for losses

vs. N.Y. Giants (9/10), at Denver (9/17), at Arizona (9/25) and

vs. N.Y. Giants (9/10), at Denver (9/17), at Arizona (9/25) and vs. L.A. Rams (10/1) Inactive/Injured-Knee.
vs. Green Bay (10/8) Made his season debut, starting at linebacker and logged eight tackles with one breakup.
at San Francisco (10/22) Played in his 50th career game and topped 300 career tackles, finishing with five and three stops for losses. at Washington (10/29) Posted four tackles.
vs. Kansas City (11/5) Notched seven tackles.
at Atlanta (11/12) Led the defense with a season-high 12 tackles along with a pair of stops for losses.

along with a pair of stops for losses.

vs. Philadelphia (11/19) Starting on the strongside, logged five tackles, one for a loss, and a pressure.
 vs. L.A. Chargers (11/23) Had a team-high nine tackles with one

pressure, starting at strongside.

vs. Washington (11/30) Tied his single-game career-high with 12 solo tackles, finishing with 15 total - second in his career - with a pair of stops for losses

at N.Y. Giants (12/10) Second on the team with 14 tackles with one breakup and a forced fumble.

Started all 16 games in the middle and logged his second career 100-tackle season in 2016 and third on the team with 104 tackles.

Fourth on the team with 85 tackles and tied for sixth with 2.0 sacks

Finished with 100 tackles in 2014 - the first rookie since Roy Williams in 2002 to reach triple-digits.

Drafted in the fourth round (119th overall) of the 2014 NFL Draft.

Finished his lowa career with 270 tackles, playing all four seasons with 24 starts in 42 games played.

Played linebacker, running back, kick and punter return at Clearview High School in Lorain, Ohio.

95 David Irving, DE											
Last Week	Solo	Tackles Asst –	Tot	Yd	S	TkI/ Loss JURED-Con	QB Prs cussion	PBU	FF-	·FR	
2017 Career								6 11	1- 5-	-0 -1	
Career	No.			ıs Lg		F No. 1	umble F Yds. O	Avg.	Lg	TD	
Career		olo - Ass		ecial T Tot			ВР	BFG 1	В	(P	

Second on the team with 7.0 sacks and fourth with 19 pressures.
 Reserve/Suspended for the first four games of 2017.

vs. Green Bay (10/8) Made his season debut and had two sacks, two tackles, three hurries and a pass breakup.

at San Francisco (10/22) Had one tackle, one sack, three pres-

sures, a breakup and a forced fumble.

at Washington (10/29) Had two sacks for his third straight game with a sack - the longest streak of his career - with one stop for a loss, three pressures and a pass breakup that was snagged by Byron Jones and returned 21 yards for a touchdown.

vs. Kansas City (11/5) Extended his career-long sack streak to four

games to go with two tackles, a pressure and a breakup. **at Atlanta** (11/12) Logged three tackles with two for losses. **vs. Philadelphia** (11/19) Notched one tackle, one hurry and a breakup. vs. L.A. Chargers (11/23) Had three tackles and a team-best six

vs. Washington (11/30) Had one sack, four pressures and two

breakups with one leading to an interception. at N.Y. Giants (12/10) Inactive/Injured-Concussion.

Led the team with 26 pressures and four forced fumbles in 2016 and named NFC Defensive Player of the Week (six).

Played in 12 games with 14 tackles, a half sack, two tackles for losses and 14 pressures before a wrist injury landed him on Reserve/Injured on Dec. 30, 2015.

Claimed off the Kansas City Chiefs practice squad on Sept. 29

Signed as a rookie free agent with Kansas City following the 2015 NFL Draft.

Played in 32 games with eight starts at lowa State.

Dagaining

89 Blake Jarwin, TE

	Keceivin	g	
Rec.	Yds. Avg.	La	TD
Rec. Last Week 2017	INACTIVE		
2017			

• Signed to the active roster Oct. 26 at Washington (10/29) and vs. Kansas City (11/5) Inactive. at Atlanta (11/12) Made his NFL debut in the three-tight end package and on special teams

vs. Philadelphia (11/19), vs. L.A. Chargers (11/23), vs. Washington (11/30) and at N.Y. Giants (12/10) Inactive.
Spent the first seven weeks of the season on Dallas' practice squad.
Signed with Dallas as a rookie free agent following the 2017 NFL

Played four years at Oklahoma State.

31 Byron Jones, S											
	Solo	Tackles Asst –	Tot		ks/ ds	Tkl/ Loss	QB Prs	PBU	FF-FR		
Last Week 2017 Career	48		65			3(-3) 8(-13)	3	5 27	1-0		
	No.	Inter Yds.	ception Avg.		TD			Recover Avg.			
Last Week 2017 Career	1	21 28	21.0 14.0		1						
	So	lo - Ass			Teams FF	FR	ВР	BFG	ВХР		
Last Week 2017		9 - 1	_	3 10							

Career13 -

Byron Jones, cont.

 Fifth on the defense with 65 tackles and leads the team with 10 special teams tackles

vs. N.Y. Giants (9/10) Had two stops on defense and two on special

at Denver (9/17) Notched three tackles with a pass breakup. at Arizona (9/25) Posted six tackles and broke up two passes.

vs. L.A. Rams (10/1) Logged six tackles, one for a loss, one pressure and a breakup. Added a team-best three special teams stops.

vs. Green Bay (10/8) Logged six tackles and a pressure.

at San Francisco (10/22) Added six tackles and a hurry.

at Washington (10/29) Returned an interception 21 yards for a

touchdown - his second career pick, first touchdown - and notched three tackles, one breakup and a stop on special teams.

vs. Kansas City (11/5) Had six tackles and one on special teams at Atlanta (11/12) Second on the team with eight tackles along with two for losses

vs. Philadelphia (11/19) Posted five tackles. vs. L.A. Chargers (11/23) Added six stops. vs. Washington (11/30) Notched four tackles. at N.Y. Giants (12/10) in on seven tackles.

Topped 100 tackles for the first time in his career in 2016, placing fourth on the team with 102 tackles, tops with 10 special teams

tackles and tied for the lead with 10 deflections.
Led the team with 12 breakups and fifth with 76 tackles in 2015.
Set a world record with his 12'3" broad jump at the NFL Combine.
Started all four seasons at Connecticut at both cornerback and safety and had eight interceptions, 223 tackles and 18 pass breakups.

Drafted by Dallas in the first round (27th overall) of the 2015 NFL Draft.

56 Datone Jones, DE										
Solo	Tackles Asst –	Tot	Sks/ Yds	Tkl/ Loss	QB Prs	PBU	FF-FR			
Last Week	2 – 5 – 24 –	3 9 82	9.0(-58)	1(-2) 1(-2) 8(-21)	35	6	0-1			
	Interc	eption	(,	F	umble l	Recover	ies			

Avg. 18.0 Career 18

No.

Yds.

Signed with Dallas on Nov. 26.
 vs. Washington (11/30) Inactive.
 at N.Y. Giants (12/10) Made his Cowboys debut in the defensive line rotation and had three tackles with one for a loss.
 Signed with San Francisco to start 2017 and played in three games for the 400 cm.

TD

No.

Yds. Avg.

0

for the 49ers.

Spent the first four years of his career with the Packers, starting seven of the 59 games he played.

Drafted in the first round (26th overall) by Green Bay in 2013.

6 Chris Jones, P											
No Last Week4 201754 Career337	Yds 190 2,366 15,165	Avg 47.5 43.8 45.0	P TB 1 3 17	unting IN20 1 29 142	Lg 58 62 66	Blk 0 0 3	Ret 1 14 130	RetYds -3 55 1,011	Net 43.3 41.7 40.6		
Career	Solo - A 2 -		To	ial Tear It F		FR	ВР	BFG	ВХР		

	R	ushing		
Att.	Yds.	Avg.	Lg	TD
Career 1	30	30.0	30	0

vs. N.Y. Giants (9/10) Dropped all four of his punts inside the 20-yard line, while limiting return man Dwayne Harris to just one yard. It

was his fourth game with at least four punts downed inside the 20. at Denver (9/17) Punted five times for a 49.8 gross, a 41.8 net with two downed inside the 20 and one touchback.

at Arizona (9/25) Punted seven times with a gross of 44.4, net of

43.9 and four downed inside the 20 while limiting Patrick Peterson

to just four yards on two returns.

vs. L.A. Rams (10/1) Punted three times with a gross of 47.0 yards, a net of 40.3 and one downed inside the 20.

vs. Green Bay (10/8) Punted once for a 38-yard gross and net.

at San Francisco (10/22) Averaged 47.3 yards with a net off 44.0 on three punts

at Washington (10/29) Punted three times for an average of 45.7 and net of 46.0

vs. Kansas City (11/5) Punted five times for a 39.0 gross and net average with four downed inside the 20.

at Atlanta (11/12) Punted four times for a 42.8 average with one touchback and a 37.8 net.

vs. Philadelphia (11/19) Punted five times with a gross and net of 46.8 yards with three downed inside the 20 and a long of 61. **vs. L.A. Chargers (11/23)** Had five punts with a 41.6 net and gross

and four downed inside the 20

vs. Washington (11/30) Punted five times witha 42.2 gross, a 41.4 net and one downed inside the 20. at N.Y. Giants (12/10) Punted four times for a 47.5-yard gross aver-

age with one touchback, one downed inside the 20 and a 43.3 net.

Had a career-high 45.9-yard gross average with a career-long 66-yard punt in 2016.

Second in the NFC, third in the NFL with a career-best net average of 42.5 in 2015.

Has the Dallas Cowboys all-time highest percentage of punts downed inside opponents' 20-yard line with 42.1% (142-of-337):

Inside zu Percentage, Dalias Cowdoys											
G	Punts	TB	In20	In20 Pct	TB Pct						
83	<i>337</i>	17	142	42.1	5.0						
116	494	54	175	35.4	10.9						
64	253	22	87	34.4	8.7						
64	338	41	106	31.4	12.1						
124	591	68	166	28.1	11.5						
	G 83 116 64 64	G Punts 83 337 116 494 64 253 64 338	G Punts TB 83 337 17 116 494 54 64 253 22 64 338 41	G Punts TB In20 83 337 17 142 116 494 54 175 64 253 22 87 64 338 41 106	G Punts TB In20 In20 Pct 83 337 17 142 42.1 116 494 54 175 35.4 64 253 22 87 34.4 64 338 41 106 31.4						

 Played in all 16 games in 2013 for the first time in his career and averaged 45.0 yards-per-punt with a net of 39.1 and 30 downed inside the 20 (third in a season in club history). Placed on Reserve/Injured on October 24, 2012 with a knee injury. Filled in for Mat McBriar for two games in 2011, where he had 42.6 gross, 40.5 net and four punts downed inside the 20-yard line.

Attended 2011 training camp with Dallas as an undrafted rookie free agent out of Carson Newman.

91 Louis-Philippe Ladouceur, LS

			S	pecial	Teams				
	Solo -	Asst	_	Tot	FF	FR	BP	BFG	BXP
Last Week									
2017	0 -	1	_	1		1			
Career	14 -	15	_	29		1			

vs. N.Y. Giants (9/10) Clean snaps on four FGs, four punts and a PAT. at Denver (9/17) Had snaps on five punts, two PATs and a field goal. at Arizona (9/25) Provided clean snaps on seven punts and four PATs. vs. L.A. Rams (10/1) Snapped cleanly on three punts, three PATs and a field goal. Assisted on a special teams tackle.

vs. Green Bay (10/8) Cleanly snapped on four PATs, one field goal and one punt

at San Francisco (10/22) Snapped cleanly on five PATs and three

at Washington (10/29) Snapped for new place kicker Mike Nugent's

five field goals (four-of-five), three PATs and three punts.

vs. Kansas City (11/5) Perfect on five punts and four PATs.

at Atlanta (11/12) Was good on four punts, one PAT and one field

vs. Philadelphia (11/19) Was clean on five punts and three field

vs. L.A. Chargers (11/23) Snapped cleanly on five punts. vs. Washington (11/30) Snapped cleanly on five punts, five PATs and one field goal while recovering a fumble on punt coverage.

at N.Y. Giants (12/10) Had clean snaps on four punts, four PATs and three field goals.

Earned his first trip to the Pro Bowl in 2014 as a "need" player, designated by John Harbaugh and the Ravens coaching staff.

Signed a five-year contract on February 28, 2013, keeping him in Dallas through 2017

Has snapped cleanly on 887 punts, 559 PATs and 394 field goals in his regular season and postseason career.

Originally went to camp with New Orleans as a rookie free agent out of California in 2005.

Signed with Dallas in Week Four of the 2005 season.

Born in Montreal and grew up in Quebec. Speaks fluent French.

TD

	90 DeMarcus Lawrence, DE												
	Solo	Tackle Asst		Tot	Sks/ Yds	Tkl/ Loss	QB Prs	PBU	FF-FR				
Last Week 2017 Career	4 22 61	1 16 52	- - -	5 38 113	13.5(-138) 22.5(-217)	6(-11) 18(-46)	5 39 89		4-2 6-2				

	Interceptions						Fumble Recoveries			
	No.	Yds.	Ävg.	Lg	TD	No.	Yds.	Avg.	Lg	TD
Last Week						_	_			
2017						2	0	0.0	0	0
Career						2	0	0.0	0	0

- Second in the NFL with 13.5 sacks and leads the team with 39 hur-

Named NFC Defensive Player of the Month (Septempter).
Named NFC Defensive Player of the Week at Arizona (9/25).
vs. N.Y. Giants (9/10) Had two tackles, two sacks - his second ca-

reer multi-sack game - a tackle for a loss and two pressures. at Denver (9/17) Had his third career - second consecutive - multisack game, finishing with two along with five tackles and four hurries. Forced a fumble on one sack that was recovered by Maliek Collins and led to a Dallas touchdown. He is one-of-five Cowboys to have logged at least 4.0 sacks in the first two games of a season.

at Arizona (9/25) Had a career-best three sacks and seven hurries with four tackles. It was his fourth overall - third consecutive - multisack game and the first time a Cowboy had three sacks in a game since DeMarcus Ware (4.0, at Philadelphia, 10/30/11). Became the third NFL defender to post three straight multi-sack games to open a season, joining Mark Gastineau (1984) and Kevin Greene (4, 1998). Also is the first Cowboy to have three straight multi-sack games since Ware in 2011-12.

vs. L.A. Rams (10/1) Logged four tackles, one sack, one tackle for

loss, two pressures and a forced fumble.

vs. Green Bay (10/8) Logged a sack in his fifth straight game - the longest streak by a Cowboy since DeMarcus Ware had eight straight

in 2012. Established a career-high with 8.5 sacks. at **San Francisco (10/22)** Had a sack in his sixth straight game, extending his career-long streak, and becoming the ninth NFL defender (10th time) to record a sack in each of the first six games of a season. He also forced a fumble that he recovered on the sack to go with three tackles and a pressure.

at Washington (10/29) Had a sack in his seventh straight game becoming the second Cowboy, seventh NFL player with a sack in each of the first seven games of a season. Topped 10.0 sacks on

the year - the 11th player for the 25th time in club history. **vs. Kansas City (11/5)** Notched a team-best four hurries to go with two tackles

at Atlanta (11/12) Had five tackles, three hurries and a sack. vs. Philadelphia (11/19) Topped 100 career tackles, finishing with

two along with one for a loss, two pressures and a breakup.

vs. L.A. Chargers (11/23) Posted four tackles with one for a loss.

vs. Washington (11/30) Logged his fifth career multi-sack game, finishing with two, along with two tackles, one for a loss, five pressures and a forced fumble that was recovered by Maliek Collins. at N.Y. Giants (12/10) Had five tackles and tied his season-high with

five pressures.

Played in just nine games in 2016 and logged eight tackles, a sack, three tackles for losses, 13 pressures and a forced fumble.

Led the team with 8.0 sacks, second with 31 hurries, third with eight stops for losses and eighth with 56 tackles in 2015.

Broke his foot in a training camp practice, underwent surgery and missed the first part of his rookie season after the club placed him on Reserve/Injured-Returnable on Sept. 2.

Activated from Reserve/Injured on Nov. 1.

Drafted in the second round (34th overall) out of Boise State.

Started all 34 games through his last three collegiate seasons - including one at Butler Community College - and tallied 189 tackles and 32 sacks with 55 stops for losses.

50 Sean Lee, LB										
Last Week	Solo 15	Tackles Asst – 5 – 12 –	Tot 20 82		ks/ ds	Tkl/ Loss 1(-9) 8(-22)	QB Prs	PBU 1	F	F-FR
Career		225 –	788	2.5	(-16)	49(-118)	29	26		2-4
	Interceptions No. Yds. Avg. Lg TD							Recove Avg.		TD
Last Week 2017	1	9	9.0 9.0	9	0	No.	Tuo.	Avy.	-y	10
Career		314	24.2	74	2	4	10	2.5	10	0
	_			ecial						
Career	S	olo - Ass i 13 - 4	t – –	Tot 17	FF	FR	BP	BFG		BXP

- Tied for the team lead with eight tackles for losses and is second with 82 tackles.
- Selected as a team captain for the 2017 season.

vs. N.Y. Giants (9/10) Led the team with 10 tackles along with a

tackle for a loss. at **Denver (9/17)** Second on the team with 11 tackles along with one

stop for a loss and a pressure. **at Arizona (9/25)** Led the team with 11 tackles with one for a loss. vs. L.A. Rams (10/1) and vs. Green Bay (10/8) Inactive/Injured-hamstring

at San Francisco (10/22) Had eight tackles with two for losses.

at Washington (10/29) Tied for the team lead with seven tackles. vs. Kansas City (11/5) Had a season-best and team-high 14 tackles

with a pair of stops for losses. at Atlanta (11/12) Notched a tackle and a hurry before a hamstring

injury forced him from the game.

vs. Philadelphia (11/19), vs. L.A. Chargers (11/23) and vs.

Washington (11/30) Inactive/Injured-Groin.

at N.Y. Giants (12/10) Led the defense with 20 tackles along with

one for a loss, a breakup and an interception to seal the win. Led the team with 174 tackles and 12 tackles for losses in 2016 and named to the All-Pro first-team and second straight Pro Bowl.

Topped 100 tackles - his third consecutive and fourth time overall.

Elected as a team captain for the 2016 season.

- Earned his first career Pro Bowl nod as an injury replacement for Justin Houston (Kansas City) in 2015, leading the team with a career-high
- 156 tackles and 11 stops for losses.

 Reached 100 tackles for the third time in his career.

 Named NFC Defensive Player of the Week (Week 2 at Philadelphia)

 his third Player of the Week award.

Named a team captain for the 2015 season.

Suffered a season-ending knee injury in the club's first OTA practice in the spring of 2014 that landed him on Reserve/Injured. In 2013 earned NFC Defensive Player of the Month (Oct.), leading the team in tackles (52 - coaching film), tackles for loss (three) and interceptions (three) while adding two hurries and four breakups. Posted double-digit tackles in all four games, including an 18-tackle game. It was his second career Defensive Player of the Month award

Missed two games in 2013 with a hamstring injury, returned at Chicago (12/9) but suffered a neck injury and missed the final three games. Signed an contract extension on August 22, 2013, keeping him in

Dallas through 2019.
Placed on Reserve/Injured on October 24, 2012 with a toe injury.

Finished the season fourth on the team with 77 tackles. Chosen a team captain for the 2012 season. Led the team in tackles with 131 stops and tied for the team lead with eight tackles for losses and four interceptions in 2011. Named NFC Defensive Player of the Month for his play in September

2011 becoming the first Cowboy player to earn the honor since the inception of the award in 1986.
Recorded a combined 22 tackles at the N.Y. Giants (12/11/16) for

the most in team history:

Sean Lee, cont.

	COMBOA2 SIIIC	lit-yailit laukit lulais
22	Sean Lee	at N.Y. Giants, 12/11/16
21	Lee Roy Jordan	vs Philadelphia, 9/26/71
21	Sean Lee	at Seattle, 9/16/12
21	Sean Lee	at San Diego, 9/29/13
20	Fred Strickland	at N.Y. Giants. 11/24/96
20		vs. Washington, 11/24/16
00	Coordoo	at N. V. Cianta 10/10/1

and set a club record:

Cowboy	s Single-Gam	e Solo '	Tackles
			N.Y. Giants, 12/11/16
16 Eugene	Lockhart	VS	Phoenix, 10/29/89
16 Sean Le	e	at	San Diego, 9/29/13
15 Dexter (Coakley	at	Seattle, 12/16/01
15 Dexter (Coakleý	at	Arizona, 10/20/02
			New England, 10/16/11
			Seattle, 9/16/12
15 Sean Le	e	VS	. Denver, 10/6/13
15 Sean L	Lee	at	N.Y. Giants, 12/10/17
14 Lee Roy	/ Jordan	VS	Philadelphia, 9/26/71
14 Brock N	/larion	at	Green Bay, 11/23/97
			N.Y. Giants, 9/5/12
14 Sean Le	e	<i>VS</i>	Chicago, 10/1/12

His four interceptions in 2011 and in 2013 are tied for fourth among linebackers in a season in franchise history:

Dallas Cowboys Interceptions, Season, Linebacker <u>Season</u> <u>Player</u> <u>INTs</u> Lee Roy Jordan 6 Lee Roy Jordan Chuck Howley 1975 1971 4 1999 Dexter Coakley Sean Lee 2011 Sean Lee 2013

His four interceptions in 2011 and in 2013 are tied with eight others

for fifth among all active linebackers in a single season: Played in 14 games as a rookie in 2010 and finished 11th on the team with 45 tackles while placing fifth with three tackles for losses and tied for third with two interceptions - one returned for a touchdown. Was the club's second round (55th overall) draft choice in the 2010

NFL Draft out of Penn State.

	27 Jourdan Lewis, CB											
Last Week 2017		Tackles Asst – 1 – 6 –	Tot 6 38		ks/ ds	Tkl/ Loss 2(-5)	QB Prs	PBU 3 10	FF-FR			
Last Week 2017		Interd Yds. 25	eption Avg. 25.0		TD 0	No.		Recoveri Avg.				
Last Week 2017	Sc	olo - Ass i .1 - 0		ecial Tot	Teams FF	FR	ВР	BFG	ВХР			

• Leads the team with 10 pass breakups. vs. N.Y. Giants (9/10) Inactive/Injured-Hamstring. at Denver (9/17) Made his NFL debut and had his first career interception along with his first career breakup and the three tackles. at Arizona (9/25) Had a secondary-best six tackles with his first ca-

reer tackle for a loss and a breakup, making his first career start as vs. L.A. Rams (10/1) Had two tackles, one for a loss.
vs. Green Bay (10/8) Broke up three passes and had eight tackles.
at San Francisco (10/22) Notched four tackles.
at Washington (10/29) Logged his first career special teams stop.
vs. Kansas City (11/5) Notched three tackles.
at Atlanta (11/12) Broke up one pass.
vs. Philadelphia (11/19) Added a pair of tackles.

vs. Philadelphia (11/12) Broke up one pass.
vs. Philadelphia (11/19) Added a pair of tackles.
vs. L.A. Chargers (11/23) Had one tackle and a breakup.
vs. Washington (11/30) Played on defense and special teams.
at N.Y. Giants (12/10) Notched six tackles and three breakups.
• Drafted in the third round (92nd overall) by Dallas in 2017.

Started 30-of-48 games at Michigan and had 133 tackles and six interceptions with 45 breakups.

College teammate of Cowboys 2017 first round pick Taco Charlton.

73 Joe Looney, C

vs. N.Y. Giants (9/10) and at Denver (9/17) Saw time on field goal

at Arizona (9/25) Saw time on field goal units.
vs. L.A. Rams (10/1) Saw time on offense and field goal units.
vs. Green Bay (10/8) Saw time on special teams.
at San Francisco (10/22) Played on special teams and saw time at right guard late in the fourth quarter for Cooper Rush's NFL debut. at **Washington** (10/29) In his 50th career game, played on special

vs. Kansas City (11/5) Played mainly on special teams. at Atlanta (11/12) and vs. Philadelphia (11/19) Played on special

vs. L.A. Chargers (11/23) Stepped in at right guard in place of Zack Martin (concussion) in the second quarter and helped the running game average 4.0 yards-per-carry (20 for 79) with one touchdown and Prescott complete 74.1% (20-of-27) of his passes with two sacks and two interceptions.

vs. Washington (11/30) Played in the jumbo package and on the

field goal unit.

at N.Y. Giants (12/10) Played on special teams.

Signed with Dallas as an unrestricted free agent in 2016.

Started six-of-eight games played in Tennessee in 2015. Played two years with San Francisco (2013-14) and started four of the 19 games he played.

Drafted in the fourth round (117th overall) by San Francisco in 2012.

53 Justin March-Lillard, LB											
Solo	Tackles Asst –	Tot	Sks/ Yds	Tkl/ Loss	QB Prs	PBU	FF-FR				
Last Week2017	7	00		4(0)		0					
Career 15	/ -	22		1(-2)		2					

	Solo		Asst		Special T Tot	FR	ВР	BFG	ВХР
Last Week	2	-	0	_	2				
2017	2	_	3	_	5				
Career	2	-	3	_	5				

• Signed with Dallas on Oct. 11

at San Francisco (10/22) Made his Cowboys debut on special teams and logged a pair of special teams tackles.

at Washington (10/29) Inactive.

vs. Kansas City (11/5) Played on special teams.

at Atlanta (11/12) Inactive.

vs. Philadelphia (11/19) Did not play.

vs. L.A. Chargers (11/23) Inactive.

vs. Washington (11/30) Assisted on a special teams tackle.

at N.Y. Giants (12/10) Had a pair of special teams stops.

• Spent the beginning of 2017 with the Dolphins and Seahawks and played in three games with no stats.

played in three games with no stats. Originally signed with Kansas City as a rookie free agent in 2015, and spent the majority of his first two seasons on Reserve/Injured.

70 Zack Martin, G

vs. N.Y. Giants (9/10) Helped Ezekiel Elliott rush for 104 yards on 24 carries as Dak Prescott was sacked just once on 40 drop backs. The offense controlled the clock for 34:14 and was eight-of-15

(53.3%) on third down. at **Denver** (9/17) Played in and started his 50th career game as the offense struggled as Elliott rushed for eight yards on nine carries

while Prescott attempted a career-high 50 passes. at Arizona (9/25) The offense rushed 26 times for 99 yards with two touchdowns (Prescott 10 yards and Elliott eight) while giving up one sack on 19 drop backs

vs. L.A. Rams (10/1) Blocked for a run game that averaged 7.0 yards-per-carry (27 for 189) with a score as Prescott was sacked

twice on 38 drop backs, throwing three touchdowns on 36 passes. **vs. Green Bay (10/8)** The ground game finished with 163 yards on 35 carries (4.7) as Elliott had his second 100-yard game of the season (116). Prescott was sacked just once on 37 drop backs and the team had the ball for 35:06.

at San Francisco (10/22) Dallas put up 501 yards of offense (265 on the ground) for the most since totaling 512 against Washington (1/3/16). It was the 20th time in team history the team reached 500 yards. Elliott rushed for a season-high 147 yards with two scores

Zack Martin, cont.

as Prescott added a third rushing score. The line also did not yield a sack on 27 pass attempts, including two by Cooper Rush, who made his NFL debut in the fourth quarter.

at Washington (10/29) Blocked for Elliott's career-high 33 carries for 150 yards with two touchdowns as the offense rushed 39 times for 169 yards (4.3)

vs. Kansas City (11/5) Blocked for 131 rushing yards and two touchdowns as Prescott threw for 249 yards with a pair of scores. The offense reached 28 points for the sixth straight games - the second

six-game streak in club history. at Atlanta (11/12) Blocked for Alfred Morris' 4.8 yard-per-carry average and Prescott's 42 rushing yards and a rushing score as the quarterback was also sacked a career-high eight times.

vs. Philadelphia (11/19) Helped Morris average 5.4 yards-per-carry (17 for 91)

vs. L.A. Chargers (11/23) The running game averaged 4.0 yards-per-carry (20 for 79) with one touchdown and Prescott completed 74.1% (20-of-27) with two sacks and two interceptions. Suffered a concussion in the second quarter and sat out the remainder of the game.

vs. Washington (11/30) Helped block for Morris' 14th career 100-yard game (127 yards - fourth in his career) as the club averaged 4.3 yards-per-carry (42 for 182). The offense allowed just one sack on 23 dropbacks

at N.Y. Giants (12/10) Blocked for Prescott's career-high 332 yards with three touchdowns on 20-of-30 passing. The offense did not yield a sack as Prescott had three touchdowns of 20-plus yards and two of 50-or-more (50, 81).

Earned his third Pro Bowl selection and was named All-Pro first-team

Earned his second straight Pro Bowl selection in 2015 after starting

all 16 games for the second consecutive season.

Started all 16 games in 2014, becoming the first rookie in club history to start every game at right guard, the fourth offensive line rookie and 14th overall rookie to notch starts in every game of a season.

Was named to the AP All-Pro team - the only rookie in the NFL in 2014 and the third rookie in club history to receive the honor.

Named to the PFWA All-NFC team.

Earned a trip to the Pro Bowl - the only offensive rookie in the NFL in 2014 to make the team and the first rookie offensive lineman in team history to make the game.
Selected in the first round (16th overall) of the 2014 NFL Draft.

Started all 52 games he played at Notre Dame - the longest tenured starter in school history - and was elected team captain twice. Started at both left tackle (50 games) and right (two), but can play

any position on the offensive line.

	93 Benson Mayowa, DE												
	Solo	Tackles Asst –	Tot	Sks/ Yds	Tkl/ Loss	QB Prs	PBU	FF-FR					
Last Week 2017 Career	3 9 37	1 – 12 – 34 –	4 21 71	8.0(-46)	2(-8) 11(-33)	2 13 28	1	2-3					
	No.		eption Avg.	s Lg TD		umble l Yds.	Recoveri Avg.	ies Lg TD					

vs. N.Y. Giants (9/10) Had two pressures as a starting end.

at Denver (9/17) Logged two tackles and a hurry. at Arizona (9/25) Had a tackle for a loss and a pressure.

Career

at Arizona (9/25) Had a tackle for a loss and a pressure.
vs. L.A. Rams (10/1) Posted two tackles and two hurries.
vs. Green Bay (10/8) Logged one pressure.
at San Francisco (10/22) Inactive.
at Washington (10/29) Had one tackle.
vs. Kansas City (11/5) Added one stop.
at Atlanta (11/12) Notched three tackles, one for a loss and a hurry.
vs. Philadelphia (11/19) and vs. L.A. Chargers (11/23) Assisted on two tackles. on two tackles

vs. Washington (11/30) Notched four tackles and two pressures.
at N.Y. Giants (12/10) Added four tackles and two pressures.
Led the team with 6.0 sacks and tied for third with five stops for losses

in 2016.

Signed with Dallas as a restricted free agent in 2016.

Acquired by Oakland off waivers in 2014 and started three of the 28 games he played for the Raiders.
Played in only two games as a rookie in 2013.
Signed with Seattle as a rookie free agent in 2013.

17 Kellen Moore, QB

Att Last Week 2017	Com	Yds Pr	Passii Pct ACTICE	TD Squad	Int	Lng	Sk/Yds	Rtng			
Career 104	61	779	58.7	4	6	36	5/23	71.0			
Att. Career 2	R Yds. -1		Lg 0	TD 0							

 Released Oct. 26 and re-signed to practice squad Oct. 27 Released Oct. 26 and re-signed to practice squad Oct. 27
vs. N.Y. Giants (9/10), at Denver (9/17), at Arizona (9/25), vs. L.A. Rams (10/1) vs. Green Bay (10/8) Did Not Play. at San Francisco (10/22) Inactive.
Placed on Reserve/Injured on Aug. 30, 2016 with an ankle injury.
Signed to Dallas' practice squad following his release from the Lions on Sept. 8 and spent time between Dallas' active roster and practice

squad before seeing his first career action, including a start in the final two weeks of the season.

Was a rookie free agent with Detroit in 2012, spending each of his three previous NFL seasons as the Lions third quarterback, inactive for all 48 regular season games.

46 Alfred Morris, RB

	Rushing								
Att.	Yds.	Avg.	Lg	TD	Rec.	Yds.	Avg.	Lq	TD
Last Week 19	62	3.3	9	0	3	23	7.7	11	0
2017 97	485	5.0	70	1	5	45	9.0	13	0
Career 1,244	5,441	4.4	70	32	55	421	7.7	26	0

Kickoff Returns Yds. No. TD Avg. 12.0 Career 12

vs. N.Y. Giants (9/10) Rushed four times for one yard. at Denver (9/17) Saw limited time on offense. at Arizona (9/25) Did not play.
vs. L.A. Rams (10/1) Topped 5,000 career rushing yards after running twice for 76 yards, including a career-long 70-yard jaunt.
vs. Green Bay (10/8) Rushed twice for 10 yards. at San Francisco (10/22) Rushed twice for 15 yards and caught

one pass for nine

at Washington (10/29) Rushed three times for three yards. vs. Kansas City (11/5) Had one 11-yard run. at Atlanta (11/12) Started in place of Ezekiel Elliott (suspended) and rushed for 53 yards on 11 carries (4.8 avg.).

vs. Philadelphia (11/19) Rushed 17 times for 91 yards (5.4).

vs. L.A. Chargers (11/23) Rushed nine times for 36 yards and

caught one pass for 13

vs. Washington (11/30) Rushed for 127 yards (fourth in his career) on 27 carries (4.7 avg.) with one touchdown. It was his 14th career 100-yard outing - first as a Cowboy.

at N.Y. Giants (12/10) Rushed 19 times for 62 yards and caught three passes for 23.

Signed with Dallas as an unrestricted free agent in 2016 and played in 14 games, rushing 69 times for 243 yards and two touchdowns. Rushed for at least 1,000 yards in each of his first three seasons.

Started all 16 games for the Redskins as a rookie and established team rookie records in carries (335), yards (1,613) and touchdowns (13). Drafted in the sixth round (173rd overall) by Washington in 2012.

66 Lewis Neal, DT

Solo	Tackles Asst –	Tot	Sks/ Yds	Tki/ Loss	QB Prs	PBU	FF-FR
Last Week 0 2017 1	2 – 7 –			1(-2)	3		
2017	/ -	ŏ		1(-2)	3		

 Signed to the active roster from the practice squad on Nov. 8. at Atlanta (11/12) Made his NFL debut and logged a pressure. vs. Philadelphia (11/19) Notched his first career tackles (four as-

vs. L.A. Chargers (11/23) Had one tackle, one for a loss and a

pressure

vs. Washington (11/30) Totaled one tackle and one hurry.

at N.Y. Giants (12/10) Assisted on two tackles.

Signed with Dallas as a rookie free agent following the 2017 NFL Draft.

Spent the first nine weeks of the season on Dallas' practice squad.

4 Dak Prescott, QB

Passing												
Att	Com	Yds	Pct	Yds/Att	TD	Int	Lng	Sk/Yds	Rtng			
Last Week 30 2017 399 Career 858	252	2,752	63.2	6.9	21	9	81t	25/143				

	Ri	Receiving							
Att.	Yds.	Avg.	Lq	TD	Rec.	Yds.	Avg.	Lq	TD
Last Week 6	13	2.2	8	0			•	٠	
2017 45	288	6.4	21	5	0	0	0.0	3	0
Career 102	570	5.6	21	11	0	0	0.0	3	0

• Selected as a team captain for the 2017 season. **vs. N.Y. Giants (9/10)** Completed 24-of-39 passes (61.5%) for 268 yards with one touchdown. Added three runs for 24 yards. The 39

attempts tied for second in a game in his career.

at Denver (9/17) Became the first quarterback in NFL history to have five-or-less interceptions in his first 500 career attempts. Attempted a career-high 50 passes, completing 30 (second in his career) for 238 yards, two touchdowns and two interceptions. Became the 11th Cowboy to top 4,000 career passing yards and the 12th to reach 500 attempts. He is only the third Dallas quarterback to attempt at least 50 passes in game. His first interception ended a streak of 136

passes without an interception - third in his career. **at Arizona (9/25)** Completed 13-of-18 passes (72.2) for 183 yards with touchdowns. It was his 10th career game completing 70.0%-ormore of his passes. Also rushed for a touchdown on three runs for 16 yards to give him seven career rushing scores - fifth by a Cowboys quarterback.

vs. L.A. Rams (10/1) Completed 20-of-36 passes (55.6) for 252 yards with a career-high tying three touchdowns and an interception. Rushed three times for 25 yards.

vs. Green Bay (10/8) Threw for 251 yards with three touchdowns and one interception on 25-of-36 passing. Logged consecutive three-touchdown games for the first time in his career. Rushed four

times for 37 yards with one touchdown. **at San Francisco (10/22)** Completed 16-of-25 passes for 234 yards with three touchdowns and a 134.0 rating. Added four runs for 26 yards and a touchdown. Became the 10th Cowboy to reach 5,000 career passing yards. Logged his third straight game with three touchdown throws - the third Cowboy and the sixth time the feat has been accomplished in team history.

at Washington (10/29) Threw for 143 yards on 14-of-22 passing

with no touchdowns and no interceptions for an 82.2 rating. Moved

into 10th in team history in career attempts.

vs. Kansas City (11/5) Went 21-of-33 passing for 249 yards with two touchdowns and a 106.8 rating. Rushed three times for 27 yards with a 10-yard touchdown. Became the third Cowboys quarterback to rush for 10 scores and became the second NFL passer (Cam Newton) with at least 35 passing touchdowns and 10 rushing touch-

downs in a player's first two seasons. **at Atlanta** (11/12) Went 20-of-30 for 176 yards while being sacked a career-high eight times. Also rushed six times for 42 yards with a score. Joined Dan Marino, Daunte Culpepper and Kurt Warner as the only four quarterbacks in NFL history with 50 combined (passing and rushing) touchdowns in the first 25 games of a career.

vs. Philadelphia (11/19) Threw three interceptions and no touchdowns on 18-of-31 passing with a career-low 30.4 rating. Rushed two times for 10 yards.

vs. L.A. Chargers (11/23) Completed 20-of-27 passes for 179

yards with two interceptions. **vs. Washington (11/30)** Went 11-of-22 (50.0) passing for 102 yards with two touchdowns and no interceptions. Rushed five times for 28

at N.Y. Giants (12/10) Threw for a career-high 332 yards with three touchdowns and a 137.1 rating (fourth in his career) on 20-of-30 passing. All three of his scoring throws were over 20 yards, including two for 50-or-more (50, 81). His 13 rushing yards gave him 288 yards this season, topping his total from 2016 (282).

The first Dallas quarterback to be named AP Offensive Rookie of the

Established NFL rookie records with a 104.9 rating and a 67.8 com-

Became the second player, first rookie, with 3,500-plus pass yards and less than five interceptions (Tom Brady, 2010 and 2016). Became the first rookie quarterback drafted in the fourth round-or-

later to start all 16 games of an NFL season.

Tied for second in the NFL in interceptions (four), third in passer rating (104.9), fourth in completion percentage (67.8) and yards-perattempt (8.0).

Earned his first Pro Bowl selection - first Dallas rookie quarterback.

Along with Elliott, they are the first rookie duo with at least 3,500 passing yards and at least 1,500 rushing yards. Also first pair in NFL history with 20-plus passing touchdowns and 15-plus rushing.

Finished the season tops in team history by a rookie in passing yards (3,667, sixth in the NFL among rookies), touchdowns (23, fied for third), completions (311, seventh) and attempts (459, 15th):

Dallas Cowboys Rookie Quarterbacks - Season (yards)

Player, Year Att D. Prescott, 2016 459 Pct. TD Comp. Yds Int Rate 311 3,667 67.8 104.9 1,749 T. Aikman, 1989......293 155 18 55.7 C. Hutchinson, 2002250 127 1,555 50.8 66.3 S. Walsh, 1989.....219 110 1.371 50.2 60.5 90 Q. Carter, 2001.....176 1,072 51.1 63.0

Attempted 176 passes before throwing his first interception to establish an NFL record for a player beginning his career:

Consecutive Pass Attempts/No Picks (to start a career) Player, Team Yards Dak Prescott, Dal.. 176 Yards 2016* Tom Brady, N.É......162 2000-01 Carson Wentz, Phi134 2016* Warren Moon, Hou.....131 1984* *indicates rookie

Two times strung together five consecutive games with a rating of 100.0-or-better - tied for second in team history:

Consecutive 100.0 Rating Games (Cowboys history)

Player	Season	
Tony Romo	2007	7
Roger Staubach	1976	5
Tony Romo	2014-15	5
Dak Prescott	2016	5 (twice)

• Had 11 100.0-rating games - most by a rookie in NFL history - and

tops in team history:

00.0 Rating Games (Roo	okie, NFL	history)
Player, Team Dak Prescott, Dal		Season 2016
Russell Wilson, Sea	9	2012
Robert Griffin III, Was	8	2012
Ben Roethlisberger, Pit	8	2004

Cowboys Single-Season 100.0-or-more Passer Rating Games Dak Prescott, 2016

Dak 1 1636011, 2010 1 1	
Tony Romo, 200410	
Tony Romo, 201410	
Tony Romo, 20099	
Tony Romo, 20119	
Troy Aikman, 19938	
Troy Aikman, 19957	
Tony Romo. 20087	

Had nine games in 2016 with a completion percentage at 70.0-or-bet-

ter, the single-season club record:

70.0 Completion Percentage (single-season club history) Player Games Season Dak Prescott,.....9 2016

Troy Aikman.....8 Tony Romo ... 2012 Drafted in the fourth round (135th overall) of the 2016 NFL Draft.

Went 23-10 as a starter at Mississippi State and set 38 school records. Set Bulldogs records for passing yards (9,376), touchdowns (70), completions (734) and winning percentage (.697), to name a few.

92 Brian Price, DT

	Solo	Tackles Asst –	Tot	Sks/ Yds	Tkl/ Loss	QB Prs	PBU	FF-FR
2017	2	6 –	8			3		
Career	2	6 –	8			3		

• Placed on Reserve/Injured with a knee injury on Nov. 8. **vs. N.Y. Giants (9/10)** Made his Cowboys debut in the line rotation and logged his first career stat - a quarterback pressure.

and logged his first career stat - a quarterback pressure.

at Denver (9/17) Logged his first career tackles, assisting on two.

at Arizona (9/25) Had four tackles.

vs. L.A. Rams (10/1) and vs. Green Bay (10/8) Had one hurry.

at San Francisco (10/22) Played in the line rotation without any stats.

at Washington (10/29) Assisted on a tackle.

vs. Kansas City (11/5) Assisted on a tackle then left the game with a knee injury in the fourth quarter.

vs. Washington (11/30)

• Acquired by Dallas off waivers from Green Bay in 2017.

• Spent a majority of his rookie season on Green Bay's practice squader.

Spent a majority of his rookie season on Green Bay's practice squad,

but played in one game. Signed with the Packers as a rookie free agent in 2016.

68 Daniel Ross, DT

	Tackles			Sks/	TkI/	QB		
2017	Solo	Asst –	Tot	Yds Inact	Loss IVE	Prs	PBU	FF-FR
Caroor								

Signed off Kansas City's practice squad on Nov. 11.
 at Atlanta (11/12), vs. Philadelphia (11/19), vs. L.A. Chargers (11/23), vs. Washington (11/30) and at N.Y. Giants (12/10)

Signed with Houston as a rookie free agent following the 2017 NFL Draft.

Spent time in the CFL (Edmonton Eskimos, 2014, 2016 and Saskatchewan Roughriders, 2016).

Played two seasons at N.E. Mississippi Community College.

7 Cooper Rush OR

	r cooper nusii, QD											
Passing Att Com Yds Pct Yds/Att TD Int Lng Sk/Yds Rtng												
Last Week	Att	Com	Yds	Pct		ds/Att) Not f		Int	Lng	Sk/Yds	Rtng	
2017		1	2	33.				0	2	0/0	42.4	
Rushing Att. Yds. Avg. Lg TD												
Last Week 2017	2	1	3 6	5.5	15	0						

vs. N.Y. Giants (9/10), at Denver (9/17), at Arizona (9/25) vs. L.A. Rams (10/1) and vs. Green Bay (10/8) Inactive. at San Francisco (10/22) Made his NFL debut, late in the fourth

quarter and went one-of-two for two yards. Rushed twice for 13

at Washington (10/29), vs. Kansas City (11/5) and at Atlanta **(11/12)** Did not play.

The only rookie free agent to make the club's roster out of camp. vs. Philadelphia (11/19) Played late in the fourth quarter and had

one incomplete pass vs. L.A. Chargers (11/23), vs. Washington (11/30) and at N.Y. Giants (12/10) Did not play.

A four-year starter at Central Michigan, completing 1,022-of-1,648 passes (62.0%) for 12,894 yards with 90 touchdowns and 55 interceptions.

32 Orlando Scandrick, CB

Last Week	Solo	Tackles Asst -	- Tot	Y	ks/ ds	TkI/ Loss IURED-Back	QB Prs	PBU	FF-FR
2017 Career	32	47 - 86 -	- 39		(-69)	3(-7) 18(-42)	6	7 73	8-1
Career	No. 8	Inte Yds. 42	rceptio Avg. 5.3	ns Lg 40t	TD 1	Fi No. 1	imble F Yds. 15	Recove Avg. 15.0	ries Lg TD 15 0
Career	No. 4	Yds.		rns Lg 25	TD 0	Solo - 15 -	Specia Assi		Tot 19

Tied for second on the team with seven pass breakups.

Selected as a team captain for the 2017 season.

vs. N.Y. Giants (9/10) Had a tackle and a breakup before a hand

injury took him from the game in the first half. at Denver (9/17) Inactive/Injured-Hand. at Arizona (9/25) Made four tackles and broke up one pass.

vs. L.A. Rams (10/1) Logged four stops with one for a loss.
vs. Green Bay (10/8) Had four tackles and a breakup.
at San Francisco (10/22) Had two tackles and two deflections.
at Washington (10/29) Topped 400 career tackles, finishing with seven and two for losses with one breakup. Returned a blocked field

goal 86 yards, setting Dallas up at the two-yard line.

vs. Kansas City (11/5) Added six tackles.

at Atlanta (11/12) Had five tackles and a breakup.

vs. Philadelphia (11/19) Added two tackles.

vs. L.A. Chargers (11/23) Had four stops.

vs. Washington (11/30) Suffered a back injury early, but finished

the game.

at N.Y. Giants (12/10) Inactive/Injured-Back.

• Started 10 of the 12 games he played in 2016 and had 36 tackles, one sack and five breakups.

Missed the 2015 season after tearing an ACL in a training camp practice.

Was third with 11 breakups and eighth with 54 stops in 2014.
Had career-highs in 2013 in tackles (70), pass breakups (15) and interceptions (two), starting a career-high 15 games.
Placed on Reserve/Injured on December 8, 2012 with a hand injury.
Finished 2010 with 50 tackles, a pressure, and career-bests in sacks (2.5), tackles for losses (five) and pass breakups (eight).

Had 54 tackles in 2009 seeing most of his action as the nickel back. Finished fifth on the team in 2008 with 12 special teams tackles.

Signed a five-year contract extension on August 25, 2011. Fifth round draft choice (143rd overall) in 2008 out of Boise State.

Holds the school record with seven career blocked kicks, including the school's single-season record with four blocked kicks in 2007.

54 Jaylon Smith, LB

	Solo	Tackles Asst –	Tot	Sks/ Yds	Tkl/ Loss	QB Prs	PBU	FF-FR
Last Week	5	1 -	6					
2017	71	23 –	94	1.0(-13)	3(-5)	4	2	2-0

· Leads the team with 94 tackles.

vs. N.Y. Giants (9/10) Made his NFL debut starting in the middle in place of Anthony Hitchens (knee) and finished second on the team

with nine tackles along with a forced fumble.

at Denver (9/17) Led the team with 14 tackles.

at Arizona (9/25) Nine seven tackles.

vs. L.A. Rams (10/1) Was the team leader with 13 stops with his first career hurry

vs. Green Bay (10/8) Paced the team with nine stops.

at San Francisco (10/22) Tallied seven tackles, his first career sack on which he also forced a fumble.

at Washington (10/29) Posted three tackles, one hurry and a break-

vs. Kansas City (11/5) Had three tackles and a pressure. at Atlanta (11/12) Had two tackles, one for a loss and a pressure. vs. Philadelphia (11/19) Notched four tackles and one for a loss. vs. L.A. Chargers (11/23) Had six tackles, one for a loss and a pass

breakup

vs. Washington (11/30) Second on the team with nine stops.
at N.Y. Giants (12/10) Added six stops.
Placed on Reserve/NFI to start the 2016 season, continuing his rehab from a knee injury suffered in the Fiesta Bowl.

Selected in the second round (34th overall) of the 2016 NFL Draft.

All-American and Butkus Award winner in his last year at Notre Dame. Tallied 293 tackles, 24.5 for losses and 4.5 sacks through his collegiate career.

Brother, Rod, is a running back for the Cowboys.

41 Keith Smith, FB

		R	ushing	Receiving						
	Att.	Yds.	Avg.	Lg	TD	No.	Yds.	Avg.	Lg	TD
Last Week			_	_		1	3	3.0	3	0
2017						4	14	3.5	6	0
Career	2	5	2.5	3	0	7	34	4.9	14	0

				5	Special [*]	Teams				
9	Solo	-	Asst	-	Tot	FF	FR	BP	BFG	BXP
Last Week	0	_	2	_	2					
2017	5	_	3	_	8	1				
Career	. 12	-	7	_	19	1				

		Tackles		Sks/	Tkl/	QB		
	Solo		Tot	Yds	Loss	Prs	PBU	FF-FR
Career	5	1 –	6					1-0

vs. N.Y. Giants (9/10) Saw most of his time on special teams, posting one stop

at Denver (9/17) and at Arizona (9/25) Played mainly on special

teams, logging one tackle against the Cardinals. vs. L.A. Rams (10/1) Saw time on offense as a lead blocker while

also playing on special teams, posting one tackle. vs. Green Bay (10/8) Caught two passes for 10 yards and had one tackle on special team

at San Francisco (10/22) Helped block for 501 yards of total of-fense - 265 on the ground (147 by Elliott) - with six total touchdowns (three receiving, three rushing).

at Washington (10/29) Blocked for Elliott's 150 yards on a career-high 30 carries with two touchdowns. Had a tackle and forced fumble on kick coverage

vs. Kansas City (11/5) Helped lead the way for 131 rush yards and

at Atlanta (11/12) Had a one-yard reception.

Keith Smith, cont.

vs. Philadelphia (11/19) Made on tackle on special teams. vs. L.A. Chargers (11/23) Saw time on offense and special teams. vs. Washington (11/30) Helped Alfred Morris to his 14th career 100-

yard game (127 - fourth in his career).

at N.Y. Giants (12/10) Had one catch for three yards while blocking for 122 rush yards and a touchdown on 31 runs.

• Made the switch to fullback from linebacker in 2016 and helped

open holes for the league's rushing leader. Spent 2015 between the active roster and practice squad, playing in five games mainly on special teams.

Rookie free agent linebacker who spent his first season in 2014 between Dallas' practice squad and active roster.

Played in 10 games as a rookie. Started 45 of the 49 games he played at San Jose State, compiling 476 tackles - second in school history.

	4	5 Ro	d S	mith	, RB				
	v.i.	Receiving							
Att. Last Week6	Yds . 47	Avg. 7.8	15t		5	Yds. 113	Avg. 22.6	Lg 81t	TD
2017	209 214	4.5 4.5	45 45	3 3	13 15	158 168	12.2 11.2	81t 81t	1
No.	Kick Yds.	off Reti Avg.	ırns Lg	TD	Spec Solo		eams 1 sst		s ot
Last Week1 20171 Career4	20 56	20.0 14.0	20 26	0	5 7	_	0 3	- - 1	5

vs. N.Y. Giants (9/10) Saw most of his time on special teams. at Denver (9/17) Rushed two times for eight yards late in the fourth quarter and had a tackle on special teams.

at Arizona (9/25) Had a special teams tackle.

vs. L.A. Rams (10/1) Played on offense and special teams, logging

one special teams stop.

vs. Green Bay (10/8) Caught one pass for 18 yards.

at San Francisco (10/22) Saw extended time in the fourth quarter and rushed eight times for 61 yards (both career-highs) with a canada and rushed eight time Caught one pass for five yards.

reer-long 45-yard run. Caught one pass for five yards.

at Washington (10/29) Played mainly on special teams.

vs. Kansas City (11/5) Had two stops on special teams.

at Atlanta (11/12) Rushed three times for 14 yards and caught four

vs. Philadelphia (11/19) Had his first career start and rushed eight

times for 11 yards and returned one kickoff for 20 yards. vs. L.A. Chargers (11/23) Had his first career touchdown on a twoyard run, finishing with nine carries for 41 yards and the score. Added two catches for seven yards

vs. Washington (11/30) Rushed 10 times for 27 yards with a touch-

down - his second straight game with a rushing score.

at N.Y. Giants (12/10) Led the team, becoming the fourth different club running back (14th time) to top 100 receiving yards, finishing with 113 on a team-high five catches with an 81-yard touchdown catch. Also had six runs for 47 yards with a 15-yard touchdown - his third straight game with a rushing touchdown. Is the only player in NFL history with an 80-plus yard receiving touchdown and a rushing score in the fourth quarter of a single game.

Moving back to running back after transitioning to fullback in 2016. Played in seven games in 2016 then spent the remainder of the season on Dallas' practice squad. Signed with Seattle as a rookie free agent in 2015, played in one

game and was waived. Claimed off waivers by Dallas and played in 10 games, mainly on special teams (2015).

77 Tyron Smith, T

vs. N.Y. Giants (9/10) Helped Ezekiel Elliott rush for 104 yards on 24 carries as Dak Prescott was sacked just once on 40 drop backs. The offense controlled the clock for 34:14 and was eight-of-15

(53.3%) on third down. at **Denver (9/17)** The offense struggled as Elliott rushed for eight

yards on nine runs while Prescott attempted a career-high 50 passes. at Arizona (9/25) The offense rushed 26 times for 99 yards with two touchdowns (Prescott 10 yards and Elliott eight) while giving up one

sack on 19 drop backs

vs. L.A. Rams (10/1) Blocked for a ground game that averaged 7.0 yards-per-carry (27 for 189) with a touchdown as Prescott was sacked twice on 38 drop backs, throwing three touchdowns on 36 total attempts.

vs. Green Bay (10/8) The ground game finished with 163 yards on 35 carries (4.7) as Elliott had his second 100-yard game of the season (116). Prescott was sacked just once on 37 drop backs and the team had the ball for 35:06.

at San Francisco (10/22) Dallas put up 501 yards of offense (265 on the ground) for the most since totaling 512 against Washington (1/3/16). It was the 20th time in team history the team reached 500 yards. Elliott rushed for a season-high 147 yards with two scores as Prescott added a third rushing score. The line also did not yield a sack on 27 pass attempts, including two by Cooper Rush, who made his NFL debut in the fourth quarter.

at Washington (10/29) Blocked for Elliott's career-high 33 carries for 150 yards with two touchdowns as the offense rushed 39 times

for 169 yards (4.3)

vs. Kansas City (11/5) Blocked for 131 rushing yards and two touchdowns as Prescott threw for 249 yards with a pair of scores. The offense reached 28 points for the sixth straight games - the second

six-game streak in club history. Injured his groin late in the fourth. at Atlanta (11/12) and vs. Philadelphia (11/19) Inactive/In-

vs. L.A. Chargers (11/23) Returned to start at left tackle as the running game averaged 4.0 yards-per-carry (20 for 79) with one touchdown and Prescott completed 74.1% (20-of-27) with two sacks and two interceptions

vs. Washington (11/30) Helped block for Morris' 14th career 100-yard game (127 yards - fourth in his career) as the club averaged 4.3 yards-per-carry (42 for 182). The offense allowed just one sack

3 dropbacks

at N.Y. Giants (12/10) Blocked for Prescott's career-high 332 yards with three touchdowns on 20-of-30 passing. The offense did not yield a sack as Prescott had three touchdowns of 20-plus yards and two of 50-or-more (50, 81).

Earned his fourth Pro Bowl trip and named All-Pro first team in 2016. Earned his third straight Pro Bowl selection in 2015 after playing in all 16 games for the third consecutive season, fourth overall.

Named to the PFWA All-NFL and All-NFC Teams. Named to the 2014 AP All-Pro team.

Earned his second straight trip to the Pro Bowl in 2014.
Was named Offensive Player of the Week (Week 6) after the offensive line's performance at Seattle. Murray rushed for 115 yards and a touchdown on 29 carries and Romo was 21-of-32 for 250 yards with the property of with two touchdowns. The offense controlled the ball for 37:39 and converted eight-of 14 (57.1) third downs.

Started all 16 games at left tackle in 2013 and earned his first career trip to the Pro Bowl.

Was rewarded for his consistent play during the team's 2014 training camp, signing an eight-year contract extension, keeping him in

Dallas through 2023.

Moved to left tackle in 2012 and started all 15 games he played, missing one game with an ankle injury. Helped offense rack up 5,994 net yards - third in a season in team history, as Romo threw for a career-high and club record 4,903 yards.

Selected to the 2011 All-Rookie team by PFWA.

Started all 16 games at right tackle as a rookie - becoming the first rookie to start all 16 games along the offensive line since Rob Petitti in 2005 and third overall - as the offense racked up 6,008 yards on the season, good for the second-most in franchise history (6,390 in 2009).

Drafted in the first round (ninth overall) of the 2011 Draft out of USC. The fourth time in team history, and first time since 1981, the Cowboys selected an offensive lineman in the first round of the draft.

Became the second-highest offensive lineman drafted in Dallas history behind John Niland, who was selected fifth in the 1966 Draft.

• Started the final 24 games of his career at USC at right tackle.

87 Geoff Swaim, TE

	Receiving										
	Rec.	Yds.	Avg.	Lq	TD						
Last Week			•	•							
2017	2	25	12.5	18	0						
Career	9	94	10.4	28	0						

vs. N.Y. Giants (9/10) Saw time as the third tight end, helping Ezekiel Elliott to 104 rushing yards on 24 carries.

at Denver (9/17) and at Arizona (9/25) Played on special teams. vs. L.A. Rams (10/1) Played ashe third tight end and on special teams. vs. Green Bay (10/8) Helped block for a 4.7 yard-per-carry average 35 for 163

at San Francisco (10/22) Helped block for 501 yards of total offense - 265 on the ground (147 by Elliott) - with six total touchdowns (three receiving, three rushing). Also caught one pass for seven yards.

Geoff Swaim, cont.

at Washington (10/29) Had an 18-yard reception and helped block for Elliott's 150 yards and two touchdowns on 33 carries.

vs. Kansas City (11/5) Helped lead the way for 131 rush yards and

two scores

at Atlanta (11/12) Inactive/Injured-Knee

vs. Philadelphia (11/19) Helped Alfred Morris average 5.4 yardsper-carry (17 for 91)

vs. L.A. Chargers (11/23) Played on offense and special teams. vs. Washington (11/30) Helped Alfred Morris to his 14th career 100-yard game (127 - fourth in his career).

at N.Y. Giants (12/10) Helped block for 122 rush yards and a touchdown on 31 runs.

- Placed on Reserve/Injured with a pectoral injury on Nov. 16, 2016. Played in four games with one start as a rookie in 2015, seeing time
- in multiple tight end sets.

- Began at Butte College, playing two years before transferring.
 Finished his collegiate career at Texas, starting all 13 games as a senior and nine-of-13 as a junior. In four seasons, caught 27 passes for 195 yards and four scores. Dallas traded a 2016 draft pick for another seventh round pick to
- draft Swaim (246th overall).

	10 Ryan Switzer, WR												
Last Week		Re Yds.	ceiving Avg.	Lg	TD	Att.	Rus Yds.	hing Avg.	Lg	TD			
2017		9	4.5	7	0	4	5	1.3	3	0			

		Kick	off Ret	urns		Punt Returns					
	No.	Yds.	Avg.	Lg	TD	No.	Yds.	Avg.	FC	Lg	TD
Last Week	2	50	25.0	28	0	2	17	8.5	1	10	0
2017	.20	519	26.0	61	0	21	197	9.4	7	83t	1

• Third in the league - first among rookies - averaging 26.0 yards-per-

vs. N.Y. Giants (9/10) Made his NFL debut as the team's return man, finishing with one punt return for no yards and two kickoff returns for 42 yards.

at Denver (9/17) Returned a punt 19 yards. at Arizona (9/25) Had a rush for three yards, four punt returns for 43 with a long of 21 and one kickoff return for 18.

vs. L.A. Rams (10/1) Rushed once for three yards, returned three

kicks 78 and lost a fumble on a punt return.

vs. Green Bay (10/8) Returned one kickoff 25 yards and one punt for -1 yard.

at San Francisco (10/22) Caught his first career pass (on Cooper

Rush's first career completion) for two yards. at **Washington** (10/29) Caught one pass for seven yards, returned a short kickoff six and had two punt returns for 19 yards.

vs. Kansas City (11/5) Returned two punts for one yard.

at Atlanta (11/12) Had an 11-yard punt return and took a pair of kickoffs 51 yards.

vs. Philadelphia (11/19) Returned four kickoffs 147 yards (career-high) with a long of 61. It was the most return yards by a Cowboy since Miles Austin had 148 against New Orleans (12/10/06).

vs. L.A. Chargers (11/23) Had four kickoff returns for 102 yards and one rush for -4 yards.

vs. Washington (11/30) Had his first career score, taking a punt return 83 yards to mark the first Cowboys rookie to return a punt for a score since 2010, and first by any Cowboy since 2013. It was the seventh-longest punt return in club history - fourth-longest by a rookie.

at N.Y. Giants (12/10) Returned two kickoffs 50 yards and two punts 17 with one fair catch.

Drafted in the fourth round (133rd overall) by Dallas in 2017.

- Had a conference record with seven career punt returns for touchdowns, including an NCAA record five in one year while playing at North
- Set school marks for receptions (244), receiving yards (2,907) and punt return yards (1,082)

99 Charles Tapper, DE

Solo	Tackles Asst –	Tot	Sks/ Yds	Tkl/ Loss	QB Prs	PBU	FF-FR
2017 1 Career 1			1.0(-9) 1.0(-9)				

Placed on Reserve/Injured with a foot injury on Oct. 5, 2017.

vs. N.Y. Giants (9/10) Made his NFL debut in the line rotation and logged his first career sack and his first career tackle. at Denver (9/17) Notched two tackles. at Arizona (9/25) and vs. L.A. Rams (10/1) Inactive.

Placed on Reserve/Injured with a back injury on Sept. 28, 2016. Selected in the fourth round (101st overall) of the 2016 NFL Draft.

Played all four years at Oklahoma and posted 138 tackles, 15.5 sacks and 27 tackles for losses.

Was a standout basketball player for Nike Baltimore Elite.

51 Kyle Wilber, LB **Tackles** Sks/ TkI/ QB Solo Asst -Tot 2bY Loss Prs **PBU** FF-FR Last Week 2017 35 Career 69 104 3.5(-25)3(-11) 20 2-5

		ı	Fumble Recoveries							
Career	No.	Yd	S.	Ävg.	Lg	TD	No. 3	Yds.	Avg. 0.3	Lg TD
Guitoi	Sol	0 -	Asst		ecial Tot	Teams FF	FR	BP	BFG	ВХР
Last Week 2017 Career						1 2	1			

vs. N.Y. Giants (9/10) Played on special teams.

at Denver (9/17) Had two tackles on defense and two on special teams.

at Arizona (9/25) Played on defense and special teams.
vs. L.A. Rams (10/1) Had a special teams tackle.
vs. Green Bay (10/8) Made one tackle on defense.
at San Francisco (10/22) Made one tackle and a hurry on defense

while adding two stops on special teams. at Washington (10/29) and vs. Kansas City (11/5) Played mainly on special teams

at Atlanta (11/12) and vs. Philadelphia (11/19) Played on defense and special teams.

vs. L.A. Chargers (11/23) Had one tackle on special teams.

vs. Washington (11/30) On special teams, notched three tackles and forced a fumble that was recovered by L.P. Ladouceur.

at N.Y. Giants (12/10) Played on special teams. Plays both linebacker and defensive end.

Tied for the team lead with nine special teams stops in 2015.

Played in all 16 games with the first six starts of his career in 2013, finishing with 42 tackles, two sacks, 14 pressures, a forced fumble and two fumble recoveries.

Saw time as both a defensive end and linebacker in 2013, earning his first career start at end in place of DeMarcus Ware (quad) at Philadelphia (10/20).

Moved to linebacker for the remainder of the season for the game at the N.Y. Giants (11/24).

Appeared in 10 games as a rookie in 2012.

Played in the first preseason game before suffering a thumb injury

which required surgery. Drafted in the fourth round (113th overall) of the 2012 NFL Draft out of Wake Forest.

83 Terrance Williams, WR

		R	eceiving			Rushing					
Re	ec.	Yds.	Avg.	Lg	TD	Att.	Yds.	Avg.	Lg	TD	
Last Week	3	25	8.3	1Ŏ	0			•	-		
2017 4	4	501	11.4	56	0	1	6	6.0	6	0	
Career 22	1 3	,292	14.9	82t	20	4	10	2.5	6	0	

Special Teams Kickoff Returns No. Yds. TD Solo -Tot Asst Avg. 151 216 Career ...

Second on the team with 501 receiving yards and third with 44 re-

vs. N.Y. Giants (9/10) Led the team with 68 yards and finished second with six catches. Five catches went for a first down, including three on third down.

at Denver (9/17) Caught four passes for 17 yards.
at Arizona (9/25) Had three receptions for 47 yards.
vs. L.A. Rams (10/1) Caught four balls for 34 yards.
vs. Green Bay (10/8) Caught a pair of passes for 14 yards.
at San Francisco (10/22) Did not have a catch.

Terrance Williams, cont.

at Washington (10/29) Became the 18th player in club history to top 3,000 career receiving yards, going for 36 on two receptions.

vs. Kansas City (11/5) Led the team with a career-high nine receptions and 141 yards (third in his career).

at Atlanta (11/12) Caught one pass for nine yards.

vs. Philadelphia (11/19) Had four receptions for 35 yards.

vs. L.A. Chargers (11/23) Caught four passes for 54 yards (tops on the team) and rushed once for six yards.

the team) and rushed once for six yards.

vs. Washington (11/30) Caught two balls for 21 yards.
at N.Y. Giants (12/10) Had three catches for 25 yards.
• Finished fourth on the team in 2016 with 44 catches and 594 yards

and was third with four touchdown catches.

Led the team with a career-high 840 yards, tied for second with 52 catches and three touchdowns in 2015.

Finished second on the team with eight touchdowns, third with 621

yards and tied for fourth with 37 catches in 2014. Started eight games (of 16 played) in multiple receiver sets as a rookie in 2013 and caught 44 passes (tied for fourth among club

rookies) for 736 yards (fourth) and five touchdowns (tied for fourth). Had 151 receiving yards against Denver (10/6) - the most by a Cowboys rookie since Antonio Bryant's 170 at Washington (12/29/02)

boys rookie since Antonio Bryant's 1/0 at Washington (12/29/02) and the sixth-most by a rookie in franchise history. His first career touchdown catch came on an 82-yard catch-and-run against Denver (10/6) – it was the fourth-longest catch in recent team history and tied for the third-longest by a club rookie. Drafted in the third round (74th overall) of the 2013 Draft by Dallas. Finished his college career with 202 receptions for 3,334 yards (16.5 avg.) and 27 touchdowns while amassing 4,693 all-purpose yards, setting a Baylor school career-record.

Starred at W.T. White High School in Dallas, Texas.

34 Trey Williams, RB

Rushina						Rece	iving		
Att.		Avg.	Lg	TD	No.		Avg.	Lg	TD
Last Week 2017		_	, IV	IACTIVE			•	•	
Career 2	12	6.0	12	0					

Activated from Dallas' practice squad on Nov. 26.
vs. Washington (11/30) and at N.Y. Giants (12/10) Inactive.
Saw time on the practice squads of Washington, Dallas, New En-

gland, Miami and Indianapolis.
Prepped in Houston and played three years at Texas A&M
Originally signed with Washington as a rookie free agent following the 2015 NFL Draft.

57 Damien Wilson, LB

Sc		Tackles Asst -	Tot	Sks/ Yds	Tkl/ Loss	QB Prs	PBU	FF-FR
Last Week	0.	2 – 13 – 25 –		1.0(-1) 1.5(-5)	6(-14)	5 9	1 2	

Last Week		-	Asst	Special Tot	FR	ВР	BFG	ВХР
2017 Career	4							

vs. N.Y. Giants (9/10) Had four tackles as a starting linebacker.

at Denver (9/17) Contributed two tackles.
at Arizona (9/25) Broke up one pass and had two tackles.
vs. L.A. Rams (10/1) Had one hurry and five tackles to go with a pair

- of special teams stops.

 vs. Green Bay (10/8) Added two tackles.
 at San Francisco (10/22) Had one tackle, a pressure and his first career full sack while adding two special teams stops.
 at Washington (10/29) Notched two tackles.
 vs. Kansas City (11/5) Posted five tackles.
 vs. Halanta (11/12) Added three tackles.
 vs. Philadelphia (11/19) Was in on one tackle with a hurry.
 vs. L.A. Chargers (11/23) Had one tackle and a hurry.
 vs. Washington (11/30) Added one tackle.
 at N.Y. Giants (12/10) Notched four tackles.

 Had the first six starts of his career in 2016 and had 35 tackles, four for losses, three pressures a breakup and a half sack. for losses, three pressures a breakup and a half sack.
- Had six special teams tackles in 2016.

Third on the team with nine special teams stops in 2015.

As a senior at Minnesota, led the team with 119 tackles, posting 197 in two years.

 Transferred to UM from Jones County Junior College as a junior after starting at Alcorn State as a freshman.

Drafted in the fourth round (127th overall) by Dallas in 2015.

82 Jason Witten, TE

Receiving						Special Teams				
Rec.	Yds.	Avg.	Lg	TD	Solo	-	Asst	_	Tot	
Last Week 1	20	20.0	2Ōt	1						
2017 52	457	8.8	28t	5						
Career 1,141	12,345	10.8	69	68	2	-	0	_	2	
Δ++	Com	νhe	Passi	ing TN	Int	l na	Sk/\	/de	Rtna	

 Second on the team with 52 catches, third with 457 yards and second with five touchdown catches.

0/0 118.8

Selected as a team captain for the 2017 season.

Career1

42 100.0

vs. N.Y. Giants (9/10) Became the team's all-time receiving yards leader, passing Michael Irvin (11,904) on an 11-yard catch in the second quarter. Led the team with seven catches for 59 yards (second). Tied Ed Jones (224) for the most games played in franchise history. Also passed Tim Brown (1,094) for sixth on the NFL's receptions list.

at Denver (9/17) Played in his club record 225th career game and led the team with 10 catches - his 11th career double-digit catch game - and 97 yards with a touchdown. Became the second NFL tight end to reach 12,000 career yards and the 26th player. Moved

into fourth on the NFL's all-time receptions list.

at Arizona (9/25) Caught one pass for three yards.

vs. L.A. Rams (10/1) Had one reception for nine yards.

vs. Green Bay (10/8) Led the team with eight catches and 61 yards.

at San Francisco (10/22) Caught four passes for 54 yards with an 18-yard one-handed touchdown catch. Claimed sole possession of

third place in career touchdown catches (66) in team history.

at Washington (10/29) Caught three passes for 31 yards.

vs. Kansas City (11/5) Had one reception for five yards.

at Atlanta (11/12) Led the team in receptions (seven) and yards (59).

Reached 40 catches on the season for the 14th time overall (tied

for third and the eighth player with at least 14) and 14th consecutive season (fifth player, second tight end).

vs. Philadelphia (11/19) Had a seven-yard reception.

vs. L.A. Chargers (11/23) Led the team with seven catches for 44 yards. Topped 50 catches on the season for the 14th overall and 14th consecutive season.

vs. Washington (11/30) Caught one pass for an eight-yard score. at N.Y. Giants (12/10) Hauled in a 20-yarder for a touchdown.

• Has played in the most games (236) with the most career (226) and

consecutive (176) starts in team history.

Has played in 232 consecutive regular season games - the second-longest active streak in the NFL (Shane Lechler, 251) and has started 176 consecutive regular season games - the second-longest active streak in the NFL (Philip Rivers, 189).

All-Time Dallas Cowboys **Receiving Leaders**

Receptions

1. Jason Witten 1,141 (2003-17)(1988-99)523 (2010-17) (1973-83) (1990-02)

Receiving Yards									
1.	Jason Witten	12,345	(2003-17)						
2	Michael Irvin	11,904	(1988-99)						
3.	Tony Hill	7,988	(1977-86)						
	Drew Pearson		(1973-83)						
5	Dez Bryant	7,333	(2010-17)						

Second on the team in 2016 with 69 catches, third with 673 yards and fourth with three touchdowns.

 Elected as a team captain for the 2016 season.

· Led the team in receptions for the eighth time in his career, finishing with 77, was second with 713 yards and tied for second with three receiving scores in 2015.

 Selected by his teammates as a captain for the 2015 season. Hit 60 touchdown catches, becoming the third Cowboy and sixth NFL tight end to the mark.

• For his career, 628 of his 1,141 receptions have resulted in a first down, including 222 that converted a third down or fourth down.

down, including 222 that converted a third down or fourth down. Owns the team-record with a catch in 131 consecutive regular season games, which ended at Minnesota (12/1/16). He has caught a pass in 230-of-236 career regular-season games. Has a streak of 115 straight home games with a catch - the second-longest streak among NFL tight ends in league history. Earned his 10th trip to the Pro Bowl as an injury replacement for Julius Thomas (Denver). Tied with Mel Renfro and Larry Allen for the second-most Pro Bowl selections in team history.

Selected by his teammates as a team captain for the 2014 season.

Had a reception in 76 consecutive regular season games - a streak that ended at NY Giants (11/2/08).

Jason Witten, cont.

Earned his ninth Pro Bowl trip (as a replacement for Julius Thomas) in 2013 after catching 73 passes for 851 yards and eight touchdowns. Chosen as a team captain for the 2013 NFL season. Led the team with 1020 receiving world?

1,039 receiving yards.
Third in the NFC and fifth in the NFL in receptions (110), while his 1,039 receiving yards were 12th in the NFC and 20th in the NFL - all are tops among tight ends.
Was selected to his eighth career Pro Bowl in 2012 tying Emmitt

Smith for the fifth-most appearances in franchise history.

Suffered a lacerated spleen in the first preseason game at Oakland (8/13/12) causing him to miss the rest of the preseason.

Chosen a team captain for the 2012 NFL season.

Led the team in receptions (79) - for the fifth straight season and sixth overall - and receiving yards (942) while finishing fourth with five touchdown receptions.

His 79 catches marked his sixth season with 75-or-more receptions, the second-most among tight ends in NFL history and his fifth consecutive season, the most by a tight end in league history. Tied for 11th in the NFC (fourth among tight ends) and tied for 15th in the NFL (fifth) with 79 receptions.

His team-high 942 receiving yards is good for 16th in the NFC (second among tight ends) and 29th in the NFL (third).

Chosen a team captain for the 2011 NFL season.

Signed a five-year contract extension on September 10, 2011 that will keep him with the Cowboys through 2017.

Was selected to his seventh consecutive Pro Bowl appearance, in 2010, marking the most appearances by a tight end and the sixth-

most overall in club history.

Led the team in receptions for the fourth straight season with his 94 catches for 1,002 receiving yards - topping 1,000 yards for the third time in his career - and nine touchdowns, establishing a career-high, in 2010. Finished second in the NFC and third in the NFL with 94 receptions -

tops among tight ends in 2010.

His 1,002 receiving yards were 10th in the NFC and 17th in the NFL, tops among tight ends.

His nine touchdowns also tied Billy Joe DuPree (1978) for the club season mark in touchdown catches by a tight end.

Voted a team captain by his teammates for the 2010 season.

Named to his sixth consecutive Pro Bowl in 2009.

His 1,030 receiving yards were good for 10th in the NFC, tops among tight ends, and 21st in the NFL, third among tight ends. His 94 receptions were third in the NFC, tops among tight ends, and

ninth in the NFL - second among tight ends. Led the team with 84 receptions and was second with 1,030 yards. Named to fifth consecutive Pro Bowl - second as a starter - in 2008. Selected as an NFL Alumni 2008 Player of the Year honoree; one-

of-10 current players selected by former players. Was named second-team All-Pro after the 2008 season. Named to his fifth consecutive Pro Bowl in 2008, joining Jay Novacek (five times) as the only two tight ends in team history to make five appearances.

One of four club tight ends - Novacek, Doug Cosbie (three) and Billy Joe DuPree (three) - to make multiple appearances in the Pro Bowl. Was one-of-13 Cowboys selected in 2007 - a team and NFL record. Named to the All-NFL Team by the Pro Football Writers in 2007. Third in the NFC in 2007 (first among tight ends) - 10th in the league

(second among tight ends) with 96 receptions. In 2007 ranked 14th in the league with 1,145 receiving yards - second among tight ends.

His 110 catches in 2012 are good for the most in season in club history while his 1,145 receiving yards from 2007 were the most in club

history by a tight end. Now owns the top-nine single-season marks for receptions and receiving yards by a tight end in club history. Single-Season Cowboys Tight End Receiving Records

	Receptions		Receiving Yards
1.	Jason Witten, 2012110	1.	Jason Witten, 20071,145
2.	Jason Witten, 200796	2.	Jason Witten, 20121,039
3.	Jason Witten, 200994	3.	Jason Witten, 20091,030
	Jason Witten, 201094	4.	Jason Witten, 20101,002
5.	Jason Witten, 200487	5.	Jason Witten, 2004980
6.	Jason Witten, 200881	6.	Jason Witten, 2008952
7.	Jason Witten, 201179	7.	Jason Witten, 2011942
8.	Jason Witten, 201577	8.	Jason Witten, 2013851
9.	Jason Witten, 201373	9.	Doug Cosbie, 1985793
10.	Jason Witten, 2013, 201669	10.	Doug Cosbie, 1984789
12.	Jay Novacek, 199268	11.	Jason Witten, 2005757
13.	Jason Witten, 199266	12.	Jason Witten, 2006754
14.	Doug Cosbie, 198564		
	Jason Witten, 2006, 201464		

11 TTREOTI, 2000, 2011	0 1			
Tight ends through				
Player	Kec.	Yards	Avg.	TD
Kellen Winslow		6,330	12.7	43
Jason Witten	457	5.194	11.4	26
Ozzie Newsome	410	5,258	12.8	32
Tony Gonzalez	410	4.869	11.9	39
Shannon Sharpe		4,551	12.4	28
Frank Wycheck		3,408	10.4	16
Tight ends through	200 ca	reer games	s (recep	tions):
Player	Rec.	Yărds	`Avg.`	TD´
Jason Witten	992	10.947	11.0	59
Tony Gonzalez		11,523	11.9	81
Shannon Sharpe	797	9,836	12.3	61
Jackie Smith	480	7,918	16.5	40
Pete Metzelaars		3,396	9.7	29
d 1.000 career rec	eptions	at Washin	gton (1:	2/7/15

Reached 1,000 career receptions at Washington (12/7/15) to make him the second tight end - 12th player - in league history to reach 1,000 career receptions. Witten did it in 203 games - the fastest of the two tight ends and the sixth featest. the two tight ends and the sixth-fastest:

Player	Games to 1,000 Red
Jason Witten	203
Tony Gonzalez	

His 110 receptions in 2012 established a single-season record by a

tight end in NFL history surpassing Tony Gonzalez - 102. With his 40-plus catches in 2017, Witten is second among tight ends - tied for third overall - with 14 seasons of 40-or-more catches:

Tight Ends Career 40+ Catch Seasons 16..... Tony Gonzalez, 1998-2013 **14.... Jason Witten, 2004-17** 11..... Shannon Sharpe, 1992-98, 2000-03 11..... Antonio Gates, 2004-14

9..... Jeremy Shockey, 2002-14
9..... Jeremy Shockey, 2002-10
Jason Witten, cont.

NFL Pass Catchers 40+ Catch Seasons (overall and consecutive)
16..... Tony Gonzalez, 1998-2013
14.... Terrell Owens, 1997-2010
13.... Hines Ward, 1999-2011
13... Agruph Polding 2002-16 13..... Anguan Boldin, 2003-16

With his 50-plus catches in 2017, Witten is second among tight ends - tied for third overall - with 14 seasons (overall and consecutive)

NFL Pass Catchers 50+ Catch Seasons (overall and consecutive)

16..... Tony Gonzalez, 1998-2013 15..... Anguan Boldin, 2003-16 14..... Larry Fitzgerald, 2004-17 14 ... Jason Witten, 2004-17

Jason Witten, cont.

• With his 60-plus catches in 2016, Witten is second among tight ends - third overall - with 13 season of 60-or-more catches:

NFL Pass Catchers 60+ Catch Seasons

Overall Consecutive

With his 70-plus catches in 2015, second among tight ends in NFL history with nine career. He is also the second tight end with seven consecutive seasons of 70-or-more catches:

Tight Ends Career 70+ Catch Seasons

Player

Consecutive Table

Consecutive Total Player Tony Gonzalez9

With 94 receptions in 2009 and 2010, 81 receptions in 2008, 96 in 2007 and 87 in 2004, became just the third player in club history to record at least 80 catches in a season. Witten's 87 in 2004 marked

record at least 80 catches in a season. Witten's 87 in 2004 mark just the fifth time a Cowboy had at least 80 catches in a season.

Cowboys Single-Season Reception Record

111 — Michael Irvin, 1995
92 — Dez Bryant, 2012
88 — Michael Irvin, 1993
96 — Jason Witten, 2012
88 — Michael Irvin, 1993
87 — Jason Witten, 2004
94 — Jason Witten, 2009
94 — Jason Witten, 2010
93 — Michael Irvin, 1991
93 — Dez Bryant, 2013
81 — Terrell Owens, 2007
93 — Dez Bryant, 2013
81 — Terrell Owens, 2007
93 — Dez Bryant, 2013
80 — Baghib Ismail, 1000 93 - Dez Bryant, 2013 80 - Raghib Ismail, 1999

Recorded his fourth career 90-plus catch season in 2012, with 92, marking the most 90-plus catch seasons in team history with four. His four are also tied for sixth all-time in NFL history.
 His 18 receptions against NY Giants (10/28/12) established a single-game team record for receptions:

 Dallas Cowboys Single-Game Receptions
 Jason Witten, vs. N.Y. Giants, 10/28/12
 Jason Witten, at Detroit, 12/9/07
 Jason Witten, vs. Washington, 11/19/67
 Jason Witten, vs. Chicago, 10/11/12
 Dez Bryant, at Baltimore, 10/14/12
 Jason Witten, vs. Philadelphia, 12/29/13*

Tied with four others - Irvin, two times (93 and 96), E. Smith (92) and D. Bryant (2012)

His nine touchdown receptions in 2010 are tied for the most among

club tight ends in a season:

Cowboys Tight End Touchdown Leaders - season

Billy Joe Dupree, 1978 Jason Witten, 2010 Jason Witten, 2013

Reached 800 receiving yards vs Philadelphia (12/29/13) to record his eighth season with 800-yards-or-more is second all-time among tight ends. He now has seven consecutive seasons, tied with Tony Gonzalez.

800-plus yard seasons by a Tight End

Tony Gonzalez......11

Jason Witten.....8 Shannon Sharpe......6 Antonio Gates5

Among all-time club pass catchers, Witten's eight 800-yard seasons and his seven consecutive are good for second.

800-plus yard seasons -Dallas Cowboys **Consecutive** 8 (1991-98) Player Total Michael Irvin......11 Jason Witten.....8 7 (2007-13) 4 (1978-81)

Also joined the following NFL tight ends to reach 8,000 career receiving yards:

NFL Tight End 8,000-yard club 1. Tony Gonzalez (1997-12)...... 13,603 2. Shannon Sharpe (1990-03).. 10,060 Witten reached 8,000 yards in 147 games, the fastest among

league tight ends:

NFL Tight End 8,000-yard club by games

1. Jason Witten (2003-12)......147

2. Tony Gonzalez (1997-12).....149

3. Shannon Sharpe (1990-03)...178

Reached 9,000 career receiving yards against N.Y. Giants (9/8/13) to become just the second Dallas Cowboy:

 Dallas Cowboys 9,000-yard club
 Michael Irvin (1988-99) ... 11,904
 Jason Witten (2003-14)...... 9,018

 Also joined the following NFL tight ends to reach 9,000 career re-

ceiving yards:

NFL Tight End 9,000-yard club

1. Tony Gonzalez (1997–13)......15,127
2. Shannon Sharpe (1990–03)...10,060
3. Jason Witten (2003–14)........9,018

• Witten reached 9,000 yards in 160 games, the fastest among league tight ends:

NFL Tight End 9,000-yard club by games

1. Jason Witten (2003-13) 160
2. Tony Gonzalez (1997-12) 163
3. Shannon Sharpe (1990-03) ... 183

3. Shannon Sharpe (1990-03)....... 10,060
• Witten reached 10,000 yards in 180 games, the second-fastest

among league tight ends:

4. Michael Irvin65 (1988-99) 5. Tony Hill51 (1977-86)

	25)	Xavi	er '	Woo	ods, S	3			
Solo Last Week0 201722	Tackles Asst – 4 – 10 –	Tot 4 32		ks/ ds	Tkl/ Loss 1(-2) 1(-2)	QB Prs 1 4	PBU 1 4	F	F-FR 0-1
No. Last Week 1 2017 1	Inter Yds. 7 7	ception Avg. 7.0 7.0	18 Lg 7	TD 0 0	F No. 1	umble F Yds.		ries Lg	TD 0

Special Teams

Tot

FR

1

ΒP

BFG

BXP

Solo - Asst -

0 -

Last Week2 -

- Xavier Woods, cont.

 vs. N.Y. Giants (9/10) Made his NFL debut on special teams. at Denver (9/17) Had his first career stat an assisted tackle. at Arizona (9/25) Posted three tackles with one pass breakup. vs. L.A. Rams (10/1) Had a pair of tackles and a breakup. vs. Green Bay (10/8) Logged one tackle. at San Francisco (10/22) Had one pressure and his first career special teams stats a tackle and a fumble recovery. at Washington (10/29) Had four tackles on defense and one stop.

- at Washington (10/29) Had four tackles on defense and one stop on special teams.
- vs. Kansas City (11/5) Added two tackles and a breakup.

- at Atlanta (11/12) Notched four tackles and had his first career interception.
- vs. Philadelphia (11/19) Had his first career start with Jeff Heath (concussion) inactive and notched five tackles.
 vs. L.A. Chargers (11/23) Added two tackles.
 vs. Washington (11/30) Had four tackles along with a pair of quar-

- terback hurries
- at N.Y. Giants (12/10) Had four tackles, his first career for lost

yardage, one pressure and a breakup.
Drafted in the sixth round (191st overall) by Dallas in 2016.
Had 14 career picks while at Louisiana Tech. Added 277 tackles, 18 breakups, six forced fumbles, starting 51-of-53 games.