BALTIMORE RAVENS PRESS RELEASE

UNDER ARMOUR PERFORMANCE CENTER | 1 WINNING DRIVE | OWINGS MILLS, MD 21117

PH: 410-701-4000 | BALTIMORERAVENS.COM | TWITTER: @RAVENS

TWO-TIME WORLD CHAMPIONS: SUPER BOWL XXXV (2000) & SUPER BOWL XLVII (2012)

BALTIMORE RAVENS AT A CLEVELAND BROWNS

Week 15 - Sunday, Dec. 17, 2017 (0-13) 1 p.m. ET - FirstEnergy Stadium (67,895)

JUST THE FACTS

- The Baltimore Ravens (7-6) travel to battle the Cleveland Browns (0-13) on Sunday, Dec. 17, in a matchup that kicks off at 1 p.m. ET. Baltimore has won three of its past four games (and four of the past six) and looks to remain in the thick of the AFC playoff race.
- Against Cleveland, the Ravens lead the all-time series, 28-9. Under head coach **John Harbaugh**, Baltimore is 17-2 vs. the Browns, winning the past four games. In Week 2 this season, Baltimore forced 5 turnovers to best the Browns, 24-10, at M&T Bank Stadium. Baltimore's "D" recorded 4 INTs and 1 FR, adding 3 sacks, 10 QB hits and 9 PD. On offense, **QB Joe Flacco** was an efficient 25-of-34 for 217 yards and 2 TDs, while Baltimore also racked up 136 rushing yards.
- Last Sunday, Pittsburgh K Chris Boswell's 46-yard FG with 42 seconds left in the game gave the host Steelers a 39-38 win over the Ravens at Heinz Field. Baltimore climbed out of a 14-0, second-quarter deficit in this thriller, taking a 31-20 third-quarter lead and a 38-29 edge with 6:44 left in the game. But Pittsburgh, which produced 545 yards of offense, mounted a comeback of its own behind a stellar performance from QB Ben Roethlisberger, who passed for 506 yards. Flacco completed 20 of 35 passes for 269 yards, 2 TDs and an INT, while RB Alex Collins rushed for 120 yards on 18 carries (adding 46 receiving yards), helping the Ravens to a season-high 413 yards.
- The Ravens have earned a playoff berth in six of the past nine full seasons. Since **John Harbaugh**'s arrival in 2008, Baltimore has posted the NFL's fourth-most total victories (102), won the league's second-most playoff games (10), advanced to three AFC Championship contests, and in 2012, captured the World Championship in SB XLVII.

WEEKLY SCHEDULE -

wed. Dec. 13:	12:40 p.m	Coach Harbaugh & Players at Podium
	1:55 p.m	Practice / Media Viewing
	3·40 n m	Onen Locker Room

Thur. Dec. 14: 12:40 p.m...... Three Coordinators at Podium

1:55 p.m...... Practice / Media Viewing 3:40 p.m.... Open Locker Room

Dec. 15: 11:15 a.m. Practice / Media Viewing

12:45 p.m...... Coach Harbaugh & Open Locker Room

WEDNESDAY CONFERENCE CALLS •

Ravens: John Harbaugh at 1 p.m. **Browns**: Hue Jackson at 3:30 p.m.

CALLING THE ACTION •

Television: CBS / WJZ Ch. 13 (Baltimore)

- Tom McCarthy (play-by-play) - Steve Beuerlein (analyst) - Steve Tasker (analyst) - Melanie Collins (sideline)

- Lance Barrow (producer) - Jim Cornell (director)

Local Radio: WBAL (1090 AM) & 98Rock (97.9 FM)

- Gerry Sandusky (PBP) - Stan White / Jarret Johnson (analysts)

COACH HARBAUGH SAYS

John Harbaugh on fighting for a playoff spot with three games to go:

"We are looking forward to an opportunity to win the next game and what that entails. We are in it. We have earned our way to be in it. We are right there [fighting for] a Wild Card berth. But there are three games left, and we have to make it happen for ourselves. We understand that, and we are excited about that. [It is] a big challenge. It is the National Football League. Those will be three very challenging football games for us, but we are capable of doing it."

INJURY UPDATE

Starters on Injured Reserve include Pro Bowl RG Marshal Yanda (ankle), CB Jimmy Smith (Achilles), LG Alex Lewis (shoulder), DE Brent Urban (foot) and CB Tavon Young (knee). The Ravens have used both of their Injured Reserve - Designated for Return allowances, activating RB Danny Woodhead and CB Maurice Canady.


NOTE THE QUOTE

STEELERS QB BEN ROETHLISBERGER ON OLB TERRELL SUGGS, WHO LEADS THE RAVENS WITH 11 SACKS IN HIS 15TH SEASON:

"He is a freak. He is one of the best I have ever played against. I have a lot of respect for him, and he is playing at a really high level. He does not show any signs of slowing down. I wish he would, though."

Note: Suggs has produced **125.5** career sacks. With **1** more tackle, he'll reach **900** for his career, joining Ray Lewis (2,643) in the elite Ravens group.

WHAT'S GOING ON?



2017 RAVENS INFORMATION

2017 SCHEDULE & RESULTS (7-6)

	Date		Opponent	Res	sult/Time
	Sun.	Sept. 10	at Cincinnati Bengals	W	20-0
	Sun.	Sept. 17	CLEVELAND BROWNS	W	24-10
	Sun.	Sept. 24	at Jacksonville Jaguars	L	7-44
l	Sun.	Oct. 1	PITTSBURGH STEELERS	L	9-26
l	Sun.	Oct. 8	at Oakland Raiders	W	30-17
l	Sun.	Oct. 15	CHICAGO BEARS	L	24-27 (OT)
l	Sun.	Oct. 22	at Minnesota Vikings	L	16-24
l	Thurs.	Oct. 26	MIAMI DOLPHINS	W	40-0
l	Sun.	Nov. 5	at Tennessee Titans	L	20-23
ı	Sun.	Nov. 12	BYE		
ı	Sun.	Nov. 19	at Green Bay Packers	W	23-0
ı	Mon.	Nov. 27	HOUSTON TEXANS	W	23-16
ı	Sun.	Dec. 3	DETROIT LIONS	W	44-20
ı	Sun.	Dec. 10	at Pittsburgh Steelers	L	38-39
ı	Sun.	Dec. 17	at Cleveland Browns	1:0	0 p.m.
ı	Sat.	Dec. 23	INDIANAPOLIS COLTS	4:3	0 p.m. (NFLN)
l	Sun.	Dec. 31*	CINCINNATI BENGALS	1:0	0 p.m.
ı	*Flexible	e Scheduling	Games Home Games in CA	PS	All Times Fastern

SPOTLIGHT: TE BENJAMIN WATSON



Ht: 6-3 Wt: 251 Exp. (NFL/Ravens): 14/2 College: Georgia Hometown: Rock Hill, SC

When you played for the Browns, what was your perception of the Ravens? "My entire time in the NFL, the Ravens have always been a physical team. You knew

that when you play the Ravens, you are going to have Ray Lewis, [Terrell] Suggs, and you are always going to have to know where Ed Reed is. Haloti Ngata, Jarret Johnson – the list goes on. It has always been a physical game, and that has always been their M.O."

Is there anything you have learned now that you didn't know from afar? "This organization has a lot of fun. It is really loose here. Guys who came from here would tell me how the culture is and how this organization lets you be yourself. Being in here, it really is about players' personalities. Guys are able to be themselves, and that is something that coach [John] Harbaugh loves. He enjoys guys to play with their personalities, too. If you are a guy that likes to talk – talk. If you are a guy that likes to joke – joke. It allows guys to play loose, and it allows guys to play to their fullest potential."

A lot of young players say you mentor them. Who did the same for you? "Daniel Graham, who played tight end in the league for 11 or 12 years with New England and Denver. He taught me what it meant to be a pro. He showed me how I could get my body ready and my mind ready. I credit him and Christian Fauria as guys I looked up to."

Who is the best player you have lined up against? "Michael Strahan was really good. I had to block him my rookie year, and the first time I saw him, I called my dad and said, 'I don't know if I can play in this league.' Another guy is No. 55 [Terrell Suggs]. As a tight end, he is someone that you have to block, and you have no idea how to defend. He is capable of running over you or running around you. Most guys can do one or the other, but 'Sizz' can do both."

If you could witness one historical event, what would it be? "I would love to have heard Martin Luther King deliver his speeches. On the flip side, I'm glad I didn't live during that time, because many of the freedoms blacks have now, we didn't have at that point. In retrospect, hearing some of the speeches and seeing what he and Malcolm X did, it would have been tough because of the circumstances."

Is it true that you hold the bench press record at Georgia? "I think I still have it. It was crazy – 565 pounds. I probably couldn't do half of that today. (laughter) That was a good 16 or 17 years ago. We would have competitions at the end of every summer. Initially, I did 555. Then, a D-lineman did 560, because he wanted to do more. I was like, 'Well, let me try one more time,' and I put 565 on there!"

THE TURNOVER GAME

The Ravens have produced the NFL's No. 2 turnover differential (+13). Baltimore has also registered the league's second most takeaways (29), including 11 over the past four games.

2017 TURNOVER DIFFERENTIAL	2017 TURNOVERS FORCED
1. Jacksonville +14	1. Jacksonville 30
2. Baltimore+13	2. Baltimore 29
3. LA Chargers +11	3. Det., Phi., TB 24

BROWNS & RAVENS WILL BATTLE

- The Ravens have won eight of their last nine games at Cleveland, and in team history, have never lost there in the month of December (3-0 mark).
- However, in the past four contests at Cleveland, Baltimore has scored 99 total points, with the Browns posting 92. All four of those games have been decided by no more than 6 points.

CHART OF THE WEEK AFC SACKS LEADERS (2017 Season) 1. Calais Campbell (Jax.) ... 12.5 2. Joey Bosa (LAC) ... 11.5 3. Terrell Suggs (Bal.) ... 11 Yannick Ngakoue (Jax.) ... 11 Note: Suggs and Ngakoue tie for the NFL's sixth-most sacks in 2017.

NUMBERS TO RAVE ABOUT

4

Consecutive games **RB Alex Collins** has rushed for a TD, posting 5 total in those contests. The 5 ground scores tie (Jonathan Stewart) for the NFL's most since Week 11.

5

INTs for **S Eric Weddle** this season, tying for the NFL's third most. Weddle has posted a pick in three-straight games vs. Cleveland.

5

Consecutive games **OLB Terrell Suggs** has posted at least a half-sack, tallying 6.5 total QB drops in those contests. With 11 sacks this season, Suggs is 3 shy of tying his career-high 14 from 2011.

33

Punts inside the 20 for **P Sam Koch**, ranking as the NFL's most. (Three players are tied with 29.)

166

A career-high scrimmage yards (120 rushing & 46 receiving) for **RB Alex Collins** at Pittsburgh last week. He is 54 yards shy of 1,000 scrimmage yards for the season and 175 yards short of 1,000 rushing yards.

2017 AFC NORTH STANDINGS										
<u>Teams</u>	<u>w</u>	L	Ι	<u>Home</u>	<u>Road</u>	<u>Div.</u>	Con.	PF PA		
Pittsburgh	11	2	0	5-1	6-1	5-0	8-1	320 251		
Baltimore	7	6	0	4-2	3-4	2-2	5-4	318 246		
Cincinnati	5	8	0	3-4	2-4	2-3	5-6	226 271		
Cleveland	0	13	0	0-7	0-6	0-4	0-10	197 335		

3-2-3-

QUOTH THE RAVENS

QB JOE FLACCO ON BOUNCING BACK AFTER A TOUGH WEEK 14 DEFEAT:

"I think we have a pretty short memory around here. I think we'll be good at [bouncing back]. We better. We better get over it quickly. We have everything we want in front of us.

We've got to go get it."

BaltimoreRavens.com's John Eisenberg on the Ravens' Week 14 offensive performance against the Steelers:

"It was brilliant, nothing short of that. [Alex] Collins performed like an All-Pro, shedding tacklers and finding daylight as he showed a national TV audience what a find he's been. The line dominated for a second straight week, opening holes and giving [Joe] Flacco time to throw. An unusual array of guys made plays, including Chris Moore, Javorius Allen, Mike Wallace and Patrick Ricard. It's been a tough slog for the offense this season, but the unit has finally come together, it seems, with impressive results."

LB C.J. Mosley on the Ravens learning from their tough, thrilling loss at Pittsburgh last week:

"We didn't get the result that we wanted. Being in that environment, Sunday night, playing in a rivalry, for a lot of the guys, that's probably the closest they've felt to a playoff game. If anything, it should be a morale boost, I would say. We just have to make those minor adjustments so we can finish close games like that."

S Eric Weddle on the 39-38 loss at Pittsburgh:

"This is going to sting for a while, especially for the guys on defense, because we care so much, and we hold ourselves to a high standard. Look, we have three games, two of them at home. If we win, we're going to go to the playoffs with a three-game winning streak and winning six out of seven. Hopefully this will build our character and make us better in the long run."

John Harbaugh on RB Alex Collins:

"Alex has done a great job. I have been impressed. He is a great story. It is one of the great stories in the NFL this year. It is nice to see when a guy like Alex Collins – who is a great individual and hard worker – gets an opportunity, he is able to make the most of it and have that kind of success. It is something for people who love the National Football League and fans or parents with their kids, you can say, 'See, you can do it, too.' That is how I look at it, and he has done a great job."

NFL Network Analyst Daniel Jeremiah on the Ravens withstanding injuries to key starters:

"The Ravens are so tough and resilient. Some of these other teams crumble after injuries. No excuses in Baltimore. Credit their culture built by Ozzie Newsome."

ST coord./assoc. head coach Jerry Rosburg on P Sam Koch:

"He's got excellent ball control, he can hit it right, he can hit it left, he can get it wide, and he can hit narrow. Also, all the balls that you're talking about inside the 20, or inside the 10, even, some of those are coming from outside the pooch range, and that also has to do with ball control. It's a different kind of punt, but as we all know, Sam is an outstanding directional punter, so he can pinpoint the ball and try to put it close to the sideline and hopefully get a decent bounce off of it. Sometimes it bounces well, and sometimes it doesn't. That ball is a funny-shaped object."

The Baltimore Sun's Childs Walker on the "Wolfpack" trio of K Justin Tucker, LS Morgan Cox and P Sam Koch:

"They are a team within a team. They walk out to practice together. They leave the field together. You might hear Koch tease Tucker for being a superstar and a motormouth. But you'll almost never hear a member of the triad take credit for an accomplishment without citing the other two. What unites them, along with [Jerry] Rosburg and kicking coach Randy Brown, is an unstinting compulsion to deconstruct and perfect every microsecond of each punt or field goal attempt."

Offensive coordinator Marty Mornhinweg on WR/RS Chris Moore, who continues to emerge as the Ravens' No. 3 WR after a TD catch in Week 14 at Pittsburgh:

"Chris is a heck of a special teams player and [is] getting better and better. He's coming on now. I've been impressed with Chris. I think he's feeling comfortable with his assignments and alignments. He has some experience now. I don't want to speak too soon, but he's been impressive as of late. Not always, but a high percentage of the time, when a man is a really good special teams player, he ends up being a really good position player. So, I'm hoping that's the case."

John Harbaugh on first-round pick CB Marlon Humphrey:

"Marlon has a good mindset. He's going to be tested. There are going to be good moments, and there are always, when you play that position – I don't care whether you're a rookie or a veteran – you're going to have moments where they'll make a play. The league is built that way; it's built for playmakers to make plays in the passing game, and that's just going to happen, and you're going to have to bounce back and make the next play and understand how that works. Marlon seems like he has a good understanding of that. He plays hard, he plays focused, he's developing his technique and things like that. He's a very talented guy."

RAVENS / OPPONENT INFORMATION

	2017	RANKING	<i>i5</i>						
DEFENSE									
	Rav	ens	Brov	wns					
Category	<u>Stats</u>	<u>Rank</u>	<u>Stats</u>	<u>Rank</u>					
Total Defense	329.2	14	328.3	12					
Rush Defense	108.5	13	96.0	6					
Pass Defense	220.7	12	232.3	21					
Points Per Game	18.9	4	25.8	29t					
3rd-Down Def. %	37.2	10	40.7	22					
4th-Down Def. %	33.3	8t	66.7	30					
Red Zone Def. (TD%)	50.0	11	68.4	30					

	Rav	ens	Brov	vns
<u>Category</u>	<u>Stats</u>	<u>Rank</u>	<u>Stats</u>	<u>Rank</u>
Total Offense	298.1	27	311.4	23t
Rush Offense	118.3	9	108.2	16
Pass Offense	179.8	30	203.2	23
Points Per Game	24.5	9	15.2	32
3rd-Down Off. %	33.0	30	32.8	31
4th-Down Off. %	66.7	4	60.0	6t
Red Zone Off. (TD%)	58.5	9	45.7	26

	٦	ΓΕΑΜ				
	Rav	ens	Browns			
Category	<u>Stats</u>	<u>Rank</u>	<u>Stats</u>	<u>Rank</u>		
Turnover Ratio	+13	2	-21	32		
Penalties	74	3	87	16t		
Penalty Yards	620	4	752	18		

SERIES HISTORY

• All-Time Series: Ravens lead, 28-9. • In Cleveland: Ravens are 13-5. • In Baltimore: Ravens are 15-4.

• Under John Harbaugh: Baltimore is 17-2 vs. Cleveland.

BROWNS-RAVENS SERIES HISTORY SINCE 2008 / JOHN HARBAUGH ERA

<u>Date</u>	Location	Result	<u>Attendance</u>
09-21-08	Baltimore	Ravens, 28-10	71,104
11-02-08	Cleveland	Ravens, 37-27	73,078
09-27-09	Baltimore	Ravens, 34-3	70,950
11-16-09	Cleveland	Ravens, 16-0	69,023
09-26-10	Baltimore	Ravens, 24-17	71,119
12-26-10	Cleveland	Ravens, 20-10	65,028
12-04-11	Cleveland	Ravens, 24-10	63,648
12-24-11	Baltimore	Ravens, 20-14	71,083
09-27-12	Baltimore	Ravens, 23-16	70,944
11-04-12	Cleveland	Ravens, 25-15	65,449
09-15-13	Baltimore	Ravens, 14-6	71,098
11-03-13	Cleveland	Browns, 24-18	71,513
09-21-14	Cleveland	Ravens, 23-21	67,407
12-28-14	Baltimore	Ravens, 20-10	71,070
10-11-15	Baltimore	Browns, 33-30 (OT)	71,046
11-30-15	Cleveland	Ravens, 33-27	64,380
09-18-16	Cleveland	Ravens, 25-20	67,413
11-10-16	Baltimore	Ravens, 28-7	70,921
09-17-17	Baltimore	Ravens, 24-10	70,605
AII-T	ime Series Results	on Page 306 of the Ravens N	Media Guide

All-Time Series Results on Page 306 of the Ravens Media Guide.

2017 RAVENS-RROWNS I FADERS

I	2017 RAVENS-BR	DWNS LEADERS						
	PASSING YARD Joe Flacco 2,413 (13/12) Ryan Mallett 56 (2/0)	S (TDs/INTs) DeShone Kizer 2,252 (9/17) Kevin Hogan 517 (4/5)						
	RUSHING YA Alex Collins 825 (5.1) Javorius Allen 447 (3.5)	ARDS (YPC) Isaiah Crowell 716 (4.1) DeShone Kizer 315 (5.2)						
	RECEIVING YAR	RDS (CATCHES)						
	Mike Wallace 559 (37) Jeremy Maclin 418 (39) Benjamin Watson 347 (45)	Duke Johnson Jr 497 (56) Seth DeValve 351 (28) David Njoku 335 (29)						
	POI	NTS						
	Justin Tucker. 112 Javorius Allen. 36 Alex Collins. 30	Zane Gonzalez						
	INTERCEPTIONS (YARDS)							
	Eric Weddle 5 (72) Brandon Carr 3 (57) Jimmy Smith (IR) 3 (58)	Jason McCourty3 (59) Three Players1 (n/a)						
	SACKS (YARDS)						
	Terrell Suggs11 (-71.5) Matthew Judon 6 (-54)	Myles Garrett 5 (-32) Emmanuel Ogbah (IR) 4 (-18)						
	TACKLES	(SOLO)						
	C.J. Mosley	Joe Schobert120 (71) Christian Kirksey111 (69) James Burgess53 (30)						
	GROSS PUN	TING (NET)						
	Sam Koch 45.6 (41.3)	Britton Colquitt48.5 (40.5)						
	FIELD GOA	ALS (PCT.)						
	Justin Tucker27/30 (90.0)	Zane Gonzalez 12/17 (70.6)						
	PUNT RETURN M. Campanaro 249 (13.1)	YARDS (AVG.) Jabrill Peppers 144 (6.0)						
	KICKOFF RETURI							
	D I I D : 220 (20 T)	207 (240)						

2017 TALE 01	THE TAPE	
Category	<u>Ravens</u>	<u>Browns</u>
Record	7-6	0-13
Current Streak	Lost 1	Lost 13
Points Scored	318	197
TDs Scored	34	23
Rushing TDs Scored	12	9
Passing TDs Scored		
TDs on Returns		
Points Against	246	335
TDs Allowed		
Rushing TDs Allowed	11	8
Passing TDs Allowed		
TDs on Returns Allowed		
Time of Poss. Avg	29:42	28:01
KOR Avg. For		
KOR Avg. Against		
PR Avg. For		
PR Avg. Against	8.6	11.4
Sacks		
Sacks Allowed	24	41
Interceptions	20	6
Interceptions Thrown	12	23
Own Fumbles Lost		
Opp. Fumbles Recovered	9	5

Matthew Dayes...397 (24.8)

Bobby Rainey (NOR). .338 (30.7)

3 -0 1

RAVENS / OPPONENT INFORMATION

Att.

564

352

Record

16-2

TOP RAVENS-BROWNS CONNECTIONS

PRO CONNECTIONS

- Ravens general manager/executive VP and Hall of Fame **TE Ozzie Newsome** played 13 seasons in Cleveland. After his playing career, he then held positions as a scout, assistant to the head coach/offense/pro personnel, and director of pro personnel before moving to Baltimore as VP of player personnel in 1996.
- Baltimore ST coordinator/assoc. head coach **Jerry Rosburg** was the Browns' ST coordinator from 2001-06, while Ravens D-line coach **Joe Cullen** held the same title in Cleveland for one season (2013). ... Secondary coach **Chris Hewitt** served as an intern with the Browns in 2001 through the NFL's Minority Coaching Fellowship Program.
- The Ravens' staff is comprised of many who were invited to join the franchise when it moved from Cleveland: SVP of football administration **Pat Moriarty**, SVP of public & community relations **Kevin Byrne**, VP of football video operations **Jon Dubé**, SVP of operations **Bob Eller**, VP of IT **Bill Jankowski** and VP/head certified athletic trainer **Mark Smith**.
- Ravens senior personnel assistant **George Kokinis** was the Browns' GM in 2009. Kokinis began his career with Cleveland as an operations intern (1991) and then as a scout (1992-95). ... Baltimore director of pro personnel **Vincent Newsome** played two seasons (1991-92) for the Browns before becoming a special assignment scout for the team from 1993-95.
- Ravens **TE Benjamin Watson** played with Cleveland from 2010-2012. ... Selected by Cleveland in the draft were **RB Terrance West** (third round, 2014) and **TE Vince Mayle** (fourth round, 2015).
- Browns head coach **Hue Jackson** was the Ravens' QBs coach for two seasons (2008-09). ... Browns senior offensive assistant **Al Saunders** served the same role for the Ravens from 2009-10.
- Browns director of player personnel and Baltimore native **Chisom Opara** spent the 2004 season as a player personnel assistant with the Ravens after signing with the team as an undrafted free agent in 2003. ... Browns director of college scouting **Bobby Vega** spent the 2004 summer as a player personnel intern with Baltimore.
- Browns **DL Trevon Coley** (2016) and **DL Jamie Meder** (IR) (2014) both originally signed with the Ravens as rookie free agents. ... **CB Reggie Porter** (IR) was on Baltimore's 2017 practice squad.

COLLEGE CONNECTIONS

- The following Ravens coaches have coached college football in the state of Ohio: head coach John Harbaugh (Cincinnati 1989-96), special teams coordinator/associate HC Jerry Rosburg (Cincinnati 1992-95), defensive coordinator Dean Pees (Miami of OH 1983-86, Toledo 1990-93, Kent State 1998-2003), linebackers coach Don Martindale (Defiance 1986-97, Cincinnati 1996-98) and senior offensive assistant/QBs coach Craig Ver Steeg (Cincinnati 1990-93).
- Several Ravens coaches attended Ohio colleges: John Harbaugh (Miami), Dean Pees (Bowling Green), Chris Hewitt (Cincinnati), Greg Roman (John Carroll) and Don Martindale (Defiance)
- Cleveland's strength and conditioning assistant **Evan Marcus** spent the 1994 season at the University of Maryland as the strength and conditioning assistant coach, and tight ends coach **Greg Seamon** served as Navy's quarterbacks coach from 1987-88.

HOMETOWN/HIGH SCHOOL CONNECTIONS

- Ravens SVP of football administration **Pat Moriarty** was born in Cleveland and was inducted into the athletic Hall of Fame at Benedictine HS. Head coach **John Harbaugh** (Perrysburg), defensive coordinator **Dean Pees** (Dunkirk) and LBs coach **Don Martindale** (Trotwood) were also born in Ohio.
- Ravens rookie LB Bam Bradley (IR) (Trotwood), DT Willie Henry (Glenville), C Matt Skura (Worthington-Kilbourne), DT Brandon Williams (Harmony Prep) and DE Chris Wormley (Toledo Whitmer), all played high school football in Ohio.

STANDOUTS VS. BROWNS

QB JOE FLACCO Cmp. Pct. Yds TDs INT Rate

26

12

90.5

• Flacco has at least 1 TD pass in 11-straight games vs. Cleveland. His 26 TD passes vs. the Browns are the most he has against any one opponent in his career.

4,052

62.4

• Flacco (.889 winning pct. at 16-2 vs. Cle.) owns the third-best record by an active QB vs. a particular team (min. 12 starts): Ben Roethlisberger 21-2 (.913) vs. Cle. & Tom Brady 27-3 (.900) vs. Buf.

LB C.J. MOSLEY

<u>G</u>	<u>TT</u>	<u>Solo</u>	<u>AS</u>	<u>INT</u>	<u>TDs</u>	<u>FF</u>	<u>FR</u>	Sk-Yds	PD
7	43	30	13	1-0	0	Ω	Ο	0-0	1

• Mosley posted 10 tackles (8 solo) in Week 2's 24-10 win vs. Cle.

OLB TERRELL SUGGS

<u>G</u>	<u>TT</u>	<u>Solo</u>	<u> AS</u>	<u>INT</u>	<u>TDs</u>	<u>FF</u>	<u>FR</u>	<u>Sk-Yds</u>	<u>PD</u>
26	111	74	37	1-42	1	9	2	18-116.5	9

• Suggs' sacks (18), FFs (9) and PD (9) against Cleveland are the most he has vs. any one team during his career.

WR MIKE WALLACE

		v	AIV IAIIIVE	VVALLAC	· L		
<u>G</u>	Rec.	<u>Yds</u>	Avg.	<u>LG</u>	<u>TDs</u>	<u>1st</u>	<u>25+</u>
11	26	455	17.5	56t	4	20	5

• In the Ravens' 2016 Week 2 win at Cleveland, Wallace scored 2 TDs, reeling in 4 passes for 41 yards.

S ERIC WEDDLE

<u>G</u>	<u>TT</u>	<u>Solo</u>	<u>AS</u>	<u>INT</u>	<u>TDs</u>	<u>FF</u>	<u>FR</u>	Sk-Yds	<u>PD</u>
5	30	24	6	3-27	0	1	1	.5-4	4

• Weddle has tallied an INT in three-straight games against the Browns. He finished with 4 solo tackles and 1 pick in Week 2's 24-10 win over Cleveland.

WEEK 14 RECAP: AT PITTSBURGH

Pittsburgh K Chris Boswell's 46-yard field goal with 42 seconds left in the game gave the host Steelers a 39-38 win over the Ravens at Heinz Field. Baltimore climbed out of a 14-0, second-quarter deficit in this thriller, taking a 31-20 third-quarter lead and a 38-29 edge with 6:44 left in the game. But Pittsburgh, which produced 545 yards of offense, created a comeback of its own. The Ravens saw their three-game winning streak stopped, while the Steelers won their eighth consecutive. The Steelers' "Killer Bs" combination was spectacular, with QB Ben Roethlisberger throwing for 506 vards, including 11 passes to WR Antonio Brown for 213 of those. RB Le'Veon Bell produced 125 yards and scored 3 touchdowns. Bell scored the game's first 2 TDs, the initial on a 20-yard pass from Roethlisberger and the second on a 1-yard run. A QB Joe Flaccoto-WR Chris Moore 30-yard TD made the score 14-7 in the second quarter. An 18-yard TD scamper by Ravens RB Alex Collins and 2 Boswell FGs (52 and 43) made the score 20-14 at the half. Baltimore roared back in the third quarter, outscoring the Steelers 17-0 on a K Justin Tucker 47-yard FG and TDs by RB Javorius Allen (1 yard) and FB/DL Patrick Ricard (6 yards from Flacco). A 24-yard Boswell FG and a 1-yard TD by FB Roosevelt Nix (from Roethlisberger) made the score 31-29 with 9:15 remaining in the contest. A 9-yard Allen TD put the Ravens up 38-29 before Bell's third TD (11 yards) made the score 38-36 with 3:29 left. Flacco completed 20 of 35 for 269 vards to nine different receivers, with 2 TDs and an INT on the game's opening drive. Collins rushed for 120 yards on 18 carries, helping the Ravens to a season-high 413 yards. Roethlisberger was 44-of-66 and was sacked 3 times. TE Jesse James grabbed 10 for 97 yards. The win clinched the AFC North for Pittsburgh.

3

RAVENS WINNING WAYS

TOP FRANCHISES / SINCE 2000

TUTAL WINS
1. New England Patriots 236
2. Pittsburgh Steelers 201
3. Indianapolis Colts 191
4. Green Bay Packers 190
5. Philadelphia Eagles 180
6. BALTIMORE RAVENS 179

WINNING SEASONS	
1. New England Patriots	17
2. Green Bay, Pittsburgh	14
4. Indianapolis Colts	13
5. Philadelphia Eagles	12

6. BAL., Den., Sea. 11

SUPER BOWL BERTHS
1. New England Patriots :
2. New York Giants
Pittsburgh Steelers
Seattle Seahawks 3
5. BALTIMORE RAVENS
Car., Den., Ind

PLAYOFF BERTHS
1. New England Patriots 14
2. Green Bay, Indianapolis 13
4. Pittsburgh Steelers12
5. Philadelphia, Seattle 11
7. BALTIMORE

SUPER BOWL TITLES	
1. New England Patriots	. 5
2. BALTIMORE RAVENS	2
New York Giants	. 2
Pittsburgh Steelers	. 2
5. Den., GB, Ind.,	. 1
NO, Sea., TB	. 1

PLAYOFF GAMES
1. New England Patriots 34
2. Green Bay Packers 24
Indianapolis Colts 24
Pittsburgh Steelers 24
5. BALTIMORE , Seattle 23

CONF. TITLE GAMES
New England Patriots 11
. Pittsburgh Steelers6
B. Philadelphia Eagles 5
BALTIMORE RAVENS 4
Green Bay Packers 4
Indianapolis Colts 4

PLAYOFF WINS	
1. New England Patriots 25	
2. BALTIMORE RAVENS 15	
Pittsburgh Steelers15	
4. Seattle Seahawks 13	
5. Green Bay, Indianapolis 12	

SUPER BOWL CHAMPIONS



LB Ray Lewis - 2000 Super Bowl XXXV MVP

In a magnificent effort showcasing thrilling performances by their defense, offense and special teams units, the Baltimore Ravens won Super Bowl XXXV with a 34-7 victory over the New York Giants. Allowing the Giants a meager 152 total net yards, New York's attack crossed midfield just twice, while Baltimore's "D" posted 4 INTs. LB Ray Lewis was named the game's MVP, capping an accolade-filled season in which he was also tabbed the NFL's Defensive Player of the Year.



QB Joe Flacco - 2012 Super Bowl XLVII MVP

Baltimore defeated San Francisco, 34-31, in Super Bowl XLVII, capturing the franchise's second World Championship. After an amazing firsthalf performance, the Ravens took a commanding 28-6 lead. But following a bizarre, 34-minute power outage that halted play, the 49ers stormed back into contention. Clinging to a 34-29 edge late in the game, the Ravens stood firm on a pivotal goal-line stand, jamming SF on four-straight plays inside the 7-yard line. QB Joe Flacco was named the game's MVP.

JOHN HARBAUGH ERA (SINCE 2008)

PLAYOFF BERTHS
1. Green Bay Packers 8
New England Patriots8
3. Pittsburgh Steelers7
4. BALTIMORE RAVENS 6
Cincinnati Bengals 6
Indianapolis Colts 6
Seattle Seahawks 6
DI AVOEE WING

ı	TOTAL WINS
	1. New England Patriots 131
I	2. Pittsburgh Steelers 112
I	3. Green Bay Packers 109
ı	4. BALTIMORE RAVENS 102
ı	5. New Orleans Saints 98
	6. Denver Broncos 97

I LAIOIT WING	
1. New England Patriots .	. 13
2. BALTIMORE RAVENS	. 10
3. Green Bay Packers	9
Seattle Seahawks	9
5. Pittsburgh Steelers	8

1. New England Patriots :	
2. Green Bay Packers	16
3. BALTIMORE RAVENS	15
4. Seattle Seahawks :	14
5. Pittsburgh Steelers	13

PLAYOFF GAMES

REG. SEASON WINS

1. New England Patriots . . 120 2. Pittsburgh Steelers. . . . 104

3. Green Bay Packers 100

4. Atlanta Falcons......93 New Orleans Saints93

6. BALTIMORE RAVENS 92

7. Denver Broncos 91

PLAYOFF ROAD WINS
1. BALTIMORE RAVENS 7
2. Green Bay Packers 5
3. New York Jets 4
4. San Francisco 49ers 3
5. NY Giants, Philadelphia 2
Pittsburgh, Seattle 2

REG. SEASON HOME WINS

1. New England Patriots. . 66

2. Green Bay Packers 59

3. BALTIMORE RAVENS 58

4. Pittsburgh Steelers 57

5. New Orleans Saints 53

7. Atlanta, Minnesota 52

Seattle Seahawks 53

PLAYOFF PERFORMERS
PLAYOFF WINNING PERCENTAGE
(Since 1970 Merger)
m Record

<u>Rk.</u>	<u>Team</u>	<u>Record</u>	Pct.
1.	BALTIMORE RAVENS**	15-8	.652
	New England Patriots****	31-18	.633
3.	New York Giants****	20-12	.625
	San Francisco 49ers****	30-19	.612
5.	Pittsburgh Steelers*****	36-23	.610
* 1	Number of Super Bowl Titles		

SUPER BOWL SUCCESS

The Baltimore Ravens are one of four franchises (New England, NY Giants and Pittsburgh) to win multiple Super Bowls since 2000.

3 0 5

HEAD COACH JOHN HARBAUGH

ALL-TIME RAVENS COACHING RECORDS

John Harbaugh is the third head coach in Baltimore Ravens history. He is the franchise's all-time winningest coach (102 total victories), with Brian Billick (85) ranking second.

<u>Coach</u>	<u>Seasons</u>	Reg. Season	<u>Playoffs</u>	<u>Total</u>
John Harbaugh	2008-17	92-65	10-5	102-70
Brian Billick	1999-2007	80-64	5-3	85-67
Ted Marchibroda	1996-98	16-31-1	n/a	16-31-1

HARBAUGH HEAD COACHING RECORDS (2008-17)

• Overall Career Record 102-70	• vs. Cleveland 15-2
• Regular Season Record 92-65	• vs. NFC 23-17
• at Home 58-20	• Playoffs Record 10-5
• on Road 34-45	• Home Playoff Games 2-0
• vs. AFC 69-48	• Road Playoff Games 7-5
• vs. AFC North 36-22	• Super Bowl Record 1-0



SEASONS

RAVENS: 10TH NFL: 20TH

RAVENS WINS UNDER HARBAUGH

Including playoffs (10-5), the Ravens are 102-70 since **John Harbaugh** became head coach in 2008, producing the NFL's fourth-most total victories. "Harbs" has led the Ravens to 92 regular season wins, ranking sixth most since 2008.

TOTAL NFL WINS / INCLUDING PLAYOFFS (Since Harbaugh's 2008 Baltimore Arrival)

<u>Rk.</u>	<u>Team</u>	Total Wins
1.	New England Patriots	131
2.	Pittsburgh Steelers	112
3.	Green Bay Packers	109
4.	Baltimore Ravens	102
5.	New Orleans Saints	98

HARBAUGH SEASON -BY-SEASON

<u>Year</u>	Record	Playoffs (Result)
2017	7-6	TBD
2016	8-8	No Playoff Berth
2015	5-11	No Playoff Berth
2014	10-6	1-1 (Advanced to Divisional Round)
2013	8-8	No Playoff Berth
2012	10-6	4-0 (won Super Bowl XLVII)
2011	12-4	1-1 (Advanced to AFC Championship)
2010	12-4	1-1 (Advanced to Divisional Round)
2009	9-7	1-1 (Advanced to Divisional Round)
2008	11-5	2-1 (Advanced to AFC Championship)

HARBS IS HISTORICALLY GOOD

MOST PLAYOFF WINS BY A COACH / FIRST NINE SEASONS (Since 1970 Merger)

Coach (Team)	Playoff Wins	<u>Seasons</u>
Joe Gibbs (Was.)	11	1981-89
John Harbaugh (Bal.)	10	2008-16
George Seifert (SF, Car.)	10	1989-96, '99

THE HARBAUGH FILE

John Harbaugh has led the Ravens to a playoff berth in six (2008-12 & 2014) of his nine full seasons in Baltimore, and in 2012, captured the franchise's second Super Bowl title. Under his guidance, the Ravens have secured an appearance in three AFC Championships (2008, 2011 & 2012).

Here are several Harbaugh quick hits:

- The Ravens are one of seven teams with at least six playoff berths in the past nine seasons (2008-16): GB (8), NE (8), Bal. (6), Cin. (6), Ind. (6), Pit. (6) & Sea. (6).
- The Ravens' 10 playoff wins since 2008 rank second only to New England's 11.
- "Harbs" is the only head coach in NFL history to win a playoff game in each of his first four and five seasons.
- John and his brother, Jim (formerly of the 49ers), are the only head coaches to advance to three conference title games in the first five years as NFL bosses.
- Harbaugh is the only coach in NFL history to win a playoff game in six of the first seven seasons of a coaching career.
- In 2012, Harbaugh became the third coach (with Bill Cowher & Chuck Knox) since the 1970 merger to guide his team to the playoffs in each of his first five seasons.
- Harbaugh owns the second-most playoff wins (10, tied) by a coach in his first nine seasons (since the 1970 merger).
- With the Ravens' 2014 playoff berth, Harbaugh became one of eight coaches in NFL history to make the postseason in six of their first seven seasons coaching.
- For coaches to make the playoffs in at least six of their first nine years, "Harbs" is one of five active coaches to do so (Pete Carroll, Mike McCarthy, Andy Reid & Mike Tomlin).
- Harbaugh, Tom Landry (Dal.) and Tom Coughlin (Jax./NYG) own the most road playoff wins (7) by a HC in NFL history.

3-0-

HEAD COACH JOHN HARBAUGH

ACTIVE HEAD COACH WINNING PERCENTAGE

John Harbaugh owns the sixth-best winning percentage (.593) among active coaches, compiling a 102-70 record (including playoffs). For coaches who've coached a minimum of 90 games, Harbaugh's record is fifth best.

ACTIVE HEAD COACHES / CAREER WINNING PERCENTAGE (Totals Include Regular Season and Playoff Games / Min. 40 Games)

<u>Rk.</u>	<u>Coach</u>	<u>Team</u>	<u>Seasons</u>	<u>Record</u>	Pct.
1.	Bill Belichick	Cle./NE	1991-95, 2000-17	273-128	.681
2.	Mike Tomlin	Steelers	2007-17	122-65	.652
3.	Mike McCarthy	Packers	2006-17	131-75-1	.635
4.	Bruce Arians	Cardinals	2013-17	48-31	.607
5.	Sean Payton	Saints	2006-17	109-74	.596
6.	John Harbaugh	Ravens	2008-17	102-70	.593
7.	Andy Reid	Phi./KC	1999-2017	191-132-1	.591
8.	Pete Carroll	NYJ/NE/Sea.	'94, '97-99, '10 - 17	121-84-1	.590

TRENDS UNDER HARBS

POSTSEASON SUCCESS: ACTIVE COACHES

PLAYOFFS WIN PERCENTAGE				SUPER BOWL TITLES	
<u>Rk.</u>	<u>Coach</u>	Rec.	Pct.		1.Bill Belichick5
1.	Bill Belichick	26-10	.722		2. John Harbaugh 1
2.	John Harbaugh	10-5	.667		Pete Carroll 1
	Dan Quinn	2-1	.667		Mike McCarthy 1
4.	Sean Payton	6-4	.600		Sean Payton1
5.	Pete Carroll	10-7	.588		Mike Tomlin1

HARBAUGH'S PATH TO THE NFL

<u>Team</u>	<u>Position</u>	<u>Years</u>
Baltimore Ravens	Head Coach	2008-17
Philadelphia Eagles	Secondary	2007
Philadelphia Eagles	Special Teams Coord.	1998-2006
Indiana University	DBs/Special Teams Coord.	1997
University of Cincinnati	Assistant Head Coach	1995-96
University of Cincinnati	TEs/OLBs/RBs/Special Teams	1989-94
Morehead State	DBs/ST Coord./S&C Coach	1988
University of Pittsburgh	Tight Ends	1987
Western Michigan	Graduate Assistant	1984-86
Morehead State University of Pittsburgh	DBs/ST Coord./S&C Coach Tight Ends	1988 1987

RAVENS UNDER HARBAUGH: SINCE 2008



AFC TITLE GAMES (2nd Most - tied, Pit.)



ROAD PLAYOFF WINS (NFL High)



PLAYOFF WINS (2nd Most, NE - 11)



WINS AT HOME (3rd Most)



TOTAL VICTORIES (4th Most)



"John is the best coach I know, the best I've ever come across or competed against. I'm envious of the grasp he has of the entire game. I think offensively and with quarterback play, I'm right there with him. But I've got a ways to go in terms of special teams and understanding defense the way he does. I'm half as good as John is, but I'm trying."

- Jim Harbaugh on his brother, John

JERRY ROSBURG & SPECIAL TEAMS NOTES



ROSBURG LEADS RAVENS SPECIALISTS

SEASONS RAVENS: 10TH NFL: 17TH Special teams coordinator/associate head coach **Jerry Rosburg** has guided a stellar special teams group since arriving in Baltimore in 2008. Below are several standout notes about the coach and his successful group of specialists:

SIX PRO BOWLERS

• Six Ravens have earned eight combined Pro Bowl honors while playing for Rosburg: ST Brendon Ayanbadejo (2008), K Billy Cundiff (2010), RS Jacoby Jones (2012), K Justin Tucker (2013 & 2016), LS Morgan Cox (2015 & 2016) and P Sam Koch (2015).

PRIME KICKER & PUNTER

• Two-time Pro Bowl **K Justin Tucker**, who Rosburg scouted and helped sign as a rookie free agent, owns the NFL's most FGs (195) since entering the NFL in 2012. With an 89.9% career success mark, "Tuck" is the most accurate kicker in league history (195-of-217 on FGAs). Earning his first Pro Bowl nod in 2015, **P Sam Koch**'s 46.7 gross average ranked No. 9 in the NFL that season, while his 42.9 net average was No. 2. In 2014, Koch posted the NFL's No. 3 gross (47.4) and No. 1 net (43.3) averages, both career highs and Ravens records.

RAVENS' BIG RETURNS

• Led by Pro Bowl RS Jacoby Jones in the 2012 Super Bowl season, Baltimore ranked first in the NFL in KOR average (27.3). Jones, who became the first player ever to record dual KORs of at least 105 yards in a career, tied for a league-leading 3 kick return TDs (2 KORs & 1 PR). He also tied an NFL record for longest KOR in a Super Bowl with his 108-yard KOR-TD. (In 2014's game at Pit., he added another 108-yarder to his resume, marking 4 total KOR-TDs over 100 yards in his career.)

2017: RAVENS RETURN GAMES SOARS IN WEEK 6 VS. CHICAGO

• In Week 6 vs. Chicago, for the first time in franchise history, the Ravens returned a kickoff and punt return for a TD in the same game. RB Bobby Rainey Jr. posted a 96-yard KOR-TD, while **WR Michael Campanaro** registered a 77-yard PR-TD. The Ravens are the first NFL team to have KOR and PR touchdowns in the same game since 2013, when Detroit and Kansas City each accomplished the feat on 12/8/13.

BALTIMORE BLOCK PARTY

Since 2014, the Ravens have produced the NFL's second-most blocked kicks (12, tied), including an NFL-high (tied) 4 in 2016.

MOST BLOCKED KICKS
(Since 2014)

<u>Rk.</u>	<u>Team</u>	<u>Block</u>
1.	Miami	13
2.	Baltimore	12
	New England, Phillly	12

MOST BLOCKED KICKS (2016 Season)

<u>Rk.</u>	<u>Team</u>	Blocks
1.	Baltimore	4
	Miami	4
3.	Five Teams	3

RAVENS' 12 BLOCKS: BREAKDOWN (SINCE 2014)

Total Blocks 12	1st Qtr 2	When Losing 8
FG Blocks 6	2nd Qtr 1	When Winning 2
PAT Blocks 3	3rd Qtr 3	When Tied 2
Punt Blocks 3	4th Qtr 6	Record w/Block 7-5



J. Tucker FGs Made NFL's Most Since '12



J. Tucker Points Scored NFL's Second Most Since 2012



J. Tucker Career FG % Best in NFL History





Ravens Total Kick Return TDs NFL's Second Most (tied, KC) Since 2011

FIVE STRAIGHT IN THE TOP 5

In the past five full seasons (2012-16), the Ravens' special teams units have consistently been acknowledged as one of the league's best. In the annual special teams report from senior NFL writer Rick Gosselin, Baltimore has ranked in the NFL's Top 5 for five-straight seasons. (Gosselin's report is recognized by NFL teams as a special teams measuring stick.)

RAVENS SPECIAL TEAMS RANKINGS IN RICK GOSSELIN'S ANNUAL REPORT (Past Five Full Seasons)

<u>Season</u>	<u>Rankin</u>
2016	 5th
2015	 1st
2014	 5th
2013	 5th
2012	2nd

No other NFL team has been in the Top 5 in each of the past five full seasons.

TOP KOR AVERAGE

Since 2008, when **Jerry Rosburg** became the Ravens' ST coordinator, Baltimore owns the NFL's No. 1 KOR average (25.3).

NFL KICKOFF RETURN AVERAGE (Since 2008 / Rosburg's Baltimore Tenure)

<u>Rk.</u>	<u>Team</u>	<u>KOR</u>	<u>Yards</u>	Avg.	Long	<u>TDs</u>
1.	Baltimore Ravens	438	11,066	25.3	108t	7
2.	Minnesota Vikings	496	12,176	24.5	109t	10
3.	Atlanta Falcons	370	8,870	24.0	102t	1
4.	New York Jets	488	11,602	23.8	107t	6
5.	Seattle Seahawks	449	10,649	23.7	105t	5

MARTY MORNHINWEG & OFFENSIVE NOTES

MARTY MANS THE OFFENSE

Marty Mornhinweg was elevated to offensive coordinator on Oct. 10, 2016. A 23-year NFL coaching veteran, Mornhinweg, who joined Baltimore as QBs coach in 2015, is a former head coach of the Lions (2001-02). He has also served as offensive coordinator for the New York Jets (2013-14), Philadelphia Eagles (2004-12) and San Francisco 49ers (1997-2000).

FIVE PRO BOWLERS

• Throughout his NFL coaching career, five quarterbacks have earned Pro Bowl honors under Mornhinweg's direction: Michael Vick, Donovan McNabb, Steve Young, Jeff Garcia and Brett Favre.



MARTY'S NFL COORDINATOR ROLES

1997-2000: 49ers - Offensive Coordinator/QBs Coach

- During this span, SF offense ranked third in total net yards (364.6 ypg), including third in rushing (131.4 ypg) and fifth in passing (233.2 ypg).
- In 1999, the 49ers boasted the NFL's No. 1 rush offense (130.9 ypg).
- In 1998, SF offense ranked No. 1 in the NFL (425.0 ypg), including first in rushing (159.0 ypg) and second in passing (266.0 ypg).

2004-12: Eagles - Offensive Coordinator/Asst. Head Coach

- Under Mornhinweg, 10 offensive players earned a total of 17 Pro Bowl honors. Philly set a then-franchise best with 6,386 total net yards in 2011.
- In his first season (2004) guiding the offense, Philadelphia advanced to Super Bowl XXXIX.

2013-14: NY Jets - Offensive Coordinator

- Jets ranked third in the NFL rush offense (138.7 ypg) during this span.
- In 2014, helped guide a rushing attack that finished third in the NFL (142.5 ypg) behind RBs Chris Ivory and Chris Johnson.

2016: Baltimore Ravens - Offensive Coordinator

• QB Joe Flacco threw for a franchise-record 4,317 yards.

TOP "O" UNDER HARBAUGH

The Ravens' Top 6 all-time single-game offensive outputs have come during the **John Harbaugh/QB Joe Flacco** Era, including a 496-yard performance vs. Miami with **Marty Mornhinweg** as O.C. in 2016.

RAVENS TOP TOTAL NET YARDS (Single-Game History)

<u> yaras</u>	Game/Date	<u> Results</u>
553	09/25/11 at STL	W, 37-7
548	12/13/09 vs. Det.	W, 48-3
533	12/23/12 vs. NYG	W, 33-14
503	09/23/12 vs. NE	W, 31-30
501	09/13/09 vs. KC	W, 38-24
496	12/04/16 vs. Mia.	W, 38-6

BALTIMORE RAVENS MOST TOTAL YARDS (Since 2012 / Past Six Years)

12/23/12 vs. NYG 533	
09/23/12 vs. NE503	
12/04/16 vs. Mia 496	
09/20/15 at Oak 493	
10/12/14 at TB 475	
09/28/14 vs. Car 454	

RUN GAME QUICK HITS

- ✓ Under John Harbaugh (since 2008), the Ravens have averaged the NFL's 13th-most rushing yards per game (115.5).
- ✓ Since 2008, the Ravens' 138 rushing TDs rank eighth in the NFL.
- ✓ Under Harbaugh, when rushing for at least 125 yards in a game, the Ravens have produced a 49-10 record. Baltimore is 28-6 when rushing for at least 150 yards during the Harbaugh Era.

RAVENS' BEST MARKS

With Marty Mornhinweg as a member of the Ravens' coaching staff (QBs coach in 2015 & O.C. for much of 2016), Baltimore tallied the Top 2 net passing yards seasons in team history. (The Ravens also posted the second-most net yards in team history in 2015.)

RAVENS "O" OUTPUT / SINGLE-SEASON HISTORY

NET PASSING YARDS		TOTAL NET YARDS		
<u>Year</u>	<u>Yards</u>	<u>Year</u>	<u>Yards</u>	
2015	4,271	2014	5,838	
2016	4,100	2015	5,749	
1996	3,978	1996	5,723	

PRIME PROTECTION

Since 2014 (a 61-game span), Baltimore's 100 sacks permitted tie (Oak.) for the NFL's fewest. The Ravens have allowed zero sacks in 15 games since 2014, a mark that ties (Oak.) for the NFL's second most.

NFL'S FEWEST SACKS ALLOWED / SINCE 2014

<u>ieam</u>	<u> Sacк</u>
Baltimore Ravens	100
Oakland Raiders	100
NO, Pit.	106
	Baltimore Ravens Oakland Raiders

ZERO SACKS ALLOWED / GAMES / SINCE 2014

New York Giants	16
Baltimore Ravens	15
Oakland Raiders	15
Minnesota Vikings	14

5.2

RB Alex Collins' YPC Rushing Average (No. 3 in 2017 among RBs)



2017 Games w/ at Least 135 Rushing Yards (5-1 record)



Rushing Yards by RB Alex Collins (NFL's ninth-best mark)



Rushing Yards Per Game by Ravens in 2017 (NFL's Ninth best)

3 0

DEAN PEES & DEFENSIVE NOTES

PEES A PREMIER DEFENSIVE COORDINATOR

Defensive coordinator **Dean Pees** led the Ravens' seventh-ranked defense (322.1 ypg) in 2016, marking the sixth time a defense has finished in the NFL's Top 10 with Pees at the helm (despite only nine years of D.C. experience). Dating back to 1990 (the past 27 seasons), Pees ranks first (tied, Jim Bates) in percentage of Top 10 finishes (.667) as a defensive coordinator.

PERCENTAGE OF TOP 10 FINISHES AS A DEFENSIVE COORDINATOR / SINCE 1990 (Minimum Six Years of Coordinator Experience)

<u>Rk.</u>	<u>Defensive Coordinator (Teams)</u>	Pct. of Top	10 Finishes
1.	Dean Pees (NE/Bal.)	.667	(6 of 9)
	Jim Bates (Atl./Mia./GB/Den./TB)	.667	(6 of 9)
3.	Monte Kiffin (Min./NO/TB/Dal.)	.647	(11 of 17)
4.	Dave Campo (Dal./Cle.)	.571	(4 of 7)
	Marvin Lewis (Bal./Was.)	.571	(4 of 7)
	Tim Lewis (Pit./NYG)	.571	(4 of 7)
	(,		(,



DEFENSIVE QUICK HITS

- ✓ The Ravens are one of three teams (Denver & Seattle) to finish in the Top 10 on defense in each of the past three full seasons.
- ✓ Ranking seventh overall (322.1 ypg) in 2016, it marked the 12th time in the past 14 seasons that Baltimore boasted a Top 10 unit.
- ✓ In 2016, Baltimore extended its NFL record to 21-consecutive seasons of not permitting over 4.0 yards per carry (3.7 average).

SHUT 'EM DOWN

The Ravens have posted an NFL-high 13 shutouts since their 1996 inception, a mark that includes three opponent "blankings" this season. Baltimore is the fifth team — and first since 2003 (NE) — in the past 30 years to record at least three shutouts in a season.

MOST SHUTOUTS		
(Since 1996 / Ravens' Inception)		
<u>Rk.</u>	<u>Team</u> <u>Shutouts</u>	l
1.	Baltimore Ravens 13	l
2.	San Francisco 49ers11	l
	Seattle Seahawks 11	l
4.	New England Patriots10	l
5.	Pittsburgh Steelers 10	l

MOST SHUTOUTS IN A SEASON (Past 30 Years)

<u>Rk.</u>	<u>Team</u>	Shutout:
1.	Baltimore (2000)	4
2.	Baltimore (2017)	3
	New England (2003)	3
	San Francisco (2001) 3
	Washington (1991)	3

GET 'EM OUT

Since **Dean Pees** was named "D" coordinator in 2012, Baltimore has forced the NFL's fifth-most three-&-outs (277).

DEFENSIVE THREE-AND-OUTS / SINCE 2012

Rk. Team	3-&-Out Drives
 Denver Broncos 	317
Houston Texans	283
Arizona Cardinals	282
4. New York Jets	281
5. Baltimore Ravens	277

2017 DEFENSIVE NUMBERS TO RAVE ABOUT

20

A league-best interceptions by the Ravens' defense, including 7 picks over the past four games.

29

Total takeaways (20 INTs & 9 FRs) by the Ravens, ranking as the NFL's second most in 2017. (Jacksonville is first with 30.)

72.8

Defensive passer rating for Baltimore, ranking as the NFL's second-best mark (Jax., 66.4) entering Week 15.

RAVENS "D" UNDER HARBAUGH (SINCE '08)

Dean Pees leads a defensive unit that, during the **John Harbaugh** Era (2008-17), has been superb.


POINTS PER GAME ALLOWED 1. Pittsburgh 18.8 2. Baltimore 19.2 3. New England 19.4	TOUCHDOWNS ALLOWED 1. Baltimore 316 2. Pittsburgh 317 3. Seattle 328
1. Pittsburgh 306.8 2. NY Jets 317.4 3. Baltimore 317.9	OPPONENT PASSER RATING 1. Baltimore
1. Pittsburgh 93.1 2. Baltimore	THIRD-DOWN DEFENSE 1. Houston 35.5 2. Denver. 36.0 3. Baltimore 36.2

DEFENSIVE TOUCHDOWNS / 2017

Rk.	<u>Team</u>	D-TDs	<u>INTs</u>	<u>FRs</u>
1.	Jacksonville Jaguars	6	2	4
2.	Detroit Lions	5	3	2
3.	Baltimore Ravens	4	3	1
	Houston Texans	4	2	2
	Philadelphia Eagles	4	1	3

Former Ravens LB Ray Lewis on the Ravens' defense (Nov. 29, 2017):

OZZIE NEWSOME / PERSONNEL NOTES



THE WIZARDRY OF OZ

Ozzie Newsome's legacy is unlike any the game has seen. Known throughout all of sports as a premier leader, Newsome is a Hall of Fame player, the architect of Baltimore's 2000 and 2012 Super Bowl championship teams and an elite personnel evaluator who became the NFL's first African American GM.

OZZIE NEWSOME CAREER SNAPSHOT

- NFL's first African American General Manager (promoted in 2002)
- Architect of Ravens 2000 & 2012 Super Bowl Championship Teams
- NFL Executive of the Year (2000)
- Pro Football Hall of Fame (class of 1999)
- State of Alabama Hall of Fame (class of 1995)
- National Football Foundation College Hall of Fame and NCAA Hall of Fame (class of 1994)
- 13-Year NFL Tight End with Cleveland Browns (1978-90)
- Three-Time Pro Bowler (1981, 1984-85)
- Four-Time Cleveland Touchdown Club Offensive Player of the Year
- Current Member of Two Major NFL Policy-Making Groups:
 Competition Committee and Player Care Foundation Board

FIRST-ROUND FINDS

Led by **Ozzie Newsome**, the Ravens have selected 22 players in the NFL Draft's first round. These picks have earned 58 combined Pro Bowls, many All-Rookie honors, multiple Defensive Player of the Year Awards and two Super Bowl MVP honors.

RAVENS ALL-TIME FIRST-ROUND DRAFT PICKS

<u>Year</u>	<u>Name</u>	<u>Pick</u>	Pro Bowls
1996	T Jonathan Ogden*	4	11
1996	LB Ray Lewis* ++ ~	26	13
1997	LB Peter Boulware*	4	4
1998	CB Duane Starks*	10	
1999	CB Chris McAlister*	10	3
2000	RB Jamal Lewis*=	5	1
2000	WR Travis Taylor	10	
2001	TE Todd Heap*	31	2
2002	S Ed Reed* +	24	9
2003	OLB Terrell Suggs* +	10	6
2003	QB Kyle Boller	19	
2005	WR Mark Clayton*	22	
2006	DT Haloti Ngata*	12	5
2007	G Ben Grubbs*	29	2
2008	QB Joe Flacco^ ~	18	
2009	T Michael Oher*	23	
2011	CB Jimmy Smith	27	
2013	S Matt Elam	32	
2014	LB C.J. Mosley*	17	2
2015	WR Breshad Perriman	26	
2016	T Ronnie Stanley	6	
2017	CB Marlon Humphrey	16	

- * All-Rookie Team ^ Rookie of the Year (*NFL.com* Fan Vote)
- ~ Super Bowl MVP + Defensive Player of the Year Awards
- = Offensive Player of the Year Award

HOMEGROWN PRO BOWLERS

Year Drafted (Rd.)	<u>Name</u>	Pro Bowls
1996 (1st)	LB Ray Lewis	13
1996 (1st)	T Jonathan Ogden	11
2002 (1st)	S Ed Reed	9
2003 (1st)	OLB Terrell Suggs	6
2007 (3rd)	G Marshal Yanda	6
2006 (1st)	DT Haloti Ngata	5
1997 (1st)	OLB Peter Boulware	4
1999 (1st)	CB Chris McAlister	3
2008 (2nd)	RB Ray Rice	3
2015 (RFA)	LS Morgan Cox #	2
2001 (1st)	TE Todd Heap	2
1996 (5th)	WR/RS Jermaine Lewis	2
2007 (4th)	FB Le'Ron McClain	2
2014 (1st)	LB C.J. Mosley	2
2000 (6th)	OLB Adalius Thomas	2
2012 (RFA)	K Justin Tucker #	2
2007 (1st)	G Ben Grubbs	1
2013 (4th)	FB Kyle Juszczyk	1
2006 (6th)	P Sam Koch	1
2000 (1st)	RB Jamal Lewis	1
2002 (RFA)	LB Bart Scott #	1

Undrafted rookie free agent **Bold** indicates 2016 Pro Bowler



HOMEGROWN RAVENS
RAVENS PRO BOWL
PLAYERS TO Earn Pro Bowls



RAVENS
ROOKIE FREE AGENTS
To Earn Pro Bowls

"Really, Ozzie is an ambassador for the NFL, period. I think about three 'C's' when I think about Ozzie: classy, consistency and championships. That's what I think about. We're all chasing Ozzie Newsome, man. He doesn't talk about it, but go in his office, he's got skins on the wall. He doesn't have to talk about it. His resume says it all for him." — Jerry Reese, Giants GM



OZZIE NEWSOME / PERSONNEL NOTES

AN ELITE CLUB

The Baltimore Ravens have won two Super Bowl titles during their 21-year history, capturing the Lombardi Trophy in 2000 and 2012. Baltimore is just one of four NFL franchises to win multiple World Championships since 2000.



MOST SUPER BOWL CHAMPIONSHIPS (Since 2000 Season)

<u>tles</u>	<u>Team</u>	<u>Seasons</u>
5	New England Patriots	2001, '03-04, '14, '16
2	Baltimore Ravens	2000, '12
2	New York Giants	2007, '11
2	Pittsburgh Steelers	2005. '08

CONSISTENT CONTENDERS

The Baltimore Ravens have earned 10 playoff berths in their history (2014, 2012, 2011, 2010, 2009, 2008, 2006, 2003, 2001, 2000). Baltimore's 10 berths from 2000-16 rank fourth in the AFC and tie (Philadelphia) for sixth overall in the NFL.

MOST NFL PLAYOFF BERTHS (2000-16 / Past 17 Full Seasons)

AFC	<u>NFC</u>
14 - New England	13 - Green Bay
13 - Indianapolis	11 - Seattle
11 - Pittsburgh	10 - Philadelphia
10 - Baltimore	8 - NY Giants

PLAYOFFS SINCE 2008

Baltimore is one of seven teams to earn a playoff berth six of the past nine seasons. In each of those respective playoff years, the Ravens won at least one playoff games.

MOST NFL PLAYOFF BERTHS/ 2008-16 / PAST NINE SEASONS

Berths	<u>Team</u>	<u>Seasons</u>
8	Green Bay Packers	2009-16
8	New England Patriots	2009-16
6	Baltimore Ravens	2008-12, 2014
6	Cincinnati Bengals	2009, 2011-15
6	Indianapolis Colts	2008-10, 2012-14
6	Pittsburgh Steelers	2008, 2010-11, 2014-16
6	Seattle Seahawks	2010, 2012-16

RAVENS "20/20" CLUB

The Ravens' "20/20 Club" includes members of the team's personnel staff who started with the Ravens as young assistants and grew into evaluators with more input. The term "20/20" refers to hiring 20-year-olds for \$20,000. But according to **Ozzie Newsome**: "The guys actually started when they were a little older than 20 and for more than \$20,000, but that's what we call them."

RAVENS "20/20 CLUB" GRADUATES / CURRENT SCOUTS

<u>Name</u>	Joined Ravens	<u>Current Title</u>
George Kokinis (Cle.) 1991	Senior Personnel Assistant
Eric DeCosta	1996	Assistant General Manager
Joe Hortiz	1998	Director of College Scouting
Chad Alexander	1999	Asst. Dir. of Pro Personnel
Mark Azevedo	2005	Northeast Area Scout
David Blackburn	2007	West Area Scout
Andrew Raphael	2013	Southeast Area Scout
Brandon Berning	2015	Midwest/SW Area Scout

UNDRAFTED GEMS

Undrafted rookie free agents LB Bam Bradley, CB Jaylen Hill, FB/DL Patrick Ricard made the Ravens' 2017 Week 1 roster. Their statuses marked the 14th-straight season a RFA has made Baltimore's roster, tying for the NFL's second-longest active streak.

CONSECUTIVE SEASONS W/ ROOKIE FA ON WEEK 1 ROSTER (Current NFL Streaks)

<u>Rk.</u>	<u>Team</u>	<u>Seasons</u>
1.	Indianapolis Colts	18
2.	Baltimore Ravens	14
	Denver, New England	14

ROOKIE FREE AGENTS

The Ravens have a history of unearthing rookie free agent gems. On their Week 15 roster, Baltimore has 14 players who entered the NFL as RFAs. Of those, nine were originally signed by the Ravens.

ORIGINAL RAVENS ROOKIE FA SIGNINGS / WEEK 15 ROSTER

2010: LS Morgan Cox	2016: G/C Matt Skura
2012: K Justin Tucker	2017: CB Jaylen Hill
2014: T James Hurst	2017: FB/DL Patrick Ricard
2016: LB Patrick Onwuasor	2017: G Maurquice Shakir
2016: DT Michael Biorco	

RAVENS SUCCESS ACROSS THE DRAFT BOARD

1st-	Jonathan Ogden ('96), Ray Lewis ('96), Peter Boulware ('97), Chris McAlister ('99), Jamal Lewis ('00), Todd Heap ('01), Ed Reed ('02), Terrell Suggs ('03), Haloti Ngata ('06), Joe Flacco ('08), Jimmy Smith ('11), C.J. Mosley ('14), Ronnie Stanley ('16)
2nd→	Jamie Sharper ('97), Ray Rice ('08), Torrey Smith ('11), Courtney Upshaw ('12), Kelechi Osemele ('12), Timmy Jernigan ('14)
3rd-	Casey Rabach ('01), Marshal Yanda ('07), Lardarius Webb ('09), Brandon Williams ('13), Crockett Gillmore ('14)

Edwin Mulitalo ('99), Jarret Johnson ('03), Le'Ron McClain ('07), Dennis Pitta ('10), Kyle Juszczyk ('13), Alex Lewis ('16), Tavon Young ('16)

5th — Jermaine Lewis ('96), Dawan Landry ('06), Arthur Jones ('10), Pernell McPhee ('11), Rick Wagner ('13), John Urschel ('14)

Adalius Thomas ('00), Chester Taylor ('02), Sam Koch ('06), Haruki Nakamura ('08), Tyrod Taylor ('11)

7th — DeAngelo Tyson ('12), Michael Campanaro ('14)

Mike Flynn ('97), Priest Holmes ('97), Will Demps ('02), Bart Scott ('02), Ma'ake Kemoeatu ('02), Jameel McClain ('08), Dannell Ellerbe ('09), Morgan Cox ('10), Justin Tucker ('12), Zach Orr ('14), Michael Pierce ('16)

3

IRONMEN & TURNOVER NOTES

NFL IRONMEN

Among active NFL players, Ravens **P Sam Koch** (189) & **CB Brandon Carr** (157) each rank third and second at their respective positions for current streaks of most consecutive games played. Koch's streak also ranks as the longest in Ravens history.

CONSECUTIVE GAMES PLAYED / CURRENT NFL STREAKS

Punters	CORNERBACKS
1. Shane Lechler (Hou.) 251	1. William Gay (Pit.)173
2. Donnie Jones (Phi.) 205	2. Brandon Carr (Bal.) 157
3. Sam Koch (Bal.) 189	3. Patrick Peterson (Ari.) 109
4. Brett Kern (Ten.) 157	4 Justin Bethel (Ari) 93

CARR IS THE IRON HORSE

Ravens **CB Brandon Carr**'s 157-consecutive starts rank as the NFL's longest active streak among defensive players, and it stands fourth overall among all NFL position players.

NFL CONSECUTIVE GAMES STARTED / CURRENT STREAKS

<u>Rk.</u>	<u>Player</u>	Games
1.	Philip Rivers (LAC)	189
2.	Jason Witten (Dal.)	176
3.	Donald Penn (Oak.)	169
4.	Brandon Carr (Bal.)	157*
5.	Glover Quin (Det.)	129
6.	Ryan Kerrigan (Was.)	109

* longest streak among NFL defenders

RAVENS IRONMEN

RAVENS CONSECUTIVE GAMES PLAYED / CURRENT STREAKS

<u>Rk.</u>	<u>Player</u>	<u>Game</u> :
1.	Sam Koch	189
2.	Justin Tucker	93
3.	Anthony Levine Sr.	77

RAVENS CONSECUTIVE GAMES PLAYED / ALL-TIME STREAKS

<u>Rk.</u>	<u>Player</u>	<u>Games</u>	<u>Years</u>
1.	Sam Koch	189	2006-present
2.	Jarret Johnson	129	2003-11
3.	Joe Flacco	122	2008-2015
4.	Peter Boulware	111	1997-2003
5.	Matt Stover	110	2002-08

BALTIMORE RAVENS MOST ALL-TIME GAMES PLAYED

<u>Rk.</u>	<u>Player</u>	<u>Games</u>	<u>Years</u>	
1.	Ray Lewis	228	1996-2012	
2.	Terrell Suggs	210	2003-present	
3.	Matt Stover	207	1996-2008	
4.	Sam Koch	189	2006-present	
5.	Jonathan Ogden	177	1996-2007	
6.	Ed Reed	160	2002-12	
7.	Joe Flacco	151	2008-present	
8.	Marshal Yanda	146	2007-present	
9.	Jarret Johnson	143	2003-11	
10.	Chris McAlister	135	1999-2008	
	Haloti Ngata	135	2006-14	
12.	Kelly Gregg	134	2001-10	
13.	Mike Flynn	133	1998-2007	
	Todd Heap	133	2001-10	

TURNOVER MARGIN SINCE 2008

<u>Rk.</u>	<u>Team</u>	TakeAways	Give-Aways	Turnover Diff.
1.	New England	278	154	+124
2.	Green Bay	279	176	+103
3.	Baltimore*	261	219	+42
	Kansas City	248	206	+42
5.	Seattle	252	212	+40
6.	Carolina	274	240	+34
7.	Atlanta	242	210	+32
	San Francisco	241	209	+32

^{*} Ravens (+13) rank No. 2 in the NFL in 2017. (Jacksonville is first at +14.)

2017 TURNOVER DIFFERENTIAL

- The Ravens' +13 turnover ratio ranks No. 2 in the NFL. Baltimore's 29 total takeaways (20 INTs & 9 FRs) also rank No. 2. (Jacksonville is first in both categories at +14 and 30.)
- Baltimore's +10 turnover margin since Week 8 (past six games) ranks No. 1 in the NFL. The Ravens are 4-2 during this stretch.
- The Ravens' 20 interceptions rank No. 1 in the NFL, entering Week 15. (Jaguars are second with 19.)
- After registering a +4 turnover ratio in Week 1 at Cincy, the Ravens followed up that performance with a +3 outing vs. Cleveland. In each game, Baltimore produced 5 takeaways, marking the first time in franchise history the Ravens have boasted back-to-back games forcing 5 turnovers.

TURNOVER TABLE SINCE 2000

<u>Year</u>	TA/TO	Plus/Minus	Record
2017	29/16	+13	7-6
2016	28/23	+5	8-8
2015	14/28	-14	5-11
2014	22/20	+2	10-6
2013	24/29	-5	8-8
2012	25/16	+9	10-6
2011	26/24	+2	12-4
2010	27/20	+7	12-4
2009	32/22	+10	9-7
2008	34/21	+13	11-5
2007	23/40	-17	5-11
2006	40/23	+17	13-3
2005	26/36	-10	6-10
2004	34/23	+11	9-7
2003	41/38	+3	10-6
2002	31/32	-1	7-9
2001	28/36	-8	10-6
2000	49/26	+23	12-4
Total	533/473	+60	164-121

RAVENS ARE...

Since 2000, here are the Ravens	records in a game:
When turnover ratio is +2 or better	r 75-5
When turnover ratio is +1 or better	r 107-16
When turnover ratio is even	29-21
When turnover ratio is negative	27-82

Note: Since 2000, the Ravens own a 75-5 record when posting at least a +2 turnover margin in a game, with the only losses coming in 2010 (23-20 OT at NE), 2012 (24-23 at Phi.), 2014 (34-33 vs. SD) and twice in 2016 (27-23 at NYG & 30-23 at NE).

THAT M&T MAGIC



AT HOME UNDER HARBAUGH

Under **John Harbaugh** (since 2008) the Ravens own the NFL's third-best home winning percentage (.744), going 58-20 at M&T Bank Stadium.

NFL'S BEST REGULAR SEASON HOME RECORDS (John Harbaugh Era / Since 2008)

<u>Rk.</u>	<u>Team</u>	<u>Record</u>	Pct.
1.	New England Patriots	66-12	.846
2.	Green Bay Packers	59-19-1	.753
3.	Baltimore Ravens	58-20	.744
4.	Pittsburgh Steelers	57-21	.731
5.	New Orleans/Seattle	53-25	.679

RAVENS DOMINATE AT HOME

Simply put, the Ravens have been dominant at home since the day they arrived in Baltimore. Below are the Ravens' respective home records and corresponding NFL rankings during several periods.

RAVENS HOME RECORDS / NFL RANKINGS

<u>Time Period (Milestone)</u>	Record	NFL Rank
Since 2010 (Past Eight Seasons)	46-16	4
Since 2008 (John Harbaugh's Arrival)	58-20	3
Since 2000 (First Super Bowl Season)	104-38	2
Since 1998 (M&T Bank Stadium Opened)	112-46	3
Since 1996 (Team's Inception)	119-54-1	5

TOP "D" AT HOME

Baltimore has permitted an NFL-best 16.4 ppg at home during the **John Harbaugh** Era. Under "Harbs," the Ravens are 29-0 at home when allowing 10 points or fewer. In 18 of those games, the Ravens gave up no more than 7 points.

FEWEST POINTS/GAME ALLOWED AT HOME (Since 2008)

<u>Rk.</u>	<u>Team</u>	<u>PPG</u>
1.	Baltimore	16.4
2.	Seattle	17.7
3.	Pittsburgh	18.2

AT HOME, RAVENS ARE...

- Under **John Harbaugh**, the Ravens are 18-3 in November home games, producing the NFL's best record. The Ravens have won 16 of their past 18 home games during the month.
- Under Harbaugh, the Ravens are 15-2 in September home games. The Ravens have won 18 of their past 20 home games in the month of September.
- The Ravens are 15-7 at home in the month of December under Harbaugh and 35-15 in such games during their history.
- Under coach Harbaugh, the Ravens are 21-8 in home games played against AFC North foes.
- Baltimore has won 16 of its last 21 home games vs. AFC North foes.
- Baltimore has won 19 of its last 23 home games vs. NFC teams.
- The Ravens are 12-3 at home all time against teams from the West Coast (Oak. 5-1, SD 3-1, SF 2-0 and Sea. 2-1).
- In the Ravens' history, Baltimore has hosted 17 games when the temperature was below 40 degrees. Impressively, the Ravens are 15-2 in these contests, winning 15 of the past 16.

RAVENS DEFENSE AT HOME (SINCE 2008)



Game Allowed (NFL's Fewest)



Opponent Passer Rating (NFL's Best)



Yards Per Game Allowed (NFL's Best)

M&T BANK STADIUM FAST FACTS

✓ Dating back to 2008, the Ravens have outscored opponents 1,938 to 1,280 at home. In their 58 wins during this span, the margin of victory has been a strong 14.2 points per game.

QUITE THE HOME HISTORY

The Ravens' "D" has been stout at home for many seasons. Since 2003, Baltimore ranks first in fewest points allowed per game (16.3) among home teams. The Ravens have also registered the top mark in terms of fewest yards allowed per game (292.6).

BEST NFL DEFENSES AT HOME / SINCE 2003

POINTS PER GAME **TOTAL DEFENSE** (Fewest Allowed) (Fewest Yards Allowed) 1. Baltimore 16.3 1. Baltimore 292.6 2. New England 17.2 2. Pittsburgh 295.6 3. Seattle.....17.5 3. NY Jets305.7 INTERCEPTIONS **SACKS** (Most in NFL) (Most in NFL) 1. Baltimore150 1. Minnesota 324 2. Baltimore......317 2. Green Bay..... 146 3. LA Rams..... 308 3. Cincinnati 145

New England 145

4. Seattle 307

✓ In 2017, the Ravens boast the NFL's No. 3 scoring defense at home, allowing just 16.5 points per game.



ALL-TIME RESULTS / TRENDS

	RAVENS ALL-TIME I	RECORDS	
Overall	Overall Record	Home	Away
Overall	188-160-1		69-106
In M&T Bank Stadium (since 1998)			n/a
Coached by Ted Marchibroda			
Coached by John Harbaugh	80-64		30-42
vs. AFC Teams			
vs. AFC North			
vs. AFC Central (1996-2001)			
vs. AFC East			
vs. AFC South			
vs. AFC West			
vs. NFC Teams			
vs. NFC North			
vs. NFC Central (1996-2001)			
vs. NFC East			
vs. NFC South			
vs. NFC West			
On Monday Night Football - ABC/ESPN	12-11		7-9
On NBC/ESPN - Sunday Night or Thursday Night	16-14		4-9
On NFL Network		4-0	2-2
In Overtime			
Ravens Shutout Wins		6-0	7-0
In Season Openers			
Indoors			
Note: Baltimore has played in Houston's Reliant/NRG Three of those games at Reliant Stadium (12/13/10, 2 the other games listed are considered "outdoors" du	10/21/12 & 12/21/14) came when to open roofs.	nen the roof was closed, meaning those games	were "indoors," while
In August			0-0
In September			
In October		· · · · · · · · · · · · · · · · · · ·	
In November			
In December			


RAVENS RESULTS WHEN...

<u>Team</u>	Since 2000	Since 2008	<u> 2017</u>
Record	164-121	92-65	7-6
vs. AFC North (since 2002)	54-40	36-22	2-2
vs. AFC	123-91	69-48	5-4
vs. NFC			
Home	104-38	58-20	4-2
Away	60-83	34-45	3-4
On grass	74-64	36-28	6-5
Artificial turf			
Outdoors	159-109	86-57	7-5
Indoors	5-12	4-7	0-1
September			
October			
November	50-26	30-12	2-1
December			
January	5-3	3-2	0-0
Leading at halftime			
Trailing at halftime			
Tied at halftime			
Tied after 3 quarters	3-6	1-2	0-0
Leading After 3 quarters	139-17	81-15	7-1
Trailing after 3 quarters	23-97	10-51	0-5
Decided by 7 points or less			
Decided by 3 points or less			
When scoring first			
When not scoring first			
Positive or even turnover ratio			
Negative turnover ratio			
Winning penalty ratio			
Losing penalty ratio			
Overtime			
When returning a KOR for a TD.			
14/1			

When returning a PR for a TD...... 8-3..... 4-1..... 0-1

<u>Offense</u>	<u>Since 2000</u>	
Scoring 20 or more points	126-42	75-27 7-3
Scoring 30 or more points		
Having 20 or more first downs	71-45	49-26 2-2
Totaling 350 or more net yards		
At least 35 minutes time of poss		
Rushing for 150 or more yards	53-14	28-6 2-1
When not throwing an INT		
With a 100-yard rusher	52-21	24-8 1-1
Without a 100-yard rusher		
With a 100-yard receiver		
Without a 100-yard receiver		
With a 300-yard passer		
Without a 300-yard passer	. 143-103	74-52 7-6
<u>Defense</u>	Since 2000	Since 2008 2017
<u>Defense</u> When scoring a defensive TD		
	41-7	19-5 3-0
When scoring a defensive TD	41-7	19-5 3-0
When scoring a defensive TD When returning an INT for a TD	41-7	19-5 3-0 15-2 2-0 4-3 1-0
When scoring a defensive TD When returning an INT for a TD When returning a fumble for a TD .	41-7 33-3 8-4	19-5 3-0 15-2 2-0 4-3 1-0 44-23 6-3
When scoring a defensive TD When returning an INT for a TD When returning a fumble for a TD Recording 3 or more sacks	41-7 33-3 8-4 90-37 48-6	19-5 3-0 15-2 2-0 4-3 1-0 44-23 6-3 32-6 3-0
When scoring a defensive TD When returning an INT for a TD When returning a fumble for a TD Recording 3 or more sacks Holding opp. under 250 net yards .		19-5 3-0 15-2 2-0 4-3 1-0 44-23 6-3 32-6 3-0 75-14 7-0
When scoring a defensive TD When returning an INT for a TD When returning a fumble for a TD . Recording 3 or more sacks Holding opp. under 250 net yards . Holding opp. under 21 points		19-5 3-0 15-2 2-0 4-3 1-0 44-23 6-3 32-6 3-0 75-14 7-0 55-6 4-0
When scoring a defensive TD When returning an INT for a TD When returning a fumble for a TD Recording 3 or more sacks Holding opp. under 250 net yards Holding opp. under 21 points Holding opp. under 15 points		
When scoring a defensive TD When returning an INT for a TD When returning a fumble for a TD Recording 3 or more sacks		19-5 3-0 15-2 2-0 4-3 1-0 44-23 6-3 32-6 3-0 75-14 7-0 55-6 4-0 10-16 0-3 82-49 7-3
When scoring a defensive TD When returning an INT for a TD When returning a fumble for a TD . Recording 3 or more sacks		19-5 3-0 15-2 2-0 4-3 1-0 44-23 6-3 32-6 3-0 75-14 7-0 55-6 4-0 10-16 0-3 82-49 7-3 17-23 2-1 75-42 5-5
When scoring a defensive TD When returning an INT for a TD When returning a fumble for a TD . Recording 3 or more sacks		

TERRELL SUGGS NOTES



SUGGS SIZZLES

OLB Terrell Suggs, the 2011 Defensive Player of the Year and Ravens' all-time sacks leader (125.5), owns 6.5 QB drops in his last five games, and for the season, has produced a team-high 11 sacks (his seventh year with double-digit totals). "Sizzle" also ranks No. 2 in career Ravens tackles (899).

RAVENS ALL-TIME SACKS

Rk.	Player (Years)	<u>Sacks</u>
1.	Terrell Suggs (2003-17)	125.5
2.	Peter Boulware (1997-2005)	70.0
3.	Michael McCrary (1997-2002)	51.0
4.	Ray Lewis (1996-2012)	41.5
5	Adalius Thomas (2000-06)	38 5

RAVENS ALL-TIME TACKLES

<u>Rk.</u>	Player (Years)	<u>Tackles</u>
1.	Ray Lewis (1996-2012)	2,643
2.	Terrell Suggs (2003-17)	899
	Kelly Gregg (2001-10)	721
4.	Ed Reed (2002-12)	661
5.	Haloti Ngata (2006-14)	528

"Man, he's a Hall of Famer to me. The guy is ridiculous. I have the utmost respect for him. I loved him when he was in college.

I love watching him play in the NFL. He's one of the best to ever do it." — Derek Carr, Raiders QB

SUGGS' STANDINGS

SUGGS' CAREER SACKS (Most vs. a Single Team)	
1. Cleveland Browns 18	1.
2. Pittsburgh Steelers 15	2.
3. Cincinnati Bengals 12.5	3.
4. Miami Dolphins 8.5	
Note: Including playoffs, Suggs has totaled 20 sacks vs. Pittsburgh.	5.

6-3, 265 Outside Linebacker

RAVENS SACKS LEADERS (2017 Season)

1. Terrell Suggs	1
2. Matthew Judon	6
3. Tyus Bowser	3
Anthony Levine Sr	3
5. Willie Henry 2	.5
Tony Jefferson2	.5

RAVENS SACKS LEADERS (Single-Season Records)

RAVENS FORCED FUMBLES (Career Leaders)

1. Terrell Suggs	36
2. Ray Lewis	20
3. Adalius Thomas	17
4. Peter Boulware	13
5. Ed Reed	1:
6. Jarret Johnson	. 9

ACTIVE NFL SACK LEADERS

OLB Terrell Suggs' 125.5 career sacks tie (Dwight Freeney) for second among active players. Suggs had a team-, career- and AFC-high 14 sacks in 2011. He posted 10 QB drops during the 2013 campaign, 12 in 2014, 8 in 2016 and has 11 so far in 2017.

NEL SACKS LEADERS / ACTIVE PLAYERS

	NFL SACKS LEADERS / ACTIVE PLAYERS			
<u>Rk.</u>	<u>Player</u>	<u>Sacks</u>	<u>Yards</u>	
1.	Julius Peppers (Car.)	153.0	916.5	
2.	Terrell Suggs (Bal.)	125.5	893.5	
	Dwight Freeney (Det.)	125.5	953.5	
4.	Elvis Dumervil (SF)	104.5	678.5	
5.	Tamba Hali (KC)	89.5	591.5	
	Cameron Wake (Mia.)	89.5	566.0	
7.	Von Miller (Den.)	83.5	525.5	
8.	James Harrison (Pit.)	82.5	526.5	
9.	Clay Matthews (GB)	80.0	506.0	
10.	J.J. Watt (Hou.)	76.0	519.0	

SUGGS FAST FACTS

- ✓ The Ravens are 72-30 all time when Suggs records at least a halfsack and 20-1 when he tallies 2-or-more sacks.
- ✓ The Ravens are 5-0 when he posts 3 sacks.
- ✓ Suggs is the only active NFL player with 800 tackles, 100 sacks & 30 FFs.

A PLAYOFF PERFORMER

OLB Terrell Suggs has posted 12.5 sacks in the playoffs, producing a mark that ranks third in all-time NFL postseason history.

NFL POSTSEASON SACKS LEADERS / ALL TIME

Rk. Player	Sacks	Yards
 Willie McGinest 	16.0	113.5
Bruce Smith	14.5	109.5
3. Terrell Suggs	12.5	79.0

SUGGS SURPASSES 200

MOST REGULAR SEASON GAMES PLAYED / ACTIVE DEFENDERS		
Rk.	Player (Year Entered NFL)	<u>Games</u>
1.	DE Julius Peppers (2002)	247
2.	CB Terence Newman (2003)	218
3.	DE Dwight Freeney (2002)	215
4.	OLB Terrell Suggs (2003)	210

SUGGS A STRIP-SACK ARTIST

MOST CAREER STRIP-SACKS / ACTIVE NFL PLAYERS

<u>Rk.</u>	<u>Players</u>	Strip-Sack
1.	Julius Peppers (Car.)	37
2.	Dwight Freeney (Det.)	35
3.	Terrell Suggs (Bal.)	30

Note: Suggs has tallied 4 strip-sacks in 2017.

JOE FLACCO NOTES



THE FRANCHISE QUARTERBACK

In 2016, **QB Joe Flacco** set a Ravens' single-season franchise record for passing yards (4,317), which also ranked as the NFL's seventh most (second in the AFC). Flacco now owns four of the Top 5 passing yards campaigns in team history. In 2016, he also set Baltimore's single-season completions record (436), breaking his previous record (362 in 2013).

RAVENS CAREER PASSING LEADERS

Rk. Player	<u>G</u>	<u>Att</u>	<u>Cmp</u>	<u>Pct</u>	<u>Yards</u>	<u>TDs</u>	<u>INTs</u>	<u>Rate</u>
1. Joe Flacco	151	5,164	3,187	61.7	35,052	195	129	84.0
Kyle Boller	53	1,311	746	56.9	7,846	45	44	71.9
3. V. Testaverde	29	1,019	596	58.5	7,148	51	34	82.8

<u>PLAYOFF PERFECTION</u>

Super Bowl XLVII MVP **QB Joe Flacco** was masterful during the Ravens' 2012 playoff run, completing 73 of 126 passes for 1,140 yards, 11 TDs and 0 INTs to produce a 117.2 passer rating. Flacco joined Hall of Fame QB Joe Montana (1989) as the only players to produce 11 TDs and 0 INTs during an NFL postseason.

JOE FLACCO STATISTICS / 2012 PLAYOFFS

Game (Opp./Rd.)	Cmp-Att	Pct.	<u>Yards</u>	<u>TDs</u>	<u>INTs</u>	<u>Rate</u>
1/06/13 vs. Ind. (WC)	12-23	52.2	282	2	0	125.6
1/12/13 at Den. (Div.)	18-34	52.9	331	3	0	116.2
1/20/13 at NE (AFC)	21-36	58.3	240	3	0	106.3
2/03/13 at SF (SB)	22-33	66.6	287	3	0	124.2
Totals (Record: 4-0)	73-126	57.9	1,140	11	0	117.2

FLACCO POSTSEASON QUICK HITS

- ✓ Flacco, Joe Montana (1989) and Kurt Warner (2008) are the only QBs in NFL history to throw 11 TDs in a single postseason. Neither Flacco nor Montana threw an INT.
- ✓ In the Ravens' last 10 playoff games (since the 2010 season), Flacco is 196-of-327 for 2,563 yards, 24 TDs and 4 INTs (104.1 rating). He has led the Ravens to a 7-3 record in these contests.
- ✓ In Baltimore's last six playoff games (5-1 record), Flacco has thrown 17 TDs and 2 INTs. Completing 119 of 200 passes for 1,691 yards, he owns a magnificent 111.1 QB rating.
- ✓ Flacco has thrown at least 2 TDs in eight-straight playoff games, marking the longest streak in NFL postseason history.

QUARTERBACK WINS

MOST TOTAL WINS BY QBs (Includes Playoffs / Since 2008)

Rk.	<u>Player</u>	Record
1.	Tom Brady	.118-37
2.	Aaron Rodgers	
	Ben Roethlisberger	.103-51
4.	Joe Flacco	100-66
5.	Drew Brees	98-65

MOST REGULAR SEASON WINS BY QBs (First SEVEN Seasons / NFL History)

<u>Rk.</u>	<u>Player</u>	<u>Win</u>
1.	Joe Flacco (2008-14)	. 72
2.	Tom Brady (2000-06)	. 70
3.	Ben Roethlisberger (2004-10).	. 69

MOST REGULAR SEASON WINS BY QBs (First EIGHT Seasons / NFL History)

Rk. Player	Wins
1. Tom Brady (2000-07)	86
2. Ben Roethlisberger (2004-11	.) 80
3 Peyton Manning (1998-2005	08

4. Jim Kelly (1986-93)......76 5. Joe Flacco (2008-15)......75

MOST REGULAR SEASON WINS BY QBs (First NINE Seasons / NFL History)

		Win:
1.	Peyton Manning (1998-2006).	. 92
2.	Tom Brady (2000-08)	
	Ben Roethlisberger (2004-12).	. 87
4.	Matt Ryan (2008-16)	. 85
5.	Joe Flacco (2008-16)	. 83
	Jim Kelly (1986-94)	. 83

QB PLAYOFF VICTORIES

PLAYOFF WINS (ACTIVE QBs / SINCE 2008)

1. Tom Brady. 11 2. Joe Flacco 10 3. Aaron Rodgers 9 4. Ben Roethlisberger 8 Russell Wilson 8

ROAD PLAYOFF WINS (BY QBs / NFL HISTORY)

1. Joe Flacco 7
2. E. Manning, A. Rodgers 5
B. Roethlisberger 5
5. L. Dawson, J. Delhomme 4
M. Sanchez, R. Staubach 4

QB/HC DUOS

MOST REGULAR SEASON STARTS BY A QUARTERBACK / ENTIRE CAREER WITH SAME HEAD COACH (NFL History)

<u>Rk.</u>	Quarterback/Head Coach (Years)	<u>Starts</u>
1.	Tom Brady/Bill Belichick (2001-present)	248
2.	Terry Bradshaw/Chuck Knoll (1970-83)	158
3.	Joe Flacco/John Harbaugh (2008-present)	151

3 = 3

JOE FLACCO NOTES

JOE'S RAVENS PASSING RECORDS

300-YARD PASSING GAMES (Ravens Single Seasons)

<u>Rk.</u>	<u>Player (Year)</u>	Games
1.	Joe Flacco (2015)	5
	Joe Flacco (2014)	5
	Joe Flacco (2012)	5
	Vinny Testaverde (1996)	
4.	Joe Flacco (2016, 2011)	4

300-YARD PASSING GAMES (Ravens Career History)

<u>Rk.</u>	Player (Year)	<u>Games</u>
1.	Joe Flacco (2008-17)	30
2.	V. Testaverde (1996-97)	
3.	Steve McNair (2006-07)	2
	Jeff Blake (2002)	2
	Eric Zeier (1996-97)	

MOST PASSES WITHOUT AN INT (Ravens History)

<u>Rk.</u>	Player (Year)	Passes
1.	Joe Flacco (2016)	176
	Eric Zeier (1997-98)	
3.	Steve McNair (2006)	162
4.	Joe Flacco (2010)	137
5.	Joe Flacco (2014, 2012)	126

MORE RAVENS RECORDS

RAVENS SINGLE-GAME PASSING YARDS					
<u>Yards</u>	<u>Player</u>	(Opp./Date)			
429	Vinny Testaverde	vs. STL, 10/27/96			
389	Joe Flacco	at STL, 9/25/11			
385	Joe Flacco	at Min., 10/18/09			
384	Joe Flacco	at Oak., 9/20/15			
382	Joe Flacco	vs. NE, 9/23/12			

RAVENS SINGLE-SEASON PASSING YARDS

Rk. Player (Year)	Cmp-Att	Pct.	<u>Yards</u>	<u>TD</u>	<u>INT</u>	<u>Rate</u>
1. Joe Flacco ('16)	436-672	64.9	4,317	20	15	83.5
2. V. Testaverde ('96)	325-549	59.2	4,177	33	19	88.7
3. Joe Flacco ('14)	344-554	62.0	3,986	27	12	91.0
4. Joe Flacco ('13)	362-614	59.0	3,912	19	22	73.1
5. Joe Flacco ('12)	317-531	59.7	3,817	22	10	87.7



2016 Passing Yards

Seventh in NFL, Second in AFC



Passing Yards Since 2011, 10th in NFL

QUARTERBACK IRONMAN

Prior to his knee injury in 2015, **QB Joe Flacco** made 122-straight regular season starts, the sixth-longest streak in NFL history.

${\bf MOST\ CONSECUTIVE\ STARTS\ /\ QUARTERBACKS\ /\ NFL\ HISTORY}$

<u>Rk.</u>	<u>Player (Years)</u>	Games
1.	Brett Favre (1992-2010)	297
2.	Eli Manning (2004-2017)	210
3.	Peyton Manning (1998-2011)	208
4.	Philip Rivers (2006-present)	189
5.	Matt Ryan (2009-present)	128
6.	Joe Flacco (2008-15)	122

RAVENS RECORD & FLACCO...

With 300 passing yards 18-	12
With 3-or-more TD passes 13	3-3
When not throwing an INT 52-	14
With at least 4 comps. 25+ yards 9) -4
With at least a 100 QB rating 39	9-6
With at least a 110 QB rating 22	2-3
When not sacked	3-6
Playing in < 40 degree weather11	L-7

vs. AFC North	34-21
vs. AFC	67-45
vs. NFC	23-16
In September	22-11
In October	16-22
In November	29-12
In December/January	23-16
In season's final four games	20-13

GAME-WINNING DRIVES: 26 (24 REGULAR SEASON & 2 PLAYOFFS)

GAME-WINNING DRIVES IN FOURTH QUARTER OR OVERTIME (26 TOTAL)					
<u>Date/Opp.</u>	<u>Drive Length</u>	Scoring Play Stover 22-yard field goal Stover 43-yard field goal	Time Left	<u>Score</u>	
11/02/08 at Cle.	5 plays, 59 yards in 1:54		5:36	30-27	
01/10/09 at Ten. (Div.)	<i>9 plays, 51 yards in 3:30</i>		0:53	<i>13-10</i>	
09/13/09 vs. KC	8 plays, 74 yards in 3:15	Clayton 31-yard pass from Flacco	2:06	38-24	
11/29/09 vs. Pit.	6 plays, 17 yards in 3:23	Cundiff 29-yard field goal	6:42 (OT)	20-17	
09/26/10 vs. Cle.	10 plays, 69 yards in 5:41	Boldin 27-yard pass from Flacco	9:13	21-17	
10/03/10 at Pit.	4 plays, 40 yards in 0:36	Houshmandzadeh 18-yard pass from Flacco	0:32	17-14	
10/24/10 vs. Buf.	4 plays, 9 yards in 1:58	Cundiff 38-yard field goal	10:54 (OT)	37-34	
12/19/10 vs. NO	5 plays, 66 yards in 1:31	Cundiff 32-yard field goal	10:03	27-24 (30-24 final)	
10/30/11 vs. Ari.	5 plays, 37 yards in 0:52	Cundiff 25-yard field goal	0:00	30-27	
11/06/11 at Pit.	13 plays, 92 yards in 2:16	T. Smith 26-yard pass from Flacco	0:08	23-20	
11/24/11 vs. SF	16 plays, 76 yards in 7:34	Pitta 8-yard pass from Flacco	14:56	13-6 (16-6 final)	
09/23/12 vs. NE 11/04/12 at Cle. 11/25/12 at SD 01/12/13 at Den. (Div.)	7 plays, 70 yards in 1:55 9 plays, 81 yards in 4:22 12 plays, 40 yards in 3:09 12 plays, 69 yards in 3:49 3 plays, 77 yards in :38 6 plays, 16 yards in 2:33	Tucker 27-yard field goal T. Smith 19-yard pass from Flacco Tucker 38-yard field goal Tucker 38-yard field goal J. Jones 70-yard pass from Flacco Tucker 47-yard field goal	0:00 4:26 0:00 1:07 (OT) 0:31 13:18 (20T)	31-30 22-15 (25-15 final) 13-13 16-13 35-35 38-35	
10/06/13 at Mia.	7 plays, 34 yards in 2:25	Tucker 44-yard field goal	1:42	26-23	
11/10/13 vs. Cin.	8 plays, 28 yards in 4:34	Tucker 46-yard field goal	5:27 (OT)	20-17	
12/08/13 vs. Min.	5 plays, 80 yards in 0:41	M. Brown 9-yard pass from Flacco	0:04	29-26	
12/16/13 at Det.	7 plays, 24 yards in 1:43	Tucker 61-yard field goal	0:38	18-16	
09/21/14 at Cle.	6 plays, 37 yards in 1:58	Tucker 32-yard field goal	0:00	23-21	
12/28/14 vs. Cle.	2 plays, 69 yards in :50	T. Smith 16-yard pass from Flacco	7:33	13-10 (20-10 final)	
10/01/15 at Pit. 11/01/15 vs. SD 11/22/15 vs. STL	7 plays, 45 yards in :58 8 plays, 32 yards in 4:33 9 plays, 59 yards in 2:27 5 plays, 12 yards in :54	J. Tucker 42-yard field goal J. Tucker 52-yard field goal J. Tucker 39-yard field goal J. Tucker 47-yard field goal	0:03 5:08 (OT) 0:00 0:00	20-20 23-20 29-26 16-13	
09/18/16 at Cle.	5 plays, 27 yards in 2:35	J. Tucker 49-yard field goal	11:19	22-20 (25-20 final)	
09/25/16 at Jax.	8 plays, 22 yards in 1:57	J. Tucker 54-yard field goal	1:02	19-17	

MIKE WALLACE NOTES



"You bring him here to an organization like the Ravens — the culture here, the toughness, the kind of guys we have in our locker room and just the men of character we have throughout the building — I think he has thrived in that environment."

- Bobby Engram, Ravens WRs Coach

CLUB 95

In 2016's win vs. Pittsburgh, **WR Mike Wallace** became the third player in NFL history to post 2 TD catches of 95-or-more yards when he produced the longest offensive play in Ravens regular season history with a 95-yard catch and sprint.

PLAYERS WITH TWO-CAREER 95-PLUS-YARD TOUCHDOWN RECEPTIONS / NFL HISTORY

 Player
 Lengths/Years

 John Taylor (SF)
 95 in 1989 & 97 in 1991

 Gus Tinsley (Chi.)
 97 in 1937 & 98 in 1938

 Mike Wallace (Pit./Bal.)
 95 in both 2011 & 2016

LONG BALL LOVE

50-YARD RECEPTIONS (Since 2016)

1. Mike Wallace 8
2. Brandin Cooks 6
Marquise Goodwin 6
4 Several Players 5

50-YARD RECEPTIONS (Since 2009)

1. DeSean Jackson	. 36
2. Mike Wallace	26
3. Jordy Nelson	22
A.J. Green	. 22

A SELECT GROUP

WR Mike Wallace and A.J. Green are the only active NFL players to produce at least 500 catches, 50 receiving TDs and sport a 14.5 ypc average in their careers. (Wallace has an impressive 56 TDs, including 3 in 2017, 523 catches and a 15.1 average.)

ACTIVE PLAYERS WITH 500 CATCHES, 50 RECEIVING TDS & A 14.5 YARDS-PER-CATCH AVERAGE

<u>Player</u>	Rec.	<u>Yards</u>	<u>Avg.</u>	<u>LG</u>	<u>TDs</u>
Mike Wallace (Bal.)	523	7,883	15.1	95t	56
A.J. Green (Cin.)	546	8,085	14.8	82t	57

WALLACE QUICK HITS

- ✓ In Week 5's 30-17 win at Oakland, Wallace set a Ravens' single-game receiving yards-per-catch average (44.3) when he posted 133 yards on 3 receptions. On the day, Wallace reeled in 27-, 54-, 52-yard bombs from QB Joe Flacco.
- ✓ In 2016, Wallace tallied a team-high 1,017 receiving yards and 4 TDs on 72 receptions, posting the third 1K campaign of his career.
- ✓ Wallace's 95-yard TD catch and run on 11/6 vs. Pittsburgh is the longest offensive play in Ravens regular season history and was the NFL's second-longest play from scrimmage in 2016.



Catches of 50+ Yards
NFL's Most
Since 2016



YPC Avg. Eighth Among Active Players



Catches of 50+ Yards Second Among Active Players Since 2009 72

Receptions Ravens' Second Most in 2016



Catches of 25+ Yards
Sixth Among Active

Players Since 2009



Receiving Yards Ravens' Team High in 2017

RAVENS LONGEST PLAYS

LONGEST OFFENSIVE PLAYS / RAVENS HISTORY

LONGEST OFFENSIVE FEATS / KAVENSTILISTOKT				
<u>Yards</u>	Players Involved	<u>Game</u>		
95t	Joe Flacco to Mike Wallace	11/6/16 vs. Pit.		
92	Eric Zeier to Derrick Alexander	12/7/97 vs. Sea		
87t	Steve McNair to Mark Clayton	12/10/06 at KC		

RAVENS CATCHES OF 50+ YARDS

2016 NFL SEASON		RAVENS SINGLE SEASONS		
<u>Team</u>	50+ Yd. Rec.	<u>Year</u>	50+ Yd. Rec.	
Miami	11	1998	8	
New England	8	1999	8	
San Diego	8	2016	7	
Washington	8	2013	6	
Baltimore, Atla	nta 7	1996, 201	10 5	

C.J. MOSLEY NOTES



MOSLEY MANS THE MIDDLE

NFL DEFENDERS W/ 450 TACKLES, 5 INTS & 5 SACKS (Since 2014)

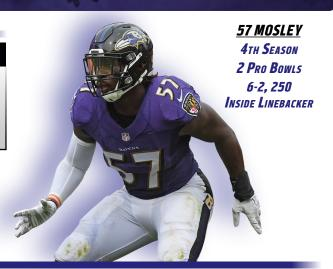
Player (Team)	<u>Tackles</u>	<u>INTs</u>	<u>Sacks</u>
Luke Kuechly (Car.)	476	9	7.0
C.J. Mosley (Bal.)	452	8	8.0

C.J.'s STOPS

LB C.J. Mosley, Baltimore's 2014 first-round draft pick and a two-time Pro Bowler, has produced the NFL's fifth-most total tackles (452) over the past four seasons.

NFL'S TACKLE LEADERS (Since 2014)

	(0	
<u>Rk.</u>	Player (Team)	Tackles
1.	Bobby Wagner (Sea.)	500
2.	Luke Kuechly (Car.)	476
3.	Preston Brown (Buf.)	467
4.	Lavonte David (TB)	465
5.	C.J. Mosley (Bal.)	452
6.	K.J. Wright (Sea.)	442
7.	Lawrence Timmons (Mia.)	437
8.	Telvin Smith (Jax.)	428
9.	Demario Davis (NYJ)	412
10.	Karlos Dansby (Ari.)	392



MOSLEY: A TACKLE MACHINE

Two-time Pro Bowler **LB C.J. Mosley** ranks fourth (tied) in the NFL in total tackles (115) entering Week 15. He has also tallied 8 TFL, 2 INTs (1 for a 63-yard TD), 1 sack, 3 FRs and 2 FFs.

NFL'S TACKLES LEADERS / 2017 SEASON

<u>Rk.</u>	<u>Player</u>	Total Tackles	<u>Solo</u>	
1.	Zach Brown (Was.)	127	84	
2.	Joe Schobert (Cle.)	120	71	
3.	Blake Martinez (GB)	117	79	
4.	C.J. Mosley (Bal.)	115	81	
	Bobby Wagner (Sea.)	115	86	

MOSLEY QUICK HITS

- ✓ In 2016, Mosley tallied 92 stops, 5 TFL, 4 INTs, 8 PD and 1 FF, earning the second Pro Bowl honor of his career.
- ✓ Mosley was the NFL's only player with at least 125 tackles, 3 sacks and 2
 INTs in 2014, when he finished second to DT Aaron Donald in the 2014 NFL
 Defensive Rookie of the Year voting.
- ✓ Mosley (2014), Daryl Smith (2013) & Ray Lewis (1998, 1999, 2000 & 2001) are the only Raven defenders to register at least 115 tackles, 3 sacks and 2 INTs in a single season.
- ✓ Mosley is the first-ever Ravens rookie to earn Pro Bowl honors (2014).



Total Tackles NFL's 5th Most Since 2014



2017 NFL Defenders w/ 110 tackles, 2 INTs & 1 sack (Mosley & Bobby Wagner)



Total Tackles
Ravens Most in 2017
(4th, tied in NFL)



Pro Bowls for Mosley in Just Three Full Seasons

'BACKER THEFTS

LB C.J. Mosley has produced the NFL's second-most INTs by an LB (8) since Mosley entered the NFL in 2014. Mosley has 2 thefts in 2017, including a 63-yard pick-6 in Week 8 vs. the Dolphins.

INTS / NFL LINEBACKERS (Since 2014)

(
1. Luke Kuechly (Car.)
2. C.J. Mosley (Bal.) 8
3. Thomas Davis (Car.) 7
Jordan Hicks (Phi.) 7
Ryan Shazier (Pit.) 7
-1 · · · · · · · · · · ·
Telvin Smith (Jax.)

INTS / RAVENS LINEBACKERS (All-Time Career Leaders)

(All-Time Career Leaders))
1. Ray Lewis	1
2. C.J. Mosley	8
3. Terrell Suggs	7
4. Adalius Thomas	6
5. Daryl Smith	5

INTS / RAVENS LINEBACKERS (Single-Season History)

(
1. Ray Lewis (2003)	6
2. C.J. Mosley (2016)	4
3. Zachary Orr (2016)	3
Ray Lewis (3 times)	3
Daryl Smith (2013)	3

YANDA, B. WILLIAMS & JUDON NOTES



"Of the many traits that have marked Yanda as a great player over the years, one is his ability to shift positions without losing effectiveness. That versatility is a product of his intelligence and his underappreciated athleticism. He's also a straight-up tough dude, much like Terrell Suggs on the other side of the ball. Only the elite of the elite guards earn serious Hall of Fame consideration. Yanda belongs in that realm." — Childs Walker, The Baltimore Sun

PERENNIAL PRO BOWLER

The 2016 campaign marked the sixth-consecutive Pro Bowl invite for **G Marshal Yanda**. The 11-year veteran has played in 146 games (135 starts) during his career, ranking as the second-most games played among offensive linemen in Ravens history (Jonathan Ogden – 177). Prior to the 2015 campaign, Ravens' season ticket holders voted Yanda as one of the Top 10 players in the franchise's 20-year existence.

MOST PRO BOWLS / ACTIVE NFL OFFENSIVE LINEMEN

Rk. Player (Team)	Pro Bowls
1. T Joe Thomas (Cle.)	10
2. T Jason Peters (Phi.)	9
3. C Nick Mangold (FA)	7
4. G Marshal Yanda (Bal.)	6
G Jahri Evans (GB)	6



WILLIAMS ANCHORS RUN "D"

DT Brandon Williams continues to be a powerful force in the trenches, serving as an anchor for the Ravens' defensive line. Williams missed Weeks 3-6 (four games) this season with a toe injury. During that time, Baltimore struggled to stop the run. Over the past six games, however, with Williams at full strength, the Ravens have been stout battling opposing ground games.

RUSHING YPG ALLOWED (Since Week 8 / Past 6 Games)

1. Baltimore Ravens	65.7
2. Philadelphia Eagles	76.2
2 Tananasa Titana	70.3

RUSHING AVG. YPC ALLOWED (Since Week 8 / Past 6 Games)

1. Baltimore Ravens	3.03
2 Seattle Seahawks	3 27

3. Denver Broncos 3.52



Week 11 vs. GB



Sacks in 2017 Second on the Team





ALL-AROUND DEFENDER

NFL DEFENDERS / 2017 SEASON (w/ at Least 45 Tackles, 10 TFL, 5 Sacks, 1 FF & 1 FR)

• •			•		•
<u>Defender</u>	<u>Tackles</u>	<u>TFL</u>	<u>Sacks</u>	<u>FFs</u>	<u>FRs</u>
Calais Campbell (Jax.)	47	10	12.5	3	1
Jadeveon Clowney (Hou.)	46	20	9	2	2
Melvin Ingram (LAC)	46	16	9	1	2
Matthew Judon (Bal.)	46	12	6	2	1
Demarcus Lawrence (Dal.)	54	13	13.5	4	2
Kahlil Mack (Oak.)	62	12	8.5	1	1

JEFFERSON, WOODHEAD & CARR NOTES



DROPPIN' FOR LOSS

In 2016, S Tony Jefferson's 13 tackles for loss led all NFL defensive backs. The 13 TFL rank as the NFL's most by a DB in a season since the stat began being tracked in 2008. Since 2015, Jefferson leads the NFL in TFL by a DB, with 24 such stops.

MOST TACKLES FOR LOSS / NFL DEFENSIVE BACKS / SINCE 2015

<u>Rk.</u>	<u>Player</u>	Tackles for Lo
1.	Tony Jefferson (Bal.)	24
2.	Tyrann Mathieu (Ari.)	20
3.	Landon Collins (NYG)	17
	Reshad Jones (Mia.)	17
	Kenny Vaccaro (NO)	17

"No disrespect to any of the guys I've played with, but it's nice not to have to explain why I do certain things or why I'm doing this in this coverage. From Day One, [Jefferson] already had a feel for how I play and how to work off me. ... It frees me up a lot more mentally. I don't have to tell him after each play why I did this or, before the snap, say, 'Let's do this.' He already knows. That is just light years ahead of most guys I've played with. I've loved every guy I've played with, but he's just on another level."

- Eric Weddle, Ravens Safety



NFL Safeties in 2017



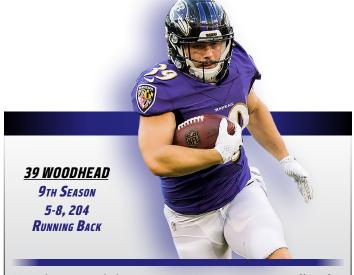


Eighth Among NFL Safeties since 2015

JEFFERSON MAKES HIS MARK

MOST SINGLE-SEASON TACKLES FOR LOSS / NFL DBs / SINCE 2008

Rk.	<u>Player</u>	<u>Year</u>	Tackles for Loss
1.	Tony Jefferson (Ari.)	2016	13
2.	Antoine Winfield (Min.)	2008	12
3.	Six Players	n/a	11



Since he entered the NFL in 2009, RB Danny Woodhead is one of four players (Jamaal Charles, Matt Forte & Darren Sproles) to produce at least 15 rushing TDs and 15 receiving TDs. (He has 15 rushing and 17 receiving scores in his career.)

SINCE 2009 / NFL PLAYERS WITH AT LEAST **15 RUSHING & 15 RECEIVING TOUCHDOWNS**

- ✓ Danny Woodhead ✓ Matt Forte
- ✓ Jamaal Charles
- ✓ Darren Sproles



CARR A STEADY VETERAN

RAVENS INTERCEPTIONS (2017 Season)			NFL INTERCEPTIONS (2017 Season)	
Rk. Player	<u>INTs</u>	Rk.	<u>Team</u>	INT
1. Eric Weddle	5	1.	Baltimore	20
2. Brandon Carr	3	2.	Jacksonville	. 19
Jimmy Smith	3	3.	LA Chargers	. 16
4. C.J. Mosley	2		Philadelphia	. 16
L. Webb, M. Humphre	y2	5.	LA Rams	. 15

Quick Hit: Brandon Carr has 8 PD (tied, Marlon Humphrey) for second on team.

3-01-

SAM KOCH NOTES

SOARING WITH SAM


Pro Bowl **P Sam Koch** owns a 45.3 career gross average and 39.6 career net, both marks that rank first in Ravens history. In 2014, Koch posted a career-high and Ravens franchise-record 47.4-yard gross average and a 43.3-yard net average, shattering his previous personal bests.

CAREER GROSS PUNTING	G AVG.
(Ravens History)	
Pk Dlaver	Λνσ

<u>Rk.</u>	<u>Player</u>	Avg.
1.	Sam Koch	.45.3
2.	Greg Montgomery	43.2
3.	Dave Zastudil	41.6

CAREER NET PUNTING AVG. (Ravens History)

<u>₹k.</u>	<u>Player</u>	Avg.
1.	Sam Koch	39.6
2.	Greg Montgomery	37.2
3.	Kyle Richardson	35.4



"He's a unique punter. He's changing the way the game is going to be played. It's remarkable to me that more have not necessarily followed the lead. Perhaps that's an indication of how difficult it is to do what he's doing, because you don't see much of it — even from the highly-skilled professionals that we see on a weekly basis."

- Jerry Rosburg, Ravens Special Teams Coordinator

SAM IN THE 20

P Sam Koch is the Ravens' all-time leader in punts inside the 20 (currently has 350 during his career). In 2010, he posted a career-high 39 boots inside the 20, which were the NFL's second most and tie for 11th best all time in league history.

* In 2017, Koch's 33 punts inside the 20 rank No. 1 in the NFL. *

PUNTS INSIDE THE 20 (Ravens History)		PUNTS INSIDE THE 20 (2017 NFL Season)
Rk. Player	<u>In 20</u>	Rk. Player (Team) In 20
1. Sam Koch	350	1. Sam Koch (Bal.) 33
2. Kyle Richardson	128	2. Kevin Huber (Cin.) 29
3. Dave Zastudil	89	Chris Jones (Dal.) 29
4. Greg Montgomery	47	Bradley Pinion (SF) 29

RAVENS IRONMAN

RAVENS CONSECUTIVE GAMES PLAYED / ALL-TIME STREAKS

<u>≀k.</u>	<u>Player</u>	<u>Games</u>	<u>Years</u>
1.	Sam Koch	189	2006-present
2.	Jarret Johnson	129	2003-11
3.	Joe Flacco	122	2008-2015

BALTIMORE RAVENS MOST ALL-TIME GAMES PLAYED

<u>Rk.</u>	<u>Player</u>	<u>Games</u>	<u>Years</u>
1.	Ray Lewis	228	1996-2012
2.	Terrell Suggs	209	2003-present
3.	Matt Stover	207	1996-2008
4.	Sam Koch	189	2006-present
5.	Jonathan Ogden	177	1996-2007

PINNING 'EM DEEP

Dating back to 2006, when he entered the NFL, **P Sam Koch**'s 350 punts inside the 20 rank second in the NFL.

NFL PUNTS INSIDE THE 20 / SINCE 2006

<u>Rk.</u>	<u>Player</u>	<u>In 20</u>
1.	Dustin Colquitt (KC)	390
2.	Sam Koch (Bal.)	350
3.	Andy Lee (Ari.)	328

Koch earned AFC Special Teams Player of the Week honors (Week 12 vs. Hou.) for placing 5 punts inside the 20, booting a 51.3 gross average and completing a 22-yard first-down pass on a fake punt.

PRO BOWL PUNTER



In his 10th season (2015), **P Sam Koch** was finally named to his first Pro Bowl, as the standout punter's net average (42.9) ranked No. 2 in the NFL, while his gross average (46.7) was ninth. Koch also dominated the league in 2014, producing the No. 1 net (43.3) and No. 3 gross (47.4) averages.

NOTE THE QUOTE

ESPN.com's Kevin Seifert on Sam Koch's arsenal of punts:

"Some are designed to hook toward the sideline with maximum hang time. Others use an intentionally low trajectory to aid coverage teams. He has a knuckler and one kick that drops, from the returner's perspective, roughly in the shape of the letter "S." He's debuted a "boomerang" punt that does just what you would imagine it might. Most, but not all, of these punts are intended to discourage a clean catch and minimize the return.

"It's not unusual for NFL punters to develop a "changeup" of sorts, but no one has ever had multiple options at the ready. ... The NFL changes every day, but there are only a few moments in each generation when it transforms. This is one of them. In plain sight, Sam Koch and the Ravens have introduced a new way to punt."



Punts In 20 NFL's Fourth Most Since 2014



Net Punt Average NFL's Fourth Best Since 2014



Gross Punt Average NFL's 10th Best Since 2014

JUSTIN TUCKER NOTES

TUCKER THE ALL-TIME BEST

K Justin Tucker is the NFL's most accurate kicker of all time, hitting on 195 of 217 FGAs to produce an 89.9 success rate. This season, he has made 27 of 30 attempts, with his misses coming from 58, 62 and 46 (blocked) yards.

BEST CAREER FIELD GOAL PERCENTAGE (NFL History / Min. 100 Att.)

<u>Rk.</u>	Player	FGM-FGA	Pct.
1.	Justin Tucker	195-217	89.9
2.	Dan Bailey	180-202	89.1
3.	Stephen Gostkowski	334-382	87.4
4.	Stephen Hauschka	213-244	87.3
5.	Robbie Gould	316-365	86.6



"We've got the best kicker in the league. There's no doubt about it. It's great to have a kicker with ice in his veins." - Terrell Suggs, Ravens OLB

	TUCKER'S CAREER STATS											
<u>Year</u>	<u>1-19</u>	<u> 20-29</u>	<u>30-39</u>	<u>40-49</u>	<u>50+</u>	<u>Total</u>	Pct.	<u>LG</u>	<u>PAT</u>	<u>Pts</u>		
2012	0-0	8-8	8-8	10-13	4-4	30-33	90.9	56	42-42	132		
2013	0-0	10-10	12-13	10-11	6-7	38-41	92.7	61	26-26	140		
2014	0-0	10-10	11-11	4-4	4-9	29-34	85.3	55	42-42	129		
2015	0-0	10-10	9-9	10-11	4-10	33-40	82.5	52	29-29	128		
2016	0-0	4-4	10-11	14-14	10-10	38-39	97.4	57	27-27	141		
2017	0-0	7-7	6-6	9-10	5-7	27-30	90.0	57	31-31	112		
Totals	0-0	49-49	56-58	57-63	33-47	195-217	89.9	61	197-197	782		

A TREMENDOUS 2016

In 2016, All-Pro K Justin Tucker connected on 38 of 39 FGAs (lone miss was a block), posting the fifth-best percentage in NFL single-season history. In addition to making 35-straight FGs at one point (tied for fifth-best streak ever), here are several facts about his remarkable season, which is arguably the best ever by a kicker:

- ✓ Tucker's 38 FGs made ranked No. 1 in the NFL. He was also 27-of-27 on PATs. An NFL single-season record 24 of Tucker's 38 FGs made in 2016 came from 40 yards or beyond.
- ✓ Tucker's 10 FGs of 50-plus yards are a Ravens' single-season record. They tie (Blair Walsh, 2012) for the most in NFL history. (Tucker was a perfect 10-for-10 from 50 yards and out during the 2016 season.)
- ✓ Tucker's 141 points ranked second in the league only behind Atlanta's Matt Bryant (158).
- ✓ In Week 12 vs. Cincy, Tucker became just the ninth kicker in league history to make 3 FGs of 50-plus yards in a single game (52, 57 & 54). He is also the first kicker in NFL history to make 3 FGs of 50-plus yards in the first half of a game. (These feats earned him AFC ST POW honors.)

BEST FG PERCENTAGE / NFL SINGLE-SEASON HISTORY

<u>Rk.</u>	<u>Player (Team)</u>	<u>FGM-FGA</u>	Pct.
1.	Gary Anderson (1998)	35-35	100.0
	Mike Vanderjagt (2003)	37-37	100.0
	Jeff Wilkins (2000)	17-17	100.0
	Tony Zendejas (1991)	17-17	100.0
5.	Justin Tucker (2016)	38-39	97.4



TUCKER TIDBITS

- ✓ Since PATs were moved back in 2015, Tucker (87-of-87) is the only kicker yet to miss.
- ✓ Tucker is a four-time AFC Special Teams Player of the Month, which ranks one more than legends S Ed Reed & K Matt Stover for the most POM awards in Ravens history. (Tucker has also earned seven AFC Special Teams Player of the Week honors.) "Tuck" earned his fourth POM award in Nov. 2017, going 8-for-8 on FGAs and 6-for-6 on PATs.
- ✓ Tucker's 6 FGs on 12/16/13 at Det. set a team record and a single-game NFL high in 2013. Against the Lions, he became the first NFL kicker ever to connect from the 20-, 30-, 40-, 50- & 60-yard range in a game.
- ✓ Tucker's 93.3 career FG% when kicking on grass (97-of-104) ranks as the NFL's best of all time. (The next best is Dan Bailey at 87.7%.)
- ✓ Tucker's 92.2 career FG% (95-of-103) in the second half/overtime ranks as the NFL's best second half/OT mark of all time.



JUSTIN TUCKER & ERIC WEDDLE NOTES

TUCK'S CHART TALK

MOST FIELD GOALS MADE / SINCE 2012

•	,	
<u>Rk.</u>	Player (Team)	<u>FGM</u>
1.	Justin Tucker (Bal.)	195
2.	Stephen Gostkowski (NE)	193
3.	Stephen Hauschka (Buf.)	172
4.	Adam Vinatieri (Ind.)	165
5.	Matt Bryant (Atl.)	160

MOST NFL POINTS / SINCE 2012 Rk. Player (Team) Points

<u> Rk.</u>	Player (Team)	<u>Points</u>
1.	Stephen Gostkowski (NE)	875
2.	Justin Tucker (Bal.)	782
3.	Stephen Hauschka (Buf.)	740
4.	Matt Bryant (Atl.)	715
5.	Adam Vinatieri (Ind.)	710

CONSECUTIVE FIELD GOALS MADE (All-Time NFL Streaks)

<u>Rk.</u>	<u>Kicker (Years)</u>	FGs Made
1.	Adam Vinatieri (2015-16)	44
2.	Mike Vanderjagt (2002-04)	42
3.	Gary Anderson (1997-98)	40
4.	Matt Stover (2005-06)	36
	Justin Tucker (2015-16)	35
	Adam Vinatieri (2013-14)	35

BEST NFL FIELD GOAL PERCENTAGE (2016 Season)

(======================================									
<u>Rk.</u>	Player (Team)	FGM-FGA	Pct.						
1.	Justin Tucker (Bal.)	38-39	97.4						
2.	Matt Bryant (Atl.)	34-37	91.9						
3.	Ryan Succop (Ten.)	22-24	91.7						
4.	Stephen Hauschka (Sea	.) 33-37	89.2						
5.	Cairo Santos (KC)	31-35	88.6						
6.	Two Players	27-31	87.1						

BEST FIELD GOAL PERCENTAGE / ROOKIES (NFL History)

<u>Rk.</u>	Player (Year)	FGM-FGA	Pct.
	Blair Walsh (2012)	35-38	92.1
2.	Justin Tucker (2012)	30-33	90.9
3.	Cody Parkey (2014)	32-36	88.9
	Alex Henery (2011)	24-27	88.9
5.	Chandler Catanzaro (2014) 29-33	87.9
6.	Dan Bailey (2011)	32-37	86.5
υ.	Dail Balley (2011)	32 37	00

BEST FIELD GOAL PERCENTAGE (Ravens Single-Season History)

	(**************************************										
<u>Rk.</u>	Player (Year)	FGM-FGA	Pct.								
1.	Justin Tucker (2016)	38-39	97.4								
2.	Matt Stover (2006)	28-30	93.3								
3.	Justin Tucker (2013)	38-41	92.7								
4.	Justin Tucker (2012)	30-33	90.9								
5.	Matt Stover (2004)	29-32	90.6								
(min 16 att)											

TUCKER'S GAME-WINNERS

12

Career game-winning FGs by K Justin Tucker:

- 2016: Week 3 at Jax., 53 yards
- 2016: Week 2 at Cle., 49 yards
- 2015: Week 11 vs. STL, 47 yards
- 2015: Week 8 vs. SD, 39 yards
- 2015: Week 4 at Pit., 52 yards OT
- 2014: Week 3 at Cle., 32 yards
- 2013: Week 15 at Det., 61 yards
- 2013: Week 10 vs. Cin., 46 yards OT
- 2013: Week 5 at Mia., 44 yards
- 2012: Div. at Den., 47 yards 20T
- 2012: Week 12 at SD, 38 yards OT
- 2012: Week 3 vs. NE, 27 yards

"He's very valuable. I'm a Justin Tucker guy, along with Morgan [Cox, snapper] and Sam [Koch, holder]. It's a team effort in there with the protection, and those guys do a good job. But when it's all said and done, the kicker is key. He's the guy that's going to knock it through the uprights, and there's nobody better than Justin Tucker."

- John Harbaugh, Ravens Head Coach

THE SECONDARY'S SERGEANT


S Eric Weddle's 28-career INTs rank third among active safeties. In his first year (2016) as a Raven, he earned Pro Bowl honors by producing a team-high 4 picks (tied, C.J. Mosley) and 89 tackles. The four-time All-Star has already posted 5 INTs this season, ranking as a team high and tying (two players) for third in the NFL.

NFL INTERCEPTIONS LEADERS / ACTIVE NFL SAFETIES

<u>Rk.</u>	Player (Team)	<u>INTs</u>	<u>Yards</u>	<u>TDs</u>
1.	DeAngelo Hall (Was.)	43	838	5
2.	Reggie Nelson (Oak.)	35	483	1
3.	Eric Weddle (Bal.)	28	454	4
4.	Mike Adams (Car.)	27	326	2

32 WEDDLE
11th Season
4 Pro Bowls

5-11, 200 SAFETY



INTERCEPTIONS LEADERS / SAFETIES / SINCE 2016

	-		•	
<u>Rk.</u>	Player (Team)	<u>INTs</u>	<u>Yards</u>	<u>TDs</u>
1.	Eric Weddle (Bal.)	9	164	1
2.	Ha Ha Clinton-Dix (GB)	8	80	0
	Micah Hyde (Buf.)	8	75	0
4.	Landon Collins (NYG)	7	93	1
5.	Five Players	6	n/a	n/a



(Weddle) w/ at least 900 tackles, 25 INTs & 5 sacks



Active NFL Safeties (Weddle, D. Hall & R. Nelson) w/ 25 INTs & 85 PD



Team-Leading INTs in 2017

(9 total as a Raven)

3

RAVENS IN OUR COMMUNITY

HOLIDAY HELPERS

Ravens **CB Brandon Carr** hosted the 13th Annual Holiday Helpers celebrity shopping event on Dec. 4 at the Target store in Owings Mills. Ten Ravens teammates and cheerleaders joined Carr to serve as personal shoppers for 60 deserving youth from Baltimore Police Athletic Leagues (PAL). Funded by the Steve Smith Family Foundation, children received dinner, courtesy of Papa John's pizza, drinks, cake and goodie bags. Youth from the PAL centers bonded with their celebrity shoppers as they searched for items on their wish lists.



S Tony Jefferson



CB Brandon Carr

MEDSTAR HOSPITAL VISIT

Ravens players RB Javorius Allen, ILB Bam Bradley, LB Kamalei Correa, DT Carl Davis and DE Bronson Kaufusi joined cheerleaders and mascot Poe during their annual visit to Union Memorial Hospital, an extension of MedStar Health. The group continued its tradition of spreading cheer to patients and their families who are unable to be home for the holidays. During their visit, the players surprised nearly 30 patients by delivering autographed footballs and team hats.



RB Javorius Allen and ILB Bam Bradley

JUMANJI MOVIE NIGHT

T Ronnie Stanley hosted a free, advanced screening of Jumanji: Welcome to the Jungle on Dec. 5 at the AMC Owings Mills 17 theatre. Over 160 local youth from Casey Cares, the Boys & Girls Club of Metropolitan Baltimore and the Beyond Type 1 foundation were able to enjoy a pre-screening of the comedy with their families before it officially hits theatres on Dec. 20. Complimentary drinks and popcorn were also provided, and each child had a chance to visit with Stanley.



T Ronnie Stanley

FAMILY FOOD & FUNDS DRIVE



The Baltimore Ravens partnered with the Maryland Food Bank, Von Paris Moving and Safeway in the fight against hunger with the 22nd Annual Family Food & Funds Drive. In 2017, fans were encouraged to #FeedTheFlock and donate food or funds at the Ravens vs. Lions game on Dec. 3 to help those who are hungry and in need. Fans also had the opportunity to make financial contributions online through the virtual food drive during the month of November. In total, over \$12,000 and 4,000 pounds of food were collected to provide meals for families throughout the state of Maryland.



JOHN HARBAUGH MONDAY PRESS CONFERENCE: WEEK 15 AT BROWNS

Opening Statement: "It is good to see you guys. I appreciate you being here. We are back at it – coaches, players. We have had about 20 players in working out today, and the coaches have been at it, really, since we got back, in terms of finishing up the Pittsburgh tape, delving into it, in terms of what we can learn and the ideas that we can use going forward to improve, and then going to work on Cleveland. That is where we are, and I will take any questions that you have."

Going back to the end of the game, after the field goal by the Steelers with 42 seconds left, you guys have the ball. The decision in terms of the call there ... There was two passes, one run. Was there consideration in running the ball, perhaps again on third down or maybe on first down? (Jerry Coleman) "Not once we were out of timeouts. We had to get the clock stopped and get the ball down the field. Once Jeremy [Maclin] got hurt with only 40 seconds, we needed a chunk play. Running the ball, clock running ... We need chunk plays at that point. You have to try to push the ball down the field and get chunk plays."

I believe the question was more of when there was 3:29 left. It was the second to last drive. (Jamison Hensley) "Oh, yes. Well, yes, we could have run it. You can pass it. You do whatever you can to try and get yards. If it works, it is a good call, and if it doesn't work, it is not a good call."

Leading into WR Jeremy Maclin with his situation, was there an effort to try and get him off the field? Or was it just something where he could not get off and it ended up costing you a timeout that you needed? (Jerry Coleman) "Right – he couldn't get off. I think that was clear. Did you see it?" (Reporter: "I saw it, but there was questions by the fans, because he came back two plays later.") "He was laying there. A player has to get off on his own power. You can't go out there. As you said, could you get him off the field? If you go on the field, they stop it. It is an injury timeout. That is how it works."

Moving forward, you have three games to go. You control your own destiny. Obviously, that would be the position you would want to be in, besides winning the division. Does that situation perhaps make the loss last night a little more palatable? (David Ginsburg) "We are looking forward to an opportunity to win the next game and what that entails. We are in it. We have earned our way to be in it. We are right there during a Wild Card berth, but there are three games left, and we have to make it happen for ourselves. We understand that. We talked about it last night in the locker room with the guys. The guys have been in today talking about it, and we are excited about that. [It is] a big challenge. We have to go on the road, and we have to beat Cleveland. We have to come back and beat Indianapolis. We have to come back and beat Cincinnati. It is the National Football League. Those will be three very challenging football games for us, but we are capable of doing it. We expect to do it, but we have to have all hands on deck for the next challenge, and that is what we are going to do."

When a guy goes off offensively for the other team, reporters and fans always ask why you didn't double them or give them more attention. Looking back at the film, when you go over the play calls and stuff, were there certain times you wish you would have given Steelers WR Antonio Brown more attention, specifically on that long catch on Pittsburgh's last possession. (Jeff Zrebiec) "Sure, that is what you do. I am sure baseball pitchers wish they had not thrown a fastball when they threw a fastball or a curveball when they hung one in there for a home run. You always look at it that way."

With the way CB Marlon Humphrey was playing and doing so well, was there a discussion of putting him on Steelers WR Antonio Brown? (Jamison Hensley) "Yes, there is always a discussion like that, but that is not our gameplan. Then, we have to basically lock into man coverage at that point, and Ben [Roethlisberger] knows you are doing that. Those are easy fixes from an outside perspective, but we are playing multiple defenses, and we are trying to keep them off balance. That doesn't really work when you start chasing a receiver all around the field; it exposes your coverage."

How did you feel CB Marlon Humphrey played as a starter? (Ed Lee) "I thought he played well."

Is there anything that stood out to you about how CB Marlon Humphrey played? (Ed Lee) "No. I thought he played well."

Did you get out of the game pretty well, health-wise? (*Jeff Zrebiec*) "It looks like we did. It doesn't appear to be anything too serious."



Did WR/RS Chris Moore have a hip injury? I think they said that on the TV broadcast? (Luke Jones) "He had an issue. [I'm] not really going to get into diagnosing it, but we'll see as the week goes on how serious it is. He's pretty optimistic today, so we'll keep our fingers crossed."

How has WR/RS Chris Moore emerged? Clearly, special teams has been his knack for the last year or two, but [he is] emerging more as a consistent contributor at receiver. (Luke Jones) "He really made some plays. I thought Chris came up, obviously, with a touchdown pass, which was big. The sideline catch, the diving catch, was big. He's coming on. So, that's exciting for us, and hopefully he's out there next Sunday."

Was there anything to be gained last night, in terms of confidence and knowing that you can go out there in a hostile situation and put up the points and go toe-to-toe with a team like that? (Jerry Coleman) "I don't know. You can ask the players. Our guys are confident. I don't think they really need that. Maybe the fans will be more confident – which is cool. But, the players are confident. They believe in themselves, and you just have to keep working. If you keep working, you get that much better. We said all along: You improve that much, then you get a lot better – especially this time of year. We're working hard to improve that way, every single day. The guys have really worked hard to get a little bit better every single day and stack that up and see if it can multiply for us into success. The story is still to be written on that. It needs to be applied to winning a game – all three phases working together. All three phases could have done something. We get one more stop, one more first down, one more score – whatever it might be – one more play on special teams, we win the game. That's how all of our guys look at it; that's how our coaches look at it; that's how we look at it. We're trying to win games. We really don't need assurance. We just need to get ready for the next game."

Cleveland had a two-touchdown lead on the Packers. Is [Cleveland] a better team than when you saw them in Week 2? I realize you're early in the game film, but I'm sure you're looking at it as a challenge. (David Ginsburg) "We have to go win the game. I'd probably have a better answer for you on Wednesday about that, after having a chance to study it more. I'm sure they'll be very motivated. They're very well-coached. They have very good players, playmakers — added a big playmaker recently — and [their] defense is very tough to game-plan against. It's a very creative defense. We just have to get ready to go play and win."

What are you seeing from WR Jeremy Maclin the last couple of weeks? It just seems like he and QB Joe Flacco have had a lot of plays where they've been out of sync. Is there anything sticking out, as far as why they're just not connecting? (Luke Jones) "No, not really."



ALPHABETICAL ROSTER

No.	Name	Pos.	Ht.	Wt.	Birthdate	Exp.	College	Hometown
37	Allen, Javorius	RB	6-0	222	8/27/91	3	Southern California	Miccosukee, FL
61	Bowanko, Luke	C/G	6-6	300	6/13/91	4	Virginia	Clifton, VA
54	Bowser, Tyus	OLB	6-3	240	5/23/95	R	Houston	Tyler, TX
86	Boyle, Nick	TE	6-4	270	2/17/93	3	Delaware	Sussex, NJ
12	Campanaro, Michael	WR/RS	5-9	191	1/25/91	4	Wake Forest	Clarksville, MD
26	Canady, Maurice	CB	6-1	193	5/26/94	2	Virginia	Richmond, VA
24	Carr, Brandon	CB	6-0	210	5/19/86	10	Grand Valley State	Flint, MI
36		S	6-0	210	4/19/95	R	•	-
	Clark, Chuck						Virginia Tech	Suffolk, VA
34	Collins, Alex	RB	5-10	210	8/26/94	2	Arkansas	Ft. Lauderdale, FL
51	Correa, Kamalei	LB	6-3	241	4/27/94	2	Boise State	Honolulu, HI
46	Cox, Morgan	LS	6-4	235	4/26/86	8	Tennessee	Collierville, TN
94	Davis, Carl	DT	6-5	321	3/2/92	3	Iowa	Detroit, MI
70	Donnal, Andrew	G/T	6-6	310	3/3/92	3	Iowa	Monclova, OH
71	Eluemunor, Jermaine	G/T	6-4	338	12/13/94	R	Texas A&M	London, England
5	Flacco, Joe	QВ	6-6	245	1/16/85	10	Delaware	Audubon, NJ
69	Henry, Willie	DT	6-3	308	3/20/94	2	Michigan	Cleveland, OH
43	Hill, Jaylen	CB	5-10	178	5/26/94	R	Jacksonville State	Marietta, GA
77	Howard, Austin	T	6-7	330	3/22/87	8	Northern Iowa	Davenport, IA
29	Humphrey, Marlon	CB	6-0	197	7/8/96	R	Alabama	• •
								Hoover, AL
74	Hurst, James	G/T	6-5	317	12/17/91	4	North Carolina	Plainfield, IN
38	Jean-Baptiste, Stanley	СВ	6-3	218	4/12/90	3	Nebraska	Miami, FL
23	Jefferson, Tony	S	5-11	215	1/27/92	5	Oklahoma	Chula Vista, CA
66	Jensen, Ryan	G/C	6-4	319	5/27/91	4	Colorado State-Pueblo	Fort Morgan, CO
58	Johnson, Steven	ILB	6-1	237	3/28/88	6	Kansas	Wallingford, PA
99	Judon, Matthew	OLB	6-3	263	8/15/92	2	Grand Valley State	West Bloomfield, MI
92	Kaufusi, Bronson	DE	6-6	285	7/6/91	2	BYU	Provo, UT
4	Koch, Sam	P	6-1	222	8/13/82	12	Nebraska	Seward, NE
41	Levine Sr., Anthony	DB/LB	5-11	209	3/27/87	6	Tennessee State	Winston-Salem, NC
18	Maclin, Jeremy	WR	6-0	198	5/11/88	9	Missouri	Kirkwood, MO
					6/5/88	7		
15	Mallett, Ryan	QB	6-6	250			Arkansas	Texarkana, TX
88	Mayle, Vince	TE/WR	6-2	247	6/12/91	2	Washington State	Sacramento, CA
10	Moore, Chris	WR/RS	6-1	204	6/16/93	2	Cincinnati	Tampa, FL
57	Mosley, C.J.	ILB	6-2	250	6/19/92	4	Alabama	Mobile, AL
48	Onwuasor, Patrick	ILB	6-0	227	8/22/92	2	Portland State	Inglewood, CA
11	Perriman, Breshad	WR	6-2	215	9/10/93	3	Central Florida	Lithonia, GA
97	Pierce, Michael	DT	6-0	340	11/6/92	2	Samford	Daphne, AL
42	Ricard, Patrick	DL/FB	6-3	304	5/27/94	R	Maine	Spencer, MA
76	Shakir, Maurquice	G ´	6-4	313	10/14/93	R	Middle Tennessee State	Los Angeles, CA
68	Skura, Matt	G/C	6-3	313	2/17/93	1	Duke	Columbus, OH
90	Smith, Za'Darius	OLB	6-4	275	9/8/92	3	Kentucky	Greenville, AL
79	Stanley, Ronnie	T	6-6	320	3/18/94	2	Notre Dame	Las Vegas, NV
55		OLB	6-3	265	10/11/82	15	Arizona State	o ,
	Suggs, Terrell							Chandler, AZ
9	Tucker, Justin	K	6-1	183	11/21/89	6	Texas	Austin, TX
17	Wallace, Mike	WR	6-0	200	8/1/86	9	Mississippi	New Orleans, LA
82	Watson, Benjamin	TE .	6-3	251	12/18/80	14	Georgia	Rock Hill, SC
21	Webb, Lardarius	DB/RS	5-10	185	10/12/85	9	Nicholls State	Opelika, AL
32	Weddle, Eric	S	5-11	200	1/4/85	11	Utah	Alta Loma, CA
28	West, Terrance	RB	5-10	225	1/28/91	4	Towson	Baltimore, MD
98	Williams, Brandon	DT	6-1	340	2/21/89	5	Missouri Southern St.	Kirkwood, MO
87	Williams, Maxx	TE	6-4	257	4/12/94	3	Minnesota	Waconia, MN
56	Williams, Tim	OLB	6-3	260	11/12/93	R	Alabama	Baton Rouge, LA
39	Woodhead, Danny	RB	5-8	204	1/25/85	9	Chadron State	North Platte, NE
93	Wormley, Chris	DE	6-5	300	10/25/93	Ř	Michigan	Toledo, OH
))	Worliney, Ciris	DL	0.3	300	10/23/33	11	Wilchigan	101640, 011
Prac	tice Squad							
16	Adeboyejo, Quincy	WR	6-3	197	5/26/95	R	Mississippi	Cedar Hill, TX
85	Bell, Kenny	WR	6-1	188	2/25/92	2	Nebraska	Boulder, CO
45	Crockett, John	RB	6-0	215	2/16/92	2	North Dakota State	Minneapolis, MN
31	Daniel, Robertson	СВ	6-1	205	10/1/91	1	BYU	San Jose, CA
78	Joseph, Dieugot	T	6-6	300	3/21/94	R	Florida International	Orlando, FL
95	Lewis-Moore, Kapron	DT	6-4	315	1/24/90	4	Notre Dame	Weatherford, TX
62	Moore, Steven	T	6-6	303	9/28/93	R	California	Elk Grove, CA
44	Ortiz, Ricky	FB	6-0	233	4/15/94	R	Oregon State	Corona, CA
59	Sankey, Darnell	ILB	6-2	250	10/11/94	1	Sacramento State	Sacramento, CA
7	Woodrum, Josh	QB	6-3	231	11/7/92	1	Liberty	Roanoke, VA
Iniu	rad Pacarua							
	red Reserve	CD	F 10	470	7/12/00	_	C	F
35	Boykin, Brandon	СВ	5-10	173	7/13/90	6	Georgia	Fayetteville, GA
53	Bradley, Bam	ILB	5-11	237	6/26/94	R	Pittsburgh	Trotwood, OH
30	Dixon, Kenneth	RB	5-10	223	1/21/94	2	Louisiana Tech	Strong, AR
80	Gillmore, Crockett	TE	6-6	266	11/16/91	4	Colorado State	Bushland, TX
60	Kublanow, Brandon	С	6-2	300	4/5/95	R	Georgia	Atlanta, GA
72	Lewis, Alex	G/T	6-6	315	4/21/92	2	Nebraska	Tempe, AZ
50	McClellan, Albert	LB	6-2	250	6/4/86	7	Marshall	Lakeland, FL
67	Nembot, Stephane	Т	6-6	320	12/7/91	2	Colorado	Douala, Cameroon
65	Siragusa, Nico	G	6-4	320	5/10/94	R	San Diego State	San Diego, CA
22	Smith, Jimmy	СВ	6-2	210	7/26/88	7	Colorado	Colton, CA
96	Urban, Brent	DE	6-7	300	5/5/91	4	Virginia	Mississauga, ON, CAN
6	White, Tim	WR	5-10	181	7/15/94	R	Arizona State	Los Angeles, CA
73	Yanda, Marshal			305	7/15/94 9/15/84		lowa	
		G/T	6-3			11		Anamosa, IA
25	Young, Tavon	СВ	5-9	177	3/14/94	2	Temple	Oxon Hill, MD

----- 2017 Games -----





								-		- 2017	' Games -	
No.	Name	Pos.	Ht.	Wt.	Birthdate	Exp.	College	How Acq.	Р	S	DNP	INA
4	Sam Koch	P	6-1	222	8/13/82	•	Nebraska	D6a '06	13	Ō	0	0
		•			-1, -1,-	12						
5	Joe Flacco	QB	6-6	245	1/16/85	10	Delaware	D1 '08	13	13	0	0
9	Justin Tucker	K	6-1	183	11/21/89	6	Texas	FA '12	13	0	0	0
10	Chris Moore	WR/RS	6-1	204	6/16/93	2	Cincinnati	D4b '16	10	2	0	3
11	Breshad Perriman	WR	6-2	215	9/10/93	3	Central Florida	D1 '15	9	2	Ö	4
									-			
12	Michael Campanaro	WR/RS	5-9	191	1/25/91	4	Wake Forest	D7 '14	10	0	0	3
15	Ryan Mallett	QB	6-6	250	6/5/88	7	Arkansas	FA '15	2	0	11	0
17	Mike Wallace	WR	6-0	200	8/1/86	9	Mississippi	FA '16	12	11	0	1
18	Jeremy Maclin	WR	6-0	198	5/11/88	9	Missouri	FA '17	11	11	Ö	2
21	Lardarius Webb	DB/RS	5-10	185	10/12/85	9	Nicholls State	D3 '09	13	2	0	0
23	Tony Jefferson	S	5-11	215	1/27/92	5	Oklahoma	UFA (ARI) '17	13	13	0	0
24	Brandon Carr	СВ	6-0	210	5/19/86	10	Grand Valley State	UFA (DAL) '17	13	13	0	0
26	Maurice Canady	CB	6-1	193	5/26/94	2	Virginia	D6b '16	5	1	Õ	Ö
28	Terrance West	RB	5-10	225	1/28/91	4	Towson	FA '15	5	4	0	8
29	Marlon Humphrey	CB	6-0	197	7/8/96	R	Alabama	D1 '17	13	2	0	0
32	Eric Weddle	S	5-11	200	1/4/85	11	Utah	UFA (SD) '16	13	13	0	0
34	Alex Collins	RB	5-10	210	8/26/94	2	Arkansas	FA '17	12	9	Õ	Ő
										-		
36	Chuck Clark	S	6-0	210	4/19/95	R	Virginia Tech	D6 '17	12	0	0	1
37	Javorius Allen	RB	6-0	222	8/27/91	3	Southern California	D4b '15	13	0	0	0
38	Stanley Jean-Baptiste	СВ	6-3	218	4/12/90	3	Nebraska	FA '17	0	0	0	1
39	Danny Woodhead	RB	5-8	204	1/25/85	9	Chadron State	UFA (SD) '17	5	Ö	Ö	Ō
									_	-		
41	Anthony Levine Sr.	DB/LB	5-11	209	3/27/87	6	Tennessee State	FA '12	13	0	0	0
42	Patrick Ricard	DL/FB	6-3	304	5/27/94	R	Maine	FA '17	13	0	0	0
43	Jaylen Hill	СВ	5-10	178	5/26/94	R	Jacksonville State	FA '17	4	0	0	9
46	Morgan Cox	LS	6-4	235	4/26/86	8	Tennessee	FA '10	13	0	Õ	Ő
										-		
48	Patrick Onwuasor	ILB	6-0	227	8/22/92	2	Portland State	FA '16	13	10	0	0
51	Kamalei Correa	LB	6-3	241	4/27/94	2	Boise State	D2 '16	13	3	0	0
54	Tyus Bowser	OLB	6-3	240	5/23/95	R	Houston	D2 '17	13	0	0	0
55		OLB	6-3	265	· . · .	15	Arizona State	D1a '03	13	13	0	Ö
	Terrell Suggs				10/11/82					_	-	
56	Tim Williams	OLB	6-3	260	11/12/93	R	Alabama	D3b '17	8	0	0	5
57	C.J. Mosley	ILB	6-2	250	6/19/92	4	Alabama	D1 '14	13	13	0	0
58	Steven Johnson	ILB	6-1	237	3/28/88	6	Kansas	FA '17	8	0	0	0
61		C		300		4			_	1	0	0
	Luke Bowanko		6-6		6/13/91	-	Virginia	TR (JAX) '17	13			
66	Ryan Jensen	G/C	6-4	319	5/27/91	4	Colorado State-Pueblo	D6b '13	13	13	0	0
68	Matt Skura	G/C	6-3	313	2/17/93	1	Duke	FA '16	9	9	0	2
69	Willie Henry	DΤ	6-3	308	3/20/94	2	Michigan	D4d '16	11	2	0	2
70	Andrew Donnal	G/T	6-6	310	3/3/92	3	lowa	WAV (LAR) '17	3	0	1	8
									-			
71	Jermaine Eluemunor	G/T	6-4	338	12/13/94	R	Texas A&M	D5 '17	8	2	0	5
74	James Hurst	G/T	6-5	317	12/17/91	4	North Carolina	FA '14	13	13	0	0
76	Maurquice Shakir	G	6-4	313	10/14/93	R	Middle Tennessee State	FA '17	0	0	0	5
77	Austin Howard	Ť	6-7	330	3/22/87	8	Northern Iowa	FA '17	13	13	Ö	Ö
					*. *.				_	_		
79	Ronnie Stanley	T	6-6	320	3/18/94	2	Notre Dame	D1 '16	12	12	0	1
82	Benjamin Watson	TE	6-3	251	12/18/80	14	Georgia	UFA (NO) '16	13	11	0	0
86	Nick Boyle	TE	6-4	270	2/17/93	3	Delaware	D5a '15	12	9	0	1
87	Maxx Williams	TE	6-4	257	4/12/94	3	Minnesota	D2 '15	8	6	Ö	5
									-			
88	Vince Mayle	TE/WR	6-2	247	6/12/91	2	Washington State	WAV (DAL) '16		0	0	0
90	Za'Darius Smith	OLB	6-4	275	9/8/92	3	Kentucky	D4a '15	11	3	0	2
92	Bronson Kaufusi	DE	6-6	285	7/6/91	2	BYU	D3 '16	3	1	0	10
93	Chris Wormley	DE	6-5	300	10/25/93	R	Michigan	D3a '17	6	2	0	7
							•			7		
94	Carl Davis	DT	6-5	321	3/2/92	3	Iowa	D3 '15	12		0	1
97	Michael Pierce	DT	6-0	340	11/6/92	2	Samford	FA '16	13	11	0	0
98	Brandon Williams	DT	6-1	340	2/21/89	5	Missouri Southern St.	D3 '13	9	9	0	4
99	Matthew Judon	OLB	6-3	263	8/15/92	2	Grand Valley State	D5 '16	13	10	0	0
33	Water CW Jacon	OLD	0 0	203	0/13/32	-	Grana vancy state	D 3 10	13	-0	Ü	Ü
Pract	ice Squad											
7	Josh Woodrum	QB	6-3	231	11/7/92	1	Liberty	FA '17	0	0	0	0
16	Quincy Adeboyejo	WR	6-3	197	5/26/95	R	Mississippi	FA '17	0	0	0	0
31	Robertson Daniel	CB	6-1	205	10/1/91	1	BYU	FA '16	0	0	0	0
44	Ricky Ortiz	FB	6-0	233	4/15/94	R	Oregon State	FA '17	0	0	0	0
45	John Crockett	RB	6-0	215	2/16/92	2	North Dakota State	FA '17	Ö	0	Ö	Ö
59	Darnell Sankey	ILB	6-2	250	10/11/94	1	Sacramento State	FA '17	0	0	0	0
62	Steven Moore	T	6-6	303	9/28/93	R	California	FA '17	0	0	0	0
78	Dieugot Joseph	T	6-6	300	3/21/94	R	Florida International	FA '17	0	0	0	1
85	Kenny Bell	WR	6-1	188	2/25/92	2	Nebraska	FA '16	Ō	0	Ö	0
95	Kapron Lewis-Moore	DT	6-4	315	1/24/90	4	Notre Dame	FA '17	0	0	0	0
1	d Decembe											
	ed Reserve				- 1 1	_		, ,	_	_	_	_
6	Tim White	WR	5-10	181	7/15/94	R	Arizona State	FA '17	0	0	0	0
22	Jimmy Smith	CB	6-2	210	7/26/88	7	Colorado	D1 '11	12	12	0	0
25	Tavon Young	CB	5-9	177	3/14/94	2	Temple	D4a '16	0	0	Ö	Ö
30	Kenneth Dixon	RB	5-10	223	1/21/94	2	Louisiana Tech	D4e '16	0	0	0	0
35	Brandon Boykin	CB	5-10	173	7/13/90	6	Georgia	UFA (CHI) '17	0	0	0	0
50	Albert McClellan	LB	6-2	250	6/4/86	7	Marshall	FA '10	0	0	0	0
53	Bam Bradley	ILB	5-11	237	6/26/94	Ř	Pittsburgh	FA '17	2	0	Ö	Ö
							•					
60	Brandon Kublanow	C	6-2	300	4/5/95	R	Georgia	FA '17	0	0	0	0
65	Nico Siragusa	G	6-4	320	5/10/94	R	San Diego State	D4 '17	0	0	0	0
67	Stephane Nembot	T	6-6	320	12/7/91	2	Colorado	FA '16	0	0	0	0
72	Alex Lewis	G/T	6-6	315	4/21/92	2	Nebraska	D4c '16	Ö	0	Ö	Ö
73	Marshal Yanda	G/T	6-3	305	9/15/84	11	lowa	D3b '07	2	2	0	0
80	Crockett Gillmore	TE	6-6	266	11/16/91	4	Colorado State	D3b '14	0	0	0	0
96	Brent Urban	DE	6-7	300	5/5/91	4	Virginia	D4a '14	3	3	0	0
							-					



QU	ARTERBACKS (2)	LIN	EBACKERS (9)
5	ARTERBACKS (2) Flacco, Joe QB	48	Onwuasor, Pa
15	Mallett, Ryan QB	51	Correa, Kama
		54	Bowser, Tyus
WIE	DE RECEIVERS (5)	55	Suggs, Terrel
10	Moore, Chris WR/RS	56	Williams, Tin
11	Perriman, Breshad WR	57	Mosley, C.J.
12	Campanaro, Michael WR/RS	58	Johnson, Ste
17	Wallace, Mike WR	90	Smith, Za'Da
18	Maclin, Jeremy WR	99	Judon, Matth
RUI	NNING BACKS (4)	DEF	ENSIVE LINE (
28	West, Terrance RB	42	Ricard, Patrio
34	Collins, Alex RB	69	Henry, Willie
37	Allen, Javorius RB	92	Kaufusi, Bron
39	Woodhead, Danny RB	93	Wormley, Ch
		94	Davis, Carl .
<u>TIG</u>	HT ENDS (4)	97	Pierce, Micha
82	Watson, Benjamin TE	98	Williams, Bra
86	Boyle, Nick TE		
87	Williams, Maxx TE	<u>PR</u>	ACTICE SQUAD
88	Mayle, Vince TE	7	Woodrum, Jo
		16	Adeboyejo, C
<u>Off</u>	ENSIVE LINE (9)	31	Robertson Da
61	Bowanko, Luke C/G	44	Ortiz, Ricky.
66	Jensen, Ryan G/C	45	Crockett, Joh
68	Skura, Matt G/C	59	Sankey, Darn
70	Donnal, Andrew G/T	62	Moore, Steve
71	Eluemunor, Jermaine G/T	78	Joseph, Dieu
74	Hurst, James G/T	85	Bell, Kenny .
76	Shakir, Maurquice G	95	Lewis-Moore
77	Howard, Austin		
79	Stanley, Ronnie	RES	ERVE / INJUR
		6	White, Tim.
SEC	ONDARY (10)	22	Smith, Jimmy
21	Webb, Lardarius DB/RS	25	Young, Tavon
23	Jefferson, Tony S	30	Dixon, Kenne
24	Carr, Brandon CB	35	Boykin, Bran
26	Canady, Maurice CB	50	McClellan, A
29	Humphrey, Marlon CB	53	Bradley, Bam
32	Weddle, Eric S	60	Kublanow, Br
36	Clark, Chuck S	65	Siragusa, Nic
38	Jean-Baptiste, Stanley CB	67	Nembot, Ste
41	Levine Sr., Anthony DB/LB	72	Lewis, Alex .
43	Hill, Jaylen CB	73	Yanda, Marsh
		80	Gillmore, Cro
	CIALISTS (3)	96	Urban, Brent
4	Koch, Sam		
9	Tucker, Justin		
46	Cox. Morgan LS		

		_
48	Onwuasor, Patrick	В
51	Correa, Kamalei LI	В
54	Bowser, Tyus OLI	
55	Suggs, Terrell OLI	
56	Williams, Tim OLI	В
57	Mosley, C.J	
58	Johnson, Steven	
90	Smith, Za'Darius OLI	
99	Judon, Matthew OLI	
55	Judon, Matthew Oth	٥
DEF	ENSIVE LINE (7)	
42	Ricard, Patrick DL/FI	_ В
69	Henry, Willie D	
92	Kaufusi, Bronson D	
93	Wormley, Chris	
94	Davis, Carl	
97	Pierce, Michael	' T
	Williams Brandon	1 T
98	Williams, Brandon	ı
PRΔ	ACTICE SQUAD (10)	
7	Woodrum, Josh	R
16	Adeboyejo, Quincy	b ک
31	Robertson Daniel CI	D
44	Ortiz, Ricky	
44 45		
45 59	Crockett, John	
	Sankey, Darnell	
62	Moore, Steven	1
78	Joseph, Dieugot	I
85	Bell, Kenny	
95	Lewis-Moore, Kapron	ľ
DEC	EDVE / INITIDED (14)	
<u>KES</u>	ERVE / INJURED (14) White, Tim WI	- R
22	Smith, Jimmy	
25	Young, Tavon	B
30	Dixon, Kenneth	ם
35		
	Boykin, Brandon	
50	McClellan, Albert LI	
53	Bradley, Bam	
60	Kublanow, Brandon	
65	Siragusa, Nico	į
67	Nembot, Stephane	Τ
72	Lewis, Alex	T
73	Yanda, Marshal	
80	Gillmore, Crockett	E
96	Urban, Brent	E

2017 COACHING STAFF

	John Harbaugh	Head Coach
	Jerry Rosburg Special Teams Coord	inator / Associate Head Coach
l	Marty Mornhinweg Offensive Coor	dinator / Quarterbacks Coach
l	Dean Pees	Defensive Coordinator
l	Richard Angulo	Assistant Offensive Line
l	Juney Barnett Str	ength & Conditioning Coach
l	Andy Bischoff	Offensive Assistant
l	Randy Brown	Specialists Coach
ı	Joe Cullen	Defensive Line Coach
l	Joe D'Alessandris	Offensive Line Coach
ı	Bobby Engram	Wide Receivers Coach



DEPTH CHART

Updated by Ravens PR staff on Dec. 12

OFFENSI

WR	10	Chris Moore	12	Michael Campanaro				
WR	17	Mike Wallace	11	Breshad Perriman				
WR	18	Jeremy Maclin						
LT	79	Ronnie Stanley	74	James Hurst				
LG	74	James Hurst	61	Luke Bowanko	70	Andrew Donnal		
С	66	Ryan Jensen	61	Luke Bowanko				
RG	68	Matt Skura	61	Luke Bowanko	71	Jermaine Eluemunor		
RT	77	Austin Howard	74	James Hurst	<u>76</u>	Maurquice Shakir		
TE	82	Benjamin Watson	86	Nick Boyle	87	Maxx Williams	88	Vince Mayle
QB	5	Joe Flacco	15	Ryan Mallett				
RB	34	Alex Collins	39	Danny Woodhead	37	Javorius Allen	28	Terrance West
							<u>42</u>	Patrick Ricard (FB)

DEFENSE

DT	98	Brandon Williams	69	Willie Henry		
NT	97	Michael Pierce	93	Chris Wormley	42	Patrick Ricard
DE	94	Carl Davis	92	Bronson Kaufusi		
RUSH	55	Terrell Suggs	90	Za'Darius Smith*	<u>56</u>	<u>Tim Williams</u>
MLB	57	C.J. Mosley	58	Steven Johnson		
WLB	48	Patrick Onwuasor	51	Kamalei Correa		
SLB	99	Matthew Judon	54	Tyus Bowser		
LCB	24	Brandon Carr	<u>43</u>	Jaylen Hill		
SS	23	Tony Jefferson	41	Anthony Levine Sr.		
FS	32	Eric Weddle	21	Lardarius Webb	36	Chuck Clark
RCB	29	Marlon Humphrey	26	Maurice Canady	38	Stanley Jean-Baptiste

SPECIA	AL TE	AMS						
P	4	Sam Koch						
K	9	Justin Tucker						
Н	4	Sam Koch						
LS	46	Morgan Cox						
KOR	10	Chris Moore	12	Michael Campanaro	34	Alex Collins		
PR	12	Michael Campanaro	21	Lardarius Webb				

Missed Previous Game w/ Injury*

Rookies Underlined

PRONUNCIATION GUIDE

PLAYERS: Quincy Adeboyejo (add-ah-BOY-joe); Javorius Allen (juh-VAR-us); Luke Bowanko (boh-WAIN-koh); Michael Campanaro (camp-ah-NAIR-oh); Maurice Canady (CAN-uh-dee); Kamalei Correa (KAH-mah-lay, corr-A-uh); Jermaine Eluemunor (EE-lew-mun-or); Dieugot Joseph (jeh-GO); Matthew Judon (JOO-don); Bronson Kaufusi (cow-FOO-see); Sam Koch (Cook); Anthony Levine Sr. (luh-VEEN); Vince Mayle (MAY-lee); Stephane Nembot (steff-ON, NAME-bot); Patrick Onwuasor (o-WAH-so); Za'Darius Smith (zuh-DARE-ee-us); Lardarius Webb (lahr-DARE-ee-us); Marshal Yanda (YAWN-da); Tavon Young (TAY-von); COACHES: Richard Angulo (an-GOO-low); Andy Bischoff (BISH-off); Joe D'Alessandris (dell-ah-SAN-dress); Marty Mornhinweg (MORNING-wig); Craig Ver Steeg (ver-STEGG)



HOW THE RAVENS ARE BUILT

	BY YEAR SIGNED		BY DRAF	T ROUND	
YEAR	PLAYER	ACQ.	1st ROUND (8)	TEAM	YEAR
2003	OLB Terrell Suggs	D1a	OLB Terrell Suggs	Baltimore	2003 (10th)
2006	P Sam Koch	D6a	TE Benjamin Watson QB Joe Flacco	New England Baltimore	2004 (32nd) 2008 (18th)
2007	G/T Marshal Yanda [Injured Reserve]	D3b	WR Jeremy Maclin	Philadelphia	2009 (19th)
2008	QB Joe Flacco	D1	CB Jimmy Smith [Injured Reserve]	<i>Baltimore</i> Baltimore	2011 (27th)
	•		LB C.J. Mosley WR Breshad Perriman	Baltimore Baltimore	2014 (17th) 2015 (26th)
2009	DB Lardarius Webb	D3	T Ronnie Stanley	Baltimore	2016 (6th)
2010	LS Morgan Cox	RFA	CB Marlon Humphrey	Baltimore	2017 (16th)
	LB Albert McClellan [Injured Reserve]	RFA	2nd ROUND (5)		
2011	CB Jimmy Smith [Injured Reserve]	D1	S Eric Weddle	San Diego	2007
2012	DB/LB Anthony Levine Sr.	FA	CB Stanley Jean-Baptiste TE Maxx Williams	New Orleans Baltimore	2014 2015
	K Justin Tucker	RFA	OLB Kamalei Correa	Baltimore	2015
2013	G/C Ryan Jensen	D6b	OLB Tyus Bowser	Baltimore	2017
	DT Brandon Williams	D3	3rd ROUND (9)		
2014	WR/RS Michael Campanaro	D7	G/T Marshal Yanda [Injured Reserve]	Baltimore	2007
	TE Crockett Gillmore [Injured Reserve] OL James Hurst	<i>D3b</i> RFA	WR Mike Wallace	Pittsburgh	2009
	LB C.J. Mosley	D1	CB/RS Lardarius Webb QB Ryan Mallett	Baltimore New England	2009 2011
	DE Brent Urban [Injured Reserve]	D4a	DT Brandon Williams	Baltimore	2013
2 015	RB Javorius Allen	D4b	TE Crockett Gillmore [Injured Reserve]	Baltimore	2014
2015	TE Nick Boyle	D5a	RB Terrance West DT Carl Davis	Cleveland Baltimore	2014 2015
	DT Carl Davis	D3	DE Bronson Kaufusi	Baltimore	2016
	QB Ryan Mallett	FA	DE Chris Wormley	Baltimore	2017
	WR Breshad Perriman	D1	OLB Tim Williams	Baltimore	2017
	OLB Za'Darius Smith RB Terrance West	D4a FA	4th ROUND (6)		
	TE Maxx Williams	D2	CB Brandon Boykin [Injured Reserve]	Philadelphia	2012
2016	CB Maurice Canady	D6b	DE Brent Urban [Injured Reserve] RB Javorius Allen	<i>Baltimore</i> Baltimore	<i>2014</i> 2015
2010	OLB Kamalei Correa	D00	G/T Andrew Donnal	St. Louis	2015
	RB Kenneth Dixon [Injured Reserve]	D4e	TE Vince Mayle	Cleveland	2015
	DT Willie Henry	D4d	OLB Za'Darius Smith DT Willie Henry	Baltimore Baltimore	2015 2016
	OLB Matthew Judon	D5	RB Kenneth Dixon [Injured Reserve]	Baltimore	2016
	DE Bronson Kaufusi	D3	G/T Alex Lewis [Injured Reserve]	Baltimore	2016
	G/T Alex Lewis [Injured Reserve] TE Vince Mayle	<i>D4c</i> WAV (Dal.)	WR Chris Moore CB Tavon Young [Injured Reserve]	Baltimore <i>Baltimore</i>	2016 <i>2016</i>
	WR Chris Moore	D4b	G Nico Siragusa [Injured Reserve]	Baltimore	2017
	T Stephane Nembot [Injured Reserve]	RFA	FIL DOUBLE (E)		
	ILB Patrick Onwuasor	RFA	5th ROUND (5) CB Brandon Carr	Kansas City	2008
	DT Michael Pierce	RFA	TE Nick Boyle	Baltimore [*]	2015
	G/C Matt Skura T Ronnie Stanley	FA D1	RB Alex Collins	Seattle Baltimore	2016
	WR Mike Wallace	FA	OLB Matthew Judon G Jermaine Eluemunor	Baltimore	2016 2017
	TE Benjamin Watson	UFA (NO)			
	S Eric Weddle	UFA (SD)	6th ROUND (5)	Daltimara	2006
	CB Tavon Young [Injured Reserve]	D4a	P Sam Koch OL Ryan Jensen	Baltimore Baltimore	2006 2013
2017	C Luke Bowanko	TR (Jax.)	C Luke Bowanko	Jacksonville	2014
	OLB Tyus Bowser	D2	CB Maurice Canady	Baltimore	2016
	CB Brandon Boykin [Injured Reserve] LB Bam Bradley [Injured Reserve]	UFA (Chi.)	S Chuck Clark	Baltimore	2017
	CB Brandon Carr	<i>RFA</i> UFA (Dal.)	7th ROUND (1)		
	S Chuck Clark	D6	WR/RS Michael Campanaro	Baltimore	2014
	RB Alex Collins	FA	UNDRAFTED (14)		
	G/T Andrew Donnal	WAV (LAR)	RB Danny Woodhead	NY Jets	2009
	G Jermaine Eluemunor	D5	LS Morgan Cox	Baltimore	2010
	CB Jaylen Hill T Austin Howard	RFA FA	DB Anthony Levine Sr. T Austin Howard	Green Bay Philadelphia	2010 2010
	CB Marlon Humphrey	D1	LB Albert McClellan [Injured Reserve]	Baltimore	2010
	CB Stanley Jean-Baptiste	FA	ILB Steven Johnson	Denver	2012
	S Tony Jefferson	UFA (Ari.)	K Justin Tucker S Tony Jefferson	Baltimore Arizona	2012 2013
	ILB Steven Johnson	FA	OL James Hurst	Baltimore	2014
	G/C Brandon Kublanow [Injured Reserve]	RFA	T Stephane Nembot [Injured Reserve]	Baltimore	2016
	WR Jeremy Maclin FB/DL Patrick Ricard	FA RFA	ILB Patrick Onwuasor DT Michael Pierce	Baltimore Baltimore	2016 2016
	G Maurquice Shakir	RFA RFA	G/C Matt Skura	Baltimore	2016
	G Nice Siragusa [Injured Reserve]	D4	LB Bam Bradley [Injured Reserve]	Baltimore	2017
	WR Tim White [Injured Reserve]	RFA	CB Jaylen Hill G/C Brandon Kublanow [Injured Reserve]	Baltimore <i>Baltimore</i>	2017 <i>2017</i>
	OLB Tim Williams	D3b	FB/DL Patrick Ricard	Baltimore	2017
	RB Danny Woodhead	UFA (SD)	G Maurquice Shakir	Baltimore	2017
	DE Chris Wormley	D3a	WR Tim White [Injured Reserve]	Baltimore	2017



PARTICIPATION CHART

		ď.	*.		.i	Ë	ċ	ia.		_	on.	ني		o.	ģ.	Ci.	REC	TOT	SEASC	N
Discourse	9/10 at Cin.	9/17 vs. Cle	9/24 at Jax.	10/1 vs. Pit.	10/8 at Oak.	10/15 vs. Chi	10/22 at Min.	10/26 vs. Mia	11/5 at Ten.	11/19 at GB	11/27 vs. Hou	12/3 vs. Det	12/10 at Pit.	12/17 at Cle.	12/23 vs. Ind.	12/31 vs. C	GAMES PLAYED	GAMES STARTED	DID NOT PLAY	INACTIVE
Player Adeboyejo, Quincy	PS	PS	PS	PS	PS	PS	PS	PS	PS	PS	PS	PS	PS				0	0	0	0
Allen, Javorius Bell, Kenny	X NOR	X NOR	X NOR	X NOR	NOR	X NOR	X NOR	X PS	PS	X PS	X PS	X PS	X PS				13	0	0	0
Bergstrom, Tony	Х	Х	INA	INA	INA	Х	Х	NOR	NOR	NOR	NOR	NOR	NOR				4	0	0	3
Bowanko, Luke	X	X	X	X	X	X	X	X	X	LG	X	X	X				13	1	0	0
Bowser, Tyus Boykin, Brandon	IR	IR	IR	IR	IR	IR	IR	IR	IR	IR	IR	IR	IR				13	0	0	0
Boyle, Nick	TE	Х	TE	TE	TE	TE	TE	TE	INA	TE	Х	TE	X				12	9	0	1
Bradley, Bam	X	X	IR	IR	IR	IR	IR	IR	IR	IR	IR	IR	IR				2	0	0	0
Campanaro, Michael Canady, Maurice	IR	IR	IR	IR	IR	IR	IR	INA IR	INA X	CB	INA X	X	X				10 5	1	0	0
Carr, Brandon	LCB	LCB	LCB	LCB	LCB	LCB	LCB	LCB	LCB	LCB	LCB	LCB	LCB				13	13	0	0
Clark, Chuck	X	X	X	X	X	X	X	X	INA	X	X	X	X				12	0	0	1
Collins, Alex Correa, Kamalei	PS WLB	X WLB	X	RB WLB	X	RB X	RB X	RB X	RB X	RB X	RB X	RB X	RB X				12 13	9	0	0
Cox, Morgan	Х	Х	Х	Х	Х	Х	Х	Х	Х	Х	Х	Х	Х				13	0	0	0
Crockett, John	NOR	NOR	PS	PS	PS	PS	PS	PS	PS	PS	PS	PS	PS				0	0	0	0
Daniel, Robertson Davis, Carl	NOR X	NOR X	NOR X	NOR DT	NOR DT	NOR INA	NOR X	NOR DE	NOR DE	NOR X	NOR DE	NOR DE	PS DE				0 12	7	0	1
Dixon, Kenneth	IR	IR	IR	IR	IR	IR	IR	IR	IR	IR	IR	IR	IR				0	0	0	0
Donnal, Andrew	NOR	NOR	NOR	NOR	NOR	NOR	NOR	NOR	NOR	DNP	X	X	X				3	0	1	0
Escobar, Gavin Eluemunor, Jermaine	NOR INA	NOR INA	NOR X	NOR X	NOR X	NOR RG	NOR RG	X	X	NOR X	NOR INA	NOR INA	NOR INA				2 8	0 2	0	0 5
Flacco, Joe	QB	QB	QB	QB	QB	QB	QB	QB	QB	QB	QB	QB	QB				13	13	0	0
Freeny, Jonathan	NOR	NOR	NOR	Х	Х	Х	NOR	NOR	NOR	NOR	NOR	NOR	NOR				3	0	0	0
Gillmore, Crockett Grigsby, Nicholas	IR NOR	IR NOR	IR PS	IR PS	IR PS	IR PS	IR PS	IR PS	IR PS	IR PS	IR PS	IR NOR	IR NOR				0	0	0	0
Henry, Willie	INA	INA	X	X	X	DT	X	X	X	DT	X	X	X				11	2	0	2
Hill, Jaylen	INA	INA	INA	INA	INA	INA	Х	Х	Х	INA	INA	INA	Х				4	0	0	9
Holmes, Gabe Howard, Austin	NOR RT	NOR RT	NOR RT	NOR RT	PS RT	PS RT	PS RT	NOR RT	NOR RT	NOR RT	NOR RT	NOR RT	NOR RT				13	0 13	0	0
Humphrey, Marlon	X	X	X	X	DB	X	X	X	X	X	X	X	RCB				13	2	0	0
Hurst, James	LG	LG	LG	LG	LG	LG	LG	LG	LG	LT	LG	LG	LG				13	13	0	0
Jean-Baptiste, Stanley	NOR	NOR	NOR	NOR	PS	PS	PS	PS	PS	PS	PS	PS	INA				0	0	0	1
Jefferson, Tony Jensen, Ryan	SS	SS	SS	SS	SS	SS	SS	SS	SS	SS	SS C	SS C	SS C				13 13	13 13	0	0
Johnson, Steven	NOR	NOR	NOR	NOR	NOR	NOR	Х	Х	Х	Х	Х	Х	Х				7	0	0	0
Joseph, Dieugot	NOR	NOR	INA	INA	INA	PS	PS	PS	PS	PS	PS	PS	PS				0	0	0	3
Judon, Matthew Kaufusi, Bronson	SLB	SLB	INA	SLB DE	INA	SLB X	SLB	SLB	SLB	INA	SLB	SLB	SLB				13	10 1	0	0 10
King, Jason	NOR	NOR	NOR	NOR	NOR	NOR	NOR	NOR	PS	NOR	NOR	NOR	NOR				0	0	0	0
Koch, Sam	Х	Х	Х	Х	Х	Х	Х	Х	Х	Х	Х	Х	Х				13	0	0	0
Kouandjio, Arie Kublanow, Brandon	NOR IR	NOR IR	PS IR	PS IR	PS IR	PS IR	PS IR	PS IR	NOR IR	NOR IR	NOR IR	NOR IR	NOR IR				0	0	0	0
Langford, Jeremy	PS	NOR	IR	NOR	NOR	NOR	NOR	NOR	NOR	NOR	NOR	NOR	NOR				0	0	0	0
Levine Sr., Anthony	Х	Х	Х	Х	Х	Х	Х	Х	Х	Х	Х	Х	Х				13	0	0	0
Lewis, Alex Lewis-Moore, Kapron	IR NOR	IR NOR	IR NOR	IR NOR	IR NOR	IR PS	IR PS	IR PS	IR PS	IR PS	IR PS	IR PS	IR PS				0	0	0	0
Lokombo, Boseko	PS	PS	PS	NOR	NOR	NOR	NOR	NOR	NOR	NOR	NOR	NOR	NOR				0	0	0	0
Maclin, Jeremy	WR	WR	WR	WR	WR	INA	INA	WR	WR	WR	WR	WR	WR				11	11	0	2
Malleck, Ryan Mallett, Ryan	PS DNP	NOR DNP	NOR X	PS DNP	PS DNP	NOR DNP	NOR DNP	NOR X	NOR DNP	NOR DNP	NOR DNP	NOR DNP	NOR DNP				0	0	0 11	0
Martin, Ronald	NOR	NOR	PS	PS	PS	NOR	NOR	NOR	NOR	NOR	NOR	NOR	NOR				0	0	0	0
Matthews, Chris	Х	Х	Х	Х	Х	Х	INA	INA	IR	IR	IR	IR	IR				6	0	0	2
Mayle, Vince McClellan, Albert	X IR	IR	IR	X	IR	IR	IR	IR	IR	IR	IR	IR	IR				13	0	0	0
McRae, Tony	PS	X	X	IR X	X	X	NOR	NOR	NOR	NOR	NOR	NOR	NOR				5	0	0	0
Moore, Chris	Х	INA	Х	INA	INA	Х	WR	Х	Х	Х	WR	Х	Х				10	2	0	3
Moore, Steven Mosley, C.J.	NOR MLB	NOR MLB	NOR MLB	NOR MLB	NOR MLB	NOR MLB	NOR MLB	NOR MLB	PS MLB	PS MLB	PS MLB	PS MLB	PS MLB				12	12	0	0
Nembot, Stephane	IR	IR	IR	IR	IR	IR	IR	IR	IR	IR	IR	IR	IR				0	0	0	0
Onwuasor, Patrick	Х	Х	WLB	Х	WLB	WLB	WLB	WLB	WLB	WLB	WLB	WLB	WLB				13	10	0	0
Ortiz, Ricky Perriman, Breshad	PS	PS	PS	PS	NOR	NOR	NOR	NOR	NOR	PS	PS	PS	PS				0	0	0	0
Pierce, Michael	X NT	X	X DT	X NT	X NT	WR NT	INA NT	WR NT	X NT	INA X	X NT	NT NT	INA NT				9 13	2 11	0	0
Porter, Reggie	PS	PS	NOR	NOR	NOR	NOR	NOR	NOR	NOR	NOR	NOR	NOR	NOR				0	0	0	0
Price, Sheldon Rainey, Bobby	INA	IR	IR NOR	IR	IR	IR X	NOR X	NOR X	NOR X	NOR NOR	NOR NOR	NOR NOR	NOR			-	0	0	0	1
Ricard, Patrick	NOR X	NOR X	X	NOR X	NOR X	X	X	X	X	X	X	X	NOR X				13	0	0	0
Sankey, Darnell	NOR	NOR	NOR	NOR	NOR	NOR	NOR	NOR	NOR	NOR	NOR	PS	PS				0	0	0	0
Shakir, Maurquice	PS	PS	PS	PS	PS	PS	PS	PS	INA	INA	INA	INA	INA				0	0	0	5
Siragusa, Nico Skura, Matt	IR PS	IR PS	IR RG	IR RG	IR RG	IR INA	IR INA	IR RG	IR RG	IR RG	IR RG	IR RG	IR RG				9	9	0	2
Smith, Jimmy	RCB	RCB	RCB	RCB	RCB	RCB	RCB	RCB	RCB	RCB	RCB	RCB	IR				12	12	0	0
Smith, Za'Darius	X	INA	SLB	X	SLB	X	X	X	X	SLB	X	X	INA				11	3	0	2
Stanley, Ronnie Suggs, Terrell	RUSH	RUSH	LT RUSH	LT RUSH	LT RUSH	LT RUSH	LT RUSH	LT RUSH	LT RUSH	RUSH	LT RUSH	LT RUSH	LT RUSH				12 13	12 13	0	0
Tucker, Justin	Х	Х	Х	Х	Х	Х	Х	Х	Х	Х	Х	Х	Х				13	0	0	0
Thornton, Josh	NOR	NOR	PS	PS	NOR	NOR	NOR	NOR	NOR	NOR	NOR	NOR	NOR				0	0	0	0
Urban, Brent Wallace, Mike	DE X	DE WR	DE WR	IR WR	IR WR	IR WR	IR WR	IR INA	IR WR	IR WR	IR WR	IR WR	IR WR				3 12	3 11	0	0
Watson, Benjamin	TE	TE	TE	TE	TE	TE	TE	TE	TE	X	TE	X	TE				13	11	0	0
Webb, Lardarius	Х	DB	DB	Х	Х	Х	Х	Х	Х	Х	Х	Х	Х				13	2	0	0
Weddle, Eric	FS	FS	FS	FS	FS	FS	FS	FS	FS	FS	FS	FS	FS				13	13	0	0
West, Terrance Whalen, Griff	RB NOR	RB NOR	RB NOR	X NOR	RB NOR	INA NOR	INA X	INA X	NOR	INA NOR	INA NOR	NOR	NOR				5 2	4 0	0	8
White, Tim	IR	IR	IR	IR	IR	IR	IR	IR	IR	IR	IR	IR	IR				0	0	0	0
Williams, Brandon	DT	DT	INA	INA	INA	INA	DT	DT	DT	DT	DT	DT	DT				9	9	0	4
Williams, Maxx Williams, Tim	INA	TE X	INA X	INA X	INA X	INA	INA	INA	TE INA	TE X	X	TE X	TE X				8	6 0	0	5 5
Woodhead, Danny	X	IR	IR	IR	IR	IR	IR	IR	IR	X	X	X	X				5	0	0	0
Woodrum, Josh	NOR	PS	PS	PS	PS	PS	PS	PS	PS	PS	PS	PS	PS				0	0	0	0
Wormley, Chris Yanda, Marshal	INA RG	INA RG	INA IR	INA IR	IR	DE IR	DE IR	IR	IR	INA IR	INA IR	INA IR	X IR			-	6	2	0	7
Young, Tavon	IR	IR	IR	IR	IR	IR	IR	IR	IR	IR	IR	IR	IR				0	0	0	0
-	<u> </u>																	-		



OFFENSE

Sept. 10 at Cincinnati Maclin Stanley Sept. 17 vs. Cleveland Maclin Stanley Oct. 1 vs. Pittsburgh Maclin Stanley Oct. 8 at Oakland Maclin Stanley Oct. 22 at Minnesota Maclin Stanley Oct. 22 at Minnesota Maclin Stanley Oct. 26 vs. Miami Maclin Stanley Nov. 5 at Tennessee Maclin Stanley Nov. 19 at Green Bay Maclin Stanley Nov. 27 vs. Houston Maclin Stanley										
nd Maclin ville Maclin Maclin Maclin Perriman Maclin Maclin Maclin Maclin Maclin Maclin Maclin		Jensen Yanda	Yanda	Howard	Watson	n/a	Flacco	West	Boyle (TE)	M. Williams (TE)
ville Maclin Maclin Maclin Perriman Moore Maclin Maclin Maclin Maclin Maclin	y Hurst	Jensen Yanda	Yanda	Howard	Watson	Wallace	Flacco	West	n/a	M. Williams (TE)
Maclin Maclin Perriman Maclin Maclin Maclin Maclin Maclin	y Hurst	Jensen	Skura	Howard	Watson	Wallace	Flacco	West	n/a	Boyle (TE)
Maclin Perriman Maclin Maclin Maclin Maclin Maclin Maclin	y Hurst	Jensen	Skura	Howard	Watson	Wallace	Flacco	Collins	n/a	Boyle (TE)
Perriman Moore Maclin Maclin Maclin Maclin	y Hurst	Jensen	Skura	Howard	Watson	Wallace	Flacco	West	n/a	Boyle (TE)
Maclin Maclin Maclin Maclin Maclin	y Hurst	Jensen	Eluemunor Howard	rHoward	Watson	Wallace	Flacco	Collins	n/a	Boyle (TE)
Maclin Maclin Maclin Maclin	y Hurst	Jensen	Eluemunor Howard	Howard	Watson	Wallace	Flacco	Collins	n/a	Boyle (TE)
Maclin Maclin Maclin	y Hurst	Jensen	Skura	Howard	Watson	Perriman	Flacco	Collins	n/a	Boyle (TE)
y Maclin Maclin	y Hurst	Jensen	Skura	Howard	Watson	Wallace	Flacco	Collins	n/a	M. Williams (TE)
Maclin	Bowanko	co Jensen	Skura	Howard	Boyle	Wallace	Flacco	Collins	n/a	M. Williams (TE)
	y Hurst	Jensen	Skura	Howard	Watson	Wallace	Flacco	Collins	Moore	n/a
Dec. 3 vs. Detroit Maclin Stanley	y Hurst	Jensen	Skura	Howard	Boyle	Wallace	Flacco	Collins	n/a	M. Williams (TE)
Dec. 10 at Pittsburgh Maclin Stanley	y Hurst	Jensen	Skura	Howard	Watson	Wallace	Flacco	Collins	n/a	M. Williams (TE)
Dec. 17 at Cleveland										
Dec. 23 vs. Indianapolis										
Dec. 31 vs. Cincinnati										

DEFENSE

GAME	DT	ם	¥	SAM	MIKE	WILL	RUSH	RCB	LCB	SS	FS	OTHER
Sept. 10 at. Cincinnati	B. Williams Urban		Pierce	Judon	Mosley	Correa	Suggs	J. Smith	Carr	Jefferson	Weddle	
Sept. 17 vs. Cleveland	B. Williams Urban	Urban	n/a	Judon	Mosley	Correa	Suggs	J. Smith	Carr	Jefferson	Weddle	Webb (DB)
Sept. 24 at Jacksonville	Pierce	Urban n/a	n/a	Z. Smith	Mosley	Onwuasor	Suggs	J. Smith	Carr	Jefferson	Weddle	Webb (DB)
Oct. 1 vs. Pittsburgh	Davis	Kaufusi Pierce	Pierce	Judon	Mosley	Correa	Suggs	J. Smith	Carr	Jefferson	Weddle	n/a
Oct. 8 at Oakland	Davis	n/a	Pierce	Z. Smith	Mosley	Onwuasor		J. Smith	Carr	Jefferson	Weddle	Humphrey (CB)
Oct. 15 vs. Chicago	Henry	Wormley Pierce	Pierce	Judon	Mosley	Onwuasor	Suggs	J. Smith	Carr	Jefferson	Weddle	n/a
Oct. 22 at Minnesota	B. Williams Wormley Pierce	Wormley	Pierce	Judon	Mosley		Suggs	J. Smith	Carr	Jefferson	Weddle	n/a
Oct. 26 vs. Miami	B. Williams Davis		Pierce		Mosley		Suggs	J. Smith	Carr	Jefferson	Weddle	n/a
Nov. 5 at Tennessee	B. Williams Davis	Davis	Pierce		Mosley		Suggs	J. Smith	Carr	Jefferson	Weddle	n/a
Nov. 19 at Green Bay	B. Williams Henry	Henry	n/a		Mosley		Suggs	J. Smith	Carr	Jefferson	Weddle	Canady (DB)
Nov. 27 vs. Houston	B. Williams Davis	Davis	Pierce	Judon	Mosley	Onwuasor		J. Smith	Carr	Jefferson	Weddle	
Dec. 3 vs. Detroit	B. Williams Davis	Davis	Pierce	Judon	Mosley	Onwuasor	Suggs	J. Smith	Carr	Jefferson	Weddle	
Dec. 10 at Pittsburgh	B. Williams Davis	Davis	Pierce	Judon	Mosley	Onwuasor	Suggs	Humphrey Carr	Carr	Jefferson	Weddle	
Dec. 17 at Cleveland												
Dec. 23 vs. Indianapolis												
Dec. 31 vs. Cincinnati												

Bold denotes first NFL start

2017 TRANSACTIONS



- Jan. 4: Signed CB Robertson Daniel to a reserve future contract.
- Jan. 31: Signed DB Otha Foster and LB Boseko Lokombo to reserve future contracts.
- March 7: Terminated the contracts of vested veterans S Kendrick Lewis and CB Shareece Wright.
- March 8: Terminated the contract of vested veteran OLB Elvis Dumervil.
- March 10: Terminated the contract of vested veteran DB Lardarius Webb;
 Signed UFAs S Tony Jefferson and RB Danny Woodhead.
- Marh 13: Re-signed unrestricted free agents DB/LB Anthony Levine Sr. and NT Brandon Williams.
- March 15: Re-signed unrestricted free agent QB Ryan Mallett; Traded C Jeremy Zuttah and a 2017 sixth-round pick (198th overall) to San Francisco in exchange for a for a 2017 sixth-round choice (186th overall).
- March 20: Signed unrestricted free agent CB Brandon Carr.
- April 4: Traded DT Timmy Jernigan and the 99th-overall selection (a third-round compensatory choice) in the 2017 NFL Draft to the Philadelphia Eagles in exchange for the 74th pick in the 2017 draft.
- April 6: Re-signed restricted free agent WR/RS Michael Campanaro.
- April 11: Re-signed free agent DB Lardarius Webb.
- April 19: Re-signed restricted free agents T James Hurst and G/C Ryan Jensen; Re-signed exclusive rights free agent WR Chris Matthews.
- April 25: Re-signed exclusive rights free agent OLB Brennen Beyer.
- April 26: Re-signed exclusive rights free agents WR/RS Keenan Reynolds and G De'Ondre Wesley.
- May: 2 Waived LB Cavellis Luckett; Signed 2017 NFL Draft choices OLB Tyus Bowser, S Chuck Clark, G/T Jermaine Eluemunor, CB Marlon Humphrey and G Nico Siragusa; Signed rookie free agents P Kenny Allen, WR Quincy Adeboyejo, WR C.J. Board, ILB Bam Bradley, DE Omarius Bryant, CB Carlos Davis, S Daniel Henry, C Brandon Kublanow, RB Taquan Mizzell, FB Ricky Ortiz, WR Tim Patrick, ILB Donald Payne, DE Patrick Ricard, G Maurquice Shakir, QB Zach Terrell and WR Tim White.
- May 8: Re-signed restricted free agent RB Terrance West and exclusive rights free agent CB Sheldon Price; Waived DE Omarius Bryant, RB Stephen Houston and QB Zach Terrell.
- May 9: Re-signed exclusive rights free agent LB Patrick Onwuasor.
- May 12: Re-signed exclusive rights free agent LB Lamar Louis.
- May 15: Signed undrafted rookie free agents LB Randy Allen, WR Aaron Bailey, CB Jaylen Hill and T Roubbens Joseph.
- May 18: Signed 2017 NFL Draft choices OLB Tim Williams and DE Chris Wormley.
- June 5: Terminated the contract of vested veteran (failed physical) CB Kyle Arrington; Signed free agent CB Brandon Boykin and Al-Hajj Shabazz.
- June 6: Waived (injured) CB Carlos Davis, who reverted to Injured Reserve;
 Signed free agent TE Ryan Malleck.
- June 7: Terminated the contract of vested veteran TE Dennis Pitta (injury waiver); Signed free agent TE Barrett Burns.
- June 8: Waived (injury settlement) CB Carlos Davis.
- June 13: Waived TE Barrett Burns; Signed free agent WR Jeremy Maclin
- July 19: Placed WR Aaron Bailey and DE Patrick Ricard on Active/Physically Unable to Perform; Waived (injured) DB Daniel Henry, who reverted to Injured Reserve
- July 21: Placed WR/RS Michael Campanaro and CB Tavon Young on Active/ Physically Unable to Perform; Waived (injured) WR Aaron Bailey, who reverted to Injured Reserve; Signed free agents CB Reggie Porter and WR Griff Whalen.
- July 24: Waived (injury settlement) DB Daniel Henry.
- July 26: Signed free agent RB Bobby Rainey; Activated DE Patrick Ricard from Active/Physically Unable to Perform.
- July 28: Placed G/C John Urschel on the Exempt/Left Squad list; Signed free agent QB David Olson; Waived (injury settlement) WR Aaron Bailey.
- July 30: Waived WR Tim Patrick and signed free agent TE Larry Donnell.
- July 31: Waived QB David Olson and signed free agent QB Josh Woodrum; Activated WR/RS Michael Campanaro from Active PUP.
- Aug. 7: Waived (injured) CB Al-Hajj Shabazz, who reverted to Injured Reserve but then reached an injury settlement, and signed free agent CB Trevin Wade.
- Aug. 14: Waived QB Dustin Vaughn and signed QB Thaddeus Lewis.
- Aug. 18: Waived (injured) WR Kenny Bell, who later reached an injury settlement, and re-signed G/C Jeremy Zuttah.
- Aug. 20: Waived LB Lamar Louis.
- Aug. 28: Signed LS Taybor Pepper.
- Sept. 1: Waived the following players: P/K Kenny Allen, LB Randy Allen, WR
 C.J. Board, G Jarrell Broxton, DB Otha Foster, T Roubbens Joseph, C Derrick
 Nelson, LS Taybor Pepper, G Jarrod Pughsley, WR/RS Keenan Reynolds, FB/
 RB Lorenzo Taliaferro and G/T De'Ondre Wesley; Terminated the contracts of

- vested veterans: TE Larry Donnell, QB Thaddeus Lewis, RB Bobby Rainey CB Trevin Wade, WR Griff Whalen and G/C Jeremy Zuttah; Placed RB Kenneth Dixon, G/T Alex Lewis, LB Albert McClellan, G Nico Siragusa, WR Tim White and CB Tavon Young on Injured Reserve; Traded a 2018 conditional seventh-round pick to Arizona in exchange for G/C Tony Bergstrom.
- Sept. 2: Waived the following players: WR Quincy Adeboyejo, LB Boseko Lokombo, TE Ryan Malleck, WR Chris Matthews, RB Taquan Mizzell, FB Ricky Ortiz, ILB Donald Payne, CB Reggie Porter, G Maurquice Shakir, G/C Matt Skura and QB Josh Woodrum; Waived (injured) OLB Brennen Beyer, CB Robertson Daniel and T Stephane Nembot (who all revertd to Injured Reserve); Placed CB Brandon Boykin on Injured Reserve; Traded an undisclosed draft pick to Jacksonville in exchange for C Luke Bowanko.
- Sept. 3: Signed the following players to the practice sqaud: WR Quincy Adeboyejo, LB Boseko Lokombo, TE Ryan Malleck, FB Ricky Ortiz, CB Reggie Porter and G Maurquice Shakir.
- Sept. 4: Placed CB Maurice Canady on Injured Reserve; Re-signed WR Chris Matthews.
- Sept. 5: Signed RB Alex Collins, CB Tony McRae and G/C Matt Skura to the practice squad.
- Sept. 6: Reached an injury settlement with OLB Brennen Beyer.
- Sept. 7 Reached an injury settlement with CB Robertson Daniel.
- Sept. 12: Waived TE Ryan Malleck from the practice squad and re-signed QB Josh Woodrum to the practice squad.
- Sept. 14: Placed RB Danny Woodhead on Injured Reserve and signed RB Jeremy Langford from the practice squad to the active roster.
- Sept. 17: Placed CB Sheldon Price on Injured Reserve and waived RB Jeremy Langford; Signed Alex Collins and CB Tony McRae from the practice sqaud to the 53-man roster.
- Sept. 18: Signed S Ronald Martin to the practice squad.
- Sept. 19: Placed LB Bam Bradley and G Marshal Yanda on Injured Reserve; Signed G/C Matt Skura from the practice sqaud and T Dieugot Joseph off Chicago's practice squad to the 53-man roster; Re-signed RB Jeremy Langford to the practice squad; Signed LB Nicholas Grigsby and G Arie Kouandjio to the practice squad.
- Sept. 20: Signed CB Josh Thornton to the practice squad after CB Reggie Porter was signed to Cleveland's active roster.
- Sept. 21: Placed RB Jeremy Langford on Practice Squad Injured Reserve and signed RB John Crockett to the practice squad.
- Sept. 26: Waived OLB Boseko Lokombo from the practice squad.
- Sept. 27: Reached an injury settlement with RB Jeremy Langford; Re-signed TE Ryan Malleck to the practice squad; Placed DE Brent Urban on Injured Reserve and signed LB Jonathan Freeny to the 53-man roster.
- Oct. 3: Placed FB Ricky Ortiz on practice squad Injured Reserve and waived CB Josh Thornton from the practice squad; Signed TE Gabe Holmes and CB Stanley Jean-Baptiste to the practice squad. (The team later reached an injury settlement with Ortiz.)
- Oct. 10: Terminated the practice squad contracts of TE Ryan Malleck and CB Ronald Martin; Waived T Dieugot Joseph; Signed DT Kapron Lewis-Moore and C Derrick Nelson to the practice squad and re-signed RB Bobby Rainey to the active roster.
- Oct. 12: Terminated the practice squad contract of C Derrick Nelson and resigned T Dieugot Joseph to the practice squad.
- Oct. 17: Terminated the contract of LB Jonathan Freeny and signed free agent LB Steven Johnson.
- Oct. 19: Terminated the contract of vested veteran G Tony Bergstrom and resigned WR Griff Whalen; Terminated CB Sheldon Price from Injured Reserve.
- Oct. 21: Waived CB Tony McRae and re-signed G Tony Bergstrom to the active roster.
- Oct. 23: Terminated the contract of vested veteran G Tony Bergstrom and signed TE Gavin Escobar to the active roster.
- Oct. 24: Waived TE Gabe Holmes from the practice squad and re-signed WR Kenny Bell to the practice squad.
- Oct. 31: Terminated the contract of vested veteran WR Griff Whalen; Signed G
 Maurquice Shakir from the practice squad to the active roster; Signed G Jason
 King and T Steven Moore to the practice squad following the Shakir move and
 T Arie Kouandijo being signed to Washington's active roster on Oct. 28.
- Nov. 3: Waived (injured) WR Chris Matthews, who reverted to Injured Reserve but then reached an injury settlement, and activated CB Maurice Canady from Injured Reserve-Designated for Return.
- Nov. 13: Waived veteran RB Bobby Rainey after being awarded G/T Andrew Donnal off waivers from the LA Rams.
- Nov. 14: Waived G Jason King from the practice squad and re-signed FB Ricky Ortiz to the practice squad.
- Nov. 18: Waived TE Gavin Escobar and activated RB Danny Woodhead from Injured Reserve - Designated for Return.
- Nov. 29: Signed ILB Darnell Sankey to the practice squad after ILB Nicholas Grigsby was signed to New England's active roster.
- Dec. 5: Placed CB Jimmy Smith on Injured Reserve; Activated CB Stanley Jean-Baptiste from the practice squad to the 53-man roster and re-signed CB Robertson Daniel to the practice squad.

(Bold denotes first time player has joined the Ravens.)

2017 STATISTICS

WON 7, LOST 6			* RUSHING	No. Yds Avg Long TD
09/10 W 20- 0	at Cincinnati	55,254	Collins	162 825 5.1 50 5
09/17 W 24-10	Cleveland	70,605	Allen	127 447 3.5 37 4
09/24 L 7-44	at Jacksonville	84,592	West	39 138 3.5 13 2
10/01 L 9-26	Pittsburgh	71,126	Flacco	17 53 3.1 25 0
10/08 W 30-17	at Oakland	54,980	Woodhead	11 44 4.0 10 0
10/15 L 24-27 OT	Chicago	70,616	Campanaro	4 33 8.3 19 0
10/22 L 16-24	at Minnesota	66,751	Wallace	1 4 4.0 4 0
10/26 W 40- 0	Miami	70,408	Mayle	2 2 1.0 2t 1
11/05 L 20-23	at Tennessee	67,322	Rainey	1 2 2.0 2 0
11/19 W 23- 0	at Green Bay	77,945	M. Williams	1 2 2.0 2 0
11/27 W 23-16	Houston	70,357	Mallett	4 -38 0 0
12/03 W 44-20	Detroit	70,500	C. Moore	2 -9 -4.5 -4 0
12/10 L 38-39	at Pittsburgh	60,069	TEAM	371 1538 4.1 50 12
12/17	at Cleveland		OPPONENTS	362 1411 3.9 58 11
12/23	Indianapolis		* RECEIVING	No. Yds Avg Long TD
12/31	Cincinnati		Watson	45 347 7.7 33 3
	Balt.	Opp.	Allen	44 236 5.4 20 2
TOTAL FIRST DOWN	IS 246	242	Maclin	39 418 10.7 48t 3
Rushing	86	72	Wallace	37 559 15.1 66 3
Passing	132	145	Boyle	22 161 7.3 14 0
Penalty	28	25	Woodhead	18 120 6.7 22 0
3rd Down: Made	e/Att 58/176	67/180	C. Moore	15 213 14.2 30t 2
3rd Down Pct.	33.0	37.2	Collins	13 121 9.3 37 0
4th Down: Made	e/Att 8/12	4/12	Campanaro	13 99 7.6 18 0
4th Down Pct.	66.7	33.3	M. Williams	13 80 6.2 17 0
POSSESSION AVG.	29:42	30:18	Perriman	7 54 7.7 14 0
TOTAL NET YARDS	3875	4280	Rainey	5 18 3.6 12 0
Avg. Per Game	298.1	329.2	Whalen	4 23 5.8 9 0
Total Plays	835	853	Matthews	3 25 8.3 12 0
Avg. Per Play	4.6	5.0	Ricard	3 10 3.3 6t 2
NET YARDS RUSHIN		1411	West	2 23 11.5 15 0
Avg. Per Game	118.3	108.5	TEAM	283 2507 8.9 66 15
Total Rushes	371	362	OPPONENTS	274 3118 11.4 57 14
NET YARDS PASSIN		2869	* INTERCEPTIONS	No. Yds Avg Long TD
Avg. Per Game	179.8	220.7	Weddle	5 72 14.4 45t 1
Sacked/Yards I		36/249	J. Smith	3 58 19.3 50t 1
Gross Yards	2507	3118	Carr	3 57 19.0 33 0
Att./Completic		455/274	Mosley	2 94 47.0 63t 1
Completion Pct		60.2	Humphrey	2 33 16.5 18 0
Had Intercepte		20	Webb	2 10 5.0 10 0
PUNTS/AVERAGE	69/45.6	62/45.3	Bowser	1 27 27.0 27 0
NET PUNTING AVG.		62/40.4	Jefferson	1 13 13.0 13 0
PENALTIES/YARDS	74/620	82/693	Levine	1 8 8.0 8 0
FUMBLES/BALL LOS		18/9	TEAM	20 372 18.6 63t 3
TOUCHDOWNS	34	26	OPPONENTS	12 251 20.9 90t 1
Rushing	12	11	* PUNTING	No. Yds Avg Net TB In Lg B
Passing	15	14	Koch	69 3146 45.6 41.3 3 33 67 0
Returns	7	1	TEAM	69 3146 45.6 41.3 3 33 67 0
* SCORE BY PERIC	DDS Q1 Q2 Q3	Q4 OT PTS	OPPONENTS	62 2806 45.3 40.4 1 12 67 0
TEAM	40 114 46	118 0 318	* PUNT RETURNS	Ret FC Yds Avg Long TD
OPPONENTS	43 81 56	63 3 246	Campanaro	19 15 249 13.1 77t 1
* SCORING I	D-Ru-Pa-Rt K-PAT	FG S PTS	Rainey	2 0 22 11.0 13 0
Tucker	0 0 0 0 31/31	27/30 0 112	Webb	2 8 7 3.5 7 0
Allen	6 4 2 0	0 36	Whalen	1 1 2 2.0 2 0
Collins	5 5 0 0	0 30	TEAM	24 24 280 11.7 77t 1
Maclin	3 0 3 0	0 18	OPPONENTS	27 14 233 8.6 46 0
C. Moore	3 0 2 1	0 18	* KICKOFF RETURNS	No. Yds Avg Long TD
Wallace	3 0 3 0	0 18	Rainey	11 338 30.7 96t 1
Watson	3 0 3 0	0 18	C. Moore	10 222 22.2 35 0
Ricard	2 0 2 0	0 12	Campanaro	3 86 28.7 40 0
J. Smith	2 0 0 2	0 12	Collins	2 50 25.0 27 0
West	2 2 0 0	0 12	Mayle	2 43 21.5 29 0
Campanaro	1 0 0 1	0 6	TEAM	28 739 26.4 96t 1
Mayle	1 1 0 0	0 6	OPPONENTS	27 487 18.0 37 0
Mosley	1 0 0 1	0 6	* FIELD GOALS	1-19 20-29 30-39 40-49 50+
Rainey	1 0 0 1	0 6	Tucker	0/0 7/7 6/6 9/10 5/7
Weddle	1 0 0 1	0 6	TEAM	0/0 7/7 6/6 9/10 5/7
Boyle	0 0 0 0	0 2	OPPONENTS	0/0 7/7 0/0 9/10 3/7
		27/30 0 318		(58N, 28G)()(62N, 42G)(22G, 21G,
		23/26 0 246		(58N, 28G)()(62N, 42G)(22G, 21G, (48G, 57G, 47G)(55G, 48G, 46B)(30G,
	e, TEAM 1-3, OPPOI			(53G,31G,49G)(38G,46G,51G)(47G)
				45G,29G)(31G,49G,44N)(32G)(24G,
	erson 2.5, Webb 2			43G,34G,32G)(50N)(48G)()(25G,
	osiey I, Unwuasor 0.5, TEAM 36, OP 1		36G,37G)(43N)(52G	, 130, 240, 400)
weddie I, DaVlS	U.J, IEAM 30, OP	FONENIS 24		

* PASSING	Att	Cmp	Yds	Cmp%	Yds/Att	TD	TD%	Int	Int%	Long	SK/Lost	Rating
Flacco	422	272	2413	64.5	5.72	13	3.1	12	2.8	66	24/170	78.0
Mallett	16	9	56	56.3	3.50	2	12.5	0	0.0	12	0/0	103.1
Koch	2	2	38	100.0	19.00	0	0.0	0	0.0	22	0/0	118.8
TEAM	440	283	2507	64.3	5.70	15	3.4	12	2.7	66	24/170	79.4
OPPONENTS	455	274	3118	60.2	6.85	14	3.1	20	4.4	57	36/249	72.8



2017 DEFENSIVE STATISTICS

from Press Box Stats

Name	Total	Solo	Assists	Sacks	Yds.	INT	Yds.	PD	FF	FR
Mosley, C.J.	115	81	34	1	13	2	94	3	2	3
Onwuasor, Patrick	69	51	18	1	1	0	0	2	1	1
Jefferson, Tony	66	45	21	2.5	13.5	1	13	1	0	0
Weddle, Eric	58	45	13	1	7	5	72	7	2	0
Carr, Brandon	46	40	6	0	0	3	57	8	0	0
Judon, Matthew	46	40	6	6	54	0	0	2	2	1
Pierce, Michael	43	29	14	1	5	0	0	0	0	2
Suggs, Terrell	41	31	10	11	71.5	0	0	4	4	0
Webb, Lardarius	36	34	2	2	13	2	10	4	1	0
Humphrey, Marlon	30	26	4	0	0	2	33	8	0	0
Smith, Jimmy	28	26	2	0	0	3	58	9	0	1
Henry, Willie	27	19	8	2.5	15	0	0	5	0	1
Williams, Brandon	23	15	8	0	0	0	0	1	0	0
Davis, Carl	17	11	6	0.5	7	0	0	0	0	0
Smith, Za'Darius	17	10	7	1.5	15	0	0	1	0	0
Levine Sr., Anthony	13	11	2	3	21	1	8	2	0	0
Canady, Maurice	9	6	3	0	0	0	0	0	0	0
Bowser, Tyus	8	7	1	3	13	1	27	3	0	0
Correa, Kamalei	8	6	2	0	0	0	0	1	0	0
Williams, Tim	6	5	1	0	0	0	0	0	0	0
Ricard, Patrick	5	3	2	0	0	0	0	0	0	0
Wormley, Chris	5	5	0	0	0	0	0	0	0	0
Kaufusi, Bronson	4	1	3	0	0	0	0	0	0	0
Urban, Brent	4	3	1	0	0	0	0	1	0	0
Clark, Chuck	3	3	0	0	0	0	0	1	0	0
Hill, Jaylen	1	1	0	0	0	0	0	1	0	0
Totals	728	554	174	36	249	20	372	64	12	9



2017 SPECIAL TEAMS TACKLES

from Press Box Stats

Name	Total	Solo	Assists	FF	FR	Blocked Kicks
Levine Sr., Anthony	9	5	4	0	0	0
Allen, Javorius	7	6	1	0	0	0
Correa, Kamalei	7	4	3	0	0	0
Mayle, Vince	7	7	0	0	0	0
Clark, Chuck	5	5	0	0	0	0
Matthews, Chris	4	4	0	0	0	0
Canady, Maurice	3	3	0	0	0	0
Judon, Matthew	3	1	2	0	0	0
Bowser, Tyus	2	2	0	0	0	0
Freeny, Jonathan	2	2	0	0	0	0
Johnson, Steven	2	1	1	0	0	0
Onwuasor, Patrick	2	2	0	0	0	0
Tucker, Justin	2	2	0	0	0	0
Cox, Morgan	1	1	0	0	0	0
Kaufusi, Bronson	1	1	0	0	0	0
McRae, Tony	1	1	0	0	0	0
Moore, Chris	1	1	0	0	0	0
Webb, Lardarius	1	1	0	0	0	0
Totals	60	49	11	0	0	0



2017 SINGLE-GAME BESTS

Tackles: 14 by C.J. Mosley at Pit. (12/10)

Sacks: 2 by three different players; last by Terrell Suggs vs. Hou. (11/27)

Interceptions: 1 by nine different players; last by Marlon Humphrey and Eric Weddle vs. Det. (12/3)

Passes Defensed: 4 by Brandon Carr vs. Cle. (9/17)

Forced Fumbles: 1 by six different players; last by Matthew Judon at Pit. (12/10)
Fumble Recoveries: 1 by six different players; last by Willie Henry vs. Det. (12/3)
Special Teams Tackles: 3 by Javorius Allen at Pit. (12/10) and Chris Matthews vs. Chi. (10/15)

BALTIMORE RAVENS 2017 REGULAR SEASON GAME BY GAME OFFENSIVE STATISTICS																
Game	9/10 at Cin.	9/17 vs. Cle.	9/24 at Jax.	10/1 vs. Pit.	10/8 at Oak.	10/15 vs. Chi.	10/22 at Min.	10/26 vs. Mia.	11/5 at Ten.	11/19 at GB	11/27 vs. Hou.	12/3 vs. Det.	12/10 at Pit.	12/17 at Cle.	12/23 vs. Ind.	12/31 vs. Cin.
	20	24	7	9	30	24	16		20		23		38			
Points		7														
1st Qtr	3 14	14	0	0	14 10	0	3	7	3	6	0	3 17	0 14			
2nd Qtr																
3rd Qtr	3	0	0	9	0	7	3	0	0		0	0	17			
4th Qtr	0	3	7	0	6	14	7		14			24	7			
Overtime	0	0	0	0	0	0	0		0			0	0			
TDs (Ru-P-Ret)	1-1-0	1-2-0	0-1-0	0-1-0	2-0-1	0-0-2	0-1-0		0-2-0			2-2-1	3-2-0			
PATs (M/A)	2/2	3/3	1/1	0/0	3/3	1/1	1/1		2/2				5/5			
2PT Convs (M/A)	0/0	0/0	0/0	0/1	0/0	1/1	0/0		0/0		0/0	0/0	0/0			
FGs (M/A)	2/2	1/2	0/0	1/2	3/3	3/3	3/3		2/2				1/1			
Safeties	0	0	0	0	0	0	0		0		0		0			
First Downs	17	24	12	18	19	16	16		24			24	26			
Rushing	8	7	6	4	11	5	4	9	4	4	7	8	9			
Passing	5	16	4	14	8	9	10		19		7	13	13			
Penalty	4	1	2	0	0	2	2		1	3	3		4			
3rd Down Conv (M/A)	6/14	4/11	3/11	5/13	7/14	3/18	6/16		6/16		3/14	5/12	4/10			
3rd Down Conv Pct	43%	36%	27%	39%	50%	17%	38%	23%	38%	21%		42%	40%			
4th Down Conv (M/A)	0-0	0/0	0/1	0/2	0/0	1/1	1/1	0/0	3/4	1/1	2/2	0/0	0/0			
4th Down Conv Pct	0%	0%	0%	0%	0%	100%	100%	0%	75%	100%	100%	0%	0%			
Total Net Yards	268	337	186	288	365	291	208		341	219		370	413			
Total Off. Plays	60	68	54	68	65	70	64		77		65	63	62			
Avg. Gain Per Play	4.5	5.0	3.4	4.2	5.6	4.2	3.3		4.4				6.7			
Net Yards Rushing	157	136	134	82	143	125	64	174	73		139	101	152			
Total Rushing Plays	42	32	25	15	39	26	20		22			27	26			
Avg. Gain Per Rush	3.7	4.3	5.4	5.5	3.7	4.8	3.2		3.3			3.7	5.8			
Net Yards Passing	111	201	52	206	222	166	144		268		155	269	261			
Times Sacked	1	2	2	4	0	3	5	0	2		1	0	1			
Yards Lost on Sacks	10	16	12	29	0	14	42		9			0	8			
Gross Yards Passing	121	217	64	235	222	180	186		277	183		269	269			
Pass Attempts	17	34	27	49	26	41	39		53				35			
Pass Completions	9	25	14	31	19	24	27	13	35	22	21	23	20			
Completion Pct	52.9%	73.5%	51.9%	63.3%	73.1%	58.5%	69.2%		66.0%	78.6%	63.6%	63.9%	57.1%			
Avg. Gain Per Pass	6.2	5.6	1.8	3.9	8.5	3.8	3.3		4.9				7.3			
Interceptions	1	1	2	2	0	2	0		2		0		1			
Fumbles / Fum. Lost	1/0	1/1	1/1	3/1	1/0	1/1	3/0		1/0			1/0	2/0			
Penalties	11	7	10	6	1	8	3		6		7	2	5			
Penalty Yards	85	45	88	55	5	69	15		39		89	25	35			
Punts	6	5	7	5	3	7	6	5	4	7	6	5	3			
Gross Punting Average	41.7	47.0	44.4	44.4	39	55.0	48.2		45.0	41.4	51.3		41.7			
Touchbacks	0	1	1	0	0	0	0	0	0	1	0	0	0			
Inside20	2	4	1	2	1	2	1	4	2	5	5	2	2			
Punts Blocked	0	0	0	0	0	0	0		0							
Net Punting Average	39.3	43	41.3	41.4	36.7	48.9	34.3		39.5				42.3			
Punt Returns	3	3	0	1	2		0	3	2			3				
Punt Return Yards	23	19	0	0	19	132	0		22				0			
Punt Return Avg.	7.7	6.3	0.0	0.0	9.5	26.4	0.0		11.0				0.0			
Fair Catches	1	1	2	1	1	2	1	4	1	4			2			
Kickoff Returns	0	0	0	4	0	5	5		1				6			
Kickoff Return Yards	0	0	0	96	0	191	113	26	22	35	50	80	126			
Kickoff Return Avg.	0.0	0.0	0.0	24.0	0.0	38.2	22.6	26.0	22.0	35.0	25.0	26.7	21.0			
			25:57	24:31	33:43	31:09		31:14	32:22	30:03	29:44	29:51	26:10			

BALTIMORE RAVENS 2017 REGULAR SEASON GAME BY GAME DEFENSIVE STATISTICS

0	040 @ 01-	047 01-	0/04 @ 1	40/4 ··· Di	40/0 @ 0-1-	40/45 Ob!	40/00 @ 11/	40/00 181-		4440 @ 00	44/07	40/0 · · · · D · ·	40/40 @ Bit	40/47 @ 01-	40/00	40/04 0!:-
Game	9/10 @ Cin.	9/17 vs. Cle.	9/24 @ Jax. 44	10/1 vs. Pit.	10/8 @ Oak.	10/15 vs. Chi.	10/22 @ Min. 24	10/26 vs. Mia.	11/5 vs. Ten. 23	11/19 @ GB 0	11/27 vs. Hou.	12/3 vs. Det.	12/10 @ Pit. 39	12/17 @ Cle.	12/23 vs. Ind.	12/31 VS. CIN.
Points	0	0	10	3	3	0	3	0	10	0	7	0	7			
1st Qtr	0	7					_	0			3	0				
2nd Qtr	0	3	13 14	16 0	7	10 7	6	0	6	0	3	13	13 0			
3rd Qtr			14							0						
4th Qtr	0	0	,	7	0	7	6	0	7	0	3	7	19 0			
Overtime			0	0	0		0	0	0	0	0	0				
TDs (Ru-P-Ret)	0-0-0	0-1-0	1-4-0	2-1-0	1-1-0	0-2-1	1-0-0	0-0-0	1-2-0	0-0-0	1-0-0	2-1-0	2-2-0			
PATs (M/A)	0-0	1-1	5-5	2-2	2-2	3-3	0-1	0-0	2-3	0-0	1-1	2-3	3-3			
2PT Convs (M/A)	0-0	0-0	0-0	0-1	0-0	0-0	0-0	0-0	0-0	0-0	0-0	0-0	0-1			
FGs (M/A)	0-0	1-1	3-3	2-3	1-1	2-2	6-6	0-1	1-1	0-0	3-3	0-1	4-4			
Safeties	0	0	0	0	0	0	0	0-0	0	0	0	0	0			
First Downs	14	20	24	22	15	18	17	13	14	16	20	18	31			
Rushing	3	6	7	10	7	10	5	3	3	5	4	3	6			
Passing	8	12	13	10	8	5	11	9	10	11	11	14	23			
Penalty	3	2	4	2	0	3	1	1	1	0	5	1	2			
3rd Down Conv (M/A)	4-13	2-12	3-12	7-15	6-12	5-17	7-15	4-15	3-11	4-13	6-14	4-13	12-18			
3rd Down Conv Pct	30.8%	16.7%	25%	47%	50%	29%	47%	27%	27%	31%	43%	31%	67%			
4th Down Conv (M/A)	0-1	1-2	2-2	0-0	0-1	0-0	0-0	0-2	0-0	1-4	0-0	0-0	0-0			
4th Down Conv Pct	0%	50%	100%	0%	0%	0%	0%	0%	0%	25%	0%	0%	0%			
Total Net Yards	221	386	410	381	245	342	357	196	257	265	303	372	545			
Total Off. Plays	58	66	68	73	54	75	64	66	52	67	64	61	85			
Avg. Gain Per Play	3.8	5.8	6.0	5.2	4.5	4.6	5.6	3.0	4.9	4.0	4.7	6.1	6.4			
Net Yards Rushing	77	93	166	173	108	231	169	45	71	75	66	78	59			
Total Rushing Plays	22	21	35	42	25	54	33	19	21	25	25	24	16			
Avg. Gain Per Rush	3.5	4.4	4.7	4.1	4.3	4.3	5.1	2.4	3.4	3.0	2.6	3.3	3.7			
Net Yards Passing	144	293	244	208	137	111	188	151	186	190	237	294	486			
Times Sacked	5	3	0	1	3	4	0	3	3	6	2	3	3			
Yards Lost on Sacks	26	7	0	8	22	23	0	25	32	49	15	22	20			
Gross Yards Passing	170	300	244	216	159	134	188	176	218	239	252	316	506			
Pass Attempts	31	42	33	30	26	17	31	44	28	36	37	34	66			
Pass Completions	16	20	20	18	13	9	20	25	19	21	22	27	44			
Completion Pct	51.6%	47.6%	60.6%	60.0%	50.0%	52.9%	64.5%	56.8%	67.9%	58.3%	59.5%	79.4%	66.7%			
Avg. Gain Per Pass	4.0	6.5	7.4	6.7	4.7	5.3	6.1	3.2	6.0	4.5	6.1	7.9	7.0			
Interceptions	4	4	0	1	0	0	1	2	1	3	2	2	0			
Fumbles / Fum. Lost	1-1	2-1	0-0	1-0	1-1	4-2	0-0	0-0	0-0	4-2	2-1	2-1	1-0			
Penalties	9	11	9	8	3	5	4	7	3	5	6	6	6			
Penalty Yards	66	65	70	60	24	44	47	43	39	53	36	45	101			
Punts	5	4	3	4	4	9	2	8	5	5	4	6	3			
Gross Punting Average	42.4	52.3	50.0	37.5	49.3	46.7	46.0	41.0	51.2	40.4	43.5	45.8	47.0			
Touchbacks	0	0	0	0	1	0	0	0	0	0	0	0	0			
Inside20	1	0	1	1	0	3	0	0	3	1	1	1	0			
Punts Blocked	0	0	0	0	0	0	0	0	0	0	0	0	0			
Net Punting Average	37.8	47.5	50.0	37.5	39.5	32.0	46.0	39.9	46.8	34.8	43.5	41.2	47.0			
Punt Returns	3		2	2	1	4	3	2	2	2	2	2	1			
Punt Return Yards	14		2	15	7	43	83	5	22	9	21	14	-2			
Punt Return Avg.	4.7	0.0	1.0	7.5	7.0	10.8	27.7	2.5	11.0	4.5	10.5	7.0	-2.0			
Fair Catches	2		1	1	0	0	0	0	1	2	3	2	1			
Kickoff Returns	1	1	1	2	1	5	1	1	1	2	3	2	6			
Kickoff Return Yards	11	18	12	36	31	105	20	15	4	48	67	42	78			
Kickoff Return Avg.	11.0		12.0	18.0	31.0	21.0	20.0	15.0	4.0	24.0	22.3	21.0	13.0			
Time of Possession	26:00	26:36	34:03	35:29	26:17	36:45	32:01	28:46	27:38	29:57	30:16	30:09	33:50			