

# MIAMI DOLPHINS WEEKLY RELEASE

### WEEK 9

OAKLAND RAIDERS (3-5) AT MIAMI DOLPHINS (4-3) SUNDAY, NOV. 5, 2017 I 8:30 PM ET I HARD ROCK STADIUM | MIAMI GARDENS, FLA.





### 2017 MIAMI DOLPHINS SCHEDULE

### IMPORTANT DATES

JANUARY 15, 2018

Deadline for underclassmen to declare for the NFL draft

#### JANUARY 28, 2018 Pro Bowl Orlando, Fla.

Oriando, Fia

FEBRUARY 4, 2018

Super Bowl LII Minneapolis, Minn.

MARCH 14, 2018

2018 League Year Begins

APRIL 26-28, 2018 2018 NFL Draft Arlington, Texas

### PRESEASON

DATE	OPPONENT	STADIUM	TIME/ RESULT	NETWORK	RADIO	PRESENTING SPONSOR	GIVEAWAY
Thurs., Aug. 10	Atlanta Falcons	Hard Rock Stadium	W, 23-20	WFOR CBS4	560 WQAM KISS 99.9	<b>ANR</b>	
Thurs., Aug. 17	Baltimore Ravens	Hard Rock Stadium	L, 7-31	WFOR CBS4	560 WQAM KISS 99.9	Bank America's Most Convenient Bank*	
Thurs., Aug. 24	at Philadelphia Eagles	Lincoln Financial Field	L, 31-38	WFOR CBS4	560 WQAM KISS 99.9		
Thurs., Aug. 31	at Minnesota Vikings	U.S. Bank Stadium	W, 30-9	WFOR CBS4	560 WQAM KISS 99.9		

### **REGULAR SEASON**

DATE	OPPONENT	STADIUM	TIME/ RESULT	NETWORK	RADIO	PRESENTING SPONSOR	GIVEAWAY
	BYE WEEK						
Sun., Sept. 17	at Los Angeles Chargers	StubHub Center	W, 19-17	CBS	560 WQAM KISS 99.9		
Sun., Sept. 24	at New York Jets	MetLife Stadium	L, 6-20	CBS	560 WQAM KISS 99.9		
Sun., Oct. 1	New Orleans Saints	Wembley Stadium (London)	L, 0-20	FOX	560 WQAM KISS 99.9		
Sun., Oct. 8	Tennessee Titans	Hard Rock Stadium	W, 16-10	CBS	560 WQAM KISS 99.9	COMPRESENT OF MAAN HEALTH SYSTEM	Co-Branded Cancer Awareness Wristbands
Sun., Oct. 15	at Atlanta Falcons	Mercedes-Benz Stadium	W, 20-17	CBS	560 WQAM KISS 99.9		
Sun., Oct. 22	New York Jets	Hard Rock Stadium	W, 31-28	FOX	560 WQAM KISS 99.9		
Thurs., Oct. 26	at Baltimore Ravens	M&T Bank Stadium	L, 0-40	CBS/NFLN/ Amazon	560 WQAM KISS 99.9		
Sun., Nov. 5	Oakland Raiders	Hard Rock Stadium	8:30 p.m.	NBC	560 WQAM KISS 99.9	AQUAFINA.	
Mon., Nov. 13	at Carolina Panthers	Bank of America Stadium	8:30 p.m.	ESPN	560 WQAM KISS 99.9		
Sun., Nov. 19	Tampa Bay Buccaneers	Hard Rock Stadium	TBD	FOX	560 WQAM KISS 99.9	<b>Publix</b>	Co-Branded Sunglasses & Sunglass Pouch
Sun., Nov. 26	at New England Patriots	Gillette Stadium	1 p.m.*	CBS	560 WQAM KISS 99.9		
Sun., Dec. 3	Denver Broncos	Hard Rock Stadium	1 p.m.*	CBS	560 WQAM KISS 99.9	ARP Foundation	Co-Branded "Go Fins" Rollabanna
Mon., Dec. 11	New England Patriots	Hard Rock Stadium	8:30 p.m.	ESPN	560 WQAM KISS 99.9	Hard Rock Hotel	
Sun., Dec. 17	at Buffalo Bills	New Era Field	1 p.m.*	CBS	560 WQAM KISS 99.9		
Sun., Dec. 24	at Kansas City Chiefs	Arrowhead Stadium	1 p.m.*	CBS	560 WQAM KISS 99.9		
Sun., Dec. 31	Buffalo Bills	Hard Rock Stadium	1 p.m.	CBS	560 WQAM KISS 99.9		

\* Game subject to flex scheduling All times EASTERN







All Dolphins games can be heard on 560 WQAM and Kiss 99.9, the flagship stations of the Miami Dolphins Radio Network, Dolphins.com and throughout South and Central Florida on stations that make up The Miami Dolphins Radio Network. In addition to the game broadcasts, the stations will feature expanded pre-, halftime and postgame shows. Dolphins fans who tune into Miami's Sportsradio 560 WQAM will have the opportunity to listen to live broadcasts of Head Coach Adam Gase's day-after game press conferences and "Dolphins Friday," a day of Dolphins' centric-content on the station featuring interviews with players, coaches, and team executives. Fans can also listen to the Dolphins in Spanish on Univision Deportes Radio WQBA 1140 AM.

### 2017 AFC EAST STANDINGS

TEAM	w	L	РСТ	PF	PA
Patriots	6	2	.750	216	179
Bills	5	2	.714	153	115
Dolphins	4	3	.571	92	152
Jets	3	5	.375	157	186



### WEEK 9: OAKLAND RAIDERS TABLE OF CONTENTS

MEDIA INFORMATION	2-3
DOLPHINS EN ESPAÑOL	4
TEAM NOTES	5
OFFENSE NOTES	6-7
DEFENSE NOTES	8-9
SPECIAL TEAMS NOTES	10
WHAT TO LOOK FOR IN 2017	11-12
THE DOLPHINS VS. THE RAIDERS	13-15
THE LAST MEETING VS. THE RAIDERS	16
FREE AGENCY TRACKER	17
2017 DRAFT CLASS	18
HARD ROCK STADIUM MODERNIZATION	19-22
MIAMI DOLPHINS IN THE COMMUNITY	23-26
DOLPHINS RADIO	27
HALL OF FAME DE/LB JASON TAYLOR	28
DEPTH CHART	29
PROJECTED CONTRIBUTORS	30-31
TRANSACTIONS	32-33
NUMERICAL ROSTER	34
ALPHABETICAL ROSTER	35
POSITIONAL ROSTER/PRONUNCIATIONS	36
HOW THEY WERE ACQUIRED	37
2017 GAME RECAPS	38-44
SUPPLEMENTAL STATISTICS	45-58
THE LAST TIME IT HAPPENED	59-64
LAST WEEK'S GAME BOOK	65-80
2017 NFL STANDINGS	81

#### MIAMI DOLPHINS MEDIA WEBSITE

media.miamidolphins.com

The Miami Dolphins media website features everything a media member needs to cover the team. Visitors can find transcripts, press releases, weekly releases, credentials, notes, gamebooks, flip cards an archive of old media guides and gamebooks and more by visiting <u>media.miamidolphins.com</u>.



#### WEEKLY MEDIA SCHEDULE: WEEK 9 VS. OAKLAND TUE WED THU FRI SAT SUN MON 6 3 Head Coach Adam Gase 11:55 a.m. (media work room) TBD No media availability **Coordinators** Practice\* No media availability <u>Week 9</u> 12:05 p.m. - 1:10 p.m. 11:30 a.m. (media work vs. Oakland 8:30 p.m. TV - NBC room) Practice\* 1:15 - 3 p.m. Players (open locker Head Coach Adam Gase room) Following Practice <u>Players (open locker room)</u> Following Practice 12:15 p.m. (media work room) Head Coach Adam Gase QB Jay Cutler & <u>Practice\*</u> 1:10 - 2:50 p.m. Following practice (media <u>DT Ndamukong Suh</u> Following practice at podium (interview room in lobby) work room) Players (open locker <u>Conference Calls</u> 10:30 a.m. - Raiders Head Coach Jack Del Rio <u>room)</u> Following Practice

#### \* Practice will be open to media for approximately 30 minutes

#### **DOLPHINS ON THE AIR**

Television:	WTVJ-TV (NBC 6 - Miami-Ft. Lauderdale) WPTV-TV (West Palm Beach) WBBH-TV (Ft. Myers)		
Broadcasters:	Al Michaels - Play-By-Play	NIGHT	
	Cris Collinsworth - Color Analyst		
	Michele Tafoya - Sideline		
Local Radio:	Dolphins Radio Network KISS 99.9-FM WQAM 560-AM	=≣≣ <mark>560</mark> WQAM	
Broadcasters:	Jimmy Cefalo - Play-By-Play	SPORTS RADIO	
	Bob Griese - Color Analyst		
	Joe Rose - Color Analyst	99.9	
	Kim Bokamper - Sideline	NEW COUNTRY	
Spanish Radio:	Dolphins Spanish Radio WQBA-1140 AM		
Broadcasters:	Raul Striker Jr Play-By-Play		
	Eduardo Martell - Color Analyst	FT. LAUDERDALE HOLLYWOOD MIAMI	
National Radio:	Westwood One		
Broadcasters:	Kevin Kugler - Play-By-Play	Westwood One	
	Jason Taylor - Color Analyst	Westwood One	

### **PREGAME/IN-GAME ENTERTAINMENT**



Presenting Sponsor: Aquafina

National Anthem: Darius Rucker, multi-platinum country artist, songwriter and GRAMMY award winner

Youth Tradition National Anthem Team: Red Zone Sports Flag Football Colors Presented By: The Joint Service Color Guard of the United States Southern Command, headquartered in Miami, Fla.

Military Unit of the Game: In recognition of Veterans Day on November 11th, the Miami Dolphins welcome 200 service members from all five branches of the military to today's game as our guests.

Everyday Hero: 1st Class Petty Officer Milton A. Kaplan

Alumni Captain: Dwight Stephenson

Pregame Activities: Cheerleader Performance

Halftime Entertainment: Aquafina Halftime Show: A Salute to America Laser Light Show featuring DJ Irie and Retired Naval Petty Officer, 1st Class, Generald Wilson



#### JASON JENKINS

Sr. Vice President, Communications & Community Affairs

O: 954-452-7174 JJenkins@dolphins.com

MATT

Football

TAYLOR

Sr. Director of Corporate Communications Communications Manager

THERESA

GARNER



BRETT BRECHEISEN Football Communications

Football

COMMUNICATIONS DEPARTMENT



Communications Manager



GAYLE BADEN Communications Coordinator



SYDNEY WADE Communications Coordinator





RYAN MURPHY Communications Staff Assistant

O: 954-452-7114 RMurphy@dolphins.com

O: 954-452-7179 MattTaylor@dolphins.com

O: 305-943-1451 TGarner@dolphins.com

Manager O: 954-452-7190

BBrecheisen@dolphins.com

O: 954-452-7144 RSheppard@dolphins.com



### MIAMI DOLPHINS MEDIA WORKROOM ACCESS & PARKING INFORMATION FOR THE 2017 SEASON

As a reminder, the workroom for accredited media covering the Miami Dolphins is located behind the Dolphins Pro Shop at the Baptist Health Training Facility at Nova Southeastern University. Access to the media workroom is granted by the Communications Staff to members of the media upon their arrival at training camp.

Parking passes are distributed by the Communications Department. The passes **need to be clearly displayed** to gain entry into the media parking areas. Media parking is available at the Nova Southeastern University Medical School garage (HPD Garage), which is next to the Dolphins Pro Shop, and located near the intersection of University Drive and S.W. 30th Street, between Griffin Road and I-595. Access to this garage is off University Drive and S.W. 30th Street. In the event the HPD Garage is full, the overflow media parking will be in the AUX Parking Lot next to the NOVA Softball fields.

PLEASE NOTE - ALL MEDIA ARE ASKED TO PARK ON THE SECOND FLOOR OF THE HPD GARAGE. PARKING ON THE FIRST FLOOR IS RESERVED FOR NOVA PATIENTS ONLY. THE GARAGE WILL BE MONITORED BY NOVA AND THOSE WHO PARK ON THE FIRST FLOOR WILL BE TICKETED.

PLEASE PREARRANGE ALL LIVE TRUCK PARKING through the Miami Dolphins Communications Department.

#### DIRECTIONS TO PARKING GARAGE AT NOVA SOUTHEASTERN UNIVERSITY

#### FROM I-95 OR FLORIDA'S TURNPIKE

Exit at I-595: proceed west to University Drive exit Turn left (south) onto University Drive Proceed to S.W. 30th Street (Abe Fischler Blvd.) turn left (east) Proceed past the Miami Dolphins facility to Ray Ferrero Jr. Blvd. Turn right and parking garage will be on your right.

#### UNIVERSITY DRIVE

From north of I-595 Take University Drive south past I-595 to S.W. 30th Street (Abe Fischler Blvd.) turn left (east). Proceed past the Miami Dolphins facility to Ray Ferrero Jr. Blvd. Turn right and parking garage will be on your right.

#### FROM SOUTH OF GRIFFIN ROAD

Take University Drive north past Griffin Road to S.W. 30th Street (Abe Fischler Blvd.) turn right (east) Proceed past the Miami Dolphins facility to Ray Ferrero Jr. Blvd. Turn right and parking garage will be on your right.





### **DOLPHINS EN ESPAÑOL**

## LOS DOLPHINS REGRESAN A SUNDAY NIGHT FOOTBALL

Los Miami Dolphins albergan los Oakland Raiders el domingo 5 de noviembre a las 8:30 p.m. como parte de la programación de Sunday Night Football de NBC. Es la primera apariencia de los Dolphins en Sunday Night Football desde el 26 de septiembre de 2010 cuando perdieron a los Jets de Nueva York, 31-23. Los Dolphins también jugaron el NFL Kickoff Game en 2006 el 7 de septiembre de 2006, el primer partido de temporada regular transmitida por NBC bajo la marca de Sunday Night Football.

#### LOS DOLPHINS HAN GANADO 13 DE SUS ÚLTIMOS 18

Miami ha ganado 13 de su último 18 juegos de temporada regular, remontándose a Semana 6 de la temporada de 2016.

- El equipo ha ganado durante ese lapso con tres quarterbacks titulares diferentes Ryan Tannehill, Matt Moore y Jay Cutler.
- La última vez que Miami ganó 13 de 18 partidos de temporada regular fue desde el 28 de octubre de 2001 hasta el 20 de octubre de 2002.

## ENTRE LOS MEJORES EN EL NFL DURANTE LOS PASADOS 18 PARTIDOS

El récord de 13-5 de los Dolphins durante los pasados 18 juegos clasifica el equipo entre los mejores en el NFL en ese lapso. La marca de 13-5 durante los pasados 18 partidos de temporada regular es empatada para tercer mejor en la liga.

#### LOS MEJORES RÉCORDS EN EL NFL DURANTE LOS PASADOS 18 JUEGOS

CL	EQUIPO	RÉCORD
1.	New England Patriots	15-3
2.	Kansas City Chiefs	14-4
3.	MIAMI DOLPHINS	13-5
	Dallas Cowboys	13-5
	Pittsburgh Steelers	13-5
6.	Seattle Seahawks	11-6-1

#### MARCHANDO EN HARD ROCK STADIUM

Miami no ha gastado tiempo estableciendo una ventaja en casa con las renovaciones importantes y la cubierta añadidos a Hard Rock Stadium.

- En 2016, el primer año con la cubierta, los Dolphins fueron 6-2 en casa, su mejor marca desde 2002.
- Miami tuvo una racha de cinco victorias en casa en el medio de la temporada de 2016, cual fue la racha de victorias en casa más larga desde 2001-02.
- Los Dolphins ya son 2-0 en casa este año, ganándole a Tennessee 16-0 en Semana 5 y los Jets de Nueva York en Semana 7.
- Las nueve ganadas en los últimos 11 partidos en Hard Rock Stadium crean la 11ª mejor racha en casa desde que ganaron 11 de 12 desde el 23 de septiembre de 2001 hasta el 6 de octubre de 2002.

#### 'JUICE' ACERCÁNDOSE AL RÉCORD

Receptor Jarvis Landry está acercándose al récord de NFL de más atrapadas en los primeros cuatro años de una carrera y todavía tiene nueve juegos quebrante esta temporada. Solamente necesita cinco atrapadas más para pasar el líder Anquan Boldin. Landry ya tiene el récord para más atrapadas en los primeros dos años de una carrera (194) y es empatado para los más en los primeros tres años (288).

#### MOST RECEPTIONS IN FIRST FOUR YEARS OF NFL CAREER

RNK	PLAYER	TEAM	YEARS	REC.
1.	Anquan Boldin	Arizona	2003-06	342
2.	JARVIS LANDRY	MIAMI	2014-17	338
3.	Larry Fitzgerald	Arizona	2004-07	330

#### GASE ESTABLECIÉNDOSE COMO UNO DE LOS MEJORES ENTRENDADORES EN EL NFL

En solo una temporada y media, Adam Gase se ha establecido como uno de los mejores entrenadores en el NFL. Con un récord de 14-9, su porcentaje de victoria de .609 es quinto mejor entre entrenadores jefes actuales (min: 20 partidos).

#### MEJORES RÉCORDS – ENTRENADORES JEFES ACTUALES (MIN: 20 PARTIDOS)

CL	ENTRENADOR	EQUIPO	RÉCORD	PCT.		
1.	Bill Belichick	New England	243-117	.675		
2.	Mike Tomlin	Pittsburgh	109-59	.649		
3.	Mike McCarthy	Green Bay	118-64-1	.648		
4.	Bruce Arians	Arizona	44-26-1	.627		
5.	ADAM GASE	MIAMI	14-9	.609		
6.	Andy Reid	Phil./KC	178-116-1	.605		

#### LA DEFENSA DE LOS DOLPHINS CONTINUA BRILLANDO EN TERCERA OPORTUNIDAD

A lo largo de siete semanas, los Dolphins son quinto en el NFL en tercera oportunidad, limitando la oposición a un promedio de conversión de 32.9. La defensa de Miami ha limitado la oposición a una tasa peor que 50 por ciento en seis de siete partidos. Miami terminó cuarto en el NFL el año pasado en promedio de conversión permitido, aguantando la oposición a una tasa de 36.2.

#### **MEJORES DEFENSAS EN TERCER INTENTO (2017)**

CL	EQUIPO	3DWN PCT.
1.	Denver Broncos	26.3
2.	Minnesota Vikings	27.7
3.	Philadelphia Eagles	31.0
4.	Pittsburgh Steelers	31.6
5.	MIAMI DOLPHINS	32.9
6.	Carolina Panthers	33.0

#### LA DEFENSA EN LA SEGUNDA MITAD

Miami he aguantado la oposición a 7 puntos o menos en la segunda mitad en cuatro juegos en seguida (no incluyendo touchdowns anotados por la defensa de la oposición). En Semana 7 contra los N.Y. Jets, los Dolphins permitieron solo 81 yardas en la segunda mitad y causaron dos cambios de posesión. Marcó tres partidos en seguida en que los Dolphins limitaron la oposición a menos de 110 yardas en la segunda mitad. Los 68 puntos permitidos por Miami después del medio tiempo son empatados para 10° en el NFL a pesar de que 14 de esos puntos vinieron en dos touchdowns defensivos de la oposición.

#### TIMMONS ACERCÁNDOSE A 1,000 TACLEADAS

LB Lawrence Timmons entra el juego de esta semana con 989 tacleadas en su carrera (682 solo), solo 11 tacleadas menos de 1,000. Timmons so convertirá en el 46° jugador desde 1994 para acumular 1,000 tacleadas en su carrera y solo el sexto jugador actual.

## DENNEY A JUGAR EN SU 200 JUEGO EN EL NFL EL DOMINGO

Se anticipa que LS John Denney va a jugar en su 200 partido en el NFL el domingo, uniéndose con Dan Marino (242) y Jason Taylor (204) como los únicos Dolphins a jugar en 200 partidos con el equipo. Denney se convertirá en el 20 jugador actual y el 313 en historia para jugar en 200 partidos en su carrera.



### **TEAM NOTES**

#### THE DOLPHINS RETURN TO SUNDAY NIGHT FOOTBALL

The Miami Dolphins host the Oakland Raiders on Sunday, Nov. 5 at 8:30 p.m. as part of NBC's Sunday Night Football package. It's Miami's first Sunday Night Football game since Sept. 26, 2010 when they lost to the N.Y. Jets, 31-23. The Dolphins also played the 2006 NFL Kickoff Game at Pittsburgh on Sept. 7, 2006, the first regular season game broadcasted by NBC under the Sunday Night Football brand. Overall, the Dolphins are 19-8 in games played on Sunday night, including a 13-5 mark at home.

#### THE DOLPHINS HAVE WON 13 OF THEIR LAST 18

Miami has won 13 of its last 18 regular season games, dating back to Week 6 of the 2016 season.

- The team has won during that stretch with three different starting quarterbacks Ryan Tannehill, Matt Moore and Jay Cutler.
- The last time Miami won 13 of 18 regular season games was from Oct. 28, 2001 to Oct. 20, 2002.

#### AMONG THE NFL'S BEST OVER THE LAST 18 GAMES

The Dolphins' 13-5 record in their past 18 regular season games ranks them among the best teams in the NFL in that recent span. In fact, **if you look at every NFL team's record of their past 18 regular season games, the Dolphins' 13-5 mark is tied for third-best in the league.** 

#### NFL'S BEST RECORDS OVER THE LAST 18 REGULAR SEASON GAMES

RNK	TEAM	RECORD
1.	New England Patriots	15-3
2.	Kansas City Chiefs	14-4
3.	MIAMI DOLPHINS	13-5
	Dallas Cowboys	13-5
	Pittsburgh Steelers	13-5
6.	Seattle Seahawks	11-6-1

#### **ROCKING AT HARD ROCK STADIUM**

Miami has wasted no time establishing a home-field advantage with the major renovation and canopy added to Hard Rock Stadium.

- In 2016, the first year with the canopy, the Dolphins went 6-2 at home, their best home record since 2002.
- Miami had a stretch of **five straight home victories** in the middle of the 2016 season, which was **the team's longest home winning streak since 2001-02**.
- The Dolphins are already 2-0 at their home venue this season, defeating Tennessee in Week 5 and the N.Y. Jets in Week 7.
- Miami's nine wins in their past 11 games at Hard Rock Stadium is the team's best 11-game home stretch since they won 11 of 12 from Sept. 23, 2001 to Oct. 6, 2002.
- This is the first season since 2005 the Dolphins have won their first two games played at Hard Rock Stadium.

#### THE COMEBACK KIDS

In Weeks 6 and 7, the Dolphins trailed 17-0 at halftime in Atlanta and faced a 14-point fourth-quarter deficit vs. the N.Y. Jets before coming back to win both games, with different quarterbacks.

- The last time the Dolphins won consecutive games trailing by 14plus points in a second half was a three-game streak from Sept. 14-28, 1980.
- The 17-point halftime deficit the Dolphins overcame in Atlanta was the biggest in the NFL this season and tied for the largest in franchise history. They also trailed 17-0 at halftime to Buffalo in 1968 and rallied for a 21-17 win.
- The comeback in Atlanta was **tied for the sixth-largest comeback** in **team history** and was the largest since a 21-point comeback vs. Buffalo on Dec. 4, 2005.
- The 17-point come-from-behind victory vs. the Falcons was Miami's largest comeback on the road since an 18-point comeback at the N.Y. Jets on Nov. 27, 1994, also known as the "Fake Spike" game.

## GASE ESTABLISHING HIMSELF AS ONE OF NFL'S TOP COACHES

In just one and a half seasons, Adam Gase is quickly establishing himself as one of the league's top coaches. With a 14-9 record, his career winning percentage of .609 is fifth-best among active NFL head coaches (min: 20 games).

#### BEST RECORDS - ACTIVE NFL HEAD COACHES (MIN: 20 GAMES)

RNK	HEAD COACH	TEAM	RECORD	PCT.
1.	Bill Belichick	New England	243-117	.675
2.	Mike Tomlin	Pittsburgh	109-59	.649
3.	Mike McCarthy	Green Bay	118-64-1	.648
4.	Bruce Arians	Arizona	44-26-1	.627
5.	ADAM GASE	MIAMI	14-9	.609
6.	Andy Reid	Phil./KC	178-116-1	.605

#### SIXTEEN STRAIGHT

With the Dolphins' Week 1 game against Tampa Bay being moved to Nov. 19 due to Hurricane Irma, **Miami is playing 16 straight weeks for the first time since 1992**, when a similar situation occurred. Hurricane Andrew forced the Dolphins to move their season opener vs. New England to the bye week. Miami beat the Patriots on Oct. 18, 1992 and **went on to win 11 games, the AFC East title and reach the AFC Championship game that season**.

#### BREAKING DOWN THE DOLPHINS ROSTER:

Here is how the Dolphins' current 52-man roster breaks down:

- There are 23 offensive players, 26 defensive players and three specialists.
  Of the 52 players on Miami's roster, 20 of them (38.5 pct.) were drafted by the Dolphins.
- Miami also has seven undrafted college free agents on the roster that began their NFL careers with the Dolphins, bringing the total to 27 of the 52 players (51.9 pct.) that began their NFL careers with the Dolphins.
- Of Miami's 52 players, 16 of them (30.8 pct.) were not selected in the NFL draft.
- A total of 38 of the 52 players (73.1 pct.) are 28 years old or younger.

#### THE DOLPHINS ROSTER:

BY DRAFT R	BY DRAFT ROUND:		NCE:
ROUND	NO.	YEARS	NO.
1st	9 players	Rookie-1	10 players
2nd or 3rd	11 players	2-3	16 players
4th or 5th	10 players	4-5	9 players
6th or 7th	6 players	6-9	10 players
Undrafted	16 players	10-plus	7 players

BY AGE:	
AGE	NO.
22-24	17 players
25-28	21 players
29-32	8 players
33-plus	6 players

\* Rosters as of print date (10/31/17) and all ages as of kickoff date (11/5/17)



### **OFFENSE NOTES**

#### 'JUICE' NEARING NFL RECORD

WR Jarvis Landry is closing in on the NFL record for most receptions in the first four years of a career and still has nine games left this season. He needs just five receptions to surpass the all-time leader, WR Anquan Boldin. Landry already owns the record for most receptions in the first two years of a career (194) and is tied for the most in the first three years of a career (288).

RNK	PLAYER	TEAM	YEARS	REC.
1.	Anquan Boldin	Arizona	2003-06	342
2.	JARVIS LANDRY	MIAMI	2014-17	338
3.	Larry Fitzgerald	Arizona	2004-07	330

#### LANDRY KEEPS CATCHING PASSES

WR Jarvis Landry opened the season with 13 receptions for 78 yards (6.0 avg.) in a winning effort at the L.A. Chargers. Only three players in NFL history have caught more passes in a season-opening game than Landry did. It was tied for the second-most receptions in a single game in team history:

#### MOST RECEPTIONS IN A SINGLE GAME IN TEAM HISTORY

RNK	PLAYER	DATE	OPP.	REC.
1.	Chris Chambers	12/4/05	vs. Buffalo	15
2.	JARVIS LANDRY	VIS LANDRY 9/17/17 AT L.A. CHARGERS		13
	JARVIS LANDRY	11/29/15	AT N.Y. JETS	13
4.	Jim Jensen	11/6/88	at New England	12
	Brian Hartline	9/30/12	at Arizona	12

With 94 receptions in 2016, Landry ranked No. 4 in single-season team history. He now owns three of the franchise's top six single-season reception marks, including the team record of 110 he set in 2015, and already has 45 receptions in six games this season:

#### MOST RECEPTIONS IN A SINGLE SEASON IN TEAM HISTORY

I LAM HISTORI					
RNK	PLAYER	YEAR	REC.		
1.	JARVIS LANDRY	2015	110		
2.	JARVIS LANDRY	2016	94		
3.	O.J. McDuffie	1998	90		
4.	Mark Clayton	1988	86		
5.	Brandon Marshall	2010	86		
6.	JARVIS LANDRY	2014	84		

#### 'JUICE' ON THIRD DOWN

WR Jarvis Landry is second in the NFL with 17 receptions on third down. In 2016, Landry was tied for seventh in the league with 26 third-down receptions. The reliable target had 335 yards on third downs, the ninth-best mark in the NFL that season.

#### LANDRY'S 2016 CAMPAIGN

WR Jarvis Landry finished the 2016 season with 1,136 receiving yards, good for the eighth-most in single-season team history. Landry became the first Dolphins wide receiver to top 1,000 yards in back-to-back seasons since Brian Hartline did in 2012 and 2013 and was the sixth Dolphins wide out to ever post consecutive 1,000-yard seasons (Mark Clayton, Mark Duper, Irving Fryar, Brian Hartline and Brandon Marshall). He totaled 1,157 receiving yards in 2015.

#### CUTLER LEADING FOURTH QUARTER COMEBACKS

**QB** Jay Cutler has led the Dolphins to two fourth quarter comebacks despite finishing just five games this season. The comebacks – in Week 2 at L.A. Chargers and Week 5 at Atlanta – were the 22nd and 23rd fourth quarter comebacks of his career and his first since the 2015 season. Miami's 17-point comeback win in Week 6 at Atlanta was the largest comefrom-behind victory of Cutler's career.

■ I think **Cutler** does a really good job of making sure everybody understands the way he wants things to go. I **think that's super important for the quarterback position.** We have to have an understanding of how he wants us to run the route, what he's looking for and when, situationally. He's done a really good job of coming in and letting us know, 'Hey, this is what I expect. This is what I'm looking for.' - **Tight End Julius Thomas** 

#### CUTLER AMONG THE NFL'S TOP 50 ALL-TIME PASSING LEADERS

**QB Jay Cutler** ranks among the NFL's top 50 in many all-time passing categories. He is also among the NFL's top 20 active players in many passing statistics.

WHERE CUTLER RANKS AMONG NFL QUARTERBACKS

CATEGORY	STAT	ALL-TIME	ACTIVE
Attempts	4,671	32	10
Completions	2,895	26	10
Passing Touchdowns	215	31	9
Completion Pct.	62.0	25	15
Passing Yards	33,462	33	10
Passer Rating*	85.5	32	18

\* minimum 1,500 attempts

## CUTLER COMES TO MIAMI AS ONE OF THE BEST IN BEARS HISTORY

**OB Jay Cutler** is in his first year in Miami after spending the past eight seasons (2009-16) with Chicago. During his time with the Bears, **Cutler set nearly every major Bears passing record**, including passing yards and passer rating:

#### BEARS ALL-TIME CAREER PASSING LEADERS

RNK	PLAYER	AYER YEARS	
1.	JAY CUTLER	2009-16	23,443
2.	Sid Luckman	1939-50	14,686
3.	Jim Harbaugh	1987-93	11,567

#### BEARS ALL-TIME CAREER PASSER RATING LEADERS (min. 1,500 att.)

RNK	PLAYER	YEARS	RTG
1.	JAY CUTLER	2009-16	85.2
2.	Erik Kramer	1994-98	80.7
3.	Jim McMahon	1982-88	80.4

#### MOORE AND CUTLER COMBINE FOR FOUR TDs

**QB Matt Moore** relieved an injured **QB Jay Cutler** in the second half of the Week 7 come-from-behind win vs. the N.Y. Jets. The 14-point fourthquarter comeback was the fifth come-from-behind victory in Moore's career and the largest fourth-quarter deficit he has overcome. Moore and Cutler had two touchdown passes each. The last time the Dolphins had two different quarterbacks throw at least two touchdowns each in a game was QB Scott Mitchell (2) and QB Steve DeBerg (2) against the Buffalo Bills on Dec. 19, 1993.





### OFFENSE NOTES

#### **DEVANTE DOWN THE FIELD**

WR DeVante Parker has made several highlight-reel catches this year between training camp, preseason and the four regular season games he has played. Parker is seventh in the NFL in career receiving yards among players who entered the league in 2015 or later.

(Players who entered the NFL in 2015 or later)							
RNK	PLAYER	TEAM	REC	YDS	AVG	TD	
1.	Amari Cooper	Oak.	189	2,627	13.9	14	l
2.	Stefon Diggs	Min.	163	2,045	12.5	11	l
3.	Willie Snead	NO	142	1,890	13.3	7	l
4.	Jamison Crowder	Was.	154	1,723	11.2	9	l
5.	Michael Thomas	NO	134	1,617	12.1	11	l
6.	Tyler Lockett	Sea.	118	1,606	13.6	7	l
7.	DeVANTE PARKER	MIA.	101	1,474	14.6	8	l

### RECEIVING LEADERS (2015-17)

#### **BOOMER SOONER**

WR Kenny Stills continues catching touchdowns, hauling in two fourth-quarter scores in Week 7 vs. N.Y. Jets and leading the team with four touchdowns this season. Stills caught a career-high nine touchdowns in 2016, which tied for sixth in the NFL. Three of his touchdowns were on plays of 50 yards or greater. According to NFL Network, Stills was the first Dolphins player to have three touchdown catches of 50-plus yards in the same season since WR Mark Duper did in 1986.



#### A CAREER OF BIG PLAYS

WR Kenny Stills has made a living making the big play. In his five-year NFL career, Stills has hauled in 189 passes for 3,051 yards (16.1 avg.). His 16.1 yards per reception average is third-best in the NFL in that span (min. 150 receptions):

#### HIGHEST AVERAGE PER RECEPTION IN THE NFL (2013-PRESENT)

RNK	PLAYER	TEAMS	REC	YDS	AVG
1.	DeSean Jackson	Phi./Was./TB	249	4,431	17.8
2.	Torrey Smith	Bal./SF/Phi.	181	3,035	16.8
3.	KENNY STILLS	NO/MIA.	189	3,051	16.1
4.	Michael Floyd	Ari./NE/Min.	204	3,250	15.9
5.	Sammy Watkins	Buffalo/LAR	171	2,723	15.9



#### THOMAS CATCHES TOUCHDOWNS

The Dolphins acquired **TE Julius Thomas** this offseason in a trade with Jacksonville on March 9, 2017. Thomas has been one of the league's best red zone threats since he became a full-time starter for Denver in 2013, as he has caught 33 touchdowns. His 33 touchdowns since 2013 are thirdmost among all NFL tight ends:

					• /
RNK	PLAYER	TEAMS	REC	YDS	TD
1.	Jimmy Graham	NO/Sea.	312	3,901	38
2.	Rob Gronkowski	New England	252	3,941	35
3.	JULIUS THOMAS	DEN./JAX./MIA.	201	2,181	33
4.	Antonio Gates	SD/LAC	270	3,015	29
5.	Delanie Walker	Ten.	314	3,673	23

#### FASANO'S SECOND STINT WITH THE DOLPHINS

TE Anthony Fasano returned to Miami this season after he played five seasons (2008-12) with the Dolphins earlier in his career. He is among the team's all-time tight end leaders in several key receiving categories, including receptions, receiving yards and receiving touchdowns:

#### DOLPHINS ALL-TIME CAREER RECEPTIONS LEADERS (TIGHT ENDS)

RNK	PLAYER	YEARS	REC.
1.	Randy McMichael	2002-06	283
2.	Bruce Hardy	1978-89	256
3.	ANTHONY FASANO	2008-12, 2017	182

#### DOLPHINS ALL-TIME CAREER RECEIVING YARDS LEADERS (TIGHT ENDS)

RNK	PLAYER	YEARS	YDS.
1.	Randy McMichael	2002-06	3,096
2.	Bruce Hardy	1978-89	2,455
3.	ANTHONY FASANO	2008-12, 2017	2,140

#### DOLPHINS ALL-TIME CAREER RECEIVING TOUCHDOWN LEADERS (TIGHT ENDS)

RNK	PLAYER	YEARS	TDS
1.	Bruce Hardy	1978-89	25
2.	ANTHONY FASANO	2008-12, 2017	24
3.	Jim Mandich	1970-77	23

#### OFFENSIVE LINE KEEPING QUARTERBACKS UPRIGHT

The Dolphins offensive line has protected three different guarterbacks - Jay Cutler, Matt Moore and Ryan Tannehill - since Week 6 of the 2016 season, helping the team win 13 of its past 18 regular season games. During that span, the team has allowed just 29 sacks, which is tied for fourth in the NFL

#### FEWEST SACKS ALLOWED (WEEK 6, 2016 - PRESENT)

RNK	PLAYER	QB RATING	SACKS ALL.
1.	Pittsburgh Steelers	86.1	22
2.	Oakland Raiders	90.4	26
3.	New Orleans Saints	103.1	27
4.	MIAMI DOLPHINS	88.8	29
	N.Y. Giants	86.1	29

7



### DEFENSE NOTES

#### CAM WAKE STILL SACKING QBs AT 35 YEARS OLD

During the 2016 season, DE Cameron Wake had one of the most impressive comebacks in the NFL. Coming off an Achilles injury in 2015, Wake was dominant, posting 11.5 sacks, which was third in the AFC and tied for sixth in the NFL



Miami re-inserted Wake as a starter in Week 6 last year and since then, he is second in the NFL with 16.5 sacks and has helped Miami win 13 of its last 18 regular season games.

Wake was tied for second in the AFC and tied

for third in the NFL with five forced fumbles in 2016. He has nine forced fumbles since 2015, tied for the most in the NFL during that span, despite playing just seven games in 2015.

Since joining the Dolphins in 2009, Wake has compiled four double-digit sack campaigns, seven straight seasons of seven-plus sacks and is second in team history in all-time career sacks, behind Hall of Famer Jason Taylor.

Here is a look at the Dolphins' all-time career sack leaders:

DC	DOLPHINS ALL-TIME CAREER SACK LEADERS					
RNK	PLAYER	SACKS				
1.	Jason Taylor	1997-07, 09, 11	131.0			
2.	CAMERON WAKE	2009-17	87.5			
3.	Bill Stanfill	1969-76	69.5			

Wake is also one of the best undrafted pass rushers in NFL history. With 87.5 career sacks, he is second in NFL history (since sacks were recognized as an official statistic in 1982) for most career sacks by a player who was undrafted:

#### NFL ALL-TIME CAREER SACK LEADERS (UNDRAFTED PLAYERS)

RNK	PLAYER	YEARS	SACKS
1.	John Randle	1990-2003	137.5
2.	CAMERON WAKE	2009-17	87.5
3.	James Harrison	2004-17	82.5
4.	Chris Clemons	2004-15	69.0

\* Players chosen in the Supplemental Draft are not included on this list of undrafted players

Wake's consistency has placed him among the NFL's elite pass rushers. Since he entered the league in 2009, he leads the NFL in sacks:

NFL SACK LEADERS (2009-PRESENT)					
RNK	PLAYER TEAMS SACKS				
1.	CAMERON WAKE	MIAMI	87.5		
2.	DeMarcus Ware	Dal./Den.	85.0		
3.	Julius Peppers	Car./Chi./GB	79.5		

Wake's 11.5 sacks in 2016 mark the fourth season in his career that he has reached double-digit sacks. He is one of three NFL players in the past decade to have 10-plus sacks at age 34 or older, joining DE/LB Julius Peppers (2015) and DE John Abraham (2012-13).

#### SUH SACKS

DT Ndamukong Suh is second among all NFL defensive tackles in sacks since he entered the league in 2010. He is tied for eighth among defensive tackles with 2.5 sacks this season.

Here is a look at how Suh's sacks stack up since he entered the league in 2010

MOST SACKS BY NFL DEFENSIVE TACKLES (2010-PRESENT)

RNK	PLAYER	TEAMS	SACKS	
1.	Geno Atkins	Cin.	57.0	
2.	NDAMUKONG SUH	DET./MIA.	49.5	
3.	Gerald McCoy	ТВ	44.5	
4.	Marcell Dareus	Buf.	35.0	
	Jurrell Casey	Ten.	35.0	

#### **STUFFS BY SUH**

Not only is **DT Ndamukong Suh** a great interior pass rusher, but the Nebraska product also disrupts rushing plays behind the line of scrimmage. Since he entered the NFL as a first-round pick in 2010, Suh leads all interior defensive linemen with 50.0 stuffs. A stuff is defined as any tackle of a ball carrier behind the line of scrimmage during a rushing attempt.

#### MOST STUFFS BY INTERIOR DEFENSIVE LINEMEN (2010-PRESENT)

RNK	PLAYER TEAMS		STUFFS	
1.	NDAMUKONG SUH	DET./MIA.	51.0	
2.	Aaron Donald	STL/LAR	38.5	
3.	Kyle Williams	Buffalo	36.0	
4.	Geno Atkins	Cincinnati	34.5	
5.	Brandon Mebane	Sea./SD/LAC	33.5	

#### SUH CONSISTENTLY **MAKES STOPS**

DT Ndamukong Suh topped 350 career tackles during the 2016 season. Since he entered the NFL in 2010, Suh leads all defensive tackles with **393 total tackles** and his total is third among all defensive linemen.

Suh set a new career high and was third among all interior defensive linemen in total tackles in 2016 with 72 (41 solo). He finished among the top five in total tackles by an NFL interior defensive linemen for the third consecutive season.

The guy is amazing. He teaches me a lot. When he talks to (Defensive Line) Coach Terrell Williams, they talk about things that I'm just sitting over there (picking their brains) and learning each and every day. I try to get in their business, get in their conversations, see what new techniques they're learning, and things like that. - DT Davon Godchaux on DT Ndamukong Suh





### **DEFENSE NOTES**

#### THE DOLPHINS SECOND-HALF DEFENSE

Miami's defense has held its opponents to 7 points or less in the second half in four straight games (does not include touchdowns scored by the opponent's defense). In Week 7 vs. the N.Y. Jets, the Dolphins allowed just 81 yards in the second half and forced two turnovers. It marked three straight games the Dolphins limited their opponents to less than 110 yards in the second half during the team's three-game winning streak. Miami's 68 points allowed after halftime are tied for 10th in the NFL despite 14 of those points coming on two defensive scores by the opponent.

#### **STOPPING THE RUN**

The Dolphins defense entered the 2017 season with an emphasis on stopping the run and through six games, they've done just that. The Dolphins are eighth in the NFL in rushing defense, allowing 95.4 yards per game, and 10th in the NFL allowing 3.77 yards per carry. In Week 2, the Dolphins held the Chargers to 44 net rushing yards in the winning effort. The 44 rushing yards allowed were the fewest by a Dolphins defense since Sept. 30, 2012, when they allowed just 28 at Arizona. It was the second-fewest rushing yards by the Chargers in their past 14 games. Baltimore **RB Alex Collins** is the only opposing back to rush for more than 70 yards in a game against Miami this season, doing so in Week 8.

RUSHING YARDS ALLOWED PER GAME (2017)

RNK	TEAM	RUSHING YPG ALL.			
1.	Philadelphia Eagles	70.4			
2.	Denver Broncos	71.8			
3.	Buffalo Bills	80.1			
4.	Minnesota Vikings	81.4			
5.	Carolina Panthers	81.6			
6.	Cleveland Browns	84.3			
7.	Detroit Lions	91.6			
8.	MIAMI DOLPHINS	95.4			
9.	Houston Texans	96.6			
10.	Tennessee Titans	100.1			

# DOLPHINS DEFENSE CONTINUES TO SHINE ON THIRD DOWN

Through seven weeks, **the Dolphins are fifth in the NFL on third downs**, **limiting opponents to just a 32.9 conversion rate.** Miami's defense has limited its opponents to less than a 50 percent conversion rate in six of its seven games. **Miami finished fourth in the NFL last year in third-down conversion percentage**, holding the opposition to just a 36.2 percent success rate on third downs.

#### NFL'S TOP DEFENSES ON THIRD DOWN (2017)

RNK	TEAM	3DWN PCT.
1.	Denver Broncos	26.3
2.	Minnesota Vikings	27.7
3.	Philadelphia Eagles	31.0
4.	Pittsburgh Steelers	31.6
5.	MIAMI DOLPHINS	32.9
6.	Carolina Panthers	33.0

## HAYES AMONG NEW DOLPHINS ADDITIONS

**DE William Hayes** was acquired by the Dolphins in a trade with the Los Angeles Rams on March 10, 2017. The defensive end brings a reputation of setting the edge against the run and is one of the most experienced defensive linemen in the NFL. He also recorded a sack in the season opener at the L.A. Chargers.

Hayes is among the NFL's top 25 active defensive linemen career leaders in several categories. He ranks No. 7 in stuffs (47.5), No. 18 in tackles (325), tied for No. 19 in games played (131) and No. 24 in sacks (35.5).



#### TIMMONS BRINGS EXPERIENCE & PRODUCTION

After 10 seasons with the Steelers, **LB Lawrence Timmons** left The Steel City and came to Miami this offseason as one of the most productive linebackers in the game today. When Timmons left Pittsburgh, he was second in team history with 952 career tackles. **Since becoming a full-time NFL starter in 2009, Timmons is second in the NFL with 917 total tackles (638 solo).** 

RNK	PLAYER	TEAM	TOTAL	SOLO	ASST
1.	Paul Posluszny	Buf./Jax.	1,030	745	285
2.	L. TIMMONS	PIT./MIA.	930	646	284
3.	Karlos Dansby	Ari./Mia./ Cle./Cin.	914	676	238
4.	David Harris	NYJ/NE	888	567	321
5.	Chad Greenway	Minnesota	878	594	284

#### MOST TOTAL TACKLES IN THE NFL (2009-17)

#### **TIMMONS NEARING 1,000 CAREER TACKLES**

LB Lawrence Timmons enters this week's game with 989 career tackles (682 solo), just 11 stops shy of the 1,000-tackle plateau. Timmons will become the 46th NFL player since 1994 to total 1,000 career tackles and just the sixth active one.

#### ALONSO AMONG AFC'S LEADING TACKLERS IN 2016

**LB Kiko Alonso** began the 2017 season right where he left off from the 2016 campaign as the second-year Dolphin is tied for the team lead with 46 tackles (36 solo) this season. In his first year with the Dolphins, **Alonso was ninth in the AFC and led the team with 115 tackles**.

MOST TOTAL TACKLES IN THE AFC (2016)

MOST TOTAL FACILLES IN THE ATC (2010)						
RNK	PLAYER	TEAM	TOTAL	SOLO	ASST	
1.	Zach Brown	Buffalo	149	97	52	
2.	Christian Kirksey	Cleveland	143	93	50	
3.	Preston Brown	Buffalo	135	76	59	
4.	Paul Posluszny	Jacksonville	132	96	36	
5.	Zach Orr	Baltimore	130	89	41	
6.	Bernardrick McKinney	Houston	129	79	50	
7.	Johnathan Cyprien	Jacksonville	127	97	30	
8.	Telvin Smith	Jacksonville	118	98	20	
9.	KIKO ALONSO	MIAMI	115	69	46	
10.	Karlos Dansby	Cincinnati	114	69	45	
	L. TIMMONS	PIT.	114	78	36	



### SPECIAL TEAMS NOTES

#### THOMAS LED THE NFL ON SPECIAL **TEAMS IN 2016**

S Michael Thomas has been one of the NFL's most prolific special teams players since his first full season in the NFL in 2014. Thomas is tied for the NFL lead with 47 special teams tackles since 2014. Through the team's first seven games of 2017, Thomas is tied for second on the team with four special teams stops. He finished the 2016 season tied for the NFL lead with 19 special teams tackles. In 2015, Thomas was named a first-team All Pro on special teams by Pro Football Focus.

LB Mike Hull was third in the NFL with 18 special teams tackles in 2016 and is also tied for second on the team with four special teams tackles this season.

#### MIAMI'S KICKOFF TEAM IS NFL'S BEST

The Dolphins have several top 10 units on special teams. The kickoff unit is the best in the NFL as opponents' average starting field position is just the 21.3-yard line following kickoffs, 1.7 yards better than anybody else in the league.

#### PARKEY HITS THE SPOT

Miami signed K Cody Parkey on Sept. 3 to take over placekicking duties and he has played a big role in the team's victories. Parkey is 8-for-9 in field goal attempts and has made three game-winning kicks this season. In Week 2, his first game with the Dolphins, he kicked the longest gamewinning field goal in team history, a 54-yarder with 1:05 left to beat the L.A. Chargers. In Week 6, Parkey kicked a game-tying and game-winning field goal in the fourth quarter to win at Atlanta. It was the first time in Parkey's four-year NFL career he made game-tying and game-winning kicks in the same contest. Parkey also connected on a 39-yard gamewinner with 22 seconds left to beat the N.Y. Jets in Week 7.

#### PARKEY FROM LONG RANGE

CODY PARKEY

Jake Elliott

Matt Prater

Kai Forbath

Robbie Gould

Patrick Murray

RNK PLAYER

1.

2.

3 4.

5.

K Cody Parkey has a track record for being accurate on long kicks. He is 6-for-7 all-time when kicking 50-plus yard field goals and is the most accurate active NFL kicker on 50-plus yard kicks (min: 6 att.).

50+ YARD FIELD GOAL PERCENTAGE LEADERS (ACTIVE PLAYERS)

PHI./CLE./MIA.

Philadelphia

Atl./Den./Det.

Chi./NYG/SF

Was./NO/Min.

TB/Cle.

FGM

6

5

41

25

9

6

FGA

7

6

52

33

12

8

PCT

85.7

83.3

78.8

75.8

75.0

75.0

TEAM

#### **KENYAN'S KICKOFF RETURNS**

Including the playoffs, RB Kenyan Drake tied the franchise record with three kickoff returns of at least 50 yards (96t, 78, 58) in 2016. S Brock Marion (1999) and RB Marcus Thigpen (2012) also had three kickoff returns of at least 50 yards in the same season.

Drake returned a kickoff for a 96-yard touchdown to win the game in Week 9 vs. the N.Y. Jets, had a 78-yard kickoff return in Week 12 vs. San Francisco and posted a 58-yard kickoff return in the AFC Wild Card game at Pittsburgh.

#### **DENNEY TO PLAY IN HIS 200th NFL** GAME ON SUNDAY

LS John Denney is expected to play in his 200th NFL game on Sunday, joining Hall of Famers Dan Marino (242) and Jason Taylor (204) as the only Dolphins to play in 200 games with the team. Denney will become the 20th active NFL player and the 313th player in NFL history to play in 200 career games.

#### **DENNEY'S 200 GAMES BY THE NUMBERS**

- Holders he has worked with: Donnie Jones (2005-06), Brandon Fields (2007-14), Matt Darr (2015-16) and Matt Haack (2017-) - in the three games where the kicker has been forced to punt, the regular punter still served as holder.
- Punters he has worked with: Donnie Jones (2005-06), 8 Olindo Mare (2005), Brandon Fields (2007-14), Dan Carpenter (2012), Nate Kaeding (2012), Matt Darr (2015-16) and Matt Haack (2017-).
- Kickers he has worked with: Olindo Mare (2005-06), Jay 15 Feely (2007), Dan Carpenter (2008-12), Shayne Graham (2011), Nate Kaeding (2012), Caleb Sturgis (2013-14), Andrew Franks (2015-16) and Cody Parkey (2017-).
- Number of field goals he's snapped for, with Dolphins 369 kickers making 296 (80.2 pct.).
  - Number of PATs he's snapped for, with Dolphins kickers making 400 (98.3 pct.).
  - Number of punts he's snapped for, totaling 45,550 yards for an average of 45.7 yards per punt.
- Total snaps in regular season games. 1,773

#### THE DENNEY STREAK

LS John Denney enters his 13th NFL regular season this year at 38 years old. Denney has been Miami's long snapper for every game dating back to 2005 - a consecutive games streak that spans 199 regular season contests. That streak is the longest in Dolphins history and is fifth-longest among all active NFL players.

#### MOST CONSECUTIVE GAMES PLAYED IN DOLPHINS HISTORY

F	RNK	PLAYER	CONS. GP	STREAK
1	1.	JOHN DENNEY	199*	1ST (2005) - PRESENT
2	2.	Jason Taylor	130	15th (1999) - 16th (2007)
З	3.	Jim Langer	128	10th (1970) - 9th (1979)

\* active streak

#### MOST CONSECUTIVE GAMES PLAYED, ACTIVE NFL LEADERS

RNK	PLAYER	TEAM	POS	CONS. GP
1.	Shane Lechler	Oak./Hou.	Р	245
2.	Jason Witten	Dallas	TE	226
3.	Eli Manning	N.Y. Giants	QB	206
4.	Donnie Jones	Mia./STL/Hou./Phi.	Р	200
5.	JOHN DENNEY	ΜΙΑΜΙ	LS	199









### WHAT TO LOOK FOR IN 2017

#### S NATE ALLEN...

- Has 375 total tackles. Needs 25 tackles to reach 400 in his career.
- Has 13 interceptions. Needs two interceptions to reach 15 in his career.

#### LB KIKO ALONSO...

- Has 363 total tackles. Needs 37 tackles to reach 400 in his career.
- Has seven interceptions. Needs three interceptions to reach 10 in his career.

#### DE ANDRE BRANCH...

- Has 149 total tackles. Needs one tackle to reach 150 and 51 tackles to reach 200 in his career.
- Has 22.5 sacks. Needs 2.5 sacks to reach 25.0 in his career.

#### QB JAY CUTLER ....

- Has started 145 games. Needs five starts to reach 150 in his career.
- Has 4,671 pass attempts. Needs 329 pass attempts to reach 5,000 in his career.
- Has 2,895 completions. Needs 105 completions to reach 3,000 in his career.
- Has 33,462 passing yards. Needs 1,538 passing yards to reach 35,000 in his career.

#### LS JOHN DENNEY ...

- Extending his consecutive games played streak, which currently stands at a franchise-record 199, having played in every game in his 13-year career.
- Has played in 199 games. Needs to play six games to surpass Jason Taylor (204) for second place in team history for most games played.

#### **RB KENYAN DRAKE...**

 Has one kickoff return touchdown. Needs one kickoff return touchdown to tie for second (Ted Ginn, Jr.) in all-time team history and one kickoff return touchdown to join Mercury Morris (1969-71) as the only Dolphins to return kickoffs for touchdowns in consecutive seasons.

#### TE ANTHONY FASANO...

- Has 2,140 receiving yards as a Dolphin. Needs 316 receiving yards to surpass Bruce Hardy (2,455) for second place in team history among tight ends.
- Has 24 receiving touchdowns as a Dolphin. Needs two receiving touchdowns to surpass Bruce Hardy (25) and become the team's alltime leader among tight ends.
- Has 292 receptions. Needs eight receptions to reach 300 in his career.
- Has 3,207 receiving yards. Needs 293 receiving yards to reach 3,500 in his career.
- Has 36 touchdown receptions. Needs four touchdown receptions to reach 40 in his career.
- Has played in 171 games. Needs to play in four games to become just the 36th NFL tight end of all time to play in 175 career games.

#### WR JAKEEM GRANT...

 Has one punt return touchdown. Needs one punt return touchdown to tie the all-time team lead (Freddie Solomon, Tom Vigorito, O.J. McDuffie) and one punt return touchdown to join Freddie Solomon (1975-76) and Tom Vigorito (1981-82) as the only Dolphins to return punts for touchdowns in consecutive seasons.

#### DE WILLIAM HAYES...

- Has 46 starts. Needs to start four games to reach 50 in his career.
- Has 325 tackles. Needs 25 tackles to reach 350 in his career.
- Has 35.5 sacks. Needs 4.5 sacks to reach 40.0 in his career.

#### T JA'WUAN JAMES...

• Has played in and started 46 games. Needs to play in and start four games to reach 50 in his career.

#### S RESHAD JONES ...

- Has 9.5 sacks. Needs two sacks to surpass Yeremiah Bell (11) and become the team's all-time leader for most sacks by a defensive back.
  Has 588 tackles. Needs 12 tackles to reach 600 in his career.
- Has 17 interceptions. Needs three interceptions to reach 20 in his career.
- Has 42 passes defensed. Needs eight passes defensed to reach 50 in his career.

#### WR JARVIS LANDRY ...

- Has 338 receptions. Needs five receptions to surpass Anquan Boldin (342) for the most receptions by an NFL player in his first four seasons.
- Has 398 receiving yards this season. Needs 602 receiving yards to become the first player in Dolphins history with three consecutive 1,000-yard seasons.
- Has 3,449 receiving yards. Needs 551 receiving yards to reach 4,000 for his career.
- Has 16 receiving touchdowns. Needs four touchdown receptions to reach 20 for his career.

#### LB REY MAUALUGA...

- Has 118 games played. Needs seven games played to reach 125 in his career.
- Has 594 total tackles. Needs six tackles to reach 600 and 56 tackles to reach 650 in his career.
- Has seven interceptions. Needs three interceptions to reach 10 in his career.
- Has 22 passes defensed. Needs three passes defensed to reach 25 in his career.

#### CB BOBBY McCAIN...

• Has 84 total tackles. Needs 16 tackles to reach 100 in his career.

#### QB MATT MOORE ....

- Has played in 47 games. Needs to play in three games to reach 50 in his career.
- Has 6,441 passing yards. Needs 559 passing yards to reach 7,000 in his career.
- Has 43 passing touchdowns. Needs seven passing touchdowns to reach 50 in his career.

#### WR DeVANTE PARKER...

- Has 1,474 receiving yards. Needs 526 receiving yards to reach 2,000 in his career.
- Has 101 receptions. Needs 49 receptions to reach 150 in his career.
- Has eight receiving touchdowns. Needs two receiving touchdowns to reach 10 in his career.



### WHAT TO LOOK FOR IN 2017

#### K CODY PARKEY ...

- Has 63 field goals made. Needs 12 field goals made to reach 75 in his career.
- Has 89 extra points made. Needs 11 extra points made to reach 100 in his career.
- Has 278 points scored. Needs 22 points to reach 300 in his career.

#### WR KENNY STILLS...

- Has played in 70 games. Needs to play in five games to reach 75 in his career.
- Has 47 starts. Needs three starts to reach 50 in his career.
- Has 189 receptions. Needs 11 receptions to reach 200 in his career.
- Has 24 receiving touchdowns. Needs one receiving touchdown to reach 25 in his career.

#### DT NDAMUKONG SUH...

- Has played in 117 games. Needs to play in eight games to reach 125 in his career.
- Has 117 starts. Needs eight starts to reach 125 in his career.
- Extending his consecutive games started streak, which currently stands at 90. The current mark is second among all active NFL defensive tackles (Domata Peko, 119).
- Has 393 total tackles. Needs seven tackles to reach 400 in his career.
- Has 49.5 sacks. Needs one-half sack to reach 50 in his career.
- Has 26 passes defensed. Needs four passes defensed to reach 30 in his career.

#### TE JULIUS THOMAS...

- Has 47 starts. Needs three starts to reach 50 in his career.
- Has 2,186 receiving yards. Needs 314 receiving yards to reach 2,500 in his career.
- Has 33 receiving touchdowns. Needs seven receiving touchdowns to reach 40 in his career.
- Has two seasons with 10+ touchdown receptions. Needs 10 receiving touchdowns to become the fifth tight end in NFL history with three double-digit touchdown seasons (Antonio Gates, Jimmy Graham, Rob Gronkowski and Tony Gonzalez).

#### LB LAWRENCE TIMMONS...

- Has 989 total tackles. Needs 11 tackles to become just the 46th NFL player since 1994 to reach 1,000 career tackles.
- Has 35.5 sacks. Needs 4.5 sacks to reach 40.0 in his career.
- Has 13 forced fumbles. Needs two forced fumbles to reach 15 in his career.
- Has 12 interceptions. Needs three interceptions to reach 15 in his career.
- Has 44 passes defensed. Needs six passes defensed to reach 20 in his career.

#### DE CAMERON WAKE...

- Has recorded 87.5 sacks in his Dolphins career. Needs 5.5 sacks to surpass Jason Taylor (92.5) for most sacks by a Dolphins player in the first nine seasons on the team.
- Has recorded five games with three-plus sacks in his career. Needs one game with three-or-more sacks to move into a tie for first place for the most games with three-plus sacks in franchise history, joining Jason Taylor (six games).
- Has six sacks this season. Need four sacks to become the 11th player in NFL history (since 1982) and just the third in the past 15 years (John Abraham and Julius Peppers) to record a double-digit sack season at the age of 35 or older.
- Has 297 total tackles. Needs three tackles to reach 300 in his career.
- Has 14 passes defensed. Needs one pass defensed to reach 15 in his career.
- Has 21 forced fumbles. Needs four forced fumbles to reach 25 in his career.

#### **RB DAMIEN WILLIAMS...**

• Has scored eight touchdowns (three rushing and five receiving). Needs two touchdowns for 10 in his career.



WR Jarvis Landry is looking to become the first Dolphins receiver to ever post three straight 1,000vard seasons



### THE DOLPHINS VS. THE RAIDERS

### A DOLPHINS WIN WOULD...

- Be Miami's 14th win in its past 19 regular season games. The last time the Dolphins went 14-5 in 19 games is from Oct. 7, 2001 to Oct. 13, 2002.
- Mark the team's 10th win in their past 12 games at Hard Rock Stadium.
  It's the team's best 12-game stretch at Hard Rock Stadium since they won 12 of 14 there from Dec. 2, 2001 to Sept. 21, 2003.
- Give the Dolphins wins in their first three games at Hard Rock Stadium in a single season since 2002.
- Mark the 15th victory in Adam Gase's head-coaching career. He enters the contest with a 14-9 career mark.

### SERIES HISTORY

#### REGULAR SEASON: TIED AT 16-16-1 POSTSEASON: OAKLAND LEADS 3-1

#### DATE GAME

DATE	GAME
9/2/1966	Oakland 23, at Miami 14
10/9/1966	at Oakland 21, Miami 10
11/19/1967	at Oakland 31, Miami 17
9/21/1968	Oakland 47, at Miami 21
9/20/1969	at Oakland 20, Miami 17
10/4/1969	at Miami 20, Oakland 20 (tie)
10/3/1970	at Miami 20, Oakland 13
12/27/1970	*at Oakland 21, Miami 14
9/23/1973	at Oakland 12, Miami 7 (at Berkeley)
12/30/1973	**at Miami 27, Oakland 10
12/21/1974	*at Oakland 28, Miami 26
9/22/1975	Oakland 31, at Miami 21
12/10/1978	at Miami 23, Oakland 6
10/8/1979	at Oakland 13, Miami 3
11/2/1980	at Oakland 16, Miami 10
11/15/1981	Oakland 33, at Miami 17
9/19/1983	at L.A. Raiders 27, Miami 14
12/2/1984	L.A. Raiders 45, at Miami 34
10/19/1986	L.A. Raiders 30, at Miami 28
10/9/1988	Miami 24, at L.A. Raiders 14
11/19/1990	L.A. Raiders 13, at Miami 10
12/14/1992	at Miami 20, L.A. Raiders 7
10/16/1994	at Miami 20, L.A. Raiders 17(ot)
12/1/1996	at Oakland 17, Miami 7
11/30/1997	Miami 34, at Oakland 16
12/6/1998	Miami 27, at Oakland 17
10/31/1999	Miami 16, at Oakland 9
1/6/2001	*at Oakland 27, Miami 0
9/23/2001	at Miami 18, Oakland 15
12/15/2002	at Miami 23, Oakland 17
11/27/2005	Miami 33, at Oakland 21
9/30/2007	Oakland 35, at Miami 17
11/16/2008	at Miami 17, Oakland 15
11/28/2010	Miami 33, at Oakland 17
12/4/2011	at Miami 34, Oakland 14
9/16/2012	at Miami 35, Oakland 13
9/28/2014	Miami 38, at Oakland 14 (at London, England)
* AFC playoff ** AFC Champ	game pionship game

### CONNECTIONS

#### PRO CONNECTIONS

- Raiders Head Coach Jack Del Rio went to training camp with the Dolphins as a linebacker in 1996.
- Raiders **CB Sean Smith** was selected by the Dolphins in the second round (61st overall) of the 2009 NFL draft. He played four seasons for the Dolphins, starting 56 of the 63 games he played in, totaling 211 tackles, 40 passes defensed and five interceptions.
- Dolphins S Nate Allen played the previous two seasons (2015-16) for the Raiders, starting seven of 19 games he played in, totaling 44 tackles and three interceptions.
- Dolphins Assistant Defensive Line Coach Andre Carter played for the Raiders in 2012 and was coached by current Dolphins Defensive Line Coach Terrell Williams, who served in the same role for the Raiders from 2012-14. Carter recorded 19 tackles and 2.5 sacks for the Raiders in his penultimate NFL season.
- Since entering the league in 2005, Raiders LS Jon Condo (50) and Dolphins LS John Denney (44) rank No. 2 and No. 3, respectively, in tackles by long snappers.
- Dolphins LB Rey Maualuga played with Raiders S Reggie Nelson for the Bengals from 2010-15. Over those six seasons, Maualuga totaled 494 tackles, while Nelson totaled 461 and 23 interceptions.
- Raiders **TE Jared Cook** played with Dolphins **DE William Hayes** and **S T.J. McDonald** for the Rams from 2013-15.
- Raiders **Running Backs Coach Bernie Parmalee** coached for the Dolphins from 2002-04, serving as a special teams and offensive assistant.

#### COLLEGE CONNECTIONS

- Three Dolphins and one Raider played together at Alabama: Dolphins C/G Anthony Steen (2009-13), RB Kenyan Drake (2012-15), S Maurice Smith (2013-15) and Raiders WR Amari Cooper (2012-14). Cooper was the Crimson Tide's leading receiver all three years he played, totaling 228 receptions for 3,463 yards and 31 touchdowns for his career.
- 13 players on the Dolphins and Raiders played collegiately in Florida: Dolphins C Mike Pouncey (2007-10), Raiders S Reggie Nelson (2005-06) and T David Sharpe (2014-16) played at Florida. Dolphins LB Lawrence Timmons (2004-06), Raiders K Sebastian Janikowski (1997-99), C Rodney Hudson (2007-10), QB EJ Manuel (2008-12) and DE Mario Edwards, Jr. (2012-14) played at Florida State. Dolphins WR Rashawn Scott (2011-15), WR Malcolm Lewis (2012-16), Raiders OL Jon Feliciano (2010-14) and TE Clive Walford (2010-14) played at Miami. Dolphins S Nate Allen (2006-09) played at South Florida.
- Dolphins **DT Davon Godchaux** and Raiders **G/T Alexander Vadal** played together at LSU from 2014-15.
- Raiders CB Gareon Conley played with Dolphins LB Raekwon McMillan at Ohio State from 2014-16. McMillan led the Buckeyes in tackles in 2015 and 2016 with 119 and 102, respectively, while Conley led the team in that span with 13 passes defensed.
- Three Dolphins and one Raider played at Penn State: **DE Cameron Wake** (2001-05), **LB Mike Hull** (2010-14), **CB/S Jordan Lucas** (2012-15) and Raiders **LB Navorro Bowman** (2006-09).
- Dolphins **T Ja'Wuan James** played with Raiders **WR Cordarrelle Patterson** at Tennessee in 2012. Prior to DE Derek Barnett being drafted No. 14 overall by the Eagles in the 2017 NFL draft, Patterson and James were the only two Volunteers selected in the first round since Chiefs S Eric Berry in 2010.
- Dolphins C Jake Brendel played with Raiders DE Eddie Vanderdoes at UCLA from 2012-15.

#### HIGH SCHOOL/HOMETOWN CONNECTIONS

 Several Raiders players are from Florida (hometown, high school): WR Amari Cooper (Miami, Miami Northwestern), OL Jon Feliciano (Davie, Western), WR Johnny Holton (Miami, Coconut Grove), K Sebastian Janikowski (Daytona Beach, Seabreeze), S Karl Joseph (Orlando, Edgewater), G Denver Kirkland (Miami, Booker T. Washington), DE Khalil Mack (Fort Pierce, Westwood), S Reggie Nelson (Melbourne, Palm Bay) and TE Clive Walford (Belle Glade, Glades Central).

13



### THE DOLPHINS VS. THE RAIDERS

MarQueis Gray

TOTALS

### SERIES FACTS (TEAM)

MIAMI'S LARGEST MARGIN OF VICTORY: 24 (Miami 38, at Oakland 14, 9/28/14\*)

OAKLAND'S LARGEST MARGIN OF VICTORY: 27 (at Oakland 27, Miami 0, 1/6/01\*\*)

**CURRENT SERIES STREAK:** Miami 5 (11/16/08 - 9/28/14\*)

**MIAMI'S LARGEST WIN STREAK:** 5 (11/16/08 - 9/28/14)

**OAKLAND'S LARGEST WIN STREAK:** 6 (10/8/79 - 10/19/86)

MOST POINTS BY MIAMI: 38 (Miami 38, at Oakland 14, 9/28/14\*)

MOST POINTS BY OAKLAND: 47 (Oakland 47, at Miami 21, 9/21/68)

**MOST POINTS, BOTH TEAMS:** 79 (L.A. Raiders 45, at Miami 34, 12/2/84)

FEWEST POINTS BY MIAMI: 0 (at Oakland 27, Miami 0, 1/6/01\*\*)

FEWEST POINTS BY OAKLAND: 6 (at Miami 23, Oakland 6, 12/10/78)

FEWEST POINTS, BOTH TEAMS: 16 (at Oakland 13, Miami 3, 10/8/79)

\* Game played in London, England \*\* AFC Divisional Round playoff game

### SERIES SUPERLATIVES

DOLPHINS

RUSHING YARDS: 172, Reggie Bush, at Miami, 9/16/12

PASSING YARDS: 470, Dan Marino, at Miami, 12/2/84

**RECEPTIONS:** 9, Mark Clayton, at Miami, 12/2/84 9, Brian Hartline, at Miami, 9/16/12

**RECEIVING YARDS:** 177, Mark Clayton, at Miami, 12/2/84

RAIDERS RUSHING YARDS: 179, Justin Fargas, at Miami, 9/30/07

PASSING YARDS:

373, Carson Palmer, at Miami, 9/16/12

**RECEPTIONS:** 9, Fred Biletnikoff, at Oakland, 9/20/69 9, Fred Biletnikoff, at Miami, 10/4/69

**RECEIVING YARDS:** 9, Fred Biletnikoff, at Oakland, 9/20/69

			PAS	SSING				
PLAYER	GP	RECORD		A-C-I	YDS	PCT	TD	RTG
Jay Cutler	5	3-2	16	59-99-6	1,268	58.6	5	77.2
Matt Moore	2	1-0	2	25-13-0	162	52.0	1	85.8
TOTALS	7	4-2	194	-112-6	1,430	57.7	6	78.3
			RUS	SHING				
PLAYER			GP	ATT	YDS	AVG	LG	TD
Jay Cutler			5	18	40	2.2	11	0
Damien Williams			1	6	23	3.8	12	0
Matt Moore			2	7	20	2.9	14	1
TOTALS			8	31	83	2.7	14	1
			REC	EIVING				
PLAYER			GP	NO	YDS	AVG	LG	TD
Julius Thomas			8	17	156	9.2	32T	4
Anthony Fasano			8	13	149	11.5	26	2
Jarvis Landry			1	4	38	9.5	18	0

DOLPHINS PLAYERS VS. THE RAIDERS

KICKOFF RETURNS							
PLAYER	GP	KOR	YDS	AVG	LG	TD	
Jarvis Landry	1	1	35	35.0	35	0	
Damien Williams	1	1	26	26.0	26	0	
TOTALS	2	2	61	30.5	35	0	

1

18

2

36

15

358

7.5

9.9

0

6

9

32T

PUNT RETURNS						
PLAYER	GP	PR	YDS	AVG	LG	TD
Jarvis Landry	1	1	9	9.0	9	0
TOTALS	1	1	9	9.0	9	0

	DEFENSE							
PLAYER	GP	SOLO	ASST	SK	INT	PD	FF	FR
Lawrence Timmons	5	18	10	0.0	0	2	1	1
Rey Maualuga	3	12	7	0.0	0	0	0	1
Alterraun Verner	3	7	0	0.0	0	0	0	0
William Hayes	1	6	0	1.0	0	0	1	0
Reshad Jones	2	4	0	0.0	1	1	0	0
Cameron Wake	4	4	1	1.0	0	0	0	0
Nate Allen	1	4	1	0.0	0	0	0	0
Michael Thomas	1	3	0	0.0	0	0	0	0
Ndamukong Suh	1	1	1	0.0	0	0	0	0
Andre Branch	2	1	0	0.0	0	0	0	0
John Denney	7	1	1	0.0	0	0	0	0
Stephone Anthony	1	1	0	0.0	0	0	0	0
Terrence Fede	1	1	0	0.0	0	0	0	0
Julius Thomas	8	1	0	0.0	0	0	0	0
Walt Aikens	1	0	0	0.0	1	1	0	0
Jay Cutler	5	0	0	0.0	0	0	0	1
TOTALS	46	64	21	2.0	2	4	2	3



## THE DOLPHINS VS. THE RAIDERS

HOW THEY COMPARE								
RAID	RAIDERS DOLPHINS							
STAT	RNK	CATEGORY	RNK	STAT				
317.8	20	Total Offense	32	252.4				
229.8	15	Passing Offense	30	176.0				
88.0	26	Rushing Offense	31	76.4				
21.1	19	Scoring Offense	32	13.1				
13	9t	Sacks Allowed	12t	16				
38.3	15	Third Down Offense	31	29.5				
64.7	4	Red Zone Offense	7t	58.3				
356.9	25	Total Defense	7	306.3				
236.5	21	Passing Defense	11	210.9				
120.4	22	Rushing Defense	8	95.4				
23.8	23	Scoring Defense	15t	21.7				
12	28t	Sacks	23	15				
46.1	28	Third Down Defense	5	32.9				
40.0	5t	Red Zone Defense	32	75.0				
5	30t	Takeaways	28t	6				
11	18t	Giveaways	15t	10				

STATISTICAL LEADERS								
RAIDERS DOLPHINS								
CATEGORY	PLAYER	STAT	PLAYER	STAT				
Completion Pct.	D. Carr	64.6	J. Cutler	62.8				
Passing Yards	D. Carr	1,654	J. Cutler	995				
Passer Rating	D. Carr	90.9	J. Cutler	78.8				
Rushing Yards	M. Lynch	266	J. Ajayi	465				
Yards Per Carry	J. Richard	4.5	J. Ajayi	3.4				
Rushing TDs	Two tied	2	None					
Receptions	A. Cooper	34	J. Landry	50				
Receiving Yards	M. Crabtree	411	J. Landry	398				
Receiving TDs	M. Crabtree	6	K. Stills	4				
Tackles	K. Joseph	46	Two tied	46				
Sacks	K. Mack	4.5	C. Wake	6.0				
Interceptions	None		Two tied	1				
Forced Fumbles	Four tied	1	Four tied	1				
Special Tms Tcks	Two tied	4	K. Drake	5				



S Walt Aikens recorded the only interception of his career and returned it for 43 yards in the last meeting with Oakland on Sept. 28, 2014 in London.



### THE LAST MEETING



**MIAMI 38** 

SEPT. 28, 2014 | LONDON, ENGLAND WEMBLEY STADIUM ATTENDANCE: 83,436 | TV: CBS

# **OAKLAND 14**

Dolphins

Dolphins

Dolphins

Raiders

2

3 8:13

3

Δ 8.36

1:53

3.59

### SCORING SUMMARY

4

0

7

F

38

14

7

7

14

24

31

38

38

kick)

	1	2	3	
Miami	3	21	14	_
Oakland	7	0	0	

D.Sims 18 yd. pass from R.Tannehill

L.Miller 1 yd. run (C.Sturgis kick) (2-3, 0:28)

C.Finnegan 50 yd. fumble return (C.Sturgis

A.Holmes 22 vd. pass from M.McGloin

(S.Janikowski kick) (9-90, 3:14)

(C.Sturgis kick) (9-90, 4:03)

The Dolphins were facing a long trip back home after their game against the Oakland Raiders at Wembley Stadium in London. But at least they could spend a lot of the time on the plane reliving everything that went right in their most dominating performance in years.

Behind a near-flawless performance from guarterback Ryan Tannehill and a defense that not only came up with its first three interceptions of the season but also its first score, the Dolphins turned the first of three London games into their showcase.

After disappointing losses against Buffalo and Kansas City, the Dolphins got a much needed victory that gave them a 2-2 record heading into their bye.

For all intents and purposes, the game was decided by halftime and only a meaningless fourth-quarter touchdown by the Raiders kept the Dolphins from recording their largest margin of victory in 13 years. As it was, the 38-14 final represented the Dolphins' most lopsided victory since Nov. 20, 2011 when they beat the Buffalo Bills 35-8.

Lamar Miller scored two touchdowns for the Dolphins, who also got TDs from tight end Dion Sims, Mike Wallace and cornerback Cortland Finnegan.

Before he went to the sideline to watch Matt Moore wrap up the blowout, Tannehill put together one of the best performances of his three-year NFL career, completing 23 of 31 passes for 278 yards with two touchdowns and

a passer rating of 109.3. The only blemish on Tannehill's stat line was a third-guarter interception on a pass that was tipped by Sims after it was thrown slightly behind him.

The running game continued its strong work, with the Dolphins rushing for 157 yards and a solid 4.5 yards per carry.

Tannehill completed his last 14 passes of the first half, matching the fourth-longest streak in Dolphins history, and he had a passer rating at the half at 146.5

## GAME STATISTICS

#### RUSHING (Att-Yds-TD):

Miami: L. Miller 12-64-2, R. Tannehill 5-35, Daniel Thomas 5-35, D. Williams 6-23, O. Darkwa 4-2, M. Wallace 1-0, M. Moore 2-(-2). Oakland: D. McFadden 11-40, D. Carr 2-9, M. McGloin 2-3, M. Jones-Drew

2-1, J. Olawale 1-0.

#### PASSING (A-C-Y-TD-I):

Miami: R. Tannehill 31-23-278-2-1. Oakland: D. Carr 25-16-146-1-1, M. McGloin 19-12-129-1-2.

#### RECEIVING (Rec-Yds-TD):

Miami: B. Hartline 6-74, J. Landry 4-38, M. Wallace 3-35-1, C. Clay 2-32, R. Matthews 2-27, B. Gibson 2-26, L. Miller 2-3, Daniel Thomas 1-25, D. Sims 1-18.

Oakland: J. Jones 6-83, A. Holmes 5-74-1, D. McFadden 4-32, V. Brown 3-22, B. Butler 2-30, D. Ausberry 2-14, M. Rivera 2-10, M. Jones-Drew 2-2, M. Reece 1-5, B. Leonhardt 1-3.

#### SACKS (Sk-Yds):

Miami: D. Shelby 2-11. Oakland: None.

#### **INTERCEPTIONS** (Int-Yds):

Miami: W. Aikens 1-43, B. Grimes 1-32, J. Wilson 1-31. Oakland: T. Carrie 1-28.

#### FORCED FUMBLES:

16

Miami: None. Oakland: B. Leonhardt 1, C. Rogers 1, J. Tuck 1.

FUMBLE RECOVERIES (No-Yds):

Miami: C. Finnegan 1-50. Oakland: J. Condo 1-0, C. Woodson 1-0.

TEAM STATS	MIA	OAK
First Downs	24	17
Rushing	8	2
Passing	15	15
Penalty	1	0
3rd-Down Efficiency	5 for 11	6 for 14
4th-Down Efficiency	1 for 2	0 for 1
Total Net Yards	435	317
Total Net Plays	66	64
Average Gain	6.6	5.0
Net Yards Rushing	157	53
Rushes	35	18
Yards per Rush	4.5	2.9
Net Yards Passing	278	264
Completed - Attempted	23-31	28-44
Yards per Pass Play	9.0	5.7
Sacked - Yards Lost	0-0	2-11
Had Intercepted	1	3
Punts - Average	2-81-40.5	6-292-48.7
Return Yardage	176	157
Punts - Return Yards	1-9	1-17
Kickoffs - Return Yards	2-61	5-112
Interceptions - Return Yards	3-106	1-28
Penalties - Yards	5-35	9-80
Fumbles - Lost	3-2	1-1
Red-Zone Efficiency	4 for 8	1 for 1
Goal-to-Go Efficiency	1 for 2	1 for 1
Time of Possession	30:54	29:06

TEAM	QTR	TIME	PLAY (EXTRA POINT) (DRIVE INFO)	MIA	ΟΑΚ
Raiders	1	9:38	B.Leonhardt 3 yd. pass from D.Carr (S.Janikowski kick) (10-74, 5:22)	0	7
Dolphins	1	6:25	C.Sturgis 41 yd. Field Goal (8-47, 3:13)	3	7
Dolphins	2	14:17	M.Wallace 13 yd. pass from R.Tannehill (C.Sturgis kick) (8-91, 3:46)	10	7
Dolphins	2	9:15	L.Miller 9 yd. run (C.Sturgis kick) (7-63, 3:35)	17	7

SCORING DRIVES



### **FREE AGENCY TRACKER**

The Dolphins were active in the 2017 free agency market. The team re-signed nine players who ended the 2016 season with the club, while also adding another five unrestricted free agents and two players from trades. Below tracks the players the team has signed, as well as those who ended the 2016 season on the Miami roster and their current status.

#### PLAYERS RETAINED OR ADDED

PLAYERS FROM 2016 RE-S	SIGNED (9)	
Kiko Alonso	LB	
Andre Branch	DE	-
Jermon Bushrod	G/T	
John Denney	LS	-
Mike Hull	LB	
Anthony Steen	C/G	-
Kenny Stills	WR	-
Michael Thomas	S	-
Damien Williams	RB	-
UNRESTRICTED FREE AGE	ENTS SIGNED (5	)
Nate Allen	S	Oakland
Anthony Fasano	TE	Tennessee
Ted Larsen	C/G	Chicago
T.J. McDonald	S	L.A. Rams
Lawrence Timmons	LB	Pittsburgh
TRADE (2)	·	
Julius Thomas	TE	Jacksonville
William Hayes	DE	L.A. Rams


\* As of October 31, 2017

#### PLAYERS FROM 2016 ROSTER NOT CURRENTLY WITH THE DOLPHINS

RETIRED (1)		
Jordan Cameron	TE	
UNRESTRICTED FREE AG	ENTS (3)	
Donald Butler	LB	
Mario Williams	DE	
T.J. Yates	QB	
FREE AGENTS (5)		
Isa Abdul-Quddus	S	
lfo Ekpre-Olomu	СВ	
Dominique Jones	TE	
Spencer Paysinger	LB	
Bacarri Rambo	S	
UNRESTRICTED FREE AG	ENTS LOST (2)	
Jelani Jenkins	LB	Houston
Dion Sims	TE	Chicago
FREE AGENTS LOST (2)	÷	
Dion Jordan	DE	Seattle
Earl Mitchell	DT	San Francisco
TRADED (1)	·	
Branden Albert	Т	Jacksonville









TE Anthony Fasano



LB Lawrence Timmons

S T.J. McDonald

TE Julius Thomas

C/G Ted Larsen



### **MIAMI DOLPHINS 2017 DRAFT CLASS**

Rd 1 // Pick 22

Charles HARRIS

6-3 // 260

Missouri // DE



Raekwon McMILLAN

Ohio State // LB

6-2 // 243

Rd 3 // Pick 97

Rd 5 // Pick 164



Clemson // CB 6-1 // 200 Rd 6 // Pick 194

Cordrea TANKERSLEY

Utah // G 6-3 // 323



Rd 5 // Pick 178

Davon GODCHAUX LSU // DT 6-4 // 299





lsaiah FORD Virginia Tech // WR 6-2 // 195

### **MIAMI DOLPHINS 2017 UNDRAFTED ROOKIE CLASS**

Oklahoma State // DT

Vincent TAYLOR

6-3 // 310

Matt HAACK

6-1 // 185

Torry McTYER

UNLV // CB 6-0 // 195

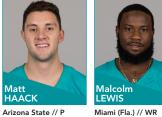
Eric SMITH

Virginia // T

6-5 // 300



Southern Illinois // LB 6-4 // 241



Miami (Fla.) // WR 5-10 // 190



Houston // DE 6-6 // 270



Michigan // RB 5-11 // 228



Arkansas // WR 6-0 // 193



Georgia // S 6-0 // 195





Hard Rock Stadium is a global entertainment destination that encompasses art, culture, some of the best food in the region, diversity, an elevated fan experience and the best Miami has to offer. The venue serves as home to the Miami Dolphins, University of Miami football team, Orange Bowl, Super Bowl LIV and the 100th anniversary of the NFL, College Football Playoff Semifinals, major concerts, international soccer and a host of world-class events. This multi-purpose, openair complex is in the midst of a multi-year, \$500 million renovation to enhance the fan experience. The modernization is being privately funded by Stephen Ross.









### **#ARTUNEXPECTED**

Goldman Global Arts and the Miami Dolphins collaborated to transform Hard Rock Stadium into a vibrant, monumental public art experience. Highlighting 18 artists from ten countries, the landmark mural project looks to create an artistic legacy and cement Hard Rock Stadium as an iconic, world class, cultural venue of Miami.

The collection at Hard Rock Stadium is one of the world's largest street art museums, curated by Goldman Global Arts. The exceptional line-up of international artists brings a variety of techniques and styles together to create a jaw-dropping tapestry of urban art contained in a single location.





### **NEW SEATING PRODUCTS**

Hard Rock Stadium's modernization included doubling unique seating experiences from 8 to 16. Some of the newest seating products include:

**The 72 Club:** The 598 seats in the 72 Club take the premium seating experience to another level. It's the most luxurious seating experience in all of South Florida sports and entertainment. Seats are double-padded, have 11 inches more legroom and are located at midfield. At any point in-game, guests are able to walk on the field on their way to a private club designed by the Rockwell Group.



### PHASE I

Phase I of the project that was completed for the 2015 season changed every seat in the stadium, rebuilt the concourses on the 100 and 300 levels, reduced capacity from 76,018 to 64,767, moved seats 25 feet closer to the field on the north and south sidelines, introduced five new premium spaces and allowed fans to enjoy improved food, enhanced concourses and 16 new restroom facilities throughout the venue.

Hard Rock Stadium's renovation stands apart in enhancing every fan experience. In delivering a new caliber of luxury, Phase I introduced The NINE hosted by Aston Martin Residences Miami, The 72 Club, the Hyundai Club, Ford Field Club and the Atos Club presented by Dell EMC.

For the everyday fan, new seating experiences debuted in the corner terraces, providing a unique social experience where guests watch the game from a half-round table and comfortable swivel chairs. Corner Terraces provide guests the enjoyment of sitting with family or friends without being confined to a row of seats.

Living Room Boxes: Hard Rock Stadium created four-person private Living Room Boxes. Located on the 35-yard line and within the Atos Club presented by Dell EMC and Ford Field Clubs in the end zones, Living Room Boxes are the biggest, most comfortable seats in the stadium. These boxes give guests the ability to watch replays and highlights on their own private screens.

Hyundai Club: The Hyundai Club is a club located between the 30-yard lines on the north side that offers wider, padded seats. The club is designed by the Rockwell Group.

**Corner Terraces:** The 100 level Corner Terraces provide a unique social experience where guests can watch the game from a high-top table and comfortable swivel chairs. Corner Terraces provide guests the enjoyment of sitting with family or friends without being confined to a row of seats.



The NINE hosted by Aston Martin Residences Miami: The NINE hosted by Aston Martin Residences Miami are nine open-air suites between the 30-yard lines that connect to a private club designed by the Rockwell Group. The NINE offers the best view of the field with the convenience of a private club.





### **PHASE II**

For the 2016 season, a state-of-the-art canopy was installed that keeps as many as 92 percent of fans in the shade and protected from the rain along with four giant high-definition video boards.

On Aug. 17, 2016, the Miami Dolphins christened the second phase of the renovation with a landmark 18-year naming rights agreement with Hard Rock International to name the newly renovated facility Hard Rock Stadium.

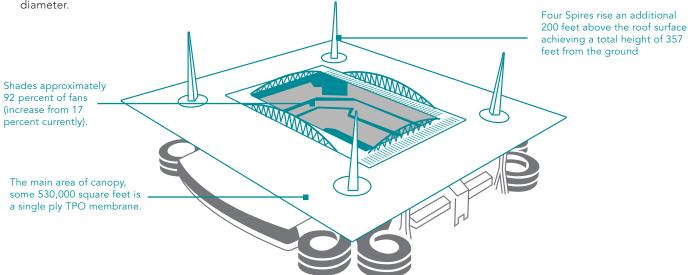


#### SHADE CANOPY

- Shades approximately 92 percent of fans (increase from 17 percent in old stadium).
- The shade canopy is approximately 626,000 square feet [14.37 acres] and is comprised of 17,000 tons of steel.
- Covering the remainder of the canopy area [94,000 square feet] immediately adjacent to the ocular over the field is a translucent material called ETFE. This material provides supplemental light in the bowl while reducing solar heat.
- Four spires rise an additional 200 feet above the roof surface achieving a total height of 357 feet from the ground. Several steel cables secured at the top of each spire will be extended to the roof to provide additional structural support. Cable diameters range between 3.5" to 5.5" in diameter.

#### FIELD FACTS

- First team in the NFL to use Paspalum Platinum (shorter versions are Platinum TE or TE). The TE species works well in warm climates with growth not hindered in shade.
- Texture: Courser, thicker grass
- Feel: TE is thicker and lusher so there is a difference in feel and cushion in footing
- Sustainability: More shade tolerance
- Growth: TE grows aggressively and requires less nitrogen in the fertilizer than Bermuda.
- Color Variation: TE is a lighter green shade.





### ALL NEW BANKUNITED CLUB LEVEL

The 2017 renovation brought additional luxury to the midsection of the stadium, renovating the BankUnited Club Level.

- Hard Rock Stadium's 147 suites were completely renovated during the 2016-2017 offseason. These suites offer luxury and comfort in the ultimate setting to watch any event.
- Suites vary in size from 10 seats up to 50 seats offering air conditioning and NFL Sunday Ticket, multi-feed sound systems, refrigerators, icemakers and private telephone services.
- Suite attendants provide personal service in each suite during the games. Centerplate caters the suites with a wide-variety of food and beverages from which to choose.

New in 2017, Hard Rock Stadium features Theatre Boxes on the BankUnited Club Level. These 4-6 person individual boxes are located in a shared suite environment with inclusive food and beverage. Hard Rock Stadium also debuted four new corner clubs, – including the new UHealth, University of Miami Health System Cornerstone Club – giving suite members access to the corner's interior space and bar.



### PHASE III

Unveiled in 2017 are remodeled, modernized suites throughout the stadium offering a more intimate club space on the BankUnited Club Level with improved amenities and food, as well as the addition of theatre boxes and four new corner clubs.

Phase III of the renovation brought new party terraces on the 300 level of Hard Rock Stadium. These party terraces have a bar that services guests on the concourse, as well as a double-sided bar with awesome views of the field. Each corner includes two semi-private spaces that each can hold up to 100 people – creating a new experience for a total of 800 guests per event. The Dolphins additionally have made a commitment to donate a party terrace of 100 military tickets each game to local troops serving our country.

Throughout Phase III of the renovation, the exterior of the facility saw enhancements in the redesign of the parking lots and landscaping.

### A NEW LUXURY PARTNERSHIP

Hard Rock Stadium has attracted world-renowned iconic brands to the space, including a great partnership with Aston Martin Residences Miami. Luxury real estate company G&G Business Developments and the Miami Dolphins announced a long-term partnership to rename The NINE hosted by Aston Martin Residences at 300 Biscayne Boulevard Way.

During the Phase III renovations, The NINE also received new teak flooring, enhancing the most luxurious atmosphere in sports to create the feel of watching a game from the back of a yacht.









The Miami Dolphins took 50 elementary school students shopping for Halloween costumes

### MIAMI DOLPHINS GO HALLOWEEN COSTUME SHOPPING WITH ELEMENTARY SCHOOL STUDENTS

Miami, FL – The Miami Dolphins took 50 elementary school students shopping for Halloween costumes last week. Students from Park Lakes Elementary and Robert Russa Moton Elementary walked the aisles of Spirit Halloween in Oakland Park with Dolphins players, cheerleaders, alumni and mascot T.D. in search of great costumes to impress their friends.

The students came into the shop in two waves, with Park Lakes Elementary's 25 students coming first. Ten Dolphins players, four cheerleaders, three alumni and T.D. greeted the students as they walked in and handed each one a Miami Dolphins T-shirt. Shortly thereafter, the kids were off shopping for costumes with some of their favorite Dolphins players, including Chase Allen, MarQueis Gray, Matt Haack, Neville Hewitt, Malcolm Lewis, Drew Morgan, Cody Parkey, Eric Smith, Gabe Wright and Vincent Taylor.

"It's the holidays. Halloween is coming up and I know kids look forward to going costume shopping. Me being a father and having my own kids, it's something I couldn't do this year because they're out of town," Dolphins tight end MarQueis Gray said of being able to join the kids in their costume hunt. "I thought this would be the perfect opportunity to go help these kids and help them have fun today."

Once the Park Lakes students all had their costumes, they sat down with some of the Dolphins to enjoy a Papa John's pizza party. Meanwhile, the Robert Russa Moton students entered the building for their chance to shop for costumes. Players, cheerleaders Alexandra, Britt, Holly and Jenny, and alumni Larry Ball, Troy Drayton and Lousaka Polite walked kids through the aisles to help them become grim reapers, princesses, superheroes and more.

Robert Russa Moton principal Eric Wright said he selected the students based on need. "We come from a low economic area. Most of them have challenges and needs, so it's just an opportunity to get away from their community, but really they probably wouldn't have had a chance to go shopping for costumes. Most of our students are siblings that come from large families, so usually they don't all get to get something. This way they all get to get something."



DT Vincent Taylor shops with elementary school kids for Halloween costumes



TE MarQueis Gray serves kids pizza from Papa John's





The Miami Dolphins raised more than \$6 million at Dolphins Cancer Challenge VII

### TOTAL RAISED BY DOLPHINS CANCER CHALLENGE HITS \$22.5M+ FOR CANCER RESEARCH AT SYLVESTER COMPREHENSIVE CANCER CENTER

#### DCC VII RAISED LARGEST GIFT IN EVENT HISTORY OF MORE THAN \$6M

Miami, FL – The Miami Dolphins announced the Dolphins Cancer Challenge VII (DCC VII) raised \$6,000,157 for innovative cancer research at Sylvester Comprehensive Cancer Center at the University of Miami Miller School of Medicine, bringing the event's seven-year total to more than \$22.5M.

"We are proud of what we accomplished this year in raising a record amount of funds for innovative cancer research at Sylvester," DCC Chair & Vice Chairman of Rialto Capital Management Eric Feder said. "The DCC's commitment to fighting all types of cancers is truly remarkable, and we look forward to continuing to make a difference in DCC VIII."

Started in 2010 by the Miami Dolphins as the signature initiative of the Miami Dolphins Foundation's health pillar, the DCC is dedicated to improving people's lives through the financial support of innovative cancer research at Sylvester.

"Today's gift to Sylvester is an incredible demonstration of the growing commitment and community support that embodies the Dolphins Cancer Challenge," Sylvester Comprehensive Cancer Center Director Stephen D. Nimer, M.D., said. "The Miami Dolphins have been unparalleled partners in raising money to fund the recruitment of outstanding faculty and the transformational cancer research taking place at Sylvester. We are so grateful to the South Florida community that generates those funds by participating in the DCC; together our efforts provide hope to cancer patients throughout the region."

The Miami Dolphins and Dolphins Cancer Challenge supported the NFL's Crucial Catch campaign designed to raise awareness of early detection and risk reduction of cancers in their home opener vs. the Tennessee Titans. Sylvester Comprehensive Cancer Center serves as the presenting Sponsor of the Crucial Catch game and all fans attending the game received a Cancer Awareness wristband upon entry to Hard Rock Stadium.

Before the game, fans were invited to visit Crucial Catch activities on the NE and SE plazas. Sylvester invited Dolphins fans to write words of encouragement or the name of a person that has been touched by cancer on origami paper cranes in a beautiful hanging display based on old Japanese tradition that 1,000 paper cranes will be bring good luck. The hanging cranes were displayed at Sylvester Comprehensive Cancer Center.

The DCC gifted the largest single donation an NFL franchise has presented to a charity at halftime. The halftime presentation featured 100 yards of Cancer Survivors in support of cancer research. Immediately following the check presentation, 40 cancer survivors and doctors from Sylvester took part in a "We Are Cancer Fighters" card tribute.

For more information, please visit www.dolphinscancerchallenge.com.



### MIAMI DOLPHINS COLLABORATE WITH FACEBOOK & ASBN TO LIVE STREAM HIGH SCHOOL FOOTBALL GAMES ACROSS MIAMI-DADE AND BROWARD COUNTIES

Miami, Fla. – The Miami Dolphins announced they are working with Facebook and ASBN to become the first NFL team to live stream high school football games on the social platform. The games, featuring teams from Miami-Dade and Broward counties, will be available to people on Watch, Facebook's new platform for shows. Fans can add these games to their watchlist by following the Miami Dolphins High School Live Show Page.

Prior to kickoff, the Dolphins also will stream "The Audible: Football Fridays," a 30-minute program hosted by former Dolphins Kim Bokamper and Joe Rose. The social and interactive show promotes high school football in both counties, talks about the upcoming Dolphins game and is available on Facebook, Periscope and YouTube. The show's earlier announced slate of games now features five rescheduled matchups due to Hurricane Irma.

The first streamed contest featured Deerfield Beach High School vs. St. Thomas Aquinas High School on Friday, Oct. 6 at 7 p.m. ET. Those tuning into the broadcast will hear analysis and discussion from correspondents and audience interaction will be encouraged via live chats.

"By working with Facebook and ASBN, the Miami Dolphins are once again proving to be innovative adaptors by bringing football and technology together," Miami Dolphins Senior Vice President of Communications & Community Affairs Jason Jenkins said. "This program will further our mission of celebrating youth football in South Florida and now bring the stories of these coaches, players and teams to a national audience."

DATE	TIME	GAME	LOCATION
10/6	7 p.m.	Deerfield Beach at St. Thomas Aquinas	St. Thomas Aquinas
10/13	7 p.m.	American Heritage at Cardinal Gibbons	Cardinal Gibbons
10/20	7 p.m.	Miami Northwestern vs. Miami Central	Traz Powell Stadium
10/27	7 p.m.	Miramar at Western	Western
11/3	7 p.m.	Miramar at St. Thomas Aquinas	St. Thomas Aquinas

#### MIAMI DOLPHINS HIGH SCHOOL LIVE & "THE AUDIBLE: FOOTBALL FRIDAYS" SCHEDULE



Joe Rose and Kim Bokamper host The Audible: Football Friday and were joined by Dolphins CB Jordan Lucas and SVP of Alumni Relations and Dolphins alumni Nat Moore



### MIAMI DOLPHINS AND ROSS INITIATIVE IN SPORTS FOR EQUALITY (RISE) ANNOUNCE YOUTH PROGRAMS WEEK 8 AWARD WINNERS

**Miami** – The Miami Dolphins and the Ross Initiative in Sports for Equality (RISE) announced their Week 8 award winners in a program designed to recognize the members of the community who have demonstrated their commitment to being leaders on and off the field.

Each week, the Dolphins identify a high school coach of the week, high school player of the week, youth player of the week and team mom of the week. Award recipients are presented with a plaque on the field during a Dolphins home game at Hard Rock Stadium and receive acknowledgement of their accomplishment in the game program and through the Dolphins' and RISE's social media platforms. They also receive tickets to a Miami Dolphins home game, access to the Dolphins/RISE pregame tailgate and a Dolphins/RISE T-shirt. For each home game, the Dolphins identify a team of the week and they will be on the field during the national anthem. The program concludes at the Dolphins-Patriots game on December 11 where the Dolphins will honor yearly award winners in all categories with the exception of the team of the year.



Youth Player of the Week Aden Johnson (Pembroke Pines Optimist Bengals)

#### Week 8 Winners:

- High School Coach of the Week: **Tavarius (TJ) Jackson** from Atlantic High School. The Eagles have not lost since Week 1 and have outscored their opponents 161-47. The Eagles can clinch the District 10-8A championship with a win over Boca Raton this weekend. The Eagles are currently ranked No. 3 in the Palm Beach Post High School Football Top Ten.
- High School Player of the Week: Jakari Norwood from Deerfield Beach High School. Norwood rushed eight times for 124 yards and three touchdowns as the Bucks routed Monarch 49-0. Norwood is committed to attend the University of Illinois in the fall.
- Youth Player of the Week: **Aden Johnson** from the Pembroke Pines Optimist Bengals of the American Youth Football League. Johnson had three carries for 121 yards and three touchdowns in a win over the Sunrise Gators.
- Team Mom of the Week: **Charisma Burton** of the Washington Park Buccaneers Super Pee Wee (4 and 5 years old) from the Florida Youth Football League. Burton undertakes so many different responsibilities as a Team Mom. Not only is Burton



--R) Deerfield Beach HS Resource Officer Officer Kevin Coleman HSPOW Jakari Norwood

a certified Team Mom for the Florida Youth Football League but she also is a certified USA Football Heads Up Team Parent. Along with her daily responsibilities for the super peewee team, Burton oversees the program's registration and all team books as board-treasurer, which is the backbone of the organization each season. Her relentless effort is the reason why her football and cheer programs are one of the top programs in all of South Florida youth football.



(L-R) Atlantic HS Resource Officer Gina Goulette, HSCOW Tavarius Jackson, Resource Officer Lisa O'Brien, Dolphins Youth Programs Manager Troy Drayton



Team Mom of the Week Charisma Burton (Washington Park Buccaneers Super Pee Wee)



### **DOLPHINS RADIO**

#### CEFALO, GRIESE, ROSE AND BOKAMPER RETURN ON MIAMI DOLPHINS RADIO NETWORK IN 2017

On May 19, 2016, the Miami Dolphins announced a multi-year radio broadcast rights partnership with Miami's Sportsradio 560 WQAM, with the station becoming the official English flagship radio partner of the franchise. In addition, all Dolphins games are simulcast on KISS 99.9 FM "South Florida's NEW Country" and feature expanded pre-, halftime and postgame shows. The games also can be heard on Dolphins.com and throughout South and Central Florida on a variety of stations that make up the Miami Dolphins Radio Network.

The Dolphins previously had their games broadcast on Miami's Sportsradio 560 WQAM during the 1997-2004 and 2007-09 seasons.



**N COUNTR** 

UNIVISION

OLLYWOOD

1140 AM

As part of the agreement, Sportsradio 560 WQAM has the English radio broadcast rights for all preseason, regular season and playoff games. Dolphins fans who tune into Miami's Sportsradio 560 WQAM have the opportunity to listen to live broadcasts of Head Coach Adam Gase's day-after-game



Bob Griese, Joe Rose and Jimmy Cefalo

press conferences and "Dolphins Friday," a day of Dolphins-centric content on the station featuring interviews with players, coaches and team executives. Additionally, CBS Radio Miami promotes Miami Dolphins Foundation and community initiatives across multiple platforms.

The preseason English radio broadcast team on Sportsradio 560 WQAM consists of three Dolphins alumni in the booth. Former wide receiver Jimmy Cefalo handles the play-by-play duties with former tight end Joe Rose and, for select games, former Hall of Fame defensive end Jason Taylor providing the game analysis. During the regular season, Cefalo and Rose are joined by former Hall of Fame quarterback Bob Griese serving as an analyst with former Dolphins Pro Bowl linebacker/ defensive end Kim Bokamper reporting from the sidelines.

Univision Deportes Radio 1140 AM is the Dolphins official Spanish radio broadcast partner for all preseason, regular season and playoff games. Raul Striker Jr. handles play-by-play duties with Eduardo Martell as a color analyst. WQBA 1140 AM additionally airs a pregame show and postgame show.

The following is a list of radio stations on The Miami Dolphins Radio Network in 2017 (as of printing):

LOCATION	NETWORK	LOCATION	NETWORK
Fort Lauderdale	WQAM 560 AM	Miami	KISS 99.9 FM
Fort Lauderdale	KISS 99.9 FM	Miami	WQBA 1140 AM
Fort Lauderdale (Spanish)	WQBA 1140 AM	Orlando	ESPN 580 AM
Fort Myers	WRXK 96.1 FM	Port St. Lucie	WPSLAM 1590
Key West	WKWF 1600 AM	West Palm Beach	ESPN 106.3 FM
Miami	WQAM 560 AM	West Palm Beach	ESPN Deportes 760 AM (Spanish)
Miami	WQAM 560 AM	West Palm Beach	ESPN Deportes 760 AM (Spanish)

#### 2017 MIAMI DOLPHINS RADIO NETWORKS



### HALL OF FAME DEFENSIVE END/LINEBACKER JASON TAYLOR

Defensive end Jason Taylor was elected to the Pro Football Hall of Fame on Feb. 4, 2017 and inducted into the Hall of Fame on Aug. 5, 2017.

#### JASON TAYLOR BY THE NUMBERS



- One of two Dolphins defenders to be elected to the Hall of Fame, joining Nick Buoniconti.
- First-team All-Pro selections (2000, 2002, 2006). He also earned a second-team All-Pro selection in 2001.
- One of five Dolphins to be elected to the Hall of Fame in his first year of eligibility, joining Don Shula, Dan Marino, Jim Langer and Paul Warfield.
- Pro Bowl selections in his career (2000, 2002, 2004-6 07).
- Number of double-digit sack seasons in his 15-year NFL career.
- Touchdowns scored in his career all with Miami. Six were scored via fumble return and the other three were on interception returns. It's the highest number of touchdowns in NFL history by a player who was primarily a defensive lineman or linebacker.
- One of 10 defensive linemen to ever be elected 10 to the Hall of Fame in his first year of eligibility, joining Joe Greene, Deacon Jones, Bob Lilly, Gino Marchetti, Merlin Olsen, Warren Sapp, Bruce Smith, Randy White and Reggie White.
- The most number of career sacks he had on an 11.5 individual guarterback, New England's Tom Brady.
  - Number of multi-sack games in his 15-year NFL 26 career.
  - Number of opponent fumble recoveries in his career, 29 tying the NFL record with Jim Marshall.
  - Total number of teams he recorded at least 0.5 sack 30 against in his career. The only two teams he didn't record a sack against were Kansas City and the New York Giants.



Total number of different quarterbacks that he sacked in his 15-year NFL career.

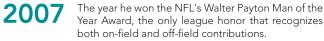
99

Total passes defensed, the most by an NFL defensive lineman since the stat became official in 1994.

139.5

Total number of sacks in his 15-year NFL career, which is a Dolphins team record and ranks No. 7 in NFL history.

The year he won the NFL's Defensive Player of 2006 the Year award when he recorded 13.5 sacks, nine forced fumbles, two fumble recoveries and two interceptions.











### **DEPTH CHART**

				OFFEN	ISE			
POS	NO	NAME (GP/GS)	NO	NAME (GP/GS) NO NAME (GP/GS)		NO	NAME (GP/GS)	
WR	10	Kenny Stills (7/7)	88	Leonte Carroo (7/0)				
LT	67	Laremy Tunsil (7/7)	79	Sam Young (1/0)				
LG	65	*Anthony Steen (6/6)	77	Jesse Davis (7/1)				
С	51	Mike Pouncey (7/7)	64	Jake Brendel (7/0)				
RG	74	Jermon Bushrod (7/7)	<u>68</u>	<u>Isaac Asiata (0/0)</u>				
RT	70	Ja'Wuan James (7/7)						
TE	89	Julius Thomas (7/6)	80	Anthony Fasano (7/4)	48	MarQueis Gray (7/0)		
QB	6	*Jay Cutler (6/6)	8	Matt Moore (2/1)	9	David Fales (0/0)		
RB	26	D. Williams (7/0) - OR -	32	Kenyan Drake (7/0)	34	Senorise Perry (7/0)		
WR	14	Jarvis Landry (7/7)						
WR	11	*DeVante Parker (4/4)	19	Jakeem Grant (7/0)				

	DEFENSE										
POS	NO	NAME (GP/GS)	NO	NO NAME (GP/GS) NO NAME (GP/GS)			NO	O NAME (GP/GS)			
DE	50	*Andre Branch (6/6)	<u>90</u>	<u>Charles Harris (7/1)</u>	78	Terrence Fede (7/0)					
DT	93	Ndamukong Suh (7/7)	<u>56</u>	<u>Davon Godchaux (7/4)</u>							
DT	97	Jordan Phillips (4/3)	<u>96</u>	Vincent Taylor (6/0)							
DE	91	Cameron Wake (7/7)	95	William Hayes (7/0)							
LB	47	Kiko Alonso (7/7)	44	Stephone Anthony (1/0)							
LB	58	Rey Maualuga (4/3)	45	Mike Hull (7/3)							
LB	94	Lawrence Timmons (5/5)	<u>59</u>	<u>Chase Allen (7/1)</u>							
СВ	<u>30</u>	Cordrea Tankersley (5/5)	28	Bobby McCain (7/2)	35	Walt Aikens (7/0)					
СВ	25	Xavien Howard (7/7)	42	Alterraun Verner (7/0)	<u>33</u>	<u>Torry McTyer (2/0)</u>					
S	20	Reshad Jones (7/7)	31	Michael Thomas (7/0)	21	Jordan Lucas (4/0)					
S	29	Nate Allen (7/7)	<u>27</u>	Maurice Smith (3/0)							

	SPECIAL TEAMS										
POS	NO	NAME (GP/GS)	NO	NAME (GP/GS)	NO	NAME (GP/GS)	NO	NAME (GP/GS)			
К	1	Cody Parkey (7/0)									
Р	<u>16</u>	Matt Haack (7/0)									
КО	1	Cody Parkey (7/0)	<u>16</u>	Matt Haack (7/0)							
Н	<u>16</u>	<u>Matt Haack (7/0)</u>									
LS	92	John Denney (7/0)									
KOR	19	Jakeem Grant (7/0)	32	Kenyan Drake (7/0)	26	Damien Williams (7/0)	34	Senorise Perry (7/0)			
PR	19	Jakeem Grant (7/0)	32	Kenyan Drake (7/0)							

<u>Underlined</u> players are rookies \* Did not play last week due to injury



### **PROJECTED CONTRIBUTORS: OFFENSE**





## PROJECTED CONTRIBUTORS: DEFENSE



#### WILLIAM HAYES | 6-3 | 278

DF 95 in tackles (325), tied for No. 19 in games



- Started 25 games in 2015-16 with the Rams.
- Acquired in a trade with L.A. Rams on 3/10.

#### CHARLES HARRIS | 6-3 | 250

90 DT in the fourth quarter of Week 5 win



- First-round draft pick (22nd overall) out of Missouri.
- Two-time second-team All-SEC honoree.

#### DAVON GODCHAUX | 6-3 | 305



- 2017 fifth-round pick who played in
- 37 collegiate games with 34 starts and recorded 145 tackles (51 solo), 12.5 sacks and two FFs at LSU.

#### MIKE HULL | 6-0 | 232

LB



- Totaled 19 tackles (12 solo) in his three starts, which led the team in
- Finished 3rd in the NFL with 18 special teams stops in 2016.

#### CHASE ALLEN | 6-3 | 250



- opener since 1970 (LB Doug Swift) and one of three to start season openers in NFL this year.
- Was a three-year starter at Southern Illinois (2013-16).

42

28

31

#### ALTERRAUN VERNER | 5-10 | 187

- Played in 117 career games with 70 starts for Tennessee (2010-13), Tampa Bay (2014-16) and Miami (2017).
- Selected to the Pro Bowl following the 2013 season.

- Primarily a nickel/slot cornerback.
- Played in all 39 games of his NFL career with 14 starts.

#### MICHAEL THOMAS | 5-11 | 195



- Tied for the NFL lead with 47 special teams tackles since 2014.
- Totaled 127 career tackles (96 solo), 1 sack & 1 INT.



45



## 2017 MIAMI DOLPHINS TRANSACTIONS (as of October 31, 2017)

DATE	POS.	PLAYER/COACH	TRANSACTION	DATE	POS.	PLAYER/COACH	TRANSACTION
January 10	LB	Lamin Barrow	Signed to futures contract	May 5	DE	Cameron Malveaux	Signed as Undrafted College Free Agen
January 10	CB	Daniel Davie	Signed to futures contract	May 5	DE	Praise Martin-Oguike	Signed as Undrafted College Free Agen
January 10	G/T	Jesse Davis	Signed to futures contract	May 5	CB	Torry McTyer	Signed as Undrafted College Free Agen
January 10	QB	Brandon Doughty	Signed to futures contract	May 5	WR	Drew Morgan	Signed as Undrafted College Free Agen
January 10	RB	Storm Johnson	Signed to futures contract	May 5	WR	Francis Owusu	Signed as Undrafted College Free Agen
January 10	LB	Deon Lacey	Signed to futures contract	May 5	DE	Joby Saint Fleur	Signed as Undrafted College Free Agen
January 10	DE	Arthur Miley	Signed to futures contract	May 5	RB	De'Veon Smith	Signed as Undrafted College Free Agen
January 10	TE	Chris Pantale	Signed to futures contract	May 5	Т	Eric Smith	Signed as Undrafted College Free Agen
January 10	RB	Senorise Perry	Signed to futures contract	-	S	Maurice Smith	Signed as Undrafted College Free Agen
		,	<u> </u>	May 5	WR		
January 10	Т	Terry Poole	Signed to futures contract	May 5		Damore'ea Stringfellow	Signed as Undrafted College Free Agen
January 10	DE	Julius Warmsley	Signed to futures contract	May 5	LB	Raekwon McMillan	Signed (D2, '17
January 10	LB	Brandon Watts	Signed to futures contract	May 5	CB	Cordrea Tankersley	Signed (D3, '17
January 12	DT	Lawrence Okoye	Signed to futures contract	May 5	G	Isaac Asiata	Signed (D5a, '17
January 12		Matt Burke	Named Defensive Coordinator	May 5	DT	Vincent Taylor	Signed (D6, '17
January 19		Darren Rizzi	Promoted to Associate Head Coach/Sp. Teams Coord.	May 5	WR	Isaiah Ford	Signed (D7, '17
January 19		Chris Kuper	Promoted to Assistant Offensive Line Coach	May 11	RB	Damien Williams	Signed Restricted Free Agent Tende
January 19		Frank Bush	Named Assistant Head Coach/Linebackers Coach	May 16	DT	Davon Godchaux	Signed (D5b, '17
February 10		Josh Grizzard	Named Offensive Quality Control	May 24	DE	Charles Harris	Signed (D1, '17
February 10		Andre Carter	Named Assistant Defensive Line Coach	June 8	WR	Mitch Mathews	Signed as F/
				July 21	RB	De'Veon Smith	Placed on Active/Physically Unable to Perform Lis
February 10	DE	Chris Foerster	Promoted to Run Game Coord./Offensive Line Coach	-	Т		
February 16	DE	Mario Williams	Released	July 21		Eric Smith	Placed on Active/Physically Unable to Perform Lis
February 16	DT	Earl Mitchell	Released	July 25	CB	Alterraun Verner	Signed as F/
February 16	CB	Ifo Ekpre-Olomu	Waived	July 25	LB	Koa Misi	Placed on Reserve/Injured Lis
February 18	DE	Cameron Wake	Signed Contract Extension	July 27	WR	Rashawn Scott	Placed on Active/Physically Unable to Perform Lis
February 21	LS	Winston Chapman	Signed as FA	July 27	S	Reshad Jones	Placed on Active/Non-Football Injury Lis
March 8	CB	Lafayette Pitts	Placed Exclusive Rights Tender	July 27	Т	Avery Young	Placed on Active/Non-Football Injury Lis
March 8	C/G	Anthony Steen	Placed Exclusive Rights Tender	July 27	RB	De'Veon Smith	Activated from Active/Physically Unable to Perform Lis
March 8	LB	Mike Hull	Placed Exclusive Rights Tender	July 27	Т	Eric Smith	Activated from Active/Physically Unable to Perform Lis
March 8	TE	Thomas Duarte	Placed Exclusive Rights Tender	July 30	WR	Jordan Westerkamp	Signed as F/
March 8	WR	Kenny Stills	Re-Signed	July 30	LB	Lamin Barrow	Waived/Injure
March 9	LB	Kiko Alonso	Placed First Round Restricted Free Agent Tender	Aug. 2	S	Reshad Jones	Activated from Active/Non-Football Injury Lis
March 9	RB	Damien Williams	-		T	Kwayde Miller	Signed as F/
			Placed Original Round Restricted Free Agents Tender	Aug. 4			•
March 9	S	Michael Thomas	Placed Original Round Restricted Free Agents Tender	Aug. 4	T	Avery Young	Activated from Active/Non-Football Injury Lis
March 9	DE	Nick Williams	Restructured Contract	Aug. 5	Т	Terry Poole	Waive
March 9	TE	Julius Thomas	Acquired by Miami in Trade (Jax.)	Aug. 5	G	Isame Faciane	Signed as F/
March 9	Т	Branden Albert	Traded (Jax.)	Aug. 7	QB	Jay Cutler	Signed as F
March 9	TE	Anthony Fasano	Signed as UFA (Ten.)	Aug. 7	DE	Arthur Miley	Waive
March 9	S	Reshad Jones	Signed Contract Extension	Aug. 12	LB	Junior Sylvestre	Signed as FA
March 10	DE	Andre Branch	Re-Signed	Aug. 12	QB	Ryan Tannehill	Placed on Reserve/Injured Lis
March 10	LS	John Denney	Re-Signed	Aug. 15	WR	Trey Griffey	Signed as F
March 10	S	lsa Abdul-Quddus	Waived/Failed Physical	Aug. 15	Т	Sean Hickey	Signed as F/
March 10	LB	Lawrence Timmons	Signed as UFA (Pit.)	Aug. 15	WR	Rashad Lawrence	Signed as F/
March 10	S	Nate Allen	Signed as UFA (Oak.)	Aug. 15	Т	Kwayde Miller	Waived
			<b>o</b>				
March 10	DE	William Hayes	Acquired by Miami in Trade (LAR)	Aug. 15	WR	Francis Owusu	Waived/Injured
March 10	C/G	Ted Larsen	Signed as UFA (Chi.)	Aug. 15	WR	Jordan Westerkamp	Waived/Injury Settlemen
March 16	G/T	Jermon Bushrod	Re-Signed	Aug. 18	WR	Isaiah Ford	Waived/Injured
March 21	LB	Kiko Alonso	Signed Contract Extension	Aug. 18	WR	Francis Owusu	Waived/Injury Settlemen
March 22	Т	Avery Young	Signed as FA	Aug. 19	LB	Rey Maualuga	Signed as F/
March 22	CB	Daniel Davie	Waived/Non-Football Injury	Aug. 26	C/G	Kraig Urbik	Released/Injury Settlemen
March 31	S	T.J. McDonald	Signed as UFA (LAR)	Sept. 2	S	T.J. McDonald	Signed contract extension
March 31	DE	Dion Jordan	Waived/Failed Physical	Sept. 2	CB	Tony Lippett	Placed on Reserve/Injured Lis
April 5	QB	David Fales	Signed as FA	Sept. 2	LB	Raekwon McMillan	Placed on Reserve/Injured Lis
April 13	TE	Thomas Duarte	Signed Exclusive Rights Tender	Sept. 2	S	T.J. McDonald	Placed on Reserve/Suspended Lis
April 13	CB	Lafayette Pitts	Signed Exclusive Rights Tender	Sept. 2	WR	Rashawn Scott	Placed on Reserve/Physically Unable to Perform Lis
			Signed Exclusive Rights Tender				Release
April 17	LB	Mike Hull		Sept. 2	DE	Nick Williams	
April 17	C/G	Anthony Steen	Signed Exclusive Rights Tender	Sept. 2	T	Sam Young	Release
April 17	S	Michael Thomas	Signed Restricted Free Agent Tender	Sept. 2	LB	Neville Hewitt	Waived/Injure
April 27	DE	Charles Harris	Selected in NFL draft - D1, '17	Sept. 2	LB	Brandon Watts	Waived/Injure
April 28	LB	Raekwon McMillan	Selected in NFL draft - D2, '17	Sept. 2	LS	Winston Chapman	Waive
April 28	CB	Cordrea Tankersley	Selected in NFL draft - D3, '17	Sept. 2	Р	Matt Darr	Waive
April 29	G	Isaac Asiata	Selected in NFL draft - D5a, '17	Sept. 2	QB	Brandon Doughty	Waive
April 29	DT	Davon Godchaux	Selected in NFL draft - D5b, '17	Sept. 2	TE	Thomas Duarte	Waive
April 29	DT	Vincent Taylor	Selected in NFL draft - D6, '17	Sept. 2	G	Isame Faciane	Waive
April 29	WR	Isaiah Ford	Selected in NFL draft - D0, 17 Selected in NFL draft - D7, '17	Sept. 2	QB	David Fales	Waive
May 1	T	Ja'Wuan James	Team Exercises Fifth-Year Option	Sept. 2	WR	Trey Griffey	Waive
May 5	LB	Chase Allen	Signed as Undrafted College Free Agent	Sept. 2	S	A.J. Hendy	Waive
May 5	Р	Matt Haack	Signed as Undrafted College Free Agent	Sept. 2	Т	Sean Hickey	Waive
May 5	CB	Larry Hope	Signed as Undrafted College Free Agent	Sept. 2	CB	Larry Hope	Waived
		Malcolm Lewis	Signed as Undrafted College Free Agent	Sept. 2	RB	Storm Johnson	Waived



## 2017 MIAMI DOLPHINS TRANSACTIONS (as of October 31, 2017)

DATE	POS.	PLAYER/COACH	TRANSACTION
Sept. 2	LB	Deon Lacey	Waived
Sept. 2	WR	Rashad Lawrence	Waived
Sept. 2	WR	Malcolm Lewis	Waived
Sept. 2	CB	Jordan Lucas	Waived
Sept. 2	DE	Cameron Malveaux	Waived
Sept. 2	DE	Praise Martin-Oguike	Waived
Sept. 2	WR	Mitch Mathews	Waived
Sept. 2	WR	Drew Morgan	Waived
Sept. 2	DT	Lawrence Okoye	Waived
Sept. 2	TE	Chris Pantale	Waived
Sept. 2	CB	Lafayette Pitts	Waived
Sept. 2	DE	Joby Saint Fleur	Waived
Sept. 2	RB	De'Veon Smith	Waived
Sept. 2	WR	Damore'ea Stringellow	Waived
Sept. 2	LB	Junior Sylvestre	Waived
Sept. 2	DE	Julius Warmsley	Waived
Sept. 2	Т	Avery Young	Waived
Sept. 3	К	Cody Parkey	Acquired from waivers (Cle.)
Sept. 3	LB	Justin March-Lillard	Acquired from waivers (K.C.)
Sept. 3	К	Andrew Franks	Waived
Sept. 3	LB	Trevor Reilly	Waived
Sept. 3	QB	Brandon Doughty	Signed to practice squad
Sept. 3	TE	Thomas Duarte	Signed to practice squad
Sept. 3	Т	Sean Hickey	Signed to practice squad
Sept. 3	WR	Malcolm Lewis	Signed to practice squad
Sept. 3	CB	Jordan Lucas	Signed to practice squad
Sept. 3	DE	Cameron Malveaux	Signed to practice squad
Sept. 3	WR	Drew Morgan	Signed to practice squad
Sept. 3	RB	De'Veon Smith	Signed to practice squad
Sept. 4	C/G	Ted Larsen	Placed on Reserve/Injured List
Sept. 4	Т	Sam Young	Signed as FA
Sept. 4	DT	Gabe Wright	Signed to practice squad
Sept. 4	LB	Trevor Reilly	Signed to practice squad
Sept. 19	LB	Lawrence Timmons	Placed on Reserve/Suspended by Club List
Sept. 19	LB	Stephone Anthony	Acquired by Miami in Trade (NO)
Sept. 26	LB	Lawrence Timmons	Reinstated
Sept. 26	LB	Justin March-Lillard	Waived
Oct. 3	Т	Eric Smith	Placed on Reserve/Injured List
Oct. 3	CB/S	Jordan Lucas	Signed to Active Roster from Practice Squad
Oct. 3	WR	Kolby Listenbee	Signed to practice squad
Oct. 9		Chris Foerster	Resigned
Oct. 9	LB	Neville Hewitt	Signed to practice squad
Oct. 9	LB	Trevor Reilly	Released from practice squad
Oct. 11		Dave DeGuglielmo	Named Senior Offensive Assistant
Oct. 24	CB	Byron Maxwell	Released
Oct. 24	QB	David Fales	Signed as FA
Oct. 31	RB	Jay Ajayi	Traded to Philadelphia



**2017 MIAMI DOLPHINS NUMERICAL ROSTER** (as of October 31, 2017 - visit Dolphins.com for most up-to-date roster)

No.	Name	Pos.	Ht.	Wt.	Birthdate	Exp.	College	Hometown	How Acq.	Date Placed
	Cody Parkey	K	6-0	190	2/19/92	3	Auburn '14	Jupiter, Fla.	Wai., '17 (Cle.)	
	Jay Cutler	QB	6-3	231	4/29/83	12	Vanderbilt '06	Santa Claus, Ind.	FA, '17	
	Matt Moore	QB	6-3	219	8/9/84	11	Oregon State '07	Newhall, Calif.	UFA, '11 (Car.)	
	David Fales	QB	6-2	213	10/4/90	3	San Jose State '14	Salinas, Calif.	FA, '17	
	Kenny Stills	WR	6-1	196	4/22/92	5	Oklahoma '13	Carlsbad, Calif.	T, '15 (N.O.)	
	DeVante Parker	WR	6-3	212	1/20/93	3	Louisville '15	Louisville, Ky.	D1, '15	
	Jarvis Landry	WR	5-11	208	11/28/92	4	LSU '14	Lutcher, La.	D2, '14	
Ś	Matt Haack	Р	6-0	205	7/25/94	R	Arizona State '17	West Des Moines, Iowa	FA, '17	
9	Jakeem Grant	WR	5-7	169	10/30/92	2	Texas Tech '16	Mesquite, Texas	D6a, '16	
)	Reshad Jones	S	6-1	223	2/25/88	8	Georgia '10	Atlanta, Ga.	D5b, '10	
1	Jordan Lucas	CB/S	6-0	202	8/2/93	2	Penn State '16	New Rochelle, N.Y.	D6b, '16	
5	Xavien Howard	CB	6-1	196	7/4/93	2	Baylor '16	Houston, Texas	D2, '16	
5	Damien Williams	RB	5-11	224	4/3/92	4	Oklahoma '14	San Diego, Calif.	FA, '14	
7	Maurice Smith	S	6-0	197	6/14/95	R	Georgia '17	Sugar Land, Texas	FA, '17	
8	Bobby McCain	CB	5-11	192	8/18/93	3	Memphis '15	Oxford, Ala.	D5a, '15	
9	Nate Allen	S	6-1	214	11/30/87	8	South Florida '10	Cape Coral, Fla.	UFA, '17 (Oak.)	
0	Cordrea Tankersley	CB	6-1	196	11/19/93	R	Clemson '17	Beech Island, S.C.	D3, '17	
1	Michael Thomas	S	5-11	195	3/17/90	5	Stanford '12	Houston, Texas	FA, '13	
2	Kenyan Drake	RB	6-1	211	1/26/94	2	Alabama '16	Powder Springs, Ga.	D3a, '16	
3	Torry McTyer	CB	5-11	184	4/10/95	R	UNLV '17	Los Angeles, Calif.	FA, '17	
4	Senorise Perry	RB	6-0	210	9/19/91	3	Louisville '14	Summerville, Ga.	FA, '16	
5	Walt Aikens	CB/S	6-1	212	6/19/91	4	Liberty '14	Charlotte, N.C.	D4, '14	
2	Alterraun Verner	CB	5-10	187	12/13/88	8	UCLA '10	Orange, Calif.	FA, '17	
1	Stephone Anthony	LB	6-3	245	7/28/92	3	Clemson '15	Polkton, N.C.	T, '17 (NO)	
5	Mike Hull	LB	6-0	232	5/25/91	2	Penn State '15	Cononsburg, Pa.	FA, '15	
7	Kiko Alonso	LB	6-3	233	8/14/90	5	Oregon '13	Los Gatos, Calif.	T, '16 (Phi.)	
8	MarQueis Gray	TE	6-4	263	11/7/89	5	Minnesota '13	Indianapolis, Ind.	FA, '16	
0	Andre Branch	DE	6-5	263	7/14/89	6	Clemson '12	Richmond, Va.	UFA, '16 (Jax.)	
1	Mike Pouncey	С	6-5	298	7/24/89	7	Florida '11	Lakeland, Fla.	D1, '11	
6	Davon Godchaux	DT	6-3	305	11/11/94	R	LSU '17	Plaquemine, La.	D5b, '17	
8	Rey Maualuga	LB	6-2	258	1/20/87	9	USC '09	Eureka, Calif.	FA, '17	
9	Chase Allen	LB	6-3	250	8/29/93	R	Southern Illinois '17	Belleville, III.	FA, '17	
4	Jake Brendel	С	6-4	299	9/10/92	2	UCLA '16	Plano, Texas	FA, '16	
5	Anthony Steen	C/G	6-4	320	5/9/90	2	Alabama '14	Clarksdale, Miss.	FA, '16	
7	Laremy Tunsil	Т	6-5	318	8/2/94	2	Mississippi '16	Lake City, Fla.	D1, '16	
8	Isaac Asiata	G	6-3	341	12/29/92	R	Utah '17	Spanish Fork, Utah	D5a, '17	
0	Ja'Wuan James	Т	6-6	307	6/3/92	4	Tennessee '14	Suwanee, Ga.	D1, '14	
4	Jermon Bushrod	G/T	6-5	318	8/19/84	11	Towson '07	King George, Va.	FA, '16	
7	Jesse Davis	G/T	6-6	321	9/15/91	1	Idaho '16	Asotin, Wash.	FA, '17	
8	Terrence Fede	DE	6-4	267	11/19/91	4	Marist '14	Nyack, N.Y.	D7, '14	
9	Sam Young	Т	6-8	306	6/24/87	8	Notre Dame '10	Coral Springs, Fla.	, UFA, '16 (Jax.)	
0	Anthony Fasano	TE	6-4	258	4/20/84	12	Notre Dame '06	Verona, N.J.	UFA, '17 (Ten.)	
8	Leonte Carroo	WR	6-1	215	1/24/94	2	Rutgers '16	Edison, N.J.	D3b, '16	
9	Julius Thomas	TE	6-5	262	6/27/88	7	Portland State '11	Stockton Calif.	T, '17 (Jax.)	
0	Charles Harris	DE	6-3	250	3/6/95	R	Missouri '17	Kansas City, Mo.	D1, '17	
1	Cameron Wake	DE	6-3	263	1/30/82	9	Penn State '05	Hyattsville, Md.	FA, '09	
2	John Denney	LS	6-5	242	12/13/78	13	Brigham Young '05	Thornton, Colo.	FA, '05	
3	Ndamukong Suh	DT	6-4	305	1/6/87	8	Nebraska '10	Portland, Ore.	UFA, '15 (Det.)	
5 4	Lawrence Timmons	LB	6-1	242	5/14/86	11	Florida State '07	Florence, S.C.	UFA, '13 (Del.)	
+ 5	William Hayes	DE	6-3	278	5/2/85	10	Winston-Salem St. '08	High Point, N.C.	T, '17 (LAR)	
	Vincent Taylor	DE	6-3	276	1/5/94	R	Oklahoma State '17	San Antonio, Texas	D6, '17	
5 7	Jordan Phillips	DT	6-6	333	9/21/92	3	Oklahoma '15	Wichita, Kan.	D8, 17 D2, '15	
,	Jordan Finilips		0-0					Wichita, Nail.	DZ, 13	
7	Pachawa Scott	WR	6-0	199	1/29/92	2		Malbaurna Fla	EA '14	
	Rashawn Scott	VVK	0-0	199			Miami (FL) '16	Melbourne, Fla.	FA, '16	
-	Japiah Fard	)A/D	4.2	105				leekeen ille El-	D7 117	0/10/17
5	Isaiah Ford	WR	6-2	195	2/9/96	R	Virginia Tech '17	Jacksonville, Fla.	D7, '17	8/19/17
7	Ryan Tannehill	QB	6-4	216	7/27/88	6	Texas A&M '12	Big Spring, Texas	D1, '12	8/12/17
5	Tony Lippett	CB	6-3	192	7/2/92	3	Michigan State '15	Detroit, Mich.	D5d, '15	9/2/17
9	Lamin Barrow	LB	6-2	235	11/29/90	4	LSU '14	Marrero, La.	FA, '17	7/31/17
2	Raekwon McMillan	LB	6-2	248	11/17/95	R	Ohio State '17	Hinesville, Ga.	D2, '17	9/2/17
5	Koa Misi	LB	6-3	265	1/17/87	8	Utah '10	Santa Rosa, Calif.	D2, '10	7/25/17
2	Ted Larsen	C/G	6-3	320	6/13/87	8	NC State '10	Palm Harbor, Fla.	UFA, '17 (Chi.)	9/4/17
2	Eric Smith	Т	6-4	321	9/2/95	R	Virginia '17	Decatur, Ga.	FA, '17	10/3/17
					RESERV					
2	T.J. McDonald	S	6-2	223	1/26/91	5	USC '13	Fresno, Calif.	UFA, '17 (LAR)	
						TICE SO				
	Brandon Doughty	QB	6-3	212	10/6/91	1	Western Kentucky '16	Davie, Fla.	D7a, '16	
3	Malcolm Lewis	WR	5-10	194	10/27/93	R	Miami (FL) '17	Miramar, Fla.	FA, '17	
3	De'Veon Smith	RB	5-11	221	11/8/94	R	Michigan '17	Warren, Ohio	FA, '17	
5	Neville Hewitt	LB	6-2	234	4/6/93	3	Marshall '15	Conyers, Ga.	FA, '15	
3	Sean Hickey	Т	6-6	306	9/29/91	1	Syracuse '15	Murrysville, Pa.	FA, '17	
5	Cameron Malveaux	DE	6-5	276	8/22/94	R	Houston '17	Beaumont, Texas	FA, '17	
1	Drew Morgan	WR	6-0	187	12/2/94	R	Arkansas '17	Greenwood, Ark.	FA, '17	
	Kolby Listenbee	WR	6-0	183	1/25/94	1	TCU '16	Arlington, Texas	FA, '17	
2								Fullerton, Calif.	D7b, '16	
2 3	Thomas Duarte	TE	6-2	244	3/30/95	2	UCLA '16		17/0. 10	



**2017 MIAMI DOLPHINS ALPHABETICAL ROSTER** (as of October 31, 2017 - visit Dolphins.com for most up-to-date roster)

No.	Name	Pos.	Ht.	Wt.	Birthdate	Exp.	College	Hometown	How Acq.	Date Placed
35	Aikens, Walt	CB/S	6-1	212	6/19/91	4	Liberty '14	Charlotte, N.C.	D4, '14	
9	Allen, Chase	LB	6-3	250	8/29/93	R	Southern Illinois '17	Belleville, III.	FA, '17	
9	Allen, Nate	S	6-1	214	11/30/87	8	South Florida '10	Cape Coral, Fla.	UFA, '17 (Oak.)	
17	Alonso, Kiko	LB	6-3	233	8/14/90	5	Oregon '13	Los Gatos, Calif.	T, '16 (Phi.)	
4	Anthony, Stephone	LB	6-3	245	7/28/92	3	Clemson '15	Polkton, N.C.	T, '17 (NO)	
8	Asiata, Isaac	G	6-3	341	12/29/92	R	Utah '17	Spanish Fork, Utah	D5a, '17	
50	Branch, Andre	DE	6-5	263	7/14/89	6	Clemson '12	Richmond, Va.	UFA, '16 (Jax.)	
54	Brendel, Jake	С	6-4	299	9/10/92	2	UCLA '16	Plano, Texas	FA, '16	
74	Bushrod, Jermon	G/T	6-5	318	8/19/84	11	Towson '07	King George, Va.	FA, '16	
88	Carroo, Leonte	WR	6-1	215	1/24/94	2	Rutgers '16	Edison, N.J.	D3b, '16	
6	Cutler, Jay	QB	6-3	231	4/29/83	12	Vanderbilt '06	Santa Claus, Ind.	FA, '17	
77	Davis, Jesse	G/T	6-6	321	9/15/91	1	Idaho '16	Asotin, Wash.	FA, '17	
,, 92		LS	6-5	242	12/13/78	13		Thornton, Colo.	FA, '05	
	Denney, John						Brigham Young '05			
32	Drake, Kenyan	RB	6-1	211	1/26/94	2	Alabama '16	Powder Springs, Ga.	D3a, '16	
9	Fales, David	QB	6-2	213	10/4/90	3	San Jose State '14	Salinas, Calif.	FA, '17	
30	Fasano, Anthony	TE	6-4	258	4/20/84	12	Notre Dame '06	Verona, N.J.	UFA, '17 (Ten.)	
'8	Fede, Terrence	DE	6-4	267	11/19/91	4	Marist '14	Nyack, N.Y.	D7, '14	
56	Godchaux, Davon	DT	6-3	305	11/11/94	R	LSU '17	Plaquemine, La.	D5b, '17	
19	Grant, Jakeem	WR	5-7	169	10/30/92	2	Texas Tech '16	Mesquite, Texas	D6a, '16	
48	Gray, MarQueis	TE	6-4	263	11/7/89	5	Minnesota '13	Indianapolis, Ind.	FA, '16	
16	Haack, Matt	Р	6-0	205	7/25/94	R	Arizona State '17	West Des Moines, Iowa	FA, '17	
0	Harris, Charles	DE	6-3	250	3/6/95	R	Missouri '17	Kansas City, Mo.	D1, '17	
75	Hayes, William	DE	6-3	278	5/2/85	10	Winston-Salem St. '08	High Point, N.C.	T, '17 (LAR)	
25	Howard, Xavien	CB	6-1	196	7/4/93	2	Baylor '16	Houston, Texas	D2, '16	
45	Hull, Mike	LB	6-0	232	5/25/91	2	Penn State '15	Cononsburg, Pa.	FA, '15	
70	James, Ja'Wuan	T	6-6	307	6/3/92	4	Tennessee '14	Suwanee, Ga.		
									D1, '14	
20	Jones, Reshad	S M/P	6-1	223	2/25/88	8	Georgia '10	Atlanta, Ga.	D5b, '10	
14	Landry, Jarvis	WR	5-11	208	11/28/92	4	LSU '14	Lutcher, La.	D2, '14	
21	Lucas, Jordan	CB/S	6-0	202	8/2/93	2	Penn State '16	New Rochelle, N.Y.	D6b, '16	
58	Maualuga, Rey	LB	6-2	258	1/20/87	9	USC '09	Eureka, Calif.	FA, '17	
28	McCain, Bobby	CB	5-11	192	8/18/93	3	Memphis '15	Oxford, Ala.	D5a, '15	
33	McTyer, Torry	CB	5-11	184	4/10/95	R	UNLV '17	Los Angeles, Calif.	FA, '17	
В	Moore, Matt	QB	6-3	219	8/9/84	11	Oregon State '07	Newhall, Calif.	UFA, '11 (Car.)	
11	Parker, DeVante	WR	6-3	212	1/20/93	3	Louisville '15	Louisville, Ky.	D1, '15	
1	Parkey, Cody	K	6-0	190	2/19/92	3	Auburn '14	Jupiter, Fla.	Wai., '17 (Cle.)	
34	Perry, Senorise	RB	6-0	210	9/19/91	3	Louisville '14	Summerville, Ga.	FA, '16	
97	Phillips, Jordan	DT	6-6	333	9/21/92	3	Oklahoma '15	Wichita, Kan.	D2, '15	
51	Pouncey, Mike	C	6-5	298	7/24/89	7	Florida '11	Lakeland, Fla.	D1, '11	
27	Smith, Maurice	S	6-0	197	6/14/95	R	Georgia '17	Sugar Land, Texas	FA, '17	
65		C/G	6-4	320	5/9/90	2	•	<b>o</b>		
	Steen, Anthony						Alabama '14	Clarksdale, Miss.	FA, '16	
10	Stills, Kenny	WR	6-1	196	4/22/92	5	Oklahoma '13	Carlsbad, Calif.	T, '15 (N.O.)	
93	Suh, Ndamukong	DT	6-4	305	1/6/87	8	Nebraska '10	Portland, Ore.	UFA, '15 (Det.)	
30	Tankersley, Cordrea	CB	6-1	196	11/19/93	R	Clemson '17	Beech Island, S.C.	D3, '17	
96	Taylor, Vincent	DT	6-3	296	1/5/94	R	Oklahoma State '17	San Antonio, Texas	D6, '17	
89	Thomas, Julius	TE	6-5	262	6/27/88	7	Portland State '11	Stockton Calif.	T, '17 (Jax.)	
31	Thomas, Michael	S	5-11	195	3/17/90	5	Stanford '12	Houston, Texas	FA, '13	
94	Timmons, Lawrence	LB	6-1	242	5/14/86	11	Florida State '07	Florence, S.C.	UFA, '17 (Pit.)	
57	Tunsil, Laremy	Т	6-5	318	8/2/94	2	Mississippi '16	Lake City, Fla.	D1, '16	
12	Verner, Alterraun	CB	5-10	187	12/13/88	8	UCLA '10	Orange, Calif.	FA, '17	
71	Wake, Cameron	DE	6-3	263	1/30/82	9	Penn State '05	Hyattsville, Md.	FA, '09	
26	Williams, Damien	RB	5-11	224	4/3/92	4	Oklahoma '14	San Diego, Calif.	FA, '14	
79	Young, Sam	T	6-8	306	6/24/87	8	Notre Dame '10	Coral Springs, Fla.	UFA, '16 (Jax.)	
. ,	.oung, oun		0.0					Sorar Springs, Fia.	0171, 10 (387.)	
87	Coatt Doobsure	WR	6-0	199				Melbourne, Fla.	FA, '16	
)/	Scott, Rashawn	VVR	0-0	144	1/29/92	2	Miami (FL) '16	Melbourne, Fla.	FA, 10	
0	D 1 .	1.0	10	005		RVE/INJU			EA 147	7/04/47
9	Barrow, Lamin	LB	6-2	235	11/29/90	4	LSU '14	Marrero, La.	FA, '17	7/31/17
15	Ford, Isaiah	WR	6-2	195	2/9/96	R	Virginia Tech '17	Jacksonville, Fla.	D7, '17	8/19/17
52	Larsen, Ted	C/G	6-3	320	6/13/87	8	NC State '10	Palm Harbor, Fla.	UFA, '17 (Chi.)	9/4/17
36	Lippett, Tony	CB	6-3	192	7/2/92	3	Michigan State '15	Detroit, Mich.	D5d, '15	9/2/17
52	McMillan, Raekwon	LB	6-2	248	11/17/95	R	Ohio State '17	Hinesville, Ga.	D2, '17	9/2/17
55	Misi, Koa	LB	6-3	265	1/17/87	8	Utah '10	Santa Rosa, Calif.	D2, '10	7/25/17
72	Smith, Eric	Т	6-4	321	9/2/95	R	Virginia '17	Decatur, Ga.	FA, '17	10/3/17
17	Tannehill, Ryan	QB	6-4	216	7/27/88	6	Texas A&M '12	Big Spring, Texas	D1, '12	8/12/17
	,,,,			2.0		E/SUSPI				
22	McDonald, T.J.	S	6-2	223	1/26/91	5	USC '13	Fresno, Calif.	UFA, '17 (LAR)	
-2	meDonaid, 1.J.	5	0-2	223				riesho, Cant.		
,	Doughty, Brandon	0.5	4.2	210			Western Kentucky '16	Davia Ela	D7- 114	
7	5 ,	QB	6-3	212	10/6/91	1	,	Davie, Fla.	D7a, '16	
33	Duarte, Thomas	TE	6-2	244	3/30/95	2	UCLA '16	Fullerton, Calif.	D7b, '16	
16	Hewitt, Neville	LB	6-2	234	4/6/93	3	Marshall '15	Conyers, Ga.	FA, '15	
53	Hickey, Sean	Т	6-6	306	9/29/91	1	Syracuse '15	Murrysville, Pa.	FA, '17	
18	Lewis, Malcolm	WR	5-10	194	10/27/93	R	Miami (FL) '17	Miramar, Fla.	FA, '17	
82	Listenbee, Kolby	WR	6-0	183	1/25/94	1	TCU '16	Arlington, Texas	FA, '17	
75	Malveaux, Cameron	DE	6-5	276	8/22/94	R	Houston '17	Beaumont, Texas	FA, '17	
81	Morgan, Drew	WR	6-0	187	12/2/94	R	Arkansas '17	Greenwood, Ark.	FA, '17	
38	Smith, De'Veon	RB	5-11	221	11/8/94	R	Michigan '17	Warren, Ohio	FA, '17	
		ND	J-11	<u> </u>	11/0/74	17	muligan 1/	vanch, Onio	1, 1/	



# 2017 MIAMI DOLPHINS POSITIONAL ROSTER / PRONUNCIATIONS (as of Oct. 31, 2017)

OFFENSE (23)											
QUARTERBACKS (3)											
NO	NAME	I POS		WT	DOB	EXP	COLLEGE				
6	Cutler, Jay	OB	6-3	231	4/29/83	12	Vanderbilt '06				
8	Moore, Matt	OB	6-3	219	8/9/84	11	Oregon State '07				
9	Fales, David	OB	6-2	217	10/4/90	3	San Jose State '14				
	Tales, David	020	0-2	215	10/4/70	5	Jan 3036 State 14				
RUNNING BACKS (3)											
NO	NAME	POS	HT	WT	DOB	EXP	COLLEGE				
26	Williams, Damien	RB	5-11	224	4/3/92	4	Oklahoma '14				
32	Drake, Kenyan	RB	6-1	211	1/26/94	2	Alabama '16				
34	Perry, Senorise	RB	6-0	210	9/19/91	3	Louisville '14				
			IDE RE								
NO		POS	HT	WT	DOB	EXP	COLLEGE				
10	Stills, Kenny	WR	6-1	196	4/22/92	5	Oklahoma '13				
11	Parker, DeVante	WR	6-3	212	1/20/93	3	Louisville '15				
14	Landry, Jarvis	WR	5-11	208	11/28/92	4	LSU '14				
19	Grant, Jakeem	WR	5-7	169	10/30/92	2	Texas Tech '16				
88	Carroo, Leonte	WR	6-1	215	1/24/94	2	Rutgers '16				
			тіснт	ENDS	(2)						
NO	NAME	POS		WT	DOB	EXP	COLLEGE				
48	Gray, MarQueis	TF	6-4	263	11/7/89	5	Minnesota '13				
80	Fasano, Anthony	TE	6-4	258	4/20/84	12	Notre Dame '06				
89	Thomas, Julius	TE	6-5	262	6/27/88	7	Portland State '11				
			ENSIV		MEN (9)						
NO		POS	HT	WT	DOB	EXP	COLLEGE				
51	Pouncey, Mike	С	6-5	298	7/24/89	7	Florida '11				
64	Brendel, Jake	С	6-4	299	9/10/92	2	UCLA '16				
65	Steen, Anthony	C/G	6-4	320	5/9/90	2	Alabama '14				
67	Tunsil, Laremy	Т	6-5	318	8/2/94	2	Mississippi '16				
68	Asiata, Isaac	G	6-3	341	12/29/92	R	Utah '17				
70	James, Ja'Wuan	Т	6-6	307	6/3/92	4	Tennessee '14				
74	Bushrod, Jermon	G/T	6-5	318	8/19/84	11	Towson '07				
77	Davis, Jesse	G/T	6-6	321	9/15/91	1	Idaho '16				
79	Young, Sam	Т	6-8	306	6/24/87	8	Notre Dame '10				

RESERVE/PUP (1)									
NO	NAME Scott, Rashawn	POS	HT	WT	DOB	EXP	COLLEGE		
87	Scott, Rashawn	WR	6-0	199	1/29/92	2	Miami (FL) '16		

	RESERVE/SUSPENDED (1)									
	NAME	POS	HT	WT	DOB	EXP	COLLEGE			
22	McDonald, T.J.	S	6-2	223	1/26/91	5	USC '13			

	RESERVE/INJURED (7)										
NO	NAME	POS	HT	WT	DOB	EXP	COLLEGE				
15	Ford, Isaiah	WR	6-2	195	2/9/96	R	Virginia Tech '17				
17	Tannehill, Ryan	QB	6-4	216	7/27/88	6	Texas A&M '12				
36	Lippett, Tony	CB	6-3	192	7/2/92	3	Michigan State '15				
49	Barrow, Lamin	LB	6-2	235	11/29/90	4	LSU '14				
52	McMillan, Raekwon	LB	6-2	248	11/17/95	R	Ohio State '17				
55	Misi, Koa	LB	6-3	265	1/17/87	8	Utah '10				
62	Larsen, Ted	C/G	6-3	320	6/13/87	8	NC State '10				
72	Smith, Eric	Т	6-4	321	9/2/95	R	Virginia '17				

# DEFENSE (26)

	DEFENSIVE LINEMEN (9)											
NO	NAME	POS	HT	WT	DOB	EXP	COLLEGE					
50	Branch, Andre	DE	6-5	263	7/14/89	6	Clemson '12					
56	Godchaux, Davon	DT	6-3	305	11/11/94	R	LSU '17					
78	Fede, Terrence	DE	6-4	267	11/19/91	4	Marist '14					
90	Harris, Charles	DE	6-3	250	3/6/95	R	Missouri '17					
91	Wake, Cameron	DE	6-3	263	1/30/82	9	Penn State '05					
93	Suh, Ndamukong	DT	6-4	305	1/6/87	8	Nebraska '10					
95	Hayes, William	DE	6-3	278	5/2/85	10	Winston-Salem St. '08					
96	Taylor, Vincent	DT	6-3	296	1/5/94	R	Oklahoma State '17					
97	Phillips, Jordan	DT	6-6	333	9/21/92	3	Oklahoma '15					

	LINEBACKERS (6)											
NO	NAME	POS	HT	WT	DOB	EXP	COLLEGE					
44	Anthony, Stephone	LB	6-3	245	7/28/92	3	Clemson '15					
45	Hull, Mike	LB	6-0	232	5/25/91	2	Penn State '15					
47	Alonso, Kiko	LB	6-3	233	8/14/90	5	Oregon '13					
58	Maualuga, Rey	LB	6-2	258	1/20/87	9	ŬSC '09					
59	Allen, Chase	LB	6-3	250	8/29/93	R	Southern Illinois '17					
94	Timmons, Lawrence	LB	6-1	242	5/14/86	11	Florida State '07					

	DEFENSIVE BACKS (11)											
NO	NAME	POS	HT	WT	DOB	EXP	COLLEGE					
20	Jones, Reshad	S	6-1	223	2/25/88	8	Georgia '10					
21	Lucas, Jordan	CB/S	6-0	202	8/2/93	2	Penn State '16					
25	Howard, Xavien	CB	6-1	196	7/4/93	2	Baylor '16					
27	Smith, Maurice	S	6-0	197	6/14/95	R	Georgia '17					
28	McCain, Bobby	CB	5-11	192	8/18/93	3	Memphis '15					
29	Allen, Nate	S	6-1	214	11/30/87	8	South Florida '10					
30	Tankersley, Cordrea	CB	6-1	196	11/19/93	R	Clemson '17					
31	Thomas, Michael	S	5-11	195	3/17/90	5	Stanford '12					
33	McTyer, Torry	CB	5-11	184	4/10/95	R	UNLV '17					
35	Aikens, Walt	CB/S	6-1	212	6/19/91	4	Liberty '14					
42	Verner, Alterraun	CB	5-10	187	12/13/88	8	UCLÁ '10					

# SPECIALISTS (3)

NO	NAME	POS	HT	WТ	DOB	EXP	COLLEGE
1	Parkey, Cody	K	6-0	190	2/19/92	3	Auburn '14
16	Haack, Matt	Р	6-0	205	7/25/94	R	Arizona State '17
92	Denney, John	LS	6-5	242	12/13/78	13	Brigham Young '05

	PRACTICE SQUAD (10)										
NO	NAME	POS	HT	WТ	DOB	EXP	COLLEGE				
7	Doughty, Brandon	QB	6-3	212	10/6/91	1	Western Kentucky '16				
18	Lewis, Malcolm	WR	5-10	194	10/27/93	R	Miami (FL) '17				
38	Smith, De'Veon	RB	5-11	221	11/8/94	R	Michigan '17				
46	Hewitt, Neville	LB	6-2	234	4/6/93	3	Marshall '15				
63	Hickey, Sean	Т	6-6	306	9/29/91	1	Syracuse '15				
75	Malveaux, Cameron	DE	6-5	276	8/22/94	R	Houston '17				
81	Morgan, Drew	WR	6-0	187	12/2/94	R	Arkansas '17				
82	Listenbee, Kolby	WR	6-0	183	1/25/94	1	TCU '16				
83	Duarte, Thomas	TE	6-2	244	3/30/95	2	UCLA '16				
98	Wright, Gabe	DT	6-3	305	4/3/92	3	Auburn '15				

PRONUNCIATION GUIDE										
PLAYER	PHONETICALLY	PLAYER	PHONETICALLY	COACH/STAFF	PHONETICALLY					
LB Stephone Anthony	steh-FAHN	CB Xavien Howard	EX-ay-vee-n	Lou Anarumo	aann-UH-room-OH					
G Isaac Asiata	Ah-see-ah-ta	T Ja'Wuan James	JUH-Wan	Joe Cimino	Chu-MEAN-oh					
G/T Jermon Bushrod	JURR-mahn	LB Rey Maualuga	RAY mah-ah-LOO-guh	Dave DeGuglielmo	day-GHOUL-yell-mo					
WR Leonte Carroo	LEON-tay Cuh-ROO	RB Senorise Perry	Suh-norris	Josh Grizzard	Grizz-ARD					
QB David Fales	Rhymes with NAILS	C Mike Pouncey	POUNCE-ee	Naohisa Inoue	Now-HE-Sa, IN-ew-way					
DE Terrence Fede	Fuh-DAY	DT Ndamukong Suh	En-dom-ah-ken Soo	Daronte Jones	DUH-rawn-tay					
DT Davon Godchaux	Duh-VAHN GOD-chaw	CB Cordrea Tankersley	cohr-DRAY	Chris Kuper	KOO-pehr					
TE MarQueis Gray	Mar-KWEES	G/T Laremy Tunsil	LAIR-uh-mee TUHN-suhl	Marwan Maalouf	mah-LOOF					
P Matt Haack	HAWK	CB Alterraun Verner	AL-ter-on	Dave Puloka	Puh-LOH-kuh					



# 2017 MIAMI DOLPHINS - HOW THEY WERE ACQUIRED (as of October 31, 2017)

	DRAFT (20)	TRADES (5)	WAIVERS (1)	FREE AGENTS (26)
2005				LS John Denney
2009				DE Cameron Wake
2010	S Reshad Jones (5b)			
2011	C Mike Pouncey (1)			QB Matt Moore (Car.)
2012				
2013				S Michael Thomas
2014	T Ja'Wuan James (1) WR Jarvis Landry (2) CB/S Walt Aikens (4) DE Terrence Fede (7)			RB Damien Williams
2015	WR DeVante Parker (1) DT Jordan Phillips (2) CB Bobby McCain (5a)	WR Kenny Stills (N.O.)		LB Mike Hull DT Ndamukong Suh (Det.)
2016	T Laremy Tunsil (1) CB Xavien Howard (2) RB Kenyan Drake (3a) WR Leonte Carroo (3b) WR Jakeem Grant (6a) CB/S Jordan Lucas (6b)	LB Kiko Alonso (Phi.)		DE Andre Branch (Jax.) C Jake Brendel G/T Jermon Bushrod TE MarQueis Gray RB Senorise Perry C/G Anthony Steen T Sam Young
2017	DE Charles Harris (1) CB Cordrea Tankersley (3) G Isaac Asiata (5a) DT Davon Godchaux (5b) DT Vincent Taylor (6)	LB Stephone Anthony (NO) DE William Hayes (LAR) TE Julius Thomas (Jax.)	K Cody Parkey (Cle.)	S Nate Allen (Oak.) LB Chase Allen QB Jay Cutler G/T Jesse Davis QB David Fales TE Anthony Fasano (Ten.) P Matt Haack LB Rey Maualuga CB Torry McTyer S Maurice Smith LB Lawrence Timmons (Pit.) CB Alterraun Verner



SEPT. 17, 2017 | CARSON, CALIF. STUBHUB CENTER ATTENDANCE: 25,381 | TV: CBS

# **MIAMI 19**

WEEK 2

# L.A. CHARGERS 17

SCO		50	IVIIV	IAR	11
	1	2	3	4	F
Miami	3	0	10	6	19

0

10 7 0

17

In their long-awaited season debut, the Dolphins pulled off a remarkable fourth-quarter victory.

Cody Parkey's fourth field goal of the game, a 54-yarder with 1:05 remaining, gave the Dolphins a 19-17 victory against the Los Angeles Chargers at StubHub Center. Parkey, claimed off waivers from Cleveland on Sept. 3, improved to 6-for-6 in his career on field goals of 50 yards or longer.

The Dolphins clinched the victory on defense when Younghoe Koo missed a 44-yard field goal attempt with five seconds left.

Parkey's winning kick capped a 15-yard scoring drive after the Dolphins defense made a stop and Jakeem Grant had a 14-yard punt return. Jay Ajayi, who picked up where he left off last season by rushing for over 100 yards, started the drive with a 10-yard run.

Parkey earlier kicked field goals of 30, 28 and 35 yards, and Jay Cutler threw a 29-yard touchdown pass to Kenny Stills in his first game in a Dolphins uniform.

Antonio Gates for the Chargers on a 17-yard touchdown pass, which helped him set an NFL record for tight ends with his 112th career touchdown. Melvin Gordon scored on a 1-yard run and Younghoe Koo kicked a field goal in the first half.

5 S	TEAM	QTR	TIME	PLAY (EXTRA POINT) (DRIVE INFO)	MIA	LAC
n	Dolphins	1	7:07	C.Parkey 30 yd. Field Goal (13-70, 6:18)	3	0
r. d	Chargers	2	13:41	Y.Koo 41 yd. Field Goal (6-23, 2:36)	3	3
J	Chargers	2	5:01	M.Gordon 1 yd. run (Y.Koo kick) (7-70, 3:57)	3	10
s i,	Dolphins	3	12:07	K.Stills 29 yd. pass from J.Cutler (C.Parkey kick) (7-75, 2:53)	10	10
б, 	Chargers	3	8:18	A.Gates 7 yd. pass from P.Rivers (Y.Koo kick) (8-77, 3:49)	10	17
er S	Dolphins	3	2:43	C.Parkey 28 yd. Field Goal (12-67, 5:35)	13	17
1	Dolphins	4	6:28	C.Parkey 35 yd. Field Goal (14-64, 7:05)	16	17
h	Dolphins	4	1:05	C.Parkey 54 yd. Field Goal (5-15, 1:57)	19	17

L.A. Chargers

**SCORING DRIVES** 

Both offenses picked up considerably in the second half, starting with the Dolphins taking the opening drive 75 yards for the Stills touchdown that tied the score 10-10.

The drive began with an 11-yard pass to Landry and ended when Cutler rolled right and threw on the move to Stills, who beat linebacker Jatavis Brown in the end zone.

# GAME STATISTICS

#### RUSHING (Att-Yds-TD):

Miami: J. Ajayi 28-122, J. Cutler 2-(-1), K. Drake 1-(-3), J. Landry 1-(-7). L.A. Chargers: B. Oliver 3-31, M. Gordon 9-13-1, D. Watt 1-0, P. Rivers 1-0.

#### PASSING (A-C-Y-TD-I):

Miami: J. Cutler 33-24-230-1-0, J. Landry 1-0-0-0-0. L.A. Chargers: P. Rivers 39-31-331-1-0.

#### RECEIVING (Rec-Yds-TD):

Miami: J. Landry 13-78, D. Parker 4-85, J. Thomas 3-26, K. Stills 2-37-1, J. Ajayi 2-4.

L.A. Chargers: K. Allen 9-100, H. Henry 7-80, M. Gordon 7-65, Ty. Williams 4-54, A. Gates 2-11-1, T. Benjamin 1-11, S. McGrath 1-10.

#### SACKS (Sk-Yds):

Miami: W. Hayes 1-8. L.A. Chargers: M. Ingram 1-5, C. McCain 1-0.

#### INTERCEPTIONS (Int-Yds):

Miami: None L.A. Chargers: None

#### FORCED FUMBLES:

Miami: None. L.A. Chargers: None.

#### FUMBLE RECOVERIES (No-Yds):

Miami: None. L.A. Chargers: None.

TEAM STATS	MIA	LAC
First Downs		24
	21	
Rushing	6	3
Passing	13	19
Penalty	2	2
3rd-Down Efficiency	5 for 13	2 for 8
4th-Down Efficiency	0 for 1	0 for 0
Total Net Yards	336	367
Total Net Plays	68	54
Average Gain	4.9	6.8
Net Yards Rushing	111	44
Rushes	32	14
Yards per Rush	3.5	3.1
Net Yards Passing	225	323
Completed - Attempted	24-34	31-39
Yards per Pass Play	6.3	8.1
Sacked - Yards Lost	2-5	1-8
Had Intercepted	0	0
Punts - Average	3-130-43.3	4-170-42.5
Return Yardage	92	89
Punts - Return Yards	3-21	1-23
Kickoffs - Return Yards	3-71	4-66
Interceptions - Return Yards	0-0	0-0
Penalties - Yards	5-23	6-56
Fumbles - Lost	0-0	0-0
Red-Zone Efficiency	0 for 3	2 for 3
Goal-to-Go Efficiency	0 for 2	2 for 2
Time of Possession	33:22	26:38



# WEEK 3

SEPT. 24, 2017 | EAST RUTHERFORD, N.J. METLIFE STADIUM ATTENDANCE: 77,562 | TV: CBS

**MIAMI 6** 

# N.Y. JETS 20

SCOP	(ING )	SU	VIIV	'IAR'	Ý
	1	2	3	4	F
Miami	0	0	0	6	6

0

10 10 0

20

The Dolphins said all week they were expecting a tough battle from the New York Jets regardless of what happened in the first two weeks of the NFL regular season, but they weren't expecting such a difficult afternoon at MetLife Stadium.

Veteran quarterback Josh McCown threw a 69-yard pass to Robby Anderson late in the first half and the Jets defense stifled the Dolphins in a 20-6 victory Sunday afternoon.

The Dolphins, coming off a thrilling 2-point victory against the Los Angeles Chargers in their delayed season opener, were one play away from being shut out for the first time since Dec. 22, 2013. DeVante Parker scored on a 3-yard touchdown pass from Jay Cutler on the final play of the game before Cody Parkey missed the extra point, perhaps a fitting ending for this disappointing afternoon.

The Dolphins did not take a snap inside the Jets 45-yard line until the fourth quarter, which is also the only time they converted a third-down

situation. The Dolphins were 0-for-3 in fourth-down conversions, including a pass by Matt Haack on a fake punt that resulted in an interception by safety Terrence Brooks.

Another fourth-down attempt came from the Jets 21-yard line early in the fourth quarter with the Dolphins trailing 20-0. The Dolphins reached the Jets 29-yard line later in the fourth quarter, but that drive ended with Brooks' second interception of the game.

Jay Ajayi, who rushed for 122 yards against the Chargers, was held to 16 yards on 11 carries.

The Dolphins defense started off strong, with Cameron Wake and Andre Branch each getting a sack in the first quarter, but the Jets started moving the ball effectively in the second quarter. The Dolphins also lost two defensive backs to injury when Byron Maxwell (eye) and Nate Allen(hamstring) left the game.

Maxwell returned and forced a turnover when he knocked the ball loose from running back Elijah McGuire and linebacker Mike Hull recovered the fumble.

# GAME STATISTICS

#### RUSHING (Att-Yds-TD):

Miami: J. Ajayi 11-16, J. Cutler 1-9, D. Williams 2-5, K. Drake 1-0. N.Y. Jets: B. Powell 15-37-1, E. McGuire 7-34, M. Forte 8-25, J. McCown 4-7.

#### PASSING (A-C-Y-TD-I):

Miami: J. Cutler 44-26-220-1-1, M. Haack 1-0-0-0-0. N.Y. Jets: J. McCown 23-18-249-1-0.

#### RECEIVING (Rec-Yds-TD):

Miami: D. Parker 8-76-1, J. Landry 6-48, K. Stills 4-51, J. Thomas 3-16, J. Ajayi 2-9, J. Grant 1-12, D. Williams 1-6, K. Drake 1-2. N.Y. Jets: J. Kerley 5-42, A. Seferian-Jenkins 5-31, R. Anderson 3-95-1, J. Kearse

3-42, A. Stewart 1-24, L. Thomas 1-15.

#### SACKS (Sk-Yds):

Miami: C. Wake 1-11, A. Branch 1-5. N.Y. Jets: B. Skrine 1-12, Ja. Adams 1-10, D. Bass 1-3.

#### INTERCEPTIONS (Int-Yds):

Miami: None N.Y. Jets: T. Brooks 2-13.

#### FORCED FUMBLES:

Miami: B. Maxwell 1, N. Suh 1. N.Y. Jets: None.

#### FUMBLE RECOVERIES (No-Yds):

Miami: M. Hull 1-0. N.Y. Jets: None.

TEAM STATS	MIA	NYJ
First Downs	16	16
Rushing	0	4
Passing	12	9
Penalty	4	3
3rd-Down Efficiency	1 for 12	4 for 13
4th-Down Efficiency	0 for 3	0 for 0
Total Net Yards	225	336
Total Net Plays	63	59
Average Gain	3.6	5.7
Net Yards Rushing	30	103
Rushes	15	34
Yards per Rush	2.0	3.0
Net Yards Passing	195	233
Completed - Attempted	26-45	18-23
Yards per Pass Play	4.1	9.3
Sacked - Yards Lost	3-25	2-16
Had Intercepted	2	0
Punts - Average	7-333-47.6	5-243-48.6
Return Yardage	28	44
Punts - Return Yards	2-13	4-31
Kickoffs - Return Yards	1-15	0-0
Interceptions - Return Yards	0-0	2-13
Penalties - Yards	8-51	10-94
Fumbles - Lost	1-0	3-1
Red-Zone Efficiency	1 for 1	1 for 2
Goal-to-Go Efficiency	1 for 1	1 for 2
Time of Possession	23:52	36:08

TEAM	QTR	TIME	PLAY (EXTRA POINT) (DRIVE INFO)	MIA	NYJ
Jets	2	7:17	C.Catanzaro 40 yd. Field Goal (9-41, 5:42)	0	3
Jets	2	1:42	R.Anderson 69 yd. pass from J.McCown (C.Catanzaro kick) (3-71, 0:40)	0	10
Jets	3	9:48	B.Powell 1 yd. run (C.Catanzaro kick) (7-49, 4:06)	0	17
Jets	3	1:35	C.Catanzaro 22 yd. Field Goal (13-45, 6:58)	0	20
Dolphins	4	0:00	D.Parker 3 yd. pass from J.Cutler (kick failed, wl) (8-80, 2:15)	6	20

SCORING DRIVES

N.Y. Jets



#### OCT. 1, 2017 | LONDON, ENGLAND WEMBLEY STADIUM ATTENDANCE: 84,423 | TV: FOX

# **NEW ORLEANS 20**

# MIAMI 0

TEAM

Saints

Saints

Saints

Saints

QTR

2

3

4

Δ

TIME

0:00

9:01

12:32

3:57

# SCORING SUMMARY

	1	2	3	4	F
New Orleans	0	3	7	10	20
Miami	0	0	0	0	0

kick) (11-77, 5:59)

kick) (11-87, 5:41)

NO MIA

0

0

0

3 0

10

13

20

A promising first drive had a disappointing ending for the Dolphins, and things didn't get better after that in London.

The Dolphins offense could get little going after an end zone interception on that first drive and the result was a 20-0 loss against the New Orleans Saints at Wembley Stadium.

Drew Brees threw touchdown passes to wide receiver Michael Thomas not to be confused with Dolphins safety Michael Thomas — and running back Alvin Kamara, and Will Lutz kicked two field goals for the Saints.

The Dolphins drove 81 yards on the opening drive of the game and had a first-and-goal after a 22-yard completion from Jay Cutler to tight end Julius Thomas on third-and-7. But on first down from the Saints 4-yard line, cornerback Ken Crawley picked off Cutler when he attempted a fade pass to Thomas, who was lined up wide to the right.

The Dolphins had only one other promising drive, but that one ended with a questionable offensive pass interference call on Kenny Stills when Cutler had hit Jarvis Landry for a first down inside the New Orleans 40-yard line.

The Dolphins suffered their first shutout loss since December 2013 when they dropped a 19-0 decision against the Buffalo Bills.

The defense held New Orleans off the scoreboard until the final play of the first half when Lutz hit a 43-yard field goal. The Saints began the drive at midfield with 1:10 left after the Dolphins' previous was derailed by back-to-back penalties that created a first-and-26 from their 6-yard line.

Defensive end Cameron Wake had his second sack in two games in the fourth quarter, but Kamara scored on a 12-yard shovel pass on third-and-goal on the very next play.

New Orleans increased its lead to 10-0 when it took the second-half kickoff and marched 77 yards for a touchdown. The drive was kept alive when defensive tackle Davon Godchaux was flagged for a defensive holding on a third-and-1 where safety Reshad Jones dropped running back Mark Ingram in the backfield for a loss. There also was a fourth-and-inches conversion by Brees on a sneak when the spot barely was good enough for a first down. The Saints made it 13-0 early in the fourth quarter when Lutz kicked a 45-yard field goal.

The Dolphins, meanwhile, did not take an offensive snap beyond their 40-yard line the second half until the final minutes.

# GAME

#### RUSHING (Att-Yds-TD):

New Orleans: M. Ingram 14-45, A. Kamara 5-25, T. Ginn 1-9, A. Peterson 4-4, D. Brees 4-3.

Miami: J. Ajayi 12-46, K. Drake 1-6, J. Cutler 1-5, D. Williams 1-1.

#### PASSING (A-C-Y-TD-I):

New Orleans: D. Brees 41-29-268-2-0. Miami: J. Cutler 28-20-164-0-1.

#### RECEIVING (Rec-Yds-TD):

New Orleans: A. Kamara 10-71-1, M. Thomas 8-89-1, M. Ingram 4-17, T. Ginn 2-25, C. Fleener 2-21, B. Coleman 1-31, M. Hoomanawanui 1-13, T. Lewis 1-1.

Miami: D. Parker 6-89, J. Landry 6-40, K. Stills 3-13, J. Thomas 2-29, K. Drake 2-5, J. Ajayi 1-8.

#### SACKS (Sk-Yds):

New Orleans: R. Bush 1-12, C. Jordan 1-10, A. Klein 1-8, D. Onyemata 1-6. Miami: C. Wake 1-7

#### INTERCEPTIONS (Int-Yds):

New Orleans: K. Crawley 1-0. Miami: None.

#### FORCED FUMBLES:

New Orleans: C. Jordan 1, M. Lattimore 1. Miami: None.

#### FUMBLE RECOVERIES (No-Yds):

New Orleans: None. Miami: None.

TEAM STATS	NO	MIA
First Downs	22	11
Rushing	4	:
Passing	16	
Penalty	2	
3rd-Down Efficiency	6 for 13	1 for 8
4th-Down Efficiency	1 for 2	0 for 1
Total Net Yards	347	180
Total Net Plays	70	4
Average Gain	5.0	4.
Net Yards Rushing	86	58
Rushes	28	1
Yards per Rush	3.1	3.9
Net Yards Passing	261	128
Completed - Attempted	29-41	20-20
Yards per Pass Play	6.2	4.0
Sacked - Yards Lost	1-7	4-30
Had Intercepted	0	
Punts - Average	3-141-47.0	6-263-43.8
Return Yardage	49	54
Punts - Return Yards	3-26	2-9
Kickoffs - Return Yards	1-23	2-4
Interceptions - Return Yards	1-0	0-0
Penalties - Yards	8-71	11-90
Fumbles - Lost	2-0	2-0
Red-Zone Efficiency	2 for 4	0 for '
Goal-to-Go Efficiency	2 for 2	0 for 1
Time of Possession	34:28	25:32

SCORING DRIVES	

PLAY (EXTRA POINT) (DRIVE INFO)

W.Lutz 43 yd. Field Goal (8-25, 1:10)

W.Lutz 45 yd. Field Goal (12-34, 6:37)

M.Thomas 3 yd. pass from D.Brees (W.Lutz

A.Kamara 12 yd. pass from D.Brees (W.Lutz

**MIAMI 16** 



OCT. 8, 2017 | MIAMI GARDENS, FLA. HARD ROCK STADIUM ATTENDANCE: 65,135 | TV: CBS

## SCORING SUMMARY

1	2	3	4	F
0	3	7	0	10
10	0	0	6	16
	1 0 10	1 2 0 3 10 0	1 2 3 0 3 7 10 0 0	0 0 / 0

Safety Reshad Jones recovered two fumbles, including one for a touchdown, and the defense recorded six sacks in a 16-10 victory against the Tennessee Titans at Hard Rock Stadium.

**TENNESSEE 10** 

Jarvis Landry scored the go-ahead touchdown early in the fourth quarter when he caught a 6-yard pass from Jay Cutler on third-and-goal.

The six sacks, including two by Andre Branch, came against backup quarterback Matt Cassel, who started for Tennessee in place of the injured Marcus Mariota. Rookie first-round pick Charles Harris had his first NFL sack and it was a big one — it came on third down in the final four minutes of the fourth quarter.

The Dolphins then all but clinched the victory when Jay Ajayi gained a first down with an 8-yard run on third-and-7.

Jones and Cameron Wake shared a QB sack that almost produced a safety in the third quarter, and Ndamukong Suh had the other.

Jones' touchdown was the fourth of his career, but the first on a fumble return. The other three were on interception returns, including one against Tennessee in 2015.

It was the team's first fumble return for a touchdown since 2014 when Cortland Finnegan scored in London against the Oakland Raiders. The Dolphins took the lead in the first quarter on Parkey's 41-yard field goal, which came after Jones recovered a DeMarco Murray fumble forced by

rookie defensive tackle Davon Godchaux. Jones' touchdown made it 10-0 before Tennessee cut the Dolphins with a field goal after the Titans recovered a Jay Ajayi fumble.

Tennessee tied the game in the third quarter with a 69-yard touchdown drive capped by an 11-yard pass from Cassel to tight end Phillip Supernaw. The play came after Supernaw had been flagged for two false starts to move the ball from the Miami 1-yard line to the 11.

Linebacker Rey Maualuga made his Dolphins debut after missing the first three games because of a hamstring injury.

# GAME STATISTICS

#### RUSHING (Att-Yds-TD):

Tennessee: D. Murray 14-58, D. Henry 4-9, T. Taylor 1-5, R. Matthews 1-(-3). Miami: J. Ajayi 25-77, D. Williams 3-15, J. Cutler 2-8, K. Drake 1-0.

#### PASSING (A-C-Y-TD-I):

Tennessee: M. Cassel 32-21-141-1-0. Miami: J. Cutler 26-12-92-1-1, M. Gray 1-0-0-0.

#### RECEIVING (Rec-Yds-TD):

Tennessee: J. Smith 5-21, E. Decker 4-34, D. Murray 4-11, R. Matthews 3-34, D. Walker 3-25, P. Supernaw 2-16-1

Miami: J. Landry 5-44-1, J. Ajayi 2-2, J. Thomas 1-15, D. Williams 1-13, K. Stills 1-13, D. Parker 1-6, J. Grant 1-(-1).

#### SACKS (Sk-Yds):

Tennessee: J. Casey 1-14. Miami: A. Branch 2-5, C. Harris 1-8, K. Alonso 1-0, N. Suh 1-0, R. Jones 0.5-4.5, C. Wake 0.5-4.5.

#### INTERCEPTIONS (Int-Yds):

Tennessee: T. Smith 1-14. Miami: None

#### FORCED FUMBLES:

Tennessee: A. Jackson 1. Miami: K. Alonso 1, D. Godchaux 1.

#### FUMBLE RECOVERIES (No-Yds):

Tennessee: K. Byard 1-6. Miami: R. Jones 2-38-1.

TEAM STATS	TEN	MIA
First Downs	14	12
Rushing	3	5
Passing	9	7
Penalty	2	0
3rd-Down Efficiency	2 for 13	5 for 15
4th-Down Efficiency	0 for 0	0 for 0
Total Net Yards	188	178
Total Net Plays	58	59
Average Gain	3.2	3.0
Net Yards Rushing	69	100
Rushes	20	31
Yards per Rush	3.5	3.2
Net Yards Passing	119	78
Completed - Attempted	21-32	12-27
Yards per Pass Play	3.1	2.8
Sacked - Yards Lost	6-22	1-14
Had Intercepted	0	1
Punts - Average	10-549-54.9	9-459-51.0
Return Yardage	67	91
Punts - Return Yards	2-14	7-47
Kickoffs - Return Yards	2-39	2-44
Interceptions - Return Yards	1-14	0-0
Penalties - Yards	11-77	5-23
Fumbles - Lost	2-2	1-1
Red-Zone Efficiency	1 for 1	1 for 1
Goal-to-Go Efficiency	1 for 1	1 for 1
Time of Possession	30:15	29:45

TEAM	QTR	TIME	PLAY (EXTRA POINT) (DRIVE INFO)	TEN	MIA
Dolphins	1	0:53	C.Parkey 41 yd. Field Goal (7-19, 3:09)	0	3
Dolphins	1	0:06	R.Jones 38 yd. fumble return (C.Parkey kick)	0	10
Titans	2	9:37	R.Succop 45 yd. Field Goal (43, 2:15)	3	10
Titans	3	7:17	P.Supernaw 11 yd. pass from M.Cassel (R.Succop kick) (9-69, 4:42)	10	10
Dolphins	4	10:33	J.Landry 6 yd. pass from J.Cutler (kick failed, wr) (10-58, 4:56)	10	16
aturn Tha	other	three 1	were on interception returns, including (		nainct

**SCORING DRIVES** 





OCT. 15, 2017 | ATLANTA, GA. MERCEDES-BENZ STADIUM ATTENDANCE: 70,593 | TV: CBS

# **MIAMI 20**

# ATLANTA 17

Dolphins

Dolphins

Dolphins

Dolphins

### SCORING SUMMARY

	1	2	3	4	F
Miami	0	0	14	6	20
Atlanta	10	7	0	0	17

kick) (15-75, 8:43)

kick) (5-51, 2:30)

7 17

14

17 17

20 17

17

The Dolphins pulled off a remarkable comeback in their first-ever visit to Atlanta's Mercedes-Benz Stadium.

The Dolphins scored 20 unanswered points in the second half to stun the defending NFC champion Atlanta Falcons, 20-17. This marked the first time the Dolphins erased a 17-point second-half deficit on the road since the famous "Fake Spike" game against the New York Jets in 1994.

Kicker Cody Parkey's second field goal of the game, a 38-yarder with 2:45 remaining in the fourth quarter broke a 17-17 tie. Safety Reshad Jones then clinched the victory when he intercepted Matt Ryan at the Dolphins 7-yard line with 38 seconds left after the Falcons had moved into field goal range.

Rookie third-round pick Cordrea Tankersley broke up Ryan's pass intended for tight end Austin Hooper and Jones was there to grab the floating ball.

Parkey earlier had tied the game with a 49-yard field goal in the fourth quarter after Jay Cutlerthrew touchdown passes to wide receivers Kenny Stills and Jarvis Landry.

Running back Jay Ajayi was a key factor in the victory as well, as he rushed for 130 yards — his second 100-yard performance of the season.

The defense shut out the potent Atlanta offense in the second half, thanks to the pass rush and Jones' heroics.

The Dolphins began their comeback with the opening drive of the second half when they drove 75 yards on 15 plays. The 8:43 drive was the Dolphins' longest in terms of time since 2013 when they had a 9:10 drive against the New York Jets. The key play in the drive was a 3-yard completion from Cutler to running back Damien Williams.

The drive also featured an 18-yard completion from Cutler to Stills on third-and-2 and ended with the two hooking up for an 11-yard touchdown on third-and-7.

# GAME STATISTICS

#### RUSHING (Att-Yds-TD):

Miami: J. Ajavi 26-130, D. Williams 4-9, J. Cutler 1-(-1). Atlanta: D. Freeman 9-68, T. Coleman 9-32-1, M. Bosher 1-0.

Atlanta: M. Rvan 35-24-248-1-1.

#### RECEIVING (Rec-Yds-TD):

Miami: J. Landry 8-62-1, K. Stills 4-49-1, J. Thomas 3-22, D. Williams 3-14, J. Grant 1-4.

Atlanta: A. Hooper 7-48, Ju. Jones 6-72, T. Gabriel 4-39, J. Hardy 3-34, D. Freeman 2-11, M. Hall 1-40-1, T. Coleman 1-4.

#### SACKS (Sk-Yds):

Miami: N. Suh 1-5, C. Wake 1-4. Atlanta: None

#### INTERCEPTIONS (Int-Yds):

Miami: R. Jones 1-15. Atlanta: D. Jones 1-1.

#### FORCED FUMBLES:

Miami: None. Atlanta: None.

#### FUMBLE RECOVERIES (No-Yds):

Miami: None. Atlanta: None.

TEAM STATS First Downs Rushing Passing	MIA 20 7 10 3	ATL 19 5
Rushing Passing	7 10	
Passing	10	5
5		
	3	13
Penalty		1
3rd-Down Efficiency	5 for 12	6 for 11
4th-Down Efficiency	2 for 3	0 for 1
Total Net Yards	289	339
Total Net Plays	64	56
Average Gain	4.5	6.1
Net Yards Rushing	138	100
Rushes	31	19
Yards per Rush	4.5	5.3
Net Yards Passing	151	239
Completed - Attempted	19-33	24-35
Yards per Pass Play	4.6	6.5
Sacked - Yards Lost	0-0	2-9
Had Intercepted	1	í
Punts - Average	2-80-40.0	3-118-39.3
Return Yardage	58	35
Punts - Return Yards	1-8	0-0
Kickoffs - Return Yards	2-35	2-34
Interceptions - Return Yards	1-15	1-1
Penalties - Yards	4-42	6-73
Fumbles - Lost	0-0	1-0
Red-Zone Efficiency	2 for 3	<b>1</b> for 1
Goal-to-Go Efficiency	0 for 0	<b>1</b> for 1
Time of Possession	34:24	25:36

PA	SSING (A-C-Y-TD-I):	
	Miami: J. Cutler 33-19-151-2-1.	

	SCORING DRIVES								
TEAM	QTR	TIME	PLAY (EXTRA POINT) (DRIVE INFO)	MIA	ATL				
Falcons	1	9:41	M.Bryant 50 yd. Field Goal (11-43, 5:19)	0	3				
Falcons	1	1:51	M.Hall 40 yd. pass from M.Ryan (M.Bryant kick) (9-90, 4:49)	0	10				
Falcons	2	5:29	T.Coleman 6 yd. run (M.Bryant kick) (5-61, 2:23)	0	17				

K.Stills 11 yd. pass from J.Cutler (C.Parkey

J.Landry 7 yd. pass from J.Cutler (C.Parkey

C.Parkey 49 yd. Field Goal (8-21, 3:08)

C.Parkey 38 yd. Field Goal (10-46, 4:30)

6:17

1:32

8:34

2:30

3

3

4

4



# **WEEK 7**

OCT. 22, 2017 | MIAMI GARDENS, FLA. HARD ROCK STADIUM ATTENDANCE: 65,025 | TV: FOX

### SCORING SUMMARY

N.Y	JETS	28
-----	------	----

# **MIAMI 31**

#### 2 F 1 3 4 N.Y. Jets 7 7 0 28 14 0 Miami 7 7 17 31

Matt Moore came off the bench to help the Dolphins produce another thrilling comeback victory.

After replacing injured starting quarterback Jay Cutler, Moore threw two touchdown passes to Kenny Stills to help erase a 28-14 fourth-quarter deficit and cornerback Bobby McCain had an interception to set up Cody Parkey's 39-game winning field goal with 22 seconds left as the Dolphins defeated the New York Jets 31-28 at Hard Rock Stadium.

The victory, which came a week after the Dolphins rallied from a 17-0 halftime deficit against the Atlanta Falcons, was their 12th consecutive in games decided by seven points of less. That's two shy of the NFL record, set by the Indianapolis Colts between 2008 and 2009.

On a first-and-10 from the Jets 15-yard line, McCain intercepted a pass near the sideline intended for wide receiver Jermaine Kearse.

Cutler threw two touchdown passes in the first half, connecting with Landry and Fasano, as the Dolphins score 14 points in the first half after combining for 13 in the first two quarters in their first five games.

Cutler and Moore became the first pair of Dolphins guarterbacks to throw touchdown passes in the same game since 2010 when Chad Henne and Tyler Thigpen did it in a 29-17 victory against the Tennessee Titans.

Quarterback Josh McCown threw for three touchdowns and ran for another for the Jets, who were trying to sweep the season series.

Along with Cutler, the Dolphins also lost left tackle Laremy Tunsil to a knee injury in the third quarter.

		5	SCORING DRIVES		
TEAM	QTR	TIME	PLAY (EXTRA POINT) (DRIVE INFO)	NYJ	MIA
Jets	1	12:55	J.Kearse 29 yd. pass from J.McCown (C.Catanzaro kick) (5-75, 2:05)	7	0
Dolphins	1	10:44	J.Landry 4 yd. pass from J.Cutler (C.Parkey kick) (5-75, 2:11)	7	7
Jets	1	1:27	R.Anderson 18 yd. pass from J.McCown (C.Catanzaro kick) (8-75, 4:54)	14	7
Dolphins	2	6:14	A.Fasano 4 yd. pass from J.Cutler (C.Parkey kick) (10-70, 5:11)	14	14
Jets	2	1:51	J.McCown 1 yd. run (C.Catanzaro kick) (2-1, 0:41)	21	14
Jets	3	1:41	A.Seferian-Jenkins 10 yd. pass from J.McCown (C.Catanzaro kick) (7-45, 4:05)	28	14
Dolphins	4	11:21	K.Stills 28 yd. pass from M.Moore (C.Parkey kick) (4-42, 1:27)	28	21
Dolphins	4	6:19	K.Stills 2 yd. pass from M.Moore (C.Parkey kick) (6-54, 3:25)	28	28
Dolphins	4	0:22	C.Parkey 39 yd. Field Goal (4-6, 0:17)	28	31

# GAME STATISTICS

#### RUSHING (Att-Yds-TD):

N.Y. Jets: B. Powell 9-43, M. Forte 7-41, E. McGuire 3-7, J. McCown 3-1-1. Miami: J. Ajayi 23-51, D. Williams 2-2.

#### PASSING (A-C-Y-TD-I):

N.Y. Jets: J. McCown 27-17-209-3-1. Miami: M. Moore 21-13-188-2-1, J. Cutler 16-12-138-2-1.

#### RECEIVING (Rec-Yds-TD):

N.Y. Jets: M. Forte 5-41, R. Anderson 3-35-1, A. Seferian-Jenkins 3-21-1, B. Powell 2-40, J. Kerley 2-17, J. Kearse 1-29-1, E. Tomlinson 1-26. Miami: J. Landry 7-93-1, K. Stills 6-85-2, J. Thomas 3-58, J. Ajayi 3-26, A. Fasano 3-25-1, D. Williams 2-18, L. Carroo 1-21.

#### SACKS (Sk-Yds):

N.Y. Jets: D. Davis 1-9, Ja. Adams 1-8, J. Martin 1-5. Miami: C. Wake 2.5-24, N. Suh 0.5-5.

#### INTERCEPTIONS (Int-Yds):

N.Y. Jets: M. Maye 1-32, M. Wilkerson 1-3. Miami: B. McCain 1-6.

#### FORCED FUMBLES:

N.Y. Jets: D. Lee 1. Miami: None.

#### FUMBLE RECOVERIES (No-Yds):

N.Y. Jets: None. Miami: T. Fede 1.

TEAM STATS	NYJ	MIA
First Downs	16	25
Rushing	4	3
Passing	10	16
Penalty	2	6
3rd-Down Efficiency	4 for 11	5 for 13
4th-Down Efficiency	0 for 0	0 for 0
Total Net Yards	272	357
Total Net Plays	52	65
Average Gain	5.2	5.5
Net Yards Rushing	92	53
Rushes	22	25
Yards per Rush	4.2	2.1
Net Yards Passing	180	304
Completed - Attempted	17-27	25-37
Yards per Pass Play	6.0	7.6
Sacked - Yards Lost	3-29	3-22
Had Intercepted	1	2
Punts - Average	7-321-45.9	6-267-44.5
Return Yardage	89	95
Punts - Return Yards	4-24	4-33
Kickoffs - Return Yards	2-30	2-56
Interceptions - Return Yards	2-35	1-6
Penalties - Yards	12-124	9-76
Fumbles - Lost	2-1	1-0
Red-Zone Efficiency	3 for 3	3 for 3
Goal-to-Go Efficiency	1 for 1	3 for 3
Time of Possession	28:02	31:58



OCT. 26, 2017 | BALTIMORE, MD. M&T BANK STADIUM ATTENDANCE: 70,408 | TV: CBS/NFLN/AMAZON

# MIAMI 0

WEEK 8

# **BALTIMORE 40**

# SCORING SUMMARY

F

0

40

20

1 2 3 4

0 0 0 0

7 13 0

AL 15 5 4 4	

It was another disappointing visit to Baltimore for the Miami Dolphins. Quarterbacks Joe Flacco and Ryan Mallett each threw a touchdown parto to help the Ravens build a 20-0 halftime lead on their way to a 40-0 victory a Thursday night game at M&T Bank Stadium.

Linebacker C.J. Mosley and cornerback Jimmy Smith both returned interceptions for touchdown, Mosley going 63 yards in the third quarter and Smith going 50 in the fourth. Wide receiver Chris Moore had another fourthquarter touchdown when he recovered a Baltimore fumble in the end zone.

Justin Tucker kicked two field goals, though rookie Dolphins defensive tackle Vincent Taylorblocked a 46-yard attempt in the second half. That, unfortunately, was a rare highlight for the Dolphins.

Running back Jay Ajayi had a season-long 21-yard run on his first carry, but found little room to run after that.

Matt Moore made his first start of the season at quarterback in place of injured starter Jay Cutler, but he couldn't duplicate his first start of 2016 when he had four touchdown passes against the New York Jets.

Moore was sacked three times, including a fourth-down play in the fourth quarter.

Along with Cutler, the Dolphins also played without starting defensive end Andre Branch and starting left guard Anthony Steen, who were nursing groin

and foot injuries, respectively. Rookie first-round pick Charles Harris made his first NFL start in place of Branch.

The loss at Baltimore ended the Dolphins' three-game winning streak. The Dolphins had a six-game winning streak end in Baltimore last season.

# GAME STATISTICS

#### RUSHING (Att-Yds-TD):

Miami: J. Ajayi 13-23, K. Drake 6-22. Baltimore: A. Collins 18-133, J. Allen 17-55, J. Flacco 1-9, R. Mallett 4-(-3).

#### PASSING (A-C-Y-TD-I):

Miami: M. Moore 44-25-176-0-2. Baltimore: J. Flacco 15-10-101-1-0, R. Mallett 7-3-20-1-0.

#### RECEIVING (Rec-Yds-TD):

Miami: L. Carroo 6-48, K. Stills 5-65, J. Landry 5-33, J. Ajayi 4-18, A. Fasano 2-11, J. Thomas 2-2, D. Williams 2-(-1). Baltimore: N. Boyle 4-29, J. Maclin 3-53-1, A. Collins 2-30, B. Watson 2-6-1, J.

Allen 1-2, P. Ricard 1-1.

#### SACKS (Sk-Yds):

Miami: None. Baltimore: A. Levine Sr. 1-8, T. Bowser 1-5, C. Mosley 0.5-6, Z. Smith 0.5-6.

#### INTERCEPTIONS (Int-Yds):

Miami: None. Baltimore: C. Mosley 1-63-1, J. Smith 1-50-1.

#### FORCED FUMBLES:

Miami: None. Baltimore: None.

#### FUMBLE RECOVERIES (No-Yds):

Miami: None. Baltimore: None

ATISTICS		
TEAM STATS	MIA	BAI
First Downs	13	19
Rushing	3	(
Passing	9	
Penalty	1	
3rd-Down Efficiency	4 for 15	3 for 1
4th-Down Efficiency	0 for 2	0 for
Total Net Yards	196	29
Total Net Plays	66	6
Average Gain	3.0	4.
Net Yards Rushing	45	17
Rushes	19	4
Yards per Rush	2.4	4.
Net Yards Passing	151	12
Completed - Attempted	25-44	13-2
Yards per Pass Play	3.2	5.
Sacked - Yards Lost	3-25	0-
Had Intercepted	2	
Punts - Average	8-328-41.0	5-225-45.
Return Yardage	20	14
Punts - Return Yards	2-5	3-
Kickoffs - Return Yards	1-15	1-2
Interceptions - Return Yards	0-0	2-11
Penalties - Yards	7-43	5-4
Fumbles - Lost	0-0	1-
Red-Zone Efficiency	0 for 0	2 for
Goal-to-Go Efficiency	0 for 0	2 for
Time of Possession	28:46	31:1

ass			S	SCORING DRIVES		
y in	TEAM	QTR	TIME	PLAY (EXTRA POINT) (DRIVE INFO)	MIA	BAL
ned and	Ravens	1	8:19	J.Maclin 34 yd. pass from J.Flacco (J.Tucker kick) (3-40, 0:50)	0	7
rth- ne.	Ravens	2	13:16	J.Tucker 55 yd. Field Goal (7-35, 2:51)	0	10
sive	Ravens	2	8:02	J.Tucker 48 yd. Field Goal (8-30, 3:48)	0	13
	Ravens	2	1:56	B.Watson 2 yd. pass from R.Mallett (J.Tucker kick) (8-60, 3:04)	0	20
but e of	Ravens	4	14:15	C.Mosley 63 yd. interception return (pass failed)	0	26
. 010	Ravens	4	6:39	C.Moore fumble recovery in end zone (J.Tucker kick) (8-38, 4:44)	0	33
irth '	Ravens	4	4:28	J.Smith 50 yd. interception return (J.Tucker kick)	0	40

Miami

Baltimore



# SUPPLEMENTAL STATS





# **2017 STATISTICS**

WON 4, LOST 3					
9/17/2017	W	19-17	at Los Angeles Chargers		
9/24/2017	L	6-20	at New York Jets		
10/1/2017	L	0-20	New Orleans Saints		
10/8/2017	W	16-10	Tennessee Titans		
10/15/2017	W	20-17	at Atlanta Falcons		
10/22/2017	W	31-28	New York Jets		
10/26/2017	L	0-40	at Baltimore Ravens		

	MIAMI	OPPONENT
Total First Downs	118	130
Rushing	27	32
Passing	74	83
Penalty	17	15
3rd Down: Made/Att	26/88	27/82
3rd Down Pct.	29.5%	32.9%
4th Down: Made/Att	2/10	1/3
4th Down Pct.	20.0%	33.3%
Possession Avg.	29:40	30:20
Total Net Yards	1767	2144
Avg. Per Game	252.4	306.3
Total Plays	432	411
Avg. Per Play	4.1	5.2
Net Yards Rushing	535	668
Avg. Per Game	76.4	95.4
Total Rushes	168	177
Net Yards Passing	1232	1476
Avg. Per Game	176.0	210.9
Sacked/Yards Lost	16/127	15/91
Gross Yards	1359	1567
Attempts/Completions	248/151	219/153
Completion Pct.	60.9%	69.9%
Had Intercepted	9	2
Punts/Average	41/45.4	37/47.8
Net Punting Avg.	40.8	44.1
Penalties/Yards	49/348	58/535
Fumbles/Ball Lost	5/1	11/4
Touchdowns	10	18
Rushing	0	4
Passing	9	11
Returns	1	3

SCORE BY PERIODS	Q1	Q2	Q3	Q4	ОТ	PTS
TEAM	20	7	24	41	0	92
OPPONENTS	31	53	38	30	0	112

SCORING	TD	RU	PA	RT	PAT	FG	2Pt	PTS
C.Parkey	0	0	0	0	8/10	8/9	0	32
K.Stills	4	0	4	0	0/0	0/0	0	24
J.Landry	3	0	3	0	0/0	0/0	0	18
D.Parker	1	0	1	0	0/0	0/0	0	6
A.Fasano	1	0	1	0	0/0	0/0	0	6
R.Jones	1	0	0	1	0/0	0/0	0	6
TEAM	10	0	9	1	8/10	8/8	0	92
OPPONENTS	18	4	11	3	17/17	9/15	0	152

2-Pt. Conversions: Team 0/0, Opponents: 0/0

**Sacks:** C.Wake 6.0, A.Branch 3.0, N.Suh 2.5, C.Harris 1.0, W.Hayes 1.0, K.Alonso 1.0, R.Jones 0.5 **Team: 15.0, Opponents: 16.0** 



# **2017 STATISTICS**

RUSHING	NO.	YDS	AVG	LONG	TD
J.Ajayi	138	465	3.4	21	0
D.Williams	12	32	2.7	9	0
K.Drake	10	25	2.5	12	0
J.Cutler	7	20	2.9	9	0
J.Landry	1	-7	-7.0	-7	0
TEAM	168	535	3.2	21	0
OPPONENTS	177	668	3.8	44	4

RECEIVING	NO.	YDS	AVG	LONG	TD
J.Landry	50	398	8.0	29	3
K.Stills	25	313	12.5	36	4
D.Parker	19	236	12.4	31	1
J.Thomas	17	168	9.9	25	0
J.Ajayi	14	67	4.8	15	0
D.Williams	8	50	6.3	13	0
L.Carroo	7	69	9.9	21	0
A.Fasano	5	36	7.2	22	1
J.Grant	3	15	5.0	12	0
K.Drake	3	7	2.3	4	0
TEAM	151	1359	9.0	36	9
OPPONENTS	153	1567	10.2	69t	11

INTERCEPTIONS	NO.	YDS	AVG	LONG	TD
R.Jones	1	15	15.0	15	0
B.McCain	1	6	6.0	6	0
TEAM	2	21	10.5	15	0
OPPONENTS	9	176	19.6	63t	2

PUNTING	NO	YDS	AVG	NET	ТВ	IN	LG	В
M.Haack	41	1860	45.4	40.8	3	11	64	0
TEAM	41	1860	45.4	40.8	3	11	64	0
OPPONENTS	37	1767	47.8	44.1	0	16	71	0

PUNT RETURNS	RET	FC	YDS	AVG	LONG	TD
J.Grant	13	5	79	6.1	14	0
J.Landry	8	0	57	7.1	16	0
TEAM	21	5	136	6.5	16	0
OPPONENTS	17	10	127	7.5	23	0

KICKOFF RETURNS	NO.	YDS	AVG	LONG	TD
K.Drake	7	147	21.0	34	0
J.Grant	6	134	22.3	30	0
TEAM	13	281	21.6	34	0
OPPONENTS	12	218	18.2	26	0

Opponent Fumble Recoveries: R.Jones 2, T. Fede 1, M.Hull 1 Total: 4

FIELD GOALS	1-19	20-29	30-39	40-49	50+
C.Parkey	0/0	1/1	4/4	2/2	1/2
TEAM	0/0	1/1	4/4	2/2	1/2
OPPONENTS	0/0	1/1	0/0	6/11	2/3

PASSING	ATT	CMP	YDS	CMP%	YDS/ATT	TD	TD%	INT	INT%	LONG	SACK	LOST	RATING
J.Cutler	180	113	995	62.8%	5.5	7	3.9%	5	2.8%	36	12	93	78.8
M.Moore	65	38	364	58.5%	5.6	2	3.1%	3	4.6%	29	4	34	65.1
M.Gray	1	0	0	0.0%	0.0	0	0.0%	0	0.0%	0	0	0	39.6
J.Landry	1	0	0	0.0%	0.0	0	0.0%	0	0.0%	0	0	0	39.6
M.Haack	1	0	0	0.0%	0.0	0	0.0%	1	100.0%	0	0	0	0.0
TEAM	248	151	1359	60.9%	5.5	9	3.6%	9	3.6%	36	16	127	72.6
OPPONENTS	219	153	1567	69.9%	7.2	11	5.0%	2	0.9%	69t	15	91	103.1



### **2017 STATISTICS**

		2(	017 MIAN	II DOLPH	INS INDIV	IDUAL D	EFENSIVI	E STATIST	CS			į
PLAYER	GP	SOLO	ASST	TOT	SACKS	YDS	TFL	QBH	INT	PD	FF	FR
Reshad Jones	7	38	8	46	0.5	4.5	3	1	1	2	0	2
Kiko Alonso	7	36	10	46	1.0	0	3	1	0	1	1	0
Lawrence Timmons	5	30	7	37	0.0	0	3	1	0	2	0	0
Xavien Howard	7	23	4	27	0.0	0	0	0	0	3	0	0
Ndamukong Suh	7	15	7	22	2.5	10	4	4	0	0	1	0
Cameron Wake	7	15	6	21	6.0	50.5	8	14	0	0	0	0
Nate Allen	7	14	6	20	0.0	0	0	0	0	1	0	0
Mike Hull	7	12	7	19	0.0	0	1	1	0	0	0	1
Bobby McCain	7	14	4	18	0.0	0	0	0	1	1	0	0
Chase Allen	7	14	0	14	0.0	0	0	0	0	0	0	0
Rey Maualuga	4	10	4	14	0.0	0	1	0	0	0	0	0
William Hayes	7	10	2	12	1.0	8	3	4	0	0	0	0
Davon Godchaux	7	8	4	12	0.0	0	0	2	0	0	1	0
Cordrea Tankersley	5	10	1	11	0.0	0	0	0	0	4	0	0
Andre Branch	6	7	3	10	3.0	10	2	4	0	0	0	0
Vincent Taylor	6	6	4	10	0.0	0	0	1	0	1	0	0
Byron Maxwell	2	8	0	8	0.0	0	0	0	0	0	1	0
Charles Harris	7	7	1	8	1.0	8	1	6	0	1	0	0
Michael Thomas	7	5	2	7	0.0	0	1	0	0	1	0	0
Jordan Phillips	4	2	4	6	0.0	0	0	0	0	0	0	0
Terrence Fede	7	2	1	3	0.0	0	0	0	0	0	0	1
Alterraun Verner	7	1	0	1	0.0	0	0	0	0	0	0	0
TOTALS		287	85	372	15.0	91	30	39	2	17	4	4

**NOTE:** Special teams and miscellaneous tackles/fumbles not included above **DEFENSIVE TOUCHDOWNS:** Reshad Jones 38-yard fumble return vs. Tennessee (10/8).

MISCELLANEOUS TACKLES: Jarvis Landry 3, Jermon Bushrod 1, Ja'Wuan James 1, Julius Thomas 1.

MISCELLANEOUS FORCED FUMBLES: None.

MISCELLANEOUS FUMBLE RECOVERIES: Ja'Wuan James 1.



# **GAME-BY-GAME TEAM STATISTICS**

	2017 MIAMI DOLPHINS GAME-BY-GAME STATISTICS																		
		SCC	ORE			FIRST D	OWNS		3RD D	OWN	4TH D	OWN	N	ET YARI	DS				
GAME	PTS	OPP	DIFF	OT	TOT	RUSH	PASS	PEN	CON	ATT	CON	ATT	тот	RUSH	PASS	ТО	PEN	YDS	TOP
at L.A. Chargers	19	17	2	0	21	6	13	2	5	13	0	1	336	111	225	0	5	23	33:22
at N.Y. Jets	6	20	-14	0	16	0	12	4	1	12	0	3	225	30	195	2	8	51	23:52
NEW ORLEANS	0	20	-20	0	11	3	7	1	1	8	0	1	186	58	128	1	11	90	25:32
TENNESSEE	16	10	6	0	12	5	7	0	5	15	0	0	178	100	78	2	5	23	29:45
at Atlanta	20	17	3	0	20	7	10	3	5	12	2	3	289	138	151	1	4	42	34:24
NEW YORK	31	28	3	0	25	3	16	6	5	13	0	0	357	53	304	2	9	76	31:58
at Baltimore	0	40	-40	0	13	3	9	1	4	15	0	2	196	45	151	2	7	43	28:46
OAKLAND																			
at Carolina																			
TAMPA BAY																			
at New England																			
DENVER																			
NEW ENGLAND																			
at Buffalo																			
at Kansas City																			
BUFFALO																			
TOTALS	92	152	-60	0	118	27	74	17	26	88	2	10	1,767	535	1,232	10	49	348	29:40

					20	017 OPF	ONEN	TS GA	ME-BY-	GAME	STATIS	TICS							
		sco	ORE			FIRST D	OWNS		3RD D	OWN	4TH D	OWN	N	ET YARI	DS				
GAME	PTS	OPP	DIFF	OT	TOT	RUSH	PASS	PEN	CON	ATT	CON	ATT	TOT	RUSH	PASS	ТО	PEN	YDS	TOP
at L.A. Chargers	17	19	-2	0	24	3	19	2	2	8	0	0	367	44	323	0	6	56	26:38
at N.Y. Jets	20	6	14	0	16	4	9	3	4	13	0	0	336	103	233	1	10	94	36:08
NEW ORLEANS	20	0	20	0	22	4	16	2	6	13	1	2	347	86	261	0	8	71	34:28
TENNESSEE	10	16	-6	0	14	3	9	2	2	13	0	0	188	69	119	2	11	77	30:15
at Atlanta	17	20	-3	0	19	5	13	1	6	11	0	1	339	100	239	1	6	73	25:36
NEW YORK	28	31	-3	0	16	4	10	2	4	11	0	0	272	92	180	2	12	124	28:02
at Baltimore	40	0	40	0	19	9	7	3	3	13	0	0	295	174	121	0	5	40	31:14
OAKLAND																			
at Carolina																			
TAMPA BAY																			
at New England																			
DENVER																			
NEW ENGLAND																			
at Buffalo																			
at Kansas City																			
BUFFALO																			
TOTALS	152	92	60	0	130	32	83	15	27	82	1	3	2,144	668	1,476	6	58	535	30:20



# **GAME-BY-GAME TEAM DEFENSIVE STATISTICS**

	2017 MIAMI DOLPHINS GAME-BY-GAME TEAM DEFENSIVE STATISTICS												
GAME	SOLO	ASST	TOT	SACKS	YDS	TFL	QBH	INT	PD	FF	FR		
at L.A. Chargers	42	19	61	1.0	8	5	5	0	0	0	0		
at N.Y. Jets	43	15	58	2.0	16	5	5	0	1	2	1		
NEW ORLEANS	55	2	57	1.0	7	5	5	0	1	0	0		
TENNESSEE	40	10	50	6.0	22	4	11	0	5	2	2		
at Atlanta	37	11	48	2.0	9	5	5	1	4	0	0		
NEW YORK	31	10	41	3.0	29	3	5	1	4	0	1		
at Baltimore	38	18	56	0.0	0	3	3	0	2	0	0		
OAKLAND													
at Carolina													
TAMPA BAY													
at New England													
DENVER													
NEW ENGLAND													
at Buffalo													
at Kansas City													
BUFFALO													
TOTALS	287	85	372	15.0	91	30	39	2	17	4	4		

## **TURNOVER DIFFERENTIAL**

2	017 M	IAMI D	OLPHINS	TURN	OVERS					
	TAKEAWAYS         GIVEAWAYS           INT         FUM         TOTAL         INT         FUM         TOTAL									
GAME	INT	FUM	TOTAL	INT	FUM	TOTAL	DIFF			
at L.A. Chargers	0	0	0	0	0	0	0			
at N.Y. Jets	0	1	1	2	0	2	-1			
NEW ORLEANS	0	0	0	1	0	1	-1			
TENNESSEE	0	2	2	1	1	2	0			
at Atlanta	1	0	1	1	0	1	0			
N.Y. JETS	1	1	2	2	0	2	0			
at Baltimore	0	0	0	2	0	2	-2			
OAKLAND										
at Carolina										
TAMPA BAY										
at New England										
DENVER										
NEW ENGLAND										
at Buffalo										
at Kansas City										
BUFFALO										
TOTAL	2	4	6	9	1	10	-4			



# **SPECIAL TEAMS**

20	17 MIAM	DOLPHI	NS TEAM	SPECIAL	TEAMS S	TATISTICS	5	
GAME	SOLO	ASST	TOT	FF	FR	BFG	BPAT	BPNT
at L.A. Chargers	5	1	6	0	0	0	0	0
at N.Y. Jets	3	0	3	0	1	0	0	0
NEW ORLEANS	3	0	3	0	0	0	0	0
TENNESSEE	4	0	4	0	0	0	0	0
at Atlanta	1	2	3	0	0	0	0	0
NEW YORK	6	1	7	0	0	0	0	0
at Baltimore	3	0	3	0	0	1	0	0
OAKLAND								
at Carolina								
TAMPA BAY								
at New England								
DENVER								
NEW ENGLAND								
at Buffalo								
at Kansas City								
BUFFALO								
TOTALS	25	4	29	0	1	1	0	0

2017		DLPHINS I	INDIVIDU	AL SPECI	AL TEAM	S STATIST	ICS	
PLAYER	SOLO	ASST	TOT	FF	FR	BFG	BPAT	BPNT
K. Drake	4	1	5	0	0	0	0	0
M. Hull	4	0	4	0	0	0	0	0
M. Thomas	4	0	4	0	0	0	0	0
T. Fede	3	0	3	0	0	0	0	0
C. Allen	2	0	2	0	0	0	0	0
B. McCain	2	0	2	0	0	0	0	0
S. Perry	2	0	2	0	0	0	0	0
D. Williams	1	1	2	0	0	0	0	0
J. Denney	1	0	1	0	0	0	0	0
M. Gray	1	0	1	0	0	0	0	0
A. Verner	1	0	1	0	0	0	0	0
W. Aikens	0	1	1	0	0	0	0	0
J. March-Lillard	0	1	1	0	0	0	0	0
J. Grant	0	0	0	0	1	0	0	0
V. Taylor	0	0	0	0	0	1	0	0
TOTALS	25	4	29	0	1	1	0	0

		2017 I		DLPHINS I		STATISTIC	S		
PLAYER	GP	КО	TB	PCT	YDS	AVG	RET	RET YDS	AVG START
C. Parkey	7	24	12	50.0	1,550	64.6	12	218	21.3
Total	7	24	12	50.0	1,550	64.6	12	218	21.3



# **DRIVE PRODUCTION**

	2017 MIAMI DOLPHINS GAME-BY-GAME DRIVE PRODUCTION													
GAME	POSS	TD	FGM	FGA	PUNT	INT	FUM	DWNS	TIME	SAF				
at L.A. Chargers	10	1	4	4	3	0	0	1	1	0				
at N.Y. Jets	12	1	0	0	7	2	0	2	0	0				
NEW ORLEANS	9	0	0	0	6	1	0	1	1	0				
TENNESSEE	14	1	1	1	9	1	1	0	1	0				
at Atlanta	9	2	2	2	2	1	0	1	1	0				
NEW YORK	13	4	1	1	6	2	0	0	0	0				
at Baltimore	14	0	0	1	8	2	0	2	1	0				
OAKLAND														
at Carolina														
TAMPA BAY														
at New England														
DENVER														
ARZ														
at Buffalo														
at Kansas City														
BUFFALO														
TOTALS	81	9	8	9	41	9	1	7	5	0				

	2017 OPPONENTS GAME-BY-GAME DRIVE PRODUCTION													
GAME	POSS	TD	FGM	FGA	PUNT	INT	FUM	DWNS	TIME	SAF				
at L.A. Chargers	9	2	1	3	4	0	0	0	0	0				
at N.Y. Jets	12	2	2	3	5	0	1	0	1	0				
NEW ORLEANS	9	2	2	3	3	0	0	1	0	0				
TENNESSEE	15	1	1	1	10	0	2	0	1	0				
at Atlanta	9	2	1	2	3	1	0	1	0	0				
NEW YORK	14	4	0	0	7	1	1	0	1	0				
at Baltimore	12	3	2	3	5	0	0	0	1	0				
OAKLAND														
at Carolina														
TAMPA BAY														
at New England														
DENVER														
ARZ														
at Buffalo														
at Kansas City														
BUFFALO														
TOTALS	80	16	9	15	37	2	4	2	4	0				



# **RED ZONE PRODUCTION**

		2017 N	IIAMI DO	LPHINS G	AME-BY-0	GAME RE	D ZONE F	RODUCT	ION		
GAME	POSS	TD	FGM	FGA	INT	FUM	DWNS	TIME	RZ PLAYS	RZ RUSH	RZ PASS
at L.A. Chargers	3	0	3	3	0	0	0	0	11	4	7
at N.Y. Jets	1	1	0	0	0	0	0	0	3	1	2
NEW ORLEANS	1	0	0	0	1	0	0	0	1	0	1
TENNESSEE	1	1	0	0	0	0	0	0	4	2	2
at Atlanta	3	2	1	1	0	0	0	0	8	4	4
NEW YORK	3	3	0	0	0	0	0	0	6	1	5
at Baltimore	0	0	0	0	0	0	0	0	0	0	0
OAKLAND											
at Carolina											
TAMPA BAY											
at New England											
DENVER											
NEW ENGLAND											
at Buffalo											
at Kansas City											
BUFFALO											
TOTALS	12	7	4	4	1	0	0	0	33	12	21

		201	7 OPPON	ENT GAM	IE-BY-GA	ME RED Z	ONE PRO	DUCTIO	N		
GAME	POSS	TD	FGM	FGA	INT	FUM	DWNS	TIME	RZ PLAYS	RZ RUSH	RZ PASS
at L.A. Chargers	3	2	0	1	0	0	0	0	7	2	5
at N.Y. Jets	2	1	1	1	0	0	0	0	6	4	2
NEW ORLEANS	4	2	1	2	0	0	0	0	12	5	7
TENNESSEE	1	1	0	0	0	0	0	0	2	1	1
at Atlanta	1	1	0	0	0	0	0	0	4	3	1
NEW YORK	3	3	0	0	0	0	0	0	6	4	2
at Baltimore	2	2	0	0	0	0	0	0	6	5	1
OAKLAND											
at Carolina											
TAMPA BAY											
at New England											
DENVER											
NEW ENGLAND											
at Buffalo											
at Kansas City											
BUFFALO											
TOTALS	16	12	2	4	0	0	0	0	43	24	19



## PENALTIES

2017 GAME-BY-GAME PENALTIES											
		MIAMI		C	PPONEN	ITS					
GAME	PEN	YDS	1DWNS	PEN	YDS	1DWNS					
at L.A. Chargers	5	23	2	6	56	2					
at N.Y. Jets	8	51	3	10	94	4					
NEW ORLEANS	11	90	2	8	71	1					
TENNESSEE	5	23	2	11	77	0					
at Atlanta	4	42	1	6	73	3					
NEW YORK	9	76	2	12	124	6					
at Baltimore	7	43	3	5	40	1					
OAKLAND											
at Carolina											
TAMPA BAY											
at New England											
DENVER											
NEW ENGLAND											
at Buffalo											
at Kansas City											
BUFFALO											
TOTALS	49	348	15	58	535	17					

# **REPLAY REVIEWS**

	2017 REPLAY CHALLENGES BY DOLPHINS									
GAME	INITIAL RULING	RULING								
L.A. CHARGERS (9/17)	J.Cutler pass incomplete deep right to D.Parker (K. Emanuel). Miami challenged the incomplete pass ruling.	Upheld								
N.Y. JETS (10/22)	J.Cutler pass incomplete deep right to K.Stills [D.Bass]. Miami challenged the pass completion ruling.	Reversed								

2017 REPLAY CHALLENGES BY OPPONENT									
GAME	INITIAL RULING	RULING							
N.Y. JETS (9/24)	J. Cutler pass short left to K. Stills. NY Jets challenged the pass completion ruling.	Upheld							

	2017 REVIEWS BY REPLAY ASSISTANT	
GAME	INITIAL RULING	RULING
N.Y. JETS (9/24)	B. Powell left end for 1 yard, TOUCHDOWN. Replay Official reviewed the runner broke the plane ruling.	Upheld
NEW ORLEANS (10/1)	J.Cutler pass short left to K.Stills to MIA 11 for 5 yards (M.Latti- more). FUMBLES (M.Lattimore), ball out of bounds at MIA 11. The Replay Official reviewed the loose ball recovery ruling.	Reversed
TENNESSEE (10/8)	M.Cassel sacked at TEN 24 for -7 yards (K.Alonso). FUMBLES (K.Alonso), RECOVERED by MIA-R.Jones at TEN 38. R.Jones for 38 yards, TOUCHDOWN. The Replay Official reviewed the fumble ruling.	Upheld
ATLANTA (10/15)	T. Coleman left guard for 6 yards, TOUCHDOWN. The Replay Official reviewed the runner broke the plane ruling	Upheld
N.Y. JETS (10/22)	B.Powell right tackle to NYJ 12 for no gain (R.Jones). FUM- BLES (R.Jones), RECOVERED by MIA-K.Alonso at NYJ 13. K.Alonso to NYJ 13 for no gain (K.Beachum). The Replay Official reviewed the fumble ruling	Reversed



# THIRD AND FOURTH DOWNS

201	7 GAME	BY-GAM	E THIRD	DOWNS				
		MIAMI		OPPONENTS				
GAME	MADE	ATT	PCT	MADE	ATT	РСТ		
at L.A. Chargers	5	13	38.5	2	8	25.0		
at N.Y. Jets	1	12	8.3	4	13	30.8		
NEW ORLEANS	1	8	12.5	6	13	46.2		
TENNESSEE	5	15	33.3	2	13	15.4		
at Atlanta	5	12	41.7	6	11	54.5		
NEW YORK	4	15	26.7	3	13	23.1		
at Baltimore								
OAKLAND								
at Carolina								
TAMPA BAY								
at New England								
DENVER								
NEW ENGLAND								
at Buffalo								
at Kansas City								
BUFFALO								
TOTALS	26	88	29.5	27	82	32.9		

201	7 GAME-	BY-GAM	E FOURTH	DOWN	S					
		MIAMI		OPPONENTS						
GAME	MADE	ATT	PCT	MADE	ATT	PCT				
at L.A. Chargers	0	1	0.0	0	0	0.0				
at N.Y. Jets	0	3	0.0	0	0	0.0				
NEW ORLEANS	0	1	0.0	1	2	50.0				
TENNESSEE	0	0	0.0	0	0	0.0				
at Atlanta	2	3	66.7	0	1	0.0				
NEW YORK	0	0	0.0	0	0	0.0				
at Baltimore	0	2	0.0	0	0	0.0				
OAKLAND										
at Carolina										
TAMPA BAY										
at New England										
DENVER										
NEW ENGLAND										
at Buffalo										
at Kansas City										
BUFFALO										
TOTALS	2	10	20.0	1	3	33.3				



# QUARTER-BY-QUARTER SCORING

				2017 QI	JARTER-I	BY-QUAR	TER SCO	RING						
			MIAMI							OPPONENTS				
GAME	W/L	1Q	20	3Q	4Q	ОТ	TOT	1Q	2Q	3Q	4Q	OT	TOT	
at L.A. Chargers	W	3	0	10	6	-	19	0	10	7	0	-	17	
at N.Y. Jets	L	0	0	0	6	-	6	0	10	10	0	-	20	
NEW ORLEANS	L	0	0	0	0	-	0	0	3	7	10	-	20	
TENNESSEE	W	10	0	0	6	-	16	0	3	7	0	-	10	
at Atlanta	W	0	0	14	6	-	20	10	7	0	0	-	17	
NEW YORK	W	7	7	0	17	-	31	14	7	7	0	-	28	
at Baltimore	L	0	0	0	0	-	0	7	13	0	20	-	40	
OAKLAND														
at Carolina														
TAMPA BAY														
at New England														
DENVER														
NEW ENGLAND														
at Buffalo														
at Kansas City														
BUFFALO														
TOTALS	4-3	20	7	24	41	0	92	31	53	38	30	0	152	

# LONGEST DRIVES

2017 MIAMI DOLPHINS LONGEST DRIVES											
PLAYS	PLAYS NET YARDS TIME										
15 (at Atlanta, 10/15)	81 (vs. New Orleans, 10/1)	8:43 (at Atlanta, 10/15)									
	2017 OPPONENTS LONGEST DRIVES										
PLAYS	NET YARDS	TIME									

7:13 (vs. New Orleans, 10/1)

# **INACTIVES**

90 (at Atlanta, 10/15)

	2017 MIAMI DOLPHINS GAME-BY-GAME INACTIVES								
at L.A. Chargers	Tankersley	McTyer	Maualuga	Asiata	E. Smith	Young	Timmons		
at N.Y. Jets	Tankersley	McTyer	Maualuga	Asiata	E. Smith	Young	Phillips		
NEW ORLEANS	McTyer	Maxwell	Maualuga	Asiata	E. Smith	Young	Phillips		
TENNESSEE	M. Smith	McTyer	Maxwell	Anthony	Asiata	Young	Phillips		
at Atlanta	Parker	M. Smith	McTyer	Maxwell	Anthony	Asiata	Young		
NEW YORK	Parker	M. Smith	Maxwell	Anthony	Asiata	Young	Taylor		
at Baltimore	Cutler	Parker	M. Smith	Anthony	Branch	Steen	Asiata		
OAKLAND									
at Carolina									
TAMPA BAY									
at New England									
DENVER									
NEW ENGLAND									
at Buffalo									
at Kansas City									
BUFFALO									

14 (vs. New Orleans, 10/1)



# **STARTERS**

		201	7 MIAMI D	OLPHINS C	GAME-BY-G	AME OFFE	NSE START	ERS			
GAME	WR	LT	LG	С	RG	RT	TE	WR	QB	RB	WR
at L.A. Chargers	Stills	Tunsil	Steen	Pouncey	Bushrod	James	J. Thomas	Parker	Cutler	Ajayi	Landry
at N.Y. Jets	Stills	Tunsil	Steen	Pouncey	Bushrod	James	J. Thomas	Parker	Cutler	Ajayi	Landry
NEW ORLEANS	Stills	Tunsil	Steen	Pouncey	Bushrod	James	J. Thomas	Parker	Cutler	Ajayi	Landry
TENNESSEE	Stills	Tunsil	Steen	Pouncey	Bushrod	James	Fasano	Parker	Cutler	Ajayi	Landry
at Atlanta	Stills	Tunsil	Steen	Pouncey	Bushrod	James	J. Thomas	Fasano (TE)	Cutler	Ajayi	Landry
NEW YORK	Stills	Tunsil	Steen	Pouncey	Bushrod	James	J. Thomas	Fasano (TE)	Cutler	Ajayi	Landry
at Baltimore	Stills	Tunsil	Davis	Pouncey	Bushrod	James	J. Thomas	Fasano (TE)	Moore	Ajayi	Landry
OAKLAND											
at Carolina											
TAMPA BAY											
at New England											
DENVER											
NEW ENGLAND											
at Buffalo											
at Kansas City											
BUFFALO											

		20′	7 MIAMI D	OLPHINS (	GAME-BY-G	AME DEFE	NSE START	ERS			
GAME	DE	DT	DT	DE	LB	LB	LB	CB	CB	S	S
at L.A. Chargers	Branch	Suh	Phillips	Wake	Alonso	Hull	C. Allen	Maxwell	Howard	Jones	N. Allen
at N.Y. Jets	Branch	Suh	Godchaux	Wake	Alonso	Hull	McCain (CB)	Maxwell	Howard	Jones	N. Allen
NEW ORLEANS	Branch	Suh	Godchaux	Wake	Alonso	Hull	Timmons	Tankersley	Howard	Jones	N. Allen
TENNESSEE	Branch	Suh	Godchaux	Wake	Alonso	Maualuga	Timmons	Tankersley	Howard	Jones	N. Allen
at Atlanta	Branch	Suh	Phillips	Wake	Alonso	Maualuga	Timmons	Tankersley	Howard	Jones	N. Allen
NEW YORK	Branch	Suh	Phillips	Wake	Alonso	Timmons	McCain (CB)	Tankersley	Howard	Jones	N. Allen
at Baltimore	Harris	Suh	Godchaux	Wake	Alonso	Maualuga	Timmons	Tankersley	Howard	Jones	N. Allen
OAKLAND											
at Carolina											
TAMPA BAY											
at New England											
DENVER											
NEW ENGLAND											
at Buffalo											
at Kansas City											
BUFFALO											



## PARTICIPATION

NAME Aikens, Walt Ajayi, Jay Allen, Chase	LAC	NYJ X	NO	TEN	ATL	NYJ	BAL	OAK	CAR	TB	NE	DEN	NE	BUF	KC	BUF	GP	GS	DNP	INA
Ajayi, Jay						V	V										7	0	0	0
	RB	RB	RB X	X RB	RB	X RB	X RB										7	7	0	0
	LB	X	X	X	X	X	X							_			7	1	0	0
Allen, Nate	S	S	S	S	S	S	S										7	7	0	0
Alonso, Kiko	LB	LB	LB	LB	LB	LB	LB										7	7	0	0
Anthony, Stephone	NOR	DNP	X	INA	INA	INA	INA										1	0	1	4
Asiata, Isaac	INA	INA	INA	INA	INA	INA	INA										0	0	0	7
Barrow, Lamin	IR	IR	IR	IR	IR	IR	IR										0	0	0	0
Branch, Andre	DE	DE	DE	DE	DE	DE	INA										6	6	0	1
Brendel, Jake	Х	Х	Х	Х	Х	Х	Х										7	0	0	0
Bushrod, Jermon	RG	RG	RG	RG	RG	RG	RG										7	7	0	0
Carroo, Leonte	Х	Х	Х	Х	X	Х	Х										7	0	0	0
Cutler, Jay	QB	QB	QB	QB	QB	QB	INA										6	6	0	1
Davis, Jesse	X	X	X	X	X	X	LG										7	1	0	0
Denney, John	X	X	X	X	X	X	X										7	0	0	0
Doughty, Brandon	PS X	PS X	PS X	PS X	PS X	PS X	PS										0	0	0	0
Drake, Kenyan Duarte, Thomas	PS	PS	PS	PS	PS	PS	X PS										0	0	0	0
Fales, David	NOR	NOR	NOR	NOR	NOR	NOR	DNP										0	0	1	0
Fasano, Anthony	X	X	X	TE	TE	TE	TE										7	4	0	0
Fede, Terrence	X	X	X	X	X	X	X										7	0	0	0
Ford, Isaiah	IR	IR	IR	IR	IR	IR	IR										0	0	0	0
Godchaux, Davon	X	DT	DT	DT	X	X	DT										7	4	0	0
Grant, Jakeem	X	X	X	X	X	X	X										7	0	0	0
Gray, MarQueis	X	X	X	X	X	X	X										7	0	0	0
Haack, Matt	X	X	X	X	X	X	X										7	0	0	0
Harris, Charles	X	X	X	X	X	X	DE										7	1	0	0
Hayes, William	X	X	X	X	X	X	X										7	0	0	0
Hewitt, Neville	NOR	NOR	NOR	NOR	PS	PS	PS										0	0	0	0
Hickey, Sean	PS	PS	PS	PS	PS	PS	PS										0	0	0	0
Howard, Xavien	CB	CB	CB	CB	CB	CB	CB										7	7	0	0
Hull, Mike	LB	LB	LB	Х	X	X	Х										7	3	0	0
James, Ja'Wuan	RT	RT	RT	RT	RT	RT	RT										7	7	0	0
Jones, Reshad	S	S	S	S	S	S	S										7	7	0	0
Landry, Jarvis	WR	WR	WR	WR	WR	WR	WR										7	7	0	0
Larsen, Ted	IR	IR	IR	IR	IR	IR	IR										0	0	0	0
Lewis, Malcolm	PS	PS	PS	PS	PS	PS	PS										0	0	0	0
Lippett, Tony	IR	IR	IR	IR	IR	IR	IR										0	0	0	0
Listenbee, Kolby	NOR	NOR	NOR	PS	PS	PS	PS										0	0	0	0
Lucas, Jordan	PS	PS	PS	Х	X	Х	Х										4	0	0	0
Malveaux, Cameron	PS	PS	PS	PS	PS	PS	PS										0	0	0	0
March-Lillard, Justin	X	X	NOR	NOR	NOR	NOR	NOR										2	0	0	0
Maualuga, Rey	INA CB	INA	INA	LB	LB	X	LB										4	3	0	3
Maxwell, Byron	X CB	CB CB	INA X	INA X	INA	INA CB	NOR										2	2	0	4
McCain, Bobby McDonald, T.J.	SUSP	SUSP	SUSP	SUSP	X SUSP	SUSP	X SUSP										0	0	0	0
McMillan, Raekwon	IR	IR	IR	IR	IR	IR	IR							_			0	0	0	0
McTyer, Torry	INA	INA	INA	INA	INA	X	X										2	0	0	5
Misi, Koa	IR	IR	IR	IR	IR	IR	IR										0	0	0	0
Moore, Matt	DNP	DNP	DNP	DNP	DNP	X	QB										2	1	5	0
Morgan, Drew	PS	PS	PS	PS	PS	PS	PS										0	0	0	0
Parker, DeVante	WR	WR	WR	WR	INA	INA	INA										4	4	0	3
Parkey, Cody	X	X	X	X	X	X	X										7	0	0	0
Perry, Senorise	Х	X	X	X	X	X	X										7	0	0	0
Phillips, Jordan	DT	INA	INA	INA	DT	DT	Х										4	3	0	3
Pouncey, Mike	С	С	С	С	С	С	С										7	7	0	0
Reilly, Trevor	PS	PS	PS	PS	NOR	NOR	NOR										0	0	0	0
Scott, Rashawn	PUP	PUP	PUP	PUP	PUP	PUP	PUP										0	0	0	0
Smith, De'Veon	PS	PS	PS	PS	PS	PS	PS										0	0	0	0
Smith, Eric	INA	INA	INA	IR	IR	IR	IR										0	0	0	3
Smith, Maurice	X	Х	X	INA	INA	INA	INA										3	0	0	4
Steen, Anthony	LG	LG	LG	LG	LG	LG	INA										6	6	0	1
Stills, Kenny	WR	WR	WR	WR	WR	WR	WR										7	7	0	0
Suh, Ndamukong	DT	DT	DT	DT	DT	DT	DT										7	7	0	0
Tankersley, Cordrea	INA	INA	CB	CB	CB	CB	CB										5	5	0	2
Tannehill, Ryan	IR	IR	IR	IR	IR	IR	IR										0	0	0	0
Taylor, Vincent	X	X	X	X	X	INA	X										6	0	0	1
Thomas, Julius	TE	TE	TE	X	TE	TE	TE										7	6	0	0
Thomas, Michael Timmons, Lawrence	X INA	X SUSP	LB	LB	LB	LB	X LB					_					5	5	0	1
Tunsil, Laremy	LT	LT	LB	LB	LB	LB	LB										5	5	0	0
Verner, Alterraun	X	X	X	X	X	X	X										7	0	0	0
Wake, Cameron	DE	DE	DE	DE	DE	DE	DE										7	7	0	0
Williams, Damien	X	X	X	X	X	X	X						-				7	0	0	0
Wright, Gabe	PS	PS	PS	PS	PS	PS	PS										0	0	0	0
Young, Sam	INA	INA	INA	INA	INA	INA	Х										1	0	0	6
Toung, ourn	1 11/2																	5		
POSITION IN	CAPS = ST	ARTER				INA = IN	VACTIVE				\$I	SP = SI	SPEND	D		NE	- NON-F	OOTRA		RY
	/SUBSTITI						ED RESER						ICE SQL					JUIDA		



	THE LAST TIME (TEAM)	
BY DOLPHINS		BY OPPONENT
34-31, at Buffalo, 12/24/16	WON IN OVERTIME	21-24, at Arizona, 9/30/12
31-28, vs. N.Y. Jets, 10/22/17	WON BY SCORING IN THE LAST 2 MINUTES	10-12, at Seattle, 9/11/16
34-31, at Buffalo, 12/24/16	TIED BY SCORING IN THE LAST 2 MINUTES	21-24, at Arizona, 9/30/12
37-0, vs. San Diego, 11/2/14	SHUTOUT AN OPPONENT	0-40, at Baltimore, 10/26/17
34-13, at N.Y. Jets, 12/17/16	WON BY 20+ POINTS	0-40, at Baltimore, 10/26/17
24-23, vs. Buffalo, 12/4/05	WON AFTER TRAILING BY 20+ POINTS	34-46, vs. New Orleans, 10/25/09
38-10, at Tennessee, 10/18/15	HELD A 28+ POINT LEAD	0-40, at Baltimore, 10/26/17
34-13, at N.Y. Jets, 12/17/16	HELD A 21+ POINT LEAD	0-40, at Baltimore, 10/26/17
21 (3rd quarter), at N.Y. Jets, 12/17/16	SCORED 20+ POINTS IN A QUARTER	20 (4th quarter), at Baltimore, 10/26/17
20 (2nd half), at Atlanta, 10/15/17	SCORED 20+ POINTS IN A HALF	20 (both halves), at Baltimore, 10/26/17
22-9, vs. Buffalo, 11/13/14	HELD OPPONENT WITHOUT A TD	0-40, at Baltimore, 10/26/17
1 offense & 1 defense, vs. Tennessee, 10/8/17	SCORED TD ON OFFENSE AND DEFENSE	3 offense & 2 defense, at Baltimore, 10/26/17
1 offense, 1 defense, 2 special teams, at N.Y. Jets, 11/1/09	SCORED TD ON OFFENSE, DEFENSE & SPECIAL TEAMS	2 offense, 1 defense & 2 special teams, at New England, 10/4/10
vs. Minnesota, 12/21/14	SCORED SAFETY	vs. Indianapolis, 12/26/15



	THE LAST TIME (OFFENSE)	
BY DOLPHINS		BY OPPONENT
Has never happened	600+ NET YARDS OF OFFENSE	622, vs. New England, 9/12/11
503, vs. Houston, 10/25/15	500+ NET YARDS OF OFFENSE	589, at Buffalo, 12/24/16
494, at Buffalo, 12/24/16	400+ NET YARDS OF OFFENSE	589, at Buffalo, 12/24/16
315, vs. Baltimore, 11/11/73	300+ NET RUSHING YARDS	305, at Pittsburgh, 12/18/88
261, at Buffalo, 12/24/16	200+ NET RUSHING YARDS	272, at Buffalo, 12/24/16
206, Jay Ajayi, at Buffalo, 12/24/16	200-YARD RUSHING GAME	203, Rueben Mayes, vs. New Orleans, 12/7/86
206, Jay Ajayi, at Buffalo, 12/24/16	150-YARD RUSHING GAME	166, Chris Ivory, vs. N.Y. Jets, 10/4/15
130, Jay Ajayi, at Atlanta, 10/15/17	100-YARD RUSHING GAME	113, Alex Collins, at Baltimore, 10/26/17
Mercury Morris (125) and Don Nottingham (102), at Green Bay, 10/5/75	TWO 100-YARD RUSHERS	LeSean McCoy (112) and Karlos Williams (110), at Buffalo, 11/8/15
Jay Ajayi (3), 204, vs. Pittsburgh, 10/16/16, 214, vs. Buffalo, 10/23/16 and 111 vs. N.Y. Jets, 11/6/16	CONSECUTIVE 100-YARD RUSHING GAMES	C.J. Anderson, 167, at Denver, 11/23/14 and Chris Johnson, 105, at N.Y. Jets, 12/1/14
Jay Ajayi (206) and Damien Williams (56), at Buffalo, 12/24/16	COMBINED 200-YARDS RUSHING BY 2 PLAYERS	LeSean McCoy (128) and Mike Gillislee (91), at Buffalo, 12/24/16
32, Jay Ajayi, at Buffalo, 12/24/16	30+ CARRIES	32, Knile Davis, vs. Kansas City, 9/21/14
26, Jay Ajayi, at Atlanta, 10/15/17	25+ CARRIES	27, DeMarco Murray, vs. Tennessee, 10/9/16
85t, Lamar Miller, vs. Houston, 10/25/15	80+ YARD RUSHING PLAY	Has never happened
62, Jay Ajayi, vs. Pittsburgh, 10/16/16	60+ YARD RUSHING PLAY	60, Darrius Heyward-Bey, vs. Pittsburgh, 10/16/16
57, Jay Ajayi, at Buffalo, 12/24/16 46, Kenyan Drake, at Buffalo, 12/24/16	40+ YARD RUSHING PLAY	44, Devonta Freeman, at Atlanta, 10/15/17
2, Jay Ajayi, vs. Pittsburgh, 10/16/16	2+ RUSHING TOUCHDOWNS	2, Frank Gore, vs. Indianapolis, 12/27/15
442, at Cincinnati, 10/1/95	400+ NET PASSING YARDS (TEAM)	419, at Indianapolis, 11/4/12
304, vs. N.Y. Jets, 10/22/17	300+ NET PASSING YARDS (TEAM)	323, at L.A. Chargers, 9/17/17
58, Ryan Tannehill, at N.Y. Jets, 11/29/15	50+ PASS ATTEMPTS	56, Tom Brady, vs. New England, 9/7/14
44, Matt Moore, at Baltimore, 10/26/17	40+ PASS ATTEMPTS	41, Drew Brees, vs. New Orleans, 10/1/17
32, Ryan Tannehill, at New England, 9/18/16	30+ COMPLETIONS	31, Philip Rivers, at L.A. Chargers, 9/17/17
25, Matt Moore, at Baltimore, 10/26/17	25+ COMPLETIONS	29, Drew Brees, vs. New Orleans, 10/1/17
at Atlanta, 10/15/17	NO SACKS ALLOWED	at Baltimore, 10/26/17



	THE LAST TIME (OFFENSE)	
BY DOLPHINS		BY OPPONENT
158.3, Ryan Tannehill, at Houston, 10/25/15	PERFECT PASSER RATING (158.3) (MIN. 20 ATTEMPTS)	158.3, Geno Smith, vs. N.Y. Jets, 12/28/14
319, Ryan Tannehill, vs. Cleveland, 9/25/16	300+ YARD PASSER	329, Tyrod Taylor, at Buffalo, 12/24/16
Ryan Tannehill, 389, at New England, 9/18/16 and 319, vs. Cleveland, 9/25/16	CONSECUTIVE 300+ YARD PASSING GAMES	Philip Rivers, 331, at San Diego, 12/14/15 and Eli Manning, 337, vs. N.Y. Giants, 12/20/15
4, Matt Moore, at N.Y. Jets, 12/17/16	4+ TD PASSES	4, Joe Flacco, at Baltimore, 12/4/16
4, Matt Moore, at N.Y. Jets, 12/17/16	3+ TD PASSES	3, Tom Brady, vs. New England, 1/1/17
15, Chris Chambers, vs. Buffalo, 12/4/05	15+ RECEPTIONS	15, Isaac Bruce, at St. Louis, 12/24/95
13, Jarvis Landry, at L.A. Chargers, 9/17/17	10+ RECEPTIONS	10, Alvin Kamara, vs. New Orleans, 10/1/17
253, Brian Hartline, at Arizona, 9/30/12	200-YARD RECEIVER	221, Eric Decker, vs. N.Y. Jets, 12/28/14
253, Brian Hartline, at Arizona, 9/30/12	150-YARD RECEIVER	151, Julian Edelman, vs. New England, 1/1/17
108, Jarvis Landry, at N.Y. Jets, 12/17/16	100-YARD RECEIVER	100, Keenan Allen, at L.A. Chargers, 9/17/17
Jarvis Landry (137) and DeVante Parker (106) at New England, 9/18/16	TWO 100-YARD RECEIVERS IN SAME GAME	Calvin Johnson (113) and Golden Tate (109) at Detroit, 11/9/14
Jarvis Landry, 103, vs. Arizona, 12/11/16 and 108, at N.Y. Jets, 12/17/16	CONSECUTIVE 100-YARD RECEIVING GAMES	Sammy Watkins, 154, at Buffalo, 12/24/16, Julian Edelman, 151, vs. New England, 1/1/17, Keenan Allen, 100, at L.A. Chargers, 9/17/17
DeVante Parker, 106 (second half), at New England, 9/18/16	100-YARDS RECEIVING IN A HALF	Tyrell Williams, 109 (second half), at San Diego, 11/13/16
Has never happened	90+ YARD PASSING PLAY	99t, Tom Brady to Wes Welker, vs. New England, 9/12/11
80, Ryan Tannehill to Brian Hartline, at Arizona, 9/30/12	80+ YARD PASSING PLAY	84, Eli Manning to Odell Beckham Jr., vs. N.Y. Giants, 12/14/15
66t, Matt Moore to Jarvis Landry, at N.Y. Jets, 12/17/16	60+ YARD PASSING PLAY	69, Josh McCown to Robby Anderson, at N.Y. Jets, 9/24/17
56, Matt Moore to DeVante Parker, at Buffalo, 12/24/16	50+ YARD PASSING PLAY	69, Josh McCown to Robby Anderson, at N.Y. Jets, 9/24/17
56, Matt Moore to DeVante Parker, at Buffalo, 12/24/16	40+ YARD PASSING PLAY	40t, Matt Ryan to Marvin Hall, at Atlanta, 10/15/17
3, Lamar Thomas, vs. Denver, 12/21/98	3+ TD RECEPTIONS	3, Danny Woodhead, at San Diego, 12/20/15
2, Kenny Stills, vs. N.Y. Jets, 10/22/17	2+ TD RECEPTIONS	2, Charles Clay, at Buffalo, 12/24/16
Arian Foster (38 rushing and 62 receiving), at Seattle, 9/11/16	LED TEAM IN RUSHING & RECEIVING IN SAME GAME	Bilal Powell (84 rushing and 78 receiving), at N.Y. Jets, 12/17/16
Jay Ajayi (214 rushing) and Kenny Stills (100 receiving) vs. Buffalo, 10/23/16	100-YARD RUSHER & 100-YARD RECEIVER IN SAME GAME	LeSean McCoy (128 rushing) and Sammy Watkins (154 receiving) at Buffalo, 12/24/16
Dan Marino (307 passing), Mark Higgs (131 rushing) and Tony Martin (106 receiving), vs. Tampa Bay, 12/1/91	100-YARD RUSHER, 100-YARD RECEIVER & 300-YARD PASSER IN SAME GAME	Tyrod Taylor (329 passing), LeSean McCoy (128 rushing), Sammy Watkins (154 receiving), at Buffalo, 12/24/16
Damien Williams (1 rushing, 1 receiving), at San Diego, 11/13/16	1+ RUSHING TD & 1+ RECEIVING TD IN SAME GAME	J.J. Nelson (1 rushing, 1 receiving), at Arizona, 12/11/16



	THE LAST TIME (OFFENSE)	
<b>BY DOLPHINS</b>		BY OPPONENT
Ryan Tannehill (3 passing, 1 rushing), at Denver, 11/23/14	1+ PASSING TD & 1+ RUSHING TD IN SAME GAME	Josh McCown (3 passing, 1 rushing), vs. N.Y. Jets, 10/22/17
at L.A. Chargers, 9/17/17	NO TURNOVERS	at Baltimore, 10/26/17
vs. N.Y. Jets, 10/22/17	TD SCORED ON FIRST DRIVE	vs. N.Y. Jets, 10/22/17
Ryan Tannehill to Jarvis Landry, vs. Buffalo, 10/23/16	SUCCESSFUL 2-POINT CONVERSION	Tom Brady to Julian Edelman, vs. New England, 1/1/17
at Baltimore, 12/4/16	FAILED 2-POINT CONVERSION	at Baltimore, 10/26/17

THE LAST TIME (DEFENSE)										
BY DOLPHINS		BY OPPONENT								
76, vs. Buffalo, 10/21/73	HELD OPPONENT UNDER 100 YARDS OF TOTAL OFFENSE	88, at New England, 10/12/80								
118, vs. Buffalo, 9/21/03	HELD OPPONENT UNDER 150 YARDS OF TOTAL OFFENSE	103, at Buffalo, 12/22/13								
188, vs. Tennessee, 10/8/17	HELD OPPONENT UNDER 200 YARDS OF TOTAL OFFENSE	196, at Baltimore, 10/26/17								
295, at Baltimore, 10/26/17	HELD OPPONENT UNDER 300 YARDS OF TOTAL OFFENSE	196, at Baltimore, 10/26/17								
28, at Arizona, 9/30/12	HELD OPPONENT UNDER 30 YARDS RUSHING	12, at N.Y. Jets, 11/29/15								
44, at L.A. Chargers, 9/17/17	HELD OPPONENT UNDER 50 YARDS RUSHING	45, at Baltimore, 10/26/17								
69, vs. Tennessee, 10/8/17	HELD OPPONENT UNDER 75 YARDS RUSHING	45, at Baltimore, 10/26/17								
92, vs. N.Y. Jets, 10/22/17	HELD OPPONENT UNDER 100 YARDS RUSHING	45, at Baltimore, 10/26/17								
49, at N.Y. Jets, 12/1/14	HELD OPPONENT UNDER 100 YARDS NET PASSING	78, vs. Tennessee, 10/8/17								
121, at Baltimore, 10/26/17	HELD OPPONENT UNDER 150 YARDS NET PASSING	78, vs. Tennessee, 10/8/17								
Louis Delmas (81) and Brent Grimes (22), at Jacksonville, 10/26/14	2+ INTERCEPTION RETURNS FOR TOUCHDOWNS BY TEAM IN SAME GAME	63t, C.J, Mosley and 50t, Jimmy Smith, at Baltimore, 10/26/17								
60t, Kiko Alonso, at San Diego, 11/13/16	INTERCEPTION RETURN FOR A TD	63t, C.J, Mosley and 50t, Jimmy Smith, at Baltimore, 10/26/17								



	THE LAST TIME (DEFENSE)										
BY DOLPHINS		BY OPPONENT									
3, Sam Madison, vs. Tennessee, 11/7/99	3+ INTERCEPTIONS	3, Nate Clements, at Buffalo, 10/20/02									
2, Tony Lippett, at N.Y. Jets, 12/17/16	2+ INTERCEPTIONS	2, Preston Brown, vs. Buffalo, 9/27/15									
8, at Arizona, 9/30/12	7+ SACKS BY TEAM	7, vs. Indianapolis, 12/27/15									
6, vs. Tennessee, 10/8/17	6+ SACKS BY TEAM	6, vs. Tennessee, 10/9/16									
6, vs. Tennessee, 10/8/17	5+ SACKS BY TEAM	6, vs. Tennessee, 10/9/16									
4, Cameron Wake, at Tennessee, 10/18/15	4+ SACKS	Has never happened									
4, Cameron Wake, at Tennessee, 10/18/15	3+ SACKS	3.5, Elvis Dumervil, vs. Baltimore, 12/7/14									
2.5, Cameron Wake, vs. N.Y. Jets, 10/22/17	2+ SACKS	2, Dominique Easley, at L.A. Rams, 11/20/16									
38t, Reshad Jones, vs. Tennessee, 10/8/17	FUMBLE RECOVERED FOR TOUCHDOWN	54t, Chinedum Ndukwe, at Cincinnati, 12/20/07									



	THE LAST TIME (SPECIAL TEAMS)	
BY DOLPHINS		BY OPPONENT
96t, Kenyan Drake, vs. N.Y. Jets, 11/6/16	KICKOFF RETURN FOR A TD	102t, C.J. Spiller, at Buffalo, 9/14/14
94t, Mercury Morris, at New England, 12/5/71	KICKOFF RETURN FOR A TD ON OPENING KICKOFF	101t, Jacoby Ford, at Oakland, 11/28/10
78, Kenyan Drake, vs. San Francisco, 11/27/16	50+ YARD KICKOFF RETURN	87, Chris Owusu, vs. N.Y. Jets, 12/28/14
74t, Jakeem Grant, vs. Tennessee, 10/9/16	PUNT RETURN FOR A TD	79t, Leodis McKelvin, at Buffalo, 11/15/12
74t, Jakeem Grant, vs. Tennessee, 10/9/16	50+ YARD PUNT RETURN	57, Jeremy Kerley, at N.Y. Jets, 11/29/15
Walt Aikens, at N.Y. Jets, 12/17/16	BLOCKED PUNT RECOVERED FOR A TD	Chris Burkett, vs. N.Y. Jets, 9/29/91
Walt Aikens, at N.Y. Jets, 12/17/16	BLOCKED PUNT	Boobie Dixon, at Buffalo, 9/14/14
Walt Aikens return of blocked PAT, vs. Arizona, 12/11/16	DEFENSIVE 2-POINT CONVERSION ON PAT	Has never happened
Jordan Phillips, vs. Arizona, 12/11/16	BLOCKED PAT	Donald Penn, vs. Tampa Bay, 11/15/09
Cody Parkey, vs. Tennessee, 10/8/17	MISSED (NOT BLOCKED) PAT	Chandler Catanzaro, at Arizona, 12/11/16
Vincent Taylor, at Baltimore, 10/26/17	BLOCKED FIELD GOAL	Daniel McCullers, vs. Pittsburgh, 10/16/16
47t, Curtis Johnson, vs. Green Bay, 12/19/71	BLOCKED FIELD GOAL RETURNED FOR TD	62t, Kyle Arrington, vs. New England, 12/14/14
6, Dan Carpenter, at Oakland, 11/28/10	6+ FIELD GOALS ATTEMPTED	6, Cody Parkey, vs. Cleveland, 9/25/16
5, Andrew Franks, vs. Pittsburgh, 10/16/16	5+ FIELD GOALS ATTEMPTED	5, Mike Nugent, at Cincinnati, 9/29/16
4, Cody Parkey, at L.A. Chargers, 9/17/17	4+ FIELD GOALS ATTEMPTED	5, Mike Nugent, at Cincinnati, 9/29/16
4, Cody Parkey, at L.A. Chargers, 9/17/17	3+ FIELD GOALS ATTEMPTED	3, Justin Tucker, at Baltimore, 10/26/17
6, Olindo Mare, at New England, 10/17/99	6+ FIELD GOALS MADE	Never happened
5, Dan Carpenter, at Cincinnati, 10/31/10	5+ FIELD GOALS MADE	5, Mike Nugent, at Cincinnati, 9/29/16
4, Cody Parkey, at L.A. Chargers, 9/17/17	4+ FIELD GOALS MADE	5, Mike Nugent, at Cincinnati, 9/29/16
4, Cody Parkey, at L.A. Chargers, 9/17/17	3+ FIELD GOALS MADE	3, Nick Folk, vs. N.Y. Jets, 11/6/16
at N.Y. Jets, 10/28/12	SUCCESSFUL ONSIDES KICK	at Buffalo, 12/18/11
at San Diego, 12/20/15	FAILED ONSIDES KICK ATTEMPT	vs. Buffalo, 10/23/16

# **National Football League Game Summary**

NFL Copyright © 2017 by The National Football League. All rights reserved. This summary and play-by-play is for the express purpose of assisting media in their coverage of the game; any other use of this material is prohibited without the written permission of the National Football League. Updated: 10/27/2017

Date: Thu	rsday, 10,	/26/2017				adium, Baltimore			S	Start	Time: 8:26 PM	1 E.D.T.	
Game Wea		tly Cloudy Turf: Natur	ral Grass		Game Da	ay Weather —		Temp: 56	•	, .		%, Wind: Wes Cloudy, Wind (	•
					O	fficials ———							
F	Referee:	Parry, Johr	ו (132)			lis, Mark (131)			Down J	ludge: Spar	nier,	Michael (90)	
	Line Judge:Seeman, Jeff (45)Field Judge:Meslow, David (118)Side Judge:Washington,Back Judge:Paganelli, Perry (46)Replay Official:Oldham, James (0)								ton, Keith (7)				
					L	ineups ———							
			Miami Dolphins						Baltimore	Ravens			
	Offe	ense			Defense			Offense				Defense	
WR	10 K.Sti	ls	DE	90	C.Harris	WR		J.Maclin		DT	98	B.Williams	
	67 L.Tu		DT		N.Suh	LT		R.Stanley		NT	97	M.Pierce	
LG	77 J.Dav	/is	DT		D.Godchaux	LG		J.Hurst				C.Davis	
	51 M.Po	,			C.Wake	C		R.Jensen				T.Suggs	
	74 J.Bus		LB	47	K.Alonso	RG		M.Skura				C.Mosley	
	70 J.Jan		LB	94	L.Timmons	RT	77	A.Howard		WLB	48	P.Onwuasor	
TE	89 J.Tho	omas			R.Maualuga	WR		B.Perriman				M.Judon	
	80 A.Fas	sano			C.Tankersley	TE		N.Boyle				B.Carr	
QB	8 M.Mc		CB		X.Howard			B.Watson				T.Jefferson	
	23 J.Aja		S		R.Jones	QB		J.Flacco				E.Weddle	
WR	14 J.Lar	ldry	S	29	N.Allen	RB	34	A.Collins		RCB	22	J.Smith	
			– Substitutions —						— Substit	utions —			
M.Gray, LE	3 59 C.Alle	en, C 64 J.		de, <sup>-</sup>	45 M.Hull, TE 48 T 79 S.Young, WR 88 aylor, DT 97 J.Phillips	46 M.Cox, L L.Bowanko,	B 51 DT (	K.Correa, O	_B 54 T.Bov G/T 71 J.El	wser, LB 58 uemunor, T	S.Jo	Licard, CB 43 J hnson, C 61 G.Escobar, TE	-
			– Did Not Play —						— Did No	t Play —			
QB 9 D.Fa	les												
			– Not Active –						— Not A				
		1 D.Parker Steen, G 6	r, S 27 M.Smith, LB 4 58 I.Asiata	44 S	Anthony, DE 50			mpanaro, WF T.Williams, T				Wallace, RB 2 Kaufusi	8
					Field Goals (r	nade () & miss	ed)						
C.Parkey			50WR			J.Tucker				(55) (48) 4	6B		
						1		2	3	4		ОТ	Total
VISITOR:		Miami Dolp	ohins			0		0	0	0		0	0
HOME:		Baltimore I	Ravens			7		13	0	20		0	40
-	0.			<i>(</i> <b>-</b>		ring Plays ——							
「eam	Qtr			-	xtra Point) (Drive In	-						Visitor	Home
Ravens	1		, ,		rom J.Flacco (J.Tucker	kick) (3-40, 0:50	)					0	-
Ravens	2		<ul> <li>J.Tucker 55 yd. Fi</li> <li>J.Tucker 48 yd. Fi</li> </ul>									0	10
Ravens	2							0	13				
Ravens	2				rom R.Mallett (J.Tucke		4)					0	20
Ravens	4				eption return (pass fail							0	20
Ravens	4				ery in end zone (J.Tuck	, ,	:44)					0	33
Ravens	4	4:28	3 J.Smith 50 yd. into	erce	ption return (J.Tucker I	kick)						0	4(
	lance: 70,	100										т.,	ne: 3:09

# **Final Individual Statistics**

RUSHINGÍTÝDSÁVGÍLGTOÍNDICÍTÍTÍSÍTÍSÍTÍSÍTÍSÍTÍSÍTÍSÍTÍSÍTÍSÍTÍSÍTÍSÍTÍSÍTÍSÍTÍSÍTÍSÍTÍSÍTÍSÍTÍSÍTÍTÍSÍT </th <th></th> <th>ns</th> <th></th> <th></th> <th></th> <th></th> <th></th> <th></th> <th>Bal</th> <th>timor</th> <th>e Rav</th> <th>vens</th> <th></th> <th></th> <th></th>		ns							Bal	timor	e Rav	vens						
K.Drake5.2.23.2 <th< th=""><th>RUSHING</th><th></th><th></th><th>ATT</th><th>YDS</th><th>AVG</th><th>LG</th><th>TD</th><th>RUSH</th><th>IING</th><th></th><th></th><th></th><th></th><th></th><th>AVG</th><th>LG</th><th>TD</th></th<>	RUSHING			ATT	YDS	AVG	LG	TD	RUSH	IING						AVG	LG	TD
Total         Total <th< td=""><td>J.Ajayi</td><td></td><td></td><td>13</td><td>23</td><td>1.8</td><td>21</td><td>0</td><td>A.Coll</td><td>ins</td><td></td><td></td><td></td><td>18</td><td>113</td><td>6.3</td><td>19</td><td>0</td></th<>	J.Ajayi			13	23	1.8	21	0	A.Coll	ins				18	113	6.3	19	0
TotalVar	K.Drake			6	22	3.7	12	0	J.Aller	ı				17	55	3.2	9	0
Table <th< td=""><td></td><td></td><td></td><td></td><td></td><td></td><td></td><td></td><td>J.Flace</td><td>0</td><td></td><td></td><td></td><td>1</td><td>9</td><td>9.0</td><td>9</td><td>0</td></th<>									J.Flace	0				1	9	9.0	9	0
PASSING         ATT         CHP         VDS         SK/V         TO         LG         N         R         PASSING         ATT         CMP         VDS         SK/V         TO         LG         N           M.Moore         44         25         176         3/25         0         28         2         472         161         101         0/0         1         24         0         182           Adal         44         25         176         3/25         0         28         2         472         101         101         0/0         1         24         0         1045           Assam         RECE         VDS         AVC         LG         TO         PASS RECEIVING         TAR         REC         VDS         AVC         LG         NO           LGarroo         8         6         48         8.0         14         0         M.Boyle         TAR         REC         VDS         AVC         LG         NO           LGarroo         8         REC         VDS         AVC         LG         NO         M.Boyle         Add         Add         Add         Add         Add         Add         Add         Add <th< td=""><td></td><td></td><td></td><td></td><td></td><td></td><td></td><td></td><td>R.Mall</td><td>ett</td><td></td><td></td><td></td><td>4</td><td>-3</td><td>-0.8</td><td>0</td><td>0</td></th<>									R.Mall	ett				4	-3	-0.8	0	0
M.Moore         44         25         176         3/25         0         28         2         47.2         1.Flacco R.Mallett         15         10         101         0/0         1         34         0         107.9 (89.9)           Total         44         25         176         3/25         0         28         2         47.2         Total         22         13         121         00         2         0         0.0         1         12         0         89.9           LCarroo         8         6         48         8.0         14         0         M.Boyle         7.4         4         4         29         7.3         12         0           LCarroo         8         6         48         8.0         14         0         Accelins         2         2         30         15.0         27         0           JAlayi         4         4         18         4.5         6         0         BWatson         4         2         6         30         0         0         0         0         0         0         0         0         0         0         0         0         0         0         0         0	Total			19	45	2.4	21	0	Total					40	174	4.4	19	0
Tetal4425173217320011089.9PASRECEIVINGTARRECVDSVC6670NSVCNSVCNSVCNSVCNSVCNSVSNSVSNS <td>PASSING</td> <td>ATT</td> <td>СМР</td> <td>YDS</td> <td>SK/YD</td> <td>TD I</td> <td>.G IN</td> <td>RT</td> <td>PASS</td> <td>ING</td> <td></td> <td>ATT</td> <td>СМР</td> <td>YDS</td> <td>SK/YD</td> <td>TD</td> <td>.G IN</td> <td>RT</td>	PASSING	ATT	СМР	YDS	SK/YD	TD I	.G IN	RT	PASS	ING		ATT	СМР	YDS	SK/YD	TD	.G IN	RT
Total442517637632477 <t< td=""><td>M.Moore</td><td>44</td><td>25</td><td>176</td><td>3/25</td><td>0</td><td>28 2</td><td>47.2</td><td></td><td></td><td></td><td>15</td><td>10</td><td>101</td><td>0/0</td><td>1</td><td><b>34</b> 0</td><td></td></t<>	M.Moore	44	25	176	3/25	0	28 2	47.2				15	10	101	0/0	1	<b>34</b> 0	
PASS RECEIVING         TAR         REC         VDS         AVG         LG         TD         PASS RECEIVING         TAR         REC         VDS         AVG         LG           LCarroo         8         6         48         8.0         14         0         N.Boyle         4         4         29         7.3         12         0           K.Sulis         10         5         65         13.0         28         0         J.Macin         5         3         35.0         27         0           J.Ajayi         4         4         18         45         6         0         B.Watson         4         2         6         3.0         7         1         1         1         1.0         1         0           J.Ajayi         4         4         10         0         0.0         0         0         0.0         0 <td></td> <td></td> <td></td> <td></td> <td></td> <td></td> <td></td> <td></td> <td></td> <td>ett</td> <td></td> <td></td> <td></td> <td></td> <td></td> <td></td> <td></td> <td></td>										ett								
L Carroo     8     6     48     8.0     14     0     N.Boyle     4     4     29     7.3     12     0       K.Stilis     10     5     65     33     6.6     44     0     N.Boyle     2     3     3     10     27     34     11       J.Alpyi     4     4     18     4.5     6     0     B.Watson     4     2     6     3.0     4     1       AFasano     2     2     11     5.5     7     0     J.Allen     3     1     2     2.0     2.0     0     0       J.Morati     2     0     0.0     0 <td>Total</td> <td>44</td> <td>25</td> <td>176</td> <td>3/25</td> <td>0</td> <td>28 2</td> <td>47.2</td> <td>Total</td> <td></td> <td></td> <td>22</td> <td>13</td> <td>121</td> <td>0/0</td> <td>2</td> <td>34 0</td> <td>104.5</td>	Total	44	25	176	3/25	0	28 2	47.2	Total			22	13	121	0/0	2	34 0	104.5
K.S018     10     5     65     13.0     28     0     A.Colins     5     3     5.0     7.7     7.4     1       J.Landry     12     5     33     6.6     1.0     A.Colins     2     2     30     15.0     27     0       JAjayi     4     4     18     4.5     6     0     B.Watson     3     1     2     2.0     2.0     0     0       J.Tomas     2     1     1.5     7     0     J.Romat     1     1     1.0     1.0     0     0       J.Tomats     2     0     0     0     0     0     0     0     0     0     0     0       J.Grant     2     0	PASS RECEIVING		TAR	REC	YDS	AVG	LG	TD	PASS	RECE	IVING		TAR	REC	YDS	AVG	LG	TD
1.1.andry125336.6140A.Collins2223015.02701.Aipar44184.560B.Watcon4263.0411AFasano22115.570J.Allen111110100J.Thomas3221.03.09P.Ricard11110000D.Williams201.00.00000000101111010Corat10000000011111010Corat110000000111<			8	6	48												12	0
JAjayi       4       4       4       4       4       4       5       6       0       B.Watson       4       2       6       3.0       4       1         AFasano       2       1       5.5       7       0       J.Allen       3       1       1       1.0       1       1.0       1       1.0       1       1.0       1       1.0       1.0       0       0.0       0       0       0       0.0       0       0       0.0       0.0       0       0.0				5				0									-	1
AF samo2215.570NNN111								0										0
J. Thomas3221030P.Ricar111110000D.Williams21-1000 <td></td>																		
D.Williams J.Grant21-1.0-1.000.0 <t< td=""><td></td><td></td><td></td><td></td><td></td><td></td><td></td><td></td><td></td><td></td><td></td><td></td><td></td><td></td><td></td><td></td><td></td><td></td></t<>																		
J.Grant K.Drake2000.00.000Total100.0000002113129.3342InterceptionsNoVDVDVD280Total21131219.3342InterceptionsNOVDVDVDVDVD100000111063.063.063.063.01TotalVDVD00000TotalVD115050.050.01TotalVDVDNC </td <td></td>																		
KLPake         1         0         0         0         0         0         0         70         28         0         Total         Total         121         131         121         9.3         34         2           INTERCEPTIONS         V         NO         VDS         AVG         I <td></td> <td></td> <td></td> <td></td> <td></td> <td></td> <td></td> <td></td> <td>B.Perr</td> <td>iman</td> <td></td> <td></td> <td>2</td> <td>0</td> <td>0</td> <td>0.0</td> <td>0</td> <td>0</td>									B.Perr	iman			2	0	0	0.0	0	0
Total     44     25     176     7.0     28     0     Total     21     13     121     9.3     34     2       INTERCEPTIONS     NO     VDS     AVG     LG     TD     INTERCEPTIONS     NO     VDS     AVG     LG     TD       Total     0     0     0     0     0     0     0     1     63     63.0     63     1       Total     0     0     0     0     0     0     0     1     1     55     50.0     1       PUNTING     NO     VDS     AVG     RET     TB     IN20     LG     PUNTING     NO     VDS     AVG     RET     NO     IN3     34     2       MLHaack     8     328     41.0     39.9     0     0     70     70     70.5     225     45.0     44.0     0     4     55       PUNT RETURNS     NO     YDS     AVG     REC     LG     TD     LWebb     2     70.0     20.0     4.0     0       J.Candr     1     1     10     0     0     0     0     0     0     0     0     0     0     0     0       J.Candr <td< td=""><td></td><td></td><td></td><td></td><td></td><td></td><td></td><td></td><td></td><td></td><td></td><td></td><td></td><td></td><td></td><td></td><td></td><td></td></td<>																		
INTERCEPTIONSNOYDSAVGLGTDINTERCEPTIONSNOYDSAVGLGITotal0000000101163631Total00000010101163631Total0VDSAVGNCNCVDAVGNC111 <td></td>																		
$ \begin{array}{ c c c c c c c c c c c c c c c c c c c$	Total		44	25	176	7.0	28	0	Total				21	13	121	9.3	34	2
Total     NO     VO     VO     0     0     0     1     1     5     50     50     1       PUNTINC     NO     VD     VD     VO     VI     TB     VI     LO     VI     VII     VII   <	INTERCEPTIONS			NO	YDS	AVG	LG	TD	INTE	RCEP	TIONS			NO	YDS	AVG	LG	TD
Total00000Total1211356.632PUNTINGNOVDSAVGNO <td></td> <td></td> <td></td> <td></td> <td></td> <td></td> <td></td> <td></td> <td>C.Mos</td> <td>ley</td> <td></td> <td></td> <td></td> <td>1</td> <td></td> <td></td> <td>63</td> <td>1</td>									C.Mos	ley				1			63	1
PUNTING         NO         VDS         AVG         NET         TB         IN20         LG           M.Haack         8         328         41.0         39.9         0         0         50         5         25         45.0         44.0         0         4         55           PUNT RETURNS         NO         YDS         AVG         FC         LG         TD         PUNT RETURNS         NO         YDS         AVG         FC         LG         TD         PUNT RETURNS         AVG         FC         LG         TD         PUNT RETURNS         NO         YDS         AVG         FC         LG         D         PUNT RETURNS         AVG         FC         LG         G         MUNT RETURNS         AVG         FD         LG         G         G         G         G         G         D         G <t< td=""><td></td><td></td><td></td><td></td><td></td><td></td><td></td><td></td><td>J.Smit</td><td>:h</td><td></td><td></td><td></td><td></td><td></td><td></td><td></td><td></td></t<>									J.Smit	:h								
$ \begin{array}{c ccccccccccccccccccccccccccccccccccc$	Total			0	0	0	0	0	Total					2	113	56.5	63	2
Total832841.039.90050Total522545.044.00455PUNT RETURNSNOYDSAVGFCLGTDLWINOYDSAVGFCLGTDJ.Gand144.0040401.02.03.5370J.Grant111.00.0106.06.06.01.12.01.02.01.00.00[DOUNDE]200.00.0000000.0 </td <td>PUNTING</td> <td>NO</td> <td>YDS</td> <td>AVG</td> <td>NET</td> <td>ТВ</td> <td>IN20</td> <td>LG</td> <td>PUNT</td> <td>ING</td> <td></td> <td>NO</td> <td>YDS</td> <td>AVG</td> <td>NET</td> <td>ТВ</td> <td>IN20</td> <td>LG</td>	PUNTING	NO	YDS	AVG	NET	ТВ	IN20	LG	PUNT	ING		NO	YDS	AVG	NET	ТВ	IN20	LG
PUNT RETURNS         NO         YDS         AVG         FC         LG         TD         PUNT RETURNS         NO         YDS         AVG         FC         LG         TD           J.Landry         1         4         4.0         0         4         0         LWebb         2         7         3.5         3         7         0           J.Grant         1         10         0.0         0         0         G.Whalen         1         2         2.0         1         2         0										n								
J.Landry         1         4         4.0         0         4         0         L.Webb         2         7         3.5         3         7         0           J.Grant         1         1         1.0         0         1         0         G.Webb         1         2         2.0         1         2         0           [DOWNED]         1         0         0.0         0	Total	8	328	41.0	39.9	0	0	50	Total			5	225	45.0	44.0	0	4	55
$\begin{array}{cccccccccccccccccccccccccccccccccccc$	PUNT RETURNS		NO	YDS	AVG	FC	LG	TD	PUNT	RETI	JRNS		NO	YDS	AVG	FC	LG	TD
$\begin{array}{c c c c c c c c c c c c c c c c c c c $	•		1	4		0	4	0					2			3		0
$\begin{array}{c c c c c c c c c c c c c c c c c c c $			1	1	1.0	0	1	0					1	2	2.0	1	2	0
Total       2       5       2.5       0       4       0       Total       3       9       3.0       4       7       0         KICKOFF RETURNS       NO       YDS       AVG       FC       LG       TD       KICKOFF RETURNS       NO       YDS       AVG       FC       LG       TD         K.Drake       1       15       15.0       0       15       0       B.Rainey       1       26       26.0       0       26       0         Total       1       15       15.0       0       15       0       B.Rainey       1       26       26.0       0       26       0         Total       1       15       15.0       0       15       0       Total       1       26       26.0       0       26       0         Miami Dolphins       FUM       LOST       OWN-REC       YDS       TD       FORCED       OPP-REC       YDS       TD       OUT-BS         Total       -       FUM       LOST       OWN-REC       YDS       TD       FORCED       OPP-REC       YDS       TD       OUT-BS         Ribitioner Ravens       FUM       LOST       OWN-REC       YDS<				0				0	[OUT	OF BC	UNDS]		1	0	0.0	0	0	0
KICKOFF RETURNS       NO       YDS       AVG       FC       LG       TD       KICKOFF RETURNS       NO       YDS       AVG       FC       LG       TD         K.Drake       1       15       15.0       0       15       0       B.Rainey       1       26       26.0       0       26       0         [TOUCHBACK]       7       0       0.0       0									<b>-</b>								_	
K.Drake       1       15       15.0       0       15       0       B.Rainey       1       26       26.0       0       26       0         [TOUCHBACK]       7       0       0.0       0							4	0										0
[TOUCHBACK]       7       0       0.0       0									-		ETURNS							
Total       1       15       15.0       0       15.0       0       Total       1       26       26.0       0       26       0         Miami Dolphins FUMBLES       FUMBLES       FUM       LOST       OWN-REC       YDS       TD       FORCED       OPP-REC       YDS       TD       OUT-BDS         Total       0 <td></td> <td></td> <td></td> <td></td> <td></td> <td></td> <td></td> <td></td> <td>B.Rair</td> <td>ney</td> <td></td> <td></td> <td>1</td> <td>26</td> <td>26.0</td> <td>0</td> <td>26</td> <td>0</td>									B.Rair	ney			1	26	26.0	0	26	0
Miami Dolphins FUMBLESFUMLOSTOWN-RECYDSTDFORCEDOPP-RECYDSTDOUT-BDSTotal000000000000Baltimore Ravens FUMBLESFUMLOSTOWN-RECYDSTDFORCEDOPP-RECYDSTDOUT-BDSR.Mallett10000000000C.Moore00101000000									Total				1	26	26.0	0	26	0
FUMBLESFUMLOSTOWN-RECYDSTDFORCEDOPP-RECYDSTDOUT-BDSTotal000000000000Baltimore Ravens FUMBLESFUMLOSTOWN-RECYDSTDFORCEDOPP-RECYDSTDOUT-BDSR.Mallett10000000000C.Moore00101000000			1	15	15.0	U	15	U	TOLAI				1	20	20.0	0	20	U
Total0000000000Baltimore Ravens FUMBLESFUMLOSTOWN-RECYDSTDFORCEDOPP-RECYDSTDOUT-BDSR.Mallett10000000000C.Moore00101000000		nins			EUM					тп			DEC	VDC	тп		BDC	
Baltimore Ravens FUMBLESFUMLOSTOWN-RECYDSTDFORCEDOPP-RECYDSTDOUT-BDSR.Mallett10000000000C.Moore001010000000												UFF				001-		
FUMBLESFUMLOSTOWN-RECYDSTDFORCEDOPP-RECYDSTDOUT-BDSR.Mallett10000000000C.Moore001010100000		avone			Ľ	,	0	U	, 0	U	0		U	0	U		U	
C.Moore 0 0 1 0 1 0 0 0 0 0					FUM	LOS	ГО	WN-REC	YDS	TD	FORCED	OPP	-REC	YDS	TD	OUT-	BDS	
	R.Mallett				1		0	C	) 0	0	0		0	0	0		0	
Total 1 0 1 0 1 0 0 0 0 0	C.Moore				C	)	0	1	. 0	1	0		0	0	0		0	
	Total				1		0	1	. 0	1	0		0	0	0		0	

# **Final Team Statistics**

	Visitor Dolphins	Home Ravens
TOTAL FIRST DOWNS	13	19
By Rushing	3	9
By Passing	9	7
By Penalty	1	3
THIRD DOWN EFFICIENCY	4-15-27%	3-13-23%
FOURTH DOWN EFFICIENCY	0-2-0%	0-0-0%
TOTAL NET YARDS	196	295
Total Offensive Plays (inc. times thrown passing)	66	62
Average gain per offensive play	3.0	4.8
NET YARDS RUSHING	45	174
Total Rushing Plays	19	40
Average gain per rushing play	2.4	4.4
Tackles for a loss-number and yards	6-14	3-3
NET YARDS PASSING	151	121
Times thrown - yards lost attempting to pass	3-25	0-0
Gross yards passing	176	121
PASS ATTEMPTS-COMPLETIONS-HAD INTERCEPTED	44-25-2	22-13-0
Avg gain per pass play (inc.# thrown passing)	3.2	5.5
KICKOFFS Number-In End Zone-Touchbacks	1-1-0	8-7-7
PUNTS Number and Average	8-41.0	5-45.0
Had Blocked	0	0
FGs - PATs Had Blocked	0-0	1-0
Net Punting Average	39.9	44.0
TOTAL RETURN YARDAGE (Not Including Kickoffs)	5	122
No. and Yards Punt Returns	2-5	3-9
No. and Yards Kickoff Returns	1-15	1-26
No. and Yards Interception Returns	0-0	2-113
PENALTIES Number and Yards	7-43	5-40
FUMBLES Number and Lost	0-0	1-0
TOUCHDOWNS	0	5
Rushing	0	0
Passing	0	2
Interceptions	0	2
Fumbles	0	1
EXTRA POINTS Made-Attempts	0-0	4-5
Kicking Made-Attempts	0-0	4-4
Passing Made-Attempts	0-0	0-1
FIELD GOALS Made-Attempts	0-1	2-3
RED ZONE EFFICIENCY	0-0-0%	2-2-100%
GOAL TO GO EFFICIENCY	0-0-0%	2-2-100%
SAFETIES	0	0
FINAL SCORE	0	40
TIME OF POSSESSION	28:46	31:14

# **Ball Possession And Drive Chart**

**Miami Dolphins** 

#	Time Recd	Time Lost	-	How Ball Obtained	Drive Began	# Play	Yds Gain	Yds Pen	Net Yds	1st Down	Last Scrm	How Given Up
1	15:00	12:18	2:42	Kickoff	MIA 25	5	25	-5	20	1	MIA 45	Punt
2	10:03	9:09	0:54	Punt	MIA 9	3	-3	0	-3	0	MIA 6	Punt
3	8:19	7:25	0:54	Kickoff	MIA 25	3	-2	0	-2	0	MIA 23	Punt
4	5:23	1:07	4:16	Punt	MIA 16	6	18	0	18	1	MIA 34	Punt
5	13:16	11:50	1:26	Kickoff	MIA 25	3	4	0	4	0	MIA 29	Punt
6	8:02	5:00	3:02	Kickoff	MIA 16	9	52	0	52	3	BLT 32	Missed FG
7	1:56	1:05	0:51	Kickoff	MIA 25	3	5	0	5	0	MIA 30	Punt
8	0:26	0:00	0:26	Punt	MIA 33	1	-12	0	-12	0	MIA 33	End of Half
9	12:11	10:41	1:30	Punt	MIA 9	3	5	0	5	0	MIA 14	Punt
10	7:37	6:17	1:20	Missed FG	MIA 36	3	0	-5	-5	0	MIA 31	Punt
11	2:59	14:15	3:44	Punt	MIA 17	10	49	0	49	4	BLT 34	Interception
12	14:15	11:23	2:52	Kickoff	MIA 25	7	13	0	13	1	MIA 43	Downs
13	6:39	4:28	2:11	Kickoff	MIA 25	4	21	0	21	1	MIA 46	Interception
14	4:28	1:50	2:38	Kickoff	MIA 25	7	21	15	36	2	BLT 39	Downs

(311) Average MIA 22

Ba	altimore	Ravens									
#	Time Recd	Time Lost	Time How Ball Poss Obtained	Drive Began	# Play	Yds Gain	Yds Pen	Net Yds	1st Down	Last Scrm	How Given Up
1	12:18	10:03	2:15 Punt	BLT 21	5	16	0	16	1	BLT 37	Punt
2	9:09	8:19	0:50 Punt	MIA 40	3	40	0	40	1	MIA 34	Touchdown
3	7:25	5:23	2:02 Punt	BLT 28	3	9	0	9	0	BLT 37	Punt
4	1:07	13:16	2:51 Punt	BLT 28	7	35	0	35	2	MIA 37	Field Goal
5	11:50	8:02	3:48 Punt	BLT 40	8	35	-5	30	2	MIA 30	Field Goal
6	5:00	1:56	3:04 Missed FG	BLT 40	8	54	6	60	4	* MIA 2	Touchdown
7	1:05	0:26	0:39 Punt	BLT 29	3	7	-5	2	0	BLT 31	Punt
8	15:00	12:11	2:49 Kickoff	BLT 23	6	25	0	25	2	BLT 48	Punt
9	10:41	7:37	3:04 Punt	BLT 37	7	20	15	35	2	MIA 28	Missed FG
10	6:17	2:59	3:18 Punt	BLT 16	4	27	0	27	1	BLT 43	Punt
11	11:23	6:39	4:44 Downs	MIA 38	8	31	7	38	4	* MIA 1	Touchdown
12	1:50	0:00	1:50 Downs	BLT 39	3	-3	0	-3	0	BLT 37	End of Game

(423) Average BLT 35

#### \* inside opponent's 20

Time of	Possession by Quarter	1st	2nd	3rd	4th	от	Total
Visitor	Miami Dolphins	8:46	5:45	5:49	8:26		28:46
Home	Baltimore Ravens	6:14	9:15	9:11	6:34		31:14
Kickoff	Drive NoStart Average	Dolphins: 8 -	MIA 24	I	Ravens: 1 - I	BLT 23	

# **Final Defensive Statistics**

Miami Dolphins			Re	egular	Defens	ive Pl	ays					S	pecial <sup>·</sup>	Team	S			Misc		
	TKL	AST	СОМВ	SK	/ YDS	TFL	Q	IN	PD	FF	FR	TKL	AST	FF	FR	BL	TKL	AST	FF	FR
L.Timmons	8	5	13	0	0	0	0	0	0	0	0	0	0	0	0	0	0	0	0	0
K.Alonso	8	1	9	0	0	0	0	0	0	0	0	0	0	0	0	0	0	0	0	0
R.Jones	3	3	6	0	0	0	0	0	0	0	0	0	0	0	0	0	0	0	0	0
R.Maualuga	5	0	5	0	0	1	0	0	0	0	0	0	0	0	0	0	0	0	0	0
N.Suh	3	1	4	0	0	1	0	0	0	0	0	0	0	0	0	0	0	0	0	0
D.Godchaux	2	2	4	0	0	0	0	0	0	0	0	0	0	0	0	0	0	0	0	0
M.Thomas	2	1	3	0	0	0	0	0	1	0	0	1	0	0	0	0	0	0	0	0
C.Allen	2	0	2	0	0	0	0	0	0	0	0	1	0	0	0	0	0	0	0	0
X.Howard	1	1	2	0	0	0	0	0	0	0	0	0	0	0	0	0	0	0	0	0
C.Wake	0	2	2	0	0	0	1	0	0	0	0	0	0	0	0	0	0	0	0	0
C.Harris	1	0	1	0	0	0	1	0	0	0	0	0	0	0	0	0	0	0	0	0
W.Hayes	1	0	1	0	0	1	1	0	0	0	0	0	0	0	0	0	0	0	0	0
C.Tankersley	1	0	1	0	0	0	0	0	1	0	0	0	0	0	0	0	0	0	0	0
J.Phillips	1	0	1	0	0	0	0	0	0	0	0	0	0	0	0	0	0	0	0	0
V.Taylor	0	1	1	0	0	0	0	0	0	0	0	0	0	0	0	1	0	0	0	0
T.Fede	0	1	1	0	0	0	0	0	0	0	0	0	0	0	0	0	0	0	0	0
M.Hull	0	0	0	0	0	0	0	0	0	0	0	1	0	0	0	0	0	0	0	0
Total	38	18	56	0	0	3	3	0	2	0	0	3	0	0	0	1	0	0	0	0

### TKL = Tackle AST = Assist COMB = Combined QH=QB Hit IN = Interception PD = Pass Defense FF = Forced Fumble FR = Fumble Recovery

Baltimore Ravens			R	egular	Defens	ive Pl	ays					S	pecial <sup>-</sup>	Геат	S			Misc		
	TKL	AST	СОМВ	SK	/ YDS	TFL	QH	IN	PD	FF	FR	TKL	AST	FF	FR	BL	TKL	AST	FF	FR
B.Carr	7	0	7	0	0	0	0	0	0	0	0	0	0	0	0	0	0	0	0	0
L.Webb	5	0	5	0	0	1	0	0	0	0	0	0	0	0	0	0	0	0	0	0
J.Smith	4	0	4	0	0	0	0	1	3	0	0	0	0	0	0	0	0	0	0	0
M.Humphrey	4	0	4	0	0	0	0	0	1	0	0	0	0	0	0	0	0	0	0	0
B.Williams	4	0	4	0	0	3	0	0	0	0	0	0	0	0	0	0	0	0	0	0
C.Mosley	3	1	4	0.5	6	1	2	1	1	0	0	0	0	0	0	0	0	0	0	0
T.Jefferson	3	0	3	0	0	1	1	0	0	0	0	0	0	0	0	0	0	0	0	0
E.Weddle	3	0	3	0	0	0	0	0	0	0	0	0	0	0	0	0	0	0	0	0
P.Onwuasor	3	0	3	0	0	0	0	0	0	0	0	0	0	0	0	0	0	0	0	0
A.Levine Sr.	2	0	2	1	8	1	1	0	0	0	0	0	0	0	0	0	0	0	0	0
M.Judon	2	0	2	0	0	2	0	0	0	0	0	0	0	0	0	0	0	0	0	0
M.Pierce	2	0	2	0	0	0	0	0	0	0	0	0	0	0	0	0	0	0	0	0
T.Bowser	1	0	1	1	5	1	1	0	1	0	0	1	0	0	0	0	0	0	0	0
T.Suggs	1	0	1	0	0	1	0	0	1	0	0	0	0	0	0	0	0	0	0	0
C.Wormley	1	0	1	0	0	0	0	0	0	0	0	0	0	0	0	0	0	0	0	0
C.Davis	1	0	1	0	0	0	0	0	0	0	0	0	0	0	0	0	0	0	0	0
Z.Smith	0	1	1	0.5	6	0	1	0	0	0	0	0	0	0	0	0	0	0	0	0
W.Henry	0	0	0	0	0	0	1	0	0	0	0	0	0	0	0	0	0	0	0	0
V.Mayle	0	0	0	0	0	0	0	0	0	0	0	1	0	0	0	0	0	0	0	0
J.Allen	0	0	0	0	0	0	0	0	0	0	0	1	0	0	0	0	0	0	0	0
C.Moore	0	0	0	0	0	0	0	0	0	0	0	0	0	0	0	0	0	0	0	1
Total	46	2	48	3	25	11	7	2	7	0	0	3	0	0	0	0	0	0	0	1

# 10/26/2017 at M&T Bank Stadium

# **First Half Summary**

		Р	ERIOD SCORES		TIME OF POSSESSION		
Dolphins			0 0 = 0	Dolphins	14:31		
Ravens			7 13 = 20	Ravens	15:29		
				——————————————————————————————————————			
Team	Qtr	Time	Play Description (Extra P	oint) (Drive Info)		Visitor	Home
Ravens	1	8:19	J.Maclin 34 yd. pass from J.	Flacco (J.Tucker kick) (3-40, 0:5	i0)	0	7
Ravens	2	13:16	J.Tucker 55 yd. Field Goal (2	7-35, 2:51)		0	10
Ravens	2	8:02	J.Tucker 48 yd. Field Goal (8	3-30, 3:48)		0	13
Ravens	2	1:56	B.Watson 2 yd. pass from R	Mallett (J.Tucker kick) (8-60, 3:	04)	0	20
					Miami Dolphins	Baltimore R	avens
TOTAL FIRS	ST DOWN	S			5		10
First Do	owns Rus	hing-Pase	sing-by Penalty		1 - 4 - 0	3 -	- 6 - 1
THIRD DOW	N EFFICI	ENCY			1-8-13%	2-8	-25%
TOTAL NET	YARDS				87		196
Total C	ffensive F	Plays			32		35
NET YARDS	RUSHIN	G			24		93
NET YARDS	PASSIN	G			63		103
Gross `	Yards Pas	sing			83		103
Times	thrown-ya	rds lost a	ttempting to pass		2-20		0-0
Pass Attem	pts-Comp	letions-H	lad Intercepted		20 - 10 - 0	16 -	11 - 0
Punts-Numb	per and A	verage			6 - 38.2	:	3 - 46
Penalties-N	umber an	d Yards			2 - 11	:	2 - 10
Fumbles-Nu	imber and	d Lost			0 - 0		0 - 0
Red Zone E	fficiency				0-0-0%	1-1-	100%
Average Dri	ve Start				MIA 22	В	LT 35

Miami Dolphins										Baltimore Ravens													
RUSHING			ATT	YDS	AV	G	LG		TD	R	USH	NG					ATT	YD	5	AVG	6	LG	TD
J.Ajayi			10	24	2.	4	21		0	A	.Collir	S					10	6	0	6.0	)	19	0
										J.	.Allen						8	2	4	3.0	)	9	0
										J.	Flacco	)					1		9	9.0	)	9	0
Total			10	24	2.	4	21		0	Т	otal						19	9	3	4.9	9	19	0
PASSING	ATT	СМР	YDS	SK/YD	TD	LG	IN		RT	Ρ	ASSI	NG			ATT	СМР	YDS	SK/Y	D 1	٢D	LG	IN	RT
M.Moore	20	10	83	2/20	0	28	0	6	1.0	J.	Flacco	)			15	10	101	0	/0	1	34	0	107.9
										R	.Malle	tt			1	1	2	0	/0	1	2	0	118.8
Total	20	10	83	2/20	0	28	0	6	1.0	Т	otal				16	11	103	0	/0	2	34	0	125.8
PASS RECEIVING		TAR	REC	YDS	AV	G	LG		TD	Р	ASS	RECE	IVING	3		TAR	REC	YD	5	AVG	5	LG	TD
L.Carroo		4	3	31	10.	3	14		0	J.	.Maclii	ı				4	3	5	3	17.7	7	34	1
K.Stills		4	2	48	24.	0	28		0	Α	.Collir	S				2	2	3	0	15.0	)	27	0
J.Thomas		2	2	2	1.	0	3		0	Ν	.Boyle	9				2	2	1	1	5.5	5	6	0
A.Fasano		1	1	7	7.	0	7		0	В	.Wats	on				3	2		6	3.0	C	4	1
D.Williams		2	1	-1	-1.	0	-1		0	J.	Allen					3	1		2	2.0	C	2	0
J.Landry		6	1	-4	-4.	0	-4		0	Ρ	.Ricar	d				1	1		1	1.0	C	1	0
J.Grant		1	0	0	0.	0	0		0														
Total		20	10	83	8.	3	28		0	Т	otal					15	11	10	3	9.4	4	34	2
Miami Dolphins				Regu	lar D	efen	sive	Pla	ys					Sp	ecial	Teams				Μ	lisc		
	ТК	L AST	CON	4B S	БК /	YDS	S TFI	L	Q	IN	PD	FF	FR	TKL	AS	T FF	FR	BL	TKL	A	ST	FF	FR
L.Timmons		4 3		7	0		0	0	0	0	0	0	0	0		0 0	0	0	C	)	0	0	0
K.Alonso		5 1		6	0		0	0	0	0	0	0	0	0		0 0	0	0	C	)	0	0	0
R.Maualuga		3 0	1	3	0		0	1	0	0	0	0	0	0		0 0	0	0	C	)	0	0	0
R.Jones		2 1		3	0		0	0	0	0	0	0	0	0		0 0	0	0	C	)	0	0	0
Total	1	.4 5		19	0	(	D	1	0	0	0	0	0	0		0 0	0	0	0	)	0	0	0

# **First Half Summary**

Baltimore Ravens			R	egular	Defens	ive Pla	ays					S	pecial <sup>·</sup>	Team	IS			Misc		
	TKL	AST	СОМВ	SK	/ YDS	TFL	QH	IN	PD	FF	FR	TKL	AST	FF	FR	BL	TKL	AST	FF	FR
L.Webb	4	0	4	0	0	1	0	0	0	0	0	0	0	0	0	0	0	0	0	0
B.Carr	2	0	2	0	0	0	0	0	0	0	0	0	0	0	0	0	0	0	0	0
M.Humphrey	2	0	2	0	0	0	0	0	0	0	0	0	0	0	0	0	0	0	0	0
M.Judon	2	0	2	0	0	2	0	0	0	0	0	0	0	0	0	0	0	0	0	0
Total	10	0	10	0	0	3	0	0	0	0	0	0	0	0	0	0	0	0	0	0

#### **Play By Play**

### **First Quarter**

10/26/2017

P2

BLT wins the coin toss and elects to defer. MIA elects to Receive, and BLT elects to defend the east goal.
--

J.Tucker kicks 65 yards from BLT 35 to end zone, Touchback.

J. I deker kicks 05 y	and nom BET 55 to the zone, Touchback.	
Miami Dolphins at	15:00	
1-10-MIA 25	(15:00) PENALTY on MIA-L.Tunsil, False Start, 5 yards, enforced at MIA 25 - No Play.	
1-15-MIA 20	(15:00) M.Moore pass incomplete short middle to J.Landry (J.Smith).	
2-15-MIA 20	(14:55) J.Ajayi left guard pushed ob at MIA 41 for 21 yards (E.Weddle).	R1
<u>1-10-MIA 41</u>	(14:18) (Shotgun) J.Ajayi up the middle to MIA 39 for -2 yards (L.Webb).	
2-12-MIA 39	(13:44) M.Moore pass short left to A.Fasano pushed ob at MIA 46 for 7 yards (J.Smith).	
3-5-MIA 46	(13:04) (Shotgun) M.Moore pass short left to J.Thomas to MIA 45 for -1 yards (T.Jefferson).	
4-6-MIA 45	(12:26) (Punt formation) M.Haack punts 34 yards to BLT 21, Center-J.Denney, fair catch by L.Webb.	
<b>Baltimore Ravens</b>	at 12:18	
1-10-BLT 21	(12:18) A.Collins right tackle to BLT 26 for 5 yards (D.Godchaux).	
2-5-BLT 26	(11:42) J.Flacco pass short middle to J.Maclin to BLT 32 for 6 yards (R.Maualuga).	P1
<u>1-10-BLT 32</u>	(11:13) J.Flacco pass incomplete short right to J.Maclin.	
2-10-BLT 32	(11:08) A.Collins right guard to BLT 37 for 5 yards (L.Timmons; D.Godchaux).	
3-5-BLT 37	(10:26) (Shotgun) J.Flacco pass incomplete short right [C.Harris].	
4-5-BLT 37	(10:16) (Punt formation) S.Koch punts 55 yards to MIA 8, Center-M.Cox. J.Grant to MIA 9 for 1 yard (V.Mayle).	
Miami Dolphins at	10:03	
1-10-MIA 9	(10:03) J.Ajayi right guard to MIA 6 for -3 yards (B.Williams).	
2-13-MIA 6	(9:25) (Shotgun) M.Moore pass incomplete short left to J.Grant (T.Suggs). Suggs tips pass at line.	
3-13-MIA 6	(9:21) (Shotgun) M.Moore pass incomplete short right to L.Carroo.	
	Penalty on MIA-J.Landry, Illegal Formation, declined.	
4-13-MIA 6	(9:18) (Punt formation) M.Haack punts 36 yards to MIA 42, Center-J.Denney. G.Whalen to MIA 40 for 2 yards (M.Thomas).	
<b>Baltimore Ravens</b>	at 9:09	
1-10-MIA 40	(9:09) A.Collins right guard to MIA 38 for 2 yards (N.Suh).	
2-8-MIA 38	(8:47) (No Huddle) J.Flacco pass short right to B.Watson to MIA 34 for 4 yards (X.Howard; L.Timmons).	
3-4-MIA 34	(8:25) (No Huddle, Shotgun) J.Flacco pass deep right to J.Maclin for 34 yards, TOUCHDOWN.	P2
	Penalty on MIA-R.Maualuga, Defensive 12 On-field, declined.	
	J.Tucker extra point is GOOD, Center-M.Cox, Holder-S.Koch.	
	MIA 0 BLT 7, 3 plays, 40 yards, 0:50 drive, 6:41 elapsed	
-	ards from BLT 35 to end zone, Touchback.	
Miami Dolphins at	8:19	
1-10-MIA 25	(8:19) (Shotgun) M.Moore pass incomplete deep left to J.Landry.	
2-10-MIA 25	(8:13) J.Ajayi left guard to MIA 23 for -2 yards (T.Suggs).	
	Timeout #1 by BLT at 07:36.	
3-12-MIA 23	(7:36) (Shotgun) M.Moore pass incomplete short middle to K.Stills [T.Jefferson].	
4-12-MIA 23	(7:33) (Punt formation) M.Haack punts 49 yards to BLT 28, Center-J.Denney, fair catch by G.Whalen.	
<b>Baltimore Ravens</b>	at 7:25	

1-10-BLT 28 (7:25) J.Flacco pass short middle to A.Collins to BLT 31 for 3 yards (L.Timmons) [W.Hayes].

- 2-7-BLT 31 (6:50) A.Collins left end pushed ob at BLT 36 for 5 yards (L.Timmons).
- (6:12) J.Flacco pass short right to P.Ricard to BLT 37 for 1 yard (K.Alonso). 3-2-BLT 36
- 4-1-BLT 37 (5:33) (Punt formation) S.Koch punts 47 yards to MIA 16, Center-M.Cox, out of bounds.

Miami Dolphins at 5:23

-	
1-10-MIA 16	(5:23) (Shotgun) J.Ajayi left guard to MIA 20 for 4 yards (P.Onwuasor).
2-6-MIA 20	(4:42) J.Ajayi left tackle to MIA 21 for 1 yard (C.Wormley).
3-5-MIA 21	(3:59) (Shotgun) M.Moore pass deep right to K.Stills to MIA 41 for 20 yards (M.Humphrey).
<u>1-10-MIA 41</u>	(3:20) (Shotgun) M.Moore pass short left to J.Landry to MIA 37 for -4 yards (M.Judon).
2-14-MIA 37	(2:36) (Shotgun) J.Ajayi left guard to MIA 42 for 5 yards (L.Webb).
3-9-MIA 42	(1:54) (Shotgun) M.Moore sacked at MIA 34 for -8 yards (A.Levine Sr.).
4-17-MIA 34	(1:15) (Punt formation) M.Haack punts 38 yards to BLT 28, Center-J.Denney, fair catch by L.Webb.

1-10-BLT 28	(1:07) A.Collins right guard to BLT 47 for 19 yards (C.Tankersley).												
<u>1-10-BLT 47</u>	(:29) A.Collins right	right guard to MIA 47 for 6 yards (C.Wake; T.Fede).											
END OF QUARTER	OF QUARTER Time First Downs							Efficie	Efficiencies				
		Score	Poss	R	Р	Х	Т	3 Down	4 Down				
Miami Dolphins		0	8:46	1	1	0	2	1/5	0/0				
<b>Baltimore Ravens</b>		7	6:14	1	2	0	3	1/3	0/0				

Baltimore Ravens at 1:07

Play By Play	Second Quarter	10/26/201
Baltimore Ravens co	ontinued.	
2-4-MIA 47	(15:00) J.Allen right guard to MIA 38 for 9 yards (K.Alonso; R.Jones). MIA-N.Allen was injured during the play.	R4
<u>1-10-MIA 38</u>	(14:37) J.Allen right guard to MIA 39 for -1 yards (W.Hayes).	
2-11-MIA 39	(14:04) J.Flacco pass short right to J.Allen pushed ob at MIA 37 for 2 yards (X.Howard).	
3-9-MIA 37	(13:27) (Shotgun) J.Flacco pass incomplete short right to J.Allen.	
4-9-MIA 37	(13:21) J.Tucker 55 yard field goal is GOOD, Center-M.Cox, Holder-S.Koch.	
	MIA 0 BLT 10, 7 plays, 35 yards, 2:51 drive, 1:44 elapsed	
J.Tucker kicks 65 ya	ards from BLT 35 to end zone, Touchback.	
Miami Dolphins at	13:16	
1-10-MIA 25	(13:16) J.Ajayi left guard to MIA 26 for 1 yard (C.Davis).	
2-9-MIA 26	(12:42) (Shotgun) M.Moore pass short middle to J.Thomas to MIA 29 for 3 yards (L.Webb).	
3-6-MIA 29	(12:04) (Shotgun) M.Moore pass incomplete short left to D.Williams.	
4-6-MIA 29	(11:59) (Punt formation) M.Haack punts 31 yards to BLT 40, Center-J.Denney, out of bounds.	
Baltimore Ravens	at 11:50	
1-10-BLT 40	(11:50) (Shotgun) J.Flacco pass short right to N.Boyle pushed ob at BLT 46 for 6 yards (L.Timmons).	
2-4-BLT 46	(11:19) J.Flacco pass short middle to N.Boyle to MIA 49 for 5 yards (J.Phillips).	P
<u>1-10-MIA 49</u>	(10:41) (Shotgun) A.Collins left tackle to MIA 48 for 1 yard (K.Alonso).	
2-9-MIA 48	(10:02) A.Collins right guard pushed ob at MIA 35 for 13 yards (R.Jones).	Re
<u>1-10-MIA 35</u>	(9:28) (Shotgun) J.Allen up the middle to MIA 31 for 4 yards (R.Maualuga).	
2-6-MIA 31	(8:53) J.Flacco pass incomplete short left to J.Allen (C.Tankersley). Tankersley knocks down pass in backfield.	
3-6-MIA 31	(8:49) (Shotgun) PENALTY on BLT-R.Stanley, False Start, 5 yards, enforced at MIA 31 - No Play.	
3-11-MIA 36	(8:49) J.Allen left guard to MIA 30 for 6 yards (K.Alonso).	
4-5-MIA 30	(8:07) (Field Goal formation) J.Tucker 48 yard field goal is GOOD, Center-M.Cox, Holder-S.Koch.	
	MIA 0 BLT 13, 8 plays, 30 yards, 3:48 drive, 6:58 elapsed	
J.Tucker kicks 64 ya	ards from BLT 35 to MIA 1. K.Drake to MIA 16 for 15 yards (T.Bowser).	
Miami Dolphins at	8:02, (1st play from scrimmage 7:56)	
1-10-MIA 16	(7:56) M.Moore pass incomplete short left to J.Landry.	
2-10-MIA 16	(7:52) M.Moore pass short right to L.Carroo to MIA 27 for 11 yards (L.Webb).	P3
<u>1-10-MIA 27</u>	(7:11) (Shotgun) J.Ajayi up the middle to MIA 27 for no gain (M.Pierce).	
2-10-MIA 27	(6:33) M.Moore pass short middle to L.Carroo to MIA 41 for 14 yards (B.Carr).	P2
<u>1-10-MIA 41</u>	(5:52) M.Moore pass deep right to K.Stills to BLT 31 for 28 yards (B.Carr).	P
	Penalty on BLT-B.Carr, Defensive Pass Interference, declined.	
<u>1-10-BLT 31</u>	(5:34) M.Moore pass incomplete deep left to K.Stills (J.Smith).	
2-10-BLT 31	(5:28) (Shotgun) M.Moore pass incomplete short right to J.Landry.	
3-10-BLT 31	(5:25) (Shotgun) M.Moore pass short right to D.Williams to BLT 32 for -1 yards (C.Mosley).	
4-11-BLT 32	(5:05) (Field Goal formation) C.Parkey 50 yard field goal is No Good, Wide Right, Center-J.Denney, Holder-M.Haack.	
Baltimore Ravens :	at 5:00	
1-10-BLT 40	(5:00) J.Flacco pass short middle to J.Maclin to MIA 47 for 13 yards (R.Jones).	Р
1-10-MIA 47	(4:41) (No Huddle) J.Flacco pass short left to A.Collins to MIA 20 for 27 yards (K.Alonso) [C.Wake].	P
1-10-MIA 20	(3:59) J.Flacco pass incomplete short right to B.Watson (M.Thomas).	
2-10-MIA 20	(3:54) J.Allen up the middle to MIA 20 for no gain (D.Godchaux; N.Suh).	
3-10-MIA 20	(3:14) (Shotgun) J.Flacco scrambles right end to MIA 11 for 9 yards (K.Alonso). BLT-J.Flacco was injured during the play.	
	PENALTY on MIA-K.Alonso, Unnecessary Roughness, 6 yards, enforced at MIA 11.	X
1-5-MIA 5	(2:50) Ryan Mallett in at QB for BLT A.Collins left end pushed ob at MIA 1 for 4 yards (C.Allen).	
2-1-MIA 1	(2:20) L.Bowanko reported in as eligible. J.Allen right guard to MIA 2 for -1 yards (R.Maualuga).	
Two-Minute Warnin		
	-	
3-2-MIA 2	(2:00) L.Bowanko reported in as eligible. R.Mallett pass short right to B.Watson for 2 yards, TOUCHDOWN.	P10

J.Tucker kicks 65 yards from BLT 35 to end zone, Touchback.

	What in Dolphing vs Dattinore Ravers at Weer Dark Stautum
Miami Dolphins at 1	:56
1-10-MIA 25	(1:56) (Shotgun) J.Ajayi right guard to MIA 24 for -1 yards (M.Judon).
2-11-MIA 24	(1:22) (No Huddle, Shotgun) M.Moore pass incomplete deep right to J.Landry [C.Mosley].
3-11-MIA 24	(1:18) (Shotgun) M.Moore pass short middle to L.Carroo to MIA 30 for 6 yards (M.Humphrey).
	Timeout #2 by BLT at 01:12.
4-5-MIA 30	(1:12) (Punt formation) M.Haack punts 41 yards to BLT 29, Center-J.Denney. L.Webb to BLT 29 for no gain.
Baltimore Ravens at	1:05
1-10-BLT 29	(1:05) (Shotgun) A.Collins left guard to BLT 29 for no gain (L.Timmons).
	Timeout #1 by MIA at 00:53.
2-10-BLT 29	(:53) (Shotgun) R.Mallett pass short middle to B.Rainey pushed ob at MIA 48 for 23 yards (C.Tankersley).
	PENALTY on BLT-R.Stanley, Illegal Formation, 5 yards, enforced at BLT 29 - No Play.
2-15-BLT 24	(:43) (Shotgun) J.Allen right guard to BLT 30 for 6 yards (C.Wake; L.Timmons).
	Timeout #2 by MIA at 00:38.
3-9-BLT 30	(:38) (Shotgun) J.Allen right guard to BLT 31 for 1 yard (C.Harris).
	Timeout #3 by MIA at 00:34.
4-8-BLT 31	(:34) (Punt formation) S.Koch punts 36 yards to MIA 33, Center-M.Cox, out of bounds.
Miami Dolphins at 0	:26
1-10-MIA 33	(:26) (Shotgun) M.Moore sacked at MIA 21 for -12 yards (sack split by C.Mosley and Z.Smith).
END OF QUARTER	
	Score Poss R P X T 3 Down 4 Down

0 2

3 0

4 1 7

3

0/3

1/5

0/0

0/0

5:45

9:15

0

20

Miami Dolphins

**Baltimore Ravens** 

	Third Quarter	
Play By Play	-	10/26/2017
	ve, and MIA elects to defend the East goal.	
	rards from MIA 35 to BLT -3. B.Rainey to BLT 23 for 26 yards (M.Hull).	
	at 15:00, (1st play from scrimmage 14:54)	D11
1-10-BLT 23	(14:54) A.Collins left guard to BLT 35 for 12 yards (R.Maualuga).	R11
<u>1-10-BLT 35</u>	(14:18) A.Collins right guard to BLT 40 for 5 yards (L.Timmons).	<b>D10</b>
2-5-BLT 40	(13:46) J.Allen left tackle to BLT 47 for 7 yards (R.Maualuga).	R12
<u>1-10-BLT 47</u>	(13:05) (Shotgun) J.Allen right guard to BLT 48 for 1 yard (M.Thomas).	
2-9-BLT 48	(12:34) R.Mallett pass incomplete deep left to B.Perriman.	
3-9-BLT 48	(12:27) (Shotgun) R.Mallett pass incomplete short middle to B.Perriman.	
4-9-BLT 48	(12:23) (Punt formation) S.Koch punts 43 yards to MIA 9, Center-M.Cox, downed by BLT-S.Johnson.	
Miami Dolphins at		
1-10-MIA 9	(12:11) J.Ajayi right guard to MIA 10 for 1 yard (B.Williams).	
2-9-MIA 10	(11:34) (Shotgun) M.Moore pass short right to J.Ajayi to MIA 14 for 4 yards (T.Jefferson).	
3-5-MIA 14	(10:54) (Shotgun) M.Moore pass incomplete short left to J.Thomas.	
4-5-MIA 14	(10:49) (Punt formation) M.Haack punts 49 yards to BLT 37, Center-J.Denney, fair catch by L.Webb.	
Baltimore Ravens		
1-10-BLT 37	(10:41) R.Mallett pass short right to N.Boyle pushed ob at BLT 49 for 12 yards (R.Jones).	P13
<u>1-10-BLT 49</u>	(10:08) A.Collins left tackle to BLT 49 for no gain (K.Alonso).	
	Timeout #1 by BLT at 09:29.	
2-10-BLT 49	(9:29) A.Collins right guard to BLT 49 for no gain (L.Timmons; R.Jones).	
	PENALTY on MIA-N.Suh, Unnecessary Roughness, 15 yards, enforced at BLT 49.	X14
<u>1-10-MIA 36</u>	(9:05) (Shotgun) J.Allen left guard to MIA 34 for 2 yards (L.Timmons).	
2-8-MIA 34	(8:29) (Shotgun) R.Mallett pass incomplete short middle to J.Maclin.	
3-8-MIA 34	(8:20) J.Allen left guard to MIA 28 for 6 yards (N.Suh).	
4-2-MIA 28	(7:43) (Field Goal formation) J.Tucker 46 yard field goal is BLOCKED (V.Taylor), Center-M.Cox, Holder-S.Koch.	
Miami Dolphins at		
1-10-MIA 36	(7:37) (Shotgun) M.Moore pass incomplete short right to K.Stills (T.Bowser).	
2-10-MIA 36	(7:33) (Shotgun) J.Ajayi left tackle to MIA 33 for -3 yards (B.Williams).	
3-13-MIA 33	(6:57) (Shotgun) PENALTY on MIA-L. Tunsil, False Start, 5 yards, enforced at MIA 33 - No Play.	
3-18-MIA 28	(6:35) (Shotgun) M.Moore pass short right to J.Landry pushed ob at MIA 31 for 3 yards (M.Humphrey).	
4-15-MIA 31	(6:27) (Punt formation) M.Haack punts 50 yards to BLT 19, Center-J.Denney. L.Webb to BLT 26 for 7 yards (C.Allen).	
	PENALTY on BLT-T.Bowser, Illegal Block Above the Waist, 10 yards, enforced at BLT 26.	
Baltimore Ravens	at 6:17	
1-10-BLT 16	(6:17) A.Collins left tackle to BLT 35 for 19 yards (K.Alonso).	R15
<u>1-10-BLT 35</u>	(5:36) A.Collins right guard to BLT 38 for 3 yards (L.Timmons).	
2-7-BLT 38	(4:57) J.Allen right tackle to BLT 37 for -1 yards (N.Suh).	
3-8-BLT 37	(4:14) (Shotgun) R.Mallett pass short left to N.Boyle to BLT 43 for 6 yards (K.Alonso).	
4-2-BLT 43	(3:33) (Punt formation) PENALTY on BLT-T.Bowser, False Start, 5 yards, enforced at BLT 43 - No Play.	
4-7-BLT 38	(3:19) (Punt formation) PENALTY on MIA-W.Aikens, Neutral Zone Infraction, 5 yards, enforced at BLT 38 - No Play.	
4-2-BLT 43	(3:08) (Punt formation) S.Koch punts 44 yards to MIA 13, Center-M.Cox. J.Landry to MIA 17 for 4 yards (J.Allen).	
Miami Dolphins at	2:59	
1-10-MIA 17	(2:59) (Shotgun) M.Moore pass short middle to J.Ajayi to MIA 23 for 6 yards (P.Onwuasor).	
2-4-MIA 23	(2:30) (Shotgun) M.Moore pass short right to J.Ajayi to MIA 29 for 6 yards (C.Mosley).	Р6
<u>1-10-MIA 29</u>	(1:59) (No Huddle, Shotgun) M.Moore pass short right to K.Stills pushed ob at MIA 35 for 6 yards (B.Carr).	
2-4-MIA 35	(1:40) (Shotgun) M.Moore pass short middle to K.Stills to MIA 38 for 3 yards (L.Webb).	
3-1-MIA 38	(1:13) (No Huddle, Shotgun) J.Ajayi up the middle to MIA 39 for 1 yard (C.Mosley).	R7
<u>1-10-MIA 39</u>	(:26) (Shotgun) M.Moore pass short middle to L.Carroo to MIA 44 for 5 yards (P.Onwuasor).	
2 5 MTA 44		DO

2-5-MIA 44 (:03) (No Huddle, Shotgun) M.Moore pass short left to L.Carroo to BLT 48 for 8 yards (J.Smith).

P8

	Miami Dolphins vs Baltimore Ravens at M&T Bank Stadiu									
END OF QUARTER		Time	F	irst D	owns		Efficiencies			
	Score	Poss	R	Р	Х	Т	3 Down	4 Down		
Miami Dolphins	0	5:49	1	2	0	3	1/3	0/0		
Baltimore Ravens	20	9:11	3	1	1	5	0/3	0/0		

	Miami Dolphins vs Baltimore Ravens at M&T Bank Stadium	
Play By Play	Fourth Quarter	10/26/2017
Miami Dolphins con	ntinued.	
<u>1-10-BLT 48</u>	(15:00) (Shotgun) M.Moore pass short middle to J.Landry to BLT 34 for 14 yards (B.Carr) [W.Henry].	Р9
<u>1-10-BLT 34</u>	(14:34) (No Huddle, Shotgun) M.Moore pass incomplete deep left to K.Stills.	
2-10-BLT 34	(14:29) (Shotgun) M.Moore pass short right intended for J.Landry INTERCEPTED by C.Mosley at BLT 37. C.Mosley for 63 yards,	
Baltimore Ravens	TOUCHDOWN. at 14:15	
	TWO-POINT CONVERSION ATTEMPT. R.Mallett pass to B.Watson is incomplete. ATTEMPT FAILS.	
	Penalty on BLT-R.Stanley, Illegal Formation, declined.	
	MIA 0 BLT 26, 0 plays, 63 yards, 0:00 drive, 0:45 elapsed	
L Tucker kicks 65 v	ards from BLT 35 to end zone, Touchback.	
Miami Dolphins at		
1-10-MIA 25	(14:15) (Shotgun) M.Moore pass short middle to J.Ajayi to MIA 27 for 2 yards (A.Levine Sr.).	
2-8-MIA 27	(13:51) (No Huddle, Shotgun) M.Moore pass short left to A.Fasano to MIA 31 for 4 yards (E.Weddle).	
3-4-MIA 31	(13:17) (No Huddle, Shotgun) M.Moore pass short right to K.Stills to MIA 39 for 8 yards (J.Smith).	P10
<u>1-10-MIA 39</u>	(12:52) (No Huddle, Shotgun) M.Moore pass incomplete short middle to J.Landry.	110
2-10-MIA 39	(12:48) (Shotgun) M.Moore pass incomplete deep right to J.Grant.	
3-10-MIA 39	(12:42) (Shotgun) M.Moore pass short middle to L.Carroo to MIA 43 for 4 yards (J.Smith).	
4-6-MIA 43	(11:59) (Shotgun) M.Moore sacked at MIA 38 for -5 yards (T.Bowser).	
Baltimore Ravens	• • •	
1-10-MIA 38	(11:23) L.Bowanko reported in as eligible. A.Collins left guard to MIA 34 for 4 yards (C.Allen). Collins goes over 100 yards	
2-6-MIA 34	(11:15) E.Dowanto reported in as engine. Alcommis feit guard to MIA 54 for 4 yards (C.Anen). Commis goes over 100 yards (11:15) R.Mallett pass incomplete deep middle to B.Watson.	
2-6-MIA 34	(11:06) A.Collins left end to MIA 24 for 10 yards (M.Thomas).	R16
<u>1-10-MIA 24</u>	(10:20) L.Bowanko reported in as eligible. J.Allen right guard to MIA 21 for 3 yards (V.Taylor; L.Timmons).	Rio
2-7-MIA 21	(9:37) J.Allen right guard to MIA 12 for 9 yards (M.Thomas; R.Jones).	R17
<u>1-10-MIA 12</u>	(8:51) J.Allen right guard to MIA 10 for 2 yards (L.Timmons).	Ki /
2-8-MIA 10	(8:09) A.Collins left end to MIA 4 for 6 yards (M.Thomas).	
2 0 1000 10	PENALTY on MIA-D.Godchaux, Defensive Offside, 5 yards, enforced at MIA 10 - No Play.	
2-3-MIA 5	(7:42) J.Allen up the middle to MIA 3 for 2 yards (D.Godchaux).	
3-1-MIA 3	(7:00) Penalty on MIA-N.Suh, Defensive Offside, declined.	X18
5 1 10111 5	Penalty on MIA-N.Suh, Unnecessary Roughness, declined.	7410
<u>1-1-MIA 1</u>	PENALTY on MIA-W.Hayes, Unnecessary Roughness, 2 yards, enforced at MIA 3 - No Play. (6:45) (Shotgun) R.Mallett FUMBLES (Aborted) at MIA 4, recovered by BLT-C.Moore at MIA 00. TOUCHDOWN.	R19
<u></u>	J.Tucker extra point is GOOD, Center-M.Cox, Holder-S.Koch.	
	MIA 0 BLT 33, 8 plays, 38 yards, 2 penalties, 4:44 drive, 8:21 elapsed	
LTucker kicks 65 v	ards from BLT 35 to end zone, Touchback.	
Miami Dolphins at		
1-10-MIA 25	(6:39) (Shotgun) K.Drake right guard to MIA 26 for 1 yard (B.Carr).	
2-9-MIA 26	(5:58) (Shotgun) M.Moore pass short middle to J.Landry to MIA 32 for 6 yards (M.Humphrey).	
3-3-MIA 32	(5:17) (Shotgun) M.Moore pass short middle to J.Landry to MIA 46 for 14 yards (B.Carr).	P11
<u>1-10-MIA 46</u>	(4:38) (Shotgun) M.Moore pass short left intended for K.Stills INTERCEPTED by J.Smith at 50. J.Smith for 50 yards, TOUCHDOW	
Baltimore Ravens		
Dartinor e Ravens	J.Tucker extra point is GOOD, Center-M.Cox, Holder-S.Koch.	
[	MIA 0 BLT 40, 0 plays, 50 yards, 0:00 drive , 10:32 elapsed	
J.Tucker kicks 65 v	ards from BLT 35 to end zone, Touchback.	
Miami Dolphins at		
1-10-MIA 25	(4:28) K.Drake right tackle pushed ob at MIA 27 for 2 yards (B.Carr).	
	PENALTY on BLT-M.Judon, Horse Collar Tackle, 15 yards, enforced at MIA 27.	X12
1-10-MIA 42	(4.22) (No Huddle) K Drake right quard to MIA 48 for 6 yards (T Jefferson)	1112

R13

<u>1-10-MIA 42</u>	(4:22) (No Huddle) K.Drake right guard to MIA 48 for 6 yards (T.Jefferson).
--------------------	---

2-4-MIA 48 (3:43) K.Drake left guard to BLT 40 for 12 yards (E.Weddle).

<u>1-10-BLT 40</u> (3:00) K.Drake left guard to BLT 36 for 4 yards (M.Pierce).

2-6-BLT 36 (2:12) K.Drake right guard to BLT 39 for -3 yards (B.Williams).

Two-Minute Warning

3-9-BLT 39 (2:00) (Shotgun) M.Moore pass incomplete short left to L.Carroo (M.Humphrey).

J-9-DL1 J9	(2.00) (Shotgun) M	i.wiooic pa	ss meompi	cic she	JIT ICIT	10 L.C	anoo (	wi.irumpiney	).	
4-9-BLT 39	(1:56) (Shotgun) M	I.Moore pa	ss incompl	ete sho	ort rigl	nt to K	.Drake			
Baltimore Ravens at	1:50									
1-10-BLT 39	(1:50) R.Mallett kn	eels to BL	T 38 for -1	yards.						
2-11-BLT 38	(1:11) R.Mallett kn	eels to BL	T 37 for -1	yards.						
3-12-BLT 37	(:25) R.Mallett kne	els to BLT	36 for -1 y	/ards.						
END OF QUARTER	L		Time	F	irst D	owns		Effici	encies	
		Score	Poss	R	Р	Х	Т	3 Down	4 Down	
Miami Dolphins		0	8:26	1	3	1	5	2/4	0/2	
<b>Baltimore Ravens</b>		40	6:34	3	0	1	4	1/2	0/0	

# **Miscellaneous Statistics Report**

Miami Dolphins vs Baltimore Ravens 10/26/2017 at M&T Bank Stadium

### Ten Longest Plays for Miami Dolphins

Yards	Qtr	Play Start	Play Description
28	2	1-10-MIA 41	(5:52) M.Moore pass deep right to K.Stills to BLT 31 for 28 yards (B.Carr). Penalty on BLT-B.Carr, Defensive Pass Interference, declined.
21	1	2-15-MIA 20	(14:55) J.Ajayi left guard pushed ob at MIA 41 for 21 yards (E.Weddle).
20	1	3-5-MIA 21	(3:59) (Shotgun) M.Moore pass deep right to K.Stills to MIA 41 for 20 yards (M.Humphrey).
17	4	1-10-MIA 25	(4:28) K.Drake right tackle pushed ob at MIA 27 for 2 yards (B.Carr). PENALTY on BLT-M.Judon, Horse Collar Tackle, 15 yards, enforced at MIA 27.
14	2	2-10-MIA 27	(6:33) M.Moore pass short middle to L.Carroo to MIA 41 for 14 yards (B.Carr).
14	4	1-10-BLT 48	(15:00) (Shotgun) M.Moore pass short middle to J.Landry to BLT 34 for 14 yards (B.Carr) [W.Henry].
14	4	3-3-MIA 32	(5:17) (Shotgun) M.Moore pass short middle to J.Landry to MIA 46 for 14 yards (B.Carr).
12	4	2-4-MIA 48	(3:43) K.Drake left guard to BLT 40 for 12 yards (E.Weddle).
11	2	2-10-MIA 16	(7:52) M.Moore pass short right to L.Carroo to MIA 27 for 11 yards (L.Webb).
8	3	2-5-MIA 44	(:03) (No Huddle, Shotgun) M.Moore pass short left to L.Carroo to BLT 48 for 8 yards (J.Smith).

#### Ten Longest Plays for Baltimore Ravens

Yards	Qtr	Play Start	Play Description
34	1	3-4-MIA 34	(8:25) (No Huddle, Shotgun) J.Flacco pass deep right to J.Maclin for 34 yards, TOUCHDOWN.
27	2	1-10-MIA 47	(4:41) (No Huddle) J.Flacco pass short left to A.Collins to MIA 20 for 27 yards (K.Alonso) [C.Wake].
19	1	1-10-BLT 28	(1:07) A.Collins right guard to BLT 47 for 19 yards (C.Tankersley).
19	3	1-10-BLT 16	(6:17) A.Collins left tackle to BLT 35 for 19 yards (K.Alonso).
15	2	3-10-MIA 20	(3:14) (Shotgun) J.Flacco scrambles right end to MIA 11 for 9 yards (K.Alonso). BLT-J.Flacco was injured during the play.
15	3	2-10-BLT 49	(9:29) A.Collins right guard to BLT 49 for no gain (L.Timmons; R.Jones).
13	2	2-9-MIA 48	(10:02) A.Collins right guard pushed ob at MIA 35 for 13 yards (R.Jones).
13	2	1-10-BLT 40	(5:00) J.Flacco pass short middle to J.Maclin to MIA 47 for 13 yards (R.Jones).
12	3	1-10-BLT 23	(14:54) A.Collins left guard to BLT 35 for 12 yards (R.Maualuga).
12	3	1-10-BLT 37	(10:41) R.Mallett pass short right to N.Boyle pushed ob at BLT 49 for 12 yards (R.Jones).

Touchdown Sco	ring Information	Offense	Defense	Special Teams
VISITOR	Miami Dolphins	0	0	0
HOME	Baltimore Ravens	3	2	0
Player Scoring I	nformation			

Club	Player	TD	Rush TD	Rec KO TD	) TD	Punt Ini TD	t TD	Fum TD	Misc TD	FG	ХР	2Pt Rush	2Pt Rec	Sfty	Points
BLT	J.Tucker	0	0	0	0	0	0	0	0	2	4	0	0	0	10
BLT	B.Watson	0	0	1	0	0	0	0	0	0	0	0	0	0	6
BLT	J.Maclin	0	0	1	0	0	0	0	0	0	0	0	0	0	6
BLT	J.Smith	0	0	0	0	0	1	0	0	0	0	0	0	0	6
BLT	C.Mosley	0	0	0	0	0	1	0	0	0	0	0	0	0	6
BLT	C.Moore	0	0	0	0	0	0	1	0	0	0	0	0	0	6

Possession Detail	First Ha	alf	Second	Half	Game		
	Visitor	Home	Visitor	Home	Visitor	Home	
Largest Lead	0	20	0	40	0	40	
Drives Leading	0	5	0	5	0	10	
Time of Possession Leading	0:00	12:24	0:00	15:45	0:00	28:09	
Largest Deficit	-20	0	-40	0	-40	0	
Drives Trailing	6	0	6	0	12	0	
Time of Possession Trailing	10:55	0:00	14:15	0:00	25:10	0:00	
Times Score Tied Up		0		0		0	
Lead Changes		1		0		1	



## **NFL STANDINGS**

AMERICAN FOOTBALL CONFERENCE												
	EAST DIVISION											
TEAM	W	L	Т	PCT	PF	PA	HOME	AWAY	CONF	DIV	STREAK	
New England Patriots	6	2	0	.750	216	179	3-2-0	3-0-0	3-1-0	1-0-0	Won 4	
Buffalo Bills	5	2	0	.714	153	115	4-0-0	1-2-0	3-1-0	1-0-0	Won 2	
MIAMI DOLPHINS	4	3	0	.571	92	152	2-1-0	2-2-0	3-2-0	1-1-0	LOST 1	
New York Jets	3	5	0	.375	157	186	2-2-0	1-3-0	3-4-0	1-3-0	Lost 3	
NORTH DIVISION												
TEAM	W	L	Т	PCT	PF	PA	HOME	AWAY	CONF	DIV	STREAK	
Pittsburgh Steelers	6	2	0	.750	167	131	2-1-0	4-1-0	4-1-0	3-0-0	Won 3	
Baltimore Ravens	4	4	0	.500	170	148	2-2-0	2-2-0	4-2-0	2-1-0	Won 1	
Cincinnati Bengals	3	4	0	.429	122	135	2-2-0	1-2-0	3-3-0	1-2-0	Won 1	
Cleveland Browns	0	8	0	.000	119	202	0-5-0	0-3-0	0-7-0	0-3-0	Lost 8	
				SOUT	TH DIVISI	ON						
TEAM	W	L	Т	PCT	PF	PA	HOME	AWAY	CONF	DIV	STREAK	
Tennessee Titans	4	3	0	.571	158	173	2-1-0	2-2-0	3-3-0	2-1-0	Won 2	
Jacksonville Jaguars	4	3	0	.571	183	110	1-2-0	3-1-0	4-2-0	2-1-0	Won 1	
Houston Texans	3	4	0	.429	215	188	2-2-0	1-2-0	3-3-0	1-1-0	Lost 1	
Indianapolis Colts	2	6	0	.250	142	246	2-2-0	0-4-0	1-3-0	0-2-0	Lost 3	
				WES	T DIVISIO	DN						
TEAM	W	L	Т	PCT	PF	PA	HOME	AWAY	CONF	DIV	STREAK	
Kansas City Chiefs	6	2	0	.750	236	180	3-1-0	3-1-0	4-2-0	2-1-0	Won 1	
Denver Broncos	3	4	0	.429	127	147	3-1-0	0-3-0	2-3-0	2-2-0	Lost 3	
Los Angeles Chargers	3	5	0	.375	150	152	1-3-0	2-2-0	2-4-0	2-2-0	Lost 1	
Oakland Raiders	3	5	0	.375	169	190	2-2-0	1-3-0	3-4-0	1-2-0	Lost 1	

	NATIONAL FOOTBALL CONFERENCE											
				EAS	T DIVISIC	N						
TEAM	W	L	Т	PCT	PF	PA	HOME	AWAY	CONF	DIV	STREAK	
Philadelphia Eagles	7	1	0	.875	232	156	4-0-0	3-1-0	6-0-0	3-0-0	Won 6	
Dallas Cowboys	4	3	0	.571	198	161	1-2-0	3-1-0	4-2-0	2-0-0	Won 2	
Washington Redskins	3	4	0	.429	160	180	2-2-0	1-2-0	2-3-0	0-3-0	Lost 2	
New York Giants	1	6	0	.143	112	156	0-3-0	1-3-0	0-5-0	0-2-0	Lost 1	
NORTH DIVISION												
TEAM W L T PCT PF PA HOME AWAY CONF DIV STREAK											STREAK	
Minnesota Vikings	6	2	0	.750	179	135	4-1-0	2-1-0	4-1-0	2-1-0	Won 4	
Green Bay Packers	4	3	0	.571	164	161	3-1-0	1-2-0	3-3-0	1-1-0	Lost 2	
Detroit Lions	3	4	0	.429	176	169	1-3-0	2-1-0	3-3-0	1-0-0	Lost 3	
Chicago Bears	3	5	0	.375	134	171	2-2-0	1-3-0	1-5-0	0-2-0	Lost 1	
				SOUT	TH DIVISI	ON						
TEAM	W	L	Т	PCT	PF	PA	HOME	AWAY	CONF	DIV	STREAK	
New Orleans Saints	5	2	0	.714	191	145	2-1-0	3-1-0	4-1-0	1-0-0	Won 5	
Carolina Panthers	5	3	0	.625	148	142	1-2-0	4-1-0	3-3-0	1-1-0	Won 1	
Atlanta Falcons	4	3	0	.571	153	152	1-2-0	3-1-0	3-0-0	0-0-0	Won 1	
Tampa Bay Buccaneers	2	5	0	.286	148	168	2-2-0	0-3-0	2-3-0	0-1-0	Lost 4	
				WES	T DIVISIC	DN .						
TEAM	W	L	Т	PCT	PF	PA	HOME	AWAY	CONF	DIV	STREAK	
Seattle Seahawks	5	2	0	.714	175	132	3-0-0	2-2-0	3-1-0	2-0-0	Won 4	
Los Angeles Rams	5	2	0	.714	212	138	2-2-0	3-0-0	3-2-0	2-1-0	Won 2	
Arizona Cardinals	3	4	0	.429	119	191	2-1-0	1-3-0	2-4-0	1-1-0	Lost 1	
San Francisco 49ers	0	8	0	.000	133	219	0-3-0	0-5-0	0-7-0	0-3-0	Lost 8	