DENVER BRONCOS

2017 WEEKLY PRESS RELEASE



Patrick Smyth, *Exec. V.P. of Public & Community Relations* • patrick.smyth@broncos.nfl.net Erich Schubert, *Director of Media Relations* • erich.schubert@broncos.nfl.net Seth Medvin, *Strategic Communications Manager* • seth.medvin@broncos.nfl.net

3 World Championships • 8 Super Bowls • 10 AFC Title Games • 15 AFC West Titles • 22 Playoff Berths • 29 Winning Seasons







Denver Broncos (3-4) at Philadelphia Eagles (7-1)

Sunday, Nov. 5, 2017 • 1 p.m. EST Lincoln Financial Field (69,596) • Philadelphia

BROADCAST INFORMATION

TELEVISION: CBS lan Eagle (play-by-play)

Dan Fouts (color analyst) Evan Washburn (sideline)

NATIONAL RADIO: Compass Media Networks Chris Carrino (play-by-play)

Brian Baldinger (color analyst)

LOCAL RADIO: KOA (850 AM/94.1 FM) Dave Logan (

The Fox (103.5 FM)

Dave Logan (play-by-play) Rick Lewis (color analyst) Tyler Polumbus (sideline)

SPANISH RADIO: KNRV (1150 AM)

Javier Olivas (play-by-play)
Carlos Valdez (color analyst)

BRONCOS 2017 SCHEDULE

PR	ESEAS	ON											
Wk	. Day	Date	Opponent	Site	Result	Rec.							
1	Thu.	Aug. 10	at Chicago	Soldier Field	W, 24-17	1-0							
2	Sat.	Aug. 19	at San Francisco	Levi's Stadium	W, 33-14	2-0							
3	Sat.	Aug. 26	GREEN BAY	Sports Authority Field at Mile High	W, 20-17	3-0							
4	Thu.	Aug. 31	ARIZONA	Sports Authority Field at Mile High	W, 30-2	4-0							
RE	GULAR	SEASON											
Wk	. Day	Date	Opponent	Site	Time/Result	TV/Rec.							
1	Mon.	Sept. 11	L.A. CHARGERS	Sports Authority Field at Mile High	W, 24-21	1-0							
2	Sun.	Sept. 17	DALLAS	Sports Authority Field at Mile High	W, 42-17	2-0							
3	Sun.	Sept. 24	at Buffalo	New Era Field	L, 26-16	2-1							
4	Sun.	Oct. 1	OAKLAND	Sports Authority Field at Mile High	W, 16-10	3-1							
5	Sun.	Oct. 8	BYE										
6	Sun.	Oct. 15	N.Y. GIANTS	Sports Authority Field at Mile High	L, 23-10	3-2							
7	Sun.	Oct. 22	at L.A. Chargers	StubHub Center	L, 21-0	3-3							
8	Mon.	Oct. 30	at Kansas City	Arrowhead Stadium	L, 29-19	3-4							
9	Sun.	Nov. 5	at Philadelphia	Lincoln Financial Field	1 p.m. EST	CBS*							
10	Sun.	Nov. 12	NEW ENGLAND	Sports Authority Field at Mile High	6:30 p.m. MST	NBC*							
11	Sun.	Nov. 19	CINCINNATI	Sports Authority Field at Mile High	2:25 p.m. MST	CBS*							
12	Sun.	Nov. 26	at Oakland	Oakland-Alameda County Coliseum	1:25 p.m. PST	CBS*							
13	Sun.	Dec. 3	at Miami	Hard Rock Stadium	1 p.m. EST	CBS*							
14	Sun.	Dec. 10	N.Y. JETS	Sports Authority Field at Mile High	2:05 p.m. MST	CBS*							
15	Thu.	Dec. 14	at Indianapolis	Lucas Oil Stadium	8:25 p.m. EST	NBCNFLN#							
16	Sun.	Dec. 24	at Washington	FedExField	1 p.m. EST	CBS*							
17	Sun.	Dec. 31	KANSAS CITY	Sports Authority Field at Mile High	2:25 p.m. MST	CBS*							
* -	All Sun	day games	from Weeks 5-17	are eligible to be moved to a di	fferent time as p	art of the							
NFL	's flex	scheduling	format. # - Game	will also be streamed live on A	mazon.	NFL's flex scheduling format. # - Game will also be streamed live on Amazon.							

DENVER BRONCOS QUICK HITS

The Broncos own a 5-7 (.417) all-time record against the Philadelphia Eagles, including a 1-5 mark on the road. See Page 3

Denver has won a franchise-record 31 consecutive games (dating to 2012) when winning the turnover battle—the longest active streak in the NFL. See Page 4

Denver has the toughest strength of schedule in 2017 with their opponents posting a combined .578 win percentage (147-107-2) in 2016. See Page 4

The Broncos own the third-best win percentage (.610) in all of professional sports during Owner **Pat Bowlen's** tenure (1984-present). *See Page 6*

Pat Bowlen ranks second among pro football owners with seven Super Bowl appearances spanning three different decades. See Page 6

Since President of Football Operations/GM **John Elway** was hired in 2011, the Broncos rank second in the league in total wins (76), regular-season wins (70), division titles (5), Super Bowl appearances (2) and World Championships (1) during that span. **See Page 9**

During **Elway's** six seasons as an executive, he has signed or extended the contracts of 16 players who have combined for 32 Pro Bowl selections with the Broncos. *See Page 9*

Vance Joseph is in his first season with the Broncos after being named the 16th head coach in franchise history. *See Page 9*

Running back **Jamaal Charles** has totaled exactly 10,000 yards from scrimmage in his career (7,495 rushing / 2,505 receiving) and is one of just 10 active players to reach that mark. **See Page 13**

Guard **Ron Leary** has allowed only three pressures in pass protection—tied for the fewest among NFL offensive guards according to ProFootballFocus.com. *See Page 13*

The Broncos, who have the league's No. 1 defense (261.0 ypg), are one of just three teams to rank in the Top 10 against the run (2nd / 72.9 ypg) and the pass (6th / 188.1 ypg) in 2017. *See Page 13*

Outside linebacker **Von Miller** ranks third in NFL history in sacks per game (0.85) and is the second-fastest NFL player to reach 80 career sacks (94 GP). **See Page 15**

Nose tackle **Domata Peko Sr.** has started 119 consecutive games to represent the longest active streak by an NFL defensive lineman. *See Page 16*

2017 AFC WEST STANDINGS

Team	W	L	Т	PF	PA	Home	e Road	AFC	NFC	DIV	Streak
Kansas City	6	2	0	236	180	3-1	3-1	4-2	2-0	2-1	Won 1
Denver	3	4	0	127	147	3-1	0-3	2-3	1-1	2-2	Lost 3
L.A. Chargers	3	5	0	150	152	1-3	2-2	2-4	1-1	2-2	Lost 1
Oakland	3	5	0	169	190	2-2	1-3	3-4	0-1	1-2	Lost 1





2017 TEAM COMPARISONS

BRONCOS/EAGLES 2017 TEAM COMPARISON				
BRONCOS EAGLE	S			
Record	-1			
Turnover Margin (NFL Rank)11 (31st) +5 (T-6th	h)			
<u>OFFENSE</u>				
Net Yards Per Game (NFL Rank) 341.7 (15th) 371.8 (6tl	h)			
Yards Per Play (NFL Rank) 5.1 (20th) 5.6 (12th	h)			
Points Per Game (NFL Rank) 18.1 (24th)29.0 (4th	h)			
Possession Average	37			
Net Rushing Yards Per Game123.4 (10th)129.3 (5th	h)			
Net Passing Yards Per Game 218.3 (18th) 242.5 (11th	h)			
Had Intercepted/Yards	10			
Sacks Allowed/Yards	23			
Fumbles/Lost				
Third Down Pct. (NFL Rank) 39.4% (12th) 47.8% (2nd	d)			
Red Zone TD Pct. (NFL Rank) 44.0% (28th) 68.0% (2nd	d)			
Giveaways1717	9			
<u>DEFENSE</u>				
Net Yards Per Game (NFL Rank) 261.0 (1st) 327.1 (14t)	h)			
Yards Per Play (NFL Rank) 4.5 (1st) 5.3 (19th	h)			
Points Per Game (NFL Rank) 21.0 (13th) 19.5 (the	h)			
Net Rushing Yards Per Game72.9 (2nd)70.4 (1s	t)			
Net Passing Yards Per Game 188.1 (6th) 256.8 (26th	h)			
Intercepted By/Yards5/1269/7	78			
Sacks For/Yards	50			
Opponent Fumbles/Lost 2/1	/5			
Third Down Pct. (NFL Rank) 25.0% (1st)31.0%(3rd	d)			
Red Zone TD Pct. (NFL Rank) 46.7% (9th)52.4% (15t	h)			
Takeaways 61	4			
SPECIAL TEAMS				
Punts-Average Yards (Gross)	.2			
Punts-Average Yards (Net)				
Punt Returns-Average Per				
Punt Returns-Average Per Allowed 13.8 5				
Kickoff Returns-Average Per 26.1 22				
Kickoff Returns-Average Per Allowed 22.5 21				
Field Goals Made/Attempted 10/15 19/2				
PENALTIES				
Penalties Against/Yards	13			
Opponent Penalties Against/Yards 48/480				
opponent i enutice ryanier, i aius 40/400 45/41	1			

BRONCOS/EAGLES 2017 INDIVIDUAL COMPARISON				
BRONCOS	EAGLES			
Siemian 1,669 Osweiler				
C. Anderson469 Charles .235 Siemian .89	Blount			
Thomas .455 Sanders .266 Fowler .220	Frtz 528			
McManus43 Four Players12	CORED Elliott .66 Ertz .36 Agholor .30			
INTERCEP Talib. .1 C. Harris Jr. .1 Roby .1 Simmons .1 Stewart .1	TIONS Mills .3 Douglas .2 Robinson .2 Graham .1 McLeod .1			
SACK Miller 7.0 Barrett 3.0 S. Harris 2.0	S Graham 5.0 Cox. 4.5 Barnett 2.5 Curry 2.0			
DEFENSIVE TACKLES (P Marshall .50 Simmons .36 Davis .35 Stewart .32	RESS BOX TOTALS) Bradham .46 Mills .42 Jenkins .41 Kendricks .39			
KICKOFF RETUI Latimer 8 (23.8) Langley 5 (33.6) McKenzie 2 (16.5)	RNS (AVG.) Smallwood 4 (23.3) Clement 1 (35.0) Barner 1 (22.0) Celek 1 (8.0)			
PUNT RETURN McKenzie 18 (7.9) Sharp* 5 (11.0) Langley 1 (6.0)	NS (AVG.) Barner 11 (14.6) Sproles 1 (10.0) Smith 1 (9.0)			
McManus 10/15 (.667)	DALS Elliott 16/19 (.842) Sturgis 3/3 (1.000)			
PUNTS (GROSS Dixon 30 (44.4/38.7)	5/NET AVG.) Jones 32 (46.2/41.5)			
* - player not currently on active roster				



BRONCOS-EAGLES SERIES INFO / CONNECTIONS / WHAT TO WATCH FOR

BRONCOS/EAGLES SERIES BREAKDOWN (REGULAR SEASON)

Series Meetings: 12

Broncos Record: 5-7-0 (Home: 4-2-0 / Away: 1-5-0) **First Game:** at Phi. 17, Den. 16 (10/31/71) **Last Game:** at Den. 52, Phi. 20 (9/29/13)

Current Streak: Won 1

Longest Den. Win Streak: 2 (10/4/98 - 10/30/05)
Longest Phi. Win Streak: 3 (10/29/89 - 11/12/95)
Last Den. Home Win: 4 Den. 52, Phi. 20 (9/29/13)
Last Den. Road Win: 52, Phi. 24 (10/29/89)
Last Den. Road Win: 52, Phi. 28, at Den. 24 (10/29/89)
Den. 33, at Phi. 7 (9/21/86)
at Phi. 30, Den. 27 (12/27/09)

Den. Shutouts: None

 Phi. Shutouts:
 1 (9/20/92): at Phi. 30, Den. 0

 Most Den. Points:
 52 (9/29/13): at Den. 52, Phi. 20

 Most Phi. Points:
 31 (11/12/95): at Phi. 31, Den. 13

Total Den. Points: 296
Total Phi. Points: 250
Average Den. Points: 24.7
Average Phi. Points: 20.8

Largest Den. Win: 32 (9/29/13): at Den. 52, Phi. 20
Largest Phi. Win: 30 (9/20/92): at Phi. 30, Den. 0

Most Pts., Both Teams: 72 (9/29/13): at Den. 52, Phi. 20
Fewest Pts., Both Teams: 23 (9/18/83): Phi. 13, at Den. 10

BRONCOS/EAGLES ALL-TIME RESULTS

Season (Date)	W/L	Result	Site
1971 (10/31)	L	@Philadelphia 17, Denver 16	Veterans Stadium
1975 (12/14)	W	@Denver 25, Philadelphia 10	Mile High Stadium
1980 (9/7)	L	@Philadelphia 27, Denver 6	Veterans Stadium
1983 (9/18)	L	Philadelphia 13, @Denver 10	Mile High Stadium
1986 (9/21)	W	Denver 33, @Philadelphia 7	Veterans Stadium
1989 (10/29)	L	Philadelphia 28, @Denver 24	Mile High Stadium
1992 (9/20)	L	@Philadelphia 30, Denver 0	Veterans Stadium
1995 (11/12)	L	@Philadelphia 31, Denver 13	Veterans Stadium
1998 (10/4)	W	@Denver 41, Philadelphia 16	Mile High Stadium
2005 (10/30)	W	@Denver 49, Philadelphia 21	INVESCO Field at Mile High
2009 (12/27)	L	@Philadelphia 30, Denver 27	Lincoln Financial Field
2013 (9/29)	W	@Denver 52, Philadelphia 20	S.A.F. at Mile High

BRONCOS/EAGLES CONNECTIONS

CROSSING PATHS (COLLEGE)

Broncos **DE Derek Wolfe** and Eagles **C Jason Kelce** were teammates at the University of Cincinnati from 2008-10... Broncos **T Menelik Watson** and Eagles **DT Tim Jernigan** were Florida State teammates from 2012-13... Broncos **S Darian Stewart** and Eagles **WR Alshon Jeffery** played at South Carolina together in 2009... Broncos **RB C.J. Anderson** and Eagles **LB Mychal Kendricks** were California teammates in 2011.

CROSSING PATHS (PRO)

Broncos **Head Coach Vance Joseph** spent time with the San Francisco 49ers as the defensive backs coach while Eagles Special Teams Coordinator **Dave Fipp** was the assistant special teams coach from 2008-10... Broncos Offensive Coordinator Mike McCov was the head coach of the San Diego Chargers while Eagles Offensive Coordinator Frank Reich served in his same position with the team (2013-15)... Broncos Assistant Defensive Backs Coach Johnnie Lynn coached cornerbacks at Kansas City while Eagles **Head Coach Doug Pederson** coached guarterbacks for the team from 2013-15... Broncos Defensive Backs Coach Marcus Robertson was the assistant defensive backs coach at the Lions under Eagles **Defensive** Coordinator Jim Schwartz, who served as the Lions' head coach (2012-13)... Broncos Linebackers Coach Fred Pagac held his same position at the Bills while **Schwartz** served as the defensive coordinator for the team in 2014... Pagac also coached Eagles LB Nigel Bradham while he played for the Buffalo Bills in 2014... Broncos CB Agib Talib was teammates with Eagles RB LeGarrette Blount in both Tampa Bay (2010-12) and New England (2013)... Broncos S Darian Stewart played in St. Louis alongside Eagles DE Chris Long (2010-13) and S Rodney McLeod (2012-13).

FORMER BRONCOS ON THE EAGLES

Eagles **Defensive Backs Coach Cory Undlin** spent three seasons with the Broncos as Defensive Quality Control Coach (2012) and Defensive Backs Coach (2013-14).

FORMER EAGLES ON THE BRONCOS

Denver Broncos **Quarterbacks Coach Bill Musgrave** served as the offensive assistant and as the offensive coordinator for the Eagles in 1998... **Musgrave** then returned to organization in 2014 to coach the quarterbacks... Broncos **Assistant Defensive Backs Johnnie Lynn** coached the Eagles' cornerbacks in 2011... Broncos **G Allen Barbre** played for the Eagles from 2013-16, where he started 29-of-44 games in four seasons.

HOMETOWN CONNECTIONS

Broncos ILB Zaire Anderson was born and raised in Philadelphia and attended Frankford High School... Broncos S Will Parks also grew up in Philadelphia, were he attended Germantown High School... K Brandon McManus was born in Philadelphia and attended North Penn High School and Temple University... Broncos OLB Von Miller and Eagles CB Jalen Mills both grew up in DeSoto, Texas and attended DeSoto High School... Broncos NT Domata Peko Sr. and Eagles DT Destiny Vaeao are both from Pago Pago, American Samoa.

WHAT TO WATCH FOR vs. EAGLES

RB C.J. ANDERSON (7 starts in '14, '16, '17)

* - Expected to start his career-high eighth game on Sunday.

NT DOMATA PEKO SR. (119 consecutive starts)

* - Can extend his starting streak to 120 games—the longest active streak by an NFL defensive lineman.

CB AQIB TALIB (10 career INT-TDs)

* - Can tie Darren Sharper and Charles Woodson for the second most career interceptions returned for touchdowns.

WR DEMARYIUS THOMAS (87 consecutive starts)

* - Can extend his starting streak to 88 games—the longest active streak by an NFL wide receiver (has not missed a game/start since 2011).



BRONCOS-CHIEFS SERIES / CONNECTIONS / WHAT TO WATCH FOR

2017 NFL STANDINGS											
AFC East											
Team	W	L	Т	Pct	PF	PA	Home	Road	Div	AFC	NFC
N.E.	6	2	0	.750	216	179	3-2	3-0	1-0	3-1	3-1
Buf.	5	2	0	.714	153	115	4-0	1-2	1-0	3-1	2-1
Mia.	4	3	0	.571	92	152	2-1	2-2	1-1	3-2	1-1
NYJ.	3	5	0	.375	157	186	2-2	1-3	1-3	3-4	0-1
AFC No	rth										
Team	W	L	Т	Pct	PF	PA	Home	Road	Div	AFC	NFC
Pit.	6	2	0	.750	167	131	2-1	4-1	3-0	4-1	2-1
Bal.	4	4	0	.500	170	148	2-2	2-2	2-1	4-2	0-2
Cin.	3	4	0	.429	122	135	2-2	1-2	1-2	3-3	0-1
Cle.	0	8	0	.000	119	202	0-5	0-3	0-3	0-7	0-1
AFC So	uth										
Team	W	L	Τ	Pct	PF	PA	Home	Road	Div	AFC	NFC
Ten.	4	3	0	.571	158	173	2-1	1-2	2-1	3-3	1-0
Jac.	4	3	0	.571	183	110	1-2	3-1	1-1	4-2	0-1
Hou.	3	4	0	.429	215	188	2-2	1-2	1-1	3-3	0-1
Ind.	2	6	0	.250	142	246	2-2	0-4	0-2	1-3	1-3
AFC We	est										
Team	W	L	Τ	Pct	PF	PA	Home	Road	Div	AFC	NFC
K.C.	6	2	0	.750	236	180	3-1	3-1	2-1	4-2	2-0
Den.	3	4	0	.429	127	147	3-1	0-3	2-2	2-3	1-1
LAC	3	5	0	.375	150	152	1-3	2-2	2-2	2-4	1-1
Oak.	3	5	0	.375	169	190	2-2	1-3	1-2	2-4	0-1
NFC Eas	st										
Team	W	L	Τ	Pct	PF	PA	Home	Road	Div	NFC	
Phi.	7	1	0	.875	232	156	4-0	3-1	3-0	6-0	1-1
Dal.	4	3	0	.571	198	161	1-2	3-1	2-0	4-2	0-1
Was.	3	4	0	.429	160	180	2-2	1-2	0-3	2-3	1-1
NYG	1	6	0	.143	112	156	0-3	1-3	0-2	0-5	1-1
NFC No											
Team	W	L	T	Pct	PF	PA	Home			NFC	-
Min.	6	2	0	.750		135	4-1	2-1	2-1	4-1	2-1
G.B.	4	3	0	.571	164	161	3-1	1-2	1-1	3-3	1-0
Det.	3	4	0	.429		169	1-3	2-1	1-0	3-3	0-1
Chi.	3	5	0	.375	134	171	2-2	1-3	0-2	1-5	2-0
NFC So											
Team	W	L	T	Pct	PF	PA	Home				
N.O.	5	2	0	.714	191	145	2-1	3-1	1-0	4-1	1-1
Car.	5	3	0	.625	148	142	1-2	4-1	1-1	3-3	2-0
Atl.	4	3	0	.571		152	1-2	3-1	0-0	3-0	1-3
T.B.	2	5	0	.286	148	168	2-2	0-3	0-1	2-3	0-2
NFC We			_								
Team	W	L	T	Pct	PF	PA	Home		Div		
Sea.	5	2	0	.714	175	132	3-0	2-2	2-0	3-1	2-1
LAR	5	2	0	.714	212	138	2-2	3-0	2-1	3-2	2-0
Ari.	3	4	0	.429	119		2-1	1-3	1-1		1-0
S.F.	0	8	0	.000	133	219	0-3	0-5	0-3	0-7	0-1

NFL SCHEDULE - REGULAR SEASON WEEK 9

Thursday, Nov. 2 Buffalo at N.Y. Jets	
Sunday, Nov. 5Indianapolis at Houston12:00 p.m. (CST)Cincinnati at Jacksonville1:00 p.m. (EST)Tampa Bay at New Orleans12:00 p.m. (CST)L.A. Rams at N.Y. Giants1:00 p.m. (EST)Atlanta at Carolina1:00 p.m. (EST)Denver at Philadelphia1:00 p.m. (EST)Baltimore at Tennessee12:00 p.m. (EST)Arizona at San Francisco1:05 p.m. (PST)Washington at Seattle1:05 p.m. (PST)Kansas City at Dallas3:25 p.m. (CST)	
Oakland at Miami	

BRONCOS OWN 31-GAME WIN STREAK WHEN WINNING TURNOVER BATTLE

Denver has won a franchise-record 31 consecutive games when winning the turnover battle (dating to 2012) to represent the longest active streak in the NFL and the longest such streak since Green Bay (34 gms.) from 2009-13.

The Broncos are 1-0 in 2017 when finishing with a turnover margin of ± 1 or better.

MOST CONSECUTIVE WINS WHEN WINNING TURNOVER BATTLE (active streaks)

Team	Consecutive Wins
1. Denver	31
2. Houston	17
Seattle	14
4. Indianapolis	10
5. New Orleans	9

BRONCOS HAVE NFL'S TOUGHEST SCHEDULE IN 2017

The Broncos have the toughest strength of schedule in 2017 with their opponents posting a combined .578 win percentage (147-107-2) in 2016.

In 2017, Denver is set to play eight games against 2016 playoff teams and 10 games against teams that finished with a .500 or better record a season ago.

2017 NFL STRENGTH OF SCHEDULE LEADERS

		Opp.	combine	d 2016	record
	Team	W	L	T	Pct.
1.	Denver	147	107	2	.578
2.	Kansas City	147	108	1	.576
3.	L.A. Chargers	145	110	1	.568
4.	Oakland	144	111	1	.564
5.	Buffalo	143	112	1	.561



TEAM NOTES

NEW ADDITIONS TO DENVER ROSTER

The Broncos' current active roster features 19 players who were not with the team in 2016.

NEW PLAYERS ON DENVER'S ROSTER IN 2017

How Acquired	Total
Veteran Free Agency	9
NFL Draft	5
College Free Agency	4
Trade	1
TOTALS	19

NEW PLAYERS ON DENVER'S ACTIVE ROSTER IN 2017

Player	Pos.	Exp.	How Acq.
Allen Barbre*	G	10	Trade
Garett Bolles	Τ	R	D-1
Jamal Carter	S	R	CFA
Jamaal Charles	RB	10	FA
Dillon Day	C	1	CFA
Kasim Edebali	OLB	4	UFA
Jerrol Garcia-Williams	ILB	R	CFA
Shelby Harris	DE	3	FA
De'Angelo Henderson	RB	R	D-6
Zach Kerr	DL	4	UFA
Brendan Langley	CB	R	D-3b
Ron Leary	G	6	UFA
Isaiah McKenzie	WR	R	D-5b
Brock Osweiler	QB	6	FA
Domata Peko Sr.	NT	12	UFA
Kevin Snyder	LB	3	FA
DeMarcus Walker	OLB	R	D-2
Menelik Watson	Τ	5	UFA
Elijah Wilkinson	Τ	R	CFA
Starters listed	' in itali	ics; *co-starte	r

UNRESTRICTED FREE-AGENT SIGNINGS/LOSSES

Below is a look at the Broncos' offseason unrestricted free-agent signings and losses in 2017.

UNRESTRICTED FREE-AGENT SIGNINGS, 2017

Player	Pos.	Former Club
Kasim Edebali	OLB	New Orleans
Zach Kerr	DL	Indianapolis
Ron Leary	G	Dallas
Domata Peko Sr.	NT	Cincinnati
Menelik Watson	T	Oakland

UNRESTRICTED FREE-AGENT LOSSES, 2017

Player	Pos.	New Club
Thomas Gafford	LS	New Orleans
Jordan Norwood	WR	Retired
Vance Walker	DE	-
Dekoda Watson	OLB	San Francisco
Kayvon Webster	CB	L.A. Rams
Sylvester Williams	NT	Tennessee

COLLEGE FREE-AGENT CARTER MAKES ACTIVE ROSTER

For the 13th time in the last 14 years, at least one rookie college free agent made the Broncos' active roster out of training camp for the first week of the regular season.

Safety Jamal carter represents the 20th rookie college free agent to make Denver's active roster out of training camp since 1997.

COLLEGE FREE AGENTS TO MAKE DENVER'S 53-MAN ROSTER OUT OF TRAINING CAMP, SINCE 1997

Year	Player	College
1997	DT David Richie	Washington
1998	DE Cyron Brown	Western Illinois
2002	CB Lenny Walls	Boston College
2004	CB Roc Alexander	Washington
2005	TE Wesley Duke	Mercer
2006	RB Mike Bell	Arizona
2007	RB Selvin Young	Texas
2008	P Brett Kern	Toledo
2008	T Tyler Polumbus	Colorado
2008	ILB Wesley Woodyard	Kentucky
2009	DL Chris Baker	Hampton
2010	CB Cassius Vaughn	Mississippi
2011	CB Chris Harris	Kansas
2012	LS Aaron Brewer	San Diego State
2012	LB Steven Johnson	Kansas
2013	RB C.J. Anderson	California
2014	WR Isaiah Burse	Fresno State
2014	RB Juwan Thompson	Duke
2016	NT Kyle Peko	Oregon State
2017	S Jamal Carter	Miami

BRONCOS REACH NINE WINS FOR SIXTH STRAIGHT YEAR IN 2016

The Broncos finished the 2016 with a 9-7 record to represent their sixth consecutive season with at least nine overall wins.

Denver joins New England as the only NFL teams to win nine total games (reg. season + playoffs) in each of the last six years.

MOST CONSECUTIVE SEASONS WITH NINE TOTAL WINS (active streaks)

Team	No.
New England	16
Denver	6
Seattle	5
Kansas City	4
Green Bay	3
Houston	3
Pittsburgh	3
	New England Denver Seattle Kansas City Green Bay Houston

TEAM NOTES / OWNER PAT BOWLEN

DENVER OWNS MOST AFC WEST CROWNS

Denver has won 15 AFC West titles to represent the most among division members.

MOST AFC WEST DIVISION TITLES

Team	No.
1. Denver	15
2. Oakland	12
3. San Diego	10
4. Kansas City	7
5. Seattle	2

BRONCOS STRONG IN RECENT DIVISIONAL PLAY

During the last seven seasons, the Broncos have compiled a 29-12 (.707) overall record in divisional play to represent the third-highest win percentage against their own division in the NFL during that span.

BEST RECORDS AGAINST DIVISIONAL OPPONENTS, NFL, 2011-PRES. (Reg. Season + Postseason)

<u>Team</u>	W	L	T	Pct.
1. New England	29	8	0	.784
Green Bay	29	9	1	.756
3. Denver	29	12	0	.707
4. Pittsburgh	27	14	0	.659
Houston	25	13	0	.658
Indianapolis	25	13	0	.658

BRONCOS RANK SECOND IN SUPER BOWL APPEARANCES

Denver's eight Super Bowl appearances are tied for the second most in NFL history.

MOST SUPER BOWL APPEARANCES, NFL HISTORY

	Team	No.
1.	New England	9
2.	Denver	8
	Dallas	8
	Pittsburgh	8
5.	San Francisco	6

DENVER BRONCOS SUPER BOWL SEASONS

Season	Coach	Opponent	Result
1977	Red Miller	Dallas	L, 27-10
1986	Dan Reeves	N.Y. Giants	L, 39-20
1987	Dan Reeves	Washington	L, 42-10
1989	Dan Reeves	San Francisco	L, 55-10
1997	Mike Shanahan	Green Bay	W, 31-24
1998	Mike Shanahan	Atlanta	W, 34-19
2013	John Fox	Seattle	L, 43-8
2015	Gary Kubiak	Carolina	W, 24-10

BRONCOS A WINNER UNDER BOWLEN

During Owner Pat Bowlen's tenure (1984-pres.), the Broncos own the second-best regular-season win percentage (.610) in the NFL and the third-best win percentage by any team in American professional sports.

HIGHEST WIN PERCENTAGES AMONG AMERICAN PRO SPORTS TEAMS (SINCE 1984; FIGURES CURRENT THROUGH OCT. 30)

<u>Team`</u>	League	W	L	<u>T</u>	Pct.
1. San Antonio Spurs	NBA	1,696	969	-	.636
2. New England Patriots	NFL	328	207	0	.613
3. Denver Broncos	NFL	325	208	1	.610
4. Los Angeles Lakers	NBA	1,616	1,048	-	.607
Pittsburgh Steelers	NFL	318	216	1	.595

PAT BOWLEN A RING OF FAMER

Broncos Owner Pat Bowlen was officially enshrined as the 28th member of the Ring of Fame in 2015.

Mr. Bowlen's indelible contributions to the Broncos, the community and the NFL have established him as one of the greatest contributors in professional football history.

PAT BOWLEN'S ALL-TIME RANKINGS AMONG PRO FOOTBALL PRIMARY OWNERS/CHAIRPERSONS

Category	No.	All-Time Rk.	Since '84
Regular-Season Wins	325	7th	1st
Overall Wins	346	6th	1st
Winning Seasons	21	T-6th	1st
Playoff Appearances	18	T-2nd	1st
Playoff Wins	21	T-3rd	2nd
Conference Championship Berths	9	T-4th	2nd
Super Bowl Appearances	7	2nd	2nd
Super Bowl Wins	3	T-4th	T-3rd

PAT BOWLEN HAS SEVEN SUPER BOWL APPEARANCES

Broncos Owner Pat Bowlen ranks second among pro football owners with seven Super Bowl appearances.

Mr. Bowlen's teams have won three Super Bowls to tie for the fourth most under a single owner in pro football history.

MOST SUPER BOWL APPEARANCES BY A TEAM OWNER, PROFESSIONAL FOOTBALL HISTORY

	Owner	Team	No.
1.	Robert Kraft	New England	8
2.	Pat Bowlen	Denver	7
3.	Edward DeBartolo Jr.	San Francisco	5
	Clint Murchison Jr.	Dallas	5
	Joe Robbie	Miami	5

MOST SUPER BOWL WINS BY A TEAM OWNER, PROFESSIONAL FOOTBALL HISTORY

Owner	Team	No.
1. Edward DeBartolo Jr.	San Francisco	5
Robert Kraft	New England	5
3. Art Rooney	Pittsburgh	4
4. Pat Bowlen	Denver	3
Al Davis	Oakland	3
Jerry Jones	Dallas	3
Jack Kent Cooke	Washington	3

PAT BOWLEN FASTEST TO 300 WINS

Broncos Owner Pat Bowlen earned his 300th win in Week 10 against San Diego in 2013 to become the first owner in professional football history to reach 300 wins in 30 years.

Mr. Bowlen also was the second-fastest owner to 300 wins in terms of games.

FEWEST YEARS TO REACH 300 OVERALL WINS BY AN OWNER, PROFESSIONAL FOOTBALL HISTORY

<u>Owner</u>	<u>Years</u>
1. Pat Bowlen, Den.	30
2. Al Davis, Oak.	31
3. Lamar Hunt, K.C.	38
4. Art Modell, Cle./Bal.	39
5. Ralph Wilson, Buf.	40



OWNER PAT BOWLEN

PAT BOWLEN IN 34th YEAR AS OWNER

Denver Broncos Owner Pat Bowlen, who is in his 34th year with the franchise in 2016, has received significant consideration for enshrinement into the Pro Football Hall of Fame in the contributor category.

Mr. Bowlen's outstanding contributions to the Broncos, the community and the NFL have established him as one of the greatest and most influential contributors in professional football history.

TEAM SUCCESS

Former NFL Commissioner Paul Tagliabue (2/2/16): "Pat might have been the only owner who had a major role in every one of those four areas (when NFL was transformed in the late 80s and early 90s: television revenue, labor peace, stadium construction & international growth). I worked with over 100 owners. I would put Pat in the top five."

Dallas Cowboys Owner Jerry Jones (8/3/14): "Pat once told me: 'My full-time job is for this franchise at the league level.' No one in ownership spent more time on league matters than Pat Bowlen... When you talk about the league and you talk about contribution during these critical years and how we have evolved from where we were in television and how we were in stadium, what we were in all of it, Pat Bowlen spent that kind of time. I do distinguish an owner that did change the course. Pat changed the course."

Former NBC Sports Chairman Dick Ebersol (2/3/16): "They should drive (Pat) immediately to the Hall of Fame. It was on his watch that the economic indicator of the NFL, which has always been positive, went into super orbit."

John Clayton (8/3/14): "I think it's inevitable (Pat) gets in (to the Pro Football Hall of Fame). He's what you want for an owner. He has his priorities taken care of. He's always made his franchise the best possible. He never scrimped on money. He never scrimped on resources. He always created a classy organization. So he's a winner on that front. His involvement in league issues is another big factor."

TEAM SUCCESS

- * Pat Bowlen is the first owner in professional football history to achieve 300 overall wins in his first 30 years.
- * In Pat Bowlen's 34 years as owner of the Broncos, the team has more Super Bowl appearances (7) than losing seasons (5), including three World Championships.
- * Pat Bowlen is the only owner in NFL history who has had four different head coaches lead his teams to Super Bowl appearances.
- * No team in NFL history has appeared in more Super Bowls (7) under a single owner than the Broncos have under Pat Bowlen. He is one of only seven owners in NFL history to preside over a team that has three or more Super Bowl wins.
- * The Broncos' 21 winning seasons and 18 playoff berths since 1984 are the most under a single owner in the NFL during that span. The Broncos have an NFL-low five losing seasons under Mr. Bowlen (never in consecutive years).
- * During Pat Bowlen's ownership, the Broncos own the second-highest winning percentage (.610) in the NFL, which ranks third in all of professional sports.
- * Pat Bowlen has helped Denver become the only NFL franchise to win at least 90 games in each of the last three decades (the Broncos are well on pace to win 90 games in the 2010s, needing only to finish out the decade with a 16-25 or better record to achieve that mark).
- * Under Pat Bowlen, the Broncos were the only AFC team to appear in three Super Bowls in the 1980s. They were also the only team from the conference to win a Super Bowl in the 1990s, capturing back-to-back World Championships in 1997-98 while setting an NFL record for most overall wins (33-6, .846) in a two-year period.

NFL IMPACT

- * Mr. Bowlen served on nine National Football League committees during his ownership of the Broncos:
 - NFL Management Council Executive Committee (co-chair)
 - NFL Broadcasting Committee (chairman)
 - NFL Compensation Committee
 - NFL Network Committee
 - Pro Football Hall of Fame Committee
 - NFL Business Ventures Committee
 - **NFL Finance Committee**
 - Los Angeles Working Group Committee
 - NFL Workplace Diversity Committee
- * In his role as Chair of the NFL Broadcast Committee, Mr. Bowlen led the negotiations of the NFL's \$18 billion TV contract in 1998, the most lucrative single-sport contract in history.
- * In 1993, Mr. Bowlen gave an ultimatum to the networks that procured a bidding war, bringing FOX (NFC) and NBC (AFC) on as league broadcast partners and nearly doubling the television revenue from those streams.

Dallas Cowboys Owner Jerry Jones (2/3/16): "It was a watershed day. It changed NFL history and the game's relationship with TV."

* - Mr. Bowlen also was a key influencer in the 2006 launch of NBC's Sunday Night Football, which has become the most-watched TV program in the country.

Former NBC Sports Chairman Dick Ebersol (9/7/14): "As chairman of the TV committee, Pat Bowlen had more to do with how we watch football in America right now than anybody else in the league. He was the single major force in getting Sunday Night Football. It never would have happened without him."

- * In 1993, Mr. Bowlen fought to establish the introduction of the "franchise tag" in the Collective Bargaining Agreement, helping teams secure the rights to their key players.
- Former NFL Commissioner Paul Tagliabue (1/28/14): "The franchise player tag, it was Pat who said, 'Call it the Elway Rule, call it whatever you want, but we're not letting our best player go out on the market.' It doesn't make sense from the fans' standpoint. That's what builds fan bases is continuity with the great players. That's what we as the league called the franchise tag in the beginning, the Elway Rule."
- * In his position as co-chair of the NFL Management Council Executive Committee, Mr. Bowlen played a key role in the six-year extension of the Collective Bargaining Agreement in 2006 and again was part of the new CBA discussions for the 10-year extension in 2011 that ensured labor peace for the next decade.
- Former NFL Commissioner Paul Tagliabue (1/28/14): "When we had tough issues, I'd tell (players union boss) Gene Upshaw, 'Go talk to Pat Bowlen.' And he'd say, 'Why Bowlen?' And I'd say: 'Because he's realistic. If he says it, you can take it to the bank that it's something we as a league are willing to stand by."
- * Mr. Bowlen played an important role in the formation of NFL Network in 2003 and worked to increase its distribution among cable providers and its overall growth.



OWNER PAT BOWLEN

PAT BOWLEN OWNERSHIP PROFILE, cont.

INTERNATIONAL GROWTH

* - The Broncos have played eight international games in six different countries under Mr. Bowlen's ownership (7 American Bowl, 1 regular season in London), marking the third-most such games in league history.

Former Broncos GM John Beake (8/3/14): "I remember when they first started the American Bowl, Pat would raise his hand. We went to (seven). He loved that. He loved taking the team over and expanding the game globally."

STADIUM EXPANSION / FAN EXPERIENCE

- * Pat Bowlen opened Sports Authority Field at Mile High in 2001, beginning a three-year period in which eight new stadiums opened around the NFL.
- * With a continued emphasis of improving the fan experience, he commissioned \$30 million worth of upgrades to Sports Authority Field at Mile High during the 2013 offseason that included increasing the size of the scoreboard by three times and improving the audio/visual elements, connectivity, suites and concourses.

FRANCHISE STABILITY / POPULARITY

* - During Mr. Bowlen's 34 years of ownership, the Broncos have sold out every regular-season and postseason contest (NFL-high 286 sellouts) as part of the club's 47-year, 389-game sellout streak that is the longest in NFL history in one city.

Patriots Chairman and CEO Robert Kraft (7/23/14): "Over the 30 years he's built an environment up there that I think everyone in the NFL would like to copy."

- * Mr. Bowlen's 34 years of ownership are tied for the 10th-most in pro football history among single owners. He is the third-longest tenured owner in the NFL at this time.
- * Pat Bowlen helped put the Rocky Mountain Region on the professional sports map with the sustained success of the Broncos. In addition to the team's local popularity, a 2014 Harris Poll identified the Broncos as "America's Team."

PAT BOWLEN'S 18 PLAYOFF APPEARANCES TIE FOR SECOND MOST AMONG PRO FOOTBALL OWNERS

The Broncos have made 18 of their 22 playoff appearances during Owner Pat Bowlen's 33-year tenure (1984-pres.).

Only the late Bud Adams, in his 54 years with the Oilers/Titans franchise, has experienced more playoff appearances (21) among professional football owners.

MOST PLAYOFF APPEARANCES BY AN OWNER

MOOT I EXTORT AND EXHIBITIONS OF ANY OWNER.			
	Owner	Years	No.
1.	Bud Adams, Hou./Ten.	1960-2013 (54)	21
2.	Pat Bowlen, Den.	1984-pres. (33)	18
	Art Modell, Cle./Bal.	1961-2003 (43)	18
4.	Ralph Wilson, Buf.	1960-2013 (54)	17
	Al Davis, Oak.	1972-2011 (40)	17
	Clint Murchison Jr., Dal.	1960-83 (24)	17
	Robert Kraft, N.E.	1994-pres. (23)	17

BOWLEN ERA MARKED BY ACHIEVEMENT

Introduced as the majority owner of the Denver Broncos on March 23, 1984, Pat Bowlen has positioned the Broncos among the league's top franchises during the last three decades.

REGULAR-SEASON WINS. NFL. 1984-PRES.

Team	ĺ	No.
1. New E		328
2. Denve	er	325
Pittsb	urgh	318
4. San F	rancisco	310
Green	n Bav	307

OVERALL WINS, NFL, 1984-PRES.

Tea	am	No.
1. Nev	w England	359
2. Dei	nver	346
3. Pitt	tsburgh	340
4. Sar	n Francisco	334
5. Gre	een Bay	328

DIVISION TITLES, NFL, 1984-PRES.

	Team	No.
1.	New England	17
2.	Pittsburgh	14
	San Francisco	14
4.	Denver	13
5.	Green Bay	12

SEASONS WITH A .500 OR BETTER RECORD, NFL, 1984-PRES.

No.
28
26
26
25
24

CONFERENCE CHAMP. GAMES, NFL, 1984-PRES.

Team	No.
1. New England	12
2. San Francisco	11
3. Denver	9
Pittsburgh	9

SUPER BOWL APPEARANCES, NFL, 1984-PRES.

		-,,
	Team	No.
1.	Denver	7
	New England	7
3.	N.Y. Giants	5
	San Francisco	5
5.	Buffalo	4
	Pittsburgh	4

SUPER BOWL WINS, NFL, 1984-PRES.

	Team	No.
1.	San Francisco	4
	New England	4
3.	Denver	3
	Dallas	3
	N.Y. Giants	3



GM JOHN ELWAY / HEAD COACH VANCE JOSEPH

ELWAY HAS AN EYE FOR TALENT

During John Elway's six seasons as an executive, he has signed or extended the contracts of 16 players who have combined for 32 Pro Bowl selections with the Broncos.

Elway is the only NFL general manager during the last six years to acquire future Pro Bowl players through the draft, street free agency, unrestricted free agency and college free agency.

BRONCOS TO MAKE THE PRO BOWL AFTER BEING ACQUIRED OR HAVING CONTRACT EXTENDED BY JOHN ELWAY

Year	Player	Pro Bowls
2011	CB Champ Bailey (extension)	2
	CB Chris Harris Jr. (CFA)	3
	LB Von Miller (Draft)	5
	RB Willis McGahee (FA)	1
	TE Julius Thomas (Draft)	2
2012	QB Peyton Manning (FA)	3
	K Matt Prater (extension)	1
2013	RB C.J. Anderson (CFA)	1
	T Ryan Clady (extension)	1
	G Louis Vasquez (UFA)	<u>1</u>
2014	WR Emmanuel Sanders (UFA)	2
	CB Aqib Talib (UFA)	3
	S T.J. Ward (UFA)	2
	OLB DeMarcus Ware (FA)	2
2015	S Darian Stewart (UFA)	1
	WR Demaryius Thomas (extension	1) 2
Totals	16 players	32

ELWAY HAS BRONCOS BACK TO WINNING WAYS

Since John Elway was hired in 2011 (and coming off a 4-12 record in 2010), the Broncos have tied for second-most overall wins (76) in the NFL.

MOST OVERALL WINS, NFL, 2011-PRES.

Team	W	L	T	Pct.
1. New England	92	27	0	.773
2. Denver	76	37	0	.673
Seattle	76	38	1	.665
4. Green Bay	75	38	1	.662
Pittsburgh	69	42	0	.622

BRONCOS NFL RANKS UNDER JOHN ELWAY (2011-PRES.)

Statistic	No.	Rk.
Reg. Season Wins	70	T-2nd
Playoff Wins	6	T-3rd
Overall Wins	76	T-2nd
Playoff Berths	5	T-3rd
Division Titles	5	T-2nd
Super Bowl Appearances	2	T-2nd
Super Bowl Wins	1	T-2nd

ELWAY ERA: FIRST 100 GAMES

The Broncos posted a 71-29 (.710) overall record during John Elway's tenure as an executive (2011-Wk. 10, 2016) with that win percentage ranking second in the NFL during that period.

Elway's 71 total wins are believed to be the most by any NFL team's general manager through his first 100 overall games.

MOST WINS BY CURRENT NFL GENERAL MANAGERS IN THEIR FIRST 100 OVERALL GAMES AS TOP PERSONNEL EXECUTIVE

	Executive	First Year	W	L	Т	Pct.	SB	WC
1.	John Elway, Den.	2011	71	29	0	.710	2	1
2.	Kevin Colbert, Pit.	2000	65	34	1	.655	0	0
3.	Jerry Reese, NYG	2007	64	36	0	.640	2	2
4.	John Schneider, Sea.	2010	62	38	0	.620	2	1
5.	Jerry Jones, Dal.	1989	61	39	0	.610	2	2
6.	Thomas Dimitroff, Atl.	2008	60	40	0	.600	0	0
7.	Ted Thompson, G.B.	2005	54	46	0	.540	0	0
8.	Ozzie Newsome, Bal.	2002	52	48	0	.520	0	0
9.	Rick Smith, Hou.	2006	50	50	0	.500	0	0
10.	Mickey Loomis, N.O.	2002	47	53	0	.470	0	0

PRO FOOTBALL HALL OF FAME GENERAL MANAGERS THROUGH THEIR FIRST 100 OVERALL GAMES AS TOP PERSONNEL EXECUTIVE

Executive	First Year	W	L	Т	Pct.	SB	WC
Al Davis, Oak.	1966	69	24	7	.725	1	0
Bill Polian, Buf.	1986	61	39	0	.610	1	0
Tex Schram, LAN	1947	61	34	5	.635	0	0
Ron Wolf, G.B.	1991	56	44	0	.560	0	0
Jim Finks, Min.	1964	54	41	5	.565	1	0

JOSEPH IN FIRST SEASON AS HEAD COACH

Vance Joseph was named the 16th head coach in franchise history on Jan. 11, 2017. Joseph joined the Broncos after spending the 2016 season as defensive coordinator for the Miami Dolphins.

Below is a look at the overall records (regular season and playoffs) for all of Denver's head coaches in the club's 57-year history.

BRONCOS ALL-TIME HEAD COACHES' OVERALL RECORDS

Head Coach	Years	W	L	Т	Pct.
Frank Filchock	1960-61	7	20	1	.268
Jack Faulkner	1962-64	9	22	1	.297
Mac Speedie*	1964-66	6	19	1	.250
Ray Malavasi*	1966	4	8	0	.333
Lou Saban	1967-71	20	42	3	.331
Jerry Smith*	1971	2	3	0	.400
John Ralston	1972-76	34	33	3	.507
Red Miller	1977-80	42	25	0	.627
Dan Reeves	1981-92	117	79	1	.596
Wade Phillips	1993-94	16	17	0	.485
Mike Shanahan	1995-2008	146	91	0	.616
Josh McDaniels	2009-10	11	17	0	.393
Eric Studesville*	2010	1	3	0	.250
John Fox	2011-14	49	22	0	.690
Gary Kubiak	2015-16	24	11	0	.686
Vance Joseph	2017-pres.	3	4	0	.429

*Interim Head Coach



HEAD COACH VANCE JOSEPH / ASSISTANT COACHES / OFFENSIVE NOTES

JOSEPH'S YEAR-BY-YEAR COACHING BREAKDOWN

Year	Position	Team/School	Rec.	Postseason
1999	Graduate Asst.	University of Colorado	6-5	Insight.com Bowl (1-0)
2000	Graduate Asst.	University of Colorado	3-8	
2001	Graduate Asst.	University of Colorado	10-2	Fiesta Bowl (0-1)
2002	Defensive Backs	University of Colorado	9-4	Alamo Bowl (0-1)
2003	Defensive Backs	University of Colorado	5-7	
2004	Defensive Backs	Bowling Green	8-3	GMAC Bowl (1-0)
2005	Asst. DBs	San Francisco 49ers	4-12	
2006	Defensive Backs	San Francisco 49ers	7-9	
2007	Defensive Backs	San Francisco 49ers	5-11	
2008	Defensive Backs	San Francisco 49ers	7-9	
2009	Defensive Backs	San Francisco 49ers	8-8	
2010	Defensive Backs	San Francisco 49ers	6-10	
2011	Defensive Backs	Houston Texans	10-6	Playoffs (1-1)
2012	Defensive Backs	Houston Texans	12-4	Playoffs (1-1)
2013	Defensive Backs	Houston Texans	2-14	,
2014	Defensive Backs	Cincinnati Bengals	10-5-1	Playoffs (0-1)
2015	Defensive Backs	Cincinnati Bengals	12-4	Playoffs (0-1)
2016	Defensive Coord.	Miami Dolphins	10-6	Playoffs (0-1)
2017	Head Coach	Denver Broncos	3-4	,

BREAKDOWN OF VANCE JOSEPH'S RECORD COACHING FOOTBALL

Category	W	L	T	Pct.
Regular season record as an NFL head coach	3	4	0	.429
Postseason record as an NFL head coach				
Overall record as an NFL head coach	3	4	0	.429
Regular season record as an NFL assistant coach	93	98	1	.490
Postseason record as an NFL assistant coach	2	5	0	.286
Overall record as an NFL assistant coach	95	103	1	.480
Overall record as an NFL coach	97	107	1	.476
Regular season record as a collegiate assistant coach	35	24	0	.593
Postseason record as a collegiate assistant coach	2	2	0	.500
Overall record as a collegiate assistant coach	37	26	0	.587
Overall record coaching football	134	126	1	.515

JOSEPH WINS HEAD COACHING DEBUT

The Broncos earned a 24-21 win against the Los Angeles Chargers in Week 1 to give Vance Joseph his first regular-season victory as a head coach.

All-time, Broncos head coaches are 11-1 when making their regular-season head-coaching debut at the start of a season. Including individuals named head coach during a season, Broncos head coaches are 12-4 in their first regular-season game with the club.

BRONCOS HEAD COACHES IN THEIR FIRST REGULAR-SEASON GAME, ALL-TIME

NFL Exp.	Game	Result
1st	at Boston, 9/9/60	W, 13-10
1st	vs. San Diego, 9/7/62	W, 30-21
1st	vs. Kansas City, 10/11/64	W, 33-27
1st	vs. N.Y. Jets, 9/25/66	L, 16-7
7th	vs. Boston, 9/3/67	W, 26-21
1st	at Kansas City, 11/21/71	L, 28-10
1st	vs. Houston, 9/17/72	W, 30-17
1st	vs. St. Louis, 9/18/77	W, 7-0
1st	vs. Oakland, 9/6/81	W, 9-7
2nd	at N.Y. Jets, 9/5/93	W. 26-20
3rd	vs. Buffalo, 9/3/95	W, 22-7
1st	at Cincinnati, 9/13/09	W, 12-7
1st	at Arizona, 12/12/10	L, 43-13
10th	vs. Oakland, 9/12/11	L, 23-20
9th	vs. Baltimore, 9/13/15	W, 19-13
1st	vs. L.A. Chargers, 9/11/17	W, 24-21
	1st 1st 1st 1st 7th 1st 1st 1st 2nd 3rd 1st 1st 1st 1st 1st 1st 1st	1st at Boston, 9/9/60 1st vs. San Diego, 9/7/62 1st vs. Kansas City, 10/11/64 1st vs. N.Y. Jets, 9/25/66 7th vs. Boston, 9/3/67 1st at Kansas City, 11/21/71 1st vs. Houston, 9/17/72 1st vs. St. Louis, 9/18/77 1st vs. Oakland, 9/6/81 2nd at N.Y. Jets, 9/5/93 3rd vs. Buffalo, 9/3/95 1st at Cincinnati, 9/13/09 1st at Arizona, 12/12/10 10th vs. Oakland, 9/12/11 9th vs. Baltimore, 9/13/15

* - Named head coach during the season

2017 BRONCOS ASSISTANT COACHING STAFF

(S) - Sideline; (B) Coaching Booth

OFFENSE

Mike McCoy (S)	Offensive Coordinator
Geep Chryst (S)	Tight Ends
Jeff Davidson (S)	Offensive Line
Christopher Kragthorpe (B)	Offensive Quality Control
Klint Kubiak (B)	Offensive Asst./Quarterbacks
Bill Musgrave (S)	Quarterbacks
Chris Strausser (B)	Assistant Offensive Line
Eric Studesville (S)As	sst. Head Coach/Running Backs
Tyke Tolbert (S)	Wide Receivers

DEFENSE

Joe Woods (S)	Defensive Coordinator
Chris Beake (B)	. Defensive Assistant/Defensive Line
Charles Gordon (B)	Defensive Quality Control
Reggie Herring (S)	Linebackers
Bill Kollar (S)	Defensive Line
Johnnie Lynn (B)	Assistant Defensive Backs
Fred Pagac (S)	Outside Linebackers
Marcus Robertson (S)	Defensive Backs

SPECIAL TEAMS

Brock Olivo (S)	Special Teams Coordinator
Chris Gould	(S))Assistant Special Teams

STRENGTH AND CONDITIONING

Luke Richesson (S)	Strength	and	Conditioning
Mike Eubanks (S)	Assistant Strength	and	Conditioning
Anthony Lomando (S)	Assistant Strength	and	Conditioning
Cedric Smith (S)	Assistant Strength	and	Conditioning

McCOY RETURNS AS OFFENSIVE COORDINATOR

Mike McCoy, who spent four seasons as Denver's offensive coordinator from 2009-12, returns to the Broncos after four seasons (2013-16) as head coach of the San Diego Chargers.

Below are the offensive numbers by McCoy's teams since 2004.

MIKE McCOY'S YEARLY OFFENSIVE TOTALS/RANKINGS

	MINE MOOOT O TEMPET OF TEMOTYE TO THE OF THE MINE OF						
Year	Team	Pos.	PYPG (Rk)	RYPG (Rk)	YPG (Rk)	PPG (Rk)	
2004	Carolina	QBs	227.7 (9)	-	326.6 (13)	22.2 (13)	
2005	Carolina	QBs	204.4 (17)	-	309.4 (22)	24.4 (8)	
2006	Carolina	QBs	204.0 (15)	-	307.7 (24)	16.9 (27)	
2007	Carolina	QBs*	170.9 (29)	-	284.9 (29)	16.7 (26)	
2008	Carolina	QBs*	197.4 (19)	-	349.7 (10)	25.9 (7)	
2009	Denver	0.C.	226.7 (13)	114.8 (18)	341.4 (15)	20.4 (20)	
2010	Denver	0.C.	252.4 (7)	96.5 (26)	348.9 (14)	21.5 (19)	
2011	Denver	0.C.	152.1 (31)	164.5 (1)	316.6 (23)	19.3 (25)	
2012	Denver	0.C.	283.4 (5)	114.5 (16)	397.9 (4)	30.1 (2)	
2013	San Diego	H.C.	270.5 (4)	122.8 (13)	393.3 (5)	24.8 (12)	
2014	San Diego	H.C.	256.1 (10)	85.4 (30)	341.6 (18)	21.8 (17)	
2015	San Diego	H.C.	286.9 (4)	84.9 (31)	371.8 (9)	20.0 (26)	
2016	San Diego	H.C.	262.4 (8)	94.4 (26)	356.8 (14)	25.6 (9)	
2017	Denver	0.C.	218.3 (18)	123.4 (10)	341.7 (15)	18.1 (24)	
	Averages		229.5	111.2	342.0	22.0	

OFFENSIVE NOTES

SIEMIAN A LATE-ROUND FIND

Broncos quarterback Trevor Siemian was selected by the Broncos in the seventh round (250th overall) of the 2015 NFL Draft from Northwestern. That year, only six NFL players were selected after Siemian.

Siemian is the second-lowest drafted quarterback in the NFL among players who opened the season as their team's starter.

LOWEST DRAFTED STARTING QUARTERBACKS, NFL, 2017 (QBs THAT STARTED WEEK 1)

	Player`	Rd. (Ovr.)	Year
1.	Brian Hoyer, S.F.	CFA	2009
2.	Trevor Siemian, Den.	7 (250)	2015
3.	Tom Brady, N.E.	6 (199)	2000
4.	Tyrod Taylor, Buf.	6 (180)	2011
5.	Dak Prescott, Dal.	4 (135)	2016

SIEMIAN'S FIRST 16 STARTS

Broncos quarterback Trevor Siemian threw 24 touchdown passes through his first 16 starts (Week 1 in 2016 through Week 2 in 2017) to represent the third most ever by a Bronco in his first 16 starts with the team and the most in team history by a player in his first 16 NFL starts.

MOST TOUCHDOWN PASSES IN FIRST 16 STARTS AS A BRONCO

	Player	Year(s)	No.
1.	Peyton Manning	2012	37
2.	Frank Tripucka	1960-61	27
3.	Trevor Siemian	2016-17	24
4.	Charley Johnson	1972-73	23
5.	Kyle Orton	2009-10	22
	Jay Cutler	2006-07	22
	Jake Plummer	2003-04	22

MOST TOUCHDOWN PASSES BY A BRONCO IN FIRST 16 NFL STARTS

	Player	Year(s)	<u>No.</u>	
1.	Trevor Siemian	2016-17	24	
	Jay Cutler	2006-07	22	
3.	Brian Griese	1999-2000	21	
4.	Tim Tebow	2010-11	17*	
5.	Mickey Slaughter	1963-65	15	
*Only started 14 games for Denver				

THOMAS' 1,000-YARD SEASONS

Broncos wide receiver Demaryius Thomas has topped 1,000 receiving yards in each of the last five seasons, joining Ring of Famer Rod Smith as the only players in franchise history to accomplish that feat.

Thomas' five consecutive 1,000-yard seasons also represents the longest active streak in the NFL.

MOST CONSECUTIVE SEASONS WITH 1,000 RECEIVING YARDS, BRONCOS HISTORY

	Player	No.	<u>Years</u>
1.	Rod Smith	6	1997-2002
2.	Demaryius Thomas	5	2012-16
3.	Brandon Marshall	3	2007-09
	Ed McCaffrey	3	1998-2000

MOST CONSECUTIVE SEASONS WITH 1,000 RECEIVING YARDS, NFL (Active streaks)

Play	er .	No.	Years
1. Dema	aryius Thomas, Den.	5	2012-16
2. Anto	nio Brown, Pit.	4	2013-16
T.Y.	Hilton, Ind.	4	2013-16
4. Six p	layers	3	2014-16

THOMAS IN ELITE COMPANY

Broncos wide receiver Demaryius Thomas posted 90 receptions for 1,083 yards in 2016 to join Torry Holt (2002-07) and Marvin Harrison (1999-2003) as the only players in league history with five consecutive seasons totaling at least 90 catches and 1,000 receiving yards.

MOST CONSECUTIVE SEASONS WITH 90 RECEPTIONS AND 1,000 RECEIVING YARDS, NFL HISTORY

Player	No.	Years
1. Torry Holt, Stl.	6	2002-07
2. Demaryius Thomas, Den.	5	2012-16
Marvin Harrison, Ind.	5	1999-2003

THOMAS TOP FIVE IN BRONCOS CAREER RECEIVING

Broncos wide receiver Demaryius Thomas currently ranks fourth in Broncos history in receptions (581) and third in receiving yards (8,159) and receiving touchdowns (52).

MOST CAREER RECEPTIONS, BRONCOS HISTORY

Player	Rec.
1. Rod Smith	849
2. Shannon Sharpe	675
3. Demaryius Thomas	581
4. Lionel Taylor	543
5. Ed McCaffrey	462

MOST CAREER RECEIVING YARDS, BRONCOS HISTORY

Player	<u>Yds.</u>
1. Rod Smith	11,389
2. Shannon Sharpe	8,439
3. Demaryius Thomas	8,159
4. Lionel Taylor	6,872
5. Ed McCaffrev	6.200

MOST CAREER RECEIVING TOUCHDOWNS, BRONCOS HISTORY

Player Player	TD
1. Rod Smith	68
2. Shannon Sharpe	55
3. Demaryius Thomas	52
4. Ed McCaffrey	46
5. Haven Moses	44
Lionel Taylor	44

THOMAS' 100-YARD GAMES

Broncos wide receiver Demaryius Thomas has totaled 35 career 100-yard receiving games (including playoffs) to represent the most in Broncos history and rank third in the NFL since 2011 when he recorded his first 100-yard output.

MOST 100-YARD RECEIVING GAMES, BRONCOS HISTORY (incl. playoffs)

Player	No.
1. Demaryius Thomas	35
2. Rod Smith	31
Lionel Taylor	24
4. Ed McCaffrey	18
Shannon Sharpe	18

MOST 100-YARD RECEIVING GAMES, NFL, 2011-PRES. (incl. playoffs)

	Player	No.
1.	Julio Jones, Atl.	38
2.	Antonio Brown, Pit.	37
3.	Demaryius Thomas, Den.	35
4.	Calvin Johnson, Det.	34
5.	Brandon Marshall, Mia./Chi./NYJ	32



OFFENSIVE NOTES

THOMAS/SANDERS A DYNAMIC DUO

Wide receivers Demaryius Thomas and Emmanuel Sanders each topped 1,000 receiving yards for the third consecutive season in 2016.

The duo joins Rod Smith and Ed McCaffrey (1998-2000) as the only tandems in Broncos history with three consecutive seasons each topping 1,000 receiving yards. They also represent just the seventh wide receiver tandem in NFL history to accomplish that feat.

1,000-YARD RECEIVING TANDEMS, BRONCOS HISTORY

Year	Tandem (Yds.)
1994	Anthony Miller (1,107) / Shannon Sharpe (1,010)
1997	Rod Smith (1,180) / Shannon Sharpe (1,107)
1998	Rod Smith (1,222) / Ed McCaffrey (1,053)
1999	Rod Smith (1,020) / Ed McCaffrey (1,018)
2000	Rod Smith (1,602) / Ed McCaffrey (1,317)
2004	Rod Smith (1,144) / Ashley Lelie (1,084)
2012	Demaryius Thomas (1,434) / Eric Decker (1,064)
2013	Demaryius Thomas (1,430) / Eric Decker (1,288)
2014	Demaryius Thomas (1,619) / Emmanuel Sanders (1,404)
2015	Demaryius Thomas (1,304) / Emmanuel Sanders (1,135)
2016	Demaryius Thomas (1,083) / Emmanuel Sanders (1,032)

TEAMS WITH WIDE RECEIVER DUOS EACH TOTALING 1,000 YARDS IN THREE OR MORE CONSECUTIVE SEASONS

	Team	Players	Seasons	No.
	1. Minnesota	Cris Carter/Jake Reed	1994-97	4
1	2. Denver	Demaryius Thomas/Emmanuel Sanders	2014-16	3
	New England	Randy Moss/Wes Welker	2007-09	3
	Indianapolis	Marvin Harrison/Reggie Wayne	2004-06	3
	St. Louis	Isaac Bruce/Torry Holt	2000-02	3
	Denver	Rod Smith/Ed McCaffrey	1998-2000	3
	Minnesota	Cris Carter/Randy Moss	1998-2000	3

THOMAS/SANDERS A GREAT COMBO

Wide receivers Demaryius Thomas and Emmanuel Sanders have each topped 100 receiving yards in the same game seven times since 2014 to lead all NFL receiving duos during that span.

MOST GAMES WITH A RECEIVING DUO EACH TOTALING 100 YARDS, NFL, SINCE 2014

Players		Team	No.	
1.	D. Thomas / E. Sanders	Denver	7	
2.	A. Brown / M. Bryant	Pittsburgh	3	
	R. Cobb / J. Nelson	Green Bay	3	

GAMES WITH EMMANUEL SANDERS & DEMARYIUS THOMAS EACH RECORDING 100 RECEIVING YARDS

Opp. (Date)	Thomas	Sanders
vs. Arizona (10/5/14)	226	101
vs. San Diego (10/23/14)	105	120
at New England (11/2/14)	127	151
at St. Louis (11/16/14)	103	102
at Cleveland (10/18/15)	111	109
at Cincinnati (9/25/16)	100	117
at Tennessee (12/11/16)	126	100

ANDERSON A MAINSTAY IN DENVER

Broncos running back C.J. Anderson is just the fourth Bronco—and the first since Terrell Davis (1995-98)—to record 400 rushing yards in four consecutive seasons.

MOST CONSECUTIVE SEASONS WITH 400 RUSHING YARDS, BRONCOS HISTORY

	Player	Years	No.
1.	Sammy Winder	1983-89	6
	Floyd Little	1967-75	6
3.	C.J. Anderson	2014-17	4
	Terrell Davis	1995-98	4

ANDERSON: UNDRAFTED TO STARTER

Since entering the NFL with the Broncos in 2013, running back C.J. Anderson has posted two of the top five single-game rushing totals in franchise history by an undrafted player.

Anderson's 90 rushing yards in Denver's 24-10 victory against Carolina in Super Bowl 50 represents the third-highest rushing total by an undrafted player in Super Bowl history.

MOST RUSHING YARDS BY AN UNDRAFTED PLAYER, SINGLE GAME, BRONCOS HISTORY

Player	Opponent (Date)	Rec.	Yds.	Avg.	<u>TD</u>
1. C.J. Anderson	at K.C. (11/30/14)	32	168	5.3	0
2. C.J. Anderson	vs. Mia. (11/23/14)	27	167	6.2	1
Selvin Young	vs. K.C. (12/9/07)	17	156	9.2	0
4. Mike Bell	vs. Ind. (10/29/06)	15	136	9.1	2
5. C.J. Anderson	vs. Dal. (9/17/17)	25	118	4.7	- 1

MOST RUSHING YARDS BY AN UNDRAFTED PLAYER, SUPER BOWL HISTORY

	Player	Opponent (Date)	Rec.	Yds.	Avg.	TD
1.	Dominic Rhodes, Ind.	vs. Chicago (2/4/07)	21	113	5.4	1
2.	Willie Parker, Pit.	vs. Seattle (2/5/06)	10	93	9.3	1
3.	C.J. Anderson, Den.	vs. Carolina (2/7/16)	23	90	3.9	- 1
4.	Willie Parker, Pit.	vs. Arizona (2/1/09)	19	53	2.8	0
5.	Steve Young, S.F.	vs. San Diego (1/29/95	5) 5	49	9.8	0

BOOKER LEADS TEAM IN RUSHING AS ROOKIE

Broncos running back Devontae Booker led the Broncos with 612 rushing yards on 174 attempts in 2016 to become the 13th rookie in franchise history to lead the team in rushing.

ROOKIES TO LEAD BRONCOS IN RUSHING

Year	Player	Yards	Year	Player	Yards
1960	Dave Rolle	501	2000	Mike Anderson	1,487
1963	Billy Joe	649	2002	Clinton Portis	1,508
1967	Floyd Little	381	2007	Selvin Young	729
1982	Gerald Willhite	347	2008	Peyton Hillis	343
1989	Bobby Humphrey	1,151	2009	Knowshon Moreno	947
1995	Terrell Davis	1,117	2016	Devontae Booker	612
1999	Olandis Gary	1 159			



OFFENSIVE / DEFENSIVE NOTES

CHARLES IS NFL'S ALL-TIME LEADER IN RUSHING AVG.

Jamaal Charles, who was signed by the team as a free agent on May 2, owns the highest career rushing average (5.42) in NFL history (min. 750 att.) by a running back.

HIGHEST CAREER RUSHING AVERAGE, RBs, NFL HISTORY (min. 750 att.) **Player** Years Att. Yds. TD 1. Jamaal Charles, K.C./Den. 2008-pres. 1.382 7.495 5.42 44 2. Jim Brown. Cle. 1957-65 2.359 12.312 5.22 106 3. Mercury Morris, Mia./S.D. 1969-76 804 4,133 5.14 31 4. Gale Savers, Chi. 1965-71 991 4,133 5.00 39 5. Barry Sanders, Det. 1989-98 3,062 15,269 99 4.99

CHARLES REACHES 10,000 CAREER YARDS

Jamaal Charles has totaled exactly 10,000 yards from scrimmage in his career (7,495 rushing / 2,505 receiving) and is one of just 10 active players to reach that mark.

MOST CAREER YARDS FORM SCRIMMAGE (ACTIVE PLAYERS)

	Team	Rush Yds.	Rec. Yds.	Total Yds.
1.	Frank Gore	13,469	3,546	17,015
2.	Larry Fitzgerald	68	14,883	14,951
3.	Matt Forte	9,579	4,582	14,161
4.	Adrian Peterson	11,983	1,961	13,944
5.	LeSean McCoy	9,475	3,172	12,647
6.	Brandon Marshall	118	12,215	12,333
7.	Jason Witten	0	12,202	12,202
8.	Marshawn Lynch	9,378	2,017	11,395
9.	Antonio Gates	0	11,336	11,336
10.	Jamaal Charles	7,495	2,505	10,000

LEARY PAYING IMMEDIATE DIVIDENDS

Guard Ron Leary, who was signed by the Broncos as an unrestricted free agent this offseason, is the NFL's highest-graded guard in pass protection according to ProFootballFocus.com.

In 258 pass-blocking plays, Leary has allowed only three pressures—tied for the fewest among NFL offensive guards according to the website.

FEWEST TOTAL PRESSURES ALLOWED AMONG OFFENSIVE GUARDS, ACCORDING TO PROFOOTBALLFOCUS.COM

Player	PB Snaps	Sacks	Hits	Hurries	Total
1. Ron Leary, Den.	258	0	1	2	3
Zack Martin, Dal.	195	0	1	2	3
3. Josh Kline, Ten.	238	0	0	6	6
4. Andy Levitre, Atl.	251	1	0	6	7
Ramon Foster, Pit.	223	2	2	5	7

ROOKIE BOLLES AN IMMEDIATE STARTER AT LEFT TACKLE

Broncos tackle Garett Bolles, who was selected by Denver in the first round (20th overall) of the 2017 NFL Draft from the University of Utah, made his first regular-season start in Week 1 against the Chargers.

Bolles became just the sixth rookie to start at left tackle for the Broncos in Week 1 since starting lineups were tracked beginning in 1968.

BRONCOS ROOKIES TO START AT LEFT TACKLE IN WEEK 1 (SINCE 1968)

Year	Player
1974	Claudie Minor
1979	Dave Studdard
1992	Russell Freeman
2008	Ryan Clady
2015	Ty Sambrailo
2017	Garett Bolles

BRONCOS NO. 1 IN DEFENSE

The Broncos rank first in the NFL in total defense (261.0 ypg) through eight weeks in 2017.

Denver, which ranks second against the run (72.9 ypg) and sixth against the pass (188.1 ypg) is one of only three NFL teams (Carolina, Minnesota) to rank in the Top 10 in both categories.

NFL TEAM DEFENSE LEADERS, 2017

Team	YPG Allowed
1. Denver	261.0
Carolina	264.0
Minnesota	282.1
4. Pittsburgh	286.6
5. Cincinnati	295.0

NFL TEAM RUN DEFENSE LEADERS, 2017

	-, -
Team	RYPG Allowed
Philadelphia	70.4
Denver	72.9
Buffalo	80.1
Minnesota	81.4
Carolina	81.6
	Philadelphia Denver Buffalo Minnesota

NFL TEAM PASS DEFENSE LEADERS, 2017

Team	PYPG Allowed
1. Jacksonville	161.7
Pittsburgh	180.0
3. Carolina	182.4
4. Cincinnati	183.1
Baltimore	184.5
6. Denver	188.1

WOODS IN FIRST YEAR AS DEFENSIVE COORDINATOR

Joe Woods was promoted to defensive coordinator in 2017 after leading Denver's secondary the last two seasons. In his two seasons coaching the team's defensive backs, the Broncos finished No. 1 pass defense both years and each of his starting players in the secondary made at least one Pro Bowl.

Below are the pass defense numbers by Woods' teams since he started as an NFL defensive backs coach in 2004.

JOE WOODS' YEARLY DEFENSIVE PASSING TOTALS/RANKINGS

Year	Team	PYPG (Rk)	Opp. Rtg.(Rk)	INTs (Rk)
2004	Tampa Bay	161.2 (1)	77.2 (11)	16 (17)
2005	Tampa Bay	183.1 (6)	73.5 (7)	17 (10)
2006	Minnesota	238.6 (31)	73.1 (5)	21 (5)
2007	Minnesota	264.1 (32)	86.3 (23)	15 (20)
2008	Minnesota	215.6 (18)	82.5 (16)	12 (21)
2009	Minnesota	218.4 (19)	92.5 (27)	11 (26)
2010	Minnesota	210.4 (10)	86.4 (22)	15 (17)
2011	Minnesota	251.2 (26)	107.6 (32)	8 (31)
2012	Minnesota	244.3 (24)	92.3 (25)	10 (27)
2013	Minnesota	287.2 (31)	98.6 (30)	12 (24)
2014	Oakland	238.1 (16)	96.9 (26)	9 (27)
2015	Denver	199.6 (1)	78.8 (4)	14 (13)
2016	Denver	185.8 (1)	69.7 (1)	14 (12)
2017	Denver	188.1 (6)	87.4 (14)	5 (20)



DEFENSIVE NOTES

BRONCOS SECOND IN DEFENSIVE TDs SINCE '15

The Broncos have totaled 11 defensive touchdowns (8 INT ret.; 3 FUM ret.) during the last three seasons (incl. playoffs) to rank second in the NFL during that span.

Denver is 10-0 when scoring a defensive touchdown since 2015.

MOST DEFENSIVE TOUCHDOWNS, NFL, 2015-pres. (incl. playoffs)

Team	INT-TD	FUM-TD	<u>Total</u>
1. Kansas City	8	5	13
2. Denver	8	3	11
3. Arizona	7	3	10
Atlanta	5	5	10
5. Carolina	7	2	9
Philadelphia	7	2	9
Tampa Bay	6	3	9

DENVER'S DEFENSIVE TOUCHDOWNS. 2015-17

Opp. (Date)	Player	Defensive TD
vs. Bal. (9/13/15)	Aqib Talib	51-yd. INT ret.
at K.C. (9/17/15)	Bradley Roby	21-yd. FUM ret.
at Oak. (10/11/15)	Chris Harris	74-yd. INT ret.
at Cle. (10/18/15)	Aqib Talib	63-yd. INT ret.
at S.D. (12/6/15)	Danny Trevathan	25-yd. INT ret.
vs. Car. (2/7/16)	Malik Jackson	FUM rec. in EZ
vs. Ind. (9/18/16)	Aqib Talib	36-yd. INT ret.
vs. Ind. (9/18/16)	Shane Ray	15-yd. FUM ret.
vs. S.D. (10/30/16)	Bradley Roby	49-yd. INT ret.
at Jac. (12/4/16)	Bradley Roby	51-yd. INT ret.
vs. Dal. (9/17/17)	Aqib Talib	103-yd. INT ret.

MILLER RUNNER-UP FOR DEFENSIVE P.O.Y. IN 2016

Von Miller was runner-up for the 2016 Associated Press' NFL Defensive Player of the Year, finishing one vote shy of Raiders defensive end Khalil Mack. It marked the second time in his career (2012 - J.J. Watt., Hou.) Miller finished as runner-up for AP Defensive Player of the Year.

2016 ASSOCIATED PRESS NFL DEFENSIVE PLAYER OF THE YEAR VOTING

	Player	Pos.	Votes
1.	Khalil Mack, Oak.	DE	18
2.	Von Miller, Den.	OLB	17
3.	Landon Collins, NYG	S	9
4.	Aaron Donald, LAN	DT	3
5.	Sean Lee, Dal.	LB	2
6.	Eric Berry, K.C.	S	1

MILLER NAMED FIRST-TEAM ALL-PRO

Broncos outside linebacker Von Miller was named a first-team All-Pro selection by the Associated Press in 2016 for the third time in his career.

Miller is the ninth player in franchise history with three or more first-team selections and the first since cornerback Champ Bailey (2004-06).

MOST FIRST-TEAM AP ALL-PRO SELECTIONS, BRONCOS HISTORY

	Player	No.	<u>Years</u>
1.	Shannon Sharpe	4	1993, '96-98
	Lionel Taylor	4	1960-62, '65
3.	Von Miller	3	2012, '15-16
	Champ Bailey	3	2004-06
	Terrell Davis	3	1996-98
	Karl Mecklenburg	3	1985-86, '89
	Rick Upchurch	3	1976, '78, '82
	Rich Jackson	3	1969-70
	Bud McFadin	3	1960-62

MILLER A FIVE-TIME PRO BOWLER

Broncos outside linebacker Von Miller was selected to his fifth career Pro Bowl in 2016 to join Ring of Fame safety Steve Atwater and cornerback Champ Bailey as the only players to make five Pro Bowls in their first six seasons with Denver.

MOST PRO BOWLS IN FIRST FIVE SEASONS WITH BRONCOS

	Player	Pos.	No.
1.	Von Miller	OLB	5
	Champ Bailey	CB	5
	Steve Atwater	S	5
4.	John Lynch	S	4
	Trevor Pryce	DL	4
	Shannon Sharpe	TE	4
	Randy Gradishar	LB	4
	Floyd Little	RB	4*

^{*}Total includes AFL All-Star selections

MOST PRO BOWLS BY A BRONCOS LINEBACKER

Player		No.
1.	Randy Gradishar	7
2	Karl Mecklenburg	6
3	. Von Miller	5
	Al Wilson	5
5	Tom Jackson	3

MILLER FINISHES SECOND IN SACKS IN 2016

Von Miller ranked second in the NFL with 13.5 sacks in 2016.

MOST SACKS, NFL, 2016

Player Player	No.
1. Vic Beasley Jr., Atl.	15.5
2. Von Miller, Den	13.5
3. Lorenzo Alexander, Buf.	12.5
Danielle Hunter, Min.	12.5
Markus Golden, Ari.	12.5

MILLER IN ELITE BRONCOS SACK GROUP

Broncos outside linebacker Von Miller currently ranks second in franchise history in career sacks (80.5).

He is also the first player in Broncos history—and one of just five active players—to record at least five sacks in each of his first seven NFL seasons.

MOST CAREER SACKS. BRONCOS HISTORY

	Player	Years	No.
1.	Simon Fletcher	1985-95	97.5
2.	Von Miller	2011-pres.	80.5
3.	Karl Mecklenburg	1983-94	79.0
4.	Barney Chavous	1973-85	75.0
5.	Rulon Jones	1980-88	73.5

*Note: Broncos sack totals before 1982 derived from play-by-play analysis

LONGEST STREAK OF FIVE-SACK SEASONS TO BEGIN CAREER (ACTIVE PLAYERS)

Player Player	No.	Years
1. Cliff Avril, Det./Sea.	9	2008-16
Elvis Dumervil, Den./Bal.	9	2006-15*
3. Clay Matthews, G.B.	8	2009-16
Cameron Wake, Mia.	8	2009-16
5. Von Miller, Den.	7	2011-17

^{*}Spent 2010 season on injured reserve



DEFENSIVE NOTES

MILLER SECOND FASTEST TO 80 CAREER SACKS

Broncos outside linebacker Von Miller (80.5 total sacks in first 94 games) is the second-fastest player in NFL history to reach 80 career sacks.

FASTEST PLAYERS TO REACH 80 CAREER SACKS, NFL HISTORY

	Player	<u>GP</u>
1.	Reggie White*	70
2.	Von Miller	94
3.	DeMarcus Ware	96
	Bruce Smith	96
5.	Leslie O'Neal	99

^{*}Including 1st two pro seasons in USFL, White took 81 games to to reach 80 career sacks

MILLER THIRD IN HISTORY IN SACKS PER GAME

Broncos outside linebacker Von Miller ranks third in NFL history (since 1982) in sacks per game (0.85) among players who have appeared in 50 or more contests.

MOST SACKS PER GAME, NFL HISTORY (Since 1982 / min. 50 GP)

Player	GP	Sk	Sk/G
1. J.J. Watt*	88	76.0	0.86
Reggie White	232	198.0	0.85
3. Von Miller*	95	80.5	0.85
4. Mark Gastineau	89	74.0	0.83
Justin Houston*	83	67.5	0.81
	*active player		

MILLER FIRST IN SACKS SINCE ENTERING NFL

Von Miller's 80.5 career sacks are the most in the NFL since he entered the league as the No. 2 overall draft choice of the Broncos in 2011.

MOST SACKS, NFL, 2011-PRES.

Player	No.
1. Von Miller, Den	80.5
2. J.J. Watt, Hou.	76.0
3. Cameron Wake, Mia.	68.0
4. Justin Houston, K.C.	67.5
Ryan Kerrigan, Was.	64.5

MILLER'S 10-SACK SEASONS

Broncos outside linebacker Von Miller and Ring of Fame linebacker Simon Fletcher are the only players in franchise history with five 10-sack seasons.

Miller is also one of just six players in NFL history (since 1982) to record 10 sacks in at least five of their first six seasons.

MOST SEASONS WITH 10+ SACKS, BRONCOS HISTORY

Player	No.	Years
1. Von Miller	5	2011-12, '14-16
Simon Fletcher	5	1989-93
3. Paul Smith	4	1970-73
4. Elvis Dumervil	3	2007, '09, '12
Rulon Jones	3	1980, '84-85
Rich Jackson	3	1968-70

MOST 10+SACK SEASONS IN FIRST SIX YEARS. NFL HISTORY (Since 1982)

	Player	Years	No.
1.	Reggie White*	1985-90	6
2.	Von Miller	2011-16	5
	DeMarcus Ware	2006-10	5
	Derrick Thomas*	1989-94	5
	Bruce Smith*	1986-90	5
	Richard Dent*	1984-88	5
		5 5 4 44 4 65	

*Member of the Pro Football Hall of Fame

MILLER'S SACK STREAKS

Broncos outside linebacker Von Miller has recorded seven career sack streaks spanning five or more games, including a seven-game streak from 2015-16 that tied for the third-longest streak in team history.

VON MILLER'S LONGEST CAREER STREAKS WITH AT LEAST A HALF SACK

	Year(s)	Games	No.
1.	2015-16	16, 1-6	7
	2014	2-7	6
	2012	8-13	6
4.	2017	2-6	5
	2015	9-13	5
	2011	8-12	5
	2011	2-6	5

LONGEST SACK STREAKS, BRONCOS HISTORY

	Player	Year(s)	Games	No.
1.	Simon Fletcher	1992-93	10-16, 1-3	10*
2.	Simon Fletcher	1991	9-16	8
3.	Von Miller	2015-16	16, 1-6	7
	Lyle Alzado	1984-85	9-14, 1	7
		*NFL record		

HARRIS JR.: UNDRAFTED TO PRO BOWLER

Signed by the Broncos as a college free agent in 2011, cornerback Chris Harris Jr. is one of just five undrafted cornerbacks in pro football history to make three or more Pro Bowls with his original team.

UNDRAFTED CBs TO MAKE MULTIPLE PRO BOWLS WITH THEIR ORIGINAL TEAM

<u>Player</u>	Team	Pro Bowls w/original team
Cornell Green	Dallas	5 (1967-69, '71'72)*
Emmitt Thomas	Kansas City	5 (1968, '71-72, '74-75)*
Robert James	Buffalo	3 (1972-74)
Everson Walls	Dallas	4 (1981-83, '85)
Chris Harris Jr.	Denver	3 (2014-16)
*Total	s include AFL All-	-Star selections

HARRIS JR./TALIB A PRO BOWL DUO

Broncos cornerbacks Chris Harris Jr. and Aqib Talib became just the second pair of cornerback teammates in NFL history to earn three consecutive Pro Bowl nods. They join Cleveland's Hanford Dixon and Frank Minnifield (Cle., '86-88) as the only duos to accomplish the feat.

NFL CORNERBACK TEAMMATES TO MAKE THREE CONSECUTIVE PRO BOWLS

Players	Team	Years
Dixon/Minnifield	Cleveland	1986-88
Harris Jr./Talib	Denver	2014-16

TALIB A PRO BOWLER IN EACH OF LAST FOUR YEARS

Denver's Aqib Talib is one of three NFL cornerbacks to make the Pro Bowl in each of the last four seasons.

He was selected to his first career Pro Bowl with New England in 2013 before making three consecutive Pro Bowls during his first three seasons (2014-2016) with Denver.

MOST PRO BOWL SELECTIONS BY AN NFL CORNERBACK SINCE 2013

Player		No.
1.	Aqib Talib, N.E./Den.	4
	Patrick Peterson, Ari.	4
	Richard Sherman, Sea.	4

DEFENSIVE / SPECIAL TEAMS NOTES

TALIB HAS A KNACK FOR THE BALL

Aqib Talib, who was selected to his third consecutive Pro Bowl in 2015, has posted the most interceptions (34) by a cornerback in the league since he entered the NFL in 2008.

MOST INTERCEPTIONS BY A CORNERBACK, NFL, 2008-PRES.

	Player	GP	No.
1.	Aqib Talib	127	34
2.	Richard Sherman	103	32
3.	Brent Grimes	125	31
4.	D. Rodgers-Cromartie	144	30
	Tramon Williams	142	30

TALIB FINDS THE END ZONE

Broncos cornerback Aqib Talib's 10 interceptions returned for a touch-down are the fourth most in NFL history.

His six interceptions returned for touchdowns since he joined the Broncos in 2014 are the most in team annals.

MOST INTERCEPTIONS FOR TOUCHDOWNS, NFL HISTORY

	Player	No.
1.	Rod Woodson	12
2.	Darren Sharper	11
	Charles Woodson	11
4.	Aqib Talib	10
5.	Deion Sanders	9
	Ken Houston	9
	Aeneas Williams	9

MOST INTERCEPTIONS FOR TOUCHDOWNS, BRONCOS HISTORY

	Player	No.
1.	Aqib Talib	6
2.	Tyrone Braxton	4
	Mike Harden	4
4.	Chris Harris Jr.	3
	Champ Bailey	3
	Tom Jackson	3
	Randy Gradishar	3
	Billy Thompson	3
	Nemiah Wilson	3

TALIB'S RECORD INTERCEPTION RETURN

Aqib Talib returned an interception 103 yards for a touchdown against Dallas in Week 2 to represent the longest such play in Broncos history and tie for the third-longest interception return in NFL history.

The play also represented the third-longest return of any kind in team history.

LONGEST INTERCEPTION RETURNS, NFL HISTORY

	Player	Opp. (Date)	Length
1.	Ed Reed, Bal.	vs. Phi. (11/23/08)	107t
2.	Ed Reed, Bal.	vs. Cle. (11/7/04)	106t
3.	Aqib Talib, Den.	vs. Dal. (09/17/17)	103t
	Louis Oliver, Mia.	at Buf. (10/4/92)	103t
5.	Six players	- '	102t

LONGEST INTERCEPTION RETURNS, BRONCOS HISTORY Player Onn. (Date) Length

	Player	Upp. (Date)	Lengtn
1.	Aqib Talib, Den.	vs. Dal. (09/17/17)	103t
2.	Chris Harris Jr.	at Bal. (12/16/12)	98t
3.	Darrent Williams	at Oak. (11/13/05)	80t
	Ray Crockett	at Oak. (9/20/98)	80t
5.	Jimmy Spencer	vs. Sea. (12/10/00)	79t

PEKO'S IRONMAN STREAK

Nose tackle Domata Peko Sr., who was signed by the Broncos as an unrestricted free agent this year after 11 seasons with Cincinnati, has started 119 consecutive games to represent the longest active streak by a defensive lineman and the third-longest streak by any defensive player.

MOST CONSECUTIVE STARTS BY ACTIVE DEFENSIVE PLAYERS

_	Player	Pos.	No.
1.	Brandon Carr, K.C./Dal./Bal.	CB	152
2.	Glover Quin, Det.	S/CB	123
3.	Domata Peko Sr.	DT	119
4.	Connor Barwin, Hou./Phi./LAR	LB/DE	103
	Ryan Kerrigan, Was.	LB	103
	Patrick Peterson, Ari.	CB	103

McManus among most accurate kickers in team history

Broncos kicker Brandon McManus has connected on 88-of-107 field goal attempts with his 82.2 field goal percentage representing the second best career mark in team history (incl. postseason; min. 20 att.).

BEST OVERALL FIELD GOAL PERCENTAGE, BRONCOS HISTORY (Postseason included / min. 20 att.)

	Player	FGM	FGA	Pct.
1.	Matt Prater	150	181	82.9
2.	Brandon McManus	88	107	82.2
3.	Jason Elam	410	508	80.7
4.	David Treadwell	106	138	76.8
5.	Rich Karlis	149	211	70.6

McManus Shows Leg Strength

Broncos kicker Brandon McManus kicked the third-most field goals in Broncos history from 50 yards or longer.

The fourth-year kicker has booted two of the nine longest field goals in Broncos history.

MOST 50+ YARD FIELD GOALS, BRONCOS HISTORY

	Player	No.
1.	Jason Elam	37
2.	Matt Prater	21
3.	Brandon McManus	8
4.	Rich Karlis	6

BRANDON MCMANUS' CAREER FIELD GOAL ATTEMPTS FROM 50+ YARDS

Year	Md.	Att.	Pct.
2014	0	2	0.0
2015	5	7	71.4
2016	3	6	50.0
2017	0	1	0.0
Totals	8	16	50.0

LONGEST FIELD GOALS, BRONCOS HISTORY

LONGLOT TILLE GOTILO, BROKOGO HIGTOTT				
	Player	Opp. (Date)	<u>Length</u>	
1.	Matt Prater	vs. Tennessee (12/8/13)	64	
2.	Jason Elam	vs. Jacksonville (10/25/98)) 63	
3.	Matt Prater	vs. Chicago (12/11/12)	59	
	Matt Prater	vs. N.Y. Jets (10/17/10)	59	
5 .	Brandon McManus	vs. Baltimore (9/13/15)	57	
	Fred Steinfort	vs. Washington (10/13/80) 57	
7.	Brandon McManus	vs. Baltimore (9/13/15)	56	
	Matt Prater	at Kansas City (9/28/08)	56	
	Jason Elam	at Houston (11/26/95)	56	

SPECIAL TEAMS / MISCELLANEOUS NOTES

DIXON HAS HUGE ROOKIE SEASON

Riley Dixon, who was selected by Denver in the seventh round (228th overall) of the 2016 NFL Draft, posted the best net punting average (41.3) in NFL history by a rookie.

HIGHEST NET PUNTING AVERAGE BY A ROOKIE, NFL HISTORY (since 1976)

	Player	Year	Net Avg.
1.	Riley Dixon, Den.	2016	41.3
2.	Bryan Anger, Jac.	2012	40.8
3.	Sam Martin, Det.	2013	40.4
4.	Johnny Hekker, Stl.	2012	39.9
5.	Ryan Allen, N.E.	2013	39.9

SHELBY HARRIS BLOCKS FG TO PRESERVE WEEK 1 WIN

Broncos defensive end Shelby Harris blocked a 44-yard field goal attempt by Chargers kicker Younghoe Koo with five seconds remaining in Week 1 to preserve Denver's 24-21 win.

The play marked just the third time the Broncos have won by blocking a potential game-tying or go-ahead field goal in the last minute of the fourth quarter or overtime.

POTENTIAL GAME-TYING OR GO-AHEAD FGS BLOCKED BY THE BRONCOS IN THE LAST MINUTE OF THE 4TH QUARTER OR OVERTIME (in victories)

Player	Opp. (Date)	Qtr.	FG Att.	Result
Dennis Smith	vs. S.D. (11/17/85)	0T	40	W, 30-24 (OT)
Shane Dronett	at K.C. (12/4/94)	4th	37	W, 20-17 (OT)
Shelby Harris	vs. LAC (9/11/17)	4th	44	W, 24-21

DECADES OF SUCCESS

The Broncos are in their sixth decade of professional football, looking to build off a body of work that ranks as the most consistent in the NFL in terms of winning over the last three decades.

Denver is one of just four teams to record three 90+ win decades since 1960 and the only organization to do so in each of the last three decades.

Below is a look at the Broncos' record by the decade. In its 50-plus seasons of football, Denver has posted the fifth-most regular-season wins (468 / 468-397-10) in the NFL and advanced to the postseason 22 times.

BRONCOS REGULAR-SEASON RECORD BY DECADE

Decade	W	L	T	Pct.	Playoff Berths	Win Rk.
1960s	39	97	4	.287	0	22nd
1970s	75	64	5	.539	3	8th
1980s	93	58	1	.615	5	4th
1990s	94	66	0	.588	5	7th
2000s	93	67	0	.581	4	6th
2010s	74	45	0	.622	5	5th
TOTALS	468	397	10	.541	22	5th

MOST DECADES WITH 90+ REGULAR SEASON WINS, SINCE 1960

Team	90+ Win Decades	Decades (Win Total)
1. Denver	3	1980s (93), 1990s (94), 2000s (93)
Green Bay	3	1960s (96), 1990s (93), 2000s (95)
Miami	3	1970s (104), 1980s (94), 1990s (95)
Pittsburgh	3	1970s (99), 1990s (93), 2000s (103)

HOME SELLOUT STREAK

The Broncos have sold out every home game since the beginning of the 1970 season with the exception of two replacement games played during the 1987 strike (both games were sold out before the strike).

Denver has thus sold out 369 consecutive regular-season games, which marks the longest sellout streak in the NFL in a single city. With postseason games factored in, the total reaches 391.

LONGEST HOME SELLOUT STREAKS, REGULAR SEASON, NFL HISTORY

Team	Games	Year Started
1. Denver	369	1970
Pittsburgh	352	1972
3. N.Y. Giants	331	1974
4. Green Bay	330	1960

HOME, SWEET HOME

The Broncos own the NFL's best home record during Owner Pat Bowlen's tenure (since 1984) in the regular season and postseason with a 210-77 (.732) mark.

TOP HOME RECORDS, NFL, 1984-PRES.

Team	Regular Season	Postseason	Total	Pct.
Denver	195-73-0 (.728)	15-5 (.750)	210-78-0	.729
New England	183-86-0 (.680)	20-3 (.870)	203-89-0	.695
Pittsburgh	184-81-1 (.694)	13-7 (.650)	197-88-1	.691
Baltimore	117-54-1 (.683)	3-2 (.600)	120-56-1	.681
Green Bay	181-85-2 (.679)	11-5 (.688)	192-90-2	.680
	Denver New England Pittsburgh Baltimore	Denver 195-73-0 (.728) New England 183-86-0 (.680) Pittsburgh 184-81-1 (.694) Baltimore 117-54-1 (.683)	Denver 195-73-0 (.728) 15-5 (.750) New England 183-86-0 (.680) 20-3 (.870) Pittsburgh 184-81-1 (.694) 13-7 (.650) Baltimore 117-54-1 (.683) 3-2 (.600)	Denver 195-73-0 (.728) 15-5 (.750) 210-78-0 New England 183-86-0 (.680) 20-3 (.870) 203-89-0 Pittsburgh 184-81-1 (.694) 13-7 (.650) 197-88-1 Baltimore 117-54-1 (.683) 3-2 (.600) 120-56-1

BRONCOS SUCCESSFUL IN OVERTIME

The Denver Broncos own the most overtime wins in professional football history (28) with their .604 win percentage (28-18-2) ranking second all-time since the system was instituted in 1974.

MOST OVERTIME WINS, REGULAR SEASON, NFL HISTORY

Team	W	L	T	Pct.
1. Denver	28	18	2	.604
2. Arizona	26	16	3	.611
3. Chicago	25	21	0	.543
Washington	25	15	1	.622
5. N.Y. Jets	24	18	2	.568



SPECIAL TEAMS / MISCELLANEOUS NOTES

BRO	NCOS ALL-TIN	ME YEAR-BY-YEA	R RECORDS
YEAR	PRESEASON	REG. SEASON	PLAYOFFS
1960	0-5	REG. SEASON 4-9-1	0-0
1961	1-4	3-11	0-0
1962	2-2	7-7	0-0
1963	2-3	2-11-1	0-0
1964	2-3	2-11-1	0-0
		4-10	
1966	1-3	4-10	0-0
1967		3-11	0-0
1968	1-4	5-9	0-0
1969	1-4		0-0
		5-9	
1974	4-2		0-0
1975		6-8	0-0
		9-5	
		12-2	
1978	2-2	10-6	0-1
		10-6	
		8-8	
		10-6	
1982	4-0	2-7	0-0
		9-7	
		13-3	
1985			0-0
1986		11-5	2-1 (S.B. loss)
1987		10-4-1	2-1 (S.B. loss)
1988	3-1	8-8	0-0
1989			2-1 (S.B. 10SS)
1990		5-11	
		8-8 9-7	
		7-9	
1994	?_?	8-8	0-0 0-0
		13-3	
		12-4	
1997	3-1	14-2	3-0 (S.B. Win)
1999		6-10	(J
		11-5	
		8-8	
			0-0
		10-6	0-1
		10-6	
		13-3	
			0-0
	2-2		0-0
2008	2-2		0-0
2009	1-3	8-8	0-0
2010	1-3	4-12	0-0
		8-8	
2012	2-2	13-3	0-1
2013	2-2	13-3	2-1 (S.B. loss)
2014		12-4	0-1
		12-4	3-0 (S.B. win)
			0-Ó
2017	4-0	3-4	0-0
TOTAL .	.141-120 (.540) .	. 468-397-10 (.541)	23-19 (.548)

2017 REGULAR SEASON BRONCOS INDIVIDUAL SINGLE-GAME HIGHS

YARDS RUSHING	
RUSHING ATTEMPTS	. 25, C.J. Anderson, vs. Dal. (9/17/17)
RUSHING TOUCHDOWNS	.1, 4x, (last Devontae Booker, at K.C. 10/30/17)
YARDS PASSING	. 376, Trevor Siemian, vs. NYG (10/15/17)
PASS ATTEMPTS	. 50, Trevor Siemian, vs. NYG (10/15/17)
PASS COMPLETIONS	. 29, Trevor Siemian, vs. NYG (10/15/17)
TOUCHDOWN PASSES	. 4, Trevor Siemian, vs. Dal. (9/17/17)
PASSES HAD INTERCEPTED	
RECEPTIONS	
RECEIVING YARDS	. 133, Demaryius Thomas, vs. NYG (10/15/17)
RECEIVING TOUCHDOWNS	.2, Emmanuel Sanders, vs. Dal. (9/17/17)
TOTAL YARDS FROM SCRIMMAGE	. 133, Demaryius Thomas, vs. NYG (10/15/17)
ALL-PURPOSE YARDS	. 118, Demaryius Thomas, vs. NYG (10/15/17)
FIELD GOALS	
TACKLES	. 11, Justin Simmons, vs. NYG (10/15/17)
INTERCEPTIONS	. 1, 5x, (last Darian Stewart, at K.C. 10/30/17)
SACKS	. 2.0, 2x, (last Von Miller, at LAC 10/22/17)
LONGEST RUN FROM SCRIMMAGE	. 32, C.J. Anderson, at Buf. (9/24/17)
LONGEST PASS COMPLETION	. 44, Trevor Siemian, vs. LAC (9/11/17)
LONGEST PASS RECEPTION	. 44, Virgil Green, vs. LAC (9/11/17)
LONGEST INTERCEPTION RETURN	. 103, Aqib Talib, vs. Dal. (9/17/17)
LONGEST PUNT RETURN	
LONGEST KICKOFF RETURN	.61, Brendan Langley, vs. LAC(10/22/17)
LONGEST PUNT	. 55, Riley Dixon, vs. NYG (10/15/17)
LONGEST FIELD GOAL	. 46, Brandon McManus, vs. Oak. (9/24/17)

2017 REGULAR SEASON OPPONENTS INDIVIDUAL SINGLE-GAME HIGHS

YARDS RUSHING	117, Orleans Darkwa, vs. NYG (10/15/17)
RUSHING ATTEMPTS	
RUSHING TOUCHDOWNS	
YARDS PASSING	238, Dak Prescott, vs. Dal. (9/17/17)
PASS ATTEMPTS	,
PASS COMPLETIONS	
TOUCHDOWN PASSES	3, Philip Rivers, vs. LAC (9/11/17)
PASSES HAD INTERCEPTED	2, Dak Prescott, vs. Dal. (9/17/17)
RECEPTIONS	10, Jason Witten, vs. Dal. (9/17/17)
RECEIVING YARDS	113, Travis Kelce, at K.C. (10/30/17)
RECEIVING TOUCHDOWNS	1, 12x, (last Travis Kelce, at K.C. 10/30/17)
TOTAL YARDS FROM SCRIMMAGE	130, Orleans Darkwa, vs. NYG (10/15/17)
ALL-PURPOSE YARDS	130, Orleans Darkwa, vs. NYG (10/15/17)
FIELD GOALS	
TACKLES	14, Jatavis Brown, vs. LAC (9/11/17)
INTERCEPTIONS	
SACKS	3.0, Jason Pierre-Paul, vs. NYG (10/15/17)
LONGEST RUN FROM SCRIMMAGE	47, Orleans Darkwa, vs. NYG (10/15/17)
LONGEST PASS COMPLETION	
LONGEST PASS RECEPTION	
LONGEST INTERCEPTION RETURN	
LONGEST PUNT RETURN	
LONGEST KICKOFF RETURN	
LONGEST PUNT	
LONGEST FIELD GOAL	56, Dan Bailey, vs. Dal. (9/17/17)

2017 REGULAR SEASON BRONCOS TEAM SINGLE-GAME HIGHS AND LOWS

BRONCOS	HIGHS	LOWS
TOTAL FIRST DOWNS	26, vs. Dal. (9/17/17)	12, at LAC (10/22/17)
TOTAL NET YARDS	412, vs. NYG (10/15/17)	251, at LAC (10/22/17)
TOTAL OFFENSIVE PLAYS	75, vs. NYG (10/15/17)	59, at LAC (10/22/17)
NET YARDS RUSHING	178, vs. Dal. (9/17/17)	46, vs. NYG (10/15/17)
RUSHING ATTEMPTS	39, vs. Dal. (9/17/17)	17, vs. NYG (10/15/17)
NET YARDS PASSING	366, vs. NYG (10/15/17)	155, vs. Oak. (10/1/17)
	54, vs. NYG (10/15/17)	
PASS COMPLETIONS	31, vs. NYG (10/15/17)	17, vs. LAC (9/11/17)
	3, at K.C. (10/30/17)	
	5, at LAC (10/22/17)	
	8, at LAC (10/22/17)	
	51.0, vs. NYG (10/15/17)	
NET PUNTING AVERAGE	49.0, vs. LAC (9/11/17)	28.3, at Buf. (9/24/17)
	5, 2x, (last at LAC 10/22/17)	
	55, at LAC (10/22/17)	
	3, 3x, (last at K.C. 10/30/17)	
	93, at LAC (10/22/17)	
	2, vs. Dal. (9/17/17)	
	126, vs. Dal. (9/17/17)	
	10, 2x, (last at LAC 10/22/17)	
	79, at Buf. (9/24/17)	
	3, 2x, (last at LAC 10/22/17)	
	2, 2x, (last at K.C. 10/30/17)	
	4, at Buf. (9/24/17)	
	1, at K.C. (10/30/17)	
	2, vs. NYG (10/15/17)	
TIME OF POSSESSION	34:13, vs. LAC (9/11/17)	29:24, vs. NYG (10/15/17)
		, , , , , , , , , , , , , , , , , , , ,

2017 REGULAR SEASON OPPONENTS TEAM SINGLE-GAME HIGHS AND LOWS

<u>OPPONENTS</u>	HIGHS	LOWS
TOTAL FIRST DOWNS	. 17, vs. LAC (9/11/17)	. 11, vs. Oak. (10/1/17)
TOTAL NET YARDS	. 276, at K.C. (10/30/17)	. 242, at LAC (10/22/17)
TOTAL OFFENSIVE PLAYS	. 66, vs. Dal. (9/17/17)	. 53, vs. Oak. (10/1/17)
NET YARDS RUSHING	. 148, vs. NYG (10/15/17)	. 24, vs. Oak. (10/1/17)
RUSHING ATTEMPTS	. 33, at Buf. (9/24/17)	. 14, vs. Dal. (9/17/17)
	. 230, vs. Oak. (10/1/17)	
PASS ATTEMPTS	. 50, vs. Dal. (9/17/17)	. 19, vs. NYG (10/15/17)
PASS COMPLETIONS	. 30, vs. Dal. (9/17/17)	. 11, vs. NYG (10/15/17)
	. 2, vs. Dal. (9/17/17)	
	. 4, at Buf. (9/24/17)	
	. 8, at LAC (10/22/17)	
	.51.6, at LAC (10/22/17)	
	. 46.0, vs. NYG (10/15/17)	
	.3, at LAC (10/22/17)	
	. 88, at LAC (10/22/17)	
	.3, at K.C. (10/30/17)	
	.70, vs. Oak. (10/1/17)	
	. 3, at K.C. (10/30/17)	
	. 64.0, vs. NYG (10/15/17)	
	.9, at LAC (10/22/17)	
	.81, at LAC (10/22/17)	
	. 1, 2x, (last at K.C. 10/30/17)	
	.1, at K.C. (10/30/17)	
	.5, at LAC (10/22/17)	
	.3, at LAC (10/22/17)	
	. 2, 3x, (last at K.C. 10/30/17)	
TIME OF POSSESSION	. 31:04, at LAC (10/22/17)	. 25:47, vs. LAC (9/11/17)

2017 BRONCOS REGULAR SEASON SITUATIONAL RECORDS

SITUATION	. Record
when leading after 1st quarter	3-1
losses: at Buf. (9/24) when leading after 2nd quarter	3-0
losses: when leading after 3rd quarter	3-0
losses: when trailing after 1st quarter	0-3
Iosses: vs. NYG (10/15), at LAC (10/22), at K.C. (10/30) when trailing after 2nd quarter	0-3
losses: vs. NYG (10/15), at LAC (10/22), at K.C. (10/30) when trailing after 3rd quarter	0-4
losses: at Buf. (9/24), vs. NYG (10/15), at LAC (10/22), at K.C. (10/30) when Denver scores first	3-1
losses: at Buf. (9/24) when opponent scores first	0-3
losses: vs. NYG (10/15), at LAC (10/22), at K.C. (10/30) when tied at the half	0-1
losses: at Buf. (9/24) when Denver rushes for 100 yards	3-0
losses: when opponent rushes for 100 yards	0-1
losses: vs. NYG (10/15) when winning turnover margin wins: vs. Oak (10/1) losses:	1-0
when losing turnover margin	1-4
when Denver passes for 300 yards	0-1
when opponent passes for 300 yards	0-0
when playing indoors	0-0
when playing outdoors	3-4
when playing on an artificial surface	0-1
when playing on natural grass	3-3
when winning the coin toss	1-0
when losing the coin toss	2-4
when scoring 20 or more points	
when yielding 20 or more points	1-4
in overtime games	0-0

THE LAST TIME IT HAPPENED

(REFLECTS THE LAST TIME EACH INDIVIDUAL STATISTIC OCCURRED IN THE REGULAR SEASON AND PLAYOFFS) - 2017 PERFORMANCES BOLDED: SUPER BOWL PERFORMANCES IN ITALICS

100 YARDS RUSHING:

Broncos: C.J. Anderson, 25-118, 1 TD, vs. Dallas, 9/17/17 Playoffs: Terrell Davis, 25-102, vs. Atlanta, 1/31/99 Orleans Darkwa, 21-117, vs. N.Y. Giants, 10/15/17 Opponents: Ray Rice, 30-131, 1 TD, vs. Baltimore, 1/12/13 Playoffs:

200 YARDS RUSHING:

Knowshon Moreno, 37-224, 1 TD, at New England, 11/24/13 Broncos:

Playoffs: Has never happened

Jamaal Charles, 25-259, 2 TD, vs. Kansas City, 1/3/10 Opponents: Playoffs: Tim Smith, 23-204, 2TD, vs. Washington, 1/31/88

TWO 100-YARD RUSHERS:

Willis McGahee (163) and Tim Tebow (118), at Oakland, 11/6/11 Broncos: Playoffs: Terrell Davis (184) and Derek Loville (103), vs. Jacksonville, 12/27/97 Opponents: Curt Warner (126) and John L. Williams (109), at Seattle, 12/11/88 Playoffs:

100-YARD RUSHER AND 100-YARD RECEIVER: Ronnie Hillman (117) and Demaryius Thomas (117), vs. San Diego, 1/3/16 Broncos

Playoffs: Terrell Davis (102) and Rod Smith (152), vs. Atlanta, 1/31/99 Opponents: Tre Mason (113) and Kenny Britt (128), at St. Louis, 11/16/14

Playoffs: Tim Smith (204) and Ricky Sanders (193), vs. Washington, 1/31/88

100-YARD RUSHER AND TWO 100-YARD RECEIVERS:

Ronnie Hillman (111), Demaryius Thomas (111) and Emmanuel Sanders (109), at Cleveland, 10/18/15 Broncos:

Playoffs: Has never happened

Ryan Grant (104), Greg Jennings (141) and James Jones (107) vs. Green Bay, 10/29/07 - OT Opponents:

Playoffs: Has never happened

100-YARD RUSHER, 300-YARD PASSER, 100-YARD RECEIVER:

C.J. Anderson (101), Peyton Manning (340), Demaryius Thomas (168), vs. Green Bay, 11/1/15 Broncos: Playoffs: Terrell Davis (102), John Elway (336), Rod Smith (152), vs. Atlanta, 1/31/99 R. Grant (104 rush), B. Favre (331 pass), G. Jennings (141 rec.), J. Jones (107 rec.) vs. G.B., 10/29/07 - OT Opponents: Tim Smith (204), Doug Williams (340), Ricky Sanders (193), vs. Washington, 1/31/88 Playoffs:

100-YARD RUSHER, 300-YARD PASSER AND TWO 100-YARD RECEIVERS:

M. Ball (117), P. Manning (403), E. Decker (174) and D. Thomas (106), at Kansas City, 12/1/13 Broncos:

Playoffs:

R. Grant (104 rush), B. Favre (331 pass), G. Jennings (141 rec.), J. Jones (107 rec.), vs. Green Bay, 10/29/07 - OT Opponents:

Playoffs: Has never happened

100-YARD RUSHER AND 300-YARD PASSER:

C.J. Anderson (101) and Peyton Manning (340), vs. Green Bay, 11/1/15 Broncos: Plavoffs: Terrell Davis (102) and John Elway (336), vs. Atlanta, 1/31/99 Ryan Mathews (120) and Philip Rivers (313), vs. San Diego, 1/2/11 Opponents: Playoffs: Ray Rice (131) and Joe Flacco (331), vs. Baltimore, 1/12/13

100-YARD RECEIVER AND 300-YARD PASSER:

Demaryius Thomas (133) and Trevor Siemian (376), vs. N.Y. Giants, 10/15/17 Broncos: Demaryius Thomas (134) and Peyton Manning (400), vs. New England, 1/19/14 Playoffs: Antonio Brown (189) and Ben Roethlisberger (380), at Pittsburgh, 12/20/15 Opponents: Playoffs: Rob Gronkowski (144) and Tom Brady (310), vs. New England, 1/24/16

TWO 100-YARD RECEIVERS AND 300-YARD PASSER:

Emmanuel Sanders (100), Demaryius Thomas (126) and Trevor Siemian (334), at Tennessee, 12/11/16 Broncos:

Playoffs: Has never happened

Jerome Simpson (136), A.J. Green (124) and Andy Dalton (332), vs. Cincinnati, 9/18/11 Opponents: Playoffs: Reggie Wayne (221), Dallas Clark (112) and Peyton Manning (458), at Indianapolis, 1/9/05

THREE 100-YARD RECEIVERS AND 300-YARD PASSER:

Has never happened Broncos: Playoffs: Has never happened

Terrance Williams (151), Dez Bryant (141), Jason Witten (121) and Tony Romo (506), at Dallas, 10/6/13 Opponents:

Playoffs: Has never happened

TWO RUSHING TOUCHDOWNS:

Broncos: C.J. Anderson, 15-113, 2 TD, vs. New England, 11/29/15 Playoffs: Mike Anderson, 19-69, 2 TD, vs. New England, 1/14/06 Latavius Murray, 20-114, 3 TD, at Oakland, 11/6/16 Opponents: Playoffs: Jamal Lewis, 30-110, 2 TD, at Baltimore, 12/31/00

THREE RUSHING TOUCHDOWNS:

C.J. Anderson, 13-87, 3 TD, vs. Oakland, 12/28/14 Broncos: Terrell Davis, 30-157, 3 TD, vs. Green Bay, 1/25/98 Playoffs: Latavius Murray, 20-114, 3 TD, at Oakland, 11/6/16 Opponents: Napoleon McCallum, 13-81, 3 TD, at L.A. Raiders, 1/9/94 Plavoffs:

FOUR RUSHING TOUCHDOWNS:

Broncos: Clinton Portis, 22-218, 5 TD, vs. Kansas City, 12/7/03

Playoffs: Has never happened

Curt Warner, 23-126, 4 TD, at Seattle, 12/11/88 Opponents:

Playoffs: Has never happened

FIVE RUSHING TOUCHDOWNS:

Clinton Portis, 22-218, 5 TD, vs. Kansas City, 12/7/03 Broncos:

Playoffs: Has never happened Opponents: Has never happened Plavoffs: Has never happened

300 YARDS PASSING:

Trevor Siemian, 35-51, 334 yds., 1 TD, 0 INT, at Tennessee, 12/11/16 Tim Tebow, 10-21, 316 yds., 2 TD, 0 INT, vs. Pittsburgh, 1/8/12 Drew Brees, 21-29, 303 yds., 3 TD, 2 INT, at New Orleans, 11/13/16 Broncos: Playoffs: Opponents: Playoffs: Tom Brady, 27-56, 310 yds., 1 TD, 2 INT, vs. New England, 1/24/16

400 YARDS PASSING:

Peyton Manning, 34-57, 438 yds., 2 TD, 2 INT, at New England, 11/2/14 Broncos: Playoffs: Peyton Manning, 32-43, 400 yds., 2 TD, 0 INT, vs. New England, 1/19/14 Tony Romo, 25-36, 506 yds., 5 TD, 1 INT, at Dallas, 10/6/13 Opponents:

Plavoffs: Peyton Manning, 27-33, 458 yds., 4 TD, 1 INT, at Indianapolis, 1/9/05

THREE TOUCHDOWN PASSES:

Trevor Siemian, 22-32, 231 yds., 4 TD, 1 INT, vs. Dallas, 9/17/17 Broncos: Playoffs: Peyton Manning, 28-43, 290 yds., 3 TD, 2 INT, vs. Baltimore, 1/12/13 Drew Brees, 21-29, 303 yds., 3 TD, 2 INT, at New Orleans, 11/13/16 Opponents: Playoffs: Joe Flacco, 18-34, 331 yds., 3 TD, 0 INT, vs. Baltimore, 1/12/13

FOUR TOUCHDOWN PASSES:

Trevor Siemian, 22-32, 231 yds., 4 TD, 1 INT, vs. Dallas, 9/17/17 Broncos: Playoffs: Has never happened

Tom Brady, 33-53, 333 yds., 4 TD, 1 INT, at New England, 11/2/14 Tom Brady, 26-34, 363 yds., 6 TD, 1 INT, at New England, 1/14/12 Opponents: Playoffs:

FIVE TOUCHDOWN PASSES:

Peyton Manning, 31-44, 340 yds., 5 TD, 2 INT, at Oakland, 11/9/14 Broncos:

Playoffs: Has never happened

Tony Romo, 25-36, 506 yds., 5 TD, 1 INT, at Dallas, 10/6/13 Opponents: Tom Brady, 26-34, 363 yds., 6 TD, 1 INT, at New England, 1/14/12 Playoffs:

SIX OR MORE TOUCHDOWN PASSES:

Peyton Manning, 27-42, 462 yds., 7 TD, 0 INT, vs. Baltimore, 9/5/13 Broncos: Playoffs:

Opponents: Len Dawson, 23-38, 435 yds., 6 TD, 0 INT, at Kansas City, 11/1/64 Playoffs: Tom Brady, 26-34, 363 yds., 6 TD, 1 INT, at New England, 1/14/12

100 YARDS RECEIVING:

Broncos: Demaryius Thomas, 10-133, vs. N.Y. Giants, 10/15/17 Playoffs: Demaryius Thomas, 13-118, 1 TD, vs. Seattle, 2/2/14 Opponents: Travis Kelce, 7-133, 1 TD, at Kansas City, 10/30/17 Rob Gronkowski, 8-144, 1 TD, vs. New England, 1/24/16 Plavoffs:

200 YARDS RECEIVING:

Demaryius Thomas, 8-226, 2 TD, vs. Arizona, 10/5/14 Demaryius Thomas, 4-204, 1 TD, vs. Pittsburgh, 1/8/12 Broncos: Playoffs: Torrance Small, 6-200, 2 TD, vs. New Orleans, 12/24/94 Opponents: Playoffs: Reggie Wayne, 10-221, 2 TD, at Indianapolis, 1/9/05

TWO 100-YARD RECEIVERS:

Emmanuel Sanders, 11-100, 1 TD and Demaryius Thomas, 10-126, 0 TD at Tennessee, 12/11/16 Broncos:

Playoffs: Has never happened

Opponents: Terrance Williams (151), Dez Bryant (141) and Jason Witten (121), at Dallas, 10/6/13 . Plavoffs

Reggie Wayne (221) and Dallas Clark (112), at Indianapolis, 1/9/05

TWO RECEIVING TOUCHDOWNS:

Emmanuel Sanders, 6-62, 2 TD, vs. Dallas, 9/17/17 Broncos: Playoffs: Owen Daniels, 2-33, 2 TD, vs. New England, 1/24/16 Opponents: Willie Snead, 5-47, 2 TD, at New Orleans, 11/13/16 Playoffs: Keenan Allen, 6-142, 2 TD, vs. San Diego, 1/12/14

THREE RECEIVING TOUCHDOWNS:

Broncos: Playoffs: Demaryius Thomas, 10-87, 3 TD, vs. Miami, 11/23/14

Has never happened

Dallas Clark, 5-43, 3 TD, at Indianapolis, 12/13/09 Opponents: Rob Gronkowski, 10-145, 3 TD, at New England, 1/14/12 Playoffs:

FOUR RECEIVING TOUCHDOWNS:

Eric Decker, 8-174, 4 TD, at Kansas City, 12/1/13 Broncos:

Playoffs: Has never happened

Opponents: Lance Alworth, 9-171, 4 TD, vs. San Diego, 12/1/68 Plavoffs: Has never happened

TWO INTERCEPTIONS:

Broncos: Darian Stewart, 2, at New Orleans, 11/13/16 Playoffs: Darrien Gordon, 2, vs. Atlanta, 1/31/99 Karlos Dansby, 2, at Cleveland, 10/18/15 Opponents: David Macklin, 2, at Indianapolis, 1/4/04 Playoffs:

THE LAST TIME IT HAPPENED

THREE INTERCEPTIONS:

Deltha O'Neal, 4, vs. Kansas City, 10/7/01 Broncos:

Plavoffs: Has never happened Mark Kelso, 3, at Buffalo, 12/12/92 Opponents:

Playoffs: Has never happened

FOUR INTERCEPTIONS:

Deltha O'Neal, 4, vs. Kansas City, 10/7/01 Broncos:

Playoffs: Has never happened Opponents: Has never happened Playoffs: Has never happened

TWO SACKS:

Von Miller, 2.0, at L.A. Chargers, 10/22/17 Broncos: Playoffs: Von Miller, 2.5, vs. Carolina, 2/7/16 Justin Houston, 2.0, at Kansas City, 10/30/17 Opponents: Playoffs: Kony Ealy, 3, vs. Carolina, 2/7/16

THREE SACKS:

Broncos: Von Miller, 3.0, vs. Kansas City, 11/27/16

Playoffs: Has never happened

Opponents: Jason Pierre-Paul, 3.0, vs. N.Y. Giants, 10/15/17

Playoffs: Kony Ealy, 3, vs. Carolina, 2/7/16

FOUR SACKS:

Elvis Dumervil, 4, vs. Cleveland, 9/20/09 Broncos: Playoffs: Has never happened Khalil Mack, 5, vs. Oakland, 12/13/15 Opponents:

Playoffs: Has never happened

TWO OPPONENT FUMBLE RECOVERIES:

Elvis Dumervil, 2, vs. Minnesota, 12/30/07 - OT Broncos:

Playoffs: Has never happened

Opponents: Glenn Dorsey, 2, at Kansas City, 12/6/09 Randy Hughes, 2, vs. Dallas, 1/15/78 Playoffs:

SHUTOUT ON ROAD:

by Broncos: Denver 12, at Cleveland 0, 9/27/92

Playoffs: Has never happened

by Opponents: at L.A. Chargers 21, Denver 0, 10/22/17

Playoffs: Has never happened

SHUTOUT AT HOME:

by Broncos: at Denver 27, N.Y. Jets 0, 11/20/05 Playoffs:

Has never happened by Opponents: Has never happened Playoffs: Has never happened

OVERTIME WIN AWAY FROM DENVER:

Denver 26, at Cleveland 23, 10/18/15 Denver 23, at Cleveland 20, 1/11/87 Broncos: Plavoffs: at Seattle 26, Denver 20, 9/21/14 Opponents: Playoffs: Has never happened

Denver 17, at Green Bay 17, 9/20/87

OVERTIME WIN IN DENVER:

Broncos: at Denver 20, Cincinnati 17, 12/28/15 at Denver 29, Pittsburgh 23, 1/8/12 Playoffs: Kansas City 30, at Denver 27, 11/27/16 Opponents: Baltimore 38, at Denver 25, 1/12/13 Playoffs: TIE: at Denver 35, Pittsburgh 35, 9/22/74

40 POINTS:

at Denver 42, Dallas 17, 9/17/17 Broncos: Playoffs: at Denver 42, Jacksonville 17, 12/27/97 Opponents: at New England 43. Denver 21, 11/2/14 Playoffs: vs. Seattle 43, Denver 8, 2/2/14

50 POINTS:

at Denver 51, Tennessee 28, 12/8/13 Broncos:

Has never happened Playoffs:

Oakland 59, at Denver 14, 10/24/10 Opponents: San Francisco 55, Denver 10, 1/28/90 Playoffs:

TWO-POINT CONVERSION:

Broncos: Trevor Siemian pass to Demaryius Thomas, vs. Indianapolis, 9/18/16 Playoffs: Peyton Manning pass to Bennie Fowler, vs. Carolina, 2/7/16 Opponents: Alex Amith pass to Demetrius Harris, vs. Kansas City, 11/27/16

Has never happened Playoffs:

THREE FIELD GOALS:

Brandon McManus, 3, vs. Oakland, 10/1/17 Playoffs: Brandon McManus, 3, vs. Carolina, 2/7/16 Opponents: Harrison Butker, 5, at Kansas City, 10/30/17 Playoffs: Chris Boswell, 3, vs. Pittsburgh, 1/17/16

FOUR FIELD GOALS:

Brandon McManus, 4, vs. Indianapolis, 9/18/16 Brandon McManus, 5, vs. Pittsburgh, 1/17/16 Harrison Butker, 5, at Kansas City, 10/30/17 Broncos: Playoffs: Opponents:

Plavoffs: Has never happened

FIVE FIELD GOALS:

Broncos: Connor Barth, 5, at San Diego, 12/14/14 Playoffs: Brandon McManus, 5, vs. Pittsburgh, 1/17/16 Harrison Butker, 5, at Kansas City, 10/30/17 Opponents:

Playoffs: Has never happened

SIX FIELD GOALS:

Broncos: Has never happened Playoffs Has never happened

Jeff Wilkins, 6, at St. Louis, 9/10/06 Opponents:

Playoffs: Has never happened

PUNT RETURN FOR A TOUCHDOWN:

Broncos: Omar Bolden, 83 yds., at Indianapolis, 11/8/15 Playoffs: Trindon Holliday, 90 yds., vs. Baltimore, 1/12/13 Travis Benjamin, 65 yds., at L.A. Chargers 10/22/17 Opponents:

Playoffs: Has never happened

KICKOFF RETURN FOR A TOUCHDOWN:

Broncos: Trindon Holliday, 105 yds., vs. Philadelphia, 9/29/13 Trindon Holliday, 104 yds., vs. Baltimore, 1/12/13 Playoffs: Opponents: Tyreek Hill, 86 yds., vs. Kansas City, 11/27/16 Percy Harvin, 87 yds., vs. Seattle, 2/2/14 Playoffs:

INTERCEPTION RETURN FOR A TOUCHDOWN:

Aqib Talib, 103 yds., vs. Dallas, 9/17/17 Broncos:

Has never happened Playoffs:

Opponents: Janoris Jenkins, 43 yds., vs. N.Y. Giants, 10/15/17

Playoffs: Malcolm Smith, 69 yds., vs. Seattle, 2/2/14

FUMBLE RETURN FOR A TOUCHDOWN:

Broncos: Shane Ray, 15 yds., vs. Indianapolis, 9/18/16

Malik Jackson, recovered in end zone, vs. Carolina, 2/7/16
Marcus Peters, 45 yds., at Kansas City, 10/30/17 Playoffs:

Opponents:

Plavoffs: Has never happened

MISSED FIELD GOAL RETURN FOR A TOUCHDOWN:

Has never happened Broncos: Playoffs: Has never happened

Opponents: Chris McAlister, 107 yds., at Baltimore, 9/30/02

Playoffs: Has never happened

BLOCKED PUNT:

Broncos: Steven Johnson, vs. Philadelphia, 9/29/13

Playoffs: Has never happened

Jamize Olawale, at Oakland, 12/29/13 Opponents: Playoffs: Blake Spence, vs. N.Y. Jets. 1/17/99

BLOCKED PUNT RETURN FOR A TOUCHDOWN:

Broncos: Steven Johnson, vs. Philadelphia, 9/29/13

Has never happened Playoffs:

Opponents: Alex Bannister, 9 yds., at Seattle, 10/14/01 Playoffs: Travis Davis, 29 yds., vs. Jacksonville, 12/27/97

BLOCKED FIELD GOAL:

Adam Gotsis, vs. N.Y. Giants, 10/15/17 Broncos:

Playoffs Has never happened

Opponents: Kerry Wynn, vs. N.Y. Giants, 10/15/17

Playoffs: Has never happened

BLOCKED FIELD GOAL RETURN FOR A TOUCHDOWN:

Broncos: Louis Wright, 60 yds., vs. San Diego, 11/17/85 Has never happened Playoffs:

Cornelius Bennett, 80 yds., at Buffalo, 9/30/90 Opponents:

Playoffs: Has never happened

MISSED POINT-AFTER-TOUCHDOWN ATTEMPT:

Broncos: Brandon McManus (Blocked by Margus Hunt), at Cincinnati, 9/25/16 Jason Elam (Blocked by Clyde Simmons), vs. Jacksonville, 1/4/97 Wil Lutz (Blocked by Justin Simmons), at New Orleans, 11/13/16 Playoffs: Opponents: Stephen Gostkowski (kick failed, wide right), vs. New England, 1/24/16 Playoffs:

SAFETY:

Broncos: Richard Rodgers tackled in the end zone by Malik Jackson, vs. Green Bay, 11/1/15 Tony Eason sacked in the end zone by Rulon Jones, vs. New England, 1/4/87 Playoffs: Russell Okung tackled in the end zone, vs. Kansas City, 11/27/16 Opponents:

Playoffs: Knowshon Moreno tackled in the end zone by C. Avril, vs. Seattle, 2/2/14

BRONCOS BIG GAMES VS. PHILADELPHIA

BRONCOS ALL-TIME 100-YARD RUSHING GAMES (5 / 5 reg., 0 post) — vs. PHILADELPHIA

PLAYER	PERFORMANCE	
Terrell Davis	. 20-168, 2 TD	Oct. 4, 1998, vs. Philadelphia
Mike Anderson	. 21-126, 1 TD	. Oct. 30, 2005, vs. Philadelphia
Floyd Little	. 24-123. 1 TD	Oct. 31, 1971, at Philadelphia
Tatum Bell	. 14-107, 2 TD	. Oct. 30, 2005, vs. Philadelphia
Sammy Winder	. 20-104, 2 TD	. Sept. 21, 1986, at Philadelphia

BRONCOS ALL-TIME 100-YARD RECEIVING GAMES (1 / 1 reg., 0 post) — vs. PHILADELPHIA

PLAYER	PERFORMANCE		
Vance Johnson	. 9-148, 1 TD	Oct. 29.	1989, vs. Philadelphia

BRONCOS ALL-TIME 300-YARD PASSING GAMES (2 / 2 reg. 0 post) — vs. PHILADELPHIA

PLAYER	PERFORMANCE	
Peyton Manning	. 28-34-0, 327 yds, 4 TD	. Sept. 29, 2013 vs. Philadelphia
Jake Plummer	. 22-35-0, 309 yds., 4 TD	. Oct. 30, 2005, vs. Philadelphia

BRONCOS PLAYER CAREER STATS VS. PHILADELPHIA EAGLES

		RUN	NING B	ACK JAN	TAAL CH	ARLE	S — vs.	PHILADEI	PHIA				
			R	JSHING							RECEIVIN	G	
	G/S	W/L	Att.	Yds.	Avg.	LG	TD		Rec.	Yds.	Avg.	LG	TD
9/27/09 at Phi.*	1/0	L	6	36	6.0	9	0		3	34	11.3	26	0
9/19/13 at Phi.*	1/1	W	20	92	4.6	18	1		7	80	11.4	21	0
TOTALS	2/1	1-1	26	128	4.9	18	1		10	114	11.4	26	0
* -w/Kansas City													
		OUTSI	DE LINE	BACKER	KASIM	EDEB	ALI — vs	s. PHILAD	ELPH	IA			
	G/S	W-L	UT	Α	TT		S-Yds.	I-Yds.	Р	D	FF	FR	SpTK
10/11/15 at Phi.*	1/0	L	1	0	1		0-0	0-0	0		0	0	0
TOTALS * -w/New Orleans	1/0	0-1	1	0	1		0-0	0-0	0		0	0	0
			TIGHT E	ND VIRO	GIL GREE	EN —	vs. PHIL	ADELPHI	A				
			RE	CEIVING							RUSHIN	G	
	G/S	W-L	Rec.	Yds.	Avg.	LG	TD		Att.	Yds.	Avg.	LG	TD
9/29/13 vs. Phi.	1/0	W	1	5	5.0	5	0		0	0.0		0	0
TOTALS	1/0	1-0	1	0	5.0	5	0		0	0.0		0	0
		CO	RNERBA	CK CHR	IS HARR	IS JR	.— vs. F	PHILADEL	PHIA				
	G/S	W-L	UT	Α	TT		S-Yds.	I-Yds.	Р	D	FF	FR	SpTK

0-0

0-0

0-0

0-0

0

0

0

9/29/13 vs. Phi.

TOTALS

1/1

1/1

W

1-0

BRONCOS PLAYER CAREER STATS VS. PHILADELPHIA EAGLES

		D	EFENS	SIVE END Z	ACH KE	RR –	– vs. PHII	LADELPH	IIA				
	G/S	W-L	UT	Α	TT		S-Yds.	I-Yds.	PD	F	F	FR	SpTK
9/15/14 vs. Phi.*	1/0	L	0	0	0		0-0	0-0	0	(0	0
TOTALS * -w/Indianapolis	1/0	0-1	0	0	0		0-0	0-0	0			0	0
		QUA	RTER	BACK BROC	K OSW	EILEF	R — vs. P	HILADEL	.PHIA				
	0.10	14//	VII	PASSING	Vda	TD	INT IO	C Vd-	Di-	A.11	RUSI		O TD
9/29/13 vs. Phi	G/S 1/0	W/L W	Att. 3	Cmp. Pct. 2 66.7	Yds. 10	TD 0	INT LG 0 5	S-Yds. 0-0	Rtg. 71.5	Att. 2	Yds. 3		LG TD
REG. SEASON TOTALS	1/0	1-0	3	2 66.7	10	0	0 5	0-0	71.5	2	3		1 0
		NOS	E TAC	KLE DOMA	TA PEK	O SR	. — vs. P	HILADEL	PHIA				
	G/S	W-L-T	UT	А	TT		S-Yds.	I-Yds.	PD	F	F	FR	SpTK
11/16/08 vs. Phi.*	1/1	T	0	1	1		0-0	0-0	1	C		0	0
12/13/12 at Phi.*	1/1	W	1	0	1		0-0	0-0	0	C)	1	0
12/4/16 vs. Phi.*	1/1	W	0	1	1		0-0	0-0	1	(0	0
TOTALS * -w/Cincinnati	3/3	2-0-1	1	2	3		0-0	0-0	2	()	1	0
		WIDE		VER EMMAN	NUEL S.	ANDE	RS — vs	. PHILAD	ELPHIA				
				RECEIVING							USHING		
10/7/10	G/S	W-L	Rec.		Avg.	LG	TD		Att.	Yds.	Avg.	LG	TD
10/7/12 vs. Phi.* TOTALS	1/0 1/0	W 1-0	3 3	22 22	7.3 7.3	12 12	0 0		0 0	0 0	0.0 0.0		0 0
* -w/Pittsburgh	1/0									U	0.0		
				Y DARIAN S		RT —							
	G/S	W-L	UT	Α	TT		S-Yds.	I-Yds.	PD		F	FR	SpTK
9/11/11 vs. Phi.*	1/0	L	1	0	1		0-0	0-0	0	(0	0
TOTALS * -w/St. Louis	1/0	0-1	1	0	1		0-0	0-0	0	(0	0
			CORN	ERBACK AQ	IB TAL	IB —		ADELPHI	A				
	G/S	W-L	UT	Α	TT		S-Yds.	I-Yds.	PD		F	FR	SpTK
10/11/09 at Phi.*	1/1	L	3	0	3		0-0	0-0	1	(0	0
TOTALS * -w/Tampa Bay	1/1	0-1	3	0	3		0-0	0-0	1	(0	0
		WIDE		VER DEMAF	RYIUS T	THOM	AS — vs.	. PHILAD	ELPHIA				
	0/0	147 1		RECEIVING	Aue	1.0	TD		Λ		USHING		TD
9/29/13 vs. Phi	G/S 1/1	W-L W	Rec . 9	Yds. 86	Avg. 9.6	LG 15	TD 2		Att.	Yds. 0	Avg. 0.0	LG 	TD 0
TOTALS	1/1	1-0	9	86	9.6	15	2		0	0	0.0		0
	-, -			VE END DE				IILADELP					
	G/S	W-L	UT	А	TT		S-Yds.	I-Yds.	PD	F	F	FR	SpTK
9/29/13 vs. Phi.	1/1	W	2	0	2		1-6	0-0	0	(0	0
TOTALS	1/1	1-0	2	0	2		1-6	0-0	0	C)	0	0

2017 DENVER BRONCOS NUMERICAL ROSTER

No. Name	As of Oct. 31, 2017									2017	PAR	TICIPA	TION
P. Ber Port Port Port Port Port Port Port Por	No. Name					-	=		=	GP	GS	DNP	INA
De Finne Merchander QR							·					0	0
12 Patron lyunh	•						•						0
13 Trenor simman 13 A 200 1 20 1 20 1 20 1 20 1 20 1 20 1 2													1 7
Methodo Meth	•						·						0
1.								•					3
1	•											0	0
20 Jaman Carrey 23 28 28 28 28 28 28 28													0
22 Decondatesone R8	20 Jamal Carter	S	6-1	215	23	R	Miami		CFA-'17	7	0	0	0
23 Devolumbe Booker 88 5-11 199 25 2 Uath Sacramento, Calf. D4-16 7 7 7 7 7 7 7 7 8 8	21 Aqib Talib	СВ	6-1	205	31	10	Kansas	Richardson, Texas	UFA-'14	7	7	0	0
25 Orbit Harris IV. Cl. S. 1.01 July 28 6 6 Manase Boby, Okla. CR-11 July 7 7 7 6 6 0 6 0 6 0 40 1 244 5 25 4 8 500th Carralina Huntsville, Als. Un'A-15 7 7 6 6 0 27 27 8 recordan Langley Cl. S. 10 1 244 29 8 500th Carralina Huntsville, Als. Un'A-15 7 7 6 0 0 0 27 8 8 manal Charles R8 5-11 199 30 10 Texas Port Archyr. Feas S. Fe-117 7 7 7 0 0 0 0 1 7 2 2 8 manal Charles R8 5-11 199 30 10 Texas Port Archyr. Feas S. Fe-117 7 7 7 0 0 0 0 1 7 2 2 8 manal Charles R8 5-12 10 199 30 10 Texas Port Archyr. Feas S. Fe-117 7 7 7 0 0 0 0 1 7 2 2 8 manal Charles R8 5-12 10 199 30 1 1 1 1 1 1 1 1 1 1 1 1 1 1 1 1 1 1	22 C.J. Anderson	RB	5-8	224	26	5	California	Vallejo, Calif.	CFA-'13	7	7	0	0
28 Darfan Stewart S	23 Devontae Booker	RB	5-11	219	25	2	Utah	Sacramento, Calif.	D4-'16	4	0	0	3
22 Pernanda Langley 23 23 24 25 24 25 26 26 27 27 28 28 28 28 28 28	25 Chris Harris Jr.	СВ	5-10	199	28	6	Kansas	Bixby, Okla.	CFA-'11	7	7	0	0
28 Bradley flow R8 5-11 194 20 10 Toxes Port Arthur, Toxas Art	26 Darian Stewart	S	5-11	214	29	8	South Carolina	Huntsville, Ala.	UFA-'15	7	6	0	0
28 Rendelly Roby GB 5-11 194 25 4 Obin State 31 Instiff Simmons 5 62 202 23 23 28 Roston College Manassas VA. 32 Andry Janvoich FB 6-1 238 24 2 Nebraska Gretna, Neb. GB-16 7 7 7 0 0 0 3 24 Andry Janvoich FB 6-1 238 24 2 Nebraska Gretna, Neb. GB-16 7 7 0 0 0 0 3 10 Decreased College Manassas VA. 34 Will Parks S 6-1 194 23 2 Antron Philadelphia Language Carlot Simmons LB 6-2 235 23 3 Tulaine New Orleans LB 6-2 235 23 8 Hawaii LB 1962 255 27 21 Nova LB 1962 255 27 28 Laggers Mechanicsburg Pas AS Novalla Barrett CD 16 6-2 250 27 2 Nova LB 1850 250 27 2 Nova LB 1850 250 27 2 Nova LB 250 27 2 Nova L												0	2
31 Instinsmomons													0
32 Androg Janowich File 6-1 238 24 2 Nebraska Gretna, Neb. 06-16 7 1 0 0 0 0 0 0 0 0 0													0
33 De/Margio henderson 88 5-7 208 24 81 Casatal Carolina Summervilling, S.C. 06-17 3 0 0 0 0 0 0 0 0 0							=						0
34 Mil Plaris	· ·												0
37 Internation Doss C8 5-11 187 23 3 Tulane New Orleans D5-15 3 0 0 0													4
Al Brand Garcia-Williams LLB 6-2 235 23 R Hawaii Las Vegas CFA-177 7 0 0 0 0 0 0 0 0 0 0 0 0 0 0 0 0 0								•					0
42 Casey Kreller 18 6-1 250 27 2 1 lowa Ac Kewin Snyder 18 6-2 285 25 2 2 Rugers Mechanicsburg, Pa. FA-16 Ac Kewin Snyder 18 6-2 285 25 2 8 Rugers Mechanicsburg, Pa. FA-16 Ac Shaquil Barrett 18 6-1 230 25 2 4 4 Colorado State Baltimore, Md. CFA-14 Ac Shaquil Barrett 18 6-1 230 25 2 4 Sacrament State Lancaster, Calif. W-14 6 6 6 0 0 0 0 0 0 0 0 0 0 0 0 0 0 0 0													0
4.6 Kewn Snyder ILB 6-2 250 25 24 Rutgers Mechanicsburg, Pa. FA-17 1 0 0 0 0 0 0 0 0 0								=					0
48 Shaquil Barrett OLB 6-2 250 24 4 Colorado State Baltimore, Md. C6A-'14 7 6 0 50 Zaire Anderson ILB 5-11 220 25 2 Nebraska Philadelphia CFA-'15 7 1 0 1 1 1 1 1 1 1 1	•											0	0
50 Zaire Anderson ILB 5-11 200 25 2 Nebraska Philadelphia CFA-'15 7 1 0 0 0 0 0 0 0 0 0							=						0
St Ford Davis LiB 6-1 250 25 4 Sacramento State Lancater, Calif. W-14 6 6 0 0 0 0 0 0 0 0	•											0	0
Seanagray Color	51 Todd Davis	ILB	6-1	230	25	4	Sacramento State	·		6	6	0	1
ST DeMarcus Walker	54 Brandon Marshall	ILB	6-1	250	28	6	Nevada	Las Vegas	FA-'13	7	7	0	0
58 Von Miller OLB 6-3 250 28 7 Texas A&M DeStot, Texas D1-11 7 7 0 60 Connor McGovern G/C 64 306 24 2 Missouri Fargo, N.D. D5-16 6 0 1 61 Matt Paradis C 6-3 300 28 8 Boies State Council, Idaho D6-14 7 7 0 65 Ron Leary G 6-3 302 28 6 Memphis Baton Rouge, La. UFA-17 7 7 0 71 Donald Stephenson T 6-6 312 29 6 Oklahoma Kasasa City, Mo. UFA-17 7 7 0 7 7 0 0 1-17 7 7 0 0 1-17 7 7 0 0 1-17 7 7 0 0 1-17 7 0 0 1-17 7 0 0 0 0 0	56 Shane Ray	OLB	6-3	245	24	3	Missouri	Shawnee Mission, Kan.	D1-'15	1	1	0	0
60 Connor McGovern 6/C 61 Matt Paradis C 6-3 300 28 3 Boise State Council, Idaho D6-14 7 7 0 66 65 Ron Leany G 6-3 320 28 6 Memphis Baton Rouge, La. UFA-17 7 7 0 68 Elijah Wilkinson T 6-6 329 22 R Massachusetts Dowington, Pa. CFA-17 1 0 0 1 71 Donald Stephenson T 6-6 312 29 6 Oklahoma Ransas City, Mo. UFA-16 3 0 1 72 Garett Bolles T 7 6-5 327 25 R Uth Walnut Creek, Calif D1-17 7 7 7 0 73 Allen Barbre G 6-6 3 320 28 6 Memphis Baton Rouge, La. UFA-17 1 1 0 1 0 1 73 Allen Barbre G 6-6 3 120 29 5 6 Oklahoma Ransas City, Mo. UFA-16 3 0 1 75 Menelik Watson T 6-6 5 257 25 R Uth Walnut Creek, Calif Manchester, England UFA-17 7 7 0 6 6 0 75 Menelik Watson T 6-6 5 315 28 6 Fiorida State Manchester, England UFA-17 6 6 0 75 Menelik Watson T 6-6 4 300 25 3 Florida Norcos, Ga. D4-15 7 7 7 0 82 Jeff Heuerman T 6-6 5 255 26 3 N 76 Oklas Garcia R 84 Isaish McKenzie W R 7-8 6-7 255 25 29 7 Nevada Norcos, Ga. D4-15 7 7 0 84 Isaish McKenzie W R 7-8 6-8 210 25 2 R 85 Vingil Green T 8-6 7 25 25 29 7 Nevada T 91 Jordan Taylor W R 7-9 1 0 85 Vingil Green T 8-6 7 210 25 2 R 86 Bemanylus Thomas W R 8 6-3 229 29 8 Georgia R 80 Bemanylus Thomas W R 8 6-3 229 29 8 Georgia Tech Montrose, Ga. D1a-10 7 7 0 0 0 0 91 Kasim Edebali OLB 6-6 2 233 28 4 Boston College Hamburgh, Germany UFA-17 7 1 0 0 0 0 92 Zacht Kerr D9 Adam Gottis D0 6-6 2 334 27 4 Delaware Uignia Beach, Va. UIA-17 7 0	57 DeMarcus Walker	DE	6-4	280	23	R	Florida State	Jacksonville, Fla.	D2-'17	6	0	0	1
61 Matt Paradis C 6-3 30 02 8 3 Bolse State Council, Idaho D6-14 7 7 7 0 0 6 Ron Leary G 6-3 320 28 6 Memphis Baton Rouge, La. UF-1-17 7 7 7 0 0 6 8 Rijah Milkinson T 6-6 322 22 R Messachusetts Dowington, Pa. CFA-17 1 0 1 7 1 10 17 17 10 10 17 17 10 10 17 10 10 17 10 10 17 10 10 17 10 10 17 10 10 17 10 10 17 10 10 17 17 10 10 17 17 10 10 17 17 10 10 17 17 10 10 17 17 10 10 17 17 10 10 17 17 10 10 17 17 10 10 17 17 10 10 17 17 17 10 10 17 17 10 10 17 17 17 10 10 17 17 17 10 10 17 17 17 10 10 17 17 17 10 10 10 17 17 17 10 10 17 17 17 10 10 10 17 17 17 10 10 10 17 17 17 10 10 10 17 17 17 10 10 10 17 17 17 10 10 10 17 17 17 10 10 10 10 17 17 17 10 10 10 17 17 17 10 10 10 10 17 17 17 10 10 10 10 10 10 10 10 10 10 10 10 10	58 Von Miller	OLB	6-3	250	28	7	Texas A&M	DeSoto, Texas	D1-'11	7	7	0	0
65 Ron Leary G G 6-3 320 28 6 Memphis Baton Rouge, La. UFA-17 7 7 0 68 Elijah Wilkinson T 6-6 312 29 2 R Massachusetts Dowington, Pa. CFA-17 1 0 0 1 7 1 0 onald Stephenson T 6-6 312 29 6 Oklahoma Kansas City, Mo. UFA-16 3 0 1 7 1 0 1 0 1 0 1 1 0 1 1 0 1 0 1 1 0 1 0 1 0 1 1 0 1 0 1 0 1 1 0 1	60 Connor McGovern	G/C	6-4	306	24	2	Missouri	Fargo, N.D.	D5-'16	6	0	1	0
68 Elijah Wilkinson T 6-6 329 22 R Massachusetts Dowington, Pa. CFA-¹17 1 0 1 71 Donald Stephenson T 6-6 312 29 6 Oklahoma Kanasa City, Mo. UFA-¹16 3 0 1 72 Garetta Bolles T 6-5 312 29 25 R Utah Walnut Creek, Calif. D1-¹17 7 7 1 0 0 1 0 1 0 1 0 1 0 1 0 1 0 0 1 0 0 1 0 0 1 0 0 1 0 0 1 0 0 0 1 0	61 Matt Paradis	С	6-3	300	28	3	Boise State	Council, Idaho	D6-'14	7	7	0	0
71 Donald Stephenson	65 Ron Leary	G	6-3	320	28	6	Memphis	Baton Rouge, La.	UFA-'17	7	7	0	0
72 Garett Bolles	68 Elijah Wilkinson	Т	6-6	329	22	R	Massachusetts	Dowington, Pa.	CFA-'17	1	0	1	0
73 Allen Barbre G G 6-4 310 33 10 Missouri Southern Neosho, Mo. T-'17 7 1 0 0 7 5 Menelik Watson T 6-5 315 28 6 Florida State Manchester, England UFA-'17 6 6 6 0 7 6 Max Garcia G 6-4 309 25 3 Florida State Manchester, England UFA-'17 7 7 0 0 32 Jeff Heuerman TE 6-5 255 25 24 3 Ohio State Naples, Fla. D3-'15 7 3 0 0 34 Loerby TE 6-5 255 26 3 Arkansas Iowa City, Iowa T-'16 7 1 0 0 34 Isaiah McKenzie WR 5-8 173 22 R Georgia Miami D5b-'17 6 0 0 0 8 S Virgil Green TE 6-5 255 29 7 Nevada Tulare, Calif. D7-'11 7 7 0 0 87 Jordan Taylor WR 6-5 210 25 2 Rice Denison, Texas CFA-'15 4 2 0 0 1	•						Oklahoma						3
75 Menelik Watson T 6-5 315 28 6 Florida State Manchester, England UFA-'17 6 6 6 0 0 76 Max Garcia G 6-4 309 25 3 Florida Norcross, Ga. D4-'15 7 7 0 0 3 2 1 1 1 1 1 1 1 1 1 1 1 1 1 1 1 1 1 1							Utah	Walnut Creek, Calif.				0	0
76 Max Garcia G 6-4 309 25 3 Florida Norcross, Ga. D4-¹15 7 7 0 82 Jeff Heuerman TE 6-5 255 24 3 Ohlo State Naples, Fla. D3-¹15 7 3 0 83 A.J. Derby TE 6-5 255 26 3 Arkansas lowa City, lowa T-¹16 7 1 0 84 Isalah McKenzie WR 6-5 255 26 3 Arkansas lowa City, lowa T-¹16 7 1 0 </td <td></td> <td>0</td> <td>0</td>												0	0
82 Jeff Heuerman								· =				0	1
83 A.J. Derby TE 6-5 255 26 3 Arkansas lowa City, lowa T-'16 7 1 0 84 Isalah McKenzie WR 5-8 173 22 R Georgia Miami D5b-'17 6 0 0 85 Virgil Green TE 6-5 255 29 7 Nevada Tulare, Calif. D7a-'11 7 7 0 87 Jordan Taylor WR 6-5 210 25 2 Rice Denson, Texas CFA-'15 4 2 0 88 Demaryius Thomas WR 6-3 322 29 8 Georgia Tech Montrose, Ga. D1a-'10 7 7 0 91 Kasim Edebali OLB 6-2 233 22 24 Boston College Hamburgh, Germany UFA-'17 7 0 0 91 Kasim Edebali OLB 6-2 233 22 24 Delaware Virginia Beach, Va. UFA-'17 7 0 <td< td=""><td></td><td></td><td></td><td></td><td></td><td></td><td></td><td></td><td></td><td></td><td></td><td></td><td>0</td></td<>													0
84 Isalah McKenzie WR 5-8 173 22 R Georgia Miami D5b-17 6 0 0 85 Virgil Green TE 6-5 255 29 7 Nevada Tulare, Calif. D7a-11 7 7 0 87 Jordan Taylor WR 6-5 210 25 2 Rice Denison, Texas CFA-15 4 2 0 88 Demaryius Thomas WR 6-5 210 252 28 8 Georgia Tech Montrose, Ga. D1a-10 7 7 0 0 91 Kasim Edebali OLB 6-2 253 28 4 Boston College Hamburgh, Germany UFA-17 7 0 0 94 Domata Peko Sr. NT 6-3 325 32 12 Michigan State Pago Pago, Amer. Samoa UFA-17 7 7 0 0 95 Derek Wolfe DE 6-5 285 27 6 Cincinati Libono, Ohio <t< td=""><td></td><td></td><td></td><td></td><td></td><td></td><td></td><td></td><td></td><td></td><td></td><td></td><td>0</td></t<>													0
85 Virgil Green TE 6-5 255 29 7 Nevada Tulare, Calif. D7a-'11 7 7 0 87 Jordan Taylor WR 6-5 210 25 2 Rice Denison, Texas CFA-'15 4 2 0 88 Demaryius Thomas WR 6-3 229 29 8 Georgia Tech Montrose, Ga. D1a-'10 7 7 0 91 Kasim Edebali OLB 6-2 233 28 4 Boston College Hamburgh, Germany UFA-'17 7 0 0 92 Zach Kerr DE 6-2 334 27 4 Delaware Virginia Beach, Va. UFA-'17 7 7 0 95 Derek Wolfe DE 6-5 285 27 6 Cincinnati Lisbon, Ohio D2a-'12 7 7 0 96 Shelby Harris DE 6-2 290 26 3 Illinois State Milwaukee, Wisc. FA-'17 7 1	•												0
87 Jordan Taylor WR 6-5 210 25 2 Rice Denison, Texas CFA-¹15 4 2 0 88 Demarylus Thomas WR 6-3 229 29 8 Georgia Tech Montrose, Ga. D1a-¹10 7 7 0 91 Kasim Edebali OLB 6-2 253 28 4 Boston College Hamburgh, Germany UFA-¹17 7 0 0 92 Zach Kerr DE 6-2 334 27 4 Delaware Virginia Beach, Va. UFA-¹17 7 7 0 0 95 Derek Wolfe DE 6-5 285 27 6 Cincinnati Lisbon, Ohio D2a-¹12 7 7 0 0 96 Shelby Harris DE 6-2 290 26 3 Illinois State Milwaukee, Wisc. FA-¹17 7 1 0 0 0 7 6 0 0 0 0 0 0 0 0							=						1
88 Demaryius Thomas WR 6-3 229 29 8 Georgia Tech Montrose, Ga. D1a-¹10 7 7 0 0 91 Kasim Edebali OLB 6-2 253 28 4 Boston College Hamburgh, Germany UFA-¹17 7 0 0 0 92 Zach Kerr DE 6-2 334 27 4 Delaware Virginia Beach, Va. UFA-¹17 3 0 0 94 Domata Peko Sr. NT 6-3 325 32 12 Michigan State Pago Pago, Amer. Samoa UFA-¹17 7 7 7 0 95 Derek Wolfe DE 6-5 285 27 6 Cincinnati Lisbon, Ohio D2a-¹12 7 7 0 96 Shelby Harris DE 6-2 290 26 3 Illiniois State Milwaukee, Wisc. FA-¹17 7 1 0 96 Shelby Harris DE 6-2 220 23 23 2 Arkansa Dalla	=												0
91 Kasim Edebali OLB 6-2 253 28 4 Boston College Hamburgh, Germany UFA-'17 7 0 0 0 92 Zach Kerr DE 6-2 334 27 4 Delaware Virginia Beach, Va. UFA-'17 3 0 0 0 94 Domata Peko Sr. NT 6-3 325 32 12 Michigan State Pago Pago, Amer. Samoa UFA-'17 7 7 0 0 6 Shelby Harris DE 6-2 290 26 3 Illinois State Milwaukee, Wisc. FA-'17 7 1 0 0 9 Adam Gotsis DE 6-4 287 25 2 Georgia Tech Melbourne, Australia D2-'16 7 6 0 PRACTICE SQUAD 30 Jonathan Williams RB 6-0 223 23 2 Arkansas Dallas, Texas FA-'17 0 0 0 0 35 Dymonte Thomas S 6-2 199 23 R Michigan Alliance, Ohio CFA-'17 0 0 0 0 38 Marcus Rios CB 5-11 185 23 R UCLA Elik Grove, Calif. CFA-'17 0 0 0 0 0 38 Marcus Rios CB 5-11 185 23 R UCLA Elik Grove, Calif. CFA-'17 0 0 0 0 0 0 0 0 0 0 0 0 0 0 0 0 0 0 0	·												0
92 Zach Kerr DE 6-2 334 27 4 Delaware Virginia Beach, Va. UFA-'17 3 0 0 0 94 Domata Peko Sr. NT 6-3 325 32 12 Michigan State Pago Pago, Amer. Samoa UFA-'17 7 7 0 0 95 Derek Wolfe DE 6-5 285 27 6 Cincinnati Lisbon, Ohio D2a-'12 7 7 0 0 96 Shelby Harris DE 6-2 290 26 3 Illinois State Milwaukee, Wisc. FA-'17 7 1 0 99 Adam Gotsis DE 6-4 287 25 2 Georgia Tech Melbourne, Australia D2-'16 7 6 0 PRACTICE SQUAD 30 Jonathan Williams RB 6-0 223 23 2 Arkansas Dallas, Texas FA-'17 0 0 0 0 35 Dymonte Thomas S 6-2 199 23 R Michigan Alliance, Ohio CFA-'17 0 0 0 0 38 Marcus Rios CB 5-11 185 23 R UCLA Elk Grove, Calif. CFA-'17 0 0 0 0 0 0 0 0 0 0 0 0 0 0 0 0 0 0 0	•											0	0
94 Domata Peko Sr. NT 6-3 325 32 12 Michigan State Pago Pago, Amer. Samoa UFA-'17 7 7 0 0 95 Derek Wolfe DE 6-5 285 27 6 Cincinnati Lisbon, Ohio D2a-'12 7 7 0 0 96 Shelby Harris DE 6-2 290 26 3 Illinois State Milwaukee, Wisc. FA-'17 7 1 0 0 94 Adam Gotsis DE 6-4 287 25 2 Georgia Tech Melbourne, Australia D2-'16 7 6 0 PRACTICE SQUAD 30 Jonathan Williams RB 6-0 223 23 2 Arkansas Dallas, Texas FA-'17 0 0 0 0 3 5 Dejontre Thomas S 6-2 199 23 R Michigan Alliance, Ohio CFA-'17 0 0 0 0 3 Michigan Selector Molebourne, Australia D2-'16 0 0 0 0 0 0 0 0 0 0 0 0 0 0 0 0 0 0 0		025	٠-			•					Ŭ	Ŭ	4
95 Derek Wolfe DE 6-5 285 27 6 Cincinnati Lisbon, Ohio D2a-'12 7 7 0 0 96 Shelby Harris DE 6-2 290 26 3 Illinois State Milwaukee, Wisc. FA-'17 7 1 0 99 Adam Gotsis DE 6-4 287 25 2 Georgia Tech Melbourne, Australia D2-'16 7 6 0 PRACTICE SQUAD **RACTICE SQUAD** 30 Jonathan Williams RB 6-0 223 23 2 Arkansas Dallas, Texas FA-'17 0 0 0 0 35 Dymonte Thomas S 6-2 199 23 R Michigan Alliance, Ohio CFA-'17 0 0 0 0 38 Marcus Rios CB 5-11 185 23 R UCLA Elk Grove, Calif. CFA-'17 0 0 0 0 0 36 Australia D2-'16 To 0 0 0 0 0 0 0 0 0 0 0 0 0 0 0 0 0 0													0
96 Shelby Harris DE 6-2 290 26 3 Illinois State Milwaukee, Wisc. FA-¹17 7 1 0 9 Adam Gotsis DE 6-4 287 25 2 Georgia Tech Melbourne, Australia D2-¹16 7 6 0 PRACTICE SQUAD 30 Jonathan Williams RB 6-0 223 23 2 Arkansas Dallas, Texas FA-¹17 0 0 0 0 35 Dymonte Thomas S 6-2 199 23 R Michigan Alliance, Ohio CFA-¹17 0 0 0 0 38 Marcus Rios CB 5-11 185 23 R UCLA Elk Grove, Calif. CFA-¹17 0 0 0 0 64 Gabe Ikard OL 6-4 300 27 2 Oklahoma Oklahoma City FA-¹17 0 0 0 0 81 Tim Patrick WR 6-4 212 23 R Utah San Diego FA-¹17 0 0 0 0 86 Austin Traylor TE 6-3 355 24 1 Wisconsin Columbus, Ohio FA-¹16 0 0 0 0 0 0 0 0 0 0 0 0 0 0 0 0 0 0 0							=	= = :				0	0
99 Adam Gotsis DE 6-4 287 25 2 Georgia Tech Melbourne, Australia D2-¹16 7 6 0 PRACTICE SQUAD 30 Jonathan Williams RB 6-0 223 23 2 Arkansas Dallas, Texas FA-¹17 0 0 0 0 35 Dymonte Thomas S 6-2 199 23 R Michigan Alliance, Ohio CFA-¹17 0 0 0 38 Marcus Rios CB 5-11 185 23 R UCLA Elk Grove, Calif. CFA-¹17 0 0 0 0 53 Deiontrez Mount OLB 6-5 253 24 3 Louisville Fort Walton Beach, Fla. FA-¹17 0 0 0 0 64 Gabe Ikard OL 6-4 300 27 2 Oklahoma Oklahoma City FA-¹17 0 0 0 0 81 Tim Patrick WR 6-4 212 23 R Utah San Diego FA-¹17 0 0 0 0 86 Austin Traylor TE 6-3 255 24 1 Wisconsin Columbus, Ohio FA-¹16 0 0 0 90 Kyle Peko NT 6-1 305 24 2 Oregon State La Habra, Calif. CFA-¹16 1 0 0 98 Tyrique Jarrett NT 6-3 335 23 R Pittsburgh Pittsburgh CFA-¹17 1 0 0 RESERVE/NFI 6 Chad Kelly QB 6-2 224 23 R Mississippi Buffalo, N.Y. D7-¹17 0 0 0 0 RESERVE/NIUMED 11 Carlos Henderson WR 5-11 199 22 R Louisiana Tech New Orleans D3a-¹17 0 0 0 52 Corey Nelson ILB 6-1 226 25 4 Oklahoma Dallas D7-¹14 5 0 0 77 Billy Turner G 6 6-5 310 26 4 North Dakota State Shoreview, Minn. W-¹16 1 0 0	96 Shelby Harris										1	0	0
30 Jonathan Williams RB 6-0 223 23 2 Arkansas Dallas, Texas FA-¹17 0 0 0 0 0 35 Dymonte Thomas S 6-2 199 23 R Michigan Alliance, Ohio CFA-¹17 0 0 0 0 38 Marcus Rios CB 5-11 185 23 R UCLA Elk Grove, Calif. CFA-¹17 0 0 0 0 53 Deiontrez Mount OLB 6-5 253 24 3 Louisville Fort Walton Beach, Fla. FA-¹17 0 0 0 0 64 Gabe Ikard OL 6-4 300 27 2 Oklahoma Oklahoma City FA-¹17 0 0 0 0 81 Tim Patrick WR 6-4 212 23 R Utah San Diego FA-¹17 0 0 0 0 86 Austin Traylor TE 6-3 255 24 1 Wisconsin Columbus, Ohio FA-¹16 0 0 0 0 90 Kyle Peko NT 6-1 305 24 2 Oregon State La Habra, Calif. CFA-¹16 1 0 0 0 98 Tyrique Jarrett NT 6-3 335 23 R Pittsburgh Pittsburgh CFA-¹17 1 0 0 0 RESERVE/NII 6 Chad Kelly QB 6-2 224 23 R Mississippi Buffalo, N.Y. D7-¹17 0 0 0 0 RESERVE/INJURED 11 Carlos Henderson WR 5-11 199 22 R Louisiana Tech New Orleans D3a-¹17 0 0 0 0 0 77 Billy Turner G 6-5 310 26 4 North Dakota State Shoreview, Minn. W-¹16 1 0 0 0 0 0 0 0 0 0 0 0 0 0 0 0 0 0 0	·											0	0
35 Dymonte Thomas S 6-2 199 23 R Michigan Alliance, Ohio CFA-'17 0 0 0 0 0 38 Marcus Rios CB 5-11 185 23 R UCLA Elk Grove, Calif. CFA-'17 0 0 0 0 0 0 53 Deiontrez Mount OLB 6-5 253 24 3 Louisville Fort Walton Beach, Fla. FA-'17 0 0 0 0 0 64 Gabe Ikard OL 6-4 300 27 2 Oklahoma Oklahoma City FA-'17 0 0 0 0 0 0 0 0 0 0 0 0 0 0 0 0 0 0 0	PRACTICE SQUAD												
38 Marcus Rios CB 5-11 185 23 R UCLA Elk Grove, Calif. CFA-'17 0 0 0 53 Deiontrez Mount OLB 6-5 253 24 3 Louisville Fort Walton Beach, Fla. FA-'17 0 0 0 64 Gabe Ikard OL 6-4 300 27 2 Oklahoma Oklahoma City FA-'17 0 0 0 81 Tim Patrick WR 6-4 212 23 R Utah San Diego FA-'17 0 0 0 86 Austin Traylor TE 6-3 255 24 1 Wisconsin Columbus, Ohio FA-'16 0 0 0 90 Kyle Peko NT 6-1 305 24 2 Oregon State La Habra, Calif. CFA-'16 1 0 0 98 Tyrique Jarrett NT 6-3 335 23 R Pittsburgh Pittsburgh CFA-'17 1 0 0	30 Jonathan Williams	RB	6-0	223	23	2	Arkansas	Dallas, Texas	FA-'17	0	0	0	0
53 Deiontrez Mount OLB 6-5 253 24 3 Louisville Fort Walton Beach, Fla. FA-'17 0 0 0 64 Gabe lkard OL 6-4 300 27 2 Oklahoma Oklahoma Oklahoma City FA-'17 0	35 Dymonte Thomas	S	6-2	199	23	R	Michigan	Alliance, Ohio	CFA-'17	0	0	0	0
64 Gabe Ikard OL 6-4 300 27 2 Oklahoma Oklahoma City FA-'17 0 0 0 0 81 Tim Patrick WR 6-4 212 23 R Utah San Diego FA-'17 0 0 0 0 86 Austin Traylor TE 6-3 255 24 1 Wisconsin Columbus, Ohio FA-'16 0 0 0 0 90 Kyle Peko NT 6-1 305 24 2 Oregon State La Habra, Calif. CFA-'16 1 0 0 98 Tyrique Jarrett NT 6-3 335 23 R Pittsburgh Pittsburgh CFA-'17 1 0 0 0 0 0 0 0 0 0 0 0 0 0 0 0 0 0 0	38 Marcus Rios	СВ	5-11	185	23	R	UCLA	Elk Grove, Calif.	CFA-'17	0	0	0	0
81 Tim Patrick WR 6-4 212 23 R Utah San Diego FA-¹17 0 0 0 86 Austin Traylor TE 6-3 255 24 1 Wisconsin Columbus, Ohio FA-¹16 0 0 0 0 90 Kyle Peko NT 6-1 305 24 2 Oregon State La Habra, Calif. CFA-¹16 1 0 0 0 98 Tyrique Jarrett NT 6-3 335 23 R Pittsburgh Pittsburgh CFA-¹16 1 0 0 RESERVE/NFI 6 Chad Kelly QB 6-2 224 23 R Michigan Pickerington, Ohio D5a-¹17 0 0 0 RESERVE/INJURED 11 Carlos Henderson WR 5-11 199 22 R Louisiana Tech New Orleans D3a-¹17 0 0 0 52 Corey Nelson ILB 6-1	53 Deiontrez Mount	OLB	6-5	253	24	3	Louisville	Fort Walton Beach, Fla.	FA-'17	0	0	0	0
86 Austin Traylor TE 6-3 255 24 1 Wisconsin Columbus, Ohio FA-¹16 0 0 0 90 Kyle Peko NT 6-1 305 24 2 Oregon State La Habra, Calif. CFA-¹16 1 0 0 98 Tyrique Jarrett NT 6-3 335 23 R Pittsburgh Pittsburgh CFA-¹17 1 0 0 RESERVE/NEI 6 Chad Kelly QB 6-2 224 23 R Michigan Pickerington, Ohio D5a-¹17 0 0 0 80 Jake Butt TE 6-6 250 22 R Michigan Pickerington, Ohio D5a-¹17 0 0 0 RESERVE/INJURED 11 Carlos Henderson WR 5-11 199 22 R Louisiana Tech New Orleans D3a-¹17 0 0 0 52 Corey Nelson ILB 6-1 226 25 4	64 Gabe Ikard	OL	6-4	300	27	2	Oklahoma	Oklahoma City	FA-'17	0	0	0	0
90 Kyle Peko NT 6-1 305 24 2 Oregon State La Habra, Calif. CFA-'16 1 0 0 0 98 Tyrique Jarrett NT 6-3 335 23 R Pittsburgh Pittsburgh CFA-'17 1 0 0 0 RESERVE/NFI 6 Chad Kelly QB 6-2 224 23 R Mississippi Buffalo, N.Y. D7-'17 0 0 0 0 80 Jake Butt TE 6-6 250 22 R Michigan Pickerington, Ohio D5a-'17 0 0 0 0 80 Jake Butt TE 6-6 250 22 R Louisiana Tech New Orleans D3a-'17 0 0 0 0 52 Corey Nelson ILB 6-1 226 25 4 Oklahoma Dallas D7-'14 5 0 0 0 77 Billy Turner G 6-5 310 26 4 North Dakota State Shoreview, Minn. W-'16 1 0 0	81 Tim Patrick	WR	6-4	212	23	R	Utah	San Diego	FA-'17	0	0	0	0
98 Tyrique Jarrett NT 6-3 335 23 R Pittsburgh Pittsburgh CFA-'17 1 0 0 0 RESERVE/NFI 6 Chad Kelly QB 6-2 224 23 R Mississippi Buffalo, N.Y. D7-'17 0 0 0 0 80 Jake Butt TE 6-6 250 22 R Michigan Pickerington, Ohio D5a-'17 0 0 0 0 RESERVE/INJURED 11 Carlos Henderson WR 5-11 199 22 R Louisiana Tech New Orleans D3a-'17 0 0 0 0 0 0 0 0 0 0 0 0 0 0 0 0 0 0 0	86 Austin Traylor	TE	6-3	255	24	1	Wisconsin	Columbus, Ohio	FA-'16	0	0	0	0
RESERVE/NFI 6 Chad Kelly QB 6-2 224 23 R Mississippi Buffalo, N.Y. D7-'17 0 0 0 0 80 Jake Butt TE 6-6 250 22 R Michigan Pickerington, Ohio D5a-'17 0 0 0 0 RESERVE/INJURED 11 Carlos Henderson WR 5-11 199 22 R Louisiana Tech New Orleans D3a-'17 0 0 0 0 52 Corey Nelson ILB 6-1 226 25 4 Oklahoma Dallas D7-'14 5 0 0 77 Billy Turner G 6-5 310 26 4 North Dakota State Shoreview, Minn. W-'16 1 0 0	•											0	3
6 Chad Kelly QB 6-2 224 23 R Mississippi Buffalo, N.Y. D7-'17 0 0 0 0 80 Jake Butt TE 6-6 250 22 R Michigan Pickerington, Ohio D5a-'17 0 0 0 0 RESERVE/INJURED 11 Carlos Henderson WR 5-11 199 22 R Louisiana Tech New Orleans D3a-'17 0 0 0 0 0 52 Corey Nelson ILB 6-1 226 25 4 Oklahoma Dallas D7-'14 5 0 0 0 77 Billy Turner G 6-5 310 26 4 North Dakota State Shoreview, Minn. W-'16 1 0 0		NT	6-3	335	23	R	Pittsburgh	Pittsburgh	CFA-'17	1	0	0	0
80 Jake Butt TE 6-6 250 22 R Michigan Pickerington, Ohio D5a-'17 0 0 0 RESERVE/INJURED 11 Carlos Henderson WR 5-11 199 22 R Louisiana Tech New Orleans D3a-'17 0 0 0 52 Corey Nelson ILB 6-1 226 25 4 Oklahoma Dallas D7-'14 5 0 0 77 Billy Turner G 6-5 310 26 4 North Dakota State Shoreview, Minn. W-'16 1 0 0													
RESERVE/INJURED 11 Carlos Henderson WR 5-11 199 22 R Louisiana Tech New Orleans D3a-'17 0 0 0 52 Corey Nelson ILB 6-1 226 25 4 Oklahoma Dallas D7-'14 5 0 0 77 Billy Turner G 6-5 310 26 4 North Dakota State Shoreview, Minn. W-'16 1 0 0	· ·						* *					0	0
11 Carlos Henderson WR 5-11 199 22 R Louisiana Tech New Orleans D3a-'17 0 0 0 52 Corey Nelson ILB 6-1 226 25 4 Oklahoma Dallas D7-'14 5 0 0 77 Billy Turner G 6-5 310 26 4 North Dakota State Shoreview, Minn. W-'16 1 0 0		TE	6-6	250	22	R	Michigan	Pickerington, Ohio	D5a-'17	0	0	0	0
52 Corey Nelson ILB 6-1 226 25 4 Oklahoma Dallas D7-'14 5 0 0 77 Billy Turner G 6-5 310 26 4 North Dakota State Shoreview, Minn. W-'16 1 0 0			_										
77 Billy Turner G 6-5 310 26 4 North Dakota State Shoreview, Minn. W-'16 1 0 0												0	0
	•												0
													4
	93 Jared Crick	DE	6-4 6-4	285	28	6	Nebraska Rojce State	Cozad, Neb.	UFA-'16	0	0	0	1 0

COACHING STAFF

Vance Joseph - Head Coach; Mike McCoy - Offensive Coordinator; Brock Olivo - Special Teams Coordinator; Joe Woods - Defensive Coordinator; Eric Studesville - Assistant Head Coach/Running Backs; Chris Beake - Defensive Assistant/Defensive Line; Geep Chryst - Tight Ends; Jeff Davidson - Offensive Line; Mike Eubanks - Assistant Strength and Conditioning; Chris Gould - Assistant Special Teams; Reggie Herring - Linebackers; Bill Kollar - Defensive Line; Klint Kubiak - Offensive Assistant/Suraterbacks; Anthony Lomando - Assistant Strength and Conditioning; Johnnie Lynn - Assistant Defensive Backs; Bill Musgrave - Quarterbacks; Fred Pagac - Outside Linebackers; Phil Rauscher - Assistant to Head Coach; Luke Richesson - Strength and Conditioning; Marcus Robertson - Defensive Backs; Cedric Smith - Assistant Strength and Conditioning; Chris Strausser - Assistant Offensive Line; Tyke Tolbert - Wide Receivers

2017 DENVER BRONCOS ALPHABETICAL ROSTER

As of Oct. 31, 2017									2017	PAR	ГІСІРАТ	TION
No. Name	Pos.	Ht.	Wt.	Age	Exp.	College	Hometown	How Acq.	GP	GS	DNP	INA
22 Anderson, C.J.	RB	5-8	224	26	5	California	Vallejo, Calif.	CFA-'13	7	7	0	0
50 Anderson, Zaire	ILB	5-11	220	25	2	Nebraska	Philadelphia	CFA-'15	7	1	0	0
73 Barbre, Allen	G	6-4	310	33	10	Missouri Southern	Neosho, Mo.	T-'17	7	1	0	0
48 Barrett, Shaquil	OLB	6-2	250	24	4	Colorado State	Baltimore, Md.	CFA-'14	7	6	0	0
72 Bolles, Garett	T	6-5	297	25	R	Utah	Walnut Creek, Calif.	D1-'17	7	7	0	0
23 Booker, Devontae 20 Carter, Jamal	RB S	5-11 6-1	219 215	25 23	2 R	Utah Miami	Sacramento, Calif. Naranja, Fla.	D4-'16 CFA-'17	4 7	0	0	3
28 Charles, Jamaal	RB	5-11	199	30	10	Texas	Port Arthur, Texas	FA-'17	7	0	0	0
51 Davis, Todd	ILB	6-1	230	25	4	Sacramento State	Lancaster, Calif.	W-'14	6	6	0	1
83 Derby, A.J.	TE	6-5	255	26	3	Arkansas	Iowa City, Iowa	T-'16	7	1	0	0
9 Dixon, Riley	P	6-4	221	24	2	Syracuse	Blossvale, N.Y.	D7-'16	7	0	0	0
37 Doss, Lorenzo	СВ	5-11	187	23	3	Tulane	New Orleans	D5-'15	3	0	0	4
91 Edebali, Kasim	OLB	6-2	253	28	4	Boston College	Hamburgh, Germany	UFA-'17	7	0	0	0
16 Fowler III, Bennie	WR	6-1	212	26	3	Michigan State	Bloomfield, Mich.	CFA-'14	7	2	0	0
76 Garcia, Max	G	6-4	309	25	3	Florida	Norcross, Ga.	D4-'15	7	7	0	0
41 Garcia-Williams, Jerrol	ILB	6-2	235	23 25	R 2	Hawaii Caaraia Taab	Las Vegas	CFA-'17	2 7	0	0	0
99 Gotsis, Adam 85 Green, Virgil	DE TE	6-4 6-5	287 255	29	7	Georgia Tech Nevada	Melbourne, Australia Tulare, Calif.	D2-'16 D7a-'11	7	6 7	0	0
25 Harris Jr., Chris	CB	5-10	199	28	6	Kansas	Bixby, Okla.	CFA-'11	7	7	0	0
96 Harris, Shelby	DE	6-2	290	26	3	Illinois State	Milwaukee, Wisc.	FA-'17	7	1	0	0
33 Henderson, De'Angelo	RB	5-7	208	24	R	Coastal Carolina	Summerville, S.C.	D6-'17	3	0	0	4
82 Heuerman, Jeff	TE	6-5	255	24	3	Ohio State	Naples, Fla.	D3-'15	7	3	0	0
32 Janovich, Andy	FB	6-1	238	24	2	Nebraska	Gretna, Neb.	D6a-'16	7	1	0	0
92 Kerr, Zach	DE	6-2	334	27	4	Delaware	Virginia Beach, Va.	UFA-'17	3	0	0	4
42 Kreiter, Casey	LS	6-1	250	27	2	Iowa	DeWitt, Iowa	FA-'16	7	0	0	0
27 Langley, Brendan	CB	6-0	199	23	R	Lamar	Marietta, Ga.	D3b-'17	5	0	0	2
14 Latimer, Cody	WR	6-2	215	25	4	Indiana	Dayton, Ohio	D2-'14	4	0	0	3
65 Leary, Ron	G	6-3	320	28	6	Memphis	Baton Rouge, La.	UFA-'17	7	7	0	0
12 Lynch, Paxton	QB	6-7	244	23	2	Memphis	San Antonio	D1-'16	0	0	0	7
54 Marshall, Brandon	ILB	6-1	250	28	6	Nevada	Las Vegas	FA-'13	7	7	0	0
60 McGovern, Connor	G/C	6-4	306	24	2	Missouri	Fargo, N.D.	D5-'16	6	0	1	0
84 McKenzie, Isaiah 8 McManus, Brandon	WR K	5-8 6-3	173 201	22 26	R 4	Georgia Temple	Miami Lansdale, Pa.	D5b-'17 T-'14	6 7	0	0	0
58 Miller, Von	OLB	6-3	250	28	7	Texas A&M	DeSoto, Texas	D1-'11	7	7	0	0
17 Osweiler, Brock	QB	6-7	240	26	6	Arizona State	Kalispell, Mont.	D2b-'12	1	0	6	0
61 Paradis, Matt	C	6-3	300	28	3	Boise State	Council, Idaho	D6-'14	7	7	0	0
34 Parks, Will	S	6-1	194	23	2	Arizona	Philadelphia	D6b-'16	7	0	0	0
94 Peko Sr., Domata	NT	6-3	325	32	12	Michigan State	Pago Pago, Amer. Samoa	UFA-'17	7	7	0	0
56 Ray, Shane	OLB	6-3	245	24	3	Missouri	Shawnee Mission, Kan.	D1-'15	1	1	0	0
29 Roby, Bradley	СВ	5-11	194	25	4	Ohio State	Suwanee, Ga.	D1-'14	7	1	0	0
10 Sanders, Emmanuel	WR	5-11	180	30	8	Southern Methodist	Bellville, Texas	UFA-'14	5	5	0	2
13 Siemian, Trevor	QB	6-3	220	25	3	Northwestern	Windermere, Fla.	D7a-'15	7	7	0	0
31 Simmons, Justin	S	6-2	202	23	2	Boston College	Manassas, Va.	D3-'16	7	7	0	0
45 Snyder, Kevin	ILB _	6-2	245	25	2	Rutgers	Mechanicsburg, Pa.	FA-'17	1	0	0	0
71 Stephenson, Donald	T	6-6	312	29	6	Oklahoma	Kansas City, Mo.	UFA-'16	3	0	1	3
26 Stewart, Darian 21 Talib, Aqib	S CB	5-11 6-1	214 205	29 31	8 10	South Carolina Kansas	Huntsville, Ala.	UFA-'15 UFA-'14	7 7	6 7	0	0
87 Taylor, Jordan	WR	6-5	210	25	2	Rice	Richardson, Texas Denison, Texas	CFA-'15	4	2	0	3
88 Thomas, Demaryius	WR	6-3	229	29	8	Georgia Tech	Montrose, Ga.	D1a-'10	7	7	0	0
57 Walker, DeMarcus	DE	6-4	280	23	R	Florida State	Jacksonville, Fla.	D2-'17	6	0	0	1
75 Watson, Menelik	Т	6-5	315	28	6	Florida State	Manchester, England	UFA-'17	6	6	0	1
68 Wilkinson, Elijah	T	6-6	329	22	R	Massachusetts	Dowington, Pa.	CFA-'17	1	0	1	0
95 Wolfe, Derek	DE	6-5	285	27	6	Cincinnati	Lisbon, Ohio	D2a-'12	7	7	0	0
PRACTICE SQUAD												
64 Ikard, Gabe	OL	6-4	300	27	2	Oklahoma	Oklahoma City	FA-'17	0	0	0	0
98 Jarrett, Tyrique	NT	6-3	335	23	R	Pittsburgh	Pittsburgh	CFA-'17	1	0	0	0
53 Mount, Deiontrez	OLB	6-5	253	24	3	Louisville	Fort Walton Beach, Fla.	FA-'17	0	0	0	0
81 Patrick, Tim	WR	6-4	212	23	R	Utah	San Diego	FA-'17	0	0	0	0
90 Peko, Kyle	NT	6-1	305	24	2	Oregon State	La Habra, Calif.	CFA-'16	1	0	0	3
38 Rios, Marcus 35 Thomas, Dymonte	CB S	5-11 6-2	185 199	23 23	R	UCLA Michigan	Elk Grove, Calif. Alliance, Ohio	CFA-'17	0	0	0	0
86 Traylor, Austin	TE	6-3	255	24	R 1	Wisconsin	Columbus, Ohio	CFA-'17 FA-'16	0	0	0	0
30 Williams, Jonathan	RB	6-0	223	23	2	Arkansas	Dallas, Texas	FA-10 FA-'17	0	0	0	0
RESERVE/NFI		2.5			_		,		J	,		
80 Butt, Jake	TE	6-6	250	22	R	Michigan	Pickerington, Ohio	D5a-'17	0	0	0	0
6 Kelly, Chad	QB	6-2	224	23	R	Mississippi	Buffalo, N.Y.	D7-'17	0	0	0	0
RESERVE/INJURED						*						
93 Crick, Jared	DE	6-4	285	28	6	Nebraska	Cozad, Neb.	UFA-'16	0	0	0	1
11 Henderson, Carlos	WR	5-11	199	22	R	Louisiana Tech	New Orleans	D3a-'17	0	0	0	0
52 Nelson, Corey	ILB	6-1	226	25	4	Oklahoma	Dallas	D7-'14	5	0	0	0
77 Turner, Billy	G	6-5	310	26	4	North Dakota State	Shoreview, Minn.	W-'16	1	0	0	4
97 Winn, Billy	DE	6-4	300	28	5	Boise State COACHING STAFF	Las Vegas	FA-'16	0	0	0	0

COACHING STAFF

Vance Joseph - Head Coach; Mike McCoy - Offensive Coordinator; Brock Olivo - Special Teams Coordinator; Joe Woods - Defensive Coordinator; Eric Studesville - Assistant Head Coach/Running Backs; Chris Beake - Defensive Assistant/Defensive Line; Geep Chryst - Tight Ends; Jeff Davidson - Offensive Line; Mike Eubanks - Assistant Strength and Conditioning; Chris Gould - Assistant Special Teams; Reggie Herring - Linebackers; Bill Kollar - Defensive Line; Klint Kubiak - Offensive Assistant/Quarterbacks; Anthony Lomando - Assistant Strength and Conditioning; Johnnie Lynn - Assistant Defensive Backs; Bill Musgrave - Quarterbacks; Fred Pagac - Outside Linebackers; Phil Rauscher - Assistant to Head Coach; Luke Richesson - Strength and Conditioning; Marcus Robertson - Defensive Backs; Cedric Smith - Assistant Strength and Conditioning; Chris Strausser - Assistant Offensive Line; Tyke Tolbert - Wide Receivers

2017 DENVER BRONCOS POSITION-BY-POSITION ROSTER

As of Oct. 31, 2017

OFFENSE							DEFENSE						
QUARTERBACKS (3)							DEFENSIVE LINE (5)						
No. Name	Pos.	Ht.	Wt.	Age	Exp.	College	No. Name	Pos.	Ht.	Wt.	Age	Exp.	College
12 Lynch, Paxton	QB	6-7	245	23	2	Memphis	99 Gotsis, Adam	DE	6-5	282	25	2	Georgia Tech
17 Osweiler, Brock	QB	6-7	240	26	6	Arizona State	97 Harris, Shelby	DE	6-2	290	26	3	Illinois State
13 Siemian, Trevor	QB	6-3	220	25	3	Northwestern	92 Kerr, Zach	DE	6-2	334	27	4	Delaware
13 Sicilian, Trevol	Qb	0 3	220	23	3	Northwestern	94 Peko Sr., Domata	NT	6-3	325	32	12	Michigan State
RUNNING BACKS (5)							95 Wolfe, Derek	DE	6-5	285	27	6	Cincinnati
No. Name	Pos.	Ht.	Wt.	Age	Exp.	College	33 Wolle, Derek	DL	0 3	203	۷,	O	Ciricilliaci
22 Anderson, C.J.	RB	5-8	224	26	5	California	LINEBACKERS (10)						
23 Booker, Devontae	RB	5-11	212	25	2	Utah	No. Name	Pos.	Ht.	Wt.	Age	Exp.	College
28 Charles, Jamaal	RB	5-11	199	30	10	Texas	50 Anderson, Zaire	ILB	5-11	220	25	2	Nebraska
33 Henderson, De'Angelo	RB	5-7	208	24	R	Coastal Carolina	48 Barrett, Shaguil	OLB	6-2	250	24	4	Colorado State
32 Janovich, Andy	FB	6-1	238	24	2	Nebraska	51 Davis, Todd	ILB	6-1	230	25	4	Sacramento State
, - ,		-					91 Edebali, Kasim	OLB	6-2	253	28	4	Boston College
WIDE RECEIVERS (6)							41 Garcia-Williams, Jerrol	ILB	6-2	235	23	R	Hawaii
No. Name	Pos.	Ht.	Wt.	Age	Exp.	College	54 Marshall, Brandon	ILB	6-1	250	28	6	Nevada
16 Fowler III, Bennie	WR	6-1	212	26	3	Michigan State	58 Miller, Von	OLB	6-4	250	28	7	Texas A&M
14 Latimer, Cody	WR	6-2	215	25	4	Indiana	56 Ray, Shane	OLB	6-3	245	24	3	Missouri
84 McKenzie, Isaiah	WR	5-8	173	22	R	Georgia	45 Snyder, Kevin	ILB	6-2	245	25	2	Rutgers
10 Sanders, Emmanuel	WR	5-11		30	8	Southern Methodist	57 Walker, DeMarcus	OLB	6-4	280	23	R	Florida State
, , , , , , , , , , , , , , , , , , , ,							, , , , , , , , , , , , , , , , , , , ,						
87 Taylor, Jordan	WR	6-5	210	25	2	Rice	DEFENSIVE BACKS (9)						
88 Thomas, Demaryius	WR	6-3	229	29	8	Georgia Tech	No. Name	Pos.	Ht.	Wt.	Age	Ехр.	College
						-	20 Carter, Jamal	S	6-1	215	23	R	Miami
TIGHT ENDS (3)							37 Doss, Lorenzo	СВ	5-11	187	23	3	Tulane
No. Name	Pos.	Ht.	Wt.	Age	Exp.	College	25 Harris Jr., Chris	СВ	5-10	199	28	6	Kansas
83 Derby, A.J.	TE	6-5	255	26	3	Arkansas	27 Langley, Brendan	СВ	6-0	199	23	R	Lamar
85 Green, Virgil	TE	6-5	255	29	7	Nevada	34 Parks, Will	S	6-1	194	23	2	Arizona
82 Heuerman, Jeff	TE	6-5	255	24	3	Ohio State	29 Roby, Bradley	СВ	5-11	194	25	4	Ohio State
							31 Simmons, Justin	S	6-2	202	23	2	Boston College
OFFENSIVE LINEMEN (9)							26 Stewart, Darian	S	5-11	214	29	8	South Carolina
No. Name	Pos.	Ht.	Wt.	Age	Ехр.	College	21 Talib, Aqib	СВ	6-1	205	31	10	Kansas
73 Barbre, Allen	G	6-4	310	33	10	Missouri Southern							
72 Bolles, Garett	Т	6-5	297	25	R	Utah	SPECIALISTS (3)						
76 Garcia, Max	G	6-4	309	24	3	Florida	No. Name	Pos.	Ht.	Wt.	Age	Ехр.	College
65 Leary, Ron	G	6-3	320	28	6	Memphis	9 Dixon, Riley	Р	6-5	207	24	2	Syracuse
60 McGovern, Connor	G/C	6-4	306	24	2	Missouri	42 Kreiter, Casey	LS	6-1	250	27	2	Iowa
61 Paradis, Matt	С	6-3	300	29	3	Boise State	8 McManus, Brandon	K	6-3	201	26	4	Temple
71 Stephenson, Donald	Т	6-6	312	26	6	Oklahoma							
75 14/11 14 17	-	c =	245	20	-	Florido Cross							

POSITION-BY-POSITION BREAKDOWN

T 6-5 315 28 5 T 6-6 329 22 R

Florida State

Massachusetts

75 Watson, Menelik

68 Wilkinson, Elijah

Position	No.	Position	No.
Quarterbacks	3	Defensive Linemen	5
Running Backs	4	Defensive Ends	4
Wide Receivers	6	Nose Tackles	1
Tight Ends/Fullbacks	4	Linebackers	10
Offensive Linemen	9	Inside Linebackers	5
Centers	1.5	Outside Linebackers	5
Guards	3.5	Defensive Backs	9
Tackles	4	Cornerbacks	5
		Safeties	4

2017 DENVER BRONCOS DEPTH CHART

As of Oct. 31, 2017

0	_	ь.	N		-
u	г	_	IV	-	_

WR	88	Demaryius Thomas	16	Bennie Fowler III	87	Jordan Taylor
LT	<u>72</u>	Garett Bolles	71	Donald Stephenson		
LG	76	Max Garcia -or-	73	Allen Barbre		
С	61	Matt Paradis	60	Connor McGovern		
RG	65	Ron Leary	60	Connor McGovern		
RT	75	Menelik Watson	71	Donald Stephenson	<u>68</u>	Elijah Wilkinson
TE	85	Virgil Green	82	Jeff Heuerman	83	A.J. Derby
WR	10	Emmanuel Sanders	14	Cody Latimer	<u>84</u>	Isaiah McKenzie
RB	22	C.J. Anderson	28	Jamaal Charles	23	Devontae Booker
					<u>33</u>	De'Angelo Henderson
QB	13	Trevor Siemian	12	Paxton Lynch	17	Brock Osweiler
FB	32	Andy Janovich				

DEFENSE

D E I E I 10 E							
DE	95	Derek Wolfe	92	Zach Kerr			
NT	94	Domata Peko Sr.					
DE	99	Adam Gotsis	96	Shelby Harris			
SLB	56	Shane Ray	48	Shaquil Barrett	91	Kasim Edebali	
WLB	58	Von Miller	<u>57</u>	<u>DeMarcus Walker</u>			
ILB	51	Todd Davis	50	Zaire Anderson	45	Kevin Snyder	
ILB	54	Brandon Marshall	<u>41</u>	Jerrol Garcia-Williams			
LCB	21	Aqib Talib	29	Bradley Roby			
RCB	25	Chris Harris Jr.	<u>27</u>	Brendan Langley	37	Lorenzo Doss	
SS	31	Justin Simmons	<u>20</u>	Jamal Carter			
FS	26	Darian Stewart	34	Will Parks			

SPECIAL TEAMS

PK	8	Brandon McManus		
KO	8	Brandon McManus		
Р	9	Riley Dixon		
Н	9	Riley Dixon		
LS	42	Casey Kreiter		
KR	14	Cody Latimer	<u>27</u>	Brendan Langley
PR	<u>84</u>	<u>Isaiah McKenzie</u>	<u>27</u>	Brendan Langley

Rookies Underlined; [Denotes Injured]

PRONUNCIATION GUIDE

Zaire Anderson (zye-AIR) Jeff Heuerman (higherman) Allen Barbre (Barber)

Matt Paradis (PARE-uh-diss)

Garett Bolles (BOWLS) Domata Peko Sr. (Doh-MUH-tah Peck-OH)

Kasim Edebali (Kas-SEEM Ed-a-BAHL-ee) Trevor Siemian (sim-EE-in) Aqib Talib (UH-keeb TUH-leeb)

Demaryius Thomas (duh-MARE-ee-us)

Jerrol Garcia-Williams (Jeh-Role)

Adam Gotsis (Got-sis)

2017 DENVER BRONCOS ROSTER BY EXPERIENCE

As o	f O	ct.	31.	20	17

As of Oct. 31, 2017								
No. Name	Pos.	Ht.	Wt.	Age	Ехр	•	Hometown	How Acq.
						12 (1)		
94 Domata Peko Sr.	NT	6-3	325	32	12	Michigan State	Pago Pago, Amer. Samoa	UFA-'17
						10 (3)		
21 Aqib Talib	СВ	6-1	205	31	10	Kansas	Richardson, Texas	UFA-'14
28 Jamaal Charles	RB	5-11	199	30	10	Texas	Port Arthur, Texas	FA-'17
73 Allen Barbre	G	6-4	310	33	10	Missouri Southern	Neosho, Mo.	T-'17
						8 (3)		
10 Emmanuel Sanders	WR	5-11	180	30	8	Southern Methodist	Bellville, Texas	UFA-'14
26 Darian Stewart	S	5-11	214	29	8	South Carolina	Huntsville, Ala.	UFA-'15
88 Demaryius Thomas	WR	6-3	229	29	8	Georgia Tech	Montrose. Ga.	D1a-'10
						7 (2)	,	
58 Von Miller	OLB	6-3	250	28	7	Texas A&M	DeSoto, Texas	D1-'11
85 Virgil Green	TE	6-5	255	29	7	Nevada	Tulare, Calif.	D7 11 D7a-'11
85 Viigii Green	11	0-3	233	25	,		ruiare, Caiir.	D7a-11
						6 (7)		
17 Brock Osweiler	QB	6-7	240	26	6	Arizona State	Kalispell, Mont.	D2b-'12
25 Chris Harris Jr.	СВ	5-10	199	28	6	Kansas	Bixby, Okla.	CFA-'11
54 Brandon Marshall	ILB	6-1	250	28	6	Nevada	Las Vegas	FA-'13
65 Ron Leary	G –	6-3	320	28	6	Memphis	Baton Rouge, La.	UFA-'17
71 Donald Stephenson	Т	6-6	312	29	6	Oklahoma	Kansas City, Mo.	UFA-'16
75 Menelik Watson	T	6-5	315	28	6	Florida State	Manchester, England	UFA-'17
95 Derek Wolfe	DE	6-5	285	27	6	Cincinnati	Lisbon, Ohio	D2a-'12
						5 (1)		
22 C.J. Anderson	RB	5-8	224	26	5	California	Vallejo, Calif.	CFA-'13
						4 (7)		
8 Brandon McManus	K	6-3	201	26	4	Temple	Lansdale, Pa.	T-'14
14 Cody Latimer	WR	6-2	215	25	4	Indiana	Dayton, Ohio	D2-'14
29 Bradley Roby	СВ	5-11	194	25	4	Ohio State	Suwanee, Ga.	D1-'14
48 Shaquil Barrett	OLB	6-2	250	24	4	Colorado State	Baltimore, Md.	CFA-'14
51 Todd Davis	ILB	6-1	230	25	4	Sacramento State	Lancaster, Calif.	W-'14
91 Kasim Edebali	OLB	6-2	253	28	4	Boston College	Hamburgh, Germany	UFA-'17
92 Zach Kerr	DE	6-2	334	27	4	Delaware	Virginia Beach, Va.	UFA-'17
						3 (9)		
13 Trevor Siemian	QB	6-3	220	25	3	Northwestern	Windermere, Fla.	D7a-'15
16 Bennie Fowler III	WR	6-1	212	26	3	Michigan State	Bloomfield, Mich.	CFA-'14
37 Lorenzo Doss	СВ	5-11	187	23	3	Tulane	New Orleans	D5-'15
56 Shane Ray	OLB	6-3	245	24	3	Missouri	Shawnee Mission, Kan.	D1-'15
61 Matt Paradis	С	6-3	300	28	3	Boise State	Council, Idaho	D6-'14
76 Max Garcia	G	6-4	309	25	3	Florida	Norcross, Ga.	D4-'15
82 Jeff Heuerman	TE	6-5	255	24	3	Ohio State	Naples, Fla.	D3-'15
83 A.J. Derby	TE	6-5	255	26	3	Arkansas	Iowa City, Iowa	T-'16
96 Shelby Harris	DE	6-2	290	26	3	Illinois State	Milwaukee, Wisc.	FA-'17
						2 (12)		
9 Riley Dixon	Р	6-4	221	24	2	Syracuse	Blossvale, N.Y.	D7-'16
12 Paxton Lynch	QB	6-7	244	23	2	Memphis	San Antonio	D1-'16
23 Devontae Booker	RB	5-11	219	25	2	Utah	Sacramento, Calif.	D4-'16
31 Justin Simmons	S	6-2	202	23	2	Boston College	Manassas, Va.	D3-'16
32 Andy Janovich	FB	6-1	238	24	2	Nebraska	Gretna, Neb.	D6a-'16
34 Will Parks	S	6-1	194	23	2	Arizona	Philadelphia	D6b-'16
42 Casey Kreiter	LS	6-1	250	27	2	Iowa	DeWitt, Iowa	FA-'16
45 Kevin Snyder	ILB	6-2	245	25	2	Rutgers	Mechanicsburg, Pa.	FA-'17
50 Zaire Anderson	ILB	5-11	220	25	2	Nebraska	Philadelphia	CFA-'15
60 Connor McGovern	G/C	6-4	306	24	2	Missouri	Fargo, N.D.	D5-'16
87 Jordan Taylor	WR	6-5	210	25	2	Rice	Denison, Texas	CFA-'15
99 Adam Gotsis	DE	6-4	287	25	2	Georgia Tech	Melbourne, Australia	D2-'16
						R (8)	·	
20 Jamal Carter	S	6-1	215	23	R	Miami	Naranja, Fla.	CFA-'17
27 Brendan Langely	CB	6-0	199	23	R	Lamar	Marietta, Ga.	D3b-'17
33 De'Angelo Henderson	RB	5-7	208	24	R	Coastal Carolina	Summerville, S.C.	D55-17 D6-'17
41 Jerrol Garcia-Williams	ILB	6-2	235	23	R	Hawaii	Las Vegas	CFA-'17
57 DeMarcus Walker	OLB	6-4	280	23	R	Florida State	Jacksonville, Fla.	D2-'17
68 Elijah Wilkinson	T	6-6	329	22	R	Massachusetts	Dowington, Pa.	CFA-'17
72 Garett Bolles	T	6-5	297	25	R	Utah	Walnut Creek, Calif.	D1-'17
84 Isaiah McKenzie	WR	5-8	173	22	R	Georgia	Miami	D1- 17 D5b-'17
J. Januari Wicherland	****	5 5	2,3					

HOW THE 2017 BRONCOS WERE BUILT

As of Oct. 31, 2017

YEAR	DRAFT/CFA	FREE AGENT	TRADE/WAIVERS
2010	WR Demaryius Thomas (Rd. 1a)		
2011	TE Virgil Green (Rd. 7a)		
	CB Chris Harris Jr. (CFA)		
	OLB Von Miller (Rd. 1)		
2012	DE Derek Wolfe (Rd. 2a)		
2013	RB C.J. Anderson (CFA)	ILB Brandon Marshall	
2014	OLB Shaquil Barrett (CFA)	WR Emmanuel Sanders (UFA-Pit.)	LB Todd Davis (W-N.O.)
	WR Bennie Fowler III (CFA)	CB Aqib Talib (UFA-N.E.)	K Brandon McManus (T-NYG)
	WR Cody Latimer (Rd. 2)		
	ILB Corey Nelson (Rd. 7)		
	C Matt Paradis (Rd. 6)		
	CB Bradley Roby (Rd. 1)		
2015	ILB Zaire Anderson (CFA)	S Darian Stewart (UFA-Bal.)	
	CB Lorenzo Doss (Rd. 5)		
	G/C Max Garcia (Rd. 4)		
	TE Jeff Heuerman (Rd. 3)		
	OLB Shane Ray (Rd. 1)		
	QB Trevor Siemian (Rd. 7a)		
	WR Jordan Taylor (CFA)		
2016	RB Devonte Booker (Rd. 4)	DE Jared Crick (UFA- Hou.)	TE A.J. Derby (T-N.E.)
	P Riley Dixon (Rd. 7)	LS Casey Kreiter	G Billy Turner (W-Bal.)
	DE Adam Gotsis (Rd. 2)	T Donald Stephenson (UFA- K.C.)	
	FB Andy Janovich (Rd. 6a)	DE Billy Winn	
	QB Paxton Lynch (Rd. 1)		
	G Connor McGovern (Rd. 5)		
	S Will Parks (Rd. 6b)		
	S Justin Simmons (Rd. 3)		
2017	T Garett Bolles (Rd. 1)	RB Jamaal Charles	G Allen Barbre (T- Phi.)
	TE Jake Butt (Rd. 5a)	OLB Kasim Edebali (UFA- N.O.)	
	S Jamal Carter (CFA)	DE Shelby Harris	
	ILB Jerrol Garcia-Williams (CFA)	DE Zach Kerr (UFA- Ind.)	
	WR Carlos Henderson (Rd. 3a)	G Ron Leary (UFA- Dal.)	
	RB De'Angelo Henderson (Rd. 6)	QB Brock Osweiler	
	QB Chad Kelly (Rd. 7)	NT Domata Peko Sr. (UFA- Cin.)	
	CB Brendan Langley (Rd. 3b)	ILB Kevin Snyder	
	WR Isaiah McKenzie (Rd. 5b)	T Menelik Watson (UFA- Oak.)	
	OLB DeMarcus Walker (Rd. 2)	,	

Italics denote players not on team's active roster


DENVER BRONCOS 2016-17 TRANSACTIONS — by date/by player (Updated Oct. 31, 2017)

	1		(-,,		
BY DATE			Waived WR Mose Frazier	5/4/17	Waived DL Iosia Iosia
8/29/16	Released S Brandian Ross	10/25/16	Acquired TE A.J. Derby via trade from N.E.		Waived WR Mekale McKay
	Waived TE Manasseh Garner		Released S Shiloh Keo		Waived LS Jeff Overbaugh
	Waived G Mathu Gibson	10/29/16	Signed RB Juwan Thompson off practice squad	5/8/17	Signed WR Isaiah McKenzie (draft choice)
	Waived S Antonio Glover		Placed RB C.J. Anderson on injure reserve	5/10/17	Signed RB De'Angelo Henderson (draft choice)
	Waived DE Calvin Heurtelou	11/2/16	Signed RB Terrell Watson to practice squad		Signed QB Chad Kelly (draft choice)
	Waived T Cameron Jefferson	11/5/16	Signed Taurean Nixon off practice squad		Waived C James Ferentz
	Waived NT David Moala		Released TE John Phillips	5/11/17	Signed C Erik Austell (CFA)
	Waived WR Durron Neal	11/9/16	Signed S Ryan Murphy to practice squad		Signed LB Josh Banderas (CFA)
	Waived WR DeVier Posey	11/21/16	Signed WR Marlon Brown		Signed S Dante Barnett (CFA)
	Waived ILB Darnell Sankey		Waived CB Taurean Nixon		Signed S Jamal Carter (CFA)
0/00/40	Waived ILB Frank Shannon		Waived S Ryan Murphy		Signed OLB Ken Ekanem (CFA)
8/30/16	Placed TE Garrett Graham on injured reserve		Signed CB Taurean Nixon to practice squad		Signed ILB Jerrol Garcia-Williams (CFA)
	Released P Britton Colquitt	11/25/16	Signed LS Thomas Gafford		Signed OLB Deon Hollins (CFA)
	Waived T Kyla Paperts	12/2/16	Waived NT Darius Kilgo		Signed NT Tyrique Jorrett (CEA)
9/3/16	Waived T Kyle Roberts Signed QB Austin Davis	12/2/10	Signed WR Kalif Raymond to active roster Placed FB Andy Janovich on injured reserve		Signed NT Tyrique Jarrett (CFA) Signed WR Anthony Nash (CFA)
3/3/10	Designated S Shiloh Keo as reserved/suspended	12/5/16	Claimed RB Justin Forsett off waivers		Signed CB Dontrell Nelson (CFA)
	Released DL Henry Melton	12/3/10	Placed RB Kapri Bibbs on injured reserve		Signed CB Marcus Rios (CFA)
	Released RB Ronnie Hillman	12/8/16	Signed DL Travis Raciti to practice squad		Signed QB Kyle Sloter (CFA)
	Released QB Mark Sanchez		Signed LB Quentin Gause to active roster		Signed DE Shakir Soto (CFA)
	Waived C Dillon Day	12,10,10	Placed WR Marlon Brown on injured reserve		Signed S Orion Stewart (CFA)
	Waived OLB Vontarrius Dora	12/13/16	Signed RB Zac Brooks to practice squad		Sighed S Dymonte Thomas (CFA)
	Waived WR Mose Frazier	12/10/10	Waived RB Terrell Watson		Signed OL Elijah Wilkinson (CFA)
	Waived T Lars Hanson	12/15/16	Signed LB Kevin Snyder to practice squad	5/12/17	Signed T Garett Bolles (draft choice)
	Waived DE Lars Koht		Signed OLB Vontarrius Dora to active roster		Signed TE Jake Butt (draft choice)
	Waived OLB Kyle Kragen		Placed LS Casey Kreiter on injured reserve		Signed CB Brandon Langley (draft choice)
	Waived TE Henry Krieger-Coble	12/20/16	Signed TE Austin Traylor to practice squad	5/26/17	Signed WR Carlos Henderson (draft choice)
	Waived CB B.J. Lowery	12/23/16	Signed TE Henry Krieger-Coble to active roster	6/5/17	Waived C Erik Austell
	Waived S Ryan Murphy		Waived QB Austin Davis	6/6/17	Signed OL Chris Muller
	Waived T Justin Murray	12/28/16	Signed CB Taurean Nixon to active roster	6/14/17	Signed CB Chris Lewis-Harris
	Waived G Robert Myers Jr.		Signed NT Kyle Peko to active roster		Waived CB Taurean Nixon
	Waived G Aaron Neary		Signed OL Reese Dismukes to practice squad	7/24/17	Waived LB Josh Banderas
	Waived CB Taurean Nixon		Signed DE Iosia Iosia to practice squad	7/26/17	Signed G Allen Barbre
	Waived ILB Dwayne Norman		Signed WR Hunter Sharpe to practice squad	7/27/17	Signed RB Stevan Ridley
	Waived WR Kalif Raymond		Placed OLB DeMarcus Ware on injured reserve		Waived OL Chris Muller
	Waived OLB Sadat Sulleyman		Placed CB Kayvon Webster on injured reserve	7/29/17	Signed OLB Danny Mason
	Waived RB Juwan Thompson	1/2/17	Signed RB Zac Brooks to future contract		Waived TE Henry Krieger-Coble
	Waived CB John Tidwell		Signed C Dillon day to future contract	8/12/17	Signed DL Nelson Adams
	Waived OLB Eddie Yarbrough		Signed DE Iosia Iosia to future contract		Placed DE Billy Winn on injured reserve
9/4/16	Signed C Dillon Day to practice squad		Signed T Justin Murray to future contract	8/21/17	Claimed RB Stanley Williams off waivers
	Signed OLB Vontarrius Dora to practice squad		Signed LS Jeff Overbaugh to future contract	0.05.47	Released RB Bernard Pierece
	Signed WR Mose Frazier to practice squad		Signed RB Bernard Pierce to future contract	8/25/17	Claimed DL Jimmy Bean off waivers
	Signed TE Henry Krieger-Coble to practice squad Signed S Ryan Murphy to practice squad		Signed DL Travis Raciti to future contract Signed TE Steven Scheu to future contract	8/28/17	Released CB Dontrell Nelson Waived DE Jimmy Bean
	Signed T Justin Murray to practice squad		Signed WR Hunter Sharp to future contract	8/29/17	Signed LB Deiontrez Mount
	Signed CB Taurean Nixon to practice squad		Signed LB Kevin Snyder to future contract	9/1/17	Traded OL Ty Sambrailo to Atlanta for a fifth-
	Signed RB Juwan Thompson to practice squad		Signed TE Austin Traylor to future contract	3/1/17	round selection in the 2018 NFL Draft
9/6/16	Signed ILB Kyle Kragen to practice squad	1/11/17	Signed WR Mekale McKay to future contract	9/2/17	Placed TE Jake Butt on Reserve/NFI
9/7/16	Signed WR Kalif Raymond to practice squad	1/25/17	Signed DL Shelby Harris to future contract	-, -,	Placed QB Chad Kelly on Reserve/NFI
9/13/16	Signed LB Reshard Cliett to practice squad	1/27/17	Signed OL Cedrick Lang to future contract		Placed WR Carlos Henderson on injured reserve
	Waived ILB Kyle Kragen	2/24/17	Signed DL Bobby Richardson		Released WR Marlon Brown
	Waived TE Garrett Graham from injured reserve	3/10/17	Signed G Ron Leary		Released RB Stevan Ridley
9/17/16	Released S Shiloh Keo from Reserve/Suspended		Signed T Menelik Watson		Released CB Chris Lewis-Harris
9/20/16	Waived NT Kyle Peko	3/13/17	Signed NT Domata Peko		Released S T.J. Ward
9/21/16	Signed S Shiloh Keo		Signed DL Zach Kerr		Waived DL Nelson Adams
9/22/16	Signed NT Kyle Peko to practice squad		Signed OLB Kasim Edebali		Waived S Dante Barnett
	Waived S Ryan Murphy	4/5/17	Waived DL Travis Raciti		Waived C Dillon Day
10/17/16	Claimed G Billy Turner off waivers (Baltimore)	4/20/17	Placed RB Zac Brooks on reserve/retired		Waived OLB Vontarrius Dora
	Waived OL Darrion Weems	4/29/17	Traded RB Kapri Bibbs to San Francisco		Waived OLB Ken Ekanem
10/18/16	Signed LB Quentin Gause to practice squad	5/2/17	Signed RB Jamaal Charles		Waived LB Quentin Gause
	Signed TE Steven Scheu to practice squad	5/3/17	Signed DE Billy Winn		Waived OLB Deon Hollins
	Waived LB Reshard Cliett		Waived DL Bobby Richardson		Waived G Cameron Hunt

Waived Cl Debugs Marco Waived Cl Mix Parton Ishah Waived IK No Parto Waived Cl Mix Parton		Waived NT Tyrique Jarrett	ADDISON, Braion — WR	DAY, Dillon — C
March Description March Wared March Marc			5/6/16 Signed	5/5/15 Signed
Waved Tri Justin Abstrary Waved Mr Rys Prevo Spring Ashtrony Nava Spring Ashtrony		Waived OLB Danny Mason	8/30/16 Waived	9/5/15 Waived
Marword Wit Ambromy Nation Warrier (Trick) February Warrier (Trick) F		Waived LB Deiontrez Mount	ANDERSON, C.J. — RB	9/6/15 Signed to practice squad
Marword WR Authorn Wash Warword WR Kaif Raymond Warword WR Kaif Raymond Warword WR Kaif Raymond Warword WR Kaif Raymond Warword WR Marce Rise Warword WR Hutter Steps Sche Warword WR Hutter Stapp Warword WR Shafe Stap Warword WR Shafe Stap Warword WR Shafe Stapp Warword WR Hutter Stapp Warword WR Shafe Stapp Warword WR Hutter Stapp Warword		Waived T Justin Murray	10/29/16 Place on injured reserve	2/10/15 Signed to future contract
Marcol Michael Schoen Schoen Marcol Michael Sch		Waived WR Anthony Nash	AUSTELL, Erik — C	9/3/16 Waived
Mailword Disharts Rich		Waived NT Kyle Peko	5/11/17 Signed	9/4/16 Signed to practice squad
Waived ID, Michael Schorloid Waived WR Human Sharp Waived St Promote Tomas Waived St Dronosterant Waived St Dro		Waived WR Kalif Raymond	6/5/17 Waived	1/2/17 Signed to future contract
Wained DR Kyle Store		Waived CB Marcus Rios	BANDERAS, Josh — LB	9/2/17 Waived
Walved Dis Shilar Ship Walved Dis Ship Walved Dis Shilar Ship Walved Dis Ship Walved D		Waived TE Steven Scheu	5/11/17 Signed	9/3/17 Signed to practice squad
Waiwed Its Revin Snopter Waiwed Its Revin Snopter Waiwed S Store Stewart Waiwed S Dymonter Thomas Sec.		Waived OL Michael Schofield	7/24/17 Waived	10/21/17 Signed to active roster
Walved D Shurks Foot Shurks Shurks Shurks Walved S Drins Shurest		Waived WR Hunter Sharp	BARBRE, Allen — G	10/24/17 Waived
Wared S Dymonte Thomas 9/217 Waved 9/218 Signed O B Donat Stemart 9/217 Waved S Dymonte Thomas 9/217 Waved S Dymonte Dymon		Waived QB Kyle Sloter	7 /26/17 Signed	DERBY, A.J. — TE
Waheed S Drinos Streams		Waived ILB Kevin Snyder	BARNETT, Dante — S	10/26/16 Acquire via trade from N.E.
Wahed S Syment Finance BEAM_Jimmy — DL Solaries of wavers Syment		Waived DE Shakir Soto	5/11/17 Signed	DISMUKES, Reese — C
Waived RB Jussian Thrompson 8/25/17 Calimed off waivers 5/6/16 Signed		Waived S Orion Stewart	9/2/17 Waived	12/28/16 Signed to practice squad
Waived TR Austin Trapler Waived RB Stanley Williams Waived TR Elijin Wilkinson Waived TR Stanley Williams Waived TR Stanley Williams Waived TR Stanley Williams Signed DR Stanley Williams Signed DR Stanley Williams to practice squad Signed DR District Stanley Waived Signed and Stanley Waived Signed and Stanley Waived Signed Collisin Day to practice squad 11/22/14 Waived Signed Collisin Day to practice squad Signed DR Detenter & Mount to practice squad Signed DR Detenter & Stanley & Sig		Waived S Dymonte Thomas	BEAN, Jimmy — DL	DORA, Vontarrius — OLB
Walved R Stanley Williams		Waived RB Juwan Thompson	8/25/17 Claimed off waivers	5/6/16 Signed
Signed IT Kyle Peke 9/114 Signed to practice squad 12/16/16 Signed to collive roster 9/114 Signed to practice squad 10/20/14 Signed to practice squad 10/20/14 Signed to practice squad 10/20/14 Signed to practice squad 11/22/14 Signed to practice squad 11/22/14 Signed to practice squad 11/22/14 Signed to practice squad Signed UR IT lyrique Jarrett to practice squad 9/6/15 Signed to future contract 5/11/17 Signed Signed UR Hunter Sharp to practice squad Signed WR Hunter Sharp to practice squad 10/21/15 Signed to active roster 5/10/17 Walved 9/21/17 Walved 9/21/18 Signed to practice squad 10/21/15 Signed to active roster 5/10/17 Walved 9/21/18 Signed to practice squad 10/21/15 Signed to active roster 10/21/15 Signed to practice squad 10/21/17 Signed to		Waived TE Austin Traylor	8/28/17 Waived	9/3/16 Waived
9.717 Signed If Kiyle Peko 9.7174 Signed to Paradice squad 9.7174 Signed to Paradice squad 10.7074 Signed active roster 10.7074 Signed to Paradice squad 10.7074 Signed to Paradice squad 17.7274 Waived 3.7377 Signed Signed If Jive Peko 17.7274 Signed to Paradice squad 17.7276 Signed to Paradice squad 9.715 Signed to Paradice squad 10.7175 Signed to Paradice squad 10.7177		Waived RB Stanley Williams	BIBBS, Kapri — RB	9/4/16 Signed to practice squad
Signed C Dillon Day to practice squad 10/20/14 Signed to Percent Signed L B Jerrol Clarical-Williams to practice squad 11/22/14 Signed to practice squad Signed Wf Tyrique Jarrett to practice squad Signed Wf Tyrique Jarrett to practice squad Signed Wf Walved Signed Wf Wf Wf Peko Signed Wf Walved Wf Wf Wf Peko Signed Wf Walved Wf Wf Wf Peko Signed Wf Walved Wf Wf Wf Peko Signed Wf		Waived T Elijah Wilkinson		12/16/16 Signed to active roster
Signed LB Jerrol Garcia-Millams to practice squad 11/22/14 Walved 12/214 Walved 12/215 Signed to thurse contract 5/11/17 Signed	9/3/17	Signed NT Kyle Peko	9/1/14 Signed to practice squad	9/2/17 Waived
Signed NT Tyrique Jarrett to practice squad Signed OE Marcus Rios to practice squad Signed OE Lilijah Wilkinson to practice squad Pid Signed OB Brack OE Sweller Placed DE Shane Ray on injured reserve Pid Signed River Peko to practice squad Pid Signed NT Tyrique Jarrett practice squad Pid Signed NT Tyrique Jarrett practice squad Pid Signed NT Tyrique Jarrett practice squad Pid River Peko to practice squad Pid River Peko to practice squad Pid River River Crick on injured reserve Pid River River Crick on injured reserve Pid River River River Crick Peko to practice squad Pid River River River Crick on injured reserve Pid River River River Crick on injured reserve Pid River River River Crick on injured reserve Pid River Ri		Signed C Dillon Day to practice squad	· ·	· ·
Signed NT Tyrique Jarrett to practice squad 9,5/15 Waived 9,5/17 Signed 0 practice squad 1,11/2/15 Signed to practice squad 1,11/2/16 Signed to practice s		Signed LB Jerrol Garcia-Williams to practice		·
Signed OLB Delontrex Mount to practice squad 9/1/15 Signed to practice squad 9/1/15 Signed to practice squad 9/1/15 Signed to stutive roster Signed to Paractice squad 9/1/15 Signed to stutive roster Signed to Paractice squad 9/1/15 Signed to stutive roster Signed to Examination of Paractice squad 9/1/15 Signed to practice squad 9/1/15 Signed to practice squad 9/1/15 Signed to practice squad 9/1/15 Signed to Delon to Paractice squad 9/1/15 Signed to Examination of Paractice squad 9/1/15 Signed to Blook Osweller Paraced OLB Share Ray on injured reserve 4/29/17 Taradet to San Francisco 9/3/16 Signed to paractice squad 9/1/15 Signed to San Francisco 9/3/16 Signed to paractice squad 9/1/17 Signed MT Tyrique Jarrett to active roster 9/1/17 Signed MT Tyrique Jarrett to active roster 9/1/17 Signed to Examination 9/3/16 Signed to paractice squad 11/2/17 Signed to MT Tyrique Jarrett 9/1/16 Signed to paractice squad 11/2/17 Signed to Flagged to Flagged to Paractice squad 11/2/17 Signed to Flagged to Paractice squad 11/2/17 Signed to Flagged to Flagged to Paractice squad 11/2/17 Signed to Flagged t		•		· ·
Signed CR Marcus Rios to practice squad Signed to Practice squad Signed CR Hunter Sharp to practice squad 10/17/15 Signed to active roster 57/10/17 Walved FRENTIZ, James — C 57/10/17 Walved FRENTIZ, James — C 57/10/17 Walved FRENTIZ, James — C 57/10/18 Signed to Bymonte Thomas to practice squad 10/19/15 Walved Signed to Elijah Wilkinson to practice squad 2/10/16 Signed to practice squad 10/19/15 Walved FRAZIER, Moss — WR Signed to Brook Soweller 12/59/16 Placed on injured reserve 4/29/17 Traded to San Francisco 9/3/16 Walved Walved NT Kyle Peko 5/12/17 Signed to Practice squad 10/18/16 Walved 10/18/16 W			· ·	ŭ
Signed WR Hunter Sharp to practice squad 10/17/15 Signed to active roster 10/19/15 Waived 10/19/15 Signed to practice squad 10/19/15 Signed to practice squad 10/19/15 Signed to future contract 12/5/16 Signed to future contract 12/5/		· · ·		
Signed S Dymonte Tromas to practice squad 10/19/15 Walved 10/21/15 Signed to practice squad 10/21/15 Signed to practice squad 10/21/15 Signed to truture contract 12/5/16 Calamed off walvers (Det.)		• • • • • • • • • • • • • • • • • • • •	•	· ·
10/21/15 Signed to practice squad 10/21/15 Signed to practice squad 2/10/16 Signed to practice squad 2/10/16 Signed to future contract FRAZIER, Mose — WR Signed to Brock Sowelier Placed OLB Shane Ray on injured reserve 4/29/17 Taded to San Francisco 9/3/16 Signed to practice squad 9/9/17 Walved NT Kyle Peko to active roster 5/12/17 Signed NT Kyle Peko to practice squad 5/12/17 Signed NT Kyle Peko to active roster 12/13/16 Signed to practice squad 10/21/17 Signed NT Kyle Peko to active roster 12/13/16 Signed to practice squad 10/18/16 Sign			-	
Signed OB Brock Osweller Placed OB Share Roy on injured reserve 12/61/6 Placed on injured reserve 4/297/7 Tracked to San Francisco 9/61/6 Signed 9/61/6 Sig				· ·
12/5/16 Placed on injured reserve 4/29/17 Traded to San Francisco 9/3/16 Signed				, ,
Placed OLB Shane Ray on injured reserve 4/29/17 Traded to San Francisco 9/3/16 Waived 9/4/16 Signed to practice squad 9/4/16 Signed to practice squad 9/4/16 Signed to practice squad 9/10/17 Signed NT Tyrique Jarrett to active roster 8/10/17 Signed NT Tyrique Jarrett to active roster 9/13/16 Signed to Inture contract 4/20/17 Signed NT Tyrique Jarrett was provided to the state of th	0447		· ·	
9/6/17 Signed RB Jonathan Williams to practice squad 9/9/17 Waived NT Kyle Peko Foractice squad 10/18/16 Signed to practice squad 10/18/16 Waived 11/18/16 Waived 11/18/16 Waived 11/18/16 Waived 10/18/16 Waived	9/4/17		•	•
9/9/17 Waived NT Kyle Peko	0/0/47			
Signed NT Tyrique Jarrett to active roster Signed NT Tyrique Jarrett to active roster Signed NT Tyrique Jarrett to active roster Signed NT Signed DL Altyba Rubin 1/2/17 Signed to future contract 4/20/17 Placed DE Jared Crick on injured reserve 4/20/17 Placed on reserve/retired Signed NT Tyrique Jarrett ractice squad 1/2/17 Signed NT Tyrique Jarrett ractice squad 4/20/17 Placed on reserve/retired Signed NT Tyrique Jarrett ractice squad 1/2/17 Signed NT Tyrique Jarrett ractice squad 8/4/16 Waived GARCIA-WILLIAMS, Jerrol — ILB S/11/17 Signed to practice squad 10/21/17 Signed NT Tyrique Jarrett practice squad 8/4/16 Waived GAUSE, Quentum — LB 10/18/16 Signed to practice squad 10/18/16 Signed NT Tyrique Jarrett practice squad 11/21/16 Singed GARCIA-WILLIAMS, Jerrol — ILB S/11/17 Signed to practice squad 10/18/16 Signed NT Tyrique Jarrett practice squad 11/21/16 Singed GARCIA-WILLIAMS, Jerrol — ILB S/11/17 Signed to practice squad 10/18/16 Signed to practice squad 10/18/16 Signed to active roster 9/2/17 Released 9/2/17 Released 9/2/17 Released 9/2/17 Signed (draft choice) 3/5/16 Signed 3/29/16 Waived 3/29/16 Signed Signed 3/29/16 Signed Signed Signed Signed Signed Signed				, , , , , , , , , , , , , , , , , , ,
9/11/17 Signed NT Kyte Peko to practice squad 1/2/15/16 Signed to practice squad 1/2/15/16 Signed to Antyba Rubin 1/2/17 Signed to future contract 4/20/17 Placed on reserve/retired 5/11/17 Signed to practice squad 9/3/17 Signed to practice squad 10/21/17 Signed to active roster Signed WR Rubin 11/21/16 Signed 11/21/16 Signed 10/18/16 Signed to active roster 9/2/17 Released 10/18/16 Signed to active roster 9/2/17 Released 12/10/16 Placed on injured reserve 9/2/17 Released 12/10/16 Signed to practice squad 12/10/16 Signed to active roster 9/2/17 Released 9/2/17 Released 9/2/17 Released 9/2/17 Released 9/2/17 Released 9/2/17 Signed (farth choice) 8/5/16 Signed		•	· ·	
9/15/17 Signed DL Ahtyba Rubin Placed DE Jared Crick on injured reserve 4/20/17 Placed on reserve/retired BROWN, Marlon — WR 9/3/17 Signed to reserve/retired BROWN, Marlon — WR 9/3/17 Signed to practice squad 10/2/17 Signed MT Kyle Peko to active roster yrolled BROWN, Marlon — WR 9/3/17 Signed to practice squad 10/17/17 Released DL Ahtyba Rubin Placed G Billy Turner on injured reserve 12/10/16 Placed on injured reserve 12/10/16 Signed to active roster Signed WR River Carcraft to practice squad 10/21/17 Released DL Ahtyba Rubin Placed G Billy Turner on injured reserve 12/10/16 Placed on injured reserve 12/10/16 Signed to active roster 12/10/16 Placed on Reserve/NFI Signed WR Hunter Sharp to active roster 10/19/17 Signed WR River Carcaraft from practice squad 10/21/17 Signed WR River Carcaraft from practice squad 10/21/17 Signed ILB Jerrol Garcia-Williams to active roster 10/19/17 Valved NT Kyle Peko 10/19/17 Signed WR Topactice squad Walved C Dillon Day 10/26/17 Signed UR Ekvin Snyder to practice squad Walved C Dillon Day 10/26/17 Signed UR Ekvin Snyder to practice squad 10/18/16 Signed UR Ekvin Snyder to practice squad 10/18/16 Signed UR Shane Ray from injured reserve 10/19/17 Placed on injured reserve 10				, and the second
Placed DE Jared Crick on injured reserve 4/20/17 Placed on reserve/retired 5/11/17 Signed N				· ·
BROWN, Marlon — WR 9/3/17 Signed to practice squad 10/21/17 Signed to practice squad 10/21/17 Signed to practice squad 10/21/17 Signed to active roster 8/4/16 Waived GAUSE, Quentin — LB 10/18/17 Signed to Active roster 8/4/16 Waived GAUSE, Quentin — LB 10/18/17 Signed to Bause DL Altyba Rubin 11/21/16 Signed to active roster 12/10/16 Signed to practice squad 12/10/16 Signed to practice squad 12/10/16 Signed to active roster 12/10/17 Signed WR River Carcraft to practice squad Signed (draft choice) 8/2/17 Signed Waived/Injured WR River Craucraft from practice Signed ILB Jerrol Garcia-Williams to active roster Signed ILB Corey Nelson on injured reserve Waived NT Kyle Peko Signed CHARLES, Jamaal — RB Signed S	9/13/17	· ·	· ·	
Waived NT Tyrique Jarrett 7/27/16 Signed 10/21/17 Signed to active roster 8/4/16 Waived GAUSE, Quentin — LB 10/18/16 Signed to DAINtyba Rubin 11/21/16 Signed 11/21/16 Signed 11/21/16 Signed 12/10/16 Signed to practice squad 12/10/16 Signed to active roster 9/2/17 Signed WR River Carcraft to practice squad Waived/Injured WR River Carcraft to practice squad Waived/Injured WR River Craucraft from practice 9/2/17 Signed (draft choice) 9/2/17 Signed (draft choice) 8/5/16 Signed Si	0/16/17			
Signed NT Tyrique Jarrett practice squad 11/21/16 Signed to practice squad 11/21/16 Signed to practice squad 12/10/16 Signed to active roster Signed WR Hunter Sharp to active roster Signed WR River Carcraft to practice squad BUTT, Jake — TE GIBSON, Mathu — OL 8/5/16 Signed to active roster Signed WR River Carcraft from practice squad Waived/Injured WR River Carcraft from practice 9/2/17 Signed (draft choice) 9/2/17 Signed (draft choice) 9/2/17 Signed on Reserve/NFI Signed Ital Jerrol Garcia-Williams to active roster Signed Ital Jerrol Garcia-Williams to active roster Signed Telijah Wilkinson to active roster Placed Ital Corey Nelson on injured reserve Waived NT Kyle Peko to practice squad 10/19/17 Signed	3/10/17			
10/17/17 Released DL Ahrtyba Rubin Placed G Billy Turner on injured reserve 10/18/17 Signed WR Hunter Sharp to active roster Signed WR River Carcardf to practice squad 12/10/16 Placed on injured reserve 9/2/17 Released 9/2/17 Waived 10/19/17 Signed WR River Carcardf to practice squad Waived/Injured WR River Craucraft from practice squad 10/21/17 Signed C Dillon day to active roster Signed I B Jerrol Garcia-Williams to active roster Placed I LB Corey Nelson on injured reserve Waived VT Kyle Peko 10/24/17 Signed LB Kevin Snyder to practice squad Waived C Dillon Day 10/26/17 Signed OL Gabe Ikard to practice squad Waived C Dillon Day 10/26/17 Signed OL Gabe Ikard to practice squad 10/30/17 A ctivated OLB Shane Ray from injured reserve BY PLAYER ADAMS, Nelson — DL 8/12/17 Signed 11/21/16 Singed 11/21/16 Singed 11/21/16 Singed reserve 9/2/17 Released 9/2/17 Signed (draft choice) 9/2/17 Signed (draft choice) 9/2/17 Signed (draft choice) 9/2/17 Signed to practice squad 10/18/17 Signed to practice squad 10/18/17 Signed to practice squad 10/19/17 Signed to practice squad 10/19/17 Signed to practice squad 10/19/17 Signed T Elijah Wilkinson to active roster Placed I LB Corey Nelson on injured reserve Waived NT Kyle Peko to practice squad 10/24/17 Signed LB Kevin Snyder to practice squad 10/26/17 Signed LB Kevin Snyder to practice squad 10/30/17 Activated OLB Shane Ray from injured reserve BY PLAYER ADAMS, Nelson — DL 8/12/17 Signed 11/21/16 Signed 11/21/16 Signed 11/21/16 Signed 11/21/17 Signed 11/21/17 Signed to practice squad 11/21/16 Signed to practi	9/18/17	• •		•
Placed G Billy Turner on injured reserve 12/10/16 Placed on injured reserve 9/2/17 Released 9/2/17 Waived				· ·
10/18/17 Signed WR Hunter Sharp to active roster Signed WR River Carcraft to practice squad Waived/Injured WR River Carcraft to practice squad Waived/Injured WR River Carcraft from practice squad Waived/Injured WR River Craucraft from practice squad Waived/Injured WR River Craucraft from practice squad Waived/Injured WR River Craucraft from practice squad Signed to Dillon day to active roster Signed It B Jerrol Garcia-Williams to active roster Signed It Elijah Wilkinson to active roster Placed It B Corey Nelson on injured reserve Waived NT Kyle Peko Signed NT Kyle Peko Signed NT Kyle Peko Signed NT Kyle Peko to practice squad Waived C Dillon Day CLIETT, Reshard — LB Signed to practice squad Waived C Dillon Day Signed to Dabe Ikard to practice squad Noved C Dillon Day Signed OL Gabe Ikard to practice squad 10/18/16 Waived Signed to Dabe Ikard to practice squad 10/30/17 Activated OLB Shane Ray from injured reserve RADAMS, Nelson — DL 8/12/17 Signed Signed PAMS, Nelson — DL 8/12/17 Signed Signed Noved PAMS, Nelson — DL 8/12/17 Signed Signed PAMS, Nelson — DL 8/12/17 Signed Signed DAVIS, Austin — QB 9/3/16 Signed HENDERSON, De'Angelo — RB	10/11/11	•		, ,
Signed WR River Carcraft to practice squad 10/19/17 Signed WR Tim Patrick to practice squad Waived/Injured WR River Craucraft from practice squad 10/21/17 Signed C Dillon day to active roster Signed ILB Jerrol Garcia-Williams to active roster Signed T Elijah Wilkinson to active roster Placed ILB Corey Nelson on injured reserve Waived NT Kyle Peko 10/24/17 Signed ILB Kevin Snyder to practice squad Waived C Dillon Day 10/26/17 Signed OL Gabe Ikard to practice squad Waived C Dillon Day 10/26/17 Signed OL Gabe Ikard to practice squad Waived C Dillon Day 10/26/17 Signed OL Gabe Ikard to practice squad Maived C Dillon Day 10/26/17 Signed OL Gabe Ikard to practice squad Maived C Dillon Day 10/26/17 Signed OL Gabe Ikard to practice squad Maived C Dillon Day 10/26/17 Signed OL Gabe Ikard to practice squad Maived C Dillon Day 10/26/17 Signed OL Gabe Ikard to practice squad Maived C Dillon Day 10/26/17 Signed OL Gabe Ikard to practice squad Maived DL Shane Ray from injured reserve 8/15/16 Signed to practice squad Maived C Dillon Day 10/26/17 Signed OL Gabe Ikard to practice squad Maived DL Shane Ray from injured reserve 8/26/17 Signed to fractive on injured reserve 8/26/17 Signed to future contract CRICK, Jared — DE 8/15/17 Placed on injured reserve 9/15/17 Placed on injured reserve 9/15/17 Placed on injured reserve 8/26/17 Signed (draft choice) 8/29/16 Waived 6LOVER, Antonio — S 8/29/16 Waived 6RAHM, Garrett — TE 6/36/16 Signed 6/36/16 Signed 6/30/16 Placed on injured reserve 8/30/16 Waived 10/18/16 Waived 9/3/16 Waived 10/18/16 Waived 10/18/16 Waived 10/26/17 Signed to future contract CRICK, Jared — DE 9/15/17 Placed on injured reserve 9/15/17 Placed on injured reserve 8/12/17 Signed HENDERSON, De'Angelo — RB	10/18/17	· · · · · · · · · · · · · · · · · · ·	•	· ·
10/19/17 Signed WR Tim Patrick to practice squad Waived/Injured WR River Craucraft from practice squad 9/2/17 Placed on Reserve/NFI 8/29/16 Waived Signed CDIllon day to active roster 10/17/17 Signed to practice squad 10/19/17 Waived/Injured 8/29/16 Signed Signe	. 0, . 0,			
Waived/Injured WR River Craucraft from practice squad 10/21/17 Signed C Dillon day to active roster Signed ILB Jerrol Garcia-Williams to active roster Signed T Elijah Wilkinson to active roster Placed ILB Corey Nelson on injured reserve Waived NT Kyle Peko 10/24/17 Signed NT Kyle Peko to practice squad Waived C Dillon Day 10/26/17 Signed NT Kyle Peko to practice squad Waived C Dillon Day 10/26/17 Signed O L Gabe Ikard to practice squad COLQUITT, Britton — P 8/30/16 Released COLQUITT, Britton — P 8/30/16 Released COLQUITT, Britton — P 8/30/16 Released COLQUITT, Britton — P 8/30/16 Signed O Injured reserve COLQUITT, Britton — P 8/30/16 Released COLQUITT, Britton — P 8/30/16 Signed to injured reserve COLQUITT, Britton — P 8/30/16 Signed to injured reserve COLQUITT, Britton — P 8/30/16 Signed to injured reserve COLQUITT, Britton — DE 8/30/16 Signed to injured reserve COLQUITT, Britton — DE 8/30/16 Signed to injured reserve COLQUITT, Britton — DE 8/30/16 Signed to injured reserve COLQUITT, Britton — DE 8/30/16 Signed to injured reserve COLQUITT, Britton — DE 8/30/17 Signed to injured reserve COLQUITT, Britton — DE 8/30/18 Signed to injured reserve COLQUITT, Britton — DE 8/30/18 Signed to injured reserve COLQUITT, Britton — DE 8/30/18 Signed to injured reserve COLQUITT, Britton — DE 8/30/18 Signed to injured reserve COLQUITT, Britton — DE 8/30/18 Signed to injured reserve COLQUITT, Britt	10/19/17	·		· ·
Squad 10/21/17 Signed C Dillon day to active roster Signed ILB Jerrol Garcia-Williams to active roster Signed T Elijah Wilkinson to active roster Placed ILB Corey Nelson on injured reserve Waived NT Kyle Peko 10/24/17 Signed NT Kyle Peko to practice squad Waived C Dillon Day 10/26/17 Signed OL Gabe Ikard to practice squad Waived C Dillon Day 10/26/17 Signed OL Gabe Ikard to practice squad 10/30/17 Activated OLB Shane Ray from injured reserve 8/30/16 Released COLQUITT, Britton — P 8/30/16 Released COLQUITT, Britton		' '	,	•
10/21/17 Signed C Dillon day to active roster Signed ILB Jerrol Garcia-Williams to active roster Signed T Elijah Wilkinson to active roster Placed ILB Corey Nelson on injured reserve Waived NT Kyle Peko 10/24/17 Signed NT Kyle Peko to practice squad Signed ILB Kevin Snyder to practice squad Waived C Dillon Day 10/26/17 Signed OL Gabe Ikard to practice squad 10/30/17 Activated OLB Shane Ray from injured reserve 8 Y15/17 Placed on injured reserve 8 Y2/17 Placed on injured reserve 8 Y30/16 Released CRAHAM, Garrett — TE 4/25/16 Signed 8 /30/16 Placed on injured reserve 9/14/16 Waived 10/24/17 Signed NT Kyle Peko to practice squad Waived C Dillon Day 10/26/17 Signed OL Gabe Ikard to practice squad 10/30/17 Activated OLB Shane Ray from injured reserve 8 Y2/17 Placed on injured reserve 8 Y15/17 Placed on injured reserve 8 Y12/17 Signed 10/37/16 Signed 10/37/16 Signed 10/37/16 Signed 10/37/16 Signed 10/37/16 Signed 10/37/16 Signed 10/37/16 Signed 10/37/17 Placed on injured reserve 9/37/16 Signed 10/37/17 Placed on injured reserve 10/37/16 Signed 10/37/17 Placed on injured reserve 10/37/16 Signed 10/37/17 Placed on injured reserve				
Signed ILB Jerrol Garcia-Williams to active roster Signed T Elijah Wilkinson to active roster Placed ILB Corey Nelson on injured reserve Waived NT Kyle Peko 10/24/17 Signed NT Kyle Peko to practice squad Waived C Dillon Day 10/26/17 Signed OL Gabe Ikard to practice squad 10/30/17 Activated OLB Shane Ray from injured reserve 8/29/16 Waived 10/19/17 Waived/Injured 8/29/16 Waived GRAHAM, Garrett — TE 5/11/17 Signed CHARLES, Jamaal — RB Signed B Waived CHARLES, Jamaal — RB Signed NT Kyle Peko to practice squad CLIETT, Reshard — LB Signed ILB Kevin Snyder to practice squad Waived C Dillon Day 10/18/16 Waived HANSON, Lars — T Signed OL Gabe Ikard to practice squad COLQUITT, Britton — P 8/30/16 Released CRICK, Jared — DE 8/30/16 Released CRICK, Jared — DE 9/15/17 Placed on injured reserve 8/29/16 Waived 4/25/16 Signed HANSON, Lars — T Signed to future contract HENDERSON, Carlos — WR 5/26/17 Signed (draft choice) 9/2/17 Placed on injured reserve 8/29/16 Signed HENDERSON, De'Angelo — RB	10/21/17	•	· · · · · · · · · · · · · · · · · · ·	· ·
Signed T Elijah Wilkinson to active roster Placed ILB Corey Nelson on injured reserve Waived NT Kyle Peko 10/24/17 Signed NT Kyle Peko to practice squad Signed ILB Kevin Snyder to practice squad Waived C Dillon Day 10/26/17 Signed OL Gabe Ikard to practice squad 10/30/17 Activated OLB Shane Ray from injured reserve 8/30/16 Signed to practice squad 10/30/17 PLAYER ADAMS, Nelson — DL 8/12/17 Signed 5/11/17 Signed CHARLES, Jamal — RB 8/30/16 Waived CLIETT, Reshard — LB 9/13/16 Signed to practice squad 10/18/16 Waived 9/3/16 Signed Waived 10/18/16 Waived COLQUITT, Britton — P 8/30/16 Released 1/25/17 Signed to future contract CRICK, Jared — DE 4/25/16 Signed HANSON, Lars — T Waived 9/3/16 Waived 1/25/17 Signed to future contract CRICK, Jared — DE 4/25/16 Signed HANSON, Lars — T Waived 1/25/17 Signed to future contract CRICK, Jared — DE 4/25/16 Signed HANSON, Lars — T HANSON, Lars — T Waived 1/25/17 Signed to future contract CRICK, Jared — DE 4/25/16 Signed HENDERSON, Carlos — WR 5/26/17 Signed (draft choice) 9/2/17 Placed on injured reserve 8/12/17 Signed HENDERSON, De'Angelo — RB		,		8/29/16 Waived
Placed ILB Corey Nelson on injured reserve Waived NT Kyle Peko 10/24/17 Signed NT Kyle Peko to practice squad Signed ILB Kevin Snyder to practice squad Waived C Dillon Day 10/26/17 Signed OL Gabe Ikard to practice squad 10/30/17 Activated OLB Shane Ray from injured reserve 8/30/16 Signed to practice squad 10/30/17 ADAMS, Nelson — DL 8/12/17 Signed CHARLES, Jamaal — RB 5/21/17 Signed CLIETT, Reshard — LB 9/13/16 Signed to practice squad 10/18/16 Waived 9/3/16 Signed 10/18/16 Waived COLQUITT, Britton — P 8/30/16 Released 1/25/17 Signed to future contract CRICK, Jared — DE 4/26/17 Placed on injured reserve 8/12/17 Signed DAVIS, Austin — QB 9/3/16 Signed HENDERSON, De'Angelo — RB		roster	CARTER, Jamal — S	GRAHAM, Garrett — TE
Waived NT Kyle Peko 10/24/17 Signed NT Kyle Peko to practice squad Signed ILB Kevin Snyder to practice squad Waived C Dillon Day 10/26/17 Signed OL Gabe Ikard to practice squad 10/30/17 Activated OLB Shane Ray from injured reserve BY PLAYER ADAMS, Nelson — DL 8/12/17 Signed 5/2/17 Signed CLIETT, Reshard — LB 9/13/16 Signed to practice squad 10/18/16 Waived 9/13/16 Signed to practice squad 10/18/16 Waived 9/3/16 Waived 9/3/16 Waived 9/3/16 Waived HARRIS, Shelby — DL 1/25/17 Signed to future contract CRICK, Jared — DE 9/15/17 Placed on injured reserve 9/15/17 Placed on injured reserve 9/2/17 Placed on injured reserve 9/3/16 Signed HENDERSON, De'Angelo — RB		Signed T Elijah Wilkinson to active roster	5/11/17 Signed	4/25/16 Signed
10/24/17 Signed NT Kyle Peko to practice squad Signed ILB Kevin Snyder to practice squad Waived C Dillon Day 10/26/17 Signed OL Gabe Ikard to practice squad 10/30/17 Activated OLB Shane Ray from injured reserve BY PLAYER ADAMS, Nelson — DL 8/12/17 Signed CLIETT, Reshard — LB 9/13/16 Signed to practice squad 10/18/16 Waived 9/3/16 Waived 9/3/16 Waived HARRIS, Shelby — DL 1/25/17 Signed to future contract CRICK, Jared — DE 9/15/17 Placed on injured reserve 9/15/17 Placed on injured reserve 9/3/16 Signed HENDERSON, Carlos — WR 9/2/17 Placed on injured reserve 9/3/16 Signed HENDERSON, De'Angelo — RB		Placed ILB Corey Nelson on injured reserve	CHARLES, Jamaal — RB	8/30/16 Placed on injured reserve
Signed ILB Kevin Snyder to practice squad Waived C Dillon Day 10/26/17 Signed OL Gabe Ikard to practice squad 10/30/17 Activated OLB Shane Ray from injured reserve 8/30/16 Released CRICK, Jared — DE 8/12/17 Signed 1/25/17 Signed 9/13/16 Signed to practice squad 5/6/16 Signed 9/3/16 Waived HARRIS, Shelby — DL 1/25/17 Signed to future contract CRICK, Jared — DE 9/15/17 Placed on injured reserve 8/12/17 Signed 9/3/16 Signed to practice squad 5/6/16 Signed 9/3/16 Waived HARRIS, Shelby — DL 1/25/17 Signed to future contract CRICK, Jared — DE 9/15/17 Placed on injured reserve 9/15/17 Signed 1/25/17 Placed on injured reserve 9/3/16 Signed HENDERSON, De'Angelo — RB		Waived NT Kyle Peko	5/2/17 Signed	9/14/16 Waived
Signed ILB Kevin Snyder to practice squad Waived C Dillon Day 10/26/17 Signed OL Gabe Ikard to practice squad 10/30/17 Activated OLB Shane Ray from injured reserve 8/30/16 Released CRICK, Jared — DE 8/12/17 Signed 1/25/17 Signed 9/13/16 Signed to practice squad 5/6/16 Signed 9/3/16 Waived HARRIS, Shelby — DL 1/25/17 Signed to future contract CRICK, Jared — DE 9/15/17 Placed on injured reserve 8/12/17 Signed 9/3/16 Signed to practice squad 5/6/16 Signed 9/3/16 Waived HARRIS, Shelby — DL 1/25/17 Signed to future contract CRICK, Jared — DE 9/15/17 Placed on injured reserve 9/15/17 Signed 1/25/17 Placed on injured reserve 9/3/16 Signed HENDERSON, De'Angelo — RB	10/24/17	Signed NT Kyle Peko to practice squad	CLIETT, Reshard — LB	HANSON, Lars — T
10/26/17 Signed OL Gabe lkard to practice squad 10/30/17 Activated OLB Shane Ray from injured reserve 8/30/16 Released CRICK, Jared — DE 8/30/16 Placed on injured reserve 8/12/17 Signed CRICK, Jared — DE 9/3/16 Signed CRICK, Jared — DE 9/3/16 Signed HARRIS, Shelby — DL 1/25/17 Signed to future contract HENDERSON, Carlos — WR 5/26/17 Signed (draft choice) 9/2/17 Placed on injured reserve 9/3/16 Signed HENDERSON, De'Angelo — RB			9/13/16 Signed to practice squad	
10/30/17 Activated OLB Shane Ray from injured reserve 8/30/16 Released 1/25/17 Signed to future contract CRICK, Jared — DE HENDERSON, Carlos — WR BY PLAYER 9/15/17 Placed on injured reserve 5/26/17 Signed (draft choice) ADAMS, Nelson — DL DAVIS, Austin — QB 9/2/17 Placed on injured reserve 8/12/17 Signed 9/3/16 Signed HENDERSON, De'Angelo — RB		Waived C Dillon Day	10/18/16 Waived	9/3/16 Waived
CRICK, Jared — DEHENDERSON, Carlos — WRBY PLAYER $9/15/17$ Placed on injured reserve $5/26/17$ Signed (draft choice)ADAMS, Nelson — DLDAVIS, Austin — QB $9/2/17$ Placed on injured reserve $8/12/17$ SignedHENDERSON, De'Angelo — RB	10/26/17	Signed OL Gabe Ikard to practice squad	COLQUITT, Britton — P	HARRIS, Shelby — DL
BY PLAYER ADAMS, Nelson — DL 8/12/17 Signed 9/15/17 Placed on injured reserve 9/15/17 Placed on injured reserve 9/2/17 Placed on injured reserve 9/3/16 Signed HENDERSON, De'Angelo — RB	10/30/17	Activated OLB Shane Ray from injured reserve	8/30/16 Released	1/25/17 Signed to future contract
ADAMS, Nelson — DL 8/12/17 Signed DAVIS, Austin — QB 9/2/17 Placed on injured reserve HENDERSON, De'Angelo — RB			CRICK, Jared — DE	HENDERSON, Carlos — WR
8/12/17 Signed 9/3/16 Signed HENDERSON , De'Angelo — RB	BY PLAYE	<u>ER</u>	9/15/17 Placed on injured reserve	5/26/17 Signed (draft choice)
	ADAMS,	Nelson — DL	DAVIS, Austin — QB	9/2/17 Placed on injured reserve
9/2/17 Waived 12/23/16 Waived 5/10/17 Signed (draft choice)	8/12	/17 Signed	9/3/16 Signed	HENDERSON, De'Angelo — RB
	9/2/1	17 Waived	12/23/16 Waived	5/10/17 Signed (draft choice)

HEURTELOU, Calvin — NT	LEARY, Ron — G	NIXON, Taurean — CB
5/6/16 Signed	3/10/17 Signed	5/15/15 Signed (draft choice)
8/29/16 Waived	LEWIS-HARRIS, Chris — CB	9/6/15 Signed to practice squad
HILLMAN, Ronnie — RB	6/14/17 Signed	1/19/16 Signed to active roster
9/3/16 Released	9/2/17 Released	9/3/16 Waived
HOLLINS, Deon — OLB	LOWERY, B.J. — DB	9/4/16 Signed to practice squad
5/11/17 Signed 9/2/17 Waived	1/4/16 Signed to future contract	11/5/16 Signed (active roster)
9/2/17 Waived HUNT, Cameron — G	9/3/16 Waived MASON, Danny — OLB	11/21/16 Waived 11/23/16 Signed to practice squad
5/11/17 Signed	7/29/17 Signed	12/28/16 Signed to active roster
9/2/17 Waived	9/2/17 Waived	6/14/17 Waived
IKARD, Gabe — OL	MCKAY, Mekale — WR	NORMAN, Dwayne — OLB
10/26/17 Signed to practice squad	1/11/17 Signed to future contract	5/6/16 Signed
IOSIA, Iosia — DE	5/4/17 Waived	9/3/16 Waived
12/28/16 Signed to practice squad	MCKENZIE, Isaiah — WR	OSWEILER, Brock — QB
1/2/17 Signed to future contract	5/8/17 Signed (draft choice)	7/24/12 Signed (draft choice)
5/4/17 Waived	MELTON, Henry — DL	9/3/17 Signed
JANOVICH, Andy — FB	8/22/16 Signed	OVERBAUGH, Jeff — LS
5/12/16 Signed (draft choice)	9/3/16 Released	1/2/17 Signed to future contract
12/2/16 Placed on injured reserve	MOALA, David — NT	5/4/17 Waived
JARRETT, Tyrique — NT	5/6/16 Signed	PATRICK, Tim — WR
5/11/17 Signed	8/29/16 Waived	10/19/17 Signed to practice squad
9/2/17 Waived	MOUNT, Deiontrez — LB	PEKO, Domata — DL
9/3/17 Signed to practice squad 9/10/17 Signed to active roster	8/29/17 Signed 9/2/17 Waived	3/13/17 Signed
9/10/17 Signed to active roster 9/16/17 Waived	9/3/17 Walveu 9/3/17 Signed to practice squad	PEKO, Kyle — NT 5/6/16 Signed
9/18/17 Signed to practice squad	MULLER, Chris — OL	9/20/16 Waived
JEFFERSON, Cameron — T	6/6/17 Signed	9/22/16 Signed to practice squad
12/8/15 Signed to practice squad	7/27/17 Waived	12/28/16 Signed to active roster
2/10/16 Signed to future contract	MURPHY, Ryan — S	9/2/17 Waived
8/29/16 Waived	11/3/15 Signed to practice squad	9/3/17 Signed
KELLY, Chad — QB	2/10/16 Signed to future contract	9/9/17 Waived
5/10/17 Signed (draft choice)	5/2/16 Waived	9/11/17 Signed to practice squad
9/2/17 Placed on Reserve/NFI	8/8/16 Signed	9/16/17 Signed to active roster
KEO, Shiloh — S	9/3/16 Waived	10/21/17 Waived
12/9/15 Signed	9/4/16 Signed to practice squad	10/24/17 Signed to practice squad
9/3/15 Designated reserve/suspended	9/22/16 Waived	PHILLIPS, John — TE
9/17/16 Released from reserve/suspended	11/9/16 Signed to practice squad	7/28/16 Signed
9/21/16 Signed 10/25/16 Released	11/22/16 Waived	11/5/16 Released PIERCE, Bernard — RB
KERR. Zach — DL	MURRAY, Justin — T 5/6/16 Signed	1/2/17 Signed to future contract
3/13/17 Signed	9/3/16 Waived	8/21/17 Released
KILGO, Darius — NT	9/4/16 Signed to practice squad	POSEY, DeVier — WR
5/13/15 Signed (draft choice)	1/2/17 Signed to future contract	1/4/16 Signed to future contract
11/25/16 Waived	9/2/17 Waived	8/29/16 Waived
KOHT, Lars — DE	MYERS Jr., Robert — G	RACITI, Travis — DL
8/2/16 Signed	12/30/15 Signed	12/8/16 Signed to practice squad
9/3/16 Waived	9/3/16 Waived	1/2/17 Signed to future contract
KRAGEN, Kyle — ILB	NASH, Anthony — WR	4/5/17 Waived
5/6/16 Signed	5/11/17 Signed	RAY, Shane — OLB
9/3/16 Waived	9/2/17 Waived	9/4/17 Placed on injured reserve
9/5/16 Signed to practice squad	NEAL, Durron — WR	10/30/17 Activated from injured reserve
9/13/16 Waived KREITER, Casey — SNP	5/6/16 Signed 8/29/16 Waived	RAYMOND, Kalif — WR
4/7/16 Signed	NEARY, Aaron — G	5/6/16 Signed 9/3/16 Waived
12/16/16 Placed on injured reserve	5/6/16 Signed	9/6/16 Signed to practice squad
KRIEGER-COBLE, Henry — TE	9/3/16 Waived	12/2/16 Signed to active roster
5/6/16 Signed	NELSON, Corey — ILB	9/2/17 Waived
9/4/16 Signed to practice squad	10/21/17 Placed on injured reserve	RICHARDSON, Bobby — DL
12/23/16 Signed to active roster	NELSON, Dontrell — CB	2/24/17 Signed
7/29/17 Waived	5/11/17 Signed	5/3/17 Waived
LANG, Cedrick — OL	8/25/17 Waived	RIDLEY, Stevan — RB
1/27/17 Signed to future contract		7/27/17 Signed
9/2/17 Waived		9/2/17 Released
LANGLEY, Brendan — CB		
5/12/17 Signed (draft choice)	I	I

RIOS, Marcus - CB TIDWELL, John - CB 5/11/17 Signed 5/6/16 Signed 9/2/17 9/3/16 Waived Waived 9/3/17 Signed to practice squad TRAYLOR, Austin — TE ROBERTS, Kyle — T 12/20/16 Signed to practice squad 5/5/15 Signed 1/2/17 Signed to future contract 9/5/15 Waived 9/2/17 Waived 9/7/15 Signed to practice squad 9/3/17 Signed to practice squad 2/10/16 Signed to future contract TURNER, Billy - G 8/30/16 Waived 10/17/16 Claimed off waivers (Bal.) ROSS, Brandian - S 10/17/17 Placed on injured reserve 4/18/16 Signed WARD, T.J. — S 9/2/17 8/29/16 Released Released WARE, DeMarcus — OLBRUBIN, Ahtyba - DL 9/15/17 Signed 12/28/16 Placed on injured reserve 10/17/17 Released WATSON, Menelik - T SAMBRAILO, Ty - OL 3/10/17 Signed Traded to Atlanta WEBSTER, Kayvon — CB 9/1/17 12/28/16 Placed on injured reserve SANCHEZ, Mark — QB 3/11/16 Acquired via trade from NYJ WEEMS, Darion - T 9/3/16 Released 1/12/16 Signed to future contract SANKEY, Darnell - LB 10/17/16 Waived 7/26/16 Signed WILKINSON, Elijah — OL 8/29/16 Waived 5/11/17 Signed SCHEU, Steven — TE 9/2/17 Waived 10/18/16 Signed to practice squad 9/3/17 Signed to practice squad 1/2/17 Signed to future contract 10/21/17 Signed to active roster 9/2/17 Waived WILLIAMS, Jonathan - RB SCHOFIELD, Michael — OL 9/6/17 Signed to practice squad 9/2/17 Waived WILLIAMS, Stanley — RB SHANNON, Frank - ILB 8/21/17 Claimed off waivers (Cin.) 5/6/16 9/2/17 Waived Signed 8/29/16 Waived WINN, Billy — DE SHARP, Hunter - WR 5/3/17 Signed 12/28/16 Signed to practice squad 8/12/17 Placed on injured reserve 1/2/17 Signed to future contract YARBROUGH, Eddie — OLB 9/2/17 Waived 5/6/16 Signed 9/3/17 Signed to practice squad 9/3/16 Waived 10/17/17 Signed to active roster SLOTER, Kyle — QB 5/11/17 Signed 9/2/17 Waived SNYDER, Kevin — LB 12/15/16 Signed to practice squad Signed to future contract 1/2/17 9/2/17 Waived 10/24/17 Signed to practice squad SOTO, Shakir — DE 5/11/17 Signed 9/2/17 Waived STEWART, Orion — S 5/11/17 Signed 9/2/17 Waived SULLEYMAN, Sadat — OLB 5/6/16 Signed 9/3/16 Waived THOMAS, Dymonte - S 5/11/17 Signed 9/2/17 Waived 9/3/17 Signed to practice squad THOMSPON, Juwan - RB 9/3/16 Waived 9/4/16 Signed to practice squad 10/30/16 Signed 9/2/17 Waived



C J ANDERSON

22

RUNNING BACK

5-8 • 224 • 5TH YR. • CALIFORNIA

BORN: Feb. 10, 1991, in Vallejo, Calif.

HIGH SCHOOL: Bethel High School, Vallejo, Calif.

Acquired: College Free Agent, 2013

NFL Year: 5th • Year with Broncos: 5th

NFL GAMES PLAYED/STARTED: 49/27 • POSTSEASON GP/GS: 5/2



ANDERSON AT A GLANCE:

• A fifth-year player who appeared in 49 regular-season games (27 starts) and five postseason contests (2 starts) for the Broncos during the last four years after making the team as a college free agent in 2013.

- Recorded 555 carries for 2,513 yards (4.5 avg.) with 18 touchdowns in addition to catching 87 passes for 726 yards (8.4 avg.) with four touchdowns during his first five NFL seasons.
- Posted 110 carries for 437 yards (4.0 avg.) with four touchdowns and 16 catches for 128 yards (8.0 avg.) with one touchdown in seven games in 2016 before being placed on injured reserve.
- Rushed for 720 yards on 152 carries (4.7 avg.) with five touchdowns in addition to catching 25 passes for 183 yards (7.3 avg.) in the 2015 regular season.
- Led all NFL players with 234 rushing yards during the 2015 postseason, including 90 yards and a touchdown in Denver's Super Bowl 50 win against the Carolina Panthers to represent the third-highest rushing total by an undrafted running back in Super Bowl history.
- Selected as AFC Offensive Player of the Week (vs. New England, 11/19/15) after winning the game in overtime on a career-long 48-yard run and finishing with 15 carries for 113 yards (7.5 avg.) with two touchdowns.
- Emerged as a starter for the Broncos midway through the 2014 season and totaled 179 carries for 849 yards (4.7 avg.) with eight rushing touchdowns to become just the fifth undrafted running back in NFL history to make the Pro Bowl.
- Finished the 2014 season with 10 total touchdowns (8 rush, 2 rec.), marking the most by an undrafted Broncos running back in a single season.
- Led the NFL with seven rushing touchdowns in December 2014 to tie for the third-most rushing scores by an undrafted player in a single month in NFL history.
- Posted the top two rushing performances by an undrafted player in team history in back-to-back weeks in 2014 (167 and 168 yds., Weeks 11 and 12).
- Totaled two games with three rushing touchdowns in 2014, becoming only the second player in team annals (Terrell Davis, 3-1998) with multiple games in a season posting at least three rushing scores.
- Finished his rookie season in 2013 with seven carries for 38 yards (5.4 avg.) while contributing in 22 offensive plays and 36 special-teams snaps for Denver.
- Saw action in all 25 games in two seasons at the University of California-Berkley and rushed for 1,135 yards and 12 touchdowns on 198 carries (5.7 avg.) after transferring from Laney College.
- Entered the NFL with Denver as a college free agent on May 1, 2013.

CAREER TRANSACTIONS: Signed by Denver as a college free agent 5/1/13.



ANDERSON ONE OF SIX UNDRAFTED PRO BOWL RUNNING BACKS

UNDRAFTED RUNNING BACKS TO MAKE THE PRO BOWL, NFL HISTORY

Player	Team	Season(s)
John Settle	Atlanta	1988
Priest Holmes	Kansas City	2001-03
Willie Parker	Pittsburgh	2006-07
Arian Foster	Houston	2010-12, '14
C.J. Anderson	Denver	2014
Chris Ivory	Jacksonville	2016

ANDERSON HAS SUPER BOWL TO REMEMBER MOST RUSHING YARDS BY AN UNDRAFTED PLAYER IN THE SUPER BOWL **Player** Opponent (Date) Att. Yds. TD Avg. Dominic Rhodes, Ind. vs. Chicago (2/4/07) 21 113 5.4 1. 2 Willie Parker, Pit. vs. Seattle (2/5/06) 10 93 9.3 1 3. C.J. Anderson, Den. vs. Carolina (2/7/16) 23 90 3.9 1 Willie Parker, Pit. vs. Arizona (2/1/09) 19 53 2.8 0 vs. San Diego (1/29/95) 5. Steve Young, S.F. 9.8 0

2017: Anderson rushed 20 times for 81 yards (4.1 avg.) in addition to catching one pass for seven yards vs. LAC (9/11)... Recorded his sixth career 100-yard rushing game with 118 yards and one touchdown on 25 attempts (4.7 avg.) in addition to catching three passes for 36 yards (12.0 avg.) with one touchdown vs. Dal. (9/17)... Rushed eight times for 36 yards (4.5 avg.) and caught two passes for seven yards (3.5 avg.) at Buf. (9/24)... Carried 20 times for 95 yards (4.8 avg.) and caught four passes for 17 yards vs. Oak. (10/1)... Gained 17 yards on nine carries vs. NYG (10/15)... Rushed 10 times for 44 yards (4.4 avg.) and caught one pass for 17 yards at LAC (10/22)... Carried 15 times for 78 yards (5.2 avg.) and caught one pass for seven yards at K.C. (10/30).

2016: Anderson posted 110 carries for 437 yards (4.0 avg.) with four touchdowns and 16 catches for 128 yards (8.0 avg.) with one touchdown in seven games in 2016 before being placed on injured reserve... Carried 20 times for 92 yards (4.6 avg.) with one touchdown and added four catches for 47 yards (11.8 avg.) with one touchdown vs. Car. (9/8)... Rushed 20 times for 74 yards (3.7 avg.) with one touchdown and caught three passes for 19 yards (6.3 avg.) vs. Ind. (9/18)... Produced his fifth career 100-yard rushing game, totaling 107 yards with one touchdown on 16 carries (6.7 avg.) vs. Hou. (10/24)... Placed on injured reserve (knee) on Oct. 29.

2015: Anderson appeared in 15 games (6 starts) in the regular season, finishing second on the team with 720 yards on 152 carries (4.7 avg.) with five touchdowns in addition to catching 25 passes for 183 yards (7.3 avg.)... Carried 54 times for 234 yards (4.3 avg.) with two touchdowns and made nine catches for 39 yards (4.3 avg.) in Denver's three postseason contests... Posted the third 100-yard rushing performance of his career (14-101-7.2 avg.) and scored on a career-long 28-yard run vs. G.B. (11/1)... Recorded just the fourth overtime touchdown in team history on a career-long 48-yard run and finished with 15 carries for 113 yards (7.5 avg.) with two touchdowns vs. N.E. (11/29)... Named AFC Offensive Player of the Week for his efforts vs. N.E.... Rushed 15 times for 72 yards (4.8 avg.) with a 1-yard touchdown and caught two passes for 11 yards (5.5 avg.) in Denver's AFC Divisional Playoff Game vs. Pit. (1/17)... Carried the ball 16 times for 72 yards (4.5 avg.) and caught three passes for 18 yards (6.0 avg.) in Denver's AFC Championship Game vs. N.E. (1/24)... Rushed 23 times for 90 yards (3.9 avg.) with one touchdown in Denver's Super Bowl 50 victory vs. Car. (2/7) to represent the third-highest rushing total by an undrafted running back in Super Bowl history.

2014: Anderson started 7-of-15 regular-season games played for the Broncos and totaled 849 yards on 179 rushes (4.7 avg.) with eight touchdowns in addition to catching 34 passes for 324 yards (9.5 avg.) with two scores... Selected to his first Pro Bowl to become just the fifth undrafted running back in NFL history to receive that honor... Finished the regular season with 10 total touchdowns (8 rush, 2 rec.) to represent the most by an undrafted Broncos running back in a single season... Racked up 163 yards from scrimmage (90 rush, 73 rec.) at Oak (11/9) after relieving injured starter Ronnie Hillman... Made his first career start at Stl. (11/16)... Posted the top two rushing performances by an undrafted player in team history in back-to-back weeks (167 vs. Mia. (11/23) and 168 yards at K.C. (11/30))... Earned FedEx Ground Player of the Week honors for his performance against the Chiefs... Led all NFL players with 709 total yards (472 rush, 237 rec.) in November, good for third in franchise history for yards from scrimmage in a single month... Paced the NFL with seven rushing touchdowns in December to tie for the third-most rushing scores by an undrafted player in a single month in NFL history... Tallied a career-high three rushing touchdowns vs. Buf. (12/7) and Oak. (12/28) to tie for third most in a game in club history... Named AFC Offensive Player of the Week for his three-touchdown performance against the Raiders.

2013: Anderson, who entered the NFL with Denver as a college free agent on May 1, appeared in five regular-season games, finishing his rookie season with 38 yards rushing on seven carries (5.4 avg.)... Missed the final three preseason games and the first seven contests of the regular season with a knee injury sustained during training camp... Made his NFL debut vs. Was. (10/27)... Rushed twice for nine yards (4.5 avg.) and caught his first career pass for 14 yards in Super Bowl XLVIII vs. Sea. (2/2).

<u>COLLEGE:</u> Anderson appeared in all 25 games (2 starts) in two seasons at the University of California-Berkley after transferring from Laney College... Rushed for 1,135 yards and 12 touchdowns on 198 carries (5.7 avg.) for

Anderson: Undrafted to Starter														
MOST RUSHING YARDS BY AN UNDRAFTED PLAYER, SINGLE GAME, BRONCOS HISTORY														
Player Opponent (Date) Att. Yds. Avg. TD														
1. C.J. Anderson	at K.C. (11/30/14)	32	168	5.3	0									
2. C.J. Anderson	vs. Mia. (11/23/14)	27	167	6.2	1									
Selvin Young	vs. K.C. (12/9/07)	17	156	9.2	0									
4. Mike Bell	vs. Ind. (10/29/06)	15	136	9.1	2									
5. C.J. Anderson	vs. Dal. (9/17/17)	25	118	4.7	1									

ANDERSON OVER 400 YARDS FOR FOURTH CONSECUTIVE SEASON

MOST CONSECUTIVE SEASONS WITH 400 RUSHING YARDS, BRONCOS HISTORY

	Player	Seasons	No.
1.	Floyd Little	1968-73	6
	Sammy Winder	1983-88	6
3.	C.J. Anderson	2014-17	4
	Terrell Davis	1995-98	4

the Golden Bears and added 22 receptions for 350 yards and two scores... Totaled 126 rushes for 790 yards (6.3 avg.) and four touchdowns as a senior while topping the 100-yard mark on three occasions... Earned first-team All-America honors and led the NorCal Conference in rushing during his final season at Laney College in 2010, racking up 1,644 yards and 13 touchdowns on 206 attempts (8.0 avg.).

PERSONAL: Anderson attended Bethel High School in Vallejo, Calif., where he rushed for nearly 4,000 yards during his prep career and led his team to four consecutive playoff appearances... Majored in interdisciplinary studies at Cal... Cortrelle Javon Anderson was born on Feb. 10, 1991.

ANDERSON'S REGULAR SEASON RECORD

					RUSHING					RECEIVING				SCORING					
Year	Club	G	S	No.	Yds.	Avg.	LG	TD	No.	Yds.	Avg.	LG	TD	TD	TDr	TDp	TDrt	2pt	Pts.
2013	Denver	5	0	7	38	5.4	11	0	0	0	0.0	_	0	0	0	Ö	0	0	0
2014	Denver	15	7	179	849	4.7	27	8	34	324	9.5	51t	2	10	8	2	0	0	60
2015	Denver	15	6	152	720	4.7	48t	5	25	183	7.3	27	0	5	5	0	0	0	30
2016	Denver	7	7	110	437	4.0	28	4	16	128	8.0	25t	1	5	4	1	0	0	30
2017	Denver	7	7	107	469	4.4	40	- 1	12	91	7.6	17	1	2	1	1	0	0	12
CARE	ER TOTALS	49	27	555	2,513	4.5	48t	18	87	726	8.3	51t	4	22	18	4	0	0	132

ADDITIONAL STATISTICS: Miscellaneous tackles — 2014 (1), 2015 (5), TOTAL (6).

.....

ANDERSON'S POSTSEASON RECORD

.....

....

				RUSHING					RECEIVING					SCORING				
Year Club	G	S	No.	Yds.	Avg.	LG	TD	No.	Yds.	Avg.	LG	TD	TD	TDr	TDp	TDrt	2pt	Pts.
2013 Denver	1	0	2	9	4.5	6	0	1	14	14.0	14	0	0	0	Ö	0	0	0
2014 Denver	1	1	18	80	4.4	22	0	6	29	4.8	15	0	0	0	0	0	0	0
2015 Denver	3	1	54	234	4.3	34	2	9	39	4.3	8	0	2	2	0	0	0	12
CAREER TOTALS	5	2	74	323	4.4	34	2	16	82	5.1	15	0	2	2	0	0	0	12

ANDERSON'S SINGLE-GAME HIGHS

(Postseason in parentheses)

Rushes — 32 at Kansas City, 11/30/14 (23 vs. Carolina, 2/7/16). Rushing yards — 168 at Kansas City, 11/30/14 (90 vs. Carolina, 2/7/16). Longest rush — 48t vs. New England, 11/29/15 (34, twice, last vs. Carolina, 2/7/16). Rushing touchdowns — 3, twice, last vs. Oakland, 12/28/14 (1, twice, last vs. Carolina, 2/7/16). Receptions — 8, twice, last at Cincinnati, 12/22/14 (6 vs. Indianapolis, 1/11/15). Receiving yards — 86 at St. Louis, 11/16/14 (29 vs. Indianapolis, 1/11/15). Longest reception — 51t at Oakland, 11/9/14 (15 vs. Indianapolis, 1/11/15). Receiving touchdowns — 1, four times, last vs. Dallas, 9/17/17 (none). Rushing yards in one quarter — 71 (3rd) vs. Miami, 11/23/14 (36, twice, last vs. Carolina, 2/7/16). Rushing yards in one half — 114 (2nd) vs. Miami, 11/23/14 (66 (1st) vs. Indianapolis, 1/11/15). Total yards — 195 (167 rush, 28 rec.) vs. Miami, 11/23/14 (109 (80 rush., 29 rec.) vs. Indianapolis, 1/11/15). Total touchdowns — 3, twice, last vs. Oakland, 12/28/14 (1, twice, last vs. Carolina, 2/7/16).

ANDERSON'S 100-YARD RUSHING GAMES (6)

*denotes win (Anderson's teams are 5-0 when he records 100 or more yards rushing in a game.)

Date	Opponent	No.	Yds.	Avg.	LG	TD
11/23/14	vs. Miami*	27	167	6.2	26	1
11/30/14	at Kansas City*	32	168	5.3	20	0
11/1/15	vs. Green Bay*	14	105	7.2	28t	1
11/29/15	vs. New England*	15	113	7.5	48t	2
10/24/16	vs. Houston*	16	107	6.7	19	1
9/17/17	vs. Dallas*	25	118	4.7	28	1

C.J. ANDERSON'S 2017 GAME-BY-GAME

2017 D	ENVER (3-4)			RU	SHIN	IG		RECEIVING					SCORING		
Date	Opponent	P/S	No.	Yds.	Avg.	LG	TD	No.	Yds.	Avg.	LG	TD	2pt.	Pts.	
Sep 11	vs. LA Chargers*	S	20	81	4.1	18	0	1	7	7.0	7	0	. 0	0	
Sep 17	vs. Dallas*	S	25	118	4.7	28	1	3	36	12.0	16t	1	0	12	
Sep 24	at Buffalo	S	8	36	4.5	32	0	2	7	3.5	5	0	0	0	
Oct 1	vs. Oakland*	S	20	95	4.8	40	0	4	17	4.3	8	0	0	0	
Oct 15	vs. New York Gian	ts S	9	17	1.9	6	0	0	0	_	_	0	0	0	
Oct 22	at LA Chargers	S	10	44	4.4	11	0	1	17	17.0	17	0	0	0	
Oct 30	at Kansas Čity	S	15	78	5.2	12	0	1	7	7.0	7	0	0	0	
Season 1	Totals	7/7	107	469	4.4	40	1	12	91	7.6	17	1	0	12	



ZAIRE ANDERSON

50

INSIDE LINEBACKER

5-11 • 220 • 2ND YR. • NEBRASKA BORN: Aug. 18, 1992, in Philadelphia

HIGH SCHOOL: Frankford High School, Philadelphia

Acquired: College Free Agent, 2015

NFL Year: 2nd • Year with Broncos: 2nd

NFL GAMES PLAYED/STARTED: 23/2



ANDERSON AT A GLANCE:

- A second-year linebacker from the University of Nebraska who appeared in 23 games (2 starts) in 2016-17 after spending his entire rookie season competing on Denver's practice squad.
- Started 18-of-28 games in three seasons at Nebraska, registering 159 tackles (77 solo), five sacks (38 yds.), six passes defensed, three forced fumbles and two fumble recoveries.
- Entered the NFL with Denver as a college free agent on May 2, 2015.

CAREER TRANSACTIONS: Signed by Denver as a college free agent 5/2/15; Waived by Denver 9/5/15; Signed by Denver (practice squad) 9/7/15; Signed by Denver to a future contract 2/10/16.



2017: Anderson played on special teams vs. LAC (9/11) and vs. Dal. (9/17)... Saw action on defense and special teams at Buf. (9/24)... Tallied two special-teams tackles vs. Oak. (10/1)... Played special teams vs. NYG (10/15)... Notched four solo tackles at LAC (10/22)... Started and made three tackles (1 solo) at K.C. (10/30).

2016: Anderson played all 16 games (1 start), totaling seven tackles (4 solo) on defense to go along with seven tackles and one forced fumble on special teams... Made his NFL debut vs. Car. (9/8)... Forced a fumble on punt coverage and added one special-teams stop at Cin. (9/25)... Notched one solo tackle and one special-teams stop vs. Atl. (10/9)... Tallied two special-teams tackles vs. S.D. (10/30)... Played 27 defensive snaps and recorded a personal-best five tackles (3 solo) at Ten. (12/11)... Made his first career start vs. Oak. (1/1) before leaving the game with a neck injury.

2015: Anderson entered the NFL with Denver as a college free agent on May 2... Spent the entire 2015 season competing on Denver's practice squad after seeing action in all four preseason games.

COLLEGE: Anderson started 18-of-28 games in three seasons at the University of Nebraska after beginning his career at Riverside (Calif.) City College... Registered 159 tackles (77 solo), five sacks (38 yds.), six passes defensed three forced fumbles and two fumble recoveries... Led the Cornhuskers with 103 tackles (48 solo) in addition to recording two sacks (16 yds.), five passes defensed, three forced fumbles and two fumble recoveries as a senior, earning honorable-mention All-Big Ten Conference honors... Played 12 games (5 starts) as a junior, totaling 52 tackles (28 solo), three sacks (22 yds.) and one pass defensed... Recorded 95 tackles, 6.5 sacks and two passes defensed in 2011 at Riverside CC... Named a JC Gridwire All-American and the National Division East Conference Defensive Player of the Year in 2010 after finishing the year with 92 tackles, 17 tackles for a loss and nine sacks.

PERSONAL: Anderson played prep ball at Frankford High School in Philadelphia, where he was named a first-team All-Philadelphia Public selection his senior season... Earned his degree in child, youth and family sciences in 2014 and played his senior season as a graduate student at Nebraska... Zaire Anderson was born on Aug. 18, 1992, in Philadelphia.

	AN	1DE	RSC	N'S	S RE	EGUL#	AR SE	ASC	N	RE	CORE			
Year Club 2015 Denver	G	S	UT	A	TT PF	S-Yds. Ractice so	I-Yds.	PD	FF	FR	TD-Int.	TD-FR	S	Pts.
2016 Denver	16	1	4	3	7	0-0	0-0	0	0	0	0	0	0	0
2017 Denver CAREER TOTALS	7 23	1 2	5 9	2 5	7 14	0-0 0-0	0-0 0-0	0 0						

ADDITIONAL STATISTICS: Special-teams tackles — 2016 (7), 2017 (2), TOTAL (9). Special-teams FF — 2016 (1), TOTAL (1).



ZAIRE ANDERSON'S 2017 GAME-BY-GAME

2017 DEI	NVER (3-4)		T.A	CKLE	ES					
Date C	Opponent	P/S	UT	Α	TT	S-Yds.	I-Yds.	PD	FF	FR
Sep 11 v	/s. LA Chargers*	Р	0	0	0	0-0	0-0	0	0	0
Sep 17 v	/s. Dallas* T	Р	0	0	0	0-0	0-0	0	0	0
Sep 24 a	at Buffalo	Р	0	0	0	0-0	0-0	0	0	0
Oct 1 v	/s. Oakland*	Р	0	0	0	0-0	0-0	0	0	0
Oct 15 v	s. New York Giants	Р	0	0	0	0-0	0-0	0	0	0
Oct 22 a	at LA Chargers	Р	4	0	4	0-0	0-0	0	0	0
Oct 30 a	at Kansas Čity	S	1	2	3	0-0	0-0	0	0	0
Season Tot	als	7/1	5	2	7	0-0	0-0	0	0	0



ALLEN BARBRE

73

GUARD

6-4 • 310 • 10th Yr. • Missouri Southern

BORN: June 22, 1984, in Neosho, Mo.

HIGH SCHOOL: East Newton High School, Granby, Mo.

Acquired: Trade (Philadelphia), 2017

NFL Year: 10th • Year with Broncos: 1st

NFL GAMES PLAYED/STARTED: 83/37 • POSTSEASON GP/GS: 3/0

BARBRE AT A GLANCE:

- A 10th-year offensive lineman who has appeared in 83 career regular-season games (37 starts) and three postseason contests with Green Bay (2007-09), Seattle (2010, '11), Miami (2010), Philadelphia (2013-16) and Denver (2017).
- Opened 29-of-44 regular season games in his four seasons with Philadelphia, starting 25 games at left guard and four contests at right tackle.
- Saw action in seven games in his two seasons with Seattle as a reserve offensive lineman.
- Appeared in 25 games (7 starts) during his first three NFL seasons with Green Bay, opening seven contests at right tackle in 2009.
- Chosen as a consensus All-American for Missouri Southern as a senior in 2006.
- Acquired by the Broncos in a trade with the Philadelphia on July 26, 2017.
- Selected by the Packers in the fourth round (119th overall) of the 2007 NFL Draft.

CAREER TRANSACTIONS: Signed by Green Bay as a draft choice 7/9/07; Waived by Green Bay 9/4/10; Signed by Seattle 9/28/10; Waived by Seattle 11/23/10; Signed by Miami 12/28/10; Released by Miami 9/6/11; Signed by Seattle 11/24/11; Released by Seattle 10/1/12; Signed by Philadelphia 1/15/13; Traded to Denver 7/26/17.



2017: Barbre played in Denver's regular-season opener vs. LAC (9/11)... Saw action at left guard and left tackle vs. Dal. (9/17)... Played left guard at Buf. (9/24), vs. Oak. (10/1) and vs. NYG (10/15)... Started at right tackle at LAC (10/22)... Saw action at left guard at K.C. (10/30).

2016: Barbre started all 12 games played, seeing action at left guard (9) and right tackle (3)... Began the season at left guard, starting eight consecutive contests before missing two games with a hamstring injury... Returned from injury to open at right tackle vs. GB (11/28), at Cin. (12/4) and vs. Was. (12/11)... Started at left guard in Week 16 vs. NYG (12/22).

2015: Barbre started all 16 games for the first time in his career... Opened every game at left guard, helping Philadelphia rank 12th in the NFL in total offense (336.9 ypg).

2014: Barbre started the regular-season opener at right tackle before being placed on injured reserve with an ankle injury.

2013: Barbre played 15 games with Philadelphia, contributing on offense and special teams.

2012: Barbre competed in training camp with Seattle and was suspended for the first four games of the season... Did not appear on an NFL active roster after being waived on Oct. 1.

2011: Barbre appeared in four games with Seattle after competing in training camp with Miami... Was released by Miami on Sept. 6, and signed by Seattle on Nov. 24... Saw action in Seattle's final four regular-season games.

2010: Barbre played three games with Seattle and spent the final week of the season on Miami's active roster... Competed in training camp with Green Bay before being waived on Sept. 4... Signed by Seattle on Sept 28, and spent eight weeks on the team's active roster... Signed by Miami on Dec. 28, and was inactive in the regular-season finale.

2009: Barbre appeared in 10 games (7 starts) with Green Bay... Opened the first seven games of the season at right tackle... Made his first NFL start vs. Chi. (9/13).

2008: Barbre saw action in eight games with Green Bay.

2007: Selected by the Packers in the fourth round (119th overall) of the 2016 NFL Draft, Barbre appeared in seven regular-season games and two postseason contests... Made his NFL debut vs. S.D. (9/23)... Saw action in Green Bay's NFC Divisional Playoff Game vs. Sea. (1/12) and NFC Championship Game vs. NYG (1/20).

<u>COLLEGE:</u> Barbre was inducted into the Missouri Southern Athletics Hall of Fame in September, 2016, after opening 33-of-37 contests at left tackle during his collegiate career... Named a consensus All-American, All-MIAA and All-Region first-team selection as a senior in 2006... Helped lead an offensive line that amassed



3,461 yards in 2006... Earned First-Team All-MIAA honors as a junior.

<u>PERSONAL:</u> Barbre attended East Newton High School in Granby, Mo... Allen Barbre (pronounced barber) was born on June 22, 1984, in Neosho, Mo.

		BAI	RBR	E'S RE	EGULA	R SE	102A	1 RE	COF	RD	
Year	Club	G	S								
2007	Green Bay	7	0								
2008	Green Bay	8	0								
2009	Green Bay	10	7								
2010	Seattle/Miami	3	0								
2011	Seattle	4	0								
2012	Seattle	0	0								
2013	Philadelphia	15	0								
2014	Philadelphia Phila	1	1								
2015	Philadelphia Phila	16	16								
2016	Philadelphia	12	12								
2017	Denver '	7	1								
CAREE	R TOTALS	83	37								

ADDITIONAL STATISTICS: Miscellaneous tackles — 2009 (1), 2014 (1), 2015 (1), TOTAL (3). Miscellaneous FR — 2009 (1), TOTAL (1).

BARBRE'S POSTSEASON RECORD

Year	Club	G	S
2007	Green Bay	2	0
2013	Philadelphia	1	0
CARE	ER TOTALS	3	0



SHAQUIL BARRETT

48

OUTSIDE LINEBACKER

6-1 • 250 • 4TH YR. • COLORADO STATE BORN: Nov. 17, 1992, in Baltimore, Md. HIGH SCHOOL: Boys Town (Neb.) High School

Acquired: College Free Agent, 2014

NFL YEAR: 4th • YEAR WITH BRONCOS: 4th

NFL GAMES PLAYED/STARTED: 39/12 • POSTSEASON GP/GS: 3/0



- A fourth-year outside linebacker who has played 39 games (12 starts) and three postseason contests with Denver, posting 91 tackles (63 solo), 10 sacks (67.5 yds.), six passes defensed, five forced fumbles, two fumble recoveries, one blocked kick and 14 special-teams stops.
- Played all 32 regular-season games (6 starts) for the Broncos during the last two seasons, combining for 6.5 sacks and four forced fumbles.
- Competed on the Broncos' practice squad for the majority of his rookie season in 2014 in addition to spending two weeks on the active roster.
- Appeared in 38 career games (35 starts) for Colorado State University and totaled 246 tackles (116 solo), 18 sacks (119 yds.), 32.5 tackles for loss (149 yds.) and three interceptions (101 yds.).
- Finished his career at CSU with seven forced fumbles, four fumble recoveries and three blocked kicks.
- Named Mountain West Conference Defensive Player of the Year as a senior for the Rams in 2013 after ranking fifth in the nation with 12 sacks (77 yds.) and 20.5 tackles for a loss (98 yds.).
- Entered the NFL with Denver as a college free agent on May 16, 2014.

CAREER TRANSACTIONS: Signed by Denver as a college free agent 5/16/14; Waived by Denver 8/30/14; Signed by Denver (practice squad) 9/1/14; Signed by Denver (active roster) 10/15/14; Waived by Denver 10/20/14; Signed by Denver (practice squad) 10/22/14; Signed by Denver (active roster) on 1/10/15.



2017: Barrett sacked Philip Rivers for seven yards vs. LAC (9/11)... Tied for the team-lead with seven tackles (4 solo) vs. Dal. (9/17)... Tallied two solo stops at Buf. (9/24) and vs. Oak. (10/1)... Recorded four tackles (3 solo) and sacked Eli Manning for 2 yards vs. NYG (10/15)... Had one solo tackle at LAC (10/22)... Strip-sacked Alex Smith (5 yds.) and made two solo stops at K.C. (10/30).

2016: Barrett played all 16 games and totaled 31 tackles (20 solo), 1.5 sacks (14.5 yds.), one forced fumble and two passes defensed in addition to five special-teams stops... Registered six tackles (3 solo), 0.5 sacks (4.5 yds.) and one pass defensed at T.B. (10/2)... Blocked an extra point attempt vs. S.D. (10/30)... Contributed four tackles (3 solo) and two special-teams stops at Oak. (11/6)... Sacked Drew Brees for -10 yards at N.O. (11/13)... Recorded two tackles (1 solo), one forced fumble and two special-teams stops at K.C. (12/25).

2015: Barrett saw action in all 16 games (6 starts) and three postseason contests, posting 41 tackles (28 solo), 5.5 sacks (39 yds.), four passes defensed, four forced fumbles, two fumble recoveries and nine special-teams tackles... Tallied two tackles and one special-teams stop in Denver's three postseason contests... Made one tackle and one special-teams stop in his NFL debut vs. Bal. (9/13)... Strip-sacked Lions QB Matthew Stafford in the fourth quarter on *Sunday Night Football*... Recorded four tackles (2 solo), one sack (7 yds.), one forced fumble on special teams and three solo special-teams stops at Oak. (10/11)... Started his first career game at Cle. (10/18), finishing with nine tackles (6 solo), 1.5 sacks (10 yds.), three tackles for loss, one pass defensed, one forced fumble and one fumble recovery... Notched four tackles (3 solo) and recovered a special-teams fumble that led to a fourth-quarter touchdown vs. N.E. (11/29)... Posted three solo stops, one sack (3 yds.) and one pass defensed at S.D. (12/6)... Sacked Raiders QB Derek Carr for 12 yards and posted three solo tackles and one special-teams stop vs. Oak. (12/13)... Tallied two solo tackles and forced one fumble vs. S.D. (1/3)... Assisted on one tackle each in Denver's AFC Divisional Playoff Game vs. Pit. (1/17) and in Denver's AFC Championship Game vs. N.E. (1/24)... Posted one special-teams stop in Denver's Super Bowl 50 victory vs. Car. (2/7).

2014: Barrett, who entered the NFL with the Broncos as a college free agent, spent 16 weeks of the regular season competing on the club's practice squad... Was on the 53-man roster for the club's Week 7 game vs. S.F. (10/19) but was not activated... Active but did not play in Denver's AFC Divisional Playoff Game vs. Ind. (1/11).

<u>COLLEGE:</u> Barrett played three seasons (2011-13) for Colorado State University after transferring from the University of Nebraska-Omaha, which dropped its football program... Started 35-of-38 games for CSU and totaled 246 tackles (116 solo), 18 sacks (119 yds.), 32.5 tackles for a loss (149 yds.), three interceptions (101 yds.), six passes defensed, seven forced fumbles, four fumble recoveries and three blocked kicks... Named Mountain West Conference Defensive Player of the Year as a senior in 2013 after ranking fifth in the nation with 12 sacks

(77 yds.) and 20.5 tackles for a loss (98 yds.).

<u>PERSONAL:</u> Attended Boys Town (Neb.) High School, where he was an all-state defensive lineman... Named Athlete of the Year at Boys Town... Shaquil Akeem Barrett was born on Nov. 17, 1992, in Baltimore, Md.

BARRETT'S REGULAR SEASON RECORD														
Year Club	G	S	UT	Α	TT	S-Yds.	I-Yds.	PD	FF	FR	TD-Int.	TD-FR	S	Pts.
2014 Denver	0	0	0	0	0	0-0	0-0	0	0	0	0	0	0	0
2015 Denver	16	6	28	13	41	5.5-39	0-0	4	3	1	0	0	0	0
2016 Denver	16	0	20	11	31	1.5-14.5	0-0	2	1	0	0	0	0	0
2017 Denver	7	6	15	4	19	3-14	0-0	0	1	0	0	0	0	0
CAREER TOTALS	39	12	63	28	91	10-67.5	0-0	6	5	- 1	0	0	0	0

ADDITIONAL STATISTICS: Special-teams tackles — 2015 (9), 2016 (5) TOTAL (14). Special-teams FF — 2015 (1), TOTAL (1). Special-teams FR — 2015 (1), TOTAL (1). Blocked Extra Point — 2016 (1), TOTAL (1).

BARRETT'S POSTSEASON RECORD														
Year Club	G	S	UT	Α	TT	S-Yds.	I-Yds.	PD	FF	FR	TD-Int.	TD-FR	S	Pts.
2014 Denver	0	0	0	0	0	0-0	0-0	0	0	0	0	0	0	0
2015 Denver	3	0	0	2	2	0-0	0-0	0	0	0	0	0	0	0
CAREER TOTALS	3	0	0	2	2	0-0	0-0	0	0	0	0	0	0	0

ADDITIONAL STATISTICS: Special-teams tackles — 2015 (1), TOTAL (1).

BARRETT'S SINGLE-GAME HIGHS

(Postseason in parentheses)

Tackles — 9 at Cleveland, 10/18/15 (1, twice, last vs. New England, 1/24/16). Sacks — 1.5 at Cleveland, 10/18/15 (none). Forced fumbles — 1, five times, last at Kansas City, 10/30/17 (none). Recovered fumbles — 1 at Cleveland, 10/18/15 (none). Special-teams tackles — 3 at Oakland, 10/1/15 (1 vs. Carolina, 2/7/16).

SHAQUIL BARRETT'S 2017 GAME BY GAME

2017 D	ENVER (3-4)		T△	CKLE	ES						
Date	Opponent	P/S	UT	Α	TT	S-Yds.	I-Yds.	PD	FF	FR	
Sep 11	vs. LA Chargers*	S	1	0	1	1-7	0-0	0	0	0	
Sep 17	vs. Dallas*	S	4	3	7	0-0	0-0	0	0	0	
Sep 24	at Buffalo	S	2	0	2	0-0	0-0	0	0	0	
Oct 1	vs. Oakland*	S	2	0	2	0-0	0-0	0	0	0	
Oct 15	vs. New York Giants	S	3	1	4	1-2	0-0	0	0	0	
Oct 22	at LA Chargers	S	1	0	1	0-0	0-0	0	0	0	
Oct 30	at Kansas Čity	Р	2	0	2	1-5	0-0	0	1	0	
Season 7	Totals	7/6	15	4	19	3-14	0-0	0	1	0	



GARETT BOLLES

6-5 • 300 • R • UTAH

BORN: May 27, 1992, in Lehi, Utah
HIGH SCHOOL: Westlake (Utah) High School
ACQUIRED: Draft #1 (20th overall), 2017
NFL YEAR: 1st • YEAR WITH BRONCOS: 1st

NFL GAMES PLAYED/STARTED: 7/7



BOLLES AT A GLANCE:

- A rookie left tackle who has started seven games with Denver in his initial NFL season.
- Started all 13 games played at left tackle in his only season at the University of Utah after beginning his collegiate career at Snow College.
- Named First-Team All-Pacific-12 Conference after playing 891 snaps for the Utes during his junior season in 2016.
- Opened all 21 games played at Snow College (2014-15), earning National Junior College Athletic Association honors following his freshman and sophomore seasons.
- Attended Westlake (Utah) High School, where he played on both the offensive and defensive lines in addition to participating in lacrosse.
- Served on an LDS Church Mission in Colorado Springs, Colo., for two years before attending Snow College.
- Declared for the NFL Draft following his junior season at Utah.
- Selected by the Broncos in the first round (20th overall) of the 2017 NFL Draft.

CAREER TRANSACTIONS: Signed by Denver as a draft choice 5/11/17.



2017: Bolles became just the sixth rookie to start at left tackle for the Broncos in Week 1 (vs. LAC) since starting lineups were tracked beginning in 1968... Opened the game vs. Dal. (9/17) at left tackle before leaving with an injury... Started at left tackle at Buf. (9/24), vs. Oak. (10/1), vs. NYG (10/15), at LAC (10/22) and vs. K.C. (10/30).

COLLEGE: Bolles was named to the All-Pacific-12 First-Team in his only season with the University of Utah after opening all 13 games played (891 total snaps) at left tackle... Signed with Utah as the No. 1 overall junior college prospect... Contributed to the Utes averaging close to 30 points per game... Helped Utah's rushing offense rank third in the Pac-12 with 214.0 rushing yards per game... Played on an offensive line that allowed just 2.1 sacks per game... Earned NJCAA first-team All-American honors following his sophomore season at Snow College, starting all 11 games played... Named the 2015 Western State Football League Offensive Player of the Year in addition to picking up All-WSFL first-team honors... Helped Snow College finish No. 2 in the NJCAA rankings after winning the WSFL championship and Salt City Bowl.


PERSONAL: Bolles played on the offensive and defensive lines at Westlake (Utah) High School... Also competed in lacrosse... Last name is pronounced bowls... Served an LDS Church Mission in Colorado Springs, Colo., before playing collegiate football... Lists Greg and Emily Freeman as guardians after moving in with the Freeman family during high school... Garett Bolles was born on May 27, 1992, in Lehi, Utah.

BOLLES' REGULAR SEASON RECORD

 Year
 Club
 G
 S

 2017
 Denver
 7
 7

 CAREER TOTALS
 7
 7



DEVONTAE BOOKER

RUNNING BACK

5-11 • 219 • 2ND YR. • UTAH

BORN: May 27, 1992, in Sacramento, Calif.

HIGH SCHOOL: Grant Union High School, Sacramento, Calif.

Acquired: Draft #4 (136th overall), 2016

NFL Year: 2nd • Year with Broncos: 2nd

NFL GAMES PLAYED/STARTED: 20/6



BOOKER AT A GLANCE:

- A second-year running back who rushed 174 times for a team-high 612 yards (3.5 avg.) with four touchdowns in his initial NFL season in 2016.
- Became the 13th rookie in Broncos history and first since 2009 to lead the team in rushing.
- Started 19-of-23 games played at the University of Utah after beginning his collegiate career at American River College.
- Rushed for 2,773 yards on 560 carries (5.0 avg.) with 21 touchdowns and caught 80 passes for 624 yards (7.8 avg.) with two touchdowns in his two seasons at Utah.
- Attended Grant Union High School in Sacramento, Calif., where he rushed for 2,884 yards and 45 touchdowns as a senior and was named to the *Sacramento Bee's* all-metro teams in 2008 and '09.
- Selected by the Broncos in the fourth round (136th overall) of the 2016 NFL Draft.

CAREER TRANSACTIONS: Signed by Denver as a draft choice 5/13/16.



2017: Booker was inactive vs. LAC (9/11) and vs. Dal. (9/17) after spending the entire preseason on the PUP list... Was inactive at Buf. (9/24)... Made his regular-season debut vs. Oak. (10/1), finishing with three carries for 14 yards (4.7 avg.)... Caught four passes for 78 yards (19.5 avg.) vs. NYG (10/15)... Carried two times for six yards and caught three passes for 22 yards (7.3 avg.) at LAC (10/22)... Rushed six times for 40 yards (6.7 avg.) with one touchdown and caught three passes for 14 yards at K.C. (10/30).

2016: Selected by the Broncos in the fourth round (136th overall) of the 2016 NFL Draft, Booker led the team in rushing with 174 carries for 612 yards (3.5 avg.) with four touchdowns... Added 31 catches for 265 yards (8.5 avg.) with one touchdown... Became the 13th rookie in team history and first since 2009 (Knowshon Moreno) to lead the team in rushing... Carried three times for eight yards (2.7 avg.) in his NFL debut vs. Car. (9/8)... Scored his first career touchdown (1 yd.) and finished with 17 carries for 83 yards (4.9 avg.) vs. Hou. (10/24)... Rushed 24 times for 76 yards (3.2 avg.) at N.O. (11/13)... Rushed 24 times for 79 yards (3.3 avg.) and caught one pass for 22 yards vs. K.C. (11/27)... Carried 18 times for 35 yards (1.9 avg.) at Jac. (12/4)... Recorded his first two-touchdown game vs. Oak. (1/1), finishing with 14 carries for 57 yards (4.1 avg.) with one score and two catches for 52 yards (26.0 avg.) with one touchdown... Became just the seventh Broncos rookie—and the first in 15 years (Clinton Portis, 12/15/12)—to record a touchdown on the ground and through the air in the same game.

<u>COLLEGE</u>: Booker started 19-of-23 games played at the University of Utah after beginning his collegiate career at American River College... Opened the first 10 games of 2015 before suffering a season-ending knee injury, finishing with 1,261 yards on 268 carries (4.7 avg.) with 11 touchdowns in addition to catching 37 passes for 318 yards (8.6 avg.)... Led the nation with 305 touches from scrimmage (30.5 per game) and carries per game (26.8) at the time of his knee injury... Named a Maxwell Award semifinalist (national player of the year) and Doak Walker Award semifinalist (nation's top running back) in addition to earning All-Pac-12

BOOKER LEADS BRONCOS IN RUSHING AS A ROOKIE **ROOKIE RUNNING BACKS TO LEAD BRONCOS IN RUSHING, SINGLE SEASON** Year **Player Yards** 1960 Dave Rolle 501 1963 649 Billy Joe 1967 Floyd Little 381 1982 Gerald Willhite 347 1989 **Bobby Humphrey** 1,151 1995 Terrell Davis 1,117 1999 Olandis Garv 1.159 2000 Mike Anderson 1,487 2002 Clinton Portis 1,508 2007 Selvin Young 729 2008 Peyton Hillis 343 2009 Knowshon Moreno 947 2016 Devontae Booker 612

second-team honors... Started 9-of-13 contests his junior season, finishing with 292 carries for 1,512 yards (5.2 avg.) with 10 touchdowns in addition to 43 catches for 306 yards (7.1 avg.) with two touchdowns... Posted the second-most yards (1,512) and third-most carries (292) in school history, earning a first-team All-Pac-12 selection... Did not play football during the 2013 season.

PERSONAL: Booker attended Grant Union High School in Sacramento, Calif., where he rushed for 2,884 yards and 45 touchdowns as a senior... Helped Grant High to the 2008 CIF State Open Division state title as a junior, leading the team in rushing yards (1,850) and touchdowns (36)... Named to the *Sacramento Bee's* all-metro teams in 2008 and 2009... Received a bachelor's degree in sociology in December of 2015... Devontae Booker was born on May 27, 1992, in Sacramento, Calif.

BOOKER'S REGULAR SEASON RECORD RUSHING RECEIVING SCORING Yds. Avg. Yds. Avg. LG TD Year Club G S No. LG TD No. TD TDr TDp TDrt 2pt Pts. 2016 16 6 174 612 3.5 5.2 18 31 8.5 43t Denver 265 5 4 0 12 114 11.4 29 0 2017 Denver 62 26 1 10 0 1 1 0 6 20 26 1 0 CAREER TOTALS 6 186 674 3.6 5 41 379 9.2 43t 6 5 1 0 36

ADDITIONAL STATISTICS: Special-teams tackles — 2017 (1), TOTAL (1). Miscellaneous tackles — 2016 (1), TOTAL (1). Miscellaneous FR — 2016 (2), TOTAL (2).

BOOKER'S SINGLE-GAME HIGHS

(Postseason in parentheses)

Rushes — 24, twice, last vs. Kansas City, 11/27/16 (none). **Rushing yards** — 83 vs. Houston, 10/24/16 (none). **Longest rush** — 26 at Kansas City, 10/30/17 (none). **Rushing touchdowns** — 1, four times, last vs. Oakland, 1/1/17 (none). **Receiving yards** — 78 vs. New York Giants, 10/15/17 (none). **Longest reception** — 43t vs. Oakland, 1/1/17 (none). **Receiving touchdowns** — 1 vs. Oakland, 1/1/17 (none). **Total touchdowns** — 2 vs. Oakland, 1/1/17 (none).

DEVONTAE BOOKER'S 2017 GAME-BY-GAME

					١			<i>'</i>						
2017 D	ENVER (3-4)			RU	SHIN	IG			REC	EIVII	NG		SCOR	NG
Date	Opponent	P/S	No.	Yds.	Avg.	LG	TD	No.	Yds.	Avg.	LG	TD	2pt.	Pts.
Sep 11	vs. LA Chargers*					IN	IACTIVE						•	
Sep 17	vs. Dallas*					IN	IACTIVE							
Sep 24	at Buffalo					IN	IACTIVE							
Oct 1	vs. Oakland*	Р	3	14	4.7	5	0	0	0	_	_	0	0	0
Oct 15	vs. New York Gian	its P	1	2	2.0	2	0	4	78	19.5	29	0	0	0
Oct 22	at LA Chargers	Р	2	6	3.0	6	0	3	22	7.3	15	0	0	0
Oct 30	at Kansas City	Р	6	40	6.7	26	1	3	14	4.7	11	0	0	6
Season 7	Totals	4/0	12	62	5.2	26	1	10	114	11.4	29	0	0	6



JAMAL CARTER

6-1 • 215 • R • MIAMI

Born: April 12, 1994, in Naranja, Fla.

HIGH SCHOOL: Southbridge High School, Miami, Fla.

Acquired: College Free Agent, 2017

NFL Year: 1st • Year with Broncos: 1st

NFL GAMES PLAYED/STARTED: 7/0



CARTER AT A GLANCE:

- A rookie safety from the University of Miami who made the Broncos out of training camp in 2017 as a college free agent.
- Played 50 games (15 starts) in four seasons at Miami (2013-16), totaling 165 tackles (96 solo), two interceptions and 10 passes defensed.
- Entered the NFL with Denver as a college free agent on May 15, 2017.

CAREER TRANSACTIONS: Signed by Denver as a college free agent on 5/15/17.



2017: Carter became the 13th in undrafted Bronco in 14 seasons to make the first 53-man roster after leading all Broncos in the preseason with 19 tackles (13 solo)... Made his NFL debut vs. LAC (9/11)... Saw action vs. Dal. (9/17)... Notched one special-teams stop at Buf. (9/24)... Played vs. Oak. (10/1), vs. NYG (10/15), at LAC (10/22) and at K.C. (10/30).

COLLEGE: Carter saw action in 50 games (15 starts) at the University of Miami (Fla.), totaling 165 tackles (96 solo), two interceptions (48 yds.) and 10 passes defensed... Opened 12-of-13 games played as a senior, leading the team with 85 tackles (53 solo) in addition to posting three passes defensed... Recorded a careerbest nine tackles at Georgia Tech (10/1)... Appeared in 12 games (1 start) as a junior, recording 49 tackles (23 solo), one interception (48 yds.), three passes defensed and one forced fumble... Played 13 games (2 starts) as a sophomore and finished with 26 tackles (15 solo), one interception and six passes defensed... Saw action in all 12 games as a true freshman, seeing action on special teams and returning four kickoffs for 60 yards.

PERSONAL: Carter recorded 73 tackles and one interception as a senior at Soutbridge Senior High School in Miami, Fla... Jamal Carter was born on April 12, 1994, in Naranja, Fla.

		C	CAF	TER	r's I	REG	ULAR	SEA	50N	IRE	ECC	ORD			
Year Clu	ıb	G	S	UT	Α	TT	S-Yds.	I-Yds.	PD	FF	FR	TD-Int.	TD-FR	S	Pts.
2017 De	nver	7	0	0	0	0	0-0	0-0	0	0	0	0	0	0	0
CAREER T	OTALS	7	0	0	0	0	0-0	0-0	0	0	0	0	0	0	0
ADDITION	AL STATIST	TICS:	Speci	al-teams	tackle	es — 20	017 (1),TOT	AL (1).							

JAMAL CARTER'S 2017 GAME-BY-GAME

2017 DI	ENVER (3-4)		TA	CKLE	ES						
Date	Opponent	P/S	UT	Α	TT	S-Yds.	I-Yds.	PD	FF	FR	
Sep 11	vs. LA Chargers*	Р	0	0	0	0-0	0-0	0	0	0	
Sep 17	vs. Dallas*	Р	0	0	0	0-0	0-0	0	0	0	
Sep 24	at Buffalo	Р	0	0	0	0-0	0-0	0	0	0	
Oct 1	vs. Oakland*	Р	0	0	0	0-0	0-0	0	0	0	
Oct 15	vs. New York Giants	Р	0	0	0	0-0	0-0	0	0	0	
Oct 22	at LA Chargers	Р	0	0	0	0-0	0-0	0	0	0	
Oct 30	at Kansas City	Р	0	0	0	0-0	0-0	0	0	0	
Season 1	Totals	7/0	0	0	0	0-0	0-0	0	0	0	



JAMAAL CHARLES

28

RUNNING BACK

28's TROPHY CASE

Pro Bowls (4) 2010, 2012-14

All-Pro (First Team) (2) 2010, '13

All-Pro (Second Team) (1) 2012

5-11 • 199 • 10TH YR. • TEXAS

Born: Dec. 27, 1986, in Port Arthur, Texas

HIGH SCHOOL: Memorial High School, Port Arthur, Texas

Acquired: Free Agent, 2017

NFL YEAR: 10th • YEAR WITH BRONCOS: 1st

NFL GAMES PLAYED/STARTED: 110/69 • POSTSEASON GP/GS: 2/1



- A 10th-year player who in his first nine NFL seasons with Kansas City (2008-16) amassed the most rushing yards in Chiefs history (7,260).
- Rushed 50 times for 235 yards (4.7 avg.) with one touchdown in addition to catching nine passes for 48 yards (5.3 avg.) in his first season with Denver in 2017.
- Boasts the highest career rushing average (5.4) in NFL history, averaging more than five yards per carry in every NFL season he has played more than four games.
- Reached 10,000 scrimmage yards (7,495 rushing; 2,505 receiving), the 10th most among active NFL players, in his 110th game.
- Named to four Pro Bowls (2010, 2012-14) in addition to earning three Associated Press All-Pro honors (first team—2010, '13; second team—2012).
- Appeared in 103 regular-season games (69 starts) and two postseason contests (1 start), totaling 1,332 rushes for 7,260 yards (5.5 avg.) with 43 touchdowns to go along with 285 receptions for 2,457 yards (8.6 avg.) with 20 touchdowns.
- Recored 23 career 100-yard rushing games and has topped 200 yards on three occasions.
- Topped 1,000 yards rushing in five of six seasons from 2009-2014, posting the sixth-most rushing yards (6,499) in the NFL during that span.
- Led the NFL with 33 combined touchdowns (21 rushing and 12 receiving) between the 2013-14 seasons.
- Rushed for 3,328 yards and 36 touchdowns on 533 carries (6.2 avg.) to go along with 49 catches for 539 yards (11.0 avg.) with three scores during his three seasons (2005-07) at the University of Texas.
- Received four All-America honors for the Longhorns in track and field (60m indoor, 100m outdoor, 200m outdoor, 4×100m relay outdoor).
- Joined the Broncos as a free agent on May 2, 2017.
- Selected by Kansas City in the third round (73rd overall) of the 2008 NFL Draft

<u>CAREER TRANSACTIONS:</u> Signed by Kansas City as a draft choice 7/21/08; Released by Kansas City 2/28/17; Signed by Denver 5/2/17.



2017: Charles made his Broncos debut vs. LAC (9/11), and finished with 10 rushes for 40 yards (4.0 avg.)... Carried nine times for 46 yards (5.1 avg.) and caught one pass for six yards vs. Dal. (9/17)... Rushed nine times for 56 yards (6.2 avg.) with one touchdown, tying Jason Witten for the 11th most touchdowns (65) among active players... Rushed five times for 33 yards (6.6 avg.) and caught one pass for 14 yards vs. Oak. (10/1)... Rushed five times for 19 yards (3.8 avg.) and caught one pass for 2 yards vs. NYG (10/15)... Carried four times and caught four passes for 20 yards at LAC (10/22)... Totaled 39 rushing yards on eight carries (4.9 avg.) along with five yards on one reception at K.C. (10/30) to give him exactly 10,000 scrimmage yards for his career.

2016: Charles saw action in three games for Kansas City, rushing 12 times for 40 yards (3.3 avg.) with one touchdown and catching two passes for 14 yards (7.0 avg.)... Was inactive for the first three games before making his season-debut at Pit. (10/2)... Played two more contests before being placed on injured reserve on Nov. 1.

2015: Charles started the first five games of the season before tearing his ACL and missing the rest of the season... Rushed 71 times for 364 yards (5.1 avg.) with four touchdowns in addition to catching 21 passes for 177 yards (8.4 avg.) with one score... Rushed for more than 100 yards for the 23rd time in his career (21-125-1 TD) vs. Den. (9/17)... Placed on injured reserve on Oct. 13.





CHARLES LEADS NFL RUNNING BACKS IN RUSHING AVERAGE

HIGHEST CAREER RUSHING AVG., RUNNING BACKS, CAREER, MIN. 500 ATT.

	Player	Years	Att.	Yds.	Avg.	TD
1.	Jamaal Charles, K.C./Den.	2008-present	1,382	7,495	5.42	44
2.	Bo Jackson, LAA	1987-90	515	2,782	5.40	16
3.	Jim Brown, Cle.	1957-65	2,359	12,312	5.22	106
4.	Dan Towler, LAN	1950-55	672	3,493	5.20	43
5.	Merucry Morris, Mia./S.D.	1969-76	804	4,133	5.14	31

2014: Charles opened all 15 games played and recored his Chiefs' franchise-record fifth 1,000-yard rushing season... Earned his fourth Pro Bowl invitation after scoring 14 total touchdowns... Finished the season with 206 carries for 1,033 yards (5.0 avg.) with nine touchdowns... Added 40 receptions for 291 yards (8.3 avg.) with five touchdowns... Scored in eight consecutive games through the ground or air from Weeks 7-14... Produced his highest rushing output of the season vs. Sea. (11/16), finishing with 20 carries for 159 yards (8.0 avg.) with two touchdowns.

2013: Charles amassed an AFC-high 1,980 yards from scrimmage (1,287 rushing, 693 receiving) while earning Associated Press First-Team All-Pro honors for the second time in his career and his second consecutive Pro Bowl nod... Scored 19 total touchdowns (12 rushing and seven receiving) to give him the most points (114) in the NFL among non-kickers... Led the NFL with 12 rushing touchdowns... Ranked first in the AFC and third in the NFL with 1,287 rushing yards on 259 carries (5.0 avg.)... Added a career-high 70 receptions for 693 yards (9.9 avg.) with seven touchdowns... Topped 100-yards rushing four times while adding his second career 100-yard receiving outing... Became the fifth player in team history to record more than 1,000 career rushing attempts, crossing that mark against Denver (12/1)... Had a career day at Oakland (12/15), catching a career-high eight passes for a career-best 195 yards with four receiving touchdowns and adding one rushing score... Became the first player in NFL history to record four receiving touchdowns and at least one rushing touchdown in the same game... Scored the second-most touchdowns in NFL history (tied with 12 other players) and the most in a single game since the AFL-NFL merger in 1970 in the game against the Raiders.

2012: Charles returned from a season-ending knee injury the second game of the 2011 season to rush 285 times for a career-high 1,509 yards (5.3 avg.) with five touchdowns, earning a trip to his second Pro Bowl... Named Second-Team All-Pro by the Associated Press after recording six 100-yard rushing games, including two 200-yard rushing outings... Topped the 200-yard rushing mark for the first time in his career at N.O. (9/23), finishing with a career-high 33 rushes for 233 yards (7.1 avg.) with one touchdown... Joined Pro Football Hall of Famer Jim Brown as the only players in NFL history to record at least 225 rushing yards and 50 receiving yards in the same game against New Orleans... Ran for more than 100 yards in three consecutive games from Weeks 12-14... Registered his second 200-yard rushing game vs. Ind. (12/23), totaling 22 carries for 226 yards (10.3 avg.) with one touchdown.

2011: Charles played two games (1 start) before suffering a season-ending injury and being placed on injured reserve on Sept. 21.

2010: Charles earned his first Pro Bowl selection after rushing for the second-most rushing yards (1,467) in the league on 230 carries (6.4 avg.) with five touchdowns... Added 45 catches for 468 yards (10.4 avg.) with three touchdowns... Rushed for more than 85 yards in 10 games, including four games with more than 100 yards... Made his postseason debut in Kansas City's AFC Wild Card Game vs. Bal. (1/9), finishing with nine carries for 82 yards (9.1 avg.), including a 41-yard touchdown.

2009: Charles started 10-of-15 games played, posting his first career 1,000-yard rushing season... Finished with 190 carries for 1,120 yards (5.9 avg.) with seven touchdowhs while adding 40 receptions for 297 yards (7.4 avg.) with one touchdown... Contributed on special teams, returning 36 kickoffs for 925 yards (25.7 avg.) with one touchdown and making five special-teams stops... Amassed 655 yards on 94 carries (7.0 avg.) with four touhdowns during the final four games of the season... Topped the 200-yard rushing mark in the season finale at Den. (1/3), rushing 25 times for 259 yards (10.4 avg.) with two touchdowns.

2008: Selected by Kansas City in the third round of the 2008 NFL Draft (73rd overall), Charles appeared in all 16 games (2 starts) as a rookie... Rushed 67 times for 357 yards (5.3 avg.) in addition to catching 27 passes for 272 yards (10.1 avg.) with one touchdown... Returned 15 kickoffs for 321 yards (21.4 avg.)... Made his NFL debut and his first career start at N.E. (9/7)... Topped 100 yards rushing (18-106) for the first time in his career vs. T.B. (11/2).

COLLEGE: Charles opened 17-of-38 games played at the University of Texas (2005-07), concluding his collegiate career with 533 carries for 3,328 yards (6.2 avg.) with 36 touchdowns... Added 49 receptions for 539 yards (11.0 avg.) with three touchdowns... Earned First-Team All-Big 12 Conference Honors as a junior in 2007 after rushing 258 times for a career-high 1,619 yards (6.3 avg.)—the fifth-highest single-season rushing total in Texas history—with 18 touchdowns... Saw action in 12 games (one start) as a sophomore in 2006, carrying the ball 156 times for 831 yards (5.3 avg.) with seven touchdowns and adding 18 receptions for 183 yards (10.2 avg.) with one score... Played 13 games (3 starts) as a true freshman on Texas' National Championship Team in 2005, rushing 119 times for 878 yards (7.4 avg.) with 11 touchdowns, while catching 14 passes for 157 yards (11.2 avg.) with two touchdowns... Earned four All-American honors for the Longhorns in track and field (60m indoor, 100m outdoor, 200m outdoor, 4×100m relay outdoor).

PERSONAL: Charles was a two-time first-team Class 5A All-State selection and 2005 *Parade* All-American at Memorial High School in Port Arthur, Texas... Rushed for 4,107 yards and 50 touchdowns his final two high school seasons, breaking the Port Arthur City rushing record... Received the Willie Ray Smith Award twice in high school, given to the Southeast Texas Offensive MVP... Lettered in track, winning state titles in the 100 and 300-meter hurdles as a senior... Received a bronze medal in the 400-meter hurdles at the 2003 World Youth Championships... Active in the Special Olympics community... Jamaal Charles was born on Dec. 27, 1986, in Port Arthur, Texas.

CHARLES' REGULAR SEASON RECORD

				RU	ISHIN	G			RECE	IVING				SCOR	ING			
Year	Club G	S	No.	Yds.	Avg.	LG	TD	No.	Yds.	Avg.	LG	TD	TD	TDr	TDp	TDrt	2pt	Pts.
2008	Kansas City 16	2	67	357	5.3	30	0	27	272	10.1	75	1	1	0	1	0	0	6
2009	Kansas City 15	10	190	1120	5.9	76t	7	40	297	7.4	49	1	9	7	1	1	1	56
2010	Kansas City 16	6	230	1467	6.4	80	5	45	468	10.4	31	3	8	5	3	0	0	48
2011	Kansas City 2	1	12	83	6.9	24	0	5	9	1.8	9	1	1	0	1	0	0	6
2012	Kansas City 16	15	285	1509	5.3	91t	5	35	236	6.7	22	1	6	5	1	0	0	36
2013	Kansas City 15	15	259	1287	5.0	46	12	70	693	9.9	71t	7	19	12	7	0	0	114
2014	Kansas City 15	15	206	1033	5.0	63t	9	40	291	7.3	30t	5	14	9	5	0	0	84
2015	Kansas City 5	5	71	364	5.1	34t	4	21	177	8.4	26	1	5	4	1	0	0	30
2016	Kansas City 3	0	12	40	3.3	17	1	2	14	7.0	16	0	1	1	0	0	0	6
2017	Denver 7	0	50	235	4.7	19	1	9	48	5.3	14	0	1	1	0	0	0	6
CARE	ER TOTALS 110	69	1,382	7,495	5.4	91t	44	294	2,505	8.5	75	20	65	44	20	1	1	392

ADDITIONAL STATISTICS: Kickoff Returns — 2008 (15 for 321 yards, 21.4 avg., 40 LG, 0 TD), 2009 (36 for 925 yards, 25.7 avg., 97t LG, 1 TD), TOTAL (51 for 1,246, 24.4 avg., 97t LG, 1 TD). Special-teams tackles — 2008 (1), 2009 (5), TOTAL (6). Miscellaneous tackles — 2008 (2), 2009 (2), 2010 (1), 2011 (1), 2012 (1), 2013 (4), 2015 (1), 2016 (1), TOTAL (13). Miscellaneous FR — 2009 (3), 2010 (3), 2013 (1), 2014 (1), TOTAL (8).

CHARLES' POSTSEASON RECORD

					RU	SHING	3			RECE	IVING				SCOR	ING			
Year	Club	G	S	No.	Yds.	Avg.	LG	TD	No.	Yds.	Avg.	LG	TD	TD	TDr	TDp	TDrt	2pt F	Pts.
2010	Kansas City	1	0	9	82	9.1	41t	- 1	1	15	15.0	15	0	1	1	Ö	0	0	6
2013	Kansas City	1	1	3	18	6.0	7	0	0	0	_	_	0	0	0	0	0	0	0
CARE	ER TOTALS	2	1	12	100	8.3	41t	- 1	1	15	15.0	15	0	- 1	- 1	0	0	0	6

ADDITIONAL STATISTICS: Miscellaneous FR — 2010 (1), TOTAL (1).

CHARLES' SINGLE-GAME HIGHS

(Postseason in parentheses)

Rushes — 33 at New Orleans, 9/23/12 (9 vs. Baltimore, 1/9/11). Rushing yards — 259 at Denver, 1/3/10 (82 vs. Baltimore, 1/9/11). Longest rush — 91t at New Orleans, 9/23/13 (41t vs. Baltimore, 1/9/11). Rushing touchdowns — 3 at Green Bay, 9/28/15 (1 vs. Baltimore, 1/9/11). Receiving yards — 195 at Oakland, 12/15/13 (1 vs. Baltimore, 1/9/11). Receiving yards — 195 at Oakland, 12/15/13 (15 vs. Baltimore, 1/9/11). Longest reception — 75 vs. Miami, 12/21/08 (15 vs. Baltimore, 1/9/11). Receiving touchdowns — 4 at Oakland, 12/15/13 (none). Total touchdowns — 5 at Oakland, 12/15/13 (1 vs. Baltimore, 1/9/11). All-Purpose Yards — 288 at New Orleans, 9/23/12 (97 vs. Baltimore, 1/9/11).

CHARLES' 100-YARD RUSHING GAMES (23)

*denotes win (Charles' teams are 11-12 when he records 100 or more yards rushing in a game.)

Date	Opponent	No.	Yds.	Avg.	LG	TD
11/2/08	vs. Tampa Bay	18	106	5.9	22	0
11/15/09	at Oakland*	18	103	5.7	44t	1
12/13/09	vs. Buffalo	20	143	7.2	76t	1
12/20/09	vs. Cleveland	25	154	6.2	47t	1
12/27/09	at Cincinnati	24	102	4.3	14	0
1/3/10	at Denver*	25	259	10.4	56t	2
10/31/10	vs. Buffalo*	22	177	8.0	32	0
11/28/10	at Seattle*	22	173	7.9	29	1
12/5/10	vs. Denver*	21	116	5.5	16	0
12/19/10	at St. Louis*	11	126	11.5	80	1
9/23/12	at New Orleans*	33	233	7.1	91t	1
10/7/12	vs. Baltimore	31	140	4.5	25	0
11/12/12	at Pittsburgh	23	100	4.3	12t	1
11/25/12	vs. Denver	23	107	4.7	15	0
12/2/12	vs. Carolina*	27	127	4.7	16	0
12/9/12	at Cleveland	18	165	9.2	80t	1
12/23/12	vs. Indianapolis	22	226	10.3	86t	1
10/6/13	at Tennessee*	22	108	4.9	18	1
11/24/13	vs. San Diego	14	115	8.2	46	2
12/8/13	at Washington*	19	150	7.9	35	1
12/22/13	vs. Indianapolis	13	106	8.2	31t	1
11/16/14	vs. Seattle*	20	159	8.0	47	2
9/17/15	vs. Denver	21	125	6.0	34t	1



JAMAAL CHARLES' 2017 GAME-BY-GAME

2017 D	ENVER (3-4)			RU	SHIN	IG			REC	EIVII	NG		SCOR	NG
Date	Opponent	P/S	No.	Yds.	Avg.	LG	TD	No.	Yds.	Avg.	LG	TD	2pt.	Pts.
Sep 11	vs. LA Chargers*	Р	10	40	4.0	12	0	0	0	_	_	0	0	0
Sep 17	vs. Dallas*	Р	9	46	5.1	14	0	1	6	6.0	6	0	0	0
Sep 24	at Buffalo	Р	9	56	6.2	19	1	1	1	1.0	1	0	0	6
Oct 1	vs. Oakland*	Р	5	33	6.6	16	0	1	14	14.0	14	0	0	0
Oct 15	vs. New York Gian	ts P	5	19	3.8	6	0	1	2	2.0	2	0	0	0
Oct 22	at LA Chargers	Р	4	2	0.5	3	0	4	20	5.0	9	0	0	0
Oct 30	at Kansas Čity	Р	8	39	4.9	18	0	1	5	5.0	5	0	0	0
Season 7	Totals	7/0	50	235	4.7	19	1	9	48	5.3	14	0	0	6



TODD DAVIS

INSIDE LINEBACKER

6-1 • 230 • 4th Yr. • SACRAMENTO STATE

Born: May 17, 1992, in Palmdale, Calif.

HIGH SCHOOL: Paraclete High School, Lancaster, Calif.

Acquired: Waivers (New Orleans), 2014

NFL YEAR: 4th • YEAR WITH BRONCOS: 4th

NFL GAMES PLAYED/STARTED: 47/25 • POSTSEASON GP/GS: 4/0



- A fourth-year linebacker who has seen action in a combined 47 regular-season games (25 starts) and four postseason contests with New Orleans (2014) and Denver (2014-17).
- Recorded 162 tackles (106 solo), 1.5 sacks (4.5 yds.), five passes defensed, one forced fumble, three fumble recoveries and 12 special-teams stops in his first four NFL seasons.
- Finished as Denver's leading tackler in 2016 with 97 stops (64 solo) while adding 0.5 sacks (2.5 yds.), three passes defensed, one forced fumble and one fumble recovery.
- Posted 14 tackles (11 solo) and seven special-teams stops for Denver in 2015.
- Totaled 17 tackles (9 solo), two passes defensed and five special-teams tackles—all with Denver—in six games (2 starts) in 2014.
- Played 45 games for Sacramento State University and finished his collegiate career with 351 tackles (157 solo), 9.5 sacks (68 yds.), three interceptions (35 yds.), six passes defensed and one blocked kick.
- Left Sacramento State ranked second in school history with 351 tackles (157 solo).
- Assigned to the Broncos via waivers from New Orleans on Nov. 13, 2014.
- Entered the NFL with New Orleans as a college free agent on June 23, 2014.

CAREER TRANSACTIONS: Signed by New Orleans as a college free agent 6/23/14; Waived by New Orleans 8/30/14; Signed by New Orleans (practice squad) 9/1/14; Waived by New Orleans 9/4/14; Signed by New Orleans (practice squad) 9/18/14; Signed by New Orleans (active roster) 10/18/14; Waived by New Orleans 10/20/14; Signed by New Orleans (practice squad) 10/22/14; Signed by New Orleans (active roster) 10/29/14; Waived by New Orleans 11/12/14; Claimed off waivers by Denver 11/13/14.



2017: Davis recorded three tackles (1 solo) vs. LAC (9/11)... Started vs. Dal. (9/17)... Led the team with 10 tackles (9 solo) and added one sack (2 yds.) at Buf. (9/24)... Notched two tackles vs. Oak. (10/1)... Posted nine tackles (4 solo) vs. NYG (10/15)... Led the team with 10 tackles (7 solo) at LAC (10/22)... Was inactive with an injury at K.C. (10/30).

2016: Davis led the team with 97 tackles (64 solo) and added 0.5 sacks (2.5 yds.), three passes defensed, one forced fumble and one fumble recovery... Paced the team with seven tackles (6 solo) and added 0.5 sacks (2.5 yds.) vs. Car. (9/8)... Posted four tackles (2 solo) and recovered a fumble vs. Hou. (10/24)... Finished with a then career-high eight tackles (3 solo) and one pass defensed vs. S.D. (10/30)... Tied for the team lead with six tackles (5 solo) at N.O. (11/13)... Registered six tackles (4 solo) before leaving the game with an injury at Ten. (12/11)... Tied for the team-lead with a career-best 13 tackles (7 solo) vs. N.E. (12/18)... Led the team with 13 tackles (10 solo), matching his career-high from the week before, and forced one fumble at K.C. (12/25).

2015: Davis appeared in all 16 regular-season games (2 starts) and all three of Denver's postseason contests, finishing with 14 tackles (11 solo) and seven special-teams stops... Recovered a fumble and a tackle on special teams at K.C. (9/17)... Led the team with a career-best three special-teams stops at Cle. (10/18)... Started and made four solo tackles vs. Oak. (12/13)... Played in Denver's AFC Divisional Playoff Game vs. Pit. (1/17), in Denver's AFC Championship Game vs. N.E. (1/24) and Denver's Super Bowl 50 victory vs. Car. (2/7).

2014: Davis, who entered the NFL with New Orleans as a college free agent, appeared in a combined nine regular-season games (2 starts) for the Saints and Broncos... Played three games for the Saints and recorded three special-teams stops... Waived by New Orleans on Nov. 12 and was claimed by Denver on Nov. 13... Saw action in six contests (2 starts) with the Broncos, totaling 17 tackles (9 solo), two passes defensed and two special-teams stops... Made his Broncos debut vs. Mia. (11/23), playing 15 special-teams snaps and tallying a special-teams tackle... Recorded his first career defensive tackle at S.D. (12/14) and finished the game with four total stops (1 solo)... Made his first career start at middle linebacker on *Monday Night Football* at Cin. (12/22) and finished with a career-high seven tackles (3 solo)... Led the team with six tackles (5 solo) and recorded his first pass defensed vs. Oak. (12/28).

COLLEGE: Davis played 45 games at Sacramento State University and finished his collegiate career ranked second in school history with 351 tackles (157 solo) in addition to totaling 9.5 sacks (68 yds.), four forced fumbles, one fumble recovery, three interceptions (35 yds.), six passes defensed and one blocked kick... Appeared in 12 games as a senior and tallied a team-leading 131 tackles (54 solo), five sacks (36 yds.), two forced fumbles, two interceptions (34 yds.), four passes defensed and one blocked kick... Named a first-team All-Big Sky Conference selection and second-team All-America choice by *The Sports Network* following his senior year... Named second-team All-Big Sky and the team's defensive MVP as a junior.

PERSONAL: Davis attended Paraclete High School in Lancaster, Calif., where he recorded 119 tackles and three sacks as a senior to earn first-team all-state honors.... Todd Davis was born on May 17, 1992, in Palmdale, Calif.

			D	AVIS	' RI	EGU	LAR S	EASC	ON F	REC	OF	RD.			
Year	Club	G	S	UT	Α	TT	S-Yds.	I-Yds.	PD	FF	FR	TD-Int.	TD-FR	S	Pts.
2014	N.O./Den.	9	2	9	8	17	0-0	0-0	2	0	0	0	0	0	0
2015	Denver	16	2	11	3	14	0-0	0-0	0	0	0	0	0	0	0
2016	Denver	16	15	64	33	97	0.5-2.5	0-0	3	1	1	0	0	0	0
2017	Denver	6	6	22	12	34	1-2	0-0	0	0	0	0	0	0	0
CAREE	R TOTALS	47	25	106	56	162	1.5-4.5	0-0	5	1	1	0	0	0	0

ADDITIONAL STATISTICS: Special-teams tackles — 2014 (5), 2015 (7), TOTAL (12). Special-teams FR — 2015 (1), TOTAL (1).

			DAV	/15 ′	POS	STSE	NOSA	RE	COI	RD				
Year Club	G	S	UT	Α	TT	S-Yds.	I-Yds.	PD	FF	FR	TD-Int.	TD-FR	S	Pts.
2014 Denver	1	0	3	3	6	0-0	0-0	0	0	0	0	0	0	0
2015 Denver	3	0	0	0	0	0-0	0-0	0	0	0	0	0	0	0
CAREER TOTALS	4	0	3	3	6	0-0	0-0	0	0	0	0	0	0	0


DAVIS' SINGLE-GAME HIGHS

(Postseason in parentheses)

Tackles — 13, twice, last at Kansas City, 12/25/16 (6 vs. Indianapolis, 1/11/15). **Sacks** — 1 at Buffalo, 9/24/17 (none). **Sack yards** — 2.5 vs. Carolina, 9/8/16 (none). **Passes defensed** — 2 vs. Oakland, 12/28/14 (none). **Special-teams tackles** — 3 at Cleveland, 10/18/15 (none).

TODD DAVIS' 2017 GAME-BY-GAME

				•		,					
2017 DE	ENVER (3-4)		T/	ACKLE	ES						
Date	Opponent	P/S	UT	Α	TT	S-Yds.	I-Yds.	PD	FF	FR	
Sep 11	vs. LA Chargers*	S	1	2	3	0-0	0-0	0	0	0	
Sep 17	vs. Dallas*	S	0	0	0	0-0	0-0	0	0	0	
Sep 24	at Buffalo	S	9	1	10	1-2	0-0	0	0	0	
Oct 1	vs. Oakland*	S	1	1	2	0-0	0-0	0	0	0	
Oct 15	vs. New York Giants	S	4	5	9	0-0	0-0	0	0	0	
Oct 22	at LA Chargers	S	7	3	10	0-0	0-0	0	0	0	
Oct 30	at Kansas City					INACTIVE					
Season T	otals	6/6	22	12	34	1-2	0-0	0	0	0	



A.J. DERBY

83

TIGHT END

6-5 • 255 • 3RD YR. • ARKANSAS
BORN: Sept. 20, 1991, in Iowa City, Iowa
HIGH SCHOOL: Iowa City (Iowa) High School
ACQUIRED: Trade (New England), 2016
NFL YEAR: 3rd • YEAR WITH BRONCOS: 2nd





DERBY AT A GLANCE:

- A third-year tight end who has appeared in 17 games (4 starts) with New England (2015-16) and Denver (2016-17) during his first three NFL seasons.
- Caught 16 passes for 160 yards (10.0 avg.) in six games with Denver in 2016 after being acquired in a mid-season trade with New England.
- Spent his initial NFL season in 2015 on injured reserve after suffering a season-ending injury in training camp.
- Played most of his college career as a quarterback before converting to a tight end before his senior season at the University of Arkansas, where he registered 22 receptions for 303 yards and three touchdowns.
- Began his collegiate career at the University of Iowa (2010-11) and Coffeyville Community College (2012) before playing his last two collegiate seasons at Arkansas.
- Acquired by the Broncos in a trade with the New England on Oct. 25, 2016.
- Selected by the Patriots in the sixth round (202nd overall) of the 2015 NFL Draft.

CAREER TRANSACTIONS: Signed by New England as a draft choice 5/8/15; Traded to Denver 10/25/16.



2017: Derby caught three pases for 34 yards (11.3 avg.) vs. LAC (9/11)... Saw action vs. Dal. (9/17)... Started and made one catch for five yards at Buf. (9/24)... Made four catches for 75 yards (18.8 avg.) with a 22-yard touchdown vs. Oak. (10/1)... Caught one pass for 10 yards vs. NYG (10/15)... Led Denver with six catches for 66 yards (11.0 avg.) at LAC (10/22)... Made two catches for 21 yards (10.5 avg.) with one touchdown at K.C. (10/30).

2016: Derby caught 16 passes for 160 yards (10.0 avg.) in 10 combined games (3 starts) with New England (4 games) and Denver (6 games)... Saw action in 4-of-7 games with New England before being traded to Denver on Oct. 25... Made his NFL debut at Ari. (9/11)... Was inactive for Weeks 2-3 before appearing in three consecutive contests for the Patriots... Started and made his Broncos debut at Oak. (11/6)... Posted two catches for 22 yards (11.0 avg.) at N.O. (11/13)... Caught four passes for 43 yards (10.8 avg.) vs. K.C. (11/27)... Caught five passes for a career-best 57 yards (11.4 avg.) at Ten. (12/11)... Caught four passes for 35 yards (8.8 avg.) vs. N.E. (12/18) against his former team.

2015: Selected by the Patriots in the sixth round of the 2015 NFL Draft (202nd overall), Derby spent his entire rookie season on injured reserve after suffering a season-ending injury in training camp.

<u>COLLEGE:</u> Derby began his collegiate career at quarterback at the University of Iowa (2010-11) and Coffeyville Community College (2012) before transferring to the University of Arkansas (2013-14) and moving to tight end... Saw action in 18 games (8 starts) for the Razorbacks... Opened 7-of-11 games played at tight end as a senior, registering 22 receptions for 303 yards (13.7 avg.) with three touchdowns before suffering a season-ending injury.

PERSONAL: Derby earned first-team all-state honors following his junior and senior seasons at lowa City High School, leading his team to a state championship as a senior... Completed 98-of-187 passes for 1,820 yards with 23 touchdowns while adding 752 yards rushing as a senior... Also lettered in basketball and baseball... Father, John, played one game in the NFL with Detroit in 1992... Uncle, Glenn, played two seasons in the NFL with New Orleans (1989-90)... A.J. Derby was born on Sept. 20, 1991, in Iowa City, Iowa.

DERBY'S REGULAR SEASON RECORD

					REC	CEIVING					SCOR	ING		
Year Club		G	S	No.	Yds.	Avg.	LG	TD	TD	TDr	TDp	TDrt	2pt	Pts.
2015 New	England				IN	Jurěd R	ESERVE				•		•	
2016 N.E.	Den.	10	3	16	160	10.0	17	0	0	0	0	0	0	0
2017 Denv	/er	7	1	17	211	12.4	29	2	2	0	2	0	0	12
CAREER TO	TALS	17	4	33	371	11.2	29	2	2	0	2	0	0	12
BRONCOS	TOTALS	13	4	33	371	11.2	29	2	2	0	2	0	0	12

ADDITIONAL STATISTICS: Miscellaneous tackles — 2017 (2), TOTAL (2).


DERBY'S SINGLE-GAME HIGHS

(Postseason in parentheses)

Receptions — 6 at Los Angeles Chargers, 10/17/16 (none). Receiving yards — 75 vs. Oakland, 10/1/17 (none). Longest reception — 29 vs. Oakland, 10/1/17 (none). Receiving touchdowns — 1, twice, last at Kansas City, 10/30/17 (none).

A.J. DERBY'S 2017 GAME-BY-GAME

2017 DE	ENVER (3-4)		1	REC	EIVIN	1G		SCOR	ING
Date	Opponent	P/S	No.	Yds.	Avg.	LG	TD	2pt.	Pts.
Sep 11	vs. LA Chargers*	Р	3	34	11.3	13	0	0	0
Sep 17	vs. Dallas*	Р	0	0	_	_	0	0	0
Sep 24	at Buffalo	S	1	5	5.0	5	0	0	0
Oct 1	vs. Oakland*	Р	4	75	18.8	29	1	0	6
Oct 15	vs. New York Giants	Р	1	10	10.0	10	0	0	0
Oct 22	at LA Chargers	Р	6	66	11.0	23	0	0	0
Oct 30	at Kansas Čity	Р	2	21	10.5	11t	1	0	6
Season T	intals	7/1	17	211	12 4	29	2	Π	12



RILEY DIXON

PUNTER

6-4 • 221 • 2ND YR. • SYRACUSE BORN: Aug. 24, 1993, in Oneida, N.Y.

HIGH SCHOOL: Christian Brother Academy, Syracuse, N.Y.

Acquired: Draft #7 (228th overall), 2016

NFL YEAR: 2nd • YEAR WITH BRONCOS: 2nd

NFL GAMES PLAYED/STARTED: 23/0



DIXON AT A GLANCE:

Club

Year

- A second-year punter who has produced 119 punts for 5,401 yards (45.4 avg. / 40.7 net) with 37 punts inside the 20-yard line.
- Punted 89 times for 4,068 yards (45.7 avg.) with Denver in 2016, setting an NFL rookie record for single-season net punting average (41.3).
- Played 39 games for Syracuse University after joining the team as a walk-on, totaling 218 punts for 9,291 yards (42.9 avg.) with 72 punts inside the 20-yard line.
- Selected by the Broncos in the seventh round (228th overall) of the 2016 NFL Draft.

CAREER TRANSACTIONS: Signed by Denver as a draft choice 5/11/16.



2017: Dixon punted three times for 144 yards (48.0 avg. / 49.0 net) vs. LAC (9/11)... Punted three times for 129 yards (43.0 avg. / 36.7 net) vs. Dal. (9/17)... Punted three times for 125 yards (41.7 avg.) and made one special-teams tackle at Buf. (9/24)... Registered six punts for 271 yards (45.2 avg. / 43.8 net) with three punts inside the 20-yard line vs. Oak. (10/1)... Punted three times for 153 yards (51.0 avg. / 44.3 net) vs. NYG (10/15)... Punted eight times for 349 yards (43.6 avg. / 32.6 net) and made one special-teams tackle at LAC (10/22)... Punted four times for 162 yards (40.5 avg. / 40.5 net) at K.C. (10/30).

2016: Selected in the seventh round (228th overall) of the 2016 NFL Draft, Dixon punted 89 times for 4,068 yards (45.7 avg. / 41.3 net)... Finished with the highest net punting average (41.3) by a rookie in NFL history... Punted seven times for 330 yards (47.1 avg. / 41.9 net) with five punts inside the 20-yard line at T.B. (10/2)... Punted five times for 253 yards (50.6 avg. / 47.8 net), including a 68-yard punt from the end zone with just over two minutes remaining in the game vs. S.D. (10/30)... Punted 11 times for 506 yards—the fifth-most yards in team history—(46.0 avg. / 40.8 net) with three punts inside the 20-yard line at Jac. (12/4)... Punted five times for 207 yards (41.4 avg. / 38.0 net) with two punts inside the 20-yard line in addition to completing a 16-yard pass at Ten. (12/11)... Became the second Broncos punter ever and first since Chris Norman (vs. K.C. on 11/16/86) to complete a pass.

COLLEGE: Dixon played 39 games for Syracuse University after joining the team as a walk-on, totaling 218 punts for 9,291 yards (42.9 avg.) with 72 punts inside the 20-yard line... Appeared in 12 games in 2015, totaling 65 punts for 2,839 yards (43.7 gross / 41.9 net) while placing 28 kicks inside the 20-yard line (43.1%) in his senior season at Syracuse... Named one of 10 semifinalists for the Ray Guy Award (nation's top punter) and a semifinalist for the William V. Campbell Trophy (most outstanding football scholar-athlete)... Played 12 games as a junior, punting 75 times for 3,182 yards (42.4 avg.) with 23 punts inside the 20-yard line... Earned honorable mention All-ACC recognition and was a Burlsworth Trophy nominee (most outstanding player who began his career as a walk-on)... Completed the eventual game-winning pass (1 yd.) on a fake field goal in double overtime vs. Villanova (8/29/14)... Rushed for 42 yards on a fake punt against Notre Dame (9/27/14)... Saw action in all 13 games in 2013, punting 75 times for 3,161 yards (42.1 avg.)... Booted a school-record 75-yard punt against Clemson (10/5/13)... Rewarded with a scholarship at the end of his redshirt sophomore season.

PERSONAL: Dixon handled punting and kicking duties for Christian Brothers Academy in Syracuse, N.Y.... Named to the 2010 *Post-Standard* All-Central New York First Team... Also lettered in baseball... Earned his undergraduate degree in accounting and is currently pursuing a master's degree in accounting... Named to Syracuse's Athletic Director Honor Roll in nine consecutive semesters in addition to making the 2013 and 2014 All-ACC Academic teams... Riley Dixon was born on Aug. 24, 1993, in Oneida, N.Y.

		אוט	CINS	REG	ULAR	SEA	SON	REC	ORL	,
	G	S		Yds.			TB		LG	Blk.
r	16	0	89	4,068	45.7	41.3	6	28	68	0


2016 Denver 2017 0 Denver 1,333 44.4 38.7 7 37 68 **CAREER TOTALS** 23 119 5,401 40.7 45.4

ADDITIONAL STATISTICS: Completed a 16-yard pass at Tennessee (12/11/17). Special-team Tackles — 2017 (2), TOTALS (2).



RILEY DIXON'S 2017 GAME-BY-GAME

2017 DI	ENVER (3-4)				PUI	NTING						
Date	Opponent	P/S	No.	Yds.	Avg.	Net.	TB	In 20	LG	Blk.	Opp. Ret.	Ret. Yds.
Sep 11	vs. LA Chargers*	Ρ	3	144	48.0	49.0	0	2	53	0	1	-3
Sep 17	vs. Dallas*	Р	3	129	43.0	36.7	0	1	48	0	1	19
Sep 24	at Buffalo	Р	3	125	41.7	28.3	1	0	45	0	2	20
Oct 1	vs. Oakland*	Ρ	6	271	45.2	43.8	0	3	53	0	2	8
Oct 15	vs. New York Giants	Ρ	3	153	51.0	44.3	0	0	55	0	1	20
Oct 22	at LA Chargers	Ρ	8	329	43.6	32.6	0	2	46	0	3	88
Oct 30	at Kansas Čity	Р	4	162	40.5	40.5	0	1	48	0	1	0
Season 1	Totals	7/0	30	1,333	44.4	38.7	1	9	55	0	11	152



LORENZO DOSS

CORNERBACK

5-11 • 187 • 3rd Yr. • Tulane Born: Nov. 9, 1991, in New Orleans

HIGH SCHOOL: St. Augustine High School, New Orleans

Acquired: Draft #5 (164th overall), 2015

NFL Year: 3rd • Year with Broncos: 3rd

NFL GAMES PLAYED/STARTED: 15/0

DOSS AT A GLANCE:

- A third-year cornerback who appeared in 15 games during his first three seasons with the Broncos (2015-17).
- Saw action in six games in 2016, posting four solo tackles and two passes defensed.
- Started 34-of-37 games played in his three-year career at Tulane University, finishing with 126 tackles (94 solo), 15 interceptions, 35 passes defensed, one sack and two fumble recoveries.
- Owns the second most career interceptions (15) in Green Wave history with his 271 interception return yards ranking first in school annals.
- Selected by the Broncos in the fifth round (164th overall) of the 2015 NFL Draft.

CAREER TRANSACTIONS: Signed by Denver as a draft choice 5/14/15.



2017: Doss was inactive vs. LAC (9/11)... Played vs. Dal. (9/17) and at Buf. (9/24)... Was inactive vs. Oak. (10/1) and vs. NYG (10/15)... Saw action on defense and special teams at LAC (10/22)... Was inactive at K.C. (10/30).

2016: Doss spent the entire season on Denver's active roster and appeared in six games... Recorded four solo tackles and two passes defensed... Made his season debut vs. Atl. (10/9)... Posted one solo tackle and two passes defensed vs. S.D. (10/30), including a game-sealing pass breakup on fourth-down at the goal line with less than three minutes remaining.

2015: Selected by the Broncos in the fifth round (164th overall) of the 2015 NFL Draft, Doss spent his entire rookie season on the active roster and appeared in six games... Made his NFL debut on special teams at Det. (9/27)... Posted a solo special-teams stop vs. K.C. (11/15)... Inactive for Denver's three postseason contests.

COLLEGE: Doss started 34-of-37 games played in his three-year career at Tulane University, finishing with 126 tackles (94 solo), 15 interceptions, 35 passes defensed, one sack and two fumble recoveries... Started all 12 games as a junior and earned second-team All-American Athletic Conference and All-Louisiana honors... Recorded 48 tackles (36 solo), three interceptions and 12 passes defensed... Named to the Chuck Bednarik Award, Bronko Nagurski Trophy and Walter Camp Player of the Year Preseason Watch Lists... Claimed second-team All-America status in addition to first-team All-Conference USA honors after leading the Green Wave with seven interceptions as a sophomore... Added 34 tackles (25 solo) and 16 passes defensed to go along with 185 interception return yards—including two touchdowns... Set a school freshman record with five interceptions.

PERSONAL: Doss helped lead St. Augustine High School in New Orleans to a pair of state playoff appearances, including a district title, as a senior... Named an honorable mention 4A all-state selection and a first-team All-District 10-4A pick as a senior after catching 15 passes for 330 yards (22.0 avg.)... Selected to represent Orleans Parish in the 2011 Lake Pontchartrain All-Star Classic... Lettered four years in baseball and twice in track and field... Lorenzo Doss was born on April 22, 1994, in New Orleans.


		D	055	' RE	EGU	LAR S	EASC)N F	REC	OR	D			
Year Club	G	S	UT	Α	TT	S-Yds.	I-Yds.	PD	FF	FR	TD-Int.	TD-FR	S	Pts.
2015 Denver	6	0	0	0	0	0-0	0-0	0	0	0	0	0	0	0
2016 Denver	6	0	4	0	4	0-0	0-0	2	0	0	0	0	0	0
2017 Denver	3	0	0	0	0	0-0	0-0	0	0	0	0	0	0	0
CAREER TOTAL	S 15	0	4	0	4	0-0	0-0	2	0	0	0	0	0	0
ADDITIONAL ST	ATISTICS	S: Speci	ial-teams	s tackle	es — 20	015 (1), TO	TAL (1).							

37



LORENZO DOSS' 2017 GAME-BY-GAME

2017 D	ENVER (3-4)		T⊿	CKLE	ES						
Date	Opponent	P/S	UT	Α	TT	S-Yds.	I-Yds.	PD	FF	FR	
Sep 11	vs. LA Chargers*					INACTIVE					
Sep 17	vs. Dallas*	Р	0	0	0	0-0	0-0	0	0	0	
Sep 24	at Buffalo	Р	0	0	0	0-0	0-0	0	0	0	
Oct 1	vs. Oakland*					INACTIVE					
Oct 15	vs. New York Giants					INACTIVE					
Oct 22	at LA Chargers	Р	0	0	0	0-0	0-0	0	0	0	
Oct 30	at Kansas Čity					INACTIVE					
Season	Totals	3/0	0	0	0	0-0	0-0	0	0	0	



KASIM EDEBALI

OUTSIDE LINEBACKER

6-2 • 253 • 4TH YR. • BOSTON COLLEGE

BORN: Aug. 17, 1989, Hamburg, Germany

HIGH SCHOOL: Kimball Union Academy, Meriden, N.H.

ACQUIRED: Unrestricted Free Agent (New Orleans), 2017

NFL YEAR: 4th • YEAR WITH BRONCOS: 1st NFL GAMES PLAYED/STARTED: 55/2



- A fourth-year outside linebacker who appeared in 55 games (2 starts) during his first four NFL seasons with New Orleans (2014-16) an Denver (2017).
- Totaled 40 tackles (30 solo), eight sacks (33 yds.), three passes defensed, one forced fumble and one fumble recovery in addition to 14 special-teams tackles during his first three years with the Saints.
- Started 40-of-49 games played at Boston College, recording 166 tackles (88 solo), 11 sacks, 15 passes defensed, four forced fumbles and three fumble recoveries.
- Joined the Broncos as a free agent on March 14, 2017.
- Entered the NFL as a college free agent with New Orleans on May 12, 2014.

CAREER TRANSACTIONS: Signed by New Orleans as a college free agent 5/12/14; Signed by Denver 3/14/17.



2017: Edebali made his Broncos debut on defense and special teams vs. LAC (9/11)... Assisted on one tackle vs. Dal. (9/17)... Saw action on defense and special teams at Buf. (9/24), vs. Oak. (10/1), vs. NYG (10/15), at LAC (10/22) and at K.C. (10/30).

2016: Edebali appeared in all 16 games (1 start) for the third consecutive season with New Orleans, contributing eight tackles (5 solo), one sack (8 yds.), one pass defensed and three special-teams stops... Made his second career start vs. Car. (10/16) and finished with three solo tackles and one sack (8 yds.).

2015: Edebali saw action in all 16 games (1 start) with New Orleans, recording 18 tackles (16 solo), five sacks (16 yds.), two passes defensed, one fumble recovery and three special-teams stops... Notched at least one sack in four games, including his second career multi-sack outing in his first career start vs. Det. (12/21).

2014: Edebali, who entered the NFL as a college free agent with New Orleans, played all 16 games with the team as a rookie... Posted 14 tackles (9 solo), two sacks (9 yds.), one forced fumble and eight special-teams stops... Made his NFL debut at Atl. (9/7)... Recorded his first career two-sack (9 yds.) game vs. G.B. (10/26).

<u>COLLEGE:</u> Edebali started 40-of-49 games played at Boston College, recording 166 tackles (88 solo), 11 sacks, 15 passes defensed, four forced fumbles and three fumble recoveries... Opened all 16 games as a senior, totaling 67 tackles (36 solo), 9.5 sacks, three forced fumbles, two fumble recoveries and five passes defensed.

PERSONAL: Edebali began playing football in middle school in Hamburg, Germany, before moving to the United States and prepping his last two years in high school at Kimball Union Academy in Meriden, N.H., as part of the USA Football International Student Program... Garnered All-New England honors at a tight end and defensive end as a senior... Earned a bachelor's degree in Communications... Kasim Edebali (pronounced: Ka-SIM Ed-a-BAHL-ee) was born on Aug. 17, 1989, in Hamburg, Germany.

		E	EDE	BAL	J'S	REC	JULAF	SEA	102	N R	EC	ORD			
Year	Club	G	S	UT	Α	TT	S-Yds.	I-Yds.	PD	FF	FR	TD-Int.	TD-FR	S	Pts.
2014	New Orleans	3 16	0	9	5	14	2-9	0-0	0	1	0	0	0	0	0
2015	New Orleans	3 16	1	16	2	18	5-16	0-0	2	0	1	0	0	0	0
2016	New Orleans	3 16	1	5	3	8	1-8	0-0	1	0	0	0	0	0	0
2017	Denver	7	0	0	1	1	0-0	0-0	0	0	0	0	0	0	0
CARE	ER TOTALS	54	2	30	11	41	8-33	0-0	3	1	1	0	0	0	0

ADDITIONAL STATISTICS: Special-teams tackles — 2014 (8), 2015 (3), 2016 (3), TOTAL (14).

EDEBALI'S SINGLE-GAME HIGHS


(Postseason in parentheses)

Tackles — 6 vs. Detroit, 12/21/15. Sacks — 2, twice, last vs. Detroit, 12/21/15. Sack Yards — 11 vs. Atlanta, 10/15/15.



KASIM EDEBALI'S 2017 GAME-BY-GAME

2017 DE	ENVER (3-4)		T.A	CKLE	ES						
Date	Opponent	P/S	UT	Α	TT	S-Yds.	I-Yds.	PD	FF	FR	
Sep 11	vs. LA Chargers*	Р	0	0	0	0-0	0-0	0	0	0	
Sep 17	vs. Dallas*	Р	0	1	1	0-0	0-0	0	0	0	
Sep 24	at Buffalo	Р	0	0	0	0-0	0-0	0	0	0	
Oct 1	vs. Oakland*	Р	0	0	0	0-0	0-0	0	0	0	
Oct 15	vs. New York Giants	Р	0	0	0	0-0	0-0	0	0	0	
Oct 22	at LA Chargers	Р	0	0	0	0-0	0-0	0	0	0	
Oct 30	at Kansas Čity	Р	0	0	0	0-0	0-0	0	0	0	
Season T	otals	7/0	0	1	1	0-0	0-0	0	0	0	



BENNIE FOWLER III

WIDE RECEIVER

6-1 • 212 • 3rd Yr. • MICHIGAN STATE

BORN: June 10, 1991, in Bloomfield, Mich.

HIGH SCHOOL: Detroit Country Day School, Beverly Hills, Mich.

Acquired: College Free Agent, 2014

NFL Year: 3rd • Year with Broncos: 3rd

NFL GAMES PLAYED/STARTED: 36/3 • POSTSEASON GP/GS: 3/0

FOWLER AT A GLANCE:

- A third-year wide receiver who has played 36 regular-season games (3 starts) and three postseason contests with Denver (2015-17) after spending the entire 2014 season competing on the Broncos' practice squad.
- Caught 11 passes for 145 yards (13.2 avg.) with two touchdowns and made five special-teams stops in 2016.
- Posted 16 catches for 203 yards (12.7 avg.) in addition to making five special-teams tackles in 2015.
- Caught quarterback Peyton Manning's final pass attempt—a two-point conversion in the fourth quarter of Super Bowl 50—that gave Denver a 24-10 lead against Carolina.
- Appeared in 44 games (15 starts) during his collegiate career at Michigan State University and recorded 93 catches for 1,341 yards (14.4 avg.) with 11 touchdowns.
- Entered the NFL with Denver as a college free agent on May 10, 2014.

<u>CAREER TRANSACTIONS:</u> Signed by Denver as a college free agent 5/10/14; Waived by Denver 8/30/14; Signed by Denver (practice squad) 8/31/14; Signed by Denver to a future contract 1/12/15.



2017: Fowler caught a career-best two touchdowns (5 yds., 6 yds.) vs. LAC (9/11) to match his previous career total in one game... Started and made one catch for eight yards vs. Dal. (9/17)... Caught for passes for 55 yards (13.8 avg.) at Buf. (9/24)... Caught two passes for 35 yards (17.5 avg.) and made one special-teams stop vs. Oak. (10/1)... Made three catches for 21 yards (7.0 avg.) vs. NYG (10/15)... Posted five catches for 45 yards (9.0 avg.) at LAC (10/22)... Caught two passes for 35 yards (17.5 avg.) at K.C. (10/30).

2016: Fowler played 13 games and caught 11 passes for 145 yards (13.2 avg.) with two touchdowns in addition to making five special-teams stops in 2016... Hauled in his first career touchdown catch (5 yds.) and finished with three catches for 22 yards (7.3 avg.) at S.D. (10/13)... Caught a 76-yard fourth-quarter touchdown pass and made one special-teams tackle vs. K.C. (11/27).

2015: Fowler appeared in all 16 regular-season games (1 start) and three postseason contests for Denver... Posted 16 catches for 203 yards (12.7 average) and five special-teams tackles... Tallied a special-teams stop in his NFL debut vs. Bal. (9/13)... Forced a fumble on punt coverage and added a special-teams stop at K.C. (9/17)... Made his first NFL catch at Det. (9/27) and finished the game with four receptions for 50 yards (12.5 avg.)... Hauled in a pair of passes for 46 yards (23.0 avg.) with a career-long of 41 yards at Oak. (10/11)... Earned his first NFL start at Pit. (12/20)... Recorded a pair of catches for 35 yards (17.5 avg.) in Denver's AFC Divisional Playoff Game vs. Pit. (1/17)... Saw action on offense and special teams in Denver's AFC Championship Game vs. N.E. (1/24)... Caught a two-point conversion—the last pass of QB Peyton Manning's 18-year career—to increase the Broncos' lead to 24-10 in Denver's Super Bowl 50 victory vs. Car. (2/7).

2014: Fowler, who entered the NFL with Denver as a college free agent, spent his entire rookie season on the club's practice squad.

<u>COLLEGE:</u> Fowler appeared in 44 games (15 starts) for Michigan State University and recorded 93 catches for 1,341 yards (14.4 avg.) with 11 touchdowns in addition to 16 rushes for 102 yards (6.4 avg.) and one score... Led the team in receiving yards (622) and receiving touchdowns (6) on 36 catches (17.3 avg.) as a senior in 2013 while producing a score or a first down on 26 of his grabs... Paced the Spartans with 524 receiving yards and added four touchdowns on a career-high 41 catches as a junior in 2012.

PERSONAL: Fowler attended Detroit Country Day School in Beverly Hills, Mich., where he was named an honorable mention all-state selection by the Associated Press as a senior all-purpose player (1,478 yds., 15 TDs)... Bennie Fowler was born on June 10, 1991, in Bloomfield, Mich.

FOWLER'S REGULAR SEASON RECORD RECEIVING **SCORING** 2pt Pts. 0 Year Club 2015 Denver **G** 16 **Yds**. 203 **Avg.** 12.7 13.2 11.0 **TDp** 0 S No. TD TD **TDr TDrt** LG 16 41 0 0 0 2016 Denver 2017 Denver 145 220 **568** 76t 29 **76t** 13 7 0 2 11 20 2 0 0 0 12 12 **24** Ō **CAREER TOTALS** 36 47 12.1 0 0

ADDITIONAL STATISTICS: Special-teams tackles — 2015 (5), 2016 (5), 2017 (1), TOTAL (11). Miscellaneous tackles — 2016 (1), 2017 (1), TOTAL (2). Special-teams FF — 2015 (1), TOTAL (1).

		FC	WL	ER'S	POS	TSE	ASOI	N REC	ORI)			
				RE	CEIVING					SCOR	ING		
Year Club	G	S	No.	Yds.	Avg.	LG	TD	TD	TDr	TDp	TDrt	2pt	Pts.
2015 Denver	3	0	2	35	17.5	31	0	0	0	Ö	0	1	2
CAREER TOTALS	3	0	2	35	17.5	31	0	0	0	0	0	1	2


FOWLER'S SINGLE-GAME HIGHS

(Postseason in parentheses)

Receptions — 5 at Los Angeles Chargers, 10/22/17 (2 vs. Pittsburgh, 1/17/16). **Receiving yards** — 76t vs. Kansas City, 11/27/16 (35 vs. Pittsburgh, 1/17/16). **Receiving touchdowns** — 2 vs. Los Angeles Chargers, 9/11/17 (none).

BENNIE FOWLER'S 2017 GAME-BY-GAME

2017 DE	ENVER (3-4)		1	REC	EIVIN	IG		SCOR	ING
Date	Opponent	P/S	No.	Yds.	Avg.	LG	TD	2pt.	Pts.
Sep 11	vs. LA Chargers*	Р	3	21	7.0	10	2	0	12
Sep 17	vs. Dallas*	S	1	8	8.0	8	0	0	0
Sep 24	at Buffalo	Р	4	55	13.8	20	0	0	0
Oct 1	vs. Oakland*	Р	2	35	17.5	18	0	0	0
Oct 15	vs. New York Giants	S	3	21	7.0	9	0	0	0
Oct 22	at LA Chargers	Р	5	45	9.0	13	0	0	0
Oct 30	at Kansas Čity	Р	2	35	17.5	29	0	0	0
Season T	otals	7/2	20	220	11.0	29	2	0	12



MAX GARCIA

/6

JUARD

6-4 • 309 • 3RD YR. • FLORIDA

BORN: Nov. 9, 1991, in Norcross, Ga.

HIGH SCHOOL: Norcross (Ga.) High School

Acquired: Draft #4 (133rd overall), 2015

NFL YEAR: 3rd • YEAR WITH BRONCOS: 3rd

NFL GAMES PLAYED/STARTED: 39/28 • POSTSEASON GP/GS: 3/0

GARCIA AT A GLANCE:

- A third-year offensive lineman who has seen action at both guard spots in 39 regular-season games (28 starts) and three postseason contests for Denver (2015-17).
- Opened all 16 games at left guard and played every offensive snap for Denver in 2016.
- Started 37-of-39 games played at the University of Florida and the University of Maryland, earning starts at left tackle, left guard and center.
- Earned second-team All-Southeastern Conference honors after starting all 13 games at center his redshirt senior season for the Gators and grading out to more than 97 percent in his 757 snaps played.
- Selected by the Broncos in the fourth round (133rd overall) of the 2015 NFL Draft.

CAREER TRANSACTIONS: Signed by Denver as a draft choice 5/13/15.



2017: Garcia started at left guard vs. LAC (9/11), vs. Dal. (9/17), at Buf. (9/24), vs. Oak. (10/1), vs. NYG (10/15), at LAC (10/22) and at K.C. (10/30)

2016: Garcia started all 16 games at left guard and played every offensive snap for Denver... Allowed just three sacks in 16 games (0.19 per game) and was called for holding just twice, according to STATS LLC.

2015: Selected by the Broncos in the fourth round (133rd overall) of the 2015 NFL Draft, Garcia appeared in all 16 regular-season games (5 starts) and all three postseason contests, seeing action at both guard spots... Made his NFL debut vs. Bal. (9/13)... Made his first start at left guard vs. N.E. (11/29), seeing action in all 79 offensive snaps at both guard spots.

COLLEGE: Garcia started 37-of-39 games played at the University of Florida and the University of Maryland, earning starts at left tackle, left guard and center... Voted second-team All-Southeastern Conference as a senior at Florida after starting all 13 games at center for the Gators following an offseason transition from left tackle and left guard... Graded out to more than 97 percent in his 757 snaps played... Was on the Rimington Trophy (nation's top center) watch list... Named SEC Offensive Lineman of the Week on two occasions... Started all 12 games and saw action at both left tackle and left guard in his first year competing with the Gators... Anchored the offensive line after being the only starter to not miss time due to injury... Redshirted in 2012 due to NCAA transfer rules... Started 12 games at left tackle for Maryland in 2011.

PERSONAL: Garcia was named honorable mention Class 5A All-Georgia his senior year at Norcross (Ga.) High School... Competed in the shot put and discuss events... Traveled to Australia in the summer of 2009 to compete in World Track meet... Majored in Family, Youth and Community Sciences at Florida... Played in the 2015 Senior Bowl and Medal of Honor Bowl following his collegiate career... Max Garcia was born on Nov. 9. 1991. in Norcross. Ga.

GARCIA'S REGULAR SEASON RECORD

Year	Club	G	S
2015	Denver	16	5
2016	Denver	16	16
2017	Denver	7	7
CAREI	ER TOTALS	39	28

ADDITIONAL STATISTICS: Miscellaneous tackles — 2015 (3), 2016 (4), 2017 (1), TOTAL (8). Miscellaneous FR — 2015 (2), TOTAL (2).

GARCIA'S POSTSEASON RECORD

Year	Club	G	S
2015	Denver	3	0
CARF	FR TOTALS	3	n



JERROL GARCIA-WILLIAMS

INSIDE LINEBACKER

6-2 • 235 • R • HAWAII

Born: Dec. 24, 1993, in Wooster, Ohio

HIGH SCHOOL: Palo Verde High School, Las Vegas

Acquired: College Free Agent, 2017

NFL Year: 1st • Year with Broncos: 1st

NFL GAMES PLAYED/STARTED: 2/0



- A rookie inside linebacker who played two games as rookie with Denver in 2017.
- Appeared in 45 games (26 starts) at the University of Hawaii, totaling 222 tackles (148 solo), 3.5 sacks (24 yds.), one pass defensed and three fumble recoveries during his collegiate career.
- Entered the NFL with Denver as a college free agent on May 12, 2017.

CAREER TRANSACTIONS: Signed by Denver as a college free agent 5/12/17; Waived by Denver 9/2/17; Signed by Denver (practice squad) 9/3/17; Signed by Denver (active roster) 10/20/17.



2017: Garcia-Williams, who entered the NFL as a college free agent with Denver on May 12, 2017, made his NFL debut at LAC (10/22) after beginning the season on the club's practice squad... Notched one special-teams tackle at K.C. (10/30).


COLLEGE: Garcia-Williams appeared in 45 games (26 starts) at the University of Hawaii, totaling 222 tackles (148 solo), 3.5 sacks (24 yds.), one pass defensed and three fumble recoveries... Saw action in 10 games (3 starts) as a redshirt senior, posting 31 tackles (24 solo)... Opened 9-of-10 games played as a junior, finishing second on the team with 89 tackles (55 solo) in addition to contributing 1.5 sacks (9 yds.)... Started the first two games of the season in 2014 before suffering a season-ending knee injury and earning a medical redshirt.

<u>PERSONAL:</u> Garcia-Williams attended Palo Verde High School in Las Vegas, Nev., finishing with 84 tackles, seven sacks, two interceptions and two forced fumbles as a senior... His father, Jerrol Williams, was an NFL linebacker with Pittsburgh (1989-92), San Diego (1993), Kansas City (1994) and Baltimore (1996)... Jerrol Garcia-Williams was born on Dec. 24, 1993, in Wooster, Ohio.

		GAF	RCI	Y-M I	Ш	LIA	MS'	REGU	JLAR	SEA	SO	N F	RECO	RD		
Year	Club	G	S	U	JT	Α	TT	S-Yds.	I-Yds.	PD	FF	FR	TD-Int.	TD-FR	S	Pts.
2017	Denver	2	. 0		0	0	0	0-0	0-0	0	0	0	0	0	0	0
CAREE	R TOTAL	S 1	0		0	0	O	0-0	0-0	Ô	O	Ō	Ô	Ō	0	0
ADDIT	ADDITIONAL STATISTICS: Special-teams tackles — 2017 (1), TOTAL (1).															

GARCIA-WILLIAMS' 2017 GAME-BY-GAME

2017 D	ENVER (3-4)		T⊿	CKLE	ES						
Date	Opponent	P/S	UT	Α	TT	S-Yds.	I-Yds.	PD	FF	FR	
GAMES	1-5				PR	ACTICE SQL	JAD				
SIGNED TO THE ACTIVE ROSTER OCT. 21											
Oct 22	at LA Chargers	Р	0	0	0	0-0	0-0	0	0	0	
Oct 30	at Kansas Čity	Р	0	0	0	0-0	0-0	0	0	0	
Season	Totals	2/0	0	0	0	0-0	0-0	0	0	0	



ADAM GOTSIS

99

DEFENSIVE END

6-4 • 287 • 2ND YR. • GEORGIA TECH

BORN: Sept. 23, 1992, in Melbourne, Victoria, Australia HIGH SCHOOL: Kew High School, Abbotsford, Victoria, Australia

Acquired: Draft #2 (63rd overall), 2016

NFL Year: 2nd • Year with Broncos: 2nd

NFL GAMES PLAYED/STARTED: 23/6

GOTSIS AT A GLANCE:

- A second-year defensive end who saw action in all 23 games (6 starts) with Denver (2016-17), posting 31 tackles (18 solo), two passes defensed, one fumble recovery and one blocked kick.
- Appeared in 48 games (37 starts) at Georgia Tech, totaling 110 tackles (69 solo), 12.5 sacks (75 yds.), two interceptions (2 yds.), two fumble recoveries and four blocked kicks.
- Competed in Australian Rules Football for eight years before playing American Rules Football for the Monash Warriors in Melbourne, Victoria, Australia.
- Became the highest-drafted Australian-born player in NFL history and the first Australian-born player to be drafted by the Broncos.
- Selected by the Broncos in the second round (63rd overall) of the 2016 NFL Draft.

CAREER TRANSACTIONS: Signed by Denver as a draft choice 5/25/16.



2017: Gotsis posted a career-high five solo tackles vs. LAC (9/11)... Earned his first NFL start and made four tackles (2 solo) vs. Dal. (9/17)... Notched three tackles (2 solo) and one pass defensed at Buf. (9/24)... Posted one solo tackle vs. Oak. (10/1)... Produced his first career sack (4 yds.) and blocked kick on a field goal attempt vs. NYG (10/15)... Notched two tackles (1 solo) at LAC (10/22)... Credited with a solo stop at K.C. (10/30).

2016: Selected by the Broncos in the second round (63rd overall) of the 2016 NFL Draft, Gotsis played all 16 games and finished with 14 tackles (5 solo), one pass defensed and one fumble recovery... Made his NFL debut vs. Car. (9/8)... Contributed on two tackles at Cin. (9/25)... Posted two tackles (1 solo) at Jac. (12/4)... Registered three solo tackles and one pass defensed vs. N.E. (12/18)... Posted one solo tackle and one fumble recovery vs. Oak. (1/1).

COLLEGE: Gotsis appeared in 48 games (37 starts) at Georgia Tech, totaling 110 tackles (69 solo), 12.5 sacks (75 yds.), two interceptions (2 yds.), two fumble recoveries and four blocked kicks... Opened the first nine games of his senior campaign, finishing the year with 31 tackles (20 solo), five tackles for loss, a team-best three sacks (13 yds.) and two fumble recoveries before a season-ending knee injury... Started all 14 games along the defensive line his junior season, posting 36 tackles (23 solo), three sacks (23 yds.), one interception, three passes defensed and two blocked kicks... Named to the All-ACC Second Team by both the media and coaches... Opened all 13 games of his sophomore campaign at nose tackle, recording 38 tackles (23 solo), 5.5 sacks (35 yds.), one interception (2 yds.) and one pass defensed in addition to blocking two kicks... Ranked second on team in tackles for loss (14.5) and sacks (5.5)... Tallied five tackles and blocked two kicks vs. Ole Miss in the Music City Bowl (12/30).

<u>PERSONAL:</u> Gotsis attended Kew High School in Abbotsford, Victoria, Australia... Competed in Australian Rules Football for eight years before playing American Rules Football in the Gridiron Victoria (club league with 13 teams across the state of Victoria) for the Monash Warriors in Melbourne... Recorded a team-high 12.5 sacks and earned league MVP honors in 2010... Majored in Business Administration at Georgia Tech... Became the highest-drafted Australian-born player in NFL history... Adam Gotsis was born on Sept. 23, 1992, in Melbourne, Victoria, Australia.


GOTSIS' REGULAR SEASON RECORD														
Year Club	G	S	UT	Α	TT	S-Yds.	I-Yds.	PD	FF	FR	TD-Int.	TD-FR	S	Pts.
2016 Denver	16	0	5	9	14	0-0	0-0	1	0	1	0	0	0	0
2017 Denver	7	6	13	4	17	0-0	0-0	1	0	0	0	0	0	0
CARFER TOTALS	23	6	18	13	31	0-0	0-0	2	Π	- 1	n	n	Π	Π

ADDITIONAL STATISTICS: Blocked a field goal vs. New York Giants, 10/15/17.



ADAM GOTSIS' 2017 GAME-BY-GAME

2017 DE	ENVER (3-4)		T.A	CKLE	ES						
Date	Opponent	P/S	UT	Α	TT	S-Yds.	I-Yds.	PD	FF	FR	
Sep 11	vs. LA Chargers*	Р	5	0	5	0-0	0-0	0	0	0	
Sep 17	vs. Dallas*	S	2	2	4	0-0	0-0	0	0	0	
Sep 24	at Buffalo	S	2	1	3	0-0	0-0	1	0	0	
Oct 1	vs. Oakland*	S	1	0	1	0-0	0-0	0	0	0	
Oct 15	vs. New York Giants	S	2	0	2	1-4	0-0	0	0	0	
Oct 22	at LA Chargers	S	1	1	2	0-0	0-0	0	0	0	
Oct 30	at Kansas Čity	S	1	0	1	0-0	0-0	0	0	0	
Season To	otals	7/6	14	4	18	1-4	0-0	1	0	0	



Virgil Green

85

TIGHT END

6-5 • 255 • 7th Yr. • Nevada Born: Aug. 3, 1988, in Tulare, Calif.

HIGH SCHOOL: Tulare (Calif.) Union High School Acquired: Draft #7a (204th overall), 2011

NFL YEAR: 7th • YEAR WITH BRONCOS: 7th

NFL GAMES PLAYED/STARTED: 91/40 • POSTSEASON GP/GS: 10/3



GREEN AT A GLANCE:

- A seventh-year tight end who played 91 regular-season games (40 starts) and 10 playoff contests (3 starts) during his first seven NFL seasons with Denver.
- Played 12 games (11 starts) in 2016, finishing with a career-best 22 catches for 237 yards (10.8 avg.) with one touchdown.
- Selected as Denver's Walter Payton Man of the Year nominee in 2016 for his outstanding leadership both on the field and in the community.
- Named a 2015 Broncos Community Ambassador award winner after being chosen as a Denver Broncos Community Champion Award winner in 2014.
- Started 5-of-16 games in 2015, posting 12 catches for 173 yards (14.4 avg.) with one touchdown.
- Opened a career-high nine games for Denver in 2014, including the final six contests of the season in which the Broncos ranked sixth in the NFL in rushing (147.7 ypg).
- Appeared in every game for the first time in his career in 2013 and recorded nine receptions for 45 yards (5.0 avg.).
- Played 50 games (34 starts) for the University of Nevada and helped the Wolf Pack average 500.2 yards per game during his four-year career (2007-10) to rank third in the nation in that period.
- Selected by the Broncos in the seventh round (204th overall) of the 2011 NFL Draft. **CAREER TRANSACTIONS:** Signed by Denver as a draft choice 7/28/11.



2017: Green caught one pass for a career-long 44 yards vs. LAC (9/11)... Made two catches for 11 yards (5.5 avg.) with one touchdown vs. Dal. (9/17)... Caught three passes for 18 yards (6.0 avg.) at Buf. (9/28)... Started vs. Oak. (10/1)... Made one catch for 24 yards vs. NYG (10/15)... Caught one pass for seven yards at LAC (10/22)... Hauled in one pass for 16 yards at K.C. (10/30).

2016: Green enjoyed a career season despite only playing 12 games (11 starts), finishing with 22 catches for 237 yards (10.8 avg.) with one touchdown... Caught a career-high four passes for 28 yards (7.0 avg.) vs. Car. (9/8)... Returned after missing three games to post three catches for 21 yards (7.0 avg.) at S.D. (10/13)... Made four catches for 55 yards (13.8 avg.) vs. S.D. (10/30)... Caught three passes for 17 yards (5.7 avg.) with one touchdown vs. Oak. (1/1).

2015: Green played 16 regular-season games (5 starts) and three postseason contests (1 start), setting career highs in catches (12) and receiving yards (173) in addition to contributing five special-teams tackles... Recorded a career-best 61 receiving yards on three catches (20.3 avg.) vs. G.B. (11/1)... Caught two passes for 14 yards (7.0 avg.) in Denver's AFC Divisional Playoff Game vs. Pit. (1/17)... Started at tight end in Denver's AFC Championship Game vs. N.E. (1/24).

2014: Green played 13 regular-season games (9 starts), totaling 74 receiving yards on six catches (12.3 avg.) with one touchdown... Added a career-high five special-teams tackles... Opened the final six games of the season as Denver ranked sixth in the NFL in rushing (147.7. ypg) during that stretch... Missed Games 8-10 due to a calf injury... Caught three passes for 46 yards (15.3 avg.)—both career-highs—and hauled in his first career touchdown vs. Oak. (12/28).

2013: Green played all 16 regular-season games (3 starts) for the first time in his career and caught a personal-best nine passes for 45 yards (5.0 avg.)... Finished with three special-teams stops... Appeared in all three playoff games, carrying the ball once for six yards.

2012: Green played 12 regular-season games (2 starts) for the Broncos, setting career highs with five catches for 63 yards (12.6 avg.)... Caught a career-best three passes for 44 yards, including a long of 28 yards, vs. N.O. (10/28)... Recovered an onside kick late in the fourth quarter vs. S.D. (11/18).

2011: Selected by Denver in the seventh round (204th overall) of the 2011 NFL Draft, Green played 15 regular-season games (3 starts) and contributed three catches for 24 yards (8.0 avg.) in addition to blocking for the league's No. 1 rushing attack (164.5 ypg.)... Logged the fourth-most plays on special teams for the

Broncos and totaled three tackles on those units... Played in both of Denver's postseason contests, including a start in the Broncos AFC Divisional Playoff Game at N.E. (1/14).

<u>COLLEGE:</u> Green played 50 career games (34 starts) at the University of Nevada and totaled 72 receptions for 939 yards (13.0 avg.) with 11 touchdowns while helping the Wolf Pack rank fifth in the nation with 500.2 total yards per game from 2007-10... Recorded a personal-best 35 catches for 515 yards (14.7 avg.) with five touchdowns in his senior campaign to earn first-team All-Mountain West Conference honors... Named the Nevada Strength and Conditioning Athlete of the Year as a junior in 2009 in addition to being selected to the All-WAC second team.

PERSONAL: Green totaled 61 receptions for 1,014 yards (16.6 avg.) with 12 touchdowns during his career at Tulare Union (Calif.) High School, where he earned first-team All-East Yosemite League honors following his senior season... Lettered four years in basketball and another in track and field... Majored in general studies at Nevada... Selected as Denver's Walter Payton Man of the Year nominee in 2016 for his outstanding leadership both on the field and in the community... Named a 2014 Denver Broncos Community Champion Award winner for his contributions off the field... Works with the Mile High United Way to support successful learning for children in schools... Participated in multiple Hometown Huddle events, the Broncos' annual Play 60 event for the 16 branches of Boys & Girls Clubs of Metro Denver... Virgil Leo Green was born on Aug. 3, 1988, in Tulare, Calif.

GREEN'S REGULAR SEASON RECORD															
				RE	CEIVING			SCORING							
Year Club	G	S	No.	Yds.	Avg.	LG	TD	TD	TDr	TDp	TDrt	2pt	Pts.		
2011 Denver	15	3	3	24	8.0	9	0	0	0	Ö	0	0	0		
2012 Denver	12	2	5	63	12.6	28	0	0	0	0	0	0	0		
2013 Denver	16	3	9	45	5.0	10	0	0	0	0	0	0	0		
2014 Denver	13	9	6	74	12.3	38	1	1	0	1	0	0	6		
2015 Denver	16	5	12	173	14.4	32	1	1	0	1	0	0	6		
2016 Denver	12	11	22	237	10.8	31	1	1	0	1	0	0	6		
2017 Denver	7	7	9	120	13.3	44	1	1	0	1	0	0	6		
CAREER TOTALS	91	40	66	736	11.2	44	4	4	0	4	0	0	24		

ADDITIONAL STATISTICS: Special-teams tackles — 2011 (3), 2012 (1), 2013 (3), 2014 (5), 2015 (4), TOTAL (16). Miscellaneous tackles — 2011 (1), 2015 (1), 2017 (1), TOTAL (3). Rushing — 2014 (2 for 3 yds.), TOTAL (2 for 3 yds.).

GREEN'S POSTSEASON RECORD													
				RE	CEIVING					SCOR	ING		
Year Club	G	S	No.	Yds.	Avg.	LG	TD	TD	TDr	TDp	TDrt	2pt	Pts.
2011 Denver	2	1	0	0	0.0	_	0	0	0	Ö	0	0	0
2012 Denver	1	0	0	0	0.0	_	0	0	0	0	0	0	0
2013 Denver	3	0	1	3	3.0	3	0	0	0	0	0	0	0
2014 Denver	1	1	1	4	4.0	4	0	0	0	0	0	0	0
2015 Denver	3	1	2	14	7.0	11	0	0	0	0	0	0	0
CAREER TOTALS	10	3	4	21	5.3	11	0	0	0	0	0	0	0

ADDITIONAL STATISTICS: One rush for 6 yds. vs. New England, 1/19/14.

GREEN'S SINGLE-GAME HIGHS

(Postseason in parentheses)

Receptions — 4, twice, last vs. San Diego, 10/30/16 (2 vs. Pittsburgh, 1/17/16). **Receiving yards** — 61 vs. Green Bay 11/1/15 (14 vs. Pittsburgh, 1/17/16). **Longest reception** — 44 vs. Los Angeles Chargers, 9/11/17 (11 vs. Pittsburgh, 1/17/16). **Receiving touchdowns** — 1, four times, last vs. Dallas, 9/17/17 (none).

VIRGIL GREEN'S 2017 GAME-BY-GAME

2017 DE	ENVER (3-4)		1	REC	EIVIN	IG		SCOR	ING
Date	Opponent	P/S	No.	Yds.	Avg.	LG	TD	2pt.	Pts.
Sep 11	vs. LA Chargers*	S	1	44	44.0	44	0	0	0
Sep 17	vs. Dallas*	S	2	11	5.5	9	1	0	6
Sep 24	at Buffalo	S	3	18	6.0	14	0	0	0
Oct 1	vs. Oakland*	S	0	0	_	_	0	0	0
Oct 15	vs. New York Giants	S	1	24	24.0	24	0	0	0
Oct 22	at LA Chargers	S	1	7	7.0	7	0	0	0
Oct 30	at Kansas Čity	S	1	16	16.0	16	0	0	0
Season T	otals	7/7	9	120	13.3	44	1	0	6



CHRIS HARRIS JR.

25

CORNERBACK

25's TROPHY CASE

Pro Bowls (3) 2014-16

All-Pro (First-Team) 2016

All-Pro (Second-Team)..... 2015

5-10 • 199 • 6TH YR. • KANSAS

BORN: June 18, 1989, in Bixby, Okla.

HIGH SCHOOL: Bixby (Okla.) High School

ACQUIRED: College Free Agent, 2011

NFL YEAR: 6th • YEAR WITH BRONCOS: 6th

NFL Games Played/Started: 102/85 • Postseason GP/GS: 8/7



HARRIS JR. AT A GLANCE:

- A seventh-year cornerback who played 102 regular-season games (85 starts) in his first seven NFL seasons with Denver, totaling 15 interceptions (365 yds.) and 67 passes defensed during that span.
- Voted to his third consecutive Pro Bowl in 2016—one of just five undrafted cornerbacks in pro football history to make three or more Pro Bowls with his original team.
- Selected as an Associated Press First-Team All-Pro in the newly-created defensive back position in 2016 in addition to being named a second-team All-Pro choice as a cornerback in 2015.
- Named a 2015 Broncos Community Ambassador award winner.
- Earned his first Pro Bowl selection in 2014 to become just the sixth undrafted cornerback in NFL history to accomplish that feat with his original team.
- Voted by his teammates as the recipient of the 2014 Ed Block Courage Award after coming back from a torn ACL in 2013 to start every game and ranking first in opponent quarterback rating (47.8) when targeted, according to Pro Football Focus.
- Recognized as the recipient of the Darrent Williams Good Guy Award in 2013 given annually to the Bronco who best exemplifies Williams' enthusiasm, cooperation and honesty while dealing with members of the press.
- Emerged as a regular starter for the Broncos in 2012, opening the final 12 games of the regular season and allowing the fifth-fewest receiving yards (400) and tying for the eighth-fewest completions allowed (35) in the NFL among players targeted at least 60 times.
- Represented one of just two defensive backs in the league in 2012 to record multiple interceptions (3) and sacks (2.5), while returning two of his picks for touchdowns to tie the franchise single-season record.
- Recorded the longest interception return for a touchdown in Broncos history with his 98-yard pick-six at Baltimore (12/16/12).
- Played all 16 regular-season games (4 starts) and two playoff contests (1 start) as a rookie in 2011 after making Denver's active roster out of training camp.
- Named to the 2011 NFL All-Rookie Team by the PFW/PFWA and *Football Outsiders* after ranking first among NFL rookie defensive backs (fourth on the Broncos) with 65 tackles (56 solo) to go along with one interception (15 yds.), six passes defensed and six special-teams stops.
- Played 50 games (41 starts) for the University of Kansas and finished his career ranked third among defensive backs with 290 tackles (197 solo) in addition to four sacks (21 yds.) and three interceptions (11 yds.).
- Entered the NFL with Denver as a college free agent on July 27, 2011.

CAREER TRANSACTIONS: Signed by Denver as a college free agent 7/27/11.



2017: Harris Jr. recorded one solo tackle and one pass defensed vs. LAC (9/11)... Intercepted Dak Prescott and returned it 23 yards in addition to posting six solo stops vs. Dal. (9/17)... Notched three solo tackles at Buf. (9/24)... Registered five tackles (3 solo) and one pass defensed vs. Oak. (10/1)... Played in his 100th career game and assisted on two tackles vs. NYG (10/15)... Contributed three tackles (2 solo) at LAC (10/22)... Notched one solo tackle at K.C. (10/30).

2016: Harris Jr. was named a first-team All-Pro by the Associated Press in the newly created defensive back category and was voted to his third consecutive Pro Bowl... Became one of four undrafted cornerbacks in pro



HARRIS JR. GOES FROM UNDRAFTED TO PRO BOWLER

UNDRAFTED CORNERBACKS TO MAKE MULTIPLE PRO BOWLS WITH THEIR ORIGINAL TEAM, NFL HISTORY

Player	Team	Rookie Yr.	Pro Bowls w/original team
Cornell Green	Dallas	1962	5 (1967-69, '71'72)*
Emmitt Thomas	Kansas City	1966	5 (1968, '71-72, '74-75)*
Robert James	Buffalo	1969	3 (1972-74)
Everson Walls	Dallas	1981	4 (1981-83, '85)
Chris Harris Jr.	Denver	2011	3 (2014-16)

*Named an AFL All-Star before being selected to the Pro Bowl

football history to make first-team All-Pro status with their original team... Finished the season with 63 tackles (57 solo), two interceptions (36 yds.), one forced fumble, one fumble recovery and 11 passes defensed... Posted two solo tackles, one interception and three passes defensed vs. Car. (9/8)... Posted seven tackles (six solo), one forced fumble and one fumble recovery... Totaled six tackles (5 solo) and one pass defensed vs. S.D. (10/30)... Intercepted Blake Bortles and returned it 36 yards in addition to posting three solo tackles and two passes defensed at Jac. (12/4).

2015: Harris Jr. was selected to his second consecutive Pro Bowl and named a second-team All-Pro by the Associated Press after starting all 16 regular-season games and finishing with 58 tackles (49 solo), two interceptions (94 yds.) and six passes defensed... Tallied 14 tackles (12 solo), two passes defensed and one sack (4 yds.) in Denver's three postseason contents... Intercepted Raiders QB Derek Carr at Oak. (10/11) and returned it 74 yards for a touchdown—the seventh longest such play in team history... Posted three solo tackles and one pass defensed in Denver's AFC Divisional Playoff Game vs. Pit. (1/17)... Recorded six tackles (4 solo) and one pass defensed in Denver's AFC Championship Game vs. N.E. (1/24)... Notched five solo tackles and one sack (4 yds.) in Denver's Super Bowl 50 victory vs. Car. (2/7).

2014: Harris Jr. started all 16 regular-season games for the first time in his career, earning his first Pro Bowl selection just months after having ACL surgery... Became just the sixth undrafted cornerback in pro football history to make a Pro Bowl with his original team... Selected as the Broncos' 2014 Ed Block Courage Award winner for his commitment to the principles of sportsmanship and courage... Totaled 55 tackles (51 solo), three interceptions (52 yds.), a team-high 17 passes defensed, one forced fumble and one fumble recovery... Ranked first among all cornerbacks for opponent quarterback rating (47.8) and did not allow a single touchdown according to Pro Football Focus.... Posted a career-high four passes defensed vs. Ari. (10/5)... Recorded his first career fumble recovery at Oak. (11/9) and his first career forced fumble vs. Mia. (11/23).

2013: Harris Jr. played all 16 regular-season games (15 starts) and matched his career high with 65 tackles to rank second among Broncos defensive backs... Tied for the team lead with three interceptions and set a new career mark with 14 pass breakups... Saw action in one playoff game for the Broncos before a season-ending knee injury... Became the first Bronco since Champ Bailey in 2009 to record interceptions in back-to-back games when he picked off a pass from Eli Manning in the fourth quarter at NYG (9/15)... Led the team with a career-best 11 tackles vs. Jac. (10/13)... Tied for the team lead with six tackles and added a career-best three pass breakups at K.C. (12/1)... Suffered a torn ACL in Denver's AFC Divisional Playoff Game vs. S.D. (1/12) and was placed on injured reserve on Jan. 14.

2012: Harris Jr. played 15 games (12 starts) in the regular season and tied for the team lead with three interceptions—two of them returned for touchdowns—and nine passes defensed... Added 61 tackles (51 solo) and 2.5 sacks (17.5 yds.) as one of just two defensive backs in the NFL to post multiple interceptions and sacks... Ranked fifth in the NFL in receiving yards allowed (400) and tied for the eighth-fewest completions (35) allowed among players with at least 60 defensive targets... Finished fifth in the league with his 144 interception return yards to represent the fourth-highest single-season total in franchise history... Missed Denver's Week 2 contest at Atl. (9/17) with an ankle injury... Recorded his first career multiple-interception game and his first career touchdown on a 46-yard interception return to cap Denver's 24-point comeback at S.D. (10/15)... Sacked Panthers quarterback Cam Newton and led the Broncos with seven tackles while seeing time at outside cornerback, nickel corner, and safety at Car. (11/11)... Intercepted Ravens quarterback Joe Flacco and returned it a franchise-record 98 yards for a touchdown at Bal. (12/16)... Tied a franchise postseason record with four pass breakups in Denver's AFC Divisional Playoff Game vs. Bal. (1/12).

2011: Harris Jr., who entered the NFL with Denver as a college free agent on July 27, played all 16 regular-season games (4 starts) as a rookie and finished fifth on the club (first among NFL rookie defensive backs) with 65 tackles (56 solo) to go along with one interception (15 yds.) and six passes defensed... Ranked fifth on the Broncos with six special-teams stops... Played in both of Denver's postseason contests, including a start in the AFC Divisional Playoff Game at N.E. (1/14), and tied for third on the team with 13 tackles (7 solo)... Named to the 2011 NFL All-Rookie Team by the PFW/PFWA and *Football Outsiders*.

HARRIS JR. BREAKS OUT IN 2014

LOWEST OPPONENT QB RATING, NFL, 2014 (SOURCE: PRO FOOTBALL FOCUS)

	Player	Rec.	Yds.	Rtg.
1.	Chris Harris Jr., Den.	46	356	47.8
2.	Richard Sherman, Sea.	31	422	48.4
3.	Agib Talib, Den.	55	578	72.2
4.	Darrelle Revis, N.E.	41	557	72.6
5.	Desmond Trufant, Atl.	54	649	74.0

<u>COLLEGE:</u> Harris Jr. finished his career at the University of Kansas ranked third among defensive backs with 290 tackles (197 solo) and added four sacks (21 yds.) and three interceptions (11 yds.) for the Jayhawks... Played 50 career games (41 starts), seeing time at cornerback and safety... Named KU Defensive Back of the Year as a senior and was selected as the co-recipient of Kansas' Don Fambrough Award for unselfishness following his junior campaign... Opened 10 games as a true freshman for Kansas in 2007 and was tabbed as the Big 12 Conference Newcomer of the Year in addition to receiving honorable mention Freshman All-America recognition.

PERSONAL: Harris Jr. attended Bixby (Okla.) High School, where he was an all-state defensive back and was named district player of the year as a senior in 2006... Lettered in basketball and track and was a member of the academic state champion teams during his final two prep seasons... Majored in social psychology at Kansas... Started the Chris Harris Jr. Foundation to support "underdogs"—individuals, particularly children, who are at a disadvantage because of circumstances beyond their control... Holds a free Underdog Football Skills Academy in Denver as well as his hometown of Tulsa, Okla... Volunteers with his wife Leah in the Big Brothers Big Sisters program... Selected as the Broncos' 2014 Ed Block Courage Award winner for his commitment to the principles of sportsmanship and courage... Named the 2013 winner of the Darrent Williams Good Guy Award, an award given for accountability and accessibility in the day-to-day workings of the season presented by the Denver chapter of the Pro Football Writers of America... Chris Harris Jr. was born on June 18, 1989, in Bixby, Okla.

	H	ARI	RIS .	JR.'	S RI	EGUL#	AR SE	ASC	N	RE	CORE			
Year Club	G	S	UT	Α	TT	S-Yds.	I-Yds.	PD	FF	FR	TD-Int.	TD-FR	S	Pts.
2011 Denver	16	4	56	9	65	0-0	1-15	6	0	1	0	0	0	0
2012 Denver	15	12	51	10	61	2.5-17.5	3-144	9	0	1	2	0	0	12
2013 Denver	16	15	58	7	65	0-0	3-1	14	0	0	0	0	0	0
2014 Denver	16	16	51	4	55	1-2	3-52	17	1	1	0	0	0	0
2015 Denver	16	16	49	9	58	0-0	2-94	6	2	0	1	0	0	6
2016 Denver	16	15	57	6	63	0-0	2-36	11	1	1	0	0	0	0
2017 Denver	7	7	16	5	21	0-0	1-23	4	0	0	0	0	0	0
CAREER TOTALS	102	85	338	50	388	3.5-19.5	15-365	67	4	4	3	0	0	18

ADDITIONAL STATISTICS: Special-teams tackles — 2011 (6), TOTAL (6). Special-teams fumble recoveries — 2011 (1), 2012 (1), TOTAL (2).

		HA	RRI	5 J	R.'S	POST	SEAS	ON	RE	CO	RD			
Year Club	G	S	UT	Α	TT	S-Yds.	I-Yds.	PD	FF	FR	TD-Int.	TD-FR	S	Pts.
2011 Denver	2	1	7	6	13	0-0	0-0	0	0	0	0	0	0	0
2012 Denver	1	1	3	0	3	0-0	0-0	4	0	0	0	0	0	0
2013 Denver	1	1	2	0	2	0-0	0-0	1	0	0	0	0	0	0
2014 Denver	1	1	3	0	3	0-0	0-0	1	0	0	0	0	0	0
2015 Denver	3	3	12	2	14	1-4	0-0	2	0	0	0	0	0	0
CAREER TOTALS	8	7	27	8	35	1-4	0-0	8	0	Ó	0	Ô	0	0

HARRIS JR.'S SINGLE-GAME HIGHS

(Postseason in parentheses)

 $\begin{array}{l} \textbf{Tackles} \longrightarrow 11 \text{ vs. Jacksonville, } 10/13/13 \text{ (8 at New England, } 1/14/12). \textbf{Interceptions} \longrightarrow 2 \text{ at San Diego, } 10/15/12 \text{ (none)}. \\ \textbf{Interception return yards} \longrightarrow 98 \text{ at Baltimore, } 12/16/12 \text{ (none)}. \textbf{Passes defensed} \longrightarrow 4, \text{twice, last, vs. Arizona, } 10/5/14 \text{ (4 vs. Baltimore, } 1/12/13). \textbf{Sacks} \longrightarrow 1, \text{ three times, last vs. Buffalo, } 12/7/14 \text{ (1 vs. Carolina, } 2/7/16). \textbf{Sack yards} \longrightarrow 11 \text{ vs. Oakland, } 9/30/12 \text{ (4 vs. Carolina, } 2/7/16). \textbf{Forced fumbles} \longrightarrow 1, \text{ four times, last vs. Houston, } 10/24/16 \text{ (none)}. \textbf{Fumble recoveries} \longrightarrow 1, \text{ four times, last vs. Houston, } 10/24/16 \text{ (none)}. \end{array}$

CHRIS HARRIS JR.'S 2017 BY-GAME

2017 D	ENVER (3-4)		T⊿	CKLE	ES						
Date	Opponent	P/S	UT	Α	TT	S-Yds.	I-Yds.	PD	FF	FR	
Sep 11	vs. LA Chargers*	S	1	0	1	0-0	0-0	1	0	0	
Sep 17	vs. Dallas*	S	6	0	6	0-0	1-23	2	0	0	
Sep 24	at Buffalo	S	3	0	3	0-0	0-0	0	0	0	
Oct 1	vs. Oakland*	S	3	2	5	0-0	0-0	1	0	0	
Oct 15	vs. New York Giants	S	0	2	2	0-0	0-0	0	0	0	
Oct 22	at LA Chargers	S	2	1	3	0-0	0-0	0	0	0	
Oct 30	at Kansas Čity	S	1	0	1	0-0	0-0	0	0	0	
Season 7	Totals	7/7	16	5	21	0-0	1-23	4	0	0	



SHELBY HARRIS

DEFENSIVE END

6-2 • 290 • 3rd Yr. • Illinois State Born: Aug. 11, 1991, in Milwaukee

HIGH SCHOOL: Homestead High School, Mequon, Wisc.

Acquired: Free Agent, 2017

NFL Year: 3rd • Year with Broncos: 1st

NFL GAMES PLAYED/STARTED: 15/1



HARRIS AT A GLANCE:

- A third-year defensive end who played 15 games (1 start) with Oakland (2014-15) and Denver (2017) in addition to spending time on practice squads and competing in training camp with the Raiders (2014-15), Jets (2016) and Cowboys (2016).
- Posted 10 tackles (4 solo) and one sack (9 yds.) in eight games with Oakland from 2014-15.
- Totaled 173 tackles (72 solo), 14 sacks, one forced fumble, four fumble recoveries, one interception and five passes defensed during his three season at Illinois State University.
- Joined the Broncos as a future contract signee on Jan. 25, 2017.
- Selected by Oakland in the seventh round (235th overall) of the 2014 NFL Draft.

CAREER TRANSACTIONS: Signed by Oakland as a draft choice 5/20/14; Waived by Oakland 9/18/14; Signed by Oakland (practice squad) 9/20/14; Signed by Oakland (active roster) 12/24/14; Waived by Oakland 9/5/15; Signed by Oakland (practice squad) 9/8/15; Signed by Oakland (active roster) 10/24/15; Waived by Oakland 10/31/15; Signed by Oakland (practice squad) 11/3/15; Signed by Oakland (active roster) 11/19/15; Waived by Oakland 5/16/16; Signed by N.Y. Jets 6/1/16; Waived by N.Y. Jets 8/28/16; Signed by Dallas (practice squad) 12/22/16; Waived by Dallas 1/10/17; Signed by Denver to a future contract 1/25/17.



2017: Harris made his first career start and blocked a potential game-tying field goal with :05 seconds remaining vs. LAC (9/11)... Assisted on one tackle vs. Dal. (9/17)... Made two tackles (1 solo) and sacked Tyrod Taylor for five yards at Buf. (9/24)... Sacked Derek Carr for four yards vs. Oak. (10/1)... Tallied three tackles (2 solo) and one pass defensed vs. NYG (10/15)... Posted two solo tackles at LAC (10/22)... Registered three solo tackles at K.C. (10/30)

2016: Harris competed in training camp with the N.Y. Jets and spent three weeks competing on Dallas' practice squad.

2015: Harris played seven games with Oakland in addition to competing on the club's practice squad... Recorded 12 tackles (9 solo) and one sack (9 yds.)... Made his season-debut at S.D. (10/25)... Posted five solo tackles vs. G.B. (12/20)... Notched his first career sack (9 yds.) at K.C. (1/3).

2014: Selected by Oakland in the seventh round (235th overall) of the 2014 NFL Draft, Harris appeared in one contest with the Raiders after spending the first 16 weeks of the season on the team's practice squad... Made his NFL debut in the season finale at Den. (12/28) and made two tackles (1 solo).

COLLEGE: Harris played three years at Illinois State University after transferring from the University of Wisconsin following his freshman season, seeing action in 33 games (27 starts)... Totaled 173 tackles (72 solo), 14 sacks, one forced fumble, four fumble recoveries, one interception and five passes defensed... Started all 13 games as a senior, earning first-team All-Missouri Valley Football Conference honors after posting 85 tackles (30 solo), seven sacks (38 yds.), one interception, three passes defensed, one forced fumble and three fumble recoveries.

PERSONAL: Harris attended Homestead High School in Mequon, Wisc., where he was a *Milwaukee Journal Sentinel* all-area selection and Area Player of the yYear as a senior... Finished his senior season with 87 tackles, seven sacks, two forced fumbles and one fumble recovery... Shelby Harris was born on Aug. 11, 1991, in Milwaukee.


			HA	RRIS	5′ R	EGU	JLAR :	SEAS	ON	RE	CO	RD			
Year	Club	G	S	UT	Α	TT	S-Yds.	I-Yds.	PD	FF	FR	TD-Int.	TD-FR	S	Pts.
2014	Oakland	1	0	1	1	2	0-0	0-0	0	0	0	0	0	0	0
2015	Oakland	7	0	9	3	12	1-9	0-0	0	0	0	0	0	0	0
2016	NYJ/DAL						P	RACTICE S	QUAD						
2017	Denver	7	1	9	5	14	2-9	0-0	1	0	0	0	0	0	0
CAREE	R TOTALS	15	1	19	9	28	3-19	0-0	1	0	0	0	0	0	0

ADDITIONAL STATISTICS: Blocked a field goal vs. Los Angeles Chargers, 9/11/17.



SHELBY HARRIS' 2017 GAME-BY-GAME

2017 DI	ENVER (3-4)		T.A	CKLE	ES						
Date	Opponent	P/S	UT	Α	TT	S-Yds.	I-Yds.	PD	FF	FR	
Sep 11	vs. LA Chargers*	S	0	2	2	0-0	0-0	0	0	0	
Sep 17	vs. Dallas*	Р	0	1	1	0-0	0-0	0	0	0	
Sep 24	at Buffalo	Р	1	1	2	1-5	0-0	0	0	0	
Oct 1	vs. Oakland*	Р	1	0	1	1-4	0-0	0	0	0	
Oct 15	vs. New York Giants	Р	2	1	3	0-0	0-0	1	0	0	
Oct 22	at LA Chargers	Р	2	0	2	0-0	0-0	0	0	0	
Oct 30	at Kansas Čity	Р	3	0	3	0-0	0-0	0	0	0	
Season 1	Totals	7/1	9	5	14	2-9	0-0	1	0	0	



DE'ANGELO HENDERSON 33

RUNNING BACK

5-7 • 208 • R • COASTAL CAROLINA BORN: Nov. 24, 1992, in Summerville, S.C. HIGH SCHOOL: Summerville (S.C.) High School

Acquired: Draft #6 (219th overall), 2017 NFL YEAR: 1st • YEAR WITH BRONCOS: 1st

NFL GAMES PLAYED/STARTED: 3/0



HENDERSON AT A GLANCE:

ADDITIONAL STATISTICS: Special-teams Tackles-

- A rookie running back who appeared in three games with Denver in 2017.
- Started 39-of-50 games played at Coastal Carolina University, rushing 721 times for 4.635 vards (6.5. avg.) with 58 touchdowns.
- Set an NCAA Division I record by scoring a touchdown in 35 consecutive games (58 total touchdowns), spanning every game he appeared in during the 2014-16 seasons.
- Finished his collegiate career as Coastal Carolina's leading rusher in all major categories. including yards (4,635), attempts (732), rushing scores (58) and 100-yard rushing games (25).
- Selected by the Broncos in the sixth round (219th overall) of the 2017 NFL Draft.

CAREER TRANSACTIONS: Signed by Denver as a draft choice 5/10/17.



2017: Henderson made his NFL debut on special teams vs. LAC (9/11)... Saw action on special teams vs. Dal. (9/17)... Rushed once for one yard on a fake punt and made one special-teams stop at Buf. (9/24)... Was inactive vs. Oak. (10/1), vs. NYG (10/15), at LAC (10/22) and at K.C. (10/30).


COLLEGE: Henderson started 39-of-50 games played at Coastal Carolina University, rushing 721 times for 4.635 yards (6.5, ayg.) with 58 touchdowns... Opened all nine games played at Coastal Carolina University. setting the NCAA Division I record by scoring at least one touchdown in 35 consecutive games (58 total scores)... Rushed 183 times for 1,156 yards (6.3 avg.) with 16 touchdowns in addition to catching 20 passes for 190 yards (9.5 avg.) with two scores... Rushed for more than 100 yards in seven contests, ranking fourth in rushing yards per game (128.4) and fifth in total touchdowns (19) nationally... Started all 12 games, finishing with 222 rushes for 1,346 yards (6.1 avg.) with 16 touchdowns... Added 40 receptions for 403 yards (10.1 avg.) with three touchdowns... Named the Big South Conference Offensive Player of the Year and received recognition on the conference's first team.... Broke the NCAA FCS record for consecutive games with at least one touchdown (26)... Compiled eight 100-yard rushing games... Scored a touchdown in all 14 of his starts in 2014... Posted a career-best 1,534 rushing yards on 234 carries (6.6 avg.) with 20 touchdowns in addition to catching 33 passes for 289 yards (8.8 avg.)... Named First-Team All-Big South after leading the conference in rushing yards per game (109.6), total rushing yards (1,534) and rushing scores (20).

PERSONAL: Henderson was named a finalist for South Carolina's 2010 Mr. Football as a senior at Summerville (S.C.) High School... Voted as the Class 4A Running Back of the Year by the South Carolina Coaches Association, leading the state in rushing yards with 2,345 yards while scoring 27 touchdowns... Finished as his school's all-time leading rusher with 4,661 yards to go along with 53 career touchdowns... De'Angelo Henderson was born on Nov. 24, 1992, in Summerville, S.C.

HENDERSON'S REGULAR SEASON RECORD **RUSHING** RECEIVING **SCORING** Year Club S Yds. Avg. LG TD Yds. Avg. LG TD TD TDr TDp TDrt 2pt Pts. G No. No. Denver 0 1.0 0 0 0 **CAREER TOTALS** 0 1.0

– 2017 (1), TOTAL (1). **DE ANGELO HENDERSON'S 2017 GAME BY GAME**

2017 D	ENVER (3-4)			RU	SHIN	IG			REC	EIVII	NG		SCOR	ING
Date	Opponent	P/S	No.	Yds.	Avg.	LG	TD	No.	Yds.	Avg.	LG	TD	2pt.	Pts.
Sep 11	vs. LA Chargers*	Р	0	0	_	_	0	0	0	_	_	0	0	0
Sep 17	vs. Dallas*	Р	0	0	_	_	0	0	0	_	_	0	0	0
Sep 24	at Buffalo	Р	1	1	1.0	1	0	0	0	_	_	0	0	0
GAMES 4	4-7						IN	ACTIVE						
Season	Totals	3/0	1	1	1.0	1	0	0	0	_	_	0	0	0



JEFF HEUERMAN

TIGHT END

6-5 • 255 • 3RD **Y**R. • **O**HIO **S**TATE **BORN:** Nov. 24, 1992, in Naples, Fla.

HIGH SCHOOL: Barron Collier High School, Naples, Fla.

Acquired: Draft #3 (92nd overall), 2015

NFL Year: 3rd • Year with Broncos: 3rd

NFL GAMES PLAYED/STARTED: 19/5



HEUERMAN AT A GLANCE:

- A third-year tight end who played 19 games (5 starts) with Denver (2016-17) after missing his initial NFL season in 2015 with a knee injury suffered during rookie mini camp.
- Played 51 career games (36 starts) at Ohio State University, totaling 52 receptions for 792 yards (15.2 avg.) with seven touchdowns in four seasons.
- Tallied 17 catches for 207 yards (12.2 avg.) with two touchdowns as a senior team co-captain, helping the Buckeyes to the 2014 College Football Playoff National Championship.
- Selected by the Broncos in the third round (92nd overall) of the 2015 NFL Draft.

CAREER TRANSACTIONS: Signed by Denver as a draft choice 6/4/15.



2017: Heuerman caught one pass for 20 yards vs. LAC (9/11)... Posted one catch for 15 yards vs. Dal. (9/17)... Played at Buf. (9/24)... Started vs. Oak. (10/1)... Recorded two catches for 24 yards (12.0 avg.) and scored his first career touchdown on a 13-yard reception vs. NYG (10/15)... Started at LAC (10/22)... Opened the game and made one catch for 11 yards at K.C. (10/30)/

2016: Heuerman played 12 games (2 starts), catching nine passes for 141 yards (15.7 avg.)... Made his NFL debut and made one catch for 29 yards at Cin. (9/25)... Made two catches for 40 yards (20.0 avg.) vs. N.E. (12/18)... Made his first career start and caught three passes for 32 yards (10.7 avg.) at K.C. (12/25).

2015: Selected in the third round of the 2015 NFL Draft (92nd overall), Heuerman tore his ACL in rookie mini camp and missed the 2015 season.

COLLEGE: Heuerman played 51 career games (36 starts) at Ohio State University, totaling 52 receptions for 792 yards (15.2 avg.) with seven touchdowns in four seasons... Served as one of Ohio State University's co-captains, starting 14-of-15 games played and tallying 17 catches for 207 yards (12.2 avg.) with two touchdowns his senior year... Helped lead the Buckeyes to the College Football Playoff National Championship... Named a second-team All-Big Ten Conference selection and was on the John Mackey Award (nation's top tight end) mid-season watch list... Started all 14 games as a junior, recording career highs in receptions (26), receiving yards (466) and touchdowns (4) while earning All-Big Ten honorable mention honors... Led all Buckeyes receivers with 17.9 yards per reception... Named the Mackey Award Player of the Week following his career-best five-catch, 116-yard receiving outing vs. Purdue (11/2/13).


PERSONAL: Heuerman earned all-conference, all-area and all-district honors as a senior at Barron Collier High School in Naples, Fla... Led Barron Collier to three District 3A titles... Played hockey for eight years and competed on the junior circuit... His father, Paul, was a basketball captain at Michigan and his brother, Mike, played tight end at Notre Dame... Last name is pronounced HIRE-mun... Jeff Heuerman was born on Nov. 24, 1992, in Naples, Fla.

	HE	UEF	RMA	N'S I	REGU	LAF	SEA	SON	REC	ORI)		
				RE	CEIVING					SCOR	ING		
Year Club	G	S	No.	Yds.	Avg.	LG	TD	TD	TDr	TDp	TDrt	2pt	Pts.
2015 Denver				IN.	ijurëd r	ESERVE				•		•	
2016 Denver	12	2	9	141	15.7	31	0	0	0	0	0	0	0
2017 Denver	7	3	5	70	14.0	20	1	1	0	1	0	0	6
CAREER TOTALS	19	5	14	211	15.1	31	1	1	0	1	0	0	6



JEFF HEUERMAN'S 2017 GAME-BY-GAME

2017 DE	ENVER (3-4)		1	REC	EIVIN	IG		SCOR	ING
Date	Opponent	P/S	No.	Yds.	Avg.	LG	TD	2pt.	Pts.
Sep 11	vs. LA Chargers*	Р	1	20	20.0	20	0	0	0
Sep 17	vs. Dallas*	Р	1	15	15.0	15	0	0	0
Sep 24	at Buffalo	Р	0	0	_	_	0	0	0
Oct 1	vs. Oakland*	S	0	0	_	_	0	0	0
Oct 15	vs. New York Giants	Р	2	24	12.0	13t	1	0	6
Oct 22	at LA Chargers	S	0	0	_	_	0	0	0
Oct 30	at Kansas Čity	S	1	11	11.0	11	0	0	0
Season T	otals	7/3	5	70	14.0	20	1	0	6



ANDY JANOVICH

32

FULLBACK



NFL GAMES PLAYED/STARTED: 18/6



JANOVICH AT A GLANCE:

- A second-year fullback who saw action in 17 games (6 starts) with Denver (2016-17), rushing six times for 38 yards (6.3 avg.) with one touchdown and catching seven passes for 58 yards (8.3 avg.).
- Appeared in 50 games (10 starts) for the University of Nebraska, contributing on offense and special teams.
- Led Nebraska with 13 special-teams tackles in 2015, earning honorable mention All-Big Ten Conference accolades.
- Attended Gretna (Neb.) High School, where he was named first-team All-Nebraska by the *Omaha World-Herald* as a linebacker,
- Selected by the Broncos in the sixth round (176th overall) of the 2016 NFL Draft.

CAREER TRANSACTIONS: Signed by Denver as a draft choice 5/12/16.



2017: Janovich started vs. LAC (9/11)... Saw action on offense and special teams vs. Dal. (9/17)... Rushed one time for two yards at Buf. (9/24)... Assisted on one special-teams tackle vs. Oak. (10/1)... Posted one solo special-teams stop vs. NYG (10/15)... Rushed one time for three yards and caught two passes for 14 yards (7.0 avg.) at LAC (10/22)... Notched one special-teams stop at K.C. (10/30).

2016: Selected by the Broncos in the sixth round (176th overall) of the 2016 NFL Draft, Janovich saw action in 11 games (5 starts) before being placed on injured reserve on Dec. 2... Rushed four times for 33 yards (8.3 avg.) with one touchdown and caught five passes for 44 yards (8.8 avg.) vs. Car. (9/8)... Scored on a 28-yard touchdown run on his first NFL carry against the Panthers to became just the third player in franchise history over the last 30 years to score on his first career rushing attempt... Started his first NFL game at Cin. (9/25).

<u>COLLEGE:</u> Janovich appeared in 50 games (10 starts) for the University of Nebraska, contributing on offense at fullback and on various special-teams units... Appeared in 13 games (6 starts) as a senior, finishing with 42 carries for 265 yards (6.3 avg.) with three touchdowns and led the team with 13 special-teams tackles... Totaled 113 yards of offense vs. Southern Miss (9/27)... Saw action in 13 games (2 starts) and caught one pass for 16 yards in 2014... Awarded a scholarship prior to the start of his sophomore season and played 13 games, but did not register any statistics.

PERSONAL: Janovich attended Gretna (Neb.) High School, where he was named first-team All-Nebraska by the *Omaha World-Herald* as a linebacker and was part of the *Lincoln Journal Star's* second-team Super State squad as a senior... Led Gretna to the Nebraska Class B semifinals in his senior campaign, leading the team with 112 tackles and rushing for 799 yards with 18 touchdowns... Selected to play in the Nebraska Shrine Bowl... Enjoyed a perfect record during final two seasons in wrestling, winning the 2012 Class B 220-pound championship with a 46-0 record and 2011 the 189-pound title with a 53-0 record... Majored in management at the University of Nebraska... Named to the Nebraska Scholar-Athlete Honor Roll in the spring of 2013... Andy Janovich was born on May 23, 1993, in Gretna, Neb.

JANOVICH'S REGULAR SEASON RECORD

				RUS	HING				RE	CEIVIN	IG				SCOR	ING		
Year Club	G	S	No.	Yds.	Avg.	LG	TD	No.	Yds.	Avg.	LG	TD	TD	TDr	TDp	TDrt	2pt I	Pts.
2016 Denver	11	5	4	33	8.3	28t	1	5	44	8.8	13	0	1	- 1	Ö	0	0	6
2017 Denver	7	1	2	5	2.5	3	0	2	14	7.0	10	0	0	0	0	0	0	0
CAREER TOTALS	18	6	6	38	6.3	28t	- 1	7	58	8.3	13	0	1	- 1	0	0	0	6

ADDITIONAL STATISTICS: Special-teams tackles — 2016 (2), 2017 (3), TOTAL (5)

JANOVICH'S SINGLE-GAME HIGHS

(Postseason in parentheses)

Rushes — 1, five times, last at Buffalo, 9/24/17. Rushing yards — 28 vs. Carolina, 9/8/16. Longest rush — 28t vs. Carolina, 9/8/16. Rushing touchdowns — 1 vs. Carolina, 9/8/16. Receptions — 1, five times, last vs. Kansas City, 11/27/16. Receiving yards — 13 at Cincinnati, 9/25/16. Longest reception — 13 at Cincinnati, 9/25/16.



ANDY JANOVICH'S 2017 GAME-BY-GAME

2017 D	ENVER (3-4)			RU	SHIN	IG			REC	EIVII	NG		SCOR	ING
Date	Opponent	P/S	No.	Yds.	Avg.	LG	TD	No.	Yds.	Avg.	LG	TD	2pt.	Pts.
Sep 11	vs. LA Chargers*	S	0	0	_	_	0	0	0	_	_	0	0	0
Sep 17	vs. Dallas*	Р	0	0	_	_	0	0	0	_	_	0	0	0
Sep 24	at Buffalo	Р	1	2	2.0	2	0	0	0	_	_	0	0	0
Oct 1	vs. Oakland*	Р	0	0	_	_	0	0	0	_	_	0	0	0
Oct 15	vs. New York Gian	ts P	0	0	_	_	0	0	0	_	_	0	0	0
Oct 22	at LA Chargers	Р	1	3	3.0	3	0	2	14	7.0	10	0	0	0
Oct 30	at Kansas City	Р	0	0	_	_	0	0	0	_	_	0	0	0
Season 7	Totals	7/1	2	5	2.5	3	0	2	14	7.0	10	0	0	0



ZACH KERR

7

DEFENSIVE END

6-2 • 334 • 4TH YR. • DELAWARE

Born: Aug. 29, 1990, in Virginia Beach, Va.

HIGH SCHOOL: Quince Orchard High School, Gaithersburg, Md.

Acquired: Unrestricted Free Agent (Ind.), 2017
NFL YEAR: 4th • YEAR WITH BRONCOS: 1st

NFL GAMES PLAYED/STARTED: 39/8

KERR AT A GLANCE:

- A fourth-year defensive linemen who appeared in 39 games (8 starts) during his first four seasons in the NFL with Indianapolis (2014-16) and Denver (2017).
- Appeared in 12 games (4 starts) with the Colts in 2016, totaling 19 tackles (11 solo), 2.5 sacks (15.5 yds.) and one fumble recovery.
- Earned All-Colonial Athletic Association honors as a junior and senior at the University of Delaware (2012-13) after beginning his collegiate career at the University of Maryland (2009-11).
- Joined the Broncos as an unrestricted free agent (Indianapolis) on March 9, 2017.
- Entered the NFL as a college free agent with Indianapolis on May 11, 2014.

CAREER TRANSACTIONS: Signed by Indianapolis as a college free agent 5/11/14; Signed by Denver 3/9/17.



2017: Kerr was inactive vs. LAC (9/11) and vs. Dal. (9/17)... Assisted on one tackle at Buf. (9/24)... Was inactive vs. Oak. (10/1) and vs. NYG (10/15)... Saw action at LAC (10/22) and at K.C. (10/30).

2016: Kerr played 12 games (4 starts) with Indianapolis, recording 19 tackles (11 solo), 2.5 sacks (15.5 yds.) and one fumble recovery... Totaled a career-high five solo tackles and one sack at Den. (9/18).

2015: Kerr participated in 12 games (4 starts) with the Colts, notching 29 tackles (16 solo) and one pass defensed... Opened the final four games of the season, recording 15 tackles (9 solo) in those contests.

2014: Kerr, who entered the NFL as a college free agent with Indianapolis on May 11, saw action in 12 games as a rookie... Contributed 16 tackles (11 solo), three sacks (6 yds.), one pass defensed and one forced fumble... Produced his first career sack vs. Ten. (9/8)... Posted one sack (4 yds.) and one pass defensed vs. Cin. (10/19).

<u>COLLEGE:</u> Kerr played two seasons at the University of Delaware (2012-13) after beginning his collegiate career at the University of Maryland (2009-11)... Started all 22 games played with the Blue Hens after appearing in 25 contests at Maryland... Finished his senior season at Delaware with 57 tackles (28 solo), 3.5 sacks, four passes defensed and two forced fumbles en route to first-team All-Colonial Athletic Association honors... Earned second-team All-CAA honors as a junior after starting all 11 games and leading a defensive front that ranked second in the conference in rushing defense (134.2 ypg)... Finished his junior season with 27 tackles (15 solo), one sack, one interception and two fumble recoveries... Recorded 23 tackles (8 solo) in his two season at Maryland before sitting out the 2011 season due to NCAA transfer rules.

<u>PERSONAL</u>: Kerr attended Quince Orchard High School in Gaithersburg, Md., and spent one season at Fork Union (Va.) Military Academy before college... Earned all-Met, all-county and all-state honors in both 2006 and 2007... Zach Kerr was born on Aug. 29, 1990, in Virginia Beach, Va.

			KE	RR'	S R	EGU	JLAR S	SEAS	ON	RE	COF	RD			
Year	Club	G	S	UT	Α	TT	S-Yds.	I-Yds.	PD	FF	FR	TD-Int.	TD-FR	S	Pts.
2014	Indianapolis	12	0	11	5	16	3-6	0-0	1	1	0	0	0	0	0
2015	Indianapolis	12	4	16	13	29	0-0	0-0	1	0	0	0	0	0	0
2016	Indianapolis	12	4	11	8	19	2.5-15.5	0-0	0	0	1	0	0	0	0
2017	Denver '	3	0	0	1	1	0-0	0-0	0	0	0	0	0	0	0
CARE	R TOTALS	39	8	38	27	65	5.5-21.5	0-0	2	1	- 1	0	0	0	0



ZACH KERR'S 2017 GAME-BY-GAME

2017 D	ENVER (3-4)		T.A	CKLE	ES						
Date	Opponent	P/S	UT	Α	TT	S-Yds.	I-Yds.	PD	FF	FR	
Sep 11	vs. LA Chargers*					INACTIVE					
Sep 17	vs. Dallas*					INACTIVE					
Sep 24	at Buffalo	Р	0	1	1	0-0	0-0	0	0	0	
Oct 1	vs. Oakland*					INACTIVE					
Oct 15	vs. New York Giants					INACTIVE					
Oct 22	at LA Chargers	Р	0	0	0	0-0	0-0	0	0	0	
Oct 30	at Kansas Čity	Р	0	0	0	0-0	0-0	0	0	0	
Season 1	Totals	3/0	0	1	1	0-0	0-0	0	0	0	



CASEY KREITER

42

LONG SNAPPER

6-1 • 250 • 2ND YR. • IOWA

BORN: Aug. 13, 1990, in DeWitt, Iowa

HIGH SCHOOL: Central High School, DeWitt, Iowa

Acquired: Free Agent, 2016

NFL YEAR: 2nd • YEAR WITH BRONCOS: 2nd

NFL GAMES PLAYED/STARTED: 17/0



KREITER AT A GLANCE:

- A second-year long snapper who appeared in 17 games with Denver in 2016-17 after spending training camp with Dallas in 2014 and 2015.
- Snapped in 40 games for the University of Iowa, earning honorable mention All-Big Ten Conference honors as a senior.
- Joined the Broncos as a free agent on March 17, 2016.
- Entered the NFL with Dallas as a college free agent on May 12, 2014.

CAREER TRANSACTIONS: Signed Dallas as a college free agent 5/12/14; Waived by Dallas 8/26/14; Signed by Dallas 3/17/15; Waived by Dallas 8/31/15; Signed by Denver 4/7/16.



2017: Kreiter snapped vs. LAC (9/11)... Made one special-teams tackle vs. Dal. (9/17)... Snapped at Buf. (9/24), vs. Oak. (10/1), vs. NYG (10/15), at LAC (10/22) and at K.C. (10/30).

2016: Kreiter appeared in 10 games with the Broncos before suffering a season-ending calf injury... Made his NFL debut vs. Car. (9/8)... Snapped and made one special-teams tackle at S.D. (10/13)... Placed on injured reserve on Dec 16.

2015: Kreiter competed with Dallas in training camp and was waived during final roster cutdowns on Aug. 31.

2014: Kreiter spent training camp with Dallas before being waived on Aug. 26.


<u>COLLEGE:</u> Kreiter snapped in 40 games for the University of Iowa, earning honorable mention All-Big Ten Conference honors as a senior... Recorded nine special-teams tackles during his career on punt coverage... Named Academic All-Big Ten in his last three seasons in college.

<u>PERSONAL:</u> Kreiter attended Central High School in DeWitt, Iowa, where he earned first team all-state honors as a senior and second team accolades as a junior... Competed in wrestling, baseball and track and field... Spent his time out of football teaching in Iowa... Casey Kreiter was born on Aug. 13, 1990, in DeWitt, Iowa.

KREITER'S REGULAR SEASON RECORD

Year	Club	G	S
2016	Denver	10	0
2017	Denver	7	0
CARE	ER TOTALS	17	0

ADDITIONAL STATISTICS: Special-teams tackles — 2016 (1), 2017 (1), TOTAL (2)



BRENDAN LANGLEY

CORNERBACK

6-0 • 199 • R • LAMAR

BORN: Oct. 16, 1994, in Marietta, Ga.

HIGH SCHOOL: Carlton J. Kell High School, Marietta, Ga.

Acquired: Draft #3b (101st overall), 2017

NFL YEAR: 1st • YEAR WITH BRONCOS: 1st

NFL GAMES PLAYED/STARTED: 5/0



LANGLEY AT A GLANCE:

- A rookie cornerback who played five games with Denver in 2017.
- Appeared in 22 games (14 starts) in two seasons at Lamar University (2015-16) after beginning his collegiate career at the University of Georgia (2013-14).
- Registered 76 tackles (52 solo), seven interceptions (135 yds.), 27 passes defensed, one forced fumble and one fumble recovery in 31 games played (18 starts) during his collegiate career.
- Named First-Team All-Southland Conference as a defensive back and return specialist following the 2016 season.
- Selected by the Broncos in the third round (101st overall) of the 2017 NFL Draft.

CAREER TRANSACTIONS: Signed by Denver as a draft choice 5/12/17.



2017: Langley made his NFL debut on special teams vs. LAC (9/11)... Was inactive vs. Dal. (9/17) and at Buf. (9/24)... Returned from injury and played special teams vs. Oak. (10/1)... Returned two kickoffs for 75 yards (37.5 avg.) and one punt for six yards vs. NYG (10/15)... Returned three kickoffs for 96 yards (31.0 avg.) with a long of 61 yards at LAC (10/22)... Played on special teams at K.C. (10/30).

COLLEGE: Langley appeared in 22 games (14 starts) in two seasons at Lamar University (2015-16) after beginning his collegiate career at the University of Georgia (2013-14)... Started all 11 games played in 2016 recording 43 tackles (28 solo), six interceptions (49 yds.), 13 passes defensed and one forced fumble... Named First-Team All-Southland Conference as a defensive back and return specialist... Led the Southland Conference and tied for fifth nationally with his six picks... Returned 21 punts for 245 yards (11.7 avg.) with two touchdowns... Played 11 games (3 starts) at wide receiver and cornerback in his first season at Lamar... Finished with 21 tackles (16 solo), one interception returned for a touchdown (86 yds.) and 12 passes defensed... Caught four passes for 51 yards (12.8 avg.) with one touchdown... Did not play during the 2014 season at Georgia... appeared in nine games (4 starts) at Georgia as a true freshman.


<u>PERSONAL:</u> Langley was named the *Marietta Daily Journal* Cobb Defensive Player of the Year following his senior season at Kell High School in Marietta, Ga... Recorded 60 tackles, four interceptions and one fumble recovery while contributing on offense, defense and special teams... Brendan Langley was born on Oct. 16, 1994, in Marietta, Ga.

		L	AN	GLE	Y'S	REC	GULA	R SE	AS	NC	REC	ORD				
Year	Club	G	S	UT	Α	TT	S-Yds.	I-Yds.	Р	D FF	FR	TD-Int.	TD-FF	3	S Pt	s.
2017	Denver	5	0	0	0	0	0-0	0-0)	0 0	0	0	() ()	0
CAREE	R TOTALS	5	0	0	0	0	0-0	0-0	1	0 0	0	0	() (D	0
ΔΠΠΙΤ	TONAL STAT	ISTICS	Punt	raturne	20	17 /1 fo	r 6 varde	6 0 ava	6 (G)	ΤΩΤΔΙ	/1 for 6	varde 6	O ava	6 I G)	Kick	nff

BRENDAN LANGLEY'S 2017 GAME BY GAME

returns — 2017 (5 for 168 yards, 33.6 avg., 61 LG), TOTAL (5 for 168 yards, 33.6 avg., 61 LG).

2017 D	ENVER (3-4)		T.A	CKLE	ES						
Date	Opponent	P/S	UT	Α	TT	S-Yds.	I-Yds.	PD	FF	FR	
Sep 11	vs. LA Chargers*	Р	0	0	0	0-0	0-0	0	0	0	
Sep 17	vs. Dallas*					INACTIVE					
Sep 24	at Buffalo					INACTIVE					
Oct 1	vs. Oakland*	Р	0	0	0	0-0	0-0	0	0	0	
Oct 15	vs. New York Giants	Р	0	0	0	0-0	0-0	0	0	0	
Oct 22	at LA Chargers	Р	0	0	0	0-0	0-0	0	0	0	
Oct 30	at Kansas Čity	Р	0	0	0	0-0	0-0	0	0	0	
Season '	Totals	5/0	0	0	0	0-0	0-0	0	0	0	



CODY LATIMER

WIDE RECEIVER

6-2 • 215 • 4th Yr. • Indiana

BORN: Oct. 10, 1992, in Dayton, Ohio

HIGH SCHOOL: Jefferson Township High School, Dayton, Ohio

Acquired: Draft #2 (56th overall), 2014

NFL YEAR: 4th • YEAR WITH BRONCOS: 4th

NFL GAMES PLAYED/STARTED: 38/2 • POSTSEASON GP/GS: 3/0

LATIMER AT A GLANCE:

- A fourth-year wide receiver who played 38 regular-season games (2 starts) and three postseason contests in his first four seasons with Denver.
- Caught eight passes for 76 yards (9.5 avg.) and made six special-teams tackles in addition to returning eight kickoffs for 200 yards (25.0 avg.) in 2016.
- Totaled two receptions for 23 yards (11.5 avg.) and two kickoff returns for 22 yards (11.0 avg.) during his rookie season in 2014.
- Opened 24-of-32 games at Indiana University and finished his collegiate career ranked seventh in school history in receptions (135) and yards (2,042).
- Made at least one catch in every game played for Indiana, tying for the fourth most 100-yard receiving games (7) by a Hoosier.
- Selected by the Broncos in the second round (56th overall) of the 2014 NFL Draft.

CAREER TRANSACTIONS: Signed by Denver as a draft choice 6/2/14.



2017: Latimer made one special-teams stop on punt coverage vs. LAC (9/11)... Caught two passes for 22 yards (11.0 avg.) vs. Dal. (9/17)... Returned three kickoffs for 81 yards (27.0 avg.) at Buf. (9/24)... Was inactive vs. Oak. (10/1), vs. NYG (10/15) and at LAC (10/22)... Posted two catches for 15 yards (7.5 avg.), returned three kickoffs for 48 yards (16.0 avg.) and made one special-teams tackle at K.C. (10/30).

2016: Latimer caught eight passes for 76 yards (9.5 avg.) and made six special-teams tackles in 12 games played (1 start)... Returned eight kickoffs for 200 yards (25.0 avg.)... Posted two special-teams tackles vs. Car. (9/8)... Caught two passes for 12 yards (6.0 avg.) and made one special-teams stop vs. Ind. (9/18)... Caught one pass for 10 yards and returned three kickoffs for 83 yards (27.7 avg.), including a 46-yard kickoff return, at Cin. (9/25)... Converted a first down on a career-long 16-yard reception on a fake punt at Ten. (12/11)... Returned two kickoffs for 52 yards (26.0 avg.) and made two special-teams tackle vs. N.E. (12/18)... Matched a career-high with three catches for 28 yards (9.3 avg.) vs. Oak. (1/1).

2015: Latimer played 14 regular-season games (1 start) and three postseason contests, making six catches for 59 yards (9.8 avg.) with one touchdown... Caught three passes for 30 yards (10.0 avg.) vs. K.C. (11/15)... Made his first career start and caught two passes for 22 yards (11.0 avg.) with one touchdown at Chi. (11/22)... Recorded a pair of catches for 18 yards (9.0 avg.) in Denver's AFC Divisional Playoff Game vs. Pit. (1/17)... Caught one pass for 13 yards and made two special-teams tackles in the Bronocs' AFC Championship Game vs. N.E. (1/24)... Saw action on offense and special teams in Denver's Super Bowl 50 victory vs. Car. (2/7).

2014: Selected by the Broncos in the second round (56th overall) of the 2014 NFL Draft, Latimer appeared in eight regular-season games as a rookie and totaled two receptions for 23 yards (11.5 avg.) and two kickoff returns for 22 yards (11.0 avg.)... Made his Broncos debut in the season opener vs. Ind. (9/7) and saw action in 10 special-teams plays... Recorded his first career kickoff return (8 yds.) at N.E. (11/2)... Hauled in his first career reception at Oak. (11/9).

<u>COLLEGE:</u> Latimer played 32 games (24 starts) at Indiana University and finished his collegiate career ranked seventh in school history in receptions (135) and yards (2,042)... Made at least one catch in every game played for the Hoosiers, tying for the fourth most 100-yard receiving games (7) at Indiana... Started all 12 games as a senior and led_the team with 72 receptions for 1,096 yards (15.2 avg.) with nine touchdowns... Named a second-team All-Big Ten Conference selection for the second consecutive season and was recognized as Indiana's Anthony Thompson Most Valuable Player.

PERSONAL: Latimer competed at wide receiver and defensive back at Jefferson Township High School in Dayton, Ohio, where he was named a first-team all-conference selection following his senior season... Scored 12 offensive touchdowns, one defensive touchdown and five special-teams touchdowns during his final prep campaign... Latimer's late father, Colby, was a member of the Bowling Green football team in 1986... Raises money for the American Cancer Society by donating proceeds from T-shirt sales on his personal website... Cody Derek Latimer was born on Oct. 10, 1992, in Dayton, Ohio.

LATIMER'S REGULAR SEASON RECORD

			RECEIVING						PUNT RETURNS					KICKOFF RETURNS				
Year	Club	G	S	No.	Yds.	Avg.	LG	TD	No.	Yds.	Avg.	LG	TD	No.	Yds.	Avg.	LG 1	ΓD.
2014	Denver	8	0	2	23	11.5	14	0	0	0	_	_	0	2	22	11.0	14	0
2015	Denver	14	1	6	59	9.8	15	1	0	0	_	_	0	0	27	_	27	0
2016	Denver	12	1	8	76	9.5	16	0	0	0	_	_	0	8	200	25.0	46	0
2017	Denver	4	0	4	37	9.3	13	0	0	0	_	_	0	8	190	23.8	36	0
CAREE	R TOTALS	38	2	20	195	9.8	16	- 1	0	0	_	_	0	18	439	24.4	46	0

ADDITIONAL STATISTICS: Special-teams tackles — 2015 (4), 2016 (6), 2017 (2), TOTAL (12). Special-teams FR — 2017 (1), TOTAL (1). Miscellaneous tackles — 2015 (1), 2016 (1), TOTAL (2). Rushing — 2015 (2 rushes for 1 yard (0.5 avg., 0 TD)), TOTAL (2 rushes for 1 yard (0.5 avg., 0 TD)).

LATIMER'S POSTSEASON RECORD

			RECEIVING					KICKOFF RETURNS					KICKOFF RETURNS				
Year Club	G	S	No.	Yds.	Avg.	LG	TD	No.	Yds.	Avg.	LG '	TD	No. Y	Yds.	Avg.	LG T).
2014 Denver	0	0	0	0	0.0	_	0	0	0	0.0	_	0	0	0	0.0	_	0
2015 Denver	3	0	2	18	9.0	12	0	0	0	0.0	_	0	0	0	0.0	_	0
CAREER TOTALS	3	0	2	18	9.0	12	0	0	0	0.0	_	0	0	0	0.0	_	0

ADDITIONAL STATISTICS: Special-teams tackles — 2015 (2), TOTAL (2).

CODY LATIMER'S 2017 GAME-BY-GAME

2017 DE	ENVER (3-4)			REC	EIVIN	1G		SCOR	ING
Date	Opponent	P/S	No.	Yds.	Avg.	LG	TD	2pt.	Pts.
Sep 11	vs. LA Chargers*	Р	0	0	_	_	0	0	0
Sep 17	vs. Dallas*	Р	2	22	22.0	13	0	0	0
Sep 24	at Buffalo	Р	0	0	_	_	0	0	0
Oct 1	Oct 1 vs. Oakland*				11	VACTI	VE		
Oct 15	vs. New York Giants				11	VACTI	VE		
Oct 22	at LA Chargers				11	VACTI	VE		
Oct 30	at Kansas Čity	Р	2	15	7.5	11	0	0	0
Season T	otals	4/0	4	37	9.3	13	0	0	0



RON LEARY

65

JUARD

6-3 • 320 • 6TH YR. • MEMPHIS

Born: April 29, 1989, in Baton Rouge, La.

HIGH SCHOOL: Southern Lab High School, Baton Rouge, La.

Acquired: Unrestricted Free Agent (Dal.), 2017

NFL Year: 6th • Year with Broncos: 1st

NFL GAMES PLAYED/STARTED: 55/54 • POSTSEASON GP/GS: 3/3

LEARY AT A GLANCE:

- A sixth-year offensive lineman who started 54-of-55 regular-season games and three playoff contests during his first six NFL seasons with Dallas (2012-16) and Denver (2017).
- Appeared in 13 games (12 starts) in 2016, helping Dallas rank second in the NFL in rushing (149.8 ypg) as part of an offensive line that Pro Football Focus ranked No. 1 in both run blocking and pass blocking.
- Did not allow a sack during the 2016 season according to STATS LLC.
- Started 31-of-32 possible regular-season games for the Cowboys from 2013-14 after spending most of his rookie season on the team's practice squad.
- Contributed to Dallas allowing the fourth-fewest sacks (65) in the NFL during the 2013-14 seasons while posting the league's fifth-highest rushing average (4.6) in that span.
- Played 44 games (36 starts) at left tackle and right guard at the University of Memphis, earning second-team All-Conference USA honors as a senior.
- Joined the Broncos as an unrestricted free agent (Dallas) on March 9, 2017.
- Entered the NFL as a college free agent with Dallas on April 30, 2012.

<u>CAREER TRANSACTIONS:</u> Signed by Dallas as a college free agent 4/30/12; Waived by Dallas 8/31/12; Signed by Dallas (practice squad) 9/1/12; Signed by Dallas (active roster) 12/22/12; Signed by Denver as an unrestricted free agent 3/9/17.



2017: Leary started at right guard in his Broncos debut vs. LAC (9/11)... Started at right guard vs. Dal. (9/17), at Buf. (9/24), vs. Oak. (10/1), vs. NYG (10/15), at LAC (10/22) and at K.C. (10/30).

2016: Leary opened 12-of-13 regular-season games and one postseason contest, helping Dallas rank second in the NFL in rushing (149.8 ypg) as part of an offensive line that Pro Football Focus ranked No. 1 in both run blocking and pass blocking... Did not allow a sack according to STATS LLC... Blocked for an offense that ranked fifth in the NFL in total offense (376.7) and scoring (26.3 ppg).

2015: Leary started all four games played for the Cowboys... Battled a groin injury early in the season and started three of the first five games... Was inactive for 10 weeks before opening the team's season finale.

2014: Leary opened all 15 regular-season games and two postseason contests for Dallas, contributing to an offense that ranked in the top-10 in total offense (383.6 ypg), rushing (147.1 ypg) and scoring (29.2 ppg)... Made his postseason debut in Dallas' NFC Wild Card Game vs. Det. (1/4).

2013: Leary started all 16 games at left guard for Dallas after earning the starting job in training camp... Made his NFL debut and first career start vs. NYG (9/8).

2012: Leary, who entered the NFL with Dallas as a college free agent on April 30, spent most of the season on the team's practice squad before being promoted to the active roster for the final two games of the season.

<u>COLLEGE:</u> Leary appeared in 44 games (36 starts) at left tackle and right guard at the University of Memphis, earning second-team All-Conference USA honors as a senior... Was a three-year starter on the offensive line, opening 30 games at left tackle and six at right guard... Selected to the 2008 All-Conference USA Freshman Team after playing in eight-of-13 games at left tackle and right tackle.

PERSONAL: Leary began playing football during his junior year at South Lab High School in Baton Rouge, La., becoming a team captain and first-team All-District 7-1A honoree as a senior... Ron Leary was born on April 29, 1989, in Baton Rouge, La.



LEARY'S REGULAR SEASON RECORD

Year	Club	G	S
2012	Dallas	0	0
2013	Dallas	16	16
2014	Dallas	15	15
2015	Dallas	4	4
2016	Dallas	13	12
2017	Denver	7	7
CARF	FR TOTALS	55	54

ADDITIONAL STATISTICS: Miscellaneous tackles — 2013 (1), 2014 (3), 2017 (2), TOTAL (6). Miscellaneous FR — 2016 (1), TOTAL (1).

LEARY'S POSTSEASON SEASON RECORD

Year	Club	G	S
2014	Dallas	2	2
2016	Dallas	1	1
CARE	R TOTALS	3	3



PAXTON LYNCH

QUARTERBACK

6-7 • 245 • 2ND YR. • MEMPHIS BORN: Feb. 12, 1994, in San Antonio

HIGH SCHOOL: Trinity Christian Academy, Deltona, Fla.

Acquired: Draft #1 (26th overall), 2016

NFL YEAR: 2nd • YEAR WITH BRONCOS: 2nd

NFL GAMES PLAYED/STARTED: 3/2



LYNCH AT A GLANCE:

- A second-year quarterback who played three games (2 starts) as a rookie with Denver in 2016, completing 49-of-83 passes (59.0%) for 497 yards with two touchdowns and one interception.
- Started all 38 games played at the University of Memphis, completing 758-of-1,205 passes (62.9%) for 8,863 yards with 59 touchdowns and 23 interceptions in addition to rushing for 17 scores.
- Finished second in school history in career passing yards (8,863), touchdown passes (59) and completion percentage (62.9).
- Led the Tigers to a 9-4 record as a junior in 2015, completing 296-of-443 passes for 3,776 yards (66.8%) with 28 touchdowns and four interceptions.
- Earned All-American Athletic Conference honors following his final two collegiate seasons.
- Selected by the Broncos in the first round (26th overall) of the 2016 NFL Draft.

CAREER TRANSACTIONS: Signed by Denver as a draft choice 6/9/16.



2017: Lynch was inactive vs. LAC (9/11), vs. Dal. (9/17), at Buf. (9/24), vs. Oak. (10/1), vs. NYG (10/15), at LAC (10/22) and at K.C. (10/30).

2016: Selected by the Broncos in the first round (26th overall) of the 2016 NFL Draft, Lynch played three games (2 starts)... Completed 49-of-83 passes (59.0%) for 497 yards with two touchdowns and one interception the season... Made his NFL debut when he entered the game in the second quarter at T.B. (10/2), finishing 14-of-24 passing (58.3%) for 170 yards with one touchdown (94.1 rtg.)... Made his first career start vs Atl. (10/9) and completed 23-of-35 passes (65.7%) for 223 yards with one touchdown and one interception (81.0 rtg.)... Led his first career win at Jac. (12/4), completing 12-of-24 passes (50.0%) for 104 yards while adding 11 yards rushing on two carries.

<u>COLLEGE:</u> Lynch opened all 38 games played at the University of Memphis, completing 758-of-1,205 passes (62.9%) for 8,863 yards with 59 touchdowns and 23 interceptions in addition to rushing for 17 scores... Started all 13 games in his final collegiate season as a redshirt junior, completing 296-of-443 passes (66.8%) for 3,776 yards with 28 touchdowns and four interceptions... Named one of five finalists for the Johnny Unitas Golden Arm Award and a semifinalist for the Davey O'Brien National Quarterback Award and the 79th Maxwell Award in addition to first-team All-American Conference... Tied an NCAA record for the most touchdown passes (7) in a half in the first half against SMU (11/28/15)... Started all 13 games for the Tigers in 2014, completing 259-of-413 passes (62.7%) for 3,031 yards with 22 touchdown and nine interceptions in addition to rushing for 321 yards and 13 scores... Established a school record for total yards of offense (3,352) while earning AAC second-team honors... Started 12 games as a redshirt freshman, throwing for 2,056 yards on 203-of-349 passing (58.2%) with nine touchdowns and 10 interceptions... Redshirted during his true freshman season at Memphis.

PERSONAL: Lynch played quarterback at Trinity Christian Academy in Deltona, Fla.... Passed for more than 3,000 yards combined during is junior and senior seasons despite missing half of his final season with a knee injury... Threw for 237 yards and three touchdowns in the Central Florida All-Star Game in December of 2011, earning the game's MVP award... Majored in Sports and Leisure Management at the University of Memphis... Earned Tiger 3.0 list recognition for the Fall 2012, Spring 2013 and Spring 2014 semesters... Paxton Lynch was born on Feb. 12, 1994, in San Antonio.

LYNCH'S REGULAR SEASON RECORD

PASSING Year Club Att. Comp. Pct. Yds. Yds./Att. TD % Int. LG Sack/Yds. 2 2 59.0 497 6.0 2.4 1.2 31 9/42 2016 Denver 83 49 79.2 Denver 0 N 0 0/0 0 0 0 0 0/0 2 59.0 2 31 9/42 79.2 **CAREER TOTALS** 3 83 49 497 6.0 2.4 1 1.2


ADDITIONAL STATISTICS: Miscellaneous FR — 2016 (1), TOTAL (1).



PAXTON LYNCH'S 2017 GAME-BY-GAME

2017 DENVER (3-2) PASSING											RUS	HIN	3		
Opponent	P/S	Att.	Comp.	Yds.	Pct.	TD	INT	LG	S/Yds.	Rtg.	Att.	Yds.	Avg.	LG	TD
GAMES 1-7						Ш	NAC	ΓIVE							
Season Totals	0/0	0	0	0	0	0	0	0	0/0	0	0	0	0	0	0

LYNCH PERFORMS AT A H	ligh Level in His F	IRST CAREER START
MOST COMPLETIONS BY A QU	UARTERBACK IN HIS BRONCO	OS STARTING DEBUT
Player	Opponent (Date)	No.
1. Brian Griese	vs. Mia. (9/13/1999)	24
2. Paxton Lynch	vs. Atl. (`10/9/2016)	23
3. Ken Karcher	vs. Hou (10/4/1987)	22
4. Steve DeBerg	at Cin. (11/22/1981)	21
5. Charley Johnson	at Oak. (10/22/1972)	20
Brock Osweiler	at Chi. (11/22/2015)	20 20
Hugh Millen	at LAA (12/11/1994)	20



BRANDON MARSHALL

INSIDE LINEBACKER

6-1 • 250 • 6TH YR. • NEVADA

BORN: Sept. 10, 1989, in Las Vegas

HIGH SCHOOL: Cimarron-Memorial High School, Las Vegas

Acquired: Free Agent, 2013

NFL YEAR: 6th • YEAR WITH BRONCOS: 5th

NFL GAMES PLAYED/STARTED: 54/47 • POSTSEASON GP/GS: 7/4

MARSHALL AT A GLANCE:

- A sixth-year linebacker who played 54 career regular-season games (47 starts) and seven playoff contests (4 starts) during his first six NFL seasons with Jacksonville (2012) and Denver (2013-17).
- Opened all 11 games played for Denver in 2016, registering 52 tackles (39 solo) and three passes defensed.
- Finished second on the Broncos with 101 tackles (76 solo) in 2015 in addition to tallying 1.5 sacks (10.5 yds.), one interception, four passes defensed and two forced fumbles.
- Voted by his teammates as the co-recipient of the 2015 Ed Block Courage Award after coming back from a foot injury to post his second consecutive 100-plus tackle season.
- Selected by the local media as the recipient of the Darrent Williams Good Guy Award in 2015, given annually to the Bronco who best exemplifies Williams' enthusiasm, cooperation and honesty while dealing with members of the press.
- Named a 2015 Broncos Community Ambassador award winner.
- Led the Broncos with 110 tackles (88 solo) in 2014 with that total ranking second in the NFL among first-year defensive starters.
- Spent the majority of the 2013 season on the Broncos' practice squad before being elevated to the active roster and appearing in four games (1 reg. season, 3 postseason).
- Saw action in five games for the Jaguars as a rookie in 2012 and contributed three special-teams tackles for the club.
- Totaled 259 career tackles, including 40 stops for a loss, as a four-year starter at the University of Nevada.
- Joined the Broncos as a practice-squad signee on Sept. 2, 2013.
- Selected by Jacksonville in the fifth round (142nd overall) of the 2012 NFL Draft.

CAREER TRANSACTIONS: Signed by Jacksonville as a draft choice 6/5/12; Waived by Jacksonville 10/27/12; Signed by Jacksonville 10/30/12; Waived by Jacksonville 11/1/12; Signed by Jacksonville (practice squad) 11/5/12; Signed by Jacksonville (active roster) 12/18/12; Waived by Jacksonville 8/30/13; Signed by Denver (practice squad) 9/2/13; Signed by Denver (active roster) 12/24/13.



2017: Marshall led the team with eight tackles (5 solo) vs. LAC (9/11)... Tied for the team lead with seven tackles (6 solo) vs. Dal. (9/17)... Posted a team-tying best 10 tackles (8 solo) and one sack (2 yds.) at Buf. (9/24)... Registered six tackles (3 solo) vs. Oak. (10/1)... Tallied four tackles (1 solo) and one pass defensed vs. NYG (10/15)... Notched seven tackles (3 solo) at LAC (10/22)... Led the team with eight tackles (7 solo) at K.C. (10/30).

2016: Marshall started all 11 games played, finishing with 49 tackles (37 solo) and three passes defensed... Recorded six solo tackles vs. Car. (9/8)... Totaled four solo stops and one pass defensed vs. Ind. (9/18)... Led the team with nine tackles (4 solo) at Cin. (9/25)... Finished with six tackles (4 solo) and one pass defensed vs. K.C. (11/27)... Was inactive the final four games of the season with an injury.

2015: Marshall started all 16 regular-season games and all three postseason contests, totaling 100-plus tackles (101) for the second consecutive season and adding 1.5 sacks (10.5 yds.), one interception, four passes defensed and two forced fumbles... Teamed with ILB Danny Trevathan to become the first pair of Broncos since 2009 with 100-plus tackles each in a single season... Registered 14 tackles (9 solo), two passes defensed and one forced fumble in three postseason games... Made five tackles (4 solo) and forced a fumble that led to CB Bradley Roby's 21-yard game-winning fumble return with 0:27 remaining at K.C. (9/17)... Led the team with 12 tackles (11 solo) at Det. (9/27)... Picked off Steelers QB Ben Roethlisberger in the fourth quarter at Pit. (12/20)... Notched four tackles (3 solo) and one pass defensed in Denver's AFC Divisional Playoff Game vs. Pit. (1/17)... Posted five tackles (4 solo), one pass defensed and one forced fumble in Denver's AFC Championship Game vs. N.E. (1/24)... Tallied five tackles (2 solo) in Denver's Super Bowl 50 victory vs. Car. (2/7).

2014: Marshall played in 14 regular-season games (13 starts), totaling a team-high 110 tackles (88 solo), two sacks (17 yds.), one interception (0 yds.), nine passes defensed, one forced fumble and two special-teams stops... Racked up the second-most defensive stops by an NFL player in his first year as a starter in 2014... Totaled a career-best 15 tackles (13 solo) at Stl. (11/16)... Led the team with nine solo tackles vs. Buf. (12/7) and swatted down a career-high three passes defensed to become just the sixth player in the NFL in 2014 to post at least nine tackles and three passes defensed in a single game... Notched his first career sack vs. K.C. (9/14)... Recorded his first career interception vs. Buf. (12/7)... Missed the final two games of the regular season with a foot injury before returning to start in Denver's AFC Divisional Playoff Game vs. Ind (1/11).

2013: Marshall spent the first 16 weeks of the 2013 season on Denver's practice squad after being waived by Jacksonville... Signed to the Broncos' active roster Dec. 24... Appeared in Denver's regular-season finale as well as all three playoff contests... Made his first career defensive tackle to go along with a special-teams stop at Oak. (12/29)... Contributed one special-teams tackle in Super Bowl XLVIII vs. Sea. (2/2).

2012: Selected by Jacksonville in the fifth round (142nd overall) of the 2012 NFL Draft, Marshall saw action in four of the team's first six games as a rookie before splitting time on the Jaguars' practice squad and active roster during the second half of the season... Posted three special-teams tackles.

<u>COLLEGE:</u> Marshall recorded 259 tackles (145 solo), 40 tackles for a loss, six sacks, three interceptions, seven fumble recoveries and three forced fumbles as a four-year starter at the University of Nevada... Made 102 tackles with 10 tackles for a loss as a senior to earn second-team All-Western Athletic Conference honors from Phil Steele Publications.

PERSONAL: Marshall played linebacker, running back and tight end at Cimarron-Memorial High School in Las Vegas, earning first-team All-Sunset Conference and second-team all-state as a senior... Finished his prep career with 68 tackles, 13 sacks, 57 quarterback pressures, four fumble recoveries and 10 offensive touchdowns... Received the 2017 Courage Award from the Harvard Graduate School of Education's Alumni of Color... Partnered with the Rose Andom Center in December 2014 to host a clothing drive benefiting survivors of domestic violence... Participated in the teams' Hometown Huddle event in 2014, the Broncos' annual Play 60 event for the 16 branches of Boys & Girls Clubs of Metro Denver... Brandon Markieth Marshall was born on Sept 10, 1989, in Las Vegas.

		M	AR	SHA	LL'S	S RI	EGULA	R SE	ASC	N	REC	ORD			
Year	Club	G	S	UT	Α	TT	S-Yds.	I-Yds.	PD	FF	FR	TD-Int.	TD-FR	S	Pts.
2012	Jacksonville	5	0	0	0	0	0-0	0-0	0	0	0	0	0	0	0
2013	Denver	1	0	1	0	1	0-0	0-0	0	0	0	0	0	0	0
2014	Denver	14	13	88	22	110	2-17	1-0	9	1	0	0	0	0	0
2015	Denver	16	16	76	25	101	1.5-10.5	1-0	3	2	0	0	0	0	0
2016	Denver	11	11	39	13	52	0-0	0-0	3	0	0	0	0	0	0
2017	Denver	7	7	33	17	50	1-2	0-0	1	0	0	0	0	0	0
CARE	R TOTALS	54	47	237	77	314	4.5-29.5	2-0	16	3	0	0	0	0	0
BRON	COS TOTALS	49	47	237	77	314	4.5-29.5	2-0	16	3	0	0	0	0	0

	MARSHALL'S POSTSEASON RECORD													
Year Club	G	S	UT	Α	TT	S-Yds.	I-Yds.	PD	FF	FR	TD-Int.	TD-FR	S	Pts.
2013 Denver	3	0	0	0	0	0-0	0-0	0	0	0	0	0	0	0
2014 Denver	1	1	4	2	6	0-0	0-0	0	0	0	0	0	0	0
2015 Denver	3	3	9	5	14	0-0	0-0	2	1	0	0	0	0	0
CAREER TOTALS	7	4	13	7	20	0-0	0-0	2	1	0	0	0	0	0

ADDITIONAL STATISTICS: Special-teams tackles — 2012 (3), 2013 (1), 2014 (2), 2015 (1), TOTAL (7).

ADDITIONAL STATISTICS: Special-teams tackles — 2013 (1), TOTAL (1).

MARSHALL'S SINGLE GAME HIGHS

(Postseason in parentheses)

Tackles — 15, at St. Louis, 11/16/14 (6 vs. Indianapolis, 1/11/15). **Sacks** — 1, 4x, last at Buffalo, 9/24/17 (none). **Sack yards** — 12 at Kansas City, 11/30/14 (none). **Interceptions** — 1, twice, last at Pittsburgh, 12/20/15 (none). **Passes defensed** — 3 vs. Buffalo, 12/7/14 (1, twice, last vs. New England, 1/24/16). **Forced fumbles** — 1, three times, last vs. Green Bay, 11/1/15 (1 vs. New England, 1/24/16). **Special-teams tackles** — 1, seven times, last vs. Oakland, 12/13/15 (1 vs. Seattle, 2/2/14).

BRANDON MARSHALL'S 2017 BY-GAME

2017 D	ENVER (3-4)		T.	ACKLE	ES						
Date	Opponent	P/S	UT	Α	TT	S-Yds.	I-Yds.	PD	FF	FR	
Sep 11	vs. LA Chargers*	S	5	3	8	0-0	0-0	0	0	0	
Sep 17	vs. Dallas*	S	6	1	7	0-0	0-0	0	0	0	
Sep 24	at Buffalo	S	8	2	10	1-2	0-0	0	0	0	
Oct 1	vs. Oakland*	S	3	3	6	0-0	0-0	0	0	0	
Oct 15	vs. New York Giants	S	1	3	4	0-0	0-0	1	0	0	
Oct 22	at LA Chargers	S	3	4	7	0-0	0-0	0	0	0	
Oct 30	at Kansas Čity	S	7	1	8	0-0	0-0	0	0	0	
Season 7	Totals	7/7	33	17	50	1-2	0-0	1	0	0	



CONNOR McGOVERN

GUARD / CENTER

6-4 • 306 • 2ND YR • MISSOURI BORN: April 27, 1993, in Fargo, N.D.

HIGH SCHOOL: Shanley High School, Fargo, N.D.

ACQUIRED: Draft #5 (144th overall), 2016

NFL YEAR: 2nd • YEAR WITH BRONCOS: 2nd

NFL GAMES PLAYED/STARTED: 6/0



McGOVERN AT A GLANCE:

- A second-year offensive lineman who appeared in six games in 2017 after spending his entire rookie season on Denver's active roster.
- Appeared in 49 games (40 starts) for the University of Missouri, helping the team to two SEC East Division Championships.
- Attended Shanley High School in Fargo, N.D., where he led his school to two state titles and was named the North Dakota Gatorade Player of the Year.
- Selected by the Broncos in the fifth round (144th overall) of the 2016 NFL Draft.

CAREER TRANSACTIONS: Signed by Denver as a draft choice 5/13/16.



2017: McGovern made his NFL debut vs. LAC (9/11)... Saw action on offense and special teams vs. Dal. (9/17) and at Buf. (9/24)... Contributed on special teams vs. Oak. (10/1) and vs. NYG (10/15)... Was active but did not play at LAC (10/22)... Played on offense and special teams at K.C. (10/30).


2016: Selected by the Broncos in the fifth round (144th overall) of the 2016 NFL Draft, McGovern was on Denver's active roster for the entire season but did not see any game action.

COLLEGE: McGovern appeared in 49 games (40 starts) for the University of Missouri, helping the team to two Southeast Conference East Division Championships... Started all 12 games at left tackle as a senior... Set school weight-room records in the squat (690 pounds for five repetitions)... Opened all 14 games as a junior, starting the first four games at right tackle before switching back to right guard for the final 10 contests... Contributed to the team's second consecutive SEC East Championship... Started all 14 games for the Tigers at right guard as a sophomore, playing a role in an offense that ranked 16th nationally in total offense (490.7 ypg) and 13th in scoring (39.1 ppg)... Helped the team to its first-ever SEC East title... Appeared in nine contests as a true freshman, seeing action at guard and on kick protection units.

PERSONAL: McGovern was named the North Dakota Gatorade Player of the Year as a senior after helping Shanley High School in Fargo, N.D., to its second consecutive state championship... Earned first-team all-state honors on offense as a senior in addition to all-state accolades on offense and defense his junior campaign... Racked up 89 tackles, three sacks and two forced fumbles on defense as a senior, while notching 49 stops and three sacks as a junior... Lettered in weightlifting and wrestling for two seasons... Connor McGovern was born on April 27, 1993, in Fargo, N.D.

MCGOVERN'S REGULAR SEASON RECORD

Year	Club	G	S
2016	Denver	0	(
2017	Denver	6	(
CARE	ER TOTALS	6	(



ISAIAH MCKENZIE

84

WIDE RECEIVER



HIGH SCHOOL: American Heritage High School, Miami

Acquired: Draft #5b (172nd overall), 2017

NFL YEAR: 1st • YEAR WITH BRONCOS: 1st

NFL GAMES PLAYED/STARTED: 6/0



MCKENZIE AT A GLANCE:

- A rookie wide receiver and return specialist who returned 18 punts for 142 yards (7.9 avg.) as a rookie with Denver in 2017.
- Appeared in 35 games (11 starts) in three seasons at the University of Georgia (2014-16).
- Totaled 60 receptions for 823 yards (14.4 avg.) with seven touchdowns while also adding 37 carries for 329 yards (8.9 avg.) with four touchdowns during his collegiate career.
- Scored 17 total touchdowns in his collegiate career, finishing as Georgia's all-time record holder in punt return touchdowns (5) and total return touchdowns (6).
- Led the team with 44 receptions for 663 yards (14.4 avg.) with seven touchdowns in 2016 while adding 19 rushes for 134 yards (7.1 avg.) with two scores.
- Selected by the Broncos in the fifth round (172nd overall) of the 2017 NFL Draft.

CAREER TRANSACTIONS: Signed by Denver as a draft choice 5/8/17.



2017: McKenzie returned three punts for 48 yards (16.0 avg.) in his NFL debut vs. LAC (9/11)... Returned two punts for 20 yards (10.0 avg.) vs. Dal. (9/17)... Brought back one punt for 16 yards and had one rush for four yards at Buf. (9/24)... Returned five punts for 38 yards (7.6 avg.) vs. Oak. (10/1)... Returned three punts for 17 yards and had one catch vs. NYG (10/15) before leaving with an ankle injury... Was inactive at LAC (10/22)... Returned four punts for three yards and one kickoff for 21 yards at K.C. (10/30).


<u>COLLEGE:</u> McKenzie played 35 games (11 starts) in three seasons at the University of Georgia (2014-16)... Appeared in 13 games (4 starts), finishing as UGA's leading receiver with 44 receptions for 663 yards (14.4 avg.) with seven touchdowns... Returned 23 punts for 245 yards (10.7 avg.) with one touchdowns... Set the school record for career punt return touchdowns (5) and overall return touchdowns (6)... Played all 12 games as a true freshman, matching the school record for punt return touchdowns (2) and total return touchdowns (3) in a single season.

<u>PERSONAL:</u> McKenzie attended American Heritage High School in Miami, where he was named to the *Orlando Sentinel* Florida Top 100... Finished his senior season with 41 receptions for 892 yards and seven touchdowns while rushing 22 times for 251 yards and seven touchdowns... Isaiah McKenzie was born on April 9, 1995, in Miami.

	MCKENZIE'S REGULAR SEASON RECORD																	
RECEIVING RUSHING PUNT RETURNS																		
Year Club	G	S	No.	Yds.	Avg.	LG	TD	No.	Yds.	Avg.	LG	TD	No.	Yds.	Avg.	LG	TD	
2017 Denver	6	0	1	0	0.0	0	0	1	4	4.0	4	0	18	142	7.9	31	0	
CAREER TOTALS 6 0 1 0 0.0 0 0 1 4 4.0 4 0 18 142 7.9 31 0																		

ISAIAH MCKENZIE'S 2017 GAME-BY-GAME

					-									
2017 D	ENVER (3-4)			RE	CEIVI	NG		P	UNT	RETU	JRNS	;	SCOR	ING
Date	Opponent	P/S	No.	Yds.	Avg.	LG	TD	No.	Yds.	Avg.	LG	TD	2pt.	Pts.
Sep 11	vs. LA Chargers*	P	0	0	_	_	0	3	48	16.0	31	0	. 0	0
Sep 17	vs. Dallas*	Р	0	0	_	_	0	2	20	10.0	20	0	0	0
Sep 24	at Buffalo	Р	0	0	_	_	0	1	16	16.0	16	0	0	0
Oct 1	vs. Oakland*	Р	0	0	_	_	0	5	38	7.6	29	0	0	0
Oct 15	vs. New York Giant	ts P	1	0	0.0	0	0	3	17	5.7	10	0	0	0
Oct 22	at LA Chargers						IN	IACTIVE						
Oct 30	at Kansas City	Р	0	0	_	_	0	4	3	8.0	3	0	0	0
Season '	Totals	6/0	1	0	0.0	0	0	18	142	7.9	31	0	0	0



BRANDON McManus

KICKER

6-3 • 201 • 4TH YR. • TEMPLE BORN: July 25, 1991, in Philadelphia

HIGH SCHOOL: North Penn High School, Lansdale, Pa.

Acquired: Free Agent, 2014

NFL YEAR: 4th • YEAR WITH BRONCOS: 4th

NFL GAMES PLAYED/STARTED: 54/0 • POSTSEASON GP/GS: 4/0

McManus at a glance:

- A fourth-year kicker who has seen action in 54 regular-season games and four postseason contests for Denver (2014-17), making 78-of-97 career field goals (80.4%).
- Owns Denver's second-highest overall (regular season + postseason) field goal percentage, connecting on 88-of-107 attempts (82.2 pct.)
- Connected on 29-of 34 field goals (85.3%) in 2016, including three from 50-plus yards, in addition to converting 32-of-33 extra point attempts (97.0%).
- Finished the 2015 season tied for third in franchise history with 30 made field goals and ranked fourth in the NFL with a kickoff touchback percentage of 70.5.
- Named AFC Special Teams Player of the Month (October, 2015) after converting 10-of-11 field goals, including the first two game-winning kicks of his career.
- Totaled the second-most made field goals all-time in a single postseason (10-for-10) in 2015.
- Competed in the preseason with Indianapolis as a rookie in 2013 and with the N.Y. Giants in 2014 before being acquired by Denver in a trade.
- Received the 2012 College Football Performance Awards Specialist Trophy as the nation's best overall kicker following his senior year at Temple University.
- Holds Temple career records for points scored (338), field goals made (60) and punting average (45.4).
- Joined the Broncos on Aug. 26, 2014, in a trade with the N.Y. Giants in exchange for a seventh-round draft choice.

<u>CAREER TRANSACTIONS:</u> Signed by Indianapolis as a college free agent 4/30/13; Waived by Indianapolis 8/26/13; Signed to a future contract by N.Y. Giants on 1/2/14; Traded to Denver 8/26/14; Waived by Denver 11/25/14; Signed by Denver (practice squad) 12/4/14; Signed by Denver (active roster) 12/6/14.



2017: McManus finished 1-of-2 on field goal attempts and made all three extra points vs. LAC (9/11)... Connected on all six extra point attempts vs. Dal. (9/17)... Made all three field goal (38, 35, 28) and one extra point attempts at Buf. (9/24)... Finished with three made field goals on four attempts vs. Oak. (10/1)... Made one field goal (28 yds.) and one extra point vs. NYG (10/15)... Did not attempt a kick at LAC (10/22)... Made both field goal attempts (27, 3\$) and one extra point at K.C. (10/30).

2016: McManus connected on 29 field goals—three from 50-plus yards—on 34 attempts (85.3%) and on 32-of-33 extra point attempts (97.0%)... Finished 4-of-5 on field goals (23, 43, 33, 35) vs. Ind. (9/18)... Kicked three field goals (35, 46, 45) vs. Atl. (10/9)... Kicked two field goals—including a 55-yard field goal as time expired in the first half—at Oak. (11/6)... Connected on 3-of-4 field goal attempts—including his seventh career 50-yard field goal to give him third most in team history—and made a special-teams stop at N.O. (11/13)... Surpassed 300 points in his career against N.E. to become the 12th player (sixth fastest) in team history to reach that mark... Kicked a 52-yard field goal in the second quarter—his third 50-yard field goal of the season—in addition to running six yards on a fake field goal attempt at K.C. (12/25).

2015: McManus tied for third in franchise history with 30 made field goals (35 attempts), including three game-winning kicks, and added 35 extra points (36 attempts) for 125 total points... Totaled 55 touchbacks on 78 kickoffs for the league's fourth-best percentage (70.5)... Was a perfect 10-for-10 on field goals in Denver's

McManus the Most Accurate Kicker in Team History

BEST OVERALL (REG. SEASON + POSTSEASON) FIELD GOAL PERCENTAGE, BRONCOS HISTORY

	Player	FGM	FGA	PCT.
1.	Matt Prater	150	181	82.9
2.	Brandon McManus	88	107	82.2
3.	Jason Elam	410	508	80.7
4.	David Treadwell	106	138	76.8
5.	Rich Karlis	149	211	70.6

three postseason games to represent the second-most made field goals all-time in a single postseason... Began the season with 13 consecutive field goals, which tied for second in Broncos history to start a season... Was a perfect 4-for-4 (57, 56, 43, 33) vs. Bal. (9/13), becoming the second kicker in NFL history to convert two field goals of 56 yards or longer in the same game... Named AFC Special Teams Player for the Month for October after connecting on 10-of-11 field goals, including the first two game-winning kicks of his career... Kicked the game-winning 37-yard field goal on the first possession of overtime vs. Cin. (12/28)... Tied an NFL postseason record with five made field goals (28, 41, 51, 41, 45) in Denver's AFC Divisional Playoff Game vs. Pit. (1/17)... Tied K Matt Prater with his seventh made field goal of the season (including postseason) from 50-plus yards, connecting on both of his attempts (52, 31) in Denver's AFC Championship Game vs. N.E. (1/24)... Drilled three field goals (34, 33, 30) in Denver's Super Bowl 50 victory vs. Car. (2/7).

2014: McManus, who spent the preseason with the N.Y. Giants before being traded to Denver on Aug. 26, appeared in 15 regular-season games and one playoff contests for the Broncos... Connected on 9-of-13 (.692) field goals and converted all 41 PATs in addition to ranking fourth in the NFL in touchback percentage (70.3 / 64-of-91)... Waived on Nov. 25 before being signed back to the active roster on Dec. 6 to handle kickoff duties for the remainder of the season.

2013: McManus, who entered the NFL with Indianapolis as a college free agent, competed with the Colts during the preseason before being waived on Aug. 26.

COLLEGE: McManus holds Temple University career records for points scored (338), field goals made (60) and attempted (83) and punting average (45.4)... Named the recipient of the 2012 College Football Performance Awards Specialist Trophy as the nation's best overall kicker after converting 14-of-17 field goals and 32-of-33 extra point tries for 74 points... Punted 54 times for 2,433 yards (45.1 avg.), including 15 kicks of 50-plus yards as a senior... Earned All-Big East first-team honors as a punter and was a second-team choice as a kicker.

PERSONAL: McManus was a four-year letterwinner as a kicker and punter at North Penn High School in Lansdale, Pa.... Selected to play in the 2009 Big 33 All-Star Game... Named a first-team All-Suburban One Conference selection and a first-team *Times-Herald* All-Area pick as a senior... Scored 229 career points and helped his team win district championships in 2005 and 2008 and conference titles in 2006 and 2008... Majored in biology/pre-med at Temple... Co-founded the Anti Bully Squad to create a permanent solution to bullying through education, advocation, awareness and prevention.... Brandon Tyler McManus was born on July 25, 1991, in Philadelphia.

MCMANUS' REGULAR SEASON RECORD

FIELD GOALS										PATs					
Year Club	G	1-19	20-29	30-39	40-49	50-59	60+	TOTAL	Pct.	Md./Att.	Pct.	Pts.			
2014 Denver	15	0/0	5/5	2/3	2/3	0/2	0/0	9/13	.692	41/41	1.000	68			
2015 Denver	16	0/0	12/12	8/8	5/8	5/7	0/0	30/35	.857	35/36	.972	125			
2016 Denver	16	0/0	9/9	10/10	7/9	3/5	0/1	29/34	.853	32/33	.970	119			
2017 Denver	7	0/0	5/6	4/5	1/2	0/2	0/0	10/15	.667	13/13	1.000	43			
CAREER TOTALS	54	0/0	31/32	24/26	15/22	8/17	0/1	78/97	.804	121/123	.984	355			

ADDITIONAL STATISTICS: Kickoffs — 2014 (91 for 5,981 yards, 65.7 avg., 64 TBs), 2015 (78 for 5,012 yards, 64.3 avg., 55 TBs), 2016 (75 for 4,776 yards, 63.7 avg., 50 TBs), 2017 (29 for 1,824 yards, 62.9 avg., 20 TBs), TOTAL (273 for 17,593 yards, 64.4 avg., 189 TBs). Punts — 2015 (1 for 41 yards, 41.0 avg., 1 TB), TOTAL (1 for 41 yards, 41.0 avg., 1 TB). Special-Teams Tackle— 2016 (3), TOTAL (3). Carried one time for 6 yards at K.C. (12/25/16).

MCMANUS' POSTSEASON RECORD

FIELD GOALS										PATs				
Year Club	G	1-19	20-29	30-39	40-49	50-59	60+	TOTAL	Pct.	Md./Att.	Pct.	Pts.		
2014 Denver	1	0/0	0/0	0/0	0/0	0/0	0/0	0/0	.000	0/0	0.0	0		
2015 Denver	3	0/0	1/1	4/4	3/3	2/2	0/0	10/10	1.000	3/3	100.0	33		
CAREER TOTALS	4	0/0	1/1	4/4	3/3	2/2	0/0	10/10	1.000	3/3	100.0	33		

ADDITIONAL STATISTICS: Kickoffs — 2014 (4 for 235 yards, 58.8 avg., 2 TBs), 2015 (17 for 1,102 yards, 64.8 avg., 14 TBs), TOTAL (21 for 1,337 yards, 63.7 avg., 16 TBs).

MCMANUS' SINGLE-GAME HIGHS

(Postseason in parentheses)

Field goals made — 4, four times, last vs. Indianapolis, 9/18/16 (5 vs. Pittsburgh, 1/17/16). **Field goals attempted** — 5, three times, last vs. Indianapolis, 9/18/16 (5 vs. Pittsburgh, 1/17/16). **Longest field goal made** — 57 vs. Baltimore, 9/13/15 (52 vs. New England, 1/24/16). **PATS made** — 6, twice, last vs. Dallas, 9/17/17 (2 vs. New England, 1/24/16). **Points scored** — 14, twice, last vs. Indianapolis, 9/18/16 (15 vs. Pittsburgh, 1/17/16).

MCMANUS' GAME-WINNING KICKS (3)

Date	Opponent	Down/Tied	Distance	Time Left	Drive/T.O.P.
10/4/15	vs. Minnesota	20-20, 4th	39 yards	1:51. 4th	9-55-3:20
10/18/15	at Cleveland	23-23, OT	34 yards	4:56, OT	13-72-6:42
12/28/15	vs. Cincinnati	17-17. OT	37 vards	10:00. OT	14-61-5:00



BRANDON McMANUS' 2017 GAME-BY-GAME

2017	ENVER (3-4)			F		PATs							
Date	Opponent	P/S	10-19	20-29	30-39	40-49	50-59	60+	TOTAL	Pct.	Md./Att.	Pct.	Pts.
Sep 11	vs. LA Chargers*	Ρ	0/0	1/1	0/0	0/0	0/1	0/0	1/2	.500	3/3	1.000	6
Sep 17	vs. Dallas*	Ρ	0/0	0/0	0/0	0/1	0/0	0/0	0/1	.000	6/6	1.000	6
Sep 24	at Buffalo	Ρ	0/0	1/1	2/2	0/0	0/0	0/0	3/3	1.000	1/1	1.000	10
Oct 1	vs. Oakland*	Ρ	0/0	1/2	1/1	1/1	0/0	0/0	3/4	.750	1/1	1.000	10
Oct 15	vs. New York Gian	ts P	0/0	1/1	0/1	0/0	0/1	0/0	1/3	.333	1/1	1.000	4
Oct 22	at LA Chargers	Ρ	0/0	0/0	0/0	0/0	0/0	0/0	0/0	_	0/0	_	0
Oct 30	at Kansas City	Ρ	0/0	1/1	1/1	0/0	0/0	0/0	2/2	1.000	1/1	1.000	7
Season	Totals	7/0	0/0	5/6	4/5	1/2	0/2	0/0	10/15	.667	13/13	1.000	43



VON MILLER

OUTSIDE LINEBACKER

58's TROPHY CASE

All-Pro (First Team) (3) 2012, 15-16

All-Pro (Second Team) (2) 2011, '14

Super Bowl 50 MVP 2015

NFL Defensive Rookie of the Year. . . . 2011

6-3 • 250 • 7th Yr. • Texas A&M BORN: March 26, 1989, in DeSoto, Texas HIGH SCHOOL: DeSoto (Texas) High School Acquired: Draft #1 (2nd overall), 2011 NFL YEAR: 7th • YEAR WITH BRONCOS: 7th

NFL Games Played/Started: 95/95 • Postseason GP/GS: 7/7



MILLER AT A GLANCE:

- A seventh-year linebacker and five-time Associated Press All-Pro selection who has totaled 372 tackles (290 solo), 80.5 sacks (505 yds.), one interception, 14 passes defensed, 19 forced fumbles and five fumble recoveries in his first six seasons with Denver.
- Became the second-fastest player to reach 80 career quarterback takedowns (94 games) since sacks became an official statistic in 1982.
- Received All-Pro recognition from the Associated Press in five of his six NFL seasons—including first-
- team designations in 2012. '15 and '16—becoming the ninth player in team history with three

or more first-team honors. Earned Pro Bowl honors in five of his first six seasons (2011-12, 14-16), joining Ring of Fame

- safety Steve Atwater and cornerback Champ Bailey as the only players in team history to make five Pro Bowls in their first six years with the team.
- Ranked second in the league with 13.5 sacks (65.0 vds.) and finished with a career-best 78 tackles (62 solo) in 2016 to finish as runner up for NFL Defensive Player of the Year for the second time in his career.
- Named MVP of Super Bowl 50—the 10th defensive player to earn the honor—after posting 2.5 sacks (27 vds.) and forcing two fumbles that led to touchdowns in Denver's 24-10 win against Carolina.
- Ranks second in NFL history (since 1982) in sacks per game (0.86) among players appearing in at least 40 contests.
- Owns the most seasons (6) with double-digit sack totals in Broncos history.
- Led the league with five sacks (31 vds.) in addition to posting 12 tackles (9 solo) in September 2016, earning AFC Defensive Player of the Month honors for his efforts.
- Named AFC Defensive Player of the Month for October 2014 after leading all NFL players in sacks (7) and tackles for a loss (10).
- Voted as runner-up for the NFL Defensive Player of the Year in 2012, setting a Broncos single-season record with 18.5 sacks and finishing the year also ranked in the NFL's Top 5 in quarterback knockdowns (27), tackles for a loss (28) and forced fumbles (6).
- Joined former Broncos teammate DeMarcus Ware (Dal., 2008) in 2012 as the only two players since at least 1994 with 15 sacks, 25 tackles for a loss and five forced fumbles in a single season.
- Won AFC Defensive Player of the Month honors after leading the conference with eight sacks and 10 tackles for a loss in November 2012.
- Named NFL Defensive Rookie of the Year and a Pro Bowl starter in 2011 after tying the franchise rookie sack record (11.5).
- Became just the second player in Broncos history (K David Treadwell, 1989) to be selected to the Pro Bowl as a rookie.
- Earned AFC Player of the Week honors on three occasions (Week 11—2011; Week 11—2012; Week 2—2016).
- Posted 27.5 sacks in 26 starts over his last two seasons at Texas A&M University and won the Butkus Award (nation's best linebacker) in addition to being named a consensus All-American as a senior in 2010.
- Finished his collegiate career with 33 sacks (fourth in school history) and 50.5 tackles for a



MOST SACKS THROUGH	FIRST SIX S	<u>SEASONS</u>		MOST SACKS I	PER GAM	E (MIN. 50	GP)
Player	GP	Sk.		Player	GP	Sk.	Sk./G
 Reggie White, Phi. 	88	95.0	1.	J.J. Watt	84	76.0	0.90
2. DeMarcus Ware, Dal.	96	80.0	2.	Von Miller	95	80.5	0.85
3. Derrick Thomas, K.C.	95	88.0	3.	Reggie White	232	198.0	0.85
4. Bruce Smith, Buf.	88	76.5	4.	Mark Gastineau	89	74.0	0.83
5. J.J. Watt, Hou.	83	76.0	5.	Justin Houston	83	67.5	0.81
6. Von Miller, Den.	88	73.5	1				

loss in 47 games played (30 starts).

• Selected by the Broncos in the first round (2nd overall) of the 2011 NFL Draft.

CAREER TRANSACTIONS: Signed by Denver as a draft choice 7/29/11.



2017: Miller had four solo tackles vs. LAC (9/11)... Sacked Dak Prescott twice for 10 yards—to move into third place on the Broncos' all-time sack list (75.5)—and notched one pass defensed vs. Dal. (9/17)... Recorded six solo tackles and one sack (7 yds.) at Buf. (9/27)... Posted two solo tackles and sacked EJ Manuel for seven yards vs. Oak. (10/1)... Sacked Eli Manning for four yards vs. NYG (10/15)... Posted two sacks (16 yds.) to represent his 20th career multi-sack game and reach 80.5 quarterback takedowns for his career... Became the second fastest player in NFL history to reach 80 career sacks (94 games)... Tallied three solo stops at K.C. (10/30).

2016: Miller was named an Associated Press First-Team All-Pro for the the third time and was selected to his fifth career Pro Bowl, becoming one of three players to make five Pro Bowls in their first six years with the Broncos... Finished as runner up for NFL Defensive Player of the Year after delivering the league's second-highest sack total (13.5-65.0) and a career-high 78 tackles (62 solo) in addition to three forced fumbles and three passes defensed... Tied Pro Football Hall of Fame defensive end Bruce Smith for the fourth-fastest player in NFL history to 70 quarterback takedowns (83 games) and Ring of Fame linebacker Simon Fletcher for the most double-digit sack seasons (5) in team history... Matched a career-high with three sacks (20 yds.)—including a strip-sack of Andrew Luck that led to a 15-yard touchdown return—in addition to posting seven tackles (5 solo) and one pass defensed vs. Ind. (9/18)... Named AFC Defensive Player of the Week for the third time in his career for his efforts against Indianapolis... Named AFC Defensive Player of the Month for September, leading the league with five sacks (31 yds.) in addition to posting 12 tackles during the month... Notched six solo tackles and one sack at S.D. (10/13), extending his regular-season sack streak to seven games—the longest of his career... Matched a career high with 10 tackles (9 solo) and recorded three sacks (16 yds.) for the fourth time in his career vs. K.C. (11/27).

2015: Miller was selected to his fourth career Pro Bowl—one of three players in team history to make at least four Pro Bowls in their first five years with the club—after recording his fourth 10+sack season (11-78) and adding 35 tackles (30 solo), four forced fumbles and three fumble recoveries... Posted five sacks (40 yds.) between the AFC Championship and Super Bowl to tie Terrell Suggs (2010) for the most sacks in consecutive postseason games... Named MVP of Super Bowl 50 after totaling six tackles (5 solo), 2.5 sacks (27 yds.), two forced fumbles and one pass defensed with both of his forced fumbles leading to Denver's only touchdowns of the game... Recorded four solo tackles and became the third-fastest player in NFL history to 50 sacks (58 games) at K.C. (9/17)... Moved into eighth all-time in team history with his 56th career sack (7 yds.) vs. N.E. (11/29)... Posted his 14th career multi-sack game, taking down Chargers QB Philip Rivers twice (15 yds.) at S.D. (12/6)... Became the third Bronco in team history to post 10-plus sacks in four or more seasons vs. Oak. (12/13)... Registered two solo tackles in Denver's AFC Divisional Playoff Game vs. Pit. (1/17)... Set a Broncos postseason record with 2.5 sacks (13 yds.) in addition to intercepting one pass (4 yds.) and making five tackles (4 solo) in Denver's AFC Championship Game vs. N.E. (1/24)... Matched his team-record 2.5 sacks (27 yds.), forced two fumbles that led to touchdowns and posted six tackles (5 solo) to earn MVP honors in Denver's Super Bowl 50 victory vs. Car. (2/7).

2014: Miller started all 16 regular-season games for the second time in his career and earned his third Pro Bowl nod after totaling 59 tackles (42 solo), 14 sacks (82.5 yds.), two passes defensed and one fumble recovery... Became the fifth Broncos linebacker to be selected to at least three Pro Bowls and just the sixth player in team history to make at least three Pro Bowls in his first four years in the league... Led the Broncos

MILLER 10TH DEFENSIVE PLAYER TO BE NAMED SUPER BOWL MVP NFL DEFENSIVE PLAYERS TO BE NAMED SUPER BOWL MVP **Position** Year **Player Team** 1970 Chuck Howley Linebacker Dallas 1972 VII Jake Scott, Miami Safety Harvey Martin Defensive End 1977 XII Dallas 1977 XII Randy White Dallas Defensive Tackle

1985 XXRichard Dent Chicago Defensive End 1995 XXX Larry Brown Dallas Cornerback 2000 XXXVRay Lewis Baltimore Linebacker 2002 XXXVII Dexter Jackson Tampa Bay Safety 2013 XLVIII Malcolm Smith Linebacker Seattle 2015 50 Von Miller Denver Linebacker



MILLER IN DENVER'S RECORD BOOKS MOST SACKS IN A SEASON, BRONCOS HISTORY MOST 10-SACK SEASONS, BRONCOS HISTORY **Player** Year No. **Player** No. Years Von Miller 2012 18.5 Von Miler 6 2011-12, '14-17 Elvis Dumervil 2009 17.0 Simon Fletcher 5 1989-93 Simon Fletcher 1992 16.0 Paul Smith 1970-73 3 Von Miller 2014 14.0 Elvis Dumervil 2007, '09, '12 1980, '84-85 Simon Fletcher 1993 Rulon Jones 3 13.5 Simon Fletcher 1991 13.5 Rich Jackson 1968-70 Von Miller 2016 13.5 **MOST CAREER SACKS, BRONCOS HISTORY Plaver** Years No. Simon Fletcher 1985-95 97.5 Von Miller 2011-pres. 8-.5 Karl Mecklenburg 1983-94 79.0 1973-85 Barry Chavous 75.0 Rulon Jones 1980-88

with 16 tackles for a loss and 28 quarterback hits... Moved into fourth place on the club's single-season sack chart with his 14 sacks... Recorded his 12th career multiple-sack game vs. S.F. (10/19)... Posted six consecutive games with a sack (Games 2-7), to tie for the longest such streak of his career... Named AFC Defensive Player of the Month for October after leading all NFL players in sacks (7) and tackles for a loss (10) for the month... Recorded his 13th multiple-sack game (2-11) at K.C. (11/30)... Posted a team-high six tackles (5 solo), including two tackles for a loss, in Denver's AFC Divisional Playoff Game vs. Ind. (1/11).

2013: Miller started all nine games he appeared in after serving a six-game suspension to begin the season and ending the year on injured reserve... Made his 2013 debut with two tackles, including one for a loss and two quarterback hits at Ind. (10/20)... Sacked Robert Griffin III and forced a fumble that was recovered by Derek Wolfe vs. Was. (10/27)... Recovered his first career fumble and returned it 60 yards for a touchdown at N.E. (11/24) to mark seventh-longest such play in team history... Tore his ACL at Hou. (12/22) and was placed on injured reserve on Dec. 24.

2012: Miller started every game for the Broncos in his second NFL season and finished as the runner-up for NFL Defensive Player of the Year after ranking in the league's Top 5 in sacks (18.5), guarterback knockdowns (27), quarterback hurries (12), tackles for a loss (28), run stuffs (13) and forced fumbles (6)... Ranked fourth on the team with 68 tackles (55 solo) and added an interception return for a touchdown while receiving first-team All-Pro recognition and being selected to his second consecutive Pro Bowl as a starter... Set the franchise single-season record with 18.5 sacks to rank third in the NFL and joined DeMarcus Ware (Dal., 2008) as one of two players since at least 1994 with 15 sacks, 25 tackles for a loss and five forced fumbles in a single season... Named AFC Defensive Player of the Month for November after totaling 20 tackles (18 solo), eight sacks (54 yds.), 10 tackles for a loss and three forced fumbles in four games... Recorded a pair of sacks, while adding eight tackles (7 solo), one pass breakup, one forced fumble and five tackles for a loss at N.E. (10/7)... Set a career high with three sacks (18 yds.) at Cin. (11/4)... Earned Peter King's (Sports Illustrated) Defensive Player of the Week award after making six tackles—all of which came for a loss or no gain—in addition to one sack, one forced fumble and a quarterback hit on quarterback Cam Newton that resulted in an interception returned for a touchdown at Car. (11/11)... Became the first Bronco since at least 1982 to record three sacks and two forced fumbles in a single game vs. S.D. (11/18), earning Peter King's Defensive Player of the Week award for the second consecutive week... Intercepted his first career pass and returned it 26 yards for a touchdown vs. T.B. (12/2)... Extended his sack streak to a career-best six games, strip-sacking quarterback Carson Palmer for his fifth forced fumble in a five-week span at Oak. (12/6)... Became the Broncos' single-season sack record holder with 1.5 sacks vs. Cle. (12/23)... Sacked quarterback Brady Quinn to extend his single-season record to 18.5 vs. K.C. (12/30)... Led the team with nine tackles and a half sack in Denver's AFC Divisional Playoff Game vs. Bal. (1/12).

2011: Selected by Denver in the first round (2nd overall) of the 2011 NFL Draft, Miller started all 15 games played and tied the franchise rookie record with 11.5 sacks en route to being named the Associated Press NFL Defensive Rookie of the Year... Elected as a starter for the Pro Bowl to become just the second Bronco to play in the league's annual All-Star game as a rookie in addition to garnering second-team All-Pro honors from the Associated Press... Finished fifth on the club with 64 tackles (50 solo) and added a team-best 19 tackles for a loss and 24 quarterback hits to go along with four passes defensed and two forced fumbles... Named the Denver Athletic Club's Colorado Athlete of the Year... Missed Week 13 with a thumb injury and was forced to play the season's final six games, including the playoffs, with a cast on his hand... Produced two separate five-game stretches with at least a half sack.

COLLEGE: Miller played 47 games (30 starts) at Texas A&M University and finished his career with 182 tackles (104 solo), 33 sacks (fourth in school history), 50.5 tackles for a loss, 10 forced fumbles and four fumble recoveries... Posted 27.5 sacks in 26 starts over his last two seasons and won the Butkus Award (nation's best linebacker) in addition to being named a consensus All-American as a senior in 2010... Tabbed as a unanimous All-Big 12 Conference performer after leading the nation with 17 sacks (115 yds.) as a junior in 2009 playing a hybrid "jack" position... Named to *The Sporting News'* Freshman All-Big 12 Team in 2007 after seeing action in nine games as a true freshman for the Aggies.

PERSONAL: Miller attended DeSoto (Texas) High School, where he was named the District 8-5A Defensive MVP as a senior after totaling 76 tackles and six sacks... Majored in university studies with a concentration

in agriculture and life sciences at Texas A&M... Started Von's Vision, a foundation dedicated to providing eye care, glasses and contact lenses to underprivileged youth... Visited the Middle East as part of an NFL USO Tour in March 2013... Von Miller was born on March 26, 1989, in DeSoto, Texas.

											•			
		MIL	LEF	R'S	REC	GULAR	SEA	50N	R	ECC	ORD			
Year Club 2011 Denver 2012 Denver 2013 Denver 2014 Denver 2015 Denver 2016 Denver 2017 Denver CAREER TOTALS	G 15 16 9 16 16 16 7 95	\$ 15 16 9 16 16 16 7 95	UT 50 55 27 43 30 62 23 290	A 14 13 7 17 5 16 0 72	77 64 68 34 59 35 78 23 372	S-Yds. 11.5-77 18.5-129.5 5-29 14-82.5 11-78 13.5-65 7-44 80.5-505	I-Yds. 0-0 1-26 0-0 0-0 0-0 0-0 1-26	PD 4 2 1 2 1 3 1 14	FF 2 6 3 1 4 3 0 19	FR 0 0 1 1 3 0 0 5 5	TD-Int. 0 1 0 0 0 0 0	TD-FR 0 0 1 0 0 0 0 0	\$ 0 0 0 0 0 0	Pts. 0 6 6 0 0 0 12
		N	ИILL	ER	'S F	OSTS	EASO	N R	EC	ORI	D			
Year Club 2011 Denver 2012 Denver 2014 Denver 2015 Denver CAREER TOTALS	G 2 1 1 3 7	\$ 2 1 1 3 7	UT 3 7 5 11 26	A 0 2 1 2 5	TT 3 9 6 13 31	S-Yds. 1-4 0.5-3.5 0-0 5-40 6.5-47.5	I-Yds. 0-0 0-0 0-0 1-4 1-4	PD 0 0 0 2 2	FF 0 0 0 2 2	FR 0 0 0 0 0 0	TD-Int. 0 0 0 0 0 0 0	TD-FR 0 0 0 0 0 0 0 0	\$ 0 0 0	Pts. 0 0 0 0 0

MILLER'S SINGLE-GAME HIGHS

(Postseason in parentheses)

Tackles — 10, twice, last vs. Kansas City 11/27/16 (9 vs. Baltimere, 1/12/13). Sacks — 3, four times, last vs. Kansas City, 11/27/16 (2.5^, twice, last vs. Carolina, 2/7/16). Sack yards — 29 vs. San Diego, 11/18/12 (27^ vs. Carolina, 2/7/16). Interceptions — 1 vs. Tampa Bay, 12/2/12 (1 vs. New England, 1/24/16). Interception return yards — 26 vs. Tampa Bay, 12/2/12 (4 vs. New England, 1/24/16). Forced fumbles — 2 vs. San Diego, 11/18/12 (2^ vs. Carolina, 2/7/16). Fumble recoveries — 1, five times, last at San Diego, 12/6/15 (none). Fumble return yards — 60 at New England, 11/24/13 (none). ^Broncos Record

MILLER'S MULTIPLE SACK GAMES (20)

*denotes win; # denotes postseason; (The Broncos are 15-5 when Miller records more than one sack in a game.)

Date	Opponent	S-Yds.
10/2/11	at Green Bay	2-12
11/13/11	at Kansas City*	1.5-6.5
11/17/11	vs. N.Y. Jets*	1.5-12
9/9/12	vs. Pittsburgh*	2-15
10/7/12	at New England	2-7
11/4/12	at Cincinnati*	3-18
11/18/12	vs. San Diego*	3-29
12/23/12	vs. Cleveland*	1.5-12.5
11/24/13	at New England	2-11
10/5/14	vs. Arizona*	2-15.5
10/12/14	at N.Y. Jets*	2-10
10/19/14	vs. San Francisco*	2-18
11/30/14	at Kansas City*	2-11
12/6/15	at San Diego*	2-15
1/24/16	vs. New England*#	2.5-13
2/7/16	vs. Carolina*#	2.5-27
9/18/16	vs. Indianapolis "	3-24
11/27/16	vs. Kansas City	3-16
9/17/17	vs. Dallas*	2-10
10/22/17	at Los Angeles Chargers	2-16


MILLER'S SACKS BY QUARTERBACK

Figures in italics include postseason totals

Quarterback		Quarterback	Sacks
Philip Rivers		Shaun Hill	
Alex Smith	8.0	Josh Freeman	1.0
Tom Brady		Robert Griffin III	
Andy Dalton		Teddy Bridgewater	
Cam Newton		Jay Cutler	
Derek Carr	4.0	Caleb Hanie	1.0
Ben Roethlisberger	3.0	Matt Hasselbeck	1.0
Andrew Luck	3.0	Drew Stanton	
Colin Kaepernick	2.0	Russell Wilson	1.0
Geno Smith	2.0	Matt Moore	1.0
Brady Quinn	2.0	Aaron Rodgers	1.0
Aaron Rodgers	2.0	Kyle Orton	1.0
Matt Ryan	2.0	Logan Thomas	1.0
Dak Prescott	2.0	Ryan Fitzpatrick	1.0
Matt Cassel	1.5	Blake Bortles	1.0
Carson Palmer	1.5	Tyrod Taylor	1.0
Mark Sanchez		Jameis Winston	0.5
EJ Manuel	1.0	Joe Flacco	
Eli Manning			

VON MILLER'S 2017 GAME-BY-GAME

2017 D	ENVER (3-4)		TД	CKLE	ES						
Date	Opponent	P/S	UT	Α	TT	S-Yds.	I-Yds.	PD	FF	FR	
Sep 11	vs. LA Chargers*	S	4	0	4	0-0	0-0	0	0	0	
Sep 17	vs. Dallas*	S	2	0	2	2-10	0-0	1	0	0	
Sep 24	at Buffalo	S	6	0	6	1-7	0-0	0	0	0	
Oct 1	vs. Oakland*	S	2	0	2	1-7	0-0	0	0	0	
Oct 15	vs. New York Giants	S	1	0	1	1-4	0-0	0	0	0	
Oct 22	at LA Chargers	S	5	0	5	2-16	0-0	0	0	0	
Oct 30	at Kansas Čity	S	3	0	3	0-0	0-0	0	0	0	
Season 7	Totals	7/7	23	0	23	7-44	0-0	1	0	0	



BROCK OSWEILER

QUARTERBACK

6-7 • 240 • 6TH YR. • ARIZONA STATE

BORN: Nov. 22, 1990, in Coeur d'Alene, Idaho

HIGH SCHOOL: Flathead High School, Kalispell, Mont.

Acquired: Free Agent, 2017

NFL Year: 6th • Year with Broncos: 5th

NFL GAMES PLAYED/STARTED: 37/21 • POSTSEASON GP/GS: 2/2



- A sixth-year quarterback who has started 21-of-37 regular-season games played and two postseason contests during his first five NFL seasons with Denver (2012-15, '17) and Houston (2016) in addition to competing with Cleveland in training camp in 2016.
- Completed 490-of-819 passes (59.8 pct.) for 5,101 yards with 26 touchdowns and 22 interceptions (77.3 rtg.) during his career.
- Helped Houston an AFC South title after finishing 301-of-510 passing for 2,957 yards with 15 touchdowns and 16 interceptions.
- Led Denver to a 5-2 record in his seven starts in 2015, completing 170-of-275 passes (61.8%) for 1,967 yards with 10 touchdowns and six interceptions (86.4 rtg.)
- Selected as AFC Offensive Player of the Week after winning his first career NFL start at Chicago (11/22/15), completing 20-of-27 passes for 250 yards (74.1 pct.) and two touchdowns (127.1 rtg.)
- Named one of the NFLPA's Community MVPs in 2014 for his work with Rocky Mountain Hospital for Children.
- Started 15-of-25 games played at Arizona State University and completed 412-of-680 (60.6%) passes for 5,082 yards with 33 touchdowns and 15 interceptions.
- Left for the NFL after his junior campaign in which he opened all 13 contests for the Sun Devils and became just the fourth player in Pac-12 Conference history to throw for 4,000 yards.
- Originally committed to attend Gonzaga University on a basketball scholarship before electing to pursue football instead at ASU.
- Selected by the Broncos in the second round (57th overall) of the 2012 NFL Draft.

<u>CAREER TRANSACTIONS:</u> Signed by Denver as a draft choice 7/24/12; Signed by Houston as an unrestricted free agent 3/10/16; Traded to Cleveland 3/9/17; Released by Cleveland 9/2/17; Signed by Denver 9/4/17.



2017: Osweiler was active but did not play vs. LAC (9/11), vs. Dal. (9/17), at Buf. (9/24) and vs. Oak. (10/1)... Entered in relief and completed two-of-four passes for 18 yards (62.5 rtg.) vs. NYG (10/15)... Was active but did not play at LAC (10/22) and at K.C. (10/30).

2016: Osweiler started 14-of-15 regular-season games played and both postseason contests for Houston... Completed 301-of-510 passes (59.0 pct.) for 2,957 yards with 15 touchdowns and 16 interceptions (72.2 rtg.)... Added 30 rushes for 131 yards (4.4 avg.) with two scores... Produced five games where he passes for multiple scores... Led Houston to a 27-14 victory over Oak. (1/7) in the AFC Wild Card Game, finishing with a quarterback rating of 90.1 (14-25-168-1 TD)... Finished 23-of-40 for 197 yards with one touchdown and three interceptions in Houston's AFC Divisional Playoff Game at New England.

2015: Osweiler went 5-2 as a starter in the team's final seven games, finishing the regular season completing 170-of-275 (61.8%) for 1,967 yards with 10 touchdowns and six interceptions (86.4 rtg.)... Entered in the third quarter and completed 14-of-24 passes for 146 yards (58.3%) with one touchdown and one interception (72.6 rtg.) in addition to rushing three times for 18 yards (6.0 avg.) vs. K.C. (11/15)... Made his first NFL start at Chi. (11/22) on his 25th birthday and was named AFC Offensive Player of the Week after completing 20-of-27 passes (74.1%) for 250 yards with two touchdowns (127.1 rtg.), which represented the second-best passer rating for a Broncos' quarterback making their starting debut... Led his first career fourth-quarter comeback, rallying from a 14-point fourth quarter deficit and finishing the game 23-of-42 for 270 yards with one touchdown and one interception (72.5 rtg.) vs. N.E. (11/29)... Finished 35-of-51 (68.6%) passing with a career-best 308 yards vs. Oak. (12/13)... Completed 21-of-44 passes (47.7%) for 296 yards with three touchdowns and one interception in addition to gaining 19 yards on five carries (3.8 avg.) and scoring on a 7-yard run at Pit. (12/20)... Became just the third Broncos quarterback (John Elway 2x; Peyton Manning 1x) to throw for at least three touchdowns and rush for one more in the same game and the first NFL quarterback since Manning at Dal. (10/6/13) to accomplish the feat in one half... Led his second career game-winning drive that resulted in a Brandon McManu's 37-yard field goal on the first possession of overtime vs. Cin.

(12/28), finishing 27-of-39 (69.2%) for 299 yards with one touchdown (100.3 rtg.)... Active, but did not play in Denver's AFC Divisional Playoff Game vs. Pit. (1/17), AFC Championship Game vs. N.E. (1/24) and Super Bowl 50 victory vs. Car. (2/7).

2014: Osweiler saw action in four regular-season games, completing 4-of-10 passes for 52 yards with one touchdown... Saw his first game action of the year in the fourth quarter vs. S.F. (10/19) and attempted one pass in nine offensive snaps played... Named the NFLPA's Community MVP for the Week of Nov. 10 for his work with Rocky Mountain Hospital for Children... Threw his first career touchdown pass—a 1-yarder to tight end Virgil Green—in Denver's regular-season finale vs. Oak. (12/28).

2013: Osweiler appeared in four games, completing 11-of-16 passes (68.8%) for 95 yards... Played one snap on the field-goal block unit in overtime at N.E. (11/24)... Played the entire second half at Oak. (12/29) and completed 9-of-13 attempts (69.2%) for 85 yards.

2012: Selected by Denver in the second round (57th overall) of the 2012 NFL Draft, Osweiler played five games during his rookie season, completing 2-of-4 passes for 12 yards after earning the backup quarterback job out of training camp... Saw his first regular-season NFL action on Denver's final snap of its 37-6 win vs. Oak. (9/30)... Completed his first NFL pass for a 5-yard gain in Denver's regular-season finale vs. K.C. (12/30).

COLLEGE: Osweiler played 25 career games (15 starts) at Arizona State University and completed 412-of-680 passes (60.6%) for 5,082 yards with 33 touchdowns and 15 interceptions... Named a team captain as a junior in 2011 and totaled 4,036 yards on 326-of-516 (63.2%) passing with 26 touchdowns and 13 interceptions... Set school records for completions, attempts and yards while his 26 scores through the air marked the fourth most in ASU annals... Ranked second in the Pac-12 Conference and 11th in the nation with 317.3 passing yards per game... Became the first ASU true freshman quarterback to start a game since former Bronco Jake Plummer in 1993 when he opened the Sun Devils' game at No. 14 Oregon (11/14/09).

PERSONAL: Osweiler was named the 2008-09 Gatorade State Player of the Year for Montana following his senior season at Flathead High School in Kalispell, Mont., after completing 189-of-303 (62.4%) passes for 2,703 yards with 29 touchdowns... Averaged 24.9 points and 14.5 rebounds as a junior on the hardwood and was listed as a three-star basketball recruit by Scout.com... Originally committed to Gonzaga University to play basketball before deciding to pursue football collegiately.... Studied sociology and political science at ASU... Selected as one of the NFLPA's Community MVPs in 2014 for his work with Rocky Mountain Hospital for Children... Brock Alan Osweiler was born on Nov. 22, 1990, in Coeur d'Alene, Idaho.

OSWEILER'S REGULAR SEASON RECORD

						PASSIN	NG .							
Year Club	G	S	Att.	Comp.	Pct.	Yds.	Yds./Att.	TD	%	Int.	%	LG	Sack/Yds.	Rtg.
2012 Denver	5	0	4	Ż	50.0	12	3.0	0	0.0	0	0.0	7	0/0	56.3
2013 Denver	4	0	16	11	68.8	95	5.9	0	0.0	0	0.0	19	2/8	84.1
2014 Denver	4	0	10	4	40.0	52	5.2	1	10.0	0	0.0	38	0/0	90.4
2015 Denver	8	7	275	170	61.8	1,967	7.2	10	3.6	6	2.2	72t	23/151	86.4
2016 Houston	15	14	510	301	59.0	2,957	5.8	15	2.9	16	3.1	53	27/206	72.2
2017 Denver	1	0	4	2	50.0	18	4/5	0	0.0	0.0	0.0	9	0/0	62.5
CAREER TOTALS	37	21	819	490	59.8	5,101	6.2	26	3.2	22	2.7	72t	52/365	77.3
BRONCOS TOTALS	22	7	309	189	61.2	2,144	6.9	- 11	3.6	6	2.0	72t	25/159	85.9
			RUSHIN	G							SCOF	RING		
Year Club	At		RUSHINO Yds.	G Avg.	LG	TD		ī	. D	ΓDr	SCOF TDp	RING TDr	t 2pt	Pts.
Year Club 2012 Denver	At			_	LG -1	TD 0		T	. D .	TDr 0			t 2pt	Pts .
	At	t. 8 3	Yds.	Avg. -1.6 0.7		_		T	_	:				_
2012 Denver 2013 Denver 2014 Denver		t . 8 3 8	Yds. -13 2 0	Avg. -1.6 0.7 0.0	-1 4 4	0			0 0 1	:	TDp 0 0 1			0 0 6
2012 Denver 2013 Denver 2014 Denver 2015 Denver	2	t. 8 3 8	Yds. -13 2 0 61	Avg. -1.6 0.7 0.0 2.9	-1 4 4 8	0		1	0 0 1	0 0 0 1	TDp 0 0 1 9		0 0 0 0 0	0 0 6 60
2012 Denver 2013 Denver 2014 Denver 2015 Denver 2016 Houston	2	t . 8 3 8	Yds. -13 2 0	Avg. -1.6 0.7 0.0 2.9 4.4	-1 4 4 8 21	0		1	0 0 1 10 17	0 0 0 1 2	TDp 0 0 1 9		0 0 0 0 0 0 0 0	0 0 6 60 102
2012 Denver 2013 Denver 2014 Denver 2015 Denver 2016 Houston 2017 Denver	2	t. 8 3 8 1 90	Yds. -13 2 0 61 131 -1	Avg. -1.6 0.7 0.0 2.9 4.4 -1.0	-1 4 4 8 21 -1	0		1	0 0 1 10 17	0 0 0 1 2	TDp 0 0 1 9 15 0	TDr (((() 0 0 0 0 0 0 0 0 0	0 6 60 102 0
2012 Denver 2013 Denver 2014 Denver 2015 Denver 2016 Houston	2	t. 8 3 8 1 0 1	Yds. -13 2 0 61 131	Avg. -1.6 0.7 0.0 2.9 4.4	-1 4 4 8 21	0		1	0 0 1 10 17	0 0 0 1 2	TDp 0 0 1 9) 0 0 0 0 0 0 0 0 0	0 0 6 60 102

ADDITIONAL STATISTICS: Fumble recoveries — 2012 (1), 2015 (2), TOTAL (3).

OSWEILER'S POSTSEASON RECORD

						PASSII	NG							
Year Club	G	S	Att.	Comp.	Pct.	Yds.	Yds./Att.	TD	%	Int.	%	LG	Sack/Yds.	Rtg.
2016 Houston	2	2	65	37	56.9	365	5.6	2	3.1	3	4.6	38	3/17	63.9
CAREER TOTALS	2	2	65	37	56.9	365	5.6	2	3.1	3	4.6	38	3/17	63.9
		R	USHIN	G							SCOF	RING		
Year Club	Att.	. 1	Yds.	Avg.	LG	TD		T	D '	TDr	TDp	TDr	t 2pt	Pts.
2016 Houston	7		33	4.7	18	1			4	1	3	C	0 0	24
CAREER TOTALS	7		33	4.7	18	1			4	1	3	0) 0	24

ADDITIONAL STATISTICS: Fumble recoveries — 2016 (1), TOTAL (1).

OSWEILER'S SINGLE-GAME HIGHS

(Postseason in parentheses)

Pass attempts — 51 vs. Oakland, 12/13/15 (40 at New England, 1/14/17). Pass completions — 35 vs. Oakland, 12/13/15 (23 at New England, 1/14/17). Passing yards — 308 vs. Oakland, 12/13/15 (197 at New England, 1/14/17). Longest pass completion — 72t vs. San Diego, 1/3/16 (38 vs. Oakland, 1/7/17). Touchdown passes — 3 at Pittsburgh, 12/20/15 (1, twice, last at New England, 1/14/17). Total Touchdowns — 4 at Pittsburgh, 12/20/15 (2 vs. Oakland, 1/17/17). Passer rating (min. 10 attempts) — 127.1 at Chicago, 11/22/15 (90.1 vs. Oakland, 1/7/17). Rushing attempts — 5 at Pittsburgh, 12/20/15 (6 vs. Oakland, 1/7/17). Rushing yards — 23, twice, last at Jacksonville, 11/27/16 (18 at New England, 1/14/17). Longest rush — 21 at Jacksonville, 11/27/16 (18 at New England, 1/14/17).



BROCK OSWEILER'S 2017 GAME-BY-GAME

2017 DENVER	(3-4)			P	ASSI	NG			,			RUS	HING	3	
Opponent	P/S	Att.	Comp.	Yds.	Pct.	TD	INT	LG	S/Yds.	Rtg.	Att.	Yds.	Avg.	LG	TD
vs. LAC (9/11)*						D	ID N	OT PL	_AY						
vs. Dal. (9/17)*						D	ID N	OT PL	_AY						
at Buf. (9/24)						D	ID N	OT PL	_AY						
vs. Oak. (10/1)*						D	ID N	OT PL	_AY						
vs. NYG (10/15)	Р	4	2	18	50.0	0	0	0	0/0	62.5	1	-1	-1.0	-1	0
at LAC (10/22)						D	ID N	OT PL	_AY						
at K.C. (10/30)						D	ID N	OT PL	_AY						
Season Totals	1/0	4	2	18	50.0	0	0	0	0/0	62.5	1	-1	-1.0	-1	0



MATT PARADIS

6



6-3 • 300 • 3RD YR. • BOISE STATE
BORN: Oct. 12, 1989, in Council, Idaho
HIGH SCHOOL: Council (Idaho) High School
ACQUIRED: Draft #6 (207th overall), 2014
NFL YEAR: 3rd • YEAR WITH BRONCOS: 3rd

NFL GAMES PLAYED/STARTED: 39/39 • POSTSEASON GP/GS: 3/3

8PARADIS AT A GLANCE:

- A third-year center who started all 39 regular-season games and three postseason contests played during the last three seasons with Denver.
- Participated in every offensive snap from 2015-16 after spending the entire 2014 season competing on the Broncos' practice squad.
- Voted by his teammates as the recipient of the 2016 Ed Block Courage Award after playing every snap while dealing with injuries to both hips.
- Played 35 career games (27 starts) at Boise State University after working his way up from a walk-on defensive lineman and a participant in 8-man high school football.
- Started his final 26 games at center for Boise State, earning All-Mountain West Conference accolades after his junior (first team) and senior (second team) campaigns.
- Selected by the Broncos in the sixth round (207th overall) of the 2014 NFL Draft.

<u>CAREER TRANSACTIONS:</u> Signed by Denver as a draft choice 6/2/14; Waived by Denver 8/30/14; Signed by Denver (practice squad) 8/31/14.



2017: Paradis started at center vs. LAC (9/11), vs. Dal. (9/17), at Buf. (9/24), vs. Oak. (10/1), vs. NYG (10/15), at LAC (10/22) and at K.C. (10/30).

2016: Paradis played every offensive snap for Denver for the second consecutive season... Voted by his teammates as the recipient of the 2016 Ed Block Courage Award for battling through injuries to his hips.

2015: Paradis played every offensive snap—the only Broncos player in 2015 to accomplish the feat—while starting all 16 regular season games and three postseason contests... Allowed just one sack and was called for only two penalties on the year... Made his NFL debut vs. Bal. (9/13).

2014: Selected by Denver in the sixth round (207th overall) of the 2014 NFL Draft, Paradis spent his rookie season competing on Denver's practice squad.

<u>COLLEGE:</u> Paradis was named a second-team All-Mountain West Conference selection after starting all 13 games at center for Boise State University and helping the offense rank ninth nationally red zone efficiency (.906), 16th in scoring (38.8 ppg) and 24th in total yards (470.8 per game)... Selected as Boise State's Outstanding Offensive Lineman and was named a game captain in four contests as senior... Opened all 13 games at center in 2012 and earned first-team all-conference recognition while contributing to a unit that ranked sixth in the nation in sacks allowed (0.77 per game)... Switched from defensive line to offensive line before the start of his sophomore season... Redshirted as a true freshman and was named the team's Defensive Scout Player of the Year after walking on to the squad.

PERSONAL: Paradis was named the 1A Idaho High School Player of the Year in 2008 while playing 8-man football for Council (Idaho) High School... Received first-team all-state recognition on both offense and defense as a junior in 2007... Majored in business economics at Boise State... Named to the National Football Foundation's Hampshire Honor Society in 2013 and was a member of the Academic All-Mountain West Team... Last name is pronounced PARE-ud-diss... Matt Paradis was born on Oct. 12, 1989.

PARADIS' REGULAR SEASON RECORD

Year	Club	G	S	
2014	Denver	PRACTI	CE SQU	ΑD
2015	Denver	16	16	
2016	Denver	16	16	
2017	Denver	7	7	
CARE	R TOTALS	39	39	

ADDITIONAL STATISTICS: Miscellaneous tackles — 2015 (1), 2017 (1), TOTAL (2).

PARADIS' POSTSEASON RECORD

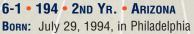
Year	Club	G	S
2015	Denver	3	3
CAREI	ER TOTALS	3	3



WILL PARKS

34

SAFETY



HIGH SCHOOL: Germantown High School, Philadelphia

Acquired: Draft #6 (219th overall), 2016

NFL Year: 2nd • Year with Broncos: 2nd

NFL GAMES PLAYED/STARTED: 23/0



PARKS AT A GLANCE:

- A second-year safety who played 23 games for Denver, totaling 46 tackles (24 solo), one interception, three passes defensed and seven special-teams stops.
- Started 31-of-53 games played for the University of Arizona, totaling 197 tackles (130 solo), one sack (7 yds.), four interceptions (102 yds.) and 24 passes defensed.
- Attended Germantown High School in Philadelphia, where he was named a first-team All-Southeastern Pennsylvania selection as a cornerback his senior year.
- Selected by the Broncos in the sixth round (219th overall) of the 2016 NFL Draft.

CAREER TRANSACTIONS: Signed by Denver as a draft choice 5/12/16.



2017: Parks made one solo tackle vs. LAC (9/11)... Notched four solo stops vs. Dal. (9/17)... Made one tackle and one special-teams stop at Buf. (9/24)... Recorded five solo tackles and one special-teams stop vs. Oak. (10/1)... Saw action on defense and special teams vs. NYG (10/15)... Made five tackles (1 solo) at LAC (10/22)... Posted two solo tackles at K.C. (10/30).

2016: Selected by Denver in the sixth round (219th overall) of the 2016 NFL Draft, Parks appeared in all 16 games on defense and special teams... Finished with 17 tackles (12 solo), one interception, three passes defensed and five special-teams stops... Made his NFL debut vs. Car. (9/8)... Intercepted his first career pass in addition to posting two solo tackles and one pass defensed at Cin. (9/25)... Returned a blocked extra point for a defensive conversion—the game-winning two points—in addition to making two defensive tackles at N.O. (11/13).

<u>COLLEGE:</u> Parks started 31-of-53 games played for the University of Arizona, totaling 197 tackles (130 solo), one sack (7 yds.), four interceptions (102 yds.) and 24 passes defensed... Opened all 13 games as a senior for the Wildcats and was named one of the teams' four captains... Tallied a team-best 76 tackles (53 solo), seven passes defensed and two forced fumbles... Earned honorable mention All-Pacific-12 Conference honors... Started all 14 contests at the 'spur' position as a junior, totaling 81 tackles (52 solo), one sack (7 yds.), two interceptions (14 yds.). 10 passes defensed and one fumble recovery.

HIGH SCHOOL: Parks played cornerback, receiver, running back and kick returner for Germantown High School in Philadelphia... Named to the All-Southeastern Pennsylvania first team as a senior after making 27 tackles and four interceptions (119 yards)... Played in the Chesapeake Bowl... Scored 13 touchdowns between his junior and senior year on offense... Also lettered in basketball and track and field.

PERSONAL: Parks majored in sports and society at Arizona... Will Parks was born on July 29, 1994, in Philadelphia.

		PA	RKS	s' R	EGU	LAR S	SEAS	ON	RE	COF	RD.			
Year Club	G	S	UT	Α	TT	S-Yds.	I-Yds.	PD	FF	FR	TD-Int.	TD-FR	S	Pts.
2016 Denver	16	0	12	5	17	0-0	1-0	3	0	0	0	0	0	0
2017 Denver	7	0	14	4	18	0-0	0-0	0	0	0	0	0	0	0
CAREER TOTAL	S 23	0	26	9	35	0-0	1-0	3	0	0	0	0	0	0

ADDITIONAL STATISTICS: Special-teams tackles — 2016 (5), 2017 (2), TOTAL (7). Special-teams FR — 2016 (1), TOTAL (1). Returned a blocked extra point for a defensive conversion at New Orleans, 11/13/16.

WILL PARKS' 2017 GAME-BY-GAME

2017 DE	ENVER (3-4)		T⊿	CKLE	ES						
Date	Opponent	P/S	UT	Α	TT	S-Yds.	I-Yds.	PD	FF	FR	
Sep 11	vs. LA Chargers*	Р	1	0	1	0-0	0-0	0	0	0	
Sep 17	vs. Dallas*	Р	4	0	4	0-0	0-0	0	0	0	
Sep 24	at Buffalo	Р	1	0	1	0-0	0-0	0	0	0	
Oct 1	vs. Oakland*	Р	5	0	5	0-0	0-0	0	0	0	
Oct 15	vs. New York Giants	Р	0	0	0	0-0	0-0	0	0	0	
Oct 22	at LA Chargers	Р	1	4	5	0-0	0-0	0	0	0	
Oct 30	at Kansas Čity	Р	2	0	2	0-0	0-0	0	0	0	
Season T	otals	7/0	14	4	18	0-0	0-0	0	0	0	



DOMATA PEKO SR.

NOSE TACKLE

6-3 • 325 • 12TH YR. • MICHIGAN STATE

Born: Nov. 27, 1984, Pago Pago, American Samoa

HIGH SCHOOL: Samoana High School, Pago Pago, American Samoa

Acquired: Unrestricted Free Agent (Cincinnati), 2017

NFL YEAR: 12th • YEAR WITH BRONCOS: 1st

NFL GAMES PLAYED/STARTED: 178/163 • POSTSEASON GP/GS: 6/5

PEKO AT A GLANCE:

- A 12th-year nose tackle who played 178 games (163 starts) and six postseason contests (5 starts) during his first 12 NFL seasons with Cincinnati (2006-16) and Denver (2017).
- Recorded 523 tackles (266 solo), 18.5 sacks (108.5 yds.), 12 passes defensed, two forced fumbles and four fumble recoveries during his first 11 years in the league with the Bengals.
- Played and started 118 consecutive regular-season games entering to lead all defensive linemen in both categories (a streak that dates back to the 2010 season-opener).
- Voted as a team captain by his teammates in Cincinnati in eight consecutive seasons (2009-16).
- Opened all 16 games for Cincinnati in 2016, totaling 37 tackles (17 solo), three passes defensed and one fumble recovery.
- Produced his highest career sack total in 2015 (5-32), finishing his 10th professional season with 35 tackles (17 solo) and one pass defensed.
- Saw action in 24 games (12 starts) at Michigan State University (2004-05) after beginning his collegiate career at College of the Canyons in Santa Clarita, Calif.
- Chosen as Cincinnati's Walter Payton Man of the Year nominee in 2013.
- Joined the Broncos as an unrestricted free agent (Cincinnati) on March 13, 2017.
- Selected by Cincinnati in the fourth round (123rd overall) of the 2006 NFL Draft.

CAREER TRANSACTIONS: Signed by Cincinnati as a draft choice 7/28/06; Signed by Denver as an unrestricted free agent 3/3/17.

2017: Peko started and made two solo tackles vs. LAC (9/11)... Posted one solo stop vs. Dal. (9/17)... Notched three tackles (1 solo) at Buf. (9/24)... Tallied two tackles (1 solo) vs. Oak. (10/1)... Recorded a season-high seven tackles (3 solo) vs. NYG (10/15)... Posted four solo stops and sacked Philip Rivers for five yards at LAC (10/22)... Registered two tackles (1 solo) and recovered one fumble at K.C. (10/30).

2016: Peko opened all 16 games for the seventh consecutive season with Cincinnati, bringing his games played and started streak to 112 games... Selected as a defensive captain for the eighth consecutive season... Finished the regular-season with 37 tackles (17 solo), three pass defensed and one fumble recovery.

2015: Peko contributed to Cincinnati winning their second AFC North Championship in three seasons and the team matching the franchise record with 12 wins... Produced his highest career sack total of his career (5-32), finishing his 10th professional season with 35 tackles (17 solo) and one pass defensed... Tied a career-high with two sacks (11 yds.) vs. K.C. (10/4)... Saw action in Cincinnati's AFC Wild Card Game vs. Pit. (1/9).

2014: Peko opened all 16 contests and played a key role in Cincinnati making the postseason for the fourth consecutive season... Completed the season with 46 tackles (26 solo) and one sack... Started and made three tackles (1 solo) in Cincinnati's AFC Wild Card Game at Ind. (1/4).

2013: Peko helped Cincinnati win its second division title since 2009... Started all 16 games and finished with 50 tackles (52) for the fifth time in his career... Tallied his second-highest single-season sack total (3-16.5), recording at least a half sack in four games... Made four tackles (2 solo) in Cincinnati's AFC Wild Card Game vs. S.D. (1/9).

2012: Peko opened all 16 games and one postseason contest... Finished the season with 53 tackles (23 solo), two sacks (14 yds.), three passes defensed and one fumble recovery... Helped Cincinnati win 10 games and make the postseason for the second consecutive season... Started and made four tackles (3 solo) in the AFC Wild Card Game at Hou. (1/5).

2011: Peko started all 16 games and one postseason contest, finishing with the second-highest tackle total (66) of his career... Added 2.5 sacks (19 yds.), one forced fumble and one fumble recovery... Started and made four solo stops in Cincinnati's AFC Wild Card Game at Hou. (1/7).

2010: Peko started all 16 games for the third time in his career... Finished his fifth campaign with 42 tackles (24 solo), 0.5 sacks (4 yds.) and one pass defensed.

2009: Peko started all 11 games played, helping Cincinnati reach the postseason for only the second time in 19



PEKO ONE OF LEAGUE'S DEFENSIVE LINEMEN IRONMEN

MOST CONSECUTIVE GAME PLAYED, ACTIVE NFL DL

	Player	Team	GP
1.	Domata Peko	Cin./Den.	119
2.	Connor Barwin	Hou./Phi./LAR	103
	Cameron Jordan	N.O.	103
4.	Jerry Hughes	Buf.	90
5.	Brandon Graham	Phi.	87

seasons... Chosen by his teammates as a defensive captain for the first time in his career... Finished the regular season with 23 tackles (12 solo) and one pass defensed... Missed Games 12-16 with a knee injury, but returned to start and record four tackles (1 solo) in Cincinnati's AFC Wild Card Game vs. NYJ (1/9).

2008: Peko started all 16 games for the second consecutive season, tallying a career high 67 tackles (29 solo)... Added 0.5 sacks (0.5 yds.) and two passes defensed while also being credited with six tackles for loss... Finished with five or more tackles in seven games.

2007: Peko opened all 16 games for the first time in his career, finishing with 52 tackles (36 solo), 1.5 sacks (3.5 yds.), one pass defensed and one fumble recovery... Posted the highest single-game tackle total of his career (9) at S.F. (12/15).

2006: Selected by Cincinnati in the fourth round (123rd overall) of the 2006 NFL Draft, Peko appeared in all 16 games (1 start) as a rookie... Totaled 43 tackles (21 solo), 2.5 sacks (19 yds.) and one forced fumble... Made his NFL debut at K.C. (9/10)... Earned his first start vs. Bal. (11/30)... Notched two sacks (15 yds.) at Den. (12/24).

<u>COLLEGE:</u> Peko played at Michigan State ifrom 2004-05 after spending the 2002-03 seasons at College of the Canyons (Santa Clarita, Calif.)... Posted 53 tackles as a senior in 2005 in addition to recording one sack, two fumble recoveries, one forced fumble and one blocked PAT... Finished with 14 tackles (11 solo) as a junior in 2004... Selected as a JUCO All-American by the California Community College Football Coaches Association... Earned first-team All-Western State Conference honors as a sophomore.

PERSONAL: Peko attended Samoana High School in Pago Pago, American Samoa, where he played both offensive and defensive line... Selected as Cincinnati's Walter Payton Man of the Year nominee in 2013... Started the Domata Peko Foundation, which donates more than \$150,000 annually to those in need... Cousin, Kyle, is a second-year nose tackle with the Broncos... Brother, Siitupe, played guard with the Indianapolis Colts (2003-04)... Domata Peko (pronounced DOE-mah-tah PECK-o) was born on Nov. 27, 1984, in Pago Pago. American Samoa.

. ago	, minorioan	Oum	ou.												
			P	EKO	SR	EG	ULAR S	SEAS	ON	RE	CO	RD			
Year 2006 2007 2008 2009 2010 2011 2012 2013 2014 2015 2016 2017 CARFI	Club Cincinnati	G 16 16 16 11 16 16 16 16 16 7	\$ 1 16 16 16 16 16 16 16 16 16 16 16 16 1	UT 21 36 29 12 24 34 23 24 26 17 17	A 22 16 38 11 18 32 30 28 20 18 20 7	TT 43 52 67 23 42 66 53 52 46 35 37 21 537	S-Yds. 2.5-19 1.5-3.5 0.5-0.5 0-0 0.5-4 2.5-19 2-14 3-16.5 1-0 5-32 0-0 1-5 19.5-113.5	I-Yds. 0-0 0-0 0-0 0-0 0-0 0-0 0-0 0-0 0-0 0-	PD 0 1 2 1 1 0 3 0 0 1 3 0 0 12	FF 1 0 0 0 1 0 0 0 0 0 0	FR 0 1 0 0 0 1 1 0 0 0 1 1 5	TD-Int. 0 0 0 0 0 0 0 0 0 0 0 0 0 0 0 0 0 0	TD-FR 0 0 0 0 0 0 0 0 0 0 0 0	\$ 0 0 0 0 0 0 0 0 0 0	Pts. 0 0 0 0 0 0 0 0 0 0 0 0 0 0 0 0 0 0 0
OTHIEL	III TOTALE														ŭ
				PE	(0'5	PC	STSE	ASOI	1 RE	CO	RD				
Year 2009 2011 2012 2013 2014 2015 CAREI	Club Cincinnati Cincinnati Cincinnati Cincinnati Cincinnati Cincinnati Cincinnati ER TOTALS	G 1 1 1 1 1 6	\$ 1 1 1 1 0 5	UT 1 4 3 2 1 0 11	A 3 0 1 0 2 0 6	TT 4 4 4 2 3 0 17	S-Yds. 0-0 0-0 0-0 0-0 0-0 0-0	0-0 0-0 0-0 0-0 0-0 0-0 0-0 0-0	PD 0 0 0 0 0 0	FF 0 0 0 0 0 0 0 0 0	FR 0 0 0 0 0 0	TD-Int. 0 0 0 0 0 0 0 0 0 0 0	TD-FR 0 0 0 0 0 0 0	\$ 0 0 0 0 0	Pts. 0 0 0 0 0 0 0 0 0 0

PEKO'S SINGLE-GAME HIGHS
(Postseason in parentheses)

Tackles — 9 at San Francisco, 12/15/07 (4, three times, last at Houston, 1/5/13). Sacks — 2, twice, last vs. Kansas City, 10/4/15 (none). Sack Yards — 15 at Denver, 12/24/06 (none).



DOMATA PEKO'S 2017 GAME-BY-GAME

2017 D	ENVER (3-4)		T₽	CKLE	ES						
Date	Opponent	P/S	UT	Α	TT	S-Yds.	I-Yds.	PD	FF	FR	
Sep 11	vs. LA Chargers*	S	2	0	2	0-0	0-0	0	0	0	
Sep 17	vs. Dallas*	S	1	0	1	0-0	0-0	0	0	0	
Sep 24	at Buffalo	S	2	1	3	0-0	0-0	0	0	0	
Oct 1	vs. Oakland*	S	1	1	2	0-0	0-0	0	0	0	
Oct 15	vs. New York Giants	S	3	4	7	0-0	0-0	0	0	0	
Oct 22	at LA Chargers	S	4	0	4	1-5	0-0	0	0	0	
Oct 30	at Kansas Čity	S	1	1	2	0-0	0-0	0	0	1	
Season '	Totals	7/7	14	7	21	1-5	0-0	0	0	1	



SHANE RAY

56

OUTSIDE LINEBACKER

6-3 • 245 • 3RD YR. • MISSOURI

Born: May 18, 1993, in Shawnee Mission, Kan.

HIGH SCHOOL: Bishop Miege High School, Roeland Park, Kan.

Acquired: Draft #1 (23rd overall), 2015

NFL Year: 3rd • Year with Broncos: 3rd

NFL GAMES PLAYED/STARTED: 31/9 • POSTSEASON GP/GS: 3/0

RAY AT A GLANCE:

- A third-year outside linebacker who appeared in 31 regular-season games (9 starts) and three postseason contests during his first two NFL seasons with Denver.
- Totaled 68 tackles (48 solo), 12 sacks (71.5 yds.) and two fumble recoveries during his first two campaigns with the Broncos.
- Finished second on the team with eight sacks (43.5 yds.) in addition to posting 48 tackles (33 solo), one forced fumble and two fumble recoveries in 2016.
- Recorded 20 tackles (15 solo), four sacks (28 yds.) and one pass defensed during his initial season with the team in 2015.
- Started 14-of-40 games played at the University of Missouri in three seasons, totaling 120 tackles (82 solo) and 19 sacks (131 yds.).
- Received unanimous Southeastern Conference Defensive Player of the Year honors following his junior season in 2014 after leading the league in sacks (14.5) and tackles for loss (22.5) in addition to recording 65 tackles (47 solo) and three forced fumbles.
- Ranked third nationally in both sacks (14.5) and tackles for a loss (22.5) as a 2014 consensus first-team All-American.
- Selected by the Broncos in the first round (23rd overall) of the 2015 NFL Draft.

CAREER TRANSACTIONS: Signed by Denver as a draft choice 6/1/15.



2017: Ray spent the first six games of the season on injured resreve with a wrist injury suffered during training camp... Made his season debut at K.C. (10/30), and finished with three tackles (1 solo).

2016: Ray ranked second on the team with eight sacks (43.5 yds.) in addition to posting 48 tackles (33 solo), one forced fumble and two fumble recoveries... Recovered a fourth-quarter fumble and returned it 15 yards for his first career touchdown vs. Ind. (9/18)... Posted three sacks (12 yds.) in addition to making six tackles (3 solo) in his first NFL start at Cin. (9/25)... Became the first player since 2002 (John Henderson, Jac.) to have three sacks in hist first career start... Recorded a career-best seven tackles (6 solo) vs. Atl. (10/9).

2015: Selected by the Broncos in the first round (23rd overall) of the 2015 NFL Draft, Ray posted 20 tackles (15 solo) and four sacks (28 yds.) in 14 regular-season games during his rookie campaign... Saw action in all three of Denver's postseason contests, making two solo tackles and forcing one fumble... Made his NFL debut vs. Bal. (9/13)... Recorded his first career sack (8 yds.) vs. Min. (10/4)... Played at Cle. (10/18) before leaving with a knee injury and was inactive the next two games... Made his postseason debut in Denver's AFC Divisional Playoff Game vs. Pit. (1/17)... Posted a pair of solo tackles and forced one fumble in Denver's Super Bowl 50 victory vs. Car. (2/7).

COLLEGE: Ray started 14-of-40 games played in three seasons at the University of Missouri, totaling 120 tackles (82 solo) and 19 sacks (131 yds.)... Started all 14 games as a senior and was named the 2014 Southeastern Conference Defensive Player of the Year after leading the conference in sacks (14.5-94) and tackles for loss (22.5-122) while adding 65 tackles (47 solo) and three forced fumbles... Earned consensus first-team All-American honors after ranking third in the nation in sacks (14.5) and tackles for loss (22.5)... Selected as finalist for the Hendricks Award (nation's top defensive end) and as a semifinalist for the Lombardi (top linemen) and Bednarik (top defensive player) awards after breaking Missouri's single-season sack record... Chosen as the SEC Defensive Player of the Week on four occasions... Appeared in all 14 games as a redshirt sophomore, registering 39 tackles (27 solo), 4.5 sacks (37 yds.) and one fumble recovery.

PERSONAL: Ray played defensive end at Bishop Miege High School in Roeland Park, Kan., earning first-team all-state honors as a senior and leading his team to a state title as a junior... Compiled 231 tackles, 48 tackles for loss, 25.5 sacks and seven forced fumbles in his junior and senior campaigns... Majored in agriculture at Missouri... His father, Wendell, played football at Missouri and was selected by Minnesota in the fifth round of the 1981 NFL Draft... Shane Ray was born on May 18, 1993, in Shawnee Mission, Kan.

RAY'S REGULAR SEASON RECORD														
Year Club 2015 Denver 2016 Denver 2017 Denver CAREER TOTALS	G 14 16 1 31	\$ 0 8 1 9	UT 15 33 1 49	A 5 15 2 22	TT 20 48 3 71	S-Yds. 4-28 8-43.5 0-0 12-71.5	I-Yds. 0-0 0-0 0-0 0-0	PD 1 0 0 1	FF 0 1 0 1	FR 0 2 0 2	TD-Int. 0 0 0 0 0	TD-FR 0 1 0 1	\$ 0 0 0	Pts. 0 6 0
	RAY'S POSTSEASON RECORD													
Year Club G S UT A TT S-Yds. I-Yds. PD FF FR TD-Int. TD-FR S Pts. 2015 Denver 3 0 2 0 2 0-0 0-0 0 1 0 0 0 0 0 CAREER TOTALS 3 0 2 0 2 0-0 0-0 0 1 0 0 0 0 0														
RAY'S SINGLE-GAME HIGHS														

(Postseason in parentheses)

Tackles — 7 vs. Atlanta, 10/9/16 (2 vs. Carolina, 2/7/16). **Sacks** — 3 at Cincinnati, 9/25/16 (none). **Sack yards** — 12 at Cincinnati, 9/25/16 (none). **Forced fumbles** — none (1 vs. Carolina, 2/7/16). **Fumble recoveries** — 1, twice, last at Jacksonville, 12/4/16 (none). **Fumble return yards** — 15t vs. Indianapolis, 9/18/16 (none).

RAY'S SACKS BY QUARTERBACK

Figures in italics include postseason totals

Quarterback	Sacks	Quarterback	Sacks
Andy Dalton	3.0	Teddy Bridgewater	1.0
Derek Carr	1.0	Philip Rivers	1.0
Ben Roethlisberger	1.0	Matt [*] Ryan	
Tom Brady	1.0	Connor Cook	1.0

SHANE RAY'S 2017 GAME-BY-GAME

2017 DENVER (3-4)		T.A	CKLE	ES					
Date Opponent	P/S	UT	Α	TT	S-Yds.	I-Yds.	PD	FF	FR
GAMES 1-6				INJ	IURED RESE	RVE			
Oct 30 at Kansas City	S	1	2	3	0-0	0-0	0	0	0
Season Totals	1/1	1	2	3	0-0	0-0	0	0	0



BRADLEY ROBY

25

CORNERBACK

5-11 • 194 • 4TH YR. • OHIO STATE BORN: May 1, 1992, in Fort Worth, Texas

Нісн School: Peachtree Ridge High School, Suwanee, Ga.

Acquired: Draft #1 (31st overall), 2014

NFL Year: 4th • Year with Broncos: 4th

NFL GAMES PLAYED/STARTED: 55/11 • POSTSEASON GP/GS: 4/0

ROBY AT A GLANCE:

- A fourth-year cornerback who played all 55 possible regular-season games (11 starts) and four postseason contests in his first four NFL seasons with the Broncos.
- Totaled 163 tackles (145 solo), six interceptions (121 yds.), two sacks (3 yds.), 38 passes defensed, four forced fumbles, three fumble recoveries and three defensive scores (2 INT-TD, 1 FR-TD) during his career.
- Tallied 39 tackles (34 solo), two interceptions returned for touchdowns (102 yds.), eight passes defensed and one forced fumble with Denver in 2016.
- Recorded 40 tackles (34 solo), 10 passes defensed, one interception, one forced fumble and one fumble recovery returned for a touchdown in 2015.
- Tied for the second-most passes defensed (13) and tackles (64) among rookie cornerbacks in 2014.
- Started all 37 games played during his career at Ohio State University, totaling eight interceptions and 44 passes defensed.
- Contributed five touchdowns during his collegiate career, including two interception returns, two blocked punt returns and one fumble return.
- Selected by the Broncos in the first round (31st overall) of the 2014 NFL Draft.

CAREER TRANSACTIONS: Signed by Denver as a draft choice 6/10/14.



2017: Roby recorded five tackles (3 solo), one interception and two passes defensed vs. LAC (9/11)... Tallied two solo tackles and one pass defensed vs. Dal. (9/17)... Posted four tackles (3 solo) and one pass defensed at Buf. (9/24)... Recorded two solo stops and one pass defensed vs. Oak. (10/1) and vs. NYG (10/15)... Posted three solo tackles and two passes defensed at LAC (10/22)... Registered two solo tackles at K.C. (10/30).

2016: Roby played all 16 games (4 starts), returning a pair of interceptions for touchdowns (102 yds.) and finishing with 39 tackles (34 solo), eight passes defensed and one forced fumble... Intercepted Philip Rivers and returned it 49 yards for a touchdown vs. S.D. (10/30)... Matched his career high with nine tackles (8 solo) and added one sack at Oak. (11/6)... Intercepted Blake Bortles and returned it 51 yards for a touchdown at Jac. (12/4)... Became just the ninth Bronco with multiple interceptions returned for a touchdown in a single season.

2015: Roby notched 40 tackles (34 solo), one interception (19 yds.), 10 passes defensed, one forced fumble and one fumble returned for a touchdown in 16 regular-season games... Totaled five solo tackles, three passes defensed and one forced fumble in three postseason contests... Returned a fumble 21 yards for a touchdown with 0:27 remaining in the fourth quarter for the game-winning score at K.C. (9/17)... Intercepted Lions QB Matthew Stafford (19 yds.) at Det. (9/27)... Recorded five solo tackles, one pass defensed and one forced fumble vs. Min. (10/4)... Totaled three solo tackles and forced a fumble that led to Denver's game-winning drive in Denver's AFC Divisional Playoff Game vs. Pit. (1/17)... Intercepted Patriots QB Tom Brady on a two-point conversion attempt with 0:13 seconds left in the game to seal Denver's victory in the AFC Championship Game vs. N.E. (1/24)...

ROBY RECORDS TWO PICK-65 IN 2016 BRONCOS WITH MULTIPLE INTERCEPTIONS RETURNED FOR A TOUCHDOWN, SINGLE SEASON **Player** No. Year Nemiah Wilson 1967 2 2 2 2 2 2 2 John Rowser 1976 Mike Harden 1986 Jimmy Spencer 2000 Deltha O'Neal 2002 Champ Bailey 2005 Chris Harris Jr. 2012 2 Agib Talib 2014 Agib Talib 2015 2 **Bradley Roby** 2016

ROBY MAKES IMMEDIATE IMPACT AS A ROOKIE **MOST PASSES DEFENSED BY A ROOKIE, NFL, 2014 MOST TACKLES BY A ROOKIE CB, NFL, 2014** GP GS PD GP GS TT **Player Player** E.J. Gaines, Stl. 15 15 E.J. Gaines, Stl. 15 15 70 15 Bradley Roby, Den. 16 2 13 Bradley Roby, Den. 16 2 64 Bashaud Breeland, Was. 15 13 3. Bashaud Breeland, Was, 15 58 16 16 Kyle Fuller, Chi. 16 14 10 Kyler Fuller, Chi. 16 14 50 Travis Carrie, Oak, 13 8 Travis Carrie, Oak 13 4 37

Posted two solo tackles and three passes defensed in Denver's Super Bowl 50 victory vs. Car. (2/7).

2014: Selected in the first round (31st overall) of the 2014 NFL Draft, Roby played 16 regular-season games (2 starts) and totaled 64 tackles (62 solo), one sack (3 yds.), two interceptions, 13 passes defensed, two forced fumbles and two fumble recoveries... Tied for the second-most passes defensed (13) and tackles (64) among rookie cornerbacks in 2014... Made his Broncos debut in the season opener vs. Ind. (9/7) and finished with seven solo tackles, three passes defensed and a fumble recovery... Recorded his first career sack (3 yds.) at NYJ (10/12)... Picked off quarterback Tom Brady at N.E. (11/2) for his first career interception... Tallied four solo tackles and one pass defensed in his first career start vs. Mia. (11/23)... Totaled a career-high nine solo tackles and one forced fumble vs. Buf. (12/7)... Picked off quarterback Andrew Luck in the second quarter of Denver's AFC Divisional Playoff Game vs. Ind. (1/11), joining safety Quinton Carter (2011) as the only rookies in team history with a postseason pick.

COLLEGE: Roby started all 37 games played during his career at Ohio State University, totaling eight interceptions (two returned for touchdowns) and 44 passes defensed... Returned two blocked punts for touchdowns and one recovered fumble for a touchdown as a Buckeye... Named a first-team All-Big Ten Conference selection for his 2013 campaign in which he totaled 69 tackles (54 solo), three interceptions (120 yds.) and 16 passes defensed... Opened all 12 games in 2012 for the undefeated Buckeyes and was named a second-team All-America selection in addition to a first-team all-conference pick... Led the nation and tied a school record with 19 passes defensed while being tabbed as a Jim Thorpe Award semifinalist... Finished his 2012 season as the only player in the country to score touchdowns three different ways (INT, FR, BP)... Started all 13 games as a redshirt freshman in 2011 and earned the Buckeyes' First Year Defensive Player Award after tying for the team lead with three interceptions (57 yds.).

<u>PERSONAL:</u> Roby played cornerback, wide receiver and kick returner at Peachtree Ridge High School in Suwanee, Ga., where he was a four-time scholar athlete... Received All-Gwinnett County accolades following his senior year in 2009 after leading his team to the state quarterfinals... Majored in communications at Ohio State... The son of Betty and James, Bradley Roby was born on May 1, 1992, in Fort Worth, Texas.

		R	OBY'	S R	EGL	JLAR :	SEAS	ON	RE	COF	RD			
Year Club 2014 Denver 2015 Denver 2016 Denver 2017 Denver CAREER TOTALS	G 16 16 16 7 55	\$ 2 4 4 1 1	UT 62 34 34 17 147	A 2 6 5 3 16	TT 64 40 39 20 163	S-Yds. 1-3 0-0 1-0 0-0 2-3	I-Yds. 2-0 1-19 2-103 1-0 6-121	PD 13 10 8 8 8	FF 2 1 1 0 4	FR 2 1 0 0 3	TD-Int. 0 0 2 0 2	TD-FR 0 1 0 0 1 1	\$ 0 0 0	Pts. 0 6 12 0 18
			RO	3Y'S	5 PO	STSE	ASON	1 RE	CO	RD				
Year Club 2014 Denver 2015 Denver CAREER TOTALS	G 1 3 4	S 0 0 0	UT 2 5 7	A 0 0 0 0	TT 2 5 7	S-Yds. 0-0 0-0 0-0	I-Yds. 1-2 0-0 1-2	PD 1 3 4	FF 0 1	FR 0 0 0	TD-Int. 0 0 0 0	TD-FR 0 0 0	S 0 0 0	Pts. 0 0 0

ROBY'S SINGLE-GAME HIGHS

(Postseason in parentheses)

Tackles — 9, twice, last at Oakland, 11/6/16 (3 vs. Pittsburgh, 1/17/16). **Interceptions** — 1, five times, last at Jacksonville, 12/4/16 (1 vs. Indianapolis, 1/11/15). **Interception return yards** — 51t, twice, last at Jacksonville, 12/4/16 (2 vs. Indianapolis, 1/11/15). **Passes defensed** — 3 vs. Indianapolis, 9/7/14 (3 vs. Carolina, 2/7/16). **Sacks** — 1, twice, last at Oakland, 11/6/16 (none). **Sack yards** — 3 at N.Y. Jets, 10/12/14 (none). **Forced fumbles** — 1, 4x, last at New Orleans, 11/13/16 (1 vs. Pittsburgh, 1/17/16). **Fumble recoveries** — 1, three times, last at Kansas City, 9/17/15 (none). **Fumble return yards** — 21t at Kansas City, 9/17/15 (none).



BRADLEY ROBY'S 2017 GAME-BY-GAME

2017 D	ENVER (3-4)		T,A	CKLE	ES						
Date	Opponent	P/S	UT	Α	TT	S-Yds.	I-Yds.	PD	FF	FR	
Sep 11	vs. LA Chargers*	Р	3	2	5	0-0	1-0	2	0	0	
Sep 17	vs. Dallas*	S	2	0	2	0-0	0-0	1	0	0	
Sep 24	at Buffalo	Р	3	1	4	0-0	0-0	1	0	0	
Oct 1	vs. Oakland*	Р	2	0	2	0-0	0-0	1	0	0	
Oct 15	vs. New York Giants	Р	2	0	2	0-0	0-0	1	0	0	
Oct 22	at LA Chargers	Р	3	0	3	0-0	0-0	2	0	0	
Oct 30	at Kansas Čity	Р	2	0	2	0-0	0-0	0	0	0	
Season 1	Totals	7/1	17	3	20	0-0	1-0	8	0	0	



EMMANUEL SANDERS

WIDE RECEIVER

5-11 • 180 • 8TH YR. • SOUTHERN METHODIST

BORN: March 17, 1987, in Bellville, Texas HIGH SCHOOL: Bellville (Texas) High School

Acquired: Unrestricted Free Agent (Pittsburgh), 2014

NFL YEAR: 8th • YEAR WITH BRONCOS: 4th

NFL GAMES PLAYED/STARTED: 108/70 • POSTSEASON GP/GS: 8/4



1(0)

SANDERS AT A GLANCE:

• An eighth-year wide receiver who saw action in 108 regular-season games (70 starts) and eight postseason contests (4 starts) during his first seven NFL seasons with Pittsburgh (2010-13) and Denver (2014-17), totaling 442 receptions for 5.867 yards (13.3 avg.) with 33 to

10's TROPHY CASE

Pro Bowls (2)2014, '16

- ing 442 receptions for 5,867 yards (13.3 avg.) with 33 touchdowns during that span.
- Recorded three consecutive 1,000-yard seasons during his first three years with Denver (2014-16), registering 14 100-yard receiving games, 20 touchdowns and 34 catches of 25-plus yards.
- Teamed with Demaryius Thomas to become just the seventh pair of teammates with three consecutive 1,000-yards receiving seasons.
- Became one of eight active NFL players with three consecutive 1,000-yard seasons (2014-16), totaling 79 catches for 1,032 yards with five touchdowns and earning his second Pro Bowl selection in 2016.
- Finished second on the Broncos with 76 receptions for 1,135 yards (14.9 avg.) and six touchdowns in the 2015 regular season in addition to ranking second among all NFL players with 230 yards on 16 catches in the postseason.
- Earned his first career Pro Bowl selection following his initial season with the Broncos in 2014 after ranking fifth in the NFL in receptions (101) and receiving yards (1,404)—figures that ranked fifth and fourth, respectively, in league history among players with a new team.
- Combined with Thomas (111-1,619) to record the most receiving yards (3,023) and tie for the most receptions (212) by an offensive tandem in the NFL in 2014—marking the second time a pair of Broncos teammates posted 100-plus receptions in the same season.
- Owns 1,083 career kickoff return yards on 45 attempts (24.1 avg.) and is one of just four NFL players since he entered the league in 2010 to post at least 3,000 yards receiving and 1,000 yards on kickoff returns.
- Named AFC Special Teams Player of the Week during his rookie season in 2010 after posting two kickoff returns of 35-plus yards, including a 37-yarder that set up the Steelers' game-winning field goal at Miami (10/24/10).
- Finished his collegiate career at Southern Methodist University as the school's all-time leader in career receptions (235), receiving yards (3,791), receiving touchdowns (34) and 100-yard receiving games (16).
- Joined the Broncos as an unrestricted free agent (Pittsburgh) on March 16, 2014.
- Selected by Pittsburgh in the third round (82nd overall) of the 2010 NFL Draft.

CAREER TRANSACTIONS: Signed by Pittsburgh as a draft choice 6/14/10; Signed by Denver as an unrestricted free agent 3/16/14.



2017: Sanders caught three passes for 26 yards (8.7 avg.) vs. LAC (9/11)... Tallied had six receptions for 62 yards (10.1 avg.) with two touchdowns vs. Dal. (9/17) to represent his sixth career multi-touchdown game...

	MOST RECEPTION	S, NFL, 2	<u>2014</u>		MOST RECEIVING Y	ARDS, NFI	<u>, 2014</u>
	Player	Team	No.		Player	Team	No.
1.	Antonio Brown	Pit.	129	1.	Antonio Brown	Pit.	1,698
2.	Demaryius Thomas	Den.	111	2.		Den.	1,619
3.	Julio Jones	Atl.	104	3.	Julio Jones	Atl.	1.593
4.	Matt Forte	Chi.	102	4.	Jordy Nelson	G.B.	1.519
5.	Emmanuel Sanders	Den.	101	5.	Emmanuel Sanders	Den.	1,404

Posted seven catches for 75 yards (10.7 avg.) at Buf. (9/24)... Totaled four catches for 27 yards (6.8 avg.) vs. Oak. (10/1)... Caught five passes for 76 yards (15.2 avg.) before leaving the game with an ankle injury vs. NYG (10/15)... Was inactive at LAC (10/22) and at K.C. (10/30).

2016: Sanders became one of eight active NFL players with three consecutive 1,000-yard seasons, totaling 79 catches for 1,032 yards (13.1 avg.) with five touchdowns... Selected to his second career Pro Bowl... Recorded his 12th career 100-yard game, finishing with nine catches for 117 yards (13.0 avg.) with two touchdowns at Cin. (9/25)... Recorded the second-highest receiving total of his career (7-162, 1 TD) as well as his 13th overall 100-yard game vs. K.C. (11/27)... Caught three passes for 48 yards (16.0 avg.) vs. N.E. (12/18), surpassing 1,000 receiving yards for the third consecutive year.

2015: Sanders recorded his second consecutive 1,000-yard season, finishing with 76 receptions for 1,135 yards (14.9 avg.) with six touchdowns in addition to returning 17 punts for 103 yards (6.1 avg.)... Posted 16 catches for 230 yards (14.4 avg.) in Denver's three postseason contests... Recorded his first 100-yard game (9-111) of the season at Oak. (10/11)... Scored on a career-long 75-yard reception and finished with four catches for 109 yards (27.3) at Cle. (10/18)... Caught six passes for 90 yards (15.0 avg.) with a 64-yard touchdown reception at Ind. (11/8), making him the ninth Bronco with multiple 60-plus yard scores in a season... Set a career-high with 181 receiving yards (10-181) at Pit. (12/20), with his 205 yards from scrimmage (181 rec., 24 rush) representing the 25th time in team history a Broncos player topped 200 yards of offense... Caught five passes for 85 yards (17.0 avg.) in Denver's AFC Divisional Playoff Game vs. Pit. (1/17)... Posted five catches for a team-high 62 yards (12.4 avg.) in Denver's AFC Championship Game vs. N.E. (1/24)... Posted a game-high six catches for 83 yards (13.8 avg.) in Denver's Super Bowl 50 victory vs. Car. (2/7).

2014: Sanders started all 16 games and earned his first career Pro Bowl selection after setting career-highs in receptions (101), receiving yards (1,404) and touchdowns (9)... Recorded 16 catches of 25-plus yards, the second-best mark in the NFL in 2014... Ranked fourth and fifth, respectively, in NFL history for receiving vardage and reception totals for players in their first year with a new team... Combined with Demaryius Thomas (111) to become just the second 100-catch duo in franchise history (Rod Smith/Ed McCaffrey, 2000)... Registered seven 100-yard receiving games... Notched his first career 100-yard game vs. K.C. (9/14)... Had 11 receptions for 149 yards at Sea. (9/21) with eight of those receptions converting for first downs... Hauled in his first touchdown as a Bronco vs. S.F. (10/19)...Totaled nine receptions for 120 yards (13.3 avg.) and a career-high three touchdowns, which tied a team record, vs. S.D. (10/23)... Posted his fifth 100-yard receiving game of the season (10 rec. for a career-high 151 yds.) at N.E. (11/2) to become just the third Bronco (WR Rod Smith, 2000; WR Brandon Lloyd, 2010) to record at least five 100-yard receiving games through the team's first eight contests... Recorded his second career multi-touchdown game (5-67, 2 TDs) and his second such performance in three games at Oak. (11/9)... Notched his sixth 100-yard receiving game (5-102) before leaving the game with a concussion sustained in the third quarter at Stl. (11/16)... Made his first career postseason start in the AFC Divisional Playoff Game vs. Ind. (1/11) and finished with seven catches for 46 yards (6.6 avg.).

2013: Sanders played all 16 games for the second consecutive season and started 10 contests while finishing with 67 receptions, 740 receiving yards and six touchdowns... Totaled four catches of 40-plus yards, including a career-long 55-yard touchdown reception at NYJ (10/13)... Returned 10 kickoffs for 268 yards (26.8 avg.)... Made seven catches in the Steelers' regular-season opener vs. Ten. (9/8) to surpass 100 career receptions... Ran for a two-point conversion at Oak. (10/27)... Caught a touchdown in three consecutive contests (Games 11-13).

2012: Sanders appeared in all 16 regular-season games for the Steelers and registered 44 receptions for 626 yards (14.2 avg.) with one touchdown... Converted first downs on 15-of-18 third-down catches... Added nine punt returns for 93 yards (10.3 avg.) on special teams.

2011: Sanders saw action in 11 regular-season games and totaled 22 catches for 288 yards (13.1 avg.) with two touchdowns... Missed five games with knee and foot injuries... Led the Steelers with six receptions for 81 yards (13.5 avg.) in Pittsburgh's AFC Wild Card Game at Den. (1/8).

2010: Selected by Pittsburgh in the third round (82nd overall) of the 2010 NFL Draft, Sanders played in 13 regular-season games (1 start) for the Steelers and finished his rookie season with 28 receptions for 376 yards (13.4 avg.) with two touchdowns... Served as the club's primary kickoff returner and totaled 628 yards on 25 returns (25.1 avg.)... Appeared in all three postseason contests for the Steelers and contributed seven catches for 91 yards (13.0 avg.)... Caught his first career touchdown pass vs. N.E. (11/14)... Started his first career game in Pittsburgh's regular-season finale at Cle. (1/2)... Contributed two catches for 17 yards (8.5 avg.) in Super Bowl XLV vs. G.B. (2/6) before leaving the game with a foot injury.

<u>COLLEGE:</u> Sanders finished his collegiate career as Southern Methodist University's all-time career leader in receptions (235), receiving yards (3,791), receiving touchdowns (34) and 100-yard receiving games (16) as he topped the 600-yard mark in all four seasons on campus... Named first-team All-Conference USA following his senior year when he set single-season school records with 98 catches for 1,339 yards (13.7 avg.) to go along with seven touchdowns.

PERSONAL: Sanders was an all-district running back, wide receiver and safety at Bellville (Texas) High School, where he was named Team MVP and Tri-County Offensive Player of the Year following his senior campaign... Emmanuel Sanders was born on March 17, 1987.



SANDERS' REGULAR SEASON RECORD

					RE	CEIVI	NG		KI	CKOF	F RETU	JRNS	3		PUNT	RETU	IRNS		
Year	Club	G	S	No.	Yds.	Avg.	LG	TD	No.	Yds.	Avg.	LG	TD	No.	FC	Yds.	Avg.	LG	TD
2010	Pittsburgh	13	1	28	376	13.4	35	2	25	628	25.1	48	0	4	1	60	15.0	38	0
2011	Pittsburgh	11	0	22	288	13.1	32	2	5	93	18.6	25	0	3	0	22	7.3	10	0
2012	Pittsburgh	16	7	44	626	14.2	37	1	1	27	27.0	27	0	9	9	93	10.3	63	0
2013	Pittsburgh	16	10	67	740	11.0	55t	6	10	268	26.8	46	0	0	0	0	0.0	—	0
2014	Denver	16	16	101	1,404	13.9	48	9	3	54	18.0	22	0	1	1	11	11.0	11	0
2015	Denver	15	15	76	1,135	14.9	75t	6	1	13	13.0	13	0	17	20	103	6.1	14	0
2016	Denver	16	16	79	1,032	13.1	64	5	0	0	_	_	0	0	0	0	_	_	0
2017	Denver	5	5	25	266	10.6	33	2	0	0	_	_	0	0	0	0	_	_	0
CAREE	R TOTALS	108	70	442	5,867	13.3	75t	33	45	1,083	24.1	48	0	34	31	289	8.5	63	0
BRON	COS TOTALS	5 52	52	281	3,837	13.7	75t	22	4	67	16.8	35	0	18	21	114	6.3	14	0

ADDITIONAL STATISTICS: Special-teams tackles — 2010 (12), 2011 (2), TOTAL (14). Miscellaneous Tackles — 2014 (1), 2015 (2), 2016 (1), TOTAL (4). Special-teams fumbles — 2010 (1 FF), 2011 (1 FR), TOTAL (1 FF, 1 FR). Rushing — 2012 (1 for 4 yds.), 2013 (1 for 25 yds.), 2014 (8 for 44 yds.), 2015 (3 for 29 yds.), TOTAL (13 for 102 yds., 7.8 avg., 25 LG). Completed a 15-yard pass vs. Seattle (9/18/11). Sacked for a loss of seven yards on a pass attempt vs. Washington (10/28/12). Ran for a two-point conversion at Oakland (10/27/13).

SANDERS' POSTSEASON RECORD

				REC	CEIVIN	١G		KI	CKOFI	F RETI	JRNS		PUNT	RETU	IRNS		
Year Club	G	S	No.	Yds.	Avg.	LG	TD	No.	Yds.	Avg.	LG TD	No.	FC	Yds.	Avg.	LG	TD
2010 Pittsburgh	3	0	7	91	13.0	12	0	0	0	0.0	— 0	0	0	0	0.0	—	0
2011 Pittsburgh	1	0	6	81	13.5	18	0	0	0	0.0	— 0	0	0	0	0.0	—	0
2014 Denver	1	1	7	46	6.6	17	0	0	0	0.0	— 0	0	0	0	0.0	—	0
2015 Denver	3	3	16	230	14.4	34	0	0	0	0.0	— 0	0	0	0	0.0	_	0
CAREER TOTALS	8	4	36	448	12.4	34	0	0	0	0.0	— 0	0	0	0	0.0	_	0

ADDITIONAL STATISTICS: Special-teams tackles — 2010 (5), TOTAL (5). Miscellaneous Tackles—2015 (1), TOTAL (1). Miscellaneous FR—2016 (1), TOTAL (1).

SANDERS' SINGLE-GAME HIGHS

(Postseason in parentheses)

Receptions — 11, twice, last at Tennessee, 12/11/16 (7 vs. Indianapolis, 1/11/15). Receiving yards — 181 at Pittsburgh, 12/20/15 (85 vs. Pittsburgh, 1/17/16). Longest reception — 75t at Cleveland, 10/18/15 (34 vs. Pittsburgh, 1/17/16). Receiving touchdowns — 3 vs. San Diego, 10/23/14 (none). Kick returns — 6 vs. New England, 11/14/10 (none). Kick return yards — 156 vs. New England, 11/14/10 (none). Longest kick return — 48 at Miami, 10/24/10 (none). Punt returns — 3, four times, last vs. Baltimore, 9/13/15 (none). Punt return yards — 76 at N.Y. Giants, 11/4/12 (none). Longest punt return — 63 at N.Y. Giants, 11/4/12 (none).

SANDERS' 100 YARD RECEIVING GAMES (14)

*denotes win (Sanders' teams are 8-6 when he records 100 or more yards receiving in a game.)

Date	Opponent	No.	Yds.	Avg.	LG	TD
9/14/14	vs. Kansas City*	8	108	13.5	48	0
9/21/14	at Seattle	11	149	13.5	42	0
10/5/14	vs. Arizona*	7	101	14.4	30	0
10/23/14	vs. San Diego*	9	120	13.3	38	3
11/2/14	at New England	10	151	15.1	28	0
11/16/14	at St. Louis	5	102	20.4	42t	1
11/23/14	vs. Miami*	9	125	13.9	35	0
10/11/15	at Oakland*	9	111	12.3	45	0
10/18/15	at Cleveland*	4	109	27.3	75t	1
11/29/15	vs. New England*	6	113	18.8	39	0
12/20/15	at Pittsburgh	10	181	18.1	61t	1
9/25/16	at Cincinnati*	9	117	13.0	41t	2
11/27/16	vs. Kansas City	7	162	23.1	64	1
12/11/16	at Tennessee	11	100	9.8	17	1

EMMANUEL SANDERS' 2017 GAME-BY-GAME

2017 DE	ENVER (3-4)			REC	EIVIN	IG		SCOR	ING
Date	Opponent	P/S	No.	Yds.	Avg.	LG	TD	2pt.	Pts.
Sep 11	vs. LA Chargers*	S	3	26	8.7	20	0	0	0
Sep 17	vs. Dallas*	S	6	62	10.3	25	2	0	12
Sep 24	at Buffalo	S	7	75	10.7	29	0	0	0
Oct 1	vs. Oakland*	S	4	27	6.8	15	0	0	0
Oct 15	vs. New York Giants	S	5	76	15.2	33	0	0	0
Oct 22	at LA Chargers				ll.	NACTI	VE		
Oct 30	at Kansas Čity				ll.	VACTI	VE		
Season T	otals	5/5	25	266	10.6	33	2	0	12



TREVOR SIEMIAN

QUARTERBACK

6-3 • 220 • 3rd Yr. • Northwestern

Born: Dec. 26, 1991, in Windermere, Fla.

HIGH SCHOOL: Olympia High School, Windermere, Fla.

Acquired: Draft #7a (250th overall), 2015

NFL Year: 3rd • Year with Broncos: 3rd

NFL GAMES PLAYED/STARTED: 22/21



SIEMIAN AT A GLANCE:

- A third-year quarterback who has appeared in 22 games (21 starts), completing 441-of-733 passes (60.2 pct.) for 5,070 yards with 27 touchdowns (81.9 rtg.).
- Started 14 games for Denver in 2016, completing 289-of-486 passes (59.5%) for 3,401 yards with 18 touchdowns and 10 interceptions (84.6 rtg.).
- Totaled three games with at least 300 yards passing in 2016 to represent the second-highest total by a quarterback in his first season starting for the Broncos.
- Became the first quarterback in NFL history with 300 passing yards, four passing touchdowns and zero interceptions in his first career road start, accomplishing that feat at Cincinnati (9/26/16).
- Spent his rookie season in 2015 on Denver's active roster and appeared in one regular-season game.
- Played 44 games (14 starts) in his career at Northwestern University, completing 550-of-934 passes (58.9 pct.) for 5,931 yards with 27 touchdowns and 24 interceptions in addition to rushing for six touchdowns.
- Finished his career ranked fourth all-time at NU in career passing yardage (5,931), fourth in completions (550), sixth in total offense (5,908 yds.) despite only starting 14 games.
- Selected by the Broncos in the seventh round (250th overall) of the 2015 NFL Draft.

CAREER TRANSACTIONS: Signed by Denver as a draft choice 5/15/15.



2017: Siemian completed 17-of-28 passes for 219 yards (60.7 pct.) with two touchdowns and one interception (94.2 rtg.) in addition to rushing for 19 yards and one touchdown... Completed 22-of-32 passes (68.8%) for 231 yards with a career-tying four touchdowns and one interception (116.0 rtg.) vs. Dal. (9/17)... Ran his streak of consecutive games with multiple touchdowns to three games (Week 17, 2016-Week 2, 2017)... Completed 24-of-40 passes (60.0 pct.) for 259 yards with two interceptions at Buf. (9/24)... Finished 16-of-26 passing (61.6 pct.) for 179 yards with one touchdown (94.9 rtg.) vs. Oak. (10/1)... Completed 29-of-50 passes (58.0 pct) for a career-best 376 yards with one touchdown and two interceptions (71.8 rtg.) vs. NYG (10/15)... Finished 25-of-35 passing (71.4 pct) for 207 yards with one interception (74.3 rtg.) at LAC (10/22)... Completed 19-of-36 passes (52.8 pct) for 198 yards with one touchdown and three interceptions at K.C. (10/30).

2016: Siemian started all 14 games played, completing 289-of-486 passes (59.5%) for 3,401 yards with 18 touchdowns and 10 interceptions (84.6 rtg.)... Recorded the second-most 300-yard games (3) for a quarter-back in his first season starting for the Broncos... Posted a win in his first NFL start vs. Car. (9/8), finishing the regular-season opener completing 18-of-26 passes (69.2%) with one touchdown and two interceptions (69.1 rtg.) in addition to rushing five times for 20 yards (4.0 avg.)... Became the first player in NFL history with 300 passing yards, four passing touchdowns and zero interceptions in his first career road start at Cin. (9/25)... Finished the game 23-of-35 for 312 yards (65.7%) with four touchdowns (132.1 rtg.)... Completed 20-of-34 passes (58.8%) for 368 yards with three touchdowns (125.6 rtg.) vs. K.C. (11/27)... Joined Peyton Manning (4x) and John Elway as the only players in franchise history to throw for 350 yards and three touchdowns without an interception in a single game... Recored his third career 300-yard game, completing 35-of-51

SIEMIAN'S 300-YARD GAMES IN 2016 MOST 300-YARD PASSING GAMES IN FIRST SEASON STARTING FOR THE BRONCOS **Player** Year No. Peyton Manning 2012 Trevor Siemian 2016 3 Kyle Orton 2 2 2 2009 Brian Griese 1999 Frank Tripucka 1960

SIEMIAN'S TOUCHDOWNS THROUGH FIRST 16 GAMES AS A STARTER MOST PASSING TOUCHDOWNS THROUGH FIRST 16 STARTS AS A BRONCO **Player** Year(s) Peyton Manning 2012 37 2. Frank Tripucka 1960-61 27 24 2016-17 3. **Trevor Siemian** 23 22 22 22 1972-73 Charley Johnson Kyle Orton 2009-10 Jay Cutler 2006-07 Jake Plummer 2003-04

passes (68.6%) for 334 yards with one touchdown (93.1 rtg.) at Ten. (12/11).

Year

2015

2016

CAREER TOTALS

22

21

733

441

60.2

2015: Selected by the Broncos in the seventh round (250th overall) of the 2015 NFL Draft, Siemian was active for six regular-season games and played in one contest... Took one snap in his NFL debut at Pit. (12/20)... Inactive for Denver's three playoff contests.

COLLEGE: Siemian played 44 games (14 starts) during his career at Northwestern University, completing 550-of-934 passes (58.9 pct.) for 5,931 yards with 27 touchdowns and 24 interceptions in addition to rushing for six scores... Started all 11 games played his redshirt senior season, recording 228 completions on 392 attempts for 2.214 yards with seven touchdown and 11 interceptions in addition to five rushing touchdowns before missing the remainder of the season with a torn ACL... Saw action in all 12 games as a junior, completing 178-of-298 passes for 2.149 yards with 11 touchdowns and nine interceptions.

PERSONAL: Siemian threw for an Orange County-record 6,144 career yards and 53 touchdowns in three seasons at Olympia High School in Winderemer, Fla., and was named the Orlando Sentinel's 2009 Central Florida Offensive Player of the Year... Selected a first-team All-Central Florida pick in 2009 and a second-team choice in 2008 as well as first-team all-metro in 2009... Also lettered in baseball... Majored in communication studies at Northwestern... Last name is pronounced sim-EE-in... Trevor Siemian was born on Dec. 26, 1991, in Windermere, Fla.

SIEMIAN'S REGULAR SEASON RECORD **PASSING** Club Comp. Yds./Att. Sack/Yds. G **S** 0 Att. Pct. Yds. Int. LG Rtg. 0 0 0 Denver 0 0 0/0 486 289 3,401 7.0 3.7 2.1 76t 31/187 84.6 59.5 10 Denver 14 14 18 2017 Denver 247 152 61.5 1,669 6.8 9 3.6 10 4.0 44 25/159 76.8

27

3.7 20 76t

2.7

56/346

81.9

5,070 SIEMIAN'S SINGLE-GAME HIGHS

(Postseason in parentheses)

Pass attempts — 51 at Tennessee, 12/11/16. **Pass completions** — 35 at Tennessee, 12/11/16. **Passing yards** — 376 vs. New York Giants, 10/15/17. **Completion percentage (min. 10 att.)** — 71.4% at Los Angeles Chargers, 10/17/17. **Touchdown** - 4, twice, last vs. Dallas, 9/17/17. Longest pass completion — 76t vs. Kansas City, 11/27/16.

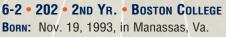
TREVOR SIEMIAN'S 2017 GAME-BY-GAME

2017 DENVER	(3-4)			P	ASSI	NC	i				RUSHING						
Opponent	P/S	Att.	Comp.	Yds.	Pct.	TD	INT	LG	S/Yds.	Rtg.	Att.	Yds.	Avg.	LG	TD		
vs. LAC (9/11)*	S	28	17	219	60.7	2	1	44	4/38	94.2	6	19	3.2	8	1		
vs. Dal. (9/17)*	S	32	22	231	68.8	4	1	27	2/29	116.0	5	14	2.8	6	0		
at Buf. (9/24)	S	40	24	259	60.0	0	2	29	3/4	58.2	3	12	4.0	7	0		
vs. Oak. (10/1)*	S	26	16	179	61.5	1	0	29	4/24	94.9	4	1	0.3	4	0		
vs. NYG (10/15)	S	50	26	376	58.0	1	2	40	4/28	71.8	1	9	9.0	9	0		
at LAC (10/22)	S	35	25	207	71.4	0	1	23	5/25	74.3	2	14	7.0	8	0		
at K.C. (10/30)	S	36	19	198	52.8	1	3	29	3/11	43.5	2	20	10.0	14	0		
Season Totals	7/7	247	152	1.669	61.5	9	10	44	25/159	76.8	23	89	3.9	14	1		



JUSTIN SIMMONS

CAFETY



HIGH SCHOOL: Martin County High School, Stuart, Fla.

Acquired: Draft #3 (98th overall), 2016

NFL Year: 2nd • Year with Broncos: 2nd

NFL GAMES PLAYED/STARTED: 20/10



SIMMONS AT A GLANCE:

- A second-year safety who played 20 games (10 starts) in his first two seasons with Denver, posting 60 tackles (47 solo), one sack (9 yds.), three interceptions (83 yds.), eight passes defensed, one blocked extra point and five special-teams stops.
- Named AFC Special Teams Player of the Week (Week 10, 2016) after blocking an extra point that led to the game-winning defensive two-point conversion at New Orleans (11/3/16).
- Opened 32-of-50 games at Boston College, racking up 229 tackles (165 solo), eight interceptions (50 yds.), 22 passes defensed, four forced fumbles, four fumble recoveries and one sack (15 yds.).
- Attended Martin County High School in Stuart, Fla., earning All-Area Defensive Player of the Year honors in addition to being named second-team All-Florida.
- Selected by the Broncos in the third round (98th overall) of the 2016 NFL Draft.

CAREER TRANSACTIONS: Signed by Denver as a draft choice 5/13/16.



2017: Simmons recorded six tackles (3 solo) vs. LAC (9/11)... Notched six tackles (4 solo) vs. Dal. (9/17)... Posted five tackles (4 solo) at Buf. (9/24)... Intercepted EJ Manuel to seal Denver's victory vs. Oak (10/1) in addition to recording one solo tackle and two passes defensed... Led the team with 11 tackles (all solo) and posted two passes defensed vs. NYG (10/15)... Posted two tackles at LAC (10/22)... Recorded five tackles (3 solo) at K.C. (10/30).

2016: Selected by the Broncos in the third round (98th overall) of the 2016 NFL Draft, Simmons played 13 games (3 starts) and recorded 24 tackles (20 solo), one sack (9 yds.), two interceptions (83 yds.), four passes defensed, one blocked extra point and five special-teams stops... Posted one solo tackle in his NFL debut vs. Car. (9/8)... Blocked an extra point with 1:22 remaining at N.O. (11/13) that was returned for the game-winning defensive two-point conversion to earn AFC Special Teams Player of the Week recognition... Made his first career start and finished with two tackles (1 solo) vs. N.E. (12/18).

COLLEGE: Simmons opened 32-of-50 games at Boston College, racking up 229 tackles (165 solo), eight interceptions (50 yds.), 22 passes defensed, four forced fumbles, four fumble recoveries and one sack (15 yds.)... Started all 12 games at safety for the nation's top-ranked defense (254.3 ypg.) as a senior... Finished with 67 tackles (49 solo), five interceptions (28 yds.), seven passes defensed, two forced fumbles and three fumble recoveries, earning All-Atlantic Coast Conference second-team honors... Opened all 13 games in his junior campaign, starting the first seven contests at safety before moving to cornerback for the final six games... Led the team with 76 tackles (63 solo) and added two interceptions (20 yds.), seven passes defensed and one sack (15 yds.)... Saw action in all 13 games as a sophomore, recording 34 tackles (22 solo), three passes defensed and one fumble recovery... Appeared in all 12 games as a true-freshman, starting six contests at safety and one at cornerback.

HIGH SCHOOL: Simmons attended Martin County High School in Stuart, Fla., where he earned All-Area Defensive Player of the Year honors from *Scripps Treasure Coast Newspapers...* Named second-team all-state as a senior in addition to first-team all-area as a junior and senior... Played in the Palm Beach County-Treasure Coast Senior All-Star Game... Totaled 24 career interceptions and returned two for touchdowns in addition to seeing action at wide receiver and running back.

PERSONAL: Simmons majored in communications at Boston College and was presented with the Jay McGillis Memorial Scholarship... Justin Simmons was born on Nov. 19, 1993, in Manassas, Va.

		9	51M	MOI	15 ′	REC	JULAF	SEA	102	1 R	EC	ORD			
Year	Club	G	S	UT	Α	TT	S-Yds.	I-Yds.	PD	FF	FR	TD-Int.	TD-FR	S	Pts.
2016	Denver	13	3	20	4	24	1-9	2-83	4	0	0	0	0	0	0
2017	Denver	7	7	27	9	36	0-0	1-0	4	0	0	0	0	0	0
CAREE	R TOTALS	20	10	47	13	60	1-9	3-83	8	0	0	0	0	0	0

ADDITIONAL STATISTICS: Special-teams tackles — 2016 (5), TOTAL (5), Blocked an extra point at New Orleans, 11/13/16.




SIMMONS' SINGLE-GAME HIGHS

(Postseason in parentheses)

JUSTIN SIMMONS' 2017 GAME-BY-GAME

2017 D	ENVER (3-4)		T⊿	CKLE	ES						
Date	Opponent	P/S	UT	Α	TT	S-Yds.	I-Yds.	PD	FF	FR	
Sep 11	vs. LA Chargers*	S	3	3	6	0-0	0-0	0	0	0	
Sep 17	vs. Dallas*	S	4	2	6	0-0	0-0	0	0	0	
Sep 24	at Buffalo	S	4	1	5	0-0	0-0	0	0	0	
Oct 1	vs. Oakland*	S	1	0	1	0-0	1-0	2	0	0	
Oct 15	vs. New York Giants	S	11	0	11	0-0	0-0	2	0	0	
Oct 22	at LA Chargers	S	1	1	2	0-0	0-0	0	0	0	
Oct 30	at Kansas Čity	S	3	2	5	0-0	0-0	0	0	0	
Season 7	Totals	7/7	27	9	36	0-0	1-0	4	0	0	



KEVIN SNYDER

45

INSIDE LINEBACKER

6-2 • 245 • 2ND YR. • RUTGERS

BORN: July 25, 1992, in Mechanicsburg, Pa.

HIGH SCHOOL: Cumberland Valley High School, Mechanicsburg, Pa.

Acquired: Practice Squad Signee, 2017

NFL Year: 2nd • Year with Broncos: 2nd

NFL GAMES PLAYED/STARTED: 1/0 • POSTSEASON GP/GS: 0/0

SNYDER AT A GLANCE:

- A second-year linebacker who spent time on New England (2015) and Denver's (2017) active roster in addition to competing on practice squads with the 49ers (2015), Patriots (2015) and Broncos (2016-17).
- Totaled 229 tackles, 6.5 sacks, one forced fumble, one fumble recovery and 10 passes defensed in 51 career games (25 starts) at Rutgers University.
- Was waived/injured by Detroit on Oct. 12, 2015.
- Signed with Denver as a practice signee on Oct. 24, 2017.
- Entered the NFL with Detroit as a college free agent on May 7, 2015.

CAREER TRANSACTIONS: Signed by Detroit as a college free agent 5/7/15; Waived by Detroit 10/13/15; Signed by San Francisco (practice squad) 11/24/15; Waived by San Francisco 12/1/15; Signed by New England (practice squad) 12/16/15; Signed by New England (active roster) 1/23/16; Waived by New England 9/8/16; Signed by Denver (practice squad) 12/15/16; Waived by Denver 9/2/17; Signed by Denver (practice squad) 10/24/17; Signed by Denver (active roster) 10/28/17.



2017: Snyder made his NFL debut at K.C. (10/30) after being signed to Denver's practice squad on Oct. 24 and promoted to the active roster on Oct. 28.

2016: Snyder competed on Denver's practice squad after joining the club on Dec. 15.

2015: Snyder, who entered the NFL as a college free agent with Detroit on May 7, was on New England's active roster for one postseason contest... Placed on injured reserve by Detroit on Aug. 25 and was waived with an injury designation on Oct. 13... Joined San Francisco's practice squad on Nov. 24 and competed with the club before being waived on Dec. 1... Signed to New England's practice squad on Dec. 16 and was elevated to the club's active roster before New England's AFC Championship Game at Den. (1/24).


COLLEGE: Snyder played 51 games (25 starts) at Rutgers University, racking up 229 total tackles, 6.5 sacks, one forced fumble, one fumble recovery and 10 passes defensed... Started 11-of-12 games as a senior, finishing with 63 tackles and five passes defensed... Opened all 13 games as a junior, ranking second on the team with 96 tackles.

PERSONAL: Snyder was a three-year starter Cumberland Valley High School in Mechanicsburg, Pa... Named a Class AAAA First Team All-State selection as a senior at linebacker after posting 83 tackles and two interpretions... Added nearly 1,000 yards with 12 touchdowns on the ground... Kevin Snyder was born on July 25, 1992, in Wexford, Pa.

SNYDER'S REGULAR SEASON RECORD															
Year Club 2015 New England	G	S	UT	A 0	TT 0	S-Yds . 0-0	I-Yds . 0-0	PD 0	FF 0	FR 0	TD-Int.	TD-FR	S 0	Pts.	
2016 Denver	U	U	U	U	-	RACTICE SO		U	U	U	U	0	U	U	
2017 Denver 1 0 0 0 0 0-0 0-0 0 0 0 0 0 0															
CAREER TOTALS	1	0	0	0	0	0-0	0-0	0	0	0	0	0	0	0	
	SNYDER'S POSTSEASON RECORD														
Year Club G S UT A TT S-Yds. I-Yds. PD FF FR TD-Int. TD-FR S Pts. 2015 New England 0 0 0 0 0-0 0-0 0															

KEVIN SNYDER'S 2017 GAME-BY-GAME

2017 D	ENVER (3-4)		TA	ACKLES	5					
Date	Opponent	P/S	UT	Α	TT	S-Yds.	I-Yds.	PD	FF	FR
	SIGNED BY	DENVER (PRAC	CTICE S	QUAD) OCT	. 24/	SIGNED BY	DENVER (A	CTIVE RO	STER)	OCT. 28
Oct 30	at Kansas City	P	0	0	0	0-0	0-0	0	0	0
Season 1	Totals	1/0	0	0	0	0-0	0-0	0	0	0



DONALD STEPHENSON

TACKLE

6-6 • 312 • 6th Yr. • Oklahoma

BORN: Sept. 30, 1988, in Kansas City, Mo.

HIGH SCHOOL: Blue Springs High School, Kansas City, Mo. Acquired: Unrestricted Free Agent (Kansas City), 2016

NFL YEAR: 6th • YEAR WITH BRONCOS: 2nd

NFL GAMES PLAYED/STARTED: 76/33 • POSTSEASON GP/GS: 3/3

STEPHENSON AT A GLANCE:

- A sixth-year offensive tackle who started 33-of-76 regular-season games and all three postseason contests played during his first five NFL seasons with Kansas City (2012-15) and Denver (2016-17).
- Opened 12-of-13 games played at right tackle in his first season with the Broncos in 2016.
- Started 15 games at left tackle, eight games at right tackle and one game as a short-yardage tight end in his first four years in the league with Kansas City.
- Saw action in all 16 games (6 starts at LT, 1 start at RT) in 2015 in addition to opening both postseason contests for the Chiefs at right tackle.
- Appeared in 32 games (23 starts at LT) along the offensive line at the University of Oklahoma, earning All-Big 12 Conference honorable-mention honors as senior in 2011.
- Joined the Broncos as an unrestricted free agent on March 9, 2016.
- Selected by Kansas City in the third round (74th overall) of the 2012 NFL Draft.

<u>CAREER TRANSACTIONS:</u> Signed by Kansas City as a draft choice 5/17/12; Signed by Denver as an unrestricted free agent 3/9/16.



2017: Stephenson played on offense and special teams vs. LAC (9/11) and vs. Dal. (9/17)... Was active but did not play at Buf. (9/24)... Saw action on offense and special teams vs. Oak. (10/1)... Was inactive vs. NYG (10/15), at LAC (10/22) and at K.C. (10/30).

2016: Stephenson opened 12-of-13 games played at right tackle in his first season with the Broncos... Made his Broncos debut at right tackle vs. Car. (9/8)... Missed three games due to injury.

2015: Stephenson appeared in all 16 regular-season games (7 starts) for the third time in his career and made two postseason starts... Opened the first six games of the season at left tackle before starting the season finale at right tackle... Helped the Chiefs rush for the sixth most yards per game (127.8) in the NFL... Allowed two or less sacks for the third consecutive season according to STATS, LLC... Started at right tackle in Kansas City's AFC Wild Card Playoff Game vs. Hou. (1/9) and AFC Divisional Playoff Game at N.E. (1/16).

2014: Stephenson appeared in 12 regular-season games for the Chiefs, allowing two sacks according to STATS, LLC... Helped the Chiefs rank 10th in the league in rushing yards per game (119.9) as RB Jamaal Charles posted his third consecutive 1,000-yard season... Made his season debut in Week 5 at S.F. (10/5).

2013: Stephenson started 7-of-16 games played and one postseason contest... Started three games at right tackle before shifting to left tackle for the final four games of the season... Contributed to Charles' 1,287-yard rushing total... Started at right tackle in the Chiefs' AFC Wild Card Playoff Game at Ind. (1/4).

2012: Selected by the Chiefs in the third round (74th overall) of the 2012 NFL Draft, Stephenson started seven games and saw action in every regular-season contest as a rookie... Made his NFL debut on special teams vs. Atl. (9/9)... Made his first career start as short-yardage tight end at S.D. (11/1)... Started at left tackle in five of the final six games of the season.

COLLEGE: Stephenson appeared in 32 games at the University of Oklahoma with all 23 of his starts coming at left tackle between his junior and senior seasons... Opened 13 contests at left tackle his senior campaign en route to earning All-Big 12 Conference honorable mention honors... Saw action in 14 games (10 starts) his junior season.

PERSONAL: Stephenson attended Blue Springs High School outside of Kansas City, Mo., where he was named all-league as a junior... Missed most of his senior season due to injury... Donald Stephenson was born on Sept. 30, 1988, in Kansas City, Mo.

STEPHENSON'S REGULAR SEASON RECORD

Year	Club	G	S
2012	Kansas City	16	7
2013	Kansas City	16	7
2014	Kansas City	12	0
2015	Kansas City	16	7
2016	Denver	13	12
2017	Denver	3	0
CARE	R TOTALS	76	33

ADDITIONAL STATISTICS: Miscellaneous tackles — 2016 (3), TOTAL (3). Miscellaneous FR — 2015 (1), TOTAL (1).

STEPHENSON'S POSTSEASON RECORD

Year	Club	G	S
2013	Kansas City	1	1
2015	Kansas City	2	2
CARE	ER TOTALS	3	3



DARIAN STEWART

26

SAFETY




Born: Aug. 4, 1988, in Hunstville, Ala.

HIGH SCHOOL: Lee High School, Hunstville, Ala. **Acquired:** Unrestricted Free Agent (Baltimore), 2015

ACCOMED. Officetholder Free Agent (Dathilore),

NFL YEAR: 8th • YEAR WITH BRONCOS: 3rd

NFL Games Played/Started: 107/68 • Postseason GP/GS: 5/5



STEWART AT A GLANCE:

• An eighth-year safety who appeared in 107 career regular-season games (68 starts) and made five postseason starts during his first seven NFL seasons with St. Louis (2010-13), Baltimore (2014) and Denver (2015-17).

26's TROPHY CASE

Pro Bowls (1) 2016

- Totaled 358 tackles (263 solo), seven interceptions (63 yds.), 39 passes defensed, six forced fumbles, five fumble recoveries, 24 special-teams stops and one blocked punt during his first eight NFL campaigns.
- Selected to his first career Pro Bowl in 2016 after posting 68 tackles (55 solo), three interceptions (36 yds.), six passes defensed, one forced fumble and one fumble recovery for the Broncos.
- Started 13-of-15 games played for Denver in 2015, posting 59 tackles (46 solo), one interception, 10 passes defensed, one forced fumble and two fumble recoveries.
- Saw action in all 16 games (14 starts) for the first time in his career with Baltimore in 2014, finishing fourth on the Ravens with 53 tackles (37 solo) and adding four passes defensed, one forced fumble and one blocked punt.
- Competed in the first two postseason games of his career for Baltimore in 2014 and recorded three tackles, one interception, one fumble recovery and two passes defensed.
- Played in 50 games (36 starts) at the University of South Carolina, totaling 197 tackles, two interceptions, 22 passes defensed, four forced fumbles and four fumble recoveries.
- Joined the Broncos as an unrestricted free agent (Baltimore) on March, 12, 2015.
- Entered the NFL with St. Louis as a college free agent on April 26, 2010.

<u>CAREER TRANSACTIONS:</u> Signed by St. Louis as a college free agent 4/26/10; Signed by Baltimore as an unrestricted free agent 3/23/14; Signed by Denver as an unrestricted free agent 3/12/15.



2017: Stewart posted six tackles (5 solo) vs. LAC (9/11)... Recorded three solo tackles vs. Dal. (9/17)... Notched seven tackles (6 solo) at Buf. (9/24)... Led the team with seven tackles (5 solo) vs. Oak. (10/1)... Totaled six tackles (4 solo) vs. NYG (10/15)... Registered one solo tackle at LAC (10/22)... Posted one interception, two passes defensed and two solo stops at K.C. (10/30).

2016: Stewart was selected to his first career Pro Bowl after tying for the team lead with three interceptions (36 yds.) while adding 68 tackles (55 solo), six passes defensed, one forced fumble and one fumble recovery... Intercepted Saints quarterback Drew Brees twice (11 yds.) and returned a fumble 28 yards at N.O. (11/13)... Became the first Bronco since Deltha O'Neal (vs. K.C., 10/7/01) to record at least three turnovers in a single game... Registered seven tackles (3 solo) and one forced fumble vs. N.E. (12/18).

2015: Stewart started 13-of-15 regular-season games played in 2015, posting 59 tackles (46 solo), one interception, 10 passes defensed, one forced fumble and two fumble recoveries... Totaled 10 tackles (7 solo), one sack (8 yds.), one interception (8 yds.), one forced fumble and three passes defensed in three postseason starts... Intercepted Ravens QB Joe Flacco in the end zone with 0:28 seconds left in the fourth quarter to seal Denver's season-opening victory vs. Bal. (9/13)... Matched his career high with three passes defensed and added four solo tackles vs. N.E. (11/29)... Posted five tackles (4 solo) and one special-teams stop in Denver's AFC Divisional Playoff Game vs. Pit. (1/17)... Intercepted Patriots QB Tom Brady and added three tackles (1 solo) in Denver's AFC Championship Game vs. N.E. (1/24)... Recorded three solo tackles, one sack (8 yds.), two passes defensed and one forced fumble Denver's Super Bowl 50 victory vs. Car. (2/7).

2014: Stewart saw action in all 16 games (14 starts) for the first time in his career with Baltimore in 2014, producing 53 tackles (37 solo), four passes defensed, one forced fumble and one blocked punt... Started the first two playoff games of his career and tallied three tackles (3 solo), two passes defensed, one interception and one forced fumble... Made a season-high nine tackles in his Ravens debut vs. Cin. (9/7)... Blocked a punt that was returned 11 yards for a touchdown vs. Jac. (12/14)... Started and recorded one solo tackle, one interception, two passes defensed and one fumble recovery in Baltimore's AFC Wild Card Playoff Game at Pit. (1/3).

2013: Stewart appeared in 13 games (6 starts) for the Rams and collected 36 tackles (30 solo), five passes defensed, one forced fumble, one fumble recovery and three special-teams stops... Notched a season-best

nine tackles (8 solo) and posted two passes defensed vs. N.O. (12/15)... Forced a fumble and returned it 19 yards vs. Jac. (10/6).

2012: Stewart played 12 games for St. Louis and registered six solo tackles, one pass defensed and six special-teams stops... Recorded three solo tackles each at Buf. (12/9) and vs. Ari. (10/4).

2011: Stewart appeared in 15 games (13 starts) for the Rams and recorded 91 tackles, three sacks (23 yds.), one interception, 10 passes defensed, two forced fumbles and seven special-teams stops... Led the Rams in passes defensed (10) and ranked third on the team in tackles (91)... Posted a career-high 12 tackles (7 solo) to go along with one sack (8 yds.) and one special-teams stop vs. Sea. (11/20)... Returned his first career interception 27 yards for a touchdown vs. N.O. (10/30).

2010: Stewart, who entered the NFL with St. Louis as a college free agent, played 13 games as a rookie and recorded 11 tackles (8 solo) to go along with one sack (8 yds.), one pass defensed and four special-teams stops.

COLLEGE: Stewart played 50 games (36 starts) for the University of South Carolina, compiling 197 tackles, two interceptions, 22 passes defensed, four forced fumbles and four fumble recoveries... Started all 13 games his senior season and was selected to play the East-West Shrine Game.

PERSONAL: Stewart played running back and free safety at Lee High School in Huntsville, Ala., where he was selected at the *Huntsville Times'* Super All-Metro Most Valuable Player as a senior... Excelled on the basketball court as a point guard, lettering four times and being named City MVP in 2004... Darian Stewart was born on Aug. 4, 1988, in Huntsville, Ala.

	STEWART'S REGULAR SEASON RECORD														
Year	Club	G	S	UT	Α	TT	S-Yds.	I-Yds.	PD	FF	FR	TD-Int.	TD-FR	S	Pts.
2010	St. Louis	13	0	8	3	11	1-8	0	2	0	1	0	0	0	0
2011	St. Louis	15	13	55	36	91	3-23	1-27	11	2	0	1	0	0	6
2012	St. Louis	12	0	6	0	6	0-0	0	0	0	0	0	0	0	0
2013	St. Louis	13	6	30	6	36	0-0	0	5	1	1	0	0	0	0
2014	Baltimore	16	14	37	16	53	0-0	1-0	3	1	0	0	0	0	0
2015	Denver	15	13	46	13	59	0-0	1-0	10	1	2	0	0	0	0
2016	Denver	16	16	55	13	68	0-0	3-36	6	1	1	0	0	0	0
2017	Denver	7	6	26	6	32	0-0	1-0	2	0	0	0	0	0	0
CARE	ER TOTALS	107	68	263	93	359	4-31	7-63	39	6	5	1	0	0	6
BRON	COS TOTAL	S 38	35	127	32	160	0-0	5-36	18	2	3	0	0	0	0

ADDITIONAL STATISTICS: Special-teams tackles — 2010 (4), 2011 (7), 2012 (6), 2013 (3), 2015 (4), TOTAL (24). Blocked a punt that was returned by Baltimore's Kamar Aiken for a TD vs. Jacksonville (12/14/14).

	STEWART'S POSTSEASON RECORD													
Year Club	G	S	UT	Α	TT	S-Yds.	I-Yds.	PD	FF	FR	TD-Int.	TD-FR	S	Pts.
2014 Baltimore	2	2	3	0	3	0-0	1-0	2	0	1	0	0	0	0
2015 Denver	3	3	8	3	11	1-8	1-8	3	1	0	0	0	0	0
CAREER TOTALS	5	5	11	3	14	1-8	2-8	3	1	- 1	0	0	0	0

ADDITIONAL STATISTICS: Special-teams tackles — 2015 (1), TOTAL (1).

STEWART'S SINGLE-GAME HIGHS

(Postseason in parentheses)

Tackles — 12 vs. Seattle, 11/20/11 (5 vs. Pittsburgh, 1/17/15). **Interceptions** — 2 at New Orleans, 11/13/16 (1, twice, last vs. New England, 1/16/16). **Interception return yards** — 27 vs. New Orleans, 10/30/11 (8 vs. New England, 1/24/16). **Passes Defensed** — 3, three times, last vs. New England, 11/29/15 (2, twice, last vs. Carolina, 2/7/16). **Fumble recoveries** — 1, five times, last at New Orleans, 11/13/16 (1 at Pittsburgh, 1/3/15). **Fumble return yards** — 28 at New Orleans, 11/13/16 (0 at Pittsburgh, 1/3/15).

DARIAN STEWART'S 2017 GAME-BY-GAME

2017 D	ENVER (3-4)		TΔ	CKLE	S						
Date	Opponent	P/S	UT	Α	TT	S-Yds.	I-Yds.	PD	FF	FR	
Sep 11	vs. LA Chargers*	S	5	1	6	0-0	0-0	0	0	0	
Sep 17	vs. Dallas*	Р	3	0	3	0-0	0-0	0	0	0	
Sep 24	at Buffalo	S	6	1	7	0-0	0-0	0	0	0	
Oct 1	vs. Oakland*	S	5	2	7	0-0	0-0	0	0	0	
Oct 15	vs. New York Giants	S	4	2	6	0-0	0-0	0	0	0	
Oct 22	at LA Chargers	S	1	0	1	0-0	0-0	0	0	0	
Oct 30	at Kansas Čity	S	2	0	2	0-0	1-0	2	0	0	
Season	Totals	7/6	26	6	32	0-0	1-0	2	0	0	



AQIB TALIB

.

CORNERBACK

6-1 • 205 • 10th Yr. • Kansas

BORN: Feb. 13, 1986, in Cleveland

HIGH SCHOOL: Berkner High School, Richardson, Texas Acquired: Unrestricted Free Agent (New England), 2014

NFL YEAR: 10th • YEAR WITH BRONCOS: 4th

NFL GAMES PLAYED/STARTED: 127/113 • POSTSEASON GP/GS: 8/8



- A 10th-year cornerback who appeared in 127 career regular-season games (113 starts) and started eight playoff contests during his first nine seasons with Tampa Bay (2008-12), New England (2012-13) and Denver (2014-17).
- Totaled 436 tackles (342 solo), one sack (8 yds.), 34 interceptions (722 yds.), 116 passes defensed, three forces furbles and three furbles recovering during his forces.

All-Pro (First Team) (1) 2016 **All-Pro (Second Team) (1)** 2013

21's TROPHY CASE

forces fumbles and three fumble recoveries during his first nine seasons in the NFL.

- Posted the most interceptions (34) in the NFL among cornerbacks since he entered the league (2008) and is one of just three players at his position to be selected to the Pro Bowl in each of the last four seasons (2013-16).
- Ranks first in the NFL with 10 interceptions returned for touchdowns since becoming a regular starter in 2009 (fourth most all-time).
- Named an Associated Press First-Team All-Pro selection in 2016 for the first time in his career after recording 43 tackles (32 solo), three interceptions (86 yds., 1 TD) and 12 passes defensed for the Broncos.
- Earned his third consecutive Pro Bowl nod in 2015, finishing the season with 45 tackles (39 solo), three interceptions (123 yds., 2 TDs) and 13 passes defensed.
- Selected to his second consecutive Pro Bowl in his first year with the Broncos in 2014 after ranking third in the NFL opponent quarterback rating (72.2) when targeted defensively, according to Pro Football Focus.
- Helped Denver's defense allow the fewest yards per attempt (6.02) in the NFL as one of three Pro Bowlers in the Bronco's secondary in 2014.
- Named to his first career Pro Bowl in 2013 in addition to being recognized as a second-team All-Pro selection by the Associated Press.
- Selected as the NFL Alumni Defensive Back of the Year following his 2010 season when he totaled a career-high six interceptions for Tampa Bay.
- Named Conference Defensive Player of the Week on two occasions: at Arizona (10/31/10) and at San Diego (12/14/14).
- Matched a Buccaneers franchise record with a career-best three interceptions at Washington (10/4/09).
- Started 32-of-34 games played at the University of Kansas and earned consensus first-team All-America honors and unanimous first-team All-Big 12 Conference recognition following his final season for the Jayhawks in 2007.
- Joined the Broncos as an unrestricted free agent (New England) on March 12, 2014.
- Selected by Tampa Bay in the first round (20th overall) of the 2008 NFL Draft.

<u>CAREER TRANSACTIONS:</u> Signed by Tampa Bay as a draft choice 7/25/08; Traded to New England 11/1/12; Signed by Denver as an unrestricted free agent 3/12/14.



2017: Talib posted one solo tackle vs. LAC (9/11)... Recorded a 103-yard interception return, the third-longest such play in NFL history, and three passes defensed vs. Dal. (9/17)... Moved into sole possession of fourth place in league history with 10 career interceptions returned for a touchdown... Tallied two solo tackles and one pass defensed at Buf. (9/24)... Notched four tackles (3 solo) vs. Oak. (10/1)... Saw action on defense vs. NYG (10/15)... Posted two solo tackles and one pass defensed at LAC (10/22)... Recorded three tackles (1 solo) at K.C. (10/30).

2016: Talib earned his first career Associated Press All-Pro first-team honor and was named to his fourth consecutive Pro Bowl... Finished the season with 43 tackles (32 solo), three interceptions (86 yds., 1 TD) and

2



TALIB RACKS UP THE INTERCEPTIONS

Γ	MOST INTERCEPTIONS BY A CB, NFL,	(2008-PRES.)	MOS	T INTERCEPTIONS FOR A TD, NFL	., (2008-PRES.)
	Player	No.		Player	No.
	 Aqib Talib, T.B./N.E./Den. 	34	1.	Agib Talib, T.B./N.E./Den.	10
	Brent Grimes, Atl./Mia.T.B.	31	2.	Charles Tillman, Chi.	7
	Tramon Williams, G.B./Cle./Ari.	31		Charles Woodson, G.B./Oak.	7
	4. D. Rodgers-Cromartie, Ari./Phi./Den./NYG	30	4.	Dominique Rodgers-Cromartie, Ari./Phi	./Den./NYG 6
	Richard Sherman, Sea.	30			

12 passes defensed... Joined Patrick Peterson and Richard Sherman as the only NFL cornerbacks to make the Pro Bowl in each of the last four years... Recorded his ninth career interception returned for a touchdown (46 yds.)—his Broncos franchise-record fifth—vs. Ind. (9/18)... Intercepted a pair of passes (40 yds.) at Tampa Bay (10/2) in his first game playing in the city where he was drafted.

2015: Talib became one of four cornerbacks to be selected to the last three Pro Bowls with his third career nod after posting 45 tackles (39 solo), three interceptions (123. yds., 2 TDs) and 14 passes defensed... Recorded 14 tackles (13 solo) and six passes defensed in Denver's three postseason contests... Intercepted Ravens QB Joe Flacco and returned it 51 yards for his seventh-career pick-six vs. Bal. (9/13)... Blocked an extra point at Det. (9/27)... Intercepted Browns QB Josh McCown at Cle. (10/18) and returned it 63 yards for a touchdown—tying him for the most interception returns for touchdown in a career (4) in Broncos history and giving him the most interceptions returned for touchdown since entering the league in 2008... Posted four solo tackles and two passes defensed in Denver's AFC Divisional Playoff Game vs. Pit. (1/17)... Tallied five tackles (4 solo) and two passes defensed in Denver's Super Bowl 50 victory vs. Car. (2/7).

2014: Talib started 15 regular-season games and earned his second consecutive Pro Bowl selection after totaling 63 tackles (54 solo), four interceptions (62 yds.), 17 passes defensed, one sack (8 yds.) and one forced fumble... Returned two of his interceptions for touchdowns to become the eighth Bronco with multiple interception returns for touchdowns in franchise history (single season)... Secured the Broncos' win at NYJ (10/12) with a 22-yard interception return for a touchdown with 15 seconds remaining in the contest... Named AFC Defensive Player of the Week for his season-high eight tackles, one interception and three passes defensed in the team's win at S.D. (12/14), becoming the first NFL cornerback and fourth player in 2014 to reach those marks in a single game... Picked off quarterback Andy Dalton at Cin. (12/22) and returned the interception 33 yards for a touchdown on *Monday Night Football*... Recorded his first career sack (8 yds.) vs. Oak. (12/28).

2013: Talib started all 13 games played for the Patriots and earned his first career Pro Bowl selection in addition to being named second-team All-Pro by the Associated Press... Totaled 44 tackles (35 solo), four interceptions (12 yds.), 14 passes defensed, one forced fumble and one fumble recovery in the regular season... Added five tackles (3 solo) in two postseason starts... Combined to make four interceptions in Weeks 2-4 to represent the second three-game interception streak of his career... Matched his career high with three takeaways (2 INTs, 1 FF) vs. NYJ (9/12)... Tied a career high with four passes defensed at Atl. (9/29).

2012: Talib started 9-of-10 games played with Tampa Bay and New England, splitting time between the two clubs after a mid-season trade... Tallied 40 tackles (33 solo), two interceptions (59 yds.), 10 passes defensed and one fumble recovery on defense... Appeared in the season's first four games for the Buccaneers and recorded 21 tackles (20 solo), one interception and seven passes defensed... Blocked his first career punt in the season opener vs. Car. (9/9)... Traded to New England on Nov. 1 along with a 2013 seventh-round draft pick in exchange for a 2013 fourth-round selection... Opened 5-of-6 regular-season games for the Patriots and registered 19 tackles (13 solo), one interception (59 yds.), two passes defensed and one fumble recovery... Started both of New England's playoff games and contributed 10 tackles (9 solo) and one pass defensed... Intercepted Colts quarterback Andrew Luck and returned it 59 yards for a touchdown vs. Ind. (11/18) in his first game with the Patriots... Posted a career-best 10 tackles (9 solo) in New England's AFC Divisional Playoff Game vs. Hou. (1/13).

2011: Talib opened all 13 games played for Tampa Bay and totaled 42 tackles (41 solo), two interceptions (55 yds., 2 TDs), 11 passes defensed and one forced fumble... Scored on a 27-yard interception return and forced a fumble at Ten. (11/27)... Placed on injured reserve (hamstring) on Dec. 19.

2010: Talib started all 11 games he appeared in for the Buccaneers and made a career-high six interceptions (91 yds.) to go along with 50 tackles (47 solo) and 11 passes defensed... Named NFL Alumni Defensive Back of the Year, joining teammate Ronde Barber (2001) as the only players in franchise history to receive the honor... Recorded interceptions in his first three games of the season... Selected as NFC Defensive Player of the Week after posting two interceptions, including one returned 45 yards for a score, at Ari. (10/31)... Placed on injured reserve (hip) on Dec. 6.

2009: Talib started 15 games for Tampa Bay and tallied a personal-best 69 tackles (62 solo), 15 passes defensed and one fumble recovery in addition to intercepting five passes.

TALIB A PRO BOWLER IN	Four Co	NSECUTIVE YEARS	
MOST PRO BOWL SELECTIONS	BY AN NFL CORN	IERBACK SINCE 2013	
Player	Team(s)	No.	
Aqib Talib	N.E./Den.	4	
Patrick Peterson	Ari.	4	
Richard Sherman	Sea.	4	

TALIB RANKS FOURTH ALL-TIME IN PICK SIXES

MOST INTERCEPTIONS RETURN FOR A TOUCHDOWN, CAREER, NFL HISTORY

Player Team(s) No. Rod Woodson Pit./S.F./Bal./Oak 12 Darren Sharper G.B./Min./N.O. 2. 11 Charles Woodson G.B./Oak. 11 T.B./N.E./Den. 4. **Agib Talib** 10

2008: Selected by Tampa Bay in the first round (20th overall) of the 2008 NFL Draft, Talib appeared in 15 games (2 starts) as a rookie and contributed 27 tackles (19 solo), four interceptions (32 yds.) and nine passes defensed... Recorded his first career interception vs. Atl. (9/14).

COLLEGE: Talib opened 32-of-34 career games played at the University of Kansas and totaled 162 tackles, 13 interceptions, 43 passes defensed, two forced fumbles and two fumble recoveries for the Jayhawks... Declared for the NFL Draft following his junior season after being named a consensus first-team All-American and unanimous first-team All-Big 12 Conference selection... Named MVP of the 2008 Orange Bowl vs. Virginia Tech (1/3/08) after giving Kansas its first lead with a 60-yard interception returned for a touchdown.

PERSONAL: Talib attended Berkner High School in Richardson, Texas, where he was a first-team all-district and all-city defensive back... Agib Talib (pronounced UH-keeb TUH-leeb) was born on Feb. 13, 1986, in Cleveland.

TALIB'S REGULAR SEASON RECORD															
Year	Club	G	S	UT	Α	TT	S-Yds.	I-Yds.	PD	FF	FR	TD-Int.	TD-FR	S	Pts.
2008	Tampa Bay	15	2	19	8	27	0-0	4-32	9	0	0	0	0	0	0
2009	Tampa Bay	15	15	62	7	69	0-0	5-99	15	0	1	0	0	0	0
2010	Tampa Bay	11	11	47	3	50	0-0	6-91	11	0	0	1	0	0	6
2011	Tampa Bay	13	13	41	1	42	0-0	2-55	11	1	0	2	0	0	12
2012	T.B./N.E.	10	9	33	7	40	0-0	2-59	10	0	1	1	0	0	6
2013	New England	l 13	13	35	9	44	0-0	4-12	14	1	1	0	0	0	0
2014	Denver	15	15	54	9	63	1-8	4-62	16	1	0	2	0	0	12
2015	Denver	15	15	39	6	45	0-0	3-123	13	0	0	2	0	0	12
2016	Denver	13	13	32	11	43	0-0	3-86	12	0	0	1	0	0	6
2017	Denver	7	7	10	3	13	0-0	1-103	5	0	0	1	0	0	6
CAREI	ER TOTALS	127	113	342	66	436	1-8	34-722	116	3	3	10	Ō	Ó	60
BRON	COS TOTALS	50	50	137	29	165	1-8	11-384	46	1	0	6	Ō	0	36

ADDITIONAL STATISTICS: Blocked a punt vs. Carolina, 9/9/12. Blocked an extra point at Detroit, 9/27/15

				TAL	IB'S	PO	STSE	ASON	I RE	CO	RD				
Year	Club	G	S	UT	Α	TT	S-Yds.	I-Yds.	PD	FF	FR	TD-Int.	TD-FR	S	Pts.
2012	New England	2	2	9	1	10	0-0	0-0	1	0	0	0	0	0	0
2013	New England	2	2	3	2	5	0-0	0-0	0	0	0	0	0	0	0
2014	Denver	1	1	4	0	4	0-0	0-0	1	0	0	0	0	0	0
2015	Denver	3	3	13	1	14	0-0	0-0	6	0	0	0	0	0	0
CAREE	R TOTALS	8	8	29	4	33	0-0	0-0	8	0	0	0	0	0	0

TALIB'S SINGLE-GAME HIGHS

(Postseason in parentheses)

 $\begin{array}{l} \textbf{Tackles} \longrightarrow 9 \text{ vs. Carolina, } 11/14/10 \text{ } (10 \text{ vs. Houston, } 1/13/13). \textbf{Interceptions} \longrightarrow 3 \text{ at Washington, } 10/4/09 \text{ } (none). \textbf{Interception return yards} \longrightarrow 103 \text{ vs. Dallas, } 9/17/16 \text{ } (None). \textbf{Passes Defensed} \longrightarrow 4, \text{ twice, last at Atlanta, } 9/29/13 \text{ } (2, \text{ three times, last vs. Carolina, } 2/7/16). \textbf{Sacks} \longrightarrow 1 \text{ vs. Oakland, } 12/28/14 \text{ } (None). \textbf{Sack yards} \longrightarrow 8 \text{ vs. Oakland, } 12/28/14 \text{ } (None). \end{array}$

TALIB'S INTERCEPTIONS BY QUARTERBACK

Quarterback	INTs	Quarterback	INTs
Jason Campbell	3	Max Hall	
Matt Ryan	3	Matt Hasselbeck	
Geno Śmith		Colin Kaepernick	
Joe Flacco	2	Charlie Batch	1
Andrew Luck	2	Carson Palmer	
Jameis Winston		Philip Rivers	
Jimmy Clausen	1	Aaron Rodgers	
Andy Dalton			
Jake Delhomme	1	Matthew Stafford	
Derek Anderson	1	Seneca Wallace	
Josh Freeman	1	Alex Smith	
Josh McCown	1	Tom Brady	
Dak Prescott	1	,	



AQIB TALIB'S 2017 GAME-BY-GAME

2017 DE	NVER (3-4)		T.A	CKLE	ES						
Date	Opponent	P/S	UT	Α	TT	S-Yds.	I-Yds.	PD	FF	FR	
Sep 11	vs. LA Chargers*	S	1	0	1	0-0	0-0	0	0	0	
Sep 17	vs. Dallas*	S	1	0	1	0-0	1-103	3	0	0	
Sep 24	at Buffalo	S	2	0	2	0-0	0-0	1	0	0	
Oct 1	vs. Oakland*	S	3	1	4	0-0	0-0	0	0	0	
Oct 15	vs. New York Giants	S	0	0	0	0-0	0-0	0	0	0	
Oct 22	at LA Chargers	S	2	0	2	0-0	0-0	1	0	0	
Oct 30	at Kansas Čity	S	1	2	3	0-0	0-0	0	0	0	
Season To	tals	7/7	10	3	13	0-0	1-103	5	0	0	



JORDAN TAYLOR

0

WIDE RECEIVER

6-5 • 210 • 2ND YR. • RICE

BORN: Feb. 18, 1992, in Sherman, Texas

HIGH SCHOOL: Dennison (Texas) High School

Acquired: College Free Agent, 2015

NFL Year: 2nd • Year with Broncos: 2nd

NFL GAMES PLAYED/STARTED: 20/2



TAYLOR AT A GLANCE:

- A second-year wide receiver who appeared in 20 games (2 starts) for Denver in 2016-17 after spending the entire 2015 season competing on the club's practice squad.
- Caught 16 passes for 209 yards (13.1 avg.) with two touchdowns for the Broncos in 2016.
- Started 37-of-42 games at wide receiver for Rice University and amassed 175 receptions for 2,585 yards (14.8 avg.) with 20 touchdowns after converting from quarterback to wide receiver during his redshirt freshman season.
- Entered the NFL with Denver as a college free agent on May 2, 2015.

CAREER TRANSACTIONS: Signed by Denver as a college free agent 5/2/15; Waived by Denver 9/5/15; Signed by Denver (practice squad) 9/7/15.



2017: Taylor was inactive vs. LAC (9/11), vs. Dal. (9/17) and at Buf. (9/24)... Recorded a solo tackle on a fake punt in his regular-season debut vs. Oak. (10/1)... Caught three passes for 26 yards vs. NYG (10/15)... Started and caught one pass for seven yards at LAC (10/22)... Made one catch for eight yards at K.C. (10/30).

2016: Taylor played all 16 games and caught 16 passes for 209 yards (13.1 avg.) with two touchdowns in addition to making two special-teams tackles and recovering a special-teams fumble... Made his NFL debut vs. Car. (9/8)... Caught his first career pass (20 yds.) vs. Ind. (9/18)... Scored his first career receiving touchdown (14 yds.) and finished with two catches for 32 yards (16.0 avg.) at N.O. (11/13)... Caught a 6-yard touchdown vs. K.C. (11/27)... Matched his career-high three with catches for a personal-best 41 yards (13.7 avg.) vs. Oak. (1/1).

2015: Taylor, who entered the NFL with Denver as a college free agent, spent his entire rookie season on the club's practice squad.

<u>COLLEGE:</u> Taylor started 37-of-42 games at wide receiver for Rice University and amassed 175 receptions for 2,585 yards (14.8 avg.) with 20 touchdowns after converting from quarterback to wide receiver during his redshirt freshman season... Recorded 100-yard games on eight occasions... Named a second-team All Conference-USA selection in 2013 and 2014... Finished 2014 with 54 catches for 842 yards (14.8 avg.) with seven touchdowns despite missing three games with an injury... Recorded 48 catches for 780 yards (16.3 avg.) with six scores in his last eight games of the 2014 season.

PERSONAL: Taylor threw for 3,766 yards and 40 touchdowns in addition to rushing for 2,500 yards and 39 touchdowns in his career... Earned all-district and honorable mention all-state honors as a wide receiver as a sophomore before moving to quarterback as a junior... Caught 29 passes for 546 yards (18.8) and 11 touchdowns as a sophomore... Played baseball and earned all-district honors as an outfielder as a junior as a senior... His brother, Ryan, was an offensive lineman at UCLA and is now the offensive line coach at Tyler (Texas) Junior College... Jordan Taylor was born on Feb. 18, 1992, in Sherman, Texas.

	TAYLOR'S REGULAR SEASON RECORD													
					RE	CEIVING					SCOR	ING		
Year	Club	G	S	No.	Yds.	Avg.	LG	TD	TD	TDr	TDp	TDrt	2pt	Pts.
2015	Denver			Pl	RACTICE	SQUĂD					•		•	
2016	Denver	16	0	16	209	13.1	35	2	2	0	2	0	0	12
2017	Denver	4	2	5	41	8.0	11	0	0	0	0	0	0	0
CAREE	R TOTALS	20	2	21	250	11.9	35	2	2	0	2	0	0	12

ADDITIONAL STATISTICS: Special-teams tackles — 2016 (2), TOTAL (2). Defensive tackle— 2017 (1), TOTAL (1). Special-teams

FR — 2016 (1), TOTAL (1).



JORDAN TAYLOR'S 2017 GAME-BY-GAME

2017 DE	ENVER (3-4)		- 1	RECE	EIVIN	IG		SCOR	ING
Date	Opponent	P/S	No.	Yds.	Avg.	LG	TD	2pt.	Pts.
Sep 11	vs. LA Chargers*			IN	IACTIVE				
Sep 17	vs. Dallas*			IN	IACTIVE	Ξ			
Sep 24	at Buffalo			IN	IACTIVE	Ξ			
Oct 1	vs. Oakland*	Р	0	0	_	_	0	0	0
Oct 15	vs. New York Giants	Р	3	26	8.7	11	0	0	0
Oct 22	at LA Chargers	S	1	7	7.0	7	0	0	0
Oct 30	at Kansas Čity	S	1	8	8.0	8	0	0	0
Season T	otals	4/2	5	41	8.2	11	0	0	0



DEMARYIUS THOMAS

88

WIDE RECEIVER

88's TROPHY CASE

All-Pro (2nd team) (2) 2013-14

6-3 • 229 • 8th Yr. • Georgia Tech Born: Dec. 25, 1987, in Montrose, Ga.

HIGH SCHOOL: West Laurens High School, Montrose, Ga.

Acquired: Draft #1a (22nd overall), 2010

NFL Year: 8th • Year with Broncos: 8th

NFL GAMES PLAYED/STARTED: 108/94 • POSTSEASON GP/GS: 10/10



- An eighth-year wide receiver and five-time Pro Bowl selection who played 108 regular-season games (94 starts) and opened all 10 postseason contests for the Broncos during his first seven NFL seasons.
- Ranks first in franchise history with 35 total games with 100-plus receiving yards—a figure that ties for third in the NFL since 2011 when he recorded his first 1
- third in the NFL since 2011 when he recorded his first 100-yard receiving output.
- Owns the NFL's longest active streak of 1,000-yard receiving seasons (5).
 Joined Torry Holt (6) and Marvin Harrison (5) as the only players in NFL history with five consecutive seasons totaling at least 90 receptions and 1,000 receiving yards.
- Teamed with Emmanuel Sanders in 2016 to become just the seventh pair of teammates in NFL history with three consecutive seasons totaling 1,000 receiving yards.
- Joined Ring of Fame safety Steve Atwater (8, 1990-97) and Pro Football Hall of Fame tight end Shannon Sharpe (7, 1992-98) as the only Broncos with five straight Pro Bowl selections.
- Established a franchise single-season record with 1,619 receiving yards and ranking second in team annals with 111 catches on the year in 2014.
- Set a team record in 2014 for most 100-yard receiving games (10), reaching the century mark in seven consecutive contests (Games 4-10) to tie for the second-longest streak in league history.
- Combined with teammate Emmanuel Sanders to post three consecutive 1,000-yard seasons, joining Rod Smith and Ed McCaffrey (1998-2000) as the only tandems in team history to do so.
- Established a Broncos single-game receiving yardage record with his 226-yard performance vs. Arizona (10/5/14) to earn AFC Offensive player of the Week recognition.
- Ranked second in the NFL with 14 receiving touchdowns and fourth in the league with 1,430 yards on 92 catches in 2013 to earn his second consecutive Pro Bowl selection and Associated Press second-team All-Pro recognition.
- Combined with teammate Eric Decker to represent the most prolific receiving tandem (2,718 yds.) in the NFL in 2013.
- Selected to his first Pro Bowl following the 2012 season in which he caught 94 passes for 1,434 yards (15.3 avg.) with 10 touchdowns, ranking fourth in the league in receiving yards and posting the second-most 25+yard receptions (18) in the NFL.
- Fueled Denver's 29-23 win against Pittsburgh in the AFC Wild Card round (1/8/12) with his four-catch, 204-yard performance that included an 80-yard game-winning touchdown reception on the first play of overtime.
- Totaled eight receptions for 97 yards (12.1 avg.) with one touchdown in his NFL debut vs. Seattle (9/19/10) to mark the second-most catches by a Broncos rookie in his pro debut and become just the ninth player (since 1970) to record at least eight catches in their first NFL game.
- Finished his career at Georgia Tech ranked fourth in school history in receiving yards (2,339), fourth in touchdown catches (15) and seventh in receptions (120).
- Averaged nearly 20 yards per reception during his collegiate career, posting the fifth-best receiving average (19.5) for a career in Atlantic Coast Conference history.
- Selected by the Broncos in the first round (22nd overall) of the 2010 NFL Draft.

CAREER TRANSACTIONS: Signed by Denver as a draft choice 8/1/10.



(11.8 avg.) vs. Dal. (9./17)... Caught six passes for 98 yards (16.3 avg.) at Buf. (9/24)... Made one catch for 11 yards vs. Oak. (10/1)... Tallied his 35th career 100-yard output (10-133) vs. NYG (10/15)... Caught two passes for nine yards at LAC (10/22)... Made five catches for 66 yards (13.2 avg.) at K.C. (10/30).

2016: Thomas produced his fifth consecutive 90-catch, 1,000-yard season in 2016 (90-1,083-5 TD) in addition to earning his fifth straight Pro Bowl nod... Led the team with five catches for 90 yards (18.0 avg.) and caught a two-point conversion vs. Ind. (9/18), moving past WR Ed McCaffrey into fourth place on the team's all-time receptions list (465)... Tallied his 33rd career 100-yard game (6-100-1 TD) at Cin. (9/25)... Posted six catches for 94 yards (15.7 avg.) with one touchdown, passing WR Lionel Taylor into third place in the franchise's all-time receiving yardage list... Caught his 50th career touchdown and finished with five catches for 49 yards (9.8 avg.) vs. Atl. (10/9)... Reached 500 catches in his career in his 94th game at Oak. (11/6), becoming the second-fastest Bronco to reach that milestone (Lionel Taylor, 80 gms.)... Delivered his 34th career 100-yard game (10-126) at Ten. (12/11)... Caught seven passes for 91 yards (13.0 avg.) vs. N.E. (12/18), marking his fifth consecutive season with 1,000 yards receiving.

2015: Thomas surpassed 1,300 receiving yards (105-1,304, 6 TDs) in 2015 to join Marvin Harrison (5) and Jerry Rice (4) as the only players in NFL history with four consecutive seasons totaling at least 90 receptions and 1,300 receiving yards... Started all 16 games and selected to the Pro Bowl for the fourth consecutive season... Posted seven catches for 60 yards (8.6 avg.) in Denver's three postseason contents... Moved up to fourth place all-time in club history with 6,228 career receiving yards vs. N.E. (11/29)... Tied former WR Ed McCaffrey for third place in Broncos history with his 46th career touchdown reception at Pit.(12/20)... Passed Ring of Fame WR Rod Smith for the most 100-yard receiving games (32) in team history (regular season and postseason) vs. S.D. (1/3)... Set Denver's career postseason reception record (50) and finished with four catches for 40 yards (10.0 avg.) and a two-point conversion in the team's AFC Divisional Playoff Game vs. Pit. (1/17)... Caught one pass for eight yards and drew a third-down pass interference call in the end zone on the team's final drive in Denver's Super Bowl 50 victory vs. Car. (2/7).

2014: Thomas, who was voted a captain by his teammates, started all 16 regular-season games, earning his third straight Pro Bowl selection and second consecutive All-Pro second-team nod from the Associated Press after setting a Broncos single-season record with 1,619 yards on 111 receptions (14.6 avg.) with 11 touchdowns... Set a franchise single-season record for most games with 100-plus yards receiving (10) and became just the seventh player in pro football history with 10 such games in a single year... Recorded 100 receiving yards in Games 4-10 to tie for the second-longest streak in league history and set a club record... Joined Marvin Harrison and Jerry Rice as the only players in NFL history with three consecutive 1,400-yard, 10-touchdown seasons... Joined Broncos Ring of Famer Rod Smith (2000-01, '05) as the only receivers in franchise history to be named to at least three Pro Bowls... Teamed with Emmanuel Sanders to become only the second 100-catch duo in club history (Rod Smith/Ed McCaffrey, 2000)... Combined with Sanders to record the most receiving yards (3.023) and tie for the most receptions (212) by an offensive tandem in the NFL in 2014... Caught the game-tying two-point conversion pass from quarterback Peyton Manning to force overtime at Sea. (9/21)... Set a Broncos single-game receiving yardage record with his 226 yards vs. Ari. (10/5) and was named AFC Offensive Player of the Week for his performance... Caught 11 passes for 108 yards (9.8 avg.) at Oak. (11/9) to top 1,000 yards on the year and become just the fourth player in Broncos history with three consecutive 1,000-yard receiving seasons... Caught seven passes for 103 yards (14.7 avg.) at Stl. (11/19) to represent his seventh consecutive game with at least 100 yards receiving, marking the longest streak of its kind in team history and tying for the second-longest such streak in league history... Topped the 100-reception mark for the first time in his career with seven catches for 115 yards (16.4 avg.) at Cin. (12/22)... Caught five passes for 59 yards (11.8 avg.) with one touchdown in Denver's AFC Divisional Playoff Game vs. Ind. (1/11) to tie Rod Smith for the most postseason scoring receptions in franchise history.

2013: Thomas started all 16 regular-season games, earning his second consecutive Pro Bowl selection and Associated Press second-team All-Pro honors after posting 92 receptions for 1,430 yards (15.5 avg.) with 14 touchdowns... Ranked fourth in the NFL in receiving yards and second in receiving scores... Led all NFL players in receptions (28) and receiving yards (327) in the postseason in addition to collecting two touchdown catches in three playoff games... Posted his first career 10-catch game (10-94) vs. Oak. (9/23)... Recorded his first three-touchdown game at S.D. (11/10) to earn AFC Offensive Player of the Week honors... Surpassed the 1,000-yard mark for the second straight season after catching three passes for 106 yards (35.3 avg.), including a game-long 77-yard reception, at K.C. (12/1)... Hauled in a game-high eight passes (54 yds.) and opened the scoring with a 2-yard touchdown catch in the first quarter of Denver's AFC Divisional Playoff Game vs. S.D. (1/12)... Caught seven passes for a game-high 134 yards (19.1 avg.) with one touchdown in Denver's AFC Championship Game vs. N.E. (1/19)... Set a Super Bowl record with 13 receptions for 118 yards (9.1 avg.) with one touchdown in Super Bowl XLVIII vs. Sea. (2/2).

THOMAS TA	KING DO	WN FRA	NCHISE RE	CEIVING R	ECORD	S
MOST REC. YDS., SINGLE SEA	SON, BRONCOS	HISTORY	MOST RECEPTION	ONS, SINGLE SEAS	ON, BRONC	OS HISTORY
Player	Year 1	No.	Play	er	Year	No.
1. Demaryius Thomas	2014 1,0	619	1. Rod 9	Smith	2000	113
2. Rod Smith	2000 1.0	602	2. Dema	ryius Thomas	2014	111
Brandon Lloyd	2010 1,4	448	3. Dema	ryius Thomas	2015	105
4. Demaryius Thomas	2012 1,4	434	4. Brand	lon Marshall	2008	104
5. Demaryius Thomas	2013 1,4	430	5. Brand	Ion Marshall	2007	102



THOMAS OWNS BRONCOS SINGLE-GAME RECEIVING MARKS

MO	ST RECEIVING YARDS.	SINGLE GAME,	BRONCOS	REGULAR-	-SEASON	HISTORY
	Player	Opponent	Rec.	Yds.	Avg.	TDs
1.	Demaryius Thomas	vs. Ari. (10/5/14	8	226	28.3	2
2.	Shannon Sharpe	at K.C. (10/20/02)	12	214	17.8	2
3.	Jabar Gaffney .	vs. K.C. (1/3/10)	14	213	15.2	0
4.	Rod Smith	vs. Atl. (10/31/04)	9	208	23.1	1
5.	Brandon Marshall	at Ind. (12/13/09)	21	200	9.5	2

MOST RECEIVING YARDS, SINGLE GAME, BRONCOS POSTSEASON HISTORY Avg. 51.0 **Player** Opponent Rec. Yds. **TDs** Demaryius Thomas Steve Watson vs. Pit. (1/8/12) vs. Pit. (12/30/84) 204 11 16.1 177 Haven Moses vs. Oak. (1/1/78) 168 at LAA (1/9/94) 13 Shannon Sharpe Rod Smith vs. Atl. (1/31/99)

2012: Thomas started all 16 regular-season games for the first time in his career and earned his first Pro Bowl selection after finishing as the team's leading receiver with 94 catches for 1,434 yards (15.3 avg.) and 10 touchdowns... Ranked in the league's top 10 in receiving yards (4th), receptions (8th), receiving average (2nd), touchdowns (7th) and 25+yard catches (2nd)... Topped the 100-yard mark in seven games... Caught quarterback Peyton Manning's 400th career touchdown throw when he took a screen pass 71 yards to the end zone in the third quarter vs. Pit. (9/9)... Surpassed the 1,000-yard mark for the first time in his career, finishing with a game-high 82 receiving yards (4-82) with one touchdown at K.C. (11/25)... Registered his second career multiple-touchdown game with a pair of scoring catches vs. T.B. (12/2)... Topped the 100-yard mark for the sixth game of the season vs. Cle. (12/23)... Made a 17-yard touchdown catch in Denver's AFC Divisional Playoff Game vs. Bal. (1/12).

2011: Thomas played 11 regular-season games (5 starts) and ranked second on the team with 32 receptions for 551 yards (17.2 avg.) with four touchdowns... Inactive for the first five games of the year while recovering from an offseason Achilles injury and a broken thumb suffered in training camp... Started both postseason contests and totaled 10 catches for 297 yards (29.7 avg.) with one score... Set a franchise record by leading the Broncos in receiving in the season's final seven games... Posted 25 receptions for 448 yards (17.9 avg.) with three touchdowns in Denver's final five regular-season games... Fueled Denver's 29-23 win vs. Pit. (1/8) in the AFC Wild Card Game when he caught an 80-yard touchdown on the first play of overtime (longest overtime scoring play in NFL postseason history)... Totaled four receptions for 204 yards against the Steelers to mark the most receiving yards by a Bronco in playoff history and the second-highest receiving average (51.0) in a single game in NFL annals.

2010: Selected by Denver in the first round (22nd overall) of the 2010 NFL Draft, Thomas played 10 games (2 starts) and totaled 22 receptions for 283 yards (12.9 avg.) with two touchdowns to go along with 16 kick-off returns for 398 yards (24.9 avg.)... Missed Denver's season opener at Jac. (9/12) with a foot injury that sidelined him the entire preseason... Recorded eight receptions for 97 yards (12.1 avg.) with one touchdown vs. Sea. (9/19) in his NFL debut to mark the second-most catches by a Broncos rookie in his pro debut and become just the ninth player in league history (since 1970) to record at least eight catches in his first NFL game... Caught a 17-yard touchdown over All-Pro cornerback Darrelle Revis vs. NYJ (10/17)... Inactive in Games 11-15 due to an ankle injury.

COLLEGE: Thomas played 39 games (36 starts) at Georgia Tech, where finished his career ranked fourth in school history in receiving yards (2,339), fourth in touchdown catches (15) and seventh in receptions (120)... Averaged nearly 20 yards per reception during his career, posting the fifth-best receiving average (19.5) in Atlantic Coast Conference history... Earned third-team All-America honors from the Associated Press and first-team All-ACC accolades as a senior in 2009 after ranking second in the nation with a school-record 25.1-yard average on 46 catches for 1,154 yards, which ranked second all-time in Georgia Tech annals.

PERSONAL: Thomas attended West Laurens High School in Montrose, Ga., where he was a first-team Class AA all-state selection by the *Atlanta Journal Constitution* and a two-time all-region and All-Heart of Georgia choice... Caught 56 passes for 756 yards (13.5 avg.) with seven touchdowns as a senior... Played on the school's state championship basketball team... First name is pronounced duh-MARE-ee-us... Demaryius Thomas was born on Dec. 25, 1987, in Montrose, Ga.

	THOMAS' REGULAR SEASON RECORD																		
					RECE	EIVING				KICI	(OFF R	ETURN	S			SCO	RING		
Year	Club	G	S	No.	Yds.	Avg.	LG	TD	No.	Yds.	Avg.	LG	TD	TD	TDr	TDp	TDrt	2pt	Pts.
2010	Denver	10	2	22	283	12.9	31	2	16	398	24.9	65	0	2	0	2	0	0	12
2011	Denver	11	5	32	551	17.2	47	4	0	0	0.0	_	0	4	0	4	0	0	24
2012	Denver	16	16	94	1,434	15.3	71t	10	0	0	0.0	_	0	10	0	10	0	0	60
2013	Denver	16	16	92	1,430	15.5	78t	14	0	0	0.0	_	0	14	0	14	0	0	84
2014	Denver	16	16	111	1,619	14.6	86t	11	0	0	0.0	_	0	11	0	11	0	1	68
2015	Denver	16	16	105	1,304	12.4	48t	6	0	0	0.0	_	0	6	0	6	0	0	36
2016	Denver	16	16	90	1,083	12.0	55t	5	0	0	0.0	_	0	5	0	5	0	1	32
2017	Denver	7	7	35	455	13.0	40	0	0	0	0.0	_	0	0	0	0	0	0	0
CARE	R TOTALS	108	94	581	8,159	14.0	86t	52	16	398	24.9	65	0	52	0	52	0	2	316

ADDITIONAL STATISTICS: Rushing — 2010 (2-1, 0.5 avg., 1 LG), 2011 (1 for 5), TOTAL (3-6, 2.0 avg., 5 LG). Special-teams tackles — 2010 (3), TOTAL (3). Miscellaneous tackles — 2010 (2), 2013 (2), 2015 (2), 2016 (1), TOTAL (7). Fumbles — 2010 (1 FR), TOTAL (1 FR).

	THOMAS' POSTSEASON RECORD																		
					RECE	IVING			ŀ	(ICK	OFF RI	ETURN	S			SCO	RING		
Year	Club	G	S	No.	Yds.	Avg.	LG	TD	No. Y	ds.	Avg.	LG	TD	TD	TDr	TDp	TDrt	2pt	Pts.
2011	Denver	2	2	10	297	29.7	80t	1	0	0	0.0	_	0	1	0	i	0	0	6
2012	Denver	1	1	3	37	12.3	17t	1	0	0	0.0	_	0	1	0	1	0	0	6
2013	Denver	3	3	28	306	10.9	30	3	0	0	0.0	_	0	1	0	1	0	0	6
2014	Denver	1	1	5	59	11.8	24	1	0	0	0.0	_	0	1	0	1	0	0	6
2015	Denver	3	3	7	60	8.6	15	0	0	0	0.0	_	0	0	0	0	0	1	2
CARE	R TOTALS	10	10	53	759	14.3	80t	6	Ō	0	0.0	_	0	3	0	3	0	1	26

THOMAS' SINGLE-GAME HIGHS

(Postseason in parentheses)

Receptions — 11 at Oakland, 11/9/14 (13* vs. Seattle, 2/21/4). Receiving yards — 226^ vs. Arizona, 10/5/14 (204^ vs. Pittsburgh, 1/8/12). Longest reception — 86t vs. Arizona, 10/5/14 (80t vs. Pittsburgh, 1/8/12). Receiving touchdowns — 3^, twice, last vs. Miami, 11/23/14 (1, six times, last vs. Indianapolis, 1/11/15). Consecutive games with 100 receiving yards — 7^, Games 4-10, 2014 (2, 1/19/14-2/2/14). Kick returns — 5 at San Francisco (London), 10/31/10 (none). Kick return yards — 144 at Tennessee, 10/3/10 (none). Longest kick return — 65 at Tennessee, 10/3/10 (none).

*Super Bowl Record; ^Broncos Record


THOMAS' 100-YARD RECEIVING GAMES (35; INCLUDES 3 POSTSEASON)

*denotes win (Thomas' teams are 27-8, including postseason, when he records 100 or more yards receiving in a game.)

Date	Opponent	No.	Yds.	Avg.	LG	TD
12/4/11	at Minnesota*	4	144	36.0	42	2
12/18/11	vs. New England	7	116	16.6	39	0
1/8/12	vs. Pittsburgh*^	4 5 5 9 7	204	51.0	80t	1
9/9/12	vs. Pittsburgh*	5	110	22.0	71t	1
9/30/12	vs. Oakland*	5	103	20.6	40	0
10/7/12	at New England	9	180	20.0	38	0
10/28/12	vs. New Orleans*	/	137	19.6	41	1
11/11/12	at Carolina* vs. Cleveland*	9	135	15.0	46	0
12/23/12 12/30/12		9	102 122	11.3 17.4	23 36	1
9/5/13	vs. Kansas City* vs. Baltimore*	, 5	161	32.2	78t	1 2 3
11/10/13	at San Diego*	7	108	15.4	34t	2
11/17/13	vs. Kansas City*	5	121	24.2	70	0
12/1/13	at Kansas City*	9 7 5 7 5 3 8 6 7	106	35.3	77	Ő
12/22/13	at Houston*	8	123	15.4	36t	
12/29/13	at Oakland*	6	113	18.8	63t	1 2 1
1/19/14	vs. New England*^	7	134	19.1	30	ī
2/2/14	vs. Seattle^	13	118	9.1	23	
10/5/14	vs. Arizona*	8	226	28.3	86t	1 2 1 2 0
10/12/14	at N.Y. Jets*	10	124	12.4	54	1
10/19/14	vs. San Francisco*	8 8 7	171	21.4	49	2
10/23/14	vs. San Diego*	8	105	13.1	23	
11/2/14	at New England		127	18.1	41	0
11/9/14	at Oakland*	11	108	9.8	21	0
11/16/14	at St. Louis	7	103	14.7	23	0
12/14/14	at San Diego*	6 7	123	20.5	36	1
12/22/14	at Cincinnati	/	115	16.4	46	0
12/28/14	vs. Oakland*	8 8	115	14.4	27	0
9/17/15 10/18/15	at Kansas City*	10	116 111	14.5 11.1	22 20	0
11/1/15	at Cleveland* vs. Green Bay*		164	21.0	47	0
1/3/16	vs. San Diego*	8 5	117	23.4	72t	1
9/25/16	at Cincinnati*	6	100	16.7	55t	i
12/11/16	at Tennessee	10	126	12.6	34	Ó
10/15/17	vs. New York Giants	10	133	13.3	40	0
13/10/11	^Playoff Game	10	100	10.0	10	J

DEMARYIUS THOMAS' 2017 GAME BY GAME

2017 DE	ENVER (3-4)		1	REC	EIVIN	IG		SCORI	NG
Date	Opponent	P/S	No.	Yds.	Avg.	LG	TD	2pt.	Pts.
Sep 11	vs. LA Chargers*	S	5	67	13.4	29	0	0	0
Sep 17 vs. Dallas*		S	6	71	11.8	27	0	0	0
Sep 24	•		6	98	16.3	20	0	0	0
Oct 1	vs. Oakland*	S	1	11	11.0	11	0	0	0
Oct 15	vs. New York Giants	S	10	133	13.3	40	0	0	0
Oct 22	at LA Chargers	S	2	9	4.5	13	0	0	0
Oct 30 at Kansas City		S	5	66	13.2	22	0	0	0
Season T	Season Totals		35	455	13.0	40	0	0	0



DEMARCUS WALKER

OUTSIDE LINEBACKER

6-4 • 280 • R • FLORIDA STATE

BORN: Sept. 30, 1994, in Jacksonville, Fla.

HIGH SCHOOL: Sandalwood High School, Jacksonville, Fla.

Acquired: Draft #2 (51st overall), 2017

NFL YEAR: 1st • YEAR WITH BRONCOS: 1st

NFL GAMES PLAYED/STARTED: 6/0



- A rookie outside linebacker who has played six games with Denver as a rookie in 2017.
- Started 40-of-52 games played as a defensive lineman at Florida State University, totaling 164 tackles (90 solo), 28.5 sacks (189 yds.), eight passes defensed, eight forced fumbles and two fumble recoveries.
- Finished his collegiate career ranked third in FSU history with 28.5 sacks.
- Posted the third-highest single-season sack total (16.0-118) in Seminoles history as a senior in addition to finishing second on the team with 68 tackles (46 solo).
- Named a consensus All-American, ACC Defensive Player of the Year, Hendrick's Award finalist and Lombardi Award semifinalist following his senior season in 2016.
- Selected by the Broncos in the second round (51st overall) of the 2017 NFL Draft.

CAREER TRANSACTIONS: Signed by Denver as a draft choice 5/15/17.



2017: Walker made his NFL debut at LAC (9/11)... Saw action on defense and special teams vs. Dal. (9/17), at Buf. (9/24) and vs. Oak. (10/1)... Made one solo tackle vs. NYG (10/15) and at LAC (10/22)... Was inactive at K.C. (10/30).

COLLEGE: Walker was named a consensus All-American, the Atlantic Coast Conference Defensive Player of the Year, a Hendrick's Award finalist and a Lombardi Award semifinalist following his senior season at Florida State University as a senior... Posted the third-highest single-season sack total in school history and second-highest total in the NCAA (16.0-118) while opening all 13 games for the second consecutive season... Added 68 tackles (46 solo), two passes defensed, three forced fumbles and two fumble recoveries... Registered multiple sacks on five occasions... Earned National Player of the Week honors after recording 4.5 sacks against Ole Miss (9/5)... Opened all 13 games, totaling 58 tackles (26 solo), 10.5 sacks (58 yds.), six passes defensed and four forced fumbles... Earned All-ACC honors as his sack total was the second-highest in school history in four seasons... started 11-of-14 games as a sophomore, recording 38 tackles (27 solo), one sack (6 yds.) and one forced fumble.

PERSONAL: Walker played defensive line at Sandalwood High School in Jacksonville, Fla., where he was named all-state by the Associated Press and All-Area by the *Florida Times Union...* Invited to "The Opening" on the Nike campus and played in the U.S. Army All-American Game... Rated as a consensus five-star prospect during recruitment.... Majored in social science at Florida State... DeMarcus Walker was born on Sept. 30, 1994, in Jacksonville, Fla.

	WALKER'S REGULAR SEASON RECORD														
Year	Club	G	S	UT	Α	TT	S-Yds.	I-Yds.	PD	FF	FR	TD-Int.	TD-FR	S	Pts.
2017	Denver	6	0	2	0	2	0-0	0-0	0	0	0	0	0	0	0
CAREE	R TOTALS	6	0	2	0	2	0-0	0-0	0	0	0	0	0	0	0

DEMARCUS WALKER'S 2017 GAME-BY-GAME

2017 D	ENVER (3-4)		TΔ	CKLE	ES						
Date	Opponent	P/S	UT	Α	TT	S-Yds.	I-Yds.	PD	FF	FR	
Sep 11	vs. LA Chargers*	Р	0	0	0	0-0	0-0	0	0	0	
Sep 17			0	0	0	0-0	0-0	0	0	0	
Sep 24	Sep 24 at Buffalo		0	0	0	0-0	0-0	0	0	0	
Oct 1	vs. Oakland*	Р	0	0	0	0-0	0-0	0	0	0	
Oct 15	vs. New York Giants	Р	1	0	1	0-0	0-0	0	0	0	
Oct 22	at LA Chargers	Р	1	0	1	0-0	0-0	0	0	0	
Oct 30	at Kansas City					INACTIVE					
Season 1	Totals	6/0	2	0	2	0-0	0-0	0	0	0	



MENELIK WATSON

/5

TACKLE

6-5 • 315 • 5th Yr. • FLORIDA STATE

BORN: Dec. 22, 1988, in Manchester, England

HIGH SCHOOL: Burnage High School, Manchester, England

Acquired: Unrestricted Free Agent (Oak.), 2017

NFL YEAR: 5th • YEAR WITH BRONCOS: 1st

NFL GAMES PLAYED/STARTED: 33/23 • POSTSEASON GP/GS: 1/1

WATSON AT A GLANCE:

- A fifth-year offensive tackle who started 23-of-33 regular-season games and one postseason contest for Oakland (2013-16) and Denver (2017) during his first five NFL seasons.
- Started 5-of-10 games played for Oakland in 2016, allowing just one sack according to STATS LLC.
- Appeared in a career-high 12 games (9 starts) for Oakland in 2014 and saw action in five games (3 starts) for the Raiders as a rookie in 2013.
- Played one season at Florida State University in 2011, earning honorable mention All-Atlantic Coast Conference recognition.
- Began his collegiate career playing basketball at Marist College (2009-10) before transferring to Saddleback Junior College in 2011 and competing in football for the first time in his career.
- Joined the Broncos as an unrestricted free agent (Oakland) on March 10, 2017.
- Selected by the Raiders in the second round (42nd overall) of the 2013 NFL Draft.

CAREER TRANSACTIONS: Signed by Oakland as a draft choice 7/25/13; Signed by Denver as an unrestricted free agent 3/10/17.

2017: Watson started at right tackle in his Broncos debut vs. LAC (9/11)... Started at right tackle vs. Dal. (9/17), at Buf. (9/24), vs. Oak. (10/1) and vs. NYG (10/15)... Was inactive at LAC (10/22)... Opened the game at right tackle at K.C. (10/30).

2016: Watson started 5-of-10 games played for Oakland, allowing just one sack according to STATS LLC... Saw action at right tackle and as a sixth offensive lineman during the season before opening the team's AFC Wild Card Game at Hou. (1/7) at left tackle... Helped Oakland's offense ranks sixth in total offense (373.3 ypg) and seventh in scoring (26.0 ppg).

2015: Watson missed the entire 2015 season with a torn Achilles.

2014: Watson opened 9-of-12 games played for Oakland, appearing in the club's first 12 contests before missing the rest of the season with a foot injury... Started eight consecutive games at right tackle before suffering his season-ending injury.

2013: Selected by Oakland in the second round (42nd overall) of the 2013 NFL Draft, Watson saw action in five games (3 starts)... Made his NFL debut vs. Phi. (11/3), helping Oakland gain 560 yards of offense... Logged his first NFL start at right tackle at NYG (11/10).

COLLEGE: Watson played one collegiate season at Florida State University (2012) following stops at Saddleback Junior College (2011) in Mission Viejo, Calif., and Marist College (2009-10) in Poughkeepsie, N.Y.... Opened 12-of-13 games for the Seminoles at right tackle, earning honorable mention All-Atlantic Coast Conference recognition... Allowed only one sack and was part of an offensive line that contributed to the most productive offense in school history... Played football for the first time at Saddleback, where he named to the All-Southern California Football Association Second Team... Played basketball at Marist for two years, averaging 4.7 points and 3.3 rebounds per game as a redshirt freshman.

PERSONAL: Watson prepped at Burnage High School in Manchester, England, where he played basketball and soccer during his prep career... Attended the famed Canaria Basketball Academy in Gran Canaria, Las Palmas, Spain, while also playing for the Orellana traveling basketball team for two years following high school... Menelik (pronounce MEN-ah-lick) Watson was born on Dec. 22, 1988, in Manchester, England.




WATSON'S REGULAR SEASON RECORD

Year	Club	G	S	
2013	Oakland	5	3	
2014	Oakland	12	9	
2015	Oakland	INJURED	RESI	ERVE
2016	Oakland	10	5	
2017	Denver	6	6	
CARFF	R TOTAL	S 33	23	

ADDITIONAL STATISTICS: Miscellaneous tackles — 2017 (2), TOTAL (2).

WATSON'S POSTSEASON SEASON RECORD

Year	Club	G	S
2016	Oakland	1	1
CARE	R TOTALS	1	- 1



ELIJAH WILKINSON

00

TACKLE

6-6 • 329 • R • MASSACHUSETTS

BORN: Feb. 10, 1995, in Dowington, Pa. HIGH SCHOOL: Dowington (Pa.) High School Acquired: College Free Agent, 2017

NFL YEAR: 1st • YEAR WITH BRONCOS: 1st

NFL GAMES PLAYED/STARTED: 1/0



WILKINSON AT A GLANCE:

- A rookie offensive tackle who spent time competing on Denver's practice squad.
- Appeared in 37 games, including 33 starts for the University of Massachusetts at right tackle.
- Entered the NFL with Denver as college free agent on May 12, 2017.

CAREER TRANSACTIONS: Signed by Denver as a college free agent 5/12/17; Waived by Denver 9/2/17; Signed by Denver (practice squad) 9/3/17; Signed by Denver (active roster) 10/21/17.



2017: Wilkinson competed on Denver's practice squad for the first six weeks of the season before being signed to the active roster on Oct. 21... Was active but did not play at LAC (10/22)... Made his NFL debut at K.C. (10/30) on special teams.

COLLEGE: Wilkinson appeared in 37 games, including 33 starts for the University of Massachusetts at right tackle... Started all nine games played at right tackle in 2016, helping the offense average 356.2 yards per game... Opened all 10 games as a junior, blocking for a passing offense that ranked fourth in the Mid-American Conference in passing offense (257.5 ypg)... Started 12 games as a sophomore, paving the way for an offense that averaged 27.3 points per game and 421.1 yards per game... Played six games (2 starts) as a freshman, seeing action on both the defensive and offensive lines


PERSONAL: Wilkinson attended Dowington (Pa.) West High School, where he was named to the *Philadelphia Inquirer* All-Southeastern Pennsylvania Second Team... Elijah Wilkinson was born on Feb. 10, 1995, in Dowington, Pa.

WILKINSON'S REGULAR SEASON RECORD

 Year
 Club
 G
 S

 2017
 Denver
 1
 0

 CAREER TOTALS
 1
 0



DEREK WOLFE

DEFENSIVE END

6-5 • 285 • 6TH YR. • CINCINNATI BORN: Feb. 24, 1990, in Lisbon, Ohio

HIGH SCHOOL: Beaver Local High School, Lisbon, Ohio

Acquired: Draft #2a (36th overall), 2012

NFL Year: 6th • Year with Broncos: 6th

NFL GAMES PLAYED/STARTED: 76/76 • POSTSEASON GP/GS: 5/5

WOLFE AT A GLANCE:

- A sixth-year defensive lineman who started all 76 regular-season games and five postseason contests played during his first six NFL seasons with Denver, totaling 209 tackles (146 solo), 23.5 sacks (154.5 yds.), eight passes defensed and one fumble recovery.
- Totaled a career-best 51 tackles (38 solo), 5.5 sacks (32.0 yds.) and four passes defensed for the Broncos in 2016.
- Notched 49 tackles (35 solo) and 5.5 sacks (38.5 yds.) in 2015, finishing with at least half a sack in nine of his last 10 games (including the postseason).
- Named AFC Defensive Player of the Week after posting seven tackles (4 solo) vs. G.B. (11/1/15).
- Recorded 35 tackles (24 solo), 1.5 sacks (1 yd.), three passes defensed and one fumble recovery in addition to one blocked field goal for the Broncos in 2014.
- Opened all 16 contests in 2012 to join Barney Chavous (1973) as the only Broncos defensive linemen in team history to start every game as a rookie.
- Finished fourth on the team with six sacks (41 yds.) during his rookie campaign while participating in the seventh-most defensive snaps (903) on the club.
- Started his final 38 games at the University of Cincinnati, finishing fourth on the Bearcats' all-time list with 19.5 career sacks.
- Named Big East Conference co-Defensive Player of the Year and earned second-team All-America honors as a senior in 2011 after recording 9.5 sacks on the season and ranking first among Football Subdivision defensive tackles with 21.5 tackles for a loss.
- Selected by the Broncos in the second round (36th overall) of the 2012 NFL Draft.

CAREER TRANSACTIONS: Signed by Denver as a draft choice 5/21/12.



2017: Wolfe made pair of stops vs. LAC (9/11)... Recorded two tackles (1 solo), including a five-yard tackle for loss, vs. Dal. (9/17)... Posted three tackles (2 solo) at Buf. (9/24)... Tallied three tackles (2 solo) and one sack (8 yds.) vs. Oak. (10/1)... Registered two solo tackles vs. NYG (10/15)... Notched three tackles (2 solo) at LAC (10/22)... Posted three tackles (1 solo) at K.C. (10/30).

2016: Wolfe started all 14 games played and finished with a career-best 51 tackles (38 solo), 5.5 sacks (32.0 yds.) and four passes defensed... Notched a career-best 2.5 sacks (16 yds.), six tackles (5 solo) and five quarterback hits at T.B. (10/2)... Returned from injury to post eight tackles (5 solo) and one sack (7 yds.) vs. K.C. (11/27)... Tied for the team lead with six solo tackles at Jac. (12/4)... Made solo two tackles before leaving the game with a neck injury at K.C. (12/25).

2015: Wolfe tallied a career-best 49 tackles (35 solo) and 5.5 sacks (38.5 yds.) while starting all 12 games played in the regular season... Posted 15 tackles (10 solo) and 2.5 sacks (15 yds.) in Denver's three postseason contests... Finished the regular season and postseason with at least half a sack in seven straight contests and in nine of his last 10 games overall... Named AFC Defensive Player of the Week after leading the team with seven tackles (3 solo) vs. G.B. (11/1)... Led the team with a career-best eight tackles (6 solo) and sacked Patriots QB Tom Brady for 4 yards vs. N.E. (11/29)... Took down Steelers QB Ben Roethlisberger (8 yds.) and added four tackles (1 solo) in Denver's AFC Divisional Playoff Game vs. Pit. (1/17)... Posted six solo tackles, one sack (2 yds.) and one pass defensed in Denver's AFC Championship Game vs. N.E. (1/24)... Tallied five tackles (3 solo) and 0.5 sacks (5 yds.) in Denver's Super Bowl 50 victory vs. Car. (2/7).

2014: Wolfe started all 16 regular-season games for the second time in his career, totaling 35 tackles (24 solo), 1.5 sacks (1 yd.) and one pass defensed... Contributed to a defensive line that allowed just 79.8 rushing yards per game—the lowest single-season figure in team history and second-best mark in the NFL in 2014... Recorded season highs with five tackles each at NYJ (10/12) and N.E. (11/2)... Blocked his first career field goal at S.D. (12/14).

2013: Wolfe started the first 11 games for Denver, registering 16 tackles (11 solo) and four sacks (34 yds.) before missing six games and being placed on injured reserve (illness) on Jan. 14... Made a pair of tackles

behind the line of scrimmage vs. Bal. (9/5)... Recovered his first career fumble and sacked quarterback Robert Griffin III vs. Was. (10/27).

2012: Wolfe opened all 16 regular-season games as well as Denver's postseason contest to join Barney Chavous (1973) as the only defensive linemen in Broncos history to start every game as a rookie... Finished third on the team with six sacks (41 yds.) and added 40 tackles (26 solo) while playing 903 defensive snaps... Became just the sixth Broncos rookie to register a sack in the team's season opener as he dropped quarterback Ben Roethlisberger for a 9-yard loss vs. Pit. (9/9)... Sacked quarterback Brady Quinn for a 5-yard loss in the second quarter vs. K.C. (12/30) to mark his third consecutive game with a quarterback takedown... Made three tackles in Denver's AFC Divisional Playoff Game vs. Bal. (1/12).

COLLEGE: Wolfe played 45 career games at the University of Cincinnati, starting his final 38 contests and totaling 161 tackles (89 solo), 19.5 sacks (126 yds.), two passes defensed, three forced fumbles and three fumble recoveries... Finished fourth on the school's all-time sack list... Named Big East Conference co-Defensive Player of the Year and a second-team All-America selection after totaling 70 tackles (37 solo), 9.5 sacks (66 yds.), two forced fumbles and one fumble recovery as a senior... Ranked fifth in the nation with 21.5 tackles for a loss—a total that represented the fourth-most in school history and the most by a Football Bowl Subdivision defensive tackle in 2011... Recorded 48 tackles (29 solo), four sacks (21 yds.) and one pass defensed as a junior to earn second-team all-conference honors from *The NFL Draft Report...* Contributed as a 13-game starter a as sophomore, totaling 41 tackles (21 solo), five sacks (32 yds.), one forced fumble and one fumble recovery... Played seven games at defensive tackle as a true freshman after being recruited to the Bearcats as an offensive tackle... Recognized as the All-American Strength and Conditioning Athlete of the Year by the National Strength and Conditioning Association (NSCA) in April 2011.

PERSONAL: Wolfe lettered three times as a defensive end, outside linebacker, tight end and offensive tackle at Beaver Local High School in Lisbon, Ohio, where he finished his prep career with 205 tackles... Collected 78 tackles and seven sacks as a senior in 2007 to earn Division III All-Ohio, All-Ohio Valley Athletic Conference, All-Eastern District and All-Ohio Valley Class AAAA first-team honors... Competed on the school's powerlifting team and qualified for the state finals as a junior and senior... Majored in criminal justice at Cincinnati and was named to the Big East Academic Honor Roll as a senior... Named the recipient of the 2015 Lou Holtz/Ohio Valley Hall of Fame Banquet's Lifetime Achievement Award... Derek J. Wolfe was born on Feb. 24, 1990, in Lisbon, Ohio.

	WOLFE'S REGULAR SEASON RECORD														
Year Club	G	S	UT	Α	TT	S-Yds.	I-Yds.	PD	FF	FR	TD-Int.	TD-FR	S	Pts.	
2012 Denver	16	16	26	14	40	6-41	0-0	2	0	0	0	0	0	0	
2013 Denver	11	11	11	5	16	4-34	0-0	0	0	1	0	0	0	0	
2014 Denver	16	16	24	11	35	1.5-1	0-0	1	0	0	0	0	0	0	
2015 Denver	12	12	35	14	49	5.5-38.5	0-0	1	0	0	0	0	0	0	
2016 Denver	14	14	38	13	51	5.5-32	0-0	4	0	0	0	0	0	0	
2017 Denver	7	7	11	7	18	1-8	0-0	0	0	0	0	0	0	0	
CAREER TOTA	LS 76	76	145	64	209	23.5-154.5	0-0	8	0	1	Ó	Ô	0	0	

ADDITIONAL STATISTICS: Blocked a field goal at San Diego, 12/14/14.

	WOLFE'S POSTSEASON RECORD														
Year Club	G	S	UT	Α	TT	S-Yds.	I-Yds.	PD	FF	FR	TD-Int.	TD-FR	S	Pts.	
2012 Denver	1	1	2	1	3	0-0	0-0	0	0	0	0	0	0	0	
2014 Denver	1	1	2	1	3	0-0	0-0	0	0	0	0	0	0	0	
2015 Denver	3	3	10	5	15	2.5-15	0-0	1	0	0	0	0	0	0	
CAREER TOTALS	5	5	14	7	21	2.5-15	0-0	1	0	0	0	0	0	0	


WOLFE'S SINGLE-GAME HIGHS

(Postseason in parentheses)

Tackles — 9 vs. New England, 11/29/15 (6 vs. New England, 1/24/16). Sacks — 2.5 at Tampa Bay, 10/2/16 (1, twice, last vs. New England, 1/24/16). Sack yards — 16 at Tampa Bay, 10/2/16 (8 vs. Pittsburgh, 1/17/16). Pass defensed — 1, eight times, last vs. New England, 12/18/16 (1 vs. New England, 1/24/16). Fumble recoveries — 1 vs. Washington, 10/27/13 (none). Fumble return yards — 1 vs. Washington, 10/27/13 (none).

DEREK WOLFE'S 2017 GAME-BY-GAME

2017 D	ENVER (3-4)		T⊿	CKLE	ES						
Date	Opponent	P/S	UT	Α	TT	S-Yds.	I-Yds.	PD	FF	FR	
Sep 11	vs. LA Chargers*	S	1	1	2	0-0	0-0	0	0	0	
Sep 17	vs. Dallas*	S	1	1	2	0-0	0-0	0	0	0	
Sep 24	at Buffalo	S	2	1	3	0-0	0-0	0	0	0	
Oct 1	vs. Oakland*	S	2	1	3	1-8	0-0	0	0	0	
Oct 15	vs. New York Giants	S	2	0	2	0-0	0-0	0	0	0	
Oct 22	at LA Chargers	S	2	1	3	0-0	0-0	0	0	0	
Oct 30 at Kansas City		S	1	2	3	0-0	0-0	0	0	0	
Season '	Totals	7/7	11	7	18	1-8	0-0	0	0	0	



JAKE BUTT

O

TIGHT END

6-6 • 250 • R • MICHIGAN

Born: July 11, 1995, in Pickerington, Ohio

HIGH SCHOOL: Pickerington (Ohio) North High School

Acquired: Draft #5a (145th overall), 2017

NFL YEAR: 1st • YEAR WITH BRONCOS: 1st

NFL GAMES PLAYED/STARTED: 0/0



BUTT AT A GLANCE:

- A tight end who started 39-of-47 games played for the University of Michigan, finishing his career as the top player in his position in school history.
- Set the school record for receptions (138) and yards (1,646) as a tight end in addition to scoring 11 touchdowns.
- Won the John Mackey Award (nation's top tight end) following his senior season in 2016 after totaling 46 catches for 546 yards (11.9 avg.) with four touchdowns.
- Chosen as the NCAA's Senior CLASS (Celebrating Loyalty and Achievement for Staying in School) award winner in 2016 for his off-the-field impact.
- Named a consensus All-American as a senior in addition to being placed on the Big-10 Conference's first-team.
- Caught 51 passes for 654 yards (12.8 avg.) with three touchdowns as a junior, earning Associated Press Second-Team All-American and First-Team All-Big 10 honors.
- Combined for 41 catches for 446 yards (10.9 avg.) with four touchdowns between his freshman and sophomore seasons.
- Selected by the Broncos in the fifth round (145th overall) of the 2017 NFL Draft.




2017: Butt began his rookie season on the NFI list.

<u>COLLEGE:</u> Butt won the John Mackey Award (nation's top tight end) following his senior season at the University of Michigan after totaling 46 catches for 546 yards (11.9 avg.) with four touchdowns... Finished his career as the program's record holder for a tight end in receptions (138) and yards (1,646)... Earned consensus All-America honors in addition to being named to the Big-10 Conference's first team... Made seven catches for 86 yards (12.3 avg.) with two scores against Central Florida (9/10), giving him 100 receptions for his career as well as his first career multi-TD game... Grabbed three passes for 28 yards vs. Florida State in the Orange Bowl (12/30) before tearing his ACL in his final collegiate game... Oppened 11-of-13 games played, finishing with 51 receptions for 654 yards (12.8 avg.) with three touchdowns... Selected as a semifinalist for the Mackey Award... Earned Associated Press All-American Second-Team and First-Team All-Big 10 honors.

PERSONAL: Butt caught 96 passes for 1,361 yards (14.2 avg.) with 20 touchdowns and posted 142 tackles and 20.5 sacks during his high school career at Pickerington (Ohio) North High School... Hauled in 68 receptions for 907 yards (13.3 avg.) with 12 touchdowns as a senior... Received AP Division I All-Ohio first-team recognition as a senior... Attended but did not participate in the Army All-America Game due to injury... Chosen as the NCAA's Senior CLASS (Celebrating Loyalty and Achievement for Staying in School) award winner in 2016 for his off-the-field impact... Jake Butt was born on July 11, 1995, in Pickerington, Ohio.

		BU'	TT'S	CO	LLE	SIATE	RE	COF	RD — M	ICH	IGAN	1		
RECEIVING											SC	ORING		
Year	School	G	S	No.	Yds.	Avg.	LG	TD	TD	TDr	TDp	TDrt	2pt.	Pts.
2013	Michigan	13	8	20	245	11.8	37	2	2	0	2	0	. 0	12
2014	Michigan	10	5	21	211	10.0	29	2	2	0	2	0	1	14
2015	Michigan	13	11	51	654	12.8	56	3	3	0	3	0	0	18
2016	Michigan	13	13	46	546	11.9	37	4	4	0	4	0	0	24
CARE	ER TOTALS	49	37	138	1.646	11.9	56	11	11	0	11	0	1	68



CHAD KELLY

QUARTERBACK

6-2 • 224 • R • MISSISSIPPI

Born: March 26, 1994, in Buffalo, N.Y.

HIGH SCHOOL: St. Joseph's Collegiate Institute, Buffalo, N.Y.

Acquired: Draft #7 (253rd overall), 2017

NFL YEAR: 1st • YEAR WITH BRONCOS: 1st

NFL GAMES PLAYED/STARTED: 0/0



KELLY AT A GLANCE:

- A quarterback who started 34-of-39 games played at the University of Mississippi (2015-16), East Mississippi Junior College (2014) and Clemson University (2012-13).
- Completed 816-of-1,256 passes (62.5%) for 10,763 yards with 97 touchdowns and 29 interceptions (157.8 rtg.) while rushing 263 times for 1,395 yards (4.1 avg.) with 20 touchdowns.
- Opened all 22 games played at Ole Miss, completing 503-of-786 passes (64.0%) for 6,800 yards with 50 touchdowns and 21 interceptions (152.3 rtg.) while adding 188 carries for 832 yards (4.4) with 15 touchdowns.
- Finished his career at Ole Miss ranked third in career passing yards (6,800) and passing touchdowns (50).
- Earned All-Southeastern Conference Honors as a redshirt junior and senior, setting the school record with 22 consecutive games with a passing touchdown during that span.
- Named one of 10 Manning Award finalists (nation's top quarterback) as a redshirt junior after passing for 4,042 yards with 31 touchdowns and 13 interceptions (155.9 rtg.)
- Selected by the Broncos with the final pick in the seventh round (253rd overall) of the 2017 NFL Draft, becoming the first 'Mr. Irrelevant' in team history.




2017: Kelly began his rookie season on the NFI list.

COLLEGE: Kelly started 34-of-39 games played at the University of Mississippi (2015-16), East Mississippi Junior College (2014) and Clemson University (2012-13)... Opened all nine games played at Ole Miss in 2016, completing 205-of-328 passes (62.5%) for 2,758 yards with 19 touchdowns and eight interceptions (147.4 rtg.)... Earned second-team All-Southeastern Conference honors... Finished his collegiate career ranked third in school history with 6,800 passing yards and 50 passing touchdowns... Started all 13 games played in his first season at Ole Miss, completing 298-of-458 passes (65.1%) for 4,042 yards with 31 touchdowns and 13 interceptions (155.9 rtg.)... Named one of 10 Manning Award finalists in addition to a second-team All-SEC selection... Led the SEC in passing (310.9 ypg), total offense (349.4 ypg) and passing touchdowns (31)... Set Ole Miss single-season records for total offense (4,542 yds.), completions (303), completion percentage (65.1), passing yards (4,042), passing touchdowns (31) and 300-yard passing games (8)... Became the first quarterback in school history to lead the school to wins over Alabama, Auburn and LSU in the same season.

PERSONAL: Kelly passed for 3,050 yards and 27 touchdowns while rushing for 991 yards and 14 scores as a senior at St. Joseph's Collegiate Institute in Buffalo, N.Y.... Passed for 2,159 yards and 24 touchdowns while rushing for 1,059 yards and 15 touchdowns as a junior... Led his team to the state championship game as a junior and senior, winning the state title as a junior... Also played basketball and lacrosse... His uncle, Jim, is a Pro Football Hall of Fame quarterback who played 11 NFL seasons with Buffalo (1986-96)... Chad Kelly was born on March 26, 1994, in Buffalo, N.Y.

KI	ELLY'S	COI	LE	GIAT	ERE	ECO	RD	— м	ISS	./E. I	MISS	JC	/CLE	ΞM	50	N
	PA	SSING								RUSH	ING					
Year	School	P/S	Att.	Comp.	Yds.	Pct.	TD	INT	LG	Rtg.	Att.	Yds.	Avg.	LG	TD	
2012	Clemson					R	EDSH	IRTED								
2013	Clemson	5/0	17	10	57	58.8	0	0	17	87.5	16	117	7.3	38	1	
2014	E. Miss. JC	12/12	453	303	3,906	66.9	47	8	81	170.0	59	446	6.5	25	4	
2015	Mississippi	13/13	458	298	4,042	65.1	31	13	73	155.9	107	500	4.8	43	10	
	Mississippi		328	205	2,758	62.5	19	8	63	147.4	81	332	4.1	41	5	
	ER TOTALS	39/34	1,256	816	10,763	65.1	97	29	81	157.8	263	1,395	5.3	43	20	



JARED CRICK

93

DEFENSIVE END

6-4 • 285 • 6YH YR. • NEBRASKA
BORN: Aug. 21, 1989, in Cozad, Neb.
HIGH SCHOOL: Cozad (Neb.) High School
Acquired: Unrestricted Free Agent, 2016
NFL YEAR: 6th • YEAR WITH BRONCOS: 2nd

NFL GAMES PLAYED/STARTED: 79/47 • POSTSEASON GP/GS: 3/1

CRICK AT A GLANCE:

- A sixth-year defensive lineman who appeared in 79 regular-season games (47 starts) and three postseason contests (1 starts) with Houston (2012-15) and Denver (2016-17).
- Totaled 199 tackles (113 solo), 8.5 sacks (51.5 yds.), 19 passes defensed, three forced fumbles and two fumble recoveries during his first five NFL seasons.
- Started 15-of-16 games played with Denver in 2016, finishing with 53 tackles (32 solo), three sacks (17.5 yds.), two forced fumble and six passes defensed.
- Opened all 16 regular-season contests and one postseason game for Houston in 2015, recording 48 tackles (28 solo), two sacks (14 yds.), two forced fumbles and two fumble recoveries.
- Set career highs in 2014 for tackles (56), sacks (3.5) and passes defensed (6) while playing under Broncos Defensive Line Coach Bill Kollar.
- Played 42 games (33 starts) at the University of Nebraska, totaling 167 tackles (75 solo), 20 sacks (145 yds.), eight passes defensed and two blocked kicks.
- Named to the All-Big 12 Conference first team and Associated Press All-America second team as a junior for Nebraska after posting 73 tackles and 9.5 sacks (57 yds.)
- Joined the Broncos as an unrestricted free agent on April 6, 2016.
- Selected by the Texans in the fourth round (126th overall) of the 2012 NFL Draft.

CAREER TRANSACTIONS: Signed by Houston as a draft choice 5/14/12; Signed by Denver as an unrestricted free agent 4/6/16.



2017: Crick was inactive vs. LAC (9/11)... Was placed on injured reserve on Sept. 15.

2016: Crick saw action in all 16 games (15 starts) in his first year with Denver, ending the season with 53 tackles (32 solo), three sacks (17.5 yds.), six passes defensed and two forced fumbles... Made one solo tackle vs. Car. (9/8) in his Broncos debut... Tallied three tackles (2 solo), 0.5 sacks (4.5 yds.) and four quarterback hits at T.B. (10/2)... Notched five tackles (3 solo) vs. Atl. (10/9)... Tallied five tackles (3 solo) and 0.5 sacks (6 yds.) at S.D. (10/13)... Totaled two tackles (1 solo), one sack (3 yds.) and two passes defensed vs. S.D. (10/30)... Posted four tackles (2 solo) and forced a fumble at N.O. (11/13)... Notched six tackles (3 solo) vs. K.C. (11/27)... Strip-sacked Tom Brady (4 yds.) and finished with seven tackles (6 solo) vs. N.E. (12/18).

2015: Crick opened all 16 games for the first time in his career, recording 48 tackles (28 solo), two sacks (14 yds.), two passes defensed, one forced fumble and two fumble recoveries... Tallied multiple defensive stops in 12 games... Started and recorded five tackles (2 solo) in Houston's AFC Wild Card Playoff Game vs. K.C. (1/9).

2014: Crick saw action in all 16 games (15 starts) and posted career highs in tackles (56), sacks (3.5) and passes defensed (6)... Tallied five or more tackles in six contests, including a career-best nine stops (2 solo) vs. Cin. (11/23)... Posted his first career sack vs. Buf. (9/28)... Finished the season with sacks in consecutive contests vs. Bal. (12/21) and vs. Jac. (12/28).

2013: Crick appeared in all 16 contests (1 start), registering 20 tackles (11 solo) and three passes defensed... Made his first career start in Houston's season opener at S.D. (9/9).

2012: Selected by the Houston Texans in the fourth round (126th overall) of the 2012 NFL Draft, Crick saw action in 15 regular-season games and two playoff contests during his rookie campaign... Posted 22 tackles (13 solo) and two passes defensed... Made his NFL debut vs. Mia. (9/9)... Appeared in both of Houston's postseason games, recording one tackle in Houston's AFC Divisional Playoff Game at N.E. (1/13).

<u>COLLEGE:</u> Crick appeared in 42 games for the University of Nebraska, opening 33 consecutive contests before suffering a season-ending pectoral injury his senior season... Totaled 167 tackles (75 solo), 20 sacks (145 yds.), eight passes defensed, one forced fumble, two fumble recoveries and two blocked kicks... Finished his collegiate career ranked eighth on Nebraska's all-time sacks list (20)... Named to the All-Big 12 Conference first team and Associated Press All-America second team as a junior after posting 73 tackles and 9.5 sacks (57 yds.)... Received All-Big 12 Conference first-team honors following his sophomore year... Earned the Brook Berringer Memorial Scholarship for his community work and was Nebraska's first-ever winner of a Big Ten

Sportsmanship Award.

<u>PERSONAL:</u> Crick was a three-sport star at Cozad (Neb.) High School, competing in football, basketball and track and field... Earned All-Nebraska honors as a junior and senior from the *Omaha World-Herald* and the *Lincoln Journal Star.*.. Played defensive end and tight end as a senior, making 68 tackles and catching 15 passes for 284 yards and four touchdowns... Jared Crick was born on Aug. 21, 1989.

		CF	RICK'	SF	EG	ULAR	SEAS	ON	RE	CO	RD			
Year Club	G	S	UT	Α	TT	S-Yds.	I-Yds.	PD	FF	FR	TD-Int.	TD-FR	S	Pts.
2012 Houston	15	0	13	9	22	0-0	0-0	2	0	0	0	0	0	0
2013 Houston	16	1	11	9	20	0-0	0-0	3	0	0	0	0	0	0
2014 Houston	16	15	29	27	56	3.5-20	0-0	6	0	0	0	0	0	0
2015 Houston	16	16	28	20	48	2.0-14	0-0	2	1	2	0	0	0	0
2016 Denver	16	15	32	21	53	3-17.5	0-0	6	2	0	0	0	0	0
2017 Denevr	0	0	0	0	0	0-0	0-0	0	0	0	0	0	0	0
CAREER TOTALS	79	47	113	86	199	8.5-51.5	0-0	19	3	2	0	0	0	0
			CRIC	CK'S	5 PC	STSE	ASOI	N RE	ECC	RD				
Year Club	G	S	UT	Α	TT	S-Yds.	I-Yds.	PD	FF	FR	TD-Int.	TD-FR	S	Pts.
2012 Houston	2	0	0	1	1	0-0	0-0	0	0	0	0	0	0	0
2015 Houston	1	1	2	3	5	0-0	0-0	0	0	0	0	0	0	0
CAREER TOTALS	3	1	2	4	6	0-0	0-0	0	0	0	0	Ō	0	0

CRICK'S SINGLE-GAME HIGHS

(Postseason in parentheses)


 $\begin{array}{l} \textbf{Tackles} - 9 \text{ vs. Cincinnati, } 11/23/14 \text{ (5 vs. Kansas City, } 1/9/16). \textbf{Sacks} - 1.5 \text{ vs. Buffalo, } 9/28/14 \text{ (none)}. \textbf{Sack yards} - 10 \text{ vs. Baltimore, } 12/21/14 \text{ (none)}. \textbf{Forced Fumbles} - 1, \text{ twice, last at New Orleans, } 11/13/16 \text{ (none)}. \end{array}$

JARED CRICK'S 2017 GAME-BY-GAME

(Victories asterisked)

2017 D	ENVER (1-0)		TД	CKLE	ES						
Date	Opponent	P/S	UT	Α	TT	S-Yds.	I-Yds.	PD	FF	FR	
Sep 11	The second secon					INACTIVE					

Season Totals



CARLOS HENDERSON

WIDE RECEIVER

5-11 • 199 • R • Louisiana Tech Born: Dec. 19, 1994, in New Orleans

HIGH SCHOOL: McDonogh 35 High School, New Orleans

Acquired: Draft #3a (82nd overall), 2017

NFL YEAR: 1st • YEAR WITH BRONCOS: 1st

NFL GAMES PLAYED/STARTED: 0/0



HENDERSON AT A GLANCE:

- A wide receiver who started 28-of-36 games played in three seasons at Louisiana Tech, totaling 147 receptions for 2,878 yards (19.6 avg.) with 28 touchdowns and returning 79 kickoffs for 2,094 yards (26.5 avg.) with three touchdowns.
- Enjoyed his best collegiate season as a redshirt junior, averaging more than 100 yards per game receiving (118.0 ypg) and scoring 23 total touchdowns (19 receiving, 2 rushing, 2 return)—the fourth-most in FBS.
- Finished the 2016 season with 82 receptions for 1,535 yards (18.6 avg.) with 19 touchdowns while adding 133 yards rushing and two touchdowns on 14 carries (9.5 avg.).
- Named Conference USA's Offensive Player of the Year and Special Teams Player of the Year in 2016, marking the first time in league history a player captured both awards in one season.
- Earned All-Conference USA honors as a kick returner in all three years at La. Tech while also being recognized as a receiver in 2015 and '16.
- Received first-team all-state and first-team All-Parish honors as a senior at McDonogh 35 High School in New Orleans.
- Selected by the Broncos in the third round (82nd overall) of the 2017 NFL Draft.



2017: Henderson was placed on injured reserve on Sept. 2.

COLLEGE: Henderson was named Conference USA's Offensive and Special Teams Player of the Year in 2016, marking the first time in league history a player captured both awards in the same season... Recorded 2,473 all-purpose yards (190.2 ypg) in 13 games played (12 starts)... Ranked fourth in FBS with 23 total touchdowns (19 receiving, 2 rushing, 2 return)... Registered 82 receptions for 1,535 yards (18.6 avg.) with 19 touchdowns in addition to rushing 14 times for 133 yards (9.5 avg.) with two scores... Contributed 25 kickoff returns for 805 yards (32.2 avg.) with two touchdowns... Caught eight passes for 232 yards (29.0 avg.) with three touchdowns and 12 passes for 326 yards (27.2 avg.) with five touchdowns against WKU and UMass, respectively... Opened 10-of-11 games played, earning honorable-mention All-Conference USA honors as a wide receiver and kick returner in 2015... Tallied 36 catches for 774 yards (21.5 avg.) with five touchdowns while adding five rushes for 54 yards (10.8 avg.)... Appeared in 12 games (6 starts) as a redshirt freshman... Named Honorable-Mention All-Conference USA as a kick returner after returning 33 kickoffs for 826 yards (25.0 avg.) with one touchdown.

HIGH SCHOOL: Henderson received first-team all-state and first team all-Parish honors along with all-New Orleans area and all-district honors as a high school senior at McDonogh 35 High School... Selected to play in the 2013 Lake Pontchartrain All-Star Classic... Carlos Henderson was born on Dec. 19, 1994, in New Orleans.

HENDERSON'S COLLEGIATE RECORD — LOUISIANA TECH

					RE	CEIVII	NG			RUSH	HING				SCOR	ING		
Year	School	G	S	No.	Yds.	Avg.	LG	TD	No.	Yds.	Avg.	LG	TD	TD	TDr	TDp	TDrt	2pt Pts.
2013	La. Tech					•		R	EDSHIR	TED	•							•
2014	La. Tech	12	6	29	569	19.6	72	4	13	80	5.4	27	1	6	1	4	1	0 36
2015	La. Tech	11	10	36	774	21.5	55	5	5	54	10.8	19	0	5	0	5	0	0 30
2016	La. Tech	13	12	82	1,535	18.6	83	19	14	133	9.5	35	2	23	2	19	2	0 138
CAREE	R TOTALS	36	28	147	2,878	19.6	83	28	32	267	8.3	35	3	34	3	28	3	0 204

ADDITIONAL STATISTICS: Kickoff Returns — 2014 (33 for 826 yards, 25.0 avg., 96t LG, 1 TD), 2015 (21 for 463 yards, 22.0 avg., 57 LG, 0 TD), 2016 (25 for 805 yards, 32.2 avg., 92t LG, 2 TDs), TOTAL (79 for 2,094 yards, 26.5 avg., 96t LG, 3 TDs).



COREY NELSON

52

INSIDE LINEBACKER

6-1 • 226 • 4TH YR. • OKLAHOMA BORN: April 22, 1992, in Dallas

HIGH SCHOOL: Skyline High School, Dallas

Acquired: Draft #7 (242nd overall), 2014

NFL YEAR: 4th • YEAR WITH BRONCOS: 4th

NFL GAMES PLAYED/STARTED: 53/5 • POSTSEASON GP/GS: 4/0



NELSON AT A GLANCE:

- A fourth-year linebacker who saw action in all 53 regular-season games (5 starts) and four postseason contests in his first three seasons with Denver, totaling 88 defensive tackles (56 solo), six passes defensed and 18 special-teams stop
- Saw his most significant defensive action in 2016, playing all 16 games (5 starts) and totaling 61 tackles (40 solo), five passes defensed, one fumble recovery and seven special-teams stops.
- Named the Broncos' inaugural Community Rookie of the Year in 2014 for his off-field contributions during his first NFL season.
- Played 45 games (27 starts) for the University of Oklahoma and finished his collegiate career with 154 tackles (76 solo), 7.5 sacks (43 yds.), one interception (24 yds.), 11 passes defensed and one fumble recovery.
- Started 27 of his final 31 contests for the Sooners, including all five games played as a senior in 2013 before suffering a season-ending pectoral injury.
- Selected by the Broncos in the seventh round (242nd overall) of the 2014 NFL Draft.

CAREER TRANSACTIONS: Signed by Denver as a draft choice 6/2/14.



2017: Nelson posted one solo stop vs. LAC (9/11) and vs. Dal. (9/17)... Saw action on defense and special teams at Buf. (9/24) and vs. Oak. (10/1)... Assisted on two tackles vs. NYG (10/15).

2016: Nelson played all 16 games (5 starts) and totaled 61 tackles (40 solo), five passes defensed, one fumble recovery and seven special-teams stops... Made his first career start and finished with five tackles and one pass defensed vs. S.D. (10/30)... Tied for the team lead with a career-high 13 tackles (7 solo) and added one pass defensed vs. N.E. (12/18)... Notched six tackles (4 solo) and one fumble recovery vs. Oak. (1/1).

2015: Nelson played all 16 regular-season games and totaled 10 tackles (9 solo), one sack (1 yds.) and seven special-teams stops... Saw action on defense and special teams in all three of Denver's postseason games, contributing one tackle and three special-teams stops... Totaled two or more special-teams stops in three games... Posted one solo defensive stop and a team-high three special-teams tackles in Denver's Super Bowl 50 victory vs. Car. (2/7).

2014: Selected by the Broncos in the seventh round (242nd overall) of the 2014 NFL Draft, Nelson played all 16 regular-season games and totaled 13 tackles (7 solo), one pass defensed and four special-teams stops... Made his Broncos debut in the season opener vs. Ind. (9/7) on special teams... Recorded his first career special-teams tackle at Sea. (9/21)... Tallied his first career defensive stop at NYJ (10/12) and finished with a team-high seven tackles (3 solo).

<u>COLLEGE:</u> Nelson started 27 of his final 31 contests for the University of Oklahoma and finished his collegiate career with 154 tackles (76 solo), 7.5 sacks (43 yds.), one interception (24 yds.), 11 passes defensed and one fumble recovery... Suffered a season-ending pectoral injury five games into his senior campaign... Named an honorable mention All-Big 12 Conference selection as a sophomore after appearing in all 13 games (11 starts) and totaling a career-high 59 tackles (29 solo) in addition to 5.5 sacks (34 yds.), four passes defensed and one fumble recovery.

PERSONAL: Nelson was named 5A Defensive Player of the Year by the Associated Press and a first-team All-American by MaxPreps.com after his senior year at Skyline High School in Dallas, where he collected 133 tackles and nine sacks while blocking five field goals... Selected as an all-state defensive end as a sophomore... Majored in communication at Oklahoma and was selected to the Academic All-Big 12 Teams in 2011 (first team) and 2012 (second team)... Named the Broncos' inaugural Community Rookie of the Year in 2014 for his contributions to the community during his first NFL season... Corey Nelson was born on April 22, 1992, in Dallas.

	P	1EL	.501	N'S	REC	JULAF	SEA	102	1 R	EC	ORD			
Year Club	G	S	UT	Α	TT	S-Yds.	I-Yds.	PD	FF	FR	TD-Int.	TD-FR	S	Pts.
2014 Denver	16	0	7	6	13	0-0	0-0	1	0	0	0	0	0	0
2015 Denver	16	0	9	1	10	1-1	0-0	0	0	0	0	0	0	0
2016 Denver	16	5	40	21	61	0-0	0-0	5	0	1	0	0	0	0
2017 Denver	5	0	2	2	4	0-0	0-0	0	0	0	0	0	0	0
CAREER TOTALS	53	5	58	30	88	1-1	0-0	6	0	- 1	0	0	0	0
ADDITIONAL OTAT						2011(1)	045 (7) 00	40 (7)	TOT 4					

ADDITIONAL STATISTICS: Special-teams tackles — 2014 (4), 2015 (7), 2016 (7), TOTAL (18).

			N	ELS	ON	SP	0515	EASC	'N H	KEC	OR	D			
Year (Club	G	S	UT	Α	TT	S-Yds.	I-Yds.	PD	FF	FR	TD-Int.	TD-FR	S	Pts.
2014 I	Denver	1	0	0	0	0	0-0	0-0	0	0	0	0	0	0	0
2015 I	Denver	3	0	1	0	1	0-0	0-0	0	0	0	0	0	0	0
CAREER	R TOTALS	4	0	1	0	1	0-0	0-0	0	0	0	0	0	0	0

ADDITIONAL STATISTICS: Special-teams tackles — 2014 (1), 2015 (3), TOTAL (4).

NELSON'S SINGLE-GAME HIGHS

(Postseason in parentheses)

Tackles — 13 vs. New England, 12/18/16 (1 vs. Carolina, 2/7/16). Sacks — 1.0 vs. Minnesota, 10/4/15 (none). Sack yards — 1 vs. Minnesota, 10/4/15 (none). Passes defensed — 2 at Jacksonville, 12/4/16 (none). Special-teams tackles — 3 vs. Houston, 10/24/16 (3 vs. Carolina, 2/7/16).

COREY NELSON'S 2017 GAME-BY-GAME

(Victories asterisked)

2017 D	ENVER (3-2)		TA	CKLE	ES						
Date	Opponent	P/S	UT	Α	TT	S-Yds.	I-Yds.	PD	FF	FR	
Sep 11	vs. LA Chargers*	Р	1	0	1	0-0	0-0	0	0	0	
Sep 17	vs. Dallas*	Р	1	0	1	0-0	0-0	0	0	0	
Sep 24	at Buffalo	Р	0	0	0	0-0	0-0	0	0	0	
Oct 1	vs. Oakland*	Р	0	0	0	0-0	0-0	0	0	0	
Oct 15	vs. New York Giants	Р	0	2	0	0-0	0-0	0	0	0	
Season	Totals	5/0	2	2	4	0-0	0-0	0	0	0	



BILLY TURNER

7

JUARD

6-5 • 310 • 4TH YR. • NORTH DAKOTA STATE BORN: Oct. 17, 1991, in Shoreview, Minn.

HIGH SCHOOL: Mounds View High School, Arden Hills, Minn.

Acquired: Waivers (Bal.), 2016

NFL YEAR: 4th • YEAR WITH BRONCOS: 2nd

NFL GAMES PLAYED/STARTED: 24/14



TURNER AT A GLANCE:

- A fourth-year offensive lineman who appeared in 24 games (14 starts) with Miami (2014-16), Baltimore (2016) and Denver (2016-17) during his first four NFL seasons.
- Played three games for the Broncos and another five contests (2 starts) for Miami in 2016.
- Was a member of three FCS National Championship teams at North Dakota State University, staring 56-of-57 games played and earning FCS All-American honors as a junior and senior.
- Assigned to the Broncos via waivers from Baltimore on Oct. 17, 2016.
- Selected by the Dolphins in the third round (67th overall) of the 2016 NFL Draft.

<u>CAREER TRANSACTIONS:</u> Signed by Miami as a draft choice 7/23/14; Waived by Miami 10/11/16; Claimed off waivers by Baltimore 10/12/16; Waived by Baltimore 10/15/16; Claimed off waivers by Denver 10/17/16.



2017: Turner was inactive vs. LAC (9/11), vs. Dal. (9/17), at Buf. (9/24) and vs. Oak. (10/1)... Made his season-debut vs. NYG (10/15).

2016: Turner played eight games (2 starts) with Denver and Miami and spent one week on Baltimore's active roster... Appeared in five games (1 start at LG; 1 start at LT) with Miami before being waived on Oct. 11... Claimed off waivers by Baltimore before being waived on Oct. 15... Claimed off waivers by Denver on Oct. 17... Made his Broncos debut vs. N.E. (12/18)... Saw action on offense at K.C. (12/25) and vs. Oak. (1/1).

2015: Turner started 12 consecutive games (Week 6-17) at right guard for Miami... Made his first NFL start at Ten. (10/18)... Was a gameday inactive from Weeks 2-5.


2014: Selected by the Dolphins in the third round (67th overall) of the 2014 NFL Draft, Turner appeared in the final two games of his rookie season... Made his NFL debut vs. Min. (12/21)... Was a gameday inactive for the first 14 games of the season.

<u>COLLEGE:</u> Turner started 56-of-57 games played at North Dakota State University... Was a member of three FCS national championship teams and was named an FCS All-American and All-Missouri Valley Conference first team choice as a junior and senior... Opened 44 consecutive games at left tackle after starting his first 12 collegiate games at right tackle.

PERSONAL: Turner attended Mounds View High School in Arden Hills, Minn., where he was an all-state lineman... Helped his high school to a 26-8 record and three state playoff appearances... His father, Maurice Turner, played four seasons with Minnesota (1984-85), Green Bay (1985) and the N.Y. Jets (1987)... His brother, Bryan Kehl, played six seasons with the N.Y. Giants (2008-10), St. Louis (2010-11), Kansas City (2012) and Washington (2012-13)... Turner was born on Oct. 17, 1991, in Shoreview, Minn.

TURNER'S REGULAR SEASON RECORD

Year	Club	G	S
2014	Miami	2	0
2015	Miami	13	12
2016	Mia./Den.	8	2
2017	Den.	1	0
CARE	ER TOTALS	24	14



BILLY WINN

DEFENSIVE END

6-4 • 300 • 6TH YR. • BOISE STATE

BORN: April 15, 1989, in Las Vegas

HIGH SCHOOL: Las Vegas (Nev.) High School

Acquired: Unrestricted Free Agent (Indianapolis), 2016

NFL Year: 6th • Year with Broncos: 2nd

NFL GAMES PLAYED/STARTED: 68/23



WINN AT A GLANCE:

- A sixth-year defensive end who saw action in 68 games (23 starts) in his first five NFL seasons with Cleveland (2012-14), Indianapolis (2015) and Denver (2016).
- Posted 111 tackles (68 solo), three sacks (19 yds.), two interceptions, five passes defensed, two forced fumbles and five fumble recoveries in his career.
- Saw action in all 16 games (2 starts) for Denver in 2016, finishing with 19 tackles (8 solo) and one fumble recovery.
- Played 12 games (3 starts) for Indianapolis in 2015, registering 14 tackles (6 solo) and two fumble recoveries before being placed on injured reserve on Dec. 21, 2015.
- Spent the first three seasons of his career and the 2015 preseason with Cleveland before being traded to Indianapolis on Sept. 11, 2015.
- Started 41-of-53 games at Boise State University, totaling 131 career tackles, 15.5 sacks, four fumble recoveries and one forced fumble.
- Joined the Broncos as an unrestricted free agent on Aug. 1, 2016.
- Selected by Cleveland in the sixth round (205th overall) of the 2012 NFL Draft.

<u>CAREER TRANSACTIONS:</u> Signed by Cleveland as a draft choice 5/11/12; Traded to Indianapolis 9/11/15; Signed by Denver 8/1/16.



2017: Winn was placed on injured reserve on Sept. 12.

2016: Winn played all 16 games (2 starts) for Denver, finishing with 19 tackles (8 solo) and one fumble recovery... Made his Broncos debut vs. Car. (9/8)... Made one tackle and recovered a fumble (4 yds.) at T.B. (10/2)... Registered four tackles (2 solo) vs. S.D. (10/30)... Started and assisted on one tackle at N.O. (11/13).

2015: Winn played 12 games (3 starts) for Indianapolis after being acquired in a trade before the start of the regular season... Spent training camp competing with the Browns... Recorded 14 tackles (11 solo) and two fumble recoveries... Matched a career-high with five tackles vs. N.O. (10/25)... Placed on injured reserve on Dec. 21.

2014: Winn saw action in 13 games (5 starts) for Cleveland, totaling a career-best 31 tackles (17 solo), one interception, one forced fumble and one blocked field goal... Blocked a 31-yard field goal vs. T.B. (11/2)... Picked off Panthers quarterback Cam Newton for his first second interception vs. Car. (12/21).

2013: Winn played 11 games (3 starts) for Cleveland, posting 30 tackles (21 solo), two sacks (13 yds.) and one forced fumble... Saw action at fullback in goal line situations... Forced a fumble that led to a touchdown vs. Chi. (12/15).

2012: Selected by the Browns in the sixth round (205th overall) of the 2012 NFL Draft, Winn started 10-of-16 games played as a rookie... Tallied 26 tackles (19 solo), one sack (6 yds.), one interception and two fumble recoveries... Made his NFL debut and earned his first start vs. Phi. (9/9)... Recorded first career fumble recovery and returned it 35 yards vs. Cin. (10/14)... Notched his first sack vs. S.D. (10/28)... Posted his first interception vs. Pit. (11/25).

<u>COLLEGE:</u> Winn opened 41-of-53 games at Boise State University, totaling 131 career tackles, 15.5 sacks, four fumble recoveries and one forced fumble... Tallied 33 tackles, three sacks and one fumble recovery as a senior... Posted 28 tackles and 4.5 sacks as a junior... Named a second-team All-Mountain West Conference pick as a sophomore after notching 44 tackles, six sacks and three passes defensed.

<u>PERSONAL:</u> Winn attended Las Vegas (Nev.) High School where he was named an first-team all-state choice as a senior after recording 18 sacks, three forced fumbles and two fumble recoveries... Also lettered in wrestling and track... Played in the East-West All-American Bowl following his senior season... Billy Winn was born on April 15, 1989, in Las Vegas.



			WI	NN'	s R	EGU	LAR S	SEAS	ON	RE	COF	RD			
Year	Club	G	S	UT	Α	TT	S-Yds.	I-Yds.	PD	FF	FR	TD-Int.	TD-FR	S	Pts.
2012	Cleveland	16	10	19	7	26	1-6	1-0	3	0	2	0	0	0	0
2013	Cleveland	11	3	18	3	21	2-13	0-0	0	1	0	0	0	0	0
2014	Cleveland	13	5	17	14	31	0-0	1-0	2	0	0	0	0	0	0
2015	Indianapolis	12	3	6	8	14	0-0	0-0	0	0	2	0	0	0	0
2016	Denver '	16	2	8	11	19	0-0	0-0	0	0	1	0	0	0	0
CAREE	R TOTALS	68	23	68	43	111	3-19	2-0	5	2	5	0	0	0	0
				WI	NN	'S SI	NGLE	-GAM	EH	IGH	IS				

(Postseason in parentheses)

Tackles — 5, four times, last vs. New Orleans, 10/25/15. **Sacks** — 1, three times, last at Pittsburgh, 12/29/13. **Sack yards** — 7 at Pittsburgh, 12/29/13.

BILLY WINN'S 2016 GAME-BY-GAME

(Victories asterisked)

2016 D	ENVER (9-7)		T.A	ACKLE	S						
Date	Opponent	P/S	UT	Α	TT	S-Yds.	I-Yds.	PD	FF	FR	
Sep 8	vs. Carolina*	Р	0	0	0	0-0	0-0	0	0	0	
Sep 18	vs. Indianapolis*	Р	1	0	1	0-0	0-0	0	0	0	
Sep 25	at Cincinnati*	Р	1	0	1	0-0	0-0	0	0	0	
Oct 2	at Tampa Bay*	Р	0	1	1	0-0	0-0	0	0	1	
Oct 9	vs. Atlanta	Р	0	2	2	0-0	0-0	0	0	0	
Oct 13	at San Diego	Р	2	0	2	0-0	0-0	0	0	0	
Oct 24	vs. Houston*	Р	0	1	1	0-0	0-0	0	0	0	
Oct 30	vs. San Diego*	Р	2	2	4	0-0	0-0	0	0	0	
Nov 6	at Oakland	Р	0	0	0	0-0	0-0	0	0	0	
Nov 13	at New Orleans*	S	0	1	2	0-0	0-0	0	0	0	
Nov 27	vs. Kansas City	Р	0	1	1	0-0	0-0	0	0	0	
Dec 4	at Jacksonville*	Р	1	0	1	0-0	0-0	0	0	0	
Dec 11	at Tennessee	Р	0	0	0	0-0	0-0	0	0	0	
Dec 18	vs. New England	Р	1	1	2	0-0	0-0	0	0	0	
Dec 25	at Kansas City	Р	0	0	0	0-0	0-0	0	0	0	
Jan 1	vs. Oakland*	S	0	1	1	0-0	0-0	0	0	0	
Season 7	Totals	16/2	8	11	19	0-0	0-0	0	0	1	

```
WON 3, LOST 4
                                                                                                                                    * RUSHING
                                                                                                                                                                                                          No. Yds Avg Long TD
                                                                                                                                                                                                  107 469 4.4 40 1
   09/11 W 24-21 L.A. Chargers 76,324 C. Anderson
50 235 4.7 19
23 89 3.9 14
12 62 5.2 26
   09/17 W 42-17 Dallas
09/24 L 16-26 at Buffalo
                                                                                                            76,919 Charles
                                                                                                             68,865 Siemian
NET PUNTING AVG. 30/38.7 40/42.2 Langley 1 0 6 6.0 6 0 PENALTIES/YARDS 49/409 48/480 TEAM 24 5 203 8.5 31 0 FUMBLES/BALL LOST 14/7 2/1 OPPONENTS 11 10 152 13.8 65t 1 TOUCHDOWNS 14 15 * KICKOFF RETURNS No. Yds Avg Long TD Rushing 4 0 Latimer 8 190 23.8 36 0 PASSING 9 12 Langley 5 168 33.6 61 0 Returns 1 3 McKenzie 2 33 16.5 21 0 * SCORE BY PERIODS 0 1 Q2 Q3 Q4 OT PTS TEAM 15 391 26.1 61 0 TEAM 27 37 43 20 0 127 OPPONENTS 8 180 22.5 49 0 OPPONENTS 8 180 22.5
                                           Charles
                                                                                                             0 6
   Green
                                                                                                                             6
   Heuerman
                                                                                                                             6
   Siemian
Talib
TEAM
                                            1 1 0 0
                                            1 0 0 1 0 6
14 4 9 1 13/13 10/15 0 127
   OPPONENTS 15 0 12 3 15/15 14/16 0 147
   2-Pt Conv: TM 0-1, OPP 0-0
   SACKS: Miller 7, Barrett 3, S. Harris 2,
   Davis 1, Gotsis 1, Marshall 1, D. Peko 1,
   Wolfe 1, TM 17, OPP 25
   FUM/LOST: Siemian 5/2, McKenzie 4/1,
   Charles 2/2, Derby 1/1, Latimer 1/0,
   De. Thomas 1/1
    * PASSING
                                                                             Att Cmp Yds Cmp% Yds/Att TD
                                                                                                                                                                        TD% Int Int% Long Sack/Lost Rating
                                                                             247 152 1669 61.5 6.76 9
   Siemian
                                                                                                                                                                        3.6 10 4.0 44 25/159 76.8
                                                                            4 2 18 50.0 4.50 0 0.0 0 0.0 9 0/ 0 62.5
251 154 1687 61.4 6.72 9 3.6 10 4.0 44 25/159 76.6
221 133 1405 60.2 6.36 12 5.4 5 2.3 64t 17/ 88 87.4
   Osweiler
   OPPONENTS
```

	DENVER BRONCOS 2017 DEFENSIVE STATISTICS (3-4) (based on press box totals)														
				(ba	sed on p	ress box	totals)								
'	PLAYER	TT	UT	AT	Sk.	Yds.	Int.	Yds.	TFL	QBH	PD	FF	FR		
1	Brandon Marshall	50	33	17	1	2	0	0	2	1	1	0	0		
2	Justin Simmons	36	27	9	0	0	1	0	2	1	4	0	0		
3	Todd Davis	35	22	13	1	2	0	0	3	1	0	0	0		
4	Darian Stewart	32	26	6	0	0	1	0	2	0	2	0	0		
5	Von Miller	23	23	0	7	44	0	0	9	12	1	0	0		
6	Chris Harris Jr.	21	16	5	0	0	1	23	1	0	4	0	0		
7	Bradley Roby	20	17	3	0	0	1	0	0	0	8	0	0		
	Domata Peko Sr.	20	13	7	1	5	0	0	4	1	0	0	1		
9	Shaquil Barrett	19	15	4	3	14	0	0	4	5	0	1	0		
10	Adam Gotsis	18	14	4	1	4	0	0	2	2	1	0	0		
	Will Parks	18	14	4	0	0	0	0	0	1	1	0	0		
	Derek Wolfe	18	11	7	1	8	0	0	3	3	0	0	0		
13	Shelby Harris	14	9	5	2	9	0	0	3	3	1	0	0		
14	Aqib Talib	13	10	3	0	0	1	103	0	0	5	0	0		
15	Zaire Anderson	7	5	2	0	0	0	0	0	0	0	0	0		
16	Corey Nelson	4	2	2	0	0	0	0	0	0	0	0	0		
17	Shane Ray	3	1	2	0	0	0	0	0	0	0	0	0		
18	DeMarcus Walker	2	2	0	0	0	0	0	0	1	0	0	0		
19	Jordan Taylor	1	1	0	0	0	0	0	1	0	0	0	0		
	Kasim Edebali	1	0	1	0	0	0	0	0	1	0	0	0		
-	Zach Kerr	1	0	1	0	0	0	0	0	0	0	0	0		
	Tyrique Jarrett	1	0	1	0	0	0	0	0	0	0	0	0		
	TOTALS	357	261	96	17	88	5	126	36	32	28	1	1		

			SPECIAL	. TEAMS	STATIS	TICS (ba	sed on p	ress box	totals)
	PLAYER	TT	UT	AT	FF	FR	ВК	ВР	TD
1	Andy Janovich	3	2	1	0	0	0	0	0
2	Will Parks	2	2	0	0	0	0	0	0
	Zaire Anderson	2	2	0	0	0	0	0	0
	Riley Dixon	2	2	0	0	0	0	0	0
	Cody Latimer	2	2	0	0	1	0	0	0
6	Jordan Taylor	1	1	0	0	0	0	0	0
	Bennie Fowler	1	1	0	0	0	0	0	0
	De'Angelo Henderson	1	1	0	0	0	0	0	0
	Casey Kreiter	1	1	0	0	0	0	0	0
	Devontae Booker	1	1	0	0	0	0	0	0
	Isaiah McKenzie	1	1	0	0	2	0	0	0
	Jamal Carter	1	1	0	0	0	0	0	0
	Jerrol Garcia-Williams	1	1	0	0	0	0	0	0
	Brandon McManus	1	0	1	0	0	0	0	0
15	Adam Gotsis	0	0	0	0	0	1	0	0
	Shelby Harris	0	0	0	0	0	1	0	0
	TOTALS	20	18	2	0	3	2	0	0

MIS. TACKLES: Derby 2, Leary 2, Watson 2, Charles 1, Fowler 1, Garcia 1, Green 1, Paradis 1, Taylor 1, Turner 1

MIS. FUMBLE RECOVERIES: Garcia 1, Siemian 1

MIS. FORCED FUMBLES: None

TWO-POINT CONVERSION STOPS: None

DEFENSIVE TOUCHDOWNS: Talib (103-yd. INT ret. vs. Dal, 9/17)

BLOCKED PUNTS: None

BLOCKED KICKS: S. Harris (BFG vs. LAC, 9/11), Gotsis (BFG vs. NYG, 10/17)

						:	RONCOS	2017 G	AME-BY-	GAME PA	RTICIPA	TION										
	£	<u>[</u>	æ	£	/15)	(23	30)	<u> </u>	/12)	/19)	(92	3	<u>(</u>	(4	(24)	/31)						
	vs. LAC (9/11)	vs. Dal. (9/17)	Buf. (9/24)	vs. Oak. (10/1)	vs. NYG (10/15)	at LAC (10/22)	at K.C. (10/30)	at Phi. (11/5)	vs. N.E. (11/12)	vs. Cin. (11/19)	at Oak. (11/26)	at Mia. (12/3)	vs. NYJ (12/10)	at Ind. (12/14)	at Was. (12/24)	vs. K.C. (12/31)						
	F	s. Da	r Buf.	s. 0al	₹.	ı LAC	r K.C.	Ē	S. B.	E	t Oak	Mia	Ä.	Ë	t Was	.K					DNP	. AN
Anderson, C.J.	₽	RB	te RB	RB	RB	RB	RB	<u>e</u>	×	×	<u> </u>	<u> </u>	×	<i>1</i> 6	<u> </u>	×	7	<u> </u>	%	-	0	- <u>≤</u>
Anderson, Zaire	Р	Р	Р	Р	Р	Р	ILB										7	-	1	-	0	- 0
Barbre, Allen Barrett, Shaquil	P SLB	P SLB	P SLB	P SLB	P SLB	RT SLB	P P										7	-	6	-	0	- 0
Bolles, Garett	LT	LT	LT	LT	LT	LT	LT										7		7			- 0
Booker, Devontae	INA P	INA P	INA P	P P	P P	P P	P P										7	-	0	-	0	- 3
Carter, Jamal Charles, Jamaal	P	P	P	P	P	P	P										7	-	0	-	0	- 0
Crick, Jared	INA	IR	IR	IR	IR	IR	IR										0	-	0	-	0	- 1
Davis, Todd Day, Dillon	ILB PS	ILB PS	ILB PS	ILB PS	ILB PS	ILB DNP	INA NWT										6	-	6	-	1	- 1
Derby, A.J.	Р	Р	TE	Р	Р	Р	Р										7	-	1	-	0	- 0
Dixon, Riley Doss, Lorenzo	P INA	P P	P P	P INA	P INA	P P	P INA										7	-	0	-	0	- 0 - 4
Edebali, Kasim	P	P	P	P	P	P	P										7		0		0	- 0
Fowler III, Bennie	P	WR	P	P	WR	P	P										7		2	-	0	- 0
Garcia, Max Garcia-Williams, Jerrol	LG PS	LG PS	LG PS	LG PS	LG PS	LG P	LG P										7	-	7	-	0	- 0 - 0
Gotsis, Adam	Р	DE	DE	DE	DE	DE	DE										7		6	-	0	- 0
Green, Virgil Harris Jr., Chris	TE RCB	TE RCB	TE RCB	TE RCB	TE RCB	TE RCB	TE P										7	-	7	-	0	- 0
Harris, Shelby	DE	Р	Р	Р	Р	Р	P										7		1	-	0	- 0
Henderson, De'Angelo Heuerman, Jeff	P P	P P	P P	INA TE	INA P	INA TE	INA TE										3	<u>. </u>	3		0	- 4
Janovich, Andy	FB	P	P	P	P	P	P										7	-	1	-	0	- 0
Jarrett, Tyrique	Р	NWT	PS	PS	PS	PS	PS										1	•	0	-	0	- 0
Kerr, Zach Kreiter, Casey	INA P	INA P	P P	INA P	INA P	P P	P P										7	-	0	-	0	- 4
Langley, Brendan	P	INA	INA	Р	Р	Р	Р										5	·	0	-	0	- 2
Latimer, Cody Leary, Ron	P RG	P RG	P RG	INA RG	INA RG	INA RG	P RG										7	-	7	-	0	- 3
Lynch, Paxton	INA	INA	INA	INA	INA	INA	INA										0	•	0	-	0	- 7
Marshall, Brandon McGovern, Connor	ILB P	ILB P	ILB P	ILB P	ILB P	ILB DNP	ILB p										7	<u>. </u>	7	<u>. </u>	0	- 0
McKenzie, Isaiah	P	P	P	P	P	INA	P										6	-	0	-	0	- 1
McManus, Brandon	P	P	Р	Р	Р	Р	Р										7	•	0	•	0	- 0
Miller, Von Nelson, Corey	WLB P	WLB P	WLB P	WLB P	WLB P	WLB IR	WLB IR										7 5		7	-	0	- 0
Osweiler, Brock	DNP	DNP	DNP	DNP	Р	DNP	DNP										1	•	0	-	6	- 0
Paradis, Matt Parks, Will	C P	C P	C P	C P	C P	C P	C DB										7	•	7	-	0	- 0
Peko Sr., Domata	NT	NT	NT	NT	NT	NT	NT										7	•	7	-	0	- 0
Peko, Kyle Ray, Shane	PS IR	P IR	INA IR	INA IR	INA IR	NWT IR	PS SLB										1	-	0	-		- 3 - 0
Roby, Bradley	P P	P	P	P P	P P	P	Р										7	-	0	-		- 0
Rubin, Ahtyba	NWT	INA	INA	P	P	TWN	NWT										2	-	0	-	0	- 2
Sanders, Emmanuel Sharpe, Hunter	WR PS	WR PS	WR PS	WR PS	WR PS	INA P	INA NWT										5 1	-	5	-	0	- 2
Siemian, Trevor	QB	QB	QB	QB	QB	QB	QB										7	•	7	-	0	- 0
Simmons, Justin Snyder, Kevin	SS NWT	SS NWT	SS NWT	SS NWT	SS NWT	SS NWT	SS P										7	-	7	-	0	- 0
Stephenson, Donald	P	P	DNP	Р	INA	INA	INA										3	-	0	-	1	- 3
Stewart, Darian	FS	FS	FS	FS	FS	FS	FS LCB										7	-	7	-		- 0
Talib, Aqib Taylor, Jordan	LCB INA	LCB INA	LCB INA	LCB P	LCB P	LCB WR	WR										4	•	2	•	0	- 0 - 3
Thomas, Demaryius	WR	WR	WR	WR	WR	WR	WR										7	•	7	-	0	- 0
Turner, Billy Walker, DeMarcus	INA P	INA P	INA P	INA P	P P	IR P	IR INA										6	-	0	-	0	- 4
Watson, Menelik	RT	RT	RT	RT	RT	INA	RT										6	-	6	-	0	- 1
Wilkinson, Elijah	PS DE	PS DE	PS DE	PS DE	PS DE	DNP DE	P DE										7	-	7	-	1	- 0 - 0
Wolfe, Derek	DE	DΕ					ctive; DN	P- did not	play; NV	NT- not w	ith team;	PS-prac	ctice squ	ad; SUS-	suspend	ed	/	•	1	_	0	- 0
									-			-										

				201	7 GAME-BY	-GAME STAF	RTERS				
OFFENSE											
GAME	WR	LT	LG	C	RG	RT	TE	WR	QB	RB	FB (Other)
vs. LAC (9/11)	Thomas	Bolles	Garcia	Paradis	Leary	Watson	Green	Sanders	Siemian	C. Anderson	Janovich
vs. Dal (9/17)	Thomas	Bolles	Garcia	Paradis	Leary	Watson	Green	Sanders	Siemian	C. Anderson	Fowler III (WR)
at Buf. (9/24)	Thomas	Bolles	Garcia	Paradis	Leary	Watson	Green	Sanders	Siemian	C. Anderson	Derby (TE)
vs. Oak. (10/1)	Thomas	Bolles	Garcia	Paradis	Leary	Watson	Green	Sanders	Siemian	C. Anderson	Heuerman (TE)
vs. NYG (10/15)	Thomas	Bolles	Garcia	Paradis	Leary	Watson	Green	Sanders	Siemian	C. Anderson	Fowler III (WR)
at LAC (10/22)	Thomas	Bolles	Garcia	Paradis	Leary	Barbre	Green	Taylor	Siemian	C. Anderson	Heuerman (TE)
at K.C. (10/30)	Thomas	Bolles	Garcia	Paradis	Leary	Watson	Green	Taylor	Siemian	C. Anderson	Heuerman (TE)
at Phi. (11/5)											
vs. N.E. (11/12)											
vs. Cin. (11/19)											
at Oak. (11/26)											
at Mia. (12/3)											
vs. NYJ (12/10)											
at Ind. (12/14)											
at Was. (12/24)											
vs. K.C. (12/31)											
DEFENSE											
GAME	LE	NT	DE	SLB	WLB	ILB	ILB	LCB	RCB	SS	FS
vs. LAC (9/11)	Wolfe	Peko Sr.	S. Harris	Barrett	Miller	Marshall	Davis	Talib	C. Harris Jr.	Simmons	Stewart
vs. Dal (9/17)	Wolfe	Peko Sr.	Gotsis	Barrett	Miller	Marshall	Davis	Talib	C. Harris Jr.	Simmons	Stewart
at Buf. (9/24)	Wolfe	Peko Sr.	Gotsis	Barrett	Miller	Marshall	Davis	Talib	C. Harris Jr.	Simmons	Stewart
vs. Oak. (10/1)	Wolfe	Peko Sr.	Gotsis	Barrett	Miller	Marshall	Davis	Talib	C. Harris Jr.	Simmons	Stewart
vs. NYG (10/15)	Wolfe	Peko Sr.	Gotsis	Barrett	Miller	Marshall	Davis	Talib	C. Harris Jr.	Simmons	Stewart
at LAC (10/22)	Wolfe	Peko Sr.	Gotsis	Barrett	Miller	Marshall	Davis	Talib	C. Harris Jr.	Simmons	Stewart
at K.C. (10/30)	Wolfe	Peko Sr.	Gotsis	Ray	Miller	Marshall	Davis	Talib	Parks (DB)	Simmons	Stewart
at Phi. (11/5)											
vs. N.E. (11/12)											
vs. Cin. (11/19)											
at Oak. (11/26)											
at Mia. (12/3)											
vs. NYJ (12/10)											
at Ind. (12/14)											
at Was. (12/24)											
/s. K.C. (12/31)											

			BF	RONCOS	2017 SE	EASON G	AME-BY	GAME S	TATISTIC	CS							
	vs. LAC (9/11)	vs. Dal.(9/17)	at Buf. (9/24)	vs. Oak. (10/1)	vs. NYG(10/15)	at LAC (10/22)	at K.C. (10/30)	at Phi. (11/5)	vs. N.E. (11/12)	vs. Cin. (11/19)	at Oak. (11/26)	at Mia. (12/3)	vs. NYJ(12/10)	at Ind. (12/14)	at Was. (12/24)	vs. K.C. (12/31)	TOTALS
First Downs Total	22	26	21	16	20	12	23										140
Rushing Passing	7	11 12	7	5 10	4	3	8										45 81
Penalty	14	3	4	10	2	8 1	2										14
Third-Down Efficiency Converted	8	9	6	5	5	3	5										41
Attempts Efficiency	15	15	14 43.0%	16	17 29.0%	14	13 38.0%										104 39.3%
Fourth-Down Efficiency	53.0%	60.0%				21.0%											
Converted Attempts	0	0	2	0	2	2	<u>0</u>										7
Efficiency Total Offense	0.0%	0.0%	0.0%	0.0%	0.0%	0.0%	0.0%										0.0%
Net Yards	321	380	366	298	412	251	364										2,392
Plays Avg./play	68 4.7	73 5.2	5.5	62 4.8	75 5.5	59 4.3	70 5.2										473 5.0
Rushing Net Yards	140																864
Attempts	36	178 39	111 23	143 32	46 17	69 19	177 31										197
Avg./rush TFL - yds.	3.9 1-2	4.6 3-6	4.8 1-3	4.5 4-5	2.7 1-2	3.9 2-4	5.7 3-6										4.3 15-28
Passing Net Yards	181	202	255	155	366	182	187										1,528
Sacks	4	2	3	3	4	2	3										1,528 21 159
Yds. Lost Gross Yds.	38 219	29 231	4 259	24 179	28 394	25 207	11 198										159 1,687
Attempts Compl.	28 17	32 22	40 24	26 16	54 31	35 25	36 19										251 154
Pct.	60.7%	68.7%	60.0%	61.5%	57.4%	71.4%	52.7%										61.7%
Int. Avg./play	<u>1</u> 5.7	5.9	5.9	5.2	6.3	4.6	4.8										10 5.5
Kickoffs No.		7	5		3	1	5										31
In End Zone-TB	5 5-5	7-7	2-2	5 4-2	2-2	1-1	2-1										26-23
Punts No.	3	3	3	6	3	8	4										30
Yards Avg.	144 48.0	129 43.0	125 41.7	271 45.0	153 51.0	349 43.6	162 40.5										1,333 44.7
Net Avg.	49.0	36.7	28.3	43.8	44.3	32.6	40.5										39.3
Had Blocked Kicks, Had Blocked	0	0	0	0	0	0	0										0
Field Goals-PATs Punt Returns	0-0	0-0	0-0	0-0	1-0	0-0	0-0										1-0
No.	3	2	1	5	4	5	4										24 203
Yards Avg.	48 16.0	10.0	16 16.0	7.6	23 5.8	55 11.0	0.8										9.6
Kickoff Returns No.	1	1	3	1	2	3	4										15
Yards	36	25	81	12	75	93	69										391
Avg. Interception Returns	36.0	25.0	27.0	12.0	37.5	31.0	17.3										26.5
No. Yards	1 0	2 126	0	1 0	0	0	1 0										5 126
Avg.	0.0	63.0	0.0	0.0	0.0	0.0	0.0										9.0
Penalties Number	3	8	10	6	5	10	7										49
Yds. Lost Fumbles	62	61	79	40	46	68	53										409
No.	1	2	1	2	3	3	2										13
Lost Touchdowns	1	1_	0	0	1	2	2										7
Total TDs Rush	3	6 1	1 1	1 0	1 0	0	2 1										14 5
Pass	1	5	0	1	1	0	1										9
Returns Fumble Returns	0	0	0	0	0	0	0										0
Interception Returns Extra Points	0	1	0	0	0	0	0										1
Made-Attempts	3-3	6-6	1-1	1-1	1-1	0-0	2-2										14-14
Kicking MdAtt. Rushing MdAtt.	3-3 0-0	6-6 0-0	1-1 0-0	1-1 0-0	1-1 0-0	0-0 0-0	1-1 0-0										13-13 0-0
Passing MdAtt. Field Goals	0-0	0-0	0-0	0-0	0-0	0-0	0-1										0-1
Made-Attempts	1-2	0-1	3-3	3-4	1-3	0-0	2-2										10-15
Red Zone Efficiency Scored-Attempts	3-5	4-4	1-3	0-4	1-4	0-1	2-4										11-25
Efficiency Goal-to-Go Efficiency	60.0%	100%	33.3%	0.0%	25.0%	0.0%	50.0%										38.3%
Scored-Attempts	2-3	3-3	0-0	0-2	0-2	0-0	1-2										6-12
Efficiency Safeties	67.0% 0	100%	0.0%	0.0%	0.0%	0.0%	50.0%										31.0%
Total Points Time of Poss. Avg.	24 34:13	42 33:50	16 29:34	16 32:57	10 29:24	0 31:04	19 31:23										127 31:46

				OPPONE	NTS 20	17 SEAS	ON GAM	E-BY-G <i>A</i>	ME STA	TISTICS	3						
	9/11)	(11)	(24)	10/1)	10/15)	0/22)	0/30)	1/5)	11/12)	11/19)	1/26)	2/3)	2/10)	2/14)	12/24)	12/31)	
	vs. LAC (9/11)	ıs. Dal.(9/17)	at Buf. (9/24)	vs. Oak. (10/1)	vs. NYG(10/15)	at LAC (10/22)	at K.C. (10/30)	at Phi. (11/5)	vs. N.E. (11/12)	vs. Cin. (11/19)	at Oak. (11/26)	at Mia. (12/3)	vs. NYJ(12/10)	at Ind. (12/14)	at Was. (12/24)	vs. K.C. (12/31)	TOTALS
First Downs								at	SA	S	ä	ä	S	¥	#	S	
Total Rushing	17 3	16 1	16 4	11 1	12 4	14 2	16 5										102 20
Passing Penalty	12	12	11	10	8	8	9										20 70 12
Third-Down Efficiency																	
Converted Attempts	3 12	3 14	6 16	2 12	<u>4</u> 14	3 12	2 12										23 92
Efficiency Fourth-Down Efficiency	25.0%	21.0%	38.0%	17.0%	29.0%	25.0%	17.0%										24.6%
Converted	1	2	0	0	0	0	0										3
Attempts Efficiency	50.0%	5 40.0%	0.0%	0.0%	0.0%	0.0%	0.0%										11 12.9%
Total Offense Net Yards	249	268	272	254	148	242	276										1,709
Plays Avg./play	56 4.4	66 4.1	63	53 4.8	54 4.9	55 4.4	59 4.7										406 4.5
Rushing																	
Net Yards Attempts	64 22	40 14	75 33	24 15	148 32	80 26	79 26										510 168
Avg./rush TFL - yds.	2.9 2-4	2.9 1-5	2.3 3-10	1.6 2-6	4.6 2-4	3.1 2-4	3.0 4-10										2.9 16-43
Passing																	
Net Yards Sacks	185 1	228 2	197 4	230 4	118 3	162 3	197 1										1,317 18
Yds. Lost Gross Yds.	7 192	10 238	16 213	19 249	10 128	21 183	5 202				-						88 1,191
Attempts	33	50 30	26 20	35	19	26	32										221
Compl. Pct.	22 66.7%	60.0%	77.0%	21 60.0%	11 57.9%	15 58.0%	14 44.0%										133 60.5%
Int. Avg./play	<u>1</u> 5.4	4.4	6.7	6.1	<u>0</u> 5.4	5.6	6.0										5.7
Kickoffs																	
No. In End Zone-TB	4 4-3	4 4-3	7 5-3	3 2-2	6 6-4	4 4-1	8 5-4										36 30-20
Punts No.	5	5	5	6	6	8	4										39
Yards Avg.	230 46.0	249 49.8	226 45.2	306 51.0	299 49.8	413 51.6	209 41.8										1,932 47.8
Net Avg.	36.4	49.8	38.0	44.7	46.0	44.8	41.2										42,9
Had Blocked Kicks, Had Blocked	0	0	0	0	0	0	0										0
Field Goals-PATs Punt Returns	1-0	0-0	0-0	0-0	1-0	0-0	0-0										2-0
No.	1 -3	1 19	2	2	1 20	3 88	1 0										11 152
Yards Avg.	-3.0	19.0	20 10.0	8 4.0	20.0	29.3	0.0										11.8
Kickoff Returns No.	5	7	2	3	2	0	3										25
Yards	0.0	0.0	41 20.5	85 28.3	0.0	0.0	54 18.0										25 180 9.5
Avg. Interception Returns																	
No. Yards	4	25	2 15	0	2 64	-2	3 18										10 124
Avg. Penalties	4.0	25.0	7.5	0.0	32.0	-2.0	6.0										10.4
Number	4	8	8	7	5	9	7										48
Yds. Lost Fumbles	40	69	69	75	77	81	69										480
No. Lost	0	0	0	0	1 0	0	1										2
Touchdowns Total TDs	3	2			2		2										
Rush	0	0	0	0	0	3 0	0										15 0
Pass Returns	0	0	0	0	0	1	1 0										12 1
Fumble Returns Interception Returns	0	0	0	0	0	0	1 0										1
Extra Points																	
Made-Attempts Kicking MdAtt.	3-3 3-3	2-2 2-2	2-2 2-2	1-1 1-1	2-2 2-2	3-3 3-3	2-2 2-2										15-15 15-15
Rushing MdAtt. Passing MdAtt.	0-0 0-0	0-0 0-0	0-0 0-0	0-0 0-0	0-0 0-0	0-0 0-0	0-0 0-0				-						0-0 0-0
Field Goals																	
Made-Attempts Red Zone Efficiency	0-1	1-1	4-4	1-1	3-4	0-0	5-5										14-16
Scored-Attempts Efficiency	2-2 100%	1-3 33.0%	2-3 67.0%	0-0	1-2 50.0%	1-2 50.0%	0-3										7-15 42.9%
Goal-to-Go Efficiency Scored-Attempts	1-1	1-2	2-3	0-0	0-1	1-2	0-2										5-11
Efficiency	100%	50.0%	67.0%	0.0%	0.0%	50.0%	0.0%										38.1%
Safeties Total Points	<u>0</u> 21	0 17	0 26	10	23	<u>0</u> 21	0 29										0 147
Time of Poss. Avg.	25:47	26:10	30:26	27:03	30:36	28:56	28:37										28:13

			D	ΞΝN	Æ	B	RO)N(:05	S 2	201	7	SE/	180	ON (QUARTER-BY	/-QUA	RI	ER	ST	ATI	ST	i C	3				
																-	·											_
				FIK	T QL	JAR		3rd Dwn			4th Dwi	п.		Per	nalties				S	ECON	D QU	AK	3rd D	wn.	41	h Dwn.		Pe
Denver	Pt	s. Yd 70 1 51	s. Rush	51	1st Dw	wn. I	Md. Att	t. 5	Pct. 80.0%		0	Pct. 0.0%	TOP 8:36	No.	Yds. 40	Denver	Pts.	80	Rush 56	24	1st Dwn.	Md.		Pct. 33.3%	Md. Att	0.0%	TOP 8:00	No.
vs LAC (9/11) Denver	(14	1 49	9 92	8	6	1	2	50.0% 50.0%	0	0	0.0%	6:25 7:44	3	10 0	vs LAC (9/11) Denver	7	71 135	14 48	57 87	7 12	3	4 5	50.0% 60.0%	0 0	0.0%	7:00 10:52	0
vs Dal. (9/17) Denver	(51			5	5	2		25.0% 40.0%	0		0.0%	7:16 10:41		5 25	vs Dal. (9/17) Denver	10	68 115	0 45	68 70	5 7	1	2	0.0%	0 0	0.0%	4:08 5:15	2
at Buf. (9/24) Denver	1				0		0		0.0% 33.3%	0		0.0%	4:19 9:21	2	1 45	at Buf. (9/24) Denver	13	154 65	24 35	130 29	9	3	5	60.0% 40.0%	0 0		9:45 8:35	4
vs Oak. (10/1) Denver	i i	2	96	163		0	0	3	0.0%	Ō	0	0.0%	5:39	3	30	vs Oak. (10/1) Denver	7	143	15 20	128	5	1	3	33.3% 42.9%	0 2	0.0%	6:25 8:56	1 2
vs NYG (10/15)	8	7	24	52			1	3	33.3%		0	0.0%	9:24		15	vs NYG (10/15)	14	75	59	16	3	2	4	50.0%	0 0	0.0%	6:04	3
at LAC (10/22)	(3:	! 4	46 28	1	2	0	3	20.0% 0.0%	0	1 1	0.0% 0.0%	9:35 5:25	2	15 21	Denver at LAC (10/22)	0 7	42 74	10 26	32 48	1 4	1	3	25.0% 33.3%	0 0	0.0% 0.0%	6:43 8:17	3
Denver at K.C. (10/30)	1	79 4 11							33.3% 50.0%			0.0% 0.0%	8:05 6:55	3	20 30	Denver at K.C. (10/30)	3	29 88	9 37	20 51	1 7	1 0	5 2	20.0% 0.0%	0 0		6:37 8:23	2
Denver at Phil. (11/5)																Denver at Phil. (11/5)												
Denver vs N.E. (11/12)																Denver vs N.E. (11/12)												
Denver vs Cin. (11/19)																Denver vs Cin. (11/19)												
Denver at Oak. (11/26)																Denver at Oak. (11/26)												
Denver at Mia. (12/3)																Denver at Mia. (12/3)												
Denver vs NY.I (12/10)																Denver vs NYJ (12/10)												
Denver																Denver												
at Ind. (12/14) Denver																at Ind. (12/14) Denver												-
at Was. (12/24) Denver																at Was. (12/24) Denver												
vs K.C, (12/31)																vs K.C, (12/31)												
Denver TOTALS Opponent TOTALS	2	7 64 4 36	5 200 1 21			2	4	19 :	36.7% 22.6%	0	0	0.0% 0.0%	8:31 6:29	13	155 112	Denver TOTALS Opponent TOTALS	34 54	564 599	213 149	321 322	36 36	11 5	28 20	36.4% 32.4%	0 0	0.0% 0.0%	7:51 7:08	13
				THIF	D QL	UAR		3rd Dwn			4th Dwi			Por	nalties				F	OURT	H QU	Ait	3rd D	wn	4	h Dwn.		Pe
Denver	Pt			Pass	1st Du		Md. At	t.	Pct.	Md.	Att.	Pct.	TOP	No.	Yds.	Denver	Pts.		Rush 18	Pass	1st Dwn.	Md.		Pct.	Md. Att	. Pct.	TOP 6:22	No.
vs LAC (9/11)	1	1:	! 4	101 9	0	Ď	0	2	75.0% 0.0%	Ō	0	0.0% 0.0%	3:44		0	vs LAC (9/11)	0 14	62 139	6	133	9	0	4	0.0%	0 0	0.0% 50.0%	8:38	2
Denver vs Dal. (9/17)	1	47	14	45 33	9 8		1	4 :	100.0% 25.0%	0	0 3 6	0.0% 66.7%	7:29 7:31	3	30 20	Denver vs Dal. (9/17)	7 7	43 131	36 19	7 112	6 11	0	3 4	0.0% 25.0%	0 0	0.0% 0.0%	7:45 7:15	5
Denver at Buf. (9/24)	3	70		36 55	3		0		50.0% 0.0%	0		0.0% 0.0%	9:03 5:57	3	20 20	Denver at Buf. (9/24)	0 6	79 35	13 23	66 12	4	1 3	2 7	50.0% 42.9%	0 1	0.0% 0.0%	4:25 10:25	2
Denver vs Oak. (10/1)	(-11 -3	3		1	3	33.3% 0.0%	0	0	0.0%	7:41 7:19	0	0 24	Denver vs Oak. (10/1)	0	34 94	2	32 91	1	1	5 3	20.0% 33.3%	0 0		7:20 7:40	1 2
Denver vs NYG (10/15)	(7-		61 54	4	4			25.0% 0.0%	0		0.0%	7:54 7:06	1	0	Denver vs NYG (10/15)	7	146 40	3	143 -4	7	1	3	33.3% 25.0%	0 2	0.0%	6:58 8:02	3
Denver at LAC (10/22)	(51	22	36 41	3	3	0	2	0.0%	0	0	0.0%	8:01 6:59	1 3	5 29	Denver at LAC (10/22)	0 7	84 90	16 45	68 45	5	1 2	3	33.3% 66.7%	0 2	0.0%	6:45 8:15	4
Denver	1	0 13	6 79	57	8	В	•	3	66.7%	0	0	0.0%	10:03		15	Denver	9	120 55	36 18	84	10	1 0	2	50.0%	0 1	0.0%	6:38	1 3
at K.C. (10/30) Denver	3	2	. 4	18	1		1	4	25.0%	0	0	0.0%	4:57	1	14	at K.C. (10/30) Denver	9	55	18	37	2	0	4	0.0%	0 0	0.0%	8:22	3
at Phil. (11/5) Denver																at Phil. (11/5) Denver												_
vs N.E. (11/12) Denver																vs N.E. (11/12) Denver												
vs Cin. (11/19) Denver																vs Cin. (11/19) Denver												
at Oak. (11/26)																at Oak. (11/26)												
Denuer																Denver at Mia. (12/3)												
Denver at Mia. (12/3)						_																						
Denver vs NYJ (12/10)																Denver vs NYJ (12/10)												
Denver																												
Denver vs NYJ (12/10) Denver																vs NYJ (12/10) Denver												
Denver vs NYJ (12/10) Denver at Ind. (12/14) Denver																vs NYJ (12/10) Denver at Ind. (12/14) Denver												

			S	ECO	ND QU	ART	ER							
	Pts.	V-1-	Durch	D	4 at Door	Md.	3rd [Own.	Md.	4th I	Dwn. Pct.	TOP	Pen No.	alties Yds
Denver	7	Yds.	Rush 56	Pass 24	1st Dwn.	1	3	Pct. 33.3%	0	0	0.0%	8:00	1	0
vs LAC (9/11) Denver	7	71 135	14 48	57 87	7 12	3	4	50.0% 60.0%	0	0	0.0%	7:00 10:52	0	0
s Dal. (9/17)	10	68	0	68	5	0	2	0.0%	0	0	0.0%	4:08	2	25
Denver it Buf. (9/24)	10 13	115 154	45 24	70 130	7	1 3	3	33.3% 60.0%	0	0	0.0%	5:15 9:45	2	9 43
Denver	0	65	35	29	4	2	5	40.0%	0	0	0.0%	8:35	4	20
rs Oak. (10/1) Denver	7	143	15 20	128 120	5 6	3	7	33.3% 42.9%	0	0	0.0%	6:25 8:56	2	0 25
s NYG (10/15)	14	75	59	16	3	2	4	50.0%	0	0	0.0%	6:04	3	25
lenver t LAC (10/22)	0 7	42 74	10 26	32 48	1	1	4	25.0% 33.3%	0	0	0.0%	6:43 8:17	3	15 25
lenver	3	29	9	20	1	1	5	20.0%	0	0	0.0%	6:37	2	10
t K.C. (10/30) enver	3	88	37	51	7	0	2	0.0%	0	0	0.0%	8:23	0	0
t Phil. (11/5)														
enver s N.E. (11/12)														
s w.e. (11/12) lenver														
s Cin. (11/19)														
enver t Oak. (11/26)														
enver Mia. (12/3)														
enver														
NYJ (12/10)														
enver Ind. (12/14)														
enver														
Was. (12/24)														
enver s K.C, (12/31)														
enver TOTALS pponent TOTALS	34 54	564 599	213 149	321 322	36 36	11	28 20	36.4% 32.4%	0	0	0.0%	7:51 7:08	13 10	79 93
pponent TOTALS	54	599			TH QU	A D T		32.476	U	2	0.076	7:00	10	93
				UUII	III QU	111	3rd [lwn		4th I	Dwn.		Pen	alties
	Pts.	Yds.	Rush	Pass	1st Dwn.	Md.	Att.	Pct.	Md.	Att.	Pct.	TOP	No.	Yds
enver s LAC (9/11)	0 14	62 139	18 6	44 133	9	0	3	0.0%	0	2	0.0% 50.0%	6:22 8:38	1 2	17
	7	43	36	7	6									31
enver				440		0	3	0.0%	0	0	0.0%	7:45	5	
enver s Dal. (9/17)	7	131	19	112	11	1	4	25.0%	0	2	0.0%	7:15	2	
enver s Dal. (9/17) enver t Buf. (9/24)	7 0 6	131 79 35	19 13 23	66 12	11 4 4	1 1 3	4 2 7	25.0% 50.0% 42.9%	0 0	1 0	0.0% 0.0% 0.0%	7:15 4:25 10:25	2	25 5
enver 5 Dal. (9/17) enver Buf. (9/24) enver	7	131 79	19	66	11	1	4	25.0% 50.0% 42.9% 20.0%	0	1 0	0.0% 0.0% 0.0% 0.0%	7:15 4:25 10:25 7:20	2	25 5
enver S Dal. (9/17) enver Buf. (9/24) enver C Dak. (10/1)	7 0 6 0 3	131 79 35 34 94 146	19 13 23 2 3	66 12 32 91 143	11 4 4 1 6	1 3 1 1 1	2 7 5 3	25.0% 50.0% 42.9% 20.0% 33.3% 33.3%	0 0 0 0	2 1 0 0 0	0.0% 0.0% 0.0% 0.0% 0.0% 0.0%	7:15 4:25 10:25 7:20 7:40 6:58	2 1 1 2 3	25 5 0 10
enver s Dal. (9/17) enver l Buf. (9/24) enver s Oak. (10/1) enver s NYG (10/15)	7 0 6 0 3 7 3	131 79 35 34 94 146 40	19 13 23 2 3 3 44	66 12 32 91 143 -4	11 4 4 1 6 7 2	1 1 1 1 1 1	4 2 7 5 3 4	25.0% 50.0% 42.9% 20.0% 33.3% 33.3% 25.0%	0 0 0 0 0 0	1 0 0 0 2 0	0.0% 0.0% 0.0% 0.0% 0.0% 0.0% 0.0%	7:15 4:25 10:25 7:20 7:40 6:58 8:02	2 1 1 2 3 1	25 5 0 10 11 37
enver Buf. (9/24) enver 6 0ak. (10/1) enver 8 visual (9/24) enver 8 visual (9/24) enver 8 visual (9/24) enver 1 visual (9/24) enver 1 kg (10/15) enver 1 kG (10/22)	7 0 6 0 3 7 3 0 7	131 79 35 34 94 146 40 84 90	19 13 23 2 3 3 44 16 45	66 12 32 91 143 -4 68 45	11 4 4 1 6 7 2 5 4	1 1 1 1 1 1 2	4 2 7 5 3 3 4 3 3	25.0% 50.0% 42.9% 20.0% 33.3% 33.3% 25.0% 33.3% 66.7%	0 0 0 0 0	1 0 0 0 2 0	0.0% 0.0% 0.0% 0.0% 0.0% 0.0% 0.0% 0.0%	7:15 4:25 10:25 7:20 7:40 6:58 8:02 6:45 8:15	2 2 1 1 2 3 1 4	25 5 0 10 11 33 33 6
enver Dal. (9/17) Dal. (9/17) Dal. (9/17) Buf. (9/24) enver Oak. (10/1) enver SNY (10/15) enver LAC (10/22) enver	7 0 6 0 3 7 3 0 7	131 79 35 34 94 146 40 84 90	19 13 23 2 3 3 44 16 45 36	66 12 32 91 143 -4 68 45	11 4 4 1 6 7 2 5 4	1 1 3 1 1 1 1 2 1	4 2 7 5 3 4 3 3 2	25.0% 50.0% 42.9% 20.0% 33.3% 25.0% 33.3% 66.7% 50.0%	0 0 0 0 0 0	1 0 0 0 2 0 2 0	0.0% 0.0% 0.0% 0.0% 0.0% 0.0% 0.0% 0.0%	7:15 4:25 10:25 7:20 7:40 6:58 8:02 6:45 8:15 6:38	2 1 1 2 3 1 4 1	25 5 0 10 11 37 33 6
enver Da. (947) Da. (947) Da. (947) Da. (947) Da. (947) Da. (948) Da. (107)	7 0 6 0 3 7 3 0 7	131 79 35 34 94 146 40 84 90	19 13 23 2 3 3 44 16 45	66 12 32 91 143 -4 68 45	11 4 4 1 6 7 2 5 4	1 1 1 1 1 1 2	4 2 7 5 3 3 4 3 3	25.0% 50.0% 42.9% 20.0% 33.3% 33.3% 25.0% 33.3% 66.7%	0 0 0 0 0	1 0 0 0 2 0	0.0% 0.0% 0.0% 0.0% 0.0% 0.0% 0.0% 0.0%	7:15 4:25 10:25 7:20 7:40 6:58 8:02 6:45 8:15	2 2 1 1 2 3 1 4	25 5 0 10 11 37 33 6
enver Dut (947) Dut (947) Dut (947) But (924) But (924) But (924) Dut (1916)	7 0 6 0 3 7 3 0 7	131 79 35 34 94 146 40 84 90	19 13 23 2 3 3 44 16 45 36	66 12 32 91 143 -4 68 45	11 4 4 1 6 7 2 5 4	1 1 3 1 1 1 1 2 1	4 2 7 5 3 4 3 3 2	25.0% 50.0% 42.9% 20.0% 33.3% 25.0% 33.3% 66.7% 50.0%	0 0 0 0 0 0	1 0 0 0 2 0 2 0	0.0% 0.0% 0.0% 0.0% 0.0% 0.0% 0.0% 0.0%	7:15 4:25 10:25 7:20 7:40 6:58 8:02 6:45 8:15 6:38	2 1 1 2 3 1 4 1	25 5 0 10 11 37 33 6
unior Dal (BPT)	7 0 6 0 3 7 3 0 7	131 79 35 34 94 146 40 84 90	19 13 23 2 3 3 44 16 45 36	66 12 32 91 143 -4 68 45	11 4 4 1 6 7 2 5 4	1 1 3 1 1 1 1 2 1	4 2 7 5 3 4 3 3 2	25.0% 50.0% 42.9% 20.0% 33.3% 25.0% 33.3% 66.7% 50.0%	0 0 0 0 0 0	1 0 0 0 2 0 2 0	0.0% 0.0% 0.0% 0.0% 0.0% 0.0% 0.0% 0.0%	7:15 4:25 10:25 7:20 7:40 6:58 8:02 6:45 8:15 6:38	2 1 1 2 3 1 4 1	25 5 0 10 11 37 33 6
unior Dal (817)	7 0 6 0 3 7 3 0 7	131 79 35 34 94 146 40 84 90	19 13 23 2 3 3 44 16 45 36	66 12 32 91 143 -4 68 45	11 4 4 1 6 7 2 5 4	1 1 3 1 1 1 1 2 1	4 2 7 5 3 4 3 3 2	25.0% 50.0% 42.9% 20.0% 33.3% 25.0% 33.3% 66.7% 50.0%	0 0 0 0 0 0	1 0 0 0 2 0 2 0	0.0% 0.0% 0.0% 0.0% 0.0% 0.0% 0.0% 0.0%	7:15 4:25 10:25 7:20 7:40 6:58 8:02 6:45 8:15 6:38	2 1 1 2 3 1 4 1	25 5 0 10 11 37 33 6
sover Dal, (917) Dal, (917)	7 0 6 0 3 7 3 0 7	131 79 35 34 94 146 40 84 90	19 13 23 2 3 3 44 16 45 36	66 12 32 91 143 -4 68 45	11 4 4 1 6 7 2 5 4	1 1 3 1 1 1 1 2 1	4 2 7 5 3 4 3 3 2	25.0% 50.0% 42.9% 20.0% 33.3% 25.0% 33.3% 66.7% 50.0%	0 0 0 0 0 0	1 0 0 0 2 0 2 0	0.0% 0.0% 0.0% 0.0% 0.0% 0.0% 0.0% 0.0%	7:15 4:25 10:25 7:20 7:40 6:58 8:02 6:45 8:15 6:38	2 1 1 2 3 1 4 1	25 5 0 10 11 37 33 6
sover Dall (917) Dall (917)	7 0 6 0 3 7 3 0 7	131 79 35 34 94 146 40 84 90	19 13 23 2 3 3 44 16 45 36	66 12 32 91 143 -4 68 45	11 4 4 1 6 7 2 5 4	1 1 3 1 1 1 1 2 1	4 2 7 5 3 4 3 3 2	25.0% 50.0% 42.9% 20.0% 33.3% 25.0% 33.3% 66.7% 50.0%	0 0 0 0 0 0	1 0 0 0 2 0 2 0	0.0% 0.0% 0.0% 0.0% 0.0% 0.0% 0.0% 0.0%	7:15 4:25 10:25 7:20 7:40 6:58 8:02 6:45 8:15 6:38	2 1 1 2 3 1 4 1	25 5 0 10 11 37 33 6
sover Dal. (817) Dal. (817) Dal. (817) Bill. (824) Bill. (824) Dal. (817) Dal. (197) Dal	7 0 6 0 3 7 3 0 7	131 79 35 34 94 146 40 84 90	19 13 23 2 3 3 44 16 45 36	66 12 32 91 143 -4 68 45	11 4 4 1 6 7 2 5 4	1 1 3 1 1 1 1 2 1	4 2 7 5 3 4 3 3 2	25.0% 50.0% 42.9% 20.0% 33.3% 25.0% 33.3% 66.7% 50.0%	0 0 0 0 0 0	1 0 0 0 2 0 2 0	0.0% 0.0% 0.0% 0.0% 0.0% 0.0% 0.0% 0.0%	7:15 4:25 10:25 7:20 7:40 6:58 8:02 6:45 8:15 6:38	2 1 1 2 3 1 4 1	25 5 0 10 11 37 33 6
envier But (947) But (947) But (944) But (924) But (924) But (924) But (948) But	7 0 6 0 3 7 3 0 7	131 79 35 34 94 146 40 84 90	19 13 23 2 3 3 44 16 45 36	66 12 32 91 143 -4 68 45	11 4 4 1 6 7 2 5 4	1 1 3 1 1 1 1 2 1	4 2 7 5 3 4 3 3 2	25.0% 50.0% 42.9% 20.0% 33.3% 25.0% 33.3% 66.7% 50.0%	0 0 0 0 0 0	1 0 0 0 2 0 2 0	0.0% 0.0% 0.0% 0.0% 0.0% 0.0% 0.0% 0.0%	7:15 4:25 10:25 7:20 7:40 6:58 8:02 6:45 8:15 6:38	2 1 1 2 3 1 4 1	25 5 0 10 11 37 33 6
anner Bull (1972) Bull (1977) Bull (1974)	7 0 6 0 3 7 3 0 7	131 79 35 34 94 146 40 84 90	19 13 23 2 3 3 44 16 45 36	66 12 32 91 143 -4 68 45	11 4 4 1 6 7 2 5 4	1 1 3 1 1 1 1 2 1	4 2 7 5 3 4 3 3 2	25.0% 50.0% 42.9% 20.0% 33.3% 25.0% 33.3% 66.7% 50.0%	0 0 0 0 0 0	1 0 0 0 2 0 2 0	0.0% 0.0% 0.0% 0.0% 0.0% 0.0% 0.0% 0.0%	7:15 4:25 10:25 7:20 7:40 6:58 8:02 6:45 8:15 6:38	2 1 1 2 3 1 4 1	25 5 0 10 11 37 33 6
sover Dot (8/17) Dot (8/17) Bill (8/24)	7 0 6 0 3 7 3 0 7	131 79 35 34 94 146 40 84 90	19 13 23 2 3 3 44 16 45 36	66 12 32 91 143 -4 68 45	11 4 4 1 6 7 2 5 4	1 1 3 1 1 1 1 2 1	4 2 7 5 3 4 3 3 2	25.0% 50.0% 42.9% 20.0% 33.3% 25.0% 33.3% 66.7% 50.0%	0 0 0 0 0 0	1 0 0 0 2 0 2 0	0.0% 0.0% 0.0% 0.0% 0.0% 0.0% 0.0% 0.0%	7:15 4:25 10:25 7:20 7:40 6:58 8:02 6:45 8:15 6:38	2 1 1 2 3 1 4 1	25 5 0 10 11 37 33 6
enver Dut (947)	7 0 6 0 3 7 3 0 7	131 79 35 34 94 146 40 84 90	19 13 23 2 3 3 44 16 45 36	66 12 32 91 143 -4 68 45	11 4 4 1 6 7 2 5 4	1 1 3 1 1 1 1 2 1	4 2 7 5 3 4 3 3 2	25.0% 50.0% 42.9% 20.0% 33.3% 25.0% 33.3% 66.7% 50.0%	0 0 0 0 0 0	1 0 0 0 2 0 2 0	0.0% 0.0% 0.0% 0.0% 0.0% 0.0% 0.0% 0.0%	7:15 4:25 10:25 7:20 7:40 6:58 8:02 6:45 8:15 6:38	2 1 1 2 3 1 4 1	25 5 0 10 11 37 33 6
anner Bul (1874) Bul (1874) server Bul (1824) server Coak (1971) server Max (1273) server Max (1274) server	7 0 6 0 3 7 3 0 7	131 79 35 34 94 146 40 84 90	19 13 23 2 3 3 44 16 45 36	66 12 32 91 143 -4 68 45	11 4 4 1 6 7 2 5 4	1 1 3 1 1 1 1 2 1	4 2 7 5 3 4 3 3 2	25.0% 50.0% 42.9% 20.0% 33.3% 25.0% 33.3% 66.7% 50.0%	0 0 0 0 0 0	1 0 0 0 2 0 2 0	0.0% 0.0% 0.0% 0.0% 0.0% 0.0% 0.0% 0.0%	7:15 4:25 10:25 7:20 7:40 6:58 8:02 6:45 8:15 6:38	2 1 1 2 3 1 4 1	25 5 0 10 11 37 33 6
enver s Dal. (9/17) enver	7 0 6 0 3 7 3 0 7	131 79 35 34 94 146 40 84 90	19 13 23 2 3 3 44 16 45 36	66 12 32 91 143 -4 68 45	11 4 4 1 6 7 2 5 4	1 1 3 1 1 1 1 2 1	4 2 7 5 3 4 3 3 2	25.0% 50.0% 42.9% 20.0% 33.3% 25.0% 33.3% 66.7% 50.0%	0 0 0 0 0 0	1 0 0 0 2 0 2 0	0.0% 0.0% 0.0% 0.0% 0.0% 0.0% 0.0% 0.0%	7:15 4:25 10:25 7:20 7:40 6:58 8:02 6:45 8:15 6:38	2 1 1 2 3 1 4 1	0 10 11 37 33 6

DENVER BRONCOS 2017 HALF-BY-HALF STATISTICS

					FIRST	HΑ	LF							
							3rd [4th [alties
_	Pts.		Rush		1st Dwn.	Md.		Pct.	Md.	Att.	Pct.	TOP	No.	Yds
Denver	14 7	153 110	88 58	65 52	12 8	5	8	63.0% 50.0%	0	0	0.0%	16:35 13:25	1 2	40 10
vs. LAC (9/11)							_			_				
Denver	21	246	96	179	17	4	7	57.0%	0	0	0.0%	18:36	0	0
vs Dal. (9/17)	10	97	12	85	6	1	6	17.0%	0	0	0.0%	11:24	3	30
Denver	13	211	58	153	13	3	8	37.5%	0	0	0.0%	15:56	5	34
at Buf. (9/24)	13	371	34	130	9	3	7	42.9%	0	0	0.0%	14:04	5	44
Denver	10	205	71	134	12	3	8	38.0%	0	0	0.0%	17:56	5	35
vs Oak. (10/1)	7	165	23	142	5	1	6	17.0%	0	2	0.0%	12:04	3	45
Denver	3	192	30	162	8	3	10	30.0%	0	0	0.0%	14:32	3	35
vs NYG (10/15)	17	151	83	68	7	3	7	43.0%	0	0	0.0%	15:28	4	40
Denver	0	109	31	78	4	2	9	22.0%	0	0	0.0%	16:18	5	30
at LAC (10/22)	14	106	30	76	5	1	6	17.0%	0	1	0.0%	13:42	5	46
Denver	3	108	62	46	5	2	8	25.0%	0	0	0.0%	14:42	4	30
at K.C.(10/30)	17	199	57	142	13	1	4	25.0%	0	0	0.0%	15:18	3	30
Denver									1					
at Phil. (11/5)														
Denver									-					
vs N.E. (11/12)														
Denver									_					
vs Cin. (11/19)														
									-					
Denver														
at Oak. (11/26)														
Denver														
at Mia. (12/3)														
Denver														
vs NYJ (12/10)														
Denver														
at Ind, (12/14)														
Denver									T					
at Was. (12/24)														
Denver						П								
vs K.C. (12/31)														
DEN. SEASON TOT.	64	1224	365	817	71	22	58	38.9%	0	0	0.0%	16:22	23	204
OPP. TOT.	85	1199	274	695	50	13	42	30.3%	0	3	0.0%	13:37	25	245

							3rd	Dwn.		4th	Dwn.		Per	alties
	Pts.	Yds.	Rush	Pass	1st Dwn.	Md.	Att.	Pct.	Md.	Att.	Pct.	TOP	No.	Yds.
Denver	10	168	52	116	11	3	7	42.9%	0	4	0.0%	17:38	2	22
vs. LAC (9/11)	14	139	12	133	9	0	6	0.0%	1	2	50.0%	12:22	2	30
Denver	21	134	82	52	9	5	8	62.5%	0	0	0.0%	15:14	8	61
vs Dal. (9/17)	7	171	28	143	11	2	8	25.0%	2	5	40.0%	14:46	5	39
Denver	3	155	53	102	8	3	6	50.0%	0	2	0.0%	13:38	5	50
at Buf. (9/24)	13	99	41	67	7	3	9	33.3%	0	0	0.0%	16:22	3	25
Denver	6	93	72	21	4	2	8	25.0%	0	0	0.0%	15:01	1	5
vs Oak. (10/1)	3	89	1	88	6	1	6	16.6%	0	1	0.0%	14:59	4	30
Denver	7	220	16	204	11	2	7	11.8%	0	2	0.0%	14:52	2	11
/s NYG (10/15)	6	115	65	50	5	1	7	14.3%	0	0	0.0%	15:08	1	37
Denver	0	142	38	116	8	1	5	20.0%	0	2	0.0%	14:46	5	38
at LAC (10/22)	7	136	50	86	5	2	6	33.3%	0	0	0.0%	15:14	4	35
Denver	16	256	115	141	18	3	5	60.0%	0	1	0.0%	16:41	3	23
at K.C.(10/30)	12	77	22	55	3	1	8	12.5%	0	0	0.0%	13:19	4	39
Denver														
at Phil. (11/5)														
Denver														
vs N.E. (11/12)														
Denver														
vs Cin. (11/19)														
Denver														
at Oak. (11/26)														
Denver														
at Mia. (12/3)														
Denver									1					
vs NYJ (12/10)														
Denver														
at Ind, (12/14)														
Denver														
at Was. (12/24)														
Denver														
vs K.C. (12/31)														
DEN. SEASON TOT.	63	1168	428	752	71	19	46	38.9%	0	9	0.0%	15:24	26	040
OPP. TOT.	62	826	219	622	46	10	46	19.3%	3	8	22.5%	14:35	23	210

DENVER BRONCOS 2017 TIME SPENT IN LEAD CHART

		LE	D	ТІІ	ED	ВЕН	IND
GAME	W/L	TIME	PCT	TIME	PCT	TIME	PCT
vs. LAC (9/11)	W, 24-21	40:22:00	67.3%	19:38:00	32.7%	0:00:00	0.0%
vs. Dal (9/17)	W, 42-17	47:40:00	79.4%	12:20:00	20.6%	0:00:00	0.0%
at Buf. (9/24)	L, 26-16	13:51:00	23.1%	23:34:00	39.3%	22:35:00	37.6%
vs. Oak. (10/1)	W, 16-10	53:11:00	88.6%	6:49:00	11.4%	0:00:00	0.0%
vs. NYG (10/15)	L, 23-10	0:00:00	0.0%	8:06:00	13.5%	51:54:00	86.5%
at LAC (10/22)	L, 21-0	0:00:00	0.0%	7:33:00	12.6%	52:27:00	87.4%
at K.C. (10/30)	L, 29-19	0:00:00	0.0%	5:31:00	9.2%	54:29:00	90.8%
at Phi. (11/5)							
vs. N.E. (11/12)							
vs. Cin. (11/19)							
at Oak. (11/26)							
at Mia. (12/3)							
vs. NYJ (12/10)							
at Ind. (12/14)							
at Was. (12/24)							
vs. K.C. (12/31)							
	TOTAL	155:04:00	36.9%	83:31:00	19.9%	181:25:00	43.2%
	AVERAGE	22:09:09	JU.J/0	11:55:51	13.3/0	25:55:00	40.2 /0

BR	ONCO	S 2017	7 TD DRIVE	AN/	ALYSIS	
	TD	TD Drive				
Yards	Length	Length	Posession Time	TDs	Plays	TDs
1-9 yards	6	-	00:00-00:59	1	1	-
10-19 yards	5	-	01:00-01:59	1	2	1
20-29 yards	2	1	02:00-02:59	3	3	1
30-39 yards	-	-	03:00-03:59	3	4	-
40-49 yards	-	1	04:00-04:59	1	5	-
50-59 yards	-	3	05:00-05:59	1	6	1
60-69 yards	-	-	06:00-06:59	2	7	2
70-79 yards	-	5	07:00-07:59	1	8	2
80-89 yards	-	3	08:00-08:59	-	9	1
90-99 yards	-	-	09:00-09:59	-	10	2
			10:00-10:59	-	11	-
			11:00-11:59	-	12	-
			12:00-12:59	-	13	1
			13:00-13:59	-	14	1
			14:00-14:59	-	15	1
			15:00 +	-	16	-
TOTAL	13	13		13		13

	BRO	NCOS	OPP	ONENT
YARDS	TD	FG	TD	FG
(MINUS)	-	-	-	2
0-9	-	1	1	2
10-19	-	-	-	2
20-29	1	-	-	-
30-39	-	-	2	3
40-49	1	1	1	1
50-59	3	3	-	2
60-69	-	1	3	1
70-79	5	4	3	1
80-89	3	-	-	-
90-99	-	-	2	-
TOTAL	13	10	12	14

2017 LONGEST/SHORTEST SCORING DRIVES

MOST PLAYS		
Broncos:	15	(vs. Dal, Sept. 17, TD, 75 yds., 7:04)
Opponent:	16	(at Buf., Sept. 24, FG, 53 yds., 7:30)
FEWEST PLAYS		
Broncos:	2	(vs. Dal, Sept. 17, TD, 23 yds., 0:14)
Opponent:	1	(vs. LAC, Sept. 11, TD, 38 yds., 0:07)
MOSY YARDS		
Broncos:	88	(vs. Oak, Oct. 1, TD, 7 plays, 3:17)
Opponent:	99	(vs. Oak, Oct. 1, TD, 5 plays, 2:23)
FEWEST YARDS		
Broncos:	3	(at Oak., Oct. 1, FG, 5 plays, 2:07)
Opponent:	-3	(at Buf., Sept. 24, FG, 4 plays, 1:37)
MOST TIME		
Broncos:	8:16	(vs. LAC, Sept. 11, FG, 14 plays, 78 yds.)
Opponent:	7:30	(at Buf., Sept. 24, FG, 16 plays, 53 yds.)
LEAST TIME		
Broncos:	0:14	(vs. Dal, Sept. 17, TD, 2 plays, 23 yds.)
Opponent:	0:07	(vs. LAC, Sept. 11, TD, 1 play, 38 yds.)

20	2017 GAME-OPENING DRIVES									
		BRONC	OS	(OPPONEN	IT				
	Pts.	FD	Yds.	Pts.	FD	Yds.				
vs. LAC (9/11)	0	1	13	0	1	21				
vs. Dal (9/17)	7	4	78	0	0	9				
at Buf. (9/24)	0	0	-1	0	0	0				
vs. Oak. (10/1)	0	0	-2	0	0	7				
vs. NYG (10/15)	0	0	4	3	4	69				
at LAC (10/22)	0	0	29	0	2	44				
at K.C. (10/30)	0	0	4	0	1	24				
at Phi. (11/5)										
vs. N.E. (11/12)										
vs. Cin. (11/19)										
at Oak. (11/26)										
at Mia. (12/3)										
vs. NYJ (12/10)										
at Ind. (12/14)										
at Was. (12/24)										
vs. K.C. (12/31)										
TOTAL	7	5	125	3	8	174				

2017	2ND	HALI	F-OPEI	NING E	PRIVES	S
		BRONC	os	(OPPONEN	IT
	Pts.	FD	Yds.	Pts.	FD	Yds.
vs. LAC (9/11)	7	2	43	0	0	4
vs. Dal (9/17)	7	6	75	0	1	10
at Buf. (9/24)	3	3	49	0	0	1
vs. Oak. (10/1)	3	1	55	0	0	-3
vs. NYG (10/15)	0	1	18	0	1	19
at LAC (10/22)	0	1	18	0	0	5
at K.C. (10/30)	3	3	60	0	0	7
at Phi. (11/5)						
vs. N.E. (11/12)						
vs. Cin. (11/19)						
at Oak. (11/26)						
at Mia. (12/3)						
vs. NYJ (12/10)						
at Ind. (12/14)						
at Was. (12/24)						
vs. K.C. (12/31)						
TOTAL	23	17	318	0	2	43

	;	BRONCO	OS 201	7 GAMI	E-BY-	GAME SCORING DRIVES	
Opponent	Plays	Yards	Time	Res.	Qtr	Scoring Play	Quarterback
vs. LAC (9/11)	13	70	6:05	TD	1	Fowler III 5 yd. pass from Siemian	Siemian
	9	56	4:38	TD	2	Siemian 1 yd. run	Siemian
	6	43	3:00	TD	3	Fowler III 6 yd. pass from Siemian	Siemian
	14	78	8:16	FG	3	McManus 20 yd. Field Goal	Siemian
vs. Dal. (9/17)	8	78	3:45	TD	1	Sanders 10 yd. pass from Siemian	Siemian
	14	81	6:45	TD	2	C. Anderson 16 yd. pass from Siemian	Siemian
	8	51	2:42	TD	2	Sanders 6 yd. pass form Siemian	Siemian
	15	75	7:04	TD	3	Green 2 yd. pass from Siemian	Siemian
	2	23	0:14	TD	3	C. Anderson 23 yd. run	Siemian
at Buf. (9/24)	12	53	5:03	FG	1	McManus 38 yd. Field Goal	Siemian
	3	79	1:15	TD	2	Charles 12 yd. run	Siemian
	9	58	2:09	FG	2	McManus 35 yd. Field Goal	Siemian
	10	49	4:58	FG	3	McManus 28 yd. Field Goal	Siemian
vs. Oak. (10/1)	7	88	3:17	TD	1	Derby 22 yd. pass from Siemian	Siemian
	8	79	4:08	FG	1	McManus 28 yd. Field Goal	Siemian
	6	55	3:08	FG	3	McManus 36 yd. Field Goal	Siemian
	5	3	2:07	FG	3	McManus 46 yd. Field Goal	Siemian
vs. NYG (10/15)	9	70	3:06	FG	2	McManus 28 yd. Field Goal	Siemian
	7	58	2:03	TD	4	Heuerman 13 yd. pass from Siemian	Siemian
at LAC (10/22)						None	
at K.C. (10/30)	13	71	7:07	FG	2	McManus 27 yd. Field Goal	Siemian
	9	60	4:19	FG	3	McManus 34 yd. Field Goal	Siemian
	10	80	5:44	TD	3	Booker 6 yd. run	Siemian
	10	75	2:46	TD	4	Derby 11 yd. pass from Siemian	Siemian
AVERAGE	9.0	62.3	4:04				
TD AVG.	8.6	65.9	3:47				
FG AVG.	9.5	57.6	4:26				

					DE	NVER BR	ONCO) S 201	17 SEASO	N THIRD D	OWN DISTA	NCE CHART				
Game	TOTAI Md.	L 3RD I Att.	DOWNS Pct.	Md.	RUSH Att.	ING Pct.	Md.	PASS Att.	SING Pct.	Penalty	3RD DOW Yds. Needed	N TOTALS Yds. Gained	YARDS Run	GAINED Pass	3RD DOWN Yds. Needed	AVERAGES Yds. Gained
Denver	8	15	53.0%	1	3	33.3%	7	12	58.3%	1	97	75	-7	67	6.5	5.0
vs. LAC (9/11)	3	12	25.0%	0	1	0.0%	3	11	27.3%	1	71	33	0	33	5.9	2.8
Denver	9	15	60.0%	2	6	33.3%	7	9	77.7	0	85	79	-16	95	5.6	5.2
vs. Dal. (9/17)	3	14	21.0%	0	2	0.0%	3	12	8.3%	2	75	47	7	40	5.3	3.4
Denver	6	14	43.0%	3	4	75.0%	3	10	30.0%	2	95	89	9	80	6.7	5.7
at Buf. (9/24)	6	16	38.0%	1	2	50.0%	5	14	33.0%	0	152	89	12	77	9.5	4.8
Denver	5	16	31.0%	1	4	25.0%	4	12	33.3%	3	164	89	5	84	5.5	10.3
vs Oak. (10/1)	2	12	17.0%	1	3	33.3%	1	9	11.1%	2	96	21	-5	26	8.0	1.8
Denver	5	17	29.0%	3	4	75.0%	1	13	7.7%	1	139	85	13	72	8.2	5.0
vs. NYG (10/15)	4	14	29.0%	1	6	16.7%	3	8	21.4%	4	106	48	17	31	7.6	3.4
Denver	3	14	21.0%	2	5	40.0%	1	9	11.0%	4	113	70	11	59	8.1	5.0
at LAC (10/22)	3	12	25.0%	0	2	0.0%	3	10	30.0%	4	116	64	-10	74	9.6	5.3
Denver	5	13	38.0%	2	3	66.6%	3	10	30.0%	2	72	68	31	37	5.5	5.2
at K.C. (10/30)	2	12	17.0%	0	1	0.0%	2	11	18.2%	0	92	34	-2	36	7.7	2.8
Denver																
at Phi. (11/5)																
Denver vs. N.E. (11/12)																
· · · · · ·																
Denver vs. Cin. (11/19)																
Denver																
at Oak. (11/26)																
Denver at Mia. (12/3)																
Denver vs. NYJ (12/10)																
Denver																
at Ind. (12/14)																
Denver																
at Was. (12/24)																
Denver vs. K.C. (12/31)																
DENVER TOTAL	41	104	39.3%	14	29	49.7%	26	75	35.4%	13	765	555	46	494	6.5	5.9
OPPONENT TOTAL	23	92	24.6%	3	17	14.3%	20	75	21.3%	13	708	336	19	317	7.7	3.5

	DENVER E	BRONCOS 201	7 SEASO	N FIELD	POSITIO	N CHAR	T		
0		CUMULATIVE	AVG.	INSIDE	AT	INSIDE	AT	PAST	INSIDE
Game Denver	OFF. DRIVES	STARTING LINE 382	START 32	OWN 20	OWN 20	50	50	50	OPP. 20
vs. LAC (9/11)	11	348	32	2	0	9	0	2	0
Denver	12	323	27	4	1	11	0	1	0
vs. Dal. (9/17)	13	489	38	1	0	10	0	3	0
Denver	12	261	24	2	1	12	0	0	0
at Buf. (9/24)	12	477	40	0	1	9	0	3	0
Denver	12	346	29	5	0	10	0	2	1
vs Oak. (10/1)	12	296	25	4	1	12	0	0	0
Denver	13	351	27	2	1	13	0	0	0
vs. NYG (10/15)	11	343	31	1	0	10	0	1	0
Denver	13	301	23	6	0	12	0	1	0
at LAC (10/22)	12	357	30	4	0	11	0	1	0
Denver	14	335	24	2	3	14	0	0	0
at K.C. (10/30)	14	560	40	2	0	9	0	5	0
Denver									
at Phi. (11/5)									
Denver									
vs. N.E. (11/12)									
Denver									
vs. Cin. (11/19)									
Denver									
at Oak. (11/26)									
Denver at Mia. (12/3)									
Denver									
vs. NYJ 12/10)									
Denver									
at Ind. (12/14)									
Denver									
at Was. (12/24)									
Denver									
vs. K.C. (12/31)									
DENVER TOTAL	88	2299	186	21	7	68	0	7	0
OPPONENT TOTAL	85	2870	236	14	2	65	0	14	0

			NVER BRO		D-GO CHART	HART FAILED					
Game	Pos.	TDs	Run	Pass	TD%	FGs	Score%	MFG	DWN	TO	EOH
Denver	3	2	1	1	66.7%	1	100.0%	0	0	0	0
vs. LAC (9/11)	1	1	0	1	100.0%	0	100.0%	0	0	0	0
Denver	3	3	0	3	100.0%	0	100.0%	0	0	0	0
vs. Dal. (9/17)	2	1	0	1	100.0%	0	50.0%	0	1	0	0
Denver	0	0	0	0	0.0%	0	0.0%	0	0	0	0
at Buf. (9/24)	3	2	0	2	66.7%	1	100.0%	0	0	0	0
Denver	2	0	0	0	0.0%	1	50.0%	1	0	0	0
vs Oak. (10/1)	0	0	0	0	0.0%	0	0.0%	0	0	0	0
Denver	2	0	0	0	0.0%	1	50.0%	0	1	0	0
vs. NYG (10/15)	1	0	0	0	0.0%	1	100.0%	0	0	0	0
Denver	0	0	0	0	0.0%	0	0.0%	0	0	0	0
at LAC (10/22)	2	1	0	1	100.0%	0	100.0%	0	1	0	0
Denver	2	1	1	0	100.0%	1	50.0%	0	0	0	0
at K.C. (10/30)	2	0	0	0	0.0%	1	100.0%	0	0	1	0
Denver											
at Phi. (11/5)											
Denver											
vs. N.E. (11/12)											
Denver											
vs. Cin. (11/19)											
Denver				-			-				
at Oak. (11/26)											
Denver											
at Mia. (12/3)											
Denver											
vs. NYG (12/10)											
Denver											
at Ind. (12/14)											
Denver											
at Was. (12/24)											
Denver											
vs. K.C. (12/31)											
DENVER TOTAL	12	6	1	4	38.1%	4	50.0%	1	1	0	0
OPPONENT TOTAL	11	5	0	5	52.4%	3	78.6%	0	2	1	0

					17 SEASON						
Game	Pos.	TDs	D BREAKDOV Run	NN Pass	SCOF TD%	RING EFFIC FGs	SIENCY Score%	MFG	DWN	LED TO	ЕОН
Denver	5 5	3	1	2 2	60.0%	1	80.0%	1	0	0	0
vs. LAC(9/11)	2	2	0	2	100.0%	0	100.0%	0	0	0	0
Denver	4	4	0	4	100.0%	0	100.0%	0	0	0	0
vs. Dal. (9/17)	3	1	0	1	33.3%	0	33.3%	0	1	1	0
Denver	3	1	1	0	33.3%	2	100.0%	0	0	0	0
at Buf. (9/24)	3	2	0	2	66.7%	1	100.0%	0	0	0	0
Denver	4	0	0	0	0.0%	3	75.0%	1	0	0	0
vs Oak. (10/1)	0	0	0	0	0.0%	0	0.0%	0	0	0	0
Denver	4	1	0	1	25.0%	1	50.0%	1	1	0	0
vs. NYG (10/15)	2	1	0	1	50.0%	1	100.0%	0	0	0	0
Denver	1	0	0	0	0.0%	0	0.0%	0	1	0	0
at LAC (10/22)	2	1	0	1	100.0%	0	50.0%	0	1	0	0
Denver	4	2	1	1	100.0%	2	100.0%	0	0	0	0
at K.C. (10/30)	3	0	0	0	0.0%	2	100.0%	0	0	1	0
Denver											
at Phi. (11/5)											
Denver											
vs. N.E. (11/12)											
Denver vs. Cin. (11/19)											
Denver at Oak. (11/26)											
Denver											
at Mia. (12/3)											
Denver											
vs. NYJ (12/10)											
Denver											
at Ind. (12/14)											
Denver											
at Was. (12/24)											
Denver											
vs. K.C. (12/31)											
DENVER TOTAL	25	11	3	8	45.5%	9	72.1%	3	2	0	0
OPPONENT TOTAL	18	7	0	7	50.0%	6	69.0%	0	2	2	0

	DENVER BRONCOS 2	2017 SEAS	ON LEADERS BY CATE	GORY	
Category	Player	AFC Rank	AFC Leader	NFL Rank	NFL Leader
Scoring	Brandon McManus - 43	13th	Stephen Gostkowski, N.E 80	24th	Greg Zuerlein, LAR - 84
Rushing Yards	C.J. Anderson - 469	7th	Kareem Hunt, K.C 763	10th	Kareem Hunt, K.C 763
Passing Yards	Trevor Siemian - 1,669	7th	Tom Brady, N.E 2, 541	17th	Tom Brady, N.E 2,541
Passer Rating	Trevor Siemian - 76.8	17th	Alex Smith, K.C 115.4	29th	Alex Smith, K.C 115.4
Receiving Yards	Demaryius Thomas - 455	10th	Antonio Brown, Pit 835	18th	Antonio Brown, Pit 835
Receptions	Demaryius Thomas - 35	T-12th	Antonio Brown, Pit 57	T-22nd	Antonio Brown, Pit 57
Gross Punting Avg	Riley Dixon - 44.4	13th	Brett Kern, Ten 51.5	25th	Brett Kern, Ten 51.1
Net Punting Avg	Riley Dixon - 38.7	15th	Brett Kern, Ten 51.5	29th	Brett Kern, Ten 46.5
Interceptions	10 tied - 1	32nd	10 tied - 0	61st	18 tied - 0
Sacks	Von Miller - 7	5th	Calais Campbell, Jac 10	T-9th	Damarcus Lawrence, Dal 10.5
Kickoff Ret. Avg	Cody Latimer - 23.8	9th	Quan Bray, Ind 24.3	T-17th	Pharoh Cooper, LAR - 30.9
Punt Ret. Avg	Isaiah McKenzie - 7.9	9th	Michael Campanaro, Bal 13.8	T-2nd	Jamal Agnew, Det 21.7

	HOW THE BRONCOS	RANK IN THE	AFC AND NFL — 2	2017 SEASOI	V
Offense	Total	AFC Rank	AFC Leader	NFL Rank	NFL Leader
Points Per Game	Denver - 18.1	12th	Houston - 30.7	24th	Houston - 30.7
Total Yards Per Game	Denver - 341.7	6th	New England - 411.1	15th	New England - 411.1
Yards Per Play	Denver - 5.06	10th	Kansas City - 6.26	20th	Kansas City - 6.26
Rushing Yards Per Game	Denver - 123.4	6th	Jacksonville - 169.0	10th	Jacksonville - 169.0
Net Passing Yds. Per Game	Denver - 218.3	7th	New England - 302.1	18th	New England - 302.1
Interceptions (fewest)	Denver - 10	15th	Kansas City - 1	30th	Kansas City - 1
First Downs Per Game	Denver - 20.0	T-5th	New England - 24.6	T-14th	New England - 24.6
Third-Down Efficiency	Denver - 39.4%	4th	New England - 43%	12th	Los Angeles Rams - 49%
Fourth-Down Efficiency	Denver - 0.0%	T-14th	Jacksonville - 80.0%	T-28th	Green Bay - 87.5%
Red-Zone Efficiency	Denver - 44.0%	13th	Houston - 65.2%	28th	Green Bay - 73.9%
Kickoff Ret. Avg.	Denver - 26.1	2nd	Baltimore - 28.4	3rd	Los Angeles Rams - 29.8
Punt Ret. Avg.	Denver - 8.5	9th	Baltimore - 11.9	16th	Detroit - 20.9
Defense	Total	AFC Rank	AFC Leader	NFL Rank	NFL Leader
Points Per Game	Denver - 21.0	7th	Jacksonville - 15.7	13th	Jacksonville - 15.7
Total Yards Per Game	Denver - 261.0	1st	Denver - 261.0	1st	Denver - 261
Yards Per Play	Denver - 4.50	1st	Pittsburgh - 4.5	1st	Denver - 4.5
Rushing Yards Per Game	Denver - 72.9	1st	Denver - 72.9	2nd	Philadelphia - 70.4
Net Passing Yds. Per Game	Denver - 188.1	5th	Jacksonville - 161.7	6th	Jacksonville - 161.7
Interceptions Thrown (most)	Denver - 1	T-11th	Baltimore - 12	T-20th	Baltimore - 12
First Downs Per Game	Denver - 14.6	1st	Denver - 14.6	1st	Denver - 14.6
Third-Down Efficiency	Denver - 25%	1st	Denver - 25%	1st	Denver - 25%
Fourth-Down Efficiency	Denver - 27.3%	6th	Cleveland - 0.0%	9th	Three Teams - 0.0%
Red-Zone Efficiency	Denver - 46.7%	7th	Cincinnati - 33.3%	9th	Cincinnati - 33.3%
Kickoff Ret. Avg.	Denver - 22.5	12th	Cleveland- 13.9	21st	Cleveland - 13.9
Punt Ret. Avg.	Denver - 13.8	16th	Buffalo - 5.5	31st	San Francisco - 2.2

_		OFFENSE			DEFENSE	
Game	Total	Rush	Pass	Total	Rush	Pass
vs. Los Angeles Chargers (9/11)	14th (321.0)	5th (140.0)	19th (181.0)	9th (249.0)	T-10th (64.0)	13th (185.0)
vs. Dallas Cowboys (9/17)	12th (350.0)	1st (159.0)	21st (191.5)	4th (285.5)	4th (52.0)	4th (206.5)
at Buffalo Bills (9/24)	11th (355.7)	3rd (143.0)	212.7 (20th)	4th (263.0)	1st (59.7)	11th (203.3)
vs. Oakland Raiders (10/1)	13th (341.3)	T-3rd (143.0)	23rd (198.3)	1st (260.8)	1st (50.8)	10th (210.0)
vs. New York Giants (10/15)	13th (341.3)	3rd (143.0)	24th (198.3)	1st (260.8)	1st (50.8)	11th (210.0)
at Los Angeles Chargers (10/22)	12th (355.4)	9th (123.6)	14th (231.8)	1st (261.8)	2nd (70.2)	6th (191.6)
at Kansas City Chiefs (10/30)	15th (341.7)	10th (123.4)	18th (218.3)	1st (261.0)	2nd (72.9)	6th (188.1)
at Philadelphia Eagles (11/5)						
vs. New England Patriots (11/12)						
vs. Cincinnati Bengals (11/19)						
at Oakland Raiders (11/26)						
at Dolphins (12/3)						
vs. New York Jets (12/10)						
at Indianapolis Colts (12/14)						
at Redskins (12/24)						
vs. Kansas City Chiefs (12/31)						

					100 V4	DD B	HOLING CAMES						
					100-Y <i>A</i>	KU K	USHING GAMES						
GAME		RONCOS	Vde	Ava	16	TDs	GAME		OPPONENTS Att.	Vde	Ava	LG	TE
vs. LAC (9/11)	Player -	Att	Yds. -	Avg. -	LG -	-	vs. LAC (9/11)	Player -	- All.	Yds.	Avg.		TD
vs. Dal. (9/17)	C. Anderson	25	118	4.7	28	1	vs. Dal. (9/17)	-	-	_	-	-	
at Buf. (9/24)	-	-	_	-	-	-	at Buf. (9/24)	-	-	-	-	-	
vs. Oak. (10/1)	-	-	-	-	-	_	vs. Oak. (10/1)	-	-	-	-	-	
BYE WEEK	-	-	-	_	_	-	BYE WEEK	-	-	_	_	-	
vs. NYG (10/15)	-	-	-	_	_	-	vs. NYG (10/15)	O. Darkwa	21	117	5.6	47	
at LAC (10/22)	-	-	_	-	-	_	at LAC (10/22)	-	-	-	-	_	
at K.C. (10/22)	_	-	_	-	-	_	at K.C. (10/22)	_	-	-	-	_	
at Phi. (11/5)							at Phi. (11/5)						
vs. N.E. (11/12)							vs. N.E. (11/12)						
vs. Cin. (11/19)													
at Oak. (11/26)							vs. Cin. (11/19) at Oak. (11/26)						
at Mia. (12/3)							at Mia. (12/3)						
vs. NYJ (12/10)							vs. NYJ (12/10)						
at Ind. (12/14) at Was. (12/24)							at Ind. (12/14) at Was. (12/24)						
							. , ,						
vs. K.C. (12/31)					100-YA	RD RI	vs. K.C. (12/31) CEIVING GAMES						
	RF	RONCOS							OPPONENTS				
GAME	Player	Rec.	Yds.	Avg.	LG	TDs	GAME	Player	Rec.	Yds.	Avg.	LG	TD
vs. LAC (9/11)	-	-	-	Avg.	-	-	vs. LAC (9/11)	-	-	-	Avg.		
vs. Dal. (9/17)	-	-	_	_	_	-	vs. Dal. (9/17)	-	-	_	_	-	
	_	_	_	_	_	_		_	_	_	_	_	
at Buf. (9/24)							at Buf. (9/24)						
vs. 0ak. (10/1)	-	_	_	_	_		vs. Oak. (10/1)	-	_	_	_	_	
BYE WEEK	D. Thomas	10	133	13.3	40	0	BYE WEEK	-	-	-	-	-	
vs. NYG (10/15)	D. Thomas	10	133	13.3		Ů	vs. NYG (10/15)	-	-	-	-	-	
at LAC (10/22)	-	-	-	-	-		at LAC (10/22)	-	-	-	-	-	
at K.C. (10/22)	-	-	-	-	-		at K.C. (10/22)	T. Kelce	7	133	19.0	33	
at Phi. (11/5)							at Phi. (11/5)						
vs. N.E. (11/12)							vs. N.E. (11/12)						
vs. Cin. (11/19)							vs. Cin. (11/19)						
at Oak. (11/26)							at Oak. (11/26)						
at Mia. (12/3)							at Mia. (12/3)						
vs. NYJ (12/10)							vs. NYJ (12/10)						
at Ind. (12/14)							at Ind. (12/14)						
at Was. (12/24)							at Was. (12/24)						
vs. K.C. (12/31)					200 7/	NDD D	vs. K.C. (12/31)						
					300-Y <i>F</i>	AKU P	ASSING GAMES						
		RONCOS							OPPONENTS				
GAME	Player	CmpAtt.	Yds.	TDs	INTs	Rtg.	GAME	Player	CmpAtt.	Yds.	TDs	INTs	Rtg
vs. LAC (9/11)	-	-	-	-	-	-	vs. LAC (9/11)	-	-	-	-	-	
vs. Dal. (9/17)	-	-	-	-	-	-	vs. Dal. (9/17)	-	-	-	-	-	
at Buf. (9/24)	-	-	-	-	-	-	at Buf. (9/24)	-	-	-	-	-	
vs. Oak. (10/1)	-	-	-	-	-	-	vs. Oak. (10/1)	-	-	-	-	-	
BYE WEEK	-		-	-	-	-	BYE WEEK	-	-	-	-	-	
vs. NYG (10/15)	T. Siemian	29-50	376	1	2	71.8	vs. NYG (10/15)	-	-	-	-	-	
at LAC (10/22)	-	-	-	-	-	-	at LAC (10/22)	-	-	-	-	-	
at K.C. (10/22)	-	-	-	-	-	-	at K.C. (10/22)	-	-	-	-	-	
at Phi. (11/5)							at Phi. (11/5)						
vs. N.E. (11/12)							vs. N.E. (11/12)						
vs. Cin. (11/19)							vs. Cin. (11/19)						
at Oak. (11/26)							at Oak. (11/26)						
at Mia. (12/3)							at Mia. (12/3)						
vs. NYJ (12/10)							vs. NYJ (12/10)						
at Ind. (12/14)							at Ind. (12/14)						
at Was. (12/24)							at Was. (12/24)						
vs. K.C. (12/31)							vs. K.C. (12/31)						

DENVER BRONCOS 2017 SEASON BIG-PLAY LOG

Ī				
	BRONCOS R	USHING (10+Yar	ds)
Game	Qtr.	Time	Yards	Player
vs. LAC (9/11)	1	9:05	11	C. Anderson
	2	8:40	18	C. Anderson
	3	6:58	12	Charles
vs. Dal. (9/17)	1	3:51	28	C. Anderson
	2	3:50	14	Charles
	3	6:23	23t	C. Anderson
at Buf. (9/24)	2	10:59	32	C. Anderson
	2	10:33	12	Charles
	3	11:34	19	Charles
	4	11:20	12	Charles
vs. Oak. (10/1)	1	4:44	16	Charles
(10,1)	3	12:09	40	C. Anderson
	3	7:13	12	C. Anderson
vs. NYG (10/15)		None		
at LAC (10/22)	3	2:37	11	C. Anderson
at K.C. (10/30)	1	10:49	18	Charles
	3	12:26	11	C. Anderson
	3	11:50	12	C. Anderson
	3	9:46	26	Booker
	4	3:53	14	Siemian
	4	2:09	10	Charles

	BRONCOS P	ASSING (20+Yaro	is)
Game	Qtr.	Time	Yards	QB/Receiver
vs. LAC (9/11)	1	8:20	20	Siemian/Heuerman
	3	12:51	29	Siemian/Thomas
	3	4:46	20	Siemian/Sanders
	4	7:00	44	Siemian/Green
vs. Dal. (9/17)	1	11:59	27	Siemian/Thomas
	1	11:23	25	Siemian/Sanders
at Buf. (9/24)	1	9:14	29	Siemian/Sanders
	1	5:13	20	Siemian/Fowler
	2	2:51	20	Siemian/Sanders
	2	1:32	21	Siemian/Thomas
	4	13:45	23	Siemian/Thomas
	4	2:44	29	Siemian/Thomas
vs. Oak. (10/1)	1	8:46	29	Siemian/Derby
	1	8:19	22t	Siemian/Derby
vs. NYG (10/15)	1	2:36	33	Siemian/Sanders
	2	7:06	24	Siemian/Green
	2	5:26	40	Siemian/Thomas
	3	8:08	24	Siemian/Thomas
	4	11:44	21	Siemian/Thomas
	4	6:03	23	Siemian/Booker
	4	0:19	29	Siemian/Booker
at LAC (10/22)	1	13:42	23	Siemian/Derby
at K.C. (10/30)	1	3:55	22	Siemian/Thomas
	3	5:51	29	Simeian/Fowler

DENVER BRONCOS 2017 OPPONENT SEASON BIG-PLAY LOG

	OPPONENT R	USHING	(10+Yar	ds)	
Game	Qtr.	Time	Yards	Player	
vs. LAC (9/11)	1	12:30	21	Gordon	
	1	1:07	10	Gordon	
vs. Dal. (9/17)		None			
at Buf. (9/24)	3	13:29	10	Tolbert	
vs. Oak. (10/1)		None			
vs. NYG (10/15)	2	14:28	47	Darkwa	
, , ,	3	15:00	14	Darkwa	
	4	8:23	15	Darkwa	
	4	3:19	19	Darkwa	
at LAC (10/22)	4	12:35	11	Ekeler	
	4	7:58	21	Gordon	
at K.C. (10/30)	1	5:59	15	Hunt	
	2	7:12	11	Hunt	
	2	1:56	17	Smith	
	4	9:00	14	Smith	

	OPPONENT P	ASSING	(20+Yar	ds)
Game	Qtr.	Time	Yards	QB/Receiver
vs. LAC (9/11)	4	7:07	38t	Rivers/Benjamin
vs. Dal. (9/17)	4	14:32	28t	Prescott/Witten
at Buf. (9/24)	2	15:00	28	Taylor/Matthews
	2	14:07	28	Taylor/Clay
	3	7:40	31	Taylor/O'Leary
	3	6:54	25	Taylor/Matthews
vs. Oak. (10/1)	2	4:33	20	Carr/Richard
	2	3:46	64t	Carr/Holton
	4	8:03	28	Manuel/Cook
	4	7:30	22	Manuel/Roberts
vs. NYG (10/15)	1	8:56	26	Manning/Engram
	3	10:13	21	Manning/Engram
-+ I AO (40/00)		13:31	0.4	Diverse // Learne
at LAC (10/22)	I 4		34	Rivers/Henry
at V C (40/20)	4	5:51	42t	Rivers/Benjamin
at K.C. (10/30)	ı	6:18	29t	Smith/Kelce
	2	8:24	25	Smith/Hill
	4	15:00	33	Smith/Kelce

		DEN	IVER BRO	DNCOS	2017 T	AKEAW	AY CHART			
GAME	W/L	+/-	INT	BRO FUM	NCOS Total	Pts.	INT	OPPO FUM	NENTS Total	Pts.
vs. LAC (9/11)	W	-1	1	0	1	7	1	1	2	14
vs. Dal (9/17)	W	EVEN	2	0	2	14	1	1	2	14
at Buf. (9/24)	L	-2	0	0	0	0	2	0	2	3
vs. Oak. (10/1)	W	+1	1	0	1	0	0	0	0	0
vs. NYG (10/15)	L	-3	0	0	0	0	2	1	3	7
at LAC (10/22)	L	-3	0	0	0	0	1	2	3	7
at K.C. (10/30)	L	-3	1	1	2	3	3	2	5	13
at Phi. (11/5)										
vs. N.E. (11/12)										
vs. Cin. (11/19)										
at Oak. (11/26)										
at Mia. (12/3)										
vs. NYJ (12/10)										
at Ind. (12/14)										
at Was. (12/24)										
vs. K.C. (12/31)										
TOTALS	3-4	-11	5	1	6	24	10	7	17	58

							<u> </u>	17 TURNOV			
T	AKEA	WAYS	S (6 TO	T., 5 I	NT, 1 FUM,	24 pts.)		GI	VEAV	VAYS	(17 T01)
Game	Qtr.	Time	Takeawa	ay	Player	Field Pos.	Pts.	Game	Qtr.	Time	Giveawa
vs. LAC (9/11)	3	13:33	Intercep	tion	Roby	LAC 43	7	vs. LAC (9/11)	4	10:44	Intercept
									4	7:22	Fumble
vs. Dal. (9/17)	3	6:41	Intercep	tion	Harris Jr.	DAL 23	7	vs. Dal. (9/17)	2	13:35	Fumble
	4	1:12	Intercep	tion	Talib	TD	7		3	2:10	Intercept
at Buf. (9/24)					None			at Buf. (9/24)	3	5:21	Intercept
									4	10:55	Intercept
vs. Oak. (10/1)	4	1:56	Intercep	tion	Simmons	DEN 8	0	vs. Oak. (10/1)			-
vs. NYG (10/15)					None			vs. NYG (10/15)	2	9:21	Intercept
									2	1:01	Intercepti
									4	15:00	Fumble
at LAC (10/22)					None			at LAC (10/22)	1	13:42	Fumble
									2	4:09	Fumble
									4	12:49	Intercept
at K.C. (10/30)	1	4:02	Intercep	tion	Stewart	DEN 20	3	at K.C. (10/30)	1	9:41	Fumble
	2	1:36	Fumble		Peko Sr.	DEN 39	0		1	6:11	Intercept
									2	4:09	Intercept
									3	13:38	Fumble
									4	6:35	Intercepti
BRONCOS T	ΔKF	ΔWΔΥ	' I FADE	RS				BRONCOS	;iVF/	ΔWΔΥ	I FADE
Player		FUM	Totals	Pts.				Player		FUM	Totals
Roby	1	0	1	7				Siemian	10	2	12
Talib	1	0	1	7				Charles	0	2	2
Harris	1	0	1	7				McKenzie	0	1	1
Stewart	1	0	1	3				Derby	0	1	1
Peko Sr.	0	1	i	0				Thomas	0	1	1
Simmons	1	Ó	i	0				TOTALS	10	7	17
TOTALS	5	1	6	24				IOIALO		•	••

GIV	EAV	VAYS	(17 TO	Г., 10	INT, 7 FUM	l, 58 pts.)	
Game	Qtr.	Time	Giveawa	ıy	Player	Field Pos.	Pts.
vs. LAC (9/11)	4	10:44	Intercep	tion	Siemian	DEN 43	7
	4	7:22	Fumble		Charles	DEN 38	7
vs. Dal. (9/17)	2	13:35	Fumble		Siemian	DEN 3	7
	3	2:10	Intercep	tion	Siemian	DEN 39	7
at Buf. (9/24)	3	5:21	Intercep	tion	Siemian	DEN 32	0
	4	10:55	Intercep	tion	Siemian	BUF 38	3
vs. Oak. (10/1)					None		
vs. NYG (10/15)	2	9:21	Intercep	tion	Siemian	NYG 35	0
	2	1:01	Intercep	tion	Siemian	TD	7
	4	15:00	Fumble		Thomas	NYG 39	0
at LAC (10/22)	1	13:42	Fumble		Derby	DEN 45	0
	2	4:09	Fumble		Siemian	LAC 38	0
	4	12:49	Intercep	tion	Siemian	LAC 8	7
at K.C. (10/30)	1	9:41	Fumble		Charles	TD	7
	1	6:11	Intercep		Siemian	DEN 43	0
	2	4:09	Intercep	tion	Siemian	KC 21	0
	3	13:38	Fumble		McKenzie	DEN 16	3
	4	6:35	Intercep	tion	Siemian	DEN 22	3
BRONCOS G	iVE/	AWAY	LEADE	RS			
Player	INT	FUM	Totals	Pts.			
Siemian	10	2	12	44			
Charles	0	2	2	14			
McKenzie	0	1	1	3			
Derby	0	1	1	0			
Thomas	0	1	1	0			
TOTALS	10	7	17	61			

	2017 SEAS	ON INDI	VIDUAL GAN	IE-BY-0	AME STATIS	STICS —	- BRONCOS I	EADER	S	
	SCORIN	IG	RUSHE	S	RUSH Y	'DS	RECEPTION	ONS	REC. Y	DS
Game										
vs. LAC (9/11)	B. Fowler	12	C. Anderson	20	C. Anderson	81	D. Thomas	5	D. Thomas	67
vs. Dal. (9/17)	E. Sanders	12	C. Anderson	25	C. Anderson	118	Two Players	6	D. Thomas	71
at Buf. (9/24)	B. McManus	9	J. Charles	9	J. Charles	56	E. Sanders	7	D. Thomas	98
vs. 0ak. (10/1)	B. McManus	12	C. Anderson	20	C. Anderson	95	A. Derby	4	A. Derby	75
vs. NYG (10/15)	J. Heuerman	6	C. Anderson	9	J. Charles	19	D. Thomas	10	D. Thomas	133
at LAC (10/22)	-		C. Anderson	10	C. Anderson	44	A. Derby	6	A. Derby	66
at K.C. (10/30)	B. McManus	7	C. Anderson	15	C. Anderson	78	D. Thomas	5	D. Thomas	66
at Phi. (11/5)										
vs. N.E. (11/12)										
vs. Cin. (11/19)										
at Oak. (11/26)										
at Mia. (12/3)										
vs. NYJ (12/10)										
at Ind. (12/14)										
at Was. (12/24)										
vs. K.C. (12/31)										
AVERAGE	TACKL	8.3	CACVO	15.4	INTO	70.1	DACCEC	6.1	ST TAC	82.3
Game	TACKL	-0	SACKS)	INTS		PASSES	JEIT.	ST. TAC	VLEO
vs. LAC (9/11)	B. Marshall	8	S. Barrett	1.0	B. Roby	1	B. Roby	2	C. Latimer	1
vs. Dal. (9/17)	Two Players	7	V. Miller	2.0	Two Players	2	A. Talib	3	C. Kreiter	1
at Buf. (9/24)	Two Players	10	Four Players	1.0	1 WO 1 layers	2	Three Players	1	Four Players	1
	-	7		1.0	J. Simmons	1	J. Simmons	2	Z. Anderson	
vs. Oak. (10/1) vs. NYG (10/15)	D. Stewart J. Simmons	11	Three Players		J. SIIIIIIUIIS	'	J. Simmons	2		2
	T. Davis		Three Players V. Miller	1.0	-				Two Players	1
at LAC (10/22) at K.C. (10/30)		10 8	S. Barrett	2.0	D Ctowart	1	B. Roby	2 2	R. Dixon	1 1
	B. Marshall	0	S. Dallell	1.0	D. Stewart	'	D. Stewart	2	Five Players	
at Phi. (11/5)										
vs. N.E. (11/12)										
vs. Cin. (11/19)										
at Oak. (11/26)										
at Mia. (12/3)										
vs. NYJ (12/10)										
at Ind. (12/14)										
at Was. (12/24)										
vs. K.C. (12/31) AVERAGE		8.7		1.3		0.7		2.0		1.1
AVEIDAGE	PUNT R		PR YD		KICKOFF		KOR Y		PUNT	
Game										
vs. LAC (9/11)	I. McKenzie	3	I. McKenzie	48	C. Latimer	1	C. Latimer	36	R. Dixon	3
vs. Dal. (9/17)	I. McKenzie	2	I. McKenzie	20	C. Latimer	1	C. Latimer	25	R. Dixon	3
at Buf. (9/24)	I. McKenzie	1	I. McKenzie	16	C. Latimer	3	C. Latimer	81	R. Dixon	3
vs. Oak. (10/1)	I. McKenzie	5	I. McKenzie	38	I. McKenzie	1	I. McKenzie	12	R. Dixon	6
vs. NYG (10/15)	I. McKenzie	3	I. McKenzie	17	B. Langley	2	B. Langley	75	R. Dixon	3
at LAC (10/22)	H. Sharp	5	H. Sharp	55	B. Langley	3	B. Langley	93	R. Dixon	8
at K.C. (10/30)	I. McKenzie	4	I. McKenzie	3	C. Latimer	3	C. Latimer	48	R. Dixon	4
at Phi. (11/5)	i. Wortonzio	,	1. WIGHTONE		o. Latimoi	· ·	O. Lutilloi	40	11. DIXOII	-
vs. N.E. (11/12)										
vs. Ri.L. (11/12) vs. Cin. (11/19)										
at Oak. (11/26)										
at Mia. (12/3)										
vs. NYJ (12/10)										
at Ind. (12/14)										
at Was. (12/24)										
vs. K.C. (12/31)										
AVERAGE		3.3		28.1		2		52.9		4.3

	2017 SEASON	INDIV	IDUAL GAME	-BY-G	AME STATIST	ICS —	OPPONENTS	LEADEF	RS	
	SCORING		RUSHES	3	RUSH YD	S	RECEPTIO	INS	REC. Y	DS
Game										
vs. LAC (9/11)	Three Players	6	M. Gordon	18	M. Gordon	54	Three Players	5	Ty. Williams	54
vs. Dal. (9/17)	Two Players	6	E. Elliott	9	D. Prescott	24	D. Bryant	7	J. Witten	97
at Buf. (9/24)	S. Hauschka	14	M. Tolbert	14	M. Tolbert	41	L. McCoy	7	J. Matthews	61
vs. Oak. (10/1)	J. Holton	6	M. Lynch	9	M. Lynch	12	C. Patterson	6	J. Holton	64
vs. NYG (10/15)	A. Rosas	11	O. Darkwa	21	O. Darkwa	117	E.Engram	5	E. Engram	82
at LAC (10/22)	T. Benjamin	12	M. Gordon	18	M. Gordon	38	H. Henry	4	H. Henry	73
at K.C. (10/30)	H. Butker	17	K. Hunt	22	K. Hunt	46	T. Kelce	7	T. Kelce	133
at Phi. (11/5)	n. Bulkoi	.,	ic. Hunt		N. Hunt	40	1. 10100	'	1.1000	100
vs. N.E. (11/12)										
vs. Cin. (11/19)										
at Oak. (11/26)										
at Mia. (12/3)										
vs. NYJ (12/10)										
at Ind. (12/14)										
at Was. (12/24)										
vs. K.C. (12/31)										
AVERAGE	TACKLES	10.3	CACKE	15.9	INTO	47.4	DACCEC	5.9	E CT TACK	80.6
	TACKLES		SACKS		INTS		PASSES D	EF.	ST. TACK	LES
Game										
vs. LAC (9/11)	J. Brown	14	Two Players	1.5	A. Phillips	1	Five Players	1	Four Players	1
vs. Dal. (9/17)	J. Smith	10	D. Lawrence	2.0	J. Lewis	1	Three Players	1	J. Heath	2
at Buf. (9/24)	P. Brown	10	Three Players	1.0	Two Players	1	T. White	4	Two Players	2
vs. Oak. (10/1)	C. James	10	K. Mack	2.0	-		R. Nelson	1	Five Players	1
vs. NYG (10/15)	J. Pierre-Paul	8	J. Pierre-Paul	3.0	Two Players	1	E. Apple	3	D. Deayon	2
at LAC (10/22)	J. Addae	9	Two Players	2.0	C. Hayward	1	Five Players	1	M. Davis	3
at K.C. (10/30)	Two Players	7	J. Houston	2.0	Three Players	1	Five Players	1	Two Players	2
at Phi. (11/5)										
vs. N.E. (11/12)										
vs. Cin. (11/19)										
at Oak. (11/26)										
at Mia. (12/3)										
vs. NYJ (12/10)										
at Ind. (12/14)										
at Was. (12/24)										
vs. K.C. (12/31)										
AVERAGE		9.7		1.9		0.9		1.7		1.9
	PUNT RET		PR YDS	3	KICKOFF R	ET.	KOR YD	S	PUNTS	S
Game										
vs. LAC (9/11)	T. Benjamin	1	T. Benjamin	-3	-		-		D. Kaser	5
vs. Dal. (9/17)	R. Switzer	1	R. Switzer	19	-		-		C. Jones	5
at Buf. (9/24)	B. Tate	2	B. Tate	20	B. Tate	2	B. Tate	41	C. Schmidt	5
vs. Oak. (10/1)	J. Richard	2	J. Richards	8	C. Patterson	2	C. Paterson	70	M. King	6
vs. NYG (10/15)	E. Eagan	1	E. Eagan	1	-		_		B. Wing	6
at LAC (10/22)	T. Benjamin	3	T. Benjamin	88	-		_		D. Kaser	8
at K.C. (10/30)	T. Hill	1	T. Hill	0	A. Hunt	2	A. Hunt	47	D. Colquitt	5
at Phi. (11/5)		•		ĭ	71. 110111	-	7		D. Gorquite	ŭ
vs. N.E. (11/12)										
vs. Cin. (11/19)										
at Oak. (11/26)										
at Mia. (12/3)										
vs. NYJ (12/10)										
at Ind. (12/14)										
at Was. (12/24)										
vs. K.C. (12/31)										
		1.6		19.4		0.9		22.7		5.7
AVERAGE]	1.6		19.4		0.9		22.7		5.7

		BRO	ONCO	JS 2	017	GAM	F-R	r-GA	WE	ACK		лΑг	ίl				
	vs. LAC (9/11)	vs. Dal. (9/17)	at Buf. (9/24)	vs. Oak. (10/1)	vs. NYG (10/15)	at LAC (10/22)	at K.C. (10/30)	at Phi. (11/5)	vs. N.E. (11/12)	vs. Cin. (11/19)	at Oak. (11/26)	at Mia. (12/3)	vs. NYJ (12/10)	at Ind. (12/14)	at Was. (12/24)	vs. K.C. (12/31)	
Brandon Marshall	> 8	> 7	10	> 6	>	7	8		>	>	10		>	10	10	>	
ustin Simmons	6	6	5	1	11	2	5										
odd Davis	3		10	3	9	10											
arian Stewart	6	3	7	7	6	1	2										
on Miller	4	2	6	2	1	5	3										
hris Harris Jr.	1	6	3	5	2	3	1										
radley Roby	5	2	4	2	2	3	2										
omata Peko Sr.	2	1	3	1	7	4	2										
haquil Barrett	1	7	2	2	4	1	2										
erek Wolfe	2	2	3	3	3	3	3										
Vill Parks	1	4	1	5		5	2										
dam Gotsis	5	4	3	1	1	2	1										
Shelby Harris	2	1	2	1	3	2	3										
Aqib Talib	1	1	2	4		2	3										
Zaire Anderson						4	3										
Corey Nelson	1	1			2		0										
Shane Ray							3										
DeMarcus Walker					1	1											
asim Edebali		1															
yrique Jarrett	1																
ach Kerr			1														
ordan Taylor				1				_	_	_	_		_	_			
OTALS	49	48	62	44	56	55	43	0	0	0	0	0	0	0	0	0	
		BR	RONC	OS		' GAI	VIE-E	BY-G			CK CI	HAR					
Shaquil Barrett Shelby Harris Todd Davis Adam Gotsis Brandon Marshall Domata Peko Sr. Derek Wolfe	us. LAC (9/11)	5 vs. Dal. (9/17)	ONG (8/54) at But: (9/54)	1 ns. 0ak. (10/1)	2017 2017 1 ns. NYG (10/15)	7 GAI 27 1 17 2 17 2 17 2 2 17 2 2 1 2 2 2 2	1 at K.C. (10/30)	at Phi. (11/5)	O VS. N.E. (11/12)	vs. Gin. (11/19)	at Dak. (11/26)	HAR*	vs. NYJ (12/10)	at Ind. (12/14)	at Was. (12/24)	vs. K.C. (12/31)	
shaquil Barrett Shelby Harris Godd Davis Idam Gotsis Brandon Marshall Domata Peko Sr. Derek Wolfe	1	o vs. Dal. (9/17)	1 1 1 4	2 1 vs. 0ak. (10/1)	3 US: NYG (10/15)	at LAC (10/22)	at K.C. (10/30)	at Phi. (11/5)	vs. N.E. (11/12)	vs. Cin. (11/19)	at Oak. (11/26)	at Mia. (12/3)	vs. NYJ (12/10)	0		VS.	
Shaquil Barrett Shelby Harris Todd Davis Adam Gotsis Brandon Marshall Domata Peko Sr. Derek Wolfe	1	o vs. Dal. (9/17)	1 1 1 4	2 1 vs. 0ak. (10/1)	3 US: NYG (10/15)	1 at LAC (10/22)	1 at K.C. (10/30)	at Phi. (11/5)	vs. N.E. (11/12)	vs. Cin. (11/19)	at Oak. (11/26)	at Mia. (12/3)	vs. NYJ (12/10)	0		VS.	
Shaquil Barrett Shelby Harris Fodd Davis Adam Gotsis Brandon Marshall Domata Peko Sr. Derek Wolfe	1	o vs. Dal. (9/17)	1 1 1 4	2 1 vs. 0ak. (10/1)	(10/15) 1 3 GAN	at LAC (10/22)	1 at K.C. (10/30)	at Phi. (11/5)	vs. N.E. (11/12)	vs. Cin. (11/19)	at Oak. (11/26)	at Mia. (12/3)	vs. NYJ (12/10)	0		0	
Von Miller Shaquil Barrett Shelby Harris Fodd Davis Adam Gotsis Brandon Marshall Domata Peko Sr. Derek Wolfe FOTALS	1 1 BR	2 vs. Dal. (9/17)	1 1 1 4 OS 2	1 ns. 0ak. (10/1)	(10/15) 1 3 GAN	1 3 B	1 T -G/	at Phi. (11/5)	vs. N.E. (11/12)	vs. Cin. (11/19)	at Oak. (11/26)	at Mia. (12/3)	NS. NYJ (12/10)	o T	0	0	
chaquil Barrett chelby Harris codd Davis dam Gotsis crandon Marshall domata Peko Sr. derek Wolfe	1 1 BR	2 vs. Dal. (9/17)	1 1 1 4 OS 2	1 ns. 0ak. (10/1)	(10/15) 1 3 GAN	1 3 B	1 T -G/	at Phi. (11/5)	vs. N.E. (11/12)	vs. Cin. (11/19)	at Oak. (11/26)	at Mia. (12/3)	NS. NYJ (12/10)	o T	0	0	
haquil Barrett helby Harris odd Davis dam Gotsis randon Marshall lomata Peko Sr. lerek Wolfe	1 1 BR	2 vs. Dal. (9/17)	1 1 1 4 OS 2	1 ns. 0ak. (10/1)	(10/15) 1 3 GAN	1 3 B	1 T -G/	at Phi. (11/5)	vs. N.E. (11/12)	vs. Cin. (11/19)	at Oak. (11/26)	at Mia. (12/3)	NS. NYJ (12/10)	o T	0	0	
haquil Barrett helby Harris odd Davis dam Gotsis randon Marshall lomata Peko Sr. lerek Wolfe	1 1 BR	2 vs. Dal. (9/17)	1 1 1 4 OS 2	1 ns. 0ak. (10/1)	(10/15) 1 3 GAN	1 3 B	1 T -G/	at Phi. (11/5)	vs. N.E. (11/12)	vs. Cin. (11/19)	at Oak. (11/26)	at Mia. (12/3)	NS. NYJ (12/10)	o T	0	0	
Shaquil Barrett Shelby Harris Todd Davis Adam Gotsis Brandon Marshall Domata Peko Sr. Derek Wolfe	1	vs. Dal. (9/17) ov. Dal. (9/17)	1 1 1 4	2 1 vs. 0ak. (10/1)	3 US: NYG (10/15)	at LAC (10/22)	1 at K.C. (10/30)	at Phi. (11/5)	vs. N.E. (11/12)	vs. Cin. (11/19)	at Oak. (11/26)	at Mia. (12/3)	vs. NYJ (12/10)	0		VS.	
Shaquil Barrett Shelby Harris Sodd Davis Sham Gotsis Brandon Marshall Domata Peko Sr. Derek Wolfe OTALS	vs. LAC (9/11)	2 vs. Dal. (9/17)	1 1 1 4 OS 2	1 ns. 0ak. (10/1)	(10/15) 1 3 GAN	1 3 B	1 T -G/	at Phi. (11/5)	vs. N.E. (11/12)	vs. Cin. (11/19)	at Oak. (11/26)	at Mia. (12/3)	NS. NYJ (12/10)	o T	0	0	
Shaquil Barrett Shelby Harris Sodd Davis Sdam Gotsis Brandon Marshall Domata Peko Sr. Derek Wolfe OTALS Schris Harris Jr. Bradley Roby	1 1 BR	vs. Dal. (9/17) ov. Dal. (9/17)	1 1 1 4 OS 2	vs. 0ak. (10/1) 8 1 1 2 10/1)	(10/15) 1 3 GAN	1 3 B	1 T -G/	at Phi. (11/5)	vs. N.E. (11/12)	vs. Cin. (11/19)	at Oak. (11/26)	at Mia. (12/3)	NS. NYJ (12/10)	o T	0	0	
Shaquil Barrett Shelby Harris Fodd Davis Adam Gotsis Brandon Marshall Domata Peko Sr. Derek Wolfe FOTALS Bradley Roby Justin Simmons	vs. LAC (9/11)	vs. Dal. (9/17) ov. Dal. (9/17)	1 1 1 4 OS 2	1 ns. 0ak. (10/1)	(10/15) 1 3 GAN	1 3 B	at K.C. (10/30) L at K.C. (10/30)	at Phi. (11/5)	vs. N.E. (11/12)	vs. Cin. (11/19)	at Oak. (11/26)	at Mia. (12/3)	NS. NYJ (12/10)	o T	0	0	
Shaquil Barrett Shelby Harris Sodd Davis Sham Gotsis Strandon Marshall Domata Peko Sr. Derek Wolfe TOTALS Strander Harris Jr. Stradley Roby Justin Simmons Darian Stewart	vs. LAC (9/11)	o vs. Dal. (9/17) 5 vs. Dal. (9/17)	1 1 1 4 OS 2	vs. 0ak. (10/1) 8 1 1 2 10/1)	(10/15) 1 3 GAN	1 3 B	1 T -G/	at Phi. (11/5)	vs. N.E. (11/12)	vs. Cin. (11/19)	at Oak. (11/26)	at Mia. (12/3)	NS. NYJ (12/10)	o T	0	0	
Shaquil Barrett Shelby Harris Fodd Davis Adam Gotsis Brandon Marshall Domata Peko Sr. Derek Wolfe	vs. LAC (9/11)	vs. Dal. (9/17) ov. Dal. (9/17)	1 1 1 4 OS 2	vs. 0ak. (10/1) 8 1 1 2 10/1)	(10/15) 1 3 GAN	1 3 B	at K.C. (10/30) L at K.C. (10/30)	at Phi. (11/5)	vs. N.E. (11/12)	vs. Cin. (11/19)	at Oak. (11/26)	at Mia. (12/3)	NS. NYJ (12/10)	o T	0	0	

	DENVER E	RONCOS 2	2017 SE <i>A</i>	ASON I	/IISCELI	ANEOU	S GAME INFORMAT	ION
GAME	W/L	KICKOFF	LENGTH		TEMP.	TV	BROADCAST CREW	OFFICIALS
vs LAC (9/11)	W, 24-21	8:21 PM MDT	2:54	76,324	73°	ESPN	Beth Mowins Rex Ryan Sergio Dipp	REF: McAulay (77); UMP: Woods (54); HL: Bergman (91); LJ: Johnson (101); FJ: Banks (72); SJ: Monroe (120); BJ: Martinez (39); RO: Frantz (0)
vs Dal. (9/17)	W, 42-17	2:25 PM MDT	4:15	76,919	72°	FOX	Erin Andrews Joe Buck Troy Aikman	REF: Allen (122); UMP: Bryan (11); DJ: Mello (48); LJ: Bolinger (40); FJ Hill (97); SJ: Walker (26); BJ: Hochuli (83); RO: Lapetina (0)
at Buf. (9/24)	L, 26-16	1:02 PM EDT	3:03	68,865	85°	CBS	Adam Archuleta Spero Dedes	REF: Cheffers (51); UMP: Martin (19); DJ: Symonette (100); LJ: Payne (79); FJ: Robinson (31); SJ: Freeman (88); BJ: (5); RO: Stewart
vs Oak. (10/1)	W, 16-11	2:25 PM MDT	2:58	76,909	72°	CBS	Jim Nantz Tony Romo Tracy Wolfson	REF: Parry (132); UMP: Pellis (131); DJ: Spainer (90); LJ: Seeman (45); FJ: (118); SJ: Washington (7); BJ: Paganelli (46); RO: Oldham (0)
vs NYG (10/15)	L, 23-10	6:30 PM MDT	3:05	76,721	61°	NBC	Al Michaels Cris Collinsworth Michele Tafoya	REF: Vinovich (52); UMP: Stritesky (102); DJ: McKinnely (110); LJ: Perlman (9); FJ: Patterson (15); SJ: Cavaletto (60); BJ: Meyer (78); RO: Nazzaro (0)
at LAC (10/22)	L, 21-0	1:25 PM PDT	2:53	25,388	90°	CBS	Kevin Harlan Rich Gannon Amanda Balionis	REF: Hussey (35); UMP: Michalek (115); DJ: Walker (123); LJ: Marinucci (107); FJ: Buchanan (86); SJ: Baynes (56); BJ: Ferguson (61); RO: Wimmer (0)
at K.C. (10/30)	L, 29-19	7:31 PM CDT	3:05	76,573	44°	ESPN	Sean McDonough Jon Gruden Lisa Salters	REF: Corrente (99); UMP: Eck (76); DJ: Turner (13); LJ: Longson (2); FJ: Horton (82); SJ: Dickson (25); BJ: Prukop (30); RO: Valenti (0)
at Phi. (11/5)								
vs N.E. (11/12)								
vs Cin. (11/19)								
at Oak. (11/26)								
at Mia. (12/4)								
vs NYJ (12/10)								
at Ind. (12/14)								
at Was. (12/24)								
vs K.C. (12/31)								

DRIVE ENGINEERING	Drives	Drive	s En	ded By							Points	Pts./	Quarterba	ack	Direct	ing Offe	nse**	
Quarterback	Started	TD	FG	FGA	PNT	DWN	TRN	SAF	CLK	RPL	Yielded	Drive	Drive Effi	ciency*	Plays	Yards	Avg.	3 & Out
T. SIEMIAN	86	13	10	5	30	5	16	0	7	0	120	1.40	26.7%	35.4%	461	2378	5.2	28
B. OSWEILER	1	0	0	0	0	0	0	0	1	0	0	0.00	0.0%	0.0%	5	20	4.0	0
COLORADO	87	13	10	5	30	5	16	0	8	0	120	1.38	26.4%	35.4%	466	2398	5.2	28
Opponents	85	12	14	2	40	7	6	0	4	(1)	126	1.48	30.6%	34.6%	400	1835	4.6	32

(*—the second number is the percentage the quarterback has put his team in position to score, allowing for missed field goals and subtracting those drives ended by the clock and replaced due to injury. Quarterbacks who leave the game during a drive only get a replacement credit if team goes on to earn at least one first down. Blocked punts for safeties counted as drive ended by punt, **—does not include plays when not at helm or not truly setting a play in motion, i.e., muffed punts/kneeldowns/spiked balls: Siemian 5-for-[-5], Osweiler 2-for-[-1]; Opponents 6-for-[-8]. (3 & outs includes all drives without first downs, minus FGs and clock.)

KICKOFF ANALYSIS	No.	Opp,											OSY-		ASY		
Kicker	Total	Ret.	FC	MF	NA	TB I	EZ+	In20/25	TD	ОВ	OnS SQB	FK	All	Ret.	All	Ret.	In Denver
B. McMANUS	29	8	1	0	0	20	16	2/3	0	0	(2) (0)	(0)	741	230	O26	O29	19 KO / 16 TB / 12 EZ+
Opponents	35	15	0	0	0	20	9	5/8	0	0	(0) (1)	(0)	892	392	D25	D26	17 KO / 12 TB / 8 EZ+

(KEY: MF—muffed; EZ+—through or over end zone; OSY—Opponent Cumulative Starting Yardlines; ASY—Average Starting Yardline; Ret—averages using returned kicks only. Onsides (OnS), short squibs (SQB) and free kicks (FK) omitted in figuring the above (return counts could be off); out-of-bounds (OB) are not. Yardlines determined from spot of penalties. Returns on onside kicks/squibs are omitted from the above.)

FIRST DOWN TENDENCIES	Passing	Passing Ov					Times Gained							Miscellany				
Team	Plays	Yards	Avg.	Plays	Yards	Avg.	Plays	Yards A	Avg.	20+	10+	5+	2-	0	Neg.	TD	QBS	TO
DENVER	99	372	3.8	109	658	6.0	208	1030	4.95	9	43	85	93	43	25	5	10	4
Opponents	89	330	3.7	84	553	6.6	173	883	5.10	12	31	57	98	47	16	6	8	2

YARDS GAINED ANALYSIS

	1st [own		2nd	Down		3rd [Down		4th E	own		Seas	on		By Qua	rter				Plus	Territor	y (50-i	n)
Team	Att	Yards	Avg.	Att	Yards A	lvg.	Att	Yards	Avg.	Att	Yards	Avg.	Att.	Yards	Avg.	1st	2nd	3rd	4th	ОТ	Att.	Yards	Avg.	Pts
DENVER	208	1030	5.0	154	797	5.2	104	541	5.2	7	24	3.4	473	2392	5.06	658	566	627	541		184	867	4.7	104
Opponents	173	883	5.1	130	589	4.5	92	344	3.7	11	11	1.0	406	1827	4.50	352	640	258	577		160	679	4.2	116
Drives In Oppor	nent T	erritory	(minu:	s drive	s with 5	0+ sc	ores o	or no pl	ays): 🗅	enve	er 39/8	7 (44.8	3%, 22	.2 ypd)	; Oppon	ents 41/	84 (48.	8%, 16	.6 ypd).					

THIRD DOWN EFFICIENCY ANALYSIS Second Half/OT Rush Team 3rd Down &: 20+ Pass Total DENVER..... 6- 7 5- 8 5- 9 4-10 3- 9 5-11 5- 8 1-10 0- 3 27- 78 19-46 **41-104** 39.4 0 - 814- 26 0- 6 1- 5 2- 9 5-14 1- 3 10-50 **23- 92** Opponents **OVERTIME:** N/A. **AVERAGE YARDS TO GO:** Denver 7.4 (104/767); Opponents 7.9 (92/726).

DENVER DEFENSE: 7 QB sacks (38 yards), 1 INT (0 TD), 0 FR. OPPONENT DEFENSE: 6 QB sacks (59 yards), 3 INT (1 TD), 2 FR.

SECOND DOWN EFFICIENCY: Denver 41-154 (26.6; 1-4 yds: 21-31); Opponent 29-130 (22.3; 1-4 yds: 11-23)

TURNOVER ANALYSIS

DENVER's 17 turnovers have led to 58 Opponent points: 7 TD, 3 FG; 39.5% of Opponents' total points (147). BY QTR (17): 3 / 5 / 3 / 6 (0 OT) OPPONENTS' 6 turnovers have led to 24 Denver points: 3 TD, 1 FG; 14.6% of Denver's total points (127). **BY QTR (6):** 1/2/2/1 (0 OT)

AVERAGE STARTING FIELD POSITION

	Denver	Opponent
Drives Started	87	85
Cumulative Starting Yardlines	2299	2870
Average Field Position	D26	O34
Drives Started In Plus Territory	6	15
Scores/TD,FG	3/2,1	10/4,6
FGA/Punts/Downs	1/0/1	0/1/2
Turnovers/Clock/Ran Out Clock	1/0/0	2/0/0
Drives Started Inside Own 20/At Own 20	30 (23/7)	16 (14/2)
Points Scored (TD/FG)	33 (3/4)	17 (2/1)
Drives Started Inside Opponent 20 (Pts)	1 (0)	2 (10)

SCORING PERCENTAGE INSIDE-THE-20 (RED ZONE)

	Denver	Opponent
Times Penetrated Opponent 20	25	15
Total Scores	20	11
Touchdowns (Rush/Pass)	11 (3/8)	7 (0/7)
Field Goals-Attempts	7-10	4-4
Turnovers/Downs/Punts/Clock	1/3/0/0	2/2/0/0
Scores From The 20 & Outside/TD,FG	3/2,1	15/5,10
Total Red Zone Plays-Yards	59-113/1.9	33-81/2.5
Third Down Efficiency	4-16/25.0	2-8/25.0
Fourth Down Efficiency	0-1/0.0	0-1/0.0
Overall Scoring Percentage	80.0	73.3
TD Percentage	55.0	46.7
#-Ran Out Clock Not Trying To Score	0	0
(#—not included in total count or any state above	e once choice	is made)

YARDS LOST DUE TO PENALTIES	Denver	Opponent
Times Penalized After Offensive Gain/Score	12	7
Yards Lost Due To Penalties	178	68
Touchdowns Called Back	1	0
Field Goals Called Back	0	0
First Downs Lost	6	2

FIRST DOWNS EARNED

Player	Rush	Pass	Rec.	_	Total	(3/4)
T. SIEMIAN	6	81	0	_	87	(31)
C. ANDERSON	22	0	2	_	24	(5)
D. THOMAS	0	0	22	_	22	(8)
E. SANDERS	0	0	15	_	15	(3)
J. CHARLES	13	0	1	_	14	(5)
B. FOWLER	0	0	10	_	10	(5)
A. DERBY	0	0	10	_	10	(2)
M. BOOKER	3	0	6	_	9	(3)
V. GREEN	0	0	5	_	5	(2)
J. HEUERMAN	0	0	4	_	4	(1)
C. LATIMER	0	0	3	_	3	(2)
A. JANOVICH	1	0	1	_	2	(1)
J. TAYLOR	0	0	2	_	2	(0)
(3/4-first downs earned on the	nird and	1 fourth	down nl	avs)		

TRUE QUARTERBACK RUSHING

Player	Att.	Yds	Avg.	K-downs Ab	ort	Adjus	ted		Spiked Ps
T. SIEMIAN	23	89	3.9	5-(-5)	0	18	94	5.2	0
B. OSWEILER	. 1	1	-1.0	1-(-1)	0	0	0	0.0	1

GOAL-TO-GO SITUATIONS

	Summa	ary						GTG F	Plays-		
Team	Total*	TD	FG F	GA	DWN	TO (CLK	Plays	TDs	Pct.	TD Pct.
DENVER	12	6	4	1	1	0	0	33	6	18.2	50.0
OPPONENTS	. 11	5	3	0	1	2	0	33	5	15.2	45.5
(*—does not incli	ıde nıırr	ncel	/ riinr	nina	out th	e clo	ck: De	nver 0 0	nnoni	ont ()	

TIME SPENT IN THE LEAD	Denver	Tied	Opponent	
7 Games (420:00 total time)	155:04	83:31	181:25	Denver has led in 4 games.
Percentage	36.9	19.9	43.2	Opponent has led in 4 games.

EXPANUED PUNII	NG			No.	Return	Avg.	Long	Pct. Not	Net					Owr	າ 25 &	Inside	Plus Terr.	Α	djuste	d 50 8	∡ Out
Player	Punts	Yards	Avg.	Ret.	Yards	Return	Return	Returned	Avg.	In 20/15/10/5	TB	FC	60+ 50+	No.	Yds.	Avg.	NoYds (I	n20)	No.	Yds.	Avg.
R. DIXON	30	1333	44.43	10	152	15.2	65t	66.7	38.70	9/5/2/1	1	10	0 6	14	601	42.9	2-82	(1)	28	1251	44.7





Denver 24, L.A. Chargers 21

Monday, Sept. 11, 2017 • 8:20 p.m. MDT • Sports Authority Field at Mile High • Denver

WEATHER: Mostly Cloudy, 73°, Wind SW 12 mph • TIME: 2:54 • ATTENDANCE: 76,324

Vance Joseph became the 12th head coach in Denver Broncos history to win his regular-season debut after his team defeated the Los Angeles Chargers 24-21 in front of 76,324 fans at Sports Authority Field at Mile High.

The Broncos took a 24-7 lead into the fourth quarter and sustained a Chargers rally to hold on for the three-point win. A blocked field goal by defensive end Shelby Harris with five seconds remaining sealed the victory for the home team.

Denver quarterback Trevor Siemian completed 17-of-28 passes (60.7%) for 219 yards with two touchdowns and one interception (94.2 rtg.)while accounting for 19 more yards and a score on six rushes.

The Broncos' defense, which allowed just one sustained scoring drive on the night, yielded just 249 yards and held the Chargers to 3-of-12 (25.0%) on third downs.

Denver scored the initial points of the game on its second drive after Siemian found wide receiver Bennie Fowler III in the end zone for a 5-yard touchdown pass.

The Chargers answered on the next possession converting two of their three third downs during the game—including one on a 40-yard defensive pass interference penalty—as quarterback Philip Rivers found running back Melvin Gordon for an 11-yard touchdown pass.

Siemian put the Broncos ahead again on a 1-yard touchdown run to give Denver a 14-7 lead at halftime.

Broncos cornerback Bradley Roby intercepted a pass from Rivers on the Chargers' first drive of the second half to set Denver up near midfield.

Siemian capped the ensuing possession with his second touchdown pass to Fowler III—a 6-yarder to make the score 21-7.

Denver's next drive spanned 14 plays and took more than a half quarter. Kicker Brandon McManus capitalized for the Broncos with a 20-yard field goal as time expired int he third quarter to put the home team ahead 24-7.

The Broncos stopped the Chargers on fourth down near midfield early in the fourth quarter and appeared poised to seal the game before a pair of turnovers halted their momentum.

Chargers safety Adrian Phillips intercepted a wide receiver screen pass from Siemian and cornerback Casey Hayward recovered a fumble from Broncos running back Jamaal Charles on back-to-back possessions. Eight plays and two touchdowns later, the visitors cut Denver's lead to 24-21.

After McManus missed a 50-yard field goal attempt, the Chargers had a chance to send the game into overtime with a field goal of their own. Rookie Younghoe Koo's 44-yard attempt was blocked by Harris to give Denver's win.

OFFICIALS:

Referee — Terry McAulay (77); Umpire — Steven Woods (54); Head Linesman — Jerry Bergman (91); Line Judge — Carl Johnson (101); Side Judge — Jonah Monroe (120); Field Judge — Michael Banks (72); Back Judge — Rich Martinez (39); Replay — Earnie Frantz

DENVER BRONCOS

OFFE	NSE		DEFEN	ISE-	
WR	88	D. Thomas	DE	95	D. Wolfe
LT	72	G. Bolles	NT	94	D. Peko Sr.
LG	76	M. Garcia	DE	96	S. Harris
C	61	M. Paradis	SLB	48	S. Barrett
RG	65	R. Leary	WLB	58	V. Miller
RT	75	M. Watson	ILB	54	B. Marshall
TE	85	V. Green	ILB	51	T. Davis
WR	10	E. Sanders	LCB	21	A. Talib
RB	22	C. Anderson	RCB	25	C. Harris Jr.
QB	13	T. Siemian	SS	31	J. Simmons
FB	32	A. Janovich	FS	26	D. Stewart

BRONCOS SUBSTITUTIONS: K 8 B.McManus, P 9 R.Dixon, WR 14 C.Latimer, WR 16 B.Fowler, S 20 J.Carter, CB 27 B.Langley, RB 28 J.Charles, CB 29 B.Roby, RB 33 D.Henderson, S 34 W.Parks, LS 42 C.Kreiter, ILB 50 Z.Anderson, ILB 52 C.Nelson, DE 57 D.Walker, G/C 60 C.McGovern, T 71 D.Stephenson, G 73 A.Barbre, TE 82 J.Heuerman, TE 83 A.Derby, WR 84 I.McKenzie, OLB 91 K.Edebali, DT 98 T.Jarrett, DE 99 A.Gotsis. DID NOT PLAY: QB 17 B.Osweiler. IMACTIVE: QB 12 P.Lynch, RB 23 D.Booker, CB 37 L.Doss, G 77 B.Turner, WR 87 J.Taylor, DE 92 Z.Kerr, DE 93 J.Crick.

LOS ANGELES CHARGERS

OFFE	NSE		DEFEN	ISF-	
-	_				
WR	13	K. Allen	DE	99	J. Bosa
LT	76	R. Okung	NT	92	B. Mebane
LG	68	M. Slauson	DT	94	C. Liuget
C	73	S. Pulley	LE0	54	M. Ingram
RG	79	K. Wiggins	OTT0	51	K. Emanuel
RT	72	J. Barksdale	MIKE	56	K. Toomer
TE	85	A. Gates	WILL	57	J. Brown
WR	16	Ty. Williams	LCB	26	C. Hayward
QB	17	P. Rivers	SS	37	J. Addae
FB	34	D. Watt	FS	33	T. Boston
RB	28	M. Gordon	RCB	22	J. Verrett

CHARGERS SUBSTITUTIONS: QB 1 T.Knight, P 8 D.Kaser, K 9 Y.Koo, WR 11 G.Davis, WR-KR 12 T.Benjamin, CB 20 D.King, CB 24 Tr.Williams, S 25 R.Jenkins, RB 30 A.Ekeler, S 31 A.Phillips, RB 32 B.Oliver, DE 40 C.McCain, LS 47 M.Windt, OLB 49 J.Onwualu, LB 50 H.Pullard, OLB 58 N.Harris, G 66 D.Feeney, NT 71 D.Square, G-T 75 C.Hairston, G 78 M.Schofield, TE 80 S.Culkin, TE 86 H.Henry, DE 93 D.Philon, DE 98 I.Rochell. DID NOT PLAY: QB 10 K.Clemens. INACTIVE: QB 7 C.Jones, WR 15 D.Inman, S 23 D.McCoil, T 69 S.Tevi, WR 81 M.Williams, TE 84 S.McGrath, DE 97 J.Attaochu.

		1	2	3	4	OT.	TOTAL	FIELD GOALS (made () & missed)
VISITOR	Los Angeles Chargers	0	7	0	14	0	21	Y. Koo 44
HOME	Denver Broncos	7	7	10	7	0	24	B. McManus (20) 50
	Olevely							00000

T	04-	Clock	DLAY DECORPORATION (Federa Bestell) (Bestella India)	SCO	ORE
Team Qtr		Time	PLAY DESCRIPTION (Extra Point) (Drive Info)	Visitor	Home
BRONCOS	1	4:50	B.Fowler 5 yd. pass from T.Siemian (B.McManus kick) (13-70, 6:05)	0	7
CHARGERS	2	14:55	M.Gordon 11 yd. pass from P.Rivers (Y.Koo kick) (9-75, 4:55)	7	7
BRONCOS	2	5:27	T.Siemian 1 yd. run (B.McManus kick) (9-56, 4:38)	7	14
BRONCOS	3	10:27	B.Fowler 6 yd. pass from T.Siemian (B.McManus kick) (6-43, 3:00)	7	21
BRONCOS	3	0:00	B.McManus 20 yd. Field Goal (14-78, 8:16)	7	24
CHARGERS	4	8:10	K.Allen 5 yd. pass from P.Rivers (Y.Koo kick) (6-43, 2:27)	14	24
CHARGERS	4	7:00	7:00 T.Benjamin 38 yd. pass from P.Rivers (Y.Koo kick) (1-38, 0:07)	21	24

								FINA	LIN	DIVIDI	JAL STATISTIC	S								
			Los	Anae	les Ch	arge								Denve	er Bro	oncos	;			
RUSHING			ATT		YDS		AVG		LG	TD	RUSHING		ATT		YDS		/G	L	G	TD
M. Gordon			18		54		3.0		21	0	C. Anderson		20		81	4	1.1	1		0
B. Oliver			4		10		2.5		6	0	J. Charles		10		40		1.0	1		0
											T. Siemian		6		19		3.2		8	1
TOTAL			22		64		2.9		21	0	TOTAL		36		140	3	3.9	1	8	1
						TKD/										TKD/				
PASSING		ATT	CMP	YD		YD	TD	LG	IN	Rtg.	PASSING	ATT	CMP	YD		YD	TD	LG	IN	Rtg.
P. Rivers		33	22	19		1/7	3	38	1	99.6	T. Siemian	28	17	21		4/38	2	44	1	94.2
TOTAL		33	22	19	12	1/7	3	38	1	99.6	TOTAL	28	17	21	9 4	4/38	2	44	1	94.2
PASS RECEIVIN	G					DS	A۱	/G	LG	TD	PASS RECEIVING			N	10	YDS		AVG	LG	TD
Ty. Williams					5	54	10	.8	14	0	D. Thomas				5	67		13.4	29	0
K. Allen					5	35	7	.0	9	1	A. Derby				3	34		11.3	13	0
M. Gordon					5	25	5	.0	11	1	E. Sanders				3	26		8.7	20	0
T. Benjamin					3	43	14	.3	38	1	B. Fowler				3	21		7.0	10	2
A. Ekeler					2	18	9	.0	11	0	V. Green				1	44		44.0	44	0
A. Gates					2	17	8	.5	11	0	J. Heuerman				1	20		20.0	20	0
											C. Anderson				1	7		7.0	7	0
TOTAL				2	22	192	8	.7	38	3	TOTAL			2	28	219		12.9	44	2
INTERCEPTIONS	3			NO	YD	S	AVG		LG	TD	INTERCEPTIONS			NO	YDS	s	AVG		LG	TD
A. Phillips				1	,	4	4.0		4	0	B. Roby			1	C)	0.0		0	0
TOTAL				1		4	4.0		0	0	TOTAL			1	0	0	0.0		0	0
PUNTING		NO	YD	S	AVG	N	ET	ТВ	IN20	LG	PUNTING	N	0	YDS	AV	/G	NET	ТВ	IN20	LG
D. Kaser		5	23	30	46.0	3	6.4	0	2	62	R. Dixon		3	144	48.	.0	49.0	0	2	53
TOTAL		5	23	30	46.0	36	6.4	0	2	62	TOTAL		3	144	48.	.0	49.0	0	2	53
PUNT RETURNS	;		N	10	YDS	AV	G	FC	LG	TD	PUNT RETURNS			NO	YDS	ŀ	AVG	FC	LG	TD
T. Benjamin				1	-3	-3.	0	2	-3	0	I. McKenzie			3	48	1	6.0	0	31	0
RETURNS				1	-3	-3.	0	2	0	0	RETURNS			3	48	1	6.0	0	31	0
KICKOFF RETUR	RNS		N	10	YDS	AV	G	FC	LG	TD	KICKOFF RETURNS			NO	YDS	ı	AVG	FC	LG	TD
J. Ross				1	35	35.	0	0	35	0	C. Latimer			1	36	3	36.0	0	36	0
RETURNS				1	35	35.	0	0	35	0	RETURNS			1	36	3	6.0	0	36	0
Los Angeles Ch	argers	;	Own				Орр.			Out	Denver Broncos		Own				Орр.			Out
FUMBLES	Fum	Lost	Rec.	Yds	TD	FF	Rec.	Yds	TD	Bnds		ım Lo:	st Rec.	Yds	TD	FF	Rec.	Yds	s TD	
	0	0	0	0	0	1	0	0	0	0	J. Charles		1 0	0	0	0	0			0
K Toomer		•	•		0	0	1	11	0	0	o. onanoo	•		Ü	Ü	Ü	Ü	`	, ,	Ü
K. Toomer		0	0						•	•										
K. Toomer C. Hayward TOTAL	0	0 0	0 0	0 0	0	1	1	11	0	0	TOTAL	1	1 0	0	0	0	0	(0	0
C. Hayward	0						1					1	1 0	0	0	0	0	() 0	0
C. Hayward	0					1		F	INAL	TEAM	STATISTICS	1	1 0	0	0					
C. Hayward TOTAL	0	0				1	1 CHAR(F GERS	INAL	TEAM NCOS	STATISTICS		1 0	0	0		0 HARG	ERS		NCOS
C. Hayward TOTAL TOTAL FIRST	0	0				1		F GERS 17	INAL	TEAM NCOS	STATISTICS FGs - PATs Had B	locked	1 0	0	0		HARG	ERS 1-0		NCOS 0-0
C. Hayward TOTAL TOTAL FIRST By Rushing	0	0				1		F GERS	INAL	TEAM NCOS	FGs - PATs Had B	locked ge				С	HARG	ERS		NCOS 0-0 49.0
C. Hayward TOTAL TOTAL FIRST By Rushing By Passing By Penalty	0 0	0 NS	0			1	CHAR	F GERS 17 3 12 2	BRO	TEAM NCOS 22 7 14 1	FGs - PATS Had B Net Punting Avera TOTAL RETURN Y No. and Yards	locked ge 'ARDAG Punt Re	E (Not	Includir		С	HARG	1-0 36.4 1		0-0 49.0 48 3-48
C. Hayward TOTAL TOTAL FIRST By Rushing By Passing By Penalty THIRD DOWN	O O O O O O O O O O O O O O O O O O O	O NS	0			1	CHAR (3-12-	F GERS 17 3 12 2 -25%	BRO 8-15	TEAM NCOS 22 7 14 1 5-53%	FGs - PATs Had B Net Punting Avera TOTAL RETURN Y No. and Yards No. and Yards	locked ge ARDAG Punt Re Kickoff	E (Not turns Returns	Includir		С	HARG	1-0 36.4 1 1-3 0-0		0-0 49.0 48 3-48 1-36
C. Hayward TOTAL TOTAL FIRST I By Rushing By Passing By Penalty THIRD DOWN FOURTH DOW	O O O O O O O O O O O O O O O O O O O	O NS	0			1	CHAR (3-12-	F GERS 17 3 12 2 -25% -50%	BRO 8-15	TEAM NCOS 22 7 14 1 5-53% -0-0%	FGs - PATs Had B Net Punting Avera TOTAL RETURN Y No. and Yards No. and Yards No. and Yards	locked ge 'ARDAG Punt Re Kickoff I	E (Not turns Returns tion Re	Includir		С	HARG	1-0 36.4 1 1-3 0-0 1-4		0-0 49.0 48 3-48 1-36 1-0
C. Hayward TOTAL TOTAL FIRST By Rushing By Passing By Penalty THIRD DOWN TOTAL NET YA	O O O O O O O O O O O O O O O O O O O	NS CIENC'	Y ICY	0	0	1	CHAR (3-12-	F GERS 17 3 12 2 -25% -50% 249	BRO 8-15	TEAM NCOS 22 7 14 1 5-53% -0-0% 321	FGs - PATs Had B Net Punting Avera TOTAL RETURN Y No. and Yards No. and Yards No. and Yards PENALTIES Numb	locked ge 'ARDAG Punt Re Kickoff Intercep er and '	E (Not turns Returns tion Re Yards	Includir		С	HARG	1-0 36.4 1 1-3 0-0 1-4 4-40		0-0 49.0 48 3-48 1-36 1-0 3-62
C. Hayward TOTAL TOTAL FIRST By Rushing By Passing By Penalty THIRD DOWN FOURTH DOW TOTAL NET Y Total Offens Average gair	O O O O O O O O O O O O O O O O O O O	ONS CIENC' FICIEN ays (in	Y ICY nc. time	o s thro	0	1	CHAR (3-12-	F 3 12 2 -25% -50% 249 56 4.4	BRO 8-15	TEAM NCOS 22 7 14 1 5-53% -0-0% 321 68 4.7	FGs - PATS Had B Net Punting Avera TOTAL RETURN Y No. and Yards No. and Yards No. and Yards PENALTIES Numb FUMBLES Numb TOUCHDOWNS	locked ge 'ARDAG Punt Re Kickoff Intercep er and '	E (Not turns Returns tion Re Yards	Includir		С	HARG	1-0 36.4 1 1-3 0-0 1-4 4-40 0-0 3		0-0 49.0 48 3-48 1-36 1-0 3-62 1-1
C. Hayward TOTAL TOTAL FIRST By Rushing By Passing By Penalty THIRD DOWN TOTAL NET YA Total Offens Average gain NET YARDS R	O O O O O O O O O O O O O O O O O O O	ONS CIENCY FICIEN ays (in	Y ICY nc. time	o s thro	0	1	CHAR (3-12-	F 3 12 2 -25% -50% 249 56 4.4 64	BRO 8-15	TEAM NCOS 22 7 14 15-53% -0-0% 321 68 4.7 140	FGs - PATs Had B Net Punting Avera TOTAL RETURN Y No. and Yards No. and Yards No. and Yards PENALTIES Numbe FUMBLES Numbe TOUCHDOWNS Rushing	locked ge 'ARDAG Punt Re Kickoff Intercep er and '	E (Not turns Returns tion Re Yards	Includir		С	HARG	1-0 36.4 1 1-3 0-0 1-4 4-40 0-0 3 0		0-0 49.0 48 3-48 1-36 1-0 3-62 1-1 3
C. Hayward TOTAL TOTAL FIRST By Rushing By Passing By Penalty THIRD DOWN FOURTH DOWN TOTAL NET YA TOTAL Offens Average gair NET YARDS R Total Rushir	O O O O O O O O O O O O O O O O O O O	ONS CIENCY FICIEN ays (in	Y ICY nc. time sive play	o s thro	0	1	CHAR (3-12-	F GERS 17 3 12 2 -25% -50% 249 56 4.4 64 22	BRO 8-15	TEAM NCOS 22 7 14 1 5-53% -0-0% 321 68 4.7 140 36	FGs - PATs Had B Net Punting Avera TOTAL RETURN Y No. and Yards No. and Yards No. and Yards PENALTIES Numb FUMBLES Numbe TOUCHDOWNS Rushing Passing	locked ge ARDAG Punt Re Kickoff Intercep er and r and Lo	E (Not turns Returns tion Re Yards ost	Includir		С	HARG	1-0 36.4 1 1-3 0-0 1-4 4-40 0-0 3 0		0-0 49.0 48 3-48 1-36 1-0 3-62 1-1 3
C. Hayward TOTAL TOTAL FIRST By Rushing By Passing By Penalty THIRD DOWN FOURTH DOW TOTAL NET Y Total Offens Average gair NET YARDS R Total Rushin	O O O O O O O O O O O O O O O O O O O	O VIS CIENCY CICIEN ays (ii offens NG ys rushir	Y ICY nc. time sive play	os thro	0 own pas	1	CHAR (3-12-	F 3 12 2 -25% -50% 249 56 4.4 64	BRO 8-15	TEAM NCOS 22 7 14 1 5-53% -0-0% 321 68 4.7 140 36 3.9	FGs - PATS Had B Net Punting Avera TOTAL RETURN Y No. and Yards No. and Yards No. and Yards PENALTIES Numb FUMBLES Numb TOUCHDOWNS Rushing Passing EXTRA POINTS M	locked ge 'ARDAG Punt Re Kickoff I Intercep er and ' r and Lo	E (Not turns Returns tion Re Yards ost	Includir		С	HARG	1-0 36.4 1 1-3 0-0 1-4 4-40 0-0 3 0 3 3-3		0-0 49.0 48 3-48 1-36 1-0 3-62 1-1 3 1 2 3-3
C. Hayward TOTAL TOTAL FIRST By Rushing By Passing By Penalty THIRD DOWN FOURTH DOWN TOTAL NET YA Total Offens Average gair Average gair Tackles for a NET YARDS R NET YARDS P	O O O O O O O O O O O O O O O O O O O	O O O O O O O O O O O O O O O O O O O	Y ICY nc. time sive play	s thro	0 own pas	1 (CHAR (3-12-	FERS 17 3 12 2 -25% -50% 249 56 4.4 64 22 2.9 2-4 185	BRO 8-15	TEAM NCOS 22 7 14 1 5-53% -0-0% 321 68 4.7 140 36 3.9 1-2 181	FGs - PATs Had B Net Punting Avera TOTAL RETURN Y NO. and Yards NO. and Yards NO. and Yards FUMBLES Numbe TOUCHDOWNS Rushing Passing EXTRA POINTS M Kicking Made-A FIELD GOALS Mai	locked ge ARDAG Punt Re Kickoff I ntercep er and Co r and Lo ade-Atte ttempts de-Atter	E (Not turns Returns tion Re Yards ost	Includir		C koffs)	HARG	1-0 36.4 1 1-3 0-0 1-4 4-40 0-0 3 0 3 3-3 3-3 0-1	BRO	0-0 49.0 48 3-48 1-36 1-0 3-62 1-1 3 1 2 3-3 3-3 1-2
C. Hayward TOTAL FIRST By Rushing By Passing By Penalty THIRD DOWN FOURTH DOW TOTAL NET YA Total Offens Average gair NET YARDS R Total Rushin Average gair Tackles for a NET YARDS R Times throw	O O O O O O O O O O O O O O O O O O O	O O O O O O O O O O O O O O O O O O O	Y ICY nc. time sive play	s thro	0 own pas	1 (CHAR (3-12-	F GERS 17 3 12 2 -25% -50% 249 56 4.4 64 22 2.9 2-4 185 1-7	BRO 8-15	TEAM NCOS 22 7 14 16-53% -0-0% 321 68 4.7 140 36 3.9 1-2 181 4-38	FGS - PATS Had B Net Punting Avera TOTAL RETURN Y No. and Yards No. and Yards No. and Yards FUMBLES Numbe TOUCHDOWNS Rushing Passing EXTRA POINTS M Kicking Made-F FIELD GOALS Ma RED ZONE EFFICI	locked ge ARDAG Punt Re Kickoff Intercep er and r and Lo ade-Att ttempts de-Atter ENCY	E (Not turns Returns tion Re Yards ost empts	Includir		C koffs)	HARG	1-0 36.4 1 1-3 0-0 1-4 4-40 0-0 3 0 3 3-3 3-3 0-1	BR0	0-0 49.0 48.3 48 3-48 1-36 1-1 3 3-62 1-1 2 3-3 3-3 1-2 60%
C. Hayward TOTAL TOTAL FIRST By Rushing By Passing By Penalty THIRD DOWN TOTAL NET YA TOTAL Offens Average gair NET YARDS R Total Rushin Average for a Net YARDS P, Times throw Gross yards	DOWN EFFICAN EFFICA	O NS NS NS NS NS NS NG	Y ICY nc. time sive play ber and	s thro	own pas	1 (3-12- 1-2-	F GERS 17 3 12 2 2-25% -50% 249 56 4.4 64 22 2.9 2-4 11-7 192	8-15 0	TEAM NCOS 22 7 14 15-53% -0-0% 321 68 4.7 140 36 3.9 1-2 181 4-38 219	FGs - PATs Had B Net Punting Avera TOTAL RETURN Y No. and Yards No. and Yards No. and Yards PENALTIES Numbe FUNBLES Numbe TOUCHDOWNS Rushing Passing EXTRA POINTS M Kicking Made-A FIELD GOALS Mar RED ZONE EFFICI GOAL TO GO EFFI	locked ge ARDAG Punt Re Kickoff Intercep er and r and Lo ade-Att ttempts de-Atter ENCY	E (Not turns Returns tion Re Yards ost empts	Includir		C koffs)	HARG	1-0 36.4 1 1-3 0-0 1-4 4-40 0-0 3 3 3-3 3-3 0-1 00%	BR0	0-00 49.00 48.3-48 1-36 1-0 3-62 1-1 3 3-3 3-3 3-3 1-2 2-60%
C. Hayward TOTAL TOTAL FIRST I By Rushing By Passing By Penalty THIRD DOWN TOTAL NET YA Total Offens Average gair Average gair Tackles for a NET YARDS P, Times throw Gross yards PASS ATTEMF	O O O O O O O O O O O O O O O O O O O	O NS NS NS NS NS NS NS NG NS NG NG	Y ICY nc. time sive play ber and ost atten	s thro	own pas	1 (3-12- 1-2-	F 3 12 2 25% 56 4.4 64 22 2.9 2-4 18-7 192 -22-1	8-15 0	TEAM NCOS 22 7 14 5-53% -0-0% 321 68 4.7 140 36 3.9 1-2 181 4-38 219 3-17-1	FGs - PATs Had B Net Punting Avera TOTAL RETURN Y No. and Yards No. and Yards No. and Yards PENALTIES Numb FUMBLES Numbe TOUCHDOWNS Rushing Passing EXTRA POINTS M Kicking Made FIELD GOALS Ma RED ZONE EFFICI GOAL TO GO EFFI SAFETIES	locked ge ARDAG Punt Re Kickoff Intercep er and r and Lo ade-Att ttempts de-Atter ENCY	E (Not turns Returns tion Re Yards ost empts	Includir		C koffs)	HARG	ERS 1-0 36.4 1 1-3 0-0 1-4 4-40 0-0 3 3 3-3 3-3 0-1 00% 00%	BR0	0-0 49.0 48.3-48 1-36 1-1 3-62 1-1 3-3-3 3-3 3-3 1-60% 0
C. Hayward TOTAL TOTAL FIRST By Rushing By Passing By Penalty THIRD DOWN TOTAL NET YA TOTAL Offens Average gair NET YARDS R, Times throw Gross yards PASS ATTEMP Avg gain peu KICKOFFS Nur	DOWN EFFIC N EFF RDS ive Pla i per i l loss ASSIN n - ya passi r pass nber-l	O CIENC' CICIENC' CICIENC' CICIENC' CICIENC' CICIENC C	Y ICY nc. time give play ber and cost atten LETIONS (inc.# the disconners)	s thro	own passion to passion	1 (3-12- 1-2-	F GERS 17 3 12 2 2-25% 5-50% 249 56 4.4 64 22 2.9 2-4 185 1-7 1-7 1-7 5-54 4-3-3	8-18 0	TEAM NCOS 22 7 14 15-53% -0-0% 321 68 4.7 140 36 3.9 1-2 181 4-38 219 3-17-1 5-7 5-5-5	FGs - PATs Had B Net Punting Avera TOTAL RETURN Y No. and Yards No. and Yards No. and Yards PENALTIES Numbe FUNBLES Numbe TOUCHDOWNS Rushing Passing EXTRA POINTS M Kicking Made-A FIELD GOALS Mar RED ZONE EFFICI GOAL TO GO EFFI	locked ge ARDAG Punt Re Kickoff Intercep er and ' r and Lo ade-Atte ttempts de-Atter ENCY CIENCY	E (Not turns Returns tion Re Yards ost empts	Includir		C koffs)	HARG	1-0 36.4 1 1-3 0-0 1-4 4-40 0-0 3 3 3-3 3-3 0-1 00%	3-5-2-3	0-0 49.0 48.3-48 1-36 1-0 3-62 1-1 3 1 2 3-3 3-3 3-3 1-2 -60%
C. Hayward TOTAL TOTAL FIRST By Rushing By Passing By Penalty THIRD DOWN FOURTH DOWN TOTAL NET YA Total Offens Average gair NET YARDS R Total Rushin Average gair Tackles for a NET YARDS P, Times throw Gross yards PASS ATTEMF Avg gain per	O O O O O O O O O O O O O O O O O O O	O CIENC' CICIENC' CICIENC' CICIENC' CICIENC' CICIENC C	Y ICY nc. time give play ber and cost atten LETIONS (inc.# the disconners)	s thro	own passion to passion	1 (3-12- 1-2-	F GERS 17 3 12 2 2-25% -50% 249 56 4.4 4.6 4.6 4.2 2.9 2-4 185 1-7 192 -22-1 5.4	8-18 0	TEAM NCOS 22 7 14 16-53% -0-0% 321 68 4.7 140 36 3.9 1-2 181 4-38 219 3-17-1 5.7	FGS - PATS Had B Net Punting Avera TOTAL RETURN Y No. and Yards No. and Yards No. and Yards FUMBLES Numbe TOUCHDOWNS Rushing Passing EXTRA POINTS M Kicking Made-f FIELD GOALS Mar RED ZONE EFFICI GOAL TO GO EFFI SAFETIES FINAL SCORE	locked ge ARDAG Punt Re Kickoff Intercep er and ' r and Lo ade-Atte ttempts de-Atter ENCY CIENCY	E (Not turns Returns tion Re Yards ost empts	Includir		C koffs)	HARG	ERS 1-0 36.4 1 1-3 0-0 1-4 4-40 0-0 3 3 3-3 3-3 0-1 00% 00% 0 21	3-5-2-3	0-0 49.0 48.3-48 1-36 1-1 3-62 1-1 3-3 3-3 3-3 3-3 1-2 60% 0 24

	BRONCOS DEFENSIVE STATISTICS																
(Press Box Totals)																	
PLAYER	UT	Α	TT	S-YDS	I-YDS	PD	FF	FR	PLAYER	UT	Α	TT	S-YDS	I-YDS	PD	FF	FF
B. Marshall	5	3	8	0-0	0-0	0	0	0	S. Harris	0	2	2	0-0	0-0	0	0	(
D. Stewart	5	1	6	0-0	0-0	0	0	0	S. Barrett	1	0	1	1-7	0-0	0	0	(
J. Simmons	3	3	6	0-0	0-0	0	0	0	C. Harris Jr.	1	0	1	0-0	0-0	1	0	(
A. Gotsis	5	0	5	0-0	0-0	0	0	0	C. Nelson	1	0	1	0-0	0-0	0	0	(
B. Roby	3	2	5	0-0	1-0	2	0	0	A. Talib	1	0	1	0-0	0-0	0	0	(
V. Miller	4	0	4	0-0	0-0	0	0	0	W. Parks	1	0	1	0-0	0-0	0	0	(
T. Davis	1	2	3	0-0	0-0	0	0	0	T. Jarrett	0	1	1	0-0	0-0	1	0	(
D. Peko Sr.	2	0	2	0-0	0-0	0	0	0	TEAM TOTALS	34	15	49	1-7	1-0	3	0	
D. Wolfe	1	1	2	0-0	0-0	0	0	0									





Denver 42, Dallas 17

Sunday, Sept. 17, 2017 • 2:25 p.m. MDT • Sports Authority Field at Mile High • Denver

WEATHER: Partly Cloudy, 72°, Wind SW 5 mph • **TIME:** 4:15 • **ATTENDANCE:** 76,919

The Denver Broncos improved to 2-0 and extended their win streak over the Dallas Cowboys to six games after earning a 42-17 victory in front of 76,919 fans at Sports Authority Field at Mile High.

The Broncos' offense accounted for 35 points through a balanced attack. Defensively, Denver contained the Cowboys' rushers to 40 yards, including just eight yards on nine carries by the NFL's reigning rushing leader Ezekiel Elliott.

Broncos quarterback Trevor Siemian completed 22-of-32 passes (68.8%) for 231 yards and tied a career high with four touchdown passes. Running back C.J. Anderson recorded his sixth career 100-yard rushing performance, totaling 118 yards on 25 carries (4.7 avg.) with one touchdown while adding a receiving score.

Denver forced a Dallas three-and-out on the first possession of the game and the Broncos' offense responded by driving 78 yards on eight plays, capped by a 10-yard touchdown pass from Siemian to wide receiver Emmanuel Sanders.

Shortly after kicker Brandon McManus missed a 49-yard field goal for Denver, the game was suspended for just over an hour due to inclement weather

Following the delay, the Cowboys strip-sacked Siemian on third down deep in Denver territory and took over on the Broncos' 3-vard line.

Dallas quarterback Dak Prescott found wide receiver Dez Bryant in the end zone to tie the game up at 7-7.

On the ensuing drive, McManus connected on a 50-yard attempt but a Cowboys penalty gave the Broncos first down on Dallas' 17-yard line. Siemian found Anderson for a 16-yard touchdown pass to put Denver up 14-7.

After a turnover on downs by Dallas, Siemian threw his second touchdown pass to Sanders—from six yards out—to give Denver a 21-7 lead.

Dallas kicker Dan Bailey booted a 56-yard field goal for Dallas to make the score 21-10 at the half.

Denver took charge of the game with a pair of touchdowns in the third quarter to go up 35-10.

The first drive took 15 plays and nearly a half quarter before a 2-yard touchdown pass from Siemian to tight end Virgil Green. The second took just two plays—capped by a 23-yard scoring run from Anderson—following an interception by cornerback Chris Harris Jr.

The Cowboys cut the lead to 35-17 on a 28-yard touchdown pass from Prescott to tight end Jason Witten early in the fourth quarter, but linebacker Von Miller (2 sacks) and the Denver defense didn't allow Dallas to get any closer.

The Broncos put an exclamation on the win with a 103-yard interception return by cornerback Aqib Talib with less than one minute remaining to give the home team the 42-17 win.

OFFICIALS:

Referee — Brad Allen (122); Umpire — Fred Bryan (11); Head Linesman — Jim Mello (48); Line Judge — Brian Bolinger (40); Side Judge — Jabir Walker (26); Field Judge — Tom Hill (97); Back Judge — Shawn Hochuli (83); Replay — Jim Lapetina

DENVER BRONCOS

OFFE	NSF		- DEFEN	ISF -	
WR	88	D. Thomas	DE	95	D. Wolfe
LT	72	G. Bolles	NT	94	D. Peko Sr.
LG	76	M. Garcia	DE	99	A. Gotsis
C	61	M. Paradis	SLB	48	S. Barrett
RG	65	R. Leary	WLB	58	V. Miller
RT	75	M. Watson	ILB	54	B. Marshall
TE	85	V. Green	ILB	51	T. Davis
WR	10	E. Sanders	LCB	21	A. Talib
RB	22	C. Anderson	RCB	25	C. Harris Jr.
QB	13	T. Siemian	CB	29	B. Roby
WR	16	B. Fowler	SS	31	J. Simmons

BRONCOS SUBSTITUTIONS: K 8 B.McManus, P 9 R.Dixon, WR 14 C.Latimer, S 20 J.Carter, S 26 D.Stewart, RB 28 J.Charles, FB 32 A.Janovich, RB 33 D.Henderson, S 34 W.Parks, CB 37 L.Doss, LS 42 C.Kreiter, ILB 50 Z.Anderson, ILB 52 C.Nelson, DE 57 D.Walker, G/C 60 C.McGovern, T 71 D.Stephenson, G 73 A.Barbre, TE 82 J.Heuerman, TE 83 A.Derby, WR 84 I.McKenzie, DT 90 K.Peko, OLB 91 K.Edebali, DE 96 S.Harris. DID NOT PLAY: QB 17 B.Osweiler. IMACTIVE: QB 12 P.Lynch, RB 23 D.Booker, CB 27 B.Langley, G 77 B.Turner, NT 78 A.Rubin, WR 87 J.Taylor, DE 92 Z.Kerr.

DALLAS COWBOYS

UEEE	MCE		DEEEN	IQF_	
WR	88	D. Bryant	DT	96	M. Collins
LT	77	T. Smith	DT	55	S. Paea
LG	79	C. Green	DE	90	D. Lawrence
C	72	T. Frederick	DE	93	B. Mayowa
RG	70	Z. Martin	MLB	54	J. Smith
RT	71	L. Collins	WLB	50	S. Lee
TE	82	J. Witten	CB	24	N. Carroll
WR	11	C. Beasley	CB	30	A. Brown
WR	83	T. Williams	CB	33	C. Awuzie
QB	4	D. Prescott	SS	38	J. Heath
RB	21	E. Elliot	FS	31	B. Jones
	WR LT LG C RG RT TE WR WR	WR 88 LT 77 LG 79 C 72 RG 70 RT 71 TE 82 WR 11 WR 83 QB 4	WR 11 C. Beasley WR 83 T. Williams QB 4 D. Prescott	WR 88 D. Bryant DT LT 77 T. Smith DT LG 79 C. Green DE C 72 T. Frederick DE RG 70 Z. Martin MLB RT 71 L. Collins WLB TE 82 J. Witten CB WR 11 C. Beasley CB WR 83 T. Williams CB QB 4 D. Prescott SS	WR 88 D. Bryant DT 96 LT 77 T. Smith DT 55 LG 79 C. Green DE 90 C 72 T. Frederick DE 93 RG 70 Z. Martin MLB 54 RT 71 L. Collins WLB 50 TE 82 J. Witten CB 24 WR 11 C. Beasley CB 30 WR 83 T. Williams CB 33 QB 4 D. Prescott SS 38

COWBOYS SUBSTITUTIONS: K 5 D.Bailey, P 6 C.Jones, WR 10 R.Switzer, WR 19 B.Butler, S 25 X.Woods, CB 27 J.Lewis, S 35 K.Frazier, FB 41 K.Smith, RB 45 R.Smith, LB 51 K.Wilber, OLB 52 K.Durant, LB 57 D.Wilson, C 73 J.Looney, T 75 B.Bell, TE 84 J.Hanna, WR 85 N.Brown, TE 87 G.Swaim, LS 91 L.Ladouceur, DT 92 B.Price, DE 97 T.Charlton, DL 98 T.Crawford, DE 99 C.Tapper. DID NOT PLAY: QB 17 K.Moore, RB 46 A.Morris. INACTIVE: QB 7 C.Rush, RB 20 D.McFadden, CB 23 B.Benwikere, CB 32 O.Scandrick, LB 56 J.Elliott, LB 59 A.Hitchens, G 64 J.Cooper.

			1	2	3	4	OT.	TOTAL	FIELD GOALS (mad	e () & mi	ssed)
VISITOR	Dallas Co	wboys	0	10	0	7	0	17	D. Bailey (56)		
HOME	Denver Br	oncos	7	14	14	7	0	42	B. McManus 49WF	}	
T	04	Clock	DI AV DI	CODIDTIO	M (Foder D	nint) (Dui	- I-f-\			SCO	ORE
Team	Qtr	Time	PLAT DE	:SURIPTIO	IN (Extra P	UIIIL) (Driv	e iiio)			Visitor	Home
BRONCOS	1	9:25	E.Sanders	10 yd. pas	s from T.Siei	mian (B.Mcl	Manus kick	(8-78, 3:45)		0	7
COWBOYS	2	12:39	D.Bryant 3	3 yd. pass f	rom D.Presc	ott (D.Bailey	kick) (2-3	, 0:46)		7	7
BRONCOS	2	5:54	C.Anderso	on 16 yd. pa	ss from T.Si	emian (B.M	cManus kid	ck) (14-81, 6:45	5)	7	14
BRONCOS	2	1:38	E.Sanders	6 yd. pass	from T.Siem	ian (B.McM	anus kick)	(8-51, 2:42)		7	21
COWBOYS	2	0:02	D.Bailey 5	6 yd. Field	Goal (8-37, 1	1:36)	,			10	21
BRONCOS	3	7:56	V.Green 2	yd. pass fr	om T.Siemia	n (B.McMar	us kick) (1	5-75, 7:04)		10	28
BRONCOS	3	6:14	C.Anderso	on 23 yd. ru	n (B.McMan	us kick) (2-	23, 0:14)			10	35
COWBOYS	4	14:24	J.Witten 2	28 yd. pass	from D.Preso	cott (D.Baile	y kick) (6-3	39, 2:35)		17	35
BRONCOS	4	0:53	A Talih 10	3 vd interc	eption return	(R McMan	us kick)			17	42



										Ces Bro										
			n	ollog	Cowb	01/0	FIN	IAL IN	IDIVID	UAL STATISTIC	CS			Dony	or Dror	2000				
				allas											er Bror					
RUSHING			ATT		YDS	AVG		LG	TD	RUSHING			ATT	,	YDS	AVG		LO		TD
D. Prescott			3		24	8.0		11	0	C. Anderson			20		81	4.1		18		0
E. Elliot			9		8	0.9		5	0	J. Charles			10		40	4.0		12		0
R. Smith			2		8	4.0		8	0	T. Siemian			6		19	3.2	2	8	3	1
TOTAL			14		40	2.9		11	0	TOTAL			36		140	3.9)	18	8	1
						KD/										KD/				
PASSING		ATT	CMP	YD		YD TD	LG		Rtg.	PASSING	AT		CMP	YD			ΓD	LG	IN	Rtg.
D. Prescott		50	30	23		10 2	28		68.6	T. Siemian	3		22	23			4	27	1	116.0
TOTAL		50	30	23	18 2/	10 2	28	2	68.6	TOTAL	3	2	22	23	1 2/	29	4	27	1	116.0
PASS RECEIV	ING			N	0 Y	DS	AVG	LG	TD	PASS RECEIVING				1	10	YDS	A	VG	LG	TD
J. Witten				1	0	97	9.7	28	1	D. Thomas					6	71	1	1.8	27	0
D. Bryant					7	59	8.4	15	1	E. Sanders					6	62	1	0.3	25	2
C. Beasley					4	33	8.3	10	0	C. Anderson					3	36	1	2.0	16	1
T. Williams					4	17	4.3	6	0	C. Latimer					2	22	1	1.0	13	0
E. Elliot					4	14	3.5	9	0	V. Green					2	11		5.5	9	1
B. Butler					1	18	18.0	18	0	J. Heuerman					1	15	1	5.0	15	0
										B. Fowler					1	8		8.0	8	0
										J. Charles					1	6		6.0	6	0
TOTAL				3	30 2	38	7.9	28	2	TOTAL				- 1	22	231	1	0.5	27	4
INTERCEPTIO	NS			NO	YDS	A	/G	LG	TD	INTERCEPTIONS				NO	YDS		AVG		LG	TD
C. Jones				1	25	25	5.0	25	0	A. Talib				1	103		03.0		103	1
TOTAL				1	25	25	i.0	25	0	C. Harris TOTAL				1 2	23 126		23.0 63.0		23 103	0 1
		NO	VE									NO								
PUNTING		NO	YD		AVG	NET	TE			PUNTING		NO		YDS	AVG		IET	TB	IN20	
C. Jones		5	24		49.8	41.8	1			R. Dixon		3		129	43.0		6.7	0	1	
TOTAL		5	24	19	49.8	41.8	1	2	62	TOTAL		3		129	43.0	31	6.7	0	1	48
PUNT RETUR	NS		ı	10	YDS	AVG	FC	LG	TD	PUNT RETURNS				NO	YDS	AV	G	FC	LG	t TD
R. Switzer				1	19	19.0	0	19	0	I. McKenzie				2	20	10	.0	0	20	0
RETURNS				1	19	19.0	0	19	0	RETURNS				2	20	10.	.0	0	20	0
KICKOFF RET	URNS		ı	10	YDS	AVG	FC	LG	TD	KICKOFF RETURN	S			NO	YDS	AV	G	FC	LG	TD.
										C. Latimer				1	25	25	.0	0	25	5 0
RETURNS				0	0	0.0	0	0	0	RETURNS				1	25	25.	.0	0	25	5 0
Dallas Cowbo	ıys		0wn			0p	ıp.		Out	Denver Broncos		()wn			(Opp.			Out
FUMBLES	Fum	Lost	Rec.	Yds	TD	FF Re	c. Y	ds TD	Bnds	FUMBLES	Fum	Lost	Rec.	Yds	TD	FF	Rec.	Yds	TD	Bnds
J. Heath	0	0	0	0	0	1	0	0 0	0	C. Latimer	1	0	1	0	0	0	0	0	C	0
D. Lawrence	0	0	0	0	0	1	0	0 0	0	T. Siemian	1	1	0	0	0	0	0	0	C	0
M. Collins	0	0	0	0	0	0	1	6 0								•				
TOTAL	0	0	0	0	0	2	1	6 0		TOTAL 1 STATISTICS	2	1	1	0	0	0	0	0	C	0
										1 STATISTICS										
TOTAL FIDO	T DOW	NO				CO	WBOY		ONCOS	FO- DAT- H-d	District	a.				CC)WBO		BRO	NCOS
TOTAL FIRST By Rushin		NS						6 1	26 11	FGs - PATs Had Net Punting Ave		d)-0 1.8		0-0 36.7
By Passing								2	12	TOTAL RETURN		AGE (Not I	ncludir	na Kicko	ffs)		44		146
By Penalty	,							3	3	No. and Yards	s Punt	Retur	ns		.9	,	1-	19		2-20
THIRD DOW							14-219		5-60%	No. and Yards)-0		1-25
FOURTH DO'TOTAL NET			ICY			2	5-40°. 26		0-0-0% 380	No. and Yards PENALTIES Num				urns				25 69		2-126 8-61
Total Offer			nc time	s thro	wn nass	ina)		6	73	FUMBLES Numb			us)-0		2-1
Average ga	ain per	offens			···· paoc	9/		1	5.2	TOUCHDOWNS	, o. aa						•	2		- 6
NET YARDS								0	178	Rushing								0		1
Total Rush Average ga			na nlav				1 2.	4	39 4.6	Passing Interceptions								2		4 1
Tackles fo				vards			1-		3-6	EXTRA POINTS I	Made-A	Attem	nts				2	2-2		6-6
NET YARDS	PASSII	NG		-			22		202	Kicking Made-			pto					2-2		6-6
Times thro			ost atter	npting	to pass		2-1		2-29	FIELD GOALS M	lade-At	tempt	S					1-1		0-1
Gross yard PASS ATTEN	as pass	ing	ETIONS	ПЛР	INTER	EDTEN	23 50.20	8	231	RED ZONE EFFIC							1-3-33			100% 100%
Avg gain p							-50-30 4.		32-22-1 5.9	GOAL TO GO EFI SAFETIES	TUIEIN	υſ					1-2-50)% 0	ა-პ-	100%
KICKOFFS N	umber-	In End	d Zone-⊺			''	4-4-	3	7-7-7	FINAL SCORE								17		42
PUNTS Num		d Aver	age				5-49.		3-43.0	TIME OF POSSE	SSION						26:	10		33:50
Had Block	еа							0	0	1										

							,		T								
							(1	Press B	ox Totals)								
PLAYER	UT	Α	TT	S-YDS	I-YDS	PD	FF	FR	PLAYER	UT	Α	TT	S-YDS	I-YDS	PD	FF	FR
B. Marshall	6	1	7	0-0	0-0	0	0	0	B. Roby	2	0	2	0-0	0-0	1	0	0
S. Barrett	4	3	7	0-0	0-0	0	0	0	D. Wolfe	1	1	2	0-0	0-0	0	0	0
C. Harris Jr.	6	0	6	0-0	1-23	2	0	0	A. Talib	1	0	1	0-0	1-103	3	0	0
J. Simmons	4	2	6	0-0	0-0	0	0	0	D. Peko Sr.	1	0	1	0-0	0-0	0	0	0
W. Parks	4	0	4	0-0	0-0	0	0	0	C. Nelson	1	0	1	0-0	0-0	0	0	0
A. Gotsis	2	2	4	0-0	0-0	0	0	0	S. Harris	0	1	1	0-0	0-0	0	0	0
D. Stewart	3	0	3	0-0	0-0	0	0	0	K. Edebali	0	1	1	0-0	0-0	0	0	0
V. Miller	2	0	2	2-10	0-0	1	0	0	TEAM TOTALS	37	11	48	2-10	2-126	7	0	0





Buffalo 26, Denver 16

Sunday, Sept. 24, 2017 • 1 p.m. EDT • New Era Field • Orchard Park, N.Y.

WEATHER: Sunny, 83°, Wind W 5 mph • TIME: 3:03 • ATTENDANCE: 68,865

The Denver Broncos suffered their first loss of the season, falling 26-16 to the Buffalo Bills in their initial road test of the year.

A pair of turnovers combined with their inefficiency in the red zone (1-of-3) prevented the Broncos from starting 3-0 for the third consecutive season.

Buffalo, which outscored Denver 13-3 in the second half, was paced by kicker Steven Hauschka's four field goals, including two conversions from 50-plus yards.

The Broncos' defense contained the Bills' rushers to just 75 yards and posted four sacks, but quarterback Tyrod Taylor had an efficient outing, completing 20-of-26 passes (77.0%) for 213 yards with two touchdowns.

The Broncos got on the scoreboard first on their third drive of the afternoon, taking a 3-0 lead following a 38-yard field goal from kicker Brandon McManus.

Buffalo got a break on its next drive as Taylor's third-down pass into the end zone deflected off wide receiver Zay Jones and landed in the arms of wide receiver Andre Holmes, making the score 7-3.

Denver mounted its longest drive of the game on the next possession, covering 79 yards in just three plays. Running back Jamaal Charles finished the sequence with a 12-yard scoring run—his first touchdown with the Broncos—to give Denver a 10-7 lead

McManus' 35-yard field goal with 42 seconds remaining in the half put the Broncos back on top, but Hauschka nailed a 55-yarder for the Bills with one second remaining to knot the game up at 13-13 entering the half.

Denver took its fourth and final lead of the game after McManus converted a 28-yard field goal on the Broncos' first possession of the second half.

On Buffalo's ensuing drive, Taylor threw a 6-yard touchdown to tight end Charles Clay to reclaim the lead for the Bills, 20-16. The scoring drive took just four plays and 1:27 as Taylor completed all three of his passes.

A failed take punt attempt by Denver late in the third quarter gave Buffalo good field position but the Broncos' defense responded by moving the Bills out of field goal range and forcing a punt.

Siemian threw the second of his two interceptions on Denver's next possession, ending a promising drive that was deep inside Bills' territory.

Buffalo capitalized off the takeaway by opening a 26-16 lead with Hauschka's 27-yard field goal. The drive—assisted by a 15-yard unsportsmanlike conduct penalty on linebacker Von Miller—took 7:30 and covered 16 plays.

Denver's comeback effort ended with a turnover on downs inside Bills territory with less than two minutes remaining.

OFFICIALS:

Referee — Carl Cheffers (51); Umpire — Clay Martin (19); Head Linesman — Thomas Symonette (100); Line Judge — Kent Payne (79); Side Judge — Brad Freeman (88); Field Judge — Mearl Robinson (31); Back Judge — Jim Quirk (5); Replay —Charles Stewart

DENVER BRONCOS

OFFE	NSE		DEFEN	ISE-	
		D. Thomas			D. Wolfe
LT	72	G. Bolles	NT	94	D. Peko Sr.
LG	76	M. Garcia	DE	99	A. Gotsis
C	61	M. Paradis	SLB	48	S. Barrett
RG	65	R. Leary	WLB	58	V. Miller
RT	75	M. Watson	ILB	51	T. Davis
TE	85	V. Green	ILB	54	B. Marshall
WR	10	E. Sanders	LCB	21	A. Talib
QB	13	T. Siemian	RCB	25	C. Harris Jr.
RB	22	C. Anderson	FS	26	D. Stewart
TE	83	A. Derby	SS	31	J. Simmons

BRONCOS SUBSTITUTIONS: K 8 B.McManus, P 9 R.Dixon, WR 14 C.Latimer, WR 16 B.Fowler, S 20 J.Carter,RB 28 J.Charles, CB 29 B.Roby, FB 32 A.Janovich, RB 33 D.Henderson, S 34W.Parks, CB 37 L.Doss, LS 42 C.Kreiter, ILB 50 Z.Anderson, ILB 52 C.Nelson, DE 57 D.Walker, G/C 60 C.McGovern, G 73 A.Barbre, TE 82 J.Heuerman, WR 84 I.McKenzie, OLB 91 K.Edebali, DE 92 Z.Kerr, DE 96 S.Harris. DID NOT PLAY: QB 17 B.Osweiler, T 71 D. Stephenson. INACTIVE: QB 12 P.Lynch, RB 23 D.Booker, CB 27 B.Langley, G 77 B.Turner, NT 78 A.Rubin, WR 87 J.Taylor, DT 90 K.Peko.

BUFFALO BILLS

OFFE	NSF		DEFEN	ISF-	
		J. Matthews		-	S. Lawson
LI	73	D. Dawkins	LDT	95	K. Williams
LG	64	R. Incognito	RDT	91	C. Thornton
C	70	E. Wood	RDE	55	J. Hughes
RG	76	J. Miller	SLB	57	L. Alexander
RT	79	J. Mills	MLB	52	P. Brown
TE	85	C. Clay	WLB	50	R. Humber
WR	11	Z. Jones	LCB	27	T. White
QB	5	T. Taylor	RCB	28	E. Gaines
RB	25	L. McCoy	SS	23	M. Hyde
FB	42	P. DiMarco	FS	21	J. Poyer

BILLS SUBSTITUTIONS: K 4 S.Hauschka, P 6 C.Schmidt, WR 13 K.Clay, QB 14 J.Webb, WR 15 B.Tate,WR 18 A.Holmes, DB 20 S.Wright, DB 24 L.Johnson, RB 26 T.Jones, DB 29 R. Blanton, DB 33 C.Anderson, FB 35 M.Tolbert, LB 40 T.Vallejo, LB 44 D.Lacey, LB 44 E.Yarbrough, DE 56 R.Davis, LB 58 M.Milano, T 68 C.McDermott, LS 69 R.Ferguson, G 72 R.Groy, TE 82 L.Thomas, TE 84 N.O'Leary, DT 92 A.Washington. DID NOT PLAY: QB 2 N.Peterman. INACTIVE: RB 22 J.Banyard, G 62 V.Ducasse, T 77 C.Glenn, TE 88 K.Lee, DE 94 J.Worthy, DT 98 D.Coleman, DT 99 M.Dareus.

			1	2	3	4	OT.	TOTAL	Τ	FIELD GOALS (m	nade () & mi	ssed)
VISITOR	Denver B	roncos	3	10	3	0	0	16		B. McManus (3)	8) (35) (28)	
HOME	Buffalo Bi	ills	0	13	7	6	0	26		S. Hauschka (4	9) (55) (53) (2	27)
Team	Qtr	Clock	DI AV DI	ESCRIPTIO	M (Evtro D	oint\ (Driv	io Info)				SCO	DRE
Team	ŲII	Time	PLAT DI	esunir i iui	N (EXIIA P	טווונ) (טווע	e iiiiu)				Visitor	Home
BRONCOS	3 1	0:49	B.McMan	us 38 yd. Fie	ld Goal (12-	53, 5:03)					3	0
BILLS	2	11:41	A.Holmes	2 yd. pass f	rom T.Taylo	r (S.Hausch	nka kick) (1	0-74, 4:08)			3	7
BRONCOS	3 2	10:26	J.Charles	12 yd. run (E	3.McManus	kick) (3-79	, 1:15)				10	7
BILLS	2	2:51	S.Hausch	ka 49 yd. Fie	ld Goal (5-1	, 1:55)					10	10
BRONCOS	3 2	0:42	B.McMan	us 35 yd. Fie	ld Goal (9-5	8, 2:09)					13	10
BILLS	2	0:01	S.Hausch	ka 55 yd. Fie	ld Goal (5-3	8, 0:41)					13	13
BRONCOS	3	7:47	B.McMan	us 28 yd. Fie	Id Goal (10-	49, 4:58)					16	13
BILLS	3	6:20	C.Clay 6	/d. pass from	T.Taylor (S	.Hauschka	kick) (4-69	, 1:27)			16	20
BILLS	4	13:52	S.Hausch	ka 53 yd. Fie	ld Goal (4	3, 1:37)					16	23
BILLS	4	3:14	S.Hausch	ka 27 vd. Fie	ld Goal (16-	53, 7:30)					16	26

										γ								
							FINA	AL IN	DIVID	UAL STATISTI	CS							
				Buffal	lo Bills	3							Denve	er Bron	icos			
RUSHING			ATT		YDS	AVG		LG	TD	RUSHING		AT	r 1	/DS	AVG		LG	TD
M. Tolbert			11		41	3.7		10	0	J. Charles		9	9	56	6.2		19	1
L. McCoy			14		21	1.5		7	0	C. Anderson			В	36	4.5		32	0
T. Taylor			8		13	1.6		7	0	T. Siemian		;	3	12	4.0		7	0
										I. McKenzie			1	4	4.0		4	0
										A. Janovich			1	2	2.0		2	0
TOTAL								40		D. Henderson				1	1.0		1	0
TOTAL			33		75	2.3		10	0	TOTAL		2:	3	111	4.8		32	1
						(D/									(D/			
PASSING		ATT	CMP	YDS			LG	IN	Rtg.	PASSING	A1				D TI		IN	Rtg.
T. Taylor		26	20	213			31	2	126.0	T. Siemian		10 2			/4 (2	58.2
TOTAL		26	20	213	4/1	6 0	31	2	126.0	TOTAL	4	10 2	4 259	9 3	/4 (0 29	2	58.2
PASS RECEIV	ING			NO	YD	S	AVG	LG	TD	PASS RECEIVING	ì		N	10	YDS	AVG	LG	TD
L. McCoy				7		8	6.9	15	0	E. Sanders				7	75	10.7	29	0
C. Clay				6		9	6.5	10	1	D. Thomas				6	98	16.3	29	0
J. Matthews				3		1	20.3	28	0	B. Fowler				4	55	13.8	20	0
A. Holmes				2		6	3.0	4	1	V. Green				3	18	6.0	14	0
N. O'Leary				1		1	31.0	31	0	C. Anderson				2	7	3.5	5	0
K. Clay				1	2	8	28.0	28	0	A. Derby				1	5	5.0	5	0
TOTAL				20	21	•	10.7	31	2	J. Charles TOTAL			,	1 24	1 259	1.0 10.8	1 29	0
				20	21	o .	10.7	31	2						209	10.0	29	0
INTERCEPTIO	NS		ı	10	YDS		/G	LG	TD	INTERCEPTIONS			NO	YDS	Α	VG	LG	TD
T. White				1	14		1.0	14	0									
A. Gaines				1	1		1.0	1	0	T0741								
TOTAL				1	15	- '	'.5	15	0	TOTAL			0	0		0.0	0	0
PUNTING		NO	YD	S	AVG	NET	TB	IN20	LG	PUNTING		NO	YDS	AVG	NE	т тв	IN20	LG
C. Schmidt		5	22		45.2	38.8	1	2	58	R. Dixon		3	125	41.7	28.		0	
TOTAL		5	22	6	45.2	41.8	1	2	58	TOTAL		3	125	41.7	28.	.3 1	0	45
PUNT RETURI	NS		N	0 '	YDS	AVG	FC	LG	TD	PUNT RETURNS			NO	YDS	AVG	FC FC	LG	TD
B. Tate				2	20	10.0	0	17	0	I. McKenzie			1	16	16.0) 3	16	0
RETURNS				2	20	10.0	0	17	0	RETURNS			1	16	16.0) 3	16	0
KICKOFF RET	URNS		N	0 '	YDS	AVG	FC	LG	TD	KICKOFF RETURI	NS		NO	YDS	AVG	i FC	LG	TD
B. Tate				2	41	20.5	0	23	0	C. Latimer			3	81	27.0	0	36	0
M. Tolbert				0	0	0.0	1	0	0									
RETURNS				2	41	20.5	1	23	0	RETURNS			3	81	27.0) 0	36	0
Buffalo Bills			Own			01	ıp.		Out	Denver Broncos		Own			0	pp.		Out
FUMBLES	Fum	Lost	Rec.	Yds	TD	FF Re		TD	Bnds	FUMBLES	Fum	Lost Rec	. Yds	TD		lec. Yo	ls TD	Bnds
TOTAL	0	0	0	0	0	2	1 6	0	0	TOTAL	2	1	1 0	0	0	0	0 0	0
							F	INAL	TEAN	1 STATISTICS								
							BILLS	BRC	NCOS							BILLS	BRO	NCOS
TOTAL FIRST	T DOW	NS					16		21	FGs - PATs Had	Blocke	ed				0-0		0-0
By Rushin							4		7	Net Punting Ave	erage	ACE (No.	الممانية	a Viele	ffo)	38.0		28.3
By Passing By Penalty]						11 1		10 4	TOTAL RETURN	i YAKD Is Piint	Returns	Includin	ig Kicko	IIS)	35 2-20		16 1-16
THIRD DOW	N EFFI					6-	16-38%		4-43%	No. and Yard	ls Kicko	off Return				2-41		3-81
FOURTH DO			ICY				0-0-0% 272	0	-2-0% 366	No. and Yard PENALTIES Nui			eturns			2-15 8-69		0-0 10-79
Total Offer			nc. times	throw	n passi	na)	63		66	FUMBLES Num						0-09		0-0
Average ga	ain per	offens				37	4.3		5.5	TOUCHDOWNS						2		1
NET YARDS Total Rush							75 33		111 23	Rushing Passing						1 2		0 4
Average ga			ng play				2.3		4.8	Interceptions	6					0		2
Tackles for	r a İoss	-numl		ards			3-10		1-3	EXTRA POINTS	Made-					2-2		1-1
NET YARDS Times thro			net attam	ntina t	to nace		197 4-16		255 3-4	Kicking Made FIELD GOALS N						2-2 4-4		1-1 3-3
Gross yard	is pass	ing					213		259	RED ZONE EFFI					2	-3-67%	1-3	د-د %33-
PASS ATTEM	/IPTS-C	OMPL					26-20-0	4	0-24-2	GOAL TO GO E						-3-67%		0-0%
Avg gain p KICKOFFS No							6.6 7-5-3		5.9 5-2-2	SAFETIES FINAL SCORE						0 26		0 16
PUNTS Num				ouoIID	cnou		5-45.2		3-41.7	TIME OF POSSI	ESSION	l				30:26		29:34
Had Block			-				0		0									

					D	HON	JUO L	LI LI	ISIVE STATI	01100							
							(1	Press B	ox Totals)								
PLAYER	UT	Α	TT	S-YDS	I-YDS	PD	FF	FR	PLAYER	UT	Α	TT	S-YDS	I-YDS	PD	FF	FR
T. Davis	9	1	10	1-2	0-0	0	0	0	D. Wolfe	2	1	3	0-0	0-0	0	0	0
B. Marshall	8	2	10	1-2	0-0	0	0	0	D. Peko Sr.	1	2	3	0-0	0-0	0	0	0
D. Stewart	6	1	7	0-0	0-0	0	0	0	S. Barrett	2	0	2	0-0	0-0	0	0	0
V. Miller	6	0	6	1-7	0-0	0	0	0	A. Talib	2	0	2	0-0	0-0	1	0	0
J. Simmons	4	1	5	0-0	0-0	0	0	0	S. Harris	1	1	2	1-5	0-0	0	0	0
B. Roby	3	1	4	0-0	0-0	1	0	0	W. Parks	1	0	1	0-0	0-0	0	0	0
C. Harris Jr.	3	0	3	0-0	0-0	0	0	0	Z. Kerr	0	1	1	0-0	0-0	0	0	0
A. Gotsis	2	1	3	0-0	0-0	1	0	0	TEAM TOTALS	50	12	62	4-16	0-0	3	0	0





Denver 16, Oakland 10

Sunday, Oct. 1, 2017 • 2:25 p.m. MDT • Sports Authority Field at Mile High • Denver

WEATHER: Mostly Cloudy, 72°, Wind E 7 mph • TIME: 2:58 • ATTENDANCE: 76,909

The Denver Broncos improved to 3-1 on the season and 2-0 in the AFC West heading into their bye week after defeating the Oakland Raiders 16-10 at Sports Authority Field at Mile High.

Safety Justin Simmons sealed the victory for Denver by intercepting a pass deep in Broncos territory with 1:53 remaining.

The Broncos' defense held the Raiders to 24 rushing yards on 15 attempts, including just 12 yards on nine carries by five-time Pro Bowl running back Marshawn Lynch.

Denver's ground game was the highlight of its offense as running backs C.J. Anderson (20-95) and Jamaal Charles (5-33) helped the Broncos rack up 143 yards rushing on the afternoon.

The Broncos scored first for the fourth consecutive game as quarterback Trevor Siemian (16-of-26, 179 yds., 1 TD) launched a pass for tight end A.J. Derby, who made an acrobatic catch for a 22-yard touchdown.

Derby finished the game with four receptions for a career-high 75 yards (18.8 avg.) to lead all players on the day.

Denver's first-quarter scoring was capped off by a 28-yard field goal by Kicker Brandon McManus for a 10-0 lead.

The Raiders' offense finally broke through in the second quarter when quarterback Derek Carr led a 99-yard scoring drive topped off by a 64-yard touchdown pass to wide receiver Johnny Holton to close within 10-7 at halftime.

Denver responded in the third quarter with back-to-back field goals on its first two possessions with McManus connecting from 36 and 46 yards.

On the Raiders' ensuing drive, Carr was sacked by defensive end Shelby Harris and left the game with a back injury.

After the sack of Carr on third down, Oakland punter Marquette King attempted a fake punt rush but was stopped short of the first down, turning over the ball on the Raiders' 15-yard line.

Denver wasn't able to capitalize on the turnover on downs as McManus' 29-yard field goal attempt hit off the left upright.

After four consecutive second-half possessions netted negative yardage for Oakland, E.J. Manuel replaced the injured Carr at quarterback and quickly gave the visitors a spark on offense.

Manuel led the Raiders on a 73-yard field goal drive capped by a 38-yard kick by Giogrio Tavecchio to pull within one score, 16-10.

After a three-and-out by Denver, Oakland got the ball back on its own 42-yard line with 2:30 remaining.

Manuel drove Oakland past midfield, but on second-and-15 from Denver's 41-yard line, his pass intended for wide receiver Amari Cooper was intercepted by Simmons at the Broncos' 8-yard line.

The Broncos held the Raiders to a combined 2-of-15 (13.3%) on third and fourth down while limiting the visitors to just 254 yards of total offense.

OFFICIALS:

Referee — John Parry (132); Umpire — Mark Pellis (131); Head Linesman — Michael Spanier (90); Line Judge — Jeff Seeman (45); Side Judge — Keith Washington (7); Field Judge — David Meslow (118); Back Judge — Perry Paganelli (46); Replay —James Oldham

DENVER BRONCOS

OFFE	NSF		DEFEN	ISF-	
				-	
WR	88	D. Thomas	DE	95	D. Wolfe
LT	72	G. Bolles	NT	94	D. Peko Sr.
LG	76	M. Garcia	DE	99	A. Gotsis
C	61	M. Paradis	SLB	48	S. Barrett
RG	65	R. Leary	WLB	58	V. Miller
RT	75	M. Watson	ILB	54	B. Marshall
TE	85	V. Green	ILB	51	T. Davis
WR	10	E. Sanders	LCB	21	A. Talib
RB	22	C. Anderson	RCB	25	C. Harris Jr.
QB	13	T. Siemian	SS	31	J. Simmons
TE	82	J. Heuerman	FS	26	D. Stewart

BRONCOS SUBSTITUTIONS: K 8 B.McManus, P 9 R.Dixon, WR 16 B.Fowler, S 20 J.Carter, RB 23 D.Booker,CB 27 B.Langley, RB 28 J.Charles, CB 29 B.Roby, FB 32 A.Janovich, S 34W.Parks, LS 42 C.Kreiter, ILB 50 Z.Anderson, ILB 52 C.Nelson, DE 57D.Walker, G/C 60 C.McGovern, T 71 D.Stephenson, G 73 A.Barbre, NT 78 A.Rubin, TE 83 A.Derby, WR 84 I.McKenzie, WR 87 J.Taylor, OLB 91 K.Edebali, DE 96 S.Harris. DID NOT PLAY: QB 17 B.Osweiler. INACTIVE: QB 12 P.Lynch, WR 14 C.Latimer, RB 33 D.Henderson, CB 37 L.Doss, G 77 B.Turner, DT 90 K.Peko, DE 92 Z.Kerr.

OAKLAND RAIDERS

OFFE	NSE		DEFEN	ISE-	
WR	10	S. Roberts	DE	97	M. Edwards
LT	72	D. Penn	DT	94	E. Vanderdoes
LG	70	K. Osemele	NT	78	J. Ellis
C	61	R. Hudson	DE	52	K. Mack
RG	66	G. Jackson	SLB	51	B. Irvin
RT	73	M. Newhouse	MLB	55	M. Lee
TE	87	J. Cook	WLB	57	C. James
TE	86	L. Smith	LCB	29	D. Amerson
WR	89	A. Cooper	RCB	38	T. Carrie
QB	4	D. Carr	FS	27	R. Nelson
RB	24	M. Lynch	SS	42	K. Joseph

RAIDERS SUBSTITUTIONS: K 2 G.Tavecchio, QB 3 E.Manuel, P 7 M.King, WR 16 J.Holton, CB 21 S.Smith, CB 23 D.McDonald, S 26 S.Luani, RB 30 J.Richard, CB 32 A.Hamilton, RB 33 D.Washington, S 41 E.Harris, LB-DE 47 J.Cowser, FB 49 J.Olawale, LB 50 N.Morrow, LB 56 X.Woodson-Luster, LB 58 T.Adams, LS 59 J.Condo, G/T 74 V.Alexander, G/C 76 J.Feliciano, WR 84 C.Patterson, TE 88 C.Walford, DT 90 T.Hester, DE 95 J.Ward, DT 96 D.Autry. INACTIVE: WR 15 M.Crabtree, QB 18 C.Cook, CB 22 G.Conley, DB 39 K.McGill, T 69 J.Ware, T 71 D.Sharpe, DT 75 D.Latham.

			1	2	3	4	OT.	TOTAL	FIELD GOALS (mad	de () & mi	ssed)
VISITOR	Oakland F	Raiders	0	7	0	3	0	10	G. Tavecchio (38)		
HOME	Denver Br	oncos	10	0	6	0	0	16	B. McManus (28)	(36) (46) 2	9LU
Team	Qtr	Clock Time	PLAY DE	SCRIPTIO	N (Extra Po	oint) (Driv	e Info)			SC(Visitor	ORE Home
BRONCOS	S 1	8:11	A.Derby 2	2 yd. pass fi	rom T.Siemia	an (B.McMa	anus kick)	(7-88, 3:17)		0	7
BRONCOS	3 1	1:09	B.McManu	ıs 28 yd. Fie	eld Goal (8-7	9, 4:08)	,	,		0	10
RAIDERS	2	3:36	J.Holton 6	4 yd. pass f	rom D.Carr	(G.Tavecchi	o kick) (5-	99, 2:23)		7	10
BRONCOS	3	9:40	B.McManu	ıs 36 yd. Fie	eld Goal (6-5	5, 3:08)	, ,			7	13
BRONCOS	3	5:06	B.McManu	ıs 46 yd. Fie	eld Goal (5-3	, 2:07)				7	16
RAIDERS	4	5:23	G.Tavecch	io 38 vd. Fie	eld Goal (9-7	3. 3:07)				10	16

Light 1								F122		BUSIE										
Manual M			,)okla-	od Dat	dore		FINA	L IN	DIVID	UAL STATISTIC	S		Done	or Dec-	1000				
A. Lynch 9				Jakiar	ia Kai	aers								Denv	er Bron	icos				
Refuse Part	RUSHING																			TE
Mashington	M. Lynch																			(
Religion	J. Richard						3.5			0	J. Charles							16	6	
	D. Washington		1	l	4		4.0		4	0	D. Booker		3		14	4.7	,	5	5	
M. Might 1	C. Patterson		1	I	2		2.0		2	0	T. Siemian		4		1	0.3	;	4	ļ	
The color The	J. Olawale		1	l	2		2.0		2	0										
Marsing AIT CMP VIS	M. King		1	l	-3		-3.0		-3	0										
MASSING	TOTAL		15	5	24		1.6		7	0	TOTAL		32		143	4.5	i	40)	
Carr																				
Manuel 17			CMP	YD	S	YD	TD	LG		Rtg.	PASSING		CMP			/D T	D	LG	IN	Rtg
No	D. Carr		10	14	13 2	2/12				100.0	T. Siemian	26	16	17	9 4/	24	1	29	0	94.
ASS RECEVING	E. Manuel	17	11	10)6	1/7	0	28	1	57.5										
Patterson	TOTAL	35	21	24	19 3	3/19	1	64	0	79.3	TOTAL	26	16	17	9 4/2	24	1	29	0	94.
Roberts	PASS RECEIVING			N										ı						T
	C. Patterson				6	33		5.5	11	0	A. Derby				4	75	1	8.8	29	
Smith	S. Roberts				4	49	1	2.3	22	0	E. Sanders				4	27		6.8	15	
Clawale	J. Cook				3	46	1	5.3	28	0	C. Anderson				4	17		4.3	8	
Clawale	L. Smith				2	15		7.5	11	0	B. Fowler				2	35	1	7.5	18	
Cooper 2	J. Olawale																			
Helton 1 64 640 64 1 1 20 20 0 0 0 0 0 0 0															1					
Richard	J. Holton																	-	• • •	,
NTERCEPTIONS																				
NTERCEPTIONS	TOTAL			,							TOTAL				16	179	1	1.2	29	1
Digitar Digi																				TO
VINTINIC NO YDS AVG NET TB INZO LG PUNTING NO YDS AVG NET TB INZO	INTERIOEI FIONO			NO		0	AVC	•	Lu											(
Matrice Matr	TOTAL			0		0	0.0)	0	0	TOTAL			1	0		0.0		0	(
Total 6 306 51.0 44.7 0 2 58 Total 6 271 45.2 43.8 0 3	PUNTING	NO	Υ	DS	AVG	N	IET	TB	IN20	LG	PUNTING	NC)	YDS	AVG	N	ET	ТВ	IN20	LO
No	M. King	6	3	306	51.0	4	4.7	0	2	58	R. Dixon	6	6	271	45.2	43	3.8	0	3	53
Richard	TOTAL	6	3	306	51.0	4	4.7	0	2	58	TOTAL	6	ì	271	45.2	43	3.8	0	3	53
RETURNS 2	PUNT RETURNS			NO	YDS	AV	G	FC	LG	TD	PUNT RETURNS			NO	YDS	AV	G	FC	LG	TE
COUNTIES NO YDS AV6 FC LG TD KICKOFF RETURNS NO YDS AV6 FC LG	J. Richard			2	8	4.	.0	1	5	0	I. McKenzie			5	38	7.	.6	0	29	(
Patterson 2	RETURNS			2	8	4.	.0	1	5	0	RETURNS			5	38	7.	6	0	29	(
Refliciano	KICKOFF RETURN	S		NO	YDS	AV	G	FC	LG	TD	KICKOFF RETURNS	S		NO	YDS	AV	G	FC	LG	TI
Action Color Col	C. Patterson			2	70	35	.0	0	49	0	 McKenzie 			1	12	12.	.0	0	12	(
Company Comp	J. Feliciano			1	15	15	.0	0	15	0										
Fumbles	RETURNS			3	85	28.	.3	0	49	0	RETURNS			1	12	12.	.0	0	12	(
I. McKenzie 2	Oakland Raiders		Own				Орр			Out	Denver Broncos		0wn			(Opp.			Ou
Final Flam Final Flam Fl	FUMBLES FI	ım Lost	Rec.	Yds	TD	FF	Rec.	Yds	TD	Bnds	FUMBLES F	Fum Lost	Rec.	Yds	TD	FF I	Rec.	Yds	TD	Bnds
RAIDERS BRONCOS RAIDERS BRONCOS SPAIDERS BRONCOS SPAIDERS BRONCOS SPAIDERS SPAI											I. McKenzie	2 0	1	0	0	0	0	0	0	
RAIDERS BRONCOS TOTAL FIRST DOWNS TOTAL RETURN YARDAGE (Not Including Kickoffs) TOTAL RETURN YARDAGE (Not Including Kickoffs	TOTAL	0 0	0	0	0	0	0	0	0	0	TOTAL	2 0	1	0	0	0	0	0	0	
FGS - PATS Had Blocked O-0								F	INAL	TEAN	I STATISTICS									
By Rushing							RA	IDERS	BRO	NCOS						R	AIDEI	RS	BRO	NCOS
By Rushing	TOTAL FIRST DO	WNS						11		16	FGs - PATs Had I	Blocked					0	-0		0-0
By Penalty	By Rushing										Net Punting Aver	age					44			43.8
THINED DOWN EFFICIENCY											TOTAL RETURN	YARDAGE	(Not	Includi	ng Kicko	ffs)				3
OURTH DOWN EFFICIENCY O-3-0% O-0-0% O-0-		FIGURES	·\/				0.44		F 3.											5-3
TOTAL NET YARDS 254 298 PENALTIES Number and Yards 7-75 6-10																				1-1
Total Offensive Plays (inc. times thrown passing) 53 62 Average gain per offensive play 4.8 4.8 MET YARDS RUSHING 24 143 Rushing 0 Total Rushing Plays 15 32 Passing 1 Average gain per rushing play 1.6 4.5 Tackles for a loss-number and yards 2-6 4-5 MET YARDS PASSING 230 155 MET YARDS PASSING 230 155 Times thrown - yards lost attempting to pass 3-19 4-24 Gross yards passing 249 179 GROSS PASSING 3-21 26-16-0 Avg gain per pass play (inc.# thrown passing) 6.1 5.2 CIKOFFS Number-In End Zone-Touchbacks 3-2-2 5-4-2 UNITS Number and Average 6-51.0 6-45.2 FUMBLES Number and Lost 0-0 Aushing 0 Passing 1 EXTRA POINTS Made-Attempts 1-1 1 Skicking Made-Attempts 1-1 3 RED ZONE EFFICIENCY 0-0-0% 0-4-0 SAFETIES 0 FINAL SCORE 10 TIME OF POSSESSION 27:03 32:00 Total Rushing 0-0 Passing 1 EXTRA POINTS Made-Attempts 1-1 1 SKICKING Made-Attempts 1-1 1 Total Rushing 0-0 Passing 1 EXTRA POINTS Made-Attempts 1-1 1 Total Rushing 0-1 Total Rushing 0-1 Passing 1 EXTRA POINTS Made-Attempts 1-1 1 Total Rushing 0-1 EXTRA POINTS Made-Attempts 1-1 1 Total Rushing 0-1 Passing 1-1 1 EXTRA POINTS Made-Attempts 1-1 1 Total Rushing 0-1 Average gain per responsible 1-1 Total Rushing 0-1 Total Rushing 0-1 Total Rushing 0-1 Passing 1-1 EXTRA POINTS Made-Attempts 1-1 Total Rushing 0-1 Passing 1-1 Passing 1-1 EXTRA POINTS Made-Attempts 1-1 Total Rushing 0-1 Total Rushing 0-1 Total Rushing 0-1 Total Rushing 0-1 Total			NO Y				U		U					ıuıIIS						1- 6-4
Average gain per offensive play			inc. tim	es thro	wn nas	sina)														2-
VET YARDS RUSHING					pac	J9/						aa E0					·			_
Average gain per rushing play 1.6 4.5 EXTRA PŎINTS Made-Attempts 1-1 1 1 1 1 1 1 1 1	NET YARDS RUS	SHING		-				24		143	Rushing							0		
Tackles for a loss-number and yards 2-6 4-5 Kicking Made-Attempts 1-1 1 1 1 1 1 1 3 HET YARDS PASSING 230 155 FIELD GOALS Made-Attempts 1-1 3 Times thrown - yards lost attempting to pass 3-19 4-24 RED ZONE EFFICIENCY 0-0-0% 0-2-0 Gross yards passing 249 179 GOAL TO GO EFFICIENCY 0-0-0% 0-2-0 PASS ATTEMPTS-COMPLETIONS-HAD INTERCEPTED 35-21-1 26-16-0 SAFETIES 0 Avg gain per pass play (inc.# thrown passing) 6.1 5.2 FINAL SCORE 10 ICKOFFS Number-In End Zone-Touchbacks 3-2-2 5-4-2 TIME OF POSSESSION 27:03 32: PUNTS Number and Average 6-51.0 6-45.2 TIME OF POSSESSION 27:03 32:																				
SET YARDS PASSING 230 155 TILLED GÖALS Made-Attempts 1-1 3													mpts							1-
Times thrown - yards lost attempting to pass 3-19 4-24 Gross yards passing 249 179 GOAL TO GO EFFICIENCY 0-0-0% 0-2-0 GOAL TO			per and	ı yards									nte							1- 3-
Gross yards passing 249 179 GOAL TO GO EFFICIENCY 0-0-0% 0-2-0 PASS ATTEMPTS-COMPLETIONS-HAD INTERCEPTED 35-21-1 26-16-0 SAFETIES 0 Avg gain per pass play (inc.# thrown passing) (IGKOFFS Number-In End Zone-Touchbacks 3-2-2 5-4-2 FINAL SCORE 10 CICKOFFS Number and Average 6-51.0 6-45.2 TIME OF POSSESSION 27:03 32:			nst atte	mnting	ı to nac	S							μιο						Λ	
PASS ATTEMPTS-COMPLETIONS-HAD INTERCEPTED 35-21-1 26-16-0 Avg gain per pass play (inc.# thrown passing) 6.1 5.2 FINAL SCORE 10 (IKCOFFS Number-In End Zone-Touchbacks 3-2-2 5-4-2 TIME OF POSSESSION 27:03 32: PUNTS Number and Average 6-51.0 6-45.2	Gross vards n	yarus I Assina	voi ailt	unhmil	, to pas	J														
Avg gain per pass play (inc.# thrown passing) 6.1 5.2 FINAL SCORE 10 KICKOFFS Number-In End Zone-Touchbacks 3-2-2 5-4-2 PUNTS Number and Average 6-51.0 6-45.2 FINAL SCORE 10 TIME OF POSSESSION 27:03 32:	PASS ATTEMPTS	S-COMP	LETION	S-HAD	INTER	CEPTF	D 3	5-21-1	26			.5121101					5 0 0		0-	(0-2
KICKOFFS Number-In End Zone-Touchbacks 3-2-2 5-4-2 TIME OF POSSESSION 27:03 32: PUNTS Number and Average 6-51.0 6-45.2	Avg gain per p	ass play	(inc.#	thrown	passin		_ 50				FINAL SCORE									16
	KICKOFFS Numb	er-In En	d Zone-					3-2-2		5-4-2		SSION							(32:57
Had Riocked () ()		and Avei	rage				((
···	Had Blocked							0		0	I									

							- /	Drace D	ox Totals)								
		_					•		,								
PLAYER	UT	Α	TT	S-YDS	I-YDS	PD	FF	FR	PLAYER	UT	Α	TT	S-YDS	I-YDS	PD	FF	FF
D. Stewart	5	2	7	0-0	0-0	0	0	0	S. Barrett	2	0	2	0-0	0-0	0	0	(
B. Marshall	3	3	6	0-0	0-0	0	0	0	D. Peko Sr.	1	1	2	0-0	0-0	0	0	
W. Parks	5	0	5	0-0	0-0	1	0	0	T. Davis	1	1	2	0-0	0-0	0	0	
C. Harris Jr.	4	2	6	0-0	0-0	0	0	0	S. Harris	1	0	1	1-4	0-0	0	0	
A. Talib	3	1	4	0-0	0-0	0	0	0	J. Simmons	1	0	1	0-0	1-0	2	0	
D. Wolfe	2	1	3	1-8	0-0	0	0	0	A. Gotsis	1	0	1	0-0	0-0	0	0	
V. Miller	2	0	2	1-7	0-0	0	0	0	J. Taylor	1	0	1	0-0	0-0	0	0	
B. Roby	2	0	2	0-0	0-0	1	0	0	TEAM TOTALS	33	11	44	3-19	1-0	5	0	





New York 23, Denver 10

Sunday, Oct. 15, 2017 • 6:30 p.m. MDT • Sports Authority Field at Mile High • Denver

WEATHER: Clear, 61°, Wind NE 4 mph • TIME: 6:30 • ATTENDANCE: 76,721

The Denver Broncos fell to the New York Giants, 23-10, in their first home loss of the season at Sports Authority Field at Mile High in front of 76.721 fans.

Offensively, three turnovers and ineffective red zone execution (1-for-4) prevented the Broncos from coming back. New York's defense was able to shut down Denver's third-ranked run game, forcing quarterback Trevor Siemian to attempt 50 passes (29-of-50) for 376 yards with one touchdown and two interceptions—one returned by the Giants for a score.

After a three-and-out by Denver to start the game, New York was able to finish off a 13-play drive with kicker Aldrick Rosas booting a 25-yard field goal. The score represented the first points surrendered by the Broncos in the first quarter all season.

On the Broncos' final drive of the first quarter, Siemian led the offense to the Giants' 16-yard line but kicker Brandon McManus' potential equalizer from 35 yards out missed wide right.

New York capitalized off the Denver miscue and drove 75 yards on seven plays, capping the possession with a 5-yard touchdown pass from quarterback Eli Manning to rookie tight end Evan Engram.

During the drive, Manning converted a crucial 3rd-and-10 in Giants territory. On the next play, running back Orleans Darkwa broke loose for a 47-yard run—the longest rush allowed by Denver on the year—to set up New York for the score and a 10-0 lead.

Darkwa finished with 21 carries for 117 yards to mark the first 100-yard rushing performance against the Broncos in nearly a year.

On the ensuing drive, Siemian's pass intended for wide receiver Demaryius Thomas at the Giants' 14-yard line was intercepted by Giants safety Landon Collins to end the Denver scoring threat.

Denver forced a punt on the Giant's next series and was finally able to get on the scoreboard with a 28-yard field goal by McManus to close within 10-3.

With a minute remaining in the first half, Siemian's third down pass intended for wide receiver Bennie Fowler was intercepted by Giants cornerback Janoris Jenkins and returned 43 yards for a touchdown.

The Giants tacked on another field goal early in the third quarter to go up 20-3 on the home team.

Attempting to pull within two scores, Denver drove into Giants territory and attempted a 53-yard field goal that was blocked by New York defensive end Kerry Winn.

Denver's best chance to come back came midway through the fourth quarter, but a failed conversion on 4th-and-goal from the 1-yard line allowed the Giants to protect their 20-3 lead.

The Broncos finally found the end zone on a 13-yard pass from Siemian to tight end Jeff Heuerman to pull within 20-10 with four minutes remaining but the Giants put the game away with a field goal with less than 30 seconds remaining.

OFFICIALS:

Referee — Bill Vinovich (52); Umpire — Bruce Stritesky (102); Head Linesman — Phil McKinnely (110); Line Judge — Mark Perlman (9); Side Judge — Gary Cavaletto 60); Field Judge — Rick Patterson (15); Back Judge — Greg Meyer (78); Replay — Louis Nazzaro

DENVER BRONCOS

OFFE	NCE		DEFEN	ICE-	
OIIL	NOL		DELLE	IOL	
WR	88	D. Thomas	DE	95	D. Wolfe
WR	16	B. Fowler	NT	94	D. Peko Sr.
LT	72	G. Bolles	DE	99	A. Gotsis
LG	76	M. Garcia	SLB	48	S. Barrett
C	61	M. Paradis	WLB	58	V. Miller
RG	65	R. Leary	ILB	54	B. Marshall
RT	75	M. Watson	ILB	51	T. Davis
TE	85	V. Green	LCB	21	A. Talib
WR	10	E. Sanders	RCB	25	C. Harris Jr.
RB	22	C. Anderson	SS	31	J. Simmons
QB	13	T. Siemian	FS	26	D. Stewart

BRONCOS SUBSTITUTIONS: K 8 B.McManus, P 9 R.Dixon, QB 17 B.Osweiler, S 20 J.Carter, RB 23 D.Booker, CB 27 B.Langley, RB 28 J.Charles, CB 29 B.Roby, FB 32 A.Janovich, S 34 W.Parks, LS 42 C.Kreiter, ILB 50 Z.Anderson, ILB 52 C.Nelson, DE 57 D.Walker, G/C 60 C.McGovern, G 73 A.Barbre, G 77 B.Turner, NT 78 A.Rubin, TE 82 J.Heuerman, TE 83 A.Derby, WR 84 I.McKenzie, WR 87 Taylor, OLB 91 K.Edebali, DE 96 S.Harris. INACTIVE: QB 12 P.Lynch, WR 14 C.Latimer, RB 33 D. Henderson, CB 37 L.Doss, T 71 D.Stephenson, DT 90 K.Peko, DE 92 Z.Kerr.

NEW YORK GIANTS

OFFE	NSF		- DEFEN	ISF-	
-		R. Lewis		-	J. Pierre-Paul
LT	74	E. Flowers	LDT	98	D. Harrison
LG	77	J. Jerry	RDT	94	D. Tomlinson
C	69	B. Jones	RDE	72	K. Wynn
RG	76	D. Fluker	MLB	93	B. Goodson
RT	67	J. Pugh	WLB	57	K. Robinson
TE	85	R. Ellison	CB	24	E. Apple
TE	88	E. Engram	SS	21	L. Collins
QB	10	E. Manning	FS	27	D. Thompson
RB	26	O. Darkwa	CB	20	J. Jenkins
WR	12	T. King	CB	37	R. Cockrell

GIANTS SUBSTITUTIONS: K 2 A.Rosas, P 9 B.Wing, WR 19 T.Rudolph, RB 22 W.Gallman, CB 23M.Hunter, S 29 N.Berhe, S 33 A.Adams, RB 34 S.Vereen, CB 38 D.Deayon, LB46 C.Munson, LS 51 Z.DeOssie, LB 58 C.Grant, LB 59 D.Kennard, T 63 C.Wheeler, TE 81 M.LaCosse, WR 84 E.Eagan, TE 89 J.Adams, DE 91 A.Moss, DE 95 N.Capi, DT 96 J.Bromley, DT 99 R.Thomas. DID NOT PLAY: QB 3 G.Smith, T 68 B.Hart, G 75 J.Halapio. INACTIVE: QB 5 D.Webb, RB 28 P.Perkins, LB 52 J.Casillas, DE 54 O.Vernon, C 70 W.Richburg, DE 78 R.Okwara, WR 87 S.Shepard.

		1	2	3	4	OT	TOTAL	FIELD GOALS (made () & missed)
VISITOR	New York Giants	3	14	3	3	0	23	A. Rosas (25) (51) 49B (40)
HOME	Denver Broncos	0	3	0	7	0	10	B. McManus 35WR (28) 53B
T	Clock	DLAY D	COODIDIIO	N (5 1 - D	ains) (Duine			SCORE

Toom	Oto	Clock	DLAV DECEDITION (Fisher Point) (Drive Infe)	SU	UKE
Team	Qtr	Time	PLAY DESCRIPTION (Extra Point) (Drive Info)	Visitor	Home
GIANTS	1	6:54	A.Rosas 25 yd. Field Goal (13-69, 7:02)	3	0
GIANTS	2	12:30	E.Engram 5 yd. pass from E.Manning (A.Rosas kick) (7-75, 3:23)	10	0
BRONCOS	2	4:21	B.McManus 28 yd. Field Goal (9-70, 3:06)	10	3
GIANTS	2	0:48	J.Jenkins 43 yd. interception return (A.Rosas kick)	17	3
GIANTS	3	8:08	A.Rosas 51 yd. Field Goal (6-30, 2:45)	20	3
BRONCOS	4	4:00	J.Heuerman 13 yd. pass from T.Siemian (B.McManus kick) (7-58, 2:03)	20	10
GIANTS	4	0:27	A.Rosas 40 yd. Field Goal (7-19, 3:40)	23	10

							FINA	AL IN	DIVID	JAL STATISTIC	S							
			New \	ork G	iants								Denve	er Bron	icos			
RUSHING		AT		YDS		AVG		LG	TD	RUSHING		ATT	Υ	'DS	AVG	ı	.G	TD
O. Darkwa W. Gallman			!1 9	117 27		5.6 3.0		47 8	0	J. Charles C. Anderson		5 9		19 17	3.8 1.9		6	(
S. Vereen			1	4		4.0		4	0	T. Siemian		1		9	9.0		9	(
E. Manning			1	0		0.0		0	0	D. Booker		1		2	2.0		2	(
ŭ										B. Osweiler		1		-1	-1.0		-1	(
TOTAL		3	2	148		4.6		47	0	TOTAL		17		46	2.7		9	(
					TKD/									TH	(D/			
PASSING	ATT	CM		DS	YD	TD	LG	IN	Rtg.	PASSING	ATT	CMP	YDS		/D TI		IN	Rtg
E. Manning	19	1	1 1	28	3/10	1	26	0	95.9	T. Siemian	50	29	376				2	71.8
TOTAL	19	1		28	3/10	1	26	0	95.9	B. Osweiler TOTAL	4 54	2 31	18 39 4			9 1 40	0 2	62.5 71 .1
	19	- '									34	31						
PASS RECEIVING			1		YDS		lVG	LG	TD	PASS RECEIVING			N		YDS	AVG	LG	TI
E. Engram				5 2	82 5		6.4	26 7	1 0	D. Thomas				0 5	133	13.3	40 33	(
W. Gallman R. Lewis				1	5 15		2.5 5.0	15	0	E. Sanders D. Booker				4	76 78	15.2 19.5	29	(
O. Darkwa				1	13		3.0	13	0	J. Taylor				3	26	8.7	11	ì
T. King				1	7		7.0	7	0	B. Fowler				3	21	7.0	9	ì
J. Adams				1	6		6.0	6	0	J. Heuerman				2	24	12.0	13	
					-		-		-	V. Green				1	24	24.0	24	(
										A. Derby				1	10	10.0	10	
										J. Charles				1	2	2.0	2	(
										I. McKenzie				1	0	0.0	0	(
TOTAL				11	128	1	1.6	26	1	TOTAL			3	11	394	12.7	40	
INTERCEPTIONS			NO	YE	os	AVG	ì	LG	TD	INTERCEPTIONS			NO	YDS	Α	VG	LG	TE
J. Jenkins			1		43	43.0		43	1									
L. Collins			1 2		21 64	21.0		21 43	0	TOTAL			0	0				
TOTAL			2		04	32.0	,	43	1	TOTAL			U	U		0.0		(
PUNTING	NO		YDS	AVG		NET	TB	IN20	LG	PUNTING	N		YDS	AVG			IN20	
B. Wing	6		299	49.8		6.0	0	2	62	R. Dixon		3	153	51.0			0	
TOTAL	6		299	49.8	4	6.0	0	2	62	TOTAL		3	153	51.0	44.	3 0	0	55
PUNT RETURNS			NO	YDS	AV	/G	FC	LG	TD	PUNT RETURNS			NO	YDS	AVG	FC.	LG	TD
E. Eagan			1	20	20	.0	2	20	0	I. McKenzie			3	17	5.7		10	
DETUDUO										B. Langley			1	6	6.0		6	
RETURNS			1	20	20	.U	2	20	0	RETURNS			4	23	5.8	1	10	0
KICKOFF RETURNS	3		NO	YDS	AV	G	FC	LG	TD	KICKOFF RETURNS	S		NO	YDS	AVG		LG	
RETURNS			0	0	0.	.0	0	_	0	B. Langley RETURNS			2 2	75 75	37.5 37.5		47 47	
Now York Cianto		Own				Onn			Out	Danuar Prances		Own			0	nn		Out
New York Giants FUMBLES Fu	m Lost	Rec.	Yds	TD	FF	Opp. Rec.		TD	Bnds	Denver Broncos FUMBLES F	Fum Los	t Rec.	Yds	TD		pp. ec. Yd	e TN	Bnds
E. Manning	1 0	1		0	0	0			0	I. McKenzie	1 (0	0	0		0 0	
J. Jenkins	0 0	0		0	1	0			0	T. Siemian	1 (0	0	0		0 0	
J. Pierre-Paul	0 0	0	0	0	1	0	0	0	0	D. Thomas	1	0	0	0	0	0	0 0	C
E. Apple	0 0	0		0	0	1			0									
TOTAL	1 0	1	-5	0	2	1	0	0	0	TOTAL	3	1 2	0	0	0	0	0 0	0
							F	INAL	. TEAN	I STATISTICS								
						G	IANTS	BRO	ONCOS						(GIANTS	BRO	NCOS
TOTAL FIRST DO	WNS						12		20	FGs - PATs Had I	Blocked					1-0		1-0
By Rushing	-						4		4	Net Punting Aver	age					46.0		44.3
By Passing							8		14	TOTAL RETURN	YĂRDAGI		Includin	g Kicko	ffs)	84		23
By Penalty	FIOIENO	.,				4.4	0		2	No. and Yards						1-20		4-2
THIRD DOWN EFF FOURTH DOWN E							4-29%		7-29% 1-2-0%	No. and Yards No. and Yards						0-0 2-64		2-7
TOTAL NET YARD		10 1				U	-0-0% 266		412	PENALTIES Num			turris			5-77		5-4
Total Offensive		nc. tin	nes thr	own pas	ssina)		54		75	FUMBLES Number						1-0		3-
Average gain pe					3,		4.9		5.5	TOUCHDOWNS						2		
NET YARDS RUS							148		46	Rushing						0		
	rlavs	an ele					32		17	Passing						1		
Total Rushing F		na nia	V				4.6		2.7	Interceptions EXTRA POINTS N	Mada A++	mnto				1		1
Total Rushing F Average gain pe	er rushii						2-4		1-2	Kicking Made-						2-2		1- 1-
Total Rushing F Average gain po Tackles for a lo	er rushii ss-num			S			112											
Total Rushing F Average gain po Tackles for a lo NET YARDS PASS	er rushii ss-num SING	ber an	d yard		SS		118 3-10		366 4-28	FIELD GOALS Ma						2-2 3-4		
Total Rushing F Average gain po Tackles for a lo NET YARDS PASS Times thrown - Gross yards pa	er rushii ss-num SING yards l ssing	ber an	d yard emptin	g to pas			3-10 128		4-28 394		ade-Atten				1-		1-4	1-3
Total Rushing F Average gain pot Tackles for a lo NET YARDS PASS Times thrown - Gross yards pa PASS ATTEMPTS	er rushii ss-num SING yards l ssing -COMPI	ber an ost att _ETIOI	d yard: emptin NS-HAI	g to pas	RCEPTE	ED 19	3-10 128 9-11-0	54	4-28 394 4-31-2	FIELD GOALS Ma RED ZONE EFFIC GOAL TO GO EFF	ade-Atten IENCY					3-4 -2-50% 0-1-0%		1-: -25% 2-0%
Total Rushing F Average gain por Tackles for a lo NET YARDS PASS Times thrown - Gross yards pa PASS ATTEMPTS Avg gain per pass	er rushii ss-num SING yards l ssing -COMPI s play (ii	ber an ost att _ETIOI nc.# th	d yard emptin NS-HAI nrown j	g to pas D INTER Dassing)	RCEPTE	ED 19	3-10 128 9-11-0 5.4	54	4-28 394 4-31-2 6.3	FIELD GOALS MA RED ZONE EFFIC GOAL TO GO EFF SAFETIES	ade-Atten IENCY					3-4 -2-50% 0-1-0% 0		1-3 25%- 2-0%
Total Rushing F Average gain pu Tackles for a lo NET YARDS PASS Times thrown - Gross yards pa PASS ATTEMPTS Avg gain per pass KICKOFFS Numbe	er rushii ss-num SING yards l yards l ssing -COMPI s play (ii er-In En	ber an ost att ETIOI oc.# th d Zone	d yard emptin NS-HAI nrown j	g to pas D INTER Dassing)	RCEPTE		3-10 128 9-11-0 5.4 6-6-4	54	4-28 394 4-31-2 6.3 3-2-2	FIELD GOALS MA RED ZONE EFFIC GOAL TO GO EFF SAFETIES FINAL SCORE	ade-Attem IENCY ICIENCY					3-4 -2-50% 0-1-0% 0 23	0-	1-3 25%-25% 2-0% 10
Total Rushing F Average gain por Tackles for a lo NET YARDS PASS Times thrown - Gross yards pa PASS ATTEMPTS Avg gain per pass	er rushii ss-num SING yards l yards l ssing -COMPI s play (ii er-In En	ber an ost att ETIOI oc.# th d Zone	d yard emptin NS-HAI nrown j	g to pas D INTER Dassing)	RCEPTE		3-10 128 9-11-0 5.4	54	4-28 394 4-31-2 6.3	FIELD GOALS MA RED ZONE EFFIC GOAL TO GO EFF SAFETIES	ade-Attem IENCY ICIENCY					3-4 -2-50% 0-1-0% 0	0-	1-3 -25% 2-0% (10 29:24

					В	RONG	COSE	DEFEN	ISIVE STATI	STICS							
							(Press B	ox Totals)								
PLAYER	UT	Α	TT	S-YDS	I-YDS	PD	FF	FR	PLAYER	UT	Α	TT	S-YDS	I-YDS	PD	FF	FR
J. Simmons	11	0	11	0-0	0-0	2	0	0	B. Roby	2	0	2	0-0	0-0	1	0	0
T. Davis	4	5	9	0-0	0-0	0	0	0	C. Nelson	0	2	2	0-0	0-0	0	0	0
D. Peko Sr.	3	4	7	0-0	0-0	0	0	0	C. Harris Jr.	0	2	2	0-0	0-0	0	0	0
D. Stewart	4	2	6	0-0	0-0	0	0	0	A. Gotsis	1	0	1	1-4	0-0	0	0	0
S. Barrett	3	1	4	1-2	0-0	0	0	0	V. Miller	1	0	1	1-4	1-0	0	0	0
B. Marshall	1	3	4	0-0	0-0	0	0	0	D. Walker	1	0	1	0-0	0-0	0	0	0
D. Wolfe	3	0	3	0-0	0-0	0	0	0	TEAM TOTALS	36	20	56	3-10	0-0	4	0	0
S. Harris	2	1	3	0-0	0-0	1	0	0									





L.A. Chargers 21, Denver 0

Sunday, Oct. 22, 2017 • 1:25 p.m. PDT • StubHub Center • Carson, Calif.

WEATHER: Sunny, 90°, Wind W 4 mph • TIME: 2:53 • ATTENDANCE: 25,388

The Denver Broncos were shut out by the Los Angeles Chargers, 21-0, at the StubHub Center to end their 394-game scoring streak.

Playing in Los Angeles for the first time in 23 seasons, the Broncos' scoring streak—the second-longest such streak in NFL history—came to an end in front of 25,388 fans in the Chargers' temporary home stadium.

Denver's offense was powerless throughout the game due to three costly turnovers and a 3-for-14 (21.4%) performance on third downs.

The Chargers were sparked by wide receiver Travis Benjamin, who gave Los Angeles a 7-0 lead with a 65-yard punt return score in the first quarter and sealed the win with a 42-yard touchdown reception in the fourth quarter.

Denver's defense held the Chargers to 242 yards of offense and 3-of-12 (25.0%) on third downs but was unable to produce a takeaway for the second consecutive game.

After receiving the opening kickoff, Denver's first third-down attempt produced a 23-yard pass from quarterback Trevor Siemian to tight end A.J. Derby. The play ended with Derby fumbling and the Chargers recovering inside Broncos territory.

After driving to the Denver 1-yard line, the Chargers were turned away on four consecutive runs to give the ball back to the Broncos.

Denver made one first down before a Riley Dixon punt was caught by Benjamin and returned 65 yards for a touchdown and a 7-0 Chargers lead.

The Chargers boosted their lead midway through the second quarter after a 10-play drive led by quarterback Philip Rivers ended with a 1-vard scoring pass to rookie running back Austin Ekeler.

Denver drove into Los Angeles territory on its next possession, but a sack-fumble by defensive end Chris McCain gave the Chargers the ball back and ended the Broncos' scoring threat.

The Broncos had an opportunity to get back in the game in the third quarter but an 81-yard pass from Siemian to wide receiver Demaryius Thomas was called back due to offensive pass interference.

At the start of the fourth quarter, Siemian led the offense to the Chargers' 31-yard line with another chance to pull within one score, but an interception by cornerback Casey Hayward on 4th-and-6 turned the Broncos away again.

Los Angeles capitalized on the turnover and sealed the game with a 10-play drive capped by a 42-yard touchdown from Rivers to Benjamin.

In the loss, Broncos linebacker Von Miller recorded a pair of sacks to give him 80.5 for his career. He passed Ring of Fame linebacker Karl Mecklenburg for second on the franchise's all-time list and became the second-fastest NFL player ever to reach 80 sacks.

OFFICIALS:

Referee — John Hussey (35); Umpire — Tony Michalek (115); Head Linesman — Ed Walker (123); Line Judge — Ron Marinucci (107); Side Judge — Jimmy Buchanan (86); Field Judge — Allen Baynes (56); Back Judge — Keith Ferguson (61); Replay — Mike Wimmer

DENVER BRONCOS

OFFE	NSE		DEFEN	ISE-	
WR	88	D. Thomas	DE	95	D. Wolfe
TE	82	J. Heuerman	NT	94	D. Peko Sr.
LT	72	MG. Bolles	DE	99	A. Gotsis
LG	76	M. Garcia	SLB	48	S. Barrett
C	61	M. Paradis	WLB	58	V. Miller
RG	65	R. Leary	ILB	51	T. Davis
RT	73	A. Barbre	ILB	54	B. Marshall
TE	85	V. Green	LCB	21	A. Talib
WR	87	J. Taylor	RCB	25	C. Harris Jr.
RB	22	C. Anderson	SS	31	J. Simmons
QB	13	T. Siemian	FS	26	D. Stewart

BRONCOS SUBSTITUTIONS: K 8 B.McManus, P 9 R.Dixon, WR 15 H.Sharp, WR 16 B.Fowler, S 20 J.Carter,RB 23 D.Booker, CB 27 B.Langley, RB 28 J.Charles, CB 29 B.Roby, FB 32A.Janovich, S 34 W.Parks, CB 37 L.Doss, MLB 41 J.Garcia-Williams, LS 42 C.Kreiter, ILB 50 Z.Anderson, DE 57 D.Walker, TE 83 A.Derby, OLB 91 K.Edebali, DE 92 Z.Kerr, DE 96 S.Harris. DID NOT PLAY: QB 17 B.Osweiler, C 55 D.Day, G/C 60 C.McGovern, T 68 E.Wilkinson. INACTIVE: WR 10 E.Sanders, QB 12 P.Lynch, WR 14 C.Latimer, RB 33 D.Henderson, T 71 D.Stephenson, T 75 M.Watson, WR 84 I.McKenzie.

LOS ANGELES CHARGERS

OFFE	NSE		DEFEN	ISF-	
				-	
WR	13	K. Allen	DE	99	J. Bosa
TE	84	S. McGrath	NT	92	B. Mebane
LT	76	R. Okung	DT	93	D. Philon
LG	68	M. Slauson	LE0	54	M. Ingram
C	73	S. Pulley	OTT0	51	K. Emanuel
RG	79	K. Wiggins	MIKE	56	K. Toomer
RT	78	M. Schofield	WILL	50	H. Pullard
TE	86	H. Henry	LCB	26	C. Hayward
WR	16	Ty. Williams	SS	37	J. Addae
QB	17	P. Rivers	FS	33	T. Boston
RB	28	M. Gordon	RCB	24	Tr. Williams

CHARGERS SUBSTITUTIONS: P 8 D.Kaser, K 9 N.Novak, WR-KR 12 T.Benjamin, CB 20 D.King, S 25 R.Jenkins, RB 30 A.Ekeler, S 31 A.Phillips, FB 34 D.Watt, DE 40 C.McCain, CB 43 M.Davis, RB 44 A.Williams, LS 47 M.Windt, LB 48 N.Dzubnar, OLB 49 J.Onwualu, LB 53 J.Keyes, OLB 57 J.Brown, G 66 D.Feeney, T 69 S.Tevi, NT 71 D.Square, WR 81 M.Williams, TE 85 A.Gates, DT 95 T.Palepoi, DE 97 J.Attaochu. DID NOT PLAY: QB 10 K.Clemens. INACTIVE: QB 7 C.Jones, WR 15 D.Inman, RB 32 B.Oliver, T 61 T.Marz, T 72 J.Barksdale, TE 80 S.Culkin, DT 94 C.Liuget.

		1	2	3	4	OT.	TOTAL	FIELD GOALS (made () & missed)
VISITOR	Denver Broncos	0	0	0	0	0	0	
HOME	Los Angeles Chargers	7	7	0	7	0	21	

SCORE
Vicitor Home

Team	Otr	Clock	PLAY DESCRIPTION (Extra Point) (Drive Info)	SC	ORE
I Calli	ŲII	Time	PLAT DESCRIPTION (EXITA PULIT) (DITVE IIIIO)	Visitor	Home
CHARGERS	1	7:27	T.Benjamin 65 yd. punt return (N.Novak kick)	0	7
CHARGERS	2	7:07	A.Ekeler 1 yd. pass from P.Rivers (N.Novak kick) (9-65, 5:55)	0	14
CHARGERS	4	5:42	T. Benjamin 42 yd. pass from P.Rivers (N.Novak kick) (10-92, 6:53)	0	21

								CIMA	11 111	יפועום	IAL CTATICTI	CC									
			l ns	Ann	eles Cl	harne	rs	FINA	AL IN	יטועוט	UAL STATISTI	68			Denv	er Bro	ncos	s			
											Busuus										
RUSHING			ATI		YDS		AVG		LG	TD	RUSHING			ATT		YDS		VG	L		TD
M. Gordon			18		38		2.1		21	0	C. Anderson			10		44		4.4	1		0
A. Ekeler			7		38		5.4		11	0	T. Siemian			2		14		7.0		8	0
T. Benjamin			1		4		4.0		4	0	D. Booker			2		6		3.0		6	0
											A. Janovich			1		3		3.0		3	0
											J. Charles			4		2		0.5		3	0
TOTAL			26	i	80		3.1		21	0	TOTAL			19		69		3.6	1	1	0
						TKD/											KD/				
PASSING		TT	CMP		DS	YD	TD	LG	IN	Rtg.	PASSING		ATT	CMP	YD		YD	TD	LG	IN	Rtg.
P. Rivers		26	15	1	83 3	3/21	2	42	0	105.1	T. Siemian		35	25	20	07 5,	/25	0	23	1	74.3
TOTAL		26	15	1	83 3	3/21	2	42	0	105.1	TOTAL		35	25	20)7 5,	/25	0	23	1	74.3
PASS RECEIVING				1	٬ ۱۵	YDS	Α	VG	LG	TD	PASS RECEIVING	ì				NO	YDS	S	AVG	LG	TD
H. Henry					4	54	18	8.3	34	0	A. Derby					6	66	3	11.0	23	0
A. Ekeler					4	35		1.5	3	1	B.Fowler					5	45	5	9.0	13	0
K. Allen					3	25	1:	3.7	19	0	J. Charles					4	20	1	5.0	9	0
					1	43		2.0	42	1	D. Booker					3	22		7.3	15	0
T. Benjamin																					
Ty. Williams					1	18		1.0	11	0	A. Janovich					2	14		7.0	10	0
M. Gordon					1	17		6.0	6	0	D. Thomas					2	9		4.5	13	0
A. Gates					1	4		4.0	4	0	C. Anderson					1	17		17.0	17	0
											J. Taylor					1	7		7.0	7	0
											V. Green					1	7	7	7.0	7	0
TOTAL					15	183	12	2.2	42	2	TOTAL					25	207	7	8.3	23	0
INTERCEPTIONS				NO	YD	S	AVG -2.0		LG -2	TD 0	INTERCEPTIONS				NO	YDS		AVG		LG	TD
C. Hayward TOTAL				1 1		·2 · 2	-2.0 -2.0		-2 -2	0	TOTAL				0	0		0.0		_	0
PUNTING		NO	Υ	DS	AVG	-	NET	ТВ	IN20	LG	PUNTING		NO		YDS	AVG	1	NET	ТВ	IN20	LG
D. Kaser		8	4	113	51.6	4	4.8	0	3	69	R. Dixon		8		349	43.6	ŝ	32.6	0	2	46
TOTAL		8		113	51.6		4.8	0	3	69	TOTAL		8		349	43.6		32.6	0	2	
PUNT RETURNS				NO	YDS	A۱	/G	FC	LG	TD	PUNT RETURNS				NO	YDS		AVG	FC	LG	TD
T. Benjamin				3	88	29	.3	5	65	0	H. Sharp				5	55		11.0	1	16	0
RETURNS				3	88	29	.3	5	65	0	RETURNS				5	55		11.0	1	16	0
KICKOFF RETURN	S			NO	YDS	A۱	G	FC	LG	TD	KICKOFF RETUR	NS			NO	YDS		AVG	FC	LG	
RETURNS				0	0	0	.0	0	_	0	B. Langley RETURNS				3 3	93 93		31.0 31.0	0 0	61 61	0 0
Los Angeles Char	ners		Own				Орр.			Out	Denver Broncos			Own				Орр.			Out
-	-	Lost	Rec.	Yds	TD	FF	Rec.	Yds	TD	Bnds	FUMBLES	Fum	Lost	Rec.	Yds	TD	FF		Yds	TD	Bnds
C. McCain	0	0	0	0	0	2	0		0	0	T. Siemian	2	1	0	0	0	0				
A. Phillips	0	0	0	0	0	1	0		0	0		1	1	0	0	0	0				
-											A. Derby										
J. Brown	0	0	0	0	0	0	1			0	M. Garcia	0	0	1	0	0	0	0	0	0	0
D. Square TOTAL	0 0	0	0 0	0 0	0 0	0 3	1 2	0 0		0 0	TOTAL	3	2	1	0	0	0	0	. 0	0	0
TUTAL	U	U	U	U	U	3						3		'	U	U	U	U	u	U	U
								F	INAL	. TEAN	I STATISTICS										
							CHAR	GERS	BRC	INCOS	. —						(CHARG		BRO	NCOS
TOTAL FIRST DO	OWNS	S						14		12	FGs - PATs Had		ked						0-0		0-0
By Rushing								2		3	Net Punting Av								44.8		32.6
By Passing								8		8	TOTAL RETURN				Includi	ng Kicko	offs)		86		55
By Penalty		=						4		1	No. and Yard							;	3-88		5-55
THIRD DOWN E								2-25%		4-21%	No. and Yard								0-0		3-93
FOURTH DOWN		UIEN	UΥ				0-	-1-0%	0	-2-0%	No. and Yard				LUTINS				1-2		0-0
TOTAL NET YAR Total Offensive		10 /i	no tim	ac thr	own nor	eina\		242 55		251 59	PENALTIES Num FUMBLES Num							,	9-81 0-0		10-68 3-2
Average gain p					uwii pas	sally)		4.4		4.3	TOUCHDOWNS		iu Lus) L					3		0
NET YARDS RUS			nvo pio	·y				80		69	Rushing								0		0
Total Rushing								26		19	Passing								2		0
Average gain p			ng plav					3.1		3.6	Punt Returns	S							1		0
Tackles for a l					3			2-4		2-4	EXTRA POINTS		-Atter	npts					3-3		0-0
NET YARDS PAS	SSING	3		-				162		182	Kicking Mad	e-Atter	mpts						3-3		0-0
Times thrown	- yar	ds lo	st atte	mptin	g to pas	SS		3-21		5-25	FIELD GOALS N	Nade-A	Attem	pts					0-0		0-0
Gross yards p	assin	g						183		207	RED ZONE EFFI	ICIENC	CY					1-2-	50%		1-0%
PASS ATTEMPT							ED 26		3	5-25-1	GOAL TO GO E	FFICIE	NCY					1-2-		0-	0-0%
Avg gain per p						ıg)		5.6		4.6	SAFETIES								0		0
KICKOFFS Number				- I ouch	ibacks		,	4-4-1		1-1-1	FINAL SCORE	ECC1C	N.I					_	21		24
PUNTS Number Had Blocked	ana /	aver	age				}	3-51.6 0		8-43.6 n	TIME OF POSS	E9910	N					2	8:56		31:04
пац рюскей								U		0	the second second										

					D	HUNU	JUS L	LIEN	ISIVE STATI	01160							
							(Press B	ox Totals)								
PLAYER	UT	Α	TT	S-YDS	I-YDS	PD	FF	FR	PLAYER	UT	Α	TT	S-YDS	I-YDS	PD	FF	FR
T. Davis	7	3	10	0-0	0-0	0	0	0	A. Talib	2	0	2	0-0	0-0	1	0	0
B. Marshall	3	4	7	0-0	0-0	0	0	0	S. Harris	2	0	2	0-0	0-0	0	0	0
V. Miller	5	0	5	2-16	0-0	0	0	0	A. Gotsis	1	1	2	0-0	0-0	0	0	0
W. Parks	1	4	5	0-0	0-0	0	0	0	J. Simmons	1	1	2	0-0	0-0	0	0	0
D. Peko Sr.	4	0	4	1-5	0-0	0	0	0	S. Barrett	1	0	1	0-0	0-0	0	0	0
Z. Anderson	4	0	4	0-0	0-0	0	0	0	D. Stewart	1	0	1	0-0	0-0	0	0	0
B. Roby	3	0	3	0-0	0-0	2	0	0	D. Walker	1	0	1	0-0	0-0	0	0	0
D. Wolfe	2	1	3	0-0	0-0	0	0	0	TEAM TOTALS	40	15	55	3-21	1-0	3	0	0
C. Harris Jr.	2	1	3	0-0	0-0	0	0	0									





Kansas City 29, Denver 19

Monday, Oct. 30, 2017 • 7:31 p.m. CDT • Arrowhead Stadium • Kansas City, Mo.

WEATHER: Clear, 44°, Wind NW 12 mph • TIME: 3:05 • ATTENDANCE: 76,573

The Denver Broncos lost their third consecutive game after a 29-19 setback to the Kansas City Chiefs in front of 76,573 fans at Arrowhead Stadium.

The Broncos were plagued by five turnovers yet remained in the game with a solid defensive effort and two takeaways of their own.

Denver's defense held Kansas City to 276 total yards and allowed only two conversions on 12 third-down attempts (16.7%).

The Broncos held quarterback and midseason MVP candidate Alex Smith to his lowest passer rating (77.6) of the season while limiting running back and Rookie of the Year frontrunner Kareem Hunt to a season-low 2.1 yards per rush (22-46).

Chief's rookie kicker Harrison Butker completed all five of his field goal attempts and accounted for 17 of his teams 29 points to hold off the Broncos.

Kansas City scored first after Broncos running back Jamaal Charles—a former Chief of nine seasons—fumbled the ball on Denver's second drive. Chiefs cornerback Marcus Peters forced and recovered the fumble, returning it 45 yards for a touchdown.

On Kansas City's next drive, Smith found tight end Travis Kelce for a 29-yard touchdown pass to give the Chiefs a 14-0 lead.

After Broncos quarterback Trevor Siemian threw the first of his three interceptions on Denver's next offensive play, Kansas City looked poised to take a three-score lead. An ill-fated trick play—a pass attempt by wide receiver Tyreek Hill—was intercepted by Broncos safety Darian Stewart in the end zone to end the threat.

Denver responded with a 13-play drive capped by a 27-yard field goal by kicker Brandon McManus to pull within 14-3.

The Chiefs answered with a 25-yard field goal by Butker with just over five minutes remaining in the second quarter to give them a 17-3 halftime lead.

Kansas City was able to score another field goal at the start the third quarter after a punt return by wide receiver Isaiah McKenzie was muffed and recovered by Chiefs wide receiver De'Anthony Thomas deep inside Denver territory.

Denver scored 10 consecutive points to close out the third quarter and pull within one score, 20-13. Denver's first touchdown of the day came from a 6-yard run from running back Devontae Booker that capped a 10-play, 80-yard drive.

Aided by another Denver turnover—Siemian's third interception of the day—the Chiefs scored three field goals in the fourth quarter to take a 29-13 lead.

Following the two-minute warning, Siemian found tight end A.J. Derby in the end zone for an 11-yard touchdown, but a failed two-point conversion kept it a two-score game.

An offside kick recovered by Kansas City helped stamp the 29-19 victory for the home team.

OFFICIALS:

Referee — Tony Corrente (99); Umpire — Alan Eck (76); Head Linesman — Patrick Turner (13); Line Judge — Bart Longson (2); Side Judge — Ryan Dickson (25); Field Judge — Buddy Horton (82); Back Judge — Todd Prukop (30); Replay — Terry Valenti

DENVER BRONCOS

OFFE	NSE		DEFEN	ISE-	
WR	88	D. Thomas	DE	95	D. Wolfe
LT	72	G. Bolles	NT	94	D. Peko Sr.
LG	76	M. Garcia	DE	99	A. Gotsis
C	61	M. Paradis	SLB	56	S. Ray
RG	65	R. Leary	WLB	58	V. Miller
RT	75	M. Watson	ILB	50	Z. Anderson
TE	85	V. Green	ILB	54	B. Marshall
TE	82	J. Heuerman	LCB	21	A. Talib
WR	87	J. Taylor	DB	25	W. Parks
RB	22	C. Anderson	SS	31	J. Simmons
QB	13	T. Siemian	FS	26	D. Stewart

BRONCOS SUBSTITUTIONS: K 8 B.McManus, P 9 R.Dixon, WR 14 C.Latimer, WR 16 B.Fowler, S 20 J.Carter, RB 23 D.Booker, CB 25 C.Harris, CB 27 B.Langley, RB 28 J.Charles, CB 29 B.Roby, FB 22 A.Janovich, MLB 41 J.Garcia-Williams, LS 42 C.Kreiter, LB 45 K.Snyder, OLB 48 S.Barrett, G/C 60 C.McGovern, T 68 E.Wilkinson, G 73 A.Barbre, TE 83 A.Derby, WR 84 I.McKenzie, OLB 91 K.Edebali, DE 92 Z.Kerr, DE 96 S.Harris. DID NOT PLAY: QB 17 B.Osweiler. TMACTIVE: WR 10 E.Sanders, QB 12 P.Lynch, RB 33 D.Henderson, CB 37 L.Doss, ILB 51T.Davis, DE 57 D.Walker, T 71 D.Stephenson.

KANSAS CITY CHIEFS

OFFE	NSE		DEFEN	ISE-	
WR	10	T. Hill	LDE	97	A. Bailey
LT	72	E. Fischer	NT	96	B. Logan
LG	70	B. Witzmann	RDE	99	R. Nunez-Roches
C	61	M. Morse	LOLB	50	J. Houston
RG	73	Z. Fulton	LILB	59	R. Ragland
RT	71	M. Schwartz	RILB	56	D. Johnson
TE	84	D. Harris	ROLB	55	D. Ford
TE	87	T. Kelce	LCB	22	M. Peters
TE	88	R. Travis	RCB	25	K. Acker
QB	11	A. Smith	S	38	R. Parker
RB	27	K. Hunt	S	49	D. Sorensen

CHIEFS SUBSTITUTIONS: P 2 D.Colquitt, K 7 H.Butker, WR 12 A.Wilson, WR 13 D.Thomas, WR 14 D.Robinson, DB 20 S.Nelson, DB 21 E.Murray, CB 23 P.Gaines, RB 31 A.Hunt, RB 35 C.West, LS 41 J.Winchester, FB 42 A.Sherman, LB 45 U.Eligwe, LB 45 T.Smith, LB 51 F.Zombo, LB 57 K.Pierre-Louis, OL 75 C.Erving, WR 80 J.Chesson, LB 92 T.Kpassagnon, DL 94 J.Jenkins, DL 95 C.Jones. DID NOT PLAY: QB 15 P.Mahomes, CB 39 T.Mitchell, OL 79 P.Ehinger. INACTIVE: OB 9 T.Bray, CB 24 D.White, S 30 S.Terrell, LB 53 R.Wilson, G 65 J.Devey, T76 L.Duvernay-Tardif, DT 98 R.Miller.

		1	2	3	4	OT	TOTAL	FIELD GOALS (made () & missed)
VISITOR	Denver Broncos	0	3	10	6	0	19	B. McManus (27) (34)
HOME	Kansas City Chiefs	14	3	3	9	0	29	H. Butker (25) (32) (43) (51) (42)

Team	Qtr	Clock	PLAY DESCRIPTION (Extra Point) (Drive Info)	SCO	ORE
Team	QII	Time	PLAT DESCRIPTION (EXITA PULIII) (DITVE IIIIU)	Visitor	Home
CHIEFS	1	9:29	M.Peters 45 yd. fumble return (H.Butker kick)	0	7
CHIEFS	1	6:11	T.Kelce 29 yd. pass from A.Smith (H.Butker kick) (5-68, 1:39)	0	14
BRONCOS	2	11:48	B.McManus 27 yd. Field Goal (13-71, 7:07)	3	14
CHIEFS	2	5:02	H.Butker 25 yd. Field Goal (7-47, 4:05)	3	17
CHIEFS	3	12:30	H.Butker 32 yd. Field Goal (4-2, 0:54)	3	20
BRONCOS	3	8:11	B.McManus 34 yd. Field Goal (9-60, 4:19)	6	20
BRONCOS	3	1:14	D.Booker 6 yd. run (B.McManus kick) (10-80, 5:44)	13	20
CHIEFS	4	12:30	H.Butker 43 yd. Field Goal (8-50, 3:44)	13	23
CHIEFS	4	7:03	H.Butker 51 yd. Field Goal (6-15, 3:03)	13	26
CHIEFS	4	4:41	H.Butker 42 yd. Field Goal (42, 1:42)	13	29
BRONCOS	4	1:55	A.Derby 11 yd. pass from T.Siemian (pass failed) (10-75, 2:46)	19	29

							FINA	AL IN	DIVIDU	JAL STATISTI	US_									
		Ka	nsas	City	Chie	fs								Denve	er Bro	onco	ŝ			
RUSHING		ATT		YDS		AVG		LG	TD	RUSHING			ATT	Υ	/DS	А	VG	LG		Т
K. Hunt		22		46		2.1		15	0	C. Anderson			15		78		5.2	12		
A. Smith		4		33		8.3		17	0	D. Booker			6		40		6.7	26		
										J. Charles			8		39		4.9	18		
										T. Siemian			2		20		0.0	14		
OTAL		26		79		3.0		17	0	TOTAL			31		177		5.7	26		
• • • • • • • • • • • • • • • • • • • •						0.0			•				٠.							
					TKD/											TKD/				
PASSING	ATT	CMP	YE		YD	TD	LG	IN	Rtg.	PASSING	I	ATT	CMP	YDS		YD	TD	LG	IN	Rt
A. Smith	31	14	20		1/5	1	33	0	77.6	T. Siemian		36	19	198	3 ;	3/11	1	29	3	43
T. Hill	1	0		0	0/0	0	0	1	0.0											
OTAL	32	14	20	02	1/5	1	33	1	62.2	TOTAL		36	19	198	3	3/11	1	29	3	43
ASS RECEIVING			N	10	YDS		AVG	LG	TD	PASS RECEIVING				N	0	YDS		AVG	LG	1
. Kelce			11	7	133	-	9.0	33	1	D. Thomas					5	66		13.3	22	
C. Hunt				3	22		7.3	12	0	D. Booker					3	14		15.2	11	
. Hill				2	38		9.0	25	0	B. Fowler					2	35		19.5	29	
				_				5	-						2					
). Robinson				1	5		5.0		0	A. Derby						21		8.7	11	
C. West				1	4		4.0	4	0	C. Latimer					2	15		7.0	11	
										V. Green					1	16		12.0	16	
										J. Heuerman					1	11		24.0	11	
										J. Taylor					1	8		10.0	8	
										C. Anderson					1	7		2.0	7	
										J. Charles					1	5	j	0.0	5	
OTAL			1	14	202	1	4.4	33	1	TOTAL				1	19	198	\$	10.4	29	
NTERCEPTIONS			NO	VI	os	AV	2	LG	TD	INTERCEPTIONS				NO	YDS	:	AVG		LG	
M. Peters			1		9	9.		9	0	D. Stewart				1	(0.0		0	
K. Acker			1		9	9.		9	0	D. Otowart					,	,	0.0		Ü	
R. Parker			1		0	0.		0	0											
TOTAL			3		18	6.		9	0	TOTAL				1	(1	0.0		0	
IOIAL					10	0.		-		TOTAL				•			0.0			
PUNTING	NO	YI	os	AVG		NET	TB	IN20	LG	PUNTING		NO		YDS	AV	G	NET	TB	IN20	- 1
D. Colquitt	5	2	09	41.8		41.2	0	2	53	R. Dixon		4		162	40	.5	40.5	0	1	
TOTAL	5	2	09	41.8		41.2	0	2	53	TOTAL		4		162	40.	.5	40.5	0	1	
PUNT RETURNS			NO	YDS	А	VG	FC	LG	TD	PUNT RETURNS				NO	YDS		AVG	FC	LG	
Γ. Hill			1	0		0.0	0	0	0	I. McKenzie				4	3		0.8	0	3	
RETURNS			1	Ö		0.0	0	Ö	Ö	RETURNS				4	3		0.8	Ö	3	
ICKOFF RETURNS		- 1	NO	YDS		VG	FC	LG	TD	KICKOFF RETURN	IS			NO	YDS		AVG	FC	LG	
A. Hunt			2	47	2	3.5	0	28	0	C. Latimer				3	48		16.0	0	21	
A. Sherman			1	7		7.0	0	7	0	 McKenzie 				1	21		21.0	0	21	
RETURNS			3	54	18	8.0	0	28	0	RETURNS				4	69		17.3	0	21	
ansas City Chiefs		Own				Орр			Out	Denver Broncos			Own				Opp.			(
UMBLES Fum	Lost	Rec.	Yds	TD	FF			TD	Bnds	FUMBLES	Fum	Lost		Yds	TD	FF		Yds	TD	
A. Smith 1	1	0	0	0	0				0	J. Charles	1	1	0	0	0	0	0	0	0	
M. Peters 0	0	0	0	0	1	1			0	I. McKenzie	1	1	0	0	0	0	0	0	0	
D. Thom as 0	0	0	0	0	0				0	S. Barrett	0	0	0	0	0	1	0	0	0	
7. 1110111 as U	U	U	U	U	0		. 0	U	U	D. Peko	0	0	0	0	0	0	1	1	0	
.0.T.1. 4		•		•		,			•		-									
OTAL 1	1	0	0	0	1	2	2 45	1	0	TOTAL	2	2	0	0	0	1	1	1	0	
							F	INAL	TEAM	STATISTICS										
							HIEFS		NCOS								СНІ	FFS	BRON	NC
OTAL EIDET DOM	MC							20		EGo DATo Hod	Dlool	rod.					5.11	0-0	2.101	
OTAL FIRST DOW	CVI						16		23	FGs - PATs Had		Kea								40
By Rushing							5		8	Net Punting Ave	rage						4	41.2		40
							0		10	TOTAL DETUDA	חמעו	DACE	(Not 1	noludia	a Viel	offo\		10		
By Passing							9		13	TOTAL RETURN	I YĀR			ncludin	ıg Kicl	(offs)		18		,
	CIENC	<i>y</i>				0.1	9 2 2-17%	5.40	13 2 3-38%	TOTAL RETURN No. and Yard No. and Yard	l YĀR s Pun	t Retu	irns	ncludin	ıg Kicl	(offs)		18 1-0 3-54		4-

	F	INAL TEAM	I STATISTICS		
	CHIEFS	BRONCOS		CHIEFS	BRONCOS
TOTAL FIRST DOWNS	16	23	FGs - PATs Had Blocked	0-0	0-0
By Rushing	5	8	Net Punting Average	41.2	40.5
By Passing	9	13	TOTAL RETURN YARDAGE (Not Including Kickoffs)	18	3
By Penalty	2	2	No. and Yards Punt Returns	1-0	4-3
	2-12-17%	5-13-38%	No. and Yards Kickoff Returns	3-54	4-69
FOURTH DOWN EFFICIENCY	0-0-0%	0-1-0%	No. and Yards Interception Returns	3-18	1-0
TOTAL NET YARDS	276	364	PENALTIES Number and Yards	7-69	7-53
Total Offensive Plays (inc. times thrown passing)	59	70	FUMBLES Number and Lost	1-1	2-2
Average gain per offensive play	4.7	5.2	TOUCHDOWNS	2	2
NET YARDS RUSHING	79	177	Rushing	0	1
Total Rushing Plays	26	31	Passing	1	1
Average gain per rushing play	3.0	5.7	Fumbles	1	0
Tackles for a loss-number and yards	4-10	3-6	EXTRA POINTS Made-Attempts	2-2	1-2
NET YARDS PASSING	197	187	Kicking Made-Attempts	2-2	1-1
Times thrown - yards lost attempting to pass	1-5	3-11	FIELD GOALS Made-Attempts	5-5	0-1
Gross yards passing	202	198	RED ZONE EFFICIENCY	0-3-0%	2-4-50%
PASS ATTEMPTS-COMPLETIONS-HAD INTERCEPTED		36-19-3	GOAL TO GO EFFICIENCY	0-2-0%	1-2-50%
Avg gain per pass play (inc.# thrown passing)	6.0	4.8	SAFETIES	0	0
KICKOFFS Number-In End Zone-Touchbacks	8-5-4	5-2-1	FINAL SCORE	29	19
PUNTS Number and Average	5-41.8	4-40.5	TIME OF POSSESSION	28:37	31:23
Had Blocked	0	0	1		

					D	NUNU	JUS L	JEFEN	ISIVE STATI	31163							
	(Press Box Totals)																
PLAYER	UT	Α	TT	S-YDS	I-YDS	PD	FF	FR	PLAYER	UT	Α	TT	S-YDS	I-YDS	PD	FF	FR
B. Marshall	7	1	8	0-0	0-0	2	0	0	S. Barrett	2	0	2	1-5	0-0	0	1	0
J. Simmons	3	2	5	0-0	0-0	0	0	0	D. Stewart	2	0	2	0-0	1-0	2	0	0
S. Harris	3	0	3	0-0	0-0	0	0	0	W. Parks	2	0	2	0-0	0-0	0	0	0
V. Miller	3	0	3	0-0	0-0	0	0	0	B. Roby	2	0	2	0-0	0-0	0	0	0
S. Ray	1	2	3	0-0	0-0	0	0	0	D. Peko Sr.	1	1	2	0-0	0-0	0	0	1
A. Talib	1	2	3	0-0	0-0	0	0	0	C. Harris Jr.	1	0	1	0-0	0-0	0	0	0
Z. Anderson	1	2	3	0-0	0-0	0	0	0	A. Gotsis	1	0	1	0-0	0-0	0	0	0
D. Wolfe	1	2	3	0-0	0-0	0	0	0	TEAM TOTALS	31	12	43	1-5	1-0	2	1	1

National Football League Game Summary

NFL Copyright © 2017 by The National Football League. All rights reserved. This summary and play-by-play is for the express purpose of assisting media in their coverage of the game; any other use of this material is prohibited without the written permission of the National Football League.

Updated: 10/31/2017

Start Time: 7:31 PM CDT Date: Monday, 10/30/2017 Denver Broncos at Kansas City Chiefs at Arrowhead Stadium, Kansas City, MO - Game Day Weather -Temp: 44° F (6.7° C) Humidity: 41%, Wind: Northwest 12 mph Game Weather: Clear Played Outdoor on Turf: Natural Grass Officials Referee: Corrente, Tony (99) Umpire: Eck, Alan (76) Down Judge: Turner, Patrick (13) Field Judge: Horton, Buddy (82) Side Judge: Dickson, Ryan (25) Line Judge: Longson, Bart (2) Back Judge: Prukop, Todd (30) Replay Official: Valenti, Terri (0) - Lineups **Denver Broncos** Kansas City Chiefs Offense Offense Defense Defense 88 D. Thomas 95 D.Wolfe WR 10 T.Hill 97 A.Bailev 94 D.Peko 72 E.Fisher ΙT 72 G.Bolles NT ΙT NT 96 B.Logan 76 M.Garcia 99 A.Gotsis 70 B.Witzmann RDE 99 R.Nunez-Roches DF С 61 M.Paradis 56 S.Ray С 50 J.Houston SI B 61 M.Morse LOLB 58 V.Miller RG 65 R.Leary WLB RG 73 7 Fulton LILB 59 R.Ragland 75 M.Watson 50 Z.Anderson 71 M.Schwartz **RILB** 56 D.Johnson RT ILB RT TF 85 V.Green II B 54 B.Marshall TF 84 D.Harris ROI B 55 D.Ford 21 A.Talib 22 M.Peters TF 82 J.Heuerman I CB TF 87 T.Kelce LCB WR 87 J.Taylor **RCB** 34 W.Parks ΤE 88 R.Travis **RCB** 25 K.Acker RB 22 C.Anderson SS 31 J.Simmons QB 11 A.Smith S 38 R.Parker 13 T.Siemian 26 D.Stewart RB 27 K.Hunt 49 D.Sorensen Substitutions Substitutions K 8 B.McManus, P 9 R.Dixon, WR 14 C.Latimer, WR 16 B.Fowler, S 20 J.Carter, P 2 D.Colquitt, K 7 H.Butker, WR 12 A.Wilson, WR 13 D.Thomas, WR 14 RB 23 D.Booker, CB 25 C.Harris, CB 27 B.Langley, RB 28 J.Charles, CB 29 D.Robinson, DB 20 S.Nelson, DB 21 E.Murray, CB 23 P.Gaines, RB 31 A.Hunt, B.Roby, FB 32 A.Janovich, MLB 41 J.Garcia-Williams, LS 42 C.Kreiter, LB 45 RB 35 C.West, LS 41 J.Winchester, FB 42 A.Sherman, LB 45 U.Eligwe, LB 48 K.Snyder, OLB 48 S.Barrett, G 73 A.Barbre, TE 83 A.Derby, WR 84 I.McKenzie, T.Smith, LB 51 F.Zombo, LB 57 K.Pierre-Louis, OL 75 C.Erving, WR 80 OLB 91 K.Edebali, DE 92 Z.Kerr, DE 96 S.Harris J.Chesson, LB 92 T.Kpassagnon, DL 94 J.Jenkins, DL 95 C.Jones Did Not Play Did Not Play QB 17 B.Osweiler, G/C 60 C.McGovern, T 68 E.Wilkinson QB 15 P.Mahomes, CB 39 T.Mitchell, OL 79 P.Ehinger Not Active - Not Active WR 10 E.Sanders, QB 12 P.Lynch, RB 33 D.Henderson, CB 37 L.Doss, ILB 51 QB 9 T.Bray, CB 24 D.White, S 30 S.Terrell, LB 53 R.Wilson, G 65 J.Devey, T T.Davis, DE 57 D.Walker, T 71 D.Stephenson 76 L.Duvernay-Tardif, DT 98 R.Miller Field Goals (made () & missed). B.McManus (27)(34)H.Butker (25) (32) (43) (51) (42) 3 1 2 4 Ω T Total 0 3 10 VISITOR: Denver Broncos 6 0 19 14 3 3 9 0 29 HOME: Kansas City Chiefs Scoring Plays Qtr Time Play Description (Extra Point) (Drive Info) Visitor Team Home Chiefs 1 M.Peters 45 yd. fumble return (H.Butker kick) 0 7 0 Chiefs 1 6:11 T.Kelce 29 yd. pass from A.Smith (H.Butker kick) (5-68, 1:39) 14 2 11:48 B.McManus 27 yd. Field Goal (13-71, 7:07) 3 **Broncos** 14 2 Chiefs 5:02 H.Butker 25 yd. Field Goal (7-47, 4:05) 3 17 3 3 Chiefs 12:30 H.Butker 32 yd. Field Goal (4-2, 0:54) 20 3 8:11 B.McManus 34 yd. Field Goal (9-60, 4:19) 20 **Broncos** 6 **Broncos** 3 1:14 D.Booker 6 yd. run (B.McManus kick) (10-80, 5:44) 13 20 12:30 H.Butker 43 yd. Field Goal (8-50, 3:44) Chiefs 4 13 23 Chiefs 4 7:03 H.Butker 51 yd. Field Goal (6-15, 3:03) 13 26

13

29

Chiefs

4

4:41 H.Butker 42 yd. Field Goal (4--2, 1:42)

National Football League Game Summary

NFL Copyright © 2017 by The National Football League. All rights reserved. This summary and play-by-play is for the express purpose of assisting media in their coverage of the game; any other use of this material is prohibited without the written permission of the National Football League.

Updated: 10/31/2017

Broncos 4 1:55 A.Derby 11 yd. pass from T.Siemian (pass failed) (10-75, 2:46)

29

Paid Attendance: 76,573 Time: 3:05

Final Individual Statistics

	De	nver I	3rond	os							Kar	ısas C	ity Ch	niefs			
RUSHING			ATT	YDS	AVG	LG	TD	RUSH	ING				ATT	YDS	AVG	LG	TD
C.Anderson			15	78	5.2	12	0	K.Hunt					22	46	2.1	15	0
D.Booker			6	40	6.7	26	1	A.Smit	h				4	33	8.3	17	0
J.Charles			8	39	4.9	18	0										
T.Siemian			2	20	10.0	14	0										
Total			31	177	5.7	26	1	Total					26	79	3.0	17	0
PASSING	ATT	CMP	YDS	SK/YD	TD LO	3 IN	RT	PASSI	NG		ATT	CMP	YDS	SK/YD	TD L	G IN	RT
T.Siemian	36	19	198	3/11	1 2'	9 3	43.5	A.Smit	h		31	14	202	1/5		33 0	77.6
T	0.4	40	400	0.444	4 0		40.5	T.Hill			1	0	0	0/0	0	0 1	0.0
Total	36	19	198	3/11	1 2	9 3	43.5	Total			32	14	202	1/5	1 :	33 1	62.2
PASS RECEIVING		TAR	REC	YDS	AVG	LG	TD	PASS		IVING		TAR	REC	YDS	AVG	LG	TD
D. Thomas		9	5	66	13.2	22	0	T.Kelce				10	7	133	19.0	33	1
D.Booker		3	3	14	4.7	11	0	K.Hunt				5	3	22	7.3	12	0
B.Fowler		6	2	35	17.5	29	0	T.Hill				6	2	38	19.0	25	0
A.Derby		4	2	21	10.5	11	1	D.Robi				1	1	5	5.0	5	0
C.Latimer		3	2	15	7.5	11	0	C.Wes	t			2	1	4	4.0	4	0
V.Green		2	1	16	16.0	16	0	R.Trav	is			2	0	0	0.0	0	0
J.Heuerman		2	1	11	11.0	11	0	D.Harr	is			2	0	0	0.0	0	0
J.Taylor		3	1	8	8.0	8	0	A.Wilso	on			1	0	0	0.0	0	0
C.Anderson		1	1	7	7.0	7	0										
J.Charles		1	1	5	5.0	5	0										
A.Janovich		1	0	0	0.0	0	0										
I.McKenzie		1	0	0	0.0	0	0										
Total		36	19	198	10.4	29	1	Total				29	14	202	14.4	33	1
INTERCEPTIONS			NO	YDS	AVG	LG	TD	INTER	RCEPT	IONS			NO	YDS	AVG	LG	TD
D.Stewart			1	0	0.0	0	0	M.Pete	rs				1	9	9.0	9	0
D.Stewart				O	0.0	U	O	K.Acke					1	9	9.0	9	0
								R.Park					1	0	0.0	0	
Total			1	0	0.0	0	0		еі								0
Total			1	0	0.0	0	0	Total					3	18	6.0	9	0
PUNTING	NO	YDS	AVG	NET		IN20	LG	PUNT			NO	YDS	AVG	NET	TB	IN20	LG
R.Dixon	4	162	40.5	40.5	0	1	48	D.Colq	uitt		5	209	41.8	41.2	0	2	53
Total	4	162	40.5	40.5	0	1	48	Total			5	209	41.8	41.2	0	2	53
PUNT RETURNS		NO	YDS	AVG	FC	LG	TD	PUNT	RETU	IRNS		NO	YDS	AVG	FC	LG	TD
I.McKenzie		4	3	0.8	0	3	0	T.Hill				1	0	0.0	0	0	0
[DOWNED]		1	0	0.0	0	0	0	[WOD]	NED]			3	0	0.0	0	0	0
Total		4	3	0.8	0	3	0	Total				1	0	0.0	0	0	0
KICKOFF RETURNS		NO	YDS	AVG	FC	LG	TD	KICKO	OFF R	ETURNS		NO	YDS	AVG	FC	LG	TD
C.Latimer		3	48	16.0	0	21	0	A.Hunt				2	47	23.5	0	28	0
I.McKenzie		1	21	21.0	0	21	0	A.Sher	man			1	7	7.0	0	7	0
[TOUCHBACK]		4	0	0.0	0	0	0	[TOUC		(1		1	0	0.0	0	0	0
Total		4	69	17.3	0	21	0	Total	1107101	' J		3	54	18.0	0	28	0
Denver Bron FUMBLES	COS			FUM	LOST	OV	VN-REC	YDS	TD	FORCED	OPP	-REC	YDS	TD	OUT-	BDS	
J.Charles				1	1		0	0	0	0		0	0	0		0	
I.McKenzie				1			0		0	0		0	0	0		0	
S.Barrett				0			0		0	1		0	0	0		0	
D.Peko				0			0		0	0		1	1	0		0	
Total				2	2		0	0	0	1		1	1	0		0	
Kansas City (FUMBLES	Chiefs			FUM	LOST	01/	VN-REC	VDS	TD	FORCED	ODD	-REC	YDS	TD	OUT-	one.	
				FUIVI 1			VIN-REC 0				UPP		1DS 0		001-		
A.Smith				ı	1		Ü	0	0	0		0	U	0		0	

Denver Broncos vs Kansas City Chiefs 10/30/2017 at Arrowhead Stadium

Final Individual Statistics

M.Peters	0	0	0	0	0	1	1	45	1	0
D.Thomas	0	0	0	0	0	0	1	0	0	0
Total	1	1	0	0	0	1	2	45	1	0

Final Team Statistics

TOTAL FIRST DOWNS 23 Chief By Rushing 8 3 By Passing 13 3 By Penalty 2 3 THIRD DOWN EFFICIENCY 5-13-38% 2-12-179 FOURTH DOWN EFFICIENCY 0-1-0% 0-0-0% TOTAL NET YARDS 364 276 Average gain per offensive plays (inc. times thrown passing) 70 55 Average gain per offensive play 5.2 4.5 NET YARDS RUSHING 177 7.8 Total Rushing Plays 3.1 2.7 Average gain per rushing play 5.7 3.0 Tackles for a loss-number and yards 3.6 4-1 NET YARDS PASSING 187 19 Times thrown - yards lost attempting to pass 3-11 1-1 Gross yards passing 198 200 PASS ATTEMPTS-COMPLETIONS-HAD INTERCEPTED 36-19-3 32-14-4 Avg gain per pass play (inc.# thrown passing) 5-2-1 8-5-4 KICKOFFS Number-In End Zone-Touchbacks 5-2-1 8-5-4 PU
By Rushing 8 8 By Passing 13 9 By Penalty 2 2 THIRD DOWN EFFICIENCY 5-13-38% 2-12-179 FOURTH DOWN EFFICIENCY 0-1-0% 0-0-09 TOTAL NET YARDS 364 276 Average gain per offensive Plays (inc. times thrown passing) 70 55 Average gain per offensive play 5.2 4.5 NET YARDS RUSHING 177 75 Total Rushing Plays 31 26 Average gain per rushing play 5.7 3.1 Tackles for a loss-number and yards 3-6 4-11 NET YARDS PASSING 187 19 Times thrown - yards lost attempting to pass 3-11 1-1 Gross yards passing 198 20 PASS ATTEMPTS-COMPLETIONS-HAD INTERCEPTED 36-19-3 32-14-4 Avg gain per pass play (inc.# thrown passing) 4.8 6.6 KICKOFFS Number-In End Zone-Touchbacks 5-2-1 8-5-4 PUNTS Number and Average 4-40.5 5-41.5
By Passing 13 3 <td< td=""></td<>
By Penalty 2 5.13-38% 2.12-17% FOURTH DOWN EFFICIENCY 5-13-38% 2.12-17% FOURTH DOWN EFFICIENCY 0-1-0% 0-0-0% TOTAL NET YARDS 364 2.77 Average gain per offensive plays (inc. times thrown passing) 70 5.5 Average gain per offensive play 5.2 4.2 NET YARDS RUSHING 177 7.5 Total Rushing Plays 31 2.2 Average gain per rushing play 5.7 3.3 Tackles for a loss-number and yards 3.6 4-10 NET YARDS PASSING 187 1.9 Times thrown - yards lost attempting to pass 3-11 1.1 Gross yards passing 198 2.0 PASS ATTEMPTS-COMPLETIONS-HAD INTERCEPTED 36-19-3 32-14-4 Avg gain per pass play (inc.# thrown passing) 4.8 6.3 KICKOFFS Number-In End Zone-Touchbacks 5-2-1 8-5-4 PUNTS Number and Average 4-40.5 5-41.5
THIRD DOWN EFFICIENCY 5-13-38% 2-12-179 FOURTH DOWN EFFICIENCY 0-1-0% 0-0-09 TOTAL NET YARDS 364 2-70 Total Offensive Plays (inc. times thrown passing) 70 5-13 Average gain per offensive play 5-2 4-2 NET YARDS RUSHING 177 7-2 Total Rushing Plays 31 2-2 Average gain per rushing play 5.7 3.0 Tackles for a loss-number and yards 3-6 4-10 NET YARDS PASSING 187 199 Times thrown - yards lost attempting to pass 3-11 1-4-10 Gross yards passing 198 200 PASS ATTEMPTS-COMPLETIONS-HAD INTERCEPTED 36-19-3 32-14-14 Avg gain per pass play (inc.# thrown passing) 4.8 6.0 KICKOFFS Number-In End Zone-Touchbacks 5-2-1 8-5-4-10 PUNTS Number and Average 4-40.5 5-41.5
FOURTH DOWN EFFICIENCY 0-1-0% 0-0-09 TOTAL NET YARDS 364 277 Total Offensive Plays (inc. times thrown passing) 70 52 Average gain per offensive play 5.2 4.3 NET YARDS RUSHING 177 75 Total Rushing Plays 31 26 Average gain per rushing play 5.7 3.0 Tackles for a loss-number and yards 3-6 4-10 NET YARDS PASSING 187 199 Times thrown - yards lost attempting to pass 3-11 1-4 Gross yards passing 198 200 PASS ATTEMPTS-COMPLETIONS-HAD INTERCEPTED 36-19-3 32-14- Avg gain per pass play (inc.# thrown passing) 4.8 6.6 KICKOFFS Number-In End Zone-Touchbacks 5-2-1 8-5-4 PUNTS Number and Average 4-40.5 5-41.6
TOTAL NET YARDS 364 270 Total Offensive Plays (inc. times thrown passing) 70 55 Average gain per offensive play 5.2 4.5 NET YARDS RUSHING 177 75 Total Rushing Plays 31 20 Average gain per rushing play 5.7 3.0 Tackles for a loss-number and yards 3-6 4-10 NET YARDS PASSING 187 19 Times thrown - yards lost attempting to pass 3-11 1-4 Gross yards passing 198 20 PASS ATTEMPTS-COMPLETIONS-HAD INTERCEPTED 36-19-3 32-14- Avg gain per pass play (inc.# thrown passing) 4.8 6.0 KICKOFFS Number-In End Zone-Touchbacks 5-2-1 8-5-4 PUNTS Number and Average 4-40.5 5-41.5
Total Offensive Plays (inc. times thrown passing) 70 55 Average gain per offensive play 5.2 4.3 NET YARDS RUSHING 177 75 Total Rushing Plays 31 20 Average gain per rushing play 5.7 3.6 Tackles for a loss-number and yards 3-6 4-10 NET YARDS PASSING 187 19 Times thrown - yards lost attempting to pass 3-11 1-1-1 Gross yards passing 198 20 PASS ATTEMPTS-COMPLETIONS-HAD INTERCEPTED 36-19-3 32-14-1 Avg gain per pass play (inc.# thrown passing) 4.8 6.0 KICKOFFS Number-In End Zone-Touchbacks 5-2-1 8-5-4 PUNTS Number and Average 4-40.5 5-41.8
Average gain per offensive play 5.2 4.2 NET YARDS RUSHING 177 75 Total Rushing Plays 31 20 Average gain per rushing play 5.7 3.0 Tackles for a loss-number and yards 3-6 4-10 NET YARDS PASSING 187 197 Times thrown - yards lost attempting to pass 3-11 1-1-1 Gross yards passing 198 20 PASS ATTEMPTS-COMPLETIONS-HAD INTERCEPTED 36-19-3 32-14-1 Avg gain per pass play (inc.# thrown passing) 4.8 6.0 KICKOFFS Number-In End Zone-Touchbacks 5-2-1 8-5-4 PUNTS Number and Average 4-40.5 5-41.8
NET YARDS RUSHING 177 75 Total Rushing Plays 31 26 Average gain per rushing play 5.7 3.6 Tackles for a loss-number and yards 3-6 4-10 NET YARDS PASSING 187 19 Times thrown - yards lost attempting to pass 3-11 1-1-1 Gross yards passing 198 20 PASS ATTEMPTS-COMPLETIONS-HAD INTERCEPTED 36-19-3 32-14-1 Avg gain per pass play (inc.# thrown passing) 4.8 6.0 KICKOFFS Number-In End Zone-Touchbacks 5-2-1 8-5-2-1 PUNTS Number and Average 4-40.5 5-41.5
Total Rushing Plays 31 20 Average gain per rushing play 5.7 3.6 Tackles for a loss-number and yards 3-6 4-10 NET YARDS PASSING 187 197 Times thrown - yards lost attempting to pass 3-11 1-1-1 Gross yards passing 198 200 PASS ATTEMPTS-COMPLETIONS-HAD INTERCEPTED 36-19-3 32-14-1 Avg gain per pass play (inc.# thrown passing) 4.8 6.0 KICKOFFS Number-In End Zone-Touchbacks 5-2-1 8-5-4 PUNTS Number and Average 4-40.5 5-41.6
Average gain per rushing play 5.7 3.0 Tackles for a loss-number and yards 3-6 4-10 NET YARDS PASSING 187 19 Times thrown - yards lost attempting to pass 3-11 1-1 Gross yards passing 198 20 PASS ATTEMPTS-COMPLETIONS-HAD INTERCEPTED Avg gain per pass play (inc.# thrown passing) 4.8 6.0 KICKOFFS Number-In End Zone-Touchbacks 5-2-1 8-5-4 PUNTS Number and Average 4-40.5 5-41.6
Tackles for a loss-number and yards 3-6 NET YARDS PASSING 187 Times thrown - yards lost attempting to pass 3-11 Gross yards passing 198 PASS ATTEMPTS-COMPLETIONS-HAD INTERCEPTED 36-19-3 Avg gain per pass play (inc.# thrown passing) 4.8 KICKOFFS Number-In End Zone-Touchbacks 5-2-1 PUNTS Number and Average 4-40.5 5-41.5
NET YARDS PASSING 187 197 Times thrown - yards lost attempting to pass 3-11 1-4 Gross yards passing 198 200 PASS ATTEMPTS-COMPLETIONS-HAD INTERCEPTED Avg gain per pass play (inc.# thrown passing) 4.8 6.0 KICKOFFS Number-In End Zone-Touchbacks 5-2-1 8-5-4 PUNTS Number and Average 4-40.5 5-41.6
Times thrown - yards lost attempting to pass 3-11 1-5 Gross yards passing 198 200 PASS ATTEMPTS-COMPLETIONS-HAD INTERCEPTED 36-19-3 32-14-5 Avg gain per pass play (inc.# thrown passing) 4.8 6.0 KICKOFFS Number-In End Zone-Touchbacks 5-2-1 8-5-5 PUNTS Number and Average 4-40.5 5-41.8
Gross yards passing 198 200 PASS ATTEMPTS-COMPLETIONS-HAD INTERCEPTED 36-19-3 32-14-4 Avg gain per pass play (inc.# thrown passing) 4.8 6.0 KICKOFFS Number-In End Zone-Touchbacks 5-2-1 8-5-4 PUNTS Number and Average 4-40.5 5-41.6
PASS ATTEMPTS-COMPLETIONS-HAD INTERCEPTED Avg gain per pass play (inc.# thrown passing) KICKOFFS Number-In End Zone-Touchbacks PUNTS Number and Average 36-19-3 32-14- 6.6 6.7 8-5-4 9-7 9-7 9-7 9-7 9-7 9-7 9-7 9-7 9-7 9-7
Avg gain per pass play (inc.# thrown passing) KICKOFFS Number-In End Zone-Touchbacks PUNTS Number and Average 4.8 6.0 8-5 4-40.5 5-2-1 4-40.5
KICKOFFS Number-In End Zone-Touchbacks 5-2-1 8-5-4 PUNTS Number and Average 4-40.5 5-41.8
PUNTS Number and Average 4-40.5 5-41.4
·
Had Blocked 0
FGs - PATs Had Blocked 0-0
Net Punting Average 40.5 41.3
TOTAL RETURN YARDAGE (Not Including Kickoffs) 3 18
No. and Yards Punt Returns 4-3 1-
No. and Yards Kickoff Returns 4-69 3-5-
No. and Yards Interception Returns 1-0 3-18
PENALTIES Number and Yards 7-53 7-69
FUMBLES Number and Lost 2-2 1-
TOUCHDOWNS 2
Rushing 1
Passing 1
Fumbles 0
EXTRA POINTS Made-Attempts 1-2 2-3
Kicking Made-Attempts 1-1 2-2
Passing Made-Attempts 0-1 0-0
FIELD GOALS Made-Attempts 2-2 5-3
RED ZONE EFFICIENCY 2-4-50% 0-3-0%
GOAL TO GO EFFICIENCY 1-2-50% 0-2-0%
SAFETIES 0
FINAL SCORE 19 29
TIME OF POSSESSION 31:23 28:3

Ball Possession And Drive Chart

#	Time	Time		How Ball	Drive	#	Yds	Yds	Net	1st	Last	How Given	
	Recd	Lost	Poss	Obtained	Began	Play	Gain	Pen	Yds	Down	Scrm	Up	
1	15:00	14:01		Kickoff	DEN 25	3	4	0	4	0	DEN 29	Punt	
2	10:49	9:29	1:20		DEN 27	3	18	0	18	1	DEN 49	Fumble	
3	9:29	7:50		Kickoff	DEN 30	3	4	0	4	0	DEN 34	Punt	
4	6:11	5:59	0:12	Kickoff	DEN 25	1	0	0	0	0	DEN 25	Interception	
5	3:55	11:48	7:07	Interception	DEN 20	13	71	0	71	4	* KC 9	Field Goal	
6	10:03	9:07	0:56		DEN 19	3	3	-5	-2	0	DEN 17	Punt	
7	5:02	4:00		Kickoff	DEN 25	3	5	0	5	0	DEN 30	Interception	
8	1:29	0:02	1:27	Fumble	DEN 39	3	3	0	3	0	DEN 42	Punt	
9	12:30	8:11	4:19	Kickoff	DEN 25	9	60	0	60	3	* KC 15	Field Goal	
10	6:58	1:14	5:44	Punt	DEN 20	10	76	4	80	5	* KC 6	Touchdown	
1	12:30	10:06	2:24	Kickoff	DEN 27	5	21	0	21	1	DEN 48	Downs	
2	7:03	6:23	0:40	Kickoff	DEN 8	3	10	0	10	1	DEN 18	Interception	
3	4:41	1:55	2:46	Kickoff	DEN 25	10	60	15	75	6	* KC 11	Touchdown	
4	0:48	0:00	0:48	Punt	DEN 20	3	29	0	29	2	DEN 38	End of Game	
				(335) Aver	age DEN 24								
Ka	ansas Cit	ty Chiefs	5										
#	Time Recd	Time Lost		How Ball Obtained	Drive Began	# Play	Yds Gain	Yds Pen	Net Yds	1st Down	Last Scrm	How Given Up	
1	14:01	10:49	3:12	Punt	KC 18	6	24	0	24	1	KC 42	Punt	
2	7:50	6:11	1:39	Punt	KC 32	5	53	15	68	3	DEN 29	Touchdown	
3	5:59	3:55	2:04	Interception	DEN 43	5	34	0	34	2	* DEN 9	Interception	
4	11:48	10:03	1:45	Kickoff	KC 25	3	6	0	6	0	KC 31	Punt	
5	9:07	5:02	4:05	Punt	KC 46	7	47	0	47	3	* DEN 7	Field Goal	
6	4:00	1:29	2:31	Interception	KC 21	6	36	5	41	4	DEN 33	Fumble	
7	0:02	0:00	0:02	Punt	KC 10	1	-1	0	-1	0	KC 10	End of Half	
8	15:00	13:24	1:36	Kickoff	KC 29	3	7	0	7	0	KC 36	Punt	
9	13:24	12:30	0:54	Muffed Punt	DEN 16	4	2	0	2	0	* DEN 14	Field Goal	
0	8:11	6:58	1:13	Kickoff	KC 28	3	2	0	2	0	KC 30	Punt	
1	1:14	12:30	3:44	Kickoff	KC 25	8	50	0	50	2	DEN 25	Field Goal	
2	10:06	7:03	3:03	Downs	DEN 48	6	20	-5	15	1	DEN 33	Field Goal	
3	6:23	4:41	1:42	Interception	DEN 22	4	-2	0	-2	0	DEN 24	Field Goal	
4	1:55	0:48	1:07	Kickoff	DEN 45	3	-2	0	-2	0	DEN 47	Punt	
				(560) Aver	age KC 40								
ir	nside opp	oonent's	20										
me	of Poss	ession b	y Quar	ter				1st	t :	2nd	3rd	4th OT	Tota
sit		nver Bron	-					8:05			10:03	6:38	31:2
	0, 001	INCL DIOL	003					0.00	, (,.J1	10.00	0.00	J1.2

Kickoff Drive No.-Start Average

Broncos: 8 - DEN 24

Chiefs: 4 - KC 27

Final Defensive Statistics

Denver Broncos		Regular Defensive Plays										S	pecial		Misc					
	TKL	AST	COMB	SK	/ YDS	TFL	Q	IN	PD	FF	FR	TKL	AST	FF	FR	BL	TKL	AST	FF	FR
B.Marshall	7	1	8	0	0	0	0	0	0	0	0	0	0	0	0	0	0	0	0	0
J.Simmons	3	2	5	0	0	0	0	0	0	0	0	0	0	0	0	0	0	0	0	0
S.Harris	3	0	3	0	0	1	0	0	0	0	0	0	0	0	0	0	0	0	0	0
V.Miller	3	0	3	0	0	1	0	0	0	0	0	0	0	0	0	0	0	0	0	0
S.Ray	1	2	3	0	0	0	0	0	0	0	0	0	0	0	0	0	0	0	0	0
A.Talib	1	2	3	0	0	0	0	0	0	0	0	0	0	0	0	0	0	0	0	0
Z.Anderson	1	2	3	0	0	0	0	0	0	0	0	0	0	0	0	0	0	0	0	0
D.Wolfe	1	2	3	0	0	0	0	0	0	0	0	0	0	0	0	0	0	0	0	0
S.Barrett	2	0	2	1	5	1	1	0	0	1	0	0	0	0	0	0	0	0	0	0
D.Stewart	2	0	2	0	0	0	0	1	2	0	0	0	0	0	0	0	0	0	0	0
W.Parks	2	0	2	0	0	0	0	0	0	0	0	0	0	0	0	0	0	0	0	0
B.Roby	2	0	2	0	0	0	0	0	0	0	0	0	0	0	0	0	0	0	0	0
D.Peko	1	1	2	0	0	0	0	0	0	0	1	0	0	0	0	0	0	0	0	0
C.Harris	1	0	1	0	0	0	0	0	0	0	0	0	0	0	0	0	0	0	0	0
A.Gotsis	1	0	1	0	0	0	0	0	0	0	0	0	0	0	0	0	0	0	0	0
K.Edebali	0	0	0	0	0	0	1	0	0	0	0	0	0	0	0	0	0	0	0	0
D.Booker	0	0	0	0	0	0	0	0	0	0	0	1	0	0	0	0	0	0	0	0
J.Garcia-Williams	0	0	0	0	0	0	0	0	0	0	0	1	0	0	0	0	0	0	0	0
I.McKenzie	0	0	0	0	0	0	0	0	0	0	0	1	0	0	0	0	0	0	0	0
A.Janovich	0	0	0	0	0	0	0	0	0	0	0	1	0	0	0	0	0	0	0	0
C.Latimer	0	0	0	0	0	0	0	0	0	0	0	1	0	0	0	0	0	0	0	0
V.Green	0	0	0	0	0	0	0	0	0	0	0	0	0	0	0	0	1	0	0	0
M.Paradis	0	0	0	0	0	0	0	0	0	0	0	0	0	0	0	0	1	0	0	0
Total	31	12	43	1	5	3	2	1	2	1	1	5	0	0	0	0	2	0	0	0

TKL = Tackle AST = Assist COMB = Combined QH=QB Hit IN = Interception PD = Pass Defense FF = Forced Fumble FR = Fumble Recovery

Kansas City Chiefs		Regular Defensive Plays											Special Teams								
	TKL	AST	COMB	SK	/ YDS	TFL	QH	IN	PD	FF	FR	TKL	AST	FF	FR	BL	TKL	AST	FF	FR	
R.Parker	7	0	7	0	0	0	0	1	1	0	0	0	0	0	0	0	0	0	0	0	
D.Sorensen	5	2	7	0	0	0	0	0	0	0	0	0	0	0	0	0	0	0	0	0	
J.Houston	5	1	6	2	10	2	3	0	0	0	0	0	0	0	0	0	0	0	0	0	
K.Acker	5	1	6	0	0	0	0	1	1	0	0	0	0	0	0	0	0	0	0	0	
D.Johnson	4	2	6	0	0	0	0	0	1	0	0	0	0	0	0	0	0	0	0	0	
B.Logan	4	1	5	0.5	0.5	0	1	0	0	0	0	0	0	0	0	0	0	0	0	0	
S.Nelson	2	2	4	0	0	0	0	0	1	0	0	0	0	0	0	0	0	0	0	0	
R.Ragland	2	2	4	0	0	0	0	0	0	0	0	0	0	0	0	0	0	0	0	0	
A.Bailey	2	1	3	0	0	1	0	0	0	0	0	0	0	0	0	0	0	0	0	0	
C.Jones	1	2	3	0	0	0	1	0	0	0	0	0	0	0	0	0	0	0	0	0	
M.Peters	2	0	2	0	0	0	0	1	1	1	1	0	0	0	0	0	0	0	0	0	
R.Nunez-Roches	0	2	2	0.5	0.5	0	1	0	0	0	0	0	0	0	0	0	0	0	0	0	
T.Kpassagnon	0	2	2	0	0	0	0	0	0	0	0	0	0	0	0	0	0	0	0	0	
E.Murray	1	0	1	0	0	0	0	0	0	0	0	1	0	0	0	0	0	0	0	0	
D.Ford	1	0	1	0	0	1	0	0	0	0	0	0	0	0	0	0	0	0	0	0	
K.Pierre-Louis	0	0	0	0	0	0	0	0	0	0	0	2	0	0	0	0	0	0	0	0	
J.Chesson	0	0	0	0	0	0	0	0	0	0	0	2	0	0	0	0	0	0	0	0	
U.Eligwe	0	0	0	0	0	0	0	0	0	0	0	1	0	0	0	0	0	0	0	0	
T.Smith	0	0	0	0	0	0	0	0	0	0	0	1	0	0	0	0	0	0	0	0	
D.Thomas	0	0	0	0	0	0	0	0	0	0	0	0	0	0	1	0	0	0	0	0	
A.Smith	0	0	0	0	0	0	0	0	0	0	0	0	0	0	0	0	1	0	0	0	
Total	41	18	59	3	11	4	6	3	5	1	1	7	0	0	1	0	1	0	0	0	

First Half Summary

						Fir	st	Ha	ilf :	Su	ımr	ma	ary									
		PE	ERIOD S	SCORES									_	OF POSS	SESSI	ON						
Broncos			0	3 = 3				В	roncos	S				14:42								
Chiefs			14	4 3 = 1	7				hiefs					15:18								
											lays -											
Team	Qtr				ion (Ext		-)									'	Visit		Home
Chiefs	1			_	. fumble																0	7
Chiefs	1			_	pass from					k) (5	-68, 1:	:39)									0	14
Broncos	2				yd. Field				7)												3	14
Chiefs	2	5:02	H.Butk	er 25 yc	l. Field Go	oal (7-4	17, 4	:05)													3	17
														Dei	nver	Bronco	os		Kans	as Ci	ity Chi	efs
TOTAL FIRST	DOWNS																5					13
First Dow	ns Rushin	g-Pass	ing-by F	Penalty												2 - 3 -					4 - 7	
THIRD DOWN		ICY													2	2-8-25°					1-4-2	
TOTAL NET Y																10						199
	ensive Pla	ys															31					32
NET YARDS R																	62					57
NET YARDS P																	16					142
	rds Passir	Ū															6					147
	own-yards			-												2-1						1-5
Pass Attempts	-		ad Inte	rcepted												4 - 5 -					18 - 9	
Punts-Number		•														4 - 40.					2 - 40	
Penalties-Num																4 - 3					3 -	
Fumbles-Num		.ost														1 -						- 1
Red Zone Effic	•															0-1-09					0-2-0	
Average Drive	Start															DEN 2	26				KC	30
			Denver	Bronco	S										Kans	sas Cit	ty Chie	fs				
RUSHING				ATT	YDS	AVG	i	LG	TD	R	USHI	NG					ATT	YDS	AV	G	LG	TD
C.Anderson				8	34	4.3		7	0	Κ.	Hunt						10	38	3	.8	15	0
J.Charles				5	26	5.2		18	0	Α.	.Smith						3	19	6	.3	17	0
D.Booker				2	2	1.0)	3	0													
Total				15	62	4.1		18	0	To	otal						13	57	4.	.4	17	0
PASSING		ATT	CMP	YDS	SK/YD	TD	LG	IN	RT	P	ASSIN	١G		A	TT	CMP	YDS	SK/YD	TD	LG	i IN	RT
T.Siemian		14	5	56	2/10	0	22	2	8.9	- <u>-</u>	.Smith				17	9	147	1/5	1	29	0	101.8
										Τ.	.Hill				1	0	0	0/0	0	0) 1	0.0
Total		14	5	56	2/10	0	22	2	8.9		otal				18	9	147	1/5		29		73.1
PASS RECEIN	AINC		TAR	REC	YDS	AVG		LG	TD	D	V & & E	DECE	IVING			TAR	REC	YDS	AV	C	LG	TD
D. Thomas	VIING									_		LCL	IVING									
V.Green			5	2	30	15.0		22	0		.Kelce .Hill					6	5	89	17. 19.		29	1
v.Green B.Fowler			2	1	16	16.0		16	0		.Hunt					4	2	38			25	
C.Latimer			3	1 1	6	6.0		6 4	0		. Huni .Travis					4	0	20 0	10		12 0	
A.Derby			1	0	4 0	4.0 0.0		0	0		. 11 avis .Wilsor					1	0	0	0.		0	
J.Heuerman			1	0	0	0.0		0	0	Α.	. VVIISUI	1				'	U	U	U.	.0	U	U
J.Taylor			1	0	0	0.0		0	0													
Total			14	5	56	11.2		22	0	To	otal					17	9	147	16.	3	29	1
											Jiai							177				
Denver Brond	cos				Ü	lar De	efens	sive P	lays					•		eams				Misc		
		TK		ST CON		SK /				IN	PD	FF	FR		AST		FR	BL Tk		AST	FF	FR
B.Marshall			4	1	5	0	0			0	0	0	0	0	(0	0	0		0
			2	2	4	0	0	C		0	0	0	0	0	(0	0	0	0	0	0	0
J.Simmons							_	_		_	_	_	_	^	-			~	_	_		0
J.Simmons S.Ray			1	2	3	0	0	C	0	0	0	0	0	0	(0	0	0	0	0	0	U
			1 1	2	3	0	0			0	0	0	0	0	(0	0	0		0

Denver Broncos vs Kansas City Chiefs 10/30/2017 at Arrowhead Stadium

First Half Summary

Kansas City Chiefs		Regular Defensive Plays								S	Misc	С								
	TKL	AST	COMB	SK	/ YDS	TFL (QH	IN	PD	FF	FR	TKL	AST	FF	FR	BL	TKL	AST	FF	FR
J.Houston	3	1	4	2	10	2	3	0	0	0	0	0	0	0	0	0	0	0	0	0
R.Parker	3	0	3	0	0	0	0	1	1	0	0	0	0	0	0	0	0	0	0	0
D.Sorensen	2	1	3	0	0	0	0	0	0	0	0	0	0	0	0	0	0	0	0	0
R.Ragland	1	2	3	0	0	0	0	0	0	0	0	0	0	0	0	0	0	0	0	0
Total	9	4	13	2	10	2	3	1	1	0	0	0	0	0	0	0	0	0	0	0

Play By Play First Quarter 10/30/2017

KC wins the coin toss and elects to defer. DEN elects to Receive, and KC elects to defend the east goal.

H.Butker kicks 65 yards from KC 35 to end zone, Touchback.

Denver Broncos at 15:00

1-10-DEN 25	(15:00) C.Anderson up the middle to DEN 29 for 4 yards (J.Houston).
2-6-DEN 29	(14:26) (Shotgun) T.Siemian pass incomplete short left to B.Fowler.
3-6-DEN 29	(14:19) (Shotgun) T.Siemian pass incomplete short left to D. Thomas.
4-6-DEN 29	$(14:16)\ R. Dixon\ punts\ 43\ yards\ to\ KC\ 28,\ Center-C. Kreiter.\ T. Hill\ ran\ ob\ at\ DEN\ 36\ for\ 36\ yards.$

PENALTY on KC-E.Murray, Offensive Holding, 10 yards, enforced at KC 28.

Kansas City Chiefs at 14:01

1-10-KC 18	(14:01) K.Hunt up the middle to KC 19 for 1 yard (S.Ray).
2-9-KC 19	(13:18) (Shotgun) A.Smith pass incomplete deep left to K.Hunt.
3-9-KC 19	(13:10) (Shotgun) A.Smith pass deep left to T.Kelce to KC 38 for 19 yards (W.Parks).
<u>1-10-KC 38</u>	(12:32) K.Hunt left guard to KC 39 for 1 yard (S.Harris).
2-9-KC 39	(11:54) (Shotgun) K.Hunt right guard to KC 42 for 3 yards (V.Miller).
3-6-KC 42	(11:07) (Shotgun) A.Smith pass incomplete short right.
4-6-KC 42	(10:58) D.Colquitt punts 31 yards to DEN 27, Center-J.Winchester. I.McKenzie to DEN 27 for no gain (K.Pierre-Louis).

P1

Denver Broncos at 10:49

1-10-DEN 27	(10:49) J.Charles up the middle to DEN 45 for 18 yards (R.Parker).	R1
1-10-DEN 45	(10:16) J.Charles right guard to DEN 49 for 4 yards (D.Johnson).	
2-6-DEN 49	(9:41) (Shotgun) J.Charles right guard to KC 46 for 5 yards (M.Peters). FUMBLES (M.Peters), RECOVERED by KC-M.Peters at DEN 45. M.Peters for 45 yards, TOUCHDOWN. PENALTY on KC-M.Peters, Unsportsmanlike Conduct, 15 yards, enforced between downs.	

Kansas City Chiefs at 9:29

H.Butker extra point is GOOD, Center-J.Winchester, Holder-D.Colquitt.

DEN 0 KC 7, 0 plays, 45 yards, 0:00 drive, 5:31 elapsed

 $H. Butker\ kicks\ 65\ yards\ from\ KC\ 20\ to\ DEN\ 15.\ C. Latimer\ MUFFS\ catch,\ touched\ at\ DEN\ 15,\ and\ recovers\ at\ DEN\ 23.\ C. Latimer\ to\ DEN\ 30\ for\ 7\ yards\ (E. Murray).$

Denver Broncos at 9:29, (1st play from scrimmage 9:23)

1-10-DEN 30	(9:23) C.Anderson up the middle to DEN 35 for 5 yards (J.Houston; R.Nunez-Roches).
2-5-DEN 35	(8:51) C.Anderson right end to DEN 34 for -1 yards (D.Ford).
3-6-DEN 34	(8:06) (Shotgun) T.Siemian pass incomplete short left to A.Derby.
4-6-DEN 34	(8:00) R.Dixon punts 34 yards to KC 32, Center-C.Kreiter, downed by DEN-C.Kreiter.

H.Butker extra point is GOOD, Center-J.Winchester, Holder-D.Colquitt.

Kansas City Chiefs at 7:50

 insus city ciness u	• • • • • • • • • • • • • • • • • • • •	
1-10-KC 32	(7:50) A.Smith pass incomplete short right to K.Hunt.	
2-10-KC 32	(7:45) (Shotgun) A.Smith pass short left to K.Hunt to KC 40 for 8 yards (B.Roby).	
3-2-KC 40	(7:07) (Shotgun) A.Smith pass incomplete deep right to D.Robinson.	
	PENALTY on DEN-J.Simmons, Unnecessary Roughness, 15 yards, enforced at KC 40 - No Play.	X2
<u>1-10-DEN 45</u>	(7:01) A.Smith pass incomplete short right to T.Hill [K.Edebali].	
2-10-DEN 45	(6:55) (Shotgun) A.Smith pass short right to T.Kelce to DEN 29 for 16 yards (A.Talib; Z.Anderson).	Р3
<u>1-10-DEN 29</u>	(6:18) (Shotgun) A.Smith pass deep left to T.Kelce for 29 yards, TOUCHDOWN.	P4

DEN 0 KC 14, 5 plays, 68 yards, 1 penalty, 1:39 drive, 8:49 elapsed

H.Butker kicks 65 yards from KC 35 to end zone, Touchback.

Denver Broncos at 6:11

1-10-DEN 25 (6:11) T.Siemian pass deep right intended for J.Heuerman INTERCEPTED by M.Peters at KC 48. M.Peters to DEN 43 for 9 yards (V.Green).

Kansas City Chiefs at 5:59

1-10-DEN 43	(5:59) (Shotgun) K.Hunt right end to DEN 28 for 15 yards (J.Simmons).	R5
1-10-DEN 28	(5:11) (Shotgun) PENALTY on KC-T.Hill, False Start, 5 yards, enforced at DEN 28 - No Play.	
1-15-DEN 33	(4:52) (Shotgun) A.Smith pass incomplete short left to T.Kelce.	
2-15-DEN 33	(4:48) (Shotgun) PENALTY on DEN-S.Ray, Neutral Zone Infraction, 5 yards, enforced at DEN 33 - No Play.	
2-10-DEN 28	(4:48) (Shotgun) A.Smith pass deep middle to T.Kelce to DEN 9 for 19 yards (A.Talib).	P6
	Timeout #1 by KC at 04:07.	

Denver Broncos vs Kansas City Chiefs at Arrowhead Stadium

(4:07) A.Smith pass incomplete short left to A.Wilson.

0

14

1-9-DEN 9

Denver Broncos

Kansas City Chiefs

	Score Poss R P X T 3 Down 4 Down	
END OF QUARTER		
1-10-KC 34	(:16) C.Anderson up the middle to KC 27 for 7 yards (R.Parker).	
3-2-KC 38	(:53) (Shotgun) T.Siemian pass short right to C.Latimer to KC 34 for 4 yards (M.Peters).	P4
2-2-KC 38	(1:34) J.Charles up the middle to KC 38 for no gain (B.Logan).	
<u>1-10-KC 46</u>	(2:08) J.Charles up the middle to KC 38 for 8 yards (D.Sorensen).	
2-4-DEN 48	(2:45) C.Anderson up the middle to KC 46 for 6 yards (R.Ragland).	R3
1-10-DEN 42	(3:19) (Shotgun) C.Anderson right guard to DEN 48 for 6 yards (C.Jones).	
1-10-DEN 20	(3:55) T.Siemian pass short left to D. Thomas to DEN 42 for 22 yards (D.Sorensen).	P2
Denver Broncos at 3	:55	
2-9-DEN 9	(4:02) T.Hill pass short left intended for R.Travis INTERCEPTED by D.Stewart at DEN -2. Touchback.	

1/3

1/2

0/0

0/0

2 2

8:05

6:55

0 4

1 6

Denver Broncos vs Kansas City Chiefs at Arrowhead Stadium Second Quarter Play By Play 10/30/2017 Denver Broncos continued. 2-3-KC 27 (15:00) C.Anderson up the middle to KC 25 for 2 yards (B.Logan). P5 3-1-KC 25 (14:23) (Shotgun) T.Siemian pass short left to V.Green pushed ob at KC 9 for 16 yards (E.Murray). 1-9-KC 9 (13:49) D.Booker left tackle to KC 10 for -1 yards (A.Bailey). Timeout #1 by DEN at 13:10. 2-10-KC 10 (13:10) (Shotgun) T.Siemian sacked at KC 15 for -5 yards (J.Houston). 3-15-KC 15 (12:29) (Shotgun) T.Siemian pass short middle to B.Fowler to KC 9 for 6 yards (R.Parker). (11:51) B.McManus 27 yard field goal is GOOD, Center-C.Kreiter, Holder-R.Dixon. 4-9-KC 9 Penalty on KC, Illegal Formation, declined. DEN 3 KC 14, 13 plays, 71 yards, 7:07 drive, 3:12 elapsed B.McManus kicks 47 yards from DEN 35 to KC 18. A.Sherman to KC 25 for 7 yards (D.Booker). Kansas City Chiefs at 11:48, (1st play from scrimmage 11:37) 1-10-KC 25 (11:37) K.Hunt left tackle to KC 25 for no gain (D.Wolfe; S.Ray). 2-10-KC 25 (11:03) (Shotgun) A.Smith pass short middle to T.Kelce to KC 31 for 6 yards (B.Marshall). 3-4-KC 31 (10:18) (Shotgun) A.Smith pass incomplete deep right to T.Hill. 4-4-KC 31 (10:12) D.Colquitt punts 50 yards to DEN 19, Center-J.Winchester. I.McKenzie to DEN 19 for no gain (J.Chesson). Denver Broncos at 10:03 1-10-DEN 19 (10:03) D.Booker up the middle to DEN 22 for 3 yards (C.Jones; R.Ragland). 2-7-DEN 22 (9:27) (Shotgun) T.Siemian pass incomplete short middle to V.Green. 3-7-DEN 22 (9:21) (Shotgun) T.Siemian pass incomplete short left to D. Thomas [J.Houston]. 4-7-DEN 22 (9:17) (Punt formation) PENALTY on DEN-Z.Anderson, False Start, 5 yards, enforced at DEN 22 - No Play. 4-12-DEN 17 (9:17) R.Dixon punts 37 yards to KC 46, Center-C.Kreiter, downed by DEN-J.Carter. Kansas City Chiefs at 9:07 1-10-KC 46 (9:07) A.Smith pass short left to K.Hunt to DEN 42 for 12 yards (B.Marshall). **P7** (8:24) A.Smith pass deep left to T.Hill to DEN 17 for 25 yards (A.Talib; J.Simmons). P8 1-10-DEN 42 1-10-DEN 17 (7:36) K.Hunt right end to DEN 8 for 9 yards (D.Stewart). Penalty on DEN-V.Miller, Defensive Offside, offsetting, enforced at DEN 17 - No Play. Penalty on KC-T.Hill, Illegal Block Above the Waist, offsetting. (7:12) (Shotgun) K.Hunt left end pushed ob at DEN 6 for 11 yards (J.Simmons). R9 1-10-DEN 17 1-6-DEN 6 (6:39) (Shotgun) A.Smith right end to DEN 3 for 3 yards (D.Stewart). 2-3-DEN 3 (5:56) K.Hunt left end to DEN 7 for -4 yards (S.Ray; J.Simmons). 3-7-DEN 7 (5:10) (Shotgun) A.Smith pass incomplete short middle to R.Travis. 4-7-DEN 7 (5:05) H.Butker 25 yard field goal is GOOD, Center-J.Winchester, Holder-D.Colquitt. DEN 3 KC 17, 7 plays, 47 yards, 4:05 drive, 9:58 elapsed H.Butker kicks 65 yards from KC 35 to end zone, Touchback. **Denver Broncos at 5:02** 1-10-DEN 25 (5:02) T.Siemian pass incomplete deep left to D. Thomas. 2-10-DEN 25 (4:56) C.Anderson up the middle to DEN 30 for 5 yards (R.Ragland; D.Sorensen). 3-5-DEN 30 (4:09) (Shotgun) T.Siemian pass deep right intended for J.Taylor INTERCEPTED by R.Parker at KC 21. R.Parker ran ob at KC 21 for no gain. Kansas City Chiefs at 4:00 1-10-KC 21 (4:00) K.Hunt up the middle to KC 21 for no gain (B.Marshall; Z.Anderson). 2-10-KC 21 (3:15) (Shotgun) A.Smith pass short middle to T.Hill ran ob at KC 34 for 13 yards. P10 (2:46) (Shotgun) K.Hunt up the middle to KC 38 for 4 yards (D.Stewart). 1-10-KC 34 (2:02) (Shotgun) K.Hunt left tackle to KC 45 for 7 yards (B.Marshall). R11 2-6-KC 38 Two-Minute Warning 1-10-KC 45 (1:56) (Shotgun) A.Smith scrambles up the middle to DEN 38 for 17 yards (B.Marshall). R12 Timeout #2 by KC at 01:43. (1:43) C.West left tackle to DEN 38 for no gain (B.Marshall). 1-10-DEN 38 X13 PENALTY on DEN-D. Wolfe, Defensive Holding, 5 yards, enforced at DEN 38 - No Play.

(1:36) (Shotgun) A.Smith sacked at DEN 40 for -7 yards (S.Barrett). FUMBLES (S.Barrett) [S.Barrett], RECOVERED by DEN-D.Peko at DEN

38. D.Peko to DEN 39 for 1 yard (A.Smith). **Denver Broncos at 1:29**

1-10-DEN 33

Denver Broncos vs Kansas City Chiefs at Arrowhead Stadium

1-10-DEN 39	(1:29) (Shotgun) T.Siemian pass short left to D. Thomas to DEN 47 for 8 yards (D.Johnson).
2-2-DEN 47	(1:07) (Shotgun) T.Siemian pass incomplete short left to B.Fowler.
3-2-DEN 47	(1:02) (Shotgun) T.Siemian sacked at DEN 42 for -5 yards (J.Houston).
	Timeout #2 by DEN at 00:14.
4-7-DEN 42	(:14) R.Dixon punts 48 yards to KC 10, Center-C.Kreiter, downed by DEN-A.Janovich.

Kansas City Chiefs at 0:02

1-10-KC 10 (:02) A.Smith kneels to KC 9 for -1 yards.

END OF QUARTER		Time	First Downs				Effici	iciencies	
	Score	Poss	R	P	X	T	3 Down	4 Down	
Denver Broncos	3	6:37	0	1	0	1	1/5	0/0	
Kansas City Chiefs	17	8:23	3	3	1	7	0/2	0/0	

Third Quarter Play By Play 10/30/2017

KC elects to Receive, and DEN elects to defend the West goal.

B.McManus kicks 55 yards from DEN 35 to KC 10. A.Hunt to KC 29 for 19 yards (J.Garcia-Williams).

Kansas City Chiefs at 15:00, (1st play from scrimmage 14:55)

1-10-KC 29	(14:55) (Shotgun) K.Hunt up the middle to KC 31 for 2 yards (D.Peko; D.Wolfe).
2-8-KC 31	(14:18) (Shotgun) A.Smith pass short left to D.Robinson ran ob at KC 36 for 5 yards.
3-3-KC 36	(13:46) (Shotgun) A.Smith pass incomplete short right to D.Harris.
4-3-KC 36	(13:38) D.Colquitt punts 47 yards to DEN 17, Center-J.Winchester. I.McKenzie MUFFS catch, RECOVERED by KC-D.Thomas at DEN 16. D.Thomas to DEN 16 for no gain (I.McKenzie).

Kansas City Chiefs at 13:24

4-8-DEN 14	(12:35) H.Butker 32 yard field goal is GOOD, Center-J.Winchester, Holder-D.Colquitt.
3-10-DEN 16	(13:15) (Shotgun) A.Smith pass short right to K.Hunt to DEN 14 for 2 yards (B.Marshall).
2-10-DEN 16	(13:19) (Shotgun) A.Smith pass incomplete short left to T.Hill.
1-10-DEN 16	(13:24) (Shotgun) A.Smith pass incomplete deep right to T.Kelce.

DEN 3 KC 20, 4 plays, 2 yards, 0:54 drive, 2:30 elapsed

H.Butker kicks 61 yards from KC 35 to DEN 4. C.Latimer to DEN 25 for 21 yards (J.Chesson).

Denver Broncos at 12:30, (1st play from scrimmage 12:26)

	, , , , , , , , , , , , , , , , , , , ,	
4-7-KC 15	(8:15) B.McManus 34 yard field goal is GOOD, Center-C.Kreiter, Holder-R.Dixon.	
3-7-KC 15	(8:21) (Shotgun) T.Siemian pass incomplete short middle to B.Fowler.	
2-7-KC 15	(8:27) T.Siemian pass incomplete short left to A.Janovich.	
<u>1-10-KC 18</u>	(9:04) (Shotgun) D.Booker up the middle to KC 15 for 3 yards (A.Bailey).	
3-2-KC 44	(9:46) (Shotgun) D.Booker up the middle to KC 18 for 26 yards (R.Parker).	R
2-3-KC 45	(10:32) J.Charles up the middle to KC 44 for 1 yard (D.Johnson).	
1-10-DEN 48	(11:07) T.Siemian pass short left to C.Anderson pushed ob at KC 45 for 7 yards (R.Ragland).	
1-10-DEN 36	(11:50) C.Anderson up the middle to DEN 48 for 12 yards (D.Sorensen).	F
1-10-DEN 25	(12:26) (Shotgun) C.Anderson up the middle to DEN 36 for 11 yards (R.Parker).	R

DEN 6 KC 20, 9 plays, 60 yards, 4:19 drive, 6:49 elapsed

B.McManus kicks 65 yards from DEN 35 to KC 0. A.Hunt to KC 28 for 28 yards (A.Janovich).

Kansas City Chiefs at 8:11, (1st play from scrimmage 8:06)

1-10-KC 28	(8:06) (Shotgun) A.Smith pass incomplete short left to T.Hill.
2-10-KC 28	(8:01) (Shotgun) K.Hunt left end to KC 30 for 2 yards (C.Harris).
3-8-KC 30	(7:16) (Shotgun) A.Smith pass incomplete short middle to C.West.
4-8-KC 30	(7:09) D.Colquitt punts 53 yards to DEN 17, Center-J.Winchester. I.McKenzie to DEN 20 for 3 yards (U.Eligwe).

D

Denver Broncos at	6:58	
1-10-DEN 20	(6:58) T.Siemian pass short left to D. Thomas pushed ob at DEN 31 for 11 yards (D.Sorensen).	P9
1-10-DEN 31	(6:30) C.Anderson left end to DEN 32 for 1 yard (C.Jones; K.Acker).	
2-9-DEN 32	(5:51) T.Siemian pass short right to B.Fowler to KC 39 for 29 yards (R.Parker).	P10
<u>1-10-KC 39</u>	(5:12) (Shotgun) T.Siemian sacked at KC 40 for -1 yards (sack split by B.Logan and R.Nunez-Roches).	
2-11-KC 40	(4:27) (Shotgun) C.Anderson up the middle pushed ob at KC 26 for 14 yards (K.Acker).	
	PENALTY on DEN-M. Watson, Offensive Holding, 10 yards, enforced at KC 31.	
2-12-KC 41	(3:54) (Shotgun) J.Charles right end to KC 39 for 2 yards (J.Houston).	
3-10-KC 39	(3:08) (Shotgun) T.Siemian pass short left to C.Latimer to KC 28 for 11 yards (K.Acker).	P11
<u>1-10-KC 28</u>	(2:33) (Shotgun) C.Anderson up the middle to KC 23 for 5 yards (B.Logan).	
2-5-KC 23	(1:59) (Shotgun) T.Siemian pass incomplete deep left to D. Thomas.	
	PENALTY on KC-K.Acker, Defensive Pass Interference, 14 yards, enforced at KC 23 - No Play.	X12
<u>1-9-KC 9</u>	(1:52) D.Booker right end to KC 6 for 3 yards (J.Houston).	

DEN 13 KC 20, 10 plays, 80 yards, 1 penalty, 5:44 drive, 13:46 elapsed

R13

B.McManus kicks 65 yards from DEN 35 to end zone, Touchback.

Kansas City Chiefs at 1:14

2-6-KC 6

1-10-KC 25 (1:14) (Shotgun) K.Hunt up the middle to KC 25 for no gain (A.Gotsis).

(1:18) D.Booker up the middle for 6 yards, TOUCHDOWN.

B.McManus extra point is GOOD, Center-C.Kreiter, Holder-R.Dixon.

Denver Broncos vs Kansas City Chiefs at Arrowhead Stadium

2-10-KC 25 (:34) (Shotgun) A.Smith pass incomplete short right.

3-10-KC 25 (:29) (Shotgun) PENALTY on DEN-D.Wolfe, Neutral Zone Infraction, 5 yards, enforced at KC 25 - No Play.

3-5-KC 30 (:29) (Shotgun) A.Smith pass short middle to T.Kelce to KC 41 for 11 yards (W.Parks).

END OF QUARTER		Time			First Downs			Efficiencies	
	Score	Poss	R	P	X	T	3 Down	4 Down	
Denver Broncos	13	10:03	4	3	1	8	2/3	0/0	
Kansas City Chiefs	20	4:57	0	1	0	1	1/4	0/0	

P14

Fourth Quarter Play By Play 10/30/2017 Kansas City Chiefs continued. 1-10-KC 41 (15:00) (Shotgun) A.Smith pass deep left to T.Kelce to DEN 26 for 33 yards (B.Roby). P15 (14:18) (Shotgun) PENALTY on KC-D.Harris, False Start, 5 yards, enforced at DEN 26 - No Play. 1-10-DEN 26 1-15-DEN 31 (14:03) (Shotgun) K.Hunt left guard to DEN 29 for 2 yards (S.Harris). 2-13-DEN 29 (13:22) (Shotgun) A.Smith pass incomplete short right. 3-13-DEN 29 (13:15) (Shotgun) A.Smith pass short left to C.West to DEN 25 for 4 yards (D.Wolfe). 4-9-DEN 25 (12:35) H.Butker 43 yard field goal is GOOD, Center-J.Winchester, Holder-D.Colquitt. DEN 13 KC 23, 8 plays, 50 yards, 1 penalty, 3:44 drive, 2:30 elapsed H.Butker kicks 58 yards from KC 35 to DEN 7. C.Latimer to DEN 27 for 20 yards (T.Smith). Denver Broncos at 12:30, (1st play from scrimmage 12:24) 1-10-DEN 27 (12:24) T.Siemian pass short middle to D. Thomas to DEN 42 for 15 yards (K.Acker). P14 (11:48) (Shotgun) C.Anderson up the middle to DEN 44 for 2 yards (S.Nelson; D.Johnson). 1-10-DEN 42 2-8-DEN 44 (11:07) (Shotgun) C.Anderson up the middle to DEN 48 for 4 yards (K.Acker). Timeout #1 by DEN at 10:20. 3-4-DEN 48 (10:20) (Shotgun) T.Siemian pass incomplete short left to A.Derby [C.Jones]. Penalty on DEN-G.Bolles, Offensive Holding, declined. 4-4-DEN 48 (10:09) (Shotgun) T.Siemian pass incomplete short middle to I.McKenzie (D.Johnson). Kansas City Chiefs at 10:06 1-10-DEN 48 (10:06) K.Hunt up the middle to DEN 47 for 1 yard (B.Marshall). 2-9-DEN 47 (9:24) (Shotgun) PENALTY on KC-E.Fisher, False Start, 5 yards, enforced at DEN 47 - No Play. 2-14-KC 48 (9:00) (Shotgun) A.Smith scrambles left end pushed ob at DEN 38 for 14 yards (B.Marshall). R16 (8:37) (Shotgun) K.Hunt right end to DEN 35 for 3 yards (D.Peko). 1-10-DEN 38 2-7-DEN 35 (7:59) (Shotgun) Direct snap to K.Hunt. K.Hunt up the middle to DEN 33 for 2 yards (V.Miller). 3-5-DEN 33 (7:12) (Shotgun) A.Smith pass incomplete short right to T.Kelce. 4-5-DEN 33 (7:07) H.Butker 51 yard field goal is GOOD, Center-J.Winchester, Holder-D.Colquitt. DEN 13 KC 26, 6 plays, 15 yards, 3:03 drive, 7:57 elapsed H.Butker kicks 70 yards from KC 35 to DEN -5. I.McKenzie to DEN 22 for 27 yards (K.Pierre-Louis). PENALTY on DEN-J.Garcia-Williams, Offensive Holding, 8 yards, enforced at DEN 16. Denver Broncos at 7:03, (1st play from scrimmage 6:58) 1-10-DEN 8 (6:58) (Shotgun) T.Siemian pass short left to D. Thomas pushed ob at DEN 18 for 10 yards (K.Acker). P15 (6:38) (Shotgun) T.Siemian pass incomplete short left to B.Fowler. 1-10-DEN 18 2-10-DEN 18 (6:35) (Shotgun) T.Siemian pass short middle intended for D. Thomas INTERCEPTED by K.Acker at DEN 31. K.Acker to DEN 22 for 9 yards (M.Paradis). Kansas City Chiefs at 6:23 1-10-DEN 22 (6:23) K. Hunt up the middle to DEN 22 for no gain (Z. Anderson). 2-10-DEN 22 (5:39) K.Hunt right end to DEN 24 for -2 yards (V.Miller). 3-12-DEN 24 (4:52) (Shotgun) A.Smith pass incomplete deep right to D.Harris (D.Stewart). 4-12-DEN 24 (4:46) H.Butker 42 yard field goal is GOOD, Center-J.Winchester, Holder-D.Colquitt. DEN 13 KC 29, 4 plays, -2 yards, 1:42 drive, 10:19 elapsed H.Butker kicks 65 yards from KC 35 to end zone, Touchback. **Denver Broncos at 4:41** 1-10-DEN 25 (4:41) (Shotgun) T.Siemian scrambles right guard to DEN 31 for 6 yards (B.Logan). 2-4-DEN 31 (4:17) (No Huddle, Shotgun) T.Siemian pass short middle to D.Booker to DEN 36 for 5 yards (D.Johnson). P16 (3:53) (No Huddle, Shotgun) T.Siemian scrambles left end ran ob at 50 for 14 yards. 1-10-DEN 36 1-10-50 (3:46) (Shotgun) T.Siemian pass short right to D.Booker to DEN 48 for -2 yards (A.Bailey; T.Kpassagnon). 2-12-DEN 48 (3:20) (Shotgun) T.Siemian pass incomplete short right to J.Taylor [C.Jones]. PENALTY on KC-C. Jones, Roughing the Passer, 15 yards, enforced at DEN 48 - No Play. X18 1-10-KC 37 (3:13) (Shotgun) T.Siemian pass incomplete short right to J.Taylor. 2-10-KC 37 P19 (3:10) (No Huddle, Shotgun) T.Siemian pass short middle to J.Heuerman to KC 26 for 11 yards (D.Johnson; S.Nelson).

(2:46) (No Huddle, Shotgun) T.Siemian pass incomplete short left to C.Latimer (S.Nelson).

(2:43) (Shotgun) T.Siemian pass short middle to J.Charles to KC 21 for 5 yards (T.Kpassagnon; D.Sorensen).

1-10-KC 26 2-10-KC 26

	Denver Broncos vs Kansas City Chiefs at Arrowhead Stadium	
3-5-KC 21	(2:09) (No Huddle, Shotgun) J.Charles up the middle to KC 11 for 10 yards (R.Parker).	R20
Two-Minute Warning		
<u>1-10-KC 11</u>	(2:00) (Shotgun) T.Siemian pass short left to A.Derby for 11 yards, TOUCHDOWN.	P2:
	TWO-POINT CONVERSION ATTEMPT. T.Siemian pass to D. Thomas is incomplete. ATTEMPT FAILS.	

DEN 19 KC 29.	 10 plays, 75 yards. 	1 nenalty.	2:46 drive.	13:05 elansed

B.McManus kicks onside 10 yards from DEN 35 to DEN 45. A.Sherman (didn't try to advance) to DEN 45 for no gain (C.Latimer).

1-10-DEN 45	(1:54) K.Hunt up the middle to DEN 47 for -2 yards (S.Barrett).
	Timeout #2 by DEN at 01:49.
2-12-DEN 47	(1:49) K.Hunt up the middle to DEN 45 for 2 yards (J.Simmons).
	Timeout #3 by DEN at 01:43.
3-10-DEN 45	(1:43) K.Hunt up the middle to DEN 47 for -2 yards (S.Harris).
	Timeout #1 by KC at 00:59.
4-12-DEN 47	(:59) D.Colquitt punts 27 yards to DEN 20, Center-J.Winchester, downed by KC-J.Winchester.

Denver Broncos at 0:48

1-10-DEN 20	(:48) (Shotgun) T.Siemian pass short middle to A.Derby to DEN 30 for 10 yards (S.Nelson).	P22
1-10-DEN 30	(:26) (No Huddle, Shotgun) T.Siemian pass short right to J.Taylor to DEN 38 for 8 yards (S.Nelson).	

2-2-DEN 38	(:08) (No Huddle, Shotgun) T.Siemian pass short middle to D.Booker to DEN 49 for 11 yards (D.Sorensen).	P23

END OF QUARTER		Time	F	irst D	owns		Efficiencies		
	Score	Poss	R	P	\mathbf{X}	T	3 Down	4 Down	
Denver Broncos	19	6:38	2	7	1	10	1/2	0/1	
Kansas City Chiefs	29	8:22	1	1	0	2	0/4	0/0	

Miscellaneous Statistics Report

Denver Broncos vs Kansas City Chiefs 10/30/2017 at Arrowhead Stadium

Ten Longest Plays for Denver Bronco			_	_
	Ten Longes	it Plavs fo	r Denver	Broncos

Yards	Qtr	Play Start	Play Description
29	3	2-9-DEN 32	(5:51) T.Siemian pass short right to B.Fowler to KC 39 for 29 yards (R.Parker).
26	3	3-2-KC 44	(9:46) (Shotgun) D.Booker up the middle to KC 18 for 26 yards (R.Parker).
22	1	1-10-DEN 20	(3:55) T.Siemian pass short left to D. Thomas to DEN 42 for 22 yards (D.Sorensen).
18	1	1-10-DEN 27	(10:49) J.Charles up the middle to DEN 45 for 18 yards (R.Parker).
16	2	3-1-KC 25	(14:23) (Shotgun) T.Siemian pass short left to V.Green pushed ob at KC 9 for 16 yards (E.Murray).
15	4	1-10-DEN 27	(12:24) T.Siemian pass short middle to D. Thomas to DEN 42 for 15 yards (K.Acker).
14	4	1-10-DEN 36	(3:53) (No Huddle, Shotgun) T.Siemian scrambles left end ran ob at 50 for 14 yards.
12	3	1-10-DEN 36	(11:50) C.Anderson up the middle to DEN 48 for 12 yards (D.Sorensen).
11	3	1-10-DEN 25	(12:26) (Shotgun) C.Anderson up the middle to DEN 36 for 11 yards (R.Parker).
11	3	1-10-DEN 20	(6:58) T.Siemian pass short left to D. Thomas pushed ob at DEN 31 for 11 yards (D.Sorensen).

Ten Longest Plays for Kansas City Chiefs

Yards	Qtr	Play Start	Play Description
33	4	1-10-KC 41	(15:00) (Shotgun) A.Smith pass deep left to T.Kelce to DEN 26 for 33 yards (B.Roby).
29	1	1-10-DEN 29	(6:18) (Shotgun) A.Smith pass deep left to T.Kelce for 29 yards, TOUCHDOWN.
25	2	1-10-DEN 42	(8:24) A.Smith pass deep left to T.Hill to DEN 17 for 25 yards (A.Talib; J.Simmons).
19	1	3-9-KC 19	(13:10) (Shotgun) A.Smith pass deep left to T.Kelce to KC 38 for 19 yards (W.Parks).
19	1	2-10-DEN 28	(4:48) (Shotgun) A.Smith pass deep middle to T.Kelce to DEN 9 for 19 yards (A.Talib).
17	2	1-10-KC 45	(1:56) (Shotgun) A.Smith scrambles up the middle to DEN 38 for 17 yards (B.Marshall).
16	1	2-10-DEN 45	(6:55) (Shotgun) A.Smith pass short right to T.Kelce to DEN 29 for 16 yards (A.Talib; Z.Anderson).
15	1	1-10-DEN 43	(5:59) (Shotgun) K.Hunt right end to DEN 28 for 15 yards (J.Simmons).
14	4	2-14-KC 48	(9:00) (Shotgun) A.Smith scrambles left end pushed ob at DEN 38 for 14 yards (B.Marshall).
13	2	2-10-KC 21	(3:15) (Shotgun) A.Smith pass short middle to T.Hill ran ob at KC 34 for 13 yards.

Touchdown Sco	oring Information				0	ffense	Def	ense	Special	Teams					
VISITOR	Denver Broncos					2		0		0					
HOME	Kansas City Chiefs					1		1		0					
Player Scoring I	Information														
Club Player		TD	Rush TD	Rec KO TD	TD	Punt In TD	nt TD	Fum TD	Misc TD	FG	ΧP	2Pt Rush	2Pt Rec	Sfty	Points
DEN B.McManu	S	0	0	0	0	0	0	0	0	2	1	0	0	0	7
DEN D.Booker		0	1	0	0	0	0	0	0	0	0	0	0	0	6
DEN A.Derby		0	0	1	0	0	0	0	0	0	0	0	0	0	6
KC H.Butker		0	0	0	0	0	0	0	0	5	2	0	0	0	17
KC T.Kelce		0	0	1	0	0	0	0	0	0	0	0	0	0	6
Possession Detail			Half			Sec	ond H	alf				Gam	е		

Possession Detail	First H	alf	Second I	Half	Game		
	Visitor	Home	Visitor	Home	Visitor	Home	
Largest Lead	0	14	0	17	0	17	
Drives Leading	0	6	0	7	0	13	
Time of Possession Leading	0:00	12:06	0:00	13:19	0:00	25:25	
Largest Deficit	-14	0	-17	0	-17	0	
Drives Trailing	6	0	6	0	12	0	
Time of Possession Trailing	12:23	0:00	16:41	0:00	29:04	0:00	
Times Score Tied Up		0		0		0	
Lead Changes		1		0		1	

Playtime Percentage Percent of playtime per player on offense, defense and special teams

	De	<i>Per</i> enver Brond		me per play	er on	offense, defense and s	•	<i>ams</i> nsas City Chi	efs		
	Do	Offense	Defense	Special Te	eams		Kui	Offense	Defense	Special	Toams
C Dallas	_		Defense	•		Mana	0		Derense	-	
G Bolles	T	73 100%		3 3		M Morse	С	62 100%		7	22%
M Watson M Paradis	T C	73 100%				Z Fulton	G	62 100%		7	22%
T Siemian	QB	73 100% 73 100%		1	3%	B Witzmann	G	62 100%		7	22%
	WR					M Schwartz	T	62 100%		7	22%
D Thomas		59 81% 55 75%		2	4.07	E Fisher	T	62 100%		7	22%
R Leary	G WR	55 75% 45 62%		2 8		A Smith	QB	62 100%			
J Taylor A Barbre	G	45 62%		3		T Kelce	TE	58 94%			100/
B Fowler	WR	44 60%		3 13	9% 41%	T Hill	WR	53 85%		4	12%
A Derby	TE	38 52%		8	25%	D Robinson	WR	51 82%		1	3%
C Latimer	WR	36 52 <i>%</i> 37 51%		20	62%	K Hunt	RB	46 74%			
C Anderson	RB	35 48%		20	02 70	D Harris	TE	41 66%		23	72%
V Green	TE	31 42%		8	25%	A Wilson	WR	16 26%		2	6%
M Garcia	G	29 40%		3	9%	D Thomas	WR	14 23%		17	53%
D Booker	RB	25 34%		18	56%	C West	RB	12 19%		3	9%
J Heuerman	TE	22 30%		1	3%	R Travis	TE	10 16%		6	19%
C McGovern	C	18 25%		3	9%	A Sherman	FB	8 13%		25	78%
I McKenzie	WR	13 18%		7	22%	A Hunt	RB	1 2%		12	38%
J Charles	RB	13 18%		,	2270	D Sorensen	SS		73 100%	9	28%
A Janovich	FB	7 10%		22	69%	K Acker	СВ		73 100%	4	12%
J Simmons	SS	7 1070	62 100%	12	38%	R Parker	FS		73 100%	1	3%
B Marshall	LB		62 100%	12	30 70	D Johnson	LB		73 100%		
D Stewart	FS		61 98%			M Peters	СВ		73 100%		
A Talib	СВ		59 95%	5	16%	J Houston	LB		63 86%		
V Miller	LB		53 85%		1070	A Bailey	DE		55 75%	3	9%
C Harris	СВ		52 84%			S Nelson	СВ		53 73%	4	12%
S Ray	LB		51 82%			E Murray	FS		47 64%	25	78%
W Parks	FS		44 71%	21	66%	F Zombo	LB		45 62%	17	53%
D Wolfe	DE		43 69%		16%	B Logan	NT		39 53%	3	9%
D Peko	NT		43 69%	Ü	.070	C Jones	DE		36 49%	1	3%
B Roby	СВ		39 63%	9	28%	D Ford	LB		28 38%		
A Gotsis	DE		28 45%		28%	R Nunez-Roches	DE		20 27%	3	9%
S Harris	DE		28 45%	7	22%	R Ragland	LB		20 27%		
Z Anderson	LB		27 44%	12	38%	J Jenkins	DE		20 27%		
S Barrett	LB		24 39%	12	38%	T Kpassagnon	LB		10 14%	2	6%
K Edebali	LB		3 5%		88%	K Pierre-Louis	LB		2 3%	25	78%
Z Kerr	DE		3 5%		9%	T Smith	LB			23	72%
J Carter	SS			29	91%	J Chesson	WR			22	69%
B Langley	СВ			18	56%	P Gaines	СВ			19	59%
J Garcia-Williams	LB			17	53%	U Eligwe	LB			17	53%
K Snyder	LB			17	53%	H Butker	K			15	47%
B McManus	K			8	25%	J Winchester	LS			12	38%
C Kreiter	LS			7	22%	D Colquitt	Р			12	38%
R Dixon	Р			7	22%	C Erving	Т			7	22%
E Wilkinson	Т			3	9%						