

3 World Championships • 8 Super Bowls • 10 AFC Title Games • 15 AFC West Titles • 22 Playoff Berths • 29 Winning Seasons







Denver Broncos (3-7) at Oakland Raiders (4-6) Sunday, Nov. 26, 2017 • 1:25 p.m. PST

Oakland-Alameda County Coliseum (53,286) • Oakland, Calif.

### **BROADCAST INFORMATION**

TELEVISION:	CBS	Kevin Harlan (play-by-play) Rich Gannon (color analyst)
LOCAL RADIO:	KOA (850 AM/94.1 FM) The Fox (103.5 FM)	Dave Logan (play-by-play) Rick Lewis (color analyst) Tyler Polumbus (sideline)
SPANISH RADIO:	KNRV (1150 AM)	Javier Olivas (play-by-play) Carlos Valdez (color analyst)

## **BRONCOS 2017 SCHEDULE**

PR	ESEASO	N				
Wk	. Day	Date	Opponent	Site	Result	Rec.
1	Thu.	Aug. 10	at Chicago	Soldier Field	W, 24-17	1-0
2	Sat.	Aug. 19	at San Francisco	Levi's Stadium	W, 33-14	2-0
3	Sat.	Aug. 26	GREEN BAY	Sports Authority Field at Mile High	W, 20-17	3-0
4	Thu.	Aug. 31	ARIZONA	Sports Authority Field at Mile High	W, 30-2	4-0
RE	GULAR	SEASON				
Wk	. Day	Date	Opponent	Site	Time/Result	TV/Rec.
1	Mon.	Sept. 11	L.A. CHARGERS	Sports Authority Field at Mile High	W, 24-21	1-0
2	Sun.	Sept. 17	DALLAS	Sports Authority Field at Mile High	W, 42-17	2-0
3	Sun.	Sept. 24	at Buffalo	New Era Field	L, 26-16	2-1
4	Sun.	Oct. 1	OAKLAND	Sports Authority Field at Mile High	W, 16-10	3-1
5	Sun.	Oct. 8	BYE			
6	Sun.	Oct. 15	N.Y. GIANTS	Sports Authority Field at Mile High	L, 23-10	3-2
7	Sun.	Oct. 22	at L.A. Chargers	StubHub Center	L, 21-0	3-3
8	Mon.	Oct. 30	at Kansas City	Arrowhead Stadium	L, 29-19	3-4
9	Sun.	Nov. 5	at Philadelphia	Lincoln Financial Field	L, 51-12	3-5
10	Sun.	Nov. 12	NEW ENGLAND	Sports Authority Field at Mile High	L, 41-16	3-6
11	Sun.	Nov. 19	CINCINNATI	Sports Authority Field at Mile High	L, 20-17	3-7
12	Sun.	Nov. 26	at Oakland	Oakland-Alameda County Coliseum	1:25 p.m. PST	CBS
13	Sun.	Dec. 3	at Miami	Hard Rock Stadium	1 p.m. EST	FOX
14	Sun.	Dec. 10	N.Y. JETS	Sports Authority Field at Mile High	2:05 p.m. MST	CBS*
15	Thu.	Dec. 14	at Indianapolis	Lucas Oil Stadium	8:25 p.m. EST	NBCNFLN₩
16	Sun.	Dec. 24	at Washington	FedExField	1 p.m. EST	CBS*
17	Sun.	Dec. 31	KANSAS CITY	Sports Authority Field at Mile High	2:25 p.m. MST	CBS*
*	All Sund	lay games	from Weeks 5-17	are eligible to be moved to a di	fferent time as p	art of the
NFL	's flex s	scheduling	format. # - Game	will also be streamed live on A	mazon.	

## **DENVER BRONCOS QUICK HITS**

The Broncos, who have won 10 of their last 12 games against the Raiders, are 51-61-2 all-time against Oakland, including 25-32 on the road. *See Pages 3-4* 

The Broncos have won a franchise-record 31 consecutive games (dating to 2012) when winning the turnover battle—the longest active streak in the NFL. See Page 5

Denver has the toughest strength of schedule in 2017 with their opponents posting a combined .578 win percentage (147-107-2) in 2016. *See Page 5* 

The Broncos, who own the most AFC West Division titles (15), can clinch their 37th all-time season with a .500 or better record in divisional play—the second most in the league since the 1970 NFL merger. *See Page 6* 

During the last seven seasons, the Broncos have compiled a 29-12 (.707) overall record in divisional play to represent the third-highest win percentage against their own division in the NFL during that span. See Page 6

The Broncos own the third-best win percentage (.606) in all of professional sports during Owner **Pat Bowlen's** tenure (1984-present). *See Page 7* 

**Pat Bowlen** ranks second among pro football owners with seven Super Bowl appearances spanning three different decades. *See Page 7* 

During President of Football Operations/GM **John Elway's** seven seasons as an executive, he has signed or extended the contracts of 16 players who have combined for 32 Pro Bowl selections with the Broncos. *See Page 9* 

Since **Elway** was hired in 2011, the Broncos rank among the NFL leaders in total wins (76), regular-season wins (70) division titles (5), Super Bowl appearances (2) and World Championships (1) during that span. *See Page 10* 

Vance Joseph is in his first season with the Broncos after being named the 16th head coach in franchise history. *See Page 11* 

Wide receiver **Demaryius Thomas** is one catch away from becoming the sixth active player to reach 600 career receptions. *See Page 12* 

The Broncos (third in total defense - 283.2 ypg) rank fourth against the run (85.5 ypg) and fifth against the pass (197.7 ypg), joining Carolina as the only NFL teams to rank in the Top 5 in both categories. *See Page 14* 

Outside linebacker **Von Miller** has totaled the most sacks (81.5) in the NFL since entering the league in 2011 and his 0.83 sacks per game are the third most in history since 1982. *See Page 15* 

### **2017 AFC WEST STANDINGS**

Team	W	L	Т	PF	PA	Home	Road	AFC	NFC	DIV	Streak
Kansas City	6	4	0	262	220	3-1	3-3	4-2	2-2	2-1	Lost 2
Oakland	4	6	0	204	247	2-3	2-3	4-5	0-1	1-2	Lost 1
L.A. Chargers	4	6	0	221	196	2-3	2-3	3-5	1-1	2-2	Won 1
Denver	3	7	0	183	259	3-3	0-4	2-5	1-2	2-2	Lost 6

## DENVER AT OAKLAND

## DENVER BRONGOS





## 2017 TEAM COMPARISONS

## **BRONCOS/RAIDERS 2017 TEAM COMPARISON**

	BRONCOS	RAIDERS
Record		4-6
Turnover Margin (NFL Rank)	16 (31st)	9 (T-29th)
OFFENSE		
Net Yards Per Game (NFL Rank)	329.8 (18th).	.326.5.0 (21st)
Yards Per Play (NFL Rank)	. ,	. ,
Points Per Game (NFL Rank)	( )	( <i>)</i>
Possession Average		
Net Rushing Yards Per Game		
Net Passing Yards Per Game	. ,	. ,
Had Intercepted/Yards		
Sacks Allowed/Yards	31/201.	15/88
Fumbles/Lost	17/9.	17/6
Third Down Pct. (NFL Rank)	41.8% (8th).	41.1% (9th)
Red Zone TD Pct. (NFL Rank)	. 45.5% (29th).	.61.9% (T-4th)
Giveaways	23.	15
DEFENSE		
Net Yards Per Game (NFL Rank)	283.2 (3rd)	367.0 (26th)
Yards Per Play (NFL Rank)		. ,
Points Per Game (NFL Rank)	. ,	. ,
Net Rushing Yards Per Game	· · · ·	. ,
Net Passing Yards Per Game	. ,	. ,
Intercepted By/Yards.	. ,	. ,
Sacks For/Yards		
Opponent Fumbles/Lost		
Third Down Pct. (NFL Rank)		
Red Zone TD Pct. (NFL Rank)		· · · ·
Takeaways	. ,	
SPECIAL TEAMS		
Punts-Average Yards (Gross)	ΔΔΛ	50.0
Punts-Average Yards (Net)		
Punt Returns-Average Per		
Punt Returns-Average Per Allow		
Kickoff Returns-Average Per		
Kickoff Returns-Average Per Allo		
Field Goals Made/Attempted		
<u>PENALTIES</u> Benalties Against/Vards	70/500	67/000
Penalties Against/Yards Oppopent Penalties Against/Vard		
Opponent Penalties Against/Yarc		

## **BRONCOS/RAIDERS 2017 INDIVIDUAL COMPARISON**

·	
BRONCOS	RAIDERS
PASSING Y/Siemian1,669Osweiler701	Carr 2,191
RUSHING Y C. Anderson573 Charles281 Booker151	Lynch
RECEIVING Y	/ <u>ARDS</u> Cook535
Thomas	Crabtree
POINTS SC	NREN
McManus	Tavecchio
INTERCEPT	IONS
Five Players 1	
SACKS	
Miller 8.0	
Barrett 3.0 Three Players 2.0	Edwards
DEFENSIVE TACKLES (PF	ESS BOX TOTALS)
Marshall69	Carrie
Simmons	Joseph
Davis	Nelson
Miller	Mack
KICKOFF RETUR	NS (AVG.)
Booker	
	Richard 5 (9.0)
Langley 5 (33.6) McKenzie 3 (16.7)	
	0 (4)(0 )
PUNT RETURN McKenzie 20 (9.3)	<u>S (AVG.)</u> Richard 16 (5.4)
Sharp*	monaru 10 (J.4)
FIELD GO	
McManus17/23 (.739)	Tavecchio 12/14 (.857)
PUNTS (GROSS/	NET AVG.)
Dixon 43 (44.4/39.9)	King 40 (50.0/44.5)
* - player not currently	on active roster

\* - player not currently on active roster

## DENVER AT OAKLAND

### SUNDAY, NOV. 26, 2017







## **BRONCOS-RAIDERS SERIES RESULTS**

## **BRONCOS/RAIDERS ALL-TIME RESULTS**

BRUNCUS/RAIDERS ALL-TIME RESULTS						
Season (Date)	W/L	Result	Site			
1960 (10/2)	W	@Denver 31, Oakland 14	Bears Stadium			
1960 (12/17)	L	@Oakland 48, Denver 10	Candlestick Park			
1961 (10/1)	L	@Oakland 33, Denver 19	Candlestick Park			
1961 (10/15)	W	@Denver 27, Oakland 24	Bears Stadium			
1962 (10/5)	W	@Denver 44, Oakland 7	Bears Stadium			
1962 (10/14)	W	Denver 23, @Oakland 6	Frank Youell Field			
1963 (11/28)	L	Oakland 26, @Denver 10	Bears Stadium			
1963 (12/15)	L	@Oakland 35, Denver 31	Frank Youell Field			
1964 (10/25)	L	@Oakland 40, Denver 7	Frank Youell Field			
1964 (11/29)	Т	@Denver 20, Oakland 20	Bears Stadium			
1965 (11/21)	L	Oakland 28, @Denver 20	Bears Stadium			
1965 (12/5)	L	@Oakland 24, Denver 13	Frank Youell Stadium			
1966 (11/20)	L	Oakland 17, @Denver 3	Bears Stadium			
1966 (12/11)	L	@Oakland 28, Denver 10	Oakland-Alameda County Coliseum			
1967 (9/10)	Ĺ	@Oakland 51, Denver 0	Oakland-Alameda County Coliseum			
1967 (11/5)	Ĺ	Oakland 21, @Denver 17	Bears Stadium			
1968 (11/10)	L	Oakland 43, @Denver 7	Bears Stadium			
1968 (12/8)	Ĺ	@Oakland 33, Denver 27	Oakland-Alameda County Coliseum			
1969 (12/0)	L	Oakland 24, @Denver 14	Mile High Stadium			
1969 (11/9)	Ĺ	@Oakland 41, Denver 10	Oakland-Alameda County Coliseum			
1970 (10/11)	L	@Oakland 35, Denver 23	Oakland-Alameda County Coliseum			
1970 (11/15)	L	Oakland 24, @Denver 19	Mile High Stadium			
1970 (11/13) 1971 (10/10)	L	Oakland 27, @Denver 16	Mile High Stadium			
1971 (10/10) 1971 (12/19)	L	@Oakland 21, Denver 13	Oakland-Alameda County Coliseum			
	Ŵ	<b>Denver 30, @Oakland 23</b>	Oakland-Alameda County Coliseum			
<b>1972 (10/22)</b>						
1972 (11/19)	L T	Oakland 37, @Denver 20 @Denver 23, Oakland 23	Mile High Stadium			
1973 (10/22)	L		Mile High Stadium Oakland-Alameda County Coliseum			
1973 (12/16)	L	@Oakland 21, Denver 17				
1974 (11/3)	W	Oakland 28, @Denver 17 Denver 20, @Oakland 17	Mile High Stadium Oakland-Alameda County Coliseum			
<b>1974 (11/24)</b>		· · · · · · · · · · · · · · · · · · ·				
1975 (11/2) 1075 (10/9)	L	Oakland 42, @Denver 17 @Oakland 17, Denver 10	Mile High Stadium			
1975 (12/8)		@Oakland 17, Denver 10	Oakland-Alameda County Coliseum			
1976 (10/17)	L	Oakland 17, @Denver 10	Mile High Stadium			
1976 (10/31)	L	@Oakland 19, Denver 6	Oakland-Alameda County Coliseum			
<b>1977 (10/16)</b>	W	Denver 30, @Oakland 7	Oakland-Alameda County Coliseum			
1977 (10/30)	L	Oakland 24, @Denver 14	Mile High Stadium			
1977 (1/1)	W	@Denver 20, Oakland 17				
1978 (9/3)	W	@Denver 14, Oakland 6	Mile High Stadium			
<b>1978 (12/3)</b>	W	Denver 21, @Oakland 6	Oakland-Alameda County Coliseum			
1979 (9/30)	L	@Oakland 27, Denver 3	Oakland-Alameda County Coliseum			
1979 (11/25)	L	Oakland 14, @Denver 10	Mile High Stadium			
1980 (12/1)	L	@Oakland 9, Denver 3	Oakland-Alameda County Coliseum			
1980 (12/14)	L	Oakland 24, @Denver 21	Mile High Stadium			
1981 (9/6)	W	@Denver 9, Oakland 7	Mile High Stadium			
1981 (10/4)	W	Denver 17, @Oakland 0	Oakland-Alameda County Coliseum			
1982 (12/26)	L	@Los Angeles 27, Denver				
1983 (9/25)	L	Los Angeles 22, @Denver	•			
1983 (11/13)	L	@Los Angeles 22, Denver				
1984 (9/30)	W	@Denver 16, Los Angeles	•			
1984 (10/28)	W	Denver 22, @Los Angeles				
1985 (11/24)	L	@Los Angeles 31, Denver	28 (OT) L.A. Coliseum			
1985 (12/8)	L	Los Angeles 17, @Denver	14 (OT) Mile High Stadium			
1986 (9/7)	W	@Denver 38, Los Angeles				
1986 (11/2)	W	Denver 21, @Los Angeles				
1987 (10/12)	W	@Denver 30, Los Angeles				
1987 (11/22)	W	Denver 23, @Los Angeles				
1988 (9/26)	L	Los Angeles 30, @Denver				

(12/4)	L	@Los Angeles 21, Denver 2	20 L.A. Coliseum
(9/24)	W	@Denver 31, Los Angeles	21 Mile High Stadium
(12/3)	L	@Los Angeles 16, Denver	13 (OT) L.A. Coliseum
(9/9)	L	@Los Angeles 14, Denver	9 L.A. Coliseum
(12/2)	L	Los Angeles 23, @Denver	
(9/8)	L	@Los Angeles 16, Denver	
(11/10)	L	Los Angeles 17, @Denver	
(9/6)	Ŵ	@Denver 17, Los Angeles	-
(11/22)	Ľ	@Los Angeles 24, Denver	•
(10/18)	L	Los Angeles 23, @Denver 2	
(1/2)	L	@Los Angeles 33, Denver	5
(1/2) (1/9)	L	@Los Angeles 42, Denver 2	
. ,	L	•	
(9/18)		Los Angeles 48, @Denver	-
(12/11)	L	@Los Angeles 23, Denver	
(10/16)	W	@Denver 27, Oakland 0	Mile High Stadium
(12/24)	W	Denver 31, @Oakland 28	Oakland-Alameda County Coliseum
(11/4)	W	Denver 22, @Oakland 21	Oakland-Alameda County Coliseum
(12/15)	W	@Denver 24, Oakland 19	Mile High Stadium
(10/19)	L	@Oakland 28, Denver 25	Oakland-Alameda County Coliseum
(11/24)	W	@Denver 31, Oakland 3	Mile High Stadium
(9/20)	W	Denver 34, @Oakland 17	Oakland-Alameda County Coliseum
(11/22)	W	@Denver 40, Oakland 14	Mile High Stadium
(10/10)	W	Denver 16, @Oakland 13	Network Associates Coliseum
(11/22)	W	@Denver 27, Oakland 21	(OT) Mile High Stadium
(9/17)	W	Denver 33, @Oakland 24	Network Associates Coliseum
(11/13)	W	@Denver 27, Oakland 24	Mile High Stadium
(11/5)	L	@Oakland 38, Denver 28	Network Associates Coliseum
(12/30)	W	@Denver 23, Oakland 17	INVESCO Field at Mile High
(11/11)	L	Oakland 34, @Denver 10	INVESCO Field at Mile High
(12/22)	L	@Oakland 28, Denver 16	Network Associates Coliseum
(9/22)	W	@Denver 31, Oakland 10	INVESCO Field at Mile High
(11/30)	W	Denver 22, @Oakland 8	Network Associates Coliseum
(10/17)	W	Denver 31, @Oakland 3	Network Associates Coliseum
(11/28)	L	Oakland 25, @Denver 24	INVESCO Field at Mile High
(11/13)	W	Denver 31, @Oakland 17	McAfee Coliseum
(12/24)	W	@Denver 22, Oakland 3	<b>INVESCO</b> Field at Mile High
(10/15)	W	@Denver 13, Oakland 3	INVESCO Field at Mile High
(11/12)	W	Denver 17, @Oakland 13	McAfee Coliseum
(9/16)	W	@Denver 23, Oakland 20	
(12/2)	L	@Oakland 34, Denver 20	McAfee Coliseum
(9/8)	w	Denver 41, @Oakland 14	McAfee Coliseum
(11/23)	L	Oakland 31, @Denver 10	INVESCO Field at Mile High
(9/27)	Ŵ	Denver 23, @ Oakland 3	OakAlameda County Coliseum
(12/20)	L	Oakland 20. @Denver 19	INVESCO Field at Mile High
(10/24)	L	Oakland 59, @Denver 14	INVESCO Field at Mile High
(10/24)	L	@Oakland 39, Denver 23	Oak Alameda County Coliseum
			5
(9/12)	L	Oakland 23, @ Denver 20	Sports Authority Field at Mile High
(11/6)	W	Denver 38, @Oakland 24	O.co Coliseum
(9/30)	W	@Denver 37, Oakland 6	Sports Authority Field at Mile High
(12/6)	W	Denver 26, @Oakland 13	O.co Coliseum
(9/23)	W		Sports Authority Field at Mile High
(12/29)	W	Denver 34, @Oakland 14	O.co Coliseum
(11/9)	W	Denver 41, @Oakland 17	O.co Coliseum
(12/28)	W		Sports Authority Field at Mile High
(10/11)	W	Denver 16, @Oakland 10	O.co Coliseum
(12/13)	L	Oakland 15, @Denver 10	Sports Authority Field at Mile High
(11/6)	L	@Oakland 30, Denver 20	Oakland Coliseum
(1/1)	W	@Denver 24, Oakland 6	Sports Authority Field at Mile High
(10/1)	W		Sports Authority Field at Mile High
* - AFC	CChamp	oionship Game;** - AFC Wi	ild Card Playoff Game





## WEEKLY RELEASE

## **BRONCOS-RAIDERS SERIES INFO / WHAT TO WATCH FOR / CONNECTIONS**

### BRONCOS/RAIDERS SERIES BREAKDOWN (REGULAR SEASON)

114

### Series Meetings:

**Broncos Record:** 51-61-2 (Home: 26-29-2 / Away: 25-32-0) First Game: at Den. 31, Oak. 14 (10/2/60) Last Game: at Den. 16, Oak. 10 (10/1/17) **Current Streak:** Won 2 Longest Den. Win Streak: 8 (11/6/11 - 12/13/15) 14 (11/21/65 - 12/19/71) Longest Oak, Win Streak: at Den. 16, Oak. 10 (10/1/17) Last Den. Home Win: Oak. 15, at Den. 12 (12/13/15) Last Den. Home Loss: Last Den. Road Win: Den. 16, at Oak. 10 (10/11/15) at Oak. 30, Den. 20 (11/6/16) Last Den. Road Loss: Den. Shutouts: 2x, last, at Den. 27, Oak. 0 (10/16/95) **Oak. Shutouts:** 2x. last. at L.A. 24. Den. 0 (11/22/92) Most Den. Points: 47, (12/28/14): at Den. 47, Oak. 14 Most Oak. Points: 59, (10/24/10): Oak. 59, at Den. 14 Total Den. Points: 2.346 Total Oak. Points: 2.416 Average Den. Points: 20.6 Average Oak. Points: 21.2 Largest Den. Win: 37, (10/5/62): at Den. 44, Oak. 7 Largest Oak. Win: 51, (9/10/67): at Oak. 51, Den. 0 Most Pts., Both Teams: 74, (9/7/86): Den. 38, at Oak. 36 Fewest Pts., Both Teams: 12, (12/1/80): at Oak. 9, Den. 3

### WHAT TO WATCH FOR vs. RAIDERS

### TEAM (2-2 AFC West rec.; 1-0 against Oakland in 2017)

\* - Needs a win to ensure at least a .500 record in divisional play for the 37th time in 48 seasons overall (and 20th time in the last 22 years).

\* - Needs a win to earn its 18th all-time season sweep of the Raiders

### OLB VON MILLER (8 sacks in 2017)

\* - Needs two sacks to become the first player in Broncos history with six 10-sack seasons; also can join Simon Fletcher (5, 1989-93) and Paul Smith (4, 1970-73) as the only three players in team history with four consecutive 10-sack seasons.

### NT DOMATA PEKO SR. (122 consecutive starts)

 \* - Can extend his starting streak to 123 games—the longest active streak by an NFL defensive lineman.

### CB AQIB TALIB (10 career INT-TDs)

\* - Can tie Darren Sharper and Charles Woodson for the second most career interceptions returned for touchdowns.

### WR DEMARYIUS THOMAS (599 rec., 8,337 rec. yds., 55 rec. TDs)

 Needs one catch to become the sixth active player to reach 600 career receptions.

\* - Needs one receiving touchdown to pass Shannon Sharpe for second place on the franchise's all-time list behind Rod Smith (68).

 Needs 103 receiving yards to pass Shannon Sharpe (8,439) for second place on the franchise's all-time list.

## **BRONCOS/RAIDERS CONNECTIONS**

### **CROSSING PATHS (COLLEGE)**

Broncos OLB DeMarcus Walker played at Florida State with Oakland DE Mario Edwards Jr. (2013-15) and was coached by Raiders Linebackers Coach Sal Sunseri from 2013-14 with the Seminoles... Broncos WR Bennie Fowler III was Michigan State teammates with Oakland LB Shilique Calhoun and QB Connor Cook from 2011-13.

### **CROSSING PATHS (PRO)**

Denver CB Aqib Talib played in Tampa Bay with Raiders T Donald Penn (2008-12)... Broncos RB Jamaal Charles and T Donald Stephenson were Kansas City teammates with Oakland C Rodney Hudson (2012-15) and CB Sean Smith (2013-15) while Raiders Running Backs Coach Bernie Parmalee coached tight ends for the Chiefs (2010-12)... Denver S Darian Stewart (2014) was Baltimore teammates with Raiders OL Kelechi Osemele... Stewart also played alongside Oakland TE Jared Cook in St. Louis in 2013... Broncos NT Domata Peko Sr., Raiders S Reggie Nelson (2010-15) and OL Marshall Newhouse (2015) were teammates in Cincinnati.

### FORMER BRONCOS ON THE RAIDERS

Oakland **Head Coach Jack Del Rio** was Denver's defensive coordinator for three seasons (2012-14) and the interim head coach for Weeks 10-13 of the 2013 season... **Del Rio** is the second consecutive Broncos defensive coordinator to be hired as the head coach in Oakland (Dennis Allen was with the Broncos' defensive coordinator in 2011 and the head coach of the Raiders from 2012-14).

### FORMER RAIDERS ON THE BRONCOS

Outside Linebackers Coach Fred Pagac coached Oakland's linebackers from 2001-03... Defensive Coordinator Joe Woods was the defensive backs coach in Oakland in 2014... Offensive Coordinator Bill Musgrave coached the Raiders' quarterbacks in 1997 before returning to the organization as the offensive coordinator from 2015-16... Broncos Assistant Defensive Backs Coach Johnnie Lynn worked as the defensive backs coach in Oakland from 2012-14... Defensive Backs Coach Marcus Robertson served in his same position with the Raiders from 2015-16... DE Shelby Harris was drafted by the Raiders in 2014 and played with the club through the 2015 season.

### **HOMETOWN CONNECTIONS**

Oakland Special Teams Coordinator Brad Seely was a Colorado State graduate assistant in 1979... Oakland Assistant Wide Receivers Coach Nick Holz was a three-year letter-winner at Colorado as both a wide receiver and holder (2004-06)... Raiders Assistant Head Coach-Defense John Pagano, is not only a native of Boulder, Colo., but he also graduated from Mesa State College before spending time as a coach at the college in Grand Junction, Colo.... Travis Smith, Oakland's Outside Linebackers Coach, was an offensive technical intern in 2011 for the University of Colorado... Oakland LB Cory James played at Colorado State during the 2012-15 seasons and ranks fourth on CSU's all-time sacks list (24)... Raiders Safeties Coach Brent Vieselmeyer served as head coach at Valor Christian High School in Highlands Ranch, Colo., where he began the schools football program.

### DENVER AT OAKLAND

## Denver Broncos



## WEEKLY RELEASE

## NFL STANDINGS / SCHEDULE / TEAM NOTES

2017 NFL STANDINGS											
AFC Ea	AFC East										
Team	W	L	Т	Pct	PF	PA	Home	Road	Div	AFC	NFC
N.E.	8	2	0	.800	290	203	3-2	5-0	1-0	5-1	3-1
Buf.	5	5	0	.500	208	250	4-1	1-4	1-1	3-3	2-2
Mia.	4	6	0	.400	157	254	2-3	2-3	1-1	3-3	1-3
NYJ.	4	6	0	.400	201	222	3-2	1-4	2-3	4-4	0-2
AFC No	rth										
Team	W	L	Т	Pct	PF	PA	Home	Road	Div	AFC	NFC
Pit.	8	2	0	.800	227	165	3-1	5-1	3-0	6-1	2-1
Bal.	5	5	0	.500	213	171	2-2	3-3	2-1	4-3	1-2
Cin.	4	6	0	.400	169	199	2-2	2-4	1-2	4-5	0-1
Cle.	0	10	0	.000	150	259	0-6	0-4	0-3	0-8	0-2
AFC So	uth										
Team	W	L	Т	Pct	PF	PA	Home	Road	Div	AFC	NFC
Jac.	7	3	0	.700	245	141	3-2	4-1	2-1	7-2	0-1
Ten.	6	4	0	.600	222	253	4-1	2-3	2-1	5-4	1-0
Hou.	4	6	0	.400	267	262	3-3	1-3	1-2	3-4	1-2
Ind.	3	7	0	.300	179	280	2-3	1-4	1-2	2-4	1-3
AFC We	est										
Team	W	L	Т	Pct	PF	PA	Home	Road	Div	AFC	NFC
K.C.	6	4	0	.600	262	220	3-1	3-3	2-1	4-2	2-2
LAC	4	6	0	.400	221	196	2-3	2-3	2-2	3-5	1-1
Oak.	4	6	0	.400	204	247	2-3	2-3	1-2	4-5	0-1
Den.	3	7	0	.300	183	259	3-3	0-4	2-2	2-5	1-2
NFC Ea	st										
Team	W	L	Т	Pct	PF	PA	Home	Road	Div	NFC	AFC
Phi.	9	1	0	.900	320	188	5-0	4-1	4-0	7-0	2-1
Dal.	5	5	0	.500	242	242	2-3	3-2	2-1	4-4	1-1
Was.	4	6	0	.400	238	266	2-3	2-3	0-3	3-5	1-1
NYG	2	8	0	.200	162	247	1-4	1-4	0-2	0-7	2-1
NFC No	rth										
Team	W	L	Т	Pct	PF	PA	Home	Road	Div	NFC	AFC
Min.	8	2	0	.800	241	172	5-1	3-1	2-1	6-1	2-1
Det.	6	4	0	.600	271	234	2-3	4-1	3-0	5-3	1-1
G.B.	5	5	0	.500	204	230	3-3	2-2	2-2	4-4	1-1
Chi.	3	7	0	.300	174	221	2-4	1-3	0-4	1-7	2-0
NFC So	uth										
Team	W	L	Т	Pct	PF	PA	Home	Road	Div	NFC	AFC
N.O.	8	2	0	.800	302	196	4-1	4-1	2-0	6-1	2-1
Car.	7	3	0	.700	213	180	3-2	4-1	2-1	4-3	3-0
Atl.	6	4	0	.600	231	210	2-2	4-2	0-1	5-1	1-3
T.B.	4	6	0	.400	203	228	3-2	1-4	0-2	2-4	2-2
NFC We	est										
Team	W	L	Т	Pct	PF	PA	Home	Road	Div	NFC	AFC
LAR	7	3	0	.700	303	186	3-2	4-1	2-1	4-3	3-0
Sea.	6	4	0	.600	242	199	3-2	3-2	3-0	4-3	2-1
Ari.	4	6	0	.400	176	254	2-2	2-4	2-2	3-5	1-1
S.F.	1	9	0	.100	174	260	1-4	0-5	0-4	1-8	0-1

### **NFL SCHEDULE - REGULAR SEASON WEEK 12**

### Thursday, Nov. 23

Minnesota at Detroit	12:30 p.m. (EST)
L.A. Chargers at Dallas	3:30 p.m. (CST)
N.Y. Giants at Washington	8:30 p.m. (EST)

### Sunday, Nov. 26

· · · · · · · · · · · · · · · · · · ·
Buffalo at Kansas City 12 p.m. (CST)
Tennessee at Indianapolis 1 p.m. (EST)
Cleveland at Cincinnati
Tampa Bay at Atlanta 1 p.m. (EST)
Miami at New England 1 p.m. (EST)
Chicago at Philadelphia 1 p.m. (EST)
Carolina at N.Y. Jets 1 p.m. (EST)
Seattle at San Francisco 1:05 p.m. (PST)
New Orleans at L.A. Rams 1:25 p.m. (PST)
Jacksonville at Arizona
Denver at Oakland 1:25 p.m. (PST)
Green Bay at Pittsburgh8:30 p.m. (EST)
Manday Nay 97
Monday, Nov. 27
Houston at Baltimore

## BRONCOS OWN 31-GAME WIN STREAK WHEN WINNING TURNOVER BATTLE

Denver has won a franchise-record 31 consecutive games when winning the turnover battle (dating to 2012) to represent the longest active streak in the NFL and the longest such streak since Green Bay (34 gms.) from 2009-13.

The Broncos are 1-0 in 2017 when finishing with a turnover margin of +1 or better.

### MOST CONSECUTIVE WINS WHEN WINNING TURNOVER BATTLE (active streaks)

Team	Consecutive Wins
1. Denver	31
2. Houston	17
3. Seattle	14
4. Indianapolis	10
5. New Orleans	9

### **BRONCOS HAVE NFL'S TOUGHEST SCHEDULE IN 2017**

The Broncos have the toughest strength of schedule in 2017 with their opponents posting a combined .578 win percentage (147-107-2) in 2016.

In 2017, Denver is set to play eight games against 2016 playoff teams and 10 games against teams that finished with a .500 or better record a season ago.

### 2017 NFL STRENGTH OF SCHEDULE LEADERS

	Upp. combined 2016 record							
	Team	W	L	Т	Pct.			
1.	Denver	147	107	2	.578			
2.	Kansas City	147	108	1	.576			
3.	L.A. Chargers	145	110	1	.568			
4.	Oakland	144	111	1	.564			
5.	Buffalo	143	112	1	.561			

DENVER AT OAKLAND







## **TEAM NOTES**

## **UNRESTRICTED FREE-AGENT SIGNINGS/LOSSES**

Below is a look at the Broncos' offseason unrestricted free-agent signings and losses in 2017.

UNRESTRICTED F	REE-AGENT S	SIGNINGS, 2017
Player	Pos.	Former Club
Kasim Edebali	OLB	New Orleans
Zach Kerr	DL	Indianapolis
Ron Leary	G	Dallas
Domata Peko Sr.	NT	Cincinnati
Menelik Watson	Т	Oakland
UNRESTRICTED	FREE-AGENT	LOSSES, 2017
Player	Pos.	New Club
Thomas Gafford	LS	New Orleans
Jordan Norwood	WR	Retired
Vance Walker	DE	-
Dekoda Watson	OLB	San Francisco
Kayvon Webster	СВ	L.A. Rams
Sylvester Williams	NT	Tennessee

## **COLLEGE FREE-AGENT CARTER MAKES ACTIVE ROSTER**

For the 13th time in the last 14 years, at least one rookie college free agent made the Broncos' active roster out of training camp for the first week of the regular season.

Safety Jamal carter represents the 20th rookie college free agent to make Denver's active roster out of training camp since 1997.

### COLLEGE FREE AGENTS TO MAKE DENVER'S 53-MAN ROSTER OUT OF TRAINING CAMP, SINCE 1997

to man nooren oor or manna oam, ontoe 1337				
Player	College			
DT David Richie	Washington			
DE Cyron Brown	Western Illinois			
CB Lenny Walls	Boston College			
CB Roc Alexander	Washington			
TE Wesley Duke	Mercer			
RB Mike Bell	Arizona			
RB Selvin Young	Texas			
P Brett Kern	Toledo			
T Tyler Polumbus	Colorado			
ILB Wesley Woodyard	Kentucky			
DL Chris Baker	Hampton			
CB Cassius Vaughn	Mississippi			
CB Chris Harris	Kansas			
LS Aaron Brewer	San Diego State			
LB Steven Johnson	Kansas			
RB C.J. Anderson	California			
WR Isaiah Burse	Fresno State			
RB Juwan Thompson	Duke			
NT Kyle Peko	Oregon State			
S Jamal Carter	Miami			
	PlayerDT David RichieDE Cyron BrownCB Lenny WallsCB Roc AlexanderTE Wesley DukeRB Mike BellRB Selvin YoungP Brett KernT Tyler PolumbusILB Wesley WoodyardDL Chris BakerCB Cassius VaughnCB Chris HarrisLS Aaron BrewerLB Steven JohnsonRB C.J. AndersonWR Isaiah BurseRB Juwan ThompsonNT Kyle Peko			

### BRONCOS REACH NINE WINS FOR SIXTH STRAIGHT YEAR IN 2016

The Broncos finished the 2016 with a 9-7 record to represent their sixth consecutive season with at least nine overall wins.

Denver joins New England as the only NFL teams to win nine total games (reg. season + playoffs) in each of the last six years.

## MOST CONSECUTIVE SEASONS WITH NINE TOTAL WINS

	(active streaks)	
	Team	No.
1.	New England	16
2.	Denver	6
3.	Seattle	5
4.	Kansas City	4
5.	Green Bay	3
	Houston	3
	Pittsburgh	3

### **DENVER OWNS MOST AFC WEST CROWNS**

Denver has won 15 AFC West titles to represent the most among division members.

MOST AFC WEST DIVISION TIT	LES
Team	No.
1. Denver	15
2. Oakland	12
3. San Diego	10
4. Kansas City	7
5. Seattle	2

### **BRONCOS STRONG IN RECENT DIVISIONAL PLAY**

During the last seven seasons, the Broncos have compiled a 29-12 (.707) overall record in divisional play to represent the third-highest win percentage against their own division in the NFL during that span.

### BEST RECORDS AGAINST DIVISIONAL OPPONENTS, NFL, 2011-PRES.

(Reg. Season + Postseason)				
Team	W	L	T	Pct.
1. New England	29	8	0	.784
2. Green Bay	30	10	1	.744
3. Denver	29	12	0	.707
4. Indianapolis	26	13	0	.667
5. Pittsburgh	27	14	0	.659

### **BRONCOS RANK SECOND IN SUPER BOWL APPEARANCES**

Denver's eight Super Bowl appearances are tied for the second most in NFL history.

### MOST SUPER BOWL APPEARANCES, NFL HISTORY

moor our en bowe ar reananced, nie moronn			
	Team		No.
	1. New England		9
	2. Denver		8
	Dallas		8
	Pittsburgh		8
	5. San Francisco		6
<b>DENVER BRONCOS S</b>		SUPER BOWL SE	ASONS
Season	Coach	Opponent	Result
1977	Red Miller	Dallas	L, 27-10
1986	Dan Reeves	N.Y. Giants	L, 39-20
1987	Dan Reeves	Washington	L, 42-10
1989	Dan Reeves	San Francisco	L, 55-10
1997	Mike Shanahan	Green Bay	W, 31-24
1998	Mike Shanahan	Atlanta	W, 34-19
2013	John Fox	Seattle	Ĺ, 43-8
2015	Gary Kubiak	Carolina	W, 24-10

### SUNDAY, NOV. 26, 2017





## WEEKLY RELEASE

## **OWNER PAT BOWLEN**

## **BRONCOS A WINNER UNDER BOWLEN**

During Owner Pat Bowlen's tenure (1984-pres.), the Broncos own the second-best regular-season win percentage (.606) in the NFL and the third-best win percentage by any team in American professional sports.

### HIGHEST WIN PERCENTAGES AMONG AMERICAN PRO SPORTS TEAMS (SINCE 1984; FIGURES CURRENT THROUGH NOV. 20)

Team	League	W	L	T	Pct.
1. San Antonio Spurs	NBA	1,703	972	-	.637
2. New England Patriots	NFL	330	207	0	.615
3. Denver Broncos	NFL	325	211	1	.606
4. Los Angeles Lakers	NBA	1,621	1,054	-	.606
5. Pittsburgh Steelers	NFL	320	216	1	.597

## PAT BOWLEN A RING OF FAMER

Broncos Owner Pat Bowlen was officially enshrined as the 28th member of the Ring of Fame in 2015.

Mr. Bowlen's indelible contributions to the Broncos, the community and the NFL have established him as one of the greatest contributors in professional football history.

### PAT BOWLEN'S ALL-TIME RANKINGS AMONG PRO FOOTBALL PRIMARY OWNERS/CHAIRPERSONS

Category	No.	All-Time Rk.	Since '84
Regular-Season Wins	325	7th	1st
Overall Wins	346	6th	1st
Winning Seasons	21	T-6th	1st
Playoff Appearances	18	T-2nd	1st
Playoff Wins	21	T-3rd	2nd
Conference Championship Berths	9	T-4th	2nd
Super Bowl Appearances	7	2nd	2nd
Super Bowl Wins	3	T-4th	T-3rd

## PAT BOWLEN HAS SEVEN SUPER BOWL APPEARANCES

Broncos Owner Pat Bowlen ranks second among pro football owners with seven Super Bowl appearances.

Mr. Bowlen's teams have won three Super Bowls to tie for the fourth most under a single owner in pro football history.

### MOST SUPER BOWL APPEARANCES BY A TEAM OWNER, PROFESSIONAL FOOTBALL HISTORY

THOILSSIONAL TOOTBALL INSTOLL			
Owner	Team	No.	
1. Robert Kraft	New England	8	
2. Pat Bowlen	Denver	7	
3. Edward DeBartolo Jr.	San Francisco	5	
Clint Murchison Jr.	Dallas	5	
Joe Robbie	Miami	5	
MOST SUPER BOWL WINS BY A TEAM OWNER,			
	OOTBALL HISTORY		
Owner	Team	No.	
1. Edward DeBartolo Jr.	San Francisco	5	
Robert Kraft	New England	5	
3. Art Rooney	Pittsburgh	4	
4. Pat Bowlen	Denver	3	
Al Davis	Oakland	3	
Jerry Jones	Dallas	3	
Jack Kent Cooke	Washington	3	

## PAT BOWLEN IN 34th YEAR AS OWNER

Denver Broncos Owner Pat Bowlen, who is in his 34th year with the franchise in 2016, has received significant consideration for enshrinement into the Pro Football Hall of Fame in the contributor category.

Mr. Bowlen's outstanding contributions to the Broncos, the community and the NFL have established him as one of the greatest and most influential contributors in professional football history.

### TEAM SUCCESS

**Former NFL Commissioner Paul Tagliabue (2/2/16):** "Pat might have been the only owner who had a major role in every one of those four areas (when NFL was transformed in the late 80s and early 90s: television revenue, labor peace, stadium construction & international growth). I worked with over 100 owners. I would put Pat in the top five."

**Dallas Cowboys Owner Jerry Jones (8/3/14):** "Pat once told me: 'My fulltime job is for this franchise at the league level.' No one in ownership spent more time on league matters than Pat Bowlen... When you talk about the league and you talk about contribution during these critical years and how we have evolved from where we were in television and how we were in stadium, what we were in all of it, Pat Bowlen spent that kind of time. I do distinguish an owner that did change the course. Pat changed the course."

**Former NBC Sports Chairman Dick Ebersol (2/3/16):** "They should drive (Pat) immediately to the Hall of Fame. It was on his watch that the economic indicator of the NFL, which has always been positive, went into super orbit."

John Clayton (8/3/14): "I think it's inevitable (Pat) gets in (to the Pro Football Hall of Fame). He's what you want for an owner. He has his priorities taken care of. He's always made his franchise the best possible. He never scrimped on money. He never scrimped on resources. He always created a classy organization. So he's a winner on that front. His involvement in league issues is another big factor."

### TEAM SUCCESS

\* - Pat Bowlen is the first owner in professional football history to achieve 300 overall wins in his first 30 years.

\* - In Pat Bowlen's 34 years as owner of the Broncos, the team has more Super Bowl appearances (7) than losing seasons (5), including three World Championships.

\* - Pat Bowlen is the only owner in NFL history who has had four different head coaches lead his teams to Super Bowl appearances.

\* - No team in NFL history has appeared in more Super Bowls (7) under a single owner than the Broncos have under Pat Bowlen. He is one of only seven owners in NFL history to preside over a team that has three or more Super Bowl wins.

\* - The Broncos' 21 winning seasons and 18 playoff berths since 1984 are the most under a single owner in the NFL during that span. The Broncos have an NFL-low five losing seasons under Mr. Bowlen (never in consecutive years).

\* - During Pat Bowlen's ownership, the Broncos own the second-highest winning percentage (.606) in the NFL, which ranks third in all of professional sports.

\* - Pat Bowlen has helped Denver become the only NFL franchise to win at least 90 games in each of the last three decades (the Broncos are well on pace to win 90 games in the 2010s, needing only to finish out the decade with a 16-22 or better record to achieve that mark).

\* - Under Pat Bowlen, the Broncos were the only AFC team to appear in three Super Bowls in the 1980s. They were also the only team from the conference to win a Super Bowl in the 1990s, capturing back-to-back World Championships in 1997-98 while setting an NFL record for most overall wins (33-6, .846) in a two-year period.





## **OWNER PAT BOWLEN**

## PAT BOWLEN OWNERSHIP PROFILE, cont.

### NFL IMPACT

\* - Mr. Bowlen served on nine National Football League committees during his ownership of the Broncos:

NFL Management Council Executive Committee (co-chair)

NFL Broadcasting Committee (chairman)

NFL Compensation Committee

NFL Network Committee

Pro Football Hall of Fame Committee

NFL Business Ventures Committee

**NFL Finance Committee** 

Los Angeles Working Group Committee

NFL Workplace Diversity Committee

\* - In his role as Chair of the NFL Broadcast Committee, Mr. Bowlen led the negotiations of the NFL's \$18 billion TV contract in 1998, the most lucrative single-sport contract in history.

\* - In 1993, Mr. Bowlen gave an ultimatum to the networks that procured a bidding war, bringing FOX (NFC) and NBC (AFC) on as league broadcast partners and nearly doubling the television revenue from those streams.

**Dallas Cowboys Owner Jerry Jones (2/3/16):** "It was a watershed day. It changed NFL history and the game's relationship with TV."

\* - Mr. Bowlen also was a key influencer in the 2006 launch of NBC's Sunday Night Football, which has become the most-watched TV program in the country.

**Former NBC Sports Chairman Dick Ebersol (9/7/14):** "As chairman of the TV committee, Pat Bowlen had more to do with how we watch football in America right now than anybody else in the league. He was the single major force in getting Sunday Night Football. It never would have happened without him."

\* - In 1993, Mr. Bowlen fought to establish the introduction of the "franchise tag" in the Collective Bargaining Agreement, helping teams secure the rights to their key players.

**Former NFL Commissioner Paul Tagliabue (1/28/14):** "The franchise player tag, it was Pat who said, 'Call it the Elway Rule, call it whatever you want, but we're not letting our best player go out on the market.' It doesn't make sense from the fans' standpoint. That's what builds fan bases is continuity with the great players. That's what we as the league called the franchise tag in the beginning, the Elway Rule."

\* - In his position as co-chair of the NFL Management Council Executive Committee, Mr. Bowlen played a key role in the six-year extension of the Collective Bargaining Agreement in 2006 and again was part of the new CBA discussions for the 10-year extension in 2011 that ensured labor peace for the next decade.

**Former NFL Commissioner Paul Tagliabue (1/28/14):** "When we had tough issues, I'd tell (players union boss) Gene Upshaw, 'Go talk to Pat Bowlen.' And he'd say, 'Why Bowlen?' And I'd say: 'Because he's realistic. If he says it, you can take it to the bank that it's something we as a league are willing to stand by.'"

\* - Mr. Bowlen played an important role in the formation of NFL Network in 2003 and worked to increase its distribution among cable providers and its overall growth.

### **INTERNATIONAL GROWTH**

\* - The Broncos have played eight international games in six different countries under Mr. Bowlen's ownership (7 American Bowl, 1 regular season in London), marking the third-most such games in league history.

**Former Broncos GM John Beake (8/3/14):** "I remember when they first started the American Bowl, Pat would raise his hand. We went to (seven). He loved that. He loved taking the team over and expanding the game globally."

### **STADIUM EXPANSION / FAN EXPERIENCE**

- $^{\ast}$  Pat Bowlen opened Sports Authority Field at Mile High in 2001, beginning
- a three-year period in which eight new stadiums opened around the NFL.

\* - With a continued emphasis of improving the fan experience, he commissioned \$30 million worth of upgrades to Sports Authority Field at Mile High during the 2013 offseason that included increasing the size of the scoreboard by three times and improving the audio/visual elements, connectivity, suites and concourses.

### FRANCHISE STABILITY / POPULARITY

\* - During Mr. Bowlen's 34 years of ownership, the Broncos have sold out every regular-season and postseason contest (NFL-high 286 sellouts) as part of the club's 47-year, 389-game sellout streak that is the longest in NFL history in one city.

**Patriots Chairman and CEO Robert Kraft (7/23/14):** "Over the 30 years he's built an environment up there that I think everyone in the NFL would like to copy."

\* - Mr. Bowlen's 34 years of ownership are tied for the 10th-most in pro football history among single owners. He is the third-longest tenured owner in the NFL at this time.

\* - Pat Bowlen helped put the Rocky Mountain Region on the professional sports map with the sustained success of the Broncos. In addition to the team's local popularity, a 2014 Harris Poll identified the Broncos as "America's Team."

## PAT BOWLEN'S 18 PLAYOFF APPEARANCES TIE FOR SECOND MOST AMONG PRO FOOTBALL OWNERS

The Broncos have made 18 of their 22 playoff appearances during Owner Pat Bowlen's 33-year tenure (1984-pres.).

Only the late Bud Adams, in his 54 years with the Oilers/Titans franchise, has experienced more playoff appearances (21) among professional football owners.

### MOST PLAYOFF APPEARANCES BY AN OWNER

Years	No.
1960-2013 (54)	21
1984-pres. (33)	18
1961-2003 (43)	18
1960-2013 (54)	17
1972-2011 (40)	17
1960-83 (24)	17
1994-pres. (23)	17
	1960-2013 (54) <b>1984-pres. (33)</b> 1961-2003 (43) 1960-2013 (54) 1972-2011 (40) 1960-83 (24)

- 8 —





## weekly release

#### **OWNER PAT BOWLEN / GM JOHN ELWAY BOWLEN ERA MARKED BY ACHIEVEMENT** PAT BOWLEN FASTEST TO 300 WINS Broncos Owner Pat Bowlen earned his 300th win in Week 10 against San Introduced as the majority owner of the Denver Broncos on March 23, 1984, Pat Bowlen has positioned the Broncos among the league's top Diego in 2013 to become the first owner in professional football history to franchises during the last three decades. reach 300 wins in 30 years. Mr. Bowlen also was the second-fastest owner to 300 wins in terms of games. **REGULAR-SEASON WINS, NFL, 1984-PRES.** Team FEWEST YEARS TO REACH 300 OVERALL WINS BY AN OWNER, No. 1. New England 330 **PROFESSIONAL FOOTBALL HISTORY** 2. Denver 325 **Owner** Years 3. Pittsburgh 320 1. Pat Bowlen, Den. 30 4. San Francisco 311 2. Al Davis, Oak. 31 5. Green Bay 308 3. Lamar Hunt, K.C. 38 4. Art Modell, Cle./Bal. 39 **OVERALL WINS, NFL, 1984-PRES.** 5. Ralph Wilson, Buf. 40 Team No. 1. New England 361 HOME, SWEET HOME 2. Denver 346 3. Pittsburgh 342 The Broncos own the NFL's best home record during Owner Pat Bowlen's 4. San Francisco 335 tenure (since 1984) in the regular season and postseason with a 210-80 5. Green Bay 329 (.724) mark. **DIVISION TITLES, NFL, 1984-PRES.** TOP HOME RECORDS, NFL, 1984-PRES. Team No. Team **Regular Season** Postseason Total 1. New England 17 1. Denver 195-75-0 (.722) 15-5 (.750) 210-80-0 2. Pittsburgh 14 2. New England 183-86-0 (.680) 20-3 (.870) 203-89-0 San Francisco 14 3. Pittsburgh 185-81-1 (.695) 13-7 (.650) 198-88-1 4. Denver 13 3. Baltimore 117-54-1 (.683) 3-2 (.600) 120-56-1 5. Green Bay 12 181-87-2 (.674) 5. Green Bay 11-5 (.688) 192-92-2 SEASONS WITH A .500 OR BETTER RECORD, NFL, 1984-PRES. **ELWAY HAS AN EYE FOR TALENT** Team No. 1. Denver 28 During John Elway's seven seasons as an executive, he has signed or 27 New England extended the contracts of 16 players who have combined for 32 Pro Bowl 26 3. Green Bay selections with the Broncos. 26 Pittsburgh 5. Miami 24 Elway is the only NFL general manager during the last six years to acquire future Pro Bowl players through the draft, street free agency, unrestricted **CONFERENCE CHAMP. GAMES, NFL, 1984-PRES.** free agency and college free agency. Team No. **BRONCOS TO MAKE THE PRO BOWL AFTER BEING ACQUIRED OR** 1. New England 12 HAVING CONTRACT EXTENDED BY JOHN ELWAY 2. San Francisco 11 Year Plaver **Pro Bowls** 3. Denver 9 9 2011 CB Champ Bailey (extension) 2 Pittsburgh CB Chris Harris Jr. (CFA) 3 SUPER BOWL APPEARANCES, NFL, 1984-PRES. LB Von Miller (Draft) 5 Team No. **RB Willis McGahee (FA)** 1 1. Denver 7 TE Julius Thomas (Draft) 2 New England 7 2012 QB Peyton Manning (FA) 3 3. N.Y. Giants 5 K Matt Prater (extension) 1 San Francisco 5 2013 RB C.J. Anderson (CFA) 1 5. Buffalo 4 T Ryan Clady (extension) 1 Pittsburgh 4 G Louis Vasquez (UFA) 1 2014 WR Emmanuel Sanders (UFA) 2 SUPER BOWL WINS, NFL, 1984-PRES, 3 CB Agib Talib (UFA) Team No. 2 1. San Francisco S T.J. Ward (UFA) 4 **OLB DeMarcus Ware (FA)** 2 New England 4 2015 S Darian Stewart (UFA) 3 1 3. Denver WR Demaryius Thomas (extension) 2 3 Dallas Totals 16 players 32 3 N.Y. Giants

9 -

### SUNDAY, NOV. 26, 2017

Pct.

.724

.695

.692

.681

.675

## Denver Broncos



## WEEKLY RELEASE

## **GM JOHN ELWAY / HEAD COACH VANCE JOSEPH**

## **ELWAY HAS BRONCOS BACK TO WINNING WAYS**

Since John Elway was hired in 2011 (and coming off a 4-12 record in 2010), the Broncos have tied for third-most overall wins (76) in the NFL.

### MOST OVERALL WINS, NFL, 2011-PRES.

	Team	W	L	Т	Pct.
1.	New England	94	27	0	.777
2.	Seattle	77	40	1	.657
3.	Denver	76	40	0	.655
	Green Bay	76	40	1	.654
5.	Pittsburgh	71	42	0	.628

### **BRONCOS NFL RANKS UNDER JOHN ELWAY (2011-PRES.)**

No.	Rk.
70	3rd
6	T-3rd
76	T-3rd
5	T-3rd
5	T-2nd
2	T-2nd
1	T-2nd
	70 6 76 5 5

## **ELWAY ERA: FIRST 100 GAMES**

The Broncos posted a 71-29 (.710) overall record during John Elway's tenure as an executive (2011-Wk. 10, 2016) with that win percentage ranking second in the NFL during that period.

Elway's 71 total wins are believed to be the most by any NFL team's general manager through his first 100 overall games.

#### MOST WINS BY CURRENT NFL GENERAL MANAGERS IN THEIR FIRST 100 OVERALL GAMES AS TOP PERSONNEL EXECUTIVE

	IN THEIR FINOL TO OVERALE GAMES AS FOLL ENCOUNCE EXCOUNTE							
	Executive	First Year	W	L	T	Pct.	SB	WC
1.	John Elway, Den.	2011	71	29	0	.710	2	1
2.	Kevin Colbert, Pit.	2000	65	34	1	.655	0	0
3.	Jerry Reese, NYG	2007	64	36	0	.640	2	2
4.	John Schneider, Sea.	2010	62	38	0	.620	2	1
5.	Jerry Jones, Dal.	1989	61	39	0	.610	2	2
6.	Thomas Dimitroff, Atl.	2008	60	40	0	.600	0	0
7.	Ted Thompson, G.B.	2005	54	46	0	.540	0	0
8.	Ozzie Newsome, Bal.	2002	52	48	0	.520	0	0
9.	Rick Smith, Hou.	2006	50	50	0	.500	0	0
10.	Mickey Loomis, N.O.	2002	47	53	0	.470	0	0

### PRO FOOTBALL HALL OF FAME GENERAL MANAGERS THROUGH THEIR FIRST 100 OVERALL GAMES AS TOP PERSONNEL EXECUTIVE

Executive	First Year	W	L	Т	Pct.	SB	WC
Al Davis, Oak.	1966	69	24	7	.725	1	0
Bill Polian, Buf.	1986	61	39	0	.610	1	0
Tex Schram, LAN	1947	61	34	5	.635	0	0
Ron Wolf, G.B.	1991	56	44	0	.560	0	0
Jim Finks. Min.	1964	54	41	5	.565	1	0

## JOSEPH IN FIRST SEASON AS HEAD COACH

Vance Joseph was named the 16th head coach in franchise history on Jan. 11, 2017. Joseph joined the Broncos after spending the 2016 season as defensive coordinator for the Miami Dolphins.

Below is a look at the overall records (regular season and playoffs) for all of Denver's head coaches in the club's 57-year history.

BRONCOS ALL-TIME HEAD COACHES' OVERALL RECORDS							
Head Coach	Years	W	L	Т	Pct.		
Frank Filchock	1960-61	7	20	1	.268		
Jack Faulkner	1962-64	9	22	1	.297		
Mac Speedie*	1964-66	6	19	1	.250		
Ray Malavasi*	1966	4	8	0	.333		
Lou Saban	1967-71	20	42	3	.331		
Jerry Smith*	1971	2	3	0	.400		
John Ralston	1972-76	34	33	3	.507		
Red Miller	1977-80	42	25	0	.627		
Dan Reeves	1981-92	117	79	1	.596		
Wade Phillips	1993-94	16	17	0	.485		
Mike Shanahan	1995-2008	146	91	0	.616		
Josh McDaniels	2009-10	11	17	0	.393		
Eric Studesville*	2010	1	3	0	.250		
John Fox	2011-14	49	22	0	.690		
Gary Kubiak	2015-16	24	11	0	.686		
Vance Joseph	2017-pres.	3	6	0	.333		
*Interview I lead Oceah							

\*Interim Head Coach

## JOSEPH'S YEAR-BY-YEAR COACHING BREAKDOWN

Year	Position	Team/School	Rec.	Postseason
1999	Graduate Asst.	University of Colorado	6-5	Insight.com Bowl (1-0)
2000	Graduate Asst.	University of Colorado	3-8	
2001	Graduate Asst.	University of Colorado	10-2	Fiesta Bowl (0-1)
2002	Defensive Backs	University of Colorado	9-4	Alamo Bowl (0-1)
2003	Defensive Backs	University of Colorado	5-7	
2004	Defensive Backs	Bowling Green	8-3	GMAC Bowl (1-0)
2005	Asst. DBs	San Francisco 49ers	4-12	
2006	Defensive Backs	San Francisco 49ers	7-9	
2007	Defensive Backs	San Francisco 49ers	5-11	
2008	Defensive Backs	San Francisco 49ers	7-9	
2009	Defensive Backs	San Francisco 49ers	8-8	
2010	Defensive Backs	San Francisco 49ers	6-10	
2011	Defensive Backs	Houston Texans	10-6	Playoffs (1-1)
2012	Defensive Backs	Houston Texans	12-4	Playoffs (1-1)
2013	Defensive Backs	Houston Texans	2-14	
2014	Defensive Backs	Cincinnati Bengals	10-5-1	Playoffs (0-1)
2015	Defensive Backs	Cincinnati Bengals	12-4	Playoffs (0-1)
2016	Defensive Coord.	Miami Dolphins	10-6	Playoffs (0-1)
2017	Head Coach	Denver Broncos	3-7	

**BREAKDOWN OF VANCE JOSEPH'S RECORD COACHING FOOTBALL** 

Category	W	L	Т	Pct.
Regular season record as an NFL head coach	3	7	0	.300
Postseason record as an NFL head coach				
Overall record as an NFL head coach	3	7	0	.300
Regular season record as an NFL assistant coach	93	98	1	.490
Postseason record as an NFL assistant coach	2	5	0	.286
Overall record as an NFL assistant coach	95	103	1	.480
Overall record as an NFL coach	97	110	1	.469
Regular season record as a collegiate assistant coach	35	24	0	.593
Postseason record as a collegiate assistant coach	2	2	0	.500
Overall record as a collegiate assistant coach	37	26	0	.587
Overall record coaching football	134	129	1	.509

### SUNDAY, NOV. 26, 2017

## Denver Broncos



## Weekly release

## HEAD COAHC VANCE JOSEPH / ASSISTANT COACHES / OFFENSIVE NOTES

## JOSEPH WINS HEAD COACHING DEBUT

The Broncos earned a 24-21 win against the Los Angeles Chargers in Week 1 to give Vance Joseph his first regular-season victory as a head coach.

All-time, Broncos head coaches are 11-1 when making their regular-season head-coaching debut at the start of a season. Including individuals named head coach during a season, Broncos head coaches are 12-4 in their first regular-season game with the club.

### BRONCOS HEAD COACHES IN THEIR FIRST REGULAR-SEASON GAME, ALL-TIME

Head Coach	NFL Exp.	Game	Result
Frank Filchock	1st	at Boston, 9/9/60	W, 13-10
Jack Faulkner	1st	vs. San Diego, 9/7/62	W, 30-21
Mac Speedie*	1st	vs. Kansas City, 10/11/64	W, 33-27
Ray Malavasi*	1st	vs. N.Y. Jets, 9/25/66	L, 16-7
Lou Saban	7th	vs. Boston, 9/3/67	W, 26-21
Jerry Smith*	1st	at Kansas City, 11/21/71	L, 28-10
John Ralston	1st	vs. Houston, 9/17/72	W, 30-17
Red Miller	1st	vs. St. Louis, 9/18/77	W, 7-0
Dan Reeves	1st	vs. Oakland, 9/6/81	W, 9-7
Wade Phillips	2nd	at N.Y. Jets, 9/5/93	W. 26-20
Mike Shanahan	3rd	vs. Buffalo, 9/3/95	W, 22-7
Josh McDaniels	1st	at Cincinnati, 9/13/09	W, 12-7
Eric Studesville*	1st	at Arizona, 12/12/10	L, 43-13
John Fox	10th	vs. Oakland, 9/12/11	L, 23-20
Gary Kubiak	9th	vs. Baltimore, 9/13/15	W, 19-13
Vance Joseph	1st	vs. L.A. Chargers, 9/11/17	W, 24-21

\* - Named head coach during the season

## **2017 BRONCOS ASSISTANT COACHING STAFF**

## (S) - Sideline; (B) Coaching Booth OFFENSE

### DEFENSE

Joe Woods (S)	Defensive Coordinator
Chris Beake (B)	Defensive Assistant/Defensive Line
Charles Gordon (B)	Defensive Quality Control
Reggie Herring (S)	Linebackers
Bill Kollar (S)	Defensive Line
Johnnie Lynn (B)	Assistant Defensive Backs
Fred Pagac (S)	Outside Linebackers
Marcus Robertson (S)	Defensive Backs

### **SPECIAL TEAMS**

Brock Olivo (S)	
Chris Gould (S)	Assistant Special Teams

### STRENGTH AND CONDITIONING

Luke Richesson (S)	Str	ength and	Conditioning
Mike Eubanks (S)	Assistant Str	ength and	Conditioning
Anthony Lomando (S)	Assistant Str	ength and	Conditioning
Cedric Smith (S)	Assistant Str	ength and	Conditioning

## **OSWEILER'S ROAD BACK TO DENVER**

Broncos quarterback Brock Osweiler, who was selected by Denver in the second round (57th overall) of the 2012 NFL Draft from Arizona State University, is back starting for the Broncos after a season with the Houston Texans.

Osweiler is one of 16 quarterbacks drafted by the Broncos to start for the franchise—a distinction he shares with fellow 2017 quarterbacks Trevor Siemian and Paxton Lynch.

QUARTERBACKS DR	AFTED BY DENV	ER T <mark>o s</mark> tart f	OR THE TEAM
Player	Year Drafted	Rd. (Ovr.)	GS w/Denver
Mickey Slaughter	1963	7 (N/A)	19
Scotty Glacken	1966	7 (N/A)	1
Marlin Briscoe	1968	14 (357)	5
Chuck Pastrana	1969	11 (270)	3
John Hufnagel	1973	14 (348)	1
Craig Penrose	1976	4 (107)	4
Mark Herrmann	1981	4 (98)	1
Gary Kubiak	1983	8 (197)	5
Tommy Maddox	1992	1 (25)	4
Brian Griese	1998	3 (91)	51
Jarious Jackson	2000	7 (214)	1
Jay Cutler	2006	1 (11)	37
Tim Tebow	2010	1 (25)	14
Brock Osweiler	2012	2 (57)	10
Trevor Siemian	2015	7 (250)	21
Paxton Lynch	2016	1 (26)	2

### **SIEMIAN A LATE-ROUND FIND**

Broncos quarterback Trevor Siemian was selected by the Broncos in the seventh round (250th overall) of the 2015 NFL Draft from Northwestern. That year, only six NFL players were selected after Siemian.

Siemian is the second-lowest drafted quarterback in the NFL among players who opened the season as their team's starter.

### LOWEST DRAFTED WEEK 1 STARTING QUARTERBACKS, NFL, 2017

Player	Rd. (Ovr.)	Year
1. Brian Hoyer, S.F.	CFA	2009
2. Trevor Siemian, Den.	7 (250)	2015
3. Tom Brady, N.E.	6 (199)	2000
4. Tyrod Taylor, Buf.	6 (180)	2011
5. Dak Prescott, Dal.	4 (135)	2016

### LYNCH ONE OF FOUR QBs DRAFTED BY DENVER IN FIRST ROUND

Broncos quarterback Paxton Lynch was active for the first time in Week 11 after sustaining a right shoulder injury during the preseason.

Lynch, who appeared in three games (2 starts) for Denver as a rookie in 2016, is one of just four quarterbacks the Broncos have selected in the first round of the NFL Draft.

### QUARTERBACKS DRAFTED BY DENVER IN THE FIRST ROUND

Player	Year Drafted	Rd. (Ovr.)	GS w/Denver
Tommy Maddox	1992	1 (25)	4
Jay Cutler	2006	1 (11)	37
Tim Tebow	2010	1 (25)	14
Paxton Lynch	2016	1 (26)	2







## **OFFENSIVE NOTES**

## THOMAS' 1,000-YARD SEASONS

Broncos wide receiver Demaryius Thomas has topped 1,000 receiving yards in each of the last five seasons, joining Ring of Famer Rod Smith as the only players in franchise history to accomplish that feat.

Thomas' five consecutive 1,000-yard seasons also represents the longest active streak in the NFL.

### MOST CONSECUTIVE SEASONS WITH 1,000 RECEIVING YARDS, BRONCOS HISTORY

	Player	No.	Years
1.	Rod Smith	6	1997-2002
2.	Demaryius Thomas	5	2012-16
3.	Brandon Marshall	3	2007-09
	Ed McCaffrey	3	1998-2000

### MOST CONSECUTIVE SEASONS WITH 1,000 RECEIVING YARDS, NFL (Active streaks)

	Player	Ńo.	Years
1.	Demaryius Thomas, Den.	5	2012-16
2.	Antonio Brown, Pit.	4	2013-16
	T.Y. Hilton, Ind.	4	2013-16
4.	Six players	3	2014-16

## THOMAS TOP FIVE IN BRONCOS CAREER RECEIVING

Broncos wide receiver Demaryius Thomas currently ranks fourth in Broncos history in receptions (599) and third in receiving yards (8,337) and receiving touchdowns (55).

### MOST CAREER RECEPTIONS, BRONCOS HISTORY

Player	Rec.
1. Rod Smith	849
2. Shannon Sharpe	675
3. Demaryius Thomas	599
4. Lionel Taylor	543
5. Ed McCaffrey	462

### MOST CAREER RECEIVING YARDS, BRONCOS HISTORY

Player	Yds.
1. Rod Smith	11,389
2. Shannon Sharpe	8,439
3. Demaryius Thomas	8,337
4. Lionel Taylor	6,872
5. Ed McCaffrey	6,200

### MOST CAREER RECEIVING TOUCHDOWNS, BRONCOS HISTORY

Player	TD
1. Rod Smith	68
3. Demaryius Thomas	55
Shannon Sharpe	55
4. Ed McCaffrey	46
5. Haven Moses	44
Lionel Taylor	44

## THOMAS IN ELITE COMPANY

Broncos wide receiver Demaryius Thomas posted 90 receptions for 1,083 yards in 2016 to join Torry Holt (2002-07) and Marvin Harrison (1999-2003) as the only players in league history with five consecutive seasons totaling at least 90 catches and 1,000 receiving yards.

#### MOST CONSECUTIVE SEASONS WITH 90 RECEPTIONS AND 1,000 RECEIVING YARDS, NFL HISTORY

	Player	No.	Years
1.	Torry Holt, Stl.	6	2002-07
2.	Demaryius Thomas, Den.	5	2012-16
	Marvin Harrison, Ind.	5	1999-2003

## **THOMAS' 100-YARD GAMES**

Broncos wide receiver Demaryius Thomas has totaled 35 career 100-yard receiving games (including playoffs) to represent the most in Broncos history and rank third in the NFL since 2011 when he recorded his first 100-yard output.

### MOST 100-YARD RECEIVING GAMES, BRONCOS HISTORY (incl. playoffs)

	,
Player	No.
1. Demaryius Thomas	35
2. Rod Smith	31
3. Lionel Taylor	24
4. Ed McCaffrey	18
Shannon Sharpe	18
	0044 DDE0 /:

### MOST 100-YARD RECEIVING GAMES, NFL, 2011-PRES. (incl. playoffs)

Player	No.
1. Julio Jones, Atl.	39
2. Antonio Brown, Pit.	38
3. Demaryius Thomas, Den.	35
4. Calvin Johnson, Det.	34
5. Brandon Marshall, Mia./Chi./NYJ	32

### **THOMAS/SANDERS A DYNAMIC DUO**

Wide receivers Demaryius Thomas and Emmanuel Sanders each topped 1,000 receiving yards for the third consecutive season in 2016.

The duo joins Rod Smith and Ed McCaffrey (1998-2000) as the only tandems in Broncos history with three consecutive seasons each topping 1,000 receiving yards. They also represent just the seventh wide receiver tandem in NFL history to accomplish that feat.

### 1,000-YARD RECEIVING TANDEMS, BRONCOS HISTORY

Year	Tandem (Yds.)
1994	Anthony Miller (1,107) / Shannon Sharpe (1,010)
1997	Rod Smith (1,180) / Shannon Sharpe (1,107)
1998	Rod Smith (1,222) / Ed McCaffrey (1,053)
1999	Rod Smith (1,020) / Ed McCaffrey (1,018)
2000	Rod Smith (1,602) / Ed McCaffrey (1,317)
2004	Rod Smith (1,144) / Ashley Lelie (1,084)
2012	Demaryius Thomas (1,434) / Eric Decker (1,064)
2013	Demaryius Thomas (1,430) / Eric Decker (1,288)
2014	Demaryius Thomas (1,619) / Emmanuel Sanders (1,404)
2015	Demaryius Thomas (1,304) / Emmanuel Sanders (1,135)
2016	Demaryius Thomas (1,083) / Emmanuel Sanders (1,032)

### TEAMS WITH WIDE RECEIVER DUOS EACH TOTALING 1,000 YARDS IN THREE OR MORE CONSECUTIVE SEASONS

	Team	Players	Seasons	No.
1.	Minnesota	Cris Carter/Jake Reed	1994-97	4
2.	Denver	Demaryius Thomas/Emmanuel Sanders	2014-16	3
	New England	Randy Moss/Wes Welker	2007-09	3
	Indianapolis	Marvin Harrison/Reggie Wayne	2004-06	3
	St. Louis	Isaac Bruce/Torry Holt	2000-02	3
	Denver	Rod Smith/Ed McCaffrey	1998-2000	3
	Minnesota	Cris Carter/Randy Moss	1998-2000	3





## **OFFENSIVE NOTES**

## **THOMAS/SANDERS A GREAT COMBO**

Wide receivers Demaryius Thomas and Emmanuel Sanders have each topped 100 receiving yards in the same game seven times since 2014 to lead all NFL receiving duos during that span.

### MOST GAMES WITH A RECEIVING DUO EACH TOTALING 100 YARDS, NFL, SINCE 2014

Players	Team	No.
1. D. Thomas / E. Sanders	Denver	7
2. A. Brown / M. Bryant	Pittsburgh	3
R. Cobb / J. Nelson	Green Bay	3

### GAMES WITH EMMANUEL SANDERS & DEMARYIUS THOMAS EACH RECORDING 100 RECEIVING YARDS

<u>Opp. (Date)</u>	Thomas	Sanders
vs. Arizona (10/5/14)	226	101
vs. San Diego (10/23/14)	105	120
at New England (11/2/14)	127	151
at St. Louis (11/16/14)	103	102
at Cleveland (10/18/15)	111	109
at Cincinnati (9/25/16)	100	117
at Tennessee (12/11/16)	126	100

## **ANDERSON: UNDRAFTED TO STARTER**

Since entering the NFL with the Broncos in 2013, running back C.J. Anderson has posted two of the top five single-game rushing totals in franchise history by an undrafted player.

Anderson's 90 rushing yards in Denver's 24-10 victory against Carolina in Super Bowl 50 represents the third-highest rushing total by an undrafted player in Super Bowl history.

### MOST RUSHING YARDS BY AN UNDRAFTED PLAYER, SINGLE GAME, BRONCOS HISTORY

Player	Opponent (Date)	Rec.	Yds.	Avg.	TD
1. C.J. Anderson	at K.C. (11/30/14)	32	168	5.3	0
2. C.J. Anderson	vs. Mia. (11/23/14)	27	167	6.2	1
3. Selvin Young	vs. K.C. (12/9/07)	17	156	9.2	0
4. Mike Bell	vs. Ind. (10/29/06)	15	136	9.1	2
5. C.J. Anderson	vs. Dal. (9/17/17)	25	118	4.7	1
MOST RUSHING YARDS BY AN UNDRAFTED PLAYER,					

#### IST RUSHING YARDS BY AN UNDRAFTED PLAYEI SUPER BOWL HISTORY

Player	Opponent (Date)	Rec.	Yds.	Avg.	TD
1. Dominic Rhodes, Ind.	vs. Chicago (2/4/07)	21	113	5.4	1
2. Willie Parker, Pit.	vs. Seattle (2/5/06)	10	93	9.3	1
3. C.J. Anderson, Den.	vs. Carolina (2/7/16)	23	90	3.9	1
4. Willie Parker, Pit.	vs. Arizona (2/1/09)	19	53	2.8	0
5. Steve Young, S.F.	vs. San Diego (1/29/9	5) 5	49	9.8	0

## ANDERSON A MAINSTAY IN DENVER

Broncos running back C.J. Anderson is just the fourth Bronco—and the first since Terrell Davis (1995-98)—to record 400 rushing yards in four consecutive seasons.

### MOST CONSECUTIVE SEASONS WITH 400 RUSHING YARDS,

BRONCOS HISTORY					
	Player	Years	No.		
1.	Sammy Winder	1983-89	6		
	Floyd Little	1967-75	6		
3.	C.J. Anderson	2014-17	4		
	Terrell Davis	1995-98	4		

## CHARLES IS NFL'S ALL-TIME LEADER IN RUSHING AVG.

Jamaal Charles, who was signed by the team as a free agent on May 2, owns the highest career rushing average (5.40) in NFL history (min. 750 att.) by a running back.

### HIGHEST CAREER RUSHING AVERAGE, RBs, NFL HISTORY (min. 750 att.)

Player	Years	Att.	Yds.	Avg.	TD
1. Jamaal Charles, K.C./Den.	2008-pres.	1,397	7,541	<b>5.40</b>	44
2. Jim Brown, Cle.	1957-65	2,359	12,312	5.22	106
3. Mercury Morris, Mia./S.D.	1969-76	804	4,133	5.14	31
4. Gale Sayers, Chi.	1965-71	991	4,133	5.00	39
5. Barry Sanders, Det.	1989-98	3,062	15,269	4.99	99

### **CHARLES REACHES 10,000 CAREER YARDS**

Jamaal Charles has totaled 10,069 yards from scrimmage in his career (7,541 rushing / 2,528 receiving) and is one of just 10 active players to reach that mark.

## MOST CAREER YARDS FORM SCRIMMAGE (ACTIVE PLAYERS)

	Team	Rush Yds.	Rec. Yds.	Total Yds.
1.	Frank Gore	13,574	3,579	17,153
2.	Larry Fitzgerald	68	15,157	15,225
3.	Matt Forte	9,656	4,601	14,257
4.	Adrian Peterson	12,197	1,995	14,192
5.	LeSean McCoy	9,663	3,195	12,858
6.	Brandon Marshall	118	12,215	12,333
7.	Jason Witten	0	12,273	12,273
8.	Marshawn Lynch	9,502	2,033	11,353
9.	Antonio Gates	0	11,339	11,339
10.	Jamaal Charles	7,541	2,528	10,069

### **ROOKIE BOLLES AN IMMEDIATE STARTER AT LEFT TACKLE**

Broncos tackle Garett Bolles, who was selected by Denver in the first round (20th overall) of the 2017 NFL Draft from the University of Utah, made his first regular-season start in Week 1 against the Chargers.

Bolles became just the sixth rookie to start at left tackle for the Broncos in Week 1 since starting lineups were tracked beginning in 1968.

### BRONCOS ROOKIES TO START AT LEFT TACKLE IN WEEK 1 (SINCE 1968)

Year	Player
1974	Claudie Minor
1979	Dave Studdard
1992	Russell Freeman
2008	Ryan Clady
2015	Ty Sambrailo
2017	Garett Bolles







## **DEFENSE NOTES**

## **BRONCOS NO. 4 IN DEFENSE**

The Broncos rank third in the NFL in total defense (283.2 ypg) through 11 weeks in 2017.

Denver, which ranks fourth against the run (85.5 vpg) and fifth against the pass (197.7 ypg) joins Carolina as the only NFL teams to rank in the Top 5 in both categories.

### **NFL TEAM DEFENSE LEADERS, 2017**

Team	YPG Allowed
1. Jacksonville	275.6
2. Carolina	278.0
3. Denver	283.2
4. Pittsburgh	287.6
5. Minnesota	290.5
NFL TEAM RUN DEFENSE	E LEADERS, 2017
Team	RYPG Allowed
1. Philadelphia	71.0
2. Minnesota	77.7
3. Carolina	80.6
4. Denver	85.5
5. Tennessee	89.2
NFL TEAM PASS DEFENS	E LEADERS, 2017
Team	PYPG Allowed
1 Jacksonville	162.0

1. 00000000000	102.0
2. Baltimore	185.2
3. Pittsburgh	190.0
4. Carolina	197.4
5. Denver	197.7

## **BRONCOS SECOND IN DEFENSIVE TDs SINCE '15**

The Broncos have totaled 12 defensive touchdowns (8 INT ret.; 4 FUM ret.) during the last three seasons (incl. playoffs) to rank second in the NFL during that span.

Denver is 10-1 when scoring a defensive touchdown since 2015.

MOS	T DEFENSIVE	TOUCHDOWNS,	NFL,	2015-pres.	(incl. playoffs)
	Team	INT	-TD	FUM-TD	Total
1.	Kansas City		8	5	13
2.	Denver		8	4	12
3.	Arizona		7	3	10
	Atlanta		5	5	10
	Philadelphia		7	3	10
	Tampa Bay		6	4	10

#### **DENVER'S DEFENSIVE TOUCHDOWNS, 2015-17 Opp.** (Date) Player **Defensive TD** vs. Bal. (9/13/15) Aqib Talib 51-yd. INT ret. at K.C. (9/17/15) Bradley Roby 21-vd. FUM ret. at Oak. (10/11/15) Chris Harris 74-yd. INT ret. at Cle. (10/18/15) Agib Talib 63-vd. INT ret. at S.D. (12/6/15) Danny Trevathan 25-vd. INT ret. Malik Jackson FUM rec. in EZ vs. Car. (2/7/16) vs. Ind. (9/18/16) Agib Talib 36-vd. INT ret. vs. Ind. (9/18/16) Shane Ray 15-yd. FUM ret. vs. S.D. (10/30/16) Bradley Roby 49-vd. INT ret. Bradley Roby 51-vd. INT ret. at Jac. (12/4/16) vs. Dal. (9/17/17) 103-yd. INT ret. Agib Talib at Phi. (11/5/17) 19-vd. FUM ret. Brandon Marshall

## MILLER RUNNER-UP FOR DEFENSIVE P.O.Y. IN 2016

Von Miller was runner-up for the 2016 Associated Press' NFL Defensive Player of the Year, finishing one vote shy of Raiders defensive end Khalil Mack. It marked the second time in his career (2012 - J.J. Watt., Hou.) Miller finished as runner-up for AP Defensive Player of the Year.

### 2016 ASSOCIATED PRESS NFL DEFENSIVE PLAYER OF THE YEAR VOTING

	Player	Pos.	Votes
1.	Khalil Mack, Oak.	DE	18
2.	Von Miller, Den.	OLB	17
3.	Landon Collins, NYG	S	9
4.	Aaron Donald, LAN	DT	3
5.	Sean Lee, Dal.	LB	2
6.	Eric Berry, K.C.	S	1

### MILLER NAMED FIRST-TEAM ALL-PRO

Broncos outside linebacker Von Miller was named a first-team All-Pro selection by the Associated Press in 2016 for the third time in his career.

Miller is the ninth player in franchise history with three or more first-team selections and the first since cornerback Champ Bailey (2004-06).

### MOST FIRST-TEAM AP ALL-PRO SELECTIONS, BRONCOS HISTORY

	Player	No.	Years
1.	Shannon Sharpe	4	1993, '96-98
	Lionel Taylor	4	1960-62, '65
3.	Von Miller	3	2012, '15-16
	Champ Bailey	3	2004-06
	Terrell Davis	3	1996-98
	Karl Mecklenburg	3	1985-86, '89
	Rick Upchurch	3	1976, '78, '82
	Rich Jackson	3	1969-70
	Bud McFadin	3	1960-62

### **MILLER A FIVE-TIME PRO BOWLER**

Broncos outside linebacker Von Miller was selected to his fifth career Pro Bowl in 2016 to join Ring of Fame safety Steve Atwater and cornerback Champ Bailey as the only players to make five Pro Bowls in their first six seasons with Denver.

### MOST PRO BOWLS IN FIRST FIVE SEASONS WITH BRONCOS

	Player	Pos.	No.
1.	Von Miller	OLB	5
	Champ Bailey	СВ	5
	Steve Atwater	S	5
4.	John Lynch	S	4
	Trevor Pryce	DL	4
	Shannon Sharpe	TE	4
	Randy Gradishar	LB	4
	Floyd Little	RB	4*
	*Total includes /	AFL All-Star se	lections

### MOST PRO BOWLS BY A BRONCOS LINEBACKER

Player	No.
1. Randy Gradishar	7
2. Karl Mecklenburg	6
3. Von Miller	5
Al Wilson	5
5. Tom Jackson	3

DENVER AT OAKLAND

\_\_14 \_\_







## **DEFENSIVE NOTES**

## MILLER FINISHES SECOND IN SACKS IN 2016

Von Miller ranked second in the NFL with 13.5 sacks in 2016.

### MOST SACKS, NFL, 2016

Player	No.
1. Vic Beasley Jr., Atl.	15.5
2. Von Miller, Den	13.5
3. Lorenzo Alexander, Buf.	12.5
Danielle Hunter, Min.	12.5
Markus Golden, Ari.	12.5

### **MILLER IN ELITE BRONCOS SACK GROUP**

Broncos outside linebacker Von Miller currently ranks second in franchise history in career sacks (81.5).

He is also the first player in Broncos history—and one of just five active players—to record at least five sacks in each of his first seven NFL seasons.

### **MOST CAREER SACKS, BRONCOS HISTORY**

	Player	Years	No.
1.	Simon Fletcher	1985-95	97.5
2.	Von Miller	2011-pres.	81.5
3.	Karl Mecklenburg	1983-94	79.0
4.	Barney Chavous	1973-85	75.0
5.	Rulon Jones	1980-88	73.5

\*Note: Broncos sack totals before 1982 derived from play-by-play analysis

### LONGEST STREAK OF FIVE-SACK SEASONS TO BEGIN CAREER (ACTIVE PLAYERS)

Player	No.	Years
1. Cliff Avril, Det./Sea.	9	2008-16
Elvis Dumervil, Den./Bal.	9	2006-15*
Cameron Wake, Mia.	9	2009-17
4. Clay Matthews, G.B.	8	2009-16
5. Von Miller, Den.	7	2011-17
*0 10010		

\*Spent 2010 season on injured reserve

## **MILLER SECOND FASTEST TO 80 CAREER SACKS**

Broncos outside linebacker Von Miller (80.5 total sacks in first 94 games) is the second-fastest player in NFL history to reach 80 career sacks.

### FASTEST PLAYERS TO REACH 80 CAREER SACKS, NFL HISTORY

	Player	GP
1.	Reggie White*	70
2.	Von Miller	94
3.	DeMarcus Ware	96
	Bruce Smith	96
5.	Leslie O'Neal	99

\*Including 1st two pro seasons in USFL, White took 81 games to to reach 80 career sacks

## MILLER THIRD IN HISTORY IN SACKS PER GAME

Broncos outside linebacker Von Miller ranks third in NFL history (since 1982) in sacks per game (0.83) among players who have appeared in 50 or more contests.

### MOST SACKS PER GAME, NFL HISTORY (Since 1982 / min. 50 GP)

Player	GP	Sk	Sk/G
1. J.J. Watt*	88	76.0	0.86
2. Reggie White	232	198.0	0.85
3. Von Miller*	98	81.5	0.83
4. Mark Gastineau	89	74.0	0.83
5. Aldon Smith*	59	47.5	0.81
	*active player		

## MILLER FIRST IN SACKS SINCE ENTERING NFL

Von Miller's 81.5 career sacks are the most in the NFL since he entered the league as the No. 2 overall draft choice of the Broncos in 2011.

MOST SACKS, NFL, 2011-PRES.	
Player	No.
1. Von Miller, Den	81.5
2. J.J. Watt, Hou.	76.0
3. Cameron Wake, Mia.	68.0
4. Justin Houston, K.C.	67.5
5. Ryan Kerrigan, Was.	65.5

### MILLER'S 10-SACK SEASONS

Broncos outside linebacker Von Miller and Ring of Fame linebacker Simon Fletcher are the only players in franchise history with five 10-sack seasons.

Miller is also one of just six players in NFL history (since 1982) to record 10 sacks in at least five of their first six seasons.

MOST SEASONS WI	TH 10+ SACKS, E	BRONCOS HISTORY
Player	No.	Years
1. Von Miller	5	2011-12, '14-16
Simon Fletcher	5	1989-93
3. Paul Smith	4	1970-73
4. Elvis Dumervil	3	2007, '09, '12
Rulon Jones	3	1980, '84-85
Rich Jackson	3	1968-70

### MOST 10+SACK SEASONS IN FIRST SIX YEARS, NFL HISTORY (Since 1982)

	Player	Years	No.
1.	Reggie White*	1985-90	6
2.	Von Miller	2011-16	5
	DeMarcus Ware	2006-10	5
	Derrick Thomas*	1989-94	5
	Bruce Smith*	1986-90	5
	Richard Dent*	1984-88	5
	*Member of the	Pro Football Hall of Fame	

## **MILLER'S SACK STREAKS**

Broncos outside linebacker Von Miller has recorded seven career sack streaks spanning five or more games, including a seven-game streak from 2015-16 that tied for the third-longest streak in team history.

### VON MILLER'S LONGEST CAREER STREAKS WITH AT LEAST A HALF SACK

o contacor onnic				
Year(s)	Games	No.		
1. 2015-16	16, 1-6	7		
2014	2-7	6		
2012	8-13	6		
4. 2017	2-6	5		
2015	9-13	5		
2011	8-12	5		
2011	2-6	5		
LONGEST SACK STREAKS, BRONCOS HISTORY				
Player	Year(s)	Games No.		
Cimon Flatabar	1000 00	10 10 10 10*		

1.	Simon Fletcher	1992-93	10-16, 1-3	10*
2.	Simon Fletcher	1991	9-16	8
3.	Von Miller	2015-16	16, 1-6	7
	Lyle Alzado	1984-85	9-14, 1	7
		*NFL record		





## **DEFENSIVE / SPECIAL TEAMS NOTES**

## HARRIS JR.: UNDRAFTED TO PRO BOWLER

Signed by the Broncos as a college free agent in 2011, cornerback Chris Harris Jr. is one of just five undrafted cornerbacks in pro football history to make three or more Pro Bowls with his original team.

### **UNDRAFTED CBs TO MAKE MULTIPLE PRO BOWLS** WITH THEIR ORIGINAL TEAM

Player	Team	Pro Bowls w/original team
Cornell Green	Dallas	5 (1967-69, '71'72)*
Emmitt Thomas	Kansas City	5 (1968, '71-72, '74-75)*
Robert James	Buffalo	3 (1972-74)
Everson Walls	Dallas	4 (1981-83, '85)
Chris Harris Jr.	Denver	3 (2014-16)
*Tota	ls include AFL All.	Star selections

TOTAIS INCLUDE AFL All-Star selections

## HARRIS JR./TALIB A PRO BOWL DUO

Broncos cornerbacks Chris Harris Jr. and Agib Talib became just the second pair of cornerback teammates in NFL history to earn three consecutive Pro Bowl nods. They join Cleveland's Hanford Dixon and Frank Minnifield (Cle., '86-88) as the only duos to accomplish the feat.

## NFL CORNERBACK TEAMMATES TO MAKE

THREE CONSECUTIVE PRO BOWLS			
Players	Team	Years	
Dixon/Minnifield	Cleveland	1986-88	
Harris Jr./Talib	Denver	2014-16	

## TALIB A PRO BOWLER IN EACH OF LAST FOUR YEARS

Denver's Agib Talib is one of three NFL cornerbacks to make the Pro Bowl in each of the last four seasons.

He was selected to his first career Pro Bowl with New England in 2013 before making three consecutive Pro Bowls during his first three seasons (2014-2016) with Denver.

### **MOST PRO BOWL SELECTIONS BY AN NFL CORNERBACK SINCE 2013**

	Player	No.
1.	Aqib Talib, N.E./Den.	4
	Patrick Peterson, Ari.	4
	Richard Sherman, Sea.	4

## TALIB HAS A KNACK FOR THE BALL

Agib Talib, who was selected to his third consecutive Pro Bowl in 2015, has posted the most interceptions (34) by a cornerback in the league since he entered the NFL in 2008.

### **MOST INTERCEPTIONS BY A CORNERBACK, NFL, 2008-PRES.**

	Player	GP	No.
1.	Aqib Talib	130	34
2.	Richard Sherman	105	32
	Brent Grimes	127	32
4.	D. Rodgers-Cromartie	147	30
	Tramon Williams	145	30

## TALIB FINDS THE END ZONE

Broncos cornerback Aqib Talib's 10 interceptions returned for a touchdown are the fourth most in NFL history.

His six interceptions returned for touchdowns since he joined the Broncos in 2014 are the most in team annals.

### MOST INTERCEPTIONS FOR TOUCHDOWNS. NFL HISTORY

	Player	No.
1.	Rod Woodson	12
2.	Darren Sharper	11
	Charles Woodson	11
4.	Aqib Talib	10
5.	Deion Sanders	9
	Ken Houston	9
	Aeneas Williams	9
ERCE	PTIONS FOR TOUCHDOWNS,	BRONCOS

#### MOST INT S HISTORY

	Player	<u>No.</u>
1.	Aqib Talib	6
2.	Tyrone Braxton	4
	Mike Harden	4
4.	Chris Harris Jr.	3
	Champ Bailey	3
	Tom Jackson	3
	Randy Gradishar	3
	Billy Thompson	3
	Nemiah Wilson	3

### **TALIB'S RECORD INTERCEPTION RETURN**

Agib Talib returned an interception 103 yards for a touchdown against Dallas in Week 2 to represent the longest such play in Broncos history and tie for the third-longest interception return in NFL history.

The play also represented the third-longest return of any kind in team history.

Player		Opp. (Date)	Length
1. Ed Reed	, Bal.	vs. Phi. (11/23/08)	107t
2. Ed Reed	, Bal.	vs. Cle. (11/7/04)	106t
3. Aqib Ta	lib, Den.	vs. Dal. (09/17/17)	103t
Louis OI	iver, Mia.	at Buf. (10/4/92)	103t
5. Six playe	ers	-	102t

### LONGEST INTERCEPTION RETURNS, BRONCOS HISTORY

	Player	Opp. (Date)	Length
1.	Aqib Talib, Den.	vs. Dal. (09/17/17)	103t
2.	Chris Harris Jr.	at Bal. (12/16/12)	98t
3.	Darrent Williams	at Oak. (11/13/05)	80t
	Ray Crockett	at Oak. (9/20/98)	80t
5.	Jimmy Spencer	vs. Sea. (12/10/00)	79t

## **PEKO'S IRONMAN STREAK**

Nose tackle Domata Peko Sr., who was signed by the Broncos as an unrestricted free agent this year after 11 seasons with Cincinnati, has started 122 consecutive games to represent the longest active streak by a defensive lineman and the third-longest streak by any defensive player.

### MOST CONSECUTIVE STARTS BY ACTIVE DEFENSIVE PLAYERS

	Player	Pos.	No.
1.	Brandon Carr, K.C./Dal./Bal.	CB	154
2.	Glover Quin, Det.	S/CB	126
3.	Domata Peko Sr.	DT	122
4.	Connor Barwin, Hou./Phi./LAR	LB/DE	106
	Ryan Kerrigan, Was.	LB	106
	Patrick Peterson, Ari.	СВ	106

### DENVER AT OAKLAND

### SUNDAY, NOV. 26, 2017





## **SPECIAL TEAMS NOTES**

## **WOLFE CONSISTENTLY IN THE BACKFIELD**

Broncos defensive end Derek Wolfe has posted multiple sacks in each of his first six NFL seasons as one of just six players in franchise history to accomplish that feat.

### MOST CONSECUTIVE SEASONS WITH MULTIPLE SACKS TO BEGIN NFL CAREER, BRONCOS HISTORY

Player	Years	No.
1. Barney Chavous	1973-85	13
2. Von Miller	2011-17	7*
3. Derek Wolfe	2012-17	6*
Elvis Dumervil	2006-09, '12-12	6
Trevor Pryce	1997-2002	6
Harald Hasselbach	1994-99	6
*activ	/e streak	

## MCMANUS IS MOST ACCURATE KICKER IN TEAM HISTORY

Broncos kicker Brandon McManus has connected on 95-of-115 field goal attempts with his 82.6 field goal percentage representing the second-best career mark in team history (incl. postseason; min. 20 att.).

### **BEST OVERALL FIELD GOAL PERCENTAGE, BRONCOS HISTORY**

	(Postseason inc	luded / mi	n. 20 att.)	
	Player	FGM	FGA	Pct.
1.	Matt Prater	150	181	82.9
2.	Brandon McManus	95	115	82.6
3.	Jason Elam	410	508	80.7
4.	David Treadwell	106	138	76.8
5.	Rich Karlis	149	211	70.6

## **McMANUS SHOWS LEG STRENGTH**

Broncos kicker Brandon McManus kicked the third-most field goals in Broncos history from 50 yards or longer.

The fourth-year kicker has booted two of the nine longest field goals in Broncos history.

### **MOST 50+ YARD FIELD GOALS, BRONCOS HISTORY**

	Player	No.
1.	Jason Elam	37
2.	Matt Prater	21
3.	Brandon McManus	10
4.	Rich Karlis	6

### BRANDON MCMANUS' CAREER FIELD GOAL ATTEMPTS FROM 50+ YARDS

Year	Md.	Att.	Pct.
2014	0	2	0.0
2015	5	7	71.4
2016	3	6	50.0
2017	2	3	0.0
Totals	10	18	55.6

### LONGEST FIELD GOALS, BRONCOS HISTORY

	Player	Opp. (Date)	<u>Length</u>
1.	Matt Prater	vs. Tennessee (12/8/13)	64
2.	Jason Elam	vs. Jacksonville (10/25/98)	) 63
3.	Matt Prater	vs. Chicago (12/11/12)	59
	Matt Prater	vs. N.Y. Jets (10/17/10)	59
5.	Brandon McManus	vs. Baltimore (9/13/15)	57
	Fred Steinfort	vs. Washington (10/13/80)	) 57
7.	Brandon McManus	vs. Baltimore (9/13/15)	56
	Matt Prater	at Kansas City (9/28/08)	56
	Jason Elam	at Houston (11/26/95)	56

## **BRONCOS TIED FOR NFL LEAD IN BLOCKED KICKS**

The Broncos have blocked three kicks (2 FG, 1 punt) to tie for the NFL lead in that category in 2017.

Denver's three blocked kicks are the most by the team in a single season since blocking four kicks (1 FG, 1 XP, 2 punts) in 2002.

	MOST BLOCKED KICKS, NFL, 2017					
Team	FGB	ХРВ	PB	<u>Total</u>		
1. Denver	2	0	1	3		
New England	2	0	1	3		
3. Cincinnati	1	0	1	2		
Indianapolis	1	1	0	2		
L.A. Rams	0	0	2	2		
Miami	2	0	0	2		
Philadelphia	2	0	0	2		
Pittsburgh	1	0	1	2		

## **DIXON COMING OFF HUGE ROOKIE SEASON**

Riley Dixon, who was selected by Denver in the seventh round (228th overall) of the 2016 NFL Draft, posted the best net punting average (41.3) in NFL history by a rookie.

### HIGHEST NET PUNTING AVERAGE BY A ROOKIE, NFL HISTORY (since 1976)

	Player	Year	Net Avg.
1.	Riley Dixon, Den.	2016	41.3
2.	Bryan Anger, Jac.	2012	40.8
3.	Sam Martin, Det.	2013	40.4
4.	Johnny Hekker, Stl.	2012	39.9
5.	Ryan Allen, N.E.	2013	39.9

### SHELBY HARRIS BLOCKS FG TO PRESERVE WEEK 1 WIN

Broncos defensive end Shelby Harris blocked a 44-yard field goal attempt by Chargers kicker Younghoe Koo with five seconds remaining in Week 1 to preserve Denver's 24-21 win.

The play marked just the third time the Broncos have won by blocking a potential game-tying or go-ahead field goal in the last minute of the fourth quarter or overtime.

POTENTIAL GAME-TYING OR GO-AHEAD FGS BLOCKED BY THE BRONCOS IN THE LAST MINUTE OF THE 4TH QUARTER OR OVERTIME (in victories)

Player	Opp. (Date)	Qtr.	FG Att.	Result
Dennis Smith	vs. S.D. (11/17/85)	0T	40	W, 30-24 (OT)
Shane Dronett	at K.C. (12/4/94)	4th	37	W, 20-17 (OT)
Shelby Harris	vs. LAC (9/11/17)	4th	44	W, 24-21







DONICOS ALL TIME VEAD BY VEAD DECODOS

## **MISCELLANEOUS NOTES**

## DECADES OF SUCCESS

The Broncos are in their sixth decade of professional football, looking to build off a body of work that ranks as the most consistent in the NFL in terms of winning over the last three decades.

Denver is one of just four teams to record three 90+ win decades since 1960 and the only organization to do so in each of the last three decades.

Below is a look at the Broncos' record by the decade. In its 50-plus seasons of football, Denver has posted the fifth-most regular-season wins (468 / 468-400-10) in the NFL and advanced to the postseason 22 times.

BRONCOS REGU	AR-SEASON RECORD BY DECADE
--------------	----------------------------

Decade	W	L	Т	Pct.	Playoff Berths	Win Rk.
1960s	39	97	4	.287	0	22nd
1970s	75	64	5	.539	3	8th
1980s	93	58	1	.615	5	4th
1990s	94	66	0	.588	5	7th
2000s	93	67	0	.581	4	6th
2010s	74	48	0	.607	5	5th
TOTALS	468	400	10	.539	22	5th

### MOST DECADES WITH 90+ REGULAR SEASON WINS, SINCE 1960 Team 90+ Win Decades Decades (Win Total)

Icalli	JOT WIII DELAUES	DEGaues (Will Total)
1. Denver	3	1980s (93), 1990s (94), 2000s (93)
Green Bay	3	1960s (96), 1990s (93), 2000s (95)
Miami	3	1970s (104), 1980s (94), 1990s (95)
Pittsburgh	3	1970s (99), 1990s (93), 2000s (103)

## **HOME SELLOUT STREAK**

The Broncos have sold out every home game since the beginning of the 1970 season with the exception of two replacement games played during the 1987 strike (both games were sold out before the strike).

Denver has thus sold out 371 consecutive regular-season games, which marks the longest sellout streak in the NFL in a single city. With postseason games factored in, the total reaches 393.

## LONGEST HOME SELLOUT STREAKS, REGULAR SEASON,

NFL HISTORY						
	Team Games Year Started					
1.	Denver	371	1970			
2.	Pittsburgh	353	1972			
3.	N.Y. Giants	333	1974			
4.	Green Bay	332	1960			

## **BRONCOS SUCCESSFUL IN OVERTIME**

The Denver Broncos own the most overtime wins in professional football history (28) with their .604 win percentage (28-18-2) ranking second all-time since the system was instituted in 1974.

### MOST OVERTIME WINS, REGULAR SEASON, NFL HISTORY

	Team	W	L	Т	Pct.
1.	Denver	28	18	2	.604
2.	Arizona	26	16	3	.611
3.	Washington	25	16	2	.605
	Chicago	25	21	0	.543
5.	N.Y. Jets	24	18	2	.568

BRONCOS ALL-TIME YEAR-BY-YEAR RECORDS					
YEAR	PRESEASON	<b>REG. SEASON</b> 4-9-1	PLAYOFFS		
1960			0-0		
1961			0-0		
		7-7			
		2-11-1			
1964		2-11-1	0-0		
		4-10			
1968					
1072					
19/2					
1076		6-8 9-5	0-0		
1077			2-1 (S B loss)		
1980	2-2		0-0		
1981	2-2	10-6	0-0		
1982					
1983			0-1		
1984		13-3	0-1		
1985		11-5	0-0		
1986		11-5	. 2-1 (S.B. loss)		
1987		10-4-1	. 2-1 (S.B. loss)		
1988		8-8	0-0		
1993					
1005	3-2		0-0		
1996			0-1		
1997	3-2		4-0 (S B win)		
1998					
2000		11-5	0-1		
2001		8-8	0-0		
2002		9-7	0-0		
		10-6			
		10-6			
		13-3			
2007					
		8-8			
20112	·····2⁻∠ ····· 9-9				
		9-7			
2017			0-0		
TOTAL	141-120 (.540) .	. 468-400-10 (.539)			
L	. ,	. ,	. ,		

# 2017 BRONCOS REGULAR SEASON SITUATIONAL RECORDS

SITUATION	Record
when leading after 1st quarter	3-2
wins: vs. LAC (9/11), vs Dal. (9/17), vs. Oak (10/1)	
<i>losses:</i> at Buf. (9/24), vs. Cin. (11/19)	
when leading after 2nd quarter	
losses:	
when leading after 3rd quarter	
losses:	
when trailing after 1st quarter	0-5
<b>wins:</b> Iosses: vs. NYG (10/15), at LAC (10/22), at K.C. (10/30), at Phi. (11/5), vs. N.E. (11/12)	
when trailing after 2nd quarter	0-6
<b>wins:</b> Iosses: vs. NYG (10/15), at LAC (10/22), at K.C. (10/30), at Phi. (11/5), vs. N.E. (11/12), vs. Cin. (11/19)	
when trailing after 3rd quarter	0-7
wins:	
<i>Iosses:</i> at Buf. (9/24), vs. NYG (10/15), at LAC (10/22), at K.C. (10/30), at Phi. (11/5), vs. N.E. (11/12), vs. Cin. (11/19) when Denver scores first	3-2
wins: vs. LAC (9/11), vs Dal. (9/17), vs. Oak (10/1)	
losses: at Buf. (9/24), at Phi. (11/5) when opponent scores first	0.5
wins:	
losses: vs. NYG (10/15), at LAC (10/22), at K.C. (10/30), vs. N.E. (11/12), vs. Cin. (11/19)	
when tied at the half	
losses: at Buf. (9/24)	
when Denver rushes for 100 yards	3-2
Insses: at K C (10/30) vs N F (11/12)	
when opponent rushes for 100 yards	0-2
<b>wins:</b> Iosses: vs. NYG (10/15), at Phi. (11/5)	
when winning turnover margin	1-0
wins: vs. Oak (10/1) losses:	
when losing turnover margin	1-7
wins: vš. LAC (9/11)	
<i>losses:</i> at Bu <sup>f</sup> . (9/24), vs. NYG (10/15), at LAC (10/22), at K.C. (10/30), at Phi. (11/5), vs. N.E. (11/12), vs. Cin. (11/19) when Denver passes for 300 yards	0-1
wins:	
losses: vs. NYG (10/15) when opponent passes for 300 yards	0-0
<i>Wins:</i>	
losses:	
when playing indoors	· · · · · · · · · <b>U-U</b>
losses:	
when playing outdoors	
<b>Iosses:</b> at Buf. (9/24), vs. NYG (10/15), at LAC (10/22), at K.C. (10/30), at Phi. (11/5), vs. N.E. (11/12), vs. Cin. (11/19)	
when playing on an artificial surface	0-1
wins: Iosses: at Buf. (9/24)	
when plaving on natural grass	3-6
wins: vs. LAC (9/11), vs Dal. (9/17), vs. Oak (10/1) Iosses: vs. NYG (10/15), at LAC (10/22), at K.C. (10/30), at Phi. (11/5), vs. N.E. (11/12), vs. Cin. (11/19)	
when winning the coin toss	1-2
wins: vs. LAC (9/11)	
losses: at Phi.`(11/5), vs. N.E. (11/12) when losing the coin toss	
wins: vs Dal. (9/17), vs. Oak (10/1)	
<i>losses:</i> at Buř. (9/24), vs. NYG (10/15), at LAC (10/22), at K.C. (10/30), vs. Cin. (11/19) when scoring 20 or more points	2-1
wins: vs. LAC (9/11), vs Dal. (9/17)	
losses: at Phi. (11/5) when yielding 20 or more points	4 7
wins: vs. LAC (9/11)	1-7
losses: at Buf. (9/24), vs. NYG (10/15), at LAC (10/22), at K.C. (10/30), at Phi. (11/5), vs. N.E. (11/12), vs. Cin. (11/19)	
in overtime games	<b>U-U</b>
losses:	

### (REFLECTS THE LAST TIME EACH INDIVIDUAL STATISTIC OCCURRED IN THE REGULAR SEASON AND PLAYOFFS) - 2017 PERFORMANCES BOLDED; SUPER BOWL PERFORMANCES IN ITALICS

400 VADDO		
100 YARDS RU Broncos:	SHING: C.J. Anderson, 25-118, 1 TD, vs. Dallas, 9/17/17	FIVE Brond
Playoffs:	Terrell Davis, 25-102, vs. Atlanta, 1/31/99	Pla
Opponents:	Orleans Darkwa, 21-117, vs. N.Y. Giants, 10/15/17	Орро
Playoffs:	Ray Rice, 30-131, 1 TD, vs. Baltimore, 1/12/13	Pla
200 YARDS RU	ISHING:	300 Y
Broncos:	Knowshon Moreno, 37-224, 1 TD, at New England, 11/24/13	Brond
Playoffs:	Has never happened	Pla
Opponents: Playoffs:	Jamaal Charles, 25-259, 2 TD, vs. Kansas City, 1/3/10 <i>Tim Smith, 23-204, 2TD, vs. Washington, 1/31/88</i>	Oppoi Play
TWO 100-YARI	D RIISHERS	400 Y
Broncos:	Willis McGahee (163) and Tim Tebow (118), at Oakland, 11/6/11	Brond
Playoffs:	Terrell Davis (184) and Derek Loville (103), vs. Jacksonville, 12/27/97	Pla
Opponents:	Curt Warner (126) and John L. Williams (109), at Seattle, 12/11/88	Орро
Playoffs:	Has never happened	Play
100-YARD RUS	HER AND 100-YARD RECEIVER:	THRE
Broncos:	Ronnie Hillman (117) and Demaryius Thomas (117), vs. San Diego, 1/3/16	Brond
Playoffs:	Terrell Davis (102) and Rod Smith (152), vs. Atlanta, 1/31/99	Play
Opponents:	Tre Mason (113) and Kenny Britt (128), at St. Louis, 11/16/14	Oppor
Playoffs:	Tim Smith (204) and Ricky Sanders (193), vs. Washington, 1/31/88	Play
	SHER AND TWO 100-YARD RECEIVERS:	FOUR
Broncos:	Ronnie Hillman (111), Demaryius Thomas (111) and Emmanuel Sanders (109), at Cleveland, 10/18/15	Bronc
Playoffs:	Has never happened	Play
Opponents: Playoffs:	Ryan Grant (104), Greg Jennings (141) and James Jones (107) vs. Green Bay, 10/29/07 - OT Has never happened	Oppor Play
	HER, 300-YARD PASSER, 100-YARD RECEIVER:	FIVE '
Broncos:	C.J. Anderson (101), Peyton Manning (340), Demarylus Thomas (168), vs. Green Bay, 11/1/15	Bronc
Playoffs:	Terrell Davis (102), John Elway (336), Rod Smith (152), vs. Atlanta, 1/31/99	Pla
Opponents:	R. Grant (104 rush), B. Favre (331 pass), G. Jennings (141 rec.), J. Jones (107 rec.) vs. G.B., 10/29/07 - OT	Орро
Playoffs:	Tim Smith (204), Doug Williams (340), Ricky Sanders (193), vs. Washington, 1/31/88	Play
100-YARD RUS	HER, 300-YARD PASSER AND TWO 100-YARD RECEIVERS:	SIX O
Broncos:	M. Ball (117), P. Manning (403), E. Decker (174) and D. Thomas (106), at Kansas City, 12/1/13	Bronc
Playoffs:	Has never happened	Pla
Opponents: Playoffs:	R. Grant (104 rush), B. Favre (331 pass), G. Jennings (141 rec.), J. Jones (107 rec.), vs. Green Bay, 10/29/07 - OT Has never happened	Oppor Play
	SHER AND 300-YARD PASSER:	100 Y
Broncos:	C.J. Anderson (101) and Peyton Manning (340), vs. Green Bay, 11/1/15	Bronc
Playoffs:	Terrell Davis (102) and John Elway (336), vs. Atlanta, 1/31/99	Pla
Opponents:	Ryan Mathews (122) and Philip Rivers (313), vs. San Diego, 1/2/11	Oppor
Playoffs:	Ray Rice (131) and Joe Flacco (331), vs. Baltimore, 1/12/13	Play
100-YARD REC	EIVER AND 300-YARD PASSER:	200 Y
Broncos:	Demaryius Thomas (133) and Trevor Siemian (376), vs. N.Y. Giants, 10/15/17	Brond
Playoffs:	Demaryius Thomas (134) and Peyton Manning (400), vs. New England, 1/19/14	Pla
Opponents: Playoffs:	Antonio Brown (189) and Ben Roethlisberger (380), at Pittsburgh, 12/20/15 Rob Gronkowski (144) and Tom Brady (310), vs. New England, 1/24/16	Oppor Play
-	D RECEIVERS AND 300-YARD PASSER:	тwo
Broncos:	Emmanuel Sanders (100), Demaryius Thomas (126) and Trevor Siemian (334), at Tennessee, 12/11/16	Brond
Playoffs:	Has never happened	Playo
Opponents:	Jerome Simpson (136), A.J. Green (124) and Andy Dalton (332), vs. Cincinnati, 9/18/11	Оррон
Playoffs:	Reggie Wayne (221), Dallas Clark (112) and Peyton Manning (458), at Indianapolis, 1/9/05	Play
THREE 100-YA	RD RECEIVERS AND 300-YARD PASSER:	тwo
Broncos:	Has never happened	Brond
Playoffs:	Has never happened	Pla
Opponents: Playoffs:	Terrance Williams (151), Dez Bryant (141), Jason Witten (121) and Tony Romo (506), at Dallas, 106/13 Has never happened	Oppoi Play
-	TOUCHDOWNS:	THRE
Broncos:	C.J. Anderson, 15-113, 2 TD, vs. New England, 11/29/15	Brond
Playoffs:	Mike Anderson, 19-69, 2 TD, vs. New England, 1/14/06	Pla
Opponents:	Corey Clement, 12-51, 2 TD, at Philadelphia, 11/5/17	Oppor
Playoffs:	Jamal Lewis, 30-110, 2 TD, at Baltimore, 12/31/00	Play
THREE RUSHIN	IG TOUCHDOWNS:	FOUR
Broncos:	C.J. Anderson, 13-87, 3 TD, vs. Oakland, 12/28/14	Brond

Broncos:	C.J. Anderson, 13-87, 3 TD, vs. Oakland, 12/28/14
Playoffs:	Terrell Davis, 30-157, 3 TD, vs. Green Bay, 1/25/98
Opponents:	Latavius Murray, 20-114, 3 TD, at Oakland, 11/6/16
Playoffs:	Napoleon McCallum, 13-81, 3 TD, at L.A. Raiders, 1/9/94

#### FOUR RUSHING TOUCHDOWNS:

3

#### FIVE RUSHING TOUCHDOWNS:

Broncos:	Clinton Portis, 22-218, 5 TD, vs. Kansas City, 12/7/03
Playoffs:	Has never happened
Opponents:	Has never happened
Playoffs:	Has never happened

#### 300 YARDS PASSING:

Broncos:	Trevor Siemian, 35-51, 334 yds., 1 TD, 0 INT, at Tennessee, 12/11/16
Playoffs:	Tim Tebow, 10-21, 316 yds., 2 TD, 0 INT, vs. Pittsburgh, 1/8/12
Opponents:	Drew Brees, 21-29, 303 yds., 3 TD, 2 INT, at New Orleans, 11/13/16
Playoffs:	Tom Brady, 27-56, 310 yds., 1 TD, 2 INT, vs. New England, 1/24/16

#### 400 YARDS PASSING:

Broncos:	Peyton Manning, 34-57, 438 yds., 2 TD, 2 INT, at New England, 11/2/14
Playoffs:	Peyton Manning, 32-43, 400 yds., 2 TD, 0 INT, vs. New England, 1/19/14
Opponents:	Tony Romo, 25-36, 506 yds., 5 TD, 1 INT, at Dallas, 10/6/13
Playoffs:	Peyton Manning, 27-33, 458 yds., 4 TD, 1 INT, at Indianapolis, 1/9/05

#### THREE TOUCHDOWN PASSES:

Broncos:	Trevor Siemian, 22-32, 231 yds., 4 TD, 1 INT, vs. Dallas, 9/17/17
Playoffs:	Peyton Manning, 28-43, 290 yds., 3 TD, 2 INT, vs. Baltimore, 1/12/13
Opponents:	Andy Dalton, 15-25, 154 yds., 3 TD, vs. Cincinnati, 11/19/17
Playoffs:	Joe Flacco, 18-34, 331 yds., 3 TD, 0 INT, vs. Baltimore, 1/12/13

#### FOUR TOUCHDOWN PASSES:

Broncos:	Trevor Siemian, 22-32, 231 yds., 4 TD, 1 INT, vs. Dallas, 9/17/17
Playoffs:	Has never happened
Opponents:	Carson Wemtz, 15-27, 199 yds., 4 TD, at Philadelphia, 11/5/17
Playoffs:	Tom Brady, 26-34, 363 yds., 6 TD, 1 INT, at New England, 1/14/12

#### FIVE TOUCHDOWN PASSES:

Broncos:	Peyton Manning, 31-44, 340 yds., 5 TD, 2 INT, at Oakland, 11/9/14
Playoffs:	Has never happened
Opponents:	Tony Romo, 25-36, 506 yds., 5 TD, 1 INT, at Dallas, 10/6/13
Playoffs:	Tom Brady, 26-34, 363 yds., 6 TD, 1 INT, at New England, 1/14/12

#### SIX OR MORE TOUCHDOWN PASSES:

Broncos:	Peyton Manning, 27-42, 462 yds., 7 TD, 0 INT, vs. Baltimore, 9/5/13
Playoffs:	Has never happened
Opponents:	Len Dawson, 23-38, 435 yds., 6 TD, 0 INT, at Kansas City, 11/1/64
Playoffs:	Tom Brady, 26-34, 363 yds., 6 TD, 1 INT, at New England, 1/14/12

#### 100 YARDS RECEIVING:

Broncos:	Emmanuel Sanders, 6-137, vs. New England, 11/12/17
Playoffs:	Demaryius Thomas, 13-118, 1 TD, vs. Seattle, 2/2/14
Opponents:	Travis Kelce, 7-133, 1 TD, at Kansas City, 10/30/17
Playoffs:	Rob Gronkowski, 8-144, 1 TD, vs. New England, 1/24/16

#### 200 YARDS RECEIVING:

Broncos:	Demaryius Thomas, 8-226, 2 TD, vs. Arizona, 10/5/14
Playoffs:	Demaryius Thomas, 4-204, 1 TD, vs. Pittsburgh, 1/8/12
Opponents:	Torrance Small, 6-200, 2 TD, vs. New Orleans, 12/24/94
Playoffs:	Reggie Wayne, 10-221, 2 TD, at Indianapolis, 1/9/05

#### TWO 100-YARD RECEIVERS:

Broncos:	Emmanuel Sanders, 11-100, 1 TD and Demaryius Thomas, 10-126, 0 TD at Tennessee, 12/11/16
Playoffs:	Has never happened
Opponents:	Terrance Williams (151), Dez Bryant (141) and Jason Witten (121), at Dallas, 10/6/13
Playoffs:	Reggie Wayne (221) and Dallas Clark (112), at Indianapolis, 1/9/05

#### TWO RECEIVING TOUCHDOWNS:

ICOS:	Emmanuel Sanders, 6-62, 2 TD, vs. Dallas, 9/17/17
ayoffs:	Owen Daniels, 2-33, 2 TD, vs. New England, 1/24/16
onents:	Alshon Jeffery, 6-84, 2 TD, at Philadelphia, 11/5/17
ayoffs:	Keenan Allen, 6-142, 2 TD, vs. San Diego, 1/12/14

#### THREE RECEIVING TOUCHDOWNS:

Broncos:	Demaryius Thomas, 10-87, 3 TD, vs. Miami, 11/23/14
Plavoffs:	Has never happened
Opponents:	Dallas Clark, 5-43, 3 TD, at Indianapolis, 12/13/09
Playoffs:	Rob Gronkowski, 10-145, 3 TD, at New England, 1/14/12

#### FOUR RECEIVING TOUCHDOWNS:

Broncos:	Eric Decker, 8-174, 4 TD, at Kansas City, 12/1/13
Playoffs:	Has never happened
Opponents:	Lance Alworth, 9-171, 4 TD, vs. San Diego, 12/1/68
Playoffs:	Has never happened

#### TWO INTERCEPTIONS:

Broncos:	Darian Stewart, 2, at New Orleans, 11/13/16
Plavoffs:	Darrien Gordon, 2, vs. Atlanta, 1/31/99
Opponents:	Karlos Dansby, 2, at Cleveland, 10/18/15
Playoffs:	David Macklin, 2, at Indianapolis, 1/4/04

## THE LAST TIME IT HAPPENED

Broncos:	
Playoffs:	
Opponents:	
Discoffee	

THREE INTERCEPTIONS:		
Broncos: Deltha O'Neal, 4, vs. Kansas City, 10/7/01		
Playoffs: Has never happened		
Opponents: Mark Kelso, 3, at Buffalo, 12/12/92		
Playoffs: Has never happened		

#### FOUR INTERCEPTIONS:

Broncos: Playoffs: Opponents: Playoffs: Deltha O'Neal, 4, vs. Kansas City, 10/7/01 Has never happened Has never happened Has never happened

### Von Miller, 2.0, at L.A. Chargers, 10/22/17

Broncos: Playoffs: Opponents: Playoffs:

TWO SACKS:

Von Miller, 2.5, vs. Carolina, 2/7/16 Carlos Dunlap, 2.0, vs. Cincinnati, 11/19/17 Kony Ealy, 3, vs. Carolina, 2/7/16

#### THREE SACKS: Broncos: Playoffs:

Von Miller, 3.0, vs. Kansas City, 11/27/16 Has never happened Jason Pierre-Paul, 3.0, vs. N.Y. Giants, 10/15/17 Kony Ealy, 3, vs. Carolina, 2/7/16

### Playoffs: FOUR SACKS:

Opponents:

Broncos:	Elvis Dumervil, 4, vs. Cleveland, 9/20/09
Playoffs:	Has never happened
Opponents:	Khalil Mack, 5, vs. Oakland, 12/13/15
Playoffs:	Has never happened

#### TWO OPPONENT FUMBLE RECOVERIES:

Broncos:	Elvis Dumervil, 2, vs. Minnesota, 12/30/07 - OT
Playoffs:	Has never happened
Opponents:	Glenn Dorsey, 2, at Kansas City, 12/6/09
Playoffs:	Randy Hughes, 2, vs. Dallas, 1/15/78
-	, , ,

#### SHUTOUT ON ROAD:

by Broncos:	Denver 12, at Cleveland 0, 9/27/92
Playoffs:	Has never happened
by Opponents:	at L.A. Chargers 21, Denver 0, 10/22/17
Playoffs:	Has never happened

#### SHUTOUT AT HOME:

at Denver 27, N.Y. Jets 0, 11/20/05
Has never happened
Has never happened
Has never happened

#### **OVERTIME WIN AWAY FROM DENVER:**

Broncos:	Denver 26, at Cleveland 23, 10/18/15
Playoffs:	Denver 23, at Cleveland 20, 1/11/87
Opponents:	at Seattle 26, Denver 20, 9/21/14
Playoffs:	Has never happened
TIE:	Denver 17, at Green Bay 17, 9/20/87

#### **OVERTIME WIN IN DENVER:**

Broncos:	at Denver 20, Cincinnati 17, 12/28/15
Playoffs:	at Denver 29, Pittsburgh 23, 1/8/12
Opponents:	Kansas City 30, at Denver 27, 11/27/16
Playoffs:	Baltimore 38, at Denver 25, 1/12/13
TIE:	at Denver 35, Pittsburgh 35, 9/22/74

#### 40 POINTS: Broncos: Playoffs:

Broncos:	at Denver 42, Dallas 17, 9/17/17
Playoffs:	at Denver 42, Jacksonville 17, 12/27/97
Opponents:	at New England 41, Denver 16, 11/12/17
Playoffs:	vs. Seattle 43, Denver 8, 2/2/14

#### **50 POINTS:** Broncos

Broncos:	at Denver 51, Tennessee 28, 12/8/13
Playoffs:	Has never happened
Opponents:	at Philadelphia 51, Denver 23, 11/5/17
Playoffs:	San Francisco 55, Denver 10, 1/28/90

### **TWO-POINT CONVERSION:**

Broncos:	Trevor Siemian pass to Demaryius Thomas, vs. Indianapolis, 9/18/16
Playoffs:	Peyton Manning pass to Bennie Fowler, vs. Carolina, 2/7/16
Opponents:	Alex Amith pass to Demetrius Harris, vs. Kansas City, 11/27/16
Playoffs:	Has never happened

### THREE FIELD GOALS:

Brandon McManus, 3, vs. New England, 11/12/17
Brandon McManus, 3, vs. Carolina, 2/7/16
Harrison Butker, 5, at Kansas City, 10/30/17
Chris Boswell, 3, vs. Pittsburgh, 1/17/16

#### FOUR FIELD GOALS:

```
Brandon McManus, 4, vs. Indianapolis, 9/18/16
Brandon McManus, 5, vs. Pittsburgh, 1/17/16
Harrison Butker, 5, at Kansas City, 10/30/17
Broncos:
Playoffs:
Opponents:
    Playoffs:
                                   Has never happened
```

#### **FIVE FIELD GOALS:**

Broncos:	Connor Barth, 5, at San Diego, 12/14/14
Playoffs:	Brandon McManus, 5, vs. Pittsburgh, 1/17/16
Opponents:	Harrison Butker, 5, at Kansas City, 10/30/17
Playoffs:	Has never happened

#### SIX FIELD GOALS:

Broncos:	Has never happened
Playoffs:	Has never happened
Opponents:	Jeff Wilkins, 6, at St. Louis, 9/10/06
Playoffs:	Has never happened

#### PUNT RETURN FOR A TOUCHDOWN:

Omar Bolden, 83 yds., at Indianapolis, 11/8/15
Trindon Holliday, 90 yds., vs. Baltimore, 1/12/13
Travis Benjamin, 65 yds., at L.A. Chargers 10/22/17
Has never happened

#### **KICKOFF RETURN FOR A TOUCHDOWN:**

Broncos:	Trindon Holliday, 105 yds., vs. Philadelphia, 9/29/13
Playoffs:	Trindon Holliday, 104 yds., vs. Baltimore, 1/12/13
Opponents:	Dion Lewis, 103 yds., vs. New England, 11/12/17
Playoffs:	Percy Harvin, 87 yds., vs. Seattle, 2/2/14

#### INTERCEPTION RETURN FOR A TOUCHDOWN:

Broncos:	Aqib Talib, 103 yds., vs. Dallas, 9/17/17
Playoffs:	Has never happened
Opponents:	Janoris Jenkins, 43 yds., vs. N.Y. Giants, 10/15/17
Playoffs:	Malcolm Smith, 69 yds., vs. Seattle, 2/2/14

#### FUMBLE RETURN FOR A TOUCHDOWN:

Broncos:	Shane Ray, 15 yds., vs. Indianapolis, 9/18/16
Playoffs:	Malik Jackson, recovered in end zone, vs. Carolina, 2/7/16
Opponents:	Marcus Peters, 45 yds., at Kansas City, 10/30/17
Playoffs:	Has never happened

#### **MISSED FIELD GOAL RETURN FOR A TOUCHDOWN:**

Broncos:	Has never happened
Playoffs:	Has never happened
Opponents:	Chris McAlister, 107 yds., at Baltimore, 9/30/02
Playoffs:	Has never happened

### **BLOCKED PUNT:** Bron Pl

F

Broncos:	Shaquil Barrett, vs. Cincinnati, 11/19/17		
Playoffs:	Has never happened		
Opponents:	Rex Burkhead, vs. New England, 11/12/17		
Playoffs:	Blake Spence, vs. N.Y. Jets, 1/17/99		

#### **BLOCKED PUNT RETURN FOR A TOUCHDOWN:**

Broncos:	Steven Johnson, vs. Philadelphia, 9/29/13
Playoffs:	Has never happened
Opponents:	Alex Bannister, 9 yds., at Seattle, 10/14/01
Playoffs:	Travis Davis, 29 yds., vs. Jacksonville, 12/27/97

#### **BLOCKED FIELD GOAL:**

Broncos: Adam Gotsis, vs. N.Y. Giants, 10/15/17 Playoffs: Has never happened Opponents: KeiVarae Russell, vs. Cincinnati, 11/19/17 Playoffs: Has never happened

#### **BLOCKED FIELD GOAL RETURN FOR A TOUCHDOWN:**

Broncos:	Louis Wright, 60 yds., vs. San Diego, 11/17/85
Playoffs:	Has never happened
Opponents:	Cornelius Bennett, 80 yds., at Buffalo, 9/30/90
Playoffs:	Has never happened

#### MISSED POINT-AFTER-TOUCHDOWN ATTEMPT:

Broncos: Brandon McManus (Blocked by Margus Hunt), at Cincinnati, 9/25/16 Jason Elam (Blocked by Clyde Simmons), vs. Jacksonville, 1/4/97 Randy Bullock (kick failed, wide left), vs. Cincinnati, 11/19/17 Plavoffs: Opponents: Stephen Gostkowski (kick failed, wide right), vs. New England, 1/24/16 Playoffs:

### SAFETY:

Broncos:
Playoffs:
Opponents:
Playoffs:

Richard Rodgers tackled in the end zone by Malik Jackson, vs. Green Bay, 11/1/15 Tony Eason sacked in the end zone by Rulon Jones, vs. New England, 1/4/87 Russell Okung tackled in the end zone, vs. Kansas City, 11/27/16 Knowshon Moreno tackled in the end zone by C. Avril, vs. Seattle, 2/2/14

## 2017 REGULAR SEASON BRONCOS INDIVIDUAL SINGLE-GAME HIGHS

YARDS RUSHING	
RUSHING ATTEMPTS	25, C.J. Anderson, vs. Dal. (9/17/17)
RUSHING TOUCHDOWNS	1, 5x, (last C.J. Anderson, vs. Cin. 11/19/17)
YARDS PASSING	.376, Trevor Siemian, vs. NYG (10/15/17)
PASS ATTEMPTS	50, Trevor Siemian, vs. NYG (10/15/17)
PASS COMPLETIONS	29, Trevor Siemian, vs. NYG (10/15/17)
TOUCHDOWN PASSES	4, Trevor Siemian, vs. Dal. (9/17/17)
PASSES HAD INTERCEPTED	3, Trevor Siemian, at K.C. (10/15/17)
RECEPTIONS	10, Demaryius Thomas, vs. NYG (10/15/17)
RECEIVING YARDS	
RECEIVING TOUCHDOWNS	2, Emmanuel Sanders, vs. Dal. (9/17/17)
TOTAL YARDS FROM SCRIMMAGE	154, C.J. Anderson, vs. Dal. (9/17/17)
ALL-PURPOSE YARDS	154, C.J. Anderson, vs. Dal. (9/17/17)
FIELD GOALS	3, 4x, (last Brandon McManus, vs. N.E. 11/12/17)
TACKLES	11, Justin Simmons, vs. NYG (10/15/17)
INTERCEPTIONS	
SACKS	
LONGEST RUN FROM SCRIMMAGE	
LONGEST PASS COMPLETION	
LONGEST PASS RECEPTION	44, Virgil Green, vs. LAC (9/11/17)
LONGEST INTERCEPTION RETURN	
LONGEST PUNT RETURN	
LONGEST KICKOFF RETURN	
LONGEST PUNT	
LONGEST FIELD GOAL	53, Brandon McManus, at Phi. (11/5/17)

## 2017 REGULAR SEASON OPPONENTS INDIVIDUAL SINGLE-GAME HIGHS

YARDS RUSHING	117, Orleans Darkwa, vs. NYG (10/15/17)
RUSHING ATTEMPTS	22, Kareem Hunt, at K.C. (10/30/17)
RUSHING TOUCHDOWNS	2, Corey Clement, at Phi. (11/5/17)
YARDS PASSING	266, Tom Brady, vs. N.E. (11/12/17)
PASS ATTEMPTS	50, Dak Prescott, vs. Dal. (9/17/17)
PASS COMPLETIONS	
TOUCHDOWN PASSES	
PASSES HAD INTERCEPTED	2, Dak Prescott, vs. Dal. (9/17/17)
RECEPTIONS	10, Jason Witten, vs. Dal. (9/17/17)
RECEIVING YARDS	
RECEIVING TOUCHDOWNS	
TOTAL YARDS FROM SCRIMMAGE	130, Orleans Darkwa, vs. NYG (10/15/17)
ALL-PURPOSE YARDS	130, Orleans Darkwa, vs. NYG (10/15/17)
FIELD GOALS	5, Harrison Butker, at K.C. (10/30/17)
TACKLES	
	1, 10x, (last Dre Kirkpatrick, vs. Cin. 11/19/17)
SACKS	
LONGEST RUN FROM SCRIMMAGE	
LONGEST PASS COMPLETION	
LONGEST PASS RECEPTION	
LONGEST INTERCEPTION RETURN	
LONGEST PUNT RETURN	
LONGEST KICKOFF RETURN	
LONGEST FIELD GOAL	56, Dan Bailey, vs. Dal. (9/17/17)

## 2017 REGULAR SEASON BRONCOS TEAM SINGLE-GAME HIGHS AND LOWS

BRONCOS	HIGHS	LOWS
TOTAL FIRST DOWNS	26, vs. Dal. (9/17/17)	12, at LAC (10/22/17)
TOTAL NET YARDS	412, vs. NYG (10/15/17)	226, at Phi. (11/5/17)
TOTAL OFFENSIVE PLAYS		
NET YARDS RUSHING.	178, vs. Dal. (9/17/17)	35, at Phi. (11/5/17)
RUSHING ATTEMPTS	39, vs. Dal. (9/17/17)	17, vs. NYG (10/15/17)
PASS ATTEMPTS	54, vs. NYG (10/15/17)	26, vs. Oak. (10/1/17)
	31, vs. NYG (10/15/17)	
	3, at K.C. (10/30/17)	
	5, at LAC (10/22/17)	
	8, at LAC (10/22/17)	
	51.0, vs. NYG (10/15/17)	
	49.0, vs. LAC (9/11/17)	
	5, 2x, (last at LAC 10/22/17)	
	7, vs. N.E (11/12/17)	
	134, vs. N.E (11/12/17)	
	2, vs. Dal. (9/17/17)	
	126, vs. Dal. (9/17/17)	
	14, at Phi. (11/5/17)	
	105, at Phi. (11/5/17)	
	3, 2x, (last at LAC 10/22/17)	
	2, 2x, (last at K.C. 10/30/17)	
	4, at Buf. (9/24/17)	
	1, 3x, (last vs. Cin. 11/19/17)	
	2, vs. NYG (10/15/17)	
TIME OF POSSESSION	35:11, vs. Cin. (11/19/17)	29:24, vs. NYG (10/15/17)

## 2017 REGULAR SEASON OPPONENTS TEAM SINGLE-GAME HIGHS AND LOWS

<b>OPPONENTS</b>	HIGHS	LOWS
TOTAL FIRST DOWNS	28, vs. N.E (11/12/17)	11, vs. Oak. (10/1/17)
TOTAL NET YARDS	419, at Phi. (11/5/17)	190, vs. Cin. (11/19/17)
TOTAL OFFENSIVE PLAYS	67, 2x, (last vs. N.E 11/12/17)	53, 2x, (last vs. Cin. 11/19/17)
NET YARDS RUSHING	197, at Phi. (11/5/17)	24, vs. Oak. (10/1/17)
RUSHING ATTEMPTS	37, at Phi. (11/5/17)	14, vs. Dal. (9/17/17)
NET YARDS PASSING	297, N.E (11/12/17)	118, vs. NYG (10/15/17)
	50, vs. Dal. (9/17/17)	
PASS COMPLETIONS	30, vs. Dal. (9/17/17)	11, vs. NYG (10/15/17)
	2, vs. Dal. (9/17/17)	
TIMES SACKED	4, at Buf. (9/24/17)	1, 3x, (last vs. N.E 11/12/17)
	8, 2x, (last vs. Cin. (11/19/17)	
	46.0, 2x, (last vs. N.E 11/12/17)	
	5, at Phi. (11/5/17)	
	88, at LAC (10/22/17)	
	3, at K.C. (10/30/17)	
	103, N.E (11/12/17)	
	3, at K.C. (10/30/17)	
	101, vs. Cin. (11/19/17)	
	9, at LAC (10/22/17)	
	81, at LAC (10/22/17)	
	1, 4x, (last vs. Cin. 11/19/17)	
	1, 2x, (last at Phi. 11/5/17)	
	5, at LAC (10/22/17)	
	3, at LAC (10/22/17)	
	3, vs. Cin. (11/19/17)	
	31:04, at LAC (10/22/17)	24:49, vs. Cin. (11/19/17)

## BRONCOS BIG GAMES VS. OAKLAND

## BRONCOS ALL-TIME 100-YARD RECEIVING GAMES (36 / 34 reg., 2 post) — vs. OAKLAND

PLAYER	. PERFORMANCE	
Haven Moses	. 5-168, 2 TD	Jan. 1, 1978, vs. Oakland*
		Oct. 15, 1961, vs. Oakland
		Dec. 5, 1965, at Oakland
-		Jan. 9, 1994, at L.A. Raiders*
-		Oct. 16, 1995, vs. Oakland
Eddie Royal.	. 9-146, 1 TD	Sept. 8, 2008, at Oakland
Mark Jackson	. 7-145, 0 TD	Dec. 4, 1988, at L.A. Raiders
		Nov. 24, 1997, vs. Oakland
		Dec. 14, 1980, vs. Oakland
		Nov. 21, 1965, vs. Oakland
		. Sept. 26, 1988, vs. L.A. Raiders
Eric Decker	. 8-133, 1 TD	Sept. 23, 2013, vs. Oakland
Al Denson	. 6-131, 2 TD	Dec. 8, 1968, at Oakland
		Dec. 14, 1980, vs. Oakland
Wendell Hayes	. 5-126, 1 TD	Dec. 5, 1965, at Oakland
Mark Jackson	. 7-121, 0 TD	Sept. 9, 1990, at L.A. Raiders
Jerry Simmons	. 6-118, 1 TD	Oct. 22, 1972, at Oakland
Lionel Taylor	. 9-118, 0 TD	Oct. 1, 1961, at Oakland
Lionel Taylor	. 10-116, 1 TD	Dec. 15, 1963, at Oakland
Demaryius Thomas	. 8-115, 0 TD	Dec. 28, 2014, vs. Oakland
		Jan. 2, 1994, at L.A. Raiders
Vance Johnson	. 5-115, 1 TD	Nov. 22, 1987, at L.A. Raiders
Demaryius Thomas	. 6-113, 2 TD	Dec. 29, 2013, at Oakland
Lionel Taylor	. 13-112, 0 TD	Nov. 29, 1964, vs. Oakland
Emmanuel Sanders	. 9-111, 0 TD	Oct. 11, 2015, at Oakland
Derek Russell	. 5-111, 0 TD	Oct. 18, 1993, vs. L.A. Raiders
Ashley Lelie	. 6-110, 0 TD	Dec. 24, 2005, vs. Oakland
		Oct. 25, 1964, at Oakland
Demaryius Thomas	. 11-108, 0 TD	Nov. 9, 2014, at Oakland
Ashley Lelie	. 3-108, 1 TD	Sept. 22, 2003, vs. Oakland
		Dec. 22, 2002, at Oakland
Gene Prebola	. 4-106, 1 TD	Dec. 15, 1963, at Oakland
		Sept. 30, 2012, vs. Oakland
		Dec. 2, 2007, at Oakland
		Sept. 16, 2007, vs. Oakland
-	. 7-101, 2 TD	Oct. 2, 1960, vs. Oakland
* postseason		

## BRONCOS BIG GAMES VS. OAKLAND

## BRONCOS ALL-TIME 100-YARD RUSHING GAMES (23 / 23 reg., 0 post) — vs. OAKLAND

PLAYER	PERFORMANCE .	
Reuben Droughns	. 38-176, 1 TD	Oct. 17, 2004, at Oakland
Clinton Portis	. 34-170, 2 TD	Nov. 30, 2003, at Oakland
Willis McGahee	. 20-163, 2 TD	Nov. 6, 2011, at Oakland
		Nov. 22, 1998, vs. Oakland
		Nov. 24, 1974, at Oakland
		Nov. 24, 1974, at Oakland
		Sept. 16, 2007, vs. Oakland
	· ·	Oct. 12, 1987, vs. L.A. Raiders
	· ·	Oct. 28, 1984, at L.A. Raiders
, ,	,	Dec. 3, 1989, at L.A. Raiders
		Dec. 6, 2013 at Oakland
5	,	Sept. 26, 1988, vs. L.A. Raiders
-		
		Nov. 6, 2011, at Oakland
	,	Sept. 30, 2012, vs. Oakland
		Sept. 27, 2009, at Oakland
		Dec. 24, 1995, at Oakland
		Sept. 20, 1998, at Oakland
		Nov. 10, 1991, vs. L.A. Raiders
-		Nov. 28, 2004, vs. Oakland
-		Nov. 25, 1979, vs. Oakland
Rod Bernstine	. 23-101, 0 TD	Oct. 18, 1993, vs. L.A. Raiders

## BRONCOS ALL-TIME 300-YARD PASSING GAMES (15 / 14 reg. 1 post) — vs. OAKLAND

PLAYER	PERFORMANCE	GAME
Peyton Manning	. 32-37-0, 374 yds., 3 TD	Sept. 23, 2013, vs. Oakland
Jacky Lee	. 18-35-1, 370 yds., 1 TD	
John Elway	. 25-36-0, 361 yds., 3 TD	Jan. 2, 1994, at L.A. Raiders
Charley Johnson	. 20-28-0, 361 yds., 2 TD	Oct. 22, 1972, at Oakland
Peyton Manning	. 31-44-2, 340 yads., 5 TI	D Nov. 9, 2014, at Oak.
Peyton Manning	. 30-38-0, 338 yds., 3 TD	Sept. 30, 2012, vs. Oakland
Craig Morton	. 18-30-1, 338 yds., 1 TD	Dec. 14, 1980, vs. Oakland
John Elway	. 23-46-0, 324 yds., 2 TD	Oct. 16, 1995, vs. Oakland
John Elway	. 29-49-3, 324 yds., 2 TD	Dec. 4, 1988, at L.A. Raiders
John Elway	. 24-41-1, 320 yds., 2 TD	Dec. 24, 1995, at Oakland
Peyton Manning	. 26-36-1, 310 yds., 1 TD	Dec. 6, 2012 at Oakland
John Elway	. 26-46-0, 309 yds., 1 TD	Oct. 19, 1997, at Oakland
Brock Osweiler	. 35-51-0, 308 yds., 0 TD	Dec. 15, 2015, vs. Oakland
Kyle Orton	. 24-46-1, 304 yds., 1 TD	Sept. 12, 2011, vs. Oakland
John Elway	. 29-47-1, 302 yds., 3 TD	Jan. 9, 1994, at L.A. Raiders*
Jay Cutler	. 16-24-0, 300 yds., 2 TD	Sept. 8, 2008, at Oakland
* postseason		

			RUNNIN	G BACK	C.I. ANT	)FRS(	)N — vs	s. OAKLAI	ND				
				USHING		JEntot					RECEIVIN	G	
	G/S	W/L	Att.	Yds.	Avg.	LG	TD		Rec.	Yds.	Avg.	LG	TD
10/9/14 at Oak.	1/0	W	13	90	6.9	17	0		4	73	18.3	51	1
12/28/14 vs. Oak	1/1	W	13	87	6.7	25	3		2	20	10.0	15	0
10/11/15 at Oak.	1/1	W	11	22	2.0	10	0		2	18	9.0	10	0
10/1/17 vs. Oak.	1/1	W	20	95	4.8	40	0		4	17	4.3	8	0
REG. SEASON TOTALS	4/3	4-0	57	294	5.2	40	3		12	128	10.7	51	1
		INS	IDE LIN	EBACKER	ZAIRE	ANDE	RSON –	– vs. OAK	LAND				
	G/S	W-L	UT	Α	TT		S-Yds.	I-Yds.	PD		FF	FR	SpTK
11/6/16 at Oak.	1/0	L	0	0	0		0-0	0-0	0		0	0	1
1/1/17 vs. Oak	1/1	W	0	0	0		0-0	0-0	0		0	0	0
10/1/17 vs. Oak	1/0	W	0	0	0		0-0	0-0	0		0	0	2
REG. SEASON TOTALS	3/1	2-1	0	0	0		0-0	0-0	0		0	0	3
		OUTS	IDE LIN	EBACKE	R SHAQL	JIL BA	RRETT	— vs. OA	KLAND				
	G/S	W-L	UT	Α	TT		S-Yds.	I-Yds.	PD		FF	FR	SpTK
10/11/15 at Oak.	1/0	W	2	2	4		1-7	0-0	0		1	0	3
12/13/15 vs. Oak.	1/1	L	3	0	3		1-12	0-0	0		0	0	1
11/6/16 at Oak.	1/0	L	3	1	4		0-0	0-0	0		0	0	1
1/1/17 vs. Oak	1/0	W	2	0	2		0-0	0-0	0		0	0	0
10/1/17 vs. Oak	1/1	W	2	0	2		0-0	0-0	0		0	0	0
REG. SEASON TOTALS	5/2	3-2	15	3	12		2-19	0-0	0		1	0	5
		Rl			EVONTA	E BOO	KER —	vs. OAKL	AND				
				USHING	_				_		RECEIVIN	-	
	G/S	W/L	Att.	Yds.	Avg.	LG	TD		Rec.	Yds.	Avg.	LG	TD
11/6/16 at Oak.	1/1	L	10	22	2.2	5	0		1	8	8.0	8	0
1/1/17 vs. Oak	1/0	W	14	57	4.1	12	I		2	52	26.0	43	1
10/1/17 vs. Oak	1/0	W 2-1	3 <b>27</b>	14 <b>93</b>	4.7 <b>3.4</b>	5 <b>12</b>	0 1		0 3	0	0.0	40	0
REG. SEASON TOTALS	J/ I	Z-1			-				3	60	20.0	43	
	G/S	W-L	UT	ETTJAW A	IAL CAR TT	IEN -	– vs. Ur S-Yds.	AKLAND I-Yds.	PD		FF	FR	SpTK
10/1/17 vs. Oak.	1/0	W	0	0	0		0-0	0-0	0		0	0	<b>51K</b>
REG. SEASON TOTALS		1-0	0	0	0		0-0	0-0	0		0	0	0
	1/0							vs. OAKL <i>i</i>			0	0	Ū
		n		USHING		JUNU	LEO — (	15. UAKLI	AIND		RECEIVIN	G	
	G/S	W/L	Att.	Yds.	Avg.	LG	TD		Rec.	Yds.	Avg.	LG	TD
9/14/08 vs. Oak.*	1/0	Ľ	3	7	2.3	3	0		1	15	15.0	15	0
11/30/08 at Oak.*	1/0	W	2	5	2.5	4	0		1	15	15.0	15	0
11/15/09 at Oak.*	1/1	W	18	103	5.7	44	1		4	14	3.5	8	0
11/7/10 at Oak.*	1/0	L	10	53	5.3	13	0		5	47	9.4	14	0
1/2/11 vs. Oak.*	1/0	L	14	87	6.2	47	1		2	13	6.5	8	0
10/28/12 vs. Oak.*	1/1	L	5	4	0.8	4	0		3	6	2.0	5	0
12/16/13 at Oak.*	1/1	L	9	10	1.1	5	0		3	18	6.0	11	0
10/13/13 vs. Oak.*	1/1	W	22	78	3.5	11	2		5	50	10.0	24	0
12/15/13 at Oak.*	1/1	W	8	20	2.5	8	1		8	195	24.4	71	4
11/20/14 at Oak.*	1/1	L	19	80	4.2	11	0		4	42	10.5	30	1
12/14/14 vs. Oak.*	1/1	W	12	52	4.3	15	0		1	1	1.0	1	0
10/16/16 at Oak.*	1/0	W	9	33	3.7	17	1		2	14	7.0	16	0
10/1/17 vs. Oak	1/0	W	5	33	6.6	16	0		1	14	14.0	14	0
REG. SEASON TOTALS	13/7	7-6	136	565	4.2	47	6		40	444	11.1	71	5
* -w/Kansas City													

\* -w/Kansas City

		IN	ISIDE L	INEBACK	ER TOD	D DAV	/IS — vs	s. OAKLA	ND				
	G/S	W-L	UT	A	TT		S-Yds.	I-Yds.	P	D	FF	FR	SpTK
12/28/14 vs. Oak.	1/1	W	5	1	6		0-0	0-0	2	_	0	0	0
10/11/15 at Oak.	1/0	Ŵ	1	1	2		0-0	0-0	0		0	0	Ũ
12/13/15 vs. Oak.	1/1	L	4	0	4		0-0	0-0	Ő		Õ	0	0
11/6/16 at Oak.	1/1	Ĺ	4	Ő	4		0-0	0-0	Ő		Õ	0	0
1/1/17 vs. Oak	1/1	Ŵ	2	3	5		0-0	0-0	Ő		Õ	0	Õ
10/1/17 vs. Oak	1/1	Ŵ	1	2	3		0-0	0-0	Ő		Õ	0	Õ
REG. SEASON TOTALS		4-2	17	7	24		0-0	0-0	2		Õ	Õ	Ő
	0,0			NTER RI		אר			-		Ū		Ū
	G/S	W-		No.	Yds.	-	vg.	Net	T	В	IN 20		LG
11/6/16 at Oak.	1/0	L	_	6	267		4.5	39.2	C		0		59
1/1/17 at Oak.	1/0	Ŵ		5	224		4.8	41.2	Ŭ		1		53
10/1/17 vs. Oak.	1/0	Ŵ		6	271		5.2	43.8	0		3		53
REG. SEASON TOTALS		<b>2-</b> 1		<b>1</b> 7	762		4.8	41.4	Ő		4		59
	0,0							OAKLAN		,	-		05
	G/S	W-L	UT	A A A	TT	-2001	S-Yds.	I-Yds.	P	n	FF	FR	SpTK
12/13/15 vs. Oak.	1/0	L	0	0	0		0-0	0-0	0		0	Г <b>п</b> 0	opik 0
11/6/16 at Oak.	1/0	L	1	0	1		0-0	0-0	0		0	0	0
1/1/17 vs. Oak	1/0	W	1	0	1		0-0	0-0	0		0	0	0
REG. SEASON TOTALS		1-2	1	0	1		0-0 0-0	0-0 <b>0-0</b>	0		0	0	0
neu. SEASUN TUTALS	3/U			•					-		U	U	U
		WI		EIVER BI	ENNIE FO	JWLE	{ III — \	vs. OAKL	AND		RUSHIN	C	
	G/S	W-L	Rec.	Yds.	Avg.	LG	TD		Att.	Yds.		LG	TD
10/11/15 at Oak.	1/0	W	2	46	23.0	41	0		0	0	0.0		0
12/13/15 vs. Oak.	1/0	L	1	12	12.0	12	0		0	0	0.0		0
11/6/16 at Oak.	1/0	L	1	4	4.0	4	0		0	0	0.0		0
1/7/17 vs. Oak.	1/0	Ŵ	1	4	4.0	4	0		0	0	0.0		0
10/1/17 vs. Oak.	1/0	Ŵ	2	35	17.5	18	0		0	0	0.0		0
REG. SEASON TOTALS		3-2	6	<b>97</b>	16.2	41	0		0	0	0.0		0
ADDITIONAL STATISTI	-	-	•	-	-		•		U	U	0.0		U
								. OAKLAN	D				
	G/S	W-L	UT	A	TT		S-Yds.	I-Yds.		D	FF	FR	SpTK
11/6/16 at Oak.	1/0	L	0	1	1		0-0	0-0	0		0	0	. 0
1/1/17 vs. Oak	1/0	W	1	0	1		0-0	0-0	0		0	1	0
10/1/17 vs. Oak.	1/1	W	1	0	1		0-0	0-0	0		0	0	0
<b>REG. SEASON TOTALS</b>		2-1	2	1	3		0-0	0-0	0		0	1	0
	-		TIGH	T END VI	RGIL GR	REEN -	— vs. O	AKLAND					
				CEIVING							RUSHIN	G	
	G/S	W-L	Rec.	Yds.	Avg.	LG	TD		Att.	Yds.	Avg.	LG	TD
9/12/11 at Oak.	1/0	L	0	0	0.0	—	0		0	0	0.0	_	0
12/6/12 at Oak.	1/0	W	0	0	0.0		0		0	0	0.0		0
9/23/13 vs. Oak.	1/0	W	1	3	3.0	3	0		0	0	0.0		0
12/29/13 at Oak.	1/0	W	2	15	7.5	10	0		0	0	0.0		0
12/28/14 vs. Oak.	1/1	W	3	46	15.3	38	1		0	0	0.0		0
10/11/15 at Oak.	1/0	W	0	0	0.0		0		0	0	0.0	_	0
12/13/15 vs. Oak.	1/0	L	0	0	0.0		0		0	0	0.0	_	0
11/6/16 at Oak.	1/1	L	2	37	18.5	26	0		0	0	0.0		0
1/1/17 vs. Oak	1/1	Ŵ	3	17	5.7	8	1		0	0	0.0		0
10/1/17 vs. Oak	1/1	W	0	0	0.0		0		0	Ō	0.0		0
<b>REG. SEASON TOTALS</b>		7-3	11	118	10.7	38	2		Ō	Ō	0.0	_	Ō
ADDITIONAL STATISTI	-	ade one sp	ecial-tea				5).						

**ADDITIONAL STATISTICS:** Made one special-teams tackle vs. Oak. (12/13/15).

			CORNER	ВАСК СН	IRIS HAP	RIS .	JR. — vs	. OAKLA	ND				
	G/S	W-L	UT	A	TT		S-Yds.	I-Yds.	PD		FF	FR	SpTK
9/12/11 vs. Oak.	1/0	L	0	0	0		0-0	0-0	0		0	0	0
11/6/11 at Oak.	1/1	W	8	2	10		0-0	1-15	1		0	0	0
9/30/12 vs. Oak.	1/0	W	3	0	3		1-11	0-0	0		0	0	0
12/6/12 at Oak.	1/1	W	1	0	1		0-0	0-0	0		0	0	0
9/23/13 vs. Oak.	1/1	W	4	1	5		0-0	0-0	0		0	0	0
12/29/13 at Oak.	1/1	W	2	0	2		0-0	0-0	0		0	0	0
11/9/14 at Oak.	1/1	W	4	0	4		0-0	0-0	1		0	1	0
12/28/14 vs. Oak.	1/1	W	1	1	2		0-0	0-0	1		0	0	0
10/11/15 at Oak.	1/1	W	3	1	4		0-0	1-74	2		0	0	0
12/13/15 vs. Oak.	1/1	L	4	0	4		0-0	0-0	1		0	0	0
11/6/16 at Oak.	1/1	L	6	0	6		0-0	0-0	0		0	0	0
1/1/17 vs. Oak	1/0	W	1	0	1		0-0	0-0	0		0	0	0
10/1/17 vs. Oak	1/1	W	3	2	5		0-0	0-0	1		0	0	0
<b>REG. SEASON TOTALS</b>	13/10	10-3	40	7	47		1-11	2-89	7		0	1	0
			DEFENSI	VE END	SHELBY	HARF	RIS — vs	. OAKLAI	ND				
	G/S	W-L	UT	A	TT		S-Yds.	I-Yds.	PD		FF	FR	SpTK
10/1/17 vs. Oak.	1/0	W	1	0	1		1-4	0-0	0		0	0	0
<b>REG. SEASON TOTALS</b>		1-0	1	Û	1		1-4	0-0	0		0	0	0
			TIGHT			RMAN	— vs (	OAKLAND					
				CEIVING	THEOLI		V01 (	OAREARD			RUSHING	6	
	G/S	W-L	Rec.	Yds.	Avg.	LG	TD		Att.	Yds.	Avg.	LG	TD
11/6/16 at Oak.	1/0	L	0	0	0.0		0		0	0	0.0		0
1/1/17 vs. Oak.	1/1	Ŵ	2	21	10.5	19	0		0	0	0.0		0
10/1/17 vs. Oak	1/1	W	0	0	0.0		0		0	0	0.0	_	0
<b>REG. SEASON TOTALS</b>	1/1	1-1	2	21	10.5	19	0		0	0	0.0	_	0
			RUNNING	BACK	ANDY JA	NOVI	CH — vs	. OAKLAI	ND.				
				JSHING						R	ECEIVIN	G	
	G/S	W/L	Att.	Yds.	Avg.	LG	TD		Rec.	Yds.	Avg.	LG	TD
10/9/14 at Oak.	1/0	L	0	0	0.0		0		0	0	0.0	_	0
10/1/17 vs. Oak	1/0	W	0	0	0.0		0		0	0	0.0	_	0
REG. SEASON TOTALS	2/0	1-1	0	0	0.0		0		0	0	0.0	_	0
			DEFEN	SIVE EN	D ZACH	KERR	— vs. (	DAKLAND					
	G/S	W-L	UT	Α	TT		S-Yds.	I-Yds.	PD		FF	FR	SpTK
10/1/17 vs. Oak.	1/0	L	1	0	1		0-0	0-0	0		0	0	0
<b>REG. SEASON TOTALS</b>	1/0	0-1	1	0	1		0-0	0-0	0		0	0	0
		(	ORNERB	ACK BR	ENDAN L	.ANGI	LEY — v	s. OAKLA	ND				
	G/S	W-L	UT	Α	TT		S-Yds.	I-Yds.	PD		FF	FR	SpTK
10/1/17 vs. Oak.	1/0	W	0	0	0		0-0	0-0	0		0	0	0
<b>REG. SEASON TOTALS</b>	1/0	1-0	0	0	0		0-0	0-0	0		0	0	0
			WIDE RE	CEIVER	CODY L	ATIMI	ER — vs	. OAKLAN	D				
				CEIVING							RUSHING		
	G/S	W-L	Rec.	Yds.	Avg.	LG	TD		Att.	Yds.	Avg.	LG	TD
11/9/14 at Oak.	1/0	W	1	9	9.0	9	0		0	0	0.0	_	0
12/28/14 vs. Oak.	1/0	W	1	14	14.0	14	0		0	0	0.0	_	0
12/13/15 vs. Oak.	1/0	L	0	0	0.0	0	0		1	-4	-4.0	-4	0
1/1/17 vs. Oak.	1/0	W	3	28	9.3	14	0		0	0	0.0	_	0
<b>REG. SEASON TOTALS</b>	4/0	3-1	5	28	10.2	14	0		1	-4	-4.0	-4	0

		INSID	e linei	BACKER I	BRANDO	N MAF	RSHALL	— vs. 04	AKLAND			
	G/S	W-L	UT	A	TT		S-Yds.	I-Yds.	PD	FF	FR	SpTK
12/29/13 at Oak.	1/0	W	1	0	1		0-0	0-0	0	0	0	1
11/9/14 at Oak.	1/1	Ŵ	11	2	13		0-0	0-0	1	Õ	0	0
10/11/15 at Oak.	1/1	Ŵ	7	1	8		0-0	0-0	0	Õ	0	0
12/13/15 vs. Oak.	1/1	L	3	0	3		0-0	0-0	0	0	0	1
11/6/16 at Oak.	1/1	L	2	0 0	2		0-0	0-0	1	0	0	1
10/1/17 VS. Oak.	1/1	Ŵ	3	3	6		0-0	0-0	0	0	0	0
REG. SEASON TOTALS	-	4-2	27	6	33		0-0	0-0	2	0	0	2
	0/0			-				vs. OAKLA	-	0	0	_
			R	ECEIVING						PUNT RET		
	G/S	W-L	Rec.	Yds.	Avg.	LG	TD			′ds. Avg		
10/1/17 vs. Oak	1/0	W	0	0	0.0					8 7.6	12	
REG. SEASON TOTALS	1/0	1-1	0	0	0.0		0		5 3	8 7.6	12	0
				R BRAND								
	G/S	W-L	1-19	20-29	30-39	40-49		LG To				Pts.
	1/0	W	0-0	2-2	0-0	0-0	0-0	28 2-2			1.00	
	1/0	W	0-0	0-0	0-0	0-0	0-0	0-0		00		0
	1/0	W	0-0	2-2	0-0	0-0	1-1	52 3-3			1.00	
12/13/15 vs. Oak.	1/0	L	0-0	2-2	1-1	1-2	0-0	41 4-				12
11/6/16 at Oak.	1/0	L	0-0	0-0	0-0	1-1	1-1	55 2-2	-		1.00	
1/1/17 VS. Oak.	1/0	W	0-0	1-1	0-0	0-1	0-0	22 1-3			1.00	
10/1/17 vs. Oak.	1/0	W	0-0	1-2	1-1	1-1	0-0	46 3-4			1.00	
REG. SEASON TOTALS	7/0	5-2	0-0	8-9	2-2	3-5	2-2	55 15	-18 .84	2 12-12	1.00	0 54
		01	JTSIDE	LINEBAC	KER VO	N MILI	LER —	vs. OAKL	AND			
	G/S	W-L	UT	А	TT		S-Yds.	I-Yds.	PD	FF	FR	SpTK
9/12/11 vs. Oak.	1/1	L	3	2	5		0-0	0-0	0	1	0	0
11/6/11 at Oak.	1/1	Ŵ	4	1	5		0.5-3.5	0-0	0	0	0 0	0
9/30/12 vs. Oak.	1/1	Ŵ	4	1	5		0-0	0-0	0	Õ	0	0 0
12/6/12 at Oak.	1/1	Ŵ	3	1	4		1-10	0-0	0	1	0	0
11/9/14 at Oak.	1/1	Ŵ	4	3	7		0-0	0-0	0	0	0	0
12/28/14 vs. Oak.	1/1	Ŵ	3	1	. 4		1-7	0-0	0	Õ	0	0
10/11/15 at Oak.	1/1	Ŵ	2	0	2		1-7	0-0	0	1	1	0
12/13/15 vs. Oak.	1/1	1	3	0	3		1-9	0-0	1	1	0	0
11/6/16 at Oak.	1/1	Ī	1	1	2		1-5	0-0	0	0	0	0
1/1/17 vs. Oak	1/1	Ŵ	4	1	5		0-0	0-0	Ũ	1	Ũ	Ũ
10/1/17 vs. Oak.	1/1	Ŵ	2	0	2		1-7	0-0	0	0	0 0	Ũ
REG. SEASON TOTALS		8-3	33	11	44		6.5-48.		1	5	1	Ŭ
	,							vs. OAKLA	ND		-	
				PASSING						RU	SHING	
	G/S	W/L	Att.	Cmp. Pc	t. Yds.	TD	INT L	G S-Yds.	Rtg.	Att. Yds.	Avg.	LG TD
9/30/12 at Oak.	1/0	W	0	0	0	0	0 –	- 0-0	_	1 -1	-1.0	-1 0
12/29/13 at Oak.	1/0	W	13	9 69	.2 85	0	0 1	9 2-8	87.0	1 -1	-1.0	-1 0
11/9/14 at Oak.	1/0	W	5	2 40	.0 13	0	0 9	0-0	47.9	32	0.7	4 0
12/28/14 at Oak.	1/0	W	2	2 10	0.0 39	1	0 3	8 0-0	158.3	1 -1	-1.0	-1 0
12/13/15 at Oak.	1/1	L	51	35 68	.6 308	0	0 3	2 5-32	84.4	3 10	3.3	5 0
11/21/16 at Oak.*	1/1	L		26 66		1	1 2		81.5	2 19		10 0
<b>REG. SEASON TOTALS</b>	6/2	4-2		74 67		2	1 3		86.5	11 28		10 0
* -w/Houston	-,-											
				AFETY W								
	G/S	W-L	UT	A	TT		S-Yds.	I-Yds.	PD	FF	FR	SpTK
11/6/16 at Oak.	1/0	L	1	1	2		0-0	0-0	0	0	0	0
1/1/17 vs. Oak	1/1	W	0	1	1		0-0	0-0	2	0	1	0
10/1/17 vs. Oak	1/0	W	5	0	5		0-0	0-0	1	0	0	1
REG. SEASON TOTALS	3/0	2-1	6	2	8		0-0	0-0	3	0	0	1

		7		ACKLE DO	ΜΔΤΔ Ρ	FKO SE	2 <u>v</u>	ΟΔΚΙ ΔΙ	ND				
	G/S	W-L	UT	A A	TT		S-Yds.	I-Yds.	PD		FF	FR	SpTK
12/10/16 vs. Oak.*	1/0	W	1	0	1		0-0	0-0	0		0	0	0
11/22/09 at Oak.*	1/1	L	1	0	1	(	0-0	0-0	1		0	0	0
11/25/12 vs. Oak.*	1/1	W	0	2	2	(	0-0	0-0	0		0	0	0
9/13/15 at Oak.*	1/1	W	0	0	0	(	0-0	0-0	0		0	0	0
10/1/17 vs. Oak.	1/1	W	1	0	1		0-0	0-0	0		0	0	0
REG. SEASON TOTALS	5/4	4-1	3	2	6	(	0-0	0-0	1		0	0	0
* -w/Cincinnati													
	0.0			LINEBACI								ED	0TK
10/11/15 at Oak.	<b>G/S</b> 1/0	W-L W	UT	<b>A</b> 1	<b>TT</b> 3		<b>S-Yds</b> . 0-0	<b>I-Yds.</b> 0-0	PD		<b>FF</b> 0	FR	SpTK
12/13/15 vs. Oak.	1/0	L	2 2	0	3 2		0-0 0-0	0-0 0-0	0		0	0 0	0
11/6/16 at Oak.	1/0	L	2	1	2		0-0 0-0	0-0 0-0	0		0	0	0
10/1/17 vs. Oak.	1/1	W	0	0	9		0-0 0-0	0-0	0		1	0	0
REG. SEASON TOTALS	<b>4/2</b>	2-2	23	2	25		0-0 0-0	1-0	5		1	0	0
HEG. SLASON TOTALS	4/2	2-2		ERBACK B					-		1	U	0
	G/S	W-L	UT	A	TT		S-Yds.	I-Yds.	, PD		FF	FR	SpTK
11/9/14 at Oak.	1/0	W	4	0	4		0-0	1-0	2		0	0	0
12/28/14 vs. Oak.	1/0	Ŵ	3	Ō	3		0-0	0-0	2		0	0	Û
10/11/15 at Oak.	1/0	W	2	1	3	(	0-0	0-0	0		0	0	0
12/13/15 vs. Oak.	1/1	L	2	0	2	(	0-0	0-0	1		0	0	0
11/6/16 at Oak.	1/1	L	8	1	9	(	0-0	0-0	0		0	0	0
1/1/17 vs. Oak	1/0	W	3	1	1	(	0-0	0-0	2		0	1	0
10/1/17 vs. Oak.	1/0	W	2	0	2	(	0-0	0-0	1		0	0	0
REG. SEASON TOTALS	7/2	5-2	24	2	26		0-0	1-0	6		0	0	0
		WI		EIVER EM	MANUEL	_ SAND	ERS —	vs. OAK	LAND				
			R	ECEIVING						PIII	NT RETL	JRN	
	0.0	W/ 1			A	10	тр		A 11				о тр
11/01/10 vo. Ook *	<b>G/S</b>	W-L	Rec.	Yds.	Avg.	LG	TD		Att.	Yds.	Avg.		G TD
11/21/10 vs. Oak.*	1/0	W	<b>Rec.</b> 2	<b>Yds.</b> 35	17.5	22t	1		0	<b>Yds.</b> O			- 0
9/23/12 at Oak.*	1/0 1/0	W L	<b>Rec.</b> 2 3	<b>Yds.</b> 35 33	17.5 11.0	22t 21	1 0		0	<b>Yds.</b> 0 0			- 0 - 0
9/23/12 at Oak.* 10/27/13 at Oak.*	1/0 1/0 1/1	W L L	<b>Rec.</b> 2 3 7	<b>Yds.</b> 35 33 88	17.5 11.0 12.6	22t 21 33	1 0 1		0	<b>Yds.</b> O			- 0 - 0 - 0
9/23/12 at Oak.* 10/27/13 at Oak.* 11/9/14 at Oak.	1/0 1/0 1/1 1/1	W L	<b>Rec.</b> 2 3	<b>Yds.</b> 35 33 88 67	17.5 11.0 12.6 13.4	22t 21 33 32t	1 0		0 0 0	<b>Yds.</b> 0 0 0			- 0 - 0
9/23/12 at Oak.* 10/27/13 at Oak.* 11/9/14 at Oak. 12/28/14 vs. Oak.	1/0 1/0 1/1	W L L W	<b>Rec.</b> 2 3 7 5	<b>Yds.</b> 35 33 88	17.5 11.0 12.6	22t 21 33	1 0 1 2		0 0 0 0	<b>Yds.</b> 0 0 0 0	Avg.   		0 0 0 0
9/23/12 at Oak.* 10/27/13 at Oak.* 11/9/14 at Oak.	1/0 1/0 1/1 1/1 1/1	W L W W	<b>Rec.</b> 2 3 7 5 6	<b>Yds.</b> 35 33 88 67 73	17.5 11.0 12.6 13.4 12.2	22t 21 33 32t 31	1 0 1 2 0		0 0 0 0	<b>Yds.</b> 0 0 0 0 0	Avg.  	- - - -	- 0 - 0 - 0 - 0 - 0
9/23/12 at Oak.* 10/27/13 at Oak.* 11/9/14 at Oak. 12/28/14 vs. Oak. 10/11/15 at Oak.	1/0 1/0 1/1 1/1 1/1 1/1	W L W W W	<b>Rec.</b> 2 3 7 5 6 9	<b>Yds.</b> 35 33 88 67 73 111	17.5 11.0 12.6 13.4 12.2 12.3	22t 21 33 32t 31 45	1 0 1 2 0 0		0 0 0 0 0 1	<b>Yds.</b> 0 0 0 0 0 4	Avg. 	L   4	- 0 - 0 - 0 - 0 - 0
9/23/12 at Oak.* 10/27/13 at Oak.* 11/9/14 at Oak. 12/28/14 vs. Oak. 10/11/15 at Oak. 12/13/15 vs. Oak. 11/6/16 at Oak. 1/1/17 vs. Oak.	1/0 1/0 1/1 1/1 1/1 1/1 1/1	W L W W W	<b>Rec.</b> 2 3 7 5 6 9	Yds. 35 33 88 67 73 111 17	17.5 11.0 12.6 13.4 12.2 12.3 8.5	22t 21 33 32t 31 45 11	1 0 1 2 0 0 0		0 0 0 0 0 1	<b>Yds.</b> 0 0 0 0 4 17	Avg. 	L   4	- 0 - 0 - 0 - 0 - 0 - 0
9/23/12 at Oak.* 10/27/13 at Oak.* 11/9/14 at Oak. 12/28/14 vs. Oak. 10/11/15 at Oak. 12/13/15 vs. Oak. 11/6/16 at Oak. 1/1/17 vs. Oak. 10/1/17 vs. Oak.	1/0 1/0 1/1 1/1 1/1 1/1 1/1 1/1 1/1 1/1	W L W W L L W W	<b>Rec.</b> 2 3 7 5 6 9 2 5 0 4	Yds. 35 33 88 67 73 111 17 47 0 27	17.5 11.0 12.6 13.4 12.2 12.3 8.5 9.4 0.0 11.6	22t 21 33 32t 31 45 11 18 0 15	1 0 1 2 0 0 0 0		0 0 0 0 1 3 0	Yds. 0 0 0 0 0 0 4 17 0 0 0 0	Avg.   4.0 5.7   	L   4 9  	0 0 0 0 0 0 0 0 0 0
9/23/12 at Oak.* 10/27/13 at Oak.* 11/9/14 at Oak. 12/28/14 vs. Oak. 10/11/15 at Oak. 12/13/15 vs. Oak. 11/6/16 at Oak. 1/1/17 vs. Oak. 10/1/17 vs. Oak. <b>REG. SEASON TOTALS</b>	1/0 1/0 1/1 1/1 1/1 1/1 1/1 1/1 1/1 1/1	W L W W L L W <b>6-4</b>	<b>Rec.</b> 2 3 7 5 6 9 2 5 0 4 <b>4</b> <b>4</b> 3	Yds. 35 33 88 67 73 111 17 47 0 27 27 498	17.5 11.0 12.6 13.4 12.2 12.3 8.5 9.4 0.0 11.6 <b>12.1</b>	22t 21 33 32t 31 45 11 18 0 15 <b>45</b>	1 0 1 2 0 0 0 0 0 0 0 0 4		0 0 0 0 1 3 0 0	Yds. 0 0 0 0 4 17 0 0	Avg. 	L   4	0 0 0 0 0 0 0 0 0 0
9/23/12 at Oak.* 10/27/13 at Oak.* 11/9/14 at Oak. 12/28/14 vs. Oak. 10/11/15 at Oak. 12/13/15 vs. Oak. 11/6/16 at Oak. 1/1/17 vs. Oak. 10/1/17 vs. Oak. <b>REG. SEASON TOTALS</b> <i>ADDITIONAL STATISTI</i>	1/0 1/0 1/1 1/1 1/1 1/1 1/1 1/1 1/1 1/1	W L W W L L W <b>6-4</b>	<b>Rec.</b> 2 3 7 5 6 9 2 5 0 4 <b>4</b> <b>4</b> 3	Yds. 35 33 88 67 73 111 17 47 0 27 27 498	17.5 11.0 12.6 13.4 12.2 12.3 8.5 9.4 0.0 11.6 <b>12.1</b>	22t 21 33 32t 31 45 11 18 0 15 <b>45</b>	1 0 1 2 0 0 0 0 0 0 0 0 4		0 0 0 0 1 3 0 0 0	Yds. 0 0 0 0 0 0 4 17 0 0 0 0	Avg.   4.0 5.7   	L   4 9  	0 0 0 0 0 0 0 0 0
9/23/12 at Oak.* 10/27/13 at Oak.* 11/9/14 at Oak. 12/28/14 vs. Oak. 10/11/15 at Oak. 12/13/15 vs. Oak. 11/6/16 at Oak. 1/1/17 vs. Oak. 10/1/17 vs. Oak. <b>REG. SEASON TOTALS</b>	1/0 1/0 1/1 1/1 1/1 1/1 1/1 1/1 1/1 1/1	W L W W L L W <b>6-4</b> de one r	<b>Rec.</b> 2 3 7 5 6 9 2 5 0 4 <b>43</b> ushing at	Yds. 35 33 88 67 73 111 17 47 0 27 498 ttempt for 5	17.5 11.0 12.6 13.4 12.2 12.3 8.5 9.4 0.0 11.6 <b>12.1</b> yards at.	22t 21 33 32t 31 45 11 18 0 15 <b>45</b> Oak. (1 <sup>-</sup>	1 0 1 2 0 0 0 0 0 0 0 4 1/9/14).		0 0 0 0 1 3 0 0 0 0 4	Yds. 0 0 0 0 0 0 4 17 0 0 0 0	Avg.   4.0 5.7   	L   4 9  	0 0 0 0 0 0 0 0 0 0
9/23/12 at Oak.* 10/27/13 at Oak.* 11/9/14 at Oak. 12/28/14 vs. Oak. 10/11/15 at Oak. 12/13/15 vs. Oak. 11/6/16 at Oak. 1/1/17 vs. Oak. 10/1/17 vs. Oak. <b>REG. SEASON TOTALS</b> <i>ADDITIONAL STATISTI</i>	1/0 1/0 1/1 1/1 1/1 1/1 1/1 1/1 1/1 1/1	W L W W U L L W <b>6-4</b> de one r	<b>Rec.</b> 2 3 7 5 6 9 2 5 0 4 <b>43</b> ushing at	Yds. 35 33 88 67 73 111 17 47 0 27 498 ttempt for 5	17.5 11.0 12.6 13.4 12.2 12.3 8.5 9.4 0.0 11.6 <b>12.1</b> yards at.	22t 21 33 32t 31 45 11 18 0 15 <b>45</b> Oak. (1 <sup>-</sup>	1 0 1 2 0 0 0 0 0 0 0 4 1/9/14).	. OAKLAN	0 0 0 0 1 3 0 0 0 0 4	Yds. 0 0 0 0 0 0 4 17 0 0 0 0	Avg. 	L   4 9  - 9	0 0 0 0 0 0 0 0 0
9/23/12 at Oak.* 10/27/13 at Oak.* 11/9/14 at Oak. 12/28/14 vs. Oak. 10/11/15 at Oak. 12/13/15 vs. Oak. 11/6/16 at Oak. 1/1/17 vs. Oak. 10/1/17 vs. Oak. <b>REG. SEASON TOTALS</b> <i>ADDITIONAL STATISTI</i>	1/0 1/0 1/1 1/1 1/1 1/1 1/1 1/1 1/1 1/1	W L W W L L W <b>6-4</b> de one r	<b>Rec.</b> 2 3 7 5 6 9 2 5 0 4 <b>43</b> ushing at	Yds. 35 33 88 67 73 111 17 47 0 27 498 ttempt for 5 <b>RBACK TI</b> <b>PASSING</b>	17.5 11.0 12.6 13.4 12.2 12.3 8.5 9.4 0.0 11.6 <b>12.1</b> yards at.	22t 21 33 32t 31 45 11 18 0 15 <b>45</b> Oak. (1 <sup>-</sup>	1 0 1 2 0 0 0 0 0 0 0 0 4 1/9/14).		0 0 0 1 3 0 0 0 <b>4</b>	Yds. 0 0 0 0 4 17 0 0 0 0 21	Avg. 	L   4 9  9 5HING	0 0 0 0 0 0 0 0 0 0 0
9/23/12 at Oak.* 10/27/13 at Oak.* 11/9/14 at Oak. 12/28/14 vs. Oak. 10/11/15 at Oak. 12/13/15 vs. Oak. 11/6/16 at Oak. 1/1/17 vs. Oak. 10/1/17 vs. Oak. <b>REG. SEASON TOTALS</b> <i>ADDITIONAL STATISTIC</i> * -w/Pittsburgh	1/0 1/0 1/1 1/1 1/1 1/1 1/1 1/1 1/1 1/1	W L W W L L W <b>6-4</b> de one r	Rec. 2 3 7 5 6 9 2 5 0 4 <b>43</b> ushing at OUARTE Att.	Yds. 35 33 88 67 73 111 17 47 0 27 498 ttempt for 5 <b>RBACK TI</b> <b>PASSING</b> <b>Cmp.</b> Pct	17.5 11.0 12.6 13.4 12.2 12.3 8.5 9.4 0.0 11.6 <b>12.1</b> yards at. <b>REVOR S</b>	22t 21 33 32t 31 45 11 18 0 15 <b>45</b> 0ak. (1 <sup>-1</sup> <b>SIEMIA</b>	1 0 1 2 0 0 0 0 0 0 4 1/9/14). N — VS.	S-Yds.	0 0 0 1 3 0 0 0 4 <b>ND</b> <b>Rtg.</b>	Yds. 0 0 0 0 4 17 0 0 0 21	Avg. 	L   4 9  - 9	- 0 - 0 - 0 - 0 - 0 - 0 - 0 - 0
9/23/12 at Oak.* 10/27/13 at Oak.* 11/9/14 at Oak. 12/28/14 vs. Oak. 10/11/15 at Oak. 12/13/15 vs. Oak. 11/6/16 at Oak. 10/1/17 vs. Oak. <b>REG. SEASON TOTALS</b> <i>ADDITIONAL STATISTI</i> * -w/Pittsburgh	1/0 1/0 1/1 1/1 1/1 1/1 1/1 1/1 1/1 1/1	W L W W U L L W <b>6-4</b> de one r <b>W/L</b> L	Rec. 2 3 7 5 6 9 2 5 0 4 <b>43</b> ushing at QUARTE Att. 37	Yds. 35 33 88 67 73 111 17 47 0 27 498 ttempt for 5 <b>RBACK TI</b> <b>PASSING</b> <b>Cmp. Pct</b> 18 48.0	17.5 11.0 12.6 13.4 12.2 12.3 8.5 9.4 0.0 11.6 <b>12.1</b> yards at. <b>REVOR S</b> <b>4</b> <b>5</b> <b>9</b> <b>1</b> <b>1</b> <b>1</b> <b>1</b> <b>1</b> <b>1</b> <b>1</b> <b>1</b>	22t 21 33 32t 31 45 11 18 0 15 <b>45</b> 0ak. (1 <sup>-1</sup> SIEMIA 2 1	1 0 1 2 0 0 0 0 0 4 1/9/14). N — vs.	<b>S-Yds.</b> 2-17	0 0 0 1 3 0 0 0 <b>4</b> <b>ND</b> <b>Rtg.</b> 81.3	Yds. 0 0 0 0 4 17 0 0 0 21	Avg. — — 4.0 5.7 — 5.3 RUS Yds. 0	L   4 9  9 SHING Avg. 	0 -
9/23/12 at Oak.* 10/27/13 at Oak.* 11/9/14 at Oak. 12/28/14 vs. Oak. 10/11/15 at Oak. 12/13/15 vs. Oak. 11/6/16 at Oak. 1/1/17 vs. Oak. <b>REG. SEASON TOTALS</b> <i>ADDITIONAL STATISTI</i> . * -w/Pittsburgh	1/0 1/0 1/1 1/1 1/1 1/1 1/1 1/1 1/1 1/1	W L W W U L L W <b>6-4</b> de one r <b>W/L</b> L W	Rec. 2 3 7 5 6 9 2 5 0 4 <b>43</b> ushing at QUARTE Att. 37 27	Yds. 35 33 88 67 73 111 17 47 0 27 498 ttempt for 5 <b>RBACK TI</b> <b>PASSING</b> <b>Cmp. Pct</b> 18 48.0 17 63.0	17.5 11.0 12.6 13.4 12.2 12.3 8.5 9.4 0.0 11.6 <b>12.1</b> yards at. <b>REVOR S</b> <b>. Yds.</b> 5 283 0 206	22t 21 33 32t 31 45 11 18 0 15 <b>45</b> Oak. (1 <sup>-</sup> <b>SIEMIA</b> 2 2 2 1 2	1 0 1 2 0 0 0 0 0 4 1/9/14). N — VS. NT LG 1 69 1 43	<b>S-Yds.</b> 2-17 0-0	0 0 0 1 3 0 0 0 <b>4</b> <b>ND</b> <b>Rtg.</b> 81.3 95.6	Yds. 0 0 0 0 4 17 0 0 0 21	Avg. 	L   4 9  9 5HING Avg.  -2.5	0 -
9/23/12 at Oak.* 10/27/13 at Oak.* 11/9/14 at Oak. 12/28/14 vs. Oak. 10/11/15 at Oak. 12/13/15 vs. Oak. 11/6/16 at Oak. 1/1/17 vs. Oak. <b>REG. SEASON TOTALS</b> <i>ADDITIONAL STATISTI</i> * -w/Pittsburgh	1/0 1/0 1/1 1/1 1/1 1/1 1/1 1/1 1/1 1/1	W L W W U L L W <b>6-4</b> de one r <b>W/L</b> L W W W	Rec. 2 3 7 5 6 9 2 5 0 4 4 3 3 ushing at 0 UARTE Att. 37 27 16	Yds. 35 33 88 67 73 111 17 47 0 27 498 ttempt for 5 <b>RBACK TI</b> <b>PASSING</b> <b>Cmp.</b> Pct 18 48.0 17 63.0 26 61.4	17.5 11.0 12.6 13.4 12.2 12.3 8.5 9.4 0.0 11.6 <b>12.1</b> yards at. <b>REVOR S</b> <b>6</b> 283 0 206 5 179	22t 21 33 32t 31 45 11 18 0 15 <b>45</b> Oak. (1 <sup>-</sup> <b>SIEMIA</b> 2 1 2 1 2 1	1 0 1 2 0 0 0 0 0 0 0 0 0 0 0 0 0 0 0 0	<b>S-Yds.</b> 2-17 0-0 4-24	0 0 0 1 3 0 0 0 <b>4</b> <b>ND</b> <b>Rtg.</b> 81.3 95.6 94.9	Yds. 0 0 0 0 4 17 0 0 0 2 1 <b>Att</b> . 0 2	Avg. — — 4.0 5.7 — 5.3 RUS Yds. 0	L   4 9  9 5HING Avg.  -2.5 0.3	0 -
9/23/12 at Oak.* 10/27/13 at Oak.* 11/9/14 at Oak. 12/28/14 vs. Oak. 10/11/15 at Oak. 12/13/15 vs. Oak. 11/6/16 at Oak. 1/1/17 vs. Oak. <b>REG. SEASON TOTALS</b> <i>ADDITIONAL STATISTI</i> . * -w/Pittsburgh	1/0 1/0 1/1 1/1 1/1 1/1 1/1 1/1 1/1 1/1	W L W W U L L W <b>6-4</b> de one r <b>W/L</b> L W	Rec. 2 3 7 5 6 9 2 5 0 4 <b>43</b> ushing at 0 4 <b>43</b> ushing at 0 0 4 <b>43</b> 2 7 16 90	Yds. 35 33 88 67 73 111 17 47 0 27 498 ttempt for 5 <b>RBACK TI</b> <b>PASSING</b> <b>Cmp.</b> Pct 18 48.0 17 63.0 26 61.3 51 56.	17.5 11.0 12.6 13.4 12.2 12.3 8.5 9.4 0.0 11.6 <b>12.1</b> yards at. <b>REVOR S</b> <b>283</b> 206 5 179 <b>7 668</b>	22t 21 33 32t 31 45 11 18 0 15 <b>45</b> 0ak. (1 <sup>-1</sup> <b>5</b> 2 1 2 1 2 1 2 1 2 1 2 2 1 2 2 1 2	1 0 1 2 0 0 0 0 0 4 1/9/14). N — VS. NT LG 1 69 1 43 0 29 2 69	<b>S-Yds.</b> 2-17 0-0 4-24 <b>6-41</b>	0 0 0 1 3 0 0 0 <b>4</b> <b>ND</b> <b>Rtg.</b> 81.3 95.6	Yds. 0 0 0 0 4 17 0 0 0 21 Att. 0 2 4	Avg.   4.0 5.7  5.3 RUS Yds. 0 -5 1	L   4 9  9 5HING Avg.  -2.5	0 2 0 2 0 2 0 2 0 2 0 2 0 2 0 2 0 2 0 2 0 0 2 0 0 2 0 
9/23/12 at Oak.* 10/27/13 at Oak.* 11/9/14 at Oak. 12/28/14 vs. Oak. 10/11/15 at Oak. 12/13/15 vs. Oak. 11/6/16 at Oak. 1/1/17 vs. Oak. <b>REG. SEASON TOTALS</b> <i>ADDITIONAL STATISTI</i> * -w/Pittsburgh	1/0 1/0 1/1 1/1 1/1 1/1 1/1 1/1 1/1 1/1	W L W W U L L W <b>6-4</b> de one r <b>W/L</b> L W W <b>2-1</b>	Rec. 2 3 7 5 6 9 2 5 0 4 4 3 ushing at QUARTE Att. 37 27 16 90 SAFI	Yds. 35 33 88 67 73 111 17 47 0 27 498 ttempt for 5 <b>RBACK TI</b> <b>PASSING</b> <b>Cmp. Pct</b> 18 48.0 17 63.0 26 61.3 51 56.	17.5 11.0 12.6 13.4 12.2 12.3 8.5 9.4 0.0 11.6 <b>12.1</b> yards at. <b>REVOR S</b> <b>Solution</b> <b>Constant</b> <b>REVOR S</b> <b>Constant</b> <b>Constant</b> <b>Constant</b> <b>Constant</b> <b>Constant</b> <b>Constant</b> <b>Constant</b> <b>Constant</b> <b>Constant</b> <b>Constant</b> <b>Constant</b> <b>Constant</b> <b>Constant</b> <b>Constant</b> <b>Constant</b> <b>Constant</b> <b>Constant</b> <b>Constant</b> <b>Constant</b> <b>Constant</b> <b>Constant</b> <b>Constant</b> <b>Constant</b> <b>Constant</b> <b>Constant</b> <b>Constant</b> <b>Constant</b> <b>Constant</b> <b>Constant</b> <b>Constant</b> <b>Constant</b> <b>Constant</b> <b>Constant</b> <b>Constant</b> <b>Constant</b> <b>Constant</b> <b>Constant</b> <b>Constant</b> <b>Constant</b> <b>Constant</b> <b>Constant</b> <b>Constant</b> <b>Constant</b> <b>Constant</b> <b>Constant</b> <b>Constant</b> <b>Constant</b> <b>Constant</b> <b>Constant</b> <b>Constant</b> <b>Constant</b> <b>Constant</b> <b>Constant</b> <b>Constant</b> <b>Constant</b> <b>Constant</b> <b>Constant</b> <b>Constant</b> <b>Constant</b> <b>Constant</b> <b>Constant</b> <b>Constant</b> <b>Constant</b> <b>Constant</b> <b>Constant</b> <b>Constant</b> <b>Constant</b> <b>Constant</b> <b>Constant</b> <b>Constant</b> <b>Constant</b> <b>Constant</b> <b>Constant</b> <b>Constant</b> <b>Constant</b> <b>Constant</b> <b>Constant</b> <b>Constant</b> <b>Constant</b> <b>Constant</b> <b>Constant</b> <b>Constant</b> <b>Constant</b> <b>Constant</b> <b>Constant</b> <b>Constant</b> <b>Constant</b> <b>Constant</b> <b>Constant</b> <b>Constant</b> <b>Constant</b> <b>Constant</b> <b>Constant</b> <b>Constant</b> <b>Constant</b> <b>Constant</b> <b>Constant</b> <b>Constant</b> <b>Constant</b> <b>Constant</b> <b>Constant</b> <b>Constant</b> <b>Constant</b> <b>Constant</b> <b>Constant</b> <b>Constant</b> <b>Constant</b> <b>Constant</b> <b>Constant</b> <b>Constant</b> <b>Constant</b> <b>Constant</b> <b>Constant</b> <b>Constant</b> <b>Constant</b> <b>Constant</b> <b>Constant</b> <b>Constant</b> <b>Constant</b> <b>Constant</b> <b>Constant</b> <b>Constant</b> <b>Constant</b> <b>Constant</b> <b>Constant</b> <b>Constant</b> <b>Constant</b> <b>Constant</b> <b>Constant</b> <b>Constant</b> <b>Constant</b> <b>Constant</b> <b>Constant</b> <b>Constant</b> <b>Constant</b> <b>Constant</b> <b>Constant</b> <b>Constant</b> <b>Constant</b> <b>Constant</b> <b>Constant</b> <b>Constant</b> <b>Constant</b> <b>Constant</b> <b>Constant</b> <b>Constant</b> <b>Constant</b> <b>Constant</b> <b>Constant</b> <b>Constant</b> <b>Constant</b> <b>Constant</b> <b>Constant</b> <b>Constant</b> <b>Constant</b> <b>Constant</b> <b>Constant</b> <b>Constant</b> <b>Constant</b> <b>Constant</b> <b>Con</b>	22t 21 33 32t 31 45 11 18 0 15 <b>45</b> 0ak. (1 <b>SIEMIA</b> 2 1 2 1 2 1 2 1 2 1 2 2 1 2 1 2 1 2 1	1 0 1 2 0 0 0 0 0 4 1/9/14). N — VS. NT LG 1 69 1 43 0 29 2 69 7 VS. OA	S-Yds. 2-17 0-0 4-24 6-41 KLAND	0 0 0 1 3 0 0 0 <b>4</b> <b>ND</b> <b>Rtg.</b> 81.3 95.6 94.9 <b>89.5</b>	Yds. 0 0 0 4 17 0 0 0 2 1 <b>Att</b> . 0 2 4 <b>6</b>	Avg. — 4.0 5.7 — 5.3 RUS Yds. 0 -5 1 -4	L   4 9   9 5 HING Avg.  -2.5 0.3 -0.7	0 -
9/23/12 at Oak.* 10/27/13 at Oak.* 11/9/14 at Oak. 12/28/14 vs. Oak. 10/11/15 at Oak. 12/13/15 vs. Oak. 11/6/16 at Oak. 1/1/17 vs. Oak. <b>REG. SEASON TOTALS</b> <i>ADDITIONAL STATISTI</i> * -w/Pittsburgh	1/0 1/0 1/1 1/1 1/1 1/1 1/1 1/1 1/1 1/1	W L W W U L L W <b>6-4</b> de one r <b>0</b> <b>0</b> <b>0</b> <b>0</b> <b>0</b> <b>1</b> <b>0</b> <b>1</b> <b>1</b> <b>1</b> <b>1</b> <b>1</b> <b>1</b> <b>1</b> <b>1</b> <b>1</b> <b>1</b>	Rec. 2 3 7 5 6 9 2 5 0 4 4 3 3 ushing at 0 4 4 3 3 7 27 16 90 SAFI UT	Yds. 35 33 88 67 73 111 17 47 0 27 498 ttempt for 5 <b>RBACK TI</b> <b>PASSING</b> <b>Cmp.</b> Pct 18 48.0 17 63.0 26 61.3 51 56.	17.5 11.0 12.6 13.4 12.2 12.3 8.5 9.4 0.0 11.6 <b>12.1</b> yards at. <b>REVOR S</b> <b>283</b> 0 206 5 179 <b>7 668</b> <b>N SIMIM</b>	22t 21 33 32t 31 45 11 18 0 15 45 Oak. (1 <sup></sup>	1 0 1 2 0 0 0 0 0 4 1/9/14). N — VS. NT LG 1 69 1 43 0 29 2 69 - VS. OA S-Yds.	S-Yds. 2-17 0-0 4-24 6-41 KLAND I-Yds.	0 0 0 1 3 0 0 0 4 <b>XD</b> <b>Rtg.</b> 81.3 95.6 94.9 <b>89.5</b> <b>89.5</b>	Yds. 0 0 0 0 4 17 0 0 0 21 Att. 0 2 4 6	Avg. 	L   4 5  - 9 5 HING Avg.  -2.5 0.3 -0.7 FR	0 2 0 2 0 2 0 2 0 2 0 2 0 2 0 2 0 2 0 2 0 0 2 0 0 2 0 
9/23/12 at Oak.* 10/27/13 at Oak.* 11/9/14 at Oak. 12/28/14 vs. Oak. 10/11/15 at Oak. 12/13/15 vs. Oak. 11/6/16 at Oak. 1/1/17 vs. Oak. <b>REG. SEASON TOTALS</b> <i>ADDITIONAL STATISTIC</i> * -w/Pittsburgh 11/6/16 at Oak. 1/1/17 vs. Oak <b>REG. SEASON TOTALS</b> 11/6/16 at Oak.	1/0 1/0 1/1 1/1 1/1 1/1 1/1 1/1 1/1 1/1	W L W W U L L W W <b>6-4</b> de one r <b>6-4</b> de one r <b>0</b> <b>0</b> <b>0</b> <b>0</b> <b>0</b> <b>0</b> <b>1</b> <b>0</b> <b>0</b> <b>1</b> <b>0</b> <b>1</b> <b>1</b> <b>1</b> <b>1</b> <b>1</b> <b>1</b> <b>1</b> <b>1</b> <b>1</b> <b>1</b>	Rec. 2 3 7 5 6 9 2 5 0 4 4 3 ushing at QUARTE Att. 37 27 16 90 SAFI	Yds. 35 33 88 67 73 111 17 47 0 27 498 ttempt for 5 <b>RBACK TI</b> <b>PASSING</b> <b>Cmp.</b> Pct 18 48.0 17 63.0 26 61.3 51 56. <b>TY JUSTI</b> <b>A</b> 1	17.5 11.0 12.6 13.4 12.2 12.3 8.5 9.4 0.0 11.6 <b>12.1</b> yards at. <b>REVOR S</b> <b>Solution</b> <b>Constant</b> <b>REVOR S</b> <b>Constant</b> <b>Constant</b> <b>Constant</b> <b>Constant</b> <b>Constant</b> <b>Constant</b> <b>Constant</b> <b>Constant</b> <b>Constant</b> <b>Constant</b> <b>Constant</b> <b>Constant</b> <b>Constant</b> <b>Constant</b> <b>Constant</b> <b>Constant</b> <b>Constant</b> <b>Constant</b> <b>Constant</b> <b>Constant</b> <b>Constant</b> <b>Constant</b> <b>Constant</b> <b>Constant</b> <b>Constant</b> <b>Constant</b> <b>Constant</b> <b>Constant</b> <b>Constant</b> <b>Constant</b> <b>Constant</b> <b>Constant</b> <b>Constant</b> <b>Constant</b> <b>Constant</b> <b>Constant</b> <b>Constant</b> <b>Constant</b> <b>Constant</b> <b>Constant</b> <b>Constant</b> <b>Constant</b> <b>Constant</b> <b>Constant</b> <b>Constant</b> <b>Constant</b> <b>Constant</b> <b>Constant</b> <b>Constant</b> <b>Constant</b> <b>Constant</b> <b>Constant</b> <b>Constant</b> <b>Constant</b> <b>Constant</b> <b>Constant</b> <b>Constant</b> <b>Constant</b> <b>Constant</b> <b>Constant</b> <b>Constant</b> <b>Constant</b> <b>Constant</b> <b>Constant</b> <b>Constant</b> <b>Constant</b> <b>Constant</b> <b>Constant</b> <b>Constant</b> <b>Constant</b> <b>Constant</b> <b>Constant</b> <b>Constant</b> <b>Constant</b> <b>Constant</b> <b>Constant</b> <b>Constant</b> <b>Constant</b> <b>Constant</b> <b>Constant</b> <b>Constant</b> <b>Constant</b> <b>Constant</b> <b>Constant</b> <b>Constant</b> <b>Constant</b> <b>Constant</b> <b>Constant</b> <b>Constant</b> <b>Constant</b> <b>Constant</b> <b>Constant</b> <b>Constant</b> <b>Constant</b> <b>Constant</b> <b>Constant</b> <b>Constant</b> <b>Constant</b> <b>Constant</b> <b>Constant</b> <b>Constant</b> <b>Constant</b> <b>Constant</b> <b>Constant</b> <b>Constant</b> <b>Constant</b> <b>Constant</b> <b>Constant</b> <b>Constant</b> <b>Constant</b> <b>Constant</b> <b>Constant</b> <b>Constant</b> <b>Constant</b> <b>Constant</b> <b>Constant</b> <b>Constant</b> <b>Constant</b> <b>Constant</b> <b>Constant</b> <b>Constant</b> <b>Constant</b> <b>Constant</b> <b>Constant</b> <b>Constant</b> <b>Constant</b> <b>Constant</b> <b>Constant</b> <b>Constant</b> <b>Constant</b> <b>Constant</b> <b>Constant</b> <b>Constant</b> <b>Constant</b> <b>Constant</b> <b>Constant</b> <b>Constant</b> <b>Constant</b> <b>Constant</b> <b>Constant</b> <b>Constant</b> <b>Constant</b> <b>Constant</b> <b>Constant</b> <b>Constant</b> <b>Constant</b> <b>Constant</b> <b>Constant</b> <b>Constant</b> <b>Constant</b> <b>Constant</b> <b>Constant</b> <b>Constant</b> <b>Constant</b> <b>Constant</b> <b>Constant</b> <b>Constant</b> <b>Constant</b> <b>Constant</b> <b>Constant</b> <b>Con</b>	22t 21 33 32t 31 45 11 18 0 15 <b>45</b> 0 ak. (1 <sup>-1</sup> SIEMIA 2 1 2 1 2 1 2 1 2 1 2 1 2 5 2 3 (0NS –	1 0 1 2 0 0 0 0 4 1/9/14). N	S-Yds. 2-17 0-0 4-24 6-41 KLAND I-Yds. 0-0	0 0 0 1 3 0 0 0 <b>4</b> <b>ND</b> <b>Rtg.</b> 81.3 95.6 94.9 <b>89.5</b>	Yds. 0 0 0 0 4 17 0 0 0 2 1 Att. 0 2 4 6	Avg. 	L 	0 - 0 - 0 - 0 - 0 - 0 - 0 - 0
9/23/12 at Oak.* 10/27/13 at Oak.* 11/9/14 at Oak. 12/28/14 vs. Oak. 10/11/15 at Oak. 12/13/15 vs. Oak. 12/13/15 vs. Oak. 11/6/16 at Oak. 10/1/17 vs. Oak. <b>REG. SEASON TOTALS</b> <i>ADDITIONAL STATISTI</i> * -w/Pittsburgh 11/6/16 at Oak. 10/1/17 vs. Oak <b>REG. SEASON TOTALS</b> 11/6/16 at Oak. 11/6/16 at Oak. 11/1/17 vs. Oak	1/0 1/0 1/1 1/1 1/1 1/1 1/1 1/1 1/1 1/1	W L W W U L L W W 6-4 de one r W/L L W W 2-1	Rec. 2 3 7 5 6 9 2 5 0 4 4 3 3 ushing at 0 4 4 3 3 7 27 16 90 SAFI UT	Yds. 35 33 88 67 73 111 17 47 0 27 498 ttempt for 5 <b>RBACK TI</b> <b>PASSING</b> <b>Cmp.</b> Pct 18 48.0 17 63.0 26 61.3 51 56. <b>ETY JUSTI</b> <b>A</b> 1 0	17.5 11.0 12.6 13.4 12.2 12.3 8.5 9.4 0.0 11.6 <b>12.1</b> yards at. <b>REVOR S</b> <b>283</b> 0 206 5 179 <b>7 668</b> <b>N SIMIM</b>	22t 21 33 32t 31 45 11 18 0 15 <b>45</b> 0ak. (1 <sup>-1</sup> <b>SIEMIA</b> 2 1 2 1 2 1 2 1 2 1 2 1 2 1 2 1 2 1 2	1 0 1 2 0 0 0 0 0 4 1/9/14). N vs. NT LG 1 69 1 43 0 29 2 69 - vs. OA S-Yds. 0-0 0-0	S-Yds. 2-17 0-0 4-24 6-41 KLAND I-Yds. 0-0 1-45	0 0 0 1 3 0 0 0 4 <b>XD</b> <b>Rtg.</b> 81.3 95.6 94.9 <b>89.5</b> <b>PD</b> 0 1	Yds. 0 0 0 0 4 17 0 0 0 2 1 Att. 0 2 4 6	Avg.  4.0 5.7  5.3 RUS Yds. 0 -5 1 -4 FF 0 0	L   4 9  9 5HING Avg.  -2.5 0.3 -2.5 0.3 -2.5 0.3 -0.7 FR 0 0	0 - 0 - 0 - 0 - 0 - 0 - 0 - 0
9/23/12 at Oak.* 10/27/13 at Oak.* 11/9/14 at Oak. 12/28/14 vs. Oak. 10/11/15 at Oak. 12/13/15 vs. Oak. 11/6/16 at Oak. 1/1/17 vs. Oak. <b>REG. SEASON TOTALS</b> <i>ADDITIONAL STATISTIC</i> * -w/Pittsburgh 11/6/16 at Oak. 1/1/17 vs. Oak <b>REG. SEASON TOTALS</b> 11/6/16 at Oak.	1/0 1/0 1/1 1/1 1/1 1/1 1/1 1/1 1/1 1/1	W L W W U L L W W <b>6-4</b> de one r <b>6-4</b> de one r <b>0</b> <b>0</b> <b>0</b> <b>0</b> <b>0</b> <b>0</b> <b>1</b> <b>0</b> <b>0</b> <b>1</b> <b>1</b> <b>1</b> <b>1</b> <b>1</b> <b>1</b> <b>1</b> <b>1</b> <b>1</b> <b>1</b>	Rec. 2 3 7 5 6 9 2 5 0 4 4 3 3 ushing at 0 4 4 3 3 7 27 16 90 SAFI UT	Yds. 35 33 88 67 73 111 17 47 0 27 498 ttempt for 5 <b>RBACK TI</b> <b>PASSING</b> <b>Cmp.</b> Pct 18 48.0 17 63.0 26 61.3 51 56. <b>TY JUSTI</b> <b>A</b> 1	17.5 11.0 12.6 13.4 12.2 12.3 8.5 9.4 0.0 11.6 <b>12.1</b> yards at. <b>REVOR S</b> <b>283</b> 0 206 5 179 <b>7 668</b> <b>N SIMIM</b>	22t 21 33 32t 31 45 11 18 0 15 45 0ak. (1 <sup></sup>	1 0 1 2 0 0 0 0 4 1/9/14). N	S-Yds. 2-17 0-0 4-24 6-41 KLAND I-Yds. 0-0	0 0 0 1 3 0 0 0 4 <b>XD</b> <b>Rtg.</b> 81.3 95.6 94.9 <b>89.5</b> <b>89.5</b>	Yds. 0 0 0 0 4 17 0 0 0 21 Att. 0 2 4 6	Avg. 	L 	0 - 0 - 0 - 0 - 0 - 0 - 0 - 0

SAFETY DARIAN STEWART — vs. OAKLAND													
	G/S	W-L	UT	Α	TT	S-Yds.	I-Yds.	PD	FF	FR	SpTK		
9/19/10 at Oak.*	1/0	L	0	0	0	0-0	0-0	0	0	0	0		
10/11/15 at Oak.	1/1	W	3	2	5	0-0	0-0	0	0	0	0		
12/13/15 vs. Oak.	1/1	L	3	0	3	0-0	0-0	1	0	0	0		
11/6/16 at Oak.	1/1	L	8	0	8	0-0	0-0	0	0	0	0		
1/1/17 vs. Oak	1/1	W	5	0	5	0-0	0-0	1	0	0	0		
10/1/17 vs. Oak.	1/1	W	5	2	7	0-0	0-0	0	0	0	0		
<b>REG. SEASON TOTALS</b>	6/5	3-3	24	4	28	0-0	0-0	2	0	0	0		
<u>*</u> -w/St. Louis	-												

			CORN	ERBACK	AQIB TAL	18 — vs. OA	KLAND				
	G/S	W-L	UT	Α	TT	S-Yds.	I-Yds.	PD	FF	FR	SpTK
12/28/08 vs. Oak.*	1/0	L	2	0	2	0-0	0-0	0	0	0	1
11/9/14 at Oak.	1/1	W	1	1	2	0-0	0-0	1	0	0	0
12/28/14 vs. Oak.	1/1	W	3	1	4	1-8	0-0	0	0	0	0
10/11/15 at Oak.	1/1	W	1	1	2	0-0	0-0	0	0	0	0
12/13/15 vs. Oak.	1/1	L	1	0	1	0-0	0-0	0	0	0	0
1/1/17 vs. Oak	1/1	W	3	1	4	0-0	0-0	0	0	0	0
10/1/17 vs. Oak	1/1	W	3	1	4	0-0	0-0	0	0	0	0
<b>REG. SEASON TOTALS</b> * -w/Tampa Bay	7/6	5-2	14	5	19	1-8	0-0	1	0	0	1

* -w/Tampa Bay													
		V	IDE RE	CEIVER .	JORDAN	TAYL	.0R — v	s. OAKLAN	D				
				CEIVING						F	RUSHING	à	
	G/S	W-L	Rec.	Yds.	Avg.	LG	TD		ltt.	Yds.	Avg.	LG	TD
11/6/16 at Oak.	1/0	L	1	6	6.0	9	0	(	)	0	0.0		0
1/1/17 vs. Oak.	1/0	W	3	41	13.7	23	0	(	)	0			0
10/1/17 vs, Oak	1/0	W	0	0	0.0	0	0	(	)	0			0
<b>REG. SEASON TOTALS</b>	3/0	2-1	4	47	11.8	23	0	(		0	0.0	0	0
		WIE	DE RECE	IVER DE	MARYIU	S TH(	DMAS —	- vs. OAKL	AND				
			RE	CEIVING						F	RUSHING	à	
	G/S	W-L	Rec.	Yds.	Avg.	LG	TD		ltt.	Yds.	Avg.	LG	TD
10/24/10 vs. Oak.	1/0	L	1	6	6.0	6	0	1		1	1.0	1	0
11/6/11 at Oak.	1/0	W	1	29	29.0	29	0	(	) (	0	0.0	—	0
9/30/12 vs. Oak.	1/1	W	5	103	20.6	40	0	(	) (	0	0.0	—	0
12/6/12 at Oak.	1/1	W	5	83	16.6	22	0	(	) (	0	0.0		0
9/23/13 vs. Oak.	1/1	W	10	94	9.4	22	0	(	) (	0	0.0		0
12/29/13 at Oak.	1/1	W	6	113	18.8	63	2	(	) (	0	0.0		0
11/9/14 at Oak.	1/1	W	11	108	9.8	21	0	(	) (	0	0.0		0
12/28/14 vs. Oak.	1/1	W	8	115	14.4	27	0	(	) (	0	0.0		0
10/11/15 at Oak.	1/1	W	5	55	11.0	17	0	(	) (	0	0.0		0
12/13/15 vs. Oak.	1/1	L	10	95	9.5	17	0	(	) (	0	0.0		0
11/6/16 at Oak.	1/1	L	5	56	11.2	23	0	(	) (	0	0.0		0
1/1/17 vs. Oak	1/1	W	4	47	11.8	26	0	(	) (	0	0.0		0
10/1/17 vs. Oak	1/1	W	1	11	11.0	11	0	0		0	0.0		0
<b>REG. SEASON TOTALS</b>			72	915	12.7	63	2	1		1	1.0	1	0
ADDITIONAL STATISTI	<u> CS — </u>	Made one	e special-i	eams tacl	kle (10/24/	/10).							
				IVE END	DEREK	WOLF	=E — vs.	. OAKLAND					
	G/S	W-L	UT	Α	TT		S-Yds.	I-Yds.	PD		FF	FR	SpTK
9/30/12 vs. Oak.	1/1	W	1	1	2		0-0	0-0	0		0	0	0
12/6/12 at Oak.	1/1	W	0	0	0		0-0	0-0	0		0	0	0
9/23/13 vs. Oak.	1/1	W	0	0	0		0-0	0-0	0		0	0	0
11/9/14 at Oak.	1/1	W	1	0	1		0-0	0-0	0		0	0	0
12/28/14 vs. Oak.	1/1	W	0	1	1		0-0	0-0	0		0	0	0
10/11/15 at Oak.	1/1	W	4	1	5		0-0	0-0	0		0	0	0
12/13/15 vs. Oak.	1/1	L	2	0	2		1-15	0-0	0		0	0	0
11/6/16 at Oak.	1/1	L	1	1	2		0-0	0-0	0		0	0	0
10/1/17 vs. Oak	1/1	W	2	1	3		1-8	0-0	0		0	0	0
<b>REG. SEASON TOTALS</b>	9/9	7-2	10	5	16		2-23	0-0	0		0	0	0

### 2017 DENVER BRONCOS NUMERICAL ROSTER

lo.	Nov. 21, 2017 Name	Pos.	Ht.	Wt.	Age	Exp.	College	Hometown	How Acq.	2017 GP	GS	DNP	
8	Brandon McManus	К	6-3	201	26	4	Temple	Lansdale, Pa.	T-'14	10	0	0	
9	Riley Dixon	Р	6-4	221	24	2	Syracuse	Blossvale, N.Y.	D7-'16	10	0	0	
10	Emmanuel Sanders	WR	5-11	180	30	8	Southern Methodist	Bellville, Texas	UFA-'14	8	7	0	
12	Paxton Lynch	QB	6-7	244	23	2	Memphis	San Antonio	D1-'16	0	0	0	
13	Trevor Siemian	QB	6-3	220	25	3	Northwestern	Windermere, Fla.	D7a-'15	7	7	2	
	Cody Latimer	WR	6-2	215	25	4	Indiana	Dayton, Ohio	D2-'14	7	0	0	
	Bennie Fowler III	WR	6-1	212	26	3	Michigan State	Bloomfield, Mich.	CFA-'14	10	2	0	
							-						
	Brock Osweiler	QB	6-7	240	26	6	Arizona State	Kalispell, Mont.	D2b-'12	4	3	6	
	Jamal Carter	S	6-1	215	23	R	Miami	Naranja, Fla.	CFA-'17	10	0	0	
21	Aqib Talib	CB	6-1	205	31	10	Kansas	Richardson, Texas	UFA-'14	10	10	0	
22	C.J. Anderson	RB	5-8	224	26	5	California	Vallejo, Calif.	CFA-'13	10	10	0	
23	Devontae Booker	RB	5-11	219	25	2	Utah	Sacramento, Calif.	D4-'16	7	0	0	
25	Chris Harris Jr.	CB	5-10	199	28	6	Kansas	Bixby, Okla.	CFA-'11	10	10	0	
6	Darian Stewart	S	5-11	214	29	8	South Carolina	Huntsville, Ala.	UFA-'15	10	9	0	
	Brendan Langley	CB	6-0	199	23	R	Lamar	Marietta, Ga.	D3b-'17	8	0	0	
	Jamaal Charles	RB	5-11	199	30	10	Texas	Port Arthur, Texas	FA-'17	10	0	0	
9	Bradley Roby	CB	5-11	194	25	4	Ohio State	Suwanee, Ga.	D1-'14	10	1	0	
1	Justin Simmons	S	6-2	202	24	2	Boston College	Manassas, Va.	D3-'16	10	10	0	
2	Andy Janovich	FB	6-1	238	24	2	Nebraska	Gretna, Neb.	D6a-'16	10	3	0	
3	De'Angelo Henderson	RB	5-7	208	24	R	Coastal Carolina	Summerville, S.C.	D6-'17	3	0	0	
	Will Parks	S	6-1	194	23	2	Arizona	Philadelphia	D6b-'16	10	0	0	
		CB	5-11		23		Tulane			3	0	0	
	Lorenzo Doss			187		3		New Orleans	D5-'15				
	Jerrol Garcia-Williams	ILB	6-2	235	23	R	Hawaii	Las Vegas	CFA-'17	5	0	0	
2	Casey Kreiter	LS	6-1	250	27	2	lowa	DeWitt, Iowa	FA-'16	10	0	0	
3	Joseph Jones	ILB	6-0	231	23	R	Northwestern	Plano, III.	FA-'17	1	0	0	
8	Shaquil Barrett	OLB	6-2	250	25	4	Colorado State	Baltimore, Md.	CFA-'14	10	6	0	
	Zaire Anderson	ILB	5-11	220	25	2	Nebraska	Philadelphia	CFA-'15	10	2	0	
	Todd Davis	ILB	6-1	230	25	4	Sacramento State	Lancaster, Calif.	W-'14	8	8	0	
	Deiontrez Mount	OLB	6-5	253	24	3	Louisville	Fort Walton Beach, Fla.	FA-'17	1	0	0	
4	Brandon Marshall	ILB	6-1	250	28	6	Nevada	Las Vegas	FA-'13	10	10	0	
6	Shane Ray	OLB	6-3	245	24	3	Missouri	Shawnee Mission, Kan.	D1-'15	4	4	0	
7	DeMarcus Walker	DE	6-4	280	23	R	Florida State	Jacksonville, Fla.	D2-'17	6	0	0	
8	Von Miller	OLB	6-3	250	28	7	Texas A&M	DeSoto, Texas	D1-'11	10	10	0	
	Connor McGovern	G/C	6-4	306	24	2	Missouri			9	0	1	
								Fargo, N.D.	D5-'16				
	Matt Paradis	С	6-3	300	28	3	Boise State	Council, Idaho	D6-'14	10	10	0	
55	Ron Leary	G	6-3	320	28	6	Memphis	Baton Rouge, La.	UFA-'17	10	10	0	
8	Elijah Wilkinson	Т	6-6	329	22	R	Massachusetts	Dowington, Pa.	CFA-'17	4	0	1	
1	Donald Stephenson	т	6-6	312	29	6	Oklahoma	Kansas City, Mo.	UFA-'16	3	0	2	
2	Garett Bolles	т	6-5	297	25	R	Utah	Walnut Creek, Calif.	D1-'17	10	10	0	
	Allen Barbre	G	6-4	310	33	10	Missouri Southern	Neosho, Mo.	T-'17	10	3	0	
	Max Garcia	G	6-4	309	26	3	Florida		D4-'15	10	10	0	
								Norcross, Ga.					
	Cyrus Kouandjio	т	6-7	325	24	4	Alabama	Cameroon	FA-'17	1	0	0	
2	Jeff Heuerman	TE	6-5	255	24	3	Ohio State	Naples, Fla.	D3-'15	9	4	0	
4	Isaiah McKenzie	WR	5-8	173	22	R	Georgia	Miami	D5b-'17	8	0	0	
5	Virgil Green	TE	6-5	255	29	7	Nevada	Tulare, Calif.	D7a-'11	10	10	0	
	Austin Traylor	TE	6-3	255	24	1	Wisconsin	Columbus, Ohio	FA-'16	1	1	0	
	Jordan Taylor	WR	6-5	210	24	2	Rice		CFA-'15	5	2	0	
	-							Denison, Texas					
	Demaryius Thomas	WR	6-3	229	29	8	Georgia Tech	Montrose, Ga.	D1a-'10	10	10	0	
2	Zach Kerr	DE	6-2	334	27	4	Delaware	Virginia Beach, Va.	UFA-'17	6	0	0	
4	Domata Peko Sr.	NT	6-3	325	32	12	Michigan State	Pago Pago, Amer. Samoa	UFA-'17	10	10	0	
5	Derek Wolfe	DE	6-5	285	27	6	Cincinnati	Lisbon, Ohio	D2a-'12	10	10	0	
	Shelby Harris	DE	6-2	290	26	3	Illinois State	Milwaukee, Wisc.	FA-'17	10	1	0	
	Adam Gotsis	DE	6-4	287	25	2	Georgia Tech	Melbourne, Australia	D2-'16	10	9	0	
			04	207	20	-	Scorgiu (Coll	menodurne, Australia	52 10	10	5	0	
	TICE SQUAD		<b>.</b> .								-		
	Hunter Sharp	WR	5-11	198	23	1	Utah State	Palmdale, Calif.	FA-'16	1	0	0	
5	Dymonte Thomas	S	6-2	199	23	R	Michigan	Alliance, Ohio	CFA-'17	0	0	0	
8	Marcus Rios	CB	5-11	185	23	R	UCLA	Elk Grove, Calif.	CFA-'17	0	0	0	
5	Dillon Day	с	6-4	299	26	1	Mississippi State	West Monroe, La.	FA-'17	0	0	1	
	Gabe Ikard	OL	6-4	300	27	2	Oklahoma	Oklahoma City	FA-'17	0	0	0	
	Tim Patrick	WR	6-4	212	23	R	Utah	San Diego	FA-'17	0	0	0	
	Brian Parker	TE	6-4	265	25	3	Albany	Henrietta, N.Y.	FA-'17	0	0	0	
	Kyle Peko	NT	6-1	305	24	2	Oregon State	La Habra, Calif.	CFA-'16	1	0	0	
8	Tyrique Jarrett	NT	6-3	335	23	R	Pittsburgh	Pittsburgh	CFA-'17	1	0	0	
SE	RVE/INJURED												
	Chad Kelly	QB	6-2	224	23	R	Mississippi	Buffalo, N.Y.	D7-'17	0	0	0	
	Carlos Henderson	WR	5-11	199	22	R	Louisiana Tech	New Orleans	D3a-'17	0	0	0	
	Corey Nelson	ILB	6-1	226	25	4	Oklahoma	Dallas	D7-'14	5	0	0	
	Menelik Watson	т	6-5	315	28	5	Florida State	Manchester, England	UFA-'17	7	7	0	
5	Dille Terrere	G	6-5	310	26	4	North Dakota State	Shoreview, Minn.	W-'16	1	0	0	
5	Billy Turner												
75 77	Jake Butt	TE	6-6	250	22	R	Michigan	Pickerington, Ohio	D5a-'17	0	0	0	
'5 '7 80	-		6-6 6-4	250 285	22 28	R 6	Michigan Nebraska	Pickerington, Ohio Cozad, Neb.	D5a-'17 UFA-'16	0 0	0 0	0 0	

Vance Joseph - Head Coach; Bill Musgrave - Offensive Coordinator; Brock Olivo - Special Teams Coordinator; Joe Woods - Defensive Coordinator; Eric Studesville -Assistant Head Coach/Running Backs; Chris Beake - Defensive Assistant/Defensive Line; Geep Chryst - Tight Ends; Jeff Davidson - Offensive Line; Mike Eubanks - Assistant Strength and Conditioning; Chris Gould - Assistant Special Teams; Reggie Herring - Linebackers; Bill Kollar - Defensive Line; Klint Kubiak - Quarterbacks; Anthony Lomando -Assistant Strength and Conditioning; Johnnie Lynn - Assistant Defensive Backs; Fred Pagac - Outside Linebackers; Phil Rauscher - Assistant to Head Coach; Luke Richesson -Strength and Conditioning; Marcus Robertson - Defensive Backs; Cedric Smith - Assistant Strength and Conditioning; Chris Strausser - Assistant Offensive Line; Tyke Tolbert - Wide Receivers

### 2017 DENVER BRONCOS ALPHABETICAL ROSTER

As of Nov. 21, 2017									2017	PAR	TICIPA	TION
No. Name	Pos.	Ht.	Wt.	Age	Exp.	College	Hometown	How Acq.	GP	GS	DNP	IN/
22 Anderson, C.J.	RB	5-8	224	26	5	California	Vallejo, Calif.	CFA-'13	10	10	0	0
50 Anderson, Zaire	ILB	5-11	220	25	2	Nebraska	Philadelphia	CFA-'15	10	2	0	0
73 Barbre, Allen	G	6-4	310	33	10	Missouri Southern	Neosho, Mo.	T-'17	10	3	0	0
48 Barrett, Shaquil	OLB	6-2	250	25	4	Colorado State	Baltimore, Md.	CFA-'14	10	6	0	0
72 Bolles, Garett	т	6-5	297	25	R	Utah	Walnut Creek, Calif.	D1-'17	10	10	0	0
23 Booker, Devontae	RB	5-11	219	25	2	Utah	Sacramento, Calif.	D4-'16	7	0	0	3
20 Carter, Jamal	S	6-1	215	23	R	Miami	Naranja, Fla.	CFA-'17	10	0	0	0
28 Charles, Jamaal	RB	5-11	199	30	10	Texas	Port Arthur, Texas	FA-'17	10	0	0	0
51 Davis, Todd	ILB	6-1	230	25	4	Sacramento State	Lancaster, Calif.	W-'14	8	8	0	2
9 Dixon, Riley	Р	6-4	221	24	2	Syracuse	Blossvale, N.Y.	D7-'16	10	0	0	0
37 Doss, Lorenzo	CB	5-11	187	23	3	Tulane	New Orleans	D5-'15	3	0	0	7
16 Fowler III, Bennie	WR	6-1	212	26	3	Michigan State	Bloomfield, Mich.	CFA-'14	10	2	0	0
76 Garcia, Max	G	6-4	309	26	3	Florida	Norcross, Ga.	D4-'15	10	10	0	0
41 Garcia-Williams, Jerro	ILB	6-2	235	23	R	Hawaii	Las Vegas	CFA-'17	5	0	0	0
99 Gotsis, Adam	DE	6-4	287	25	2	Georgia Tech	Melbourne, Australia	D2-'16	10	9	0	0
85 Green, Virgil	TE	6-5	255	29	7	Nevada	Tulare, Calif.	D7a-'11	10	10	0	0
25 Harris Jr., Chris	CB	5-10	199	28	6	Kansas	Bixby, Okla.	CFA-'11	10	10	0	0
96 Harris, Shelby	DE	6-2	290	26	3	Illinois State	Milwaukee, Wisc.	FA-'17	10	1	0	0
33 Henderson, De'Ange	elo RB	5-7	208	24	R	Coastal Carolina	Summerville, S.C.	D6-'17	3	0	0	7
82 Heuerman, Jeff	TE	6-5	255	24	3	Ohio State	Naples, Fla.	D3-'15	9	4	0	1
32 Janovich, Andy	FB	6-1	238	24	2	Nebraska	Gretna, Neb.	D6a-'16	10	3	0	0
43 Jones, Joseph	ILB	6-0	231	23	R	Northwestern	Plano, III.	FA-'17	1	0	0	1
92 Kerr, Zach	DE	6-2	334	27	4	Delaware	Virginia Beach, Va.	UFA-'17	6	0	0	4
79 Kouandjio, Cyrus	т	6-7	325	24	4	Alabama	Cameroon	FA-'17	1	0	0	1
42 Kreiter, Casey	LS	6-1	250	27	2	Iowa	DeWitt, Iowa	FA-'16	10	0	0	0
27 Langley, Brendan	CB	6-0	199	23	R	Lamar	Marietta, Ga.	D3b-'17	8	0	0	2
14 Latimer, Cody	WR	6-2	215	25	4	Indiana	Dayton, Ohio	D2-'14	7	0	0	3
65 Leary, Ron	G	6-3	320	28	6	Memphis	Baton Rouge, La.	UFA-'17	10	10	0	0
12 Lynch, Paxton	QB	6-7	244	23	2	Memphis	San Antonio	D1-'16	0	0	0	10
54 Marshall, Brandon	ILB	6-1	250	28	6	Nevada	Las Vegas	FA-'13	10	10	0	0
60 McGovern, Connor	G/C	6-4	306	24	2	Missouri	Fargo, N.D.	D5-'16	9	0	1	0
84 McKenzie, Isaiah	WR	5-8	173	22	R	Georgia	Miami	D5b-'17	8	0	0	2
8 McManus, Brandon	к	6-3	201	26	4	Temple	Lansdale, Pa.	T-'14	10	0	0	0
58 Miller, Von	OLB	6-3	250	28	7	Texas A&M	DeSoto, Texas	D1-'11	10	10	0	0
53 Mount, Deiontrez	OLB	6-5	253	24	3	Louisville	Fort Walton Beach, Fla.	FA-'17	1	0	0	0
17 Osweiler, Brock	QB	6-7	240	26	6	Arizona State	Kalispell, Mont.	D2b-'12	4	3	6	0
61 Paradis, Matt	C	6-3	300	28	3	Boise State	Council, Idaho	D6-'14	10	10	0	0
34 Parks, Will	s	6-1	194	23	2	Arizona	Philadelphia	D6b-'16	10	0	0	0
94 Peko Sr., Domata	NT	6-3	325	32	12	Michigan State	Pago Pago, Amer. Samoa	UFA-'17	10	10	0	0
56 Ray, Shane	OLB	6-3	245	24	3	Missouri	Shawnee Mission, Kan.	D1-'15	4	4	0	0
-	CB	0-5 5-11	245 194	24 25	4	Ohio State	Suwanee, Ga.	D1-'14	4 10	4	0	0
29 Roby, Bradley 10 Sanders, Emmanuel	WR	5-11		30	8				8		0	
			180			Southern Methodist	Bellville, Texas	UFA-'14		7		2
13 Siemian, Trevor	QB	6-3	220	25	3	Northwestern	Windermere, Fla.	D7a-'15	7	7	2	1
31 Simmons, Justin	S T	6-2	202	24	2	Boston College	Manassas, Va.	D3-'16	10	10	0	0
71 Stephenson, Donald	т	6-6	312	29	6	Oklahoma	Kansas City, Mo.	UFA-'16	3	0	2	5
26 Stewart, Darian	S	5-11	214	29	8	South Carolina	Huntsville, Ala.	UFA-'15	10	9	0	0
21 Talib, Aqib	CB	6-1	205	31	10	Kansas	Richardson, Texas	UFA-'14	10	10	0	0
87 Taylor, Jordan	WR	6-5	210	25	2	Rice	Denison, Texas	CFA-'15	5	2	0	5
88 Thomas, Demaryius	WR	6-3	229	29	8	Georgia Tech	Montrose, Ga.	D1a-'10	10	10	0	0
86 Traylor, Austin	TE	6-3	255	24	1	Wisconsin	Columbus, Ohio	FA-'16	1	1	0	0
57 Walker, DeMarcus	DE	6-4	280	23	R	Florida State	Jacksonville, Fla.	D2-'17	6	0	0	4
68 Wilkinson, Elijah	т	6-6	329	22	R	Massachusetts	Dowington, Pa.	CFA-'17	4	0	1	0
95 Wolfe, Derek	DE	6-5	285	27	6	Cincinnati	Lisbon, Ohio	D2a-'12	10	10	0	0
PRACTICE SQUAD									_			
55 Day, Dillon	С	6-4	299	26	1	Mississippi State	West Monroe, La.	CFA-'15	0	0	1	2
64 Ikard, Gabe	OL	6-4	300	27	2	Oklahoma	Oklahoma City	FA-'17	0	0	0	0
98 Jarrett, Tyrique	NT	6-3	335	23	R	Pittsburgh	Pittsburgh	CFA-'17	1	0	0	0
89 Parker, Brian	TE	6-4	265	25	3	Albany	Henrietta, N.Y.	FA-'17	0	0	0	0
81 Patrick, Tim	WR	6-4	212	23	R	Utah	San Diego	FA-'17	0	0	0	0
90 Peko, Kyle	NT	6-1	305	24	2	Oregon State	La Habra, Calif.	CFA-'16	1	0	0	3
38 Rios, Marcus	CB	5-11	185	23	R	UCLA	Elk Grove, Calif.	CFA-'17	0	0	0	0
15 Sharp, Hunter	WR	5-11	198	23	1	Utah State	Palmdale, Calif.	FA-'16	1	0	0	0
35 Thomas, Dymonte	S	6-2	199	23	R	Michigan	Alliance, Ohio	CFA-'17	0	0	0	0
RESERVE/INJURED						-						
80 Butt, Jake	TE	6-6	250	22	R	Michigan	Pickerington, Ohio	D5a-'17	0	0	0	0
93 Crick, Jared	DE	6-4	285	28	6	Nebraska	Cozad, Neb.	UFA-'16	0	0	0	1
11 Henderson, Carlos	WR	5-11	199	20	R	Louisiana Tech	New Orleans	D3a-'17	0	0	0	0
6 Kelly, Chad	QB	6-2	224	22	R	Mississippi	Buffalo, N.Y.	D3a- 17 D7-'17	0	0	0	0
52 Nelson, Corey	ILB	6-2 6-1	224	23 25	к 4	Oklahoma	Dallas	D7-'14	5	0	0	0
JZ NEISUN, CULEY				25 26	4			W-'16	5 1	0	0	4
77 Turner Billy	G	6-5	310			North Dakota State	Shoreview, Minn.				0	
77 Turner, Billy	-	e r	215			Elorida Stata	Manchortor England					
77 Turner, Billy 75 Watson, Menelik 97 Winn, Billy	T DE	6-5 6-4	315 300	28 28	5 5	Florida State Boise State	Manchester, England Las Vegas	UFA-'17 FA-'16	7 0	7 0	0	1 0

Vance Joseph - Head Coach; Bill Musgrave - Offensive Coordinator; Brock Olivo - Special Teams Coordinator; Joe Woods - Defensive Coordinator; Eric Studesville -Assistant Head Coach/Running Backs; Chris Beake - Defensive Assistant/Defensive Line; Geep Chryst - Tight Ends; Jeff Davidson - Offensive Line; Mike Eubanks - Assistant Strength and Conditioning; Chris Gould - Assistant Special Teams; Reggie Herring - Linebackers; Bill Kollar - Defensive Line; Klink Kubiak - Quarterbacks; Anthony Lomando -Assistant Strength and Conditioning; Johnnie Lynn - Assistant Defensive Backs; Fred Pagac - Outside Linebackers; Phil Rauscher - Assistant to Head Coach; Luke Richesson -Strength and Conditioning; Marcus Robertson - Defensive Backs; Cedric Smith - Assistant Strength and Conditioning; Chris Strausser - Assistant Offensive Line; Tyke Tolbert - Wide Receivers

## 2017 DENVER BRONCOS POSITION-BY-POSITION ROSTER

#### As of Nov. 21, 2017

OFFENSE							DEFENSE						
QUARTERBACKS (3)							<b>DEFENSIVE LINE (5)</b>						
No. Name	Pos.	Ht.	Wt.	Age	Exp.	College	No. Name	Pos.	Ht.	Wt.	Age	Exp.	College
12 Lynch, Paxton	QB	6-7	245	23	2	Memphis	99 Gotsis, Adam	DE	6-5	282	25	2	Georgia Tech
17 Osweiler, Brock	QB	6-7	240	26	6	Arizona State	97 Harris, Shelby	DE	6-2	290	26	3	Illinois State
13 Siemian, Trevor	QB	6-3	220	25	3	Northwestern	92 Kerr, Zach	DE	6-2	334	27	4	Delaware
							94 Peko Sr., Domata	NT	6-3	325	32	12	Michigan State
RUNNING BACKS (5)							95 Wolfe, Derek	DE	6-5	285	27	6	Cincinnati
No. Name	Pos.	Ht.	Wt.	Age	Exp.	College							
22 Anderson, C.J.	RB	5-8	224	26	5	California	LINEBACKERS (10)						
23 Booker, Devontae	RB	5-11	212	25	2	Utah	No. Name	Pos.	Ht.	Wt.	Age	Exp.	College
28 Charles, Jamaal	RB	5-11	199	30	10	Texas	50 Anderson, Zaire	ILB	5-11	220	25	2	Nebraska
33 Henderson, De'Angelo	RB	5-7	208	24	R	Coastal Carolina	48 Barrett, Shaquil	OLB	6-2	250	25	4	Colorado State
32 Janovich, Andy	FB	6-1	238	24	2	Nebraska	51 Davis, Todd	ILB	6-1	230	25	4	Sacramento State
							41 Garcia-Williams, Jerrol	ILB	6-2	235	23	R	Hawaii
WIDE RECEIVERS (6)							43 Jones, Joseph	ILB	6-0	231	23	R	Northwestern
No. Name	Pos.	Ht.	Wt.	Age	Exp.	College	53 Mount, Deiontrez	OLB	6-5	253	24	3	Louisville
16 Fowler III, Bennie	WR	6-1	212	26	3	Michigan State	54 Marshall, Brandon	ILB	6-1	250	28	6	Nevada
14 Latimer, Cody	WR	6-2	215	25	4	Indiana	58 Miller, Von	OLB	6-4	250	28	7	Texas A&M
84 McKenzie, Isaiah	WR	5-8	173	22	R	Georgia	56 Ray, Shane	OLB	6-3	245	24	3	Missouri
10 Sanders, Emmanuel	WR	5-11	180	30	8	Southern Methodist	57 Walker, DeMarcus	OLB	6-4	280	23	R	Florida State
87 Taylor, Jordan	WR	6-5	210	25	2	Rice							
88 Thomas, Demaryius	WR	6-3	229	29	8	Georgia Tech	<b>DEFENSIVE BACKS (9)</b>						
							No. Name	Pos.	Ht.	Wt.	Age	Exp.	College
TIGHT ENDS (3)							20 Carter, Jamal	S	6-1	215	23	R	Miami
No. Name	Pos.	Ht.	Wt.	Age	Exp.	College	37 Doss, Lorenzo	CB	5-11	187	23	3	Tulane
85 Green, Virgil	TE	6-5	255	29	7	Nevada	25 Harris Jr., Chris	CB	5-10	199	28	6	Kansas
82 Heuerman, Jeff	TE	6-5	255	24	3	Ohio State	27 Langley, Brendan	CB	6-0	199	23	R	Lamar
86 Traylor, Austin	TE	6-3	255	24	1	Wisconsin	34 Parks, Will	S	6-1	194	23	2	Arizona
							29 Roby, Bradley	CB	5-11	194	25	4	Ohio State
OFFENSIVE LINEMEN (9)							31 Simmons, Justin	S	6-2	202	24	2	Boston College
No. Name	Pos.	Ht.	Wt.	Age	Exp.	College	26 Stewart, Darian	S	5-11	214	29	8	South Carolina
73 Barbre, Allen	G	6-4	310	33	10	Missouri Southern	21 Talib, Aqib	CB	6-1	205	31	10	Kansas
72 Bolles, Garett	т	6-5	297	25	R	Utah							
76 Garcia, Max	G	6-4	309	25	3	Florida	SPECIALISTS (3)						
79 Kouandjio, Cyrus	т	6-7	325	24	4	Alabama	No. Name	Pos.	Ht.	Wt.	Age	Exp.	College
65 Leary, Ron	G	6-3	320	28	6	Memphis	9 Dixon, Riley	Р	6-5	207	24	2	Syracuse
60 McGovern, Connor	G/C	6-4	306	24	2	Missouri	42 Kreiter, Casey	LS	6-1	250	27	2	lowa
61 Paradis, Matt	С	6-3	300	29	3	Boise State	8 McManus, Brandon	к	6-3	201	26	4	Temple
71 Stephenson, Donald	т	6-6	312	27	6	Oklahoma							
68 Wilkinson, Elijah	т	6-6	329	22	R	Massachusetts							

### POSITION-BY-POSITION BREAKDOWN

Position	No.	Position	No.
Quarterbacks	3	Defensive Linemen	5
Running Backs	4	Defensive Ends	4
Wide Receivers	6	Nose Tackles	1
Tight Ends/Fullbacks	4	Linebackers	10
Offensive Linemen	9	Inside Linebackers	5
Centers	1.5	Outside Linebackers	5
Guards	3.5	Defensive Backs	9
Tackles	4	Cornerbacks	5
		Safeties	4

# 2017 DENVER BRONCOS DEPTH CHART

# As of Nov. 21, 2017

OFFENSE						
WR	88	Demaryius Thomas	16 B	ennie Fowler III	87	Jordan Taylor
LT	<u>72</u>	Garett Bolles	71 D	onald Stephenson		
LG	76	Max Garcia -or-	73 A	llen Barbre		
С	61	Matt Paradis	60 C	onnor McGovern		
RG	65	Ron Leary	60 C	onnor McGovern		
RT	71	Donald Stephenson -or-	73 A	llen Barbre	<u>68</u>	Elijah Wilkinson
					79	Cyrus Kouandjio
TE	85	Virgil Green	82 Je	eff Heuerman	86	Austin Traylor
WR	10	Emmanuel Sanders	14 C	ody Latimer	<u>84</u>	Isaiah McKenzie
RB	22	C.J. Anderson	28 Ja	amaal Charles	23	Devontae Booker
					<u>33</u>	De'Angelo Henderson
QB	17	Brock Osweiler	13 T	revor Siemian	12	Paxton Lynch
FB	32	Andy Janovich				
DEFENSE						
DE	95	Derek Wolfe	92 Z	ach Kerr		

DE	95	Derek Wolfe	92	Zach Kerr		
NT	94	Domata Peko Sr.				
DE	99	Adam Gotsis	96	Shelby Harris		
SLB	56	Shane Ray	48	Shaquil Barrett		
WLB	58	Von Miller	<u>57</u>	DeMarcus Walker	53	Deiontrez Mount
ILB	51	Todd Davis	50	Zaire Anderson	<u>43</u>	Joseph Jones
ILB	54	Brandon Marshall	<u>41</u>	Jerrol Garcia-Williams		
LCB	21	Aqib Talib	29	Bradley Roby		
RCB	25	Chris Harris Jr.	<u>27</u>	<u>Brendan Langley</u>	37	Lorenzo Doss
SS	31	Justin Simmons	<u>20</u>	Jamal Carter		
FS	26	Darian Stewart	34	Will Parks		

#### **SPECIAL TEAMS**

РК	8	Brandon McManus				
КО	8	Brandon McManus				
Р	9	Riley Dixon				
Н	9	Riley Dixon				
LS	42	Casey Kreiter				
KR	23	Devontae Booker	14	Cody Latimer	<u>27</u>	Brendan Langley
PR	<u>84</u>	Isaiah McKenzie	<u>27</u>	Brendan Langley	10	Emmanuel Sanders

Rookies Underlined; [Denotes Injured]

# **PRONUNCIATION GUIDE**

Zaire Anderson (zye-AIR) Allen Barbre (Barber) Garett Bolles (BOWLS) Jerrol Garcia-Williams (Jeh-Role) Adam Gotsis (Got-sis)

# Deiontrez Mount (Dee-on-trez) Matt Paradis (PARE-uh-diss) Domata Peko Sr. (Doh-MUH-tah Peck-OH) Trevor Siemian (sim-EE-in) Aqib Talib (UH-keeb TUH-leeb)

# 2017 DENVER BRONCOS ROSTER BY EXPERIENCE

As of Nov. 21, 2017

As of Nov. 21, 2017								
No. Name	Pos.	Ht.	Wt.	Age	Ехр		Hometown	How Acq.
						12 (1)		
94 Domata Peko Sr.	NT	6-3	325	32	12	Michigan State	Pago Pago, Amer. Samoa	UFA-'17
						10 (3)		
21 Aqib Talib	CB	6-1	205	31	10	Kansas	Richardson, Texas	UFA-'14
28 Jamaal Charles	RB	5-11	199	30	10	Texas	Port Arthur, Texas	FA-'17
73 Allen Barbre	G	6-4	310	33	10	Missouri Southern	Neosho, Mo.	T-'17
						8 (3)		
10 Emmanuel Sanders	WR	5-11	180	30	8	Southern Methodist	Bellville, Texas	UFA-'14
26 Darian Stewart	S	5-11	214	29	8	South Carolina	Huntsville, Ala.	UFA-'15
88 Demaryius Thomas	WR	6-3	229	29	8	Georgia Tech	Montrose, Ga.	D1a-'10
						7 (2)		
58 Von Miller	OLB	6-3	250	28	7	Texas A&M	DeSoto, Texas	D1-'11
85 Virgil Green	TE	6-5	255	29	7	Nevada	Tulare, Calif.	D7a-'11
						6 (7)		
17 Brock Osweiler	QB	6-7	240	26	6	Arizona State	Kalispell, Mont.	D2b-'12
25 Chris Harris Jr.	CB	5-10	199	28	6	Kansas	Bixby, Okla.	CFA-'11
54 Brandon Marshall	ILB	6-1	250	28	6	Nevada	Las Vegas	FA-'13
65 Ron Leary	G	6-3	320	28	6	Memphis	Baton Rouge, La.	UFA-'17
71 Donald Stephenson	Т	6-6	312	28	6	Oklahoma		UFA-17 UFA-'16
95 Derek Wolfe							Kansas City, Mo.	
95 Derek Wolfe	DE	6-5	285	27	6	Cincinnati	Lisbon, Ohio	D2a-'12
						5 (1)		
22 C.J. Anderson	RB	5-8	224	26	5	California	Vallejo, Calif.	CFA-'13
						4 (7)		
8 Brandon McManus	К	6-3	201	26	4	Temple	Lansdale, Pa.	T-'14
14 Cody Latimer	WR	6-2	215	25	4	Indiana	Dayton, Ohio	D2-'14
29 Bradley Roby	CB	5-11	194	25	4	Ohio State	Suwanee, Ga.	D1-'14
48 Shaquil Barrett	OLB	6-2	250	25	4	Colorado State	Baltimore, Md.	CFA-'14
51 Todd Davis	ILB	6-1	230	25	4	Sacramento State	Lancaster, Calif.	W-'14
79 Cyrus Kouandjio	т	6-7	325	117	4	Alabama	Cameroon	FA-'17
92 Zach Kerr	DE	6-2	334	27	4	Delaware	Virginia Beach, Va.	UFA-'17
						3 (10)		
13 Trevor Siemian	QB	6-3	220	25	3	Northwestern	Windermere, Fla.	D7a-'15
16 Bennie Fowler III	WR	6-1	212	26	3	Michigan State	Bloomfield, Mich.	CFA-'14
37 Lorenzo Doss	CB	5-11	187	20	3	Tulane	New Orleans	D5-'15
53 Deiontrez Mount	OLB	6-5	253	25 24	3	Louisville	Fort Walton Beach. Fla.	DS- 15 FA-'17
	OLB	6-3	255 245	24 24	3	Missouri	, -	D1-'15
56 Shane Ray 61 Matt Paradis							Shawnee Mission, Kan.	
	С	6-3	300	28	3	Boise State	Council, Idaho	D6-'14
76 Max Garcia	G	6-4	309	26	3	Florida	Norcross, Ga.	D4-'15
82 Jeff Heuerman	TE	6-5	255	24	3	Ohio State	Naples, Fla.	D3-'15
96 Shelby Harris	DE	6-2	290	26	3	Illinois State	Milwaukee, Wisc.	FA-'17
						2 (11)		
9 Riley Dixon	Р	6-4	221	24	2	Syracuse	Blossvale, N.Y.	D7-'16
12 Paxton Lynch	QB	6-7	244	23	2	Memphis	San Antonio	D1-'16
23 Devontae Booker	RB	5-11	219	25	2	Utah	Sacramento, Calif.	D4-'16
31 Justin Simmons	S	6-2	202	24	2	Boston College	Manassas, Va.	D3-'16
32 Andy Janovich	FB	6-1	238	24	2	Nebraska	Gretna, Neb.	D6a-'16
34 Will Parks	S	6-1	194	23	2	Arizona	Philadelphia	D6b-'16
42 Casey Kreiter	LS	6-1	250	27	2	lowa	DeWitt, Iowa	FA-'16
50 Zaire Anderson	ILB	5-11	220	25	2	Nebraska	Philadelphia	CFA-'15
60 Connor McGovern	G/C	6-4	306	24	2	Missouri	Fargo, N.D.	D5-'16
87 Jordan Taylor	WR	6-5	210	25	2	Rice	Denison, Texas	CFA-'15
99 Adam Gotsis	DE	6-4	287	25	2	Georgia Tech	Melbourne, Australia	D2-'16
						1 (1)		
86 Austin Traylor	TE	6-3	255	117	1	Wisconsin	Columbus, Ohio	FA-'16
80 Austin Haylor	12	0-3	255	11/	T		columbus, onto	FA- 10
	_				_	R (8)		
20 Jamal Carter	S	6-1	215	23	R	Miami	Naranja, Fla.	CFA-'17
27 Brendan Langely	CB	6-0	199	23	R	Lamar	Marietta, Ga.	D3b-'17
33 De'Angelo Henderson	RB	5-7	208	24	R	Coastal Carolina	Summerville, S.C.	D6-'17
41 Jerrol Garcia-Williams	ILB	6-2	235	23	R	Hawaii	Las Vegas	CFA-'17
43 Joseph Jones	ILB	6-0	231	23	R	Northwestern	Plano, Ill.	FA-'17
57 DeMarcus Walker	OLB	6-4	280	23	R	Florida State	Jacksonville, Fla.	D2-'17
68 Elijah Wilkinson	т	6-6	329	22	R	Massachusetts	Dowington, Pa.	CFA-'17
72 Garett Bolles	т	6-5	297	25	R	Utah	Walnut Creek, Calif.	D1-'17
84 Isaiah McKenzie	WR	5-8	173	22	R	Georgia	Miami	D5b-'17

# HOW THE 2017 BRONCOS WERE BUILT

YEAR	DRAFT/CFA	FREE AGENT	TRADE/WAIVERS
2010	WR Demaryius Thomas (Rd. 1a)		
2011	TE Virgil Green (Rd. 7a)		
	CB Chris Harris Jr. (CFA)		
	OLB Von Miller (Rd. 1)		
2012	DE Derek Wolfe (Rd. 2a)		
2013	RB C.J. Anderson (CFA)	ILB Brandon Marshall	
2014	OLB Shaquil Barrett (CFA)	WR Emmanuel Sanders (UFA-Pit.)	LB Todd Davis (W-N.O.)
	WR Bennie Fowler III (CFA)	CB Aqib Talib (UFA-N.E.)	K Brandon McManus (T-NYG)
	WR Cody Latimer (Rd. 2)		
	ILB Corey Nelson (Rd. 7)		
	C Matt Paradis (Rd. 6)		
	CB Bradley Roby (Rd. 1)		
2015	ILB Zaire Anderson (CFA)	S Darian Stewart (UFA-Bal.)	
	CB Lorenzo Doss (Rd. 5)		
	G/C Max Garcia (Rd. 4)		
	TE Jeff Heuerman (Rd. 3)		
	OLB Shane Ray (Rd. 1)		
	QB Trevor Siemian (Rd. 7a)		
	WR Jordan Taylor (CFA)		
2016	RB Devonte Booker (Rd. 4)	DE Jared Crick (UFA- Hou.)	G Billy Turner (W-Bal.)
	P Riley Dixon (Rd. 7)	LS Casey Kreiter	
	DE Adam Gotsis (Rd. 2)	T Donald Stephenson (UFA- K.C.)	
	FB Andy Janovich (Rd. 6a)	Austin Traylor	
	QB Paxton Lynch (Rd. 1)	DE Billy Winn	
	G Connor McGovern (Rd. 5)		
	S Will Parks (Rd. 6b)		
	S Justin Simmons (Rd. 3)		
2017	T Garett Bolles (Rd. 1)	RB Jamaal Charles	G Allen Barbre (T- Phi.)
	TE Jake Butt (Rd. 5a)	DE Shelby Harris	
	S Jamal Carter (CFA)	DE Zach Kerr (UFA- Ind.)	
	ILB Jerrol Garcia-Williams (CFA)	T Cyrus Kouandjio	
	WR Carlos Henderson (Rd. 3a)	G Ron Leary (UFA- Dal.)	
	RB De'Angelo Henderson (Rd. 6)	OLB Deiontrez Mount	
	Joseph Jones (FA)	QB Brock Osweiler	
	QB Chad Kelly (Rd. 7)	NT Domata Peko Sr. (UFA- Cin.)	
	CB Brendan Langley (Rd. 3b)	T Menelik Watson (UFA- Oak.)	
	WR Isaiah McKenzie (Rd. 5b)		
	OLB DeMarcus Walker (Rd. 2)		
	Elijah Wilkinson (CFA)		

Italics denote players not on team's active roster

# DENVER BRONCOS 2016-17 TRANSACTIONS — by date/by player (Updated Nov. 21, 2017)

Waived WR Mose Frazier

<u>BY DATE</u> 8/29/16	Released S Brandian Ross
0/23/10	Waived TE Manasseh Garner
	Waived G Mathu Gibson
	Waived & Marina disson Waived S Antonio Glover
	Waived DE Calvin Heurtelou
	Waived T Cameron Jefferson
	Waived NT David Moala
	Waived WR Durron Neal
	Waived WR DeVier Posey
	Waived ILB Darnell Sankey
	Waived ILB Frank Shannon
8/30/16	Placed TE Garrett Graham on injured reserve
	Released P Britton Colquitt
	Waived WR Bralon Addison
	Waived T Kyle Roberts
9/3/16	Signed QB Austin Davis
	Designated S Shiloh Keo as reserved/suspended
	Released DL Henry Melton
	Released RB Ronnie Hillman Released QB Mark Sanchez
	Waived C Dillon Day
	Waived OLB Vontarrius Dora
	Waived WR Mose Frazier
	Waived T Lars Hanson
	Waived DE Lars Koht
	Waived OLB Kyle Kragen
	Waived TE Henry Krieger-Coble
	Waived CB B.J. Lowery
	Waived S Ryan Murphy
	Waived T Justin Murray
	Waived G Robert Myers Jr.
	Waived G Aaron Neary Waived CB Taurean Nixon
	Waived ILB Dwayne Norman
	Waived WR Kalif Raymond
	Waived OLB Sadat Sulleyman
	Waived RB Juwan Thompson
	Waived CB John Tidwell
	Waived OLB Eddie Yarbrough
9/4/16	Signed C Dillon Day to practice squad
	Signed OLB Vontarrius Dora to practice squad
	Signed WR Mose Frazier to practice squad
	Signed TE Henry Krieger-Coble to practice squad
	Signed S Ryan Murphy to practice squad Signed T Justin Murray to practice squad
	Signed CB Taurean Nixon to practice squad
	Signed RB Juwan Thompson to practice squad
9/6/16	Signed ILB Kyle Kragen to practice squad
9/7/16	Signed WR Kalif Raymond to practice squad
9/13/16	Signed LB Reshard Cliett to practice squad
	Waived ILB Kyle Kragen
	Waived TE Garrett Graham from injured reserve
9/17/16	Released S Shiloh Keo from Reserve/Suspended
9/20/16	Waived NT Kyle Peko
9/21/16	Signed S Shiloh Keo
9/22/16	Signed NT Kyle Peko to practice squad
10/17/16	Waived S Ryan Murphy Claimed G Billy Turner off waivers (Baltimore)
10/17/10	Waived OL Darrion Weems
10/18/16	Signed LB Quentin Gause to practice squad
	Signed TE Steven Scheu to practice squad
	Waived LB Reshard Cliett

	Waived WR Mose Frazier
10/25/16	Acquired TE A.J. Derby via trade from N.E.
	Released S Shiloh Keo
10/29/16	Signed RB Juwan Thompson off practice squad
	Placed RB C.J. Anderson on injure reserve
11/2/16	Signed RB Terrell Watson to practice squad
11/5/16	Signed Taurean Nixon off practice squad
	Released TE John Phillips
11/9/16	Signed S Ryan Murphy to practice squad
11/21/16	Signed WR Marlon Brown
11/21/10	Waived CB Taurean Nixon
11/22/16	Waived S Ryan Murphy
11/23/16	Signed CB Taurean Nixon to practice squad
11/25/16	Signed LS Thomas Gafford
11/20/10	Waived NT Darius Kilgo
12/2/16	Signed WR Kalif Raymond to active roster
12/2/10	Placed FB Andy Janovich on injured reserve
12/5/16	Claimed RB Justin Forsett off waivers
12/3/10	Placed RB Kapri Bibbs on injured reserve
10/0/16	, ,
12/8/16 12/10/16	Signed DL Travis Raciti to practice squad Signed LB Quentin Gause to active roster
12/10/10	Placed WR Marlon Brown on injured reserve
12/13/16	,
12/13/10	Signed RB Zac Brooks to practice squad Waived RB Terrell Watson
12/15/16	
12/15/16	Signed LB Kevin Snyder to practice squad Signed OLB Vontarrius Dora to active roster
12/10/10	°
10/00/16	Placed LS Casey Kreiter on injured reserve
12/20/16	Signed TE Austin Traylor to practice squad Signed TE Henry Krieger-Coble to active roster
12/23/16	Waived QB Austin Davis
12/28/16	Signed CB Taurean Nixon to active roster
12/20/10	Signed NT Kyle Peko to active roster
	Signed OL Reese Dismukes to practice squad
	Signed DE losia losia to practice squad
	Signed WR Hunter Sharpe to practice squad
	Placed OLB DeMarcus Ware on injured reserve
	Placed CB Kayvon Webster on injured reserve
1/2/17	Signed RB Zac Brooks to future contract
1/2/11	Signed C Dillon day to future contract
	Signed DE Iosia Iosia to future contract
	Signed T Justin Murray to future contract
	Signed LS Jeff Overbaugh to future contract
	Signed RB Bernard Pierce to future contract
	Signed DL Travis Raciti to future contract
	Signed TE Steven Scheu to future contract
	Signed WR Hunter Sharp to future contract
	Signed LB Kevin Snyder to future contract
	Signed TE Austin Traylor to future contract
1/11/17	Signed WR Mekale McKay to future contract
1/25/17	Signed DL Shelby Harris to future contract
1/27/17	Signed OL Cedrick Lang to future contract
2/24/17	Signed DL Bobby Richardson
3/10/17	Signed G Ron Leary
	Signed T Menelik Watson
3/13/17	Signed NT Domata Peko
	Signed DL Zach Kerr
	Signed OLB Kasim Edebali
4/5/17	Waived DL Travis Raciti
4/20/17	Placed RB Zac Brooks on reserve/retired
4/29/17	Traded RB Kapri Bibbs to San Francisco
5/2/17	Signed RB Jamaal Charles
5/3/17	Signed DE Billy Winn
	Waived DL Bobby Richardson

5/4/17	Waived DL Iosia Iosia
	Waived WR Mekale McKay
	Waived LS Jeff Overbaugh
5/8/17	Signed WR Isaiah McKenzie (draft choice)
5/10/17	Signed RB De'Angelo Henderson (draft choice)
	Signed QB Chad Kelly (draft choice)
<b>F</b> /4 4 7	Waived C James Ferentz
5/11/17	Signed C Erik Austell (CFA)
	Signed LB Josh Banderas (CFA)
	Signed S Dante Barnett (CFA) Signed S Jamal Carter (CFA)
	Signed OLB Ken Ekanem (CFA)
	Signed ILB Jerrol Garcia-Williams (CFA)
	Signed OLB Deon Hollins (CFA)
	Signed G Cameron Hunt (CFA)
	Signed NT Tyrique Jarrett (CFA)
	Signed WR Anthony Nash (CFA)
	Signed CB Dontrell Nelson (CFA)
	Signed CB Marcus Rios (CFA)
	Signed QB Kyle Sloter (CFA)
	Signed DE Shakir Soto (CFA)
	Signed S Orion Stewart (CFA)
	Sighed S Dymonte Thomas (CFA)
E/10/17	Signed OL Elijah Wilkinson (CFA)
5/12/17	Signed T Garett Bolles (draft choice) Signed TE Jake Butt (draft choice)
	Signed CB Brandon Langley (draft choice)
5/26/17	Signed WR Carlos Henderson (draft choice)
6/5/17	Waived C Erik Austell
6/6/17	Signed OL Chris Muller
6/14/17	Signed CB Chris Lewis-Harris
	Waived CB Taurean Nixon
7/24/17	Waived LB Josh Banderas
7/26/17	3
7/27/17	Signed RB Stevan Ridley
7/29/17	Waived OL Chris Muller
1/29/11	Signed OLB Danny Mason Waived TE Henry Krieger-Coble
8/12/17	Signed DL Nelson Adams
0,12,11	Placed DE Billy Winn on injured reserve
8/21/17	Claimed RB Stanley Williams off waivers
	Released RB Bernard Pierece
8/25/17	Claimed DL Jimmy Bean off waivers
	Released CB Dontrell Nelson
8/28/17	Waived DE Jimmy Bean
8/29/17	Signed LB Deiontrez Mount
9/1/17	Traded OL Ty Sambrailo to Atlanta for a fifth-
9/2/17	round selection in the 2018 NFL Draft Placed TE Jake Butt on Reserve/NFI
9/2/17	Placed QB Chad Kelly on Reserve/NFI
	Placed WR Carlos Henderson on injured reserve
	Released WR Marlon Brown
	Released RB Stevan Ridley
	Released CB Chris Lewis-Harris
	Released S T.J. Ward
	Waived DL Nelson Adams
	Waived S Dante Barnett
	Waived C Dillon Day
	Waived OLB Vontarrius Dora
	Waived OLB Ken Ekanem
	Waived LB Quentin Gause
	Waived OLB Deon Hollins Waived G Cameron Hunt
	νναίνου Ο σαιμοισιί Πυμι

Waived NT Tyrique Jarrett Waived T Cedrick Lang Waived OLB Danny Mason Waived LB Deiontrez Mount Waived T Justin Murray Waived WR Anthony Nash Waived NT Kyle Peko Waived WR Kalif Raymond Waived CB Marcus Rios Waived TE Steven Scheu Waived OL Michael Schofield Waived WR Hunter Sharp Waived QB Kyle Sloter Waived ILB Kevin Snyder Waived DE Shakir Soto Waived S Orion Stewart Waived S Dymonte Thomas Waived RB Juwan Thompson Waived TE Austin Traylor Waived RB Stanley Williams Waived T Elijah Wilkinson 9/3/17 Signed NT Kyle Peko Signed C Dillon Day to practice squad Signed LB Jerrol Garcia-Williams to practice squad Signed NT Tyrique Jarrett to practice squad Signed OLB Deiontrez Mount to practice squad Signed CB Marcus Rios to practice squad Signed WR Hunter Sharp to practice squad Signed S Dymonte Thomas to practice squad Signed TE Austin Traylor to practice squad Signed OL Elijah Wilkinson to practice squad 9/4/17 Signed QB Brock Osweiler Placed OLB Shane Ray on injured reserve Signed RB Jonathan Williams to practice squad 9/6/17 9/9/17 Waived NT Kyle Peko Signed NT Tyrique Jarrett to active roster 9/10/17 9/11/17 Signed NT Kyle Peko to practice squad 9/15/17 Signed DL Ahtyba Rubin Placed DE Jared Crick on injured reserve 9/16/17 Signed NT Kyle Peko to active roster Waived NT Tyrique Jarrett 9/18/17 Signed NT Tyrique Jarrett practice squad 10/17/17 Released DL Ahtyba Rubin Placed G Billy Turner on injured reserve 10/18/17 Signed WR Hunter Sharp to active roster Signed WR River Carcraft to practice squad 10/19/17 Signed WR Tim Patrick to practice squad Waived/Injured WR River Craucraft from practice squad 10/21/17 Signed C Dillon day to active roster Signed ILB Jerrol Garcia-Williams to active roster Signed T Elijah Wilkinson to active roster Placed ILB Corey Nelson on injured reserve Waived NT Kyle Peko 10/24/17 Signed NT Kyle Peko to practice squad Signed ILB Kevin Snyder to practice squad Waived C Dillon Day 10/26/17 Signed OL Gabe Ikard to practice squad 10/30/17 Activated OLB Shane Ray from injured reserve Signed ILB Kevin Snyder to active roster Waived WR Hunter Sharp 11/1/17 Signed WR Hunter Sharp to practice squad

11/7/17	Signed T Cyrus Kouandjio
	Signed LB Joseph Joness off Seattle's practice
	squad
	Placed T Menelik Watson on injured reserve
	Waived ILB Kevin Snyder
11/8/17	Signed Dillon Day to practice squad
	Waived WR Tim Patrick
11/14/17	Waived OLB Kasim Edebali
	Signed OLB Deiontrez Mount to active roster
11/10/17	Signed TE Brian Parker to practice squad
	•
444047	Signed WR Tim Patrick to practice squad
11/18/17	Signed TE Austin Traylor from practice squad
	Waived/Injured TE A.J. Derby
BY PLAYE	
	lelson — DL
8/12/	17 Signed
9/2/1	7 Waived
ADDISON,	Bralon — WR
5/6/10	6 Signed
8/30/	16 Waived
ANDERSO	N, C.J. — RB
10/29	/16 Place on injured reserve
AUSTELL,	Erik — C
5/11/	17 Signed
6/5/1	•
BANDERA	S, Josh — LB
	17 Signed
	17 Waived
BARBRE,	
7/26/	
	Dante — S
,	17 Signed
	•
	7 Waived
BEAN, Jim	
	17 Claimed off waivers
8/28/	
BIBBS, Ka	
	14 Waived
9/1/14	3
	1/14 Signed active roster
	1/14 Waived
11/26	<b>0</b> 1 1
1/12/	15 Signed to future contract
9/5/1	5 Waived
9/7/1	5 Signed to practice squad
10/17	7/15 Signed to active roster
10/19	1/15 Waived
10/21	/15 Signed to practice squad
2/10/	16 Signed to future contract
12/5/	16 Placed on injured reserve
4/29/	17 Traded to San Francisco
BOLLES, G	Garett — T
5/12/	
BROOKS,	Zac — RB
12/13	
1/2/1	<b>v</b> 1 1
4/20/	•
	Marlon — WR
7/27/	
8/4/10	•
11/21	0
12/10	,
9/2/1	7 Released

BUTT, Jake — TE 5/12/17 Signed (draft choice) 9/2/17 Placed on Reserve/NFI CARCRAFT. River --- WR 10/17/17 Signed to practice squad 10/19/17 Waived/Injured CARTER, Jamal — S 5/11/17 Signed CHARLES, Jamaal - RB 5/2/17 Signed CLIETT. Reshard — LB 9/13/16 Signed to practice squad 10/18/16 Waived COLQUITT, Britton - P 8/30/16 Released CRICK, Jared — DE 9/15/17 Placed on injured reserve DAVIS, Austin — QB 9/3/16 Signed 12/23/16 Waived DAY, Dillon — C 5/5/15 Signed 9/5/15 Waived 9/6/15 Signed to practice squad 2/10/15 Signed to future contract 9/3/16 Waived 9/4/16 Signed to practice squad 1/2/17 Signed to future contract 9/2/17 Waived 9/3/17 Signed to practice squad 10/21/17 Signed to active roster 10/24/17 Waived 11/8/17 Signed to practice squad DERBY, A.J. - TE 10/26/16 Acquire via trade from N.E. 11/18.17 Waived/Injured DISMUKES, Reese - C 12/28/16 Signed to practice squad DORA, Vontarrius — OLB 5/6/16 Signed 9/3/16 Waived 9/4/16 Signed to practice squad 12/16/16 Signed to active roster Waived 9/2/17 EDEBALI, Kasim — OLB 3/13/17 Signed 11/14/17 Waived EKANEM, Ken — OLB 5/11/17 Signed 9/2/17 Waived FERENTZ, James — C 5/10/17 Waived FORSETT, Justin - RB 12/5/16 Claimed off waivers (Det.) FRAZIER, Mose — WR 5/6/16 Signed 9/3/16 Waived 9/4/16 Signed to practice squad 10/18/16 Waived GAFFORD, Thomas - LS 11/25/16 Signed GARCIA-WILLIAMS, Jerrol - ILB 5/11/17 Signed Signed to practice squad 9/3/17 10/21/17 Signed to active roster

```
GAUSE, Quentin - LB
    10/18/16 Signed to practice squad
    12/10/16 Signed to active roster
    9/2/17
             Waived
GIBSON, Mathu - OL
    8/5/16 Signed
    8/29/16 Waived
GLOVER, Antonio - S
    5/6/16
             Signed
    8/29/16 Waived
GRAHAM. Garrett - TE
    4/25/16 Signed
    8/30/16 Placed on injured reserve
    9/14/16 Waived
HANSON, Lars - T
    5/6/16 Signed
    9/3/16
             Waived
HARRIS, Shelby - DL
    1/25/17 Signed to future contract
HENDERSON, Carlos — WR
    5/26/17 Signed (draft choice)
    9/2/17 Placed on injured reserve
HENDERSON, De'Angelo - RB
    5/10/17 Signed (draft choice)
HEURTELOU, Calvin — NT
    5/6/16
             Signed
    8/29/16 Waived
HILLMAN, Bonnie - BB
    9/3/16
             Released
HOLLINS, Deon — OLB
    5/11/17 Signed
    9/2/17
             Waived
HUNT, Cameron — G
    5/11/17 Signed
    9/2/17
             Waived
IKARD, Gabe — OL
    10/26/17 Signed to practice squad
IOSIA, Iosia — DE
    12/28/16 Signed to practice squad
    1/2/17 Signed to future contract
    5/4/17
             Waived
JANOVICH, Andy - FB
    5/12/16 Signed (draft choice)
    12/2/16 Placed on injured reserve
JARRETT, Tyrique — NT
    5/11/17 Signed
    9/2/17
             Waived
    9/3/17
             Signed to practice squad
    9/10/17
             Signed to active roster
    9/16/17 Waived
    9/18/17 Signed to practice squad
JEFFERSON, Cameron — T
    12/8/15 Signed to practice squad
    2/10/16 Signed to future contract
    8/29/16 Waived
JONES, Joseph - LB
    11/7/17 Signed off of Seattle's practice squad
KELLY. Chad — QB
    5/10/17 Signed (draft choice)
    9/2/17
             Placed on Reserve/NFI
KEO, Shiloh — S
    12/9/15 Signed
             Designated reserve/suspended
    9/3/15
    9/17/16 Released from reserve/suspended
    9/21/16 Signed
    10/25/16 Released
```

KERR, Zach — DL 3/13/17 Signed KILGO, Darius - NT 5/13/15 Signed (draft choice) 11/25/16 Waived KOHT, Lars — DE 8/2/16 Signed 9/3/16 Waived KOUANDJIO, Cyrus — T 11/7/17 Signed KRAGEN. Kvle — ILB Signed 5/6/16 9/3/16 Waived 9/5/16 Signed to practice squad 9/13/16 Waived KREITER, Casey - SNP 4/7/16 Signed 12/16/16 Placed on injured reserve KRIEGER-COBLE, Henry — TE 5/6/16 Sianed 9/4/16 Signed to practice squad 12/23/16 Signed to active roster 7/29/17 Waived LANG, Cedrick — OL 1/27/17 Signed to future contract 9/2/17 Waived LANGLEY, Brendan — CB 5/12/17 Signed (draft choice) LEARY, Ron — G 3/10/17 Signed LEWIS-HARRIS, Chris - CB 6/14/17 Signed 9/2/17 Released LOWERY, B.J. - DB 1/4/16 Signed to future contract 9/3/16 Waived MASON, Danny — OLB 7/29/17 Signed 9/2/17 Waived MCKAY, Mekale — WR 1/11/17 Signed to future contract 5/4/17 Waived MCKENZIE. Isaiah — WR 5/8/17 Signed (draft choice) MELTON, Henry — DL 8/22/16 Signed 9/3/16 Released MOALA, David - NT 5/6/16 Signed 8/29/16 Waived MOUNT, Deiontrez — LB 8/29/17 Signed 9/2/17 Waived 9/3/17 Signed to practice squad 11/15/17 Signed to active roster MULLER. Chris - OL 6/6/17 Signed 7/27/17 Waived

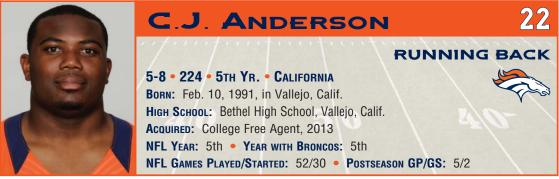
MURPHY, Ryan - S 11/3/15 Signed to practice squad 2/10/16 Signed to future contract 5/2/16 Waived 8/8/16 Signed 9/3/16 Waived 9/4/16 Signed to practice squad 9/22/16 Waived 11/9/16 Signed to practice squad 11/22/16 Waived MURRAY, Justin - T 5/6/16 Signed Waived 9/3/16 9/4/16 Signed to practice squad 1/2/17 Signed to future contract 9/2/17 Waived MYERS Jr., Robert - G 12/30/15 Signed 9/3/16 Waived NASH, Anthony - WR 5/11/17 Signed 9/2/17 Waived NEAL, Durron — WR 5/6/16 Signed 8/29/16 Waived NEARY, Aaron — G 5/6/16 Signed 9/3/16 Waived NELSON, Corey — ILB 10/21/17 Placed on injured reserve NELSON, Dontrell - CB 5/11/17 Signed 8/25/17 Waived NIXON, Taurean — CB 5/15/15 Signed (draft choice) 9/6/15 Signed to practice squad 1/19/16 Signed to active roster 9/3/16 Waived 9/4/16 Signed to practice squad 11/5/16 Signed (active roster) 11/21/16 Waived 11/23/16 Signed to practice squad 12/28/16 Signed to active roster 6/14/17 Waived NORMAN, Dwayne — OLB 5/6/16 Signed 9/3/16 Waived OSWEILER, Brock — QB 7/24/12 Signed (draft choice) 9/3/17 Signed OVERBAUGH. Jeff - LS Signed to future contract 1/2/17 5/4/17 Waived PARKER, Brian — TE 11/15/17 Signed to practice squad PATRICK, Tim - WR 10/19/17 Signed to practice squad 11/8/17 Waived 11/15/17 Signed to practice squad PEKO, Domata — DL 3/13/17 Signed

```
PEKO, Kyle — NT
    5/6/16
            Signed
    9/20/16 Waived
    9/22/16 Signed to practice squad
    12/28/16 Signed to active roster
    9/2/17 Waived
    9/3/17
             Signed
    9/9/17 Waived
    9/11/17 Signed to practice squad
    9/16/17 Signed to active roster
    10/21/17 Waived
    10/24/17 Signed to practice squad
PHILLIPS, John — TE
    7/28/16 Signed
    11/5/16 Released
PIERCE, Bernard — RB
    1/2/17 Signed to future contract
    8/21/17 Released
POSEY, DeVier - WR
    1/4/16 Signed to future contract
    8/29/16 Waived
RACITI, Travis — DL
    12/8/16 Signed to practice squad
    1/2/17
             Signed to future contract
    4/5/17
             Waived
RAY, Shane — OLB
    9/4/17
             Placed on injured reserve
    10/30/17 Activated from injured reserve
RAYMOND, Kalif — WR
    5/6/16 Signed
    9/3/16
             Waived
    9/6/16
             Signed to practice squad
    12/2/16 Signed to active roster
    9/2/17
             Waived
RICHARDSON, Bobby — DL
    2/24/17 Signed
    5/3/17 Waived
RIDLEY, Stevan - RB
    7/27/17 Signed
    9/2/17 Released
RIOS, Marcus — CB
    5/11/17 Signed
    9/2/17
             Waived
    9/3/17
             Signed to practice squad
ROBERTS, Kyle — T
    5/5/15
             Signed
    9/5/15
             Waived
    9/7/15
             Signed to practice squad
    2/10/16 Signed to future contract
    8/30/16 Waived
ROSS, Brandian — S
    4/18/16 Signed
    8/29/16 Released
RUBIN, Ahtyba — DL
    9/15/17 Signed
    10/17/17 Released
SAMBRAILO, Ty - OL
    9/1/17 Traded to Atlanta
SANCHEZ, Mark — QB
    3/11/16 Acquired via trade from NYJ
    9/3/16 Released
SANKEY, Darnell — LB
    7/26/16 Signed
    8/29/16 Waived
```

SCHEU, Steve	n — TF
	Signed to practice squad
1/2/17	Signed to future contract
9/2/17	Waived
SCHOFIELD, N	lichael — OL
9/2/17	Waived
SHANNON, Fra	ank — ILB
5/6/16	Signed
8/29/16	Waived
SHARP, Hunte	
1/2/17	Signed to practice squad Signed to future contract
9/2/17	Waived
9/3/17	Signed to practice squad
	Signed to active roster
10/30/17	
11/1/17	
SLOTER, Kyle	— QB
5/11/17	Signed
9/2/17	Waived
SNYDER, Kevi	
	Signed to practice squad
1/2/17	Signed to future contract
9/2/17	Waived
	Signed to practice squad Signed to active roster
10/30/17	
SOTO, Shakir	
5/11/17	Signed
9/2/17	Waived
STEWART, Ori	on — S
5/11/17	Signed
0/0/17	Waived
9/2/17	
SULLEYMAN,	Sadat — OLB
<b>SULLEYMAN</b> , 5/6/16	<b>Sadat — OLB</b> Signed
<b>SULLEYMAN</b> , 5/6/16 9/3/16	<b>Sadat — OLB</b> Signed Waived
SULLEYMAN, 5/6/16 9/3/16 THOMAS, Dym	Sadat — OLB Signed Waived Ionte — S
SULLEYMAN, 5/6/16 9/3/16 THOMAS, Dym 5/11/17	Sadat — OLB Signed Waived Ionte — S Signed
SULLEYMAN, 5/6/16 9/3/16 THOMAS, Dyn 5/11/17 9/2/17	Sadat — OLB Signed Waived nonte — S Signed Waived
SULLEYMAN, 5/6/16 9/3/16 THOMAS, Dyn 5/11/17 9/2/17	Sadat — OLB Signed Waived nonte — S Signed Waived Signed to practice squad
SULLEYMAN, 5/6/16 9/3/16 THOMAS, Dym 5/11/17 9/2/17 9/3/17	Sadat — OLB Signed Waived nonte — S Signed Waived Signed to practice squad
SULLEYMAN, 5/6/16 9/3/16 THOMAS, Dym 5/11/17 9/2/17 9/3/17 THOMSPON, J 9/3/16	Sadat — OLB Signed Waived nonte — S Signed Waived Signed to practice squad uwan — RB
SULLEYMAN, 5/6/16 9/3/16 THOMAS, Dym 5/11/17 9/2/17 9/3/17 THOMSPON, J 9/3/16 9/4/16 10/30/16	Sadat — OLB Signed Waived nonte — S Signed Waived Signed to practice squad uwan — RB Waived Signed to practice squad Signed to practice squad Signed
SULLEYMAN, 5/6/16 9/3/16 THOMAS, Dym 5/11/17 9/2/17 9/3/17 THOMSPON, J 9/3/16 9/4/16 10/30/16 9/2/17	Sadat — OLB Signed Waived nonte — S Signed Waived Signed to practice squad uwan — RB Waived Signed to practice squad Signed Waived Waived
SULLEYMAN, 5/6/16 9/3/16 THOMAS, Dym 5/11/17 9/2/17 9/3/17 THOMSPON, J 9/3/16 9/4/16 10/30/16 9/2/17 TIDWELL, Joh	Sadat — OLB Signed Waived nonte — S Signed Waived Signed to practice squad uwan — RB Waived Signed to practice squad Signed Waived m — CB
SULLEYMAN, 5/6/16 9/3/16 THOMAS, Dyn 5/11/17 9/2/17 9/3/17 THOMSPON, J 9/3/16 9/4/16 10/30/16 9/2/17 TIDWELL, Joh 5/6/16	Sadat — OLB Signed Waived Nonte — S Signed Waived Signed to practice squad uwan — RB Waived Signed to practice squad Signed Waived n — CB Signed
SULLEYMAN, 5/6/16 9/3/16 THOMAS, Dyn 5/11/17 9/2/17 9/3/17 THOMSPON, J 9/3/16 9/4/16 10/30/16 9/2/17 TIDWELL, Joh 5/6/16 9/3/16	Sadat — OLB Signed Waived signed Waived Signed to practice squad uwan — RB Waived Signed to practice squad Signed to practice squad Signed Waived m — CB Signed Waived
SULLEYMAN, 5/6/16 9/3/16 THOMAS, Dym 5/11/17 9/2/17 9/3/17 THOMSPON, J 9/3/16 9/4/16 10/30/16 9/2/17 TIDWELL, Joh 5/6/16 9/3/16 TRAYLOR, Aus	Sadat — OLB Signed Waived Nonte — S Signed Waived Signed to practice squad uwan — RB Waived Signed to practice squad Signed Waived Maived n — CB Signed Waived th — TE
SULLEYMAN, 5/6/16 9/3/16 THOMAS, Dym 5/11/17 9/2/17 9/3/17 THOMSPON, J 9/3/16 9/4/16 10/30/16 9/2/17 TIDWELL, Joh 5/6/16 9/3/16 TRAYLOR, Aus	Sadat — OLB Signed Waived signed Waived Signed to practice squad uwan — RB Waived Signed to practice squad Signed Waived n — CB Signed Waived signed Waived signed Waived signed Waived signed Waived Signed Waived Signed Waived Signed Waived Signed Waived Signed Waived Signed Signed Waived Signed Signed Waived Signed Signed Signed Waived Signed Si
SULLEYMAN, 5/6/16 9/3/16 THOMAS, Dyn 5/11/17 9/2/17 9/3/17 THOMSPON, J 9/3/16 9/4/16 10/30/16 9/2/17 TIDWELL, Joh 5/6/16 9/3/16 TRAYLOR, Aus 12/20/16	Sadat — OLB Signed Waived Nonte — S Signed Waived Signed to practice squad uwan — RB Waived Signed to practice squad Signed Waived Maived n — CB Signed Waived th — TE
SULLEYMAN, 5/6/16 9/3/16 THOMAS, Dyn 5/11/17 9/2/17 9/3/17 THOMSPON, J 9/3/16 9/4/16 10/30/16 9/2/17 TIDWELL, Joh 5/6/16 TRAYLOR, Aus 12/20/16 1/2/17	Sadat — OLB Signed Waived signed Waived Signed to practice squad uwan — RB Waived Signed to practice squad Signed Waived n — CB Signed Waived signed Signed Waived signed Signed Waived signed Signed Signed Waived Signed Si
SULLEYMAN, 5/6/16 9/3/16 THOMAS, Dyn 5/11/17 9/2/17 9/3/17 THOMSPON, J 9/3/16 9/4/16 10/30/16 9/2/17 TIDWELL, Joh 5/6/16 TRAYLOR, Aus 12/20/16 1/2/17 9/2/17 9/2/17	Sadat — OLB Signed Waived signed Waived Signed to practice squad uwan — RB Waived Signed to practice squad Signed to practice squad Signed Waived m — CB Signed Waived signed to practice squad Signed to future contract Waived
SULLEYMAN, 5/6/16 9/3/16 THOMAS, Dyn 5/11/17 9/2/17 9/3/17 THOMSPON, J 9/3/16 9/4/16 10/30/16 9/2/17 TIDWELL, Joh 5/6/16 9/3/16 TRAYLOR, Aus 12/20/16 1/2/17 9/3/17 11/18/17 TURNER, Billy	Sadat — OLB Signed Waived soute — S Signed Waived Signed to practice squad uwan — RB Waived Signed to practice squad Signed Waived m — CB Signed Waived signed to practice squad Signed to practice squad Signed to practice squad Signed to future contract Waived Signed to practice squad Signed to active roster — G
SULLEYMAN, 5/6/16 9/3/16 THOMAS, Dym 5/11/17 9/2/17 9/3/17 THOMSPON, J 9/3/16 9/4/16 10/30/16 9/2/17 TIDWELL, Joh 5/6/16 9/3/16 TRAYLOR, Aus 12/20/16 1/2/17 9/3/17 11/18/17 TURNER, Billy 10/17/16	Sadat — OLB Signed Waived Nonte — S Signed Waived Signed to practice squad uwan — RB Waived Signed to practice squad Signed Waived n — CB Signed Waived tin — TE Signed to practice squad Signed to future contract Waived Signed to practice squad Signed to prac
SULLEYMAN, 5/6/16 9/3/16 THOMAS, Dyn 5/11/17 9/2/17 9/3/17 THOMSPON, J 9/3/16 9/4/16 10/30/16 9/2/17 TIDWELL, Joh 5/6/16 9/3/16 TRAYLOR, Aus 12/20/16 1/2/17 9/3/17 11/18/17 TURNER, Billy 10/17/16 10/17/17	Sadat — OLB Signed Waived signed – S Signed to practice squad waved Signed to practice squad waved Signed to practice squad Signed Waived m — CB Signed Waived signed to practice squad Signed to practice squad S
SULLEYMAN, 5/6/16 9/3/16 THOMAS, Dym 5/11/17 9/2/17 9/3/17 THOMSPON, J 9/3/16 9/4/16 10/30/16 9/2/17 TIDWELL, Joh 5/6/16 9/3/16 TRAYLOR, Aus 12/20/16 1/2/17 9/2/17 9/3/17 11/18/17 TURNER, Billy 10/17/16 10/17/17 WARD, T.J	Sadat — OLB Signed Waived waived Signed to practice squad waved Signed to practice squad waved Signed to practice squad Signed Waived m — CB Signed Waived tim — TE Signed to practice squad Signed to future contract Waived Signed to practice squad Signed to practice squad Signed to practice squad Signed to practice squad Signed to active roster — G Claimed off waivers (Bal.) Placed on injured reserve - S
SULLEYMAN, 5/6/16 9/3/16 THOMAS, Dym 5/11/17 9/2/17 9/3/17 THOMSPON, J 9/3/16 9/4/16 10/30/16 9/2/17 TIDWELL, Joh 5/6/16 9/3/16 TRAYLOR, Aus 12/20/16 1/2/17 9/3/17 11/18/17 TURNER, Billy 10/17/16 10/17/17 WARD, T.J 9/2/17	Sadat — OLB Signed Waived waived Signed to practice squad waved Signed to practice squad waved Signed to practice squad Signed to practice squad Signed Waived m — CB Signed Waived tin — TE Signed to practice squad Signed to future contract Waived Signed to practice squad Signed to active roster — G Claimed off waivers (Bal.) Placed on injured reserve -S Released
SULLEYMAN, 5/6/16 9/3/16 THOMAS, Dym 5/11/17 9/2/17 9/3/17 THOMSPON, J 9/3/16 9/4/16 10/30/16 9/2/17 TIDWELL, Joh 5/6/16 9/3/16 TRAYLOR, Aus 12/20/16 1/2/17 9/3/17 11/18/17 TURNER, Billy 10/17/16 10/17/17 WARD, T.J. — 9/2/17 WARE, DEMar	Sadat — OLB Signed Waived waived Signed to practice squad waved Signed to practice squad signed to practice squad Signed to practice squad Signed Waived m — CB Signed Waived tin — TE Signed to practice squad Signed to active roster — G Claimed off waivers (Bal.) Placed on injured reserve -S Released cus — OLB
SULLEYMAN, 5/6/16 9/3/16 THOMAS, Dym 5/11/17 9/2/17 9/3/17 THOMSPON, J 9/3/16 9/4/16 10/30/16 9/2/17 TIDWELL, Joh 5/6/16 9/3/16 TRAYLOR, Aus 12/20/16 1/2/17 9/3/17 11/18/17 TURNER, Billy 10/17/16 10/17/17 WARD, T.J 9/2/17	Sadat — OLB Signed Waived waived Signed to practice squad waved Signed to practice squad signed to practice squad Signed to practice squad Signed Waived m — CB Signed Waived tin — TE Signed to practice squad Signed to niture contract Waived Signed to practice squad Signed to practice squad Signed to niture contract Waived Signed to practice squad Signed to
SULLEYMAN, 5/6/16 9/3/16 THOMAS, Dym 5/11/17 9/2/17 9/3/17 THOMSPON, J 9/3/16 9/4/16 10/30/16 9/2/17 TIDWELL, Joh 5/6/16 9/3/16 TRAYLOR, Aus 12/20/16 1/2/17 9/3/17 11/18/17 TURNER, Billy 10/17/16 10/17/17 WARD, T.J. — 9/2/17 WARE, DeMar 12/28/16	Sadat — OLB Signed Waived waived Signed to practice squad waved Signed to practice squad signed to practice squad Signed to practice squad Signed Waived m — CB Signed Waived tin — TE Signed to practice squad Signed to niture contract Waived Signed to practice squad Signed to practice squad Signed to niture contract Waived Signed to practice squad Signed to
SULLEYMAN, 5/6/16 9/3/16 THOMAS, Dym 5/11/17 9/2/17 9/3/17 THOMSPON, J 9/3/16 9/4/16 10/30/16 9/2/17 TIDWELL, Joh 5/6/16 9/3/16 TRAYLOR, Aus 12/20/16 1/2/17 9/2/17 9/2/17 9/3/17 TURNER, Billy 10/17/16 10/17/17 WARD, T.J. — 9/2/17 WARE, DeMar 12/28/16 WATSON, Mer	Sadat — OLB Signed Waived waived Signed to practice squad waved Signed to practice squad waved Signed to practice squad Signed to practice squad Signed Waived m — CB Signed Waived tim — TE Signed to practice squad Signed to active roster — G Claimed off waivers (Bal.) Placed on injured reserve to the

```
WEBSTER, Kayvon — CB
    12/28/16 Placed on injured reserve
WEEMS, Darion - T
    1/12/16 Signed to future contract
    10/17/16 Waived
WILKINSON, Elijah — OL
    5/11/17 Signed
    9/2/17
             Waived
    9/3/17
             Signed to practice squad
    10/21/17 Signed to active roster
WILLIAMS. Jonathan - RB
    9/6/17
             Signed to practice squad
WILLIAMS, Stanley - RB
    8/21/17 Claimed off waivers (Cin.)
    9/2/17
             Waived
WINN, Billy — DE
    5/3/17
              Signed
    8/12/17 Placed on injured reserve
YARBROUGH, Eddie — OLB
    5/6/16
             Signed
    9/3/16
             Waived
```





# ANDERSON AT A GLANCE:

• A fifth-year player who appeared in 52 regular-season games (30 starts) and five postseason contests (2 starts) for the Broncos during the last four years after making the team as a college free agent in 2013.



• Recorded 587 carries for 2,617 yards (4.5 avg.) with 19 touchdowns in addition to catching 90 passes for 746 yards (8.3 avg.) with four touchdowns during his first five NFL seasons.

• Posted 110 carries for 437 yards (4.0 avg.) with four touchdowns and 16 catches for 128 yards (8.0 avg.) with one touchdown in seven games in 2016 before being placed on injured reserve.

• Rushed for 720 yards on 152 carries (4.7 avg.) with five touchdowns in addition to catching 25 passes for 183 yards (7.3 avg.) in the 2015 regular season.

• Led all NFL players with 234 rushing yards during the 2015 postseason, including 90 yards and a touchdown in Denver's Super Bowl 50 win against the Carolina Panthers to represent the third-highest rushing total by an undrafted running back in Super Bowl history.

• Selected as AFC Offensive Player of the Week (vs. New England, 11/19/15) after winning the game in overtime on a career-long 48-yard run and finishing with 15 carries for 113 yards (7.5 avg.) with two touchdowns.

• Emerged as a starter for the Broncos midway through the 2014 season and totaled 179 carries for 849 yards (4.7 avg.) with eight rushing touchdowns to become just the fifth undrafted running back in NFL history to make the Pro Bowl.

• Finished the 2014 season with 10 total touchdowns (8 rush, 2 rec.), marking the most by an undrafted Broncos running back in a single season.

• Led the NFL with seven rushing touchdowns in December 2014 to tie for the third-most rushing scores by an undrafted player in a single month in NFL history.

• Posted the top two rushing performances by an undrafted player in team history in back-toback weeks in 2014 (167 and 168 yds., Weeks 11 and 12).

• Totaled two games with three rushing touchdowns in 2014, becoming only the second player in team annals (Terrell Davis, 3-1998) with multiple games in a season posting at least three rushing scores.

• Finished his rookie season in 2013 with seven carries for 38 yards (5.4 avg.) while contributing in 22 offensive plays and 36 special-teams snaps for Denver.

• Saw action in all 25 games in two seasons at the University of California-Berkley and rushed for 1,135 yards and 12 touchdowns on 198 carries (5.7 avg.) after transferring from Laney College.

• Entered the NFL with Denver as a college free agent on May 1, 2013.

**CAREER TRANSACTIONS:** Signed by Denver as a college free agent 5/1/13.



ANDERSON ONE OF SIX	UNDRAFTED	PRO BOWL RUNNING BACKS
UNDRAFTED RUNNING	BACKS TO MAKE TH	E PRO BOWL, NFL HISTORY
Player	Team	Season(s)
John Settle	Atlanta	1988
Priest Holmes	Kansas City	2001-03
Willie Parker	Pittsburgh	2006-07
Arian Foster	Houston	2010-12, '14
C.J. Anderson	Denver	2014
Chris Ivory	Jacksonville	2016

# Denver 🧞 Broncos

ANDERSON HAS SUPER BOWL TO REMEMBER								
	<u>Most Rushing ya</u>	RDS BY AN UNDRAFTED	PLAYER	IN THE SU	IPER BOW	' <u>L</u>		
	Player	Opponent (Date)	Att.	Yds.	Avg.	TD		
1.	Dominic Rhodes, Ind.	vs. Chicago (2/4/07)	21	113	5.4	1		
2.	Willie Parker, Pit.	vs. Seattle (2/5/06)	10	93	9.3	1		
3.	C.J. Anderson, Den.	vs. Carolina (2/7/16)	23	90	3.9	1		
4.	Willie Parker, Pit.	vs. Arizona (2/1/09)	19	53	2.8	0		
5.	Steve Young, S.F.	vs. San Diego (1/29/95)	5	49	9.8	0		
	2. <b>3.</b> 4.	MOST RUSHING YA	MOST RUSHING YARDS BY AN UNDRAFTEDPlayerOpponent (Date)1. Dominic Rhodes, Ind.vs. Chicago (2/4/07)2. Willie Parker, Pit.vs. Seattle (2/5/06)3. C.J. Anderson, Den.vs. Carolina (2/7/16)4. Willie Parker, Pit.vs. Arizona (2/1/09)	MOST RUSHING YARDS BY AN UNDRAFTED PLAYERPlayerOpponent (Date)Att.1. Dominic Rhodes, Ind.vs. Chicago (2/4/07)212. Willie Parker, Pit.vs. Seattle (2/5/06)103. C.J. Anderson, Den.vs. Carolina (2/7/16)234. Willie Parker, Pit.vs. Arizona (2/1/09)19	Player         Opponent (Date)         Att.         Yds.           1.         Dominic Rhodes, Ind.         vs. Chicago (2/4/07)         21         113           2.         Willie Parker, Pit.         vs. Seattle (2/5/06)         10         93           3.         C.J. Anderson, Den.         vs. Carolina (2/7/16)         23         90           4.         Willie Parker, Pit.         vs. Arizona (2/1/09)         19         53	MOST RUSHING YARDS BY AN UNDRAFTED PLAYER IN THE SUPER BOW           Player         Opponent (Date)         Att.         Yds.         Avg.           1.         Dominic Rhodes, Ind.         vs. Chicago (2/4/07)         21         113         5.4           2.         Willie Parker, Pit.         vs. Seattle (2/5/06)         10         93         9.3           3.         C.J. Anderson, Den.         vs. Carolina (2/7/16)         23         90         3.9           4.         Willie Parker, Pit.         vs. Arizona (2/1/09)         19         53         2.8		

**2017:** Anderson rushed 20 times for 81 yards (4.1 avg.) in addition to catching one pass for seven yards vs. LAC (9/11)... Recorded his sixth career 100-yard rushing game with 118 yards and one touchdown on 25 attempts (4.7 avg.) in addition to catching three passes for 36 yards (12.0 avg.) with one touchdown vs. Dal. (9/17)... Rushed eight times for 36 yards (4.5 avg.) and caught two passes for seven yards (3.5 avg.) at Buf. (9/24)... Carried 20 times for 95 yards (4.8 avg.) and caught four passes for 17 yards vs. Oak. (10/1)... Gained 17 yards on nine carries vs. NYG (10/15)... Rushed 10 times for 44 yards (4.4 avg.) and caught one pass for 17 yards at LAC (10/22)... Carried 15 times for 78 yards (5.2 avg.) and caught one pass for seven yards at K.C. (10/30)... Rushed nine times for 13 yards at Phi. (11/5)... Carried 10 times for 54 yards (5.4 avg.) and caught one pass at N.E. (11/12).

**2016:** Anderson posted 110 carries for 437 yards (4.0 avg.) with four touchdowns and 16 catches for 128 yards (8.0 avg.) with one touchdown in seven games in 2016 before being placed on injured reserve... Carried 20 times for 92 yards (4.6 avg.) with one touchdown and added four catches for 47 yards (11.8 avg.) with one touchdown vs. Car. (9/8)... Rushed 20 times for 74 yards (3.7 avg.) with one touchdown and caught three passes for 19 yards (6.3 avg.) vs. Ind. (9/18)... Produced his fifth career 100-yard rushing game, totaling 107 yards with one touchdown on 16 carries (6.7 avg.) vs. Hou. (10/24)... Placed on injured reserve (knee) on Oct. 29.

**2015:** Anderson appeared in 15 games (6 starts) in the regular season, finishing second on the team with 720 yards on 152 carries (4.7 avg.) with five touchdowns in addition to catching 25 passes for 183 yards (7.3 avg.)... Carried 54 times for 234 yards (4.3 avg.) with two touchdowns and made nine catches for 39 yards (4.3 avg.) in Denver's three postseason contests... Posted the third 100-yard rushing performance of his career (14-101-7.2 avg.) and scored on a career-long 28-yard run vs. G.B. (11/1)... Recorded just the fourth overtime touchdown in team history on a career-long 48-yard run and finished with 15 carries for 113 yards (7.5 avg.) with two touchdowns vs. N.E. (11/29)... Named AFC Offensive Player of the Week for his efforts vs. N.E.... Rushed 15 times for 72 yards (4.8 avg.) with a 1-yard touchdown and caught two passes for 11 yards (5.5 avg.) in Denver's AFC Divisional Playoff Game vs. Pit. (1/17)... Carried the ball 16 times for 72 yards (4.5 avg.) and caught three passes for 18 yards (6.0 avg.) in Denver's AFC Championship Game vs. N.E. (1/24)... Rushed 23 times for 90 yards (3.9 avg.) with one touchdown in Denver's Super Bowl 50 victory vs. Car. (2/7) to represent the third-highest rushing total by an undrafted running back in Super Bowl history.

**2014:** Anderson started 7-of-15 regular-season games played for the Broncos and totaled 849 yards on 179 rushes (4.7 avg.) with eight touchdowns in addition to catching 34 passes for 324 yards (9.5 avg.) with two scores... Selected to his first Pro Bowl to become just the fifth undrafted running back in NFL history to receive that honor... Finished the regular season with 10 total touchdowns (8 rush, 2 rec.) to represent the most by an undrafted Broncos running back in a single season... Racked up 163 yards from scrimmage (90 rush, 73 rec.) at Oak (11/9) after relieving injured starter Ronnie Hillman... Made his first career start at Stl. (11/16)... Posted the top two rushing performances by an undrafted player in team history in back-to-back weeks (167 vs. Mia. (11/23) and 168 yards at K.C. (11/30))... Earned FedEx Ground Player of the Week honors for his performance against the Chiefs... Led all NFL players with 709 total yards (472 rush, 237 rec.) in November, good for third in franchise history for yards from scrimmage in a single month... Paced the NFL with seven rushing touchdowns in December to tie for the third-most rushing scores by an undrafted player in a single month in NFL history... Tallied a career-high three rushing touchdowns vs. Buf. (12/7) and Oak. (12/28) to tie for third most in a game in club history... Named AFC Offensive Player of the Week for his three-touchdown performance against the Raiders.

**2013:** Anderson, who entered the NFL with Denver as a college free agent on May 1, appeared in five regular-season games, finishing his rookie season with 38 yards rushing on seven carries (5.4 avg.)... Missed the final three preseason games and the first seven contests of the regular season with a knee injury sustained during training camp... Made his NFL debut vs. Was. (10/27)... Rushed twice for nine yards (4.5 avg.) and caught his first career pass for 14 yards in Super Bowl XLVIII vs. Sea. (2/2).

	AND	ERSON: UNDRA		O STAF	RTER	
<u>Most f</u>	RUSHING YARDS	BY AN UNDRAFTED PL	AYER, SIN	GLE GAME,	BRONCO	S HISTORY
	Player	<b>Opponent (Date)</b>	Att.	Yds.	Avg.	TD
1.	C.J. Anderson	at K.C. (11/30/14)	32	168	5.3	0
2.	C.J. Anderson	vs. Mia. (11/23/14)	27	167	6.2	1
3.	Selvin Young	vs. K.C. (12/9/07)	17	156	9.2	0
4.	Mike Bell	vs. Ind. (10/29/06)	15	136	9.1	2
5.	C.J. Anderson	vs. Dal. (9/17/17)	25	118	4.7	1



ANDERSON OVER 400 YAF	RDS FOR FO	JRTH CONSECUTIVE SEASON
MOST CONSECUTIVE SEASON	IS WITH 400 RUSH	ING YARDS, BRONCOS HISTORY
Player	Seasons	No.
1. Floyd Little Sammy Winder	1968-73 1983-88	6 6
3. C.J. Anderson	2014-17	4
Terrell Davis	1995-98	4

**COLLEGE:** Anderson appeared in all 25 games (2 starts) in two seasons at the University of California-Berkley after transferring from Laney College... Rushed for 1,135 yards and 12 touchdowns on 198 carries (5.7 avg.) for the Golden Bears and added 22 receptions for 350 yards and two scores... Totaled 126 rushes for 790 yards (6.3 avg.) and four touchdowns as a senior while topping the 100-yard mark on three occasions... Earned first-team All-America honors and led the NorCal Conference in rushing during his final season at Laney College in 2010, racking up 1,644 yards and 13 touchdowns on 206 attempts (8.0 avg.).

**PERSONAL:** Anderson attended Bethel High School in Vallejo, Calif., where he rushed for nearly 4,000 yards during his prep career and led his team to four consecutive playoff appearances... Majored in interdisciplinary studies at Cal... Cortrelle Javon Anderson was born on Feb. 10, 1991.

#### ANDERSON'S REGULAR SEASON RECORD

				RU	SHIN	G			RECE	IVING				SCORING				
Year Club	G	S	No.	Yds.	Avg.	LG	TD	No.	Yds.	Avg.	LG	TD	TD	TDr	TDp	TDrt	2pt P	Yts.
2013 Denver	5	0	7	38	5.4	11	0	0	0	0.0	—	0	0	0	Ō	0	0	0
2014 Denver	15	7	179	849	4.7	27	8	34	324	9.5	51t	2	10	8	2	0	0	60
2015 Denver	15	6	152	720	4.7	48t	5	25	183	7.3	27	0	5	5	0	0	0	30
2016 Denver	7	7	110	437	4.0	28	4	16	128	8.0	25t	1	5	4	1	0	0	30
2017 Denver	10	10	139	573	4.1	40	2	15	111	7.4	17	1	3	2	1	0	0	18
CAREER TOTALS	52	30	587	2,617	4.5	<b>48</b> t	19	90	746	8.3	51t	4	23	19	4	0	01	38
ADDITIONAL STA	ATISTIC	CS: Mi	scellane	eous tad	ckles –	- 20	14 (1)	. 2015	(5). TC	TAL (	6).							

ADDITIONAL STATISTICS: MISCENATIEOUS TACKIES — 2014 (1), 2015 (5), 101AL (6).

ANDERSON'S POSTSEASON RECORD																		
RUSHING RECEIVING SCORING																		
Year Club	G	S	No.	Yds.	Avg.	LG	TD	No.	Yds.	Avg.	LG	TD	TD	TDr	TDp	TDrt	2pt	Pts.
2013 Denver	1	0	2	9	4.5	6	0	1	14	14.0	14	0	0	0	Ò	0	0	0
2014 Denver	1	1	18	80	4.4	22	0	6	29	4.8	15	0	0	0	0	0	0	0
2015 Denver	3	1	54	234	4.3	34	2	9	39	4.3	8	0	2	2	0	0	0	12
CAREER TOTALS	5	2	74	323	4.4	34	2	16	82	5.1	15	Ó	2	2	Ó	Ó	Ó	12
ANDERSON'S SINGLE GAME HIGHS																		

(Postseason in parentheses)

**Rushes** — 32 at Kansas City, 11/30/14 (23 vs. Carolina, 2/7/16). **Rushing yards** — 168 at Kansas City, 11/30/14 (90 vs. Carolina, 2/7/16). **Longest rush** — 48t vs. New England, 11/29/15 (34, twice, last vs. Carolina, 2/7/16). **Rushing touchdowns** — 3, twice, last vs. Oakland, 12/28/14 (1, twice, last vs. Carolina, 2/7/16). **Receptions** — 8, twice, last at Cincinnati, 12/22/14 (6 vs. Indianapolis, 1/11/15). **Receiving yards** — 86 at St. Louis, 11/16/14 (29 vs. Indianapolis, 1/11/15). **Longest reception** — 51t at Oakland, 11/2/14 (15 vs. Indianapolis, 1/11/15). **Receiving touchdowns** — 1, four times, last vs. Dallas, 9/17/17 (none). **Rushing yards** in one **quarter** — 71 (3rd) vs. Miami, 11/23/14 (36, twice, last vs. Carolina, 2/7/16). **Rushing yards** in one half — 114 (2nd) vs. Miami, 11/23/14 (66 (1st) vs. Indianapolis, 1/11/15). **Total yards** — 195 (167 rush, 28 rec.) vs. Miami, 11/23/14 (109 (80 rush., 29 rec.) vs. Indianapolis, 1/11/15). **Total touchdowns** — 3, twice, last vs. Oakland, 12/28/14 (1, twice, last vs. Carolina, 2/7/16).

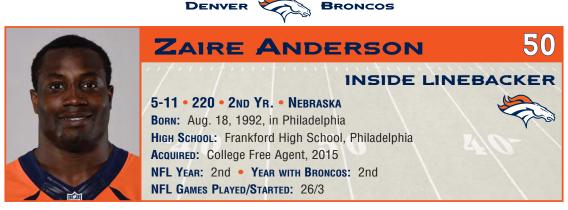
#### ANDERSON'S 100 YARD RUSHING GAMES (6)

\*denotes win (Anderson's teams are 5-0 when he records 100 or more yards rushing in a game.)

							′
Date	Opponent	No.	Yds.	Avg.	LG	TD	
11/23/14	vs. Miami*	27	167	6.2	26	1	
11/30/14	at Kansas City*	32	168	5.3	20	0	
11/1/15	vs. Green Bay*	14	105	7.2	28t	1	
11/29/15	vs. New England*	15	113	7.5	48t	2	
10/24/16	vs. Houston*	16	107	6.7	19	1	
9/17/17	vs. Dallas*	25	118	4.7	28	1	

#### C.J. ANDERSON'S 2017 GAME-BY-GAME

					(Vict	ories as	teriske	d)						
2017 D	ENVER (3-7)			RU	SHIN	IG			REC	EIVI	NG		SCOR	NG
Date	Opponent	P/S	No.	Yds.	Avg.	LG	TD	No.	Yds.	Avg.	LG	TD	2pt.	Pts.
Sep 11	vs. LA Chargers*	S	20	81	4.1	18	0	1	7	7.0	7	0	0	0
Sep 17	vs. Dallas*	S	25	118	4.7	28	1	3	36	12.0	16t	1	0	12
Sep 24	at Buffalo	S	8	36	4.5	32	0	2	7	3.5	5	0	0	0
Oct 1	vs. Oakland*	S	20	95	4.8	40	0	4	17	4.3	8	0	0	0
Oct 15	vs. New York Giar	nts S	9	17	1.9	6	0	0	0	_		0	0	0
Oct 22	at LA Chargers	S	10	44	4.4	11	0	1	17	17.0	17	0	0	0
Oct 30	at Kansas Čity	S	15	78	5.2	12	0	1	7	7.0	7	0	0	0
Nov 5	at Philadelphia	S	9	134	1.4	4	0	0	0	—	_	0	0	0
Nov 12	vs. New England	S	10	54	5.4	21	0	1	1	1.0	1	0	0	0
Nov 19			13	37	2.8	7	1	2	19	9.5	13	0	0	6
Season 1	<b>Fotals</b>	10/10	139	573	4.1	40	2	15	111	7.4	17	1	0	18



## ANDERSON AT A GLANCE:

• A second-year linebacker from the University of Nebraska who appeared in 26 games (3 starts) in 2016-17 after spending his entire rookie season competing on Denver's practice squad.

• Started 18-of-28 games in three seasons at Nebraska, registering 159 tackles (77 solo), five sacks (38 yds.), six passes defensed, three forced fumbles and two fumble recoveries.

• Entered the NFL with Denver as a college free agent on May 2, 2015.

**<u>CAREER TRANSACTIONS</u>**: Signed by Denver as a college free agent 5/2/15; Waived by Denver 9/5/15; Signed by Denver (practice squad) 9/7/15; Signed by Denver to a future contract 2/10/16.

**2017:** Anderson played on special teams vs. LAC (9/11) and vs. Dal. (9/17)... Saw action on defense and special teams at Buf. (9/24)... Tallied two special-teams tackles vs. Oak. (10/1)... Played special teams vs. NYG (10/15)... Notched four solo tackles at LAC (10/22)... Started and made three tackles (1 solo) at K.C. (10/30)... Posted five tackles (4 solo) at Phi. (11/5)... Saw action on defense and special teams at N.E. (11/12)... Played on special teams vs. Cin. (11/19).

**2016:** Anderson played all 16 games (1 start), totaling seven tackles (4 solo) on defense to go along with seven tackles and one forced fumble on special teams... Made his NFL debut vs. Car. (9/8)... Forced a fumble on punt coverage and added one special-teams stop at Cin. (9/25)... Notched one solo tackle and one special-teams stop vs. Atl. (10/9)... Tallied two special-teams tackles vs. S.D. (10/30)... Played 27 defensive snaps and recorded a personal-best five tackles (3 solo) at Ten. (12/11)... Made his first career start vs. Oak. (1/1) before leaving the game with a neck injury.

**2015:** Anderson entered the NFL with Denver as a college free agent on May 2... Spent the entire 2015 season competing on Denver's practice squad after seeing action in all four preseason games.

**COLLEGE:** Anderson started 18-of-28 games in three seasons at the University of Nebraska after beginning his career at Riverside (Calif.) City College... Registered 159 tackles (77 solo), five sacks (38 yds.), six passes defensed three forced fumbles and two fumble recoveries... Led the Cornhuskers with 103 tackles (48 solo) in addition to recording two sacks (16 yds.), five passes defensed, three forced fumbles and two fumble recoveries as a senior, earning honorable-mention All-Big Ten Conference honors... Played 12 games (5 starts) as a junior, totaling 52 tackles (28 solo), three sacks (22 yds.) and one pass defensed... Recorded 95 tackles, 6.5 sacks and two passes defensed in 2011 at Riverside CC... Named a JC Gridwire All-American and the National Division East Conference Defensive Player of the Year in 2010 after finishing the year with 92 tackles, 17 tackles for a loss and nine sacks.

**PERSONAL:** Anderson played prep ball at Frankford High School in Philadelphia, where he was named a first-team All-Philadelphia Public selection his senior season... Earned his degree in child, youth and family sciences in 2014 and played his senior season as a graduate student at Nebraska... Zaire Anderson was born on Aug. 18, 1992, in Philadelphia.

ANDERSON'S REGULAR SEASON RECORD														
Year Club	G	S	UT	Α	TT	S-Yds.	I-Yds.	PD	FF	FR	TD-Int.	TD-FR	S	Pts.
2015 Denver					PF	RACTICE SO	QUAD							
2016 Denver	16	1	4	3	7	0-0	0-0	0	0	0	0	0	0	0
2017 Denver	10	2	9	3	12	0-0	0-0	0	0	0	0	0	0	0
CAREER TOTALS	26	3	13	6	19	0-0	0-0	Ō	Ō	Ō	Ō	Ō	Ō	Ō
		~			~				<u> </u>			~ · ~ · · · · · · · · · · · · · · · · ·		(1)

ADDITIONAL STATISTICS: Special-teams tackles — 2016 (7), 2017 (2), TOTAL (9). Special-teams FF — 2016 (1), TOTAL (1).



	ZAIRE ANDERSON'S 2017 GAME-BY-GAME													
				(Victo	ries aster	isked)								
2017 D	2017 DENVER (3-7) TACKLES													
Date	Opponent	P/S	UT	Α	TT	S-Yds.	I-Yds.	PD	FF	FR				
Sep 11	vs. LA Chargers*	P	0	0	0	0-0	0-0	0	0	0				
Sep 17	vs. Dallas*	Р	0	0	0	0-0	0-0	0	0	0				
Sep 24	at Buffalo	Р	0	0	0	0-0	0-0	0	0	0				
Oct 1	vs. Oakland*	Р	0	0	0	0-0	0-0	0	0	0				
Oct 15	vs. New York Giants	Р	0	0	0	0-0	0-0	0	0	0				
Oct 22	at LA Chargers	Р	4	0	4	0-0	0-0	0	0	0				
Oct 30	at Kansas Čity	S	1	2	3	0-0	0-0	0	0	0				
Nov 5	at Philadelphía	S	4	1	5	0-0	0-0	0	0	0				
Nov 12	vs. New England	Р	0	0	0	0-0	0-0	0	0	0				
Nov 19	vs. Cincinnati	Р	0	0	0	0-0	0-0	0	0	0				
Season 1	Fotals	10/2	9	3	12	0-0	0-0	0	0	0				





#### **BARBRE AT A GLANCE:**

• A 10th-year offensive lineman who has appeared in 86 career regular-season games (39 starts) and three postseason contests with Green Bay (2007-09), Seattle (2010, '11), Miami (2010), Philadelphia (2013-16) and Denver (2017).

• Opened 29-of-44 regular season games in his four seasons with Philadelphia, starting 25 games at left guard and four contests at right tackle.

• Saw action in seven games in his two seasons with Seattle as a reserve offensive lineman.

• Appeared in 25 games (7 starts) during his first three NFL seasons with Green Bay, opening seven contests at right tackle in 2009.

• Chosen as a consensus All-American for Missouri Southern as a senior in 2006.

• Acquired by the Broncos in a trade with the Philadelphia on July 26, 2017.

Selected by the Packers in the fourth round (119th overall) of the 2007 NFL Draft.

**<u>CAREER TRANSACTIONS</u>**: Signed by Green Bay as a draft choice 7/9/07; Waived by Green Bay 9/4/10; Signed by Seattle 9/28/10; Waived by Seattle 11/23/10; Signed by Miami 12/28/10; Released by Miami 9/6/11; Signed by Seattle 11/24/11; Released by Seattle 10/1/12; Signed by Philadelphia 1/15/13; Traded to Denver 7/26/17.



**2017:** Barbre played in Denver's regular-season opener vs. LAC (9/11)... Saw action at left guard and left tackle vs. Dal. (9/17)... Played left guard at Buf. (9/24), vs. Oak. (10/1) and vs. NYG (10/15)... Started at right tackle at LAC (10/22)... Saw action at left guard at K.C. (10/30) and at Phi. (11/5)... Opened at right tackle at N.E. (11/12) and vs. Cin. (11/19).

**2016:** Barbre started all 12 games played, seeing action at left guard (9) and right tackle (3)... Began the season at left guard, starting eight consecutive contests before missing two games with a hamstring injury... Returned from injury to open at right tackle vs. GB (11/28), at Cin. (12/4) and vs. Was. (12/11)... Started at left guard in Week 16 vs. NYG (12/22).

**2015:** Barbre started all 16 games for the first time in his career... Opened every game at left guard, helping Philadelphia rank 12th in the NFL in total offense (336.9 ypg).

**2014:** Barbre started the regular-season opener at right tackle before being placed on injured reserve with an ankle injury.

**<u>2013</u>**: Barbre played 15 games with Philadelphia, contributing on offense and special teams.

**2012:** Barbre competed in training camp with Seattle and was suspended for the first four games of the season... Did not appear on an NFL active roster after being waived on Oct. 1.

**2011:** Barbre appeared in four games with Seattle after competing in training camp with Miami... Was released by Miami on Sept. 6, and signed by Seattle on Nov. 24... Saw action in Seattle's final four regular-season games.

**2010:** Barbre played three games with Seattle and spent the final week of the season on Miami's active roster... Competed in training camp with Green Bay before being waived on Sept. 4... Signed by Seattle on Sept 28, and spent eight weeks on the team's active roster... Signed by Miami on Dec. 28, and was inactive in the regular-season finale.

**2009:** Barbre appeared in 10 games (7 starts) with Green Bay... Opened the first seven games of the season at right tackle... Made his first NFL start vs. Chi. (9/13).

**2008:** Barbre saw action in eight games with Green Bay.

**2007:** Selected by the Packers in the fourth round (119th overall) of the 2016 NFL Draft, Barbre appeared in seven regular-season games and two postseason contests... Made his NFL debut vs. S.D. (9/23)... Saw action in Green Bay's NFC Divisional Playoff Game vs. Sea. (1/12) and NFC Championship Game vs. NYG (1/20).

**<u>COLLEGE:</u>** Barbre was inducted into the Missouri Southern Athletics Hall of Fame in September, 2016, after opening 33-of-37 contests at left tackle during his collegiate career... Named a consensus All-American, All-



MIAA and All-Region first-team selection as a senior in 2006... Helped lead an offensive line that amassed 3,461 yards in 2006... Earned First-Team All-MIAA honors as a junior.

PERSONAL: Barbre attended East Newton High School in Granby, Mo... Allen Barbre (pronounced barber) was born on June 22, 1984, in Neosho, Mo.

#### BARBRE'S REGULAR SEASON RECORD

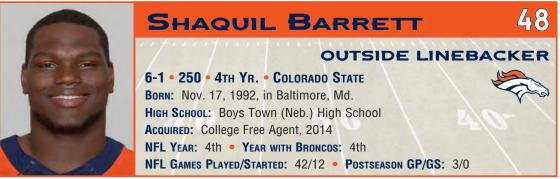
Year	Club	G	S
2007	Green Bay	7	0
2008	Green Bay	8	0
2009	Green Bay	10	7
2010	Seattle/Miami	3	0
2011	Seattle	4	0
2012	Seattle	0	0
2013	Philadelphia	15	0
2014	Philadelphia	1	1
2015	Philadelphia	16	16
2016	Philadelphia	12	12
2017	Denver	10	3
CARE	ER TOTALS	86	39

#### **CAREER TOTALS**

ADDITIONAL STATISTICS: Miscellaneous tackles — 2009 (1), 2014 (1), 2015 (1), TOTAL (3). Miscellaneous FR — 2009 (1), TOTAL (1).

		6	ARE	BRE'S POSTSEASON RECORD
Year	Club	G	S	
2007	Green Bay	2	0	
2013	Philadelphia	1	0	
CAREEF	R TOTALS	3	0	





# **BARRETT AT A GLANCE:**

• A fourth-year outside linebacker who has played 42 games (12 starts) and three postseason contests with Denver, posting 97 tackles (68 solo), 10 sacks (67.5 yds.), six passes defensed, five forced fumbles, two fumble recoveries, two blocked kicks and 14 special-teams stops.

• Played all 32 regular-season games (6 starts) for the Broncos during the last two seasons, combining for 6.5 sacks and four forced fumbles.

• Competed on the Broncos' practice squad for the majority of his rookie season in 2014 in addition to spending two weeks on the active roster.

• Appeared in 38 career games (35 starts) for Colorado State University and totaled 246 tackles (116 solo), 18 sacks (119 yds.), 32.5 tackles for loss (149 yds.) and three interceptions (101 yds.).

• Finished his career at CSU with seven forced fumbles, four fumble recoveries and three blocked kicks.

• Named Mountain West Conference Defensive Player of the Year as a senior for the Rams in 2013 after ranking fifth in the nation with 12 sacks (77 yds.) and 20.5 tackles for a loss (98 yds.).

• Entered the NFL with Denver as a college free agent on May 16, 2014.

**<u>CAREER TRANSACTIONS</u>**: Signed by Denver as a college free agent 5/16/14; Waived by Denver 8/30/14; Signed by Denver (practice squad) 9/1/14; Signed by Denver (active roster) 10/15/14; Waived by Denver 10/20/14; Signed by Denver (practice squad) 10/22/14; Signed by Denver (active roster) on 1/10/15.

**2017:** Barrett sacked Philip Rivers for seven yards vs. LAC (9/11)... Tied for the team-lead with seven tackles (4 solo) vs. Dal. (9/17)... Tallied two solo stops at Buf. (9/24) and vs. Oak. (10/1)... Recorded four tackles (3 solo) and sacked Eli Manning for 2 yards vs. NYG (10/15)... Had one solo tackle at LAC (10/22)... Strip-sacked Alex Smith (5 yds.) and made two solo stops at K.C. (10/30)... Notched two solo stops at Phi. (11/5)... Posted three tackles (2 solo) vs. N.E. (11/12)... Blocked a punt and made one solo tackle vs. Cin. (11/19).

**2016:** Barrett played all 16 games and totaled 31 tackles (20 solo), 1.5 sacks (14.5 yds.), one forced fumble and two passes defensed in addition to five special-teams stops... Registered six tackles (3 solo), 0.5 sacks (4.5 yds.) and one pass defensed at T.B. (10/2)... Blocked an extra point attempt vs. S.D. (10/30)... Contributed four tackles (3 solo) and two special-teams stops at Oak. (11/6)... Sacked Drew Brees for -10 yards at N.O. (11/13)... Recorded two tackles (1 solo), one forced fumble and two special-teams stops at K.C. (12/25).

**2015:** Barrett saw action in all 16 games (6 starts) and three postseason contests, posting 41 tackles (28 solo), 5.5 sacks (39 yds.), four passes defensed, four forced fumbles, two fumble recoveries and nine special-teams tackles... Tallied two tackles and one special-teams stop in Denver's three postseason contests... Made one tackle and one special-teams stop in his NFL debut vs. Bal. (9/13)... Strip-sacked Lions QB Matthew Stafford in the fourth quarter on *Sunday Night Football*... Recorded four tackles (2 solo), one sack (7 yds.), one forced fumble on special teams and three solo special-teams stops at Oak. (10/11)... Started his first career game at Cle. (10/18), finishing with nine tackles (6 solo), 1.5 sacks (10 yds.), three tackles for loss, one pass defensed, one forced fumble and one fumble recovery... Notched four tackles (3 solo) and recovered a special-teams fumble that led to a fourth-quarter touchdown vs. N.E. (11/29)... Posted three solo stops, one sack (3 yds.) and one pass defensed at S.D. (12/6)... Sacked Raiders QB Derek Carr for 12 yards and posted three solo tackles and one special-teams stop vs. Oak. (12/13)... Tallied two solo tackles and forced one fumble vs. S.D. (1/3)... Assisted on one tackle each in Denver's AFC Divisional Playoff Game vs. Pit. (1/17) and in Denver's AFC Championship Game vs. N.E. (1/24)... Posted one special-teams stop in Denver's Super Bowl 50 victory vs. Car. (2/7).

**2014:** Barrett, who entered the NFL with the Broncos as a college free agent, spent 16 weeks of the regular season competing on the club's practice squad... Was on the 53-man roster for the club's Week 7 game vs. S.F. (10/19) but was not activated... Active but did not play in Denver's AFC Divisional Playoff Game vs. Ind. (1/11).

**<u>COLLEGE:</u>** Barrett played three seasons (2011-13) for Colorado State University after transferring from the University of Nebraska-Omaha, which dropped its football program... Started 35-of-38 games for CSU and totaled 246 tackles (116 solo), 18 sacks (119 yds.), 32.5 tackles for a loss (149 yds.), three interceptions (101 yds.), six passes defensed, seven forced fumbles, four fumble recoveries and three blocked kicks... Named Mountain



West Conference Defensive Player of the Year as a senior in 2013 after ranking fifth in the nation with 12 sacks (77 yds.) and 20.5 tackles for a loss (98 yds.).

**PERSONAL:** Attended Boys Town (Neb.) High School, where he was an all-state defensive lineman... Named Athlete of the Year at Boys Town... Shaquil Akeem Barrett was born on Nov. 17, 1992, in Baltimore, Md.

	E	BAR	RET	T'S	RE	GULA	R SEA	soi	NR	EC	ORD			
Year Club	G	S	UT	Α	TT	S-Yds.	I-Yds.	PD	FF	FR	TD-Int.	TD-FR	S	Pts.
2014 Denver	0	0	0	0	0	0-0	0-0	0	0	0	0	0	0	0
2015 Denver	16	6	28	13	41	5.5-39	0-0	4	3	1	0	0	0	0
2016 Denver	16	0	20	11	31	1.5-14.5	0-0	2	1	0	0	0	0	0
2017 Denver	10	6	20	5	25	3-14	0-0	0	1	0	0	0	0	0
CAREER TOTALS	42	12	68	29	97	10-67.5	0-0	6	5	1	0	0	0	0

**ADDITIONAL STATISTICS:** Special-teams tackles — 2015 (9), 2016 (5) TOTAL (14). Special-teams FF — 2015 (1), TOTAL (1). Special-teams FR — 2015 (1), TOTAL (1). Blocked extra point — 2016 (1), TOTAL (1). Blocked punt — 2017 (1), TOTAL (1).

		B	ARR	ЕТТ	r's f	OSTS	EASC	DN F	REC	OR	D			
Year Club	G	S	UT	Α	TT	S-Yds.	I-Yds.	PD	FF	FR	TD-Int.	TD-FR	S	Pts.
2014 Denver	0	0	0	0	0	0-0	0-0	0	0	0	0	0	0	0
2015 Denver	3	0	0	2	2	0-0	0-0	0	0	0	0	0	0	0
CAREER TOTALS	3	0	0	2	2	0-0	0-0	0	0	0	0	0	0	0
ADDITIONAL STATI	ADDITIONAL STATISTICS: Special-teams tackles — 2015 (1), TOTAL (1).													

#### BARRETT'S SINGLE-GAME HIGHS

#### (Postseason in parentheses)

Tackles — 9 at Cleveland, 10/18/15 (1, twice, last vs. New England, 1/24/16). Sacks — 1.5 at Cleveland, 10/18/15 (none). Forced fumbles — 1, five times, last at Kansas City, 10/30/17 (none). Recovered fumbles — 1 at Cleveland, 10/18/15 (none). Special-teams tackles — 3 at Oakland, 10/1/15 (1 vs. Carolina, 2/7/16).

#### SHAQUIL BARRETT'S 2017 GAME-BY-GAME

				(Victo	ries aster	isked)					
2017 D	ENVER (3-7)		ТА		S						
Date	Opponent	P/S	UT	Α	TT	S-Yds.	I-Yds.	PD	FF	FR	
Sep 11	vs. LA Chargers*	S	1	0	1	1-7	0-0	0	0	0	
Sep 17	vs. Dallas*	S	4	3	7	0-0	0-0	0	0	0	
Sep 24	at Buffalo	S	2	0	2	0-0	0-0	0	0	0	
Oct 1	vs. Oakland*	S	2	0	2	0-0	0-0	0	0	0	
Oct 15	ct 15 vs. New York Giants		3	1	4	1-2	0-0	0	0	0	
Oct 22	at LA Chargers	S	1	0	1	0-0	0-0	0	0	0	
Oct 30	at Kansas City	Р	2	0	2	1-5	0-0	0	1	0	
Nov 5	at Philadelphia	Р	2	0	2	0-0	0-0	0	0	0	
Nov 12	vs. New England	Р	2	1	3	0-0	0-0	0	0	0	
Nov 19	vs. Cincinnati	Р	1	0	1	0-0	0-0	0	0	0	
Season 1	Totals	10/6	20	5	25	3-14	0-0	0	1	0	



TACKLE



### **BOLLES AT A GLANCE:**

• A rookie left tackle who has started 10 games with Denver in his initial NFL season.

• Started all 13 games played at left tackle in his only season at the University of Utah after beginning his collegiate career at Snow College.

• Named First-Team All-Pacific-12 Conference after playing 891 snaps for the Utes during his junior season in 2016.

• Opened all 21 games played at Snow College (2014-15), earning National Junior College Athletic Association honors following his freshman and sophomore seasons.

• Attended Westlake (Utah) High School, where he played on both the offensive and defensive lines in addition to participating in lacrosse.

• Served on an LDS Church Mission in Colorado Springs, Colo., for two years before attending Snow College.

• Declared for the NFL Draft following his junior season at Utah.

• Selected by the Broncos in the first round (20th overall) of the 2017 NFL Draft.

**CAREER TRANSACTIONS:** Signed by Denver as a draft choice 5/11/17.



**2017:** Bolles became just the sixth rookie to start at left tackle for the Broncos in Week 1 (vs. LAC) since starting lineups were tracked beginning in 1968... Opened the game vs. Dal. (9/17) at left tackle before leaving with an injury... Started at left tackle at Buf. (9/24), vs. Oak. (10/1), vs. NYG (10/15), at LAC (10/22), at K.C. (10/30), at Phi. (11/5), vs. N.E. (11/12) and vs. Cin. (11/19).

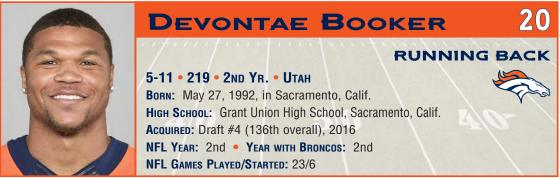
**COLLEGE:** Bolles was named to the All-Pacific-12 First-Team in his only season with the University of Utah after opening all 13 games played (891 total snaps) at left tackle... Signed with Utah as the No. 1 overall junior college prospect... Contributed to the Utes averaging close to 30 points per game... Helped Utah's rushing offense rank third in the Pac-12 with 214.0 rushing yards per game... Played on an offensive line that allowed just 2.1 sacks per game... Earned NJCAA first-team All-American honors following his sophomore season at Snow College, starting all 11 games played... Named the 2015 Western State Football League Offensive Player of the Year in addition to picking up All-WSFL first-team honors... Helped Snow College finish No. 2 in the NJCAA rankings after winning the WSFL championship and Salt City Bowl.

**PERSONAL:** Bolles played on the offensive and defensive lines at Westlake (Utah) High School... Also competed in lacrosse... Last name is pronounced bowls... Served an LDS Church Mission in Colorado Springs, Colo., before playing collegiate football... Lists Greg and Emily Freeman as guardians after moving in with the Freeman family during high school... Garett Bolles was born on May 27, 1992, in Lehi, Utah.

#### **BOLLES' REGULAR SEASON RECORD**

Year Club G S 2017 Denver 10 10 CAREER TOTALS 10 10 ADDITIONAL STATISTICS: Miscellaneous tackles — 2017 (2), TOTAL (1).





## **BOOKER AT A GLANCE:**

• A second-year running back who rushed 174 times for a team-high 612 yards (3.5 avg.) with four touchdowns in his initial NFL season in 2016.

- Became the 13th rookie in Broncos history and first since 2009 to lead the team in rushing.
- Started 19-of-23 games played at the University of Utah after beginning his collegiate career at American River College.

• Rushed for 2,773 yards on 560 carries (5.0 avg.) with 21 touchdowns and caught 80 passes for 624 yards (7.8 avg.) with two touchdowns in his two seasons at Utah.

Attended Grant Union High School in Sacramento, Calif., where he rushed for 2,884 yards and 45 touchdowns as a senior and was named to the *Sacramento Bee's* all-metro teams in 2008 and '09.
Selected by the Broncos in the fourth round (136th overall) of the 2016 NFL Draft.

**CAREER TRANSACTIONS:** Signed by Denver as a draft choice 5/13/16.



**2017:** Booker was inactive vs. LAC (9/11) and vs. Dal. (9/17) after spending the entire preseason on the PUP list... Was inactive at Buf. (9/24)... Made his regular-season debut vs. Oak. (10/1), finishing with three carries for 14 yards (4.7 avg.)... Caught four passes for 78 yards (19.5 avg.) vs. NYG (10/15)... Carried two times for six yards and caught three passes for 22 yards (7.3 avg.) at LAC (10/22)... Rushed six times for 40 yards (6.7 avg.) with one touchdown and caught three passes for 14 yards at K.C. (10/30)... Carried six times for 21 yards (3.5 avg.) and caught two passes for nine yards (4.5 avg.) at Phi. (11/5)... Rushed eight times for 24 yards (3.0 avg.), caught one pass for five yards and returned five kickoffs for 107 yards (21.4 avg.) vs. N.E. (11/12)... Carried 14 times for 44 yards (3.1 avg.) and caught five passes for 54 yards (10.8 avg.) vs. Cin (11/19).

**2016:** Selected by the Broncos in the fourth round (136th overall) of the 2016 NFL Draft, Booker led the team in rushing with 174 carries for 612 yards (3.5 avg.) with four touchdowns... Added 31 catches for 265 yards (8.5 avg.) with one touchdown... Became the 13th rookie in team history and first since 2009 (Knowshon Moreno) to lead the team in rushing... Carried three times for eight yards (2.7 avg.) in his NFL debut vs. Car. (9/8)... Scored his first career touchdown (1 yd.) and finished with 17 carries for 83 yards (4.9 avg.) vs. Hou. (10/24)... Rushed 24 times for 76 yards (3.2 avg.) at N.O. (11/13)... Rushed 24 times for 79 yards (3.3 avg.) and caught one pass for 22 yards vs. K.C. (11/27)... Carried 18 times for 35 yards (1.9 avg.) at Jac. (12/4)... Recorded his first two-touchdown game vs. Oak. (1/1), finishing with 14 carries for 57 yards (4.1 avg.) with one score and two catches for 52 yards (26.0 avg.) with one touchdown... Became just the seventh Broncos rookie—and the first in 15 years (Clinton Portis, 12/15/12)—to record a touchdown on the ground and through the air in the same game.

**<u>COLLEGE:</u>** Booker started 19-of-23 games played at the University of Utah after beginning his collegiate career at American River College... Opened the first 10 games of 2015 before suffering a season-ending

BOOKER LEADS BI	RONCOS IN R	USHING AS A RO	окіе
ROOKIE RUNNING BACKS 1	O LEAD BRONCOS IN	RUSHING, SINGLE SEAS	<u>DN</u>
Year	Player	Yards	
1960	Dave Rolle	501	
1963	Billy Joe	649	
1967	Floyd Little	381	
1982	Gerald Willhite	347	
1989	Bobby Humphrey	1,151	
1995	Terrell Davis	1,117	
1999	Olandis Gary	1,159	
2000	Mike Anderson	1,487	
2002	Clinton Portis	1,508	
2007	Selvin Young	729	
2008	Peyton Hillis	343	
2009	Knowshon Moreno	947	
2016	Devontae Booker	612	



knee injury, finishing with 1,261 yards on 268 carries (4.7 avg.) with 11 touchdowns in addition to catching 37 passes for 318 yards (8.6 avg.)... Led the nation with 305 touches from scrimmage (30.5 per game) and carries per game (26.8) at the time of his knee injury... Named a Maxwell Award semifinalist (national player of the year) and Doak Walker Award semifinalist (nation's top running back) in addition to earning All-Pac-12 second-team honors... Started 9-of-13 contests his junior season, finishing with 292 carries for 1,512 yards (5.2 avg.) with 10 touchdowns in addition to 43 catches for 306 yards (7.1 avg.) with two touchdowns... Posted the second-most yards (1,512) and third-most carries (292) in school history, earning a first-team All-Pac-12 selection... Did not play football during the 2013 season.

**PERSONAL:** Booker attended Grant Union High School in Sacramento, Calif., where he rushed for 2,884 yards and 45 touchdowns as a senior... Helped Grant High to the 2008 CIF State Open Division state title as a junior, leading the team in rushing yards (1,850) and touchdowns (36)... Named to the *Sacramento Bee's* all-metro teams in 2008 and 2009... Received a bachelor's degree in sociology in December of 2015... Devontae Booker was born on May 27, 1992, in Sacramento, Calif.

	ł	BO	оке	R'S	RE	G	JLAI	r s	EA	50	Nł	RE	CO	RD				
				RUSI	HING				RE	CEIVIN	IG				SCOR	ING		
Year Club	G	S	No.	Yds.	Avg.	LG	TD	No.	Yds.	Avg.	LG	TD	TD	TDr	TDp	TDrt	2pt	Pts.
2016 Denver	16	6	174	612	3.5	18	4	31	265	8.5	43t	1	5	4	1	0	0	30
2017 Denver	7	0	40	151	3.8	26	1	18	182	10.1	29	0	1	1	0	0	0	6
CAREER TOTALS	23	6	214	763	3.6	26	5	49	447	9.1	43t	1	6	5	1	0	0	36
ADDITIONAL STA	TISTIC	S. Sr	ecial-te	ams ta	ckles	_ 2	017 (1)	тот	AI (1)	Misc	cellan	eous	tackle	s —	2016	(1) T	ΟΤΑΙ	(1)

Miscellaneous FR — 2016 (2), TOTAL (2). Kickoff returns — 2017 (10 for 213 yards, 21.3 avg., 28 LG, 0 TD), TOTAL (10 for 213 yards, 21.3 avg., 28 LG, 0 TD), TOTAL (10 for 213 yards, 21.3 avg., 28 LG, 0 TD).

#### **BOOKER'S SINGLE-GAME HIGHS**

#### (Postseason in parentheses)

**Rushes** — 24, twice, last vs. Kansas City, 11/27/16 (none). **Rushing yards** — 83 vs. Houston, 10/24/16 (none). **Longest rush** — 26 at Kansas City, 10/30/17 (none). **Rushing touchdowns** — 1, four times, last vs. Oakland, 1/1/17 (none). **Receptions** — 6 at Kansas City, 12/25/16 (none). **Receiving yards** — 78 vs. New York Giants, 10/15/17 (none). **Longest reception** — 43t vs. Oakland, 1/1/17 (none). **Receiving touchdowns** — 1 vs. Oakland, 1/1/17 (none). **Total touchdowns** — 2 vs. Oakland, 1/1/17 (none).

#### DEVONTAE BOOKER'S 2017 GAME-BY-GAME

					(Victo	ories ast	erisked	)						
2017 D	ENVER (3-7)			RU	SHIN	IG			REC	EIVI	NG	9	SCORI	NG
Date	Opponent	P/S	No.	Yds.	Avg.	LG	TD	No.	Yds.	Avg.	LG	TD	2pt.	Pts.
Sep 11	vs. LA Chargers*						ACTIVE							
Sep 17	vs. Dallas*						ACTIVE							
Sep 24	at Buffalo						ACTIVE							
Oct 1	vs. Oakland*	Р	3	14	4.7	5	0	0	0	—	—	0	0	0
Oct 15	vs. New York Gian	ts P	1	2	2.0	2	0	4	78	19.5	29	0	0	0
Oct 22	at LA Chargers	Р	2	6	3.0	6	0	3	22	7.3	15	0	0	0
Oct 30	at Kansas City	Р	6	40	6.7	26	1	3	14	4.7	11	0	0	6
Nov 5	at Philadelphia	Р	6	21	3.5	9	0	2	9	4.5	11	0	0	0
Nov 12	vs. New England	Р	8	24	3.0	7	0	1	5	5.0	5	0	0	0
Nov 19	vs. Cincinnati	Р	14	44	3.1	8	0	5	54	10.8	21	0	0	0
Season 1	Totals	7/0	40	151	3.8	26	1	18	182	10.1	29	0	0	6





#### **CARTER AT A GLANCE:**

• A rookie safety from the University of Miami who made the Broncos out of training camp in 2017 as a college free agent.

• Played 50 games (15 starts) in four seasons at Miami (2013-16), totaling 165 tackles (96 solo), two interceptions and 10 passes defensed.

• Entered the NFL with Denver as a college free agent on May 15, 2017.

**CAREER TRANSACTIONS:** Signed by Denver as a college free agent on 5/15/17.

**2017:** Carter became the 13th in undrafted Bronco in 14 seasons to make the first 53-man roster after leading all Broncos in the preseason with 19 tackles (13 solo)... Made his NFL debut vs. LAC (9/11)... Saw action vs. Dal. (9/17)... Notched one special-teams stop at Buf. (9/24)... Played vs. Oak. (10/1), vs. NYG (10/15), at LAC (10/22) and at K.C. (10/30)... Tallied one special-teams tackle at Phi. (11/5)... Saw action on special teams vs. N.E. (11/12) and vs. Cin. (11/19).

**COLLEGE:** Carter saw action in 50 games (15 starts) at the University of Miami (Fla.), totaling 165 tackles (96 solo), two interceptions (48 yds.) and 10 passes defensed... Opened 12-of-13 games played as a senior, leading the team with 85 tackles (53 solo) in addition to posting three passes defensed... Recorded a careerbest nine tackles at Georgia Tech (10/1)... Appeared in 12 games (1 start) as a junior, recording 49 tackles (23 solo), one interception (48 yds.), three passes defensed and one forced fumble... Played 13 games (2 starts) as a sophomore and finished with 26 tackles (15 solo), one interception and six passes defensed... Saw action in all 12 games as a true freshman, seeing action on special teams and returning four kickoffs for 60 yards.

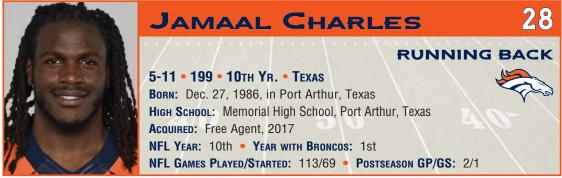
**PERSONAL:** Carter recorded 73 tackles and one interception as a senior at Soutbridge Senior High School in Miami, Fla... Jamal Carter was born on April 12, 1994, in Naranja, Fla.

		•	CAR	TER	<b>'</b> 5 {	REG	ULAR	SEA	50N	I RI	ECC	DRD			
Year Cl	ub	G	S	UT	Α	TT	S-Yds.	I-Yds.	PD	FF	FR	TD-Int.	TD-FR	S	Pts.
2017 De	enver	10	0	0	0	0	0-0	0-0	0	0	0	0	0	0	0
<b>CAREER</b>	FOTALS	10	0	0	0	0	0-0	0-0	0	0	0	0	0	0	0
ADDITION	IAL STATIS	TICS.	: Speci	ial-teams	tackle	es — 20	17 (2),TOT	AL (2).							

#### JAMAL CARTER'S 2017 GAME-BY-GAME

				(Victo	ries aster	isked)					
2017 D	<b>ENVER</b> (3-7)		ТА		S						
Date	Opponent	P/S	UT	Α	TT	S-Yds.	I-Yds.	PD	FF	FR	
Sep 11	vs. LA Chargers*	Р	0	0	0	0-0	0-0	0	0	0	
Sep 17	vs. Dallas*	Р	0	0	0	0-0	0-0	0	0	0	
Sep 24	at Buffalo	Р	0	0	0	0-0	0-0	0	0	0	
Oct 1	vs. Oakland*	Р	0	0	0	0-0	0-0	0	0	0	
Oct 15	t 15 vs. New York Giants		0	0	0	0-0	0-0	0	0	0	
Oct 22	at LA Chargers	Р	0	0	0	0-0	0-0	0	0	0	
Oct 30	at Kansas Čity	Р	0	0	0	0-0	0-0	0	0	0	
Nov 5	at Philadelphia	Р	0	0	0	0-0	0-0	0	0	0	
Nov 12	vs. New England	Р	0	0	0	0-0	0-0	0	0	0	
Nov 19	vs. Cincinnati	Р	0	0	0	0-0	0-0	0	0	0	
Season 1	Totals	10/0	0	0	0	0-0	0-0	0	0	0	





# <u>CHARLES AT A GLANCE:</u>

• A 10th-year player who in his first nine NFL seasons with Kansas City (2008-16) amassed the most rushing yards in Chiefs history (7,260).

• Rushed 62 times for 274 yards (4.4 avg.) with one touchdown in addition to catching 13 passes for 71 yards (5.5 avg.) in his first season with Denver in 2017.

• Boasts the highest career rushing average (5.4) in NFL

history, averaging more than five yards per carry in every NFL season he has played more than four games.

28'S TROPHY CASE

• Reached 10,000 scrimmage yards (7,495 rushing; 2,505 receiving), the 10th most among active NFL players, in his 110th game.

• Named to four Pro Bowls (2010, 2012-14) in addition to earning three Associated Press All-Pro honors (first team—2010, '13; second team—2012).

• Appeared in 103 regular-season games (69 starts) and two postseason contests (1 start), totaling 1,332 rushes for 7,260 yards (5.5 avg.) with 43 touchdowns to go along with 285 receptions for 2,457 yards (8.6 avg.) with 20 touchdowns.

• Recored 23 career 100-yard rushing games and has topped 200 yards on three occasions.

• Topped 1,000 yards rushing in five of six seasons from 2009-2014, posting the sixth-most rushing yards (6,499) in the NFL during that span.

• Led the NFL with 33 combined touchdowns (21 rushing and 12 receiving) between the 2013-14 seasons.

• Rushed for 3,328 yards and 36 touchdowns on 533 carries (6.2 avg.) to go along with 49 catches for 539 yards (11.0 avg.) with three scores during his three seasons (2005-07) at the University of Texas.

• Received four All-America honors for the Longhorns in track and field (60m indoor, 100m outdoor, 200m outdoor, 4×100m relay outdoor).

• Joined the Broncos as a free agent on May 2, 2017.

Selected by Kansas City in the third round (73rd overall) of the 2008 NFL Draft

**<u>CAREER TRANSACTIONS</u>**: Signed by Kansas City as a draft choice 7/21/08; Released by Kansas City 2/28/17; Signed by Denver 5/2/17.



**2017:** Charles made his Broncos debut vs. LAC (9/11), and finished with 10 rushes for 40 yards (4.0 avg.)... Carried nine times for 46 yards (5.1 avg.) and caught one pass for six yards vs. Dal. (9/17)... Rushed nine times for 56 yards (6.2 avg.) with one touchdown, tying Jason Witten for the 11th most touchdowns (65) among active players... Rushed five times for 33 yards (6.6 avg.) and caught one pass for 14 yards vs. Oak. (10/1)... Rushed five times for 19 yards (3.8 avg.) and caught one pass for 2 yards vs. NYG (10/15)... Carried four times and caught four passes for 20 yards at LAC (10/22)... Totaled 39 rushing yards on eight carries (4.9 avg.) along with five yards on one reception at K.C. (10/30) to give him exactly 10,000 scrimmage yards for his career... Caught four passes for 23 yards (5.8 avg.) at Phi. (11/5)... Carried eight times for 38 yards (4.8 avg.) vs. N.E. (11/12)... Rushed three times for seven yards (2.3 avg.) vs. Cin. (11/19).

**2016:** Charles saw action in three games for Kansas City, rushing 12 times for 40 yards (3.3 avg.) with one touchdown and catching two passes for 14 yards (7.0 avg.)... Was inactive for the first three games before making his season-debut at Pit. (10/2)... Played two more contests before being placed on injured reserve on Nov. 1.

**2015:** Charles started the first five games of the season before tearing his ACL and missing the rest of the season... Rushed 71 times for 364 yards (5.1 avg.) with four touchdowns in addition to catching 21 passes for 177 yards (8.4 avg.) with one score... Rushed for more than 100 yards for the 23rd time in his career (21-125-1



CHARLES LEADS NFL R		ACKS IN R	lushi	
HIGHEST CAREER RUSHING A	VG., RUNNING	BACKS, CAREER	, MIN. 5	<u>600 ATT.</u>
Player	Years	Att. Yds.	Avg.	TD
1. Jamaal Charles, K.C./Den.	2008-present	1,397 7,541	5.40	44
2. Bo Jackson, LAA	1987-90	515 2,782	5.40	16
3. Jim Brown, Cle.	1957-65	2,359 12,312	5.22	106
4. Dan Towler, LAN	1950-55	672 3,493	5.20	43
5. Merucry Morris, Mia./S.D.	1969-76	804 4,133	5.14	31

TD) vs. Den. (9/17)... Placed on injured reserve on Oct. 13.

**2014:** Charles opened all 15 games played and recored his Chiefs' franchise-record fifth 1,000-yard rushing season... Earned his fourth Pro Bowl invitation after scoring 14 total touchdowns... Finished the season with 206 carries for 1,033 yards (5.0 avg.) with nine touchdowns... Added 40 receptions for 291 yards (8.3 avg.) with five touchdowns... Scored in eight consecutive games through the ground or air from Weeks 7-14... Produced his highest rushing output of the season vs. Sea. (11/16), finishing with 20 carries for 159 yards (8.0 avg.) with two touchdowns..

**2013:** Charles amassed an AFC-high 1,980 yards from scrimmage (1,287 rushing, 693 receiving) while earning Associated Press First-Team All-Pro honors for the second time in his career and his second consecutive Pro Bowl nod... Scored 19 total touchdowns (12 rushing and seven receiving) to give him the most points (114) in the NFL among non-kickers... Led the NFL with 12 rushing touchdowns... Ranked first in the AFC and third in the NFL with 1,287 rushing yards on 259 carries (5.0 avg.)... Added a career-high 70 receptions for 693 yards (9.9 avg.) with seven touchdowns... Topped 100-yards rushing four times while adding his second career 100-yard receiving outing... Became the fifth player in team history to record more than 1,000 career rushing attempts, crossing that mark against Denver (12/1)... Had a career day at Oakland (12/15), catching a career-high eight passes for a career-best 195 yards with four receiving touchdowns and adding one rushing score... Became the first player in NFL history to record four receiving touchdowns and at least one rushing touchdown in the same game... Scored the second-most touchdowns in NFL history (tied with 12 other players) and the most in a single game since the AFL-NFL merger in 1970 in the game against the Raiders.

**2012:** Charles returned from a season-ending knee injury the second game of the 2011 season to rush 285 times for a career-high 1,509 yards (5.3 avg.) with five touchdowns, earning a trip to his second Pro Bowl... Named Second-Team All-Pro by the Associated Press after recording six 100-yard rushing games, including two 200-yard rushing outings... Topped the 200-yard rushing mark for the first time in his career at N.O. (9/23), finishing with a career-high 33 rushes for 233 yards (7.1 avg.) with one touchdown... Joined Pro Football Hall of Famer Jim Brown as the only players in NFL history to record at least 225 rushing yards and 50 receiving yards in the same game against New Orleans... Ran for more than 100 yards in three consecutive games from Weeks 12-14... Registered his second 200-yard rushing game vs. Ind. (12/23), totaling 22 carries for 226 yards (10.3 avg.) with one touchdown.

**<u>2011</u>**: Charles played two games (1 start) before suffering a season-ending injury and being placed on injured reserve on Sept. 21.

**2010:** Charles earned his first Pro Bowl selection after rushing for the second-most rushing yards (1,467) in the league on 230 carries (6.4 avg.) with five touchdowns... Added 45 catches for 468 yards (10.4 avg.) with three touchdowns... Rushed for more than 85 yards in 10 games, including four games with more than 100 yards... Made his postseason debut in Kansas City's AFC Wild Card Game vs. Bal. (1/9), finishing with nine carries for 82 yards (9.1 avg.), including a 41-yard touchdown.

**2009:** Charles started 10-of-15 games played, posting his first career 1,000-yard rushing season... Finished with 190 carries for 1,120 yards (5.9 avg.) with seven touchdowhs while adding 40 receptions for 297 yards (7.4 avg.) with one touchdown... Contributed on special teams, returning 36 kickoffs for 925 yards (25.7 avg.) with one touchdown and making five special-teams stops... Amassed 655 yards on 94 carries (7.0 avg.) with four touhdowns during the final four games of the season... Topped the 200-yard rushing mark in the season finale at Den. (1/3), rushing 25 times for 259 yards (10.4 avg.) with two touchdowns.

**2008:** Selected by Kansas City in the third round of the 2008 NFL Draft (73rd overall), Charles appeared in all 16 games (2 starts) as a rookie... Rushed 67 times for 357 yards (5.3 avg.) in addition to catching 27 passes for 272 yards (10.1 avg.) with one touchdown... Returned 15 kickoffs for 321 yards (21.4 avg.)... Made his NFL debut and his first career start at N.E. (9/7)... Topped 100 yards rushing (18-106) for the first time in his career vs. T.B. (11/2).

**COLLEGE:** Charles opened 17-of-38 games played at the University of Texas (2005-07), concluding his collegiate career with 533 carries for 3,328 yards (6.2 avg.) with 36 touchdowns... Added 49 receptions for 539 yards (11.0 avg.) with three touchdowns... Earned First-Team All-Big 12 Conference Honors as a junior in 2007 after rushing 258 times for a career-high 1,619 yards (6.3 avg.)—the fifth-highest single-season rushing total in Texas history—with 18 touchdowns... Saw action in 12 games (one start) as a sophomore in 2006, carrying the ball 156 times for 831 yards (5.3 avg.) with seven touchdowns and adding 18 receptions for 183 yards (10.2 avg.) with one score... Played 13 games (3 starts) as a true freshman on Texas' National Championship Team in 2005, rushing 119 times for 878 yards (7.4 avg.) with 11 touchdowns, while catching 14 passes for 157 yards (11.2 avg.) with two touchdowns... Earned four All-American honors for the Longhorns in track and field (60m indoor,



100m outdoor, 200m outdoor, 4×100m relay outdoor).

**PERSONAL:** Charles was a two-time first-team Class 5A All-State selection and 2005 *Parade* All-American at Memorial High School in Port Arthur, Texas... Rushed for 4,107 yards and 50 touchdowns his final two high school seasons, breaking the Port Arthur City rushing record... Received the Willie Ray Smith Award twice in high school, given to the Southeast Texas Offensive MVP... Lettered in track, winning state titles in the 100 and 300-meter hurdles as a senior... Received a bronze medal in the 400-meter hurdles at the 2003 World Youth Championships... Active in the Special Olympics community... Jamaal Charles was born on Dec. 27, 1986, in Port Arthur, Texas.

		Cł	IARI	_ES	RE	EGU	ן ר	AR S	EA	SO	NF	٩E	COF	RD			
				RU	SHIN	G			RECE	IVING				SCOR	ING		
Year	Club G	S	No.	Yds.	Avg.	LG	TD	No.	Yds.	Avg.	LG	TD	TD	TDr	TDp	TDrt	2pt Pts.
2008	Kansas City 16	2	67	357	5.3	30	0	27	272	10.1	75	1	1	0	1	0	0 6
2009	Kansas City 15	10	190	1120	5.9	76t	7	40	297	7.4	49	1	9	7	1	1	1 56
2010	Kansas City 16	6	230	1467	6.4	80	5	45	468	10.4	31	3	8	5	3	0	0 48
2011	Kansas City 2	1	12	83	6.9	24	0	5	9	1.8	9	1	1	0	1	0	06
2012	Kansas City 16	15	285	1509	5.3	91t	5	35	236	6.7	22	1	6	5	1	0	0 36
2013	Kansas City 15	15	259	1287	5.0	46	12	70	693	9.9	71t	7	19	12	7	0	0 114
2014	Kansas City 15	15	206	1033	5.0	63t	9	40	291	7.3	30t	5	14	9	5	0	0 84
2015	Kansas City 5	5	71	364	5.1	34t	4	21	177	8.4	26	1	5	4	1	0	0 30
2016	Kansas City 3	0	12	40	3.3	17	1	2	14	7.0	16	0	1	1	0	0	06
2017	Denver 10	0	65	281	4.3	19	1	13	71	5.5	14	0	1	1	0	0	06
CARE	R TOTALS 113	69	1,397	7,541	5.4	91t	44	298	2,528	8.5	75	20	65	44	20	1	1 392

**ADDITIONAL STATISTICS:** Kickoff Returns — 2008 (15 for 321 yards, 21.4 avg., 40 LG, 0 TD), 2009 (36 for 925 yards, 25.7 avg., 97t LG, 1 TD), TOTAL (51 for 1,246, 24.4 avg., 97t LG, 1 TD). Special-teams tackles — 2008 (1), 2009 (5), TOTAL (6). Miscellaneous tackles — 2008 (2), 2009 (2), 2010 (1), 2011 (1), 2012 (1), 2013 (4), 2015 (1), 2016 (1), TOTAL (13). Miscellaneous FR — 2009 (3), 2010 (3), 2013 (1), 2014 (1), TOTAL (8).

		(	СНА	RL	ES'	PC	ST	SEA	<b>ASC</b>	N F	٩E	CO	RD					
				RU	SHIN	G			RECE	IVING				SCOR	ING			
Year Club	Year         Club         G         S         No.         Yds.         Avg.         LG         TD         No.         Yds.         Avg.         LG         TD         TD <thtd< th=""> <thtd< th=""> <thtd< th=""></thtd<></thtd<></thtd<>																	
2010 Kansas City	1	0	9	82	9.1	41t	1	1	15	15.0	15	0	1	1	Ö	0	0	6
2013 Kansas City	1	1	3	18	6.0	7	0	0	0	_		0	0	0	0	0	0	0
CAREER TOTALS				100				1	15	15.0	15	0	1	1	0	0	0	6
ADDITIONAL STAT	ISTIC	S: Mi	scellane	ous FR	- 20	)10 (	1), TO	TAL (1)	).									

#### CHARLES' SINGLE-GAME HIGHS

(Postseason in parentheses)

**Rushes** — 33 at New Orleans, 9/23/12 (9 vs. Baltimore, 1/9/11). **Rushing yards** — 259 at Denver, 1/3/10 (82 vs. Baltimore, 1/9/11). **Longest rush** — 91t at New Orleans, 9/23/13 (41t vs. Baltimore, 1/9/11). **Rushing touchdowns** — 3 at Green Bay, 9/28/15 (1 vs. Baltimore, 1/9/11). **Receiving yards** — 195 at Oakland, 12/15/13 (1 vs. Baltimore, 1/9/11). **Receiving yards** — 195 at Oakland, 12/15/13 (15 vs. Baltimore, 1/9/11). **Longest reception** — 75 vs. Miami, 12/21/08 (15 vs. Baltimore, 1/9/11). **Receiving touchdowns** — 4 at Oakland, 12/15/13 (1 vs. Baltimore, 1/9/11). **All-Purpose Yards** — 288 at New Orleans, 9/23/12 (97 vs. Baltimore, 1/9/11).

#### CHARLES' 100-YARD RUSHING GAMES (23)

\*denotes win (Charles' teams are 11-12 when he records 100 or more yards rushing in a game.)

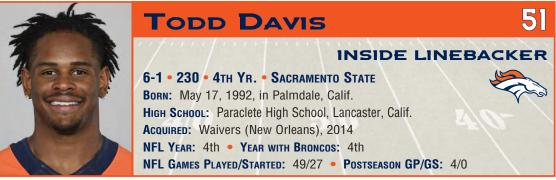
,					-	0
Date	Opponent	No.	Yds.	Avg.	LG	TD
11/2/08	vs. Tampa Bay	18	106	5.9	22	0
11/15/09	at Oakland*	18	103	5.7	44t	1
12/13/09	vs. Buffalo	20	143	7.2	76t	1
12/20/09	vs. Cleveland	25	154	6.2	47t	1
12/27/09	at Cincinnati	24	102	4.3	14	0
1/3/10	at Denver*	25	259	10.4	56t	2
10/31/10	vs. Buffalo*	22	177	8.0	32	0
11/28/10	at Seattle*	22	173	7.9	29	1
12/5/10	vs. Denver*	21	116	5.5	16	0
12/19/10	at St. Louis*	11	126	11.5	80	1
9/23/12	at New Orleans*	33	233	7.1	91t	1
10/7/12	vs. Baltimore	31	140	4.5	25	0
11/12/12	at Pittsburgh	23	100	4.3	12t	1
11/25/12	vs. Denver	23	107	4.7	15	0
12/2/12	vs. Carolina*	27	127	4.7	16	0
12/9/12	at Cleveland	18	165	9.2	80t	1
12/23/12	vs. Indianapolis	22	226	10.3	86t	1
10/6/13	at Tennessee*	22	108	4.9	18	1
11/24/13	vs. San Diego	14	115	8.2	46	2
12/8/13	at Washington*	19	150	7.9	35	1
12/22/13	vs. Indianapolis	13	106	8.2	31t	1
11/16/14	vs. Seattle <sup>*</sup>	20	159	8.0	47	2
9/17/15	vs. Denver	21	125	6.0	34t	1



# JAMAAL CHARLES' 2017 GAME-BY-GAME

					(Victo	ories as	terisked	d)						
2017 D	ENVER (3-7)			RU	SHIN	IG			REC	EIVI	٧G		SCOR	NG
Date	Opponent	P/S	No.	Yds.	Avg.	LG	TD	No.	Yds.	Avg.	LG	TD	2pt.	Pts.
Sep 11	vs. LA Chargers*	Р	10	40	4.0	12	0	0	0	_	_	0	0	0
Sep 17	vs. Dallas*	Р	9	46	5.1	14	0	1	6	6.0	6	0	0	0
Sep 24	at Buffalo	Р	9	56	6.2	19	1	1	1	1.0	1	0	0	6
Oct 1	vs. Oakland*	Р	5	33	6.6	16	0	1	14	14.0	14	0	0	0
Oct 15	ct 1 vs. Oakland* ct 15 vs. New York Giants		5	19	3.8	6	0	1	2	2.0	2	0	0	0
Oct 22	Oct 15 vs. New York Gia Oct 22 at LA Chargers		4	2	0.5	3	0	4	20	5.0	9	0	0	0
Oct 30	at Kansas City	Р	8	39	4.9	18	0	1	5	5.0	5	0	0	0
Nov 5	at Philadelphia	Р	4	1	0.3	1	0	4	23	5.8	11	0	0	0
Nov 12	vs. New England	Р	8	38	4.8	11	0	0	0	—	—	0	0	0
Nov 19	vs. Cincinnati	Р	3	7	2.3	3	0	0	0	—	—	0	0	0
Season 1	Totals	10/0	65	281	4.3	19	1	13	71	5.5	14	0	0	6





# DAVIS AT A GLANCE:

• A fourth-year linebacker who has seen action in a combined 49 regular-season games (27 starts) and four postseason contests with New Orleans (2014) and Denver (2014-17).

• Recorded 173 tackles (112 solo), 1.5 sacks (4.5 yds.), five passes defensed, one forced fumble, three fumble recoveries and 12 special-teams stops in his first four NFL seasons.

• Finished as Denver's leading tackler in 2016 with 97 stops (64 solo) while adding 0.5 sacks (2.5 yds.), three passes defensed, one forced fumble and one fumble recovery.

• Posted 14 tackles (11 solo) and seven special-teams stops for Denver in 2015.

• Totaled 17 tackles (9 solo), two passes defensed and five special-teams tackles—all with Denver—in six games (2 starts) in 2014.

• Played 45 games for Sacramento State University and finished his collegiate career with 351 tackles (157 solo), 9.5 sacks (68 yds.), three interceptions (35 yds.), six passes defensed and one blocked kick.

• Left Sacramento State ranked second in school history with 351 tackles (157 solo).

• Assigned to the Broncos via waivers from New Orleans on Nov. 13, 2014.

• Entered the NFL with New Orleans as a college free agent on June 23, 2014.

**<u>CAREER TRANSACTIONS</u>**: Signed by New Orleans as a college free agent 6/23/14; Waived by New Orleans 8/30/14; Signed by New Orleans (practice squad) 9/1/14; Waived by New Orleans 9/4/14; Signed by New Orleans (practice squad) 9/18/14; Signed by New Orleans (active roster) 10/18/14; Waived by New Orleans 10/20/14; Signed by New Orleans (practice squad) 10/22/14; Signed by New Orleans (active roster) 10/18/14; Waived by New Orleans (active roster) 10/29/14; Waived by New Orleans 11/12/14; Claimed off waivers by Denver 11/13/14.



**2017:** Davis recorded three tackles (1 solo) vs. LAC (9/11)... Started vs. Dal. (9/17)... Led the team with 10 tackles (9 solo) and added one sack (2 yds.) at Buf. (9/24)... Notched two tackles vs. Oak. (10/1)... Posted nine tackles (4 solo) vs. NYG (10/15)... Led the team with 10 tackles (7 solo) at LAC (10/22)... Was inactive with an injury at K.C. (10/30) and at Phi (11/5)... Recorded six tackles (3 solo) vs. N.E. (11/12)... Posted five tackles (3 solo) vs. Cin. (11/19).

**2016:** Davis led the team with 97 tackles (64 solo) and added 0.5 sacks (2.5 yds.), three passes defensed, one forced fumble and one fumble recovery... Paced the team with seven tackles (6 solo) and added 0.5 sacks (2.5 yds.) vs. Car. (9/8)... Posted four tackles (2 solo) and recovered a fumble vs. Hou. (10/24)... Finished with a then career-high eight tackles (3 solo) and one pass defensed vs. S.D. (10/30)... Tied for the team lead with six tackles (5 solo) at N.O. (11/13)... Registered six tackles (4 solo) before leaving the game with an injury at Ten. (12/11)... Tied for the team-lead with a career-best 13 tackles (7 solo) vs. N.E. (12/18)... Led the team with 13 tackles (10 solo), matching his career-high from the week before, and forced one fumble at K.C. (12/25).

**2015:** Davis appeared in all 16 regular-season games (2 starts) and all three of Denver's postseason contests, finishing with 14 tackles (11 solo) and seven special-teams stops... Recovered a fumble and a tackle on special teams at K.C. (9/17)... Led the team with a career-best three special-teams stops at Cle. (10/18)... Started and made four solo tackles vs. Oak. (12/13)... Played in Denver's AFC Divisional Playoff Game vs. Pit. (1/17), in Denver's AFC Championship Game vs. N.E. (1/24) and Denver's Super Bowl 50 victory vs. Car. (2/7).

**2014:** Davis, who entered the NFL with New Orleans as a college free agent, appeared in a combined nine regular-season games (2 starts) for the Saints and Broncos... Played three games for the Saints and recorded three special-teams stops... Waived by New Orleans on Nov. 12 and was claimed by Denver on Nov. 13... Saw action in six contests (2 starts) with the Broncos, totaling 17 tackles (9 solo), two passes defensed and two special-teams stops... Made his Broncos debut vs. Mia. (11/23), playing 15 special-teams snaps and tallying a special-teams tackle... Recorded his first career defensive tackle at S.D. (12/14) and finished the game with four total stops (1 solo)... Made his first career start at middle linebacker on *Monday Night Football* at Cin. (12/22) and finished with a career-high seven tackles (3 solo)... Led the team with six tackles (5 solo) and



recorded his first pass defensed vs. Oak. (12/28).

**COLLEGE:** Davis played 45 games at Sacramento State University and finished his collegiate career ranked second in school history with 351 tackles (157 solo) in addition to totaling 9.5 sacks (68 yds.), four forced fumbles, one fumble recovery, three interceptions (35 yds.), six passes defensed and one blocked kick... Appeared in 12 games as a senior and tallied a team-leading 131 tackles (54 solo), five sacks (36 yds.), two forced fumbles, two interceptions (34 yds.), four passes defensed and one blocked kick... Named a first-team All-Big Sky Conference selection and second-team All-America choice by *The Sports Network* following his senior year... Named second-team All-Big Sky and the team's defensive MVP as a junior.

**PERSONAL:** Davis attended Paraclete High School in Lancaster, Calif., where he recorded 119 tackles and three sacks as a senior to earn first-team all-state honors.... Todd Davis was born on May 17, 1992, in Palmdale, Calif.

			D	AVIS	' <b>R</b>	EGU	LAR S	EASC	DN F	REC	OR	D			
	Club	G	S	UT	Α	TT	S-Yds.	I-Yds.	PD	FF	FR	TD-Int.	TD-FR	S	Pts.
2014	N.O./Den.	9	2	9	8	17	0-0	0-0	2	0	0	0	0	0	0
2015	Denver	16	2	11	3	14	0-0	0-0	0	0	0	0	0	0	0
2016	Denver	16	15	64	33	97	0.5-2.5	0-0	3	1	1	0	0	0	0
2017	Denver	8	8	28	17	45	1-2	0-0	0	0	0	0	0	0	0
CAREE	R TOTALS	49	27	112	61	173	1.5-4.5	0-0	5	1	1	0	0	0	0
ADDITI	ONAL STAT	ISTICS	S: Spec	cial-team	s tack	les — 2	2014 (5), 201	15 (7), TOT	AL (12)	. Spec	ial-tea	ms FR —	2015 (1),	ΤΟΤΑ	L (1).
				DA	/IS	PO	STSE/	SON	RE	COI	RD				

Year Club	G	S	UT	Α	TT	S-Yds.	I-Yds.	PD	FF	FR	TD-Int.	TD-FR	S	Pts.
2014 Denver	1	0	3	3	6	0-0	0-0	0	0	0	0	0	0	0
2015 Denver	3	0	0	0	0	0-0	0-0	0	0	0	0	0	0	0
CAREER TOTALS	4	0	3	3	6	0-0	0-0	0	0	0	0	0	0	0
				MC			CARA		cu	e				

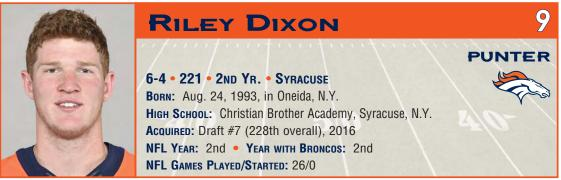
(Postseason in parentheses)

Tackles — 13, twice, last at Kansas City, 12/25/16 (6 vs. Indianapolis, 1/11/15). Sacks — 1 at Buffalo, 9/24/17 (none). Sack yards — 2.5 vs. Carolina, 9/8/16 (none). Passes defensed — 2 vs. Oakland, 12/28/14 (none). Special-teams tackles — 3 at Cleveland, 10/18/15 (none).

# TODD DAVIS' 2017 GAME-BY-GAME

(Victories asterisked)												
2017 D	ENVER (3-7)		ТА		ES							
Date	Opponent	P/S	UT	Α	TT	S-Yds.	I-Yds.	PD	FF	FR		
Sep 11	vs. LA Chargers*	S	1	2	3	0-0	0-0	0	0	0		
Sep 17	vs. Dallas*	S	0	0	0	0-0	0-0	0	0	0		
Sep 24	at Buffalo	S	9	1	10	1-2	0-0	0	0	0		
Oct 1	vs. Oakland*	S	1	1	2	0-0	0-0	0	0	0		
Oct 15	vs. New York Giants	S	4	5	9	0-0	0-0	0	0	0		
Oct 22	at LA Chargers	S	7	3	10	0-0	0-0	0	0	0		
Oct 30	at Kansas City					INACTIVE						
Nov 5	at Philadelphia					INACTIVE						
Nov 12	vs. New England	S	3	3	6	0-0	0-0	0	0	0		
Nov 19	vs. Cincinnati	S	3	2	5	0-0	0-0	0	0	0		
Season 1	Fotals	8/8	28	17	45	1-2	0-0	0	0	0		





## DIXON AT A GLANCE:

• A second-year punter who has produced 132 punts for 6,020 yards (45.6 avg. / 39.9 net) with 42 punts inside the 20-yard line and one block.

• Punted 89 times for 4,068 yards (45.7 avg.) with Denver in 2016, setting an NFL rookie record for single-season net punting average (41.3).

• Played 39 games for Syracuse University after joining the team as a walk-on, totaling 218 punts for 9,291 yards (42.9 avg.) with 72 punts inside the 20-yard line.

• Selected by the Broncos in the seventh round (228th overall) of the 2016 NFL Draft.

**<u>CAREER TRANSACTIONS</u>**: Signed by Denver as a draft choice 5/11/16.



**2017:** Dixon punted three times for 144 yards (48.0 avg. / 49.0 net) vs. LAC (9/11)... Punted three times for 129 yards (43.0 avg. / 36.7 net) vs. Dal. (9/17)... Punted three times for 125 yards (41.7 avg.) and made one special-teams tackle at Buf. (9/24)... Registered six punts for 271 yards (45.2 avg. / 43.8 net) with three punts inside the 20-yard line vs. Oak. (10/1)... Punted three times for 153 yards (51.0 avg. / 44.3 net) vs. NYG (10/15)... Punted eight times for 349 yards (43.6 avg. / 32.6 net) and made one special-teams tackle at LAC (10/22)... Punted four times for 162 yards (40.5 avg. / 40.5 net) at K.C. (10/30)... Punted six times for 302 yards (50.3 avg. / 46.7 net) at Phi. (11/5)... Punted three times (47.5 avg. / 31.7 net) with one block vs, N.E. (11/12)... Punted five times for 222 yards (44.4 / 43.6 net) with a career-best four punts inside the 20-yard line vs. Cin. (11/19).

**2016:** Selected in the seventh round (228th overall) of the 2016 NFL Draft, Dixon punted 89 times for 4,068 yards (45.7 avg. / 41.3 net)... Finished with the highest net punting average (41.3) by a rookie in NFL history... Punted seven times for 330 yards (47.1 avg. / 41.9 net) with five punts inside the 20-yard line at T.B. (10/2)... Punted five times for 253 yards (50.6 avg. / 47.8 net), including a 68-yard punt from the end zone with just over two minutes remaining in the game vs. S.D. (10/30)... Punted 11 times for 506 yards—the fifth-most yards in team history—(46.0 avg. / 40.8 net) with three punts inside the 20-yard line at Jac. (12/4)... Punted five times for 207 yards (41.4 avg. / 38.0 net) with two punts inside the 20-yard line in addition to completing a 16-yard pass at Ten. (12/11)... Became the second Broncos punter ever and first since Chris Norman (vs. K.C. on 11/16/86) to complete a pass.

**COLLEGE:** Dixon played 39 games for Syracuse University after joining the team as a walk-on, totaling 218 punts for 9,291 yards (42.9 avg.) with 72 punts inside the 20-yard line... Appeared in 12 games in 2015, totaling 65 punts for 2,839 yards (43.7 gross / 41.9 net) while placing 28 kicks inside the 20-yard line (43.1%) in his senior season at Syracuse... Named one of 10 semifinalists for the Ray Guy Award (nation's top punter) and a semifinalist for the William V. Campbell Trophy (most outstanding football scholar-athlete)... Played 12 games as a junior, punting 75 times for 3,182 yards (42.4 avg.) with 23 punts inside the 20-yard line... Earned honorable mention All-ACC recognition and was a Burlsworth Trophy nominee (most outstanding player who began his career as a walk-on)... Completed the eventual game-winning pass (1 yd.) on a fake field goal in double overtime vs. Villanova (8/29/14)... Rushed for 42 yards on a fake punt against Notre Dame (9/27/14)... Saw action in all 13 games in 2013, punting 75 times for 3,161 yards (42.1 avg.)... Booted a school-record 75-yard punt against Clemson (10/5/13)... Rewarded with a scholarship at the end of his redshirt sophomore season.

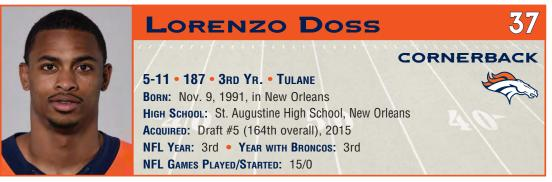
**PERSONAL:** Dixon handled punting and kicking duties for Christian Brothers Academy in Syracuse, N.Y.... Named to the 2010 *Post-Standard* All-Central New York First Team... Also lettered in baseball... Earned his undergraduate degree in accounting and is currently pursuing a master's degree in accounting... Named to Syracuse's Athletic Director Honor Roll in nine consecutive semesters in addition to making the 2013 and 2014 All-ACC Academic teams... Riley Dixon was born on Aug. 24, 1993, in Oneida, N.Y.

# DENVER RONCOS

		DIX	ON'S	REG	ULAR	SEA	SON		ORE	>	
Year Club	G	S	No.	Yds.	Avg.	Net.	TB	In 20	LG	Blk.	
2016 Denver	16	0	89	4,068	45.7	41.3	6	28	68	0	
2017 Denver	10	0	43	1,952	45.4	39.9	1	14	55	1	
CAREER TOTALS	26	0	132	6,020	45.6	40.8	7	42	68	1	
ADDITIONAL STATISTICS: Completed a 16-yard pass at Tennessee (12/11/17). Special-team Tackles — 2017 (2), TOTALS (2).											

	RILEY DIXON'S 2017 GAME-BY-GAME												
					(Victorie	s asterisk	(ed						
2017 D	ENVER (3-7)				PUI	NTING							
Date	Opponent	P/S	No.	Yds.	Avg.	Net.	TB	In 20	LG	Blk.	Opp. Ret.	Ret. Yds.	
Sep 11	vs. LA Chargers*	Р	3	144	48.0	49.0	0	2	53	0	1	-3	
Sep 17													
Sep 24	at Buffalo	Р	3	125	41.7	28.3	1	0	45	0	2	20	
Oct 1	vs. Oakland*	Р	6	271	45.2	43.8	0	3	53	0	2	8	
Oct 15	vs. New York Giants	Р	3	153	51.0	44.3	0	0	55	0	1	20	
Oct 22	at LA Chargers	Р	8	329	43.6	32.6	0	2	46	0	3	88	
Oct 30	at Kansas Čity	Р	4	162	40.5	40.5	0	1	48	0	1	0	
Nov 5	at Philadelphia	Р	6	302	50.3	46.7	0	0	55	0	5	22	
Nov 12	vs. New England	Р	2	95	47.5	31.7	0	1	49	1	0	0	
Nov 19	vs. Cincinnati	Р	5	222	44.4	43.6	0	4	46	0	1	4	
Season 1	ason Totals 10/0 42 1,952 45.4 39.9 1 14 55 0 17 178												





#### **DOSS AT A GLANCE:**

• A third-year cornerback who appeared in 15 games during his first three seasons with the Broncos (2015-17).

• Saw action in six games in 2016, posting four solo tackles and two passes defensed.

• Started 34-of-37 games played in his three-year career at Tulane University, finishing with 126 tackles (94 solo), 15 interceptions, 35 passes defensed, one sack and two fumble recoveries.

• Owns the second most career interceptions (15) in Green Wave history with his 271 interception return yards ranking first in school annals.

• Selected by the Broncos in the fifth round (164th overall) of the 2015 NFL Draft.

**CAREER TRANSACTIONS:** Signed by Denver as a draft choice 5/14/15.



**2017:** Doss was inactive vs. LAC (9/11)... Played vs. Dal. (9/17) and at Buf. (9/24)... Was inactive vs. Oak. (10/1) and vs. NYG (10/15)... Saw action on defense and special teams at LAC (10/22)... Was inactive at K.C. (10/30), at Phi. (11/5), vs. N.E. (11/12) and vs. Cin. (11/19).

**2016:** Doss spent the entire season on Denver's active roster and appeared in six games... Recorded four solo tackles and two passes defensed... Made his season debut vs. Atl. (10/9)... Posted one solo tackle and two passes defensed vs. S.D. (10/30), including a game-sealing pass breakup on fourth-down at the goal line with less than three minutes remaining.

**2015:** Selected by the Broncos in the fifth round (164th overall) of the 2015 NFL Draft, Doss spent his entire rookie season on the active roster and appeared in six games... Made his NFL debut on special teams at Det. (9/27)... Posted a solo special-teams stop vs. K.C. (11/15)... Inactive for Denver's three postseason contests.

**COLLEGE:** Doss started 34-of-37 games played in his three-year career at Tulane University, finishing with 126 tackles (94 solo), 15 interceptions, 35 passes defensed, one sack and two fumble recoveries... Started all 12 games as a junior and earned second-team All-American Athletic Conference and All-Louisiana honors... Recorded 48 tackles (36 solo), three interceptions and 12 passes defensed... Named to the Chuck Bednarik Award, Bronko Nagurski Trophy and Walter Camp Player of the Year Preseason Watch Lists... Claimed second-team All-America status in addition to first-team All-Conference USA honors after leading the Green Wave with seven interceptions as a sophomore... Added 34 tackles (25 solo) and 16 passes defensed to go along with 185 interception return yards—including two touchdowns... Set a school freshman record with five interceptions.

**PERSONAL:** Doss helped lead St. Augustine High School in New Orleans to a pair of state playoff appearances, including a district title, as a senior... Named an honorable mention 4A all-state selection and a first-team All-District 10-4A pick as a senior after catching 15 passes for 330 yards (22.0 avg.)... Selected to represent Orleans Parish in the 2011 Lake Pontchartrain All-Star Classic... Lettered four years in baseball and twice in track and field... Lorenzo Doss was born on April 22, 1994, in New Orleans.

		D	DSS	RE	EGUI	LAR S	EASC	DN F	REC	OR	D			
Year Club	G	S	UT	Α	TT	S-Yds.	I-Yds.	PD	FF	FR	TD-Int.	TD-FR	S	Pts.
2015 Denver	6	0	0	0	0	0-0	0-0	0	0	0	0	0	0	0
2016 Denver	6	0	4	0	4	0-0	0-0	2	0	0	0	0	0	0
2017 Denver	3	0	0	0	0	0-0	0-0	0	0	0	0	0	0	0
CAREER TOTALS	15	Ó	4	Ó	4	0-0	0-0	2	Ó	Ó	Ó	Ó	0	Ó
ΑΠΠΙΤΙΟΝΑΙ ΟΤΑΤ	ADDITIONAL STATISTICS: Special teams tacking 2015 (1) TOTAL (1)													

ADDITIONAL STATISTICS: Special-teams tackles — 2015 (1), TOTAL (1).



	LORENZO DOSS' 2017 GAME-BY-GAME												
	(Victories asterisked)												
2017 D	2017 DENVER (3-7) TACKLES												
Date Sep 11	<b>Opponent</b> vs. LA Chargers*	P/S	UT	Α	TT	<b>S-Yds.</b> INACTIVE	I-Yds.	PD	FF	FR			
Sep 17	vs. Dallas*	Р	0	0	0	0-0	0-0	0	0	0			
Sep 24 Oct 1 Oct 15	at Buffalo vs. Oakland* vs. New York Giants	Р	0	0	0	0-0 INACTIVE INACTIVE	0-0	0	0	0			
Oct 22 GAMES	at LA Chargers 7-10	Р	0	0	0	0-0 INACTIVE	0-0	0	0	0			
Season <sup>*</sup>	Totals	3/0	0	0	0	0-0	0-0	0	0	0			





# FOWLER AT A GLANCE:

• A third-year wide receiver who has played 39 regular-season games (3 starts) and three postseason contests with Denver (2015-17) after spending the entire 2014 season competing on the Broncos' practice squad.

• Caught 11 passes for 145 yards (13.2 avg.) with two touchdowns and made five special-teams stops in 2016.

• Posted 16 catches for 203 yards (12.7 avg.) in addition to making five special-teams tackles in 2015.

• Caught quarterback Peyton Manning's final pass attempt—a two-point conversion in the fourth quarter of Super Bowl 50—that gave Denver a 24-10 lead against Carolina.

• Appeared in 44 games (15 starts) during his collegiate career at Michigan State University and recorded 93 catches for 1,341 yards (14.4 avg.) with 11 touchdowns.

• Entered the NFL with Denver as a college free agent on May 10, 2014.

**<u>CAREER TRANSACTIONS</u>**: Signed by Denver as a college free agent 5/10/14; Waived by Denver 8/30/14; Signed by Denver (practice squad) 8/31/14; Signed by Denver to a future contract 1/12/15.



**2017:** Fowler caught a career-best two touchdowns (5 yds., 6 yds.) vs. LAC (9/11) to match his previous career total in one game... Started and made one catch for eight yards vs. Dal. (9/17)... Caught for passes for 55 yards (13.8 avg.) at Buf. (9/24)... Caught two passes for 35 yards (17.5 avg.) and made one special-teams stop vs. Oak. (10/1)... Made three catches for 21 yards (7.0 avg.) vs. NYG (10/15)... Posted five catches for 45 yards (9.0 avg.) at LAC (10/22)... Caught two passes for 35 yards (17.5 avg.) at K.C. (10/30)... Saw action on offense and special teams at Phi. (11/5) and vs. N.E. (11/12)... Made one catch for 18 yards vs. Cin. (11/19).

**2016:** Fowler played 13 games and caught 11 passes for 145 yards (13.2 avg.) with two touchdowns in addition to making five special-teams stops in 2016... Hauled in his first career touchdown catch (5 yds.) and finished with three catches for 22 yards (7.3 avg.) at S.D. (10/13)... Caught a 76-yard fourth-quarter touchdown pass and made one special-teams tackle vs. K.C. (11/27).

**2015:** Fowler appeared in all 16 regular-season games (1 start) and three postseason contests for Denver... Posted 16 catches for 203 yards (12.7 average) and five special-teams tackles... Tallied a special-teams stop in his NFL debut vs. Bal. (9/13)... Forced a fumble on punt coverage and added a special-teams stop at K.C. (9/17)... Made his first NFL catch at Det. (9/27) and finished the game with four receptions for 50 yards (12.5 avg.)... Hauled in a pair of passes for 46 yards (23.0 avg.) with a career-long of 41 yards at Oak. (10/11)... Earned his first NFL start at Pit. (12/20)... Recorded a pair of catches for 35 yards (17.5 avg.) in Denver's AFC Divisional Playoff Game vs. Pit. (1/17)... Saw action on offense and special teams in Denver's AFC Championship Game vs. N.E. (1/24)... Caught a two-point conversion—the last pass of QB Peyton Manning's 18-year career—to increase the Broncos' lead to 24-10 in Denver's Super Bowl 50 victory vs. Car. (2/7).

**2014:** Fowler, who entered the NFL with Denver as a college free agent, spent his entire rookie season on the club's practice squad.

**COLLEGE:** Fowler appeared in 44 games (15 starts) for Michigan State University and recorded 93 catches for 1,341 yards (14.4 avg.) with 11 touchdowns in addition to 16 rushes for 102 yards (6.4 avg.) and one score... Led the team in receiving yards (622) and receiving touchdowns (6) on 36 catches (17.3 avg.) as a senior in 2013 while producing a score or a first down on 26 of his grabs... Paced the Spartans with 524 receiving yards and added four touchdowns on a career-high 41 catches as a junior in 2012.

**PERSONAL:** Fowler attended Detroit Country Day School in Beverly Hills, Mich., where he was named an honorable mention all-state selection by the Associated Press as a senior all-purpose player (1,478 yds., 15 TDs)... Bennie Fowler was born on June 10, 1991, in Bloomfield, Mich.

# DENVER BRONCOS

FOWLER'S REGULAR SEASON RECORD														
							SCOR	ING						
Year Club 2015 Denver	<b>G</b> 16	S	No. 16	Yds. 203	<b>Avg.</b> 12.7	<b>LG</b> 41	TD		TD	TDr	TDp	TDrt	<b>2pt</b> 0	Pts.
2016 Denver	13	0	11	145	13.2	76t	2		2	0	2	0	0	12
2017 Denver CAREER TOTALS	10 <b>39</b>	2 3	21 <b>48</b>	238 586	11.3 <b>12.2</b>	29 <b>76t</b>	2 4		2 <b>4</b>	0	2 <b>4</b>	0	0	12 <b>24</b>
ADDITIONAL STATISTICS: Special-teams tackles — 2015 (5), 2016 (5), 2017 (1), TOTAL (11). Miscellaneous tackles — 2016 (1), 2017 (1), TOTAL (2). Special-teams FF — 2015 (1), TOTAL (1).														
		FU	VVLE			ISE	ASU		REC	ORL				
	•	•			CEIVING		TD		-	-	SCOR		<u>.</u>	
Year Club 2015 Denver	G 3	<b>S</b> 0	No. 2	<b>Yds.</b> 35	<b>Avg.</b> 17.5	LG 31	TD		TD 0	TDr 0	TDp	TDrt	2pt	Pts.
CAREER TOTALS	3	Ŏ	2	35	17.5	31	Ŏ		Ŏ	ŏ	Ŏ	Ŏ	1	2
	FOWLER'S SINGLE-GAME HIGHS													

#### (Postseason in parentheses)

 $\begin{array}{l} \textbf{Receptions} & -5 \text{ at Los Angeles Chargers, 10/22/17 (2 vs. Pittsburgh, 1/17/16). Receiving yards} & -76 vs. Kansas City, 11/27/16 (35 vs. Pittsburgh, 1/17/16). Receiving long & -76t vs. Kansas City, 11/27/16 (31 vs. Pittsburgh, 1/17/16). Receiving touchdowns & -2 vs. Los Angeles Chargers, 9/11/17 (none). \end{array}$ 

# BENNIE FOWLER'S 2017 GAME-BY-GAME

(Victories asterisked)												
2017 DE	<b>NVER</b> (3-7)		-	RECI	EIVIN	IG		SCOR	ING			
Date	Opponent	P/S	No.	Yds.	Avg.	LG	TD	2pt.	Pts.			
Sep 11	vs. LA Chargers*	Р	3	21	7.0	10	2	. 0	12			
Sep 17	vs. Dallas*	S	1	8	8.0	8	0	0	0			
Sep 24	at Buffalo	Р	4	55	13.8	20	0	0	0			
Oct 1	vs. Oakland*	Р	2	35	17.5	18	0	0	0			
Oct 15	vs. New York Giants	S	3	21	7.0	9	0	0	0			
Oct 22	at LA Chargers	Р	5	45	9.0	13	0	0	0			
Oct 30	at Kansas City	Р	2	35	17.5	29	0	0	0			
Nov 5	at Philadelphia	Р	0	0	—	—	0	0	0			
Nov 12	vs. New England	Р	0	0	—	—	0	0	0			
Nov 19	Nov 19 vs. Cincinnati		1	18	18.0	18	0	0	0			
Season To	otals	10/2	21	238	11.3	29	2	0	12			





#### **GARCIA AT A GLANCE:**

• A third-year offensive lineman who has seen action at both guard spots in 42 regular-season games (31 starts) and three postseason contests for Denver (2015-17).

- Opened all 16 games at left guard and played every offensive snap for Denver in 2016.
- Started 37-of-39 games played at the University of Florida and the University of Maryland, earning starts at left tackle, left guard and center.

• Earned second-team All-Southeastern Conference honors after starting all 13 games at center his redshirt senior season for the Gators and grading out to more than 97 percent in his 757 snaps played.

• Selected by the Broncos in the fourth round (133rd overall) of the 2015 NFL Draft.

**<u>CAREER TRANSACTIONS</u>**: Signed by Denver as a draft choice 5/13/15.

**2017:** Garcia started at left guard vs. LAC (9/11), vs. Dal. (9/17), at Buf. (9/24), vs. Oak. (10/1), vs. NYG (10/15), at LAC (10/22), at K.C. (10/30), at Phi. (11/5), vs. N.E. (11/12) and vs. Cin (11/19).

**2016:** Garcia started all 16 games at left guard and played every offensive snap for Denver... Allowed just three sacks in 16 games (0.19 per game) and was called for holding just twice, according to STATS LLC.

**2015:** Selected by the Broncos in the fourth round (133rd overall) of the 2015 NFL Draft, Garcia appeared in all 16 regular-season games (5 starts) and all three postseason contests, seeing action at both guard spots... Made his NFL debut vs. Bal. (9/13)... Made his first start at left guard vs. N.E. (11/29), seeing action in all 79 offensive snaps at both guard spots.

**COLLEGE:** Garcia started 37-of-39 games played at the University of Florida and the University of Maryland, earning starts at left tackle, left guard and center... Voted second-team All-Southeastern Conference as a senior at Florida after starting all 13 games at center for the Gators following an offseason transition from left tackle and left guard... Graded out to more than 97 percent in his 757 snaps played... Was on the Rimington Trophy (nation's top center) watch list... Named SEC Offensive Lineman of the Week on two occasions... Started all 12 games and saw action at both left tackle and left guard in his first year competing with the Gators... Anchored the offensive line after being the only starter to not miss time due to injury... Redshirted in 2012 due to NCAA transfer rules... Started 12 games at left tackle for Maryland in 2011.

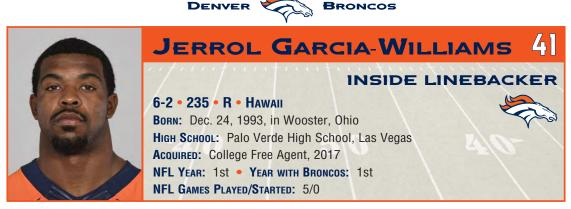
**PERSONAL:** Garcia was named honorable mention Class 5A All-Georgia his senior year at Norcross (Ga.) High School... Competed in the shot put and discuss events... Traveled to Australia in the summer of 2009 to compete in World Track meet... Majored in Family, Youth and Community Sciences at Florida... Played in the 2015 Senior Bowl and Medal of Honor Bowl following his collegiate career... Max Garcia was born on Nov. 9, 1991, in Norcross, Ga.

#### GARCIA'S REGULAR SEASON RECORD

Year	Club	G	S
2015	Denver	16	5
2016	Denver	16	16
2017	Denver	10	10
CARE	ER TOTALS	42	31

**ADDITIONAL STATISTICS:** Miscellaneous tackles — 2015 (3), 2016 (4), 2017 (1), TOTAL (8). Miscellaneous FR — 2015 (2), TOTAL (2).

		c	GARC	IA'S POSTSEASON RECORD
Year	Club	G	S	
2015	Denver	3	0	
CAREE	R TOTALS	3	0	



# **GARCIA-WILLIAMS AT A GLANCE:**

• A rookie inside linebacker who played five games as rookie with Denver in 2017.

• Appeared in 45 games (26 starts) at the University of Hawaii, totaling 222 tackles (148 solo), 3.5 sacks (24 yds.), one pass defensed and three fumble recoveries during his collegiate career.

• Entered the NFL with Denver as a college free agent on May 12, 2017.

**<u>CAREER TRANSACTIONS</u>**: Signed by Denver as a college free agent 5/12/17; Waived by Denver 9/2/17; Signed by Denver (practice squad) 9/3/17; Signed by Denver (active roster) 10/20/17.

**2017:** Garcia-Williams, who entered the NFL as a college free agent with Denver on May 12, 2017, made his NFL debut at LAC (10/22) after beginning the season on the club's practice squad... Notched one special-teams tackle at K.C. (10/30)... Played on special teams at Phi. (11/5), vs. N.E. (11/12) and vs. Cin. (11/19).

**COLLEGE:** Garcia-Williams appeared in 45 games (26 starts) at the University of Hawaii, totaling 222 tackles (148 solo), 3.5 sacks (24 yds.), one pass defensed and three fumble recoveries... Saw action in 10 games (3 starts) as a redshirt senior, posting 31 tackles (24 solo)... Opened 9-of-10 games played as a junior, finishing second on the team with 89 tackles (55 solo) in addition to contributing 1.5 sacks (9 yds.)... Started the first two games of the season in 2014 before suffering a season-ending knee injury and earning a medical redshirt.

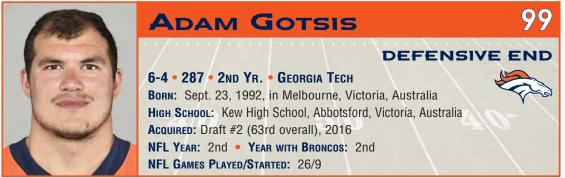
**<u>PERSONAL</u>**: Garcia-Williams attended Palo Verde High School in Las Vegas, Nev., finishing with 84 tackles, seven sacks, two interceptions and two forced fumbles as a senior... His father, Jerrol Williams, was an NFL linebacker with Pittsburgh (1989-92), San Diego (1993), Kansas City (1994) and Baltimore (1996)... Jerrol Garcia-Williams was born on Dec. 24, 1993, in Wooster, Ohio.

G	ARC		พเเ		MS'	REGU	ILAR	SEA	SO	N F	RECO	RD		
Year Club	G	S	UT	Α	TT	S-Yds.	I-Yds.	PD	FF	FR	TD-Int.	TD-FR	S	Pts.
2017 Denver	5	0	0	0	0	0-0	0-0	0	0	0	0	0	0	0
CAREER TOTALS	5	0	0	0	0	0-0	0-0	0	0	0	0	0	0	0
ADDITIONAL STATISTICS: Special-teams tackles — 2017 (1), TOTAL (1),														

#### GARCIA WILLIAMS' 2017 GAME BY GAME

(Victories asterisked)												
2017 D	ENVER (3-7)		ТА	CKLE	S							
Date	Opponent	P/S	UT	Α	TT	S-Yds.	I-Yds.	PD	FF	FR		
GAMES <sup>-</sup>	1-5				PR	ACTICE SQL	JAD					
SIGNED TO THE ACTIVE ROSTER OCT. 21												
Oct 22	at LA Chargers	Р	0	0	0	0-0	0-0	0	0	0		
Oct 30	at Kansas City	Р	0	0	0	0-0	0-0	0	0	0		
Nov 5	at Philadelphia	Р	0	0	0	0-0	0-0	0	0	0		
Nov 12	vs. New England	Р	0	0	0	0-0	0-0	0	0	0		
Nov 19	Nov 19 vs. Cincinnati		0	0	0	0-0	0-0	0	0	0		
Season 1	<b>Fotals</b>	5/0	0	0	0	0-0	0-0	0	0	0		





### **GOTSIS AT A GLANCE:**

• A second-year defensive end who saw action in all 26 games (9 starts) with Denver (2016-17), posting 41 tackles (24 solo), four passes defensed, one fumble recovery and one blocked kick.

• Appeared in 48 games (37 starts) at Georgia Tech, totaling 110 tackles (69 solo), 12.5 sacks (75 yds.), two interceptions (2 yds.), two fumble recoveries and four blocked kicks.

• Competed in Australian Rules Football for eight years before playing American Rules Football for the Monash Warriors in Melbourne, Victoria, Australia.

• Became the highest-drafted Australian-born player in NFL history and the first Australianborn player to be drafted by the Broncos.

• Selected by the Broncos in the second round (63rd overall) of the 2016 NFL Draft.

**CAREER TRANSACTIONS:** Signed by Denver as a draft choice 5/25/16.

**2017:** Gotsis posted a career-high five solo tackles vs. LAC (9/11)... Earned his first NFL start and made four tackles (2 solo) vs. Dal. (9/17)... Notched three tackles (2 solo) and one pass defensed at Buf. (9/24)... Posted one solo tackle vs. Oak. (10/1)... Produced his first career sack (4 yds.) and blocked kick on a field goal attempt vs. NYG (10/15)... Notched two tackles (1 solo) at LAC (10/22)... Credited with a solo stop at K.C. (10/30)... Tallied three tackles (2 solo) at Phi. (11/5)... Posted four tackles (2 solo) vs. N.E. (11/12)... Recorded a pair of tackles (1 solo) and two passes defensed vs. Cin. (11/19).

**2016:** Selected by the Broncos in the second round (63rd overall) of the 2016 NFL Draft, Gotsis played all 16 games and finished with 14 tackles (5 solo), one pass defensed and one fumble recovery... Made his NFL debut vs. Car. (9/8)... Contributed on two tackles at Cin. (9/25)... Posted two tackles (1 solo) at Jac. (12/4)... Registered three solo tackles and one pass defensed vs. N.E. (12/18)... Posted one solo tackle and one fumble recovery vs. Oak. (1/1).

**COLLEGE:** Gotsis appeared in 48 games (37 starts) at Georgia Tech, totaling 110 tackles (69 solo), 12.5 sacks (75 yds.), two interceptions (2 yds.), two fumble recoveries and four blocked kicks... Opened the first nine games of his senior campaign, finishing the year with 31 tackles (20 solo), five tackles for loss, a team-best three sacks (13 yds.) and two fumble recoveries before a season-ending knee injury... Started all 14 games along the defensive line his junior season, posting 36 tackles (23 solo), three sacks (23 yds.), one interception, three passes defensed and two blocked kicks... Named to the All-ACC Second Team by both the media and coaches... Opened all 13 games of his sophomore campaign at nose tackle, recording 38 tackles (23 solo), 5.5 sacks (35 yds.), one interception (2 yds.) and one pass defensed in addition to blocking two kicks... Ranked second on team in tackles for loss (14.5) and sacks (5.5)... Tallied five tackles and blocked two kicks vs. Ole Miss in the Music City Bowl (12/30).

**PERSONAL:** Gotsis attended Kew High School in Abbotsford, Victoria, Australia... Competed in Australian Rules Football for eight years before playing American Rules Football in the Gridiron Victoria (club league with 13 teams across the state of Victoria) for the Monash Warriors in Melbourne... Recorded a team-high 12.5 sacks and earned league MVP honors in 2010... Majored in Business Administration at Georgia Tech... Became the highest-drafted Australian-born player in NFL history... Adam Gotsis was born on Sept. 23, 1992, in Melbourne, Victoria, Australia.

GOTSIS' REGULAR SEASON RECORD														
Year Club	G	S	UT	Α	TT	S-Yds.	I-Yds.	PD	FF	FR	TD-Int.	TD-FR	S	Pts.
2016 Denver	16	0	5	9	14	0-0	0-0	1	0	1	0	0	0	0
2017 Denver	10	9	19	8	27	0-0	0-0	3	0	0	0	0	0	0
CAREER TOTALS	26	9	24	17	41	0-0	0-0	4	Ó	1	Ó	Ó	Ó	Ó
ADDITIONAL STATISTICS: Placked a field goal va New York Cienta 10/15/17														

ADDITIONAL STATISTICS: Blocked a field goal vs. New York Giants, 10/15/17.



# ADAM GOTSIS' 2017 GAME-BY-GAME

(Victories asterisked)											
2017 D	ENVER (3-7)		ТА		S						
Date	Opponent	P/S	UT	Α	TT	S-Yds.	I-Yds.	PD	FF	FR	
Sep 11	vs. LA Chargers*	Р	5	0	5	0-0	0-0	0	0	0	
Sep 17	vs. Dallas*	S	2	2	4	0-0	0-0	0	0	0	
Sep 24	at Buffalo	S	2	1	3	0-0	0-0	1	0	0	
Oct 1	vs. Oakland*	S	1	0	1	0-0	0-0	0	0	0	
Oct 15	vs. New York Giants	S	2	0	2	1-4	0-0	0	0	0	
Oct 22	at LA Chargers	S	1	1	2	0-0	0-0	0	0	0	
Oct 30	at Kansas Čity	S	1	0	1	0-0	0-0	0	0	0	
Nov 5	at Philadelphia	S	2	1	3	0-0	0-0	0	0	0	
Nov 12	vs. New England	S	2	2	4	0-0	0-0	0	0	0	
Nov 19	vs. Cincinnati	S	1	1	2	0-0	0-0	2	0	0	
Season Totals		10/9	19	8	27	1-4	0-0	3	0	0	



### **GREEN AT A GLANCE:**

• A seventh-year tight end who played 94 regular-season games (43 starts) and 10 playoff contests (3 starts) during his first seven NFL seasons with Denver.

• Played 12 games (11 starts) in 2016, finishing with a career-best 22 catches for 237 yards (10.8 avg.) with one touchdown.

• Selected as Denver's Walter Payton Man of the Year nominee in 2016 for his outstanding leadership both on the field and in the community.

• Named a 2015 Broncos Community Ambassador award winner after being chosen as a Denver Broncos Community Champion Award winner in 2014.

• Started 5-of-16 games in 2015, posting 12 catches for 173 yards (14.4 avg.) with one touchdown.

• Opened a career-high nine games for Denver in 2014, including the final six contests of the season in which the Broncos ranked sixth in the NFL in rushing (147.7 ypg).

• Appeared in every game for the first time in his career in 2013 and recorded nine receptions for 45 yards (5.0 avg.).

• Played 50 games (34 starts) for the University of Nevada and helped the Wolf Pack average 500.2 yards per game during his four-year career (2007-10) to rank third in the nation in that period.

• Selected by the Broncos in the seventh round (204th overall) of the 2011 NFL Draft.

**<u>CAREER TRANSACTIONS</u>**: Signed by Denver as a draft choice 7/28/11.



**2017:** Green caught one pass for a career-long 44 yards vs. LAC (9/11)... Made two catches for 11 yards (5.5 avg.) with one touchdown vs. Dal. (9/17)... Caught three passes for 18 yards (6.0 avg.) at Buf. (9/28)... Started vs. Oak. (10/1)... Made one catch for 24 yards vs. NYG (10/15)... Caught one pass for seven yards at LAC (10/22)... Hauled in one pass for 16 yards at K.C. (10/30)... Started at Phi. (11/5) and vs. N.E. (11/12)... Made two catches for 13 yards (6.5 avg.) vs. Cin. (11/19).

**2016:** Green enjoyed a career season despite only playing 12 games (11 starts), finishing with 22 catches for 237 yards (10.8 avg.) with one touchdown... Caught a career-high four passes for 28 yards (7.0 avg.) vs. Car. (9/8)... Returned after missing three games to post three catches for 21 yards (7.0 avg.) at S.D. (10/13)... Made four catches for 55 yards (13.8 avg.) vs. S.D. (10/30)... Caught three passes for 17 yards (5.7 avg.) with one touchdown vs. Oak. (1/1).

**2015:** Green played 16 regular-season games (5 starts) and three postseason contests (1 start), setting career highs in catches (12) and receiving yards (173) in addition to contributing five special-teams tackles... Recorded a career-best 61 receiving yards on three catches (20.3 avg.) vs. G.B. (11/1)... Caught two passes for 14 yards (7.0 avg.) in Denver's AFC Divisional Playoff Game vs. Pit. (1/17)... Started at tight end in Denver's AFC Championship Game vs. N.E. (1/24).

**2014:** Green played 13 regular-season games (9 starts), totaling 74 receiving yards on six catches (12.3 avg.) with one touchdown... Added a career-high five special-teams tackles... Opened the final six games of the season as Denver ranked sixth in the NFL in rushing (147.7. ypg) during that stretch... Missed Games 8-10 due to a calf injury... Caught three passes for 46 yards (15.3 avg.)—both career-highs—and hauled in his first career touchdown vs. Oak. (12/28).

**2013:** Green played all 16 regular-season games (3 starts) for the first time in his career and caught a personal-best nine passes for 45 yards (5.0 avg.)... Finished with three special-teams stops... Appeared in all three playoff games, carrying the ball once for six yards.

**2012:** Green played 12 regular-season games (2 starts) for the Broncos, setting career highs with five catches for 63 yards (12.6 avg.)... Caught a career-best three passes for 44 yards, including a long of 28 yards, vs. N.O. (10/28)... Recovered an onside kick late in the fourth quarter vs. S.D. (11/18).

**2011:** Selected by Denver in the seventh round (204th overall) of the 2011 NFL Draft, Green played 15 regular-season games (3 starts) and contributed three catches for 24 yards (8.0 avg.) in addition to blocking



for the league's No. 1 rushing attack (164.5 ypg.)... Logged the fourth-most plays on special teams for the Broncos and totaled three tackles on those units... Played in both of Denver's postseason contests, including a start in the Broncos AFC Divisional Playoff Game at N.E. (1/14).

**<u>COLLEGE:</u>** Green played 50 career games (34 starts) at the University of Nevada and totaled 72 receptions for 939 yards (13.0 avg.) with 11 touchdowns while helping the Wolf Pack rank fifth in the nation with 500.2 total yards per game from 2007-10... Recorded a personal-best 35 catches for 515 yards (14.7 avg.) with five touchdowns in his senior campaign to earn first-team All-Mountain West Conference honors... Named the Nevada Strength and Conditioning Athlete of the Year as a junior in 2009 in addition to being selected to the All-WAC second team.

**PERSONAL:** Green totaled 61 receptions for 1,014 yards (16.6 avg.) with 12 touchdowns during his career at Tulare Union (Calif.) High School, where he earned first-team All-East Yosemite League honors following his senior season... Lettered four years in basketball and another in track and field... Majored in general studies at Nevada... Selected as Denver's Walter Payton Man of the Year nominee in 2016 for his outstanding leadership both on the field and in the community... Named a 2014 Denver Broncos Community Champion Award winner for his contributions off the field... Works with the Mile High United Way to support successful learning for children in schools... Participated in multiple Hometown Huddle events, the Broncos' annual Play 60 event for the 16 branches of Boys & Girls Clubs of Metro Denver... Virgil Leo Green was born on Aug. 3, 1988, in Tulare, Calif.

	C	IRE	EN'S	5 RE	GUL4	AR S	EAS			RD			
				REC	CEIVING					SCOR	ING		
Year Club	G	S	No.	Yds.	Avg.	LG	TD	TD	TDr	TDp	TDrt	2pt	Pts.
2011 Denver	15	3	3	24	8.0	9	0	0	0	Ō	0	0	0
2012 Denver	12	2	5	63	12.6	28	0	0	0	0	0	0	0
2013 Denver	16	3	9	45	5.0	10	0	0	0	0	0	0	0
2014 Denver	13	9	6	74	12.3	38	1	1	0	1	0	0	6
2015 Denver	16	5	12	173	14.4	32	1	1	0	1	0	0	6
2016 Denver	12	11	22	237	10.8	31	1	1	0	1	0	0	6
2017 Denver	10	10	11	133	12.1	44	1	1	0	1	0	0	6
CAREER TOTALS	94	43	68	749	11.0	44	4	4	0	4	0	0	24

**ADDITIONAL STATISTICS:** Special-teams tackles — 2011 (3), 2012 (1), 2013 (3), 2014 (5), 2015 (4), TOTAL (16). Miscellaneous tackles — 2011 (1), 2015 (1), 2017 (1), TOTAL (3). Rushing — 2014 (2 for 3 yds.), TOTAL (2 for 3 yds.).

	GREEN'S POSTSEASON RECORD													
				REC	CEIVING					SCOR	ING			
Year Club	G	S	No.	Yds.	Avg.	LG	TD	TD	TDr	TDp	TDrt	2pt	Pts.	
2011 Denver	2	1	0	0	0.0	_	0	0	0	Ò	0	0	0	
2012 Denver	1	0	0	0	0.0	_	0	0	0	0	0	0	0	
2013 Denver	3	0	1	3	3.0	3	0	0	0	0	0	0	0	
2014 Denver	1	1	1	4	4.0	4	0	0	0	0	0	0	0	
2015 Denver	3	1	2	14	7.0	11	0	0	0	0	0	0	0	
CAREER TOTALS	10	3	4	21	5.3	11	0	0	0	0	0	0	0	
		~												

ADDITIONAL STATISTICS: One rush for 6 yds. vs. New England, 1/19/14.

#### **GREEN'S SINGLE-GAME HIGHS**

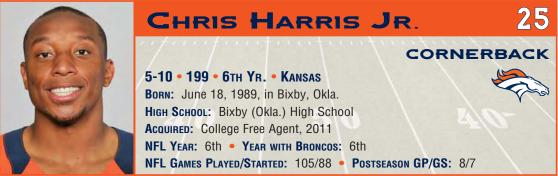
#### (Postseason in parentheses)

**Receptions** — 4, twice, last vs. San Diego, 10/30/16 (2 vs. Pittsburgh, 1/17/16). **Receiving yards** — 61 vs. Green Bay 11/1/15 (14 vs. Pittsburgh, 1/17/16). **Longest reception** — 44 vs. Los Angeles Chargers, 9/11/17 (11 vs. Pittsburgh, 1/17/16). **Receiving touchdowns** — 1, four times, last vs. Dallas, 9/17/17 (none).

#### VIRGIL GREEN'S 2017 GAME-BY-GAME

				(Victor	ies aste	risked	9			
2017 DE	<b>INVER</b> (3-7)			REC	EIVIN	IG		SCOR	ING	
Date	Opponent	P/S	No.	Yds.	Avg.	LG	TD	2pt.	Pts.	
Sep 11	vs. LA Chargers*	S	1	44	44.0	44	0	0	0	
Sep 17	vs. Dallas*	S	2	11	5.5	9	1	0	6	
Sep 24	at Buffalo	S	3	18	6.0	14	0	0	0	
Oct 1	vs. Oakland*	S	0	0	—	—	0	0	0	
Oct 15	vs. New York Giants	S	1	24	24.0	24	0	0	0	
Oct 22	at LA Chargers	S	1	7	7.0	7	0	0	0	
Oct 30	at Kansas City	S	1	16	16.0	16	0	0	0	
Nov 5	at Philadelphia	S	0	0	—	—	0	0	0	
Nov 12	vs. New England	S	0	0	—	—	0	0	0	
Nov 19	vs. Cincinnati	S	2	13	6.5	8	0	0	0	
Season To	otals	10/10	11	133	12.1	44	1	0	6	





# HARRIS JR. AT A GLANCE:

• A seventh-year cornerback who played 105 regular-season games (88 starts) in his first seven NFL seasons with Denver, totaling 15 interceptions (365 yds.) and 68 passes defensed during that span.

• Voted to his third consecutive Pro Bowl in 2016—one of just five undrafted cornerbacks in pro football history to make three or more Pro Bowls with his original team.

Selected as an Associated Press First-Team All-Pro in

the newly-created defensive back position in 2016 in addition to being named a second-team All-Pro choice as a cornerback in 2015.

• Named a 2015 Broncos Community Ambassador award winner.

• Earned his first Pro Bowl selection in 2014 to become just the sixth undrafted cornerback in NFL history to accomplish that feat with his original team.

• Voted by his teammates as the recipient of the 2014 Ed Block Courage Award after coming back from a torn ACL in 2013 to start every game and ranking first in opponent quarterback rating (47.8) when targeted, according to Pro Football Focus.

• Recognized as the recipient of the Darrent Williams Good Guy Award in 2013 given annually to the Bronco who best exemplifies Williams' enthusiasm, cooperation and honesty while dealing with members of the press.

• Emerged as a regular starter for the Broncos in 2012, opening the final 12 games of the regular season and allowing the fifth-fewest receiving yards (400) and tying for the eighth-fewest completions allowed (35) in the NFL among players targeted at least 60 times.

• Represented one of just two defensive backs in the league in 2012 to record multiple interceptions (3) and sacks (2.5), while returning two of his picks for touchdowns to tie the franchise single-season record.

• Recorded the longest interception return for a touchdown in Broncos history with his 98-yard pick-six at Baltimore (12/16/12).

• Played all 16 regular-season games (4 starts) and two playoff contests (1 start) as a rookie in 2011 after making Denver's active roster out of training camp.

• Named to the 2011 NFL All-Rookie Team by the PFW/PFWA and *Football Outsiders* after ranking first among NFL rookie defensive backs (fourth on the Broncos) with 65 tackles (56 solo) to go along with one interception (15 yds.), six passes defensed and six special-teams stops.

• Played 50 games (41 starts) for the University of Kansas and finished his career ranked third among defensive backs with 290 tackles (197 solo) in addition to four sacks (21 yds.) and three interceptions (11 yds.).

• Entered the NFL with Denver as a college free agent on July 27, 2011.

**<u>CAREER TRANSACTIONS</u>**: Signed by Denver as a college free agent 7/27/11.



**2017:** Harris Jr. recorded one solo tackle and one pass defensed vs. LAC (9/11)... Intercepted Dak Prescott and returned it 23 yards in addition to posting six solo stops vs. Dal. (9/17)... Notched three solo tackles at Buf. (9/24)... Registered five tackles (3 solo) and one pass defensed vs. Oak. (10/1)... Played in his 100th career game and assisted on two tackles vs. NYG (10/15)... Contributed three tackles (2 solo) at LAC (10/22)... Notched one solo tackle at K.C. (10/30)... Posted two solo stops and one pass defensed at Phi. (11/5)... Tallied five solo tackles vs. N.E. (11/12)... Had one solo stop vs. Cin. (11/19).

2016: Harris Jr. was named a first-team All-Pro by the Associated Press in the newly created defensive back

25'S TROPHY CASE	
Pro Bowls (3)         2014-16           All-Pro (First-Team)         2016           All-Pro (Second-Team)         2015	



JNDRAFTED CORNERBACKS TO	) MAKE MULTIPLE F	RO BOWLS WITH THE	IR ORIGINAL TEAM, NFL HISTORY
Player	Team	Rookie Yr.	Pro Bowls w/original team
Cornell Green	Dallas	1962	5 (1967-69, '71'72)*
Emmitt Thomas	Kansas City	1966	5 (1968, '71-72, '74-75)*
Robert James	Buffalo	1969	3 (1972-74)
Everson Walls	Dallas	1981	4 (1981-83, '85)
Chris Harris Jr.	Denver	2011	3 (2014-16)

category and was voted to his third consecutive Pro Bowl... Became one of four undrafted cornerbacks in pro football history to make first-team All-Pro status with their original team... Finished the season with 63 tackles (57 solo), two interceptions (36 yds.), one forced fumble, one fumble recovery and 11 passes defensed... Posted two solo tackles, one interception and three passes defensed vs. Car. (9/8)... Posted seven tackles (six solo), one forced fumble and one fumble recovery... Totaled six tackles (5 solo) and one pass defensed vs. S.D. (10/30)... Intercepted Blake Bortles and returned it 36 yards in addition to posting three solo tackles and two passes defensed at Jac. (12/4).

**2015:** Harris Jr. was selected to his second consecutive Pro Bowl and named a second-team All-Pro by the Associated Press after starting all 16 regular-season games and finishing with 58 tackles (49 solo), two interceptions (94 yds.) and six passes defensed... Tallied 14 tackles (12 solo), two passes defensed and one sack (4 yds.) in Denver's three postseason contents... Intercepted Raiders QB Derek Carr at Oak. (10/11) and returned it 74 yards for a touchdown—the seventh longest such play in team history... Posted three solo tackles and one pass defensed in Denver's AFC Divisional Playoff Game vs. Pit. (1/17)... Recorded six tackles (4 solo) and one pass defensed in Denver's Super Bowl 50 victory vs. Car. (2/7).

**2014:** Harris Jr. started all 16 regular-season games for the first time in his career, earning his first Pro Bowl selection just months after having ACL surgery... Became just the sixth undrafted cornerback in pro football history to make a Pro Bowl with his original team... Selected as the Broncos' 2014 Ed Block Courage Award winner for his commitment to the principles of sportsmanship and courage... Totaled 55 tackles (51 solo), three interceptions (52 yds.), a team-high 17 passes defensed, one forced fumble and one fumble recovery... Ranked first among all cornerbacks for opponent quarterback rating (47.8) and did not allow a single touch-down according to Pro Football Focus.... Posted a career-high four passes defensed vs. Ari. (10/5)... Recorded his first career fumble recovery at Oak. (11/9) and his first career forced fumble vs. Mia. (11/23).

**2013:** Harris Jr. played all 16 regular-season games (15 starts) and matched his career high with 65 tackles to rank second among Broncos defensive backs... Tied for the team lead with three interceptions and set a new career mark with 14 pass breakups... Saw action in one playoff game for the Broncos before a season-ending knee injury... Became the first Bronco since Champ Bailey in 2009 to record interceptions in back-to-back games when he picked off a pass from Eli Manning in the fourth quarter at NYG (9/15)... Led the team with a career-best 11 tackles vs. Jac. (10/13)... Tied for the team lead with six tackles and added a career-best three pass breakups at K.C. (12/1)... Suffered a torn ACL in Denver's AFC Divisional Playoff Game vs. S.D. (1/12) and was placed on injured reserve on Jan. 14.

**2012:** Harris Jr. played 15 games (12 starts) in the regular season and tied for the team lead with three interceptions—two of them returned for touchdowns—and nine passes defensed... Added 61 tackles (51 solo) and 2.5 sacks (17.5 yds.) as one of just two defensive backs in the NFL to post multiple interceptions and sacks... Ranked fifth in the NFL in receiving yards allowed (400) and tied for the eighth-fewest completions (35) allowed among players with at least 60 defensive targets... Finished fifth in the league with his 144 interception return yards to represent the fourth-highest single-season total in franchise history... Missed Denver's Week 2 contest at Atl. (9/17) with an ankle injury... Recorded his first career multiple-interception game and his first career touchdown on a 46-yard interception return to cap Denver's 24-point comeback at S.D. (10/15)... Sacked Panthers quarterback Cam Newton and led the Broncos with seven tackles while seeing time at outside cornerback, nickel corner, and safety at Car. (11/11)... Intercepted Ravens quarterback Joe Flacco and returned it a franchise-record 98 yards for a touchdown at Bal. (12/16)... Tied a franchise postseason record with four pass breakups in Denver's AFC Divisional Playoff Game vs. Bal. (1/12).

**2011:** Harris Jr., who entered the NFL with Denver as a college free agent on July 27, played all 16 regular-season games (4 starts) as a rookie and finished fifth on the club (first among NFL rookie defensive backs) with 65 tackles (56 solo) to go along with one interception (15 yds.) and six passes defensed... Ranked fifth on the Broncos with six special-teams stops... Played in both of Denver's postseason contests, including a start in the AFC Divisional Playoff Game at N.E. (1/14), and tied for third on the team with 13

	HARRIS JR. B	REAKS	OUT IN	2014	
LOWEST OPPO	NENT QB RATING, NF	L, 2014 (S	OURCE: PR	<u>D FOOTBALL FOCUS)</u>	
	Player Chris Harris Jr., Den. Richard Sherman, Sea.	Rec. 46 31	Yds. 356 422	<b>Rtg.</b> 47.8 48.4	
3. 4.	Aqib Talib, Den. Darrelle Revis, N.E. Desmond Trufant, Atl.	55 41 54	578 557 649	72.2 72.6 74.0	



tackles (7 solo)... Named to the 2011 NFL All-Rookie Team by the PFW/PFWA and Football Outsiders.

**COLLEGE:** Harris Jr. finished his career at the University of Kansas ranked third among defensive backs with 290 tackles (197 solo) and added four sacks (21 yds.) and three interceptions (11 yds.) for the Jayhawks... Played 50 career games (41 starts), seeing time at cornerback and safety... Named KU Defensive Back of the Year as a senior and was selected as the co-recipient of Kansas' Don Fambrough Award for unselfishness following his junior campaign... Opened 10 games as a true freshman for Kansas in 2007 and was tabbed as the Big 12 Conference Newcomer of the Year in addition to receiving honorable mention Freshman All-America recognition.

**PERSONAL:** Harris Jr. attended Bixby (Okla.) High School, where he was an all-state defensive back and was named district player of the year as a senior in 2006... Lettered in basketball and track and was a member of the academic state champion teams during his final two prep seasons... Majored in social psychology at Kansas... Started the Chris Harris Jr. Foundation to support "underdogs"—individuals, particularly children, who are at a disadvantage because of circumstances beyond their control... Holds a free Underdog Football Skills Academy in Denver as well as his hometown of Tulsa, Okla.... Volunteers with his wife Leah in the Big Brothers Big Sisters program... Selected as the Broncos' 2014 Ed Block Courage Award winner for his commitment to the principles of sportsmanship and courage... Named the 2013 winner of the Darrent Williams Good Guy Award, an award given for accountability and accessibility in the day-to-day workings of the season presented by the Denver chapter of the Pro Football Writers of America... Chris Harris Jr. was born on June 18, 1989, in Bixby, Okla.

	H	AR	RIS .	אי <b>.</b> מ	s Ri	EGUL4	AR SE	ASC	N	RE	CORE			
Year Club	G	S	UT	Α	TT	S-Yds.	I-Yds.	PD	FF	FR	TD-Int.	TD-FR	S	Pts.
2011 Denver	16	4	56	9	65	0-0	1-15	6	0	1	0	0	0	0
2012 Denver	15	12	51	10	61	2.5-17.5	3-144	9	0	1	2	0	0	12
2013 Denver	16	15	58	7	65	0-0	3-1	14	0	0	0	0	0	0
2014 Denver	16	16	51	4	55	1-2	3-52	17	1	1	0	0	0	0
2015 Denver	16	16	49	9	58	0-0	2-94	6	2	0	1	0	0	6
2016 Denver	16	15	57	6	63	0-0	2-36	11	1	1	0	0	0	0
2017 Denver	10	10	24	5	29	0-0	1-23	5	0	0	0	0	0	0
CAREER TOTALS	105	88	346	50	346	3.5-19.5	15-365	68	4	4	3	Ó	Ó	18

**ADDITIONAL STATISTICS:** Special-teams tackles — 2011 (6), TOTAL (6). Special-teams fumble recoveries — 2011 (1), 2012 (1), TOTAL (2).

		НА	RRI	5 J	R.'S	POST	SEAS	ON	RE	со	RD			
Year Club	G	S	UT	Α	TT	S-Yds.	I-Yds.	PD	FF	FR	TD-Int.	TD-FR	S	Pts.
2011 Denver	2	1	7	6	13	0-0	0-0	0	0	0	0	0	0	0
2012 Denver	1	1	3	0	3	0-0	0-0	4	0	0	0	0	0	0
2013 Denver	1	1	2	0	2	0-0	0-0	1	0	0	0	0	0	0
2014 Denver	1	1	3	0	3	0-0	0-0	1	0	0	0	0	0	0
2015 Denver	3	3	12	2	14	1-4	0-0	2	0	0	0	0	0	0
CAREER TOTALS	8	7	27	8	35	1-4	0-0	8	Ó	Ō	Ó	Ó	Ó	Ó


#### HARRIS JR.'S SINGLE-GAME HIGHS

(Postseason in parentheses)

**Tackles** — 11 vs. Jacksonville, 10/13/13 (8 at New England, 1/14/12). **Interceptions** — 2 at San Diego, 10/15/12 (none). **Interception return yards** — 98 at Baltimore, 12/16/12 (none). **Passes defensed** — 4, twice, last, vs. Arizona, 10/5/14 (4 vs. Baltimore, 1/12/13). **Sacks** — 1, three times, last vs. Buffalo, 12/7/14 (1 vs. Carolina, 2/7/16). **Sack yards** — 11 vs. Oakland, 9/30/12 (4 vs. Carolina, 2/7/16). **Forced fumbles** — 1, four times, last vs. Houston, 10/24/16 (none). **Fumble recoveries** — 1, four times, last vs. Houston, 10/24/16 (none).

CHRIS HARRIS IR 'S 2017 BY GAME

				(Victo	ries aster	risked)							
2017 D	<b>ENVER</b> (3-7)		ТА		s								
Date	Opponent	P/S	UT	Α	TT	S-Yds.	I-Yds.	PD	FF	FR			
Sep 11	vs. LA Chargers*	S	1	0	1	0-0	0-0	1	0	0			
Sep 17	vs. Dallas*	S	6	0	6	0-0	1-23	2	0	0			
Sep 24	at Buffalo	S	3	0	3	0-0	0-0	0	0	0			
Oct 1	vs. Oakland*	S	3	2	5	0-0	0-0	1	0	0			
Oct 15	vs. New York Giants	S	0	2	2	0-0	0-0	0	0	0			
Oct 22	at LA Chargers	S	2	1	3	0-0	0-0	0	0	0			
Oct 30	at Kansas Čity	S	1	0	1	0-0	0-0	0	0	0			
Nov 5	at Philadelphía	S	2	0	2	0-0	0-0	1	0	0			
Nov 12	vs. New England	S	5	0	5	0-0	0-0	0	0	0			
Nov 19	vs. Cincinnati	S	1	0	1	0-0	0-0	0	0	0			
Season 1	Totals	10/10	24	5	29	0-0	1-23	5	0	0			



### HARRIS AT A GLANCE:

• A third-year defensive end who played 18 games (1 start) with Oakland (2014-15) and Denver (2017) in addition to spending time on practice squads and competing in training camp with the Raiders (2014-15), Jets (2016) and Cowboys (2016).

- Posted 10 tackles (4 solo) and one sack (9 yds.) in eight games with Oakland from 2014-15.
- Totaled 173 tackles (72 solo), 14 sacks, one forced fumble, four fumble recoveries, one interception and five passes defensed during his three season at Illinois State University.
- Joined the Broncos as a future contract signee on Jan. 25, 2017.
- Selected by Oakland in the seventh round (235th overall) of the 2014 NFL Draft.

**CAREER TRANSACTIONS:** Signed by Oakland as a draft choice 5/20/14; Waived by Oakland 9/18/14; Signed by Oakland (practice squad) 9/20/14; Signed by Oakland (active roster) 12/24/14; Waived by Oakland 9/5/15; Signed by Oakland (practice squad) 9/8/15; Signed by Oakland (active roster) 10/24/15; Waived by Oakland 10/31/15; Signed by Oakland (practice squad) 11/3/15; Signed by Oakland (active roster) 11/19/15; Waived by Oakland 5/16/16; Signed by N.Y. Jets 6/1/16; Waived by N.Y. Jets 8/28/16; Signed by Dallas (practice squad) 12/22/16; Waived by Dallas 1/10/17; Signed by Denver to a future contract 1/25/17.



**2017:** Harris made his first career start and blocked a potential game-tying field goal with :05 seconds remaining vs. LAC (9/11)... Assisted on one tackle vs. Dal. (9/17)... Made two tackles (1 solo) and sacked Tyrod Taylor for five yards at Buf. (9/24)... Sacked Derek Carr for four yards vs. Oak. (10/1)... Tallied three tackles (2 solo) and one pass defensed vs. NYG (10/15)... Posted two solo tackles at LAC (10/22)... Registered three solo tackles at K.C. (10/30)... Notched three solo tackles and one pass defensed at Phi. (11/5)... Totaled two tackles (1 solo) vs. N.E. (11/12)... Had one solo stop vs. Cin. (11/19).

**<u>2016</u>**: Harris competed in training camp with the N.Y. Jets and spent three weeks competing on Dallas' practice squad.

**2015:** Harris played seven games with Oakland in addition to competing on the club's practice squad... Recorded 12 tackles (9 solo) and one sack (9 yds.)... Made his season-debut at S.D. (10/25)... Posted five solo tackles vs. G.B. (12/20)... Notched his first career sack (9 yds.) at K.C. (1/3).

**2014:** Selected by Oakland in the seventh round (235th overall) of the 2014 NFL Draft, Harris appeared in one contest with the Raiders after spending the first 16 weeks of the season on the team's practice squad... Made his NFL debut in the season finale at Den. (12/28) and made two tackles (1 solo).

**<u>COLLEGE</u>**: Harris played three years at Illinois State University after transferring from the University of Wisconsin following his freshman season, seeing action in 33 games (27 starts)... Totaled 173 tackles (72 solo), 14 sacks, one forced fumble, four fumble recoveries, one interception and five passes defensed... Started all 13 games as a senior, earning first-team All-Missouri Valley Football Conference honors after posting 85 tackles (30 solo), seven sacks (38 yds.), one interception, three passes defensed, one forced fumble and three fumble recoveries.

**<u>PERSONAL</u>**: Harris attended Homestead High School in Mequon, Wisc., where he was a *Milwaukee Journal Sentinel* all-area selection and Area Player of the yYear as a senior... Finished his senior season with 87 tackles, seven sacks, two forced fumbles and one fumble recovery... Shelby Harris was born on Aug. 11, 1991, in Milwaukee.

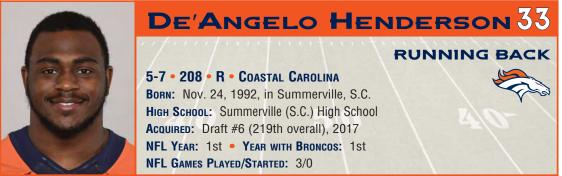
		НА	RRI	s' R	EGL	JLAR	SEAS	ON	RE	CO	RD			
Year Club	G	S	UT	Α	TT	S-Yds.	I-Yds.	PD	FF	FR	TD-Int.	TD-FR	S	Pts.
2014 Oakland	1	0	1	1	2	0-0	0-0	0	0	0	0	0	0	0
2015 Oakland	7	0	9	3	12	1-9	0-0	0	0	0	0	0	0	0
2016 NYJ/DAL						PI	RACTICE S	QUAD						
2017 Denver	10	1	14	6	20	2-9	0-0	2	0	0	0	0	0	
CAREER TOTALS	18	1	24	10	34	3-19	0-0	2	Ó	Ó	Ó	Ó	Ó	0
	TIOTIO						<u>,</u>							

**ADDITIONAL STATISTICS:** Blocked a field goal vs. Los Angeles Chargers, 9/11/17.



				(Victo	ries aster	isked)								
2017 D	ENVER (3-7)		ТА		s									
Date														
Sep 11	vs. LA Chargers*	S	0	2	2	0-0	0-0	0	0	0				
Sep 17	vs. Dallas*	Р	0	1	1	0-0	0-0	0	0	0				
Sep 24	at Buffalo	Р	1	1	2	1-5	0-0	0	0	0				
Oct 1	vs. Oakland*	Р	1	0	1	1-4	0-0	0	0	0				
Oct 15	vs. New York Giants	Р	2	1	3	0-0	0-0	1	0	0				
Oct 22	at LA Chargers	Р	2	0	2	0-0	0-0	0	0	0				
Oct 30	at Kansas Čity	Р	3	0	3	0-0	0-0	0	0	0				
Nov 5	at Philadelphia	Р	3	0	3	0-0	0-0	1	0	0				
Nov 12	vs. New England	Р	1	1	2	0-0	0-0	0	0	0				
Nov 19	vs. Cincinnati	0-0	0-0	0	0	0								
Season 1	Fotals	10/1	14	6	20	2-9	0-0	2	0	0				





# HENDERSON AT A GLANCE:

• A rookie running back who appeared in three games with Denver in 2017.

• Started 39-of-50 games played at Coastal Carolina University, rushing 721 times for 4,635 yards (6.5. avg.) with 58 touchdowns.

• Set an NCAA Division I record by scoring a touchdown in 35 consecutive games (58 total touchdowns), spanning every game he appeared in during the 2014-16 seasons.

• Finished his collegiate career as Coastal Carolina's leading rusher in all major categories, including yards (4,635), attempts (732), rushing scores (58) and 100-yard rushing games (25).

• Selected by the Broncos in the sixth round (219th overall) of the 2017 NFL Draft.

**CAREER TRANSACTIONS:** Signed by Denver as a draft choice 5/10/17.



**2017:** Henderson made his NFL debut on special teams vs. LAC (9/11)... Saw action on special teams vs. Dal. (9/17)... Rushed once for one yard on a fake punt and made one special-teams stop at Buf. (9/24)... Was inactive in Games 4-10.

**COLLEGE:** Henderson started 39-of-50 games played at Coastal Carolina University, rushing 721 times for 4,635 yards (6.5. avg.) with 58 touchdowns... Opened all nine games played at Coastal Carolina University, setting the NCAA Division I record by scoring at least one touchdown in 35 consecutive games (58 total scores)... Rushed 183 times for 1,156 yards (6.3 avg.) with 16 touchdowns in addition to catching 20 passes for 190 yards (9.5 avg.) with two scores... Rushed for more than 100 yards in seven contests, ranking fourth in rushing yards per game (128.4) and fifth in total touchdowns (19) nationally... Started all 12 games, finishing with 222 rushes for 1,346 yards (6.1 avg.) with 16 touchdowns... Added 40 receptions for 403 yards (10.1 avg.) with three touchdowns... Named the Big South Conference Offensive Player of the Year and received recognition on the conference's first team.... Broke the NCAA FCS record for consecutive games with at least in 2014... Posted a career-best 1,534 rushing yards on 234 carries (6.6 avg.) with 20 touchdowns in addition to catching 33 passes for 289 yards (8.8 avg.)... Named First-Team All-Big South after leading the conference in rushing yards per game (109.6), total rushing yards (1,534) and rushing scores (20).

**PERSONAL:** Henderson was named a finalist for South Carolina's 2010 Mr. Football as a senior at Summerville (S.C.) High School... Voted as the Class 4A Running Back of the Year by the South Carolina Coaches Association, leading the state in rushing yards with 2,345 yards while scoring 27 touchdowns... Finished as his school's all-time leading rusher with 4,661 yards to go along with 53 career touchdowns... De'Angelo Henderson was born on Nov. 24, 1992, in Summerville, S.C.

	HE	NC	ER	501	<b>1</b> ′S	RE	GU	LAF	R SE	EAS	SON F	REC	OF	<b>D</b>			
RUSHING RECEIVING SCORING Year Club G S No. Yds. Avg. LG TD No. Yds. Avg. LG TD TD TDr TDp TDrt 2pt Pts.																	
Year Club	G	S	No.	Yds.	Avg.	LG	TD	No.	Yds.	Avg.	LG TD	TD	TDr	TDp	TDrt	2pt F	'ts.
2017 Denver	3	0	1	1	1.0	1	0	0	0	_	— 0	0	0	Ö	0	0	0
CAREER TOTALS	3	0	1	1	1.0	1	0	0	0	—	— O	0	0	0	0	0	0
ADDITIONAL STAT	ADDITIONAL STATISTICS: Special-teams Tackles— 2017 (1), TOTAL (1).																

#### DE ANGELO HENDERSON'S 2017 GAME BY GAME

					(Victo	ories as	terisked	d)						
2017 D	ENVER (3-7)			RU	SHIN	IG			REC	EIVI	NG		SCOR	ING
Date	Opponent	P/S	No.	Yds.	Avg.	LG	TD	No.	Yds.	Avg.	LG	TD	2pt.	Pts.
Sep 11	vs. LA Chargers*	Р	0	0	_		0	0	0	_		0	0	0
Sep 17				0			0	0	0	_		0	0	0
Sep 24	at Buffalo	Р	1	1	1.0	1	0	0	0	_	_	0	0	0
GAMES 4	4-10						IN	ACTIVE						
Season 1	Season Totals 3/0		1	1	1.0	1	0	0	0			0	0	0





#### **HEUERMAN AT A GLANCE:**

• A third-year tight end who played 21 games (6 starts) with Denver (2016-17) after missing his initial NFL season in 2015 with a knee injury suffered during rookie mini camp.

• Played 51 career games (36 starts) at Ohio State University, totaling 52 receptions for 792 yards (15.2 avg.) with seven touchdowns in four seasons.

• Tallied 17 catches for 207 yards (12.2 avg.) with two touchdowns as a senior team co-captain, helping the Buckeyes to the 2014 College Football Playoff National Championship.

• Selected by the Broncos in the third round (92nd overall) of the 2015 NFL Draft.

**<u>CAREER TRANSACTIONS</u>**: Signed by Denver as a draft choice 6/4/15.



**2017:** Heuerman caught one pass for 20 yards vs. LAC (9/11)... Posted one catch for 15 yards vs. Dal. (9/17)... Played at Buf. (9/24)... Started vs. Oak. (10/1)... Recorded two catches for 24 yards (12.0 avg.) and scored his first career touchdown on a 13-yard reception vs. NYG (10/15)... Started at LAC (10/22)... Opened the game and made one catch for 11 yards at K.C. (10/30)... Saw action on offense and special teams at K.C. (11/5)... Made one catch for four yards vs. N.E. (11/12)... Was inactive with a knee injury vs. Cin. (11/19).

**2016:** Heuerman played 12 games (2 starts), catching nine passes for 141 yards (15.7 avg.)... Made his NFL debut and made one catch for 29 yards at Cin. (9/25)... Made two catches for 40 yards (20.0 avg.) vs. N.E. (12/18)... Made his first career start and caught three passes for 32 yards (10.7 avg.) at K.C. (12/25).

**2015:** Selected in the third round of the 2015 NFL Draft (92nd overall), Heuerman tore his ACL in rookie mini camp and missed the 2015 season.

**COLLEGE:** Heuerman played 51 career games (36 starts) at Ohio State University, totaling 52 receptions for 792 yards (15.2 avg.) with seven touchdowns in four seasons... Served as one of Ohio State University's co-captains, starting 14-of-15 games played and tallying 17 catches for 207 yards (12.2 avg.) with two touch-downs his senior year... Helped lead the Buckeyes to the College Football Playoff National Championship... Named a second-team All-Big Ten Conference selection and was on the John Mackey Award (nation's top tight end) mid-season watch list... Started all 14 games as a junior, recording career highs in receptions (26), receiving yards (466) and touchdowns (4) while earning All-Big Ten honorable mention honors... Led all Buckeyes receivers with 17.9 yards per reception... Named the Mackey Award Player of the Week following his career-best five-catch, 116-yard receiving outing vs. Purdue (11/2/13).

**PERSONAL:** Heuerman earned all-conference, all-area and all-district honors as a senior at Barron Collier High School in Naples, Fla... Led Barron Collier to three District 3A titles... Played hockey for eight years and competed on the junior circuit... His father, Paul, was a basketball captain at Michigan and his brother, Mike, played tight end at Notre Dame... Last name is pronounced HIRE-mun... Jeff Heuerman was born on Nov. 24, 1992, in Naples, Fla.

	HE	UEF	RMA	N'S F	REGU	LAF	R SEA	SON	REC	OR	C				
	RECEIVING SCORING														
Year Club	G	S	No.	Yds.	Avg.	LG	TD	TD	TDr	TDp	TDrt	2pt	Pts.		
2015 Denver				IN	IJURĚD R	ESERVE				•		•			
2016 Denver	12	2	9	141	15.7	31	0	0	0	0	0	0	0		
2017 Denver	9	4	6	74	12.3	20	1	1	0	1	0	0	6		
CAREER TOTA	ALS 21	6	15	215	14.3	31	1	1	0	1	0	0	6		



	JEFF HECERWIAN 5 2017 GAME-BI-GAME													
				(Victor	ies aste	risked	)							
2017 DE	ENVER (3-7)			REC		IG		SCOR	ING					
Date	Opponent	P/S	No.	Yds.	Avg.	LG	TD	2pt.	Pts.					
Sep 11	vs. LA Chargers*	Р	1	20	20.0	20	0	0	0					
Sep 17	vs. Dallas*	Р	1	15	15.0	15	0	0	0					
Sep 24	at Buffalo	Р	0	0	_	_	0	0	0					
Oct 1	vs. Oakland*	S	0	0	_	—	0	0	0					
Oct 15	vs. New York Giants	Р	2	24	12.0	13t	1	0	6					
Oct 22	at LA Chargers	S	0	0	_	—	0	0	0					
Oct 30	at Kansas Čity	S	1	11	11.0	11	0	0	0					
Nov 5	at Philadelphia	Р	0	0	_	_	0	0	0					
Nov 12	vs. New England	S	1	4	4.0	4	0	0	0					
Nov 19	vs. Cincinnati			11	VACTIV	=								
Season T	ason Totals		6	74	12.3	20	1	0	6					

# JEFF HEUERMAN'S 2017 GAME-BY-GAME





### JANOVICH AT A GLANCE:

• A second-year fullback who saw action in 21 games (8 starts) with Denver (2016-17), rushing seven times for 41 yards (2.7 avg.) with one touchdown and catching seven passes for 58 yards (8.3 avg.).

• Appeared in 50 games (10 starts) for the University of Nebraska, contributing on offense and special teams.

• Led Nebraska with 13 special-teams tackles in 2015, earning honorable mention All-Big Ten Conference accolades.

• Attended Gretna (Neb.) High School, where he was named first-team All-Nebraska by the *Omaha World-Herald* as a linebacker,

• Selected by the Broncos in the sixth round (176th overall) of the 2016 NFL Draft.

**<u>CAREER TRANSACTIONS</u>**: Signed by Denver as a draft choice 5/12/16.

**2017:** Janovich started vs. LAC (9/11)... Saw action on offense and special teams vs. Dal. (9/17)... Rushed one time for two yards at Buf. (9/24)... Assisted on one special-teams tackle vs. Oak. (10/1)... Posted one solo special-teams stop vs. NYG (10/15)... Rushed one time for three yards and caught two passes for 14 yards (7.0 avg.) at LAC (10/22)... Notched one special-teams stop at K.C. (10/30)... Started and made one special-teams tackle at Phi. (11/5)... Rushed one time for three yards and returned one kickoff for 10 yards vs. N.E. (11/12)... Started vs. Cin. (11/19).

**2016:** Selected by the Broncos in the sixth round (176th overall) of the 2016 NFL Draft, Janovich saw action in 11 games (5 starts) before being placed on injured reserve on Dec. 2... Rushed four times for 33 yards (8.3 avg.) with one touchdown and caught five passes for 44 yards (8.8 avg.) vs. Car. (9/8)... Scored on a 28-yard touchdown run on his first NFL carry against the Panthers to became just the third player in franchise history over the last 30 years to score on his first career rushing attempt... Started his first NFL game at Cin. (9/25).

**COLLEGE:** Janovich appeared in 50 games (10 starts) for the University of Nebraska, contributing on offense at fullback and on various special-teams units... Appeared in 13 games (6 starts) as a senior, finishing with 42 carries for 265 yards (6.3 avg.) with three touchdowns and led the team with 13 special-teams tackles... Totaled 113 yards of offense vs. Southern Miss (9/27)... Saw action in 13 games (2 starts) and caught one pass for 16 yards in 2014... Awarded a scholarship prior to the start of his sophomore season and played 13 games, but did not register any statistics.

**PERSONAL:** Janovich attended Gretna (Neb.) High School, where he was named first-team All-Nebraska by the *Omaha World-Herald* as a linebacker and was part of the *Lincoln Journal Star's* second-team Super State squad as a senior... Led Gretna to the Nebraska Class B semifinals in his senior campaign, leading the team with 112 tackles and rushing for 799 yards with 18 touchdowns... Selected to play in the Nebraska Shrine Bowl... Enjoyed a perfect record during final two seasons in wrestling, winning the 2012 Class B 220-pound championship with a 46-0 record and 2011 the 189-pound title with a 53-0 record... Majored in management at the University of Nebraska... Named to the Nebraska Scholar-Athlete Honor Roll in the spring of 2013... Andy Janovich was born on May 23, 1993, in Gretna, Neb.

	JANOVICH'S REGULAR SEASON RECORD																	
	RUSHING RECEIVING SCORING Year Club G S No. Yds. Avg. LG TD No. Yds. Avg. LG TD TD TDr TDp TDrt 2pt Pts.																	
Year Club	G	S	No.	Yds.	Avg.	LG	TD	No.	Yds.	Avg.	LG	TD	TD	TDr	TDp	TDrt	2pt	Pts.
2016 Denver	11	5	4	33	8.3	28t	1	5	44	8.8	13	0	1	1	Ö	0	0	6
2017 Denver	10	3	3	8	2.6	3	0	2	14	7.0	10	0	0	0	0	0	0	0
CAREER TOTALS	21	8	7	41	5.9	28t	1	7	58	8.3	13	0	1	1	0	0	0	6

**ADDITIONAL STATISTICS:** Special-teams tackles — 2016 (2), 2017 (4), TOTAL (6). Kickoff returns — 2017 (1 for 10 yards, 10 LG, 0 TD), TOTAL (1 for 10 yards, 10 LG, 0 TD).

DENVER BRONCOS

#### JANOVICH'S SINGLE GAME HIGHS

(Postseason in parentheses)

**Rushes** — 1, seven times, last vs. New England, 11/12/17. **Rushing yards** — 28 vs. Carolina, 9/8/16. **Longest rush** —28t vs. Carolina, 9/8/16. **Rushing touchdowns** —1 vs. Carolina, 9/8/16. **Receptions** — 1, five times, last vs. Kansas City, 11/27/16. **Receiving yards** — 13 at Cincinnati, 9/25/16. **Longest reception** —13 at Cincinnati, 9/25/16.

#### ANDY JANOVICH'S 2017 GAME-BY-GAME

					(Victo	ories asi	teriske	d)						
2017 D	ENVER (3-7)			RU	SHIN	IG			REC	EIVI	NG		SCOR	NG
Date	Opponent	P/S	No.	Yds.	Avg.	LG	TD	No.	Yds.	Avg.	LG	TD	2pt.	Pts.
Sep 11	vs. LA Chargers*	S	0	0	—		0	0	0	_		0	0	0
Sep 17	vs. Dallas*	Р	0	0	—	—	0	0	0	—	—	0	0	0
Sep 24	at Buffalo	Р	1	2	2.0	2	0	0	0	—	—	0	0	0
Oct 1	vs. Oakland*	Р	0	0	—	—	0	0	0	—	—	0	0	0
Oct 15	vs. New York Gian	its P	0	0	_	_	0	0	0	—	_	0	0	0
Oct 22	at LA Chargers	Р	1	3	3.0	3	0	2	14	7.0	10	0	0	0
Oct 30	at Kansas Čity	Р	0	0	—	—	0	0	0	—	—	0	0	0
Nov 5	at Philadelphia	S	0	0	—	—	0	0	0	—	—	0	0	0
Nov 12	vs. New England	Р	1	3	3.0	3	0	0	0	_		0	0	0
Nov 19	vs. Cincinnati	S	0	0	—	—	0	0	0	—	—	0	0	0
Season T	ov 19 vs. Cincinnati eason Totals			8	2.7	3	0	2	14	7.0	10	0	0	0





### JONES AT A GLANCE:

- A rookie inside linebacker who has played one game with Denver after competing on practice squads with the Los Angeles Chargers and Seattle Seahawks.
- Saw action in 37 collegiate games (5 starts) at Northwestern University, totaling 70 tackles (44 solo), three sacks (18 yds,), two passes defensed and one fumble recovery.
- Signed with Denver off of Seattle's practice squad on Nov. 7, 2017.
- Entered the NFL with Dallas as a college free agent on May 12, 2017.

**<u>CAREER TRANSACTIONS</u>**: Signed by Dallas as a college free agent 5/12/17; Waived by Dallas 9/2/17; Signed by Los Angeles Chargers (practice squad) 9/4/17; Waived by Los Angeles Chargers 9/6/17; Signed by Seattle (practice squad) 9/19/17; Signed by Denver 11/7/17.



**2017:** Jones, who entered the NFL as a college free agent with Dallas on May 12, competed in training camp with the Cowboys... Spent time competing on practice squads with the Los Angeles Chargers and Seattle Seahawks... Signed to Denver's active roster on Nov. 7... Was inactive vs. N.E. (11/12)... Made his NFL debut on special teams vs. Cin. (11/19).

**COLLEGE:** Jones saw action in 37 games (5 starts) at Northwestern University, totaling 70 tackles (44 solo), three sacks (18 yds,), two passes defensed and one fumble recovery... Appeared in all 13 games (5 starts) as a redshirt senior, finishing with 46 tackles (26 solo), two sacks (13 yds.), two passes defensed and one fumble recovery... Played 13 games as a junior, posting 18 tackles (14 solo) and one sack (5 yds.)... Tallied six tackles between his redshirt freshman and sophomore seasons.

**PERSONAL:** Jones was an all-conference running back for Plano (III.) High School, rushing for 710 yards and eight touchdowns and hauling in 11 passes for 328 yards and five touchdowns in eight games... Also lettered in track and basketball... Won a state championship in the 110 meter hurdles... Double majored in communication studies and economics... Joseph Jones was born on Feb. 21, 1994, in Plano, III.

JONES' REGULAR SEASON RECORD														
Year Club	G	S	UT	A	TT	S-Yds.		PD	FF	FR	TD-Int.	TD-FR	S	Pts.
2017 Denver	1	0	0	0	0	0-0	0-0	0	0	0	0	0	0	0
CAREER TOTALS	1	0	0	0	0	0-0	0-0	0	0	0	0	0	0	0

#### JOSEPH JONES' 2017 GAME-BY-GAME

				(Victo	ries asteri	isked)							
2017 D	ENVER (3-7)		ТА		ES								
Date	Opponent	P/S	UT	Α	TT	S-Yds.	I-Yds.	PD	FF	FR			
	SIGNED BY DENVER (ACTIVE ROSTER) NOV. 7												
Nov 12	vs. New England					INACTIVE							
Nov 19	vs. Cincinnati	Р	0	0	0	0-0	0-0	0	0	0			
Season Totals		1/0	0	0	0	0-0	0-0	0	0	0			





# KERR AT A GLANCE:

• A fourth-year defensive linemen who appeared in 42 games (8 starts) during his first four seasons in the NFL with Indianapolis (2014-16) and Denver (2017).

• Appeared in 12 games (4 starts) with the Colts in 2016, totaling 19 tackles (11 solo), 2.5 sacks (15.5 yds.) and one fumble recovery.

• Earned All-Colonial Athletic Association honors as a junior and senior at the University of Delaware (2012-13) after beginning his collegiate career at the University of Maryland (2009-11).

• Joined the Broncos as an unrestricted free agent (Indianapolis) on March 9, 2017.

• Entered the NFL as a college free agent with Indianapolis on May 11, 2014.

**CAREER TRANSACTIONS:** Signed by Indianapolis as a college free agent 5/11/14; Signed by Denver 3/9/17.



**2017:** Kerr was inactive vs. LAC (9/11) and vs. Dal. (9/17)... Assisted on one tackle at Buf. (9/24)... Was inactive vs. Oak. (10/1) and vs. NYG (10/15)... Saw action at LAC (10/22), at K.C. (10/30) and at Phi. (11/5)... Made three tackles (1 solo) vs. N.E. (11/12)... Played defense and special teams vs. Cin. (11/19).

**2016:** Kerr played 12 games (4 starts) with Indianapolis, recording 19 tackles (11 solo), 2.5 sacks (15.5 yds.) and one fumble recovery... Totaled a career-high five solo tackles and one sack at Den. (9/18).

**2015:** Kerr participated in 12 games (4 starts) with the Colts, notching 29 tackles (16 solo) and one pass defensed... Opened the final four games of the season, recording 15 tackles (9 solo) in those contests.

**2014:** Kerr, who entered the NFL as a college free agent with Indianapolis on May 11, saw action in 12 games as a rookie... Contributed 16 tackles (11 solo), three sacks (6 yds.), one pass defensed and one forced fumble... Produced his first career sack vs. Ten. (9/8)... Posted one sack (4 yds.) and one pass defensed vs. Cin. (10/19).

**COLLEGE:** Kerr played two seasons at the University of Delaware (2012-13) after beginning his collegiate career at the University of Maryland (2009-11)... Started all 22 games played with the Blue Hens after appearing in 25 contests at Maryland... Finished his senior season at Delaware with 57 tackles (28 solo), 3.5 sacks, four passes defensed and two forced fumbles en route to first-team All-Colonial Athletic Association honors... Earned second-team All-CAA honors as a junior after starting all 11 games and leading a defensive front that ranked second in the conference in rushing defense (134.2 ypg)... Finished his junior season with 27 tackles (15 solo), one sack, one interception and two fumble recoveries... Recorded 23 tackles (8 solo) in his two season at Maryland before sitting out the 2011 season due to NCAA transfer rules.

**PERSONAL:** Kerr attended Quince Orchard High School in Gaithersburg, Md., and spent one season at Fork Union (Va.) Military Academy before college... Earned all-Met, all-county and all-state honors in both 2006 and 2007... Zach Kerr was born on Aug. 29, 1990, in Virginia Beach, Va.

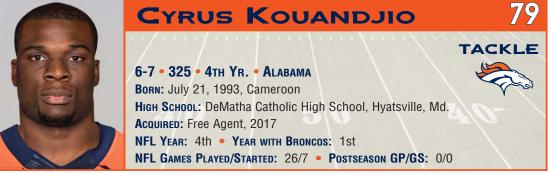
	KERR'S REGULAR SEASON RECORD														
Year	Club	G	S	UT	Α	TT	S-Yds.	I-Yds.	PD	FF	FR	TD-Int.	TD-FR	S	Pts.
2014	Indianapolis	12	0	11	5	16	3-6	0-0	1	1	0	0	0	0	0
2015	Indianapolis	12	4	16	13	29	0-0	0-0	1	0	0	0	0	0	0
2016	Indianapolis	12	4	11	8	19	2.5-15.5	0-0	0	0	1	0	0	0	0
2017	Denver	6	0	1	3	4	0-0	0-0	0	0	0	0	0	0	0
CARE	ER TOTALS	42	8	39	29	68	5.5-21.5	0-0	2	1	1	0	0	0	0



# ZACH KERR'S 2017 GAME-BY-GAME

	(Victories asterisked)														
2017 D	<b>ENVER</b> (3-7)		ТА		s										
Date Sep 11	<b>Opponent</b> vs. LA Chargers*	P/S	UT	A	TT	S-Yds. Inactive	I-Yds.	PD	FF	FR					
Sep 17 Sep 24 Oct 1	vs. Dallas* at Buffalo vs. Oakland*	Ρ	0	1	1	INACTIVE 0-0 INACTIVE	0-0	0	0	0					
Oct 15 Oct 22	vs. New York Giants at LA Chargers	Р	0	0	0	INACTIVE INACTIVE 0-0	0-0	0	0	0					
Oct 30	at Kansas Čity	P	Ō	Ō	0	0-0	0-0	Ō	Ō	0					
Nov 5 Nov 12	at Philadelphia vs. New England	P P P	0 1	0 2	0	0-0 0-0	0-0 0-0	0 0	0 0	0 0					
	Nov 19 vs. Cincinnati Season Totals		0 1	0 <b>3</b>	0 4	0-0 <b>0-0</b>	0-0 <b>0-0</b>	0	0	0					





# KOUANDJIO AT A GLANCE:

• A fourth-year offensive lineman who played three seasons with Buffalo (2014-16) in addition to competing in training camp with Detroit in 2017.

• Appeared in 25 games (7 starts) during his three seasons with the Bills, opening five games at left tackle, one game at right tackle and one game as an extra offensive lineman.

• Saw action in 35 games (27 starts) at the University of Alabama (2011-13), winning a pair of National Championships during his collegiate career.

• Joined the Broncos as a free agent on Nov. 7, 2017.

Selected by the Bills in the second round (44th overall) of the 2013 NFL Draft.

**<u>CAREER TRANSACTIONS</u>**: Signed by Buffalo as a draft choice 5/29/14; Waived by Buffalo 5/24/17; Signed by Detroit 6/15/17; Waived by Detroit 8/29/17; Signed by Denver 11/7/17.

**2017:** Kouandjio competed with Detroit in training camp before being waived on Aug. 29... Signed by Denver on Nov. 7... Made his Broncos debut on special teams vs. N.E. (11/12)... Was inactive vs. Cin. (11/19).

**2016:** Kouandjio appeared in 12 games (5 starts) for the Bills, helping pave the way for an offense that finished first in rushing yards (2,630) and rushing touchdowns (29)... Opened the game at left tackle on five occasions, including the final three games of the season.

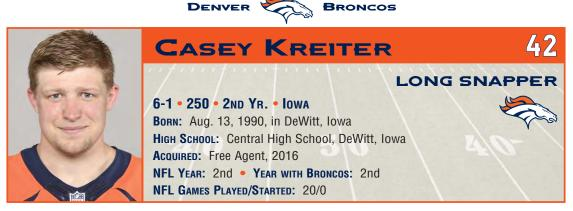
**2015:** Kouandjio played 12 games (2 starts) during his second season in Buffalo, contributing to an offense that finished first in the league in rushing yards (2,432) and rushing touchdowns (19)... Earned his first NFL start at right tackle at Jac. (10/25).

**2014:** Selected by Buffalo in the second round (44th overall) of the 2014 NFL Draft, Kouandjio saw action in on game... Made his NFL debut vs. K.C. (11/9).

**COLLEGE:** Kouandjio played 35 games (27 starts) at the University of Alabama (2011-13), winning a pair of National Championship during his collegiate career... Named an Outland Trophy semifinalist, First-Team All-American and First-Team All Southeastern Conference during his junior season... Opened all 14 games at left tackle as a sophomore in 2012, contributing to an offense that had 10 separate 100-yard rushing performances... Appeared in eight games as a true freshman.

**PERSONAL:** Kouandjio (pronounced KWAN-jo) attended DeMatha Catholic High School in Hyatsville, Md... Was born on July 21, 1993, in Cameroon, before moving to the United States when he was five years old.

	кс	UA	NDJIO'S REGULAR SEASON RECORD
Year Club	G	S	
2014 Buffalo	1	0	
2015 Buffalo	12	2	
2016 Buffalo	12	5	
2017 Denver	1	0	
CAREER TOTALS	26	7	
ADDITIONAL STA	TISTICS	: Misc	cellaneous tackles — 2016 (1), TOTAL (1).



### KREITER AT A GLANCE:

• A second-year long snapper who appeared in 20 games with Denver in 2016-17 after spending training camp with Dallas in 2014 and 2015.

• Snapped in 40 games for the University of Iowa, earning honorable mention All-Big Ten Conference honors as a senior.

• Joined the Broncos as a free agent on March 17, 2016.

• Entered the NFL with Dallas as a college free agent on May 12, 2014.

**<u>CAREER TRANSACTIONS</u>**: Signed Dallas as a college free agent 5/12/14; Waived by Dallas 8/26/14; Signed by Dallas 3/17/15; Waived by Dallas 8/31/15; Signed by Denver 4/7/16.



**2017:** Kreiter snapped vs. LAC (9/11)... Made one special-teams tackle vs. Dal. (9/17)... Snapped at Buf. (9/24), vs. Oak. (10/1), vs. NYG (10/15), at LAC (10/22), at K.C. (10/30), at Phi. (11/5), vs. N.E. (11/12) and vs. Cin. (11/19).

**2016:** Kreiter appeared in 10 games with the Broncos before suffering a season-ending calf injury... Made his NFL debut vs. Car. (9/8)... Snapped and made one special-teams tackle at S.D. (10/13)... Placed on injured reserve on Dec 16.

**2015:** Kreiter competed with Dallas in training camp and was waived during final roster cutdowns on Aug. 31.

**<u>2014</u>**: Kreiter spent training camp with Dallas before being waived on Aug. 26.

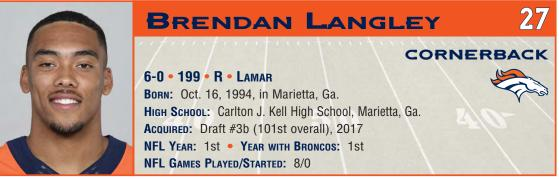
**<u>COLLEGE:</u>** Kreiter snapped in 40 games for the University of Iowa, earning honorable mention All-Big Ten Conference honors as a senior... Recorded nine special-teams tackles during his career on punt coverage... Named Academic All-Big Ten in his last three seasons in college.

**PERSONAL:** Kreiter attended Central High School in DeWitt, Iowa, where he earned first team all-state honors as a senior and second team accolades as a junior... Competed in wrestling, baseball and track and field... Spent his time out of football teaching in Iowa... Casey Kreiter was born on Aug. 13, 1990, in DeWitt, Iowa.

**CRD** 

	KRE	ITE	R'S REGULAR SEASON REC
Year Club	G	S	
2016 Denver	10	0	
2017 Denver	10	0	
CAREER TOTALS	20	0	
ADDITIONAL STATI	STICS: Spe	cial-tean	ns tackles — 2016 (1), 2017 (1), TOTAL (2)





# LANGLEY AT A GLANCE:

• A rookie cornerback who played eight games with Denver in 2017.

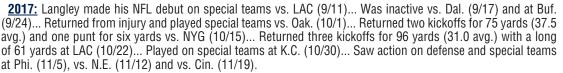
• Appeared in 22 games (14 starts) in two seasons at Lamar University (2015-16) after beginning his collegiate career at the University of Georgia (2013-14).

• Registered 76 tackles (52 solo), seven interceptions (135 yds.), 27 passes defensed, one forced fumble and one fumble recovery in 31 games played (18 starts) during his collegiate career.

• Named First-Team All-Southland Conference as a defensive back and return specialist following the 2016 season.

Selected by the Broncos in the third round (101st overall) of the 2017 NFL Draft.

**CAREER TRANSACTIONS:** Signed by Denver as a draft choice 5/12/17.



**COLLEGE:** Langley appeared in 22 games (14 starts) in two seasons at Lamar University (2015-16) after beginning his collegiate career at the University of Georgia (2013-14)... Started all 11 games played in 2016 recording 43 tackles (28 solo), six interceptions (49 yds.), 13 passes defensed and one forced fumble... Named First-Team All-Southland Conference as a defensive back and return specialist... Led the Southland Conference and tied for fifth nationally with his six picks... Returned 21 punts for 245 yards (11.7 avg.) with two touchdowns... Played 11 games (3 starts) at wide receiver and cornerback in his first season at Lamar... Finished with 21 tackles (16 solo), one interception returned for a touchdown (86 yds.) and 12 passes defensed... Caught four passes for 51 yards (12.8 avg.) with one touchdown... Did not play during the 2014 season at Georgia... appeared in nine games (4 starts) at Georgia as a true freshman.

**<u>PERSONAL</u>**: Langley was named the *Marietta Daily Journal* Cobb Defensive Player of the Year following his senior season at Kell High School in Marietta, Ga... Recorded 60 tackles, four interceptions and one fumble recovery while contributing on offense, defense and special teams... Brendan Langley was born on Oct. 16, 1994, in Marietta, Ga.

	L	AN	GLE	Y'S	REC	GULAF	R SEA	sor	N R	EC	ORD			
Year Club	G	S	UT	Α	TT	S-Yds.	I-Yds.	PD	FF	FR	TD-Int.	TD-FR	S	Pts.
2017 Denver	8	0	0	0	0	0-0	0-0	0	0	0	0	0	0	0
CAREER TOTALS	8	0	0	0	0	0-0	0-0	0	0	0	0	0	0	0
ADDITIONAL STATI	STICS	: Punt	returns	-20	17 (1 fo	r 6 yards, 6	6.0 avg., 6	LG), TO	TAL (	1 for 6	yards, 6.0	) avg., 6 L	_G). K	lickoff

#### BRENDAN LANGLEY'S 2017 GAME-BY-GAME

returns — 2017 (5 for 168 yards, 33.6 avg., 61 LG), TOTAL (5 for 168 yards, 33.6 avg., 61 LG).

				(Victo	ries aste	risked)					
2017 D	ENVER (3-7)		ТА		s						
Date	Opponent	P/S	UT	Α	TT	S-Yds.	I-Yds.	PD	FF	FR	
Sep 11	vs. LA Chargers*	Р	0	0	0	0-0	0-0	0	0	0	
Sep 17	vs. Dallas*					INACTIVE					
Sep 24	at Buffalo					INACTIVE					
Oct 1	vs. Oakland*	Р	0	0	0	0-0	0-0	0	0	0	
Oct 15	vs. New York Giants	Р	0	0	0	0-0	0-0	0	0	0	
Oct 22	at LA Chargers	Р	0	0	0	0-0	0-0	0	0	0	
Oct 30	at Kansas City	Р	0	0	0	0-0	0-0	0	0	0	
Nov 5	at Philadelphia	Р	0	0	0	0-0	0-0	0	0	0	
Nov 12	vs. New England	Р	0	0	0	0-0	0-0	0	0	0	
Nov 19	vs. Cincinnati	Р	0	0	0	0-0	0-0	0	0	0	
Season 1	Totals	7/0	0	0	0	0-0	0-0	0	0	0	





### LATIMER AT A GLANCE:

• A fourth-year wide receiver who played 41 regular-season games (2 starts) and three postseason contests in his first four seasons with Denver.

• Caught eight passes for 76 yards (9.5 avg.) and made six special-teams tackles in addition to returning eight kickoffs for 200 yards (25.0 avg.) in 2016.

• Totaled two receptions for 23 yards (11.5 avg.) and two kickoff returns for 22 yards (11.0 avg.) during his rookie season in 2014.

• Opened 24-of-32 games at Indiana University and finished his collegiate career ranked seventh in school history in receptions (135) and yards (2,042).

• Made at least one catch in every game played for Indiana, tying for the fourth most 100-yard receiving games (7) by a Hoosier.

• Selected by the Broncos in the second round (56th overall) of the 2014 NFL Draft.

**CAREER TRANSACTIONS:** Signed by Denver as a draft choice 6/2/14.



**2017:** Latimer made one special-teams stop on punt coverage vs. LAC (9/11)... Caught two passes for 22 yards (11.0 avg.) vs. Dal. (9/17)... Returned three kickoffs for 81 yards (27.0 avg.) at Buf. (9/24)... Was inactive vs. Oak. (10/1), vs. NYG (10/15) and at LAC (10/22)... Posted two catches for 15 yards (7.5 avg.), returned three kickoffs for 48 yards (16.0 avg.) and made one special-teams tackle at K.C. (10/30)... Posted two catches for a career-best 51 yards (25.5 avg.) at Phi. (11/5)... Caught three passes for 28 yards (9.3 avg.) vs. N.E. (11/12)... Made one catch for 21 yards vs. Cin. (11/19).

**2016:** Latimer caught eight passes for 76 yards (9.5 avg.) and made six special-teams tackles in 12 games played (1 start)... Returned eight kickoffs for 200 yards (25.0 avg.)... Posted two special-teams tackles vs. Car. (9/8)... Caught two passes for 12 yards (6.0 avg.) and made one special-teams stop vs. Ind. (9/18)... Caught one pass for 10 yards and returned three kickoffs for 83 yards (27.7 avg.), including a 46-yard kickoff return, at Cin. (9/25)... Converted a first down on a career-long 16-yard reception on a fake punt at Ten. (12/11)... Returned two kickoffs for 52 yards (26.0 avg.) and made two special-teams tackle vs. N.E. (12/18)... Matched a career-high with three catches for 28 yards (9.3 avg.) vs. Oak. (1/1).

**2015:** Latimer played 14 regular-season games (1 start) and three postseason contests, making six catches for 59 yards (9.8 avg.) with one touchdown... Caught three passes for 30 yards (10.0 avg.) vs. K.C. (11/15)... Made his first career start and caught two passes for 22 yards (11.0 avg.) with one touchdown at Chi. (11/22)... Recorded a pair of catches for 18 yards (9.0 avg.) in Denver's AFC Divisional Playoff Game vs. Pit. (1/17)... Caught one pass for 13 yards and made two special-teams tackles in the Bronocs' AFC Championship Game vs. N.E. (1/24)... Saw action on offense and special teams in Denver's Super Bowl 50 victory vs. Car. (2/7).

**2014:** Selected by the Broncos in the second round (56th overall) of the 2014 NFL Draft, Latimer appeared in eight regular-season games as a rookie and totaled two receptions for 23 yards (11.5 avg.) and two kickoff returns for 22 yards (11.0 avg.)... Made his Broncos debut in the season opener vs. Ind. (9/7) and saw action in 10 special-teams plays... Recorded his first career kickoff return (8 yds.) at N.E. (11/2)... Hauled in his first career reception at Oak. (11/9).

**<u>COLLEGE</u>**: Latimer played 32 games (24 starts) at Indiana University and finished his collegiate career ranked seventh in school history in receptions (135) and yards (2,042)... Made at least one catch in every game played for the Hoosiers, tying for the fourth most 100-yard receiving games (7) at Indiana... Started all 12 games as a senior and led\_the team with 72 receptions for 1,096 yards (15.2 avg.) with nine touchdowns... Named a second-team All-Big Ten Conference selection for the second consecutive season and was recognized as Indiana's Anthony Thompson Most Valuable Player.

**PERSONAL:** Latimer competed at wide receiver and defensive back at Jefferson Township High School in Dayton, Ohio, where he was named a first-team all-conference selection following his senior season... Scored 12 offensive touchdowns, one defensive touchdown and five special-teams touchdowns during his final prep campaign... Latimer's late father, Colby, was a member of the Bowling Green football team in 1986... Raises money for the American Cancer Society by donating proceeds from T-shirt sales on his personal website... Cody Derek Latimer was born on Oct. 10, 1992, in Dayton, Ohio.

### 

		LA	FIME	ERE	5 RE	ΞG		AR S	5EA	150	N	RE	$\mathbf{CO}$	RD			
				RECE	IVING				PUNT	RETU	RNS			KICK	OFF R	ETUR	NS
Club	G	S	No.	Yds.	Avg.	LG	TD	No.	Yds.	Avg.	LG	TD	No.	Yds.	Avg.	LG	TD.
Denver	8	0	2	23	11.5	14	0	0	0	_	_	0	2	22	11.0	14	0
Denver	14	1	6	59	9.8	15	1	0	0		_	0	0	27		27	0
Denver	12	1	8	76	9.5	16	0	0	0		_	0	8	200	25.0	46	0
Denver	7	0	10	137	13.7	32	0	0	0	_	_	0	8	190	23.8	36	0
R TOTALS	41	2	26	295	11.3	32	1	0	0	—	—	0	18	439	24.4	46	0
	Denver Denver Denver Denver	<b>Club G</b> Denver 8 Denver 14 Denver 12 Denver 7	ClubGSDenver80Denver141Denver121Denver70	Club         G         S         No.           Denver         8         0         2           Denver         14         1         6           Denver         12         1         8           Denver         7         0         10	RECE           Club         G         S         No.         Yds.           Denver         8         0         2         23           Denver         14         1         6         59           Denver         12         1         8         76           Denver         7         0         10         137           R TOTALS         41         2         26         295	RECEIVING           Club         G         S         No.         Yds.         Avg.           Denver         8         0         2         23         11.5           Denver         14         1         6         59         9.8           Denver         12         1         8         76         9.5           Denver         7         0         10         137         13.7	RECEIVING           Club         G         S         No.         Yds.         Avg.         LG           Denver         8         0         2         23         11.5         14           Denver         14         1         6         59         9.8         15           Denver         12         1         8         76         9.5         16           Denver         7         0         10         137         13.7         32           R TOTALS         41         2         26         295         11.3         32	RECEIVING           Club         G         S         No.         Yds.         Avg.         LG         TD           Denver         8         0         2         23         11.5         14         0           Denver         14         1         6         59         9.8         15         1           Denver         12         1         8         76         9.5         16         0           Denver         7         0         10         137         13.7         32         0           R TOTALS         41         2         26         295         11.3         32         1	RECEIVING           Club         G         S         No.         Yds.         Avg.         LG         TD         No.           Denver         8         0         2         23         11.5         14         0         0           Denver         14         1         6         59         9.8         15         1         0           Denver         12         1         8         76         9.5         16         0         0           Denver         7         0         10         137         13.7         32         0         0           R         TOTALS         41         2         26         295         11.3         32         1         0	RECEIVING         PUNT           Club         G         S         No.         Yds.         Avg.         LG         TD         No.         Yds.           Denver         8         0         2         23         11.5         14         0         0           Denver         14         1         6         59         9.8         15         1         0         0           Denver         12         1         8         76         9.5         16         0         0         0           Denver         7         0         10         137         13.7         32         0         0         0           R         TOTALS         41         2         26         295         11.3         32         1         0         0	RECEIVING         PUNT RETU           Club         G         S         No.         Yds.         Avg.         LG         TD         No.         Yds.         Avg.           Denver         8         0         2         23         11.5         14         0         0         —           Denver         14         1         6         59         9.8         15         1         0         0         —           Denver         12         1         8         76         9.5         16         0         0         0         —           Denver         7         0         10         137         13.7         32         0         0         0         —           R <totals< td="">         41         2         26         295         11.3         32         1         0         0         —</totals<>	RECEIVING         PUNT RETURNS           Club         G         S         No.         Yds.         Avg.         LG         TD         No.         Yds.         Avg.         LG           Denver         8         0         2         23         11.5         14         0         0         —         —           Denver         14         1         6         59         9.8         15         1         0         0         —         —           Denver         12         1         8         76         9.5         16         0         0         —         —           Denver         7         0         10         137         13.7         32         0         0         0         —         —           R <totals< td="">         41         2         26         295         11.3         32         1         0         0         —         —</totals<>	RECEIVING         PUNT RETURNS           Club         G         S         No.         Yds.         Avg.         LG         TD         Do.         Yds.         Avg.         LG         TD         Do         O         O         O         O         O         Do         <	RECEIVING         PUNT RETURNS           Club         G         S         No.         Yds.         Avg.         LG         TD         No.           Denver         8         0         2         23         11.5         14         0         0          0         2           Denver         14         1         6         59         9.8         15         1         0         0        0         0         0           Denver         12         1         8         76         9.5         16         0         0	RECEIVING         PUNT RETURNS         KICK           Club         G         S         No.         Yds.         Avg.         LG         TD         No.         Yds.         Denver         14         1         6         59         9.8         15         1         0         0         -         0         0         2         22         Denver         12         1         8         76         9.5         16         0         0         0         -         0         8         200         Denver         7         0         10         137         13.7         32         0         0         -         0         8         190           R         TOTALS         41         2         26         295         11.3         32         1         0         0         -         0         18         439	Club         G         S         No.         Yds.         Avg.         LG         TD         Q         22         21         10         Q         Q         Q         22         11.0         Q         Q         Q         Q         Q         Q         Q         Q         Q         Q         Q         Q         Q         Q         Q         Q         Q	RECEIVING         PUNT RETURNS         KICKOFF RETURNS           Club         G         S         No.         Yds.         Avg.         LG         TD         No.         Yds.         Avg.         LG         TD         No.         Yds.         Avg.         LG         DD         DD         Z         Z2         Z11.0         Z4         Z4 <thz4< th=""> <thz4< th=""> <thz4< th=""></thz4<></thz4<></thz4<>

**ADDITIONAL STATISTICS:** Special-teams tackles — 2015 (4), 2016 (6), 2017 (2), TOTAL (12). Special-teams FR — 2017 (1), TOTAL (1). Miscellaneous tackles — 2015 (1), 2016 (1), TOTAL (2). Rushing — 2015 (2 rushes for 1 yard (0.5 avg., 0 TD)), TOTAL (2 rushes for 1 yard (0.5 avg., 0 TD)).

		L.	.ATI	ME	R'S	PC	ST	'SE/	ASC	NC	RECO	ORD		
				RECE	IVING			K		F RET	URNS	k	(ICKOFF RI	TURNS
Year Club	G	S	No.	Yds.	Avg.	LG	TD	No.	Yds.	Avg.	LG TD	No. Y	ds. Avg.	LG TD.
2014 Denver	0	0	0	0	0.0	—	0	0	0	0.0	— 0	0	0 0.0	— 0
2015 Denver	3	0	2	18	9.0	12	0	0	0	0.0	— 0	0	0 0.0	— 0
CAREER TOTALS	3	0	2	18	9.0	12	0	0	0	0.0	— O	0	0 0.0	— O
ADDITIONAL STAT	ISTIC	<b>S:</b> Spe	ecial-tea	ams tac	kles –	- 20	15 (2),	TOTAL	. (2).					

#### CODY LATIMER'S 2017 GAME-BY-GAME

				(Victor	ries aste	erisked	1)			
2017 DE	ENVER (3-7)			REC	EIVIN	IG		SCOR	ING	
Date	Opponent	P/S	No.	Yds.	Avg.	LG	TD	2pt.	Pts.	
Sep 11	vs. LA Chargers*	Р	0	0	_	—	0	0	0	
Sep 17	vs. Dallas*	Р	2	22	11.0	13	0	0	0	
Sep 24	at Buffalo	Р	0	0	_		0	0	0	
Oct 1	vs. Oakland*				11	VACTI	VE			
Oct 15	vs. New York Giants				11	VACTI	VE			
Oct 22	at LA Chargers				11	VACTI	VE			
Oct 30	at Kansas Čity	Р	2	15	7.5	11	0	0	0	
Nov 5	at Philadelphia	Р	2	51	25.5	32	0	0	0	
Nov 12	vs. New England	Р	3	28	9.3	11	0	0	0	
Nov 19	vs. Cincinnati	Р	1	21	21.0	21	0	0	0	
Season To	otals	7/0	10	137	13.7	32	0	0	0	





# LEARY AT A GLANCE:

• A sixth-year offensive lineman who started 57-of-58 regular-season games and three playoff contests during his first six NFL seasons with Dallas (2012-16) and Denver (2017).

• Appeared in 13 games (12 starts) in 2016, helping Dallas rank second in the NFL in rushing (149.8 ypg) as part of an offensive line that Pro Football Focus ranked No. 1 in both run blocking and pass blocking.

• Did not allow a sack during the 2016 season according to STATS LLC.

• Started 31-of-32 possible regular-season games for the Cowboys from 2013-14 after spending most of his rookie season on the team's practice squad.

• Contributed to Dallas allowing the fourth-fewest sacks (65) in the NFL during the 2013-14 seasons while posting the league's fifth-highest rushing average (4.6) in that span.

• Played 44 games (36 starts) at left tackle and right guard at the University of Memphis, earning second-team All-Conference USA honors as a senior.

• Joined the Broncos as an unrestricted free agent (Dallas) on March 9, 2017.

• Entered the NFL as a college free agent with Dallas on April 30, 2012.

**<u>CAREER TRANSACTIONS</u>**: Signed by Dallas as a college free agent 4/30/12; Waived by Dallas 8/31/12; Signed by Dallas (practice squad) 9/1/12; Signed by Dallas (active roster) 12/22/12; Signed by Denver as an unrestricted free agent 3/9/17.



**2017:** Leary started at right guard in his Broncos debut vs. LAC (9/11)... Started at right guard vs. Dal. (9/17), at Buf. (9/24), vs. Oak. (10/1), vs. NYG (10/15), at LAC (10/22), at K.C. (10/30), at Phi. (11/5), vs. N.E. (11/12) and vs. Cin. (11/19).

**2016:** Leary opened 12-of-13 regular-season games and one postseason contest, helping Dallas rank second in the NFL in rushing (149.8 ypg) as part of an offensive line that Pro Football Focus ranked No. 1 in both run blocking and pass blocking... Did not allow a sack according to STATS LLC... Blocked for an offense that ranked fifth in the NFL in total offense (376.7) and scoring (26.3 ppg).

**2015:** Leary started all four games played for the Cowboys... Battled a groin injury early in the season and started three of the first five games... Was inactive for 10 weeks before opening the team's season finale.

**2014:** Leary opened all 15 regular-season games and two postseason contests for Dallas, contributing to an offense that ranked in the top-10 in total offense (383.6 ypg), rushing (147.1 ypg) and scoring (29.2 ppg)... Made his postseason debut in Dallas' NFC Wild Card Game vs. Det. (1/4).

**2013:** Leary started all 16 games at left guard for Dallas after earning the starting job in training camp... Made his NFL debut and first career start vs. NYG (9/8).

**2012:** Leary, who entered the NFL with Dallas as a college free agent on April 30, spent most of the season on the team's practice squad before being promoted to the active roster for the final two games of the season.

**<u>COLLEGE</u>**: Leary appeared in 44 games (36 starts) at left tackle and right guard at the University of Memphis, earning second-team All-Conference USA honors as a senior... Was a three-year starter on the offensive line, opening 30 games at left tackle and six at right guard... Selected to the 2008 All-Conference USA Freshman Team after playing in eight-of-13 games at left tackle and right tackle.

**<u>PERSONAL</u>**: Leary began playing football during his junior year at South Lab High School in Baton Rouge, La., becoming a team captain and first-team All-District 7-1A honoree as a senior... Ron Leary was born on April 29, 1989, in Baton Rouge, La.



			LEARY'S REGULAR SEASON RECORD
<b>Year</b> 2012	<b>Club</b>	<b>G</b>	<b>S</b>
	Dallas	0	0
2013	Dallas	16	16
2014	Dallas	15	15
2015	Dallas	4	4
2016	Dallas	13	12
2017	Denver	10	10
		58 ISTICS	<b>57</b> Miscellaneous tackles — 2013 (1), 2014 (3), 2017 (2), TOTAL (6). Miscellaneous FR — 2016 (1),
		L	ARY'S POSTSEASON SEASON RECORD
<b>Year</b>	<b>Club</b>	<b>G</b>	<b>S</b>
2014	Dallas	2	2
2016	Dallas	1	1

CAREER TOTALS 3 3





#### LYNCH AT A GLANCE:

• A second-year quarterback who played three games (2 starts) as a rookie with Denver in 2016, completing 49-of-83 passes (59.0%) for 497 yards with two touchdowns and one interception.

• Started all 38 games played at the University of Memphis, completing 758-of-1,205 passes (62.9%) for 8,863 yards with 59 touchdowns and 23 interceptions in addition to rushing for 17 scores.

• Finished second in school history in career passing yards (8,863), touchdown passes (59) and completion percentage (62.9).

• Led the Tigers to a 9-4 record as a junior in 2015, completing 296-of-443 passes for 3,776 yards (66.8%) with 28 touchdowns and four interceptions.

• Earned All-American Athletic Conference honors following his final two collegiate seasons.

• Selected by the Broncos in the first round (26th overall) of the 2016 NFL Draft.

**CAREER TRANSACTIONS:** Signed by Denver as a draft choice 6/9/16.



**2017:** Lynch was inactive vs. LAC (9/11), vs. Dal. (9/17), at Buf. (9/24), vs. Oak. (10/1), vs. NYG (10/15), at LAC (10/22), at K.C. (10/30), at Phi. (11/5) and vs. N.E. (11/12)... Was active, but did not play vs. Cin. (11/19).

**2016:** Selected by the Broncos in the first round (26th overall) of the 2016 NFL Draft, Lynch played three games (2 starts)... Completed 49-of-83 passes (59.0%) for 497 yards with two touchdowns and one interception the season... Made his NFL debut when he entered the game in the second quarter at T.B. (10/2), finishing 14-of-24 passing (58.3%) for 170 yards with one touchdown (94.1 rtg.)... Made his first career start vs Atl. (10/9) and completed 23-of-35 passes (65.7%) for 223 yards with one touchdown and one interception (81.0 rtg.)... Led his first career win at Jac. (12/4), completing 12-of-24 passes (50.0%) for 104 yards while adding 11 yards rushing on two carries.

**COLLEGE:** Lynch opened all 38 games played at the University of Memphis, completing 758-of-1,205 passes (62.9%) for 8,863 yards with 59 touchdowns and 23 interceptions in addition to rushing for 17 scores... Started all 13 games in his final collegiate season as a redshirt junior, completing 296-of-443 passes (66.8%) for 3,776 yards with 28 touchdowns and four interceptions... Named one of five finalists for the Johnny Unitas Golden Arm Award and a semifinalist for the Davey O'Brien National Quarterback Award and the 79th Maxwell Award in addition to first-team All-American Conference... Tied an NCAA record for the most touchdown passes (7) in a half in the first half against SMU (11/28/15)... Started all 13 games for the Tigers in 2014, completing 259-of-413 passes (62.7%) for 3,031 yards with 22 touchdown and nine interceptions in addition to rushing for 321 yards and 13 scores... Established a school record for total yards of offense (3,352) while earning AAC second-team honors... Started 12 games as a redshirt freshman, throwing for 2,056 yards on 203-of-349 passing (58.2%) with nine touchdowns and 10 interceptions... Redshirted during his true freshman season at Memphis.

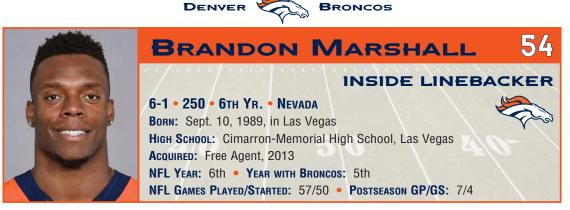
**PERSONAL:** Lynch played quarterback at Trinity Christian Academy in Deltona, Fla... Passed for more than 3,000 yards combined during is junior and senior seasons despite missing half of his final season with a knee injury... Threw for 237 yards and three touchdowns in the Central Florida All-Star Game in December of 2011, earning the game's MVP award... Majored in Sports and Leisure Management at the University of Memphis... Earned Tiger 3.0 list recognition for the Fall 2012, Spring 2013 and Spring 2014 semesters... Paxton Lynch was born on Feb. 12, 1994, in San Antonio.

	L.		1CH	'S RE	EGUL	_AR	SEAS	ON	I RE	CO	RD			
						PASSII	NG							
Year Club	G	S	Att.	Comp.	Pct.	Yds.	Yds./Att.	TD	%	Int.	%	LG	Sack/Yds.	Rtg.
2016 Denver	3	2	83	49	59.0	497	6.0	2	2.4	1	1.2	31	9/42	79.2
2017 Denver	0	0	0	0	0	0	0/0	0	0	0	0	0	0/0	0
CAREER TOTALS	3	2	83	49	<b>59.0</b>	497	6.0	2	2.4	1	1.2	31	9/42	79.2
ADDITIONAL OTATI			- 11		0010 11	TOTA	1 (1)							

ADDITIONAL STATISTICS: Miscellaneous FR — 2016 (1), TOTAL (1).



	F	ϷΑΧ	τοΝ	LY	NC	H'S	5 20	017 (	GAM	E-BY-G	iAME	-			
					(V	ictor	ies as	steris	ked)						
	<b>R</b> (3-7)			P	ASS	INC	3					RUS	HING	3	
<b>Opponent</b> GAMES 1-9 vs. Cin (11/19)	P/S	Att.	Comp.	Yds.	Pct.	- 1	NACT			Rtg.	Att.	Yds.	Avg.	LG	TD
Season Totals	0/0	0	0	0	0	0	0	0	0/0	0	0	0	0	0	0
										FIRST NCOS STA			STAR	r	
	<b>2.</b> 3. 4.	Paxto Ken H Steve Charl Brock	er Griese on Lynch (archer DeBerg ey Johns ( Osweild Millen	son		vs vs at at at	. Mia . <b>Atl</b> . . Hou Cin. Oak. Chi.	. (9/1 (10/ (10/ (11/2 (10/2 (11/2)	<b>Date)</b> 3/1999) <b>9/2016)</b> 4/1987) 2/1981) 22/1972) 2/2015) 1/1994)		<b>10.</b> 24 <b>23</b> 22 21 20 20 20				



### MARSHALL AT A GLANCE:

• A sixth-year linebacker who played 57 career regular-season games (50 starts) and seven playoff contests (4 starts) during his first six NFL seasons with Jacksonville (2012) and Denver (2013-17).

• Opened all 11 games played for Denver in 2016, registering 52 tackles (39 solo) and three passes defensed.

• Finished second on the Broncos with 101 tackles (76 solo) in 2015 in addition to tallying 1.5 sacks (10.5 yds.), one interception, four passes defensed and two forced fumbles.

• Voted by his teammates as the co-recipient of the 2015 Ed Block Courage Award after coming back from a foot injury to post his second consecutive 100-plus tackle season.

• Selected by the local media as the recipient of the Darrent Williams Good Guy Award in 2015, given annually to the Bronco who best exemplifies Williams' enthusiasm, cooperation and honesty while dealing with members of the press.

• Named a 2015 Broncos Community Ambassador award winner.

• Led the Broncos with 110 tackles (88 solo) in 2014 with that total ranking second in the NFL among first-year defensive starters.

• Spent the majority of the 2013 season on the Broncos' practice squad before being elevated to the active roster and appearing in four games (1 reg. season, 3 postseason).

• Saw action in five games for the Jaguars as a rookie in 2012 and contributed three special-teams tackles for the club.

• Totaled 259 career tackles, including 40 stops for a loss, as a four-year starter at the University of Nevada.

• Joined the Broncos as a practice-squad signee on Sept. 2, 2013.

• Selected by Jacksonville in the fifth round (142nd overall) of the 2012 NFL Draft.

**<u>CAREER TRANSACTIONS</u>**: Signed by Jacksonville as a draft choice 6/5/12; Waived by Jacksonville 10/27/12; Signed by Jacksonville 10/30/12; Waived by Jacksonville 11/1/12; Signed by Jacksonville (practice squad) 11/5/12; Signed by Jacksonville (active roster) 12/18/12; Waived by Jacksonville 8/30/13; Signed by Denver (practice squad) 9/2/13; Signed by Denver (active roster) 12/24/13.



**2017:** Marshall led the team with eight tackles (5 solo) vs. LAC (9/11)... Tied for the team lead with seven tackles (6 solo) vs. Dal. (9/17)... Posted a team-tying best 10 tackles (8 solo) and one sack (2 yds.) at Buf. (9/24)... Registered six tackles (3 solo) vs. Oak. (10/1)... Tallied four tackles (1 solo) and one pass defensed vs. NYG (10/15)... Notched seven tackles (3 solo) at LAC (10/22)... Led the team with eight tackles (7 solo) at K.C. (10/30)... Returned a fumble 19 yards for his first career touchdown, sacked Carson Wentz for four yards and recorded six tackles (5 solo) at Phi. (11/5)... Led the team with 10 tackles (7 solo) vs. N.E. (11/12)... Posted three solo tackles vs. Cin. (11/19).

**2016:** Marshall started all 11 games played, finishing with 49 tackles (37 solo) and three passes defensed... Recorded six solo tackles vs. Car. (9/8)... Totaled four solo stops and one pass defensed vs. Ind. (9/18)... Led the team with nine tackles (4 solo) at Cin. (9/25)... Finished with six tackles (4 solo) and one pass defensed vs. K.C. (11/27)... Was inactive the final four games of the season with an injury.

**2015:** Marshall started all 16 regular-season games and all three postseason contests, totaling 100-plus tackles (101) for the second consecutive season and adding 1.5 sacks (10.5 yds.), one interception, four passes defensed and two forced fumbles... Teamed with ILB Danny Trevathan to become the first pair of Broncos since 2009 with 100-plus tackles each in a single season... Registered 14 tackles (9 solo), two passes defensed and one forced fumble in three postseason games... Made five tackles (4 solo) and forced a fumble that led to CB Bradley Roby's 21-yard game-winning fumble return with 0:27 remaining at K.C. (9/17)... Led the team with 12 tackles (11 solo) at Det. (9/27)... Picked off Steelers QB Ben Roethlisberger in the fourth quarter at Pit. (12/20)... Notched four tackles (3 solo) and one pass defensed in Denver's AFC Divisional Playoff Game vs. Pit.



(1/17)... Posted five tackles (4 solo), one pass defensed and one forced fumble in Denver's AFC Championship Game vs. N.E. (1/24)... Tallied five tackles (2 solo) in Denver's Super Bowl 50 victory vs. Car. (2/7).

**2014:** Marshall played in 14 regular-season games (13 starts), totaling a team-high 110 tackles (88 solo), two sacks (17 yds.), one interception (0 yds.), nine passes defensed, one forced fumble and two special-teams stops... Racked up the second-most defensive stops by an NFL player in his first year as a starter in 2014... Totaled a career-best 15 tackles (13 solo) at Stl. (11/16)... Led the team with nine solo tackles vs. Buf. (12/7) and swatted down a career-high three passes defensed to become just the sixth player in the NFL in 2014 to post at least nine tackles and three passes defensed in a single game... Notched his first career sack vs. K.C. (9/14)... Recorded his first career interception vs. Buf. (12/7)... Missed the final two games of the regular season with a foot injury before returning to start in Denver's AFC Divisional Playoff Game vs. Ind (1/11).

**2013:** Marshall spent the first 16 weeks of the 2013 season on Denver's practice squad after being waived by Jacksonville... Signed to the Broncos' active roster Dec. 24... Appeared in Denver's regular-season finale as well as all three playoff contests... Made his first career defensive tackle to go along with a special-teams stop at Oak. (12/29)... Contributed one special-teams tackle in Super Bowl XLVIII vs. Sea. (2/2).

**2012:** Selected by Jacksonville in the fifth round (142nd overall) of the 2012 NFL Draft, Marshall saw action in four of the team's first six games as a rookie before splitting time on the Jaguars' practice squad and active roster during the second half of the season... Posted three special-teams tackles.

**<u>COLLEGE</u>**: Marshall recorded 259 tackles (145 solo), 40 tackles for a loss, six sacks, three interceptions, seven fumble recoveries and three forced fumbles as a four-year starter at the University of Nevada... Made 102 tackles with 10 tackles for a loss as a senior to earn second-team All-Western Athletic Conference honors from Phil Steele Publications.

**PERSONAL:** Marshall played linebacker, running back and tight end at Cimarron-Memorial High School in Las Vegas, earning first-team All-Sunset Conference and second-team all-state as a senior... Finished his prep career with 68 tackles, 13 sacks, 57 quarterback pressures, four fumble recoveries and 10 offensive touchdowns... Received the 2017 Courage Award from the Harvard Graduate School of Education's Alumni of Color... Partnered with the Rose Andom Center in December 2014 to host a clothing drive benefiting survivors of domestic violence... Participated in the teams' Hometown Huddle event in 2014, the Broncos' annual Play 60 event for the 16 branches of Boys & Girls Clubs of Metro Denver... Brandon Markieth Marshall was born on Sept 10, 1989, in Las Vegas.

		м	AR	SHA	LL'	s Ri	EGULA	R SE	ASC	N	REC		•		
Year	Club	G	S	UT	Α	TT	S-Yds.	I-Yds.	PD	FF	FR	TD-Int.	TD-FR	S	Pts
2012	Jacksonville	5	0	0	0	0	0-0	0-0	0	0	0	0	0	0	
2013	Denver	1	0	1	0	1	0-0	0-0	0	0	0	0	0	0	
2014	Denver	14	13	88	22	110	2-17	1-0	9	1	0	0	0	0	
2015	Denver	16	16	76	25	101	1.5-10.5	1-0	3	2	0	0	0	0	
2016	Denver	11	11	39	13	52	0-0	0-0	3	0	0	0	0	0	
2017	Denver	10	10	48	21	69	2-6	0-0	2	0	1	0	1	0	
CAREEF	R TOTALS	57	50	252	81	333	5.5-33.5	2-0	17	3	1	0	1	0	(
BRONC	OS TOTALS	52	50	252	81	333	5.5-33.5	2-0	17	3	1	0	1	0	(
ADDITI	ONAL STATIS	STICS	: Speci	ial-teams	s tackle	es — 20	012 (3), 201	3 (1), 2014	t (2), 20	15 (1),	, TOTA	L (7).			
			MA	<b>ARS</b> ł	IAL	.L'S	POST	SEAS	ON	RE	CO	RD			
Year	Club	G	S	UT	Α	TT	S-Yds.	I-Yds.	PD	FF	FR	TD-Int.	TD-FR	S	Pts
2013	Denver	3	0	0	0	0	0-0	0-0	0	0	0	0	0	0	
2014	Denver	1	1	4	2	6	0-0	0-0	0	0	0	0	0	0	

ZUIA DEIIVEI	1	1	4	~	0	0-0	0-0	0	0	0	0	0
2015 Denver	3	3	9	5	14	0-0	0-0	2	1	0	0	0
CAREER TOTALS	<b>5</b> 7	4	13	7	20	0-0	0-0	2	1	0	0	0
ADDITIONAL ST	ATISTICS.	: Specia	al-teams	tackle	es — 201.	3 (1), TOTA	L (1).					
		м	ARS	НА	LL'S	SING	LE-G	AME	е ни	GHS	;	

(Postseason in parentheses)

0 0

0 0

Tackles — 15, at St. Louis, 11/16/14 (6 vs. Indianapolis, 1/11/15). Sacks — 1, 5x, last at Philadelphia, 11/5/17 (none). Sack yards — 12 at Kansas City, 11/30/14 (none). Interceptions — 1, twice, last at Pittsburgh, 12/20/15 (none). Passes defensed — 3 vs. Buffalo, 12/7/14 (1, twice, last vs. New England, 1/24/16). Forced fumbles — 1, three times, last vs. Green Bay, 11/1/15 (1 vs. New England, 1/24/16). Special-teams tackles — 1, seven times, last vs. Oakland, 12/13/15 (1 vs. Seattle, 2/2/14).



				(Victo	ries aster	isked)					
2017 D	<b>ENVER</b> (3-7)		T/		S						
Date	Opponent	P/S	UT	Α	TT	S-Yds.	I-Yds.	PD	FF	FR	
Sep 11	vs. LA Chargers*	S	5	3	8	0-0	0-0	0	0	0	
Sep 17	vs. Dallas*	S	6	1	7	0-0	0-0	0	0	0	
Sep 24	at Buffalo	S	8	2	10	1-2	0-0	0	0	0	
Oct 1	vs. Oakland*	S	3	3	6	0-0	0-0	0	0	0	
Oct 15	vs. New York Giants	S	1	3	4	0-0	0-0	1	0	0	
Oct 22	at LA Chargers	S	3	4	7	0-0	0-0	0	0	0	
Oct 30	at Kansas Čity	S	7	1	8	0-0	0-0	0	0	0	
Nov 5	at Philadelphia	S	5	1	6	1-5	0-0	1	0	1	
Nov 12	vs. New England	S	7	3	10	0-0	0-0	0	0	0	
Nov 19	vs. Cincinnati	S	3	0	3	0-0	0-0	0	0	0	
Season 1	<b>Fotals</b>	10/10	48	21	69	2-7	0-0	2	0	1	





### McGOVERN AT A GLANCE:

• A second-year offensive lineman who appeared in nine games in 2017 after spending his entire rookie season on Denver's active roster.

• Appeared in 49 games (40 starts) for the University of Missouri, helping the team to two SEC East Division Championships.

• Attended Shanley High School in Fargo, N.D., where he led his school to two state titles and was named the North Dakota Gatorade Player of the Year.

• Selected by the Broncos in the fifth round (144th overall) of the 2016 NFL Draft.

**CAREER TRANSACTIONS:** Signed by Denver as a draft choice 5/13/16.



**2017:** McGovern made his NFL debut vs. LAC (9/11)... Saw action on offense and special teams vs. Dal. (9/17) and at Buf. (9/24)... Contributed on special teams vs. Oak. (10/1) and vs. NYG (10/15)... Was active but did not play at LAC (10/22)... Played on offense and special teams at K.C. (10/30)... Saw action on special teams at Phi. (11/5), vs. N.E. (11/12) and vs. Cin. (11/19).

**2016:** Selected by the Broncos in the fifth round (144th overall) of the 2016 NFL Draft, McGovern was on Denver's active roster for the entire season but did not see any game action.

**COLLEGE:** McGovern appeared in 49 games (40 starts) for the University of Missouri, helping the team to two Southeast Conference East Division Championships... Started all 12 games at left tackle as a senior... Set school weight-room records in the squat (690 pounds for five repetitions)... Opened all 14 games as a junior, starting the first four games at right tackle before switching back to right guard for the final 10 contests... Contributed to the team's second consecutive SEC East Championship... Started all 14 games for the Tigers at right guard as a sophomore, playing a role in an offense that ranked 16th nationally in total offense (490.7 ypg) and 13th in scoring (39.1 ppg)... Helped the team to its first-ever SEC East title... Appeared in nine contests as a true freshman, seeing action at guard and on kick protection units.

**PERSONAL:** McGovern was named the North Dakota Gatorade Player of the Year as a senior after helping Shanley High School in Fargo, N.D., to its second consecutive state championship... Earned first-team all-state honors on offense as a senior in addition to all-state accolades on offense and defense his junior campaign... Racked up 89 tackles, three sacks and two forced fumbles on defense as a senior, while notching 49 stops and three sacks as a junior... Lettered in weightlifting and wrestling for two seasons... Connor McGovern was born on April 27, 1993, in Fargo, N.D.

	MCG	OVEF	RN'S REGULAR SEASON RECORD
Year Club	G	S	
2016 Denver	0	0	
2017 Denver	9	0	
CAREER TOTALS	9	Ó	





### MCKENZIE AT A GLANCE:

• A rookie wide receiver and return specialist who returned 20 punts for 186 yards (9.3 avg.) as a rookie with Denver in 2017.

• Appeared in 35 games (11 starts) in three seasons at the University of Georgia (2014-16).

• Totaled 60 receptions for 823 yards (14.4 avg.) with seven touchdowns while also adding 37 carries for 329 yards (8.9 avg.) with four touchdowns during his collegiate career.

• Scored 17 total touchdowns in his collegiate career, finishing as Georgia's all-time record holder in punt return touchdowns (5) and total return touchdowns (6).

• Led the team with 44 receptions for 663 yards (14.4 avg.) with seven touchdowns in 2016 while adding 19 rushes for 134 yards (7.1 avg.) with two scores.

• Selected by the Broncos in the fifth round (172nd overall) of the 2017 NFL Draft.

**<u>CAREER TRANSACTIONS</u>**: Signed by Denver as a draft choice 5/8/17.



**2017:** McKenzie returned three punts for 48 yards (16.0 avg.) in his NFL debut vs. LAC (9/11)... Returned two punts for 20 yards (10.0 avg.) vs. Dal. (9/17)... Brought back one punt for 16 yards and had one rush for four yards at Buf. (9/24)... Returned five punts for 38 yards (7.6 avg.) vs. Oak. (10/1)... Returned three punts for 17 yards and had one catch vs. NYG (10/15) before leaving with an ankle injury... Was inactive at LAC (10/22)... Returned four punts for three yards and one kickoff for 21 yards at K.C. (10/30)... Returned one punt for 44 yards and caught one pass for 14 yards at Phi. (11/5)... Returned one kickoff 17 yards vs. N.E. (11/12)... Was inactive vs. Cin. (11/19).

**COLLEGE:** McKenzie played 35 games (11 starts) in three seasons at the University of Georgia (2014-16)... Appeared in 13 games (4 starts), finishing as UGA's leading receiver with 44 receptions for 663 yards (14.4 avg.) with seven touchdowns... Returned 23 punts for 245 yards (10.7 avg.) with one touchdown... Set the school record for career punt return touchdowns (5) and overall return touchdowns (6)... Played all 12 games as a true freshman, matching the school record for punt return touchdowns (2) and total return touchdowns (3) in a single season.

**PERSONAL:** McKenzie attended American Heritage High School in Miami, where he was named to the *Orlando Sentinel* Florida Top 100... Finished his senior season with 41 receptions for 892 yards and seven touchdowns while rushing 22 times for 251 yards and seven touchdowns... Isaiah McKenzie was born on April 9, 1995, in Miami.

	M	ск	EN:	ZIE'	s R	E	JUL	.AR	SE	ASC	NC	RE	C	ORI	C			
RECEIVING RUSHING PUNT RETURNS																		
Year Club	G	S	No.	Yds.	Avg.	LG	TD	No.	Yds.	Avg.	LG	TD	No.	Yds.	Avg.	LG	TD	
2017 Denver	7	0	2	14	7.0	14	0	1	4	4.0	4	0	19	186	9.8	44	0	
CAREER TOTALS	7	0	2	14	7.0	14	0	1	4	4.0	4	0	19	186	9.8	44	0	
ΑΠΠΙΤΙΛΝΑΙ STAT	יודאר	S. Kic	koff rot	urne _	_ 2017	7 (2 f	for 50	varde	1672	va 21		τοτα	1/ /3	for 5	N varde	167	7 ava	21

**ADDITIONAL STATISTICS:** Kickoff returns — 2017 (3 for 50 yards, 16.7 avg., 21 LG), TOTAL (3 for 50 yards, 16.7 avg., 21 LG). Special-teams tackles — 2017 (1), TOTAL (1).



# ISAIAH MCKENZIE'S 2017 GAME-BY-GAME

					(Victo	ories asi	terisked	1)						
2017 D	ENVER (3-6)			REC	CEIVI	NG		P	UNT	RETU	JRNS		SCOR	NG
Date	Opponent	P/S	No.	Yds.	Avg.	LG	TD	No.	Yds.	Avg.	LG	TD	2pt.	Pts.
Sep 11	vs. LA Chargers*	Р	0	0	_	—	0	3	48	16.0	31	0	0	0
Sep 17	vs. Dallas*	Р	0	0	—	—	0	2	20	10.0	20	0	0	0
Sep 24	at Buffalo	Р	0	0	_		0	1	16	16.0	16	0	0	0
Oct 1	vs. Oakland*	Р	0	0	—	_	0	5	38	7.6	29	0	0	0
Oct 15	vs. New York Gian	ts P	1	0	0.0	0	0	3	17	5.7	10	0	0	0
Oct 22	at LA Chargers						IN	ACTIVE						
Oct 30	at Kansas Čity	Р	0	0	_		0	4	3	0.8	3	0	0	0
Nov 5	at Philadelphia	Р	1	14	14.0	14	0	1	44	44.0	44	0	0	0
Nov 12	vs. New England	Р	0	0	_		0	3	48	16.0	31	0	0	0
Nov 19	vs. Cincinnati						IN	ACTIVE						
Season 1	Fotals	8/0	2	14	7.0	14	0	19	186	9.8	44	0	0	0





# McMANUS AT A GLANCE:

• A fourth-year kicker who has seen action in 57 regular-season games and four postseason contests for Denver (2014-17), making 85-of-105 career field goals (80.1%).

• Owns Denver's second-highest overall (regular season + postseason) field goal percentage, connecting on 95-of-115 attempts (82.6 pct.)

• Connected on 29-of 34 field goals (85.3%) in 2016, including three from 50-plus yards, in addition to converting 32-of-33 extra point attempts (97.0%).

• Finished the 2015 season tied for third in franchise history with 30 made field goals and ranked fourth in the NFL with a kickoff touchback percentage of 70.5.

• Named AFC Special Teams Player of the Month (October, 2015) after converting 10-of-11 field goals, including the first two game-winning kicks of his career.

• Totaled the second-most made field goals all-time in a single postseason (10-for-10) in 2015.

• Competed in the preseason with Indianapolis as a rookie in 2013 and with the N.Y. Giants in 2014 before being acquired by Denver in a trade.

• Received the 2012 College Football Performance Awards Specialist Trophy as the nation's best overall kicker following his senior year at Temple University.

• Holds Temple career records for points scored (338), field goals made (60) and punting average (45.4).

• Joined the Broncos on Aug. 26, 2014, in a trade with the N.Y. Giants in exchange for a seventh-round draft choice.

**<u>CAREER TRANSACTIONS</u>**: Signed by Indianapolis as a college free agent 4/30/13; Waived by Indianapolis 8/26/13; Signed to a future contract by N.Y. Giants on 1/2/14; Traded to Denver 8/26/14; Waived by Denver 11/25/14; Signed by Denver (practice squad) 12/4/14; Signed by Denver (active roster) 12/6/14.



**2017:** McManus finished 1-of-2 on field goal attempts and made all three extra points vs. LAC (9/11)... Connected on all six extra point attempts vs. Dal. (9/17)... Made all three field goal (38, 35, 28) and one extra point attempts at Buf. (9/24)... Finished with three made field goals on four attempts vs. Oak. (10/1)... Made one field goal (28 yds.) and one extra point vs. NYG (10/15)... Did not attempt a kick at LAC (10/22)... Made both field goal attempts (27, 34) and one extra point at K.C. (10/30)... Finished a perfect 3-for-3 (52, 53, 24) on field goals at Phi. (11/5)... Connected on all three field goal attempts (39, 33, 36) and one extra point attempt vs. N.E. (11/12)... Finished 1-for-2 on field goal attempts with one block on a 61-yard try vs. Cin. (11/19).

**2016:** McManus connected on 29 field goals—three from 50-plus yards—on 34 attempts (85.3%) and on 32-of-33 extra point attempts (97.0%)... Finished 4-of-5 on field goals (23, 43, 33, 35) vs. Ind. (9/18)... Kicked three field goals (35, 46, 45) vs. Atl. (10/9)... Kicked two field goals—including a 55-yard field goal as time expired in the first half—at Oak. (11/6)... Connected on 3-of-4 field goal attempts—including his seventh career 50-yard field goal to give him third most in team history—and made a special-teams stop at N.O. (11/13)... Surpassed 300 points in his career against N.E. to become the 12th player (sixth fastest) in team history to reach that mark... Kicked a 52-yard field goal in the second quarter—his third 50-yard field goal of the season—in addition to running six yards on a fake field goal attempt at K.C. (12/25).

McManus One of the M	IOST ACCUR	ATE KI	CKERS	IN TEAM HISTORY
BEST OVERALL (REG. SEASON + PO	OSTSEASON) FIELD	) GOAL PEF	RCENTAGE,	BRONCOS HISTORY
Player         1. Matt Prater         2. Brandon McManus         3. Jason Elam         4. David Treadwell         5. Rich Karlis	FGM 150 94 410 106 149	FGA 181 113 508 138	PCT. 82.9 83.2 80.7 76.8 70.6	



**2015:** McManus tied for third in franchise history with 30 made field goals (35 attempts), including three game-winning kicks, and added 35 extra points (36 attempts) for 125 total points... Totaled 55 touchbacks on 78 kickoffs for the league's fourth-best percentage (70.5)... Was a perfect 10-for-10 on field goals in Denver's three postseason games to represent the second-most made field goals all-time in a single postseason... Began the season with 13 consecutive field goals, which tied for second in Broncos history to start a season... Was a perfect 4-for-4 (57, 56, 43, 33) vs. Bal. (9/13), becoming the second kicker in NFL history to convert two field goals of 56 yards or longer in the same game... Named AFC Special Teams Player for the Month for October after connecting on 10-of-11 field goals, including the first two game-winning kicks of his career... Kicked the game-winning 37-yard field goals (28, 41, 51, 41, 45) in Denver's AFC Divisional Playoff Game vs. Pit. (1/17)... Tied K Matt Prater with his seventh made field goal of the season (including postseason) from 50-plus yards, connecting on both of his attempts (52, 31) in Denver's AFC Championship Game vs. N.E. (1/24)... Drilled three field goals (34, 33, 30) in Denver's Super Bowl 50 victory vs. Car. (2/7).

**2014:** McManus, who spent the preseason with the N.Y. Giants before being traded to Denver on Aug. 26, appeared in 15 regular-season games and one playoff contests for the Broncos... Connected on 9-of-13 (.692) field goals and converted all 41 PATs in addition to ranking fourth in the NFL in touchback percentage (70.3 / 64-of-91)... Waived on Nov. 25 before being signed back to the active roster on Dec. 6 to handle kickoff duties for the remainder of the season.

**<u>2013</u>**: McManus, who entered the NFL with Indianapolis as a college free agent, competed with the Colts during the preseason before being waived on Aug. 26.

**COLLEGE:** McManus holds Temple University career records for points scored (338), field goals made (60) and attempted (83) and punting average (45.4)... Named the recipient of the 2012 College Football Performance Awards Specialist Trophy as the nation's best overall kicker after converting 14-of-17 field goals and 32-of-33 extra point tries for 74 points... Punted 54 times for 2,433 yards (45.1 avg.), including 15 kicks of 50-plus yards as a senior... Earned All-Big East first-team honors as a punter and was a second-team choice as a kicker.

**PERSONAL:** McManus was a four-year letterwinner as a kicker and punter at North Penn High School in Lansdale, Pa.... Selected to play in the 2009 Big 33 All-Star Game... Named a first-team All-Suburban One Conference selection and a first-team *Times-Herald* All-Area pick as a senior... Scored 229 career points and helped his team win district championships in 2005 and 2008 and conference titles in 2006 and 2008... Majored in biology/pre-med at Temple... Co-founded the Anti Bully Squad to create a permanent solution to bullying through education, advocation, awareness and prevention.... Brandon Tyler McManus was born on July 25, 1991, in Philadelphia.

MCMANUS' REGULAR SEASON RECORD												
			PATs									
Year Club	G	1-19	20-29	30-39	40-49	50-59	60+	TOTAL	Pct.	Md./Att.	Pct.	Pts.
2014 Denver	15	0/0	5/5	2/3	2/3	0/2	0/0	9/13	.692	41/41	1.000	68
2015 Denver	16	0/0	12/12	8/8	5/8	5/7	0/0	30/35	.857	35/36	.972	125
2016 Denver	16	0/0	9/9	10/10	7/9	3/5	0/1	29/34	.853	32/33	.970	119
2017 Denver	10	0/0	6/7	7/8	2/3	2/4	0/1	17/23	.739	18/18	1.000	69
CAREER TOTALS	57	0/0	32/33	27/29	16/23	10/19	0/2	85/105	.810	126/128	.984	381

**ADDITIONAL STATISTICS:** Kickoffs — 2014 (91 for 5,981 yards, 65.7 avg., 64 TBs), 2015 (78 for 5,012 yards, 64.3 avg., 55 TBs), 2016 (75 for 4,776 yards, 63.7 avg., 50 TBs), 2017 (43 for 2,724 yards, 63.3 avg., 31 TBs), TOTAL (287 for 18,493 yards, 64.4 avg., 200 TBs). Punts — 2015 (1 for 41 yards, 41.0 avg., 1 TB), TOTAL (1 for 41 yards, 41.0 avg., 1 TB). Special-Teams Tackle— 2016 (3), TOTAL (3). Carried one time for 6 yards at K.C. (12/25/16).

	MCMANUS' POSTSEASON RECORD											
		PA	Ts									
Year Club	G	1-19	20-29	30-39	40-49	50-59	60+	TOTAL	Pct.	Md./Att.	Pct.	Pts.
2014 Denver	1	0/0	0/0	0/0	0/0	0/0	0/0	0/0	.000	0/0	0.0	0
2015 Denver	3	0/0	1/1	4/4	3/3	2/2	0/0	10/10	1.000	3/3	100.0	33
CAREER TOTALS	4	0/0	1/1	4/4	3/3	2/2	0/0	10/10	1.000	3/3	100.0	33
ADDITIONAL CTAT		C. Kieles	<i>4</i> 00	11/16-	005	4- 500	a		r 117 for	1 100	C1 0 0110	$1 (T D_{a})$

**ADDITIONAL STATISTICS:** Kickoffs — 2014 (4 for 235 yards, 58.8 avg., 2 TBs), 2015 (17 for 1,102 yards, 64.8 avg., 14 TBs), TOTAL (21 for 1,337 yards, 63.7 avg., 16 TBs).

#### MCMANUS' SINGLE-GAME HIGHS

(Postseason in parentheses)

**Field goals made** — 4, four times, last vs. Indianapolis, 9/18/16 (5 vs. Pittsburgh, 1/17/16). **Field goals attempted** — 5, three times, last vs. Indianapolis, 9/18/16 (5 vs. Pittsburgh, 1/17/16). **Longest field goal made** — 57 vs. Baltimore, 9/13/15 (52 vs. New England, 1/24/16). **PATs made** — 6, twice, last vs. Dallas, 9/17/17 (2 vs. New England, 1/24/16). **Points scored** — 14, twice, last vs. Indianapolis, 9/18/16 (15 vs. Pittsburgh, 1/17/16).

#### MCMANUS' GAME-WINNING KICKS (3)

Date	Opponent	Down/Tied	Distance	Time Left	Drive/T.O.P.	
10/4/15	vs. Minnesota	20-20, 4th	39 yards	1:51. 4th	9-55-3:20	
10/18/15	at Cleveland	23-23, OT	34 yards	4:56, OT	13-72-6:42	
12/28/15	vs. Cincinnati	17-17, OT	37 yards	10:00, OT	14-61-5:00	



# BRANDON MCMANUS' 2017 GAME BY GAME

	(Victories asterisked)													
2017 D	<b>ENVER</b> (3-6)			F	IELD	GOA	LS				PA	PATs		
Date	Opponent	P/S	10-19	20-29	30-39	40-49	50-59	60+	TOTAL	Pct.	Md./Att.	Pct.	Pts.	
Sep 11	vs. LA Chargers*	Р	0/0	1/1	0/0	0/0	0/1	0/0	1/2	.500	3/3	1.000	6	
Sep 17	vs. Dallas*	Р	0/0	0/0	0/0	0/1	0/0	0/0	0/1	.000	6/6	1.000	6	
Sep 24	at Buffalo	Р	0/0	1/1	2/2	0/0	0/0	0/0	3/3	1.000	1/1	1.000	10	
Oct 1	vs. Oakland*	Р	0/0	1/2	1/1	1/1	0/0	0/0	3/4	.750	1/1	1.000	10	
Oct 15	vs. New York Gian	its P	0/0	1/1	0/1	0/0	0/1	0/0	1/3	.333	1/1	1.000	4	
Oct 22	at LA Chargers	Р	0/0	0/0	0/0	0/0	0/0	0/0	0/0	_	0/0	_	0	
Oct 30	at Kansas Čity	Р	0/0	1/1	1/1	0/0	0/0	0/0	2/2	1.000	1/1	1.000	7	
Nov 5	at Philadelphia	Р	0/0	1/1	0/0	0/0	2/2	0/0	3/3	1.000	2/2	1.000	11	
Nov 12	vs. New England	Р	0/0	0/0	3/3	0/0	0/0	0/0	3/3	1.000	1/1	1.000	10	
Nov 19	vs. Cincinnati	Р	0/0	0/0	0/0	1/1	0/0	0/1	1/2	1.000	2/2	1.000	5	
Season	Totals	10/0	0/0	6/7	7/8	2/3	2/4	0/1	17/23	.739	18/18	1.000	69	





# MILLER AT A GLANCE:

• A seventh-year linebacker and five-time Associated Press All-Pro selection who has totaled 383 tackles (301 solo), 81.5 sacks (513 yds.), one interception, 15 passes defensed, 20 forced fumbles and five fumble recoveries in his first six seasons with Denver.

• Became the second-fastest player to reach 80 career quarterback takedowns (94 games) since sacks became an official statistic in 1982.

• Received All-Pro recognition from the Associated Press in five of his six NFL seasons—including first-

team designations in 2012, '15 and '16—becoming the ninth player in team history with three or more first-team honors.

• Earned Pro Bowl honors in five of his first six seasons (2011-12, 14-16), joining Ring of Fame safety Steve Atwater and cornerback Champ Bailey as the only players in team history to make five Pro Bowls in their first six years with the team.

• Ranked second in the league with 13.5 sacks (65.0 yds.) and finished with a career-best 78 tackles (62 solo) in 2016 to finish as runner up for NFL Defensive Player of the Year for the second time in his career.

• Named MVP of Super Bowl 50—the 10th defensive player to earn the honor—after posting 2.5 sacks (27 yds.) and forcing two fumbles that led to touchdowns in Denver's 24-10 win against Carolina.

• Ranks second in NFL history (since 1982) in sacks per game (0.86) among players appearing in at least 40 contests.

• Owns the most seasons (6) with double-digit sack totals in Broncos history.

• Led the league with five sacks (31 yds.) in addition to posting 12 tackles (9 solo) in September 2016, earning AFC Defensive Player of the Month honors for his efforts.

• Named AFC Defensive Player of the Month for October 2014 after leading all NFL players in sacks (7) and tackles for a loss (10).

• Voted as runner-up for the NFL Defensive Player of the Year in 2012, setting a Broncos single-season record with 18.5 sacks and finishing the year also ranked in the NFL's Top 5 in quarterback knockdowns (27), tackles for a loss (28) and forced fumbles (6).

Joined former Broncos teammate DeMarcus Ware (Dal., 2008) in 2012 as the only two players since at least 1994 with 15 sacks, 25 tackles for a loss and five forced fumbles in a single season.
 Won AEC Defensive Player of the Month beners after leading the conference with eight cacks.

• Won AFC Defensive Player of the Month honors after leading the conference with eight sacks and 10 tackles for a loss in November 2012.

• Named NFL Defensive Rookie of the Year and a Pro Bowl starter in 2011 after tying the franchise rookie sack record (11.5).

• Became just the second player in Broncos history (K David Treadwell, 1989) to be selected to the Pro Bowl as a rookie.

• Earned AFC Player of the Week honors on three occasions (Week 11—2011; Week 11—2012; Week 2—2016).

• Posted 27.5 sacks in 26 starts over his last two seasons at Texas A&M University and won the Butkus Award (nation's best linebacker) in addition to being named a consensus All-American as a senior in 2010.

• Finished his collegiate career with 33 sacks (fourth in school history) and 50.5 tackles for a

58'S TROPHY CASE
<b>Pro Bowls (5)</b>
All-Pro (First Team) (3)
All-Pro (Second Team) (2) 2011, '14
Super Bowl 50 MVP 2015
NFL Defensive Rookie of the Year2011



MILLER ON A TORRID PACE THROUGH SIX SEASONS											
MOST SACKS THROUGH	MOST SACKS THROUGH FIRST SIX SEASONS MOST SACKS PER GAME (MIN. 50 GP)										
Player	GP	Sk.		Player	GP	Sk.	Šk./G				
1. Reggie White, Phi.	88	95.0	1.	J.J. Watt	84	76.0	0.90				
2. DeMarcus Ware, Dal.	96	80.0	2.	Reggie White	232	198.0	0.85				
3. Derrick Thomas, K.C.	95	88.0	3.	Von Miller	98	81.5	0.83				
4. Bruce Smith, Buf.	88	76.5	4.	Mark Gastineau	89	74.0	0.83				
5. J.J. Watt, Hou.	83	76.0	5.	Justin Houston	83	67.5	0.81				
6. Von Miller, Den.	88	73.5									

loss in 47 games played (30 starts).

• Selected by the Broncos in the first round (2nd overall) of the 2011 NFL Draft. **CAREER TRANSACTIONS:** Signed by Denver as a draft choice 7/29/11.

**2017:** Miller had four solo tackles vs. LAC (9/11)... Sacked Dak Prescott twice for 10 yards—to move into third place on the Broncos' all-time sack list (75.5)—and notched one pass defensed vs. Dal. (9/17)... Recorded six solo tackles and one sack (7 yds.) at Buf. (9/27)... Posted two solo tackles and sacked EJ Manuel for seven yards vs. Oak. (10/1)... Sacked Eli Manning for four yards vs. NYG (10/15)... Posted two sacks (16 yds.) to represent his 20th career multi-sack game and reach 80.5 quarterback takedowns for his career... Became the second fastest player in NFL history to reach 80 career sacks (94 games)... Tallied three solo stops at K.C. (10/30)... Strip-sacked Nick Foles (8 yds.), leading to a Brandon Marshall 19-yard touchdown, and paced the team with eight tackles (all solo) at Phi. (11/5)... Had one tackle vs. N.E. (11/12)... Posted two solo stops and one pass defensed vs. Cin. (11/19).

**2016:** Miller was named an Associated Press First-Team All-Pro for the the third time and was selected to his fifth career Pro Bowl, becoming one of three players to make five Pro Bowls in their first six years with the Broncos... Finished as runner up for NFL Defensive Player of the Year after delivering the league's second-highest sack total (13.5-65.0) and a career-high 78 tackles (62 solo) in addition to three forced fumbles and three passes defensed... Tied Pro Football Hall of Fame defensive end Bruce Smith for the fourth-fastest player in NFL history to 70 quarterback takedowns (83 games) and Ring of Fame linebacker Simon Fletcher for the most double-digit sack seasons (5) in team history... Matched a career-high with three sacks (20 yds.)—including a strip-sack of Andrew Luck that led to a 15-yard touchdown return—in addition to posting seven tackles (5 solo) and one pass defensed vs. Ind. (9/18)... Named AFC Defensive Player of the Week for the third time in his career for his efforts against Indianapolis... Named AFC Defensive Player of the Month for September, leading the league with five sacks (31 yds.) in addition to posting 12 tackles during the month... Notched six solo tackles and one sack at S.D. (10/13), extending his regular-season sack streak to seven games—the longest of his career... Matched a career high with 10 tackles (9 solo) and recorded three sacks (16 yds.) for the fourth time in his career vs. K.C. (11/27).

**2015:** Miller was selected to his fourth career Pro Bowl—one of three players in team history to make at least four Pro Bowls in their first five years with the club—after recording his fourth 10+sack season (11-78) and adding 35 tackles (30 solo), four forced fumbles and three fumble recoveries... Posted five sacks (40 yds.) between the AFC Championship and Super Bowl to tie Terrell Suggs (2010) for the most sacks in consecutive postseason games... Named MVP of Super Bowl 50 after totaling six tackles (5 solo), 2.5 sacks (27 yds.), two forced fumbles and one pass defensed with both of his forced fumbles leading to Denver's only touchdowns of the game... Recorded four solo tackles and became the third-fastest player in NFL history to 50 sacks (58 games) at K.C. (9/17)... Moved into eighth all-time in team history with his 56th career sack (7 yds.) vs. N.E. (11/29)... Posted his 14th career multi-sack game, taking down Chargers QB Philip Rivers twice (15 yds.) at S.D. (12/6)... Became the third Bronco in team history to post 10-plus sacks in four or more seasons vs. Oak. (12/13)... Registered two solo tackles in Denver's AFC Divisional Playoff Game vs. Pit. (1/17)... Set a Broncos postseason record with 2.5 sacks (13 yds.) in addition to intercepting one pass (4 yds.) and making five tackles (4 solo) in Denver's AFC Championship Game vs. N.E. (1/24)... Matched his team-record 2.5 sacks (27 yds.), forced two fumbles that led to touchdowns and posted six tackles (5 solo) to earn MVP honors in Denver's Super Bowl 50 victory vs. Car. (2/7). **2014:** Miller started all 16 regular-season games for the second time in his career and earned his third

<u>NFL</u> Year	<u>DEFENSIV</u> SB	<u>E PLAYERS TO BE</u> Player	NAMED SUPE Team	<u>R BOWL MVP</u> Position
1970	V	Chuck Howley	Dallas	Linebacker
1972	VII	Jake Scott,	Miami	Safety
1977	XII	Harvey Martin	Dallas	Defensive End
1977	XII	Randy White	Dallas	Defensive Tackle
1985	XX	Richard Dent	Chicago	Defensive End
1995	XXX	Larry Brown	Dallas	Cornerback
2000	XXXV	Ray Lewis	Baltimore	Linebacker
2002	XXXVII	Dexter Jackson	Tampa Bay	Safety
2013	XLVIII	Malcolm Smith	Seattle	Linebacker
2015	50	Von Miller	Denver	Linebacker



	MILLER IN DENVER'S RECORD BOOKS											
MOST	MOST SACKS IN A SEASON, BRONCOS HISTORY MOST 10-SACK SEASONS, BRONCOS HISTORY											
	Player	Year	No.		Player	No.	Years					
1.	Von Miller	2012	18.5		Von Miler	6	2011-12, '14-17					
2.	Elvis Dumervil	2009	17.0	2.	Simon Fletcher	5	1989-93					
3.	Simon Fletcher	1992	16.0	3.	Paul Smith	4	1970-73					
4.	Von Miller	2014	14.0	4.	Elvis Dumervil	3	2007, '09, '12					
5.	Simon Fletcher	1993	13.5		Rulon Jones	3	1980, '84-85					
	Simon Fletcher	1991	13.5		Rich Jackson	3	1968-70					
	Von Miller	2016	13.5									
			<b>MOST CAREER SA</b>	CKS, BROI	NCOS HISTORY							
			Player	Yea	rs No.							
			1. Simon Fletcher	1985-9	95 97.5							
			2. Von Miller	2011-pre	s. 81.5							
			3. Karl Mecklenburg	1983-	94 79.0							
			4. Barry Chavous	1973-	85 75.0							
			5. Rulon Jones	1980-	88 73.5							

Pro Bowl nod after totaling 59 tackles (42 solo), 14 sacks (82.5 yds.), two passes defensed and one fumble recovery... Became the fifth Broncos linebacker to be selected to at least three Pro Bowls and just the sixth player in team history to make at least three Pro Bowls in his first four years in the league... Led the Broncos with 16 tackles for a loss and 28 quarterback hits... Moved into fourth place on the club's single-season sack chart with his 14 sacks... Recorded his 12th career multiple-sack game vs. S.F. (10/19)... Posted six consecutive games with a sack (Games 2-7), to tie for the longest such streak of his career... Named AFC Defensive Player of the Month for October after leading all NFL players in sacks (7) and tackles for a loss (10) for the month... Recorded his 13th multiple-sack game (2-11) at K.C. (11/30)... Posted a team-high six tackles (5 solo), including two tackles for a loss, in Denver's AFC Divisional Playoff Game vs. Ind. (1/11).

**2013:** Miller started all nine games he appeared in after serving a six-game suspension to begin the season and ending the year on injured reserve... Made his 2013 debut with two tackles, including one for a loss and two quarterback hits at Ind. (10/20)... Sacked Robert Griffin III and forced a fumble that was recovered by Derek Wolfe vs. Was. (10/27)... Recovered his first career fumble and returned it 60 yards for a touchdown at N.E. (11/24) to mark seventh-longest such play in team history... Tore his ACL at Hou. (12/22) and was placed on injured reserve on Dec. 24.

2012: Miller started every game for the Broncos in his second NFL season and finished as the runner-up for NFL Defensive Player of the Year after ranking in the league's Top 5 in sacks (18.5), quarterback knockdowns (27), quarterback hurries (12), tackles for a loss (28), run stuffs (13) and forced fumbles (6)... Ranked fourth on the team with 68 tackles (55 solo) and added an interception return for a touchdown while receiving first-team All-Pro recognition and being selected to his second consecutive Pro Bowl as a starter... Set the franchise single-season record with 18.5 sacks to rank third in the NFL and joined DeMarcus Ware (Dal., 2008) as one of two players since at least 1994 with 15 sacks, 25 tackles for a loss and five forced fumbles in a single season... Named AFC Defensive Player of the Month for November after totaling 20 tackles (18 solo), eight sacks (54 yds.), 10 tackles for a loss and three forced fumbles in four games... Recorded a pair of sacks, while adding eight tackles (7 solo). one pass breakup, one forced fumble and five tackles for a loss at N.E. (10/7)... Set a career high with three sacks (18 yds.) at Cin. (11/4)... Earned Peter King's (Sports Illustrated) Defensive Player of the Week award after making six tackles—all of which came for a loss or no gain—in addition to one sack, one forced fumble and a quarterback hit on quarterback Cam Newton that resulted in an interception returned for a touchdown at Car. (11/11)... Became the first Bronco since at least 1982 to record three sacks and two forced fumbles in a single game vs. S.D. (11/18), earning Peter King's Defensive Player of the Week award for the second consecutive week... Intercepted his first career pass and returned it 26 yards for a touchdown vs. T.B. (12/2)... Extended his sack streak to a career-best six games, strip-sacking quarterback Carson Palmer for his fifth forced fumble in a five-week span at Oak. (12/6)... Became the Broncos' single-season sack record holder with 1.5 sacks vs. Cle. (12/23)... Sacked guarterback Brady Quinn to extend his single-season record to 18.5 vs. K.C. (12/30)... Led the team with nine tackles and a half sack in Denver's AFC Divisional Playoff Game vs. Bal. (1/12).

**2011:** Selected by Denver in the first round (2nd overall) of the 2011 NFL Draft, Miller started all 15 games played and tied the franchise rookie record with 11.5 sacks en route to being named the Associated Press NFL Defensive Rookie of the Year... Elected as a starter for the Pro Bowl to become just the second Bronco to play in the league's annual All-Star game as a rookie in addition to garnering second-team All-Pro honors from the Associated Press... Finished fifth on the club with 64 tackles (50 solo) and added a team-best 19 tackles for a loss and 24 quarterback hits to go along with four passes defensed and two forced fumbles... Named the Denver Athletic Club's Colorado Athlete of the Year... Missed Week 13 with a thumb injury and was forced to play the season's final six games, including the playoffs, with a cast on his hand... Produced two separate five-game stretches with at least a half sack.

**COLLEGE:** Miller played 47 games (30 starts) at Texas A&M University and finished his career with 182 tackles (104 solo), 33 sacks (fourth in school history), 50.5 tackles for a loss, 10 forced fumbles and four fumble recoveries... Posted 27.5 sacks in 26 starts over his last two seasons and won the Butkus Award (nation's best linebacker) in addition to being named a consensus All-American as a senior in 2010... Tabbed as a unanimous All-Big 12 Conference performer after leading the nation with 17 sacks (115 yds.) as a junior in 2009 playing a hybrid "jack" position... Named to *The Sporting News*' Freshman All-Big 12 Team in 2007



after seeing action in nine games as a true freshman for the Aggies.

**PERSONAL:** Miller attended DeSoto (Texas) High School, where he was named the District 8-5A Defensive MVP as a senior after totaling 76 tackles and six sacks... Majored in university studies with a concentration in agriculture and life sciences at Texas A&M... Started Von's Vision, a foundation dedicated to providing eye care, glasses and contact lenses to underprivileged youth... Visited the Middle East as part of an NFL USO Tour in March 2013... Von Miller was born on March 26, 1989, in DeSoto, Texas.

		MIL	LEF	R'S	REC	JULAR	SEA	50N		ECC	RD			
Year Club	G	S	UT	Α	TT	S-Yds.	I-Yds.	PD	FF	FR	TD-Int.	TD-FR	S	Pts.
2011 Denver	15	15	50	14	64	11.5-77	0-0	4	2	0	0	0	0	0
2012 Denver	16	16	55	13	68	18.5-129.5	1-26	2	6	0	1	0	0	6
2013 Denver	9	9	27	7	34	5-29	0-0	1	3	1	0	1	0	6
2014 Denver	16	16	43	17	59	14-82.5	0-0	2	1	1	0	0	0	0
2015 Denver	16	16	30	5	35	11-78	0-0	1	4	3	0	0	0	0
2016 Denver	16	16	62	16	78	13.5-65	0-0	3	3	0	0	0	0	0
2017 Denver	10	10	34	0	34	8-52	0-0	2	1	0	0	0	0	0
CAREER TOTALS	98	98	301	72	383	81.5-513	1-26	15	20	5	1	1	0	12
			MIL	ER'	s po	OSTSE	ASO	N RE	ECC	RD				
Year Club	G	S	UT	Α	TT	S-Yds.	I-Yds.	PD	FF	FR	TD-Int.	TD-FR	S	Pts.
2011 Denver	2	2	3	0	3	1-4	0-0	0	0	0	0	0	0	0
2012 Denver	1	1	7	2	9	0.5-3.5	0-0	0	0	0	0	0	0	0
2014 Denver	1	1	5	1	6	_0-0	0-0	0	0	0	0	0	0	0
2015 Denver	3	3	11	2	13	5-40	1-4	2	2	0	0	0	0	0
CAREER TOTALS	7	7	26	5	31	6.5-47.5	1-4	2	2	0	0	0	0	0

(Postseason in parentheses)

**Tackles** — 10, twice, last vs. Kansas City 11/27/16 (9 vs. Baltimore, 1/12/13). **Sacks** — 3, four times, last vs. Kansas City, 11/27/16 (2.5<sup>^</sup>, twice, last vs. Carolina, 2/7/16). **Sack yards** — 29 vs. San Diego, 11/18/12 (27<sup>^</sup> vs. Carolina, 2/7/16). **Interceptions** — 1 vs. Tampa Bay, 12/2/12 (1 vs. New England, 1/24/16). **Interception return yards** — 26 vs. Tampa Bay, 12/2/12 (4 vs. New England, 1/24/16). **Forced fumbles** — 2 vs. San Diego, 11/18/12 (2<sup>^</sup> vs. Carolina, 2/7/16). **Fumble recoveries** — 1, five times, last at San Diego, 12/6/15 (none). **Fumble return yards** — 60 at New England, 11/24/13 (none). ^Broncos Record

#### MILLER'S MULTIPLE-SACK GAMES (20)

\*denotes win; # denotes postseason; (The Broncos are 15-5 when Miller records more than one sack in a game.)

5a5011, (1116 DI0110	US are 10-0 when which	1600105 11
Date	Opponent	S-Yds.
10/2/11	at Green Bay	2-12
11/13/11	at Kansas City*	1.5-6.5
11/17/11	vs. N.Y. Jets*	1.5-12
9/9/12	vs. Pittsburgh*	2-15
10/7/12	at New England	2-7
11/4/12	at Cincinnati*	3-18
11/18/12	vs. San Diego*	3-29
12/23/12	vs. Cleveland*	1.5-12.5
11/24/13	at New England	2-11
10/5/14	vs. Arizona*	2-15.5
10/12/14	at N.Y. Jets*	2-10
10/19/14	vs. San Francisco*	2-18
11/30/14	at Kansas City*	2-11
12/6/15	at San Diego* 🚽	2-15
1/24/16	vs. New England*#	2.5-13
2/7/16	vs. Carolina^"	2.5-27
9/18/16	vs. Indianapolis	3-24
11/27/16	vs. Kansas City	3-16
9/17/17	vs. Dallas*	2-10
10/22/17	at Los Angeles Charger	s 2-16



## MILLER'S SACKS BY QUARTERBACK

	Figures in italics include p	ostseason totals
Quarterback	Sacks	Quarterback .
Philip Rivers	15.0	Shaun Hill
Alex Smith	8.0	Josh Freeman
Tom Brady		Robert Griffin
Andy Dalton	5.0	Teddy Bridgew
Cam Newton		Jay Cutler
Derek Carr	4.0	Caleb Hanie
Ben Roethlisberger.	3.0	Matt Hasselbed
Andrew Luck		Drew Stanton.
Colin Kaepernick		Russell Wilson
Geno Smith		Matt Moore
Brady Quinn		Aaron Rodgers
Aaron Rodgers		Kyle Orton
Matt Ryan		Logan Thomas
Dak Prescott		Ryan Fitzpatric
Matt Cassel	1.5	Blake Bortles
Carson Palmer	1.5	Tyrod Taylor
Mark Sanchez	1.5	Nick Foles
EJ Manuel	1.0	Joe Flacco
Eli Manning	1.0	Jameis Winsto

Quarterback	. Sacks
Shaun Hill	1.0
Josh Freeman	1.0
Robert Griffin III	1.0
Teddy Bridgewater	1.0
Jay Cutler	
Caleb Hanie	
Matt Hasselbeck	1.0
Drew Stanton	
Russell Wilson	1.0
Matt Moore	1.0
Aaron Rodgers	1.0
Kyle Orton	1.0
Logan Thomas	
Ryan Fitzpatrick	
Blake Bortles	1.0
Tyrod Taylor	1.0
Nick Foles	
Joe Flacco	
Jameis Winston	

## VON MILLER'S 2017 GAME BY GAME

(Victories asterisked)

2017 D	ENVER (3-7)		ТА		S						
Date	Opponent	P/S	UT	Α	TT	S-Yds.	I-Yds.	PD	FF	FR	
Sep 11	vs. LA Chargers*	S	4	0	4	0-0	0-0	0	0	0	
Sep 17	vs. Dallas*	S	2	0	2	2-10	0-0	1	0	0	
Sep 24	at Buffalo	S	6	0	6	1-7	0-0	0	0	0	
Oct 1	vs. Oakland*	S	2	0	2	1-7	0-0	0	0	0	
Oct 15	vs. New York Giants	S	1	0	1	1-4	0-0	0	0	0	
Oct 22	at LA Chargers	S	5	0	5	2-16	0-0	0	0	0	
Oct 30	at Kansas City	S	3	0	3	0-0	0-0	0	0	0	
Nov 5	at Philadelphia	S	8	0	8	1-8	0-0	0	1	0	
Nov 12	vs. New England	S	1	0	1	0-0	0-0	0	0	0	
Nov 19	vs. Cincinnati	S	2	0	2	0-0	0-0	1	0	0	
Season 1	Fotals	10/10	34	0	34	8-52	0-0	2	1	0	





## **MOUNT AT A GLANCE:**

• A third-year inside linebacker who has played six games in his career with Tennessee (2015), Indianapolis (2016) and Denver (2017).

• Appeared in 45 career games (13 starts) at the University of Louisville, totaling 83 tackles (50 solo), 9.5 sacks, three passes defensed and one forced fumble.

Selected by the Titans in the sixth round (177th overall) of the 2015 NFL Draft.

• Joined Denver as a practice squad signee on Sept. 3, 2017.

**<u>CAREER TRANSACTIONS</u>**: Signed by Tennessee as a draft choice 5/13/15; Waived by Tennessee 8/28/16; Signed by Indianapolis (practice squad) 9/19/16; Signed by Indianapolis (active roster) 12/15/16; Waived by Indianapolis 8/25/17; Signed by Denver 8/29/17; Waived by Denver 9/2/17; Signed by Denver (practice squad) 9/3/17; Signed by Denver (active roster) 11/15/17.

**2017:** Mount spent training camp with Indianapolis and was waived from injured reserve before signing with Denver on Sept. 29... Competed on the team's practice squad for the first 10 weeks of the season... Was promoted to the active roster on Nov. 15, and made his Broncos' debut on special teams vs. Cin. (11/19).

**2016:** Mount played one game with Indianapolis in addition to spending time on the team's practice squad. **2015:** Selected in the sixth round (177th overall) of the 2015 NFL Draft by Tennessee, Mount appeared in four games with the Titans... Recorded one interception (8 yds.) in his NFL debut at T.B. (9/13).

**<u>COLLEGE:</u>** Mount played in 45 career games (13 starts) at the University of Louisville, totaling 83 tackles (50 solo), 9.5 sacks, three passes defensed and one forced fumble... Played 13 games (5 starts) as a senior in 2014, setting career highs with 38 tackles (29 solo), 11.5 tackles for loss and 5.0 sacks.

**PERSONAL:** Mount attended Fort Walton Beach (Fla.) High School, where he recorded 54 tackles and 5.5 sacks as a senior.... Was a FHSAA 3A Outdoor State Championship qualifier in the 110-meter hurdles and also participated in the 300 meter hurdles, long jump and 4x100 meter relay... Deiontrez (pronounced: Deeon-trez) Mount was born on Feb. 26, 1993.

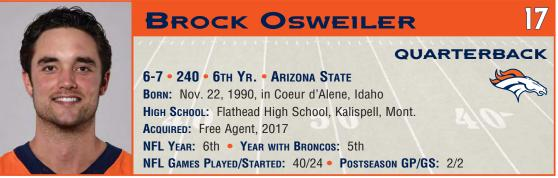
		мо	υΝΤ	'S F	REG	ULAR	SEAS	50N	RE	ECC	RD			
Year Club	G	S	UT	Α	TT	S-Yds.	I-Yds.	PD	FF	FR	TD-Int.	TD-FR	S	Pts.
2015 Tenness	see 4	0	0	0	0	0-0	1-8	1	0	0	0	0	0	0
2016 Indianar	oolis 1	0	0	0	0	0-0	0-0	0	0	0	0	0	0	0
2017 Denver	1	0	0	0	0	0-0	0-0	0	0	0	0	0	0	0
CAREER TOTAL	.S 6	0	0	0	0	0-0	1-8	1	0	0	0	0	0	0

#### MOUNT'S 2017 GAME-BY-GAME

(Victories asterisked)

2017 DENVER (3-7)		ТА		s						
Date Opponent	P/S	UT	Α	TT	S-Yds.	I-Yds.	PD	FF	FR	
GAMES 1-9				PR/	ACTICE SQL	JAD				
			SIG	NED TO 1	THE ACTIVE	ROSTER N	OV. 15			
Nov 19 vs. Cincinnati	Р	0	0	0	0-0	0-0	0	0	0	
Season Totals	1/0	0	0	0	0-0	0-0	0	0	0	





## **OSWEILER AT A GLANCE:**

• A sixth-year quarterback who has started 24-of-40 regular-season games played and two postseason contests during his first five NFL seasons with Denver (2012-15, '17) and Houston (2016) in addition to competing with Cleveland in training camp in 2016.

• Completed 550-of-932 passes (59.0 pct.) for 5,784 yards with 29 touchdowns and 26 interceptions (75.9 rtg.) during his career.

• Helped Houston an AFC South title after finishing 301-of-510 passing for 2,957 yards with 15 touchdowns and 16 interceptions.

• Led Denver to a 5-2 record in his seven starts in 2015, completing 170-of-275 passes (61.8%) for 1,967 yards with 10 touchdowns and six interceptions (86.4 rtg.)

Selected as AFC Offensive Player of the Week after winning his first career NFL start at Chicago (11/22/15), completing 20-of-27 passes for 250 yards (74.1 pct.) and two touchdowns (127.1 rtg.)
Named one of the NFLPA's Community MVPs in 2014 for his work with Rocky Mountain Hospital for Children.

• Started 15-of-25 games played at Arizona State University and completed 412-of-680 (60.6%) passes for 5,082 yards with 33 touchdowns and 15 interceptions.

• Left for the NFL after his junior campaign in which he opened all 13 contests for the Sun Devils and became just the fourth player in Pac-12 Conference history to throw for 4,000 yards.

• Originally committed to attend Gonzaga University on a basketball scholarship before electing to pursue football instead at ASU.

Selected by the Broncos in the second round (57th overall) of the 2012 NFL Draft.

**<u>CAREER TRANSACTIONS</u>**: Signed by Denver as a draft choice 7/24/12; Signed by Houston as an unrestricted free agent 3/10/16; Traded to Cleveland 3/9/17; Released by Cleveland 9/2/17; Signed by Denver 9/4/17.



**2017:** Osweiler was active but did not play vs. LAC (9/11), vs. Dal. (9/17), at Buf. (9/24) and vs. Oak. (10/1)... Entered in relief and completed two-of-four passes for 18 yards (62.5 rtg.) vs. NYG (10/15)... Was active but did not play at LAC (10/22) and at K.C. (10/30)... Completed 19-of-38 passes for 208 yards with 1 touchdown and two interceptions in his first start of the season at Phi. (11/5)... Finished 18-of-33 passing for 221 yards (54.5 pct.) with one touchdown and one interception vs. N.E. (11/12)... Completed 23-of-42 passes for 254 yards (54.7 pct.) with one touchdown and one interception vs. Cin. (11/12).

**2016:** Osweiler started 14-of-15 regular-season games played and both postseason contests for Houston... Completed 301-of-510 passes (59.0 pct.) for 2,957 yards with 15 touchdowns and 16 interceptions (72.2 rtg.)... Added 30 rushes for 131 yards (4.4 avg.) with two scores... Produced five games where he passes for multiple scores... Led Houston to a 27-14 victory over Oak. (1/7) in the AFC Wild Card Game, finishing with a quarterback rating of 90.1 (14-25-168-1 TD)... Finished 23-of-40 for 197 yards with one touchdown and three interceptions in Houston's AFC Divisional Playoff Game at New England.

**2015:** Osweiler went 5-2 as a starter in the team's final seven games, finishing the regular season completing 170-of-275 (61.8%) for 1,967 yards with 10 touchdowns and six interceptions (86.4 rtg.)... Entered in the third quarter and completed 14-of-24 passes for 146 yards (58.3%) with one touchdown and one interception (72.6 rtg.) in addition to rushing three times for 18 yards (6.0 avg.) vs. K.C. (11/15)... Made his first NFL start at Chi. (11/22) on his 25th birthday and was named AFC Offensive Player of the Week after completing 20-of-27 passes (74.1%) for 250 yards with two touchdowns (127.1 rtg.), which represented the second-best passer rating for a Broncos' quarterback making their starting debut... Led his first career fourth-quarter comeback, rallying from a 14-point fourth quarter deficit and finishing the game 23-of-42 for 270 yards with one touchdown and one interception (72.5 rtg.) vs. N.E. (11/29)... Finished 35-of-51 (68.6%) passing with a career-best 308 yards vs. Oak. (12/13)... Completed 21-of-44 passes (47.7%) for 296 yards with three touchdowns and one interception in addition to gaining 19 yards on five carries (3.8 avg.) and scoring on a 7-yard run at Pit. (12/20)... Became just the third Broncos quarterback (John Elway 2x; Peyton Manning 1x)



to throw for at least three touchdowns and rush for one more in the same game and the first NFL quarterback since Manning at Dal. (10/6/13) to accomplish the feat in one half... Led his second career game-winning drive that resulted in a Brandon McManu's 37-yard field goal on the first possession of overtime vs. Cin. (12/28), finishing 27-of-39 (69.2%) for 299 yards with one touchdown (100.3 rtg.)... Active, but did not play in Denver's AFC Divisional Playoff Game vs. Pit. (1/17), AFC Championship Game vs. N.E. (1/24) and Super Bowl 50 victory vs. Car. (2/7).

**2014:** Osweiler saw action in four regular-season games, completing 4-of-10 passes for 52 yards with one touchdown... Saw his first game action of the year in the fourth quarter vs. S.F. (10/19) and attempted one pass in nine offensive snaps played... Named the NFLPA's Community MVP for the Week of Nov. 10 for his work with Rocky Mountain Hospital for Children... Threw his first career touchdown pass—a 1-yarder to tight end Virgil Green—in Denver's regular-season finale vs. Oak. (12/28).

**2013:** Osweiler appeared in four games, completing 11-of-16 passes (68.8%) for 95 yards... Played one snap on the field-goal block unit in overtime at N.E. (11/24)... Played the entire second half at Oak. (12/29) and completed 9-of-13 attempts (69.2%) for 85 yards.

**2012:** Selected by Denver in the second round (57th overall) of the 2012 NFL Draft, Osweiler played five games during his rookie season, completing 2-of-4 passes for 12 yards after earning the backup quarterback job out of training camp... Saw his first regular-season NFL action on Denver's final snap of its 37-6 win vs. Oak. (9/30)... Completed his first NFL pass for a 5-yard gain in Denver's regular-season finale vs. K.C. (12/30).

**COLLEGE:** Osweiler played 25 career games (15 starts) at Arizona State University and completed 412of-680 passes (60.6%) for 5,082 yards with 33 touchdowns and 15 interceptions... Named a team captain as a junior in 2011 and totaled 4,036 yards on 326-of-516 (63.2%) passing with 26 touchdowns and 13 interceptions... Set school records for completions, attempts and yards while his 26 scores through the air marked the fourth most in ASU annals... Ranked second in the Pac-12 Conference and 11th in the nation with 317.3 passing yards per game... Became the first ASU true freshman quarterback to start a game since former Bronco Jake Plummer in 1993 when he opened the Sun Devils' game at No. 14 Oregon (11/14/09).

**PERSONAL:** Osweiler was named the 2008-09 Gatorade State Player of the Year for Montana following his senior season at Flathead High School in Kalispell, Mont., after completing 189-of-303 (62.4%) passes for 2,703 yards with 29 touchdowns... Averaged 24.9 points and 14.5 rebounds as a junior on the hardwood and was listed as a three-star basketball recruit by Scout.com... Originally committed to Gonzaga University to play basketball before deciding to pursue football collegiately.... Studied sociology and political science at ASU... Selected as one of the NFLPA's Community MVPs in 2014 for his work with Rocky Mountain Hospital for Children... Brock Alan Osweiler was born on Nov. 22, 1990, in Coeur d'Alene, Idaho.

	09	5W	EILE	R'S	REG	ULA	R SE	450	<b>N</b> C	RE	COR	D		
PASSING														
Year Club	G	S	Att.	Comp.	Pct.	Yds.	Yds./Att.	TD	%	Int.	%	LG	Sack/Yds.	Rtg.
2012 Denver	5	0	4	2	50.0	12	3.0	0	0.0	0	0.0	7	0/0	56.3
2013 Denver	4	0	16	11	68.8	95	5.9	0	0.0	0	0.0	19	2/8	84.1
2014 Denver	4	0	10	4	40.0	52	5.2	1	10.0	0	0.0	38	0/0	90.4
2015 Denver	8	7	275	170	61.8	1,967	7.2	10	3.6	6	2.2	72t	23/151	86.4
2016 Houston	15	14	510	301	59.0	2,957	5.8	15	2.9	16	3.1	53	27/206	72.2
2017 Denver	4	3	117	_62	53.0	701	6.0	3	2.6	4	3.4	38	6/42	65.5
CAREER TOTALS	40	24	932	550	59.0	5,784	6.2	29	3.1	26	2.8	72t	58/407	75.9
BRONCOS TOTALS	25	10	422	249	59.0	2,827	6.7	14	3.3	10	2.3	72t	31/201	80.3
			RUSHIN	G							SCOF	RING		
Year Club	At	t.	Yds.	Avg.	LG	TD		1	D.	ΓDr	TDp	TDr	t 2pt	Pts.
2012 Denver		8	-13	-1.6	-1	0			0	0	0	C	) 0	0
2013 Denver		3	2	0.7	4	0			0	0	0	C	) 0	0
2014 Denver		8	0	0.0	4	0			1	0	1	C	0	6
2015 Denver	2		61	2.9	8	1			10	1	9	C	0	60
2016 Houston	-	0	131	4.4	21	2			17	2	15	0	0	102
2017 Denver		6	22	3.7	12	0			3	0	3	0	0	18
CAREER TOTALS	-	6	203	2.7	21	U			31	3	28	U U	0	186
BRONCOS TOTALS	4	6	72	1.6	12	1			14	1	13	U	) 0	84

ADDITIONAL STATISTICS: Fumble recoveries — 2012 (1), 2015 (2), TOTAL (3).

	OSWEILER'S POSTSEASON RECORD													
						PASSI	NG							
Year Club	G	S	Att.	Comp.	Pct.	Yds.	Yds./Att.	TD	%	Int.	%	LG	Sack/Yds.	Rtg.
2016 Houston	2	2	65	37	56.9	365	5.6	2	3.1	3	4.6	38	3/17	63.9
CAREER TOTALS	2	2	65	37	56.9	365	5.6	2	3.1	3	4.6	38	3/17	63.9
		R	USHIN	G							SCOF	RING		
Year Club	Att		Yds.	Avg.	LG	TD		Т	D	TDr	TDp	TDr	t 2pt	Pts.
2016 Houston	7	7	33	4.7	18	1			4	1	3	0	) 0	24
CAREER TOTALS	7	7	33	4.7	18	1			4	1	3	0	0	24

**ADDITIONAL STATISTICS:** Fumble recoveries — 2016 (1), TOTAL (1).

## DENVER BRONCOS


#### **OSWEILER'S SINGLE-GAME HIGHS**

(Postseason in parentheses)

**Pass attempts** — 51 vs. Oakland, 12/13/15 (40 at New England, 1/14/17). **Pass completions** — 35 vs. Oakland, 12/13/15 (23 at New England, 1/14/17). **Passing yards** — 308 vs. Oakland, 12/13/15 (197 at New England, 1/14/17). **Longest pass completion** — 72t vs. San Diego, 1/3/16 (38 vs. Oakland, 1/7/17). **Touchdown passes** — 3 at Pittsburgh, 12/20/15 (1, twice, last at New England, 1/14/17). **Total Touchdowns** — 4 at Pittsburgh, 12/20/15 (2 vs. Oakland, 1/17/17). **Passer rating (min. 10 attempts)** — 127.1 at Chicago, 11/22/15 (90.1 vs. Oakland, 1/7/17). **Rushing attempts** — 5 at Pittsburgh, 12/20/15 (6 vs. Oakland, 1/7/17). **Rushing yards** — 23, twice, last at Jacksonville, 11/27/16 (18 at New England, 1/14/17). **Longest rush** — 21 at Jacksonville, 11/27/16 (18 at New England, 1/14/17).

### BROCK OSWEILER'S 2017 GAME-BY-GAME

					(Vi	ictori	es a	sterisk	(ed)						
2017 DENVER	(3-7)			P/	<b>ASSI</b>	NG						RUS	HINC	3	
Opponent	P/S	Att.	Comp.	Yds.	Pct.	TD	INT	LG	S/Yds.	Rtg.	Att.	Yds.	Avg.	LG	TD
vs. LAC (9/11)*						D	ID N	IOT PI	_AY						
vs. Dal. (9/17)*						D	ID N	IOT PI	_AY						
at Buf. (9/24)						D	ID N	IOT PI	_AY						
vs. Oak. (10/1)*						D	ID N	IOT PI	_AY						
vs. NYG (10/15)	Р	4	2	18	50.0	0	0	9	0/0	62.5	1	-1	-1.0	-1	0
at LAC (10/22)						D	ID N	IOT PI	_AY						
at K.C. (10/30)						D	ID N	IOT PI	_AY						
at Phi. (11/5)	S	38	19	208	50.9	1	2	32	3/17	53.4	0	0	_	—	0
vs. N.E. (11/12)	S	33	18	221	54.5	1	1	38	0/0	72.9	1	-1	-1.0	-1	0
vs. Cin (11/19)	S	42	23	254	54.8	1	1	21	3/25	70.9	4	24	6.0	12	0
Season Totals	4/3	117	62	701	53.0	3	4	38	6/42	65.5	6	22	2.7	12	0



## **<u>8PARADIS AT A GLANCE:</u>**

• A third-year center who started all 42 regular-season games and three postseason contests played during the last three seasons with Denver.

• Participated in every offensive snap from 2015-16 after spending the entire 2014 season competing on the Broncos' practice squad.

• Voted by his teammates as the recipient of the 2016 Ed Block Courage Award after playing every snap while dealing with injuries to both hips.

• Played 35 career games (27 starts) at Boise State University after working his way up from a walk-on defensive lineman and a participant in 8-man high school football.

• Started his final 26 games at center for Boise State, earning All-Mountain West Conference accolades after his junior (first team) and senior (second team) campaigns.

• Selected by the Broncos in the sixth round (207th overall) of the 2014 NFL Draft.

**<u>CAREER TRANSACTIONS</u>**: Signed by Denver as a draft choice 6/2/14; Waived by Denver 8/30/14; Signed by Denver (practice squad) 8/31/14.



**2017:** Paradis started at center vs. LAC (9/11), vs. Dal. (9/17), at Buf. (9/24), vs. Oak. (10/1), vs. NYG (10/15), at LAC (10/22), at K.C. (10/30), at Phi. (11/5), vs. N.E. (11/12) and vs. Cin. (11/19).

**<u>2016</u>**: Paradis played every offensive snap for Denver for the second consecutive season... Voted by his teammates as the recipient of the 2016 Ed Block Courage Award for battling through injuries to his hips.

**2015:** Paradis played every offensive snap—the only Broncos player in 2015 to accomplish the feat—while starting all 16 regular season games and three postseason contests... Allowed just one sack and was called for only two penalties on the year... Made his NFL debut vs. Bal. (9/13).

**2014:** Selected by Denver in the sixth round (207th overall) of the 2014 NFL Draft, Paradis spent his rookie season competing on Denver's practice squad.

**<u>COLLEGE</u>**: Paradis was named a second-team All-Mountain West Conference selection after starting all 13 games at center for Boise State University and helping the offense rank ninth nationally red zone efficiency (.906), 16th in scoring (38.8 ppg) and 24th in total yards (470.8 per game)... Selected as Boise State's Outstanding Offensive Lineman and was named a game captain in four contests as senior... Opened all 13 games at center in 2012 and earned first-team all-conference recognition while contributing to a unit that ranked sixth in the nation in sacks allowed (0.77 per game)... Switched from defensive line to offensive line before the start of his sophomore season... Redshirted as a true freshman and was named the team's Defensive Scout Player of the Year after walking on to the squad.

**PERSONAL:** Paradis was named the 1A Idaho High School Player of the Year in 2008 while playing 8-man football for Council (Idaho) High School... Received first-team all-state recognition on both offense and defense as a junior in 2007... Majored in business economics at Boise State... Named to the National Football Foundation's Hampshire Honor Society in 2013 and was a member of the Academic All-Mountain West Team... Last name is pronounced PARE-ud-diss... Matt Paradis was born on Oct. 12, 1989.

#### PARADIS' REGULAR SEASON RECORD

<b>Year</b> 2014	<b>Club</b> Denver	G DRACTI	S CE SQUAD	h
2015	Denver	16	16	)
	Denver Denver	16 10	16 10	
	ER TOTALS	<b>42</b>	<b>42</b>	
400/7	TIONAL CTATI	OTIOO. M.		- +-

ADDITIONAL STATISTICS: Miscellaneous tackles — 2015 (1), 2017 (1), TOTAL (2). Miscellaneous FR — 2017 (1), TOTAL (1).

		F	PAR	ADIS' POSTSEASON RECORD
Year	Club	G	S	
2015	Denver	3	3	
CAREE	ER TOTALS	3	3	





### PARKS AT A GLANCE:

• A second-year safety who played 26 games for Denver, totaling 54 tackles (29 solo), one interception, four passes defensed and eight special-teams stops.

• Started 31-of-53 games played for the University of Arizona, totaling 197 tackles (130 solo), one sack (7 yds.), four interceptions (102 yds.) and 24 passes defensed.

• Attended Germantown High School in Philadelphia, where he was named a first-team All-Southeastern Pennsylvania selection as a cornerback his senior year.

• Selected by the Broncos in the sixth round (219th overall) of the 2016 NFL Draft.

**CAREER TRANSACTIONS:** Signed by Denver as a draft choice 5/12/16.



**2017:** Parks made one solo tackle vs. LAC (9/11)... Notched four solo stops vs. Dal. (9/17)... Made one tackle and one special-teams stop at Buf. (9/24)... Recorded five solo tackles and one special-teams stop vs. Oak. (10/1)... Saw action on defense and special teams vs. NYG (10/15)... Made five tackles (1 solo) at LAC (10/22)... Posted two solo tackles at K.C. (10/30)... Recorded three tackles (2 solo) at Phi. (11/5)... Registered two solo tackles and one pass defensed vs. N.E. (11/12)... Tallied three tackles (1 solo) and one special-teams stop vs. Cin. (11/19).

**2016:** Selected by Denver in the sixth round (219th overall) of the 2016 NFL Draft, Parks appeared in all 16 games on defense and special teams... Finished with 17 tackles (12 solo), one interception, three passes defensed and five special-teams stops... Made his NFL debut vs. Car. (9/8)... Intercepted his first career pass in addition to posting two solo tackles and one pass defensed at Cin. (9/25)... Returned a blocked extra point for a defensive conversion—the game-winning two points—in addition to making two defensive tackles at N.O. (11/13).

**COLLEGE:** Parks started 31-of-53 games played for the University of Arizona, totaling 197 tackles (130 solo), one sack (7 yds.), four interceptions (102 yds.) and 24 passes defensed... Opened all 13 games as a senior for the Wildcats and was named one of the teams' four captains... Tallied a team-best 76 tackles (53 solo), seven passes defensed and two forced fumbles... Earned honorable mention All-Pacific-12 Conference honors... Started all 14 contests at the 'spur' position as a junior, totaling 81 tackles (52 solo), one sack (7 yds.), two interceptions (14 yds.), 10 passes defensed and one fumble recovery.

**<u>HIGH SCHOOL</u>**: Parks played cornerback, receiver, running back and kick returner for Germantown High School in Philadelphia... Named to the All-Southeastern Pennsylvania first team as a senior after making 27 tackles and four interceptions (119 yards)... Played in the Chesapeake Bowl... Scored 13 touchdowns between his junior and senior year on offense... Also lettered in basketball and track and field.

PERSONAL: Parks majored in sports and society at Arizona... Will Parks was born on July 29, 1994, in Philadelphia.

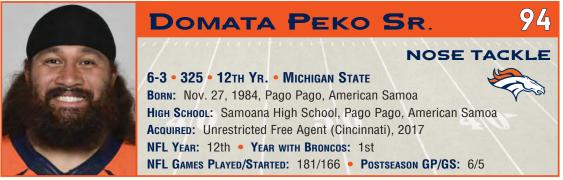
			PA	RKS	5' RE	EGU	ULAR	SEAS	ON	RE	COF	RD			
Year (	Club	G	S	UT	Α	TT	S-Yds.	I-Yds.	PD	FF	FR	TD-Int.	TD-FR	S	Pts.
2016 E	Denver	16	0	12	5	17	0-0	1-0	3	0	0	0	0	0	0
2017 E	Denver	10	0	19	7	26	0-0	0-0	1	0	0	0	0	0	0
CAREER	TOTALS	26	0	31	12	43	0-0	1-0	4	0	0	0	0	0	0
							0010 (5) 0			~			0010 (1)	TOT	

**ADDITIONAL STATISTICS:** Special-teams tackles — 2016 (5), 2017 (3), TOTAL (8). Special-teams FR — 2016 (1), TOTAL (1). Returned a blocked extra point for a defensive conversion at New Orleans, 11/13/16.



	(Victories asterisked)													
2017 D	ENVER (3-7)		ТА		S									
Date	Opponent	P/S	UT	Α	TT	S-Yds.	I-Yds.	PD	FF	FR				
Sep 11	vs. LA Chargers*	Р	1	0	1	0-0	0-0	0	0	0				
Sep 17	vs. Dallas*	Р	4	0	4	0-0	0-0	0	0	0				
Sep 24	at Buffalo	Р	1	0	1	0-0	0-0	0	0	0				
Oct 1	vs. Oakland*	Р	5	0	5	0-0	0-0	0	0	0				
Oct 15	vs. New York Giants	Р	0	0	0	0-0	0-0	0	0	0				
Oct 22	at LA Chargers	Р	1	4	5	0-0	0-0	0	0	0				
Oct 30	at Kansas Čity	Р	2	0	2	0-0	0-0	0	0	0				
Nov 5	at Philadelphia	Р	2	1	3	0-0	0-0	0	0	0				
Nov 12	vs. New England	Р	2	0	2	0-0	0-0	1	0	0				
Nov 19	vs. Cincinnati	Р	1	2	3	0-0	0-0	0	0	0				
Season 1	Fotals	10/0	19	7	26	0-0	0-0	1	0	0				





## PEKO AT A GLANCE:

• A 12th-year nose tackle who played 181 games (166 starts) and six postseason contests (5 starts) during his first 12 NFL seasons with Cincinnati (2006-16) and Denver (2017).

• Recorded 523 tackles (266 solo), 18.5 sacks (108.5 yds.), 12 passes defensed, two forced fumbles and four fumble recoveries during his first 11 years in the league with the Bengals.

• Played and started 122 consecutive regular-season games entering to lead all defensive linemen in both categories (a streak that dates back to the 2010 season-opener).

• Voted as a team captain by his teammates in Cincinnati in eight consecutive seasons (2009-16).

• Opened all 16 games for Cincinnati in 2016, totaling 37 tackles (17 solo), three passes defensed and one fumble recovery.

• Produced his highest career sack total in 2015 (5-32), finishing his 10th professional season with 35 tackles (17 solo) and one pass defensed.

• Saw action in 24 games (12 starts) at Michigan State University (2004-05) after beginning his collegiate career at College of the Canyons in Santa Clarita, Calif.

• Chosen as Cincinnati's Walter Payton Man of the Year nominee in 2013.

• Joined the Broncos as an unrestricted free agent (Cincinnati) on March 13, 2017.

• Selected by Cincinnati in the fourth round (123rd overall) of the 2006 NFL Draft.

**<u>CAREER TRANSACTIONS</u>**: Signed by Cincinnati as a draft choice 7/28/06; Signed by Denver as an unrestricted free agent 3/3/17.



**2017:** Peko started and made two solo tackles vs. LAC (9/11)... Posted one solo stop vs. Dal. (9/17)... Notched three tackles (1 solo) at Buf. (9/24)... Tallied two tackles (1 solo) vs. Oak. (10/1)... Recorded a season-high seven tackles (3 solo) vs. NYG (10/15)... Posted four solo stops and sacked Philip Rivers for five yards at LAC (10/22)... Registered two tackles (1 solo) and recovered one fumble at K.C. (10/30)... Notched two solo stops at Phi. (11/5)... Had one solo tackle vs. N.E. (11/12)... Led the team with six tackles (5 solo) vs. Cin. (11/19).

**2016:** Peko opened all 16 games for the seventh consecutive season with Cincinnati, bringing his games played and started streak to 112 games... Selected as a defensive captain for the eighth consecutive season... Finished the regular-season with 37 tackles (17 solo), three pass defensed and one fumble recovery.

**2015:** Peko contributed to Cincinnati winning their second AFC North Championship in three seasons and the team matching the franchise record with 12 wins... Produced his highest career sack total of his career (5-32), finishing his 10th professional season with 35 tackles (17 solo) and one pass defensed... Tied a career-high with two sacks (11 yds.) vs. K.C. (10/4)... Saw action in Cincinnati's AFC Wild Card Game vs. Pit. (1/9).

**2014:** Peko opened all 16 contests and played a key role in Cincinnati making the postseason for the fourth consecutive season... Completed the season with 46 tackles (26 solo) and one sack... Started and made three tackles (1 solo) in Cincinnati's AFC Wild Card Game at Ind. (1/4).

**2013:** Peko helped Cincinnati win its second division title since 2009... Started all 16 games and finished with 50 tackles (52) for the fifth time in his career... Tallied his second-highest single-season sack total (3-16.5), recording at least a half sack in four games... Made four tackles (2 solo) in Cincinnati's AFC Wild Card Game vs. S.D. (1/9).

**2012:** Peko opened all 16 games and one postseason contest... Finished the season with 53 tackles (23 solo), two sacks (14 yds.), three passes defensed and one fumble recovery... Helped Cincinnati win 10 games and make the postseason for the second consecutive season... Started and made four tackles (3 solo) in the AFC Wild Card Game at Hou. (1/5).

**2011:** Peko started all 16 games and one postseason contest, finishing with the second-highest tackle total (66) of his career... Added 2.5 sacks (19 yds.), one forced fumble and one fumble recovery... Started and made four solo stops in Cincinnati's AFC Wild Card Game at Hou. (1/7).

**2010:** Peko started all 16 games for the third time in his career... Finished his fifth campaign with 42 tackles (24 solo), 0.5 sacks (4 yds.) and one pass defensed.



PEKO ONE OF LEA	GUE <sup>.</sup> S DEF	FENSIVE	LINEMEN IRONMEN											
MOST CONSECUTIVE GAME PLAYED, ACTIVE NFL DL														
	Player	Team	GP											
1.	Domata Peko	Cin./Den.	122											
2.	Connor Barwin	Hou./Phi./LAR	106											
	Cameron Jordan	N.O.	106											
4.	Jerry Hughes	Buf.	93											
5.	Brandon Graham	Phi.	90											

**2009:** Peko started all 11 games played, helping Cincinnati reach the postseason for only the second time in 19 seasons... Chosen by his teammates as a defensive captain for the first time in his career... Finished the regular season with 23 tackles (12 solo) and one pass defensed... Missed Games 12-16 with a knee injury, but returned to start and record four tackles (1 solo) in Cincinnati's AFC Wild Card Game vs. NYJ (1/9).

**2008:** Peko started all 16 games for the second consecutive season, tallying a career high 67 tackles (29 solo)... Added 0.5 sacks (0.5 yds.) and two passes defensed while also being credited with six tackles for loss... Finished with five or more tackles in seven games.

**2007:** Peko opened all 16 games for the first time in his career, finishing with 52 tackles (36 solo), 1.5 sacks (3.5 yds.), one pass defensed and one fumble recovery... Posted the highest single-game tackle total of his career (9) at S.F. (12/15).

**2006:** Selected by Cincinnati in the fourth round (123rd overall) of the 2006 NFL Draft, Peko appeared in all 16 games (1 start) as a rookie... Totaled 43 tackles (21 solo), 2.5 sacks (19 yds.) and one forced fumble... Made his NFL debut at K.C. (9/10)... Earned his first start vs. Bal. (11/30)... Notched two sacks (15 yds.) at Den. (12/24).

**<u>COLLEGE</u>**: Peko played at Michigan State ifrom 2004-05 after spending the 2002-03 seasons at College of the Canyons (Santa Clarita, Calif.)... Posted 53 tackles as a senior in 2005 in addition to recording one sack, two fumble recoveries, one forced fumble and one blocked PAT... Finished with 14 tackles (11 solo) as a junior in 2004... Selected as a JUCO All-American by the California Community College Football Coaches Association... Earned first-team All-Western State Conference honors as a sophomore.

**PERSONAL:** Peko attended Samoana High School in Pago Pago, American Samoa, where he played both offensive and defensive line... Selected as Cincinnati's Walter Payton Man of the Year nominee in 2013... Started the Domata Peko Foundation, which donates more than \$150,000 annually to those in need... Cousin, Kyle, is a second-year nose tackle with the Broncos... Brother, Siitupe, played guard with the Indianapolis Colts (2003-04)... Domata Peko (pronounced DOE-mah-tah PECK-o) was born on Nov. 27, 1984, in Pago Pago, American Samoa.

			PE	εκο	S R	EG	JLAR	SEAS	ON	RE	COF	RD			
Year 2006 2007 2008 2009 2010 2011	Club Cincinnati Cincinnati Cincinnati Cincinnati Cincinnati	<b>G</b> 16 16 16 11 16 16	<b>S</b> 1 16 16 11 16 16	UT 21 36 29 12 24 34	<b>A</b> 22 16 38 11 18 32	<b>TT</b> 43 52 67 23 42 66	<b>S-Yds.</b> 2.5-19 1.5-3.5 0.5-0.5 0-0 0.5-4 2.5-19	I-Yds. 0-0 0-0 0-0 0-0 0-0 0-0	<b>PD</b> 0 1 2 1 1 0	<b>FF</b> 1 0 0 0 1	<b>FR</b> 0 1 0 0 0	<b>TD-Int.</b> 0 0 0 0 0	<b>TD-FR</b> 0 0 0 0 0 0 0	<b>S</b> 0 0 0 0 0 0	Pts. 0 0 0 0 0 0
2012 2013 2014 2015 2016 2017 <b>CAREE</b>	Cincinnati Cincinnati Cincinnati Cincinnati Cincinnati Denver <b>R TOTALS</b>	16 16 16 16 16 10 <b>181</b>	16 16 16 16 10 <b>166</b>	23 24 26 17 17 22 <b>285</b>	30 28 20 18 20 8 <b>261</b>	53 52 46 35 37 30 <b>546</b>	2-14 3-16.5 1-0 5-32 0-0 1-5 <b>19.5-113.5</b>	0-0 0-0 0-0 0-0 0-0 0-0 <b>0-0</b>	3 0 1 3 0 <b>12</b>	0 0 0 0 0 <b>2</b>	1 0 0 1 1 <b>5</b>	0 0 0 0 0 0 0	0 0 0 0 0 0 0	0 0 0 0 0 0 0	0 0 0 0 0 0 0
				PE	(0)5	5 PC	STSE	ASO	N RE	co	RD				
Year 2009 2011 2012 2013 2014 2015 CAREE	Club Cincinnati Cincinnati Cincinnati Cincinnati Cincinnati <b>ER TOTALS</b>	<b>G</b> 1 1 1 1 1 <b>6</b>	<b>S</b> 1 1 1 1 0 <b>5</b>	UT 1 4 3 2 1 0 11	<b>A</b> 3 0 1 0 2 0 <b>6</b>	TT 4 4 2 3 0 17	S-Yds. 0-0 0-0 0-0 0-0 0-0 0-0 0-0	I-Yds. 0-0 0-0 0-0 0-0 0-0 0-0 0-0 0-0	<b>PD</b> 0 0 0 0 0 0 0 0 <b>0</b>	FF 0 0 0 0 0 0 0 0	<b>FR</b> 0 0 0 0 0 0 0 <b>0</b>	<b>TD-Int.</b> 0 0 0 0 0 0 0 0 0 0	<b>TD-FR</b> 0 0 0 0 0 0 0 0 0 0 0	<b>S</b> 0 0 0 0 0 0 <b>0</b> 0	Pts. 0 0 0 0 0 0 0 0 0
				PE	ко	'S S	INGLE		1E H	IGH	IS				

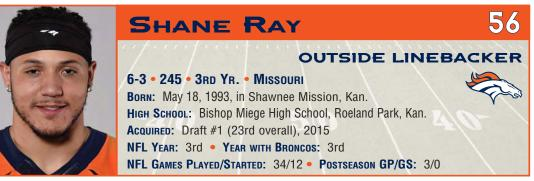
(Postseason in parentheses)

Tackles — 9 at San Francisco, 12/15/07 (4, three times, last at Houston, 1/5/13). Sacks — 2, twice, last vs. Kansas City, 10/4/15 (none). Sack Yards — 15 at Denver, 12/24/06 (none).



	DOMATA PEKO'S 2017 GAME-BY-GAME												
	(Victories asterisked)												
2017 D	DIT DENVER (3-7) TACKLES												
Date	Opponent	P/S	UT	Α	TT	S-Yds.	I-Yds.	PD	FF	FR			
Sep 11	vs. LA Chargers*	S	2	0	2	0-0	0-0	0	0	0			
Sep 17	vs. Dallas*	S	1	0	1	0-0	0-0	0	0	0			
Sep 24	at Buffalo	S	2	1	3	0-0	0-0	0	0	0			
Oct 1	vs. Oakland*	S	1	1	2	0-0	0-0	0	0	0			
Oct 15	vs. New York Giants	S	3	4	7	0-0	0-0	0	0	0			
Oct 22	at LA Chargers	S	4	0	4	1-5	0-0	0	0	0			
Oct 30	at Kansas Čity	S	1	1	2	0-0	0-0	0	0	1			
Nov 5	at Philadelphia	S	2	0	2	0-0	0-0	0	0	0			
Nov 12	vs. New England	S	1	0	1	0-0	0-0	0	0	0			
Nov 19	vs. Cincinnati	S	5	1	6	0-0	0-0	0	0	0			
Season 1	lotals	10/10	22	8	30	1-5	0-0	0	0	1			





## RAY AT A GLANCE:

• A third-year outside linebacker who appeared in 34 regular-season games (12 starts) and three postseason contests during his first two NFL seasons with Denver.

• Totaled 74 tackles (53 solo), 13 sacks (79.5 yds.) and two fumble recoveries during his first two campaigns with the Broncos.

• Finished second on the team with eight sacks (43.5 yds.) in addition to posting 48 tackles (33 solo), one forced fumble and two fumble recoveries in 2016.

• Recorded 20 tackles (15 solo), four sacks (28 yds.) and one pass defensed during his initial season with the team in 2015.

• Started 14-of-40 games played at the University of Missouri in three seasons, totaling 120 tackles (82 solo) and 19 sacks (131 yds.).

• Received unanimous Southeastern Conference Defensive Player of the Year honors following his junior season in 2014 after leading the league in sacks (14.5) and tackles for loss (22.5) in addition to recording 65 tackles (47 solo) and three forced fumbles.

• Ranked third nationally in both sacks (14.5) and tackles for a loss (22.5) as a 2014 consensus first-team All-American.

• Selected by the Broncos in the first round (23rd overall) of the 2015 NFL Draft.

**CAREER TRANSACTIONS:** Signed by Denver as a draft choice 6/1/15.



**2017:** Ray spent the first six games of the season on injured resreve with a wrist injury suffered during training camp... Made his season debut at K.C. (10/30), and finished with three tackles (1 solo)... Posted one solo stop at Phi. (11/5)... Registered four tackles (3 solo) vs. N.E. (11/12)... Recorded two solo tackles and sacked Andy Dalton (8 yds.) vs. Cin. (11/19).

**2016:** Ray ranked second on the team with eight sacks (43.5 yds.) in addition to posting 48 tackles (33 solo), one forced fumble and two fumble recoveries... Recovered a fourth-quarter fumble and returned it 15 yards for his first career touchdown vs. Ind. (9/18)... Posted three sacks (12 yds.) in addition to making six tackles (3 solo) in his first NFL start at Cin. (9/25)... Became the first player since 2002 (John Henderson, Jac.) to have three sacks in hist first career start... Recorded a career-best seven tackles (6 solo) vs. Atl. (10/9).

**2015:** Selected by the Broncos in the first round (23rd overall) of the 2015 NFL Draft, Ray posted 20 tackles (15 solo) and four sacks (28 yds.) in 14 regular-season games during his rookie campaign... Saw action in all three of Denver's postseason contests, making two solo tackles and forcing one fumble... Made his NFL debut vs. Bal. (9/13)... Recorded his first career sack (8 yds.) vs. Min. (10/4)... Played at Cle. (10/18) before leaving with a knee injury and was inactive the next two games... Made his postseason debut in Denver's AFC Divisional Playoff Game vs. Pit. (1/17)... Posted a pair of solo tackles and forced one fumble in Denver's Super Bowl 50 victory vs. Car. (2/7).

**<u>COLLEGE</u>**: Ray started 14-of-40 games played in three seasons at the University of Missouri, totaling 120 tackles (82 solo) and 19 sacks (131 yds.)... Started all 14 games as a senior and was named the 2014 Southeastern Conference Defensive Player of the Year after leading the conference in sacks (14.5-94) and tackles for loss (22.5-122) while adding 65 tackles (47 solo) and three forced fumbles... Earned consensus first-team All-American honors after ranking third in the nation in sacks (14.5) and tackles for loss (22.5)... Selected as finalist for the Hendricks Award (nation's top defensive end) and as a semifinalist for the Lombardi (top linemen) and Bednarik (top defensive player) awards after breaking Missouri's single-season sack record... Chosen as the SEC Defensive Player of the Week on four occasions... Appeared in all 14 games as a redshirt sophomore, registering 39 tackles (27 solo), 4.5 sacks (37 yds.) and one fumble recovery.



**PERSONAL:** Ray played defensive end at Bishop Miege High School in Roeland Park, Kan., earning first-team all-state honors as a senior and leading his team to a state title as a junior... Compiled 231 tackles, 48 tackles for loss, 25.5 sacks and seven forced fumbles in his junior and senior campaigns... Majored in agriculture at Missouri... His father, Wendell, played football at Missouri and was selected by Minnesota in the fifth round of the 1981 NFL Draft... Shane Ray was born on May 18, 1993, in Shawnee Mission, Kan.

	RAY'S REGULAR SEASON RECORD													
Year Club 2015 Denver 2016 Denver 2017 Denver CAREER TOTALS	<b>G</b> 14 16 4 <b>34</b>	<b>S</b> 0 8 4 <b>12</b>	UT 15 33 7 55	<b>A</b> 5 15 3 <b>23</b>	<b>TT</b> 20 48 10 <b>78</b>	<b>S-Yds.</b> 4-28 8-43.5 1-8 <b>13-79.5</b>	I-Yds. 0-0 0-0 0-0 <b>0-0</b>	<b>PD</b> 1 0 1 <b>1</b>	<b>FF</b> 0 1 0 <b>1</b>	<b>FR</b> 0 2 0 <b>2</b>	<b>TD-Int.</b> 0 0 0 <b>0</b>	<b>TD-FR</b> 0 1 0 <b>1</b>	<b>S</b> 0 0 0 <b>0</b>	Pts () () () () () () () () () () () () ()
	RAY'S POSTSEASON RECORD													
Year Club 2015 Denver CAREER TOTALS	<b>G</b> 3 <b>3</b>	<b>S</b> 0 <b>D</b>	UT 2 2	<b>A</b> 0 <b>0</b>	TT 2 2	<b>S-Yds.</b> 0-0 <b>0-0</b>	I-Yds. 0-0 0-0	<b>PD</b> 0 <b>0</b>	FF 1 1	<b>FR</b> 0 <b>0</b>	TD-Int. 0 0	<b>TD-FR</b> 0 <b>0</b>	<b>S</b> 0 <b>0</b>	Pts. C

#### RAY'S SINGLE-GAME HIGHS

(Postseason in parentheses)

**Tackles** — 7 vs. Atlanta, 10/9/16 (2 vs. Carolina, 2/7/16). **Sacks** — 3 at Cincinnati, 9/25/16 (none). **Sack yards** — 12 at Cincinnati, 9/25/16 (none). **Forced fumbles** — none (1 vs. Carolina, 2/7/16). **Fumble recoveries** — 1, twice, last at Jacksonville, 12/4/16 (none). **Fumble return yards** — 15t vs. Indianapolis, 9/18/16 (none).

#### **RAY'S SACKS BY QUARTERBACK**

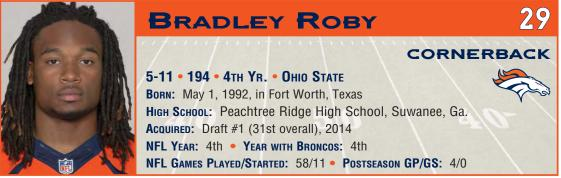
	Figures in italics inclu	ide postseaso
Quarterback	Sacks	Quarte
Andy Dalton	4.0	Teddy
Derek Carr	1.0	Philip
	er 1.0	Matt F
Tom Brady		Conno

#### 

#### SHANE RAY'S 2017 GAME-BY GAME

				(Victo	ries aster	isked)					
2017 D	<b>ENVER</b> (3-7)		ТА		S						
Date	Opponent	P/S	UT	Α	TT	S-Yds.	I-Yds.	PD	FF	FR	
GAMES	1-6				INJ	URED RESE	RVE				
Oct 30	at Kansas City	S	1	2	3	0-0	0-0	0	0	0	
Nov 5 at Philadelphia		S	1	0	1	0-0	0-0	0	0	0	
Nov 12 vs. New England		S	3	1	4	0-0	0-0	0	0	0	
Nov 19	vs. Cincinnati	S	2	0	2	1-8	0-0	0	0	0	
Season	Totals	4/4	7	3	10	1-8	0-0	0	0	0	





## **ROBY AT A GLANCE:**

• A fourth-year cornerback who played all 58 possible regular-season games (11 starts) and four postseason contests in his first four NFL seasons with the Broncos.

• Totaled 171 tackles (152 solo), six interceptions (121 yds.), two sacks (3 yds.), 42 passes defensed, four forced fumbles, three fumble recoveries and three defensive scores (2 INT-TD, 1 FR-TD) during his career.

• Tallied 39 tackles (34 solo), two interceptions returned for touchdowns (102 yds.), eight passes defensed and one forced fumble with Denver in 2016.

• Recorded 40 tackles (34 solo), 10 passes defensed, one interception, one forced fumble and one fumble recovery returned for a touchdown in 2015.

• Tied for the second-most passes defensed (13) and tackles (64) among rookie cornerbacks in 2014.

• Started all 37 games played during his career at Ohio State University, totaling eight interceptions and 44 passes defensed.

• Contributed five touchdowns during his collegiate career, including two interception returns, two blocked punt returns and one fumble return.

• Selected by the Broncos in the first round (31st overall) of the 2014 NFL Draft. CAREER TRANSACTIONS: Signed by Denver as a draft choice 6/10/14.



**2017:** Roby recorded five tackles (3 solo), one interception and two passes defensed vs. LAC (9/11)... Tallied two solo tackles and one pass defensed vs. Dal. (9/17)... Posted four tackles (3 solo) and one pass defensed at Buf. (9/24)... Recorded two solo stops and one pass defensed vs. Oak. (10/1) and vs. NYG (10/15)... Posted three solo tackles and two passes defensed at LAC (10/22)... Registered two solo tackles at K.C. (10/30)... Notched five solo tackles and one pass defensed at Phi. (11/5)...Tallied two solo tackles and one pass defensed vs. N.E. (11/12)... Had one tackle and one pass defensed vs. Cin. (11/19).

**2016:** Roby played all 16 games (4 starts), returning a pair of interceptions for touchdowns (102 yds.) and finishing with 39 tackles (34 solo), eight passes defensed and one forced fumble... Intercepted Philip Rivers and returned it 49 yards for a touchdown vs. S.D. (10/30)... Matched his career high with nine tackles (8 solo) and added one sack at Oak. (11/6)... Intercepted Blake Bortles and returned it 51 yards for a touchdown at Jac. (12/4)... Became just the ninth Bronco with multiple interceptions returned for a touchdown in a single season.

**2015:** Roby notched 40 tackles (34 solo), one interception (19 yds.), 10 passes defensed, one forced fumble and one fumble returned for a touchdown in 16 regular-season games... Totaled five solo tackles, three passes defensed and one forced fumble in three postseason contests... Returned a fumble 21 yards for a touchdown with 0:27 remaining in the fourth quarter for the game-winning score at K.C. (9/17)... Intercepted Lions QB Matthew Stafford (19 yds.) at Det. (9/27)... Recorded five solo tackles, one pass defensed and one forced fumble vs. Min. (10/4)... Totaled three solo tackles and forced a fumble that led to Denver's game-winning drive in Denver's AFC

ROBY RECORDS		K-65 IN 2016	
BRONCOS WITH MULTIPLE INTERCEPTIONS	<b>RETURNED FOF</b>	A TOUCHDOWN, SINGLE SEASON	
Player	Year	No.	
Nemiah Wilson	1967	2	
John Rowser	1976	2	
Mike Harden	1986	2	
Jimmy Spencer	2000	2	
Deltha O'Neal	2002	2	
Champ Bailey	2005	2	
Chris Harris Jr.	2012	2	
Aqib Talib	2014	2	
Aqib Talib	2015	2	
Bradley Roby	2016	2	



				EDIAT		ACT AS A ROO	RIE		
MOS	T PASSES DEFENSED B	Y A ROC	)KIE, NF	L, 2014	MOS	ST TACKLES BY A ROO	KIE CB	, NFL	<u>, 2014</u>
	Player	GP	GS	PD		Plaver	GP	GS	TT
1.	E.J. Gaines, Stl.	15	15	15	1.	E.J. Gaines, Stl.	15	15	70
2.	Bradley Roby, Den.	16	2	13	2.	Bradley Roby, Den.	16	2	64
	Bashaud Breeland, Was.	16	15	13	3.	Bashaud Breeland, Was.	16	15	58
4.	Kyle Fuller, Chi.	16	14	10		Kyler Fuller, Chi.	16	14	50
5.	Travis Carrie, Oak.	13	4	8	5.	Travis Carrie, Oak.	13	4	37

Divisional Playoff Game vs. Pit. (1/17)... Intercepted Patriots QB Tom Brady on a two-point conversion attempt with 0:13 seconds left in the game to seal Denver's victory in the AFC Championship Game vs. N.E. (1/24)... Posted two solo tackles and three passes defensed in Denver's Super Bowl 50 victory vs. Car. (2/7).

**2014:** Selected in the first round (31st overall) of the 2014 NFL Draft, Roby played 16 regular-season games (2 starts) and totaled 64 tackles (62 solo), one sack (3 yds.), two interceptions, 13 passes defensed, two forced fumbles and two fumble recoveries... Tied for the second-most passes defensed (13) and tackles (64) among rookie cornerbacks in 2014... Made his Broncos debut in the season opener vs. Ind. (9/7) and finished with seven solo tackles, three passes defensed and a fumble recovery... Recorded his first career sack (3 yds.) at NYJ (10/12)... Picked off quarterback Tom Brady at N.E. (11/2) for his first career interception... Tallied four solo tackles and one pass defensed in his first career start vs. Mia. (11/23)... Totaled a career-high nine solo tackles and one forced fumble vs. Buf. (12/7)... Picked off quarterback Andrew Luck in the second quarter of Denver's AFC Divisional Playoff Game vs. Ind. (1/11), joining safety Quinton Carter (2011) as the only rookies in team history with a postseason pick.

**COLLEGE:** Roby started all 37 games played during his career at Ohio State University, totaling eight interceptions (two returned for touchdowns) and 44 passes defensed... Returned two blocked punts for touchdowns and one recovered fumble for a touchdown as a Buckeye... Named a first-team All-Big Ten Conference selection for his 2013 campaign in which he totaled 69 tackles (54 solo), three interceptions (120 yds.) and 16 passes defensed... Opened all 12 games in 2012 for the undefeated Buckeyes and was named a second-team All-America selection in addition to a first-team all-conference pick... Led the nation and tied a school record with 19 passes defensed while being tabbed as a Jim Thorpe Award semifinalist... Finished his 2012 season as the only player in the country to score touchdowns three different ways (INT, FR, BP)... Started all 13 games as a redshirt freshman in 2011 and earned the Buckeyes' First Year Defensive Player Award after tying for the team lead with three interceptions (57 yds.).

**PERSONAL:** Roby played cornerback, wide receiver and kick returner at Peachtree Ridge High School in Suwanee, Ga., where he was a four-time scholar athlete... Received All-Gwinnett County accolades following his senior year in 2009 after leading his team to the state quarterfinals... Majored in communications at Ohio State... The son of Betty and James, Bradley Roby was born on May 1, 1992, in Fort Worth, Texas.

		R	OBY	s R	EGU		SEAS	ON	RE	COI	RD			
YearClub2014Denver2015Denver2016Denver2017DenverCAREER TOTALS	<b>G</b> 16 16 16 10 <b>58</b>	<b>S</b> 2 4 1 <b>1</b>	UT 62 34 34 24 154	<b>A</b> 2 6 5 4 <b>17</b>	TT 64 40 39 28 171	<b>S-Yds.</b> 1-3 0-0 1-0 0-0 <b>2-3</b>	I-Yds. 2-0 1-19 2-103 1-0 6-121	<b>PD</b> 13 10 8 11 <b>42</b>	<b>FF</b> 2 1 1 0 <b>4</b>	<b>FR</b> 2 1 0 <b>3</b>	<b>TD-Int.</b> 0 2 0 <b>2</b> 0	<b>TD-FR</b> 0 1 0 0 <b>1</b>	<b>S</b> 0 0 0 0 0 <b>0</b>	Pts. 0 6 12 0 <b>18</b>
			RO	3Y'9	5 PO	STSE	ASON	I RE	co	RD				
Year Club 2014 Denver 2015 Denver CAREER TOTALS	<b>G</b> 1 3 <b>4</b>	<b>S</b> 0 0 <b>0</b>	UT 2 5 7	<b>A</b> 0 0 <b>0</b>	TT 2 5 7	<b>S-Yds.</b> 0-0 0-0 <b>0-0</b>	I-Yds. 1-2 0-0 <b>1-2</b>	PD 1 3 4	<b>FF</b> 0 1 <b>1</b>	<b>FR</b> 0 0 <b>0</b>	<b>TD-Int.</b> 0 0 <b>0</b>	<b>TD-FR</b> 0 0 <b>0</b>	<b>S</b> 0 0 <b>0</b>	<b>Pts.</b> 0 0 <b>0</b>

#### ROBY'S SINGLE-GAME HIGHS

(Postseason in parentheses)

**Tackles** — 9, twice, last at Oakland, 11/6/16 (3 vs. Pittsburgh, 1/17/16). **Interceptions** — 1, five times, last at Jacksonville, 12/4/16 (1 vs. Indianapolis, 1/11/15). **Interception return yards** — 51t, twice, last at Jacksonville, 12/4/16 (2 vs. Indianapolis, 1/11/15). **Passes defensed** — 3 vs. Indianapolis, 9/7/14 (3 vs. Carolina, 2/7/16). **Sacks** — 1, twice, last at Oakland, 11/6/16 (none). **Sack yards** — 3 at N.Y. Jets, 10/12/14 (none). **Forced fumbles** — 1, 4x, last at New Orleans, 11/13/16 (1 vs. Pittsburgh, 1/17/16). **Fumble recoveries** — 1, three times, last at Kansas City, 9/17/15 (none). **Fumble return yards** — 21t at Kansas City, 9/17/15 (none).



	BR	ADL		OBY	5 2017	GAME	-BY-G/	AME			
				(Victo	ries aster	isked)					
2017 D	ENVER (3-7)		ТА		S						
Date	Opponent	P/S	UT	Α	TT	S-Yds.	I-Yds.	PD	FF	FR	
Sep 11	vs. LA Chargers*	Р	3	2	5	0-0	1-0	2	0	0	
Sep 17	vs. Dallas*	S	2	0	2	0-0	0-0	1	0	0	
Sep 24	at Buffalo	Р	3	1	4	0-0	0-0	1	0	0	
Oct 1	vs. Oakland*	Р	2	0	2	0-0	0-0	1	0	0	
Oct 15	vs. New York Giants	Р	2	0	2	0-0	0-0	1	0	0	
Oct 22	at LA Chargers	Р	3	0	3	0-0	0-0	2	0	0	
Oct 30	at Kansas Čity	Р	2	0	2	0-0	0-0	0	0	0	
Nov 5	at Philadelphia	Р	5	0	5	0-0	0-0	1	0	0	
Nov 12	vs. New England	Р	2	0	2	0-0	0-0	1	0	0	
Nov 19	vs. Cincinnati	Р	0	1	1	0-0	0-0	1	0	0	
Season 1	Fotals	10/1	24	4	28	0-0	1-0	11	0	0	


## BRADLEY ROBY'S 2017 GAME-BY-GAME





## SANDERS AT A GLANCE:

• An eighth-year wide receiver who saw action in 111 regular-season games (73 starts) and eight postseason contests (4 starts) during his first seven NFL seasons with Pittsburgh (2010-13) and Denver (2014-17), total-



ing 451 receptions for 6,049 yards (13.4 avg.) with 33 touchdowns during that span.

• Recorded three consecutive 1,000-yard seasons during his first three years with Denver (2014-16), registering 14 100-yard receiving games, 20 touchdowns and 34 catches of 25-plus yards.

• Teamed with Demaryius Thomas to become just the seventh pair of teammates with three consecutive 1,000-yards receiving seasons.

• Became one of eight active NFL players with three consecutive 1,000-yard seasons (2014-16), totaling 79 catches for 1,032 yards with five touchdowns and earning his second Pro Bowl selection in 2016.

• Finished second on the Broncos with 76 receptions for 1,135 yards (14.9 avg.) and six touchdowns in the 2015 regular season in addition to ranking second among all NFL players with 230 yards on 16 catches in the postseason.

• Earned his first career Pro Bowl selection following his initial season with the Broncos in 2014 after ranking fifth in the NFL in receptions (101) and receiving yards (1,404)—figures that ranked fifth and fourth, respectively, in league history among players with a new team.

• Combined with Thomas (111-1,619) to record the most receiving yards (3,023) and tie for the most receptions (212) by an offensive tandem in the NFL in 2014—marking the second time a pair of Broncos teammates posted 100-plus receptions in the same season.

• Owns 1,083 career kickoff return yards on 45 attempts (24.1 avg.) and is one of just four NFL players since he entered the league in 2010 to post at least 3,000 yards receiving and 1,000 yards on kickoff returns.

• Named AFC Special Teams Player of the Week during his rookie season in 2010 after posting two kickoff returns of 35-plus yards, including a 37-yarder that set up the Steelers' game-winning field goal at Miami (10/24/10).

• Finished his collegiate career at Southern Methodist University as the school's all-time leader in career receptions (235), receiving yards (3,791), receiving touchdowns (34) and 100-yard receiving games (16).

• Joined the Broncos as an unrestricted free agent (Pittsburgh) on March 16, 2014.

• Selected by Pittsburgh in the third round (82nd overall) of the 2010 NFL Draft.

**<u>CAREER TRANSACTIONS</u>**: Signed by Pittsburgh as a draft choice 6/14/10; Signed by Denver as an unrestricted free agent 3/16/14.



**2017:** Sanders caught three passes for 26 yards (8.7 avg.) vs. LAC (9/11)... Tallied had six receptions for 62 yards (10.1 avg.) with two touchdowns vs. Dal. (9/17) to represent his sixth career multi-touchdown game...

	SANDER	s Amo	DNG N		ING LEADERS	5 IN 2014	•
	MOST RECEPTION	S, NFL, 2	2014		MOST RECEIVING	YARDS, NFI	L, 2014
	Player	Team	No.		Player	Team	No.
1.	Antonio Brown	Pit.	129	1.	Antonio Brown	Pit.	1,698
2.	Demaryius Thomas	Den.	111	2.	Demaryius Thomas	Den.	1,619
	Julio Jones	Atl.	104	3.	Julio Jones	Atl.	1,593
4.	Matt Forte	Chi.	102	4.	Jordy Nelson	G.B.	1,519
5.	Emmanuel Sanders	Den.	101	5.	Emmanuel Sanders	Den.	1,404



Posted seven catches for 75 yards (10.7 avg.) at Buf. (9/24)... Totaled four catches for 27 yards (6.8 avg.) vs. Oak. (10/1)... Caught five passes for 76 yards (15.2 avg.) before leaving the game with an ankle injury vs. NYG (10/15)... Was inactive at LAC (10/22) and at K.C. (10/30)... Caught one pass for 30 yards at Phi. (11/5)... Recorded his 15th career 100-yard receiving game (6-137) vs. N.E. (11/12)... Caught two passes for 15 yards (7.5 avg.) vs. Cin. (11/19).

**2016:** Sanders became one of eight active NFL players with three consecutive 1,000-yard seasons, totaling 79 catches for 1,032 yards (13.1 avg.) with five touchdowns... Selected to his second career Pro Bowl... Recorded his 12th career 100-yard game, finishing with nine catches for 117 yards (13.0 avg.) with two touchdowns at Cin. (9/25)... Recorded the second-highest receiving total of his career (7-162, 1 TD) as well as his 13th overall 100-yard game vs. K.C. (11/27)... Caught three passes for 48 yards (16.0 avg.) vs. N.E. (12/18), surpassing 1,000 receiving yards for the third consecutive year.

**2015:** Sanders recorded his second consecutive 1,000-yard season, finishing with 76 receptions for 1,135 yards (14.9 avg.) with six touchdowns in addition to returning 17 punts for 103 yards (6.1 avg.)... Posted 16 catches for 230 yards (14.4 avg.) in Denver's three postseason contests... Recorded his first 100-yard game (9-111) of the season at Oak. (10/11)... Scored on a career-long 75-yard reception and finished with four catches for 109 yards (27.3) at Cle. (10/18)... Caught six passes for 90 yards (15.0 avg.) with a 64-yard touchdown reception at Ind. (11/8), making him the ninth Bronco with multiple 60-plus yard scores in a season... Set a career-high with 181 receiving yards (10-181) at Pit. (12/20), with his 205 yards from scrimmage (181 rec., 24 rush) representing the 25th time in team history a Broncos player topped 200 yards of offense.... Caught five passes for 85 yards (17.0 avg.) in Denver's AFC Divisional Playoff Game vs. N.E. (1/24)... Posted five catches for a team-high 62 yards (12.4 avg.) in Denver's Super Bowl 50 victory vs. Car. (2/7).

2014: Sanders started all 16 games and earned his first career Pro Bowl selection after setting career-highs in receptions (101), receiving yards (1,404) and touchdowns (9)... Recorded 16 catches of 25-plus yards, the second-best mark in the NFL in 2014... Ranked fourth and fifth, respectively, in NFL history for receiving yardage and reception totals for players in their first year with a new team... Combined with Demaryius Thomas (111) to become just the second 100-catch duo in franchise history (Rod Smith/Ed McCaffrey, 2000)... Registered seven 100-yard receiving games... Notched his first career 100-yard game vs. K.C. (9/14)... Had 11 receptions for 149 yards at Sea. (9/21) with eight of those receptions converting for first downs... Hauled in his first touchdown as a Bronco vs. S.F. (10/19)...Totaled nine receptions for 120 yards (13.3 avg.) and a career-high three touchdowns, which tied a team record, vs. S.D. (10/23)... Posted his fifth 100-yard receiving game of the season (10 rec. for a career-high 151 yds.) at N.E. (11/2) to become just the third Bronco (WR Rod Smith, 2000; WR Brandon Lloyd, 2010) to record at least five 100-yard receiving games through the team's first eight contests... Recorded his second career multi-touchdown game (5-67, 2 TDs) and his second such performance in three games at Oak. (11/9)... Notched his sixth 100-yard receiving game (5-102) before leaving the game with a concussion sustained in the third guarter at Stl. (11/16)... Made his first career postseason start in the AFC Divisional Playoff Game vs. Ind. (1/11) and finished with seven catches for 46 yards (6.6 avg.).

**2013:** Sanders played all 16 games for the second consecutive season and started 10 contests while finishing with 67 receptions, 740 receiving yards and six touchdowns... Totaled four catches of 40-plus yards, including a career-long 55-yard touchdown reception at NYJ (10/13)... Returned 10 kickoffs for 268 yards (26.8 avg.)... Made seven catches in the Steelers' regular-season opener vs. Ten. (9/8) to surpass 100 career receptions... Ran for a two-point conversion at Oak. (10/27)... Caught a touchdown in three consecutive contests (Games 11-13).

**2012:** Sanders appeared in all 16 regular-season games for the Steelers and registered 44 receptions for 626 yards (14.2 avg.) with one touchdown... Converted first downs on 15-of-18 third-down catches... Added nine punt returns for 93 yards (10.3 avg.) on special teams.

**2011:** Sanders saw action in 11 regular-season games and totaled 22 catches for 288 yards (13.1 avg.) with two touchdowns... Missed five games with knee and foot injuries... Led the Steelers with six receptions for 81 yards (13.5 avg.) in Pittsburgh's AFC Wild Card Game at Den. (1/8).

**2010:** Selected by Pittsburgh in the third round (82nd overall) of the 2010 NFL Draft, Sanders played in 13 regular-season games (1 start) for the Steelers and finished his rookie season with 28 receptions for 376 yards (13.4 avg.) with two touchdowns... Served as the club's primary kickoff returner and totaled 628 yards on 25 returns (25.1 avg.)... Appeared in all three postseason contests for the Steelers and contributed seven catches for 91 yards (13.0 avg.)... Caught his first career touchdown pass vs. N.E. (11/14)... Started his first career game in Pittsburgh's regular-season finale at Cle. (1/2)... Contributed two catches for 17 yards (8.5 avg.) in Super Bowl XLV vs. G.B. (2/6) before leaving the game with a foot injury.

**COLLEGE:** Sanders finished his collegiate career as Southern Methodist University's all-time career leader in receptions (235), receiving yards (3,791), receiving touchdowns (34) and 100-yard receiving games (16) as he topped the 600-yard mark in all four seasons on campus... Named first-team All-Conference USA following his senior year when he set single-season school records with 98 catches for 1,339 yards (13.7 avg.) to go along with seven touchdowns.

**<u>PERSONAL</u>**: Sanders was an all-district running back, wide receiver and safety at Bellville (Texas) High School, where he was named Team MVP and Tri-County Offensive Player of the Year following his senior campaign... Emmanuel Sanders was born on March 17, 1987.



#### SANDERS' REGULAR SEASON RECORD

				RE	CEIVI	NG		K	ICKOF	F RETI	JRNS		1	PUNT	RETU	IRNS		
Year Club	G	S	No.	Yds.	Avg.	LG	TD	No.	Yds.	Avg.	LG	TD	No.	FC	Yds.	Avg.	LG	TD
2010 Pittsburgh	13	1	28	376	13.4	35	2	25	628	25.1	48	0	4	1	60	15.0	38	0
2011 Pittsburgh	11	0	22	288	13.1	32	2	5	93	18.6	25	0	3	0	22	7.3	10	0
2012 Pittsburgh	16	7	44	626	14.2	37	1	1	27	27.0	27	0	9	9	93	10.3	63	0
2013 Pittsburgh	16	10	67	740	11.0	55t	6	10	268	26.8	46	0	0	0	0	0.0	—	0
2014 Denver	16	16	101	1,404	13.9	48	9	3	54	18.0	22	0	1	1	11	11.0	11	0
2015 Denver	15	15	76	1,135	14.9	75t	6	1	13	13.0	13	0	17	20	103	6.1	14	0
2016 Denver	16	16	79	1,032	13.1	64	5	0	0	—	—	0	0	0	0	—	—	0
2017 Denver	8	8	34	448	13.2	38	2	0	0	—	—	0	2	0	-2	-1.0	—	0
CAREER TOTALS 1	11	73	451	6,049	13.4	75t	33	45	1,083	24.1	48	0	36	31	287	8.0	63	0
BRONCOS TOTALS	55	55	290	4,019	13.8	75t	22	4	67	16.8	35	0	20	21	112	5.6	14	0

**ADDITIONAL STATISTICS:** Special-teams tackles — 2010 (12), 2011 (2), TOTAL (14). Miscellaneous Tackles — 2014 (1), 2015 (2), 2016 (1), 2017 (2), TOTAL (6). Special-teams fumbles — 2010 (1 FF), 2011 (1 FR), TOTAL (1 FF, 1 FR). Rushing — 2012 (1 for 4 yds.), 2013 (1 for 25 yds.), 2014 (8 for 44 yds.), 2015 (3 for 29 yds.), TOTAL (13 for 102 yds., 7.8 avg., 25 LG). Completed a 15-yard pass vs. Seattle (9/18/11). Sacked for a loss of seven yards on a pass attempt vs. Washington (10/28/12). Ran for a two-point conversion at Oakland (10/27/13).

			2	SAN	RS'	PC	ST	SE	ASC	DN F	REC	O	RD						
					RE	CEIVI	NG			ICKOF	F RETI	JRNS		1	PUNT	RETU	IRNS		
Year	Club	G	S	No.	Yds.	Avg.	LG	TD	No	Yds.	Avg.	LG TI	D	No.	FC	Yds.	Avg.	LG	TD
2010	Pittsburgh	3	0	7	91	13.0	12	0	0	0	0.0		0	0	0	0	0.0	_	0
2011	Pittsburgh	1	0	6	81	13.5	18	0	0	0	0.0		0	0	0	0	0.0	—	0
2014	Denver	1	1	7	46	6.6	17	0	0	0	0.0	_	0	0	0	0	0.0	—	0
2015	Denver	3	3	16	230	14.4	34	0	0	0	0.0		0	0	0	0	0.0	—	0
CAREE	R TOTALS	8	4	36	448	12.4	34	0	0	0	0.0	_	0	0	0	0	0.0	—	0
ADDITIONAL STATISTICS: Special-teams tackles — 2010 (5), TOTAL (5). Miscellaneous Tackles—2015 (1), TOTAL										(1).									

Miscellaneous FR—2016 (1), TOTAL (1).

SANDERS' SINGLE-GAME HIGHS

#### (Postseason in parentheses)

**Receptions** — 11, twice, last at Tennessee, 12/11/16 (7 vs. Indianapolis, 1/11/15). **Receiving yards** — 181 at Pittsburgh, 12/20/15 (85 vs. Pittsburgh, 1/17/16). **Longest reception** — 75t at Cleveland, 10/18/15 (34 vs. Pittsburgh, 1/17/16). **Receiving touchdowns** — 3 vs. San Diego, 10/23/14 (none). **Kick returns** — 6 vs. New England, 11/14/10 (none). **Kick return yards** — 156 vs. New England, 11/14/10 (none). **Longest kick return** — 48 at Miami, 10/24/10 (none). **Punt returns** — 3, four times, last vs. Baltimore, 9/13/15 (none). **Punt return yards** — 76 at N.Y. Giants, 11/4/12 (none). **Longest punt return** — 63 at N.Y. Giants, 11/4/12 (none).

#### SANDERS' 100-YARD RECEIVING GAMES (15)

\*denotes win (Sanders' teams are 8-7 when he records 100 or more yards receiving in a game.)

1							
Date	Opponent	No.	Yds.	Avg.	LG	TD	
9/14/14	vs. Kansas City*	8	108	13.5	48	0	
9/21/14	at Seattle	11	149	13.5	42	0	
10/5/14	vs. Arizona*	7	101	14.4	30	0	
10/23/14	vs. San Diego*	9	120	13.3	38	3	
11/2/14	at New England	10	151	15.1	28	0	
11/16/14	at St. Louis	5	102	20.4	42t	1	
11/23/14	vs. Miami*	9	125	13.9	35	0	
10/11/15	at Oakland*	9	111	12.3	45	0	
10/18/15	at Cleveland*	4	109	27.3	75t	1	
11/29/15	vs. New England*	6	113	18.8	39	0	
12/20/15	at Pittsburgh	10	181	18.1	61t	1	
9/25/16	at Cincinnati*	9	117	13.0	41t	2	
11/27/16	vs. Kansas City	7	162	23.1	64	1	
12/11/16	at Tennessee	11	100	9.8	17	1	
11/12/17	vs. New England	6	137	22.8	38	0	
							_

#### EMMANUEL SANDERS' 2017 GAME-BY-GAME

				(Victor	ies aste	risked	)				
2017 DE	ENVER (3-7)			RECI	EIVIN	IG		SCOR	ING		
Date	Opponent	P/S	No.	Yds.	Avg.	LG	TD	2pt.	Pts.		
Sep 11	vs. LA Chargers*	S	3	26	8.7	20	0	0	0		
Sep 17	vs. Dallas*	S	6	62	10.3	25	2	0	12		
Sep 24	Gep 24 at Buffalo S 7 75 10.7 29 0 0 0										
Oct 1	vs. Oakland*	S	4	27	6.8	15	0	0	0		
Oct 15											
Oct 22	at LA Chargers				11	VACTI	VE				
Oct 30	at Kansas City				11	VACTI	VE				
Nov 5	at Philadelphia	S	1	30	30.0	30	0	0	0		
Nov 12	vs. New England	S	6	137	22.8	38	0	0	0		
Nov 19	vs. Cincinnati	S	2	15	7.0	10	0	0	0		
Season To	otals	8/8	34	448	13.2	38	2	0	12		



TREVOR SIEMIAN

QUARTERBACK



## 6-3 • 220 • 3RD YR. • NORTHWESTERN BORN: Dec. 26, 1991, in Windermere, Fla. HIGH SCHOOL: Olympia High School, Windermere, Fla. Acouired: Draft #7a (250th overall), 2015 NFL YEAR: 3rd • YEAR WITH BRONCOS: 3rd NFL GAMES PLAYED/STARTED: 22/21

## SIEMIAN AT A GLANCE:

• A third-year quarterback who has appeared in 22 games (21 starts), completing 441-of-733 passes (60.2 pct.) for 5,070 yards with 27 touchdowns (81.9 rtg.).

• Started 14 games for Denver in 2016, completing 289-of-486 passes (59.5%) for 3,401 yards with 18 touchdowns and 10 interceptions (84.6 rtg.).

• Totaled three games with at least 300 yards passing in 2016 to represent the second-highest total by a quarterback in his first season starting for the Broncos.

• Became the first quarterback in NFL history with 300 passing yards, four passing touchdowns and zero interceptions in his first career road start, accomplishing that feat at Cincinnati (9/26/16).

• Spent his rookie season in 2015 on Denver's active roster and appeared in one regular-season game.

• Played 44 games (14 starts) in his career at Northwestern University, completing 550-of-934 passes (58.9 pct.) for 5,931 yards with 27 touchdowns and 24 interceptions in addition to rushing for six touchdowns.

• Finished his career ranked fourth all-time at NU in career passing yardage (5,931), fourth in completions (550), sixth in total offense (5,908 yds.) despite only starting 14 games.

• Selected by the Broncos in the seventh round (250th overall) of the 2015 NFL Draft.

**CAREER TRANSACTIONS:** Signed by Denver as a draft choice 5/15/15.



**2017:** Siemian completed 17-of-28 passes for 219 yards (60.7 pct.) with two touchdowns and one interception (94.2 rtg.) in addition to rushing for 19 yards and one touchdown... Completed 22-of-32 passes (68.8%) for 231 yards with a career-tying four touchdowns and one interception (116.0 rtg.) vs. Dal. (9/17)... Ran his streak of consecutive games with multiple touchdowns to three games (Week 17, 2016-Week 2, 2017)... Completed 24-of-40 passes (60.0 pct.) for 259 yards with two interceptions at Buf. (9/24)... Finished 16-of-26 passing (61.6 pct.) for 179 yards with one touchdown (94.9 rtg.) vs. Oak. (10/1)... Completed 29-of-50 passes (58.0 pct) for a career-best 376 yards with one touchdown and two interceptions (71.8 rtg.) vs. NYG (10/15)... Finished 25-of-35 passing (71.4 pct) for 207 yards with one interception (74.3 rtg.) at LAC (10/22)... Completed 19-of-36 passes (52.8 pct) for 198 yards with one touchdown and three interceptions at K.C. (10/30)... Was active, but did not play at Phi. (11/5) and vs. N.E. (11/12)... Was inactive vs. Cin. (11/19).

**2016:** Siemian started all 14 games played, completing 289-of-486 passes (59.5%) for 3,401 yards with 18 touchdowns and 10 interceptions (84.6 rtg.)... Recorded the second-most 300-yard games (3) for a quarter-back in his first season starting for the Broncos... Posted a win in his first NFL start vs. Car. (9/8), finishing the regular-season opener completing 18-of-26 passes (69.2%) with one touchdown and two interceptions (69.1 rtg.) in addition to rushing five times for 20 yards (4.0 avg.)... Became the first player in NFL history with 300 passing yards, four passing touchdowns and zero interceptions in his first career road start at Cin. (9/25)... Finished the game 23-of-35 for 312 yards (65.7%) with four touchdowns (132.1 rtg.)... Completed 20-of-34 passes (58.8%) for 368 yards with three touchdowns (125.6 rtg.) vs. K.C. (11/27)... Joined Peyton Manning (4x) and John Elway as the only players in franchise history to throw for 350 yards and three touchdowns without an interception in a single game... Recored his third career 300-yard game, completing 35-of-51

SIEMIAN'S 3	00-YARD GA	MES IN 2016	
MOST 300-YARD PASSING GAMES	IN FIRST SEASON	I STARTING FOR THE BRONCOS	
Player	Year	No.	
1. Peyton Manning	2012	9	
2. Trevor Siemian	2016	3	
3. Kyle Orton	2009	2	
Brian Griese	1999	2	
Frank Tripucka	1960	2	



SIEMIAN'S TOUCHDOWNS TH	ROUGH <b>F</b> IRST	16 GAMES AS A STARTER
MOST PASSING TOUCHDOWNS	<u>S THROUGH FIRST 16</u>	<u>S STARTS AS A BRONCO</u>
Player	Year(s)	TD
1. Peyton Manning	2012	37
2. Frank Tripucka	1960-61	27
3. Trevor Siemian	2016-17	24
4. Charley Johnson	1972-73	23
5. Kyle Orton	2009-10	22
Jay Cutler	2006-07	22
Jake Plummer	2003-04	22

passes (68.6%) for 334 yards with one touchdown (93.1 rtg.) at Ten. (12/11).

**2015:** Selected by the Broncos in the seventh round (250th overall) of the 2015 NFL Draft, Siemian was active for six regular-season games and played in one contest... Took one snap in his NFL debut at Pit. (12/20)... Inactive for Denver's three playoff contests.

**<u>COLLEGE</u>**: Siemian played 44 games (14 starts) during his career at Northwestern University, completing 550-of-934 passes (58.9 pct.) for 5,931 yards with 27 touchdowns and 24 interceptions in addition to rushing for six scores... Started all 11 games played his redshirt senior season, recording 228 completions on 392 attempts for 2,214 yards with seven touchdown and 11 interceptions in addition to five rushing touchdowns before missing the remainder of the season with a torn ACL... Saw action in all 12 games as a junior, completing 178-of-298 passes for 2,149 yards with 11 touchdowns and nine interceptions.

**PERSONAL:** Siemian threw for an Orange County-record 6,144 career yards and 53 touchdowns in three seasons at Olympia High School in Winderemer, Fla., and was named the *Orlando Sentinel's* 2009 Central Florida Offensive Player of the Year... Selected a first-team All-Central Florida pick in 2009 and a second-team choice in 2008 as well as first-team all-metro in 2009... Also lettered in baseball... Majored in communication studies at Northwestern... Last name is pronounced sim-EE-in... Trevor Siemian was born on Dec. 26, 1991, in Windermere, Fla.

	S	IEN	ЛІАГ	N'S R	EGL	JLAF	R SEA	50	N R	EC	ORE	>		
						PASSI	NG							
Year Club	G	S	Att.	Comp.	Pct.	Yds.	Yds./Att.	TD	%	Int.	%	LG	Sack/Yds.	Rtg.
2015 Denver	1	0	0	Ő	—	0	—	0	—	0	—		0/0	_
2016 Denver	14	14	486	289	59.5	3,401	7.0	18	3.7	10	2.1	76t	31/187	84.6
2017 Denver	7	7	247	152	61.5	1,669	6.8	9	3.6	10	4.0	44	25/159	76.8
CAREER TOTALS	22	21	733	441	60.2	5,070	6.9	27	3.7	20	2.7	76t	56/346	81.9
		c		41 A NI		INCI	EGA		- 11/	2110				

4 5 SHACLE-GAN

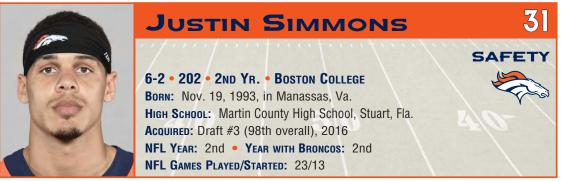
(Postseason in parentheses)

**Pass attempts** — 51 at Tennessee, 12/11/16. **Pass completions** — 35 at Tennessee, 12/11/16. **Passing yards** — 376 vs. New York Giants, 10/15/17. **Completion percentage (min. 10 att.)** — 71.4% at Los Angeles Chargers, 10/17/17. **Touchdown passes** — 4, twice, last vs. Dallas, 9/17/17. **Longest pass completion** — 76t vs. Kansas City, 11/27/16.

#### TREVOR SIEMIAN'S 2017 GAME-BY-GAME

					(V	ictori	ies as	steris	ked)						
2017 DENVER	(3-7)			P/	4551	NC						RUS	HINC	3	
Opponent	P/S	Att.	Comp.	Yds.	Pct.	TD	INT	LG	S/Yds.	Rtg.	Att.	Yds.	Avg.	LG	TD
vs. LAC (9/11)*	S	28	17	219	60.7	2	1	44	4/38	94.2	6	19	3.2	8	1
vs. Dal. (9/17)*	S	32	22	231	68.8	4	1	27	2/29	116.0	5	14	2.8	6	0
at Buf. (9/24)	S	40	24	259	60.0	0	2	29	3/4	58.2	3	12	4.0	7	0
vs. Oak. (10/1)*	S	26	16	179	61.5	1	0	29	4/24	94.9	4	1	0.3	4	0
vs. NYG (10/15)	S	50	26	376	58.0	1	2	40	4/28	71.8	1	9	9.0	9	0
at LAC (10/22)	S	35	25	207	71.4	0	1	23	5/25	74.3	2	14	7.0	8	0
at K.C. (10/30)	S	36	19	198	52.8	1	3	29	3/11	43.5	2	20	10.0	14	0
at Phi. (11/5)						D	DID N	IOT P	LAY						
vs. N.E. (11/12)						D	DID N	IOT P	LAY						
vs. Cin (11/19)						H	NACT	ΓIVE							
Season Totals	7/7	247	152	1,669	61.5	9	10	44	25/159	76.8	23	89	3.9	14	1





## SIMMONS AT A GLANCE:

• A second-year safety who played 23 games (13 starts) in his first two seasons with Denver, posting 77 tackles (60 solo), two sacks (15 yds.), three interceptions (83 yds.), eight passes defensed, one blocked extra point and nine special-teams stops.

• Named AFC Special Teams Player of the Week (Week 10, 2016) after blocking an extra point that led to the game-winning defensive two-point conversion at New Orleans (11/3/16).

• Opened 32-of-50 games at Boston College, racking up 229 tackles (165 solo), eight interceptions (50 yds.), 22 passes defensed, four forced fumbles, four fumble recoveries and one sack (15 yds.).

• Attended Martin County High School in Stuart, Fla., earning All-Area Defensive Player of the Year honors in addition to being named second-team All-Florida.

• Selected by the Broncos in the third round (98th overall) of the 2016 NFL Draft.

**CAREER TRANSACTIONS:** Signed by Denver as a draft choice 5/13/16.



**2017:** Simmons recorded six tackles (3 solo) vs. LAC (9/11)... Notched six tackles (4 solo) vs. Dal. (9/17)... Posted five tackles (4 solo) at Buf. (9/24)... Intercepted EJ Manuel to seal Denver's victory vs. Oak (10/1) in addition to recording one solo tackle and two passes defensed... Led the team with 11 tackles (all solo) and posted two passes defensed vs. NYG (10/15)... Posted two tackles at LAC (10/22)... Recorded five tackles (3 solo) at K.C. (10/30)... Tallied two solo tackles and four special-teams stops at Phi. (11/5)... Tied for the team lead with 10 tackles (6 solo) and sacked Tom Brady (6 yds.) vs. N.E. (11/12)... Registered five solo tackles vs. Cin. (11/19).

**2016:** Selected by the Broncos in the third round (98th overall) of the 2016 NFL Draft, Simmons played 13 games (3 starts) and recorded 24 tackles (20 solo), one sack (9 yds.), two interceptions (83 yds.), four passes defensed, one blocked extra point and five special-teams stops... Posted one solo tackle in his NFL debut vs. Car. (9/8)... Blocked an extra point with 1:22 remaining at N.O. (11/13) that was returned for the game-winning defensive two-point conversion to earn AFC Special Teams Player of the Week recognition... Made his first career start and finished with two tackles (1 solo) vs. N.E. (12/18).

**COLLEGE:** Simmons opened 32-of-50 games at Boston College, racking up 229 tackles (165 solo), eight interceptions (50 yds.), 22 passes defensed, four forced fumbles, four fumble recoveries and one sack (15 yds.)... Started all 12 games at safety for the nation's top-ranked defense (254.3 ypg.) as a senior... Finished with 67 tackles (49 solo), five interceptions (28 yds.), seven passes defensed, two forced fumbles and three fumble recoveries, earning All-Atlantic Coast Conference second-team honors... Opened all 13 games in his junior campaign, starting the first seven contests at safety before moving to cornerback for the final six games... Led the team with 76 tackles (63 solo) and added two interceptions (20 yds.), seven passes defensed and one sack (15 yds.)... Saw action in all 13 games as a sophomore, recording 34 tackles (22 solo), three passes defensed and one fumble recovery... Appeared in all 12 games as a true-freshman, starting six contests at safety and one at cornerback.

**<u>HIGH SCHOOL</u>**: Simmons attended Martin County High School in Stuart, Fla., where he earned All-Area Defensive Player of the Year honors from *Scripps Treasure Coast Newspapers*... Named second-team all-state as a senior in addition to first-team all-area as a junior and senior... Played in the Palm Beach County-Treasure Coast Senior All-Star Game... Totaled 24 career interceptions and returned two for touchdowns in addition to seeing action at wide receiver and running back.

**PERSONAL:** Simmons majored in communications at Boston College and was presented with the Jay McGillis Memorial Scholarship... Justin Simmons was born on Nov. 19, 1993, in Manassas, Va.

## DENVER RONCOS

	9	<b>51M</b>	NO	<b>VS</b> ′	REC	GULAF	R SEA	102/	I R	EC	ORD			
Year Club	G	S	UT	Α	TT	S-Yds.	I-Yds.	PD	FF	FR	TD-Int.	TD-FR	S	Pts.
2016 Denver	13	3	20	4	24	1-9	2-83	4	0	0	0	0	0	0
2017 Denver	10	10	40	13	53	1-6	1-0	4	0	0	0	0	0	0
CAREER TOTALS	23	13	60	17	77	2-15	3-83	8	0	0	0	0	0	0
<b>ADDITIONAL STA1</b> 11/13/16.	TISTIC:	<b>S</b> : Spec	ial-tean	ns tack	des —	2016 (5), 2	2017 (4),	TOTAL (	9). Bla	ocked a	an extra p	oint at Ne	w Or	leans,

## SIMMONS' SINGLE-GAME HIGHS

(Postseason in parentheses)

**Tackles** — 11 vs. New York Giants, 10/15/17 (none). **Interceptions** — 1, three times, last vs. Oakland, 10/1/17 (none). **Interception** return yards — 45 vs. Oakland, 1/1/17 (none). **Passes Defensed** — 2, three times, last vs. New York Giants, 10/15/17 (none). **Special-teams tackle** — 4 at Philadelphia, 11/5/17 (none).

## JUSTIN SIMMONS' 2017 GAME-BY-GAME

	(Victories asterisked)										
2017 D	ENVER (3-7)		ТА		s						
Date	Opponent	P/S	UT	Α	TT	S-Yds.	I-Yds.	PD	FF	FR	
Sep 11	vs. LA Chargers*	S	3	3	6	0-0	0-0	0	0	0	
Sep 17	vs. Dallas*	S	4	2	6	0-0	0-0	0	0	0	
Sep 24	at Buffalo	S	4	1	5	0-0	0-0	0	0	0	
Oct 1	vs. Oakland*	S	1	0	1	0-0	1-0	2	0	0	
Oct 15	vs. New York Giants	S	11	0	11	0-0	0-0	2	0	0	
Oct 22	at LA Chargers	S	1	1	2	0-0	0-0	0	0	0	
Oct 30	at Kansas Čity	S	3	2	5	0-0	0-0	0	0	0	
Nov 5	at Philadelphia	S	2	0	2	0-0	0-0	0	0	0	
Nov 12	vs. New England	S	6	4	10	1-6	0-0	0	0	0	
Nov 19	vs. Cincinnati	S	5	0	5	0-0	0-0	0	0	0	
Season 1	Fotals	10/10	40	13	53	1-6	1-0	4	0	0	





## **STEPHENSON AT A GLANCE:**

• A sixth-year offensive tackle who started 33-of-76 regular-season games and all three postseason contests played during his first five NFL seasons with Kansas City (2012-15) and Denver (2016-17).

• Opened 12-of-13 games played at right tackle in his first season with the Broncos in 2016.

• Started 15 games at left tackle, eight games at right tackle and one game as a short-yardage tight end in his first four years in the league with Kansas City.

• Saw action in all 16 games (6 starts at LT, 1 start at RT) in 2015 in addition to opening both postseason contests for the Chiefs at right tackle.

• Appeared in 32 games (23 starts at LT) along the offensive line at the University of Oklahoma, earning All-Big 12 Conference honorable-mention honors as senior in 2011.

• Joined the Broncos as an unrestricted free agent on March 9, 2016.

• Selected by Kansas City in the third round (74th overall) of the 2012 NFL Draft.

**<u>CAREER TRANSACTIONS</u>**: Signed by Kansas City as a draft choice 5/17/12; Signed by Denver as an unrestricted free agent 3/9/16.



**2017:** Stephenson played on offense and special teams vs. LAC (9/11) and vs. Dal. (9/17)... Was active but did not play at Buf. (9/24)... Saw action on offense and special teams vs. Oak. (10/1)... Was inactive vs. NYG (10/15), at LAC (10/22), at K.C. (10/30), at Phi. (11/5) and vs. N.E. (11/12)... Was active, but did not play vs. Cin. (11/19).

**2016:** Stephenson opened 12-of-13 games played at right tackle in his first season with the Broncos... Made his Broncos debut at right tackle vs. Car. (9/8)... Missed three games due to injury.

**2015:** Stephenson appeared in all 16 regular-season games (7 starts) for the third time in his career and made two postseason starts... Opened the first six games of the season at left tackle before starting the season finale at right tackle... Helped the Chiefs rush for the sixth most yards per game (127.8) in the NFL... Allowed two or less sacks for the third consecutive season according to STATS, LLC... Started at right tackle in Kansas City's AFC Wild Card Playoff Game vs. Hou. (1/9) and AFC Divisional Playoff Game at N.E. (1/16).

**2014:** Stephenson appeared in 12 regular-season games for the Chiefs, allowing two sacks according to STATS, LLC... Helped the Chiefs rank 10th in the league in rushing yards per game (119.9) as RB Jamaal Charles posted his third consecutive 1,000-yard season... Made his season debut in Week 5 at S.F. (10/5).

**2013:** Stephenson started 7-of-16 games played and one postseason contest... Started three games at right tackle before shifting to left tackle for the final four games of the season... Contributed to Charles' 1,287-yard rushing total... Started at right tackle in the Chiefs' AFC Wild Card Playoff Game at Ind. (1/4).

**2012:** Selected by the Chiefs in the third round (74th overall) of the 2012 NFL Draft, Stephenson started seven games and saw action in every regular-season contest as a rookie... Made his NFL debut on special teams vs. Atl. (9/9)... Made his first career start as short-yardage tight end at S.D. (11/1)... Started at left tackle in five of the final six games of the season.

**COLLEGE:** Stephenson appeared in 32 games at the University of Oklahoma with all 23 of his starts coming at left tackle between his junior and senior seasons... Opened 13 contests at left tackle his senior campaign en route to earning All-Big 12 Conference honorable mention honors... Saw action in 14 games (10 starts) his junior season.

**PERSONAL:** Stephenson attended Blue Springs High School outside of Kansas City, Mo., where he was named all-league as a junior... Missed most of his senior season due to injury... Donald Stephenson was born on Sept. 30, 1988, in Kansas City, Mo.



	S	TEPH	IEN	SON'S REGULAR SEASON RECORD
Year	Club Kanaga City	G	S	
2012 2013	Kansas City Kansas City	16 16	7	
2014	Kansas City	12	0	
2015 2016	Kansas City Denver	16 13	12	
2017	Denver	3	0	
-	ER TOTALS <i>TIONAL STATIS</i>	76 STICS: Mis	<b>33</b> cellaned	ous tackles — 2016 (3), TOTAL (3). Miscellaneous FR — 2015 (1), TOTAL (1).
		STE	РНЕ	NSON'S POSTSEASON RECORD
Year	Club	Ģ	Ş	
2013 2015	Kansas City Kansas City	1 2	1 2	


2015Kansas City22CAREER TOTALS33





## **STEWART AT A GLANCE:**

• An eighth-year safety who appeared in 110 career regular-season games (71 starts) and made five postseason starts during his first seven NFL seasons with St. Louis (2010-13), Baltimore (2014) and Denver (2015-17).



• Totaled 366 tackles (268 solo), seven interceptions (63 yds.), 39 passes defensed, six forced fumbles, five fumble recoveries, 24 special-teams stops and one blocked punt during his first eight NFL campaigns.

Selected to his first career Pro Bowl in 2016 after posting 68 tackles (55 solo), three interceptions (36 yds.), six passes defensed, one forced fumble and one fumble recovery for the Broncos.
Started 13-of-15 games played for Denver in 2015, posting 59 tackles (46 solo), one interception, 10 passes defensed, one forced fumble and two fumble recoveries.

• Saw action in all 16 games (14 starts) for the first time in his career with Baltimore in 2014, finishing fourth on the Ravens with 53 tackles (37 solo) and adding four passes defensed, one forced fumble and one blocked punt.

• Competed in the first two postseason games of his career for Baltimore in 2014 and recorded three tackles, one interception, one fumble recovery and two passes defensed.

• Played in 50 games (36 starts) at the University of South Carolina, totaling 197 tackles, two interceptions, 22 passes defensed, four forced fumbles and four fumble recoveries.

• Joined the Broncos as an unrestricted free agent (Baltimore) on March, 12, 2015.

• Entered the NFL with St. Louis as a college free agent on April 26, 2010.

**<u>CAREER TRANSACTIONS</u>**: Signed by St. Louis as a college free agent 4/26/10; Signed by Baltimore as an unrestricted free agent 3/23/14; Signed by Denver as an unrestricted free agent 3/12/15.



**2017:** Stewart posted six tackles (5 solo) vs. LAC (9/11)... Recorded three solo tackles vs. Dal. (9/17)... Notched seven tackles (6 solo) at Buf. (9/24)... Led the team with seven tackles (5 solo) vs. Oak. (10/1)... Totaled six tackles (4 solo) vs. NYG (10/15)... Registered one solo tackle at LAC (10/22)... Posted one interception, two passes defensed and two solo stops at K.C. (10/30)... Started at Phi. (11/5)... Recorded six tackles (3 solo) vs. N.E. (11/12)... Notched a solo tackle vs. Cin. (11/19).

**2016:** Stewart was selected to his first career Pro Bowl after tying for the team lead with three interceptions (36 yds.) while adding 68 tackles (55 solo), six passes defensed, one forced fumble and one fumble recovery... Intercepted Saints quarterback Drew Brees twice (11 yds.) and returned a fumble 28 yards at N.O. (11/13)... Became the first Bronco since Deltha O'Neal (vs. K.C., 10/7/01) to record at least three turnovers in a single game... Registered seven tackles (3 solo) and one forced fumble vs. N.E. (12/18).

**2015:** Stewart started 13-of-15 regular-season games played in 2015, posting 59 tackles (46 solo), one interception, 10 passes defensed, one forced fumble and two fumble recoveries... Totaled 10 tackles (7 solo), one sack (8 yds.), one interception (8 yds.), one forced fumble and three passes defensed in three postseason starts... Intercepted Ravens QB Joe Flacco in the end zone with 0:28 seconds left in the fourth quarter to seal Denver's season-opening victory vs. Bal. (9/13)... Matched his career high with three passes defensed and added four solo tackles vs. N.E. (11/29)... Posted five tackles (4 solo) and one special-teams stop in Denver's AFC Divisional Playoff Game vs. Pit. (1/17)... Intercepted Patriots QB Tom Brady and added three tackles (1 solo) in Denver's AFC Championship Game vs. N.E. (1/24)... Recorded three solo tackles, one sack (8 yds.), two passes defensed and one forced fumble Denver's Super Bowl 50 victory vs. Car. (2/7).

**2014:** Stewart saw action in all 16 games (14 starts) for the first time in his career with Baltimore in 2014, producing 53 tackles (37 solo), four passes defensed, one forced fumble and one blocked punt... Started the first two playoff games of his career and tallied three tackles (3 solo), two passes defensed, one interception and one forced fumble... Made a season-high nine tackles in his Ravens debut vs. Cin. (9/7)... Blocked a punt that was returned 11 yards for a touchdown vs. Jac. (12/14)... Started and recorded one solo tackle, one interception, two passes defensed and one fumble recovery in Baltimore's AFC Wild Card Playoff Game at Pit. (1/3). **2013:** Stewart appeared in 13 games (6 starts) for the Rams and collected 36 tackles (30 solo), five passes



defensed, one forced fumble, one fumble recovery and three special-teams stops... Notched a season-best nine tackles (8 solo) and posted two passes defensed vs. N.O. (12/15)... Forced a fumble and returned it 19 yards vs. Jac. (10/6).

**2012:** Stewart played 12 games for St. Louis and registered six solo tackles, one pass defensed and six special-teams stops... Recorded three solo tackles each at Buf. (12/9) and vs. Ari. (10/4).

**2011:** Stewart appeared in 15 games (13 starts) for the Rams and recorded 91 tackles, three sacks (23 yds.), one interception, 10 passes defensed, two forced fumbles and seven special-teams stops... Led the Rams in passes defensed (10) and ranked third on the team in tackles (91)... Posted a career-high 12 tackles (7 solo) to go along with one sack (8 yds.) and one special-teams stop vs. Sea. (11/20)... Returned his first career interception 27 yards for a touchdown vs. N.O. (10/30).

**2010:** Stewart, who entered the NFL with St. Louis as a college free agent, played 13 games as a rookie and recorded 11 tackles (8 solo) to go along with one sack (8 yds.), one pass defensed and four special-teams stops.

**<u>COLLEGE</u>**: Stewart played 50 games (36 starts) for the University of South Carolina, compiling 197 tackles, two interceptions, 22 passes defensed, four forced fumbles and four fumble recoveries... Started all 13 games his senior season and was selected to play the East-West Shrine Game.

**PERSONAL:** Stewart played running back and free safety at Lee High School in Huntsville, Ala., where he was selected at the *Huntsville Times*' Super All-Metro Most Valuable Player as a senior... Excelled on the basketball court as a point guard, lettering four times and being named City MVP in 2004... Darian Stewart was born on Aug. 4, 1988, in Huntsville, Ala.

	STEWART'S REGULAR SEASON RECORD														
Year	Club	G	S	UT	Α	TT	S-Yds.	I-Yds.	PD	FF	FR	TD-Int.	TD-FR	S	Pts.
2010	St. Louis	13	0	8	3	11	1-8	0	2	0	1	0	0	0	0
2011	St. Louis	15	13	55	36	91	3-23	1-27	11	2	0	1	0	0	6
2012	St. Louis	12	0	6	0	6	0-0	0	0	0	0	0	0	0	0
2013	St. Louis	13	6	30	6	36	0-0	0	5	1	1	0	0	0	0
2014	Baltimore	16	14	37	16	53	0-0	1-0	3	1	0	0	0	0	0
2015	Denver	15	13	46	13	59	0-0	1-0	10	1	2	0	0	0	0
2016	Denver	16	16	55	13	68	0-0	3-36	6	1	1	0	0	0	0
2017	Denver	10	9	30	9	39	0-0	1-0	2	0	0	0	Ó	Ó	0
CAREER TOTALS 110 71 267 96 366 4-31 7-63								7-63	39	6	5	1	Ó	Ó	6
BRON	COS TOTALS	S 41	38	131	35	167	0-0	5-36	18	2	3	0	Ó	Ō	Ó

**ADDITIONAL STATISTICS:** Special-teams tackles — 2010 (4), 2011 (7), 2012 (6), 2013 (3), 2015 (4), TOTAL (24). Blocked a punt that was returned by Baltimore's Kamar Aiken for a TD vs. Jacksonville (12/14/14).

	STEWART'S POSTSEASON RECORD													
Year Club	G	S	UT	Α	TT	S-Yds.	I-Yds.	PD	FF	FR	TD-Int.	TD-FR	S	Pts.
2014 Baltimore	2	2	3	0	3	0-0	1-0	2	0	1	0	0	0	0
2015 Denver	3	3	8	3	11	1-8	1-8	3	1	0	0	0	0	0
CAREER TOTALS												Ó		
ADDITIONAL STATISTICS: Special-teams tackles — 2015 (1), TOTAL (1).														

STEWART'S SINGLE-GAME HIGHS

#### (Postseason in parentheses)

Tackles12 vs. Seattle, 11/20/11 (5 vs. Pittsburgh, 1/17/15).Interceptions2 at New Orleans, 11/13/16 (1, twice, last vs. NewEngland, 1/16/16).Interception return yards27 vs. New Orleans, 10/30/11 (8 vs. New England, 1/24/16).Passes Defensed-3, three times, last vs. New England, 11/29/15 (2, twice, last vs. Carolina, 2/7/16).Fumble recoveries1, five times, last atNew Orleans, 11/13/16 (1 at Pittsburgh, 1/3/15).Fumble return yards28 at New Orleans, 11/13/16 (0 at Pittsburgh, 1/3/15).

## DARIAN STEWART'S 2017 GAME-BY-GAME

	(Victories asterisked)												
2017 D	<b>ENVER</b> (3-7)		TA		S								
Date	Opponent	P/S	UT	Α	TT	S-Yds.	I-Yds.	PD	FF	FR			
Sep 11	vs. LA Chargers*	S	5	1	6	0-0	0-0	0	0	0			
Sep 17	vs. Dallas*	Р	3	0	3	0-0	0-0	0	0	0			
Sep 24	at Buffalo	S	6	1	7	0-0	0-0	0	0	0			
Oct 1			5	2	7	0-0	0-0	0	0	0			
Oct 15	vs. New York Giants	S	4	2	6	0-0	0-0	0	0	0			
Oct 22	at LA Chargers	S	1	0	1	0-0	0-0	0	0	0			
Oct 30	at Kansas Čity	S	2	0	2	0-0	1-0	2	0	0			
Nov 5	at Philadelphia	S	0	0	0	0-0	0-0	0	0	0			
Nov 12	vs. New England	S	3	3	6	0-0	0-0	0	0	0			
Nov 19	vs. Cincinnati	S	1	0	1	0-0	0-0	0	0	0			
Season '	Season Totals		29	9	38	0-0	1-0	2	0	0			





## <u>TALIB AT A GLANCE:</u>

• A 10th-year cornerback who appeared in 130 career regular-season games (116 starts) and started eight playoff contests during his first nine seasons with Tampa Bay (2008-12), New England (2012-13) and Denver (2014-17).

• Totaled 442 tackles (348 solo), one sack (8 yds.), 34

21's TROPHY CASE
Pro Bowls (4)         2013-16           All-Pro (First Team) (1)         2016           All-Pro (Second Team) (1)         2013

interceptions (722 yds.), 117 passes defensed, four forces fumbles and three fumble recoveries during his first nine seasons in the NFL.

• Posted the most interceptions (34) in the NFL among cornerbacks since he entered the league (2008) and is one of just three players at his position to be selected to the Pro Bowl in each of the last four seasons (2013-16).

• Ranks first in the NFL with 10 interceptions returned for touchdowns since becoming a regular starter in 2009 (fourth most all-time).

• Named an Associated Press First-Team All-Pro selection in 2016 for the first time in his career after recording 43 tackles (32 solo), three interceptions (86 yds., 1 TD) and 12 passes defensed for the Broncos.

• Earned his third consecutive Pro Bowl nod in 2015, finishing the season with 45 tackles (39 solo), three interceptions (123 yds., 2 TDs) and 13 passes defensed.

• Selected to his second consecutive Pro Bowl in his first year with the Broncos in 2014 after ranking third in the NFL opponent quarterback rating (72.2) when targeted defensively, according to Pro Football Focus.

• Helped Denver's defense allow the fewest yards per attempt (6.02) in the NFL as one of three Pro Bowlers in the Bronco's secondary in 2014.

• Named to his first career Pro Bowl in 2013 in addition to being recognized as a second-team All-Pro selection by the Associated Press.

• Selected as the NFL Alumni Defensive Back of the Year following his 2010 season when he totaled a career-high six interceptions for Tampa Bay.

• Named Conference Defensive Player of the Week on two occasions: at Arizona (10/31/10) and at San Diego (12/14/14).

• Matched a Buccaneers franchise record with a career-best three interceptions at Washington (10/4/09).

• Started 32-of-34 games played at the University of Kansas and earned consensus first-team All-America honors and unanimous first-team All-Big 12 Conference recognition following his final season for the Jayhawks in 2007.

• Joined the Broncos as an unrestricted free agent (New England) on March 12, 2014.

• Selected by Tampa Bay in the first round (20th overall) of the 2008 NFL Draft.

**<u>CAREER TRANSACTIONS</u>**: Signed by Tampa Bay as a draft choice 7/25/08; Traded to New England 11/1/12; Signed by Denver as an unrestricted free agent 3/12/14.



**2017:** Talib posted one solo tackle vs. LAC (9/11)... Recorded a 103-yard interception return, the third-longest such play in NFL history, and three passes defensed vs. Dal. (9/17)... Moved into sole possession of fourth place in league history with 10 career interceptions returned for a touchdown... Tallied two solo tackles and one pass defensed at Buf. (9/24)... Notched four tackles (3 solo) vs. Oak. (10/1)... Saw action on defense vs. NYG (10/15)... Posted two solo tackles and one pass defensed at LAC (10/22)... Recorded three tackles (1 solo) at K.C. (10/30)... Registered two solo stops at Phi. (11/5)... Started vs. N.E. (11/12)... Tallied four solo tackles, one pass defensed and one forced fumble vs. Cin. (11/19).

DENVER BRONCOS												
TALIB RACKS UP THE INTERCEPTIONS												
MOST INTERCEPTIONS BY A CB, NFL, (2008- PlayerPlayerNo.1. Aqib Talib, T.B./N.E./Den.342. Richard Sherman, Sea.323. Brent Grimes, Atl./Mia.T.B.31	1. 2.	T INTERCEPTIONS FOR A TD, N Player Aqib Talib, T.B./N.E./Den. Charles Tillman, Chi. Charles Woodson, G.B./Oak.	No. 10 7 7									
4. D. Rodgers-Cromartie, Ari./Phi./Den./NYG 30 Tramon Williams, G.B./Cle./Ari. 30	4.	Dominique Rodgers-Cromartie, Ari./	/Phi./Den./NYG 6									

**2016:** Talib earned his first career Associated Press All-Pro first-team honor and was named to his fourth consecutive Pro Bowl... Finished the season with 43 tackles (32 solo), three interceptions (86 yds., 1 TD) and 12 passes defensed... Joined Patrick Peterson and Richard Sherman as the only NFL cornerbacks to make the Pro Bowl in each of the last four years... Recorded his ninth career interception returned for a touchdown (46 yds.)—his Broncos franchise-record fifth—vs. Ind. (9/18)... Intercepted a pair of passes (40 yds.) at Tampa Bay (10/2) in his first game playing in the city where he was drafted.

**2015:** Talib became one of four cornerbacks to be selected to the last three Pro Bowls with his third career nod after posting 45 tackles (39 solo), three interceptions (123. yds., 2 TDs) and 14 passes defensed... Recorded 14 tackles (13 solo) and six passes defensed in Denver's three postseason contests... Intercepted Ravens QB Joe Flacco and returned it 51 yards for his seventh-career pick-six vs. Bal. (9/13)... Blocked an extra point at Det. (9/27)... Intercepted Browns QB Josh McCown at Cle. (10/18) and returned it 63 yards for a touchdown—tying him for the most interception returns for touchdown in a career (4) in Broncos history and giving him the most interceptions returned for touchdown since entering the league in 2008... Posted four solo tackles and two passes defensed in Denver's AFC Divisional Playoff Game vs. Pit. (1/17)... Tallied five tackles (4 solo) and two passes defensed in Denver's Super Bowl 50 victory vs. Car. (2/7).

**2014:** Talib started 15 regular-season games and earned his second consecutive Pro Bowl selection after totaling 63 tackles (54 solo), four interceptions (62 yds.), 17 passes defensed, one sack (8 yds.) and one forced fumble... Returned two of his interceptions for touchdowns to become the eighth Bronco with multiple interception returns for touchdowns in franchise history (single season)... Secured the Broncos' win at NYJ (10/12) with a 22-yard interception return for a touchdown with 15 seconds remaining in the contest... Named AFC Defensive Player of the Week for his season-high eight tackles, one interception and three passes defensed in the team's win at S.D. (12/14), becoming the first NFL cornerback and fourth player in 2014 to reach those marks in a single game... Picked off quarterback Andy Dalton at Cin. (12/22) and returned the interception 33 yards for a touchdown on *Monday Night Football*... Recorded his first career sack (8 yds.) vs. Oak. (12/28).

**2013:** Talib started all 13 games played for the Patriots and earned his first career Pro Bowl selection in addition to being named second-team All-Pro by the Associated Press... Totaled 44 tackles (35 solo), four interceptions (12 yds.), 14 passes defensed, one forced fumble and one fumble recovery in the regular season... Added five tackles (3 solo) in two postseason starts... Combined to make four interceptions in Weeks 2-4 to represent the second three-game interception streak of his career... Matched his career high with three takeaways (2 INTs, 1 FF) vs. NYJ (9/12)... Tied a career high with four passes defensed at Atl. (9/29).

**2012:** Talib started 9-of-10 games played with Tampa Bay and New England, splitting time between the two clubs after a mid-season trade... Tallied 40 tackles (33 solo), two interceptions (59 yds.), 10 passes defensed and one fumble recovery on defense... Appeared in the season's first four games for the Buccaneers and recorded 21 tackles (20 solo), one interception and seven passes defensed... Blocked his first career punt in the season opener vs. Car. (9/9)... Traded to New England on Nov. 1 along with a 2013 seventh-round draft pick in exchange for a 2013 fourth-round selection... Opened 5-of-6 regular-season games for the Patriots and registered 19 tackles (13 solo), one interception (59 yds.), two passes defensed and one fumble recovery... Started both of New England's playoff games and contributed 10 tackles (9 solo) and one pass defensed... Intercepted Colts quarterback Andrew Luck and returned it 59 yards for a touchdown vs. Ind. (11/18) in his first game with the Patriots... Posted a career-best 10 tackles (9 solo) in New England's AFC Divisional Playoff Game vs. Hou. (1/13).

**2011:** Talib opened all 13 games played for Tampa Bay and totaled 42 tackles (41 solo), two interceptions (55 yds., 2 TDs), 11 passes defensed and one forced fumble... Scored on a 27-yard interception return and forced a fumble at Ten. (11/27)... Placed on injured reserve (hamstring) on Dec. 19.

**2010:** Talib started all 11 games he appeared in for the Buccaneers and made a career-high six interceptions (91 yds.) to go along with 50 tackles (47 solo) and 11 passes defensed... Named NFL Alumni Defensive Back of the Year, joining teammate Ronde Barber (2001) as the only players in franchise history to receive the honor... Recorded interceptions in his first three games of the season... Selected as NFC Defensive Player of the Week after posting two interceptions, including one returned 45 yards for a score, at Ari. (10/31)... Placed on injured reserve (hip) on Dec. 6.

TALIB A PRO BOWLER IN		NSECUTIVE YEARS										
MOST PRO BOWL SELECTIONS BY AN NFL CORNERBACK SINCE 2013												
Player	Team(s)	No.										
Aqib Talib Patrick Peterson	N.E./Den. Ari.	<b>4</b> 4										
Richard Sherman	Sea.	4										

# DENVER 🧞 BRONCOS

	NKS FOURT	ALL-TIME I	N PICK SIXES
MOST INTERCEP	TIONS RETURN FOR	R A TOUCHDOWN, C	AREER, NFL HISTORY
	Player	Team(s)	No.
1.	Rod Woodson	Pit./S.F./Bal./Oak.	12
2.	Darren Sharper	G.B./Min./N.O.	11
	Charles Woodson	G.B./Oak.	11
4.	Aqib Talib	T.B./N.E./Den.	10

**2009:** Talib started 15 games for Tampa Bay and tallied a personal-best 69 tackles (62 solo), 15 passes defensed and one fumble recovery in addition to intercepting five passes.

**2008:** Selected by Tampa Bay in the first round (20th overall) of the 2008 NFL Draft, Talib appeared in 15 games (2 starts) as a rookie and contributed 27 tackles (19 solo), four interceptions (32 yds.) and nine passes defensed... Recorded his first career interception vs. Atl. (9/14).

**<u>COLLEGE</u>**: Talib opened 32-of-34 career games played at the University of Kansas and totaled 162 tackles, 13 interceptions, 43 passes defensed, two forced fumbles and two fumble recoveries for the Jayhawks... Declared for the NFL Draft following his junior season after being named a consensus first-team All-American and unanimous first-team All-Big 12 Conference selection... Named MVP of the 2008 Orange Bowl vs. Virginia Tech (1/3/08) after giving Kansas its first lead with a 60-yard interception returned for a touchdown.

**PERSONAL:** Talib attended Berkner High School in Richardson, Texas, where he was a first-team all-district and all-city defensive back... Aqib Talib (pronounced UH-keeb TUH-leeb) was born on Feb. 13, 1986, in Cleveland.

			ТА	LIB	s R	EGU	LAR	SEAS	ON	RE	COF	RD			
Year	Club	G	S	UT	Α	TT	S-Yds.	I-Yds.	PD	FF	FR	TD-Int.	TD-FR	S	Pts.
2008	Tampa Bay	15	2	19	8	27	0-0	4-32	9	0	0	0	0	0	0
2009	Tampa Bay	15	15	62	7	69	0-0	5-99	15	0	1	0	0	0	0
2010	Tampa Bay	11	11	47	3	50	0-0	6-91	11	0	0	1	0	0	6
2011	Tampa Bay	13	13	41	1	42	0-0	2-55	11	1	0	2	0	0	12
2012	T.B./N.E.	10	9	33	1	40	0-0	2-59	10	0	1	I	0	0	6
2013 2014	New England Denver	13 15	13 15	35 54	9 9	44 63	0-0 1-8	4-12 4-62	14 16	1	1	0	0 0	0	12
2014	Denver	15	15	39 39	9 6	45	0-0	3-123	13	0	0	2	0	0	12
2015	Denver	13	13	32	11	43	0-0	3-86	12	0	0	1	0	0	6
2017	Denver	10	10	16	3	19	0-0	1-103	6	1	ő	1	0	ñ	6
		130	116	348	66	442	1-8	34-722	117	4	3	10	ŏ	ŏ	60
BRON	COS TOTALS	53	53	143	29	171	1-8	11-384	47	2	Õ	6	Ō	Ō	36
ADDIT	IONAL STATIS	STICS	S: Bloc	ked a pui	nt vs.	Carolina,	9/9/12. Bl	locked an e	extra poi	nt at D	etroit,	9/27/15			
				TAL	IB'S	5 PO	STSE			co	RD				
Year	Club	G	S	UT	Α	TT	S-Yds.	I-Yds.	PD	FF	FR	TD-Int.	TD-FR	S	Pts.
2012	New England	2	2	9	1	10	0-0	0-0	1	0	0	0	0	0	0
2013	New England	2	2	3	2	5	0-0	0-0	0	0	0	0	0	0	0
2014	Denver	1	1	4	0	4	0-0	0-0	1	0	0	0	0	0	0
2015	Denver	3	3	13	1	14	0-0	0-0	6	0	0	0	0	0	0
CAREE	R TOTALS	8	8	29	4	33	0-0	0-0	8	0	0	0	0	0	0

#### TALIB'S SINGLE-GAME HIGHS

(Postseason in parentheses)

Tackles — 9 vs. Carolina, 11/14/10 (10 vs. Houston, 1/13/13). Interceptions — 3 at Washington, 10/4/09 (none). Interception return yards — 103 vs. Dallas, 9/17/16 (None). Passes Defensed — 4, twice, last at Atlanta, 9/29/13 (2, three times, last vs. Carolina, 2/7/16). Sacks — 1 vs. Oakland, 12/28/14 (None). Sack yards — 8 vs. Oakland, 12/28/14 (None).

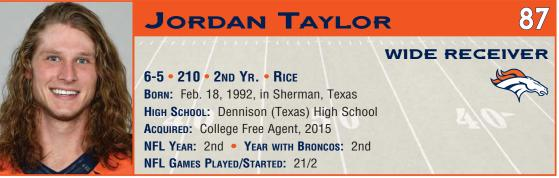
TALIB'S INTERCEPTIC	ONS BY QUARTERBACK
Quarterback INTs	QuarterbackINTs
Jason Campbell 3	Max Hall1
Matt Ryan 3	Matt Hasselbeck1
Geno Smith 3	Colin Kaepernick1
Joe Flacco2	Charlie Batch1
Andrew Luck2	Carson Palmer1
Jameis Winston 2	Philip Rivers1
Jimmy Clausen 1	Aaron Rodgers1
Andy Dalton 1	Tony Romo1
Jake Delhomme 1	Matthew Stafford1
Derek Anderson 1	Seneca Wallace1
Josh Freeman 1	Alex Smith1
Josh McCown 1	Tom Brady1
Dak Prescott 1	-



## AQIB TALIB'S 2017 GAME-BY-GAME

(Victories asterisked)												
2017 D	ENVER (3-7)		TA		S							
Date	Opponent	P/S	UT	Α	TT	S-Yds.	I-Yds.	PD	FF	FR		
Sep 11	vs. LA Chargers*	S	1	0	1	0-0	0-0	0	0	0		
Sep 17	vs. Dallas*	S	1	0	1	0-0	1-103	3	0	0		
Sep 24	at Buffalo	S	2	0	2	0-0	0-0	1	0	0		
Oct 1	vs. Oakland*	S	3	1	4	0-0	0-0	0	0	0		
Oct 15	vs. New York Giants	S	0	0	0	0-0	0-0	0	0	0		
Oct 22	at LA Chargers	S	2	0	2	0-0	0-0	1	0	0		
Oct 30	at Kansas Čity	S	1	2	3	0-0	0-0	0	0	0		
Nov 5	at Philadelphia	S	2	0	2	0-0	0-0	0	0	0		
Nov 12	vs. New England	S	0	0	0	0-0	0-0	0	0	0		
Nov 19	vs. Cincinnati	S	4	0	4	0-0	0-0	1	1	0		
Season Totals		10/10	16	3	19	0-0	1-103	6	1	0		





## TAYLOR AT A GLANCE:

- A second-year wide receiver who appeared in 21 games (2 starts) for Denver in 2016-17 after spending the entire 2015 season competing on the club's practice squad.
- Caught 16 passes for 209 yards (13.1 avg.) with two touchdowns for the Broncos in 2016.
- Started 37-of-42 games at wide receiver for Rice University and amassed 175 receptions for 2,585 yards (14.8 avg.) with 20 touchdowns after converting from quarterback to wide receiver during his redshirt freshman season.
- Entered the NFL with Denver as a college free agent on May 2, 2015.

**<u>CAREER TRANSACTIONS</u>**: Signed by Denver as a college free agent 5/2/15; Waived by Denver 9/5/15; Signed by Denver (practice squad) 9/7/15.



**2017:** Taylor was inactive vs. LAC (9/11), vs. Dal. (9/17) and at Buf. (9/24)... Recorded a solo tackle on a fake punt in his regular-season debut vs. Oak. (10/1)... Caught three passes for 26 yards vs. NYG (10/15)... Started and caught one pass for seven yards at LAC (10/22)... Made one catch for eight yards at K.C. (10/30)... Was inactive at Phi. (11/5) and vs. N.E. (11/12)... Caught one pass for 14 yards and returned one punt for 15 yards vs. Cin. (11/19).

**2016:** Taylor played all 16 games and caught 16 passes for 209 yards (13.1 avg.) with two touchdowns in addition to making two special-teams tackles and recovering a special-teams fumble... Made his NFL debut vs. Car. (9/8)... Caught his first career pass (20 yds.) vs. Ind. (9/18)... Scored his first career receiving touchdown (14 yds.) and finished with two catches for 32 yards (16.0 avg.) at N.O. (11/13)... Caught a 6-yard touchdown vs. K.C. (11/27)... Matched his career-high three with catches for a personal-best 41 yards (13.7 avg.) vs. Oak. (1/1).

**2015:** Taylor, who entered the NFL with Denver as a college free agent, spent his entire rookie season on the club's practice squad.

**COLLEGE:** Taylor started 37-of-42 games at wide receiver for Rice University and amassed 175 receptions for 2,585 yards (14.8 avg.) with 20 touchdowns after converting from quarterback to wide receiver during his redshirt freshman season... Recorded 100-yard games on eight occasions... Named a second-team All Conference-USA selection in 2013 and 2014... Finished 2014 with 54 catches for 842 yards (14.8 avg.) with seven touchdowns despite missing three games with an injury... Recorded 48 catches for 780 yards (16.3 avg.) with six scores in his last eight games of the 2014 season.

**PERSONAL:** Taylor threw for 3,766 yards and 40 touchdowns in addition to rushing for 2,500 yards and 39 touchdowns in his career... Earned all-district and honorable mention all-state honors as a wide receiver as a sophomore before moving to quarterback as a junior... Caught 29 passes for 546 yards (18.8) and 11 touchdowns as a sophomore... Played baseball and earned all-district honors as an outfielder as a junior as a senior... His brother, Ryan, was an offensive lineman at UCLA and is now the offensive line coach at Tyler (Texas) Junior College... Jordan Taylor was born on Feb. 18, 1992, in Sherman, Texas.

TAYLOR'S REGULAR SEASON RECORD													
RECEIVING SCORING													
Year Club	G	S	No.	Yds.	Avg.	LG	TD	TD	TDr	TDp	TDrt	2pt	Pts.
2015 Denver			P	RACTICE	SQUĂD					•		•	
2016 Denver	16	0	16	209	13.1	35	2	2	0	2	0	0	12
2017 Denver	5	2	6	55	9.2	14	0	0	0	0	0	0	0
CAREER TOTALS	21	2	22	264	12.0	35	2	2	0	2	0	0	12
ADDITIONAL STATISTICS: Special-teams tackles 2016 (2) TOTAL (2) Defensive tackle 2017 (1) TOTAL (1) Special-teams													

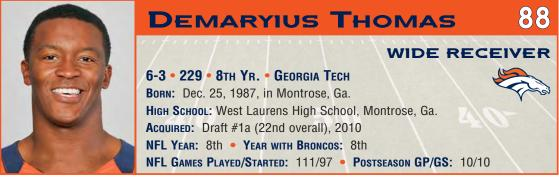
**ADDITIONAL STATISTICS:** Special-teams tackles — 2016 (2), TOTAL (2). Defensive tackle— 2017 (1), TOTAL (1). Special-teams FR — 2016 (1), TOTAL (1). Punt returns — 2017 (1 for 14 yards, 14.0 avg., 14 LG, 0 TD), TOTAL (1 for 14 yards, 14.0 avg., 14 LG, 0 TD).



## JORDAN TAYLOR'S 2017 GAME-BY-GAME

(Victories asterisked)											
2017 DENVER (3-7)		RECEIVING					SCORING				
Date	Opponent	P/S	No.	Yds.	Avg.	LG	TD	2pt.	Pts.		
Sep 11	vs. LA Chargers*		INACTIVE								
Sep 17	vs. Dallas*	INACTIVE									
Sep 24	at Buffalo	INACTIVE									
Oct 1	vs. Oakland*	Р	0	0	—	—	0	0	0		
Oct 15	vs. New York Giants	Р	3	26	8.7	11	0	0	0		
Oct 22	at LA Chargers	S	1	7	7.0	7	0	0	0		
Oct 30	at Kansas City	S	1	8	8.0	8	0	0	0		
Nov 5 at Philadelphia			INACTIVE								
Nov 12	vs. New England	INACTIVE									
Nov 19	vs. Cincinnati	Р	1	14	14.0	14	0	0	0		
Season Totals		5/2	6	55	9.2	14	0	0	0		





## THOMAS AT A GLANCE:

• An eighth-year wide receiver and five-time Pro Bowl selection who played 111 regular-season games (97 starts) and opened all 10 postseason contests for the Broncos during his first seven NFL seasons.

88's TROPHY CASE
Pro Bowls (5)         2012-16           All-Pro (2nd team) (2)         2013-14

• Ranks first in franchise history with 35 total games with 100-plus receiving yards.

• Owns the NFL's longest active streak of 1,000-yard receiving seasons (5).

• Joined Torry Holt (6) and Marvin Harrison (5) as the only players in NFL history with five consecutive seasons totaling at least 90 receptions and 1,000 receiving yards.

• Teamed with Emmanuel Sanders in 2016 to become just the seventh pair of teammates in NFL history with three consecutive seasons totaling 1,000 receiving yards.

Joined Ring of Fame safety Steve Atwater (8, 1990-97) and Pro Football Hall of Fame tight end Shannon Sharpe (7, 1992-98) as the only Broncos with five straight Pro Bowl selections.
Established a franchise single-season record with 1,619 receiving yards and ranking second in team annals with 111 catches on the year in 2014.

• Set a team record in 2014 for most 100-yard receiving games (10), reaching the century mark in seven consecutive contests (Games 4-10) to tie for the second-longest streak in league history.

Combined with teammate Emmanuel Sanders to post three consecutive 1,000-yard seasons, joining Rod Smith and Ed McCaffrey (1998-2000) as the only tandems in team history to do so.
 Established a Broncos single-game receiving vardage record with his 226-yard performance

vs. Arizona (10/5/14) to earn AFC Offensive player of the Week recognition.

• Ranked second in the NFL with 14 receiving touchdowns and fourth in the league with 1,430 yards on 92 catches in 2013 to earn his second consecutive Pro Bowl selection and Associated Press second-team All-Pro recognition.

• Combined with teammate Eric Decker to represent the most prolific receiving tandem (2,718 yds.) in the NFL in 2013.

• Selected to his first Pro Bowl following the 2012 season in which he caught 94 passes for 1,434 yards (15.3 avg.) with 10 touchdowns, ranking fourth in the league in receiving yards and posting the second-most 25+yard receptions (18) in the NFL.

• Fueled Denver's 29-23 win against Pittsburgh in the AFC Wild Card round (1/8/12) with his four-catch, 204-yard performance that included an 80-yard game-winning touchdown reception on the first play of overtime.

• Totaled eight receptions for 97 yards (12.1 avg.) with one touchdown in his NFL debut vs. Seattle (9/19/10) to mark the second-most catches by a Broncos rookie in his pro debut and become just the ninth player (since 1970) to record at least eight catches in their first NFL game.

• Finished his career at Georgia Tech ranked fourth in school history in receiving yards (2,339), fourth in touchdown catches (15) and seventh in receptions (120).

• Averaged nearly 20 yards per reception during his collegiate career, posting the fifth-best receiving average (19.5) for a career in Atlantic Coast Conference history.

• Selected by the Broncos in the first round (22nd overall) of the 2010 NFL Draft.

**<u>CAREER TRANSACTIONS:</u>** Signed by Denver as a draft choice 8/1/10.



**<sup>2017:</sup>** Thomas caught fives passes for 67 yards (13.4 avg.) vs. LAC (9/11)... Made six catches for 71 yards (11.8 avg.) vs. Dal. (9./17)... Caught six passes for 98 yards (16.3 avg.) at Buf. (9/24)... Made one catch for 11 yards vs. Oak. (10/1)... Tallied his 35th career 100-yard output (10-133) vs. NYG (10/15)... Caught two



passes for nine yards at LAC (10/22)... Made five catches for 66 yards (13.2 avg.) at K.C. (10/30)... Recorded eight catches for 70 yards (8.8 avg.) with one touchdown at Phi. (11/5)... Caught five passes for 44 yards (8.8 avg.) with one touchdown vs. N.E. (11/12)... Tallied five catches for 64 yards (12.8 avg.) with one touchdown to tie him with Shannon Sharpe for the second-most touchdown receptions (55) in team history.

**2016:** Thomas produced his fifth consecutive 90-catch, 1,000-yard season in 2016 (90-1,083-5 TD) in addition to earning his fifth straight Pro Bowl nod... Led the team with five catches for 90 yards (18.0 avg.) and caught a two-point conversion vs. Ind. (9/18), moving past WR Ed McCaffrey into fourth place on the team's all-time receptions list (465)... Tallied his 33rd career 100-yard game (6-100-1 TD) at Cin. (9/25)... Posted six catches for 94 yards (15.7 avg.) with one touchdown, passing WR Lionel Taylor into third place in the franchise's all-time receiving yardage list... Caught his 50th career touchdown and finished with five catches for 49 yards (9.8 avg.) vs. Atl. (10/9)... Reached 500 catches in his career in his 94th game at Oak. (11/6), becoming the second-fastest Bronco to reach that milestone (Lionel Taylor, 80 gms.)... Delivered his 34th career 100-yard game (10-126) at Ten. (12/11)... Caught seven passes for 91 yards (13.0 avg.) vs. N.E. (12/18), marking his fifth consecutive season with 1,000 yards receiving.

**2015:** Thomas surpassed 1,300 receiving yards (105-1,304, 6 TDs) in 2015 to join Marvin Harrison (5) and Jerry Rice (4) as the only players in NFL history with four consecutive seasons totaling at least 90 receptions and 1,300 receiving yards... Started all 16 games and selected to the Pro Bowl for the fourth consecutive season... Posted seven catches for 60 yards (8.6 avg.) in Denver's three postseason contents... Moved up to fourth place all-time in club history with 6,228 career receiving yards vs. N.E. (11/29)... Tied former WR Ed McCaffrey for third place in Broncos history with his 46th career touchdown reception at Pit.(12/20)... Passed Ring of Fame WR Rod Smith for the most 100-yard receiving games (32) in team history (regular season and postseason) vs. S.D. (1/3)... Set Denver's career postseason reception record (50) and finished with four catches for 40 yards (10.0 avg.) and a two-point conversion in the team's AFC Divisional Playoff Game vs. Pit. (1/17)... Caught one pass for eight yards and drew a third-down pass interference call in the end zone on the team's final drive in Denver's Super Bowl 50 victory vs. Car. (2/7).

**2014:** Thomas, who was voted a captain by his teammates, started all 16 regular-season games, earning his third straight Pro Bowl selection and second consecutive All-Pro second-team nod from the Associated Press after setting a Broncos single-season record with 1,619 yards on 111 receptions (14.6 avg.) with 11 touchdowns... Set a franchise single-season record for most games with 100-plus yards receiving (10) and became just the seventh player in pro football history with 10 such games in a single year... Recorded 100 receiving yards in Games 4-10 to tie for the second-longest streak in league history and set a club record... Joined Marvin Harrison and Jerry Rice as the only players in NFL history with three consecutive 1,400-yard, 10-touchdown seasons... Joined Broncos Ring of Famer Rod Smith (2000-01, '05) as the only receivers in franchise history to be named to at least three Pro Bowls... Teamed with Emmanuel Sanders to become only the second 100-catch duo in club history (Rod Smith/Ed McCaffrey, 2000)... Combined with Sanders to record the most receiving yards (3,023) and tie for the most receptions (212) by an offensive tandem in the NFL in 2014... Caught the game-tying two-point conversion pass from guarterback Peyton Manning to force overtime at Sea. (9/21)... Set a Broncos single-game receiving yardage record with his 226 yards vs. Ari. (10/5) and was named AFC Offensive Player of the Week for his performance... Caught 11 passes for 108 yards (9.8 avg.) at Oak. (11/9) to top 1,000 yards on the year and become just the fourth player in Broncos history with three consecutive 1,000-yard receiving seasons... Caught seven passes for 103 yards (14.7 avg.) at Stl. (11/19) to represent his seventh consecutive game with at least 100 yards receiving, marking the longest streak of its kind in team history and tying for the second-longest such streak in league history... Topped the 100-reception mark for the first time in his career with seven catches for 115 yards (16.4 avg.) at Cin. (12/22)... Caught five passes for 59 yards (11.8 avg.) with one touchdown in Denver's AFC Divisional Playoff Game vs. Ind. (1/11) to tie Rod Smith for the most postseason scoring receptions in franchise history.

**2013:** Thomas started all 16 regular-season games, earning his second consecutive Pro Bowl selection and Associated Press second-team All-Pro honors after posting 92 receptions for 1,430 yards (15.5 avg.) with 14 touchdowns... Ranked fourth in the NFL in receiving yards and second in receiving scores... Led all NFL players in receptions (28) and receiving yards (327) in the postseason in addition to collecting two touchdown catches in three playoff games... Posted his first career 10-catch game (10-94) vs. Oak. (9/23)... Recorded his first three-touchdown game at S.D. (11/10) to earn AFC Offensive Player of the Week honors... Surpassed the 1,000-yard mark for the second straight season after catching three passes for 106 yards (35.3 avg.), including a game-long 77-yard reception, at K.C. (12/1)... Hauled in a game-high eight passes (54 yds.) and opened the scoring with a 2-yard touchdown catch in the first quarter of Denver's AFC Divisional Playoff Game vs. S.D. (1/12)... Caught seven passes for a game-high 134 yards (19.1 avg.) with one touchdown in Denver's AFC Championship Game vs. N.E. (1/19)... Set a Super Bowl record with 13 receptions for 118 yards (9.1 avg.) with one touchdown in Super Bowl XLVIII vs. Sea. (2/2).

MOST REC. YDS., SINGLE SEASON, BRONCOS HISTORY MOST RECEPTIONS, SINGLE SEASON, BRONCOS HISTORY										
Player	Year	No.	Player	Year	No.					
1. Demaryius Thomas	2014	1,619	1. Rod Smith	2000	113					
2. Rod Smith	2000	1,602	2. Demaryius Thomas	2014	111					
3. Brandon Lloyd	2010	1,448	3. Demaryius Thomas	2015	105					
4. Demaryius Thomas	2012	1,434	4. Brandon Marshall	2008	104					
5. Demaryius Thomas	2013	1,430	5. Brandon Marshall	2007	102					

D		BRC	NCOS		
THOMAS OWNS BR	ONCOS SINGL	.E-GAN	ле Re	CEIVIN	IG MARKS
MOST RECEIVING YARD	S, SINGLE GAME, BI	RONCOS F	REGULAR	SEASON	HISTORY
Player	Opponent	Rec.	Yds.	Avg.	TDs
1. Demaryius Thomas	vs. Ari. (10/5/14	8	226	28.3	2
2. Shannon Sharpe	at K.C. (10/20/02)	12	214		2
3. Jabar Gaffney	vs. K.C. (1/3/10)	14	213	15.2	0
4. Rod Smith	vs. Atl. (10/31/04)	9	208		1
5. Brandon Marshall	at Ind. (12/13/09)	21	200	9.5	2
MOST RECEIVING YA	RDS, SINGLE GAME,	BRONCO	S POSTSE	ASON HIS	STORY
Player	Opponent	Rec.	Yds.	Avg.	TDs
1. Demaryius Thomas	vs. Pit. (1/8/12)	4	204	51.Ŭ	1
2. Steve Watson	vs. Pit. (12/30/84)	11	177	16.1	1
<ol><li>Haven Moses</li></ol>	vs. Oak. (1/1/78)	5	168	33.6	2
4. Shannon Sharpe	at LAA (1/9/94)	13	156	12.0	1
5. Rod Smith	vs. Atl. (1/31/99)	5	152	30.4	1

**2012:** Thomas started all 16 regular-season games for the first time in his career and earned his first Pro Bowl selection after finishing as the team's leading receiver with 94 catches for 1,434 yards (15.3 avg.) and 10 touchdowns... Ranked in the league's top 10 in receiving yards (4th), receptions (8th), receiving average (2nd), touchdowns (7th) and 25+yard catches (2nd)... Topped the 100-yard mark in seven games... Caught quarterback Peyton Manning's 400th career touchdown throw when he took a screen pass 71 yards to the end zone in the third quarter vs. Pit. (9/9)... Surpassed the 1,000-yard mark for the first time in his career, finishing with a game-high 82 receiving yards (4-82) with one touchdown at K.C. (11/25)... Registered his second career multiple-touchdown game with a pair of scoring catches vs. T.B. (12/2)... Topped the 100-yard mark for the sixth game of the season vs. Cle. (12/23)... Made a 17-yard touchdown catch in Denver's AFC Divisional Playoff Game vs. Bal. (1/12).

**2011:** Thomas played 11 regular-season games (5 starts) and ranked second on the team with 32 receptions for 551 yards (17.2 avg.) with four touchdowns... Inactive for the first five games of the year while recovering from an offseason Achilles injury and a broken thumb suffered in training camp... Started both postseason contests and totaled 10 catches for 297 yards (29.7 avg.) with one score... Set a franchise record by leading the Broncos in receiving in the season's final seven games... Posted 25 receptions for 448 yards (17.9 avg.) with three touchdowns in Denver's final five regular-season games... Fueled Denver's 29-23 win vs. Pit. (1/8) in the AFC Wild Card Game when he caught an 80-yard touchdown on the first play of overtime (longest overtime scoring play in NFL postseason history)... Totaled four receptions for 204 yards against the Steelers to mark the most receiving yards by a Bronco in playoff history and the second-highest receiving average (51.0) in a single game in NFL annals.

**2010:** Selected by Denver in the first round (22nd overall) of the 2010 NFL Draft, Thomas played 10 games (2 starts) and totaled 22 receptions for 283 yards (12.9 avg.) with two touchdowns to go along with 16 kick-off returns for 398 yards (24.9 avg.)... Missed Denver's season opener at Jac. (9/12) with a foot injury that sidelined him the entire preseason... Recorded eight receptions for 97 yards (12.1 avg.) with one touchdown vs. Sea. (9/19) in his NFL debut to mark the second-most catches by a Broncos rookie in his pro debut and become just the ninth player in league history (since 1970) to record at least eight catches in his first NFL game... Caught a 17-yard touchdown over All-Pro cornerback Darrelle Revis vs. NYJ (10/17)... Inactive in Games 11-15 due to an ankle injury.

**COLLEGE:** Thomas played 39 games (36 starts) at Georgia Tech, where finished his career ranked fourth in school history in receiving yards (2,339), fourth in touchdown catches (15) and seventh in receptions (120)... Averaged nearly 20 yards per reception during his career, posting the fifth-best receiving average (19.5) in Atlantic Coast Conference history... Earned third-team All-America honors from the Associated Press and first-team All-ACC accolades as a senior in 2009 after ranking second in the nation with a school-record 25.1-yard average on 46 catches for 1,154 yards, which ranked second all-time in Georgia Tech annals.

**PERSONAL:** Thomas attended West Laurens High School in Montrose, Ga., where he was a first-team Class AA all-state selection by the *Atlanta Journal Constitution* and a two-time all-region and All-Heart of Georgia choice... Caught 56 passes for 756 yards (13.5 avg.) with seven touchdowns as a senior... Played on the school's state championship basketball team... First name is pronounced duh-MARE-ee-us... Demaryius Thomas was born on Dec. 25, 1987, in Montrose, Ga.

	THOMAS' REGULAR SEASON RECORD																		
					RECE	IVING			I	KICK	OFF RE	ETURN	S			SCO	RING		
Year	Club	G	S	No.	Yds.	Avg.	LG	TD	No. Y	ds.	Avg.	LG	TD	TD	TDr	TDp	TDrt	2pt	Pts.
2010	Denver	10	2	22	283	12.9	31	2	16 3	398	24.9	65	0	2	0	2	0	0	12
2011	Denver	11	5	32	551	17.2	47	4	0	0	0.0	_	0	4	0	4	0	0	24
2012	Denver	16	16	94	1,434	15.3	71t	10	0	0	0.0		0	10	0	10	0	0	60
2013	Denver	16	16	92	1,430	15.5	78t	14	0	0	0.0	_	0	14	0	14	0	0	84
2014	Denver	16	16	111	1,619	14.6	86t	11	0	0	0.0	_	0	11	0	11	0	1	68
2015	Denver	16	16	105	1,304	12.4	48t	6	0	0	0.0		0	6	0	6	0	0	36
2016	Denver	16	16	90	1,083	12.0	55t	5	0	0	0.0	_	0	5	0	5	0	1	32
2017	Denver	10	10	53	633	11.9	40	3	0	0	0.0	—	0	3	0	3	0	0	18
CAREE	R TOTALS	111	97	599	8,337	13.9	86t	55	16 3	398	24.9	65	0	55	0	55	0	2	334

**ADDITIONAL STATISTICS:** Rushing — 2010 (2-1, 0.5 avg., 1 LG), 2011 (1 for 5), TOTAL (3-6, 2.0 avg., 5 LG). Special-teams tackles — 2010 (3), TOTAL (3). Miscellaneous tackles — 2010 (2), 2013 (2), 2015 (2), 2016 (1), TOTAL (7). Fumbles — 2010 (1 FR), TOTAL (1 FR).



	THOMAS' POSTSEASON RECORD																	
			RECEIVING						KICK	OFF RE	TURN	S			SCO	RING		
Year Club	G	S	No.	Yds.	Avg.	LG	TD	No. Y	'ds.	Avg.	LG	TD	TD	TDr	TDp	TDrt	2pt	Pts.
2011 Denver	2	2	10	297	29.7	80t	1	0	0	0.0		0	1	0	1	0	0	6
2012 Denver	1	1	3	37	12.3	17t	1	0	0	0.0		0	1	0	1	0	0	6
2013 Denver	3	3	28	306	10.9	30	3	0	0	0.0		0	1	0	1	0	0	6
2014 Denver	1	1	5	59	11.8	24	1	0	0	0.0		0	1	0	1	0	0	6
2015 Denver	3	3	7	60	8.6	15	0	0	0	0.0		0	0	0	0	0	1	2
CAREER TOTALS	10	10	53	759	14.3	80t	6	0	0	0.0	—	0	3	0	3	0	1	26
												<b></b>	_					

THOMAS' SINGLE GAME HIGHS

(Postseason in parentheses)

**Receptions** — 11 at Oakland, 11/9/14 (13\* vs. Seattle, 2/214). **Receiving yards** — 226^ vs. Arizona, 10/5/14 (204^ vs. Pittsburgh, 1/8/12). **Longest reception** — 86t vs. Arizona, 10/5/14 (80t vs. Pittsburgh, 1/8/12). **Receiving touchdowns** — 3^, twice, last vs. Miami, 11/23/14 (1, six times, last vs. Indianapolis, 1/11/15). **Consecutive games with 100 receiving yards** — 7^, Games 4-10, 2014 (2, 1/19/14-2/2/14). **Kick returns** — 5 at San Francisco (London), 10/31/10 (none). **Kick return yards** — 144 at Tennessee, 10/3/10 (none). **Longest kick return** — 65 at Tennessee, 10/3/10 (none). \*Super Bowl Record; ^Broncos Record

#### THOMAS' 100-YARD RECEIVING GAMES (35: INCLUDES 3 POSTSEASON)

\*denotes win (Thomas' teams are 27-8, including postseason, when he records 100 or more yards receiving in a game.)

`		Oppopopt			_			
	Date	Opponent	No.	Yds.	Avg.	LG	TD	
	12/4/11	at Minnesota*	4 7	144	36.0	42	2	
	12/18/11	vs. New England		116	16.6	39	0	
	1/8/12	vs. Pittsburgh*^	4	204	51.0	80t	1	
	9/9/12	vs. Pittsburgh*	5	110	22.0	71t	1	
	9/30/12	vs. Oakland*	5	103	20.6	40	0	
	10/7/12	at New England	5 5 9 7	180	20.0	38	0	
	10/28/12	vs. New Orleans*		137	19.6	41	1	
	11/11/12	at Carolina*	9 9 7	135	15.0	46	0	
	12/23/12	vs. Cleveland*	9	102	11.3	23	1	
	12/30/12	vs. Kansas City*	(	122	17.4	36	1	
	9/5/13	vs. Baltimore*	5 7	161	32.2	78t	2 3	
	11/10/13	at San Diego*	<u> </u>	108	15.4	34t	3	
	11/17/13	vs. Kansas City*	5	121	24.2	70	0	
	12/1/13	at Kansas City*	3	106	35.3	77	0	
	12/22/13	at Houston*	5 3 8 6 7	123	15.4	36t	1	
	12/29/13	at Oakland*	6	113	18.8	63t	2 1	
	1/19/14	vs. New England*^		134	19.1	30	1	
	2/2/14	vs. Seattle^	13	118	9.1	23	1	
	10/5/14	vs. Arizona*	8	226	28.3	86t	2 1 2 0	
	10/12/14	at N.Y. Jets*	10	124	12.4	54	1	
	10/19/14	vs. San Francisco*	8 8 7	171	21.4	49	2	
	10/23/14	vs. San Diego*	8	105	13.1	23	0	
	11/2/14	at New England		127	18.1	41	0	
	11/9/14	at Oakland*	11	108	9.8	21	0	
	11/16/14	at St. Louis	7	103	14.7	23	0	
	12/14/14	at San Diego*	6 7	123	20.5	36	1	
	12/22/14	at Cincinnati	7	115	16.4	46	0	
	12/28/14	vs. Oakland*	8	115	14.4	27	0	
	9/17/15	at Kansas City*	8	116	14.5	22	0	
	10/18/15	at Cleveland*	10	111	11.1	20	0	
	11/1/15	vs. Green Bay*	8	164	21.0	47	0	
	1/3/16	vs. San Diego*	5	117	23.4	72t	1	
	9/25/16	at Cincinnati*	6	100	16.7	55t	1	
	12/11/16	at Tennessee	10	126	12.6	34	Ó	
	10/15/17	vs. New York Giants	10	133	13.3	40	Ō	
		^Playoff Game					-	

### DEMARYIUS THOMAS' 2017 GAME-BY-GAME

2017 DE	ENVER (3-7)		1	REC	EIVIN	IG		SCOR	ING	
Date	Opponent	P/S	No.	Yds.	Avg.	LG	TD	2pt.	Pts.	
Sep 11	vs. LA Chargers*	S	5	67	13.4	29	0	0	0	
Sep 17	vs. Dallas*	S	6	71	11.8	27	0	0	0	
Sep 24	at Buffalo	S	6	98	16.3	20	0	0	0	
Oct 1	vs. Oakland*	S	1	11	11.0	11	0	0	0	
Oct 15	vs. New York Giants	S	10	133	13.3	40	0	0	0	
Oct 22	at LA Chargers	S	2	9	4.5	13	0	0	0	
Oct 30	at Kansas Čity	S	5	66	13.2	22	0	0	0	
Nov 5	at Philadelphia	S	7	80	8.8	14	1	0	6	
Nov 12	vs. New England	S	5	44	8.8	27	1	0	6	
Nov 19	vs. Cincinnati	S	5	64	12.8	17t	1	0	6	
Season T	otals	10/10	53	633	11.9	40	3	0	18	





### TRAYLOR AT A GLANCE:

• A first-year tight end who has appeared in one game (1 start) with Denver in 2017 after spending his rookie season competing on practice squads with Dallas, San Diego, New England and Baltimore before coming to Denver in Week 16.

• Started 18-of-38 games played at the University Wisconsin, catching 17 passes for 234 yards (13.8 avg.) with four touchdowns.

• Joined the Broncos as a practice squad signee on Dec. 20, 2016.

• Entered the NFL as a college free agent with Dallas on May 17, 2016.

**<u>CAREER TRANSACTIONS</u>:** Signed by Dallas as a college free agent 5/17/16; Waived by Dallas 9/3/16; Signed by Dallas (practice squad) 9/4/16; Waived by Dallas 9/14/16; Signed by San Diego (practice squad) 9/20/16; waived by San Diego 10/4/16; Signed by New England (practice squad) 11/1/16; Waived by New England 11/12/16; Signed by Baltimore (practice squad) 11/15/16; Waived by Baltimore 11/19/16; Signed by Denver (practice squad) 12/20/16; Waived by Denver 9/2/17; Signed by Denver (practice squad) 9/3/17; Signed by Denver (active roster) 11/18/17.



**2017:** Traylor spent the first 10 weeks of the season on Denver's practice squad after competing with the team during training camp... Caught four passes for 36 yards (9.0 avg.) in his NFL debut and first start vs. Cin. (11/19).

**2016:** Traylor, who entered the NFL as a college free agent with Dallas on May 17, 2016, competed on practice squads with Dallas, San Diego, New England, Baltimore and Denver.

**<u>COLLEGE:</u>** Traylor started 18-of-38 games played at the University of Wisconsin, catching 17 passes for 234 yards (13.8 avg.) with four touchdowns... Opened all eight games played as a redshirt senior, catching 14 passes for 210 yards (15.0 avg.) with four touchdowns... Helped block for the nation's third-ranked rushing offense (320.1 ypg) as a junior... Played 16 games between his freshman and sophomore seasons, contributing as a blocking tight end and on special teams.

**PERSONAL:** Traylor attended Walnut Ridge High School in Columbus, Ohio, where he played tight end and defensive end... Totaled 639 receiving yards and four touchdowns on offense and 99 tackles and 10 sacks on defense as a senior... Lettered four times in basketball, winning the Columbus County Slam Dunk Contest... Graduated in May 2015 with a degree in retailing and consumer behavior... Austin Traylor was born on Sept. 3, 1993, in Columbus, Ohio.

TRAYLOR'S REGULAR SEASON RECORD													
						SCOR	ING						
Year Club	G	S	No.	Yds.	Avg.	LG	TD	TD	TDr	TDp	TDrt	2pt	Pts.
2017 Denver	1	1	4	36	9.0	13	0	0	0	Ò	0	0	0
CAREER TOTALS	1	1	4	36	9.0	13	0	0	0	0	0	0	0
	TRAVI OR'S SINGLE GAME HIGHS												

(Postseason in parentheses)

**Receptions** — 4 vs. Cincinnati, 11/19/17 (none). **Receiving yards** — 36 vs. Cincinnati, 11/19/17 (none). **Longest reception** — 13 vs. Cincinnati, 11/19/17 (none).

AUS	στιν τι	RAYL	.OR	' <b>S</b> 20	17 <b>G</b>	AM	E-BY-G	AME					
	(Victories asterisked)												
2017 DENVER (3-7)		F	REC		IG		SCOR	ING					
Date Opponent GAMES 1-9	P/S	No.	Yds. P	Avg. RACTIC			2pt.	Pts.					
	SIGN	ED BY DI	ENVER	(ACTIV	/E R03	STER) O	N NOV. 18						
Nov 19 vs. Cincinnati	S	4	36	9.0	13	0	0	0					
Season Totals	1/1	4	36	9.0	13	0	0	0					





### WALKER AT A GLANCE:

• A rookie outside linebacker who has played six games with Denver as a rookie in 2017.

• Started 40-of-52 games played as a defensive lineman at Florida State University, totaling 164 tackles (90 solo), 28.5 sacks (189 yds.), eight passes defensed, eight forced fumbles and two fumble recoveries.

• Finished his collegiate career ranked third in FSU history with 28.5 sacks.

• Posted the third-highest single-season sack total (16.0-118) in Seminoles history as a senior in addition to finishing second on the team with 68 tackles (46 solo).

• Named a consensus All-American, ACC Defensive Player of the Year, Hendrick's Award finalist and Lombardi Award semifinalist following his senior season in 2016.

• Selected by the Broncos in the second round (51st overall) of the 2017 NFL Draft.

**<u>CAREER TRANSACTIONS</u>**: Signed by Denver as a draft choice 5/15/17.



**2017:** Walker made his NFL debut at LAC (9/11)... Saw action on defense and special teams vs. Dal. (9/17), at Buf. (9/24) and vs. Oak. (10/1)... Made one solo tackle vs. NYG (10/15) and at LAC (10/22)... Was inactive at K.C. (10/30), at Phi. (11/5), vs. N.E. (11/12) and vs. Cin. (11/19).

**COLLEGE:** Walker was named a consensus All-American, the Atlantic Coast Conference Defensive Player of the Year, a Hendrick's Award finalist and a Lombardi Award semifinalist following his senior season at Florida State University as a senior... Posted the third-highest single-season sack total in school history and second-highest total in the NCAA (16.0-118) while opening all 13 games for the second consecutive season... Added 68 tackles (46 solo), two passes defensed, three forced fumbles and two fumble recoveries... Registered multiple sacks on five occasions... Earned National Player of the Week honors after recording 4.5 sacks against Ole Miss (9/5)... Opened all 13 games, totaling 58 tackles (26 solo), 10.5 sacks (58 yds.), six passes defensed and four forced fumbles... Earned All-ACC honors as his sack total was the second-highest in school history in four seasons... started 11-of-14 games as a sophomore, recording 38 tackles (27 solo), one sack (6 yds.) and one forced fumble.

**PERSONAL:** Walker played defensive line at Sandalwood High School in Jacksonville, Fla., where he was named all-state by the Associated Press and All-Area by the *Florida Times Union...* Invited to "The Opening" on the Nike campus and played in the U.S. Army All-American Game... Rated as a consensus five-star prospect during recruitment.... Majored in social science at Florida State... DeMarcus Walker was born on Sept. 30, 1994, in Jacksonville, Fla.

		V	VAL	.KEF	r's f	REG	JLAR	SE4	ASO		ECC	DRD			
	<b>Club</b> Denver <b>TOTALS</b>	<b>G</b> 6 <b>6</b>	<b>S</b> 0 <b>D</b>	UT 2 2	<b>A</b> 0 <b>0</b>	<b>TT</b> 2 <b>2</b>	<b>S-Yds.</b> 0-0 <b>0-0</b>	<b>I-Yds.</b> 0-0 <b>0-0</b>	<b>PD</b> 0 <b>0</b>	0	<b>FR</b> 0 <b>0</b>	TD-Int. 0 0	<b>TD-FR</b> 0 <b>0</b>	<b>S</b> 0 <b>0</b>	<b>Pts.</b> 0 <b>0</b>
DEMARCUS WALKER'S 2017 GAME-BY-GAME															
						(VI	ictories as	terisked)	)						
2017 D	ENVER	<b>R</b> (3-7)				ГАСК	LES								
Date	Opponen	t		P/S	UT	Α	TT	S-1	íds.	I-Yds.	P	D FF	FR FR		
Sep 11	vs. LA CI	nargers	s*	Р	0	0	0		0-0	0-0		0 (	) 0		
Sep 17	vs. Dalla	s* -		Р	0	0	0		0-0	0-0		0 (	) 0		
Sep 24	at Buffalo	C		Р	0	0	0		0-0	0-0		0 (	) ()		
Oct 1	vs. Oakla	nd*		Р	0	0	0		0-0	0-0		0 (	) 0		
Oct 15	vs. New	York G	liants	Р	1	0	1		0-0	0-0		0 (	) ()		
Oct 22	at LA Ch	argers		Р	1	0	1		0-0	0-0		0 0	) ()		
GAMES 7	7-10	-						INACT	TIVE						
Season 1	Totals			6/0	2	0	2		0-0	0-0		0 (	) ()		





### WILKINSON AT A GLANCE:

• A rookie offensive tackle who has appeared in four games after spending time competing on Denver's practice squad.

- Appeared in 37 games, including 33 starts for the University of Massachusetts at right tackle.
- Entered the NFL with Denver as college free agent on May 12, 2017.

**<u>CAREER TRANSACTIONS</u>**: Signed by Denver as a college free agent 5/12/17; Waived by Denver 9/2/17; Signed by Denver (practice squad) 9/3/17; Signed by Denver (active roster) 10/21/17.

**2017:** Wilkinson competed on Denver's practice squad for the first six weeks of the season before being signed to the active roster on Oct. 21... Was active but did not play at LAC (10/22)... Made his NFL debut at K.C. (10/30) on special teams... Saw action on special teams at Phi. (11/5)... Played two snaps at right tackle vs. N.E. (11/12)... Saw action on special teams vs. Cin. (11/19).

**<u>COLLEGE</u>**: Wilkinson appeared in 37 games, including 33 starts for the University of Massachusetts at right tackle... Started all nine games played at right tackle in 2016, helping the offense average 356.2 yards per game... Opened all 10 games as a junior, blocking for a passing offense that ranked fourth in the Mid-American Conference in passing offense (257.5 ypg)... Started 12 games as a sophomore, paving the way for an offense that averaged 27.3 points per game and 421.1 yards per game... Played six games (2 starts) as a freshman, seeing action on both the defensive and offensive lines

**<u>PERSONAL</u>**: Wilkinson attended Dowington (Pa.) West High School, where he was named to the *Philadelphia Inquirer* All-Southeastern Pennsylvania Second Team... Elijah Wilkinson was born on Feb. 10, 1995, in Dowington, Pa.

	WILK	INS	ON'S REGULAR SEASON RECORD
Year Club	G	S	
2017 Denver	4	0	
CAREER TOTALS	4	0	





### WOLFE AT A GLANCE:

• A sixth-year defensive lineman who started all 79 regular-season games and five postseason contests played during his first six NFL seasons with Denver, totaling 222 tackles (153 solo), 24.5 sacks (159.5 yds.), eight passes defensed and one fumble recovery.

• Totaled a career-best 51 tackles (38 solo), 5.5 sacks (32.0 yds.) and four passes defensed for the Broncos in 2016.

• Notched 49 tackles (35 solo) and 5.5 sacks (38.5 yds.) in 2015, finishing with at least half a sack in nine of his last 10 games (including the postseason).

• Named AFC Defensive Player of the Week after posting seven tackles (4 solo) vs. G.B. (11/1/15).

• Recorded 35 tackles (24 solo), 1.5 sacks (1 yd.), three passes defensed and one fumble recovery in addition to one blocked field goal for the Broncos in 2014.

• Opened all 16 contests in 2012 to join Barney Chavous (1973) as the only Broncos defensive linemen in team history to start every game as a rookie.

• Finished fourth on the team with six sacks (41 yds.) during his rookie campaign while participating in the seventh-most defensive snaps (903) on the club.

• Started his final 38 games at the University of Cincinnati, finishing fourth on the Bearcats' all-time list with 19.5 career sacks.

• Named Big East Conference co-Defensive Player of the Year and earned second-team All-America honors as a senior in 2011 after recording 9.5 sacks on the season and ranking first among Football Subdivision defensive tackles with 21.5 tackles for a loss.

• Selected by the Broncos in the second round (36th overall) of the 2012 NFL Draft.

**<u>CAREER TRANSACTIONS</u>**: Signed by Denver as a draft choice 5/21/12.



**2017:** Wolfe made pair of stops vs. LAC (9/11)... Recorded two tackles (1 solo), including a five-yard tackle for loss, vs. Dal. (9/17)... Posted three tackles (2 solo) at Buf. (9/24)... Tallied three tackles (2 solo) and one sack (8 yds.) vs. Oak. (10/1)... Registered two solo tackles vs. NYG (10/15)... Notched three tackles (2 solo) at LAC (10/22)... Posted three tackles (1 solo) at K.C. (10/30) and at Phi. (11/5)... Assisted on four tackles vs. N.E. (11/12)... Sacked Andy Dalton (5 yds.) and made five solo tackles, including three tackles for loss, vs. Cin. (11/19).

**2016:** Wolfe started all 14 games played and finished with a career-best 51 tackles (38 solo), 5.5 sacks (32.0 yds.) and four passes defensed... Notched a career-best 2.5 sacks (16 yds.), six tackles (5 solo) and five quarterback hits at T.B. (10/2)... Returned from injury to post eight tackles (5 solo) and one sack (7 yds.) vs. K.C. (11/27)... Tied for the team lead with six solo tackles at Jac. (12/4)... Made solo two tackles before leaving the game with a neck injury at K.C. (12/25).

**2015:** Wolfe tallied a career-best 49 tackles (35 solo) and 5.5 sacks (38.5 yds.) while starting all 12 games played in the regular season... Posted 15 tackles (10 solo) and 2.5 sacks (15 yds.) in Denver's three postseason contests... Finished the regular season and postseason with at least half a sack in seven straight contests and in nine of his last 10 games overall... Named AFC Defensive Player of the Week after leading the team with seven tackles (3 solo) vs. G.B. (11/1)... Led the team with a career-best eight tackles (6 solo) and sacked Patriots QB Tom Brady for 4 yards vs. N.E. (11/29)... Took down Steelers QB Ben Roethlisberger (8 yds.) and added four tackles (1 solo) in Denver's AFC Divisional Playoff Game vs. Pit. (1/17)... Posted six solo tackles, one sack (2 yds.) and one pass defensed in Denver's AFC Championship Game vs. N.E. (1/24)... Tallied five tackles (3 solo) and 0.5 sacks (5 yds.) in Denver's Super Bowl 50 victory vs. Car. (2/7).

**2014:** Wolfe started all 16 regular-season games for the second time in his career, totaling 35 tackles (24 solo), 1.5 sacks (1 yd.) and one pass defensed... Contributed to a defensive line that allowed just 79.8 rushing yards per game—the lowest single-season figure in team history and second-best mark in the NFL in 2014... Recorded season highs with five tackles each at NYJ (10/12) and N.E. (11/2)... Blocked his first career field goal at S.D. (12/14).



**2013:** Wolfe started the first 11 games for Denver, registering 16 tackles (11 solo) and four sacks (34 yds.) before missing six games and being placed on injured reserve (illness) on Jan. 14... Made a pair of tackles behind the line of scrimmage vs. Bal. (9/5)... Recovered his first career fumble and sacked quarterback Robert Griffin III vs. Was. (10/27).

**2012:** Wolfe opened all 16 regular-season games as well as Denver's postseason contest to join Barney Chavous (1973) as the only defensive linemen in Broncos history to start every game as a rookie... Finished third on the team with six sacks (41 yds.) and added 40 tackles (26 solo) while playing 903 defensive snaps... Became just the sixth Broncos rookie to register a sack in the team's season opener as he dropped quarterback Ben Roethlisberger for a 9-yard loss vs. Pit. (9/9)... Sacked quarterback Brady Quinn for a 5-yard loss in the second quarter vs. K.C. (12/30) to mark his third consecutive game with a quarterback takedown... Made three tackles in Denver's AFC Divisional Playoff Game vs. Bal. (1/12).

**COLLEGE:** Wolfe played 45 career games at the University of Cincinnati, starting his final 38 contests and totaling 161 tackles (89 solo), 19.5 sacks (126 yds.), two passes defensed, three forced fumbles and three fumble recoveries... Finished fourth on the school's all-time sack list... Named Big East Conference co-Defensive Player of the Year and a second-team All-America selection after totaling 70 tackles (37 solo), 9.5 sacks (66 yds.), two forced fumbles and one fumble recovery as a senior... Ranked fifth in the nation with 21.5 tackles for a loss—a total that represented the fourth-most in school history and the most by a Football Bowl Subdivision defensive tackle in 2011... Recorded 48 tackles (29 solo), four sacks (21 yds.) and one pass defensed as a junior to earn second-team all-conference honors from *The NFL Draft Report*... Contributed as a 13-game starter a as sophomore, totaling 41 tackles (21 solo), five sacks (32 yds.), one forced fumble and one fumble recovery... Played seven games at defensive tackle as a true freshman after being recruited to the Bearcats as an offensive tackle... Recognized as the All-American Strength and Conditioning Athlete of the Year by the National Strength and Conditioning Association (NSCA) in April 2011.

**PERSONAL:** Wolfe lettered three times as a defensive end, outside linebacker, tight end and offensive tackle at Beaver Local High School in Lisbon, Ohio, where he finished his prep career with 205 tackles... Collected 78 tackles and seven sacks as a senior in 2007 to earn Division III All-Ohio, All-Ohio Valley Athletic Conference, All-Eastern District and All-Ohio Valley Class AAAA first-team honors... Competed on the school's powerlifting team and qualified for the state finals as a junior and senior... Majored in criminal justice at Cincinnati and was named to the Big East Academic Honor Roll as a senior... Named the recipient of the 2015 Lou Holtz/Ohio Valley Hall of Fame Banquet's Lifetime Achievement Award... Derek J. Wolfe was born on Feb. 24, 1990, in Lisbon, Ohio.

		wo	LFE	' <b>s</b> {	REG	ULAR	SEAS	50N	RE	co	RD			
Year Club	G	S	UT	Α	TT	S-Yds.	I-Yds.	PD	FF	FR	TD-Int.	TD-FR	S	Pts.
2012 Denver	16	16	26	14	40	6-41	0-0	2	0	0	0	0	0	0
2013 Denver	11	11	11	5	16	4-34	0-0	0	0	1	0	0	0	0
2014 Denver	16	16	24	11	35	1.5-1	0-0	1	0	0	0	0	0	0
2015 Denver	12	12	35	14	49	5.5-38.5	0-0	1	0	0	0	0	0	0
2016 Denver	14	14	38	13	51	5.5-32	0-0	4	0	0	0	0	0	0
2017 Denver	10	10	18	13	31	2-13	0-0	0	0	0	0	0	0	0
CAREER TOTALS	78	78	152	70	222 2	24.5-159.5	0-0	8	0	1	0	0	0	0
ADDITIONAL STAT	ISTICS	S: Block	ked a fiel	ld goal	l at San	Diego, 12/1	4/14.							
		V	NOL	FE'	S P	OSTSE	EASO		EC	ORI	C			
Year Club	G	S	UT	Α	TT	S-Yds.	I-Yds.	PD	FF	FR	TD-Int.	TD-FR	S	Pts.
2012 Denver	1	1	2	1	3	0-0	0-0	0	0	0	0	0	0	0
2014 Denver	1	1	2	1	3	0-0	0-0	0	0	0	0	0	0	0
2015 Denver	3	3	10	5	15	2.5-15	0-0	1	0	0	0	0	0	0
CAREER TOTALS	5	5	14	7	21	2.5-15	0-0	1	Ó	Ó	Ó	Ó	Ó	Ó

WOLFE'S SINGLE-GAME HIGHS

(Postseason in parentheses)

**Tackles** — 9 vs. New England, 11/29/15 (6 vs. New England, 1/24/16). **Sacks** — 2.5 at Tampa Bay, 10/2/16 (1, twice, last vs. New England, 1/24/16). **Sack yards** — 16 at Tampa Bay, 10/2/16 (8 vs. Pittsburgh, 1/17/16). **Pass defensed** — 1, eight times, last vs. New England, 12/18/16 (1 vs. New England, 1/24/16). **Fumble recoveries** — 1 vs. Washington, 10/27/13 (none). **Fumble return yards** — 1 vs. Washington, 10/27/13 (none).



### DEREK WOLFE'S 2017 GAME-BY-GAME

	(Victories asterisked)													
2017 D	ENVER (3-7)		т/		S									
Date	Opponent	P/S	UT	Α	TT	S-Yds.	I-Yds.	PD	FF	FR				
Sep 11	vs. LA Chargers*	S	1	1	2	0-0	0-0	0	0	0				
Sep 17	vs. Dallas*	S	1	1	2	0-0	0-0	0	0	0				
Sep 24	at Buffalo	S	2	1	3	0-0	0-0	0	0	0				
Oct 1	vs. Oakland*	S	2	1	3	1-8	0-0	0	0	0				
Oct 15	vs. New York Giants	S	2	0	2	0-0	0-0	0	0	0				
Oct 22	at LA Chargers	S	2	1	3	0-0	0-0	0	0	0				
Oct 30	at Kansas City	S	1	2	3	0-0	0-0	0	0	0				
Nov 5	at Philadelphia	S	2	2	4	0-0	0-0	0	0	0				
Nov 12	vs. New England	S	0	4	4	0-0	0-0	0	0	0				
Nov 19	vs. Cincinnati	S	5	0	5	1-5	0-0	0	0	0				
Season 7	Fotals	10/10	18	13	31	2-13	0-0	0	0	0				





### **BUTT AT A GLANCE:**

• A tight end who started 39-of-47 games played for the University of Michigan, finishing his career as the top player in his position in school history.

• Set the school record for receptions (138) and yards (1,646) as a tight end in addition to scoring 11 touchdowns.

• Won the John Mackey Award (nation's top tight end) following his senior season in 2016 after totaling 46 catches for 546 yards (11.9 avg.) with four touchdowns.

• Chosen as the NCAA's Senior CLASS (Celebrating Loyalty and Achievement for Staying in School) award winner in 2016 for his off-the-field impact.

• Named a consensus All-American as a senior in addition to being placed on the Big-10 Conference's first-team.

• Caught 51 passes for 654 yards (12.8 avg.) with three touchdowns as a junior, earning Associated Press Second-Team All-American and First-Team All-Big 10 honors.

• Combined for 41 catches for 446 yards (10.9 avg.) with four touchdowns between his freshman and sophomore seasons.

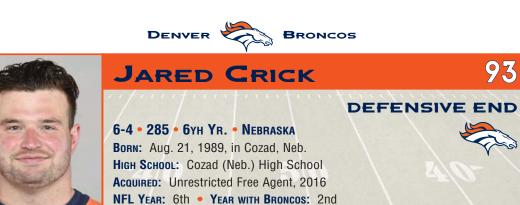
• Selected by the Broncos in the fifth round (145th overall) of the 2017 NFL Draft.

### 2017: Butt began his rookie season on the NFI list.

**COLLEGE:** Butt won the John Mackey Award (nation's top tight end) following his senior season at the University of Michigan after totaling 46 catches for 546 yards (11.9 avg.) with four touchdowns... Finished his career as the program's record holder for a tight end in receptions (138) and yards (1,646)... Earned consensus All-America honors in addition to being named to the Big-10 Conference's first team... Made seven catches for 86 yards (12.3 avg.) with two scores against Central Florida (9/10), giving him 100 receptions for his career as well as his first career multi-TD game... Grabbed three passes for 28 yards vs. Florida State in the Orange Bowl (12/30) before tearing his ACL in his final collegiate game... Oppened 11-of-13 games played, finishing with 51 receptions for 654 yards (12.8 avg.) with three touchdowns... Selected as a semifinalist for the Mackey Award... Earned Associated Press All-American Second-Team and First-Team All-Big 10 honors.

**PERSONAL:** Butt caught 96 passes for 1,361 yards (14.2 avg.) with 20 touchdowns and posted 142 tackles and 20.5 sacks during his high school career at Pickerington (Ohio) North High School... Hauled in 68 receptions for 907 yards (13.3 avg.) with 12 touchdowns as a senior... Received AP Division I All-Ohio first-team recognition as a senior... Attended but did not participate in the Army All-America Game due to injury... Chosen as the NCAA's Senior CLASS (Celebrating Loyalty and Achievement for Staying in School) award winner in 2016 for his off-the-field impact... Jake Butt was born on July 11, 1995, in Pickerington, Ohio.

	BU	TT'S	co	LLE	GIATE	E RE	COR		ІСН	IGAN	J		
			RE	CEIVING						SC	ORING		
Year School	G	S	No.	Yds.	Avg.	LG	TD	TD	TDr	TDp	TDrt	2pt.	Pts.
2013 Michigan	13	8	20	245	11.8	37	2	2	0	2	0	.0	12
2014 Michigan	10	5	21	211	10.0	29	2	2	0	2	0	1	14
2015 Michigan	13	11	51	654	12.8	56	3	3	0	3	0	0	18
2016 Michigan	13	13	46	546	11.9	37	4	4	0	4	0	0	24
CAREER TOTALS	49	37	138	1,646	11.9	56	11	11	0	11	0	1	68



### **CRICK AT A GLANCE:**

• A sixth-year defensive lineman who appeared in 79 regular-season games (47 starts) and three postseason contests (1 starts) with Houston (2012-15) and Denver (2016-17).

NFL GAMES PLAYED/STARTED: 79/47 • POSTSEASON GP/GS: 3/1

• Totaled 199 tackles (113 solo), 8.5 sacks (51.5 yds.), 19 passes defensed, three forced fumbles and two fumble recoveries during his first five NFL seasons.

• Started 15-of-16 games played with Denver in 2016, finishing with 53 tackles (32 solo), three sacks (17.5 yds.), two forced fumble and six passes defensed.

• Opened all 16 regular-season contests and one postseason game for Houston in 2015, recording 48 tackles (28 solo), two sacks (14 yds.), two forced fumbles and two fumble recoveries.

• Set career highs in 2014 for tackles (56), sacks (3.5) and passes defensed (6) while playing under Broncos Defensive Line Coach Bill Kollar.

• Played 42 games (33 starts) at the University of Nebraska, totaling 167 tackles (75 solo), 20 sacks (145 yds.), eight passes defensed and two blocked kicks.

• Named to the All-Big 12 Conference first team and Associated Press All-America second team as a junior for Nebraska after posting 73 tackles and 9.5 sacks (57 yds.)

• Joined the Broncos as an unrestricted free agent on April 6, 2016.

• Selected by the Texans in the fourth round (126th overall) of the 2012 NFL Draft.

**CAREER TRANSACTIONS:** Signed by Houston as a draft choice 5/14/12; Signed by Denver as an unrestricted free agent 4/6/16.



2017: Crick was inactive vs. LAC (9/11)... Was placed on injured reserve on Sept. 15.

**2016:** Crick saw action in all 16 games (15 starts) in his first year with Denver, ending the season with 53 tackles (32 solo), three sacks (17.5 yds.), six passes defensed and two forced fumbles... Made one solo tackle vs. Car. (9/8) in his Broncos debut... Tallied three tackles (2 solo), 0.5 sacks (4.5 yds.) and four quarterback hits at T.B. (10/2)... Notched five tackles (3 solo) vs. Atl. (10/9)... Tallied five tackles (3 solo) and 0.5 sacks (6 yds.) at S.D. (10/13)... Totaled two tackles (1 solo), one sack (3 yds.) and two passes defensed vs. S.D. (10/30)... Posted four tackles (2 solo) and forced a fumble at N.O. (11/13)... Notched six tackles (3 solo) vs. K.C. (11/27)... Strip-sacked Tom Brady (4 yds.) and finished with seven tackles (6 solo) vs. N.E. (12/18).

**2015:** Crick opened all 16 games for the first time in his career, recording 48 tackles (28 solo), two sacks (14 yds.), two passes defensed, one forced fumble and two fumble recoveries... Tallied multiple defensive stops in 12 games... Started and recorded five tackles (2 solo) in Houston's AFC Wild Card Playoff Game vs. K.C. (1/9).

**2014:** Crick saw action in all 16 games (15 starts) and posted career highs in tackles (56), sacks (3.5) and passes defensed (6)... Tallied five or more tackles in six contests, including a career-best nine stops (2 solo) vs. Cin. (11/23)... Posted his first career sack vs. Buf. (9/28)... Finished the season with sacks in consecutive contests vs. Bal. (12/21) and vs. Jac. (12/28).

**2013:** Crick appeared in all 16 contests (1 start), registering 20 tackles (11 solo) and three passes defensed... Made his first career start in Houston's season opener at S.D. (9/9).

**2012:** Selected by the Houston Texans in the fourth round (126th overall) of the 2012 NFL Draft, Crick saw action in 15 regular-season games and two playoff contests during his rookie campaign... Posted 22 tackles (13 solo) and two passes defensed... Made his NFL debut vs. Mia. (9/9)... Appeared in both of Houston's postseason games, recording one tackle in Houston's AFC Divisional Playoff Game at N.E. (1/13).

**COLLEGE:** Crick appeared in 42 games for the University of Nebraska, opening 33 consecutive contests before suffering a season-ending pectoral injury his senior season... Totaled 167 tackles (75 solo), 20 sacks (145 yds.), eight passes defensed, one forced fumble, two fumble recoveries and two blocked kicks... Finished his collegiate career ranked eighth on Nebraska's all-time sacks list (20)... Named to the All-Big 12 Conference first team and Associated Press All-America second team as a junior after posting 73 tackles and 9.5 sacks (57 yds.)... Received All-Big 12 Conference first-team honors following his sophomore year... Earned the Brook Berringer Memorial Scholarship for his community work and was Nebraska's first-ever winner of a Big Ten



Sportsmanship Award.

**PERSONAL:** Crick was a three-sport star at Cozad (Neb.) High School, competing in football, basketball and track and field... Earned All-Nebraska honors as a junior and senior from the *Omaha World-Herald* and the *Lincoln Journal Star*... Played defensive end and tight end as a senior, making 68 tackles and catching 15 passes for 284 yards and four touchdowns... Jared Crick was born on Aug. 21, 1989.

									-					
		CF	RICK'	s r	REG	ULAR	SEAS	ON	RE	CO	RD			
Year Club	G	S	UT	Α	TT	S-Yds.	I-Yds.	PD	FF	FR	TD-Int.	TD-FR	S	Pts.
2012 Houston	15	0	13	9	22	0-0	0-0	2	0	0	0	0	0	0
2013 Houston	16	1	11	9	20	0-0	0-0	3	0	0	0	0	0	0
2014 Houston	16	15	29	27	56	3.5-20	0-0	6	0	0	0	0	0	0
2015 Houston	16	16	28	20	48	2.0-14	0-0	2	1	2	0	0	0	0
2016 Denver	16	15	32	21	53	3-17.5	0-0	6	2	0	0	0	0	0
2017 Denevr	0	0	0	0	0	0-0	0-0	0	0	0	0	0	0	0
CAREER TOTALS	79	47	113	86	199	8.5-51.5	0-0	19	3	2	0	0	0	0
	CRICK'S POSTSEASON RECORD													
Year Club	G	S	UT	Α	TT	S-Yds.	I-Yds.	PD	FF	FR	TD-Int.	TD-FR	S	Pts.
2012 Houston	2	Ő	0	1	1	0-0	0-0	0	0	0	0	0	õ	0
2015 Houston	1	1	2	3	5	0-0	0-0	Ő	ő	õ	Ő	ň	ň	ň
CAREER TOTALS	3	1	2	4	ő	<b>0-0</b>	0-0	ŏ	ŏ	ŏ	ŏ	ŏ	ŏ	ŏ
	-				-			-	-	-		-	-	-

CRICK'S SINGLE-GAME HIGHS

(Postseason in parentheses)

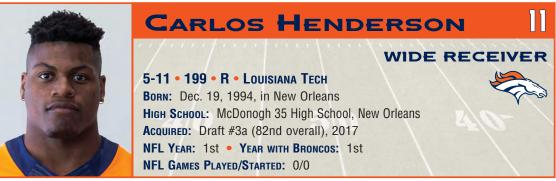
**Tackles** — 9 vs. Cincinnati, 11/23/14 (5 vs. Kansas City, 1/9/16). **Sacks** — 1.5 vs. Buffalo, 9/28/14 (none). **Sack yards** — 10 vs. Baltimore, 12/21/14 (none). **Forced Fumbles** — 1, twice, last at New Orleans, 11/13/16 (none).

### JARED CRICK'S 2017 GAME-BY-GAME

	(Victories asterisked)												
2017 D	ENVER (1-0)		ТА		ES								
<b>Date</b> Sep 11	<b>Opponent</b> vs. LA Chargers*	P/S	UT	A	TT	<b>S-Yds.</b> INACTIVE	I-Yds.	PD	FF	FR			
Cassan	Tatala												

Season Totals





### HENDERSON AT A GLANCE:

• A wide receiver who started 28-of-36 games played in three seasons at Louisiana Tech, totaling 147 receptions for 2,878 yards (19.6 avg.) with 28 touchdowns and returning 79 kickoffs for 2,094 yards (26.5 avg.) with three touchdowns.

• Enjoyed his best collegiate season as a redshirt junior, averaging more than 100 yards per game receiving (118.0 ypg) and scoring 23 total touchdowns (19 receiving, 2 rushing, 2 return)—the fourth-most in FBS.

• Finished the 2016 season with 82 receptions for 1,535 yards (18.6 avg.) with 19 touchdowns while adding 133 yards rushing and two touchdowns on 14 carries (9.5 avg.).

Named Conference USA's Offensive Player of the Year and Special Teams Player of the Year in 2016, marking the first time in league history a player captured both awards in one season.
Earned All-Conference USA honors as a kick returner in all three years at La. Tech while also

being recognized as a receiver in 2015 and '16.

• Received first-team all-state and first-team All-Parish honors as a senior at McDonogh 35 High School in New Orleans.

• Selected by the Broncos in the third round (82nd overall) of the 2017 NFL Draft.



2017: Henderson was placed on injured reserve on Sept. 2.

**COLLEGE:** Henderson was named Conference USA's Offensive and Special Teams Player of the Year in 2016, marking the first time in league history a player captured both awards in the same season... Recorded 2,473 all-purpose yards (190.2 ypg) in 13 games played (12 starts)... Ranked fourth in FBS with 23 total touchdowns (19 receiving, 2 rushing, 2 return)... Registered 82 receptions for 1,535 yards (18.6 avg.) with 19 touchdowns in addition to rushing 14 times for 133 yards (9.5 avg.) with two scores... Contributed 25 kickoff returns for 805 yards (32.2 avg.) with two touchdowns... Caught eight passes for 232 yards (29.0 avg.) with three touchdowns and 12 passes for 326 yards (27.2 avg.) with five touchdowns against WKU and UMass, respectively... Opened 10-of-11 games played, earning honorable-mention All-Conference USA honors as a wide receiver and kick returner in 2015... Tallied 36 catches for 774 yards (21.5 avg.) with five touchdowns while adding five rushes for 54 yards (10.8 avg.)... Appeared in 12 games (6 starts) as a redshirt freshman.... Named Honorable-Mention All-Conference USA as a kick returner after returning 33 kickoffs for 826 yards (25.0 avg.) with one touchdown.

<u>HIGH SCHOOL:</u> Henderson received first-team all-state and first team all-Parish honors along with all-New Orleans area and all-district honors as a high school senior at McDonogh 35 High School... Selected to play in the 2013 Lake Pontchartrain All-Star Classic... Carlos Henderson was born on Dec. 19, 1994, in New Orleans.

HENDE	ER	50	N'S	COL	.LE	GI/	<b>ATE</b>	RE	CO	RD	—	LC	DUIS	5 <b>1</b> A	NA	ΤE	СН	
				RE	CEIVII	NG			RUSH	IING			:	SCOR	ING			
Year School	G	S	No.	Yds.	Avg.	LG	TD	No.	Yds.	Avg.	LG	TD	TD	TDr	TDp	TDrt	2pt F	Pts.
2013 La. Tech					•		R	EDSHIR	TED	•							•	
2014 La. Tech	12	6	29	569	19.6	72	4	13	80	5.4	27	1	6	1	4	1	0	36
2015 La. Tech	11	10	36	774	21.5	55	5	5	54	10.8	19	0	5	0	5	0	0	30
2016 La. Tech	13	12	82	1.535	18.6	83	19	14	133	9.5	35	2	23	2	19	2	0	138
CAREER TOTALS	36	28	147	2,878	19.6	83	28	32	267	8.3	35	3	34	3	28	3	0 2	204
ADDITIONAL STAT	ΓΙΟΤΙΛ	CC. Ki	koff De	turne	201	1 122	for Q	De varde	25.0	ava	06+1	C 1	TD) 20	015 /0	1 for	162 11	arde	<u> </u>

**ADDITIONAL STATISTICS:** Kickoff Returns — 2014 (33 for 826 yards, 25.0 avg., 96t LG, 1 TD), 2015 (21 for 463 yards, 22.0 avg., 57 LG, 0 TD), 2016 (25 for 805 yards, 32.2 avg., 92t LG, 2 TDs), TOTAL (79 for 2,094 yards, 26.5 avg., 96t LG, 3 TDs).





### KELLY AT A GLANCE:

• A quarterback who started 34-of-39 games played at the University of Mississippi (2015-16), East Mississippi Junior College (2014) and Clemson University (2012-13).

• Completed 816-of-1,256 passes (62.5%) for 10,763 yards with 97 touchdowns and 29 interceptions (157.8 rtg.) while rushing 263 times for 1,395 yards (4.1 avg.) with 20 touchdowns.

• Opened all 22 games played at Ole Miss, completing 503-of-786 passes (64.0%) for 6,800 yards with 50 touchdowns and 21 interceptions (152.3 rtg.) while adding 188 carries for 832 yards (4.4) with 15 touchdowns.

• Finished his career at Ole Miss ranked third in career passing yards (6,800) and passing touchdowns (50).

• Earned All-Southeastern Conference Honors as a redshirt junior and senior, setting the school record with 22 consecutive games with a passing touchdown during that span.

• Named one of 10 Manning Award finalists (nation's top quarterback) as a redshirt junior after passing for 4,042 yards with 31 touchdowns and 13 interceptions (155.9 rtg.)

• Selected by the Broncos with the final pick in the seventh round (253rd overall) of the 2017 NFL Draft, becoming the first 'Mr. Irrelevant' in team history.




2017: Kelly began his rookie season on the NFI list.

**COLLEGE:** Kelly started 34-of-39 games played at the University of Mississippi (2015-16), East Mississippi Junior College (2014) and Clemson University (2012-13)... Opened all nine games played at Ole Miss in 2016, completing 205-of-328 passes (62.5%) for 2,758 yards with 19 touchdowns and eight interceptions (147.4 rtg.)... Earned second-team All-Southeastern Conference honors... Finished his collegiate career ranked third in school history with 6,800 passing yards and 50 passing touchdowns... Started all 13 games played in his first season at Ole Miss, completing 298-of-458 passes (65.1%) for 4,042 yards with 31 touchdowns and 13 interceptions (155.9 rtg.)... Named one of 10 Manning Award finalists in addition to a second-team All-SEC selection... Led the SEC in passing (310.9 ypg), total offense (349.4 ypg) and passing touchdowns (31)... Set Ole Miss single-season records for total offense (4,542 yds.), completions (303), completion percentage (65.1), passing yards (4,042), passing touchdowns (31) and 300-yard passing games (8)... Became the first quarterback in school history to lead the school to wins over Alabama, Auburn and LSU in the same season.

**PERSONAL:** Kelly passed for 3,050 yards and 27 touchdowns while rushing for 991 yards and 14 scores as a senior at St. Joseph's Collegiate Institute in Buffalo, N.Y.... Passed for 2,159 yards and 24 touchdowns while rushing for 1,059 yards and 15 touchdowns as a junior... Led his team to the state championship game as a junior and senior, winning the state title as a junior... Also played basketball and lacrosse... His uncle, Jim, is a Pro Football Hall of Fame quarterback who played 11 NFL seasons with Buffalo (1986-96)... Chad Kelly was born on March 26, 1994, in Buffalo, N.Y.

K	ELLY'S	COI	LLE	GIAT	E RE	ECOI	RD	— M	ISS	./E. N	<i>/</i> 1155	JC		ЕМ	SON
	PA	SSING								RUSHI	NG				
Year	School	P/S	Att.	Comp.	Yds.	Pct.	TD	INT	LG	Rtg.	Att.	Yds.	Avg.	LG	TD
2012	Clemson					R	EDSH	IRTED							
2013	Clemson	5/0	17	10	57	58.8	0	0	17	87.5	16	117	7.3	38	1
2014	E. Miss. JC	12/12	453	303	3,906	66.9	47	8	81	170.0	59	446	6.5	25	4
2015	Mississippi	13/13	458	298	4,042	65.1	31	13	73	155.9	107	500	4.8	43	10
2016	Mississippi	9/9	328	205	2,758	62.5	19	8	63	147.4	81	332	4.1	41	5
CARE	ER TOTALS	39/34	1,256	816	10,763	65.1	97	29	81	157.8	263	1,395	5.3	43	20



### NELSON AT A GLANCE:

• A fourth-year linebacker who saw action in all 53 regular-season games (5 starts) and four postseason contests in his first three seasons with Denver, totaling 88 defensive tackles (56 solo), six passes defensed and 18 special-teams stop

• Saw his most significant defensive action in 2016, playing all 16 games (5 starts) and totaling 61 tackles (40 solo), five passes defensed, one fumble recovery and seven special-teams stops.

• Named the Broncos' inaugural Community Rookie of the Year in 2014 for his off-field contributions during his first NFL season.

• Played 45 games (27 starts) for the University of Oklahoma and finished his collegiate career with 154 tackles (76 solo), 7.5 sacks (43 yds.), one interception (24 yds.), 11 passes defensed and one fumble recovery.

• Started 27 of his final 31 contests for the Sooners, including all five games played as a senior in 2013 before suffering a season-ending pectoral injury.

• Selected by the Broncos in the seventh round (242nd overall) of the 2014 NFL Draft.

**CAREER TRANSACTIONS:** Signed by Denver as a draft choice 6/2/14.



**2017:** Nelson posted one solo stop vs. LAC (9/11) and vs. Dal. (9/17)... Saw action on defense and special teams at Buf. (9/24) and vs. Oak. (10/1)... Assisted on two tackles vs. NYG (10/15).

**2016:** Nelson played all 16 games (5 starts) and totaled 61 tackles (40 solo), five passes defensed, one fumble recovery and seven special-teams stops... Made his first career start and finished with five tackles and one pass defensed vs. S.D. (10/30)... Tied for the team lead with a career-high 13 tackles (7 solo) and added one pass defensed vs. N.E. (12/18)... Notched six tackles (4 solo) and one fumble recovery vs. Oak. (1/1).

**2015:** Nelson played all 16 regular-season games and totaled 10 tackles (9 solo), one sack (1 yds.) and seven special-teams stops... Saw action on defense and special teams in all three of Denver's postseason games, contributing one tackle and three special-teams stops... Totaled two or more special-teams stops in three games... Posted one solo defensive stop and a team-high three special-teams tackles in Denver's Super Bowl 50 victory vs. Car. (2/7).

**2014:** Selected by the Broncos in the seventh round (242nd overall) of the 2014 NFL Draft, Nelson played all 16 regular-season games and totaled 13 tackles (7 solo), one pass defensed and four special-teams stops... Made his Broncos debut in the season opener vs. Ind. (9/7) on special teams... Recorded his first career special-teams tackle at Sea. (9/21)... Tallied his first career defensive stop at NYJ (10/12) and finished with a team-high seven tackles (3 solo).

**<u>COLLEGE</u>**: Nelson started 27 of his final 31 contests for the University of Oklahoma and finished his collegiate career with 154 tackles (76 solo), 7.5 sacks (43 yds.), one interception (24 yds.), 11 passes defensed and one fumble recovery... Suffered a season-ending pectoral injury five games into his senior campaign... Named an honorable mention All-Big 12 Conference selection as a sophomore after appearing in all 13 games (11 starts) and totaling a career-high 59 tackles (29 solo) in addition to 5.5 sacks (34 yds.), four passes defensed and one fumble recovery.

**PERSONAL:** Nelson was named 5A Defensive Player of the Year by the Associated Press and a first-team All-American by MaxPreps.com after his senior year at Skyline High School in Dallas, where he collected 133 tackles and nine sacks while blocking five field goals... Selected as an all-state defensive end as a sophomore... Majored in communication at Oklahoma and was selected to the Academic All-Big 12 Teams in 2011 (first team) and 2012 (second team)... Named the Broncos' inaugural Community Rookie of the Year in 2014 for his contributions to the community during his first NFL season... Corey Nelson was born on April 22, 1992, in Dallas.

# DENVER RONCOS

NELSON'S REGULAR SEASON RECORD														
Year Club	G	S	UT	Α	TT	S-Yds.	I-Yds.	PD	FF	FR	TD-Int.	TD-FR	S	Pts.
2014 Denver	16	0	7	6	13	0-0	0-0	1	0	0	0	0	0	0
2015 Denver	16	0	9	1	10	1-1	0-0	0	0	0	0	0	0	0
2016 Denver	16	5	40	21	61	0-0	0-0	5	0	1	0	0	0	0
2017 Denver	5	0	2	2	4	0-0	0-0	0	0	0	0	0	0	0
CAREER TOTALS	53	5	58	30	88	1-1	0-0	6	0	1	0	0	0	0
ADDITIONAL STATISTICS: Special-teams tackles — 2014 (4), 2015 (7), 2016 (7), TOTAL (18).														
NELSON'S POSTSEASON RECORD														
Year Club	G	S	UT	Α	TT	S-Yds.	I-Yds.	PD	FF	FR	TD-Int.	TD-FR	S	Pts.
2014 Denver	1	0	0	0	0	0-0	0-0	0	0	0	0	0	0	0
2015 Denver	3	0	1	0	1	0-0	0-0	0	0	0	0	0	0	0
CAREER TOTALS	4	0	1	0	1	0-0	0-0	0	0	0	0	0	0	0
ADDITIONAL STAT	TISTICS	: Spec	ial-tean	ns tack	des — 2	2014 (1), 20	015 (3), TC	TAL (4	).					
		_												

#### NELSON'S SINGLE-GAME HIGHS

#### (Postseason in parentheses)

**Tackles** — 13 vs. New England, 12/18/16 (1 vs. Carolina, 2/7/16). **Sacks** — 1.0 vs. Minnesota, 10/4/15 (none). **Sack yards** — 1 vs. Minnesota, 10/4/15 (none). **Passes defensed** — 2 at Jacksonville, 12/4/16 (none). **Special-teams tackles** — 3 vs. Houston, 10/24/16 (3 vs. Carolina, 2/7/16).

### COREY NELSON'S 2017 GAME-BY-GAME

(Victories asterisked)												
2017 D	ENVER (3-2)		ТА		ES							
Date	Opponent	P/S	UT	Α	TT	S-Yds.	I-Yds.	PD	FF	FR		
Sep 11	vs. LA Chargers*	Р	1	0	1	0-0	0-0	0	0	0		
Sep 17	vs. Dallas*	Р	1	0	1	0-0	0-0	0	0	0		
Sep 24	at Buffalo	Р	0	0	0	0-0	0-0	0	0	0		
Oct 1	vs. Oakland*	Р	0	0	0	0-0	0-0	0	0	0		
Oct 15	vs. New York Giants	Р	0	2	0	0-0	0-0	0	0	0		
Season 1	<b>Fotals</b>	5/0	2	2	4	0-0	0-0	0	0	0		





### TURNER AT A GLANCE:

- A fourth-year offensive lineman who appeared in 24 games (14 starts) with Miami (2014-16), Baltimore (2016) and Denver (2016-17) during his first four NFL seasons.
- Played three games for the Broncos and another five contests (2 starts) for Miami in 2016.
- Was a member of three FCS National Championship teams at North Dakota State University, staring 56-of-57 games played and earning FCS All-American honors as a junior and senior.
- Assigned to the Broncos via waivers from Baltimore on Oct. 17, 2016.
- Selected by the Dolphins in the third round (67th overall) of the 2016 NFL Draft.

**<u>CAREER TRANSACTIONS</u>**: Signed by Miami as a draft choice 7/23/14; Waived by Miami 10/11/16; Claimed off waivers by Baltimore 10/12/16; Waived by Baltimore 10/15/16; Claimed off waivers by Denver 10/17/16.



**2017:** Turner was inactive vs. LAC (9/11), vs. Dal. (9/17), at Buf. (9/24) and vs. Oak. (10/1)... Made his season-debut vs. NYG (10/15).

**2016:** Turner played eight games (2 starts) with Denver and Miami and spent one week on Baltimore's active roster... Appeared in five games (1 start at LG; 1 start at LT) with Miami before being waived on Oct. 11... Claimed off waivers by Baltimore before being waived on Oct. 15... Claimed off waivers by Denver on Oct. 17... Made his Broncos debut vs. N.E. (12/18)... Saw action on offense at K.C. (12/25) and vs. Oak. (1/1).

**2015:** Turner started 12 consecutive games (Week 6-17) at right guard for Miami... Made his first NFL start at Ten. (10/18)... Was a gameday inactive from Weeks 2-5.

**2014:** Selected by the Dolphins in the third round (67th overall) of the 2014 NFL Draft, Turner appeared in the final two games of his rookie season... Made his NFL debut vs. Min. (12/21)... Was a gameday inactive for the first 14 games of the season.

**<u>COLLEGE:</u>** Turner started 56-of-57 games played at North Dakota State University... Was a member of three FCS national championship teams and was named an FCS All-American and All-Missouri Valley Conference first team choice as a junior and senior... Opened 44 consecutive games at left tackle after starting his first 12 collegiate games at right tackle.

**PERSONAL:** Turner attended Mounds View High School in Arden Hills, Minn., where he was an all-state lineman... Helped his high school to a 26-8 record and three state playoff appearances... His father, Maurice Turner, played four seasons with Minnesota (1984-85), Green Bay (1985) and the N.Y. Jets (1987)... His brother, Bryan Kehl, played six seasons with the N.Y. Giants (2008-10), St. Louis (2010-11), Kansas City (2012) and Washington (2012-13)... Turner was born on Oct. 17, 1991, in Shoreview, Minn.

	TURNER'S REGULAR SEASON RECORD												
Year	Club	G	S										
2014	Miami	2	0										
2015	Miami	13	12										
2016	Mia./Den.	8	2										
2017	Den.	1	0										
CARE	<b>R TOTALS</b>	24	14										





### WATSON AT A GLANCE:

• A fifth-year offensive tackle who started 24-of-34 regular-season games and one postseason contest for Oakland (2013-16) and Denver (2017) during his first five NFL seasons.

• Started 5-of-10 games played for Oakland in 2016, allowing just one sack according to STATS LLC.

• Appeared in a career-high 12 games (9 starts) for Oakland in 2014 and saw action in five games (3 starts) for the Raiders as a rookie in 2013.

• Played one season at Florida State University in 2011, earning honorable mention All-Atlantic Coast Conference recognition.

• Began his collegiate career playing basketball at Marist College (2009-10) before transferring to Saddleback Junior College in 2011 and competing in football for the first time in his career.

• Joined the Broncos as an unrestricted free agent (Oakland) on March 10, 2017.

• Selected by the Raiders in the second round (42nd overall) of the 2013 NFL Draft.

**<u>CAREER TRANSACTIONS</u>**: Signed by Oakland as a draft choice 7/25/13; Signed by Denver as an unrestricted free agent 3/10/17.



**2017:** Watson started at right tackle in his Broncos debut vs. LAC (9/11)... Started at right tackle vs. Dal. (9/17), at Buf. (9/24), vs. Oak. (10/1) and vs. NYG (10/15)... Was inactive at LAC (10/22)... Opened the game at right tackle at K.C. (10/30) and at Phi. (11/5).

**2016:** Watson started 5-of-10 games played for Oakland, allowing just one sack according to STATS LLC... Saw action at right tackle and as a sixth offensive lineman during the season before opening the team's AFC Wild Card Game at Hou. (1/7) at left tackle... Helped Oakland's offense ranks sixth in total offense (373.3 ypg) and seventh in scoring (26.0 ppg).

2015: Watson missed the entire 2015 season with a torn Achilles.

**2014:** Watson opened 9-of-12 games played for Oakland, appearing in the club's first 12 contests before missing the rest of the season with a foot injury... Started eight consecutive games at right tackle before suffering his season-ending injury.

**2013:** Selected by Oakland in the second round (42nd overall) of the 2013 NFL Draft, Watson saw action in five games (3 starts)... Made his NFL debut vs. Phi. (11/3), helping Oakland gain 560 yards of offense... Logged his first NFL start at right tackle at NYG (11/10).

**COLLEGE:** Watson played one collegiate season at Florida State University (2012) following stops at Saddleback Junior College (2011) in Mission Viejo, Calif., and Marist College (2009-10) in Poughkeepsie, N.Y.... Opened 12-of-13 games for the Seminoles at right tackle, earning honorable mention All-Atlantic Coast Conference recognition... Allowed only one sack and was part of an offensive line that contributed to the most productive offense in school history... Played football for the first time at Saddleback, where he named to the All-Southern California Football Association Second Team... Played basketball at Marist for two years, averaging 4.7 points and 3.3 rebounds per game as a redshirt freshman.

**PERSONAL:** Watson prepped at Burnage High School in Manchester, England, where he played basketball and soccer during his prep career... Attended the famed Canaria Basketball Academy in Gran Canaria, Las Palmas, Spain, while also playing for the Orellana traveling basketball team for two years following high school... Menelik (pronounce MEN-ah-lick) Watson was born on Dec. 22, 1988, in Manchester, England.



		V	ATSON'S	REGULAR S	EASON RE	CORD	
Year	Club	G	S				
2013	Oakland	5	3				
2014	Oakland	12	9				
2015	Oakland	INJURED	RESERVE				
2016	Oakland	10	5				
2017	Denver	7	7				
CARE	ER TOTAL	S 34	24				
ADDI1	TIONAL ST	TATISTICS	: Miscellaneous ta	ckles — 2017 (2), TOTAL	(2).		
		WA	TSON'S F	OSTSEASON	SEASON	RECORD	
Year	Club	G	S				

2016Oakland1CAREER TOTALS1





### WINN AT A GLANCE:

• A sixth-year defensive end who saw action in 68 games (23 starts) in his first five NFL seasons with Cleveland (2012-14), Indianapolis (2015) and Denver (2016).

• Posted 111 tackles (68 solo), three sacks (19 yds.), two interceptions, five passes defensed, two forced fumbles and five fumble recoveries in his career.

• Saw action in all 16 games (2 starts) for Denver in 2016, finishing with 19 tackles (8 solo) and one fumble recovery.

• Played 12 games (3 starts) for Indianapolis in 2015, registering 14 tackles (6 solo) and two fumble recoveries before being placed on injured reserve on Dec. 21, 2015.

• Spent the first three seasons of his career and the 2015 preseason with Cleveland before being traded to Indianapolis on Sept. 11, 2015.

• Started 41-of-53 games at Boise State University, totaling 131 career tackles, 15.5 sacks, four fumble recoveries and one forced fumble.

• Joined the Broncos as an unrestricted free agent on Aug. 1, 2016.

• Selected by Cleveland in the sixth round (205th overall) of the 2012 NFL Draft.

**<u>CAREER TRANSACTIONS</u>**: Signed by Cleveland as a draft choice 5/11/12; Traded to Indianapolis 9/11/15; Signed by Denver 8/1/16.



2017: Winn was placed on injured reserve on Sept. 12.

**2016:** Winn played all 16 games (2 starts) for Denver, finishing with 19 tackles (8 solo) and one fumble recovery... Made his Broncos debut vs. Car. (9/8)... Made one tackle and recovered a fumble (4 yds.) at T.B. (10/2)... Registered four tackles (2 solo) vs. S.D. (10/30)... Started and assisted on one tackle at N.O. (11/13).

**2015:** Winn played 12 games (3 starts) for Indianapolis after being acquired in a trade before the start of the regular season... Spent training camp competing with the Browns... Recorded 14 tackles (11 solo) and two fumble recoveries... Matched a career-high with five tackles vs. N.O. (10/25)... Placed on injured reserve on Dec. 21.

**2014:** Winn saw action in 13 games (5 starts) for Cleveland, totaling a career-best 31 tackles (17 solo), one interception, one forced fumble and one blocked field goal... Blocked a 31-yard field goal vs. T.B. (11/2)... Picked off Panthers quarterback Cam Newton for his first second interception vs. Car. (12/21).

**2013:** Winn played 11 games (3 starts) for Cleveland, posting 30 tackles (21 solo), two sacks (13 yds.) and one forced fumble... Saw action at fullback in goal line situations... Forced a fumble that led to a touchdown vs. Chi. (12/15).

**2012:** Selected by the Browns in the sixth round (205th overall) of the 2012 NFL Draft, Winn started 10-of-16 games played as a rookie... Tallied 26 tackles (19 solo), one sack (6 yds.), one interception and two fumble recoveries... Made his NFL debut and earned his first start vs. Phi. (9/9)... Recorded first career fumble recovery and returned it 35 yards vs. Cin. (10/14)... Notched his first sack vs. S.D. (10/28)... Posted his first interception vs. Pit. (11/25).

**<u>COLLEGE:</u>** Winn opened 41-of-53 games at Boise State University, totaling 131 career tackles, 15.5 sacks, four fumble recoveries and one forced fumble... Tallied 33 tackles, three sacks and one fumble recovery as a senior... Posted 28 tackles and 4.5 sacks as a junior... Named a second-team All-Mountain West Conference pick as a sophomore after notching 44 tackles, six sacks and three passes defensed.

**PERSONAL:** Winn attended Las Vegas (Nev.) High School where he was named an first-team all-state choice as a senior after recording 18 sacks, three forced fumbles and two fumble recoveries... Also lettered in wrestling and track... Played in the East-West All-American Bowl following his senior season... Billy Winn was born on April 15, 1989, in Las Vegas.



	WINN'S REGULAR SEASON RECORD														
Year	Club	G	S	UT	Α	TT	S-Yds.	I-Yds.	PD	FF	FR	TD-Int.	TD-FR	S	Pts.
2012	Cleveland	16	10	19	7	26	1-6	1-0	3	0	2	0	0	0	0
2013	Cleveland	11	3	18	3	21	2-13	0-0	0	1	0	0	0	0	0
2014	Cleveland	13	5	17	14	31	0-0	1-0	2	0	0	0	0	0	0
2015	Indianapolis	12	3	6	8	14	0-0	0-0	0	0	2	0	0	0	0
2016	Denver	16	2	8	11	19	0-0	0-0	0	0	1	0	0	0	0
CAREE	R TOTALS	68	23	68	43	111	3-19	2-0	5	2	5	Ó	Ó	Ó	Ó
	WINN'S SINGLE GAME HIGHS														

(Postseason in parentheses)

Tackles — 5, four times, last vs. New Orleans, 10/25/15. Sacks — 1, three times, last at Pittsburgh, 12/29/13. Sack yards — 7 at Pittsburgh, 12/29/13.

	BILLY WINN'S 2016 GAME-BY-GAME												
	(Victories asterisked)												
2016 D	<b>ENVER</b> (9-7)		ТА		ES								
Date	Opponent	P/S	UT	Α	TT	S-Yds.	I-Yds.	PD	FF	FR			
Sep 8	vs. Carolina*	Р	0	0	0	0-0	0-0	0	0	0			
Sep 18	vs. Indianapolis*	Р	1	0	1	0-0	0-0	0	0	0			
Sep 25	at Cincinnati*	Р	1	0	1	0-0	0-0	0	0	0			
Oct 2	at Tampa Bay*	Р	0	1	1	0-0	0-0	0	0	1			
Oct 9	vs. Atlanta	Р	0	2	2	0-0	0-0	0	0	0			
Oct 13	at San Diego	Р	2	0	2	0-0	0-0	0	0	0			
Oct 24	vs. Houston*	Р	0	1	1	0-0	0-0	0	0	0			
Oct 30	vs. San Diego*	Р	2	2	4	0-0	0-0	0	0	0			
Nov 6	at Oakland	Р	0	0	0	0-0	0-0	0	0	0			
Nov 13	at New Orleans*	S	0	1	2	0-0	0-0	0	0	0			
Nov 27	vs. Kansas City	Р	0	1	1	0-0	0-0	0	0	0			
Dec 4	at Jacksonville*	Р	1	0	1	0-0	0-0	0	0	0			
Dec 11	at Tennessee	Р	0	0	0	0-0	0-0	0	0	0			
Dec 18	vs. New England	Р	1	1	2	0-0	0-0	0	0	0			
Dec 25	at Kansas Čity	Р	0	0	0	0-0	0-0	0	0	0			
Jan 1	vs. Oakland*	S	0	1	1	0-0	0-0	0	0	0			
Season 1	Totals	16/2	8	11	19	0-0	0-0	0	0	1			

DENVER BRONCOS /	WEEK 11 / THROUG	H MONDAY, NO	DVEMBER 20, 2017
WON 3, LOST 7			* RUSHING No. Yds Avg Long TD
09/11 W 24-21	L.A. Chargers	76.324	C. Anderson 139 573 4.1 40 2
09/17 W 42-17	Dallas		Charles 65 281 4.3 19 1
09/24 L 16-26	at Buffalo		Booker 40 151 3.8 26 1
10/01 W 16-10	Oakland	76,909	Siemian 23 89 3.9 14 1
10/15 L 10-23	N.Y. Giants	76,721	Osweiler 6 22 3.7 12 0
10/22 L 0-21	at L.A. Chargers	25,388	Janovich 3 8 2.7 3 0
10/30 L 19-29	at Kansas City	,	McKenzie 1 4 4.0 4 0
11/05 L 23-51	at Philadelphia		D. Henderson 1 1 1.0 1 0
11/12 L 16-41	New England	76,820	
11/19 L 17-20	Cincinnati	75,707	OPPONENTS         260         855         3.3         47         4
11/26	at Oakland		* RECEIVING No. Yds Avg Long TD
12/03	at Miami		De. Thomas         53         633         11.9         40         3           Sanders         34         448         13.2         38         2
12/10 12/14	N.Y. Jets at Indianapolis		Sanders3444813.2382Fowler2123811.3292
12/24	at Washington		Derby 19 224 11.8 29 2
12/31	Kansas City		Booker 18 182 10.1 29 0
12/ 51	-	Opp.	C. Anderson 15 111 7.4 17 1
TOTAL FIRST DOWN		167	Charles 13 71 5.5 14 0
Rushing	56	36	Green 11 133 12.1 44 1
Passing	119	110	Latimer 10 137 13.7 32 0
Penalty	16	21	Heuerman 6 74 12.3 20 1
3rd Down: Made	/Att 64/153	39/131	Taylor 6 55 9.2 14 0
3rd Down Pct.	41.8	29.8	Traylor 4 36 9.0 13 0
4th Down: Made		6/18	Janovich 2 14 7.0 10 0
4th Down Pct.	20.0	33.3	McKenzie 2 14 7.0 14 0
POSSESSION AVG.	31:48	28:12	TEAM 214 2370 11.1 44 12
TOTAL NET YARDS	3298	2832	OPPONENTS         192 2096         10.9         64t 22
Avg. Per Game	329.8 673	283.2 593	* INTERCEPTIONS No. Yds Avg Long TD Talib 1 103 103.0 103t 1
Total Plays Avg. Per Play	4.9	4.8	C. Harris 1 23 23.0 23 0
NET YARDS RUSHIN		855	Roby 1 0 0.0 0 0
Avg. Per Game	112.9	85.5	Simmons 1 0 0.0 0 0
Total Rushes	278	260	Stewart 1 0 0.0 0 0
NET YARDS PASSING	G 2169	1977	TEAM 5 126 25.2 103t 1
Avg. Per Game	216.9	197.7	OPPONENTS 14 322 23.0 101 1
Sacked/Yards Lo	ost 31/201	22/119	* PUNTING No. Yds Avg Net TB In Lg B
Gross Yards	2370	2096	Dixon 43 1952 45.4 39.9 1 14 55 1
Att./Completion		311/192	TEAM 44 1952 44.4 39.9 1 14 55 1
Completion Pct		61.7	OPPONENTS 51 2401 47.1 40.8 3 17 69 1
Had Intercepted		5	* PUNT RETURNS Ret FC Yds Avg Long TD
PUNTS/AVERAGE	44/44.4	51/47.1	McKenzie 20 4 186 9.3 44 0
NET PUNTING AVG.	44/39.9	51/40.8 57/534	Sharp         5         1         55         11.0         16         0           Sanders         2         0         -2         -1.0         3         0
PENALTIES/YARDS FUMBLES/BALL LOS	73/592 r 17/9	5//534 5/2	Sanders         2         0         -2         -1.0         3         0           Langley         1         0         6         6.0         6         0
TOUCHDOWNS	1 1//9	30	Langley         1         0         0         0         0         0           Taylor         1         2         15         15.0         15         0
Rushing	5	4	TEAM 29 7 260 9.0 44 0
Passing	12	22	OPPONENTS 17 16 178 10.5 65t 1
Returns	2	4	* KICKOFF RETURNS No. Yds Avg Long TD
* SCORE BY PERIO			
TEAM	43 46 53		Latimer 8 190 23.8 36 0
OPPONENTS	61 95 33	70 0 259	Langley 5 168 33.6 61 0
* SCORING TI	D-Ru-Pa-Rt K-PAT	FG S PTS	McKenzie 3 50 16.7 21 0
	0 0 0 0 18/18	,	Janovich 1 10 10.0 10 0
	3 2 1 0		TEAM 27 631 23.4 61 0
	3 0 3 0		OPPONENTS 11 316 28.7 103t 1
-	2 0 2 0		* FIELD GOALS 1-19 20-29 30-39 40-49 50+
	2 0 2 0		McManus 0/ 0 6/ 7 7/ 8 2/ 3 2/ 5
	2020 1100		TEAM         0 / 0         6 / 7         7 / 8         2 / 3         2 / 5           OPPONENTS         0 / 0         5 / 5         2 / 2         5 / 7         5 / 5
	1 1 0 0		OPPONENTS 0/0 5/5 2/2 5/7 5/5 McManus: (20G,50N)(49N)(38G,35G,28G)(28G,36G,
	1 0 1 0		46G, 29N) (35N, 28G, 53B) () (27G, 34G) (52G, 53G, 24G)
	1 0 1 0		(39G, 33G, 36G) (61B, 45G)
	1 0 0 1		OPP: (44B)(56G)(49G,55G,53G,27G)(38G)(25G,51G,
	1 1 0 0		49B,40G)()(25G,32G,43G,51G,42G)(45G)(25G,28G)()
	1 0 0 1	06	
TEAM 1	9 5 12 2 18/18	17/23 0 183	
OPPONENTS 3	0 4 22 4 28/30	17/19 0 259	
2-Pt Conv: TM 0-2			
SACKS: Miller 8,			
Marshall 2, Wolfe			
D. Peko 1, Ray 1			
FUM/LOST: McKenz			
Charles 2/2, C. J		-	
Latimer 1/0, Oswe			
* PASSING	Att Cmp	-	Yds/Att TD TD% Int Int% Long Sack/Lost Rating
Siemian Osweiler		2 1669 61. 2 701 53.	
TEAM		4 2370 58.	
OPPONENTS		2 2096 61.	
-	·	· · · - ·	

	DENVER BRONCOS 2017 DEFENSIVE STATISTICS (3-7)													
	(based on press box totals)													
	PLAYER	TT	UT	AT	Sk.	Yds.	Int.	Yds.	TFL	QBH	PD	FF	FR	
1	Brandon Marshall	69	48	21	2	6	0	0	3	2	2	0	1	
2	Justin Simmons	53	40	13	1	6	1	0	3	2	4	0	0	
3	Todd Davis	46	28	18	1	2	0	0	3	1	0	0	0	
4	Darian Stewart	39	30	9	0	0	1	0	2	0	2	0	0	
5	Von Miller	34	34	0	8	52	0	0	12	14	2	1	0	
6	Chris Harris	30	24	6	0	0	1	23	1	0	5	0	0	
	Derek Wolfe	30	18	12	2	13	0	0	6	6	0	0	0	
8	Domata Peko	29	21	8	1	5	0	0	6	1	0	0	1	
9	Bradley Roby	28	24	4	0	0	1	0	1	0	11	0	0	
10	Adam Gotsis	27	19	8	1	4	0	0	2	2	3	0	0	
11	Will Parks	26	19	7	0	0	0	0	1	1	2	0	0	
12	Shaquil Barrett	25	20	5	3	14	0	0	5	6	0	1	0	
13	Shelby Harris	20	14	6	2	9	0	0	3	4	2	0	0	
14	Aqib Talib	19	16	3	0	0	1	103	0	0	6	1	0	
15	Zaire Anderson	12	9	3	0	0	0	0	1	0	0	0	0	
16	Shane Ray	10	7	3	1	8	0	0	3	2	0	0	0	
17	Corey Nelson	4	2	2	0	0	0	0	0	0	0	0	0	
	Zach Kerr	4	1	3	0	0	0	0	0	0	0	0	0	
19	DeMarcus Walker	2	2	0	0	0	0	0	0	1	0	0	0	
20	Jordan Taylor	1	1	0	0	0	0	0	1	0	0	0	0	
	Kasim Edebali	1	0	1	0	0	0	0	0	1	0	0	0	
	Tyrique Jarrett	1	0	1	0	0	0	0	0	0	0	0	0	
	TOTALS	510	377	133	22	119	5	126	53	43	39	3	2	

		S	PECIAL <sup>-</sup>	TEAMS S	TATISTIC	CS (base)	d on pres	ss box to	tals)
	PLAYER	TT	UT	AT	FF	FR	BK	BP	TD
1	Andy Janovich	5	3	2	0	0	0	0	0
2	Justin Simmons	4	3	1	0	0	0	0	0
3	Cody Latimer	3	3	0	0	1	0	0	0
	Will Parks	3	3	0	0	0	0	0	0
5	Zaire Anderson	2	2	0	0	0	0	0	0
	Riley Dixon	2	2	0	0	0	0	0	0
	Devontae Booker	2	2	0	0	0	0	0	0
	Jamal Carter	2	2	0	0	0	0	0	0
	Isaiah McKenzie	2	2	0	0	2	0	0	0
10	Jordan Taylor	1	1	0	0	0	0	0	0
	Bennie Fowler III	1	1	0	0	0	0	0	0
	Casey Kreiter	1	1	0	0	0	0	0	0
	De'Angelo Henderson	1	1	0	0	0	0	0	0
	Jerrol Garcia-Williams	1	1	0	0	0	0	0	0
	Brandon McManus	1	0	1	0	0	0	0	0
16	Shaquil Barrett	0	0	0	0	0	0	1	0
	Adam Gotsis	0	0	0	0	0	1	0	0
	Shelby Harris	0	0	0	0	0	1	0	0
	TOTALS	31	27	4	0	3	2	1	0

MIS. TACKLES: Bolles 2, Derby 2, Leary 2, Sanders 2, Watson 2, Charles 1, Fowler 1, Garcia 1, Green 1, Paradis 1, Taylor 1, Turner 1 MIS. FUMBLE RECOVERIES: Garcia 1, Paradis 1, Siemian 1 MIS. FORCED FUMBLES: None

### TWO-POINT CONVERSION STOPS: None

DEFENSIVE TOUCHDOWNS: Talib (103-yd. INT ret. vs. Dal., 9/17) Marshall (19-yd. FUM ret. At Phi., 11/5) BLOCKED PUNTS: Barrett (vs. Cin., 11/19) BLOCKED KICKS: S. Harris (BFG vs. LAC, 9/11), Gotsis (BFG vs. NYG, 10/17)

							BRONCO	S 2017 G	AME-BY-	GAME PA	RTICIPA	TION										
	~	Ę.		÷	5)	6	(		12)	(6	(9	•	()	6	(4)	11)						
	vs. LAC (9/11)	Dal. (9/17)	at Buf. (9/24)	0ak. (10/1)	vs. NYG (10/15)	at LAC (10/22)	at K.C. (10/30)	at Phi. (11/5)	vs. N.E. (11/12)	vs. Cin. (11/19)	at Oak. (11/26)	at Mia. (12/3)	vs. NYJ (12/10)	at Ind. (12/14)	at Was. (12/24)	K.C. (12/31)						
	s. LAC	vs. Dal.	t Buf.	vs. Oak	s. NYG	t LAC	t K.C.	t Phi.	s. N.E	s. Cin.	t Oak.	t Mia.	ς. NγJ	t Ind.	t Was.	vs. K.C					DNP	. INA
Anderson, C.J.	RB	RB	RB	RB	RB	RB	RB	RB	RB	RB	а	a	>	a	а	>	<b>م</b> 10	-	∽ 10	-	0	- 0
Anderson, Zaire Barbre, Allen	P P	P P	P P	P P	P P	P RT	ILB P	ILB P	P RT	P RT							10 10	-	2	-	-	- 0 - 0
Barrett, Shaquil	SLB	SLB	SLB	SLB	SLB	SLB	Р	Р	Р	Р							10	-	6	-	-	- 0
Bolles, Garett Booker, Devontae	LT INA	LT INA	LT INA	LT P	LT P	LT P	LT	LT P	LT P	LT P							10 7	-	10 0	-		- 0 - 3
Carter, Jamal	Р	Р	Р	Р	Р	Р	Р	Р	Р	Р							10	•	0	•		- 0
Charles, Jamaal Crick, Jared	P INA	P IR	P IR	P IR	P IR	P IR	P IR	P IR	P IR	P IR							10 0	-	0	-	-	- 0 - 1
Davis, Todd	ILB	ILB	ILB	ILB	ILB	ILB	INA	INA	ILB	ILB							8	-	8	-	<u> </u>	- 2
Day, Dillon Derby, A.J.	PS P	PS P	PS TE	PS P	PS P	DNP P	NWT P	NWT P	PS P	PS NWT							0 9	-	0	-	-	- 0 - 0
Dixon, Riley	P	Р	Р	Р	P	Р	P	P	Р	Р							10	-	0	•	<u> </u>	- 0
Doss, Lorenzo Edebali, Kasim	INA P	P P	P P	INA P	INA P	P P	INA P	INA P	INA P	INA NWT							3 9	-	0	-	•	- 7 - 0
Fowler III, Bennie	P	WR	P	P	WR	P	P	P	P	Р							10	•	2	-	-	- 0
Garcia, Max Garcia-Williams, Jerrol	LG PS	LG PS	LG PS	LG PS	LG PS	LG P	LG P	LG P	LG P	LG P							10 5	-	10 0	-	-	- 0 - 0
Gotsis, Adam	Р	DE	DE	DE	DE	DE	DE	DE	DE	Р							10	-	8	•	-	- 0
Green, Virgil Harris Jr., Chris	TE RCB	TE RCB	TE RCB	TE RCB	TE RCB	TE RCB	TE P	TE RCB	TE RCB	TE RCB							10 10	•	10 9	•	-	- 0 - 0
Harris, Shelby	DE	Р	Р	Р	Р	Р	Р	Р	Р	Р							10	-	1	-	-	- 0
Henderson, De'Angelo Heuerman, Jeff	P	P P	P	INA TE	INA P	INA TE	INA TE	INA P	INA TE	INA INA							3	-	0	-	•	- 7 - 1
Janovich, Andy	FB	Р	P	P	P	Р	Р	FB	Р	FB							10	•	3	•	-	- 0
Jarrett, Tyrique Jones, Joseph	P NWT	NWT NWT	PS NWT	PS NWT	PS NWT	PS NWT	PS NWT	PS NWT	PS INA	PS P							1	-	0	-		- 0 - 1
Kerr, Zach	INA	INA	Р	INA	INA	Р	Р	Р	Р	Р							6	-	0	-	-	- 4
Kouandjio, Cyrus Kreiter, Casey	NWT P	NWT P	NWT P	NWT P	NWT P	<u>NWT</u> P	<u>NWT</u> P	NWT P	<u>Р</u> Р	INA P							1	-	0	-	-	- 1 - 0
Langley, Brendan	Р	INA	INA	Р	Р	Р	Р	Р	Р	Р							8	-	0	•	-	- 2
Latimer, Cody Leary, Ron	P RG	P RG	P RG	INA RG	INA RG	INA RG	P RG	P RG	P RG	P RG							7 10	-	0	-	-	- 3 - 0
Lynch, Paxton	INA	INA	INA	INA	INA	INA	INA	INA	INA	DNP							0	-	0	-		- 9 - 0
Marshall, Brandon McGovern, Connor	ILB P	ILB P	ILB P	ILB P	ILB P	ILB DNP	ILB P	ILB P	ILB P	ILB P							10 9	-	10 0	-	<u> </u>	- 0 - 0
McKenzie, Isaiah	P	P	P	P	P	INA P	P	P	P	INA P							8 10	•	0	-	<u> </u>	- 2 - 0
McManus, Brandon Miller, Von	WLB	WLB	WLB	WLB	P WLB	WLB	WLB	WLB	WLB	WLB							10	-	10	-	0	- 0 - 0
Mount, Deiontrez	PS P	PS P	PS P	PS P	PS P	PS	PS	PS	PS	Р							1	-	0	-	0	- 0 - 0
Nelson, Corey Osweiler, Brock	DNP	DNP	DNP	DNP	P	IR DNP	IR DNP	IR QB	IR QB	IR QB							5 4	-	3	-	6	- 0
Paradis, Matt	C	С	С	С	С	С	С	С	С	С							10	-	10	•	0	- 0
Parks, Will Peko Sr., Domata	P NT	P NT	P NT	P NT	P NT	P NT	DB NT	P NT	P NT	P NT							10 10	•	1 10	•	-	- 0 - 0
Peko, Kyle	PS	P	INA	INA	INA	NWT	PS	PS	PS	PS							1	-	0	-	-	- 3
Ray, Shane Roby, Bradley	IR P	IR P	IR P	IR P	IR P	IR P	SLB P	SLB P	SLB P	SLB CB							4	-	4	-	-	- 0 - 0
Rubin, Ahtyba	NWT	INA	INA	P	P	NWT	NWT	NWT	NWT	NWT							2	-	0	•		- 2
Sanders, Emmanuel Sharpe, Hunter	WR PS	WR PS	WR PS	WR PS	WR PS	INA P	INA NWT	WR PS	WR PS	P PS							8	-	0	-	-	- 2 - 0
Siemian, Trevor	QB	QB	QB	QB	QB	QB	QB	DNP	DNP	INA							7	-	7	-	-	- 1
Simmons, Justin Snyder, Kevin	SS NWT	SS NWT	SS NWT	SS NWT	SS NWT	SS NWT	SS P	SS P	SS NWT	SS NWT							10 2	-	10 0	-	-	- 0 - 0
Stephenson, Donald	Р	Р	DNP	Р	INA	INA	INA	INA	INA	DNP							3	-	0	•		- 5
Stewart, Darian Talib, Aqib	FS LCB	FS LCB	FS LCB	FS LCB	FS LCB	FS LCB	FS LCB	FS LCB	FS LCB	FS LCB							10 10	-	10 10	-	-	- 0 - 0
Taylor, Jordan	INA	INA	INA	Р	Р	WR	WR	INA	INA	Р							5	-	2	-	-	- 5
Thomas, Demaryius Traylor, Austin	WR PS	WR PS	WR PS	WR PS	WR PS	WR PS	WR PS	WR PS	WR PS	WR TE							10 1	-	10 1	-		- 0 - 0
Turner, Billy	INA	INA	INA	INA	Р	IR	IR	IR	IR	IR							1	•	0	•	-	- 4
Walker, DeMarcus Watson, Menelik	P RT	P RT	P RT	P RT	P RT	P INA	INA RT	INA RT	INA IR	INA IR							6 7	-	0 7	-	-	- 4 - 1
Wilkinson, Elijah	PS	PS	PS	PS	PS	DNP	Р	Р	Р	Р							4	-	0	-	1	- 0
Wolfe, Derek	DE	DE	DE KEY: I	DE <b>R</b> -injured	DE reserve;	DE INA-ina	DE ctive; DN	DE I <b>P-</b> did no	DE t play; <b>N</b> '	DE WT-not w	ith team;	PS-prac	tice squa	ad; <b>SUS</b> -	suspende	ed	10	-	10	-	0	- 0
				,			., 20		, . <u>,</u> , .		,			,								

GAMIV </th <th></th> <th></th> <th></th> <th></th> <th>2017</th> <th>GAME-BY-G</th> <th>AME START</th> <th>ERS</th> <th></th> <th></th> <th></th> <th></th>					2017	GAME-BY-G	AME START	ERS				
Res (R1)NonsRodeBackPaulsLangMinonBrendSamenSamenC. AdamanD. AdamanDavanRes (R1)(T)NonsBackBackPaulsLangWitsonGrendSamenSamenC. AdamanPaulsRes (R1)(T)NonsBackBackPaulsLangWitsonGrendSamenSamenC. AdamanPaulsRes (R1)(T)NonsBackBackPaulsLangWitsonGrendSamenG. AdamanPaulsRes (R1)(T)NonsBackBackPaulsLangWitsonGrendTailerGamanG. AdamanPaulsRes (R1)(T)NonsBackBackPaulsLangBackGrendTailerGamanG. AdamanHamman (R1)Res (R1)(T)NonsBackBackPaulsLangBackGrendTailerGamanG. AdamanHamman (R1)Res (R1)(T)NonsBackBackPaulsLangBackBackGrendTailerGamanG. AdamanHamman (R1)Res (R1)(T)NonsBackBackPaulsLangBackBackBackHamman (R1)Hamman (R1)Res (R1)(T)NonsBackBackPaulsLangBackBackBackBackBackBackRes (R1)(T)NonsBackBackBackBackBackBackBackBackBackBackBack<	OFFENSE											
ne. bd.107.10FindsBellsGardaParalsLaryWatsonGenenSandersSandersC. AdnersonGenerity (110)Re. bd. (102)TormanBellsGardaParalsLaryWatsonGenenSandersSandersC. AdnersonDerby (T)Re. bd. (102)TormanBellsGardaParalsLaryWatsonGenenSandersSandersC. AdnersonDerby (T)Rel (102)TormanBellsGardaParalsLaryWatsonGenenToresSandersC. AdnersonDerby (T)Rel (102)TormanBellsGardaParalsLaryWatsonGreenToresSandersC. AdnersonDerby (T)Rel (102)TormanBellsGardaParalsLaryWatsonGreenToresSandersC. AdnersonDerby (T)Rel (102)TormanBellsGardaParalsLaryWatsonGreenToresDerby (T)Derby (T)Derby (T)Rel (102)TormanBellsGardaParalsLaryWatsonGreenToresDerby (T)Derby (	GAME	WR	LT	LG	C	RG	RT	TE	WR	QB	RB	FB (Other)
alia (a)20monsfieldsfieldsmonsfieldmonsfieldsmonsfieldsfieldsmonsfieldsfieldsmonsfieldsfieldsmonsfieldsfieldsmonsfieldsfieldsmonsmonsfieldsmonsfieldsmons <td>vs. LAC (9/11)</td> <td>Thomas</td> <td>Bolles</td> <td>Garcia</td> <td>Paradis</td> <td>Leary</td> <td>Watson</td> <td>Green</td> <td>Sanders</td> <td>Siemian</td> <td>C. Anderson</td> <td>Janovich</td>	vs. LAC (9/11)	Thomas	Bolles	Garcia	Paradis	Leary	Watson	Green	Sanders	Siemian	C. Anderson	Janovich
n. back (10)FindmaBoleaBarlaParadaLanyMathanGreenSardersSardersC. AdversonHouring (1)Na Yi (10)TomaaBoleaBarlaParadaLanyMatsanGreenSardersSardersC. AdversonPorder (1)Na Ka (10)TomaaBoleaGarcaParadaLanyMatsanGreenToporSardersC. Adverson	vs. Dal (9/17)	Thomas	Bolles	Garcia	Paradis	Leary	Watson	Green	Sanders	Siemian	C. Anderson	Fowler III (WR)
Key WG 10075ThomasBolesGarcaParadisLanyWatsonBreenSindersSienineC. AndersonPowerTan (Tr)at LG (1022)ThomasBolesGarcaParadisLanyWatsonGreenTylorSienineC. AndersonHeaurman (Tr)at LG (1022)ThomasBolesGarcaParadisLanyWatsonGreenTylorSienineC. AndersonHeaurman (Tr)at NG, (1108)ThomasBolesGarcaParadisLanyWatsonGreenSindersOwnlerC. AndersonHeaurman (Tr)at NG, (1107)ThomasBolesGarcaParadisLanyBabreGreenTajorSindersOwnlerC. AndersonHeaurman (Tr)at GarcaParadisLanyBabreGreenTajorSindersOwnlerC. AndersonHonorichat GarciaParadisLanyBabreGreenTajorSindersOwnlerC. AndersonHonorichat GarciaParadisLanyBabreGreenTajorSindersC. AndersonHonorichat Mar. (1224)FirstFirstFirstFirstFirstFirstFirstFirstFirstat Mar. (1236)First<	at Buf. (9/24)	Thomas	Bolles	Garcia	Paradis	Leary	Watson	Green	Sanders	Siemian	C. Anderson	Derby (TE)
All QC 1022 All C 1023 All C 1033BarbaBarbaBarbaGreenTupferSumianC. AndersonHugerman (Te)All C 1033 All C 1033ToomasBolesGardaParadisLeavyWatsonGreenTaylorSomelarC. AndersonHugerman (Te)All R 1. (15)ToomasBolesGardaParadisLeavyWatsonGreenSomelarDowelarC. AndersonHomerman (Te)Mark L 11/12ToomasBolesGardaParadisLeavyBarbaGreenTaylor (T)DowelarC. AndersonHomerman (Te)Mark L 11/12ToomasBolesGardaParadisLeavyBarbaGreenTaylor (T)DowelarC. AndersonHomerman (Te)at GardaFaradisLeavyBarbaGreenTaylor (T)DowelarC. AndersonHomerman (Te)at GardaFaradisGardaParadisLeavyBarbaGreenTaylor (T)DowelarC. AndersonHomerman (Te)at GardaFaradisGardaParadisLeavyBarbaBarbaGreenTaylor (T)DowelarC. AndersonHomerman (Te)at GardaFaradisSaradisGardaFaradisMarcMarcHardisDowsTaylor (T)DowelarSandersoSaradisat GardaFaradisSaradisMarcMarcMarcMarcMarcSaradisSaradisSaradisSaradisSaradisSaradisSaradisSaradis </td <td>vs. Oak. (10/1)</td> <td>Thomas</td> <td>Bolles</td> <td>Garcia</td> <td>Paradis</td> <td>Leary</td> <td>Watson</td> <td>Green</td> <td>Sanders</td> <td>Siemian</td> <td>C. Anderson</td> <td>Heuerman (TE)</td>	vs. Oak. (10/1)	Thomas	Bolles	Garcia	Paradis	Leary	Watson	Green	Sanders	Siemian	C. Anderson	Heuerman (TE)
Ar. C. (10.00) an PonnasBolesBoroa BoroaPandisLenyWatsonGreenTupforSteminC. AndersonHeuernan (Te)an Pin, (11)5)ThomasBolesGarciaPandisLenyWatsonGreenSandersOswellerC. AndersonHeuernan (Te)ar, N.E. (11/12)ThomasBolesGarciaPandisLenyBahrGreenSandersOswellerC. AndersonHeuernan (Te)sk, Cin (11/19)ThomasBolesGarciaPandisLenyBahrGreenTrajfor (Tt)OswellerC. AndersonHeuernan (Te)sk, Cin (11/19)ThomasBolesGarciaPandisLenyBahrGreenTrajfor (Tt)OswellerC. AndersonHeuernan (Te)sk, Cin (12/10)FileFileFileFileFileFileFileFileFilesk, Cin (11/19)ThomasBolesSanderPandisEaryBahrBahrGreenTrajfor (Tt)OswellerC. AndersonJanovichsk, Cin (11/19)FileFileFileFileFileFileFileFileFileFilesk, Cin (11/19)WolfePelo Sr.SanderMilerMarhallDavisTableC. Harris Jr.SimonosStewartsk, Cin (11/19)WolfePelo Sr.GatisBarritMilerMarhallDavisTableC. Harris Jr.SimonosStewartsk, Cin (11/19)WolfePelo Sr. </td <td>vs. NYG (10/15)</td> <td>Thomas</td> <td>Bolles</td> <td>Garcia</td> <td>Paradis</td> <td>Leary</td> <td>Watson</td> <td>Green</td> <td>Sanders</td> <td>Siemian</td> <td>C. Anderson</td> <td>Fowler III (WR)</td>	vs. NYG (10/15)	Thomas	Bolles	Garcia	Paradis	Leary	Watson	Green	Sanders	Siemian	C. Anderson	Fowler III (WR)
at Nei (117)TomasBellesGarciaParalsLanyWatsonGreenSandersOwneilerC. AndersonHauerman (Tr)Na Nei (117)TomasBolesGarciaParalsLanyBahesGreenTaylor (Te)OwneilerC. AndersonHeuerman (Te)Na GlasBolesBarciaParalsLanyBahesGreenTaylor (Te)OwneilerC. AndersonJanovchNa GlasHainesBalesGarciaParalsLanyBahesGreenTaylor (Te)OwneilerC. AndersonJanovchNa GlasSandesBalesSarciaParalsLanyBahesGreenTaylor (Te)OwneilerC. AndersonJanovchNa Mitri (127)SarciaSarciaSarciaSarciaSarciaSarciaSarciaSarciaSarciaSarciaNa Mitri (128)SarciaSarciaSarciaSarciaSarciaSarciaSarciaSarciaSarciaSarciaSarcia (128)Sarcia<	at LAC (10/22)	Thomas	Bolles	Garcia	Paradis	Leary	Barbre	Green	Taylor	Siemian	C. Anderson	Heuerman (TE)
K.K. (11/17)ThomasBoliesGarciaParadisLaryBarberGreenSandersDowellerC. AndersonHeterman (Th)No. (11/19)ThomasBoliesGarciaParadisLaryBarberGreenTraylor (TE)DowellerC. AndersonJanovichat Obs. (11/29)SarciaParadisLaryBarberGreenTraylor (TE)DowellerC. AndersonJanovichat Mic. (12/20)SarciaSarciaParadisLaryBarberGreenTraylor (TE)DowellerC. AndersonJanovichat Mic. (12/20)SarciaSarciaSarciaSarciaSarciaSarciaSarciaSarciaSarciaSarciaat Mars. (12/20)SarciaSarciaSarciaSarciaMilerHarsSarciaSarciaSarciaSarciaat Mars. (12/20)SarciaSarciaSarciaBartetMilerMarshallDavisTaibC. Harris Jr.SimonsShewartat Mar. (12/11)WolfePeko Sr.GotisBarrettMillerMarshallDavisTaibC. Harris Jr.SimonsShewartat Mar. (12/11)WolfePeko Sr.GotisBarrettMillerMarshallDavisTaibC. Harris Jr.SimonsShewartat Mar. (12/12)WolfePeko Sr.GotisBarrettMillerMarshallDavisTaibC. Harris Jr.SimonsShewartat Mar. (10/20)WolfePeko Sr.	at K.C. (10/30)	Thomas	Bolles	Garcia	Paradis	Leary	Watson	Green	Taylor	Siemian	C. Anderson	Heuerman (TE)
Kr. Din, Hur, Mark         Balles         Garda         Paralis         Laav         Bahre         Green         Traylor (TE)         Osweller         C. Anderson         Jamovich           at Uak. (11/20)	at Phi. (11/5)	Thomas	Bolles	Garcia	Paradis	Leary	Watson	Green	Sanders	Osweiler	C. Anderson	Janovich
at Nai, 1/2,0         ys. N/2 (1270)         at Nai, 1/2,20         bit, 1/2,20	vs. N.E. (11/12)	Thomas	Bolles	Garcia	Paradis	Leary	Barbre	Green	Sanders	Osweiler	C. Anderson	Heuerman (TE)
a bis and a bis an	vs. Cin. (11/19)	Thomas	Bolles	Garcia	Paradis	Leary	Barbre	Green	Traylor (TE)	Osweiler	C. Anderson	Janovich
Ku, Yu, Yu, Yu, Yu, Yu, Yu, Yu, Yu, Yu, Y	at Oak. (11/26)											
in tier (174) a Wae, (127) be K. K. (120) be K. K. (120)	at Mia. (12/3)											
A NAR A SAR A	vs. NYJ (12/10)											
As	at Ind. (12/14)											
DEFENSE GAME Le M T pelo Sr. S Harrison Baretto Millero Marshallo Davison Talbon C. Harris Jr. S Minnono Stevart Misc Dal (M17) Wolfen Pelo Sr. Gotison Barretto Millero Marshallo Davison Talbon C. Harris Jr. S Minnono Stevart at Bar. (M24) Wolfen Pelo Sr. Gotison Barretto Millero Marshallo Davison Talbon C. Harris Jr. S Minnono Stevart at Bar. (M24) Wolfen Pelo Sr. Gotison Barretto Millero Marshallo Davison Talbon C. Harris Jr. S Minnono Stevart at Bar. (M24) Wolfen Pelo Sr. Gotison Barretto Millero Marshallo Davison Talbon C. Harris Jr. S Minnono Stevart at LAC (M17) Wolfen Pelo Sr. Gotison Barretto Millero Marshallo Davison Talbon C. Harris Jr. S Minnono Stevart at LAC (M27) Wolfen Pelo Sr. Gotison Barretto Millero Marshallo Davison Talbon C. Harris Jr. S Minnono Stevart at LAC (M27) Wolfen Pelo Sr. Gotison Barretto Millero Marshallo Davison Talbon C. Harris Jr. S Minnono Stevart at LAC (M27) Wolfen Pelo Sr. Gotison Raven Millero Marshallo Davison Talbon Parks (DB) Simonos Stevart at LAC (M27) Wolfen Pelo Sr. Gotison Raven Millero Marshallo Davison Talbon Parks (DB) Simonos Stevart at Naves. Na (M17) Wolfen Pelo Sr. Roby (CB) Raven Millero Marshallo Davison Talbon Harris Jr. Simonos Stevart at Mars. Lat' (M27) Wolfen Pelo Sr. Roby (CB) Raven Millero Marshallo Davison Talbon Harris Jr. Simonos Stevart at Mars. Lat' (M27) Simonos Stevart Simonos Stevart at Mars. Lat' (M27) Simonos Stevart Simonos Stevart at Mars. Lat' (M27) Simonos Stevart Simonos Stevart Simonos Stevart at Mars. Lat' (M27) Simonos Stevart Simonos Simonos Stevart Simonos Stevart Simonos Simonos Simonos Simonos Si	at Was. (12/24)											
AMEIENTDESLBVLBIBIBIBPAPASLBSLBNS.LG (91)MisicaPAGNSi ArrisoSi ArrisoBardiMilanMarkatDavisoTailonSi ArrisoSi ArSi ArrisoSi Arriso </th <th>vs. K.C. (12/31)</th> <th></th>	vs. K.C. (12/31)											
ws. LAC (9/1)WolfePeko Sr.S. HarrisBarrettMillerMarshallDavisTalibC. Harris Jr.SimonsStewartws. Dal (9/17)WolfePeko Sr.GotsisBarrettMillerMarshallDavisTalibC. Harris Jr.SimonsStewartat BU. (9/24)WolfePeko Sr.GotsisBarrettMillerMarshallDavisTalibC. Harris Jr.SimonsStewartvs. Oak. (10/1)WolfePeko Sr.GotsisBarrettMillerMarshallDavisTalibC. Harris Jr.SimonsStewartvs. NG (10/22)WolfePeko Sr.GotsisBarrettMillerMarshallDavisTalibC. Harris Jr.SimonsStewartat LAC (10/22)WolfePeko Sr.GotsisBarrettMillerMarshallDavisTalibC. Harris Jr.SimonsStewartat LAC (10/22)WolfePeko Sr.GotsisBarrettMillerMarshallDavisTalibC. Harris Jr.SimonsStewartat LAC (10/22)WolfePeko Sr.GotsisRayMillerMarshallDavisTalibC. Harris Jr.SimonsStewartat LAC (10/23)WolfePeko Sr.GotsisRayMillerMarshallDavisTalibHarris Jr.SimonsStewartat LAC (10/24)WolfePeko Sr.GotsisRayMillerMarshallDavisTalibHarris Jr.SimonsS	DEFENSE											
ws. Dai (9/17)WolfePeko Sr.GotsisBarrettMillerMarshallDavisTalibC. Harris Jr.SimmonsStewartat Buf. (9/24)WolfePeko Sr.GotsisBarrettMillerMarshallDavisTalibC. Harris Jr.SimmonsStewartws. Oak. (10/1)WolfePeko Sr.GotsisBarrettMillerMarshallDavisTalibC. Harris Jr.SimmonsStewartws. NYG (10/15)WolfePeko Sr.GotsisBarrettMillerMarshallDavisTalibC. Harris Jr.SimmonsStewartat LAC (10/22)WolfePeko Sr.GotsisBarrettMillerMarshallDavisTalibC. Harris Jr.SimmonsStewartat LAC (10/22)WolfePeko Sr.GotsisBarrettMillerMarshallDavisTalibC. Harris Jr.SimmonsStewartat LAC (10/20)WolfePeko Sr.GotsisBarrettMillerMarshallDavisTalibC. Harris Jr.SimmonsStewartat K.C. (10/30)WolfePeko Sr.GotsisRayMillerMarshallDavisTalibParks (DB)SimmonsStewartsis. N.E. (11/12)WolfePeko Sr.GotsisRayMillerMarshallDavisTalibHarris Jr.SimmonsStewartsis. N.E. (11/20)WolfePeko Sr.Roby (CB)RayMillerMarshallDavisTalibHarris Jr.	GAME	LE	NT	DE	SLB	WLB	ILB	ILB	LCB	RCB	SS	FS
at Buf. (9/24)WolfePeko Sr.GotsisBarrettMillerMarshallDavisTaiboC. Harris Jr.SimmonsStewartvs. OG (10/15)WolfePeko Sr.GotsisBarrettMillerMarshallDavisTaiboC. Harris Jr.SimmonsStewartvs. NG (10/15)WolfePeko Sr.GotsisBarrettMillerMarshallDavisTaiboC. Harris Jr.SimmonsStewartat LAC (10/22)WolfePeko Sr.GotsisRayMillerMarshallDavisTaiboC. Harris Jr.SimmonsStewartat C. (11/25)WolfePeko Sr.GotsisRayMillerMarshallDavisTaiboHarris Jr.SimmonsStewartvs. NE. (11/25)WolfePeko Sr.Roby (CB)RayMillerMarshallDavisTaiboHarris Jr.SimmonsStewartvs. NE. (11/25)WolfePeko Sr.Roby (CB)RayMillerMarshallDavisTaiboHarris Jr.Simmons </td <td>vs. LAC (9/11)</td> <td>Wolfe</td> <td>Peko Sr.</td> <td>S. Harris</td> <td>Barrett</td> <td>Miller</td> <td>Marshall</td> <td>Davis</td> <td>Talib</td> <td>C. Harris Jr.</td> <td>Simmons</td> <td>Stewart</td>	vs. LAC (9/11)	Wolfe	Peko Sr.	S. Harris	Barrett	Miller	Marshall	Davis	Talib	C. Harris Jr.	Simmons	Stewart
Ws. Oak. (10/1)WolfePeko Sr.GotsisBarrettMillerMarshallDavisTalibC. Harris Jr.SimmonsStewartws. NYG (10/15)WolfePeko Sr.GotsisBarrettMillerMarshallDavisTalibC. Harris Jr.SimmonsStewartat LAC (10/22)WolfePeko Sr.GotsisBarrettMillerMarshallDavisTalibC. Harris Jr.SimmonsStewartat LAC (10/20)WolfePeko Sr.GotsisBarrettMillerMarshallDavisTalibC. Harris Jr.SimmonsStewartat LAC (10/20)WolfePeko Sr.GotsisBarrettMillerMarshallDavisTalibC. Harris Jr.SimmonsStewartat LAC (10/20)WolfePeko Sr.GotsisBarrettMillerMarshallDavisTalibParks (DB)SimmonsStewartat N. E. (11/12)WolfePeko Sr.GotsisRayMillerMarshallDavisTalibHarris Jr.SimmonsStewartws. N.E. (11/12)WolfePeko Sr.GotsisRayMillerMarshallDavisTalibHarris Jr.SimmonsStewartws. N.E. (11/14)WolfePeko Sr.Roby (CB)RayMillerMarshallDavisTalibHarris Jr.SimmonsStewartws. N.E. (11/14)WolfePeko Sr.Roby (CB)RayMillerMarshallDavisTalibHarris Jr.Simmon	vs. Dal (9/17)	Wolfe	Peko Sr.	Gotsis	Barrett	Miller	Marshall	Davis	Talib	C. Harris Jr.	Simmons	Stewart
ws. NG (10/15)WolfePeko Sr.GotsisBarrettMillerMarshallDavisTalibC. Harris Jr.SimmonsStewartat LAC (10/22)WolfePeko Sr.GotsisBarrettMillerMarshallDavisTalibC. Harris Jr.SimmonsStewartat K.C. (10/30)WolfePeko Sr.GotsisRayMillerMarshallZ. AndersonTalibC. Harris Jr.SimmonsStewartat Pi. (11/5)WolfePeko Sr.GotsisRayMillerMarshallZ. AndersonTalibHarris Jr.SimmonsStewartvs. N.E. (11/12)WolfePeko Sr.GotsisRayMillerMarshallDavisTalibHarris Jr.SimmonsStewartvs. S. Cin. (11/19)WolfePeko Sr.GotsisRayMillerMarshallDavisTalibHarris Jr.SimmonsStewartvs. Cin. (11/19)WolfePeko Sr.Roby (CB)RayMillerMarshallDavisTalibHarris Jr.SimmonsStewartvs. NYJ (12/10)WolfePeko Sr.Roby (CB)RayMillerMarshallDavisTalibHarris Jr.SimmonsStewartvs. NYJ (12/10)StevartPeko Sr.Roby (CB)RayNillerHarshallDavisTalibHarris Jr.SimmonsStewartvs. NYJ (12/10)StevartStevartStevartStevartStevartStevartStevartvs. NY (12/14)St	at Buf. (9/24)	Wolfe	Peko Sr.	Gotsis	Barrett	Miller	Marshall	Davis	Talib	C. Harris Jr.	Simmons	Stewart
At LAC (10/22)WolfePeko Sr.GotsisBarrettMillerMarshallDavisTalibC. Harris Jr.SimmonsStewartat K.C. (10/30)WolfePeko Sr.GotsisRayMillerMarshallZ. AndersonTalibParks (DB)SimmonsStewartat Phi. (11/5)WolfePeko Sr.GotsisRayMillerMarshallZ. AndersonTalibHarris Jr.SimmonsStewartvs. N.E. (11/12)WolfePeko Sr.GotsisRayMillerMarshallDavisTalibHarris Jr.SimmonsStewartvs. Cin. (11/19)WolfePeko Sr.Roby (CB)RayMillerMarshallDavisTalibHarris Jr.SimmonsStewartat Oak. (11/26)WolfePeko Sr.Roby (CB)RayMillerMarshallDavisTalibHarris Jr.SimmonsStewartat Mia. (12/3)WolfePeko Sr.Roby (CB)RayMillerHarshallDavisTalibHarris Jr.SimmonsStewartst. NYJ (12/10)StewartStewartStewartStewartStewartStewartStewartStewartat Ind. (12/14)StewartStewartStewartStewartStewartStewartStewart	vs. Oak. (10/1)	Wolfe	Peko Sr.	Gotsis	Barrett	Miller	Marshall	Davis	Talib	C. Harris Jr.	Simmons	Stewart
At K.C. (10/30)WolfePeko Sr.GotsisRayMillerMarshallZ. AndersonTalibParks (DB)SimmonsStewartat Phi. (11/5)WolfePeko Sr.GotsisRayMillerMarshallZ. AndersonTalibHarris Jr.SimmonsStewartvs. N.E. (11/12)WolfePeko Sr.GotsisRayMillerMarshallDavisTalibHarris Jr.SimmonsStewartvs. N.E. (11/12)WolfePeko Sr.GotsisRayMillerMarshallDavisTalibHarris Jr.SimmonsStewartvs. Cin. (11/19)WolfePeko Sr.Roby (CB)RayMillerMarshallDavisTalibHarris Jr.SimmonsStewartat Oak. (11/26)Vs. N.Y. (12/10)Vs. N.Y. (12/10)Vs. N.Y. (12/14)Vs. N.Y. (12/14)Vs. N.Y. (12/14)Vs. N.Y. (12/14)Vs. N.Y. (12/14)Vs. N.Y. (12/14)	vs. NYG (10/15)	Wolfe	Peko Sr.	Gotsis	Barrett	Miller	Marshall	Davis	Talib	C. Harris Jr.	Simmons	Stewart
at Phi. (11/5)WolfePeko Sr.GotsisRayMillerMarshallZ. AndersonTalibHarris Jr.SimmonsStewartvs. N.E. (11/12)WolfePeko Sr.GotsisRayMillerMarshallDavisTalibHarris Jr.SimmonsStewartvs. Cin. (11/19)WolfePeko Sr.Roby (CB)RayMillerMarshallDavisTalibHarris Jr.SimmonsStewartat Oak. (11/26)at Mia. (12/3)vs. NYJ (12/10)at Ind. (12/14)	at LAC (10/22)	Wolfe	Peko Sr.	Gotsis	Barrett	Miller	Marshall	Davis	Talib	C. Harris Jr.	Simmons	Stewart
VS. N.E. (11/12) Wolfe Peko Sr. Gotsis Ray Miller Marshall Davis Talib Harris Jr. Simmons Stewart vs. Cin. (11/19) Wolfe Peko Sr. Roby (CB) Ray Miller Marshall Davis Talib Harris Jr. Simmons Stewart at Oak. (11/26) at Mia. (12/3) vs. NYJ (12/10) at Ind. (12/14)	at K.C. (10/30)	Wolfe	Peko Sr.	Gotsis	Ray	Miller	Marshall	Z. Anderson	Talib	Parks (DB)	Simmons	Stewart
vs. Cin. (11/19) Wolfe Peko Sr. Roby (CB) Ray Miller Marshall Davis Talib Harris Jr. Simmons Stewart at Oak. (11/26) at Mia. (12/3) vs. NYJ (12/10) at Ind. (12/14)	at Phi. (11/5)	Wolfe	Peko Sr.	Gotsis	Ray	Miller	Marshall	Z. Anderson	Talib	Harris Jr.	Simmons	Stewart
at Oak. (11/26) at Mia. (12/3) vs. NYJ (12/10) at Ind. (12/14)	vs. N.E. (11/12)	Wolfe	Peko Sr.		Ray	Miller	Marshall	Davis	Talib	Harris Jr.	Simmons	Stewart
at Mia. (12/3) vs. NYJ (12/10) at Ind. (12/14)	vs. Cin. (11/19)	Wolfe	Peko Sr.	Roby (CB)	Ray	Miller	Marshall	Davis	Talib	Harris Jr.	Simmons	Stewart
vs. NYJ (12/10) at Ind. (12/14)	at Oak. (11/26)											
at Ind. (12/14)	at Mia. (12/3)											
	vs. NYJ (12/10)											
at Was. (12/24)	at Ind. (12/14)											
	at Was. (12/24)											

### DENVER BRONCOS 2017 PLAY COUNTS

					Quarte	rbacks						
Name	Pos	G	GS	OffPI	OffPI/G	OffPI%	DefPl	DefPl/G	DefPl%	SpTmPl	SpTmPl/G	SpTmPl%
Trevor Siemian	QB	7	7	491	70.1	98.6	0	0.0	0.0	0	0.0	0.0
Brock Osweiler	QB	4	3	215	53.8	74.4	0	0.0	0.0	0	0.0	0.0
				0.((2))	Running	-	<b>D</b> (D)		D (D)//			
Name C.J. Anderson	Pos RB	<b>G</b> 10	<b>GS</b> 10	OffPI 384	OffPI/G 38.4	OffPI% 54.4	DefPl 0	DefPl/G 0.0	DefPl% 0.0	SpTmPl 0	SpTmPl/G 0.0	SpTmPl% 0.0
Devontae Booker	RB	7	0	160	22.9	34.4	0	0.0	0.0	98	14.0	47.8
Jamaal Charles	RB	10	0	160	16.0	22.7	0	0.0	0.0	0	0.0	0.0
Andy Janovich	FB	10	3	85	8.5	12.0	0	0.0	0.0	191	19.1	65.2
De'Angelo Henderson	RB	3	0	0	0.0	0.0	0	0.0	0.0	47	15.7	53.4
-					Recei	vers						
Name	Pos	G	GS	OffPI	OffPI/G	OffPI%	DefPl	DefPl/G	DefPl%	SpTmPl	SpTmPl/G	SpTmPl%
Demaryius Thomas	WR	10	10	586	58.6	83.0	0	0.0	0.0	1	0.1	0.3
Emmanuel Sanders	WR	8	7	442	55.3	77.7	0	0.0	0.0	2	0.3	0.8
Bennie Fowler III	WR	10	2	364	36.4	51.6	0	0.0	0.0	141	14.1	48.1
Virgil Green	TE	10	10	356	35.6	50.4	0	0.0	0.0	97	9.7	33.1
A.J. Derby	TE	9	1	285	31.7	45.6	0	0.0	0.0	48	5.3	18.1
Cody Latimer	WR	7	0 4	218	31.1	43.9	0 0	0.0	0.0	91	13.0	42.7
Jeff Heuerman	TE WR	9	4	181	20.1 26.0	29.0	0	0.0 0.0	0.0 0.0	26	2.9 8.4	9.8 30.0
Jordan Taylor Isaiah McKenzie	WR	5 8	2	130 83	26.0 10.4	35.8 14.8	0	0.0	0.0	42 59	8.4 7.4	30.0 24.5
Austin Traylor	TE	8 1	0	53	53.0	14.8 65.4	0	0.0	0.0	4	4.0	14.3
Hunter Sharp	WR	1	0	29	29.0	45.3	0	0.0	0.0	12	12.0	50.0
Hunter Sharp		-	Ū	25	Offensive		0	0.0	0.0	12	12.0	50.0
Name	Pos	G	GS	OffPI	OffPI/G	OffPI%	DefPl	DefPl/G	DefPl%	SpTmPl	SpTmPl/G	SpTmPl%
Matt Paradis	С	10	10	706	70.6	100.0	0	0.0	0.0	27	2.7	9.2
Garett Bolles	Т	10	10	685	68.5	97.0	0	0.0	0.0	36	3.6	12.3
Ronald Leary	G	10	10	650	65.0	92.1	0	0.0	0.0	18	1.8	6.1
Allen Barbre	G	10	3	489	48.9	69.3	0	0.0	0.0	43	4.3	14.7
Max Garcia	G	10	10	449	44.9	63.6	0	0.0	0.0	41	4.1	14.0
Menelik Watson	Т	7	7	446	63.7	89.6	0	0.0	0.0	33	4.7	15.6
Connor McGovern	G	9	0	56	6.2	8.7	0	0.0	0.0	29	3.2	10.8
Billy Turner	G	1	0	46	46.0	56.8	0	0.0	0.0	0	0.0	0.0
Donald Stephenson	Т	3	0	15	5.0	7.1	0	0.0	0.0	3	1.0	3.6
Elijah Wilkinson	Т	4	0	2	0.5	0.7	0	0.0	0.0	16	4.0	12.8
Casey Kreiter	C	10	0	0	0.0	0.0	0	0.0	0.0	89	8.9	30.4
Cyrus Kouandjio	Т	1	0	0	0.0 Defensive	0.0	0	0.0	0.0	4	4.0	13.8
					Defensive	Linemen						
Marian a	Dee	~	~	0((0)			D - (D)		D - fplo/	Con Trave DI	C. T. DI/C	C Ture DIO/
Name Derek Wolfe	Pos	<b>G</b>	<b>GS</b>	OffPI	OffPI/G	OffPI%	DefPl 457	DefPI/G	DefPl%	SpTmPl	SpTmPI/G	SpTmPl%
Derek Wolfe	DE	10	10	0	0.0	0.0	457	45.7	74.1	37	3.7	. 12.6
Derek Wolfe Domata Peko Sr.	DE NT	10 10	10 10	0 0	0.0 0.0	0.0 0.0	457 339	45.7 33.9	74.1 54.9	37 30	3.7 3.0	12.6 10.2
Derek Wolfe Domata Peko Sr. Adam Gotsis	DE NT DE	10 10 10	10 10 8	0 0 0	0.0 0.0 0.0	0.0 0.0 0.0	457 339 321	45.7 33.9 32.1	74.1 54.9 52.0	37 30 75	3.7 3.0 7.5	12.6 10.2 25.6
Derek Wolfe Domata Peko Sr.	DE NT	10 10 10 10	10 10	0 0	0.0 0.0	0.0 0.0	457 339	45.7 33.9 32.1 29.2	74.1 54.9	37 30	3.7 3.0	12.6 10.2
Derek Wolfe Domata Peko Sr. Adam Gotsis Shelby Harris	DE NT DE DE	10 10 10	10 10 8 1	0 0 0 0	0.0 0.0 0.0 0.0	0.0 0.0 0.0 0.0	457 339 321 292	45.7 33.9 32.1	74.1 54.9 52.0 47.3	37 30 75 53	3.7 3.0 7.5 5.3	12.6 10.2 25.6 18.1
Derek Wolfe Domata Peko Sr. Adam Gotsis Shelby Harris Zach Kerr	DE NT DE DE DE	10 10 10 10 6	10 10 8 1 0	0 0 0 0	0.0 0.0 0.0 0.0 0.0	0.0 0.0 0.0 0.0 0.0	457 339 321 292 73	45.7 33.9 32.1 29.2 12.2	74.1 54.9 52.0 47.3 19.3	37 30 75 53 11	3.7 3.0 7.5 5.3 1.8	12.6 10.2 25.6 18.1 6.1
Derek Wolfe Domata Peko Sr. Adam Gotsis Shelby Harris Zach Kerr DeMarcus Walker	DE NT DE DE DE DE	10 10 10 10 6 6	10 10 8 1 0 0	0 0 0 0 0	0.0 0.0 0.0 0.0 0.0 0.0	0.0 0.0 0.0 0.0 0.0 0.0	457 339 321 292 73 44	45.7 33.9 32.1 29.2 12.2 7.3	74.1 54.9 52.0 47.3 19.3 12.2	37 30 75 53 11 0	3.7 3.0 7.5 5.3 1.8 0.0	12.6 10.2 25.6 18.1 6.1 0.0
Derek Wolfe Domata Peko Sr. Adam Gotsis Shelby Harris Zach Kerr DeMarcus Walker Ahtyba Rubin	DE NT DE DE DE DE DT	10 10 10 6 6 2	10 10 8 1 0 0 0	0 0 0 0 0 0	0.0 0.0 0.0 0.0 0.0 0.0 0.0	0.0 0.0 0.0 0.0 0.0 0.0 0.0	457 339 321 292 73 44 13	45.7 33.9 32.1 29.2 12.2 7.3 6.5	74.1 54.9 52.0 47.3 19.3 12.2 12.0	37 30 75 53 11 0 4	3.7 3.0 7.5 5.3 1.8 0.0 2.0	12.6 10.2 25.6 18.1 6.1 0.0 7.1
Derek Wolfe Domata Peko Sr. Adam Gotsis Shelby Harris Zach Kerr DeMarcus Walker Ahtyba Rubin Kyle Peko	DE NT DE DE DE DT NT	10 10 10 6 6 2 1 1	10 10 8 1 0 0 0 0 0	0 0 0 0 0 0 0 0 0 0 0	0.0 0.0 0.0 0.0 0.0 0.0 0.0 0.0 0.0 0.0	0.0 0.0 0.0 0.0 0.0 0.0 0.0 0.0 0.0 ckers	457 339 321 292 73 44 13 7 3	45.7 33.9 32.1 29.2 12.2 7.3 6.5 7.0 3.0	74.1 54.9 52.0 47.3 19.3 12.2 12.0 9.9 5.1	37 30 75 53 11 0 4 1 0	3.7 3.0 7.5 5.3 1.8 0.0 2.0 1.0 0.0	12.6 10.2 25.6 18.1 6.1 0.0 7.1 3.3 0.0
Derek Wolfe Domata Peko Sr. Adam Gotsis Shelby Harris Zach Kerr DeMarcus Walker Ahtyba Rubin Kyle Peko Tyrique Jarrett Name	DE NT DE DE DE DT NT NT	10 10 10 6 2 1 1 <b>G</b>	10 10 8 1 0 0 0 0 0 0 0 6 5	0 0 0 0 0 0 0 0 0 0 0 0 0 0	0.0 0.0 0.0 0.0 0.0 0.0 0.0 0.0 Lineba OffPI/G	0.0 0.0 0.0 0.0 0.0 0.0 0.0 0.0 0.0 0.0	457 339 321 292 73 44 13 7 3 <b>DefPl</b>	45.7 33.9 32.1 29.2 12.2 7.3 6.5 7.0 3.0 <b>DefPI/G</b>	74.1 54.9 52.0 47.3 19.3 12.2 12.0 9.9 5.1 <b>DefPI%</b>	37 30 75 53 11 0 4 1 0 <b>SpTmPl</b>	3.7 3.0 7.5 5.3 1.8 0.0 2.0 1.0 0.0 SpTmPI/G	12.6 10.2 25.6 18.1 6.1 0.0 7.1 3.3 0.0 SpTmPl%
Derek Wolfe Domata Peko Sr. Adam Gotsis Shelby Harris Zach Kerr DeMarcus Walker Ahtyba Rubin Kyle Peko Tyrique Jarrett <b>Name</b> Brandon Marshall	DE NT DE DE DE DT NT NT <b>Pos</b> LB	10 10 10 6 6 2 1 1 5 6 1	10 10 8 1 0 0 0 0 0 0 0 0 0 0 0 0 0	0 0 0 0 0 0 0 0 0 0 0 0 0 0 0 0 0	0.0 0.0 0.0 0.0 0.0 0.0 0.0 0.0 Lineba OffPI/G 0.0	0.0 0.0 0.0 0.0 0.0 0.0 0.0 0.0 0.0 0.0	457 339 321 292 73 44 13 7 3 <b>DefPI</b> 565	45.7 33.9 32.1 29.2 12.2 7.3 6.5 7.0 3.0 <b>DefPI/G</b> 56.5	74.1 54.9 52.0 47.3 19.3 12.2 12.0 9.9 5.1 <b>DefPl%</b> 91.6	37 30 75 53 11 0 4 1 0 <b>SpTmPl</b> 3	3.7 3.0 7.5 5.3 1.8 0.0 2.0 1.0 0.0 <b>SpTmPI/G</b> 0.3	12.6 10.2 25.6 18.1 6.1 0.0 7.1 3.3 0.0 SpTmPl% 1.0
Derek Wolfe Domata Peko Sr. Adam Gotsis Shelby Harris Zach Kerr DeMarcus Walker Ahtyba Rubin Kyle Peko Tyrique Jarrett <b>Name</b> Brandon Marshall Von Miller	DE NT DE DE DE DT NT NT Pos LB LB	10 10 10 6 2 1 1 5 6 10 10	10 10 8 1 0 0 0 0 0 0 0 0 0 0 0 0 0 0 0	0 0 0 0 0 0 0 0 0 0 0 0 0 0 0 0 0 0 0	0.0 0.0 0.0 0.0 0.0 0.0 0.0 Lineba OffPI/G 0.0	0.0 0.0 0.0 0.0 0.0 0.0 0.0 0.0 0.0 0.0	457 339 321 292 73 44 13 7 3 <b>DefPI</b> 565 525	45.7 33.9 32.1 29.2 12.2 7.3 6.5 7.0 3.0 <b>DefPI/G</b> 56.5 52.5	74.1 54.9 52.0 47.3 19.3 12.2 12.0 9.9 5.1 <b>DefPl%</b> 91.6 85.1	37 30 75 53 11 0 4 1 0 <b>SpTmPi</b> 3 6	3.7 3.0 7.5 5.3 1.8 0.0 2.0 1.0 0.0 <b>SpTmPI/G</b> 0.3 0.6	12.6 10.2 25.6 18.1 6.1 0.0 7.1 3.3 0.0 <b>SpTmPl%</b> 1.0 2.0
Derek Wolfe Domata Peko Sr. Adam Gotsis Shelby Harris Zach Kerr DeMarcus Walker Ahtyba Rubin Kyle Peko Tyrique Jarrett <b>Name</b> Brandon Marshall Von Miller Shaquil Barrett	DE NT DE DE DE DT NT NT <b>Pos</b> LB LB LB	10 10 10 6 2 1 1 5 6 10 10 10	10 10 8 1 0 0 0 0 0 0 0 6 5	0 0 0 0 0 0 0 0 0 0 0 0 0 0 0 0 0 0 0	0.0 0.0 0.0 0.0 0.0 0.0 0.0 Lineba OffPI/G 0.0 0.0 0.0	0.0 0.0 0.0 0.0 0.0 0.0 0.0 0.0 0.0 0.0	457 339 321 292 73 44 13 7 3 <b>DefPI</b> 565 525 455	45.7 33.9 32.1 29.2 12.2 7.3 6.5 7.0 3.0 <b>DefPI/G</b> 56.5 52.5 45.5	74.1 54.9 52.0 47.3 19.3 12.2 12.0 9.9 5.1 <b>DefPl%</b> 91.6 85.1 73.7	37 30 75 53 11 0 4 1 0 <b>SpTmPi</b> 3 6 84	3.7 3.0 7.5 5.3 1.8 0.0 2.0 1.0 0.0 <b>SpTmPI/G</b> 0.3 0.6 8.4	12.6 10.2 25.6 18.1 6.1 0.0 7.1 3.3 0.0 <b>SpTmPl%</b> 1.0 2.0 28.7
Derek Wolfe Domata Peko Sr. Adam Gotsis Shelby Harris Zach Kerr DeMarcus Walker Ahtyba Rubin Kyle Peko Tyrique Jarrett <b>Name</b> Brandon Marshall Von Miller Shaquil Barrett Todd Davis	DE NT DE DE DE DT NT NT Pos LB LB LB LB	10 10 10 6 6 2 1 1 1 <b>G</b> 10 10 10 8	10 10 8 1 0 0 0 0 0 0 6 5 10 10 6 8	0 0 0 0 0 0 0 0 0 0 0 0 0 0 0 0 0 0 0	0.0 0.0 0.0 0.0 0.0 0.0 0.0 Lineba OffPI/G 0.0 0.0 0.0 0.0	0.0 0.0 0.0 0.0 0.0 0.0 0.0 0.0 0.0 0.0	457 339 321 292 73 44 13 7 3 <b>DefPl</b> 565 525 455 259	45.7 33.9 32.1 29.2 7.3 6.5 7.0 3.0 <b>DefPI/G</b> 56.5 52.5 45.5 32.4	74.1 54.9 52.0 47.3 19.3 12.2 12.0 9.9 5.1 <b>DefPl%</b> 91.6 85.1 73.7 53.3	37 30 75 53 11 0 4 1 0 <b>SpTmPl</b> 3 6 84 5	3.7 3.0 7.5 5.3 1.8 0.0 2.0 1.0 0.0 <b>SpTmPI/G</b> 0.3 0.6 8.4 0.6	12.6 10.2 25.6 18.1 6.1 0.0 7.1 3.3 0.0 <b>SpTmPl%</b> 1.0 2.0 28.7 2.2
Derek Wolfe Domata Peko Sr. Adam Gotsis Shelby Harris Zach Kerr DeMarcus Walker Ahtyba Rubin Kyle Peko Tyrique Jarrett Name Brandon Marshall Von Miller Shaquil Barrett Todd Davis Shane Ray	DE NT DE DE DT NT NT Pos LB LB LB LB LB	10 10 10 6 6 2 1 1 1 <b>G</b> 10 10 10 10 8 4	10 10 8 1 0 0 0 0 0 0 6 <b>GS</b> 10 10 6 8 4	0 0 0 0 0 0 0 0 0 0 0 0 0 0 0 0 0 0 0	0.0 0.0 0.0 0.0 0.0 0.0 0.0 0.0 Lineba OffPI/G 0.0 0.0 0.0 0.0 0.0	0.0 0.0 0.0 0.0 0.0 0.0 0.0 0.0 0.0 0.0	457 339 321 292 73 44 13 7 3 <b>DefPl</b> 565 525 455 259 455 259 190	45.7 33.9 32.1 29.2 12.2 7.3 6.5 7.0 3.0 <b>DefPI/G</b> 56.5 52.5 45.5 32.4 47.5	74.1 54.9 52.0 47.3 19.3 12.2 12.0 9.9 5.1 <b>DefPl%</b> 91.6 85.1 73.7 53.3 74.2	37 30 75 53 11 0 4 1 0 <b>SpTmPl</b> 3 6 84 5 1	3.7 3.0 7.5 5.3 1.8 0.0 2.0 1.0 0.0 <b>SpTmPI/G</b> 0.3 0.6 8.4 0.6 0.3	12.6 10.2 25.6 18.1 6.1 3.3 0.0 <b>SpTmPl%</b> 1.0 2.0 28.7 2.2 0.8
Derek Wolfe Domata Peko Sr. Adam Gotsis Shelby Harris Zach Kerr DeMarcus Walker Ahtyba Rubin Kyle Peko Tyrique Jarrett <b>Name</b> Brandon Marshall Von Miller Shaquil Barrett Todd Davis Shane Ray Zaire Anderson	DE NT DE DE DE DT NT NT Pos LB LB LB LB LB LB	10 10 10 6 6 2 1 1 1 <b>G</b> 10 10 10 8 4 10	10 10 8 1 0 0 0 0 0 0 6 <b>GS</b> 10 10 6 8 4 2	0 0 0 0 0 0 0 0 0 0 0 0 0 0 0 0 0 0 0	0.0 0.0 0.0 0.0 0.0 0.0 0.0 0.0 0.0 0.0	0.0 0.0 0.0 0.0 0.0 0.0 0.0 0.0 0.0 0.0	457 339 321 292 73 44 13 7 3 <b>DefPl</b> 565 525 455 259 455 259 190 87	45.7 33.9 32.1 29.2 12.2 7.3 6.5 7.0 3.0 <b>DefPI/G</b> 56.5 52.5 45.5 32.4 47.5 8.7	74.1 54.9 52.0 47.3 19.3 12.2 12.0 9.9 5.1 <b>DefPl%</b> 91.6 85.1 73.7 53.3 74.2 14.1	37 30 75 53 11 0 4 1 0 <b>SpTmPl</b> 3 6 84 5 1 181	3.7 3.0 7.5 5.3 1.8 0.0 2.0 1.0 0.0 <b>SpTmPI/G</b> 0.3 0.6 8.4 0.6 0.3 18.1	12.6 10.2 25.6 18.1 6.1 0.0 7.1 3.3 0.0 <b>SpTmPl%</b> 1.0 2.0 28.7 2.2 0.8 61.8
Derek Wolfe Domata Peko Sr. Adam Gotsis Shelby Harris Zach Kerr DeMarcus Walker Ahtyba Rubin Kyle Peko Tyrique Jarrett <b>Name</b> Brandon Marshall Von Miller Shaquil Barrett Todd Davis Shane Ray Zaire Anderson Kasim Edebali	DE NT DE DE DE DT NT NT Pos LB LB LB LB LB LB LB LB LB	10 10 10 6 6 2 1 1 1 <b>G</b> 10 10 10 8 8 4 10 9	10 10 8 1 0 0 0 0 0 0 0 <b>GS</b> 10 10 6 8 8 4 2 0	0 0 0 0 0 0 0 0 0 0 0 0 0 0 0 0 0 0 0	0.0 0.0 0.0 0.0 0.0 0.0 0.0 0.0 0.0 0.0	0.0 0.0 0.0 0.0 0.0 0.0 0.0 0.0 0.0 0.0	457 339 321 292 73 44 13 7 3 <b>DefPl</b> 565 525 455 259 190 87 55	45.7 33.9 32.1 29.2 12.2 7.3 6.5 7.0 3.0 <b>DefPI/G</b> 56.5 52.5 45.5 32.4 47.5 8.7 6.1	74.1 54.9 52.0 47.3 19.3 12.2 12.0 9.9 5.1 <b>DefPI%</b> 91.6 85.1 73.7 53.3 74.2 14.1 9.8	37 30 75 53 11 0 4 1 0 <b>SpTmPI</b> 3 6 84 5 1 181 163	3.7 3.0 7.5 5.3 1.8 0.0 2.0 1.0 0.0 <b>SpTmPI/G</b> 0.3 0.6 8.4 0.6 0.3 18.1 18.1	12.6 10.2 25.6 18.1 6.1 0.0 7.1 3.3 0.0 <b>SpTmPl%</b> 1.0 2.0 28.7 2.2 0.8 61.8 61.5
Derek Wolfe Domata Peko Sr. Adam Gotsis Shelby Harris Zach Kerr DeMarcus Walker Ahtyba Rubin Kyle Peko Tyrique Jarrett <b>Name</b> Brandon Marshall Von Miller Shaquil Barrett Todd Davis Shane Ray Zaire Anderson Kasim Edebali Corey Nelson	DE NT DE DE DE DT NT NT Pos LB LB LB LB LB LB LB LB LB LB	10 10 10 6 6 2 1 1 1 <b>G</b> 10 10 10 10 8 4 10 9 5	10 10 8 1 0 0 0 0 0 0 0 0 <b>GS</b> 10 10 6 8 8 4 2 0 0 0	0 0 0 0 0 0 0 0 0 0 0 0 0 0 0 0 0 0 0	0.0 0.0 0.0 0.0 0.0 0.0 0.0 0.0 0.0 0.0	0.0 0.0 0.0 0.0 0.0 0.0 0.0 0.0 0.0 0.0	457 339 321 292 73 44 13 7 3 <b>DefPI</b> 565 525 455 259 190 87 55 44	45.7 33.9 32.1 29.2 12.2 7.3 6.5 7.0 3.0 <b>DefPI/G</b> 56.5 52.5 45.5 32.4 47.5 8.7 6.1 8.8	74.1 54.9 52.0 47.3 19.3 12.2 12.0 9.9 5.1 <b>DefPI%</b> 91.6 85.1 73.7 53.3 74.2 14.1 9.8 14.5	37 30 75 53 11 0 4 1 0 <b>SpTmPi</b> 3 6 84 5 1 181 181 163 115	3.7 3.0 7.5 5.3 1.8 0.0 2.0 1.0 0.0 <b>SpTmPI/G</b> 0.3 0.6 8.4 0.6 0.3 18.1 18.1 18.1 23.0	12.6 10.2 25.6 18.1 6.1 0.0 7.1 3.3 0.0 <b>SpTmPl%</b> 1.0 2.0 28.7 2.2 0.8 61.8 61.5 79.9
Derek Wolfe Domata Peko Sr. Adam Gotsis Shelby Harris Zach Kerr DeMarcus Walker Ahtyba Rubin Kyle Peko Tyrique Jarrett Name Brandon Marshall Von Miller Shaquil Barrett Todd Davis Shane Ray Zaire Anderson Kasim Edebali Corey Nelson Jerrol Garcia-Williams	DE NT DE DE DE DT NT NT Pos LB LB LB LB LB LB LB LB LB	10 10 10 6 6 2 1 1 1 <b>G</b> 10 10 10 8 8 4 10 9	10 10 8 1 0 0 0 0 0 0 0 <b>GS</b> 10 10 6 8 8 4 2 0	0 0 0 0 0 0 0 0 0 0 0 0 0 0 0 0 0 0 0	0.0 0.0 0.0 0.0 0.0 0.0 0.0 0.0 0.0 0.0	0.0 0.0 0.0 0.0 0.0 0.0 0.0 0.0 0.0 0.0	457 339 321 292 73 44 13 7 3 <b>DefPl</b> 565 525 455 259 190 87 55	45.7 33.9 32.1 29.2 12.2 7.3 6.5 7.0 3.0 <b>DefPI/G</b> 56.5 52.5 45.5 32.4 47.5 8.7 6.1 8.8 0.0	74.1 54.9 52.0 47.3 19.3 12.2 12.0 9.9 5.1 <b>DefPI%</b> 91.6 85.1 73.7 53.3 74.2 14.1 9.8 14.5 0.0	37 30 75 53 11 0 4 1 0 <b>SpTmPI</b> 3 6 84 5 1 181 163	3.7 3.0 7.5 5.3 1.8 0.0 2.0 1.0 0.0 <b>SpTmPI/G</b> 0.3 0.6 8.4 0.6 6 8.4 0.6 0.3 18.1 18.1 18.1 18.1 23.0 15.4	12.6 10.2 25.6 18.1 6.1 0.0 7.1 3.3 0.0 <b>SpTmPl%</b> 1.0 2.0 28.7 2.2 0.8 61.8 61.5 79.9 51.7
Derek Wolfe Domata Peko Sr. Adam Gotsis Shelby Harris Zach Kerr DeMarcus Walker Ahtyba Rubin Kyle Peko Tyrique Jarrett <b>Name</b> Brandon Marshall Von Miller Shaquil Barrett Todd Davis Shane Ray Zaire Anderson Kasim Edebali Corey Nelson	DE NT DE DE DE NT NT NT LB LB LB LB LB LB LB LB LB LB LB LB LB	10 10 10 6 6 2 1 1 1 <b>G</b> 10 10 10 10 8 4 10 9 5 5	10 10 8 1 0 0 0 0 0 0 0 5 5 10 10 6 8 4 2 0 0 0 0 0	0 0 0 0 0 0 0 0 0 0 0 0 0 0 0 0 0 0 0	0.0 0.0 0.0 0.0 0.0 0.0 0.0 0.0 0.0 0.0	0.0 0.0 0.0 0.0 0.0 0.0 0.0 0.0 0.0 0.0	457 339 321 292 73 44 13 7 3 <b>DefPI</b> 565 525 455 259 190 87 55 44 0	45.7 33.9 32.1 29.2 12.2 7.3 6.5 7.0 3.0 <b>DefPI/G</b> 56.5 52.5 45.5 32.4 47.5 8.7 6.1 8.8 0.0 0.0	74.1 54.9 52.0 47.3 19.3 12.2 12.0 9.9 5.1 <b>DefPI%</b> 91.6 85.1 73.7 53.3 74.2 14.1 9.8 14.5	37 30 75 53 11 0 4 1 0 <b>SpTmPi</b> 3 6 84 5 1 181 163 115 77	3.7 3.0 7.5 5.3 1.8 0.0 2.0 1.0 0.0 <b>SpTmPI/G</b> 0.3 0.6 8.4 0.6 8.4 0.6 8.4 0.3 18.1 18.1 18.1 23.0 15.4 15.5	12.6 10.2 25.6 18.1 6.1 0.0 7.1 3.3 0.0 <b>SpTmPl%</b> 1.0 2.0 28.7 2.2 0.8 61.8 61.5 79.9 51.7 45.6
Derek Wolfe Domata Peko Sr. Adam Gotsis Shelby Harris Zach Kerr DeMarcus Walker Ahtyba Rubin Kyle Peko Tyrique Jarrett Name Brandon Marshall Von Miller Shaquil Barrett Todd Davis Shane Ray Zaire Anderson Kasim Edebali Corey Nelson Jerrol Garcia-Williams Kevin Snyder	DE NT DE DE DE NT NT NT LB LB LB LB LB LB LB LB LB LB LB LB LB	10 10 10 6 6 2 1 1 1 <b>G</b> 10 10 10 10 8 4 10 9 5 5 5 2	10 10 8 1 0 0 0 0 0 0 0 5 5 10 10 6 8 4 2 0 0 0 0 0 0 0	0 0 0 0 0 0 0 0 0 0 0 0 0 0 0 0 0 0 0	0.0 0.0 0.0 0.0 0.0 0.0 0.0 0.0 0.0 0.0	0.0 0.0 0.0 0.0 0.0 0.0 0.0 0.0 0.0 0.0	457 339 321 292 73 44 13 7 3 <b>DefPI</b> 565 525 455 259 190 87 55 44 0 0	45.7 33.9 32.1 29.2 12.2 7.3 6.5 7.0 3.0 <b>DefPI/G</b> 56.5 52.5 45.5 32.4 47.5 8.7 6.1 8.8 0.0	74.1 54.9 52.0 47.3 19.3 12.2 12.0 9.9 5.1 <b>DefPI%</b> 91.6 85.1 73.7 53.3 74.2 14.1 9.8 14.5 0.0 0.0	37 30 75 53 11 0 4 1 0 <b>SpTmPl</b> 3 6 84 5 1 181 163 115 77 31	3.7 3.0 7.5 5.3 1.8 0.0 2.0 1.0 0.0 <b>SpTmPI/G</b> 0.3 0.6 8.4 0.6 6 8.4 0.6 0.3 18.1 18.1 18.1 18.1 23.0 15.4	12.6 10.2 25.6 18.1 6.1 0.0 7.1 3.3 0.0 <b>SpTmPl%</b> 1.0 2.0 28.7 2.2 0.8 61.8 61.5 79.9 51.7
Derek Wolfe Domata Peko Sr. Adam Gotsis Shelby Harris Zach Kerr DeMarcus Walker Ahtyba Rubin Kyle Peko Tyrique Jarrett Von Miller Shaqui Barrett Todd Davis Shane Ray Zaire Anderson Kasim Edebali Corey Nelson Jerrol Garcia-Williams Kevin Snyder Joseph Jones	DE NT DE DE DT NT NT Pos LB LB LB LB LB LB LB LB LB LB LB LB LB	10 10 10 6 6 2 1 1 1 10 10 10 10 8 4 10 9 5 5 2 1	10 10 8 1 0 0 0 0 0 0 6 8 4 2 0 0 0 0 0 0 0 0 0 0 0 0	0 0 0 0 0 0 0 0 0 0 0 0 0 0 0 0 0 0 0	0.0 0.0 0.0 0.0 0.0 0.0 0.0 0.0 0.0 0.0	0.0 0.0 0.0 0.0 0.0 0.0 0.0 0.0 0.0 0.0	457 339 321 292 73 44 13 7 3 <b>DefPI</b> 565 565 565 525 455 259 190 87 55 44 0 0 0 0	45.7 33.9 32.1 29.2 12.2 7.3 6.5 7.0 3.0 <b>DefPI/G</b> 56.5 52.5 45.5 32.4 47.5 8.7 6.1 8.8 0.0 0.0 0.0	74.1 54.9 52.0 47.3 19.3 12.2 12.0 9.9 5.1 <b>DefPl%</b> 91.6 85.1 73.7 53.3 74.2 14.1 9.8 14.5 0.0 0.0 0.0	37 30 75 53 11 0 4 1 0 <b>SpTmPl</b> 3 6 84 5 1 181 163 115 77 731 24	3.7 3.0 7.5 5.3 1.8 0.0 2.0 1.0 0.0 <b>SpTmPI/G</b> 0.3 0.6 8.4 0.6 0.3 18.1 18.1 18.1 18.1 18.1 15.4 15.5 24.0	12.6 10.2 25.6 18.1 6.1 0.0 7.1 3.3 0.0 <b>SpTmPl%</b> 1.0 2.0 28.7 2.2 0.8 61.8 61.5 79.9 51.7 45.6 85.7
Derek Wolfe Domata Peko Sr. Adam Gotsis Shelby Harris Zach Kerr DeMarcus Walker Ahtyba Rubin Kyle Peko Tyrique Jarrett Von Miller Shaqui Barrett Todd Davis Shane Ray Zaire Anderson Kasim Edebali Corey Nelson Jerrol Garcia-Williams Kevin Snyder Joseph Jones	DE NT DE DE DT NT NT Pos LB LB LB LB LB LB LB LB LB LB LB LB LB	10 10 10 6 6 2 1 1 1 10 10 10 10 8 4 10 9 5 5 2 1	10 10 8 1 0 0 0 0 0 0 6 8 4 2 0 0 0 0 0 0 0 0 0 0 0 0	0 0 0 0 0 0 0 0 0 0 0 0 0 0 0 0 0 0 0	0.0 0.0 0.0 0.0 0.0 0.0 0.0 0.0 0.0 0.0	0.0 0.0 0.0 0.0 0.0 0.0 0.0 0.0 0.0 0.0	457 339 321 292 73 44 13 7 3 <b>DefPI</b> 565 565 565 525 455 259 190 87 55 44 0 0 0 0	45.7 33.9 32.1 29.2 12.2 7.3 6.5 7.0 3.0 <b>DefPI/G</b> 56.5 52.5 45.5 32.4 47.5 8.7 6.1 8.8 0.0 0.0 0.0	74.1 54.9 52.0 47.3 19.3 12.2 12.0 9.9 5.1 <b>DefPl%</b> 91.6 85.1 73.7 53.3 74.2 14.1 9.8 14.5 0.0 0.0 0.0	37 30 75 53 11 0 4 1 0 <b>SpTmPl</b> 3 6 84 5 1 181 163 115 77 731 24	3.7 3.0 7.5 5.3 1.8 0.0 2.0 1.0 0.0 <b>SpTmPI/G</b> 0.3 0.6 8.4 0.6 0.3 18.1 18.1 18.1 18.1 18.1 15.4 15.5 24.0	12.6 10.2 25.6 18.1 6.1 0.0 7.1 3.3 0.0 <b>SpTmPl%</b> 1.0 2.0 28.7 2.2 0.8 61.8 61.5 79.9 51.7 45.6 85.7
Derek Wolfe Domata Peko Sr. Adam Gotsis Shelby Harris Zach Kerr DeMarcus Walker Ahtyba Rubin Kyle Peko Tyrique Jarrett <b>Name</b> Brandon Marshall Von Miller Shaquil Barrett Todd Davis Shane Ray Zaire Anderson Kasim Edebali Corey Nelson Jerrol Garcia-Williams Kevin Snyder Joseph Jones Deiontrez Mount	DE NT DE DE DT NT NT Pos LB LB LB LB LB LB LB LB LB LB LB LB LB	10 10 10 6 6 2 1 1 1 6 6 2 1 1 1 0 8 4 10 9 5 5 2 1 1	10 10 8 1 0 0 0 0 0 0 0 5 5 10 10 6 8 4 2 0 0 0 0 0 0 0 0 0 0 0 0 0 0 0 0 0 0	0 0 0 0 0 0 0 0 0 0 0 0 0 0 0 0 0 0 0	0.0 0.0 0.0 0.0 0.0 0.0 0.0 0.0 0.0 0.0	0.0 0.0 0.0 0.0 0.0 0.0 0.0 0.0 0.0 0.0	457 339 321 292 73 44 13 7 3 <b>DefPI</b> 565 525 455 259 190 87 55 44 0 0 0 0 0 0	45.7 33.9 32.1 29.2 12.2 7.3 6.5 7.0 3.0 <b>DefPI/G</b> 56.5 52.5 45.5 32.4 47.5 8.7 6.1 8.8 0.0 0.0 0.0	74.1 54.9 52.0 47.3 19.3 12.2 12.0 9.9 5.1 <b>DefPl%</b> 91.6 85.1 73.7 53.3 74.2 14.1 9.8 14.5 0.0 0.0 0.0	37 30 75 53 11 0 4 1 0 <b>SpTmPl</b> 3 6 84 5 1 181 163 115 77 31 24 18	3.7 3.0 7.5 5.3 1.8 0.0 2.0 1.0 0.0 <b>SpTmPI/G</b> 0.3 0.6 8.4 0.6 0.3 18.1 18.1 18.1 23.0 15.4 5.5 24.0 18.0	12.6 10.2 25.6 18.1 6.1 0.0 7.1 3.3 0.0 <b>SpTmPI%</b> 1.0 2.0 28.7 2.2 0.8 61.8 61.5 79.9 51.7 45.6 85.7 64.3
Derek Wolfe Domata Peko Sr. Adam Gotsis Shelby Harris Zach Kerr DeMarcus Walker Ahtyba Rubin Kyle Peko Tyrique Jarrett <b>Name</b> Brandon Marshall Von Miller Shaquil Barrett Todd Davis Shane Ray Zaire Anderson Kasim Edebali Corey Nelson Jerrol Garcia-Williams Kevin Snyder Joseph Jones Deiontrez Mount <b>Name</b> Justin Simmons Aqib Talib	DE NT DE DE DT NT NT Pos LB LB LB LB LB LB LB LB LB LB LB LB LB	10 10 10 6 6 2 1 1 1 <b>G</b> 10 10 10 10 8 4 10 9 5 5 2 1 1 1 <b>G</b> 10 10 10 10 10 10 10 10 10 10 10 10 10	10 10 8 1 0 0 0 0 0 0 0 6 8 4 2 0 0 0 0 0 0 0 0 0 0 0 0 0	0 0 0 0 0 0 0 0 0 0 0 0 0 0 0 0 0 0 0	0.0 0.0 0.0 0.0 0.0 0.0 0.0 0.0 0.0 0.0	0.0 0.0 0.0 0.0 0.0 0.0 0.0 0.0 0.0 0.0	457 339 321 292 73 44 13 7 3 <b>DefPI</b> 565 525 455 259 190 87 55 44 0 0 0 0 0 0 0 0 0 0 0 0 0 0 0 0 0	45.7 33.9 32.1 29.2 12.2 7.3 6.5 7.0 3.0 <b>DefPI/G</b> 56.5 52.5 45.5 32.4 47.5 8.7 6.1 8.8 0.0 0.0 0.0 0.0 0.0 <b>DefPI/G</b> 60.5 56.9	74.1 54.9 52.0 47.3 19.3 12.2 12.0 9.9 5.1 <b>DefPI%</b> 91.6 85.1 73.7 53.3 74.2 14.1 9.8 14.5 0.0 0.0 0.0 0.0 0.0 0.0 <b>DefPI%</b> 98.1 92.2	37 30 75 53 11 0 4 1 0 <b>SpTmPi</b> 3 6 84 5 1 181 163 115 77 31 24 18 <b>SpTmPi</b> 119 28	3.7 3.0 7.5 5.3 1.8 0.0 2.0 1.0 0.0 <b>SpTmPI/G</b> 0.3 0.6 8.4 0.6 0.3 18.1 18.1 18.1 23.0 15.4 15.5 24.0 18.0 <b>SpTmPI/G</b> 11.9 2.8	12.6 10.2 25.6 18.1 6.1 0.0 7.1 3.3 0.0 <b>SpTmPl%</b> 1.0 2.0 0.8 61.8 61.5 79.9 51.7 45.6 85.7 64.3 <b>SpTmPl%</b> 40.6 9.6
Derek Wolfe Domata Peko Sr. Adam Gotsis Shelby Harris Zach Kerr DeMarcus Walker Ahtyba Rubin Kyle Peko Tyrique Jarrett Name Brandon Marshall Von Miller Shaquil Barrett Todd Davis Shane Ray Zaire Anderson Kasim Edebali Corey Nelson Jerrol Garcia-Williams Kevin Snyder Joseph Jones Deiontrez Mount Name Justin Simmons Aqib Talib Darian Stewart	DE NT DE DE DT NT NT <b>Pos</b> LB LB LB LB LB LB LB LB LB LB LB LB LB	10 10 10 6 6 2 1 1 1 1 <b>G</b> 10 10 10 8 4 10 9 5 5 2 1 1 1 <b>G</b> 10 10 10 10 8 4 10 10 10 10 10 10 10 10 10 10 10 10 10	10 10 8 1 0 0 0 0 0 6 8 4 2 0 0 0 0 0 0 0 0 0 0 0 0 0 0 0 0 0 0	0 0 0 0 0 0 0 0 0 0 0 0 0 0 0 0 0 0 0	0.0 0.0 0.0 0.0 0.0 0.0 0.0 0.0 0.0 0.0	0.0 0.0 0.0 0.0 0.0 0.0 0.0 0.0 0.0 0.0	457 339 321 292 73 44 13 7 3 <b>DefPI</b> 565 525 455 259 190 87 55 44 0 0 0 0 0 0 0 0 0 0 0 0 0 0 0 0 0	45.7 33.9 32.1 29.2 7.3 6.5 7.0 3.0 <b>DefPI/G</b> 56.5 52.5 45.5 32.4 47.5 8.7 6.1 8.8 0.0 0.0 0.0 0.0 0.0 0.0 0.0 0.0 0.0	74.1 54.9 52.0 47.3 19.3 12.2 12.0 9.9 5.1 <b>DefPI%</b> 91.6 85.1 73.7 53.3 74.2 14.1 9.8 14.5 0.0 0.0 0.0 0.0 0.0 0.0 <b>DefPI%</b> 98.1 92.2 92.2	37 30 75 53 11 0 4 1 0 <b>SpTmPl</b> 3 6 84 5 1 181 163 115 77 31 24 18 <b>SpTmPl</b> 119 28 5	3.7 3.0 7.5 5.3 1.8 0.0 2.0 1.0 0.0 <b>SpTmPI/G</b> 0.3 0.6 8.4 0.6 0.3 18.1 18.1 18.1 18.1 18.1 15.4 15.5 24.0 15.4 15.5 24.0 18.0 <b>SpTmPI/G</b> 11.9 2.8 0.5	12.6 10.2 25.6 18.1 6.1 0.0 7.1 3.3 0.0 <b>SpTmPl%</b> 1.0 2.0 28.7 2.2 0.8 61.8 61.5 79.9 51.7 45.6 85.7 64.3 <b>SpTmPl%</b> 40.6 9.6 1.7
Derek Wolfe Domata Peko Sr. Adam Gotsis Shelby Harris Zach Kerr DeMarcus Walker Ahtyba Rubin Kyle Peko Tyrique Jarrett Name Brandon Marshall Von Miller Shaquil Barrett Todd Davis Shane Ray Zaire Anderson Kasim Edebali Corey Nelson Jerrol Garcia-Williams Kevin Snyder Joseph Jones Deiontrez Mount Name Justin Simmons Aqib Talib Darian Stewart Chris Harris Jr.	DE NT DE DE DT NT NT Pos LB LB LB LB LB LB LB LB LB LB LB LB LB	10 10 10 6 2 1 1 1 1 <b>G</b> 10 10 10 10 8 4 10 9 5 5 2 1 1 1 <b>G</b> 10 10 10 10 10 10 10 10 10 10 10 10 10	10 10 8 1 0 0 0 0 0 0 6 8 4 2 0 0 0 0 0 0 0 0 0 0 0 0 0 0 0 0 0 0	0 0 0 0 0 0 0 0 0 0 0 0 0 0 0 0 0 0 0	0.0 0.0 0.0 0.0 0.0 0.0 0.0 0.0 0.0 0.0	0.0 0.0 0.0 0.0 0.0 0.0 0.0 0.0 0.0 0.0	457 339 321 292 73 44 13 7 3 <b>DefPI</b> 565 565 555 455 259 190 87 55 44 0 0 0 0 0 0 0 0 0 0 0 0 0 0 0 0 0	45.7 33.9 32.1 29.2 12.2 7.3 6.5 7.0 3.0 <b>DefPI/G</b> 56.5 52.5 45.5 32.4 47.5 8.7 6.1 8.8 0.0 0.0 0.0 0.0 0.0 0.0 0.0 0.0 0.0	74.1 54.9 52.0 47.3 19.3 12.2 12.0 9.9 5.1 <b>DefPl%</b> 91.6 85.1 73.7 53.3 74.2 14.1 9.8 14.5 0.0 0.0 0.0 0.0 0.0 <b>DefPl%</b> 98.1 92.2 92.2 89.8	37 30 75 53 11 0 4 1 0 <b>SpTmPl</b> 3 6 84 5 1 181 163 115 77 31 24 18 <b>SpTmPl</b> 119 28 5 1	3.7 3.0 7.5 5.3 1.8 0.0 2.0 1.0 0.0 <b>SpTmPI/G</b> 0.3 0.6 8.4 0.6 0.3 18.1 18.1 18.1 18.1 18.1 18.1 15.5 24.0 15.4 15.5 24.0 18.0 <b>SpTmPI/G</b> 11.9 2.8 0.5 0.1	12.6 10.2 25.6 18.1 6.1 0.0 7.1 3.3 0.0 <b>SpTmPl%</b> 1.0 2.0 28.7 2.2 0.8 61.8 61.5 79.9 51.7 45.6 85.7 64.3 <b>SpTmPl%</b> 40.6 9.6 1.7 0.3
Derek Wolfe Domata Peko Sr. Adam Gotsis Shelby Harris Zach Kerr DeMarcus Walker Ahtyba Rubin Kyle Peko Tyrique Jarrett Name Brandon Marshall Von Miller Shaquil Barrett Todd Davis Shane Ray Zaire Anderson Kasim Edebali Corey Nelson Jerrol Garcia-Williams Kevin Snyder Joseph Jones Deiontrez Mount Name Justin Simmons Aqib Talib Darian Stewart Chris Harris Jr. Bradley Roby	DE NT DE DE DT NT NT <b>Pos</b> LB LB LB LB LB LB LB LB LB LB LB LB LB	10 10 10 6 6 2 1 1 1 1 <b>G</b> 10 10 10 8 4 10 9 5 5 2 1 1 1 <b>G</b> 10 10 10 10 10 10 10 10 10 10 10 10 10	10 10 8 1 0 0 0 0 0 0 6 8 4 2 0 0 0 0 0 0 0 0 0 0 0 0 0 0 0 0 0 0	0 0 0 0 0 0 0 0 0 0 0 0 0 0 0 0 0 0 0	0.0 0.0 0.0 0.0 0.0 0.0 0.0 0.0 0.0 0.0	0.0 0.0 0.0 0.0 0.0 0.0 0.0 0.0 0.0 0.0	457 339 321 292 73 44 13 7 3 <b>DefPI</b> 565 525 455 259 190 87 55 44 0 0 0 0 0 0 0 0 0 0 0 0 0 0 0 0 0	45.7 33.9 32.1 29.2 12.2 7.3 6.5 7.0 3.0 <b>DefPI/G</b> 56.5 52.5 45.5 32.4 47.5 8.7 6.1 8.8 0.0 0.0 0.0 0.0 0.0 0.0 0.0 0.0 0.0	74.1 54.9 52.0 47.3 19.3 12.2 12.0 9.9 5.1 <b>DefPl%</b> 91.6 85.1 73.7 53.3 74.2 14.1 9.8 14.5 0.0 0.0 0.0 0.0 0.0 0.0 0.0 0.0 0.0 0	37 30 75 53 11 0 4 1 0 <b>SpTmPi</b> 3 6 84 5 1 181 163 115 77 31 24 18 <b>SpTmPi</b> 119 28 5 1 1928 5 1	3.7 3.0 7.5 5.3 1.8 0.0 2.0 1.0 0.0 <b>SpTmPI/G</b> 0.3 0.6 0.3 0.6 0.3 18.1 18.1 18.1 23.0 15.4 15.5 24.0 18.0 <b>SpTmPI/G</b> 11.9 2.8 0.5 0.1 18.9	12.6 10.2 25.6 18.1 6.1 0.0 7.1 3.3 0.0 <b>SpTmPI%</b> 61.8 61.5 79.9 51.7 45.6 85.7 64.3 <b>SpTmPI%</b> 40.6 9.6 1.7 0.3 30.4
Derek Wolfe Domata Peko Sr. Adam Gotsis Shelby Harris Zach Kerr DeMarcus Walker Ahtyba Rubin Kyle Peko Tyrique Jarrett <b>Name</b> Brandon Marshall Von Miller Shaquil Barrett Todd Davis Shane Ray Zaire Anderson Kasim Edebali Corey Nelson Jerrol Garcia-Williams Kevin Snyder Joseph Jones Deiontrez Mount <b>Name</b> Justin Simmons Aqib Talib Darian Stewart Chris Harris Jr. Bradley Roby Will Parks	DE NT DE DE DT NT NT Pos LB LB LB LB LB LB LB LB LB LB LB LB LB	10 10 10 6 6 2 1 1 1 <b>G</b> 10 10 10 8 4 10 9 5 5 2 1 1 1 <b>G</b> 10 10 10 10 10 10 10 10 10 10 10 10 10	10 10 8 1 0 0 0 0 0 0 5 5 10 10 6 8 4 2 0 0 0 0 0 0 0 0 0 0 0 0 0 0 0 0 0 0	0 0 0 0 0 0 0 0 0 0 0 0 0 0 0 0 0 0 0	0.0 0.0 0.0 0.0 0.0 0.0 0.0 0.0 0.0 0.0	0.0 0.0 0.0 0.0 0.0 0.0 0.0 0.0 0.0 0.0	457 339 321 292 73 44 13 7 3 <b>DefPI</b> 565 525 455 259 190 87 55 44 0 0 0 0 0 0 0 0 0 0 0 0 0 0 0 0 0	45.7 33.9 32.1 29.2 12.2 7.3 6.5 7.0 3.0 DefPI/G 56.5 52.5 45.5 32.4 47.5 8.7 6.1 8.8 0.0 0.0 0.0 0.0 0.0 0.0 0.0	74.1 54.9 52.0 47.3 19.3 12.2 12.0 9.9 5.1 <b>DefPl%</b> 91.6 85.1 73.7 53.3 74.2 14.1 9.8 14.5 0.0 0.0 0.0 0.0 0.0 0.0 0.0 0.0 0.0 0	37 30 75 53 11 0 4 1 0 <b>SpTmPl</b> 3 6 84 5 1 181 163 115 77 31 24 18 119 28 <b>SpTmPl</b> 119 28 5 1 119 226	3.7 3.0 7.5 5.3 1.8 0.0 2.0 1.0 0.0 <b>SpTmPI/G</b> 0.3 0.6 8.4 0.6 0.3 18.1 18.1 18.1 18.1 23.0 15.4 15.5 24.0 15.4 15.5 24.0 18.0 <b>SpTmPI/G</b> 0.3 18.1 18.1 23.0 5.4 15.5 24.0 18.0 19.9 2.8 6 5.5 0.1 8.9 23.6	12.6 10.2 25.6 18.1 6.1 0.0 7.1 3.3 0.0 <b>SpTmPl%</b> 1.0 2.0 28.7 2.2 0.8 61.8 61.5 79.9 51.7 45.6 85.7 64.3 <b>SpTmPl%</b> 40.6 9.6 1.7 0.3 30.4 80.5
Derek Wolfe Domata Peko Sr. Adam Gotsis Shelby Harris Zach Kerr DeMarcus Walker Ahtyba Rubin Kyle Peko Tyrique Jarrett <b>Name</b> Brandon Marshall Von Miller Shaquil Barrett Todd Davis Shane Ray Zaire Anderson Kasim Edebali Corey Nelson Jerrol Garcia-Williams Kevin Snyder Joseph Jones Deiontrez Mount <b>Name</b> Justin Simmons Aqib Talib Darian Stewart Chris Harris Jr. Bradley Roby Will Parks Brendan Langley	DE NT DE DE DT NT NT Pos LB LB LB LB LB LB LB LB LB LB LB LB LB	10 10 10 6 6 2 1 1 1 <b>G</b> 10 10 10 8 4 10 9 5 5 2 1 1 1 <b>G</b> 10 10 10 10 10 10 10 10 10 8 4 10 9 5 5 2 1 1 1 8 4 10 9 5 5 5 2 1 1 1 8 4 10 9 5 5 5 2 1 1 1 8 4 10 10 8 8 4 10 10 10 10 10 10 10 10 10 10 10 10 10	10 10 8 1 0 0 0 0 0 0 6 8 4 2 0 0 0 0 0 0 0 0 0 0 0 0 0	0 0 0 0 0 0 0 0 0 0 0 0 0 0 0 0 0 0 0	0.0 0.0 0.0 0.0 0.0 0.0 0.0 0.0 0.0 0.0	0.0 0.0 0.0 0.0 0.0 0.0 0.0 0.0 0.0 0.0	457 339 321 292 73 44 13 7 3 <b>DefPI</b> 565 525 455 259 190 87 55 44 0 0 0 0 0 0 0 0 0 0 0 0 0 0 0 0 0	45.7 33.9 32.1 29.2 12.2 7.3 6.5 7.0 3.0 <b>DefPI/G</b> 56.5 52.5 45.5 32.4 47.5 8.7 6.1 8.8 0.0 0.0 0.0 0.0 0.0 0.0 <b>DefPI/G</b> 60.5 56.9 55.4 38.8 33.1 2.1	74.1 54.9 52.0 47.3 19.3 12.2 12.0 9.9 5.1 <b>DefPI%</b> 91.6 85.1 73.7 53.3 74.2 14.1 9.8 14.5 0.0 0.0 0.0 0.0 0.0 0.0 0.0 0.0 0.0 0	37 30 75 53 11 0 4 1 0 <b>SpTmPl</b> 3 6 84 5 1 181 163 115 77 31 24 18 119 28 5 1 119 28 5 1 189 236 150	3.7 3.0 7.5 5.3 1.8 0.0 2.0 1.0 0.0 <b>SpTmPI/G</b> 0.3 0.6 8.4 0.3 0.6 8.4 0.3 18.1 18.1 23.0 15.4 15.5 24.0 18.0 <b>SpTmPI/G</b> 11.9 2.8 0.5 5 0.1 8.9 23.6 18.8	12.6 10.2 25.6 18.1 6.1 0.0 7.1 3.3 0.0 <b>SpTmPI%</b> 1.0 2.0 28.7 2.2 0.8 61.8 61.5 79.9 51.7 45.6 85.7 64.3 <b>SpTmPI%</b> 40.6 9.6 1.7 0.3 3.0.4 80.5 64.9
Derek Wolfe Domata Peko Sr. Adam Gotsis Shelby Harris Zach Kerr DeMarcus Walker Ahtyba Rubin Kyle Peko Tyrique Jarrett <b>Name</b> Brandon Marshall Von Miller Shaquil Barrett Todd Davis Shane Ray Zaire Anderson Kasim Edebali Corey Nelson Jerrol Garcia-Williams Kevin Snyder Joseph Jones Deiontrez Mount <b>Name</b> Justin Simmons Aqib Talib Darian Stewart Chris Harris Jr. Bradley Roby Will Parks Brendan Langley Jamal Carter	DE NT DE DE DT NT NT <b>Pos</b> LB LB LB LB LB LB LB LB LB LB LB LB LB	10 10 10 6 6 2 1 1 1 <b>G</b> 10 10 10 8 4 10 9 5 5 2 1 1 1 <b>G</b> 10 10 10 10 10 10 10 10 10 10 8 4 10 9 5 5 2 1 1 1 1 9 5 5 2 1 1 1 1 1 1 1 1 1 1 1 1 1 1 1 1 1	10 10 8 1 0 0 0 0 0 0 <b>GS</b> 10 10 6 8 4 2 0 0 0 0 0 0 0 0 0 0 0 0 0	0 0 0 0 0 0 0 0 0 0 0 0 0 0 0 0 0 0 0	0.0 0.0 0.0 0.0 0.0 0.0 0.0 0.0 0.0 0.0	0.0 0.0 0.0 0.0 0.0 0.0 0.0 0.0 0.0 0.0	457 339 321 292 73 44 13 7 3 <b>DefPI</b> 565 525 455 259 190 87 55 44 0 0 0 0 0 0 0 0 0 0 0 0 0 0 0 0 0	45.7 33.9 32.1 29.2 12.2 7.3 6.5 7.0 3.0 <b>DefPI/G</b> 56.5 52.5 45.5 32.4 47.5 8.7 6.1 8.8 0.0 0.0 0.0 0.0 0.0 <b>DefPI/G</b> 60.5 56.9 56.9 55.4 38.8 33.1 2.1 1.6	74.1 54.9 52.0 47.3 19.3 12.2 12.0 9.9 5.1 <b>DefPI%</b> 91.6 85.1 73.7 53.3 74.2 14.1 9.8 14.5 0.0 0.0 0.0 0.0 0.0 <b>DefPI%</b> 98.1 92.2 92.2 89.8 62.9 53.6 3.5 2.6	37 30 75 53 11 0 4 1 0 <b>SpTmPI</b> 3 6 84 5 1 181 163 115 77 31 24 18 119 28 5 1 19 28 5 1 89 236 150 242	3.7 3.0 7.5 5.3 1.8 0.0 2.0 1.0 0.0 <b>SpTmPI/G</b> 0.3 0.6 8.4 0.6 0.3 18.1 18.1 23.0 15.4 15.5 24.0 18.0 <b>SpTmPI/G</b> 11.9 2.8 0.5 0.1 19.2 8.9 23.6 18.8 24.2	12.6 10.2 25.6 18.1 6.1 0.0 7.1 3.3 0.0 <b>SpTmPI%</b> 1.0 2.0 2.8.7 2.2 0.8 61.8 61.5 79.9 51.7 45.6 85.7 64.3 <b>SpTmPI%</b> 40.6 9.6 1.7 0.3 30.4 80.5 64.9 82.6
Derek Wolfe Domata Peko Sr. Adam Gotsis Shelby Harris Zach Kerr DeMarcus Walker Ahtyba Rubin Kyle Peko Tyrique Jarrett <b>Name</b> Brandon Marshall Von Miller Shaquil Barrett Todd Davis Shane Ray Zaire Anderson Kasim Edebali Corey Nelson Jerrol Garcia-Williams Kevin Snyder Joseph Jones Deiontrez Mount <b>Name</b> Justin Simmons Aqib Talib Darian Stewart Chris Harris Jr. Bradley Roby Will Parks Brendan Langley	DE NT DE DE DT NT NT Pos LB LB LB LB LB LB LB LB LB LB LB LB LB	10 10 10 6 6 2 1 1 1 <b>G</b> 10 10 10 8 4 10 9 5 5 2 1 1 1 <b>G</b> 10 10 10 10 10 10 10 10 10 8 4 10 9 5 5 2 1 1 1 8 4 10 9 5 5 5 2 1 1 1 8 4 10 9 5 5 5 2 1 1 1 8 4 10 10 8 8 4 10 10 10 10 10 10 10 10 10 10 10 10 10	10 10 8 1 0 0 0 0 0 0 6 8 4 2 0 0 0 0 0 0 0 0 0 0 0 0 0	0 0 0 0 0 0 0 0 0 0 0 0 0 0 0 0 0 0 0	0.0 0.0 0.0 0.0 0.0 0.0 0.0 0.0 0.0 0.0	0.0 0.0 0.0 0.0 0.0 0.0 0.0 0.0 0.0 0.0	457 339 321 292 73 44 13 7 3 <b>DefPI</b> 565 525 455 259 190 87 55 44 0 0 0 0 0 0 0 0 0 0 0 0 0 0 0 0 0	45.7 33.9 32.1 29.2 12.2 7.3 6.5 7.0 3.0 <b>DefPI/G</b> 56.5 52.5 45.5 32.4 47.5 8.7 6.1 8.8 0.0 0.0 0.0 0.0 0.0 0.0 <b>DefPI/G</b> 60.5 56.9 55.4 38.8 33.1 2.1	74.1 54.9 52.0 47.3 19.3 12.2 12.0 9.9 5.1 <b>DefPI%</b> 91.6 85.1 73.7 53.3 74.2 14.1 9.8 14.5 0.0 0.0 0.0 0.0 0.0 0.0 0.0 0.0 0.0 0	37 30 75 53 11 0 4 1 0 <b>SpTmPl</b> 3 6 84 5 1 181 163 115 77 31 24 18 119 28 5 1 119 28 5 1 189 236 150	3.7 3.0 7.5 5.3 1.8 0.0 2.0 1.0 0.0 <b>SpTmPI/G</b> 0.3 0.6 8.4 0.3 0.6 8.4 0.3 18.1 18.1 23.0 15.4 15.5 24.0 18.0 <b>SpTmPI/G</b> 11.9 2.8 0.5 5 0.1 8.9 23.6 18.8	12.6 10.2 25.6 18.1 6.1 0.0 7.1 3.3 0.0 <b>SpTmPI%</b> 1.0 2.0 28.7 2.2 0.8 61.8 61.5 79.9 51.7 45.6 85.7 64.3 <b>SpTmPI%</b> 40.6 9.6 1.7 0.3 3.0.4 80.5 64.9
Derek Wolfe Domata Peko Sr. Adam Gotsis Shelby Harris Zach Kerr DeMarcus Walker Ahtyba Rubin Kyle Peko Tyrique Jarrett <b>Name</b> Brandon Marshall Von Miller Shaquil Barrett Todd Davis Shane Ray Zaire Anderson Kasim Edebali Corey Nelson Jarrol Garcia-Williams Kevin Snyder Joseph Jones Deiontrez Mount <b>Name</b> Justin Simmons Aqib Talib Darian Stewart Chris Harris Jr. Bradley Roby Will Parks Brendan Langley Jamal Carter Lorenzo Doss	DE NT DE DE DT NT NT <b>Pos</b> LB LB LB LB LB LB LB LB LB LB LB LB LB	10 10 10 6 6 2 1 1 1 <b>G</b> 10 10 10 10 8 4 10 9 5 5 2 1 1 <b>G</b> 10 10 10 10 10 10 10 10 10 10 10 10 10	10 10 8 1 0 0 0 0 0 6 8 4 2 0 0 0 0 0 0 0 0 0 0 0 0 0 0 0 0 0 0	0 0 0 0 0 0 0 0 0 0 0 0 0 0 0 0 0 0 0	0.0 0.0 0.0 0.0 0.0 0.0 0.0 0.0 0.0 0.0	0.0 0.0 0.0 0.0 0.0 0.0 0.0 0.0 0.0 0.0	457 339 321 292 73 44 13 7 3 <b>DefPI</b> 565 525 455 259 190 87 55 44 0 0 0 0 0 0 0 0 0 0 0 0 0 0 0 0 0	45.7 33.9 32.1 29.2 12.2 7.3 6.5 7.0 3.0 <b>DefPI/G</b> 56.5 52.5 45.5 32.4 47.5 8.7 6.1 8.8 0.0 0.0 0.0 0.0 0.0 <b>DefPI/G</b> 60.5 56.9 56.9 56.9 56.9 56.9 55.4 38.8 33.1 2.1 1.6 2.7	74.1 54.9 52.0 47.3 19.3 12.2 12.0 9.9 5.1 <b>DefPI%</b> 91.6 85.1 73.7 53.3 74.2 14.1 9.8 14.5 0.0 0.0 0.0 0.0 <b>DefPI%</b> 98.1 92.2 92.2 89.8 62.9 53.6 3.5 2.6 4.1	37 30 75 53 11 0 4 1 0 <b>SpTmPl</b> 3 6 84 5 1 181 163 115 77 31 24 18 119 28 5 1 19 28 5 1 19 28 5 1 19 236 150 242 57	3.7 3.0 7.5 5.3 1.8 0.0 2.0 1.0 0.0 <b>SpTmPI/G</b> 0.3 0.6 8.4 0.6 0.3 18.1 18.1 18.1 18.1 18.1 18.1 15.5 24.0 15.9 15.9 24.0 15.9 24.0 18.0 <b>SpTmPI/G</b> 11.9 2.8 0.5 0.1 8.9 23.66 18.8 24.2 19.0	12.6 10.2 25.6 18.1 6.1 0.0 7.1 3.3 0.0 <b>SpTmPl%</b> 1.0 2.0 28.7 2.2 0.8 61.8 61.5 79.9 51.7 45.6 85.7 64.3 <b>SpTmPl%</b> 40.6 9.6 1.7 0.3 30.4 80.5 64.9 82.6 66.3
Derek Wolfe Domata Peko Sr. Adam Gotsis Shelby Harris Zach Kerr DeMarcus Walker Ahtyba Rubin Kyle Peko Tyrique Jarrett Name Brandon Marshall Von Miller Shaquil Barrett Todd Davis Shane Ray Zaire Anderson Kasim Edebali Corey Nelson Jerrol Garcia-Williams Kevin Snyder Joseph Jones Deiontrez Mount Name Justin Simmons Aqib Talib Darian Stewart Chris Harris Jr. Bradley Roby Will Parks Brendan Langley Jamal Carter Lorenzo Doss	DE NT DE DE DT NT NT <b>Pos</b> LB LB LB LB LB LB LB LB LB LB LB LB LB	10 10 10 10 6 6 2 1 1 1 <b>G</b> 10 10 10 10 8 4 10 9 5 5 2 1 1 <b>G</b> 10 10 10 10 10 10 10 10 10 10	10 10 8 1 0 0 0 0 0 <b>GS</b> 10 10 6 8 4 2 0 0 0 0 0 0 0 0 0 0 0 0 0	0 0 0 0 0 0 0 0 0 0 0 0 0 0 0 0 0 0 0	0.0 0.0 0.0 0.0 0.0 0.0 0.0 0.0 0.0 0.0	0.0 0.0 0.0 0.0 0.0 0.0 0.0 0.0 0.0 0.0	457 339 321 292 73 44 13 7 3 <b>DefPI</b> 565 565 555 455 259 190 87 55 44 0 0 0 0 0 0 0 0 0 0 0 0 0 0 0 0 0	45.7 33.9 32.1 29.2 12.2 7.3 6.5 7.0 3.0 <b>DefPI/G</b> 56.5 52.5 45.5 32.4 47.5 8.7 6.1 8.8 0.0 0.0 0.0 0.0 0.0 0.0 0.0	74.1 54.9 52.0 47.3 19.3 12.2 12.0 9.9 5.1 <b>DefPl%</b> 91.6 85.1 73.7 53.3 74.2 14.1 9.8 14.5 0.0 0.0 0.0 0.0 0.0 0.0 0.0 0.0 0.0 0	37 30 75 53 11 0 4 1 0 <b>SpTmPi</b> 3 6 84 5 1 181 163 115 77 31 24 18 119 28 5 1 119 28 5 1 19 236 150 242 57 <b>SpTmPi</b>	3.7 3.0 7.5 5.3 1.8 0.0 2.0 1.0 0.0 SpTmPI/G 0.3 0.6 8.4 0.6 0.3 18.1 18.1 18.1 18.1 18.1 18.1 15.4 15.5 24.0 18.0 SpTmPI/G 11.9 2.8 0.5 0.1 8.9 23.6 18.8 24.2 19.0 SpTmPI/G	12.6 10.2 25.6 18.1 6.1 0.0 7.1 3.3 0.0 <b>SpTmPl%</b> 1.0 2.0 28.7 2.2 0.8 61.8 61.5 79.9 51.7 45.6 85.7 64.3 <b>SpTmPl%</b> 40.6 9.6 1.7 0.3 30.4 80.5 64.9 82.6 66.3
Derek Wolfe Domata Peko Sr. Adam Gotsis Shelby Harris Zach Kerr DeMarcus Walker Ahtyba Rubin Kyle Peko Tyrique Jarrett <b>Name</b> Brandon Marshall Von Miller Shaquil Barrett Todd Davis Shane Ray Zaire Anderson Kasim Edebali Corey Nelson Jarrol Garcia-Williams Kevin Snyder Joseph Jones Deiontrez Mount <b>Name</b> Justin Simmons Aqib Talib Darian Stewart Chris Harris Jr. Bradley Roby Will Parks Brendan Langley Jamal Carter Lorenzo Doss	DE NT DE DE DT NT NT <b>Pos</b> LB LB LB LB LB LB LB LB LB LB LB LB LB	10 10 10 6 6 2 1 1 1 <b>G</b> 10 10 10 10 8 4 10 9 5 5 2 1 1 <b>G</b> 10 10 10 10 10 10 10 10 10 10 10 10 10	10 10 8 1 0 0 0 0 0 6 8 4 2 0 0 0 0 0 0 0 0 0 0 0 0 0 0 0 0 0 0	0 0 0 0 0 0 0 0 0 0 0 0 0 0 0 0 0 0 0	0.0 0.0 0.0 0.0 0.0 0.0 0.0 0.0 0.0 0.0	0.0 0.0 0.0 0.0 0.0 0.0 0.0 0.0 0.0 0.0	457 339 321 292 73 44 13 7 3 <b>DefPI</b> 565 525 455 259 190 87 55 44 0 0 0 0 0 0 0 0 0 0 0 0 0 0 0 0 0	45.7 33.9 32.1 29.2 12.2 7.3 6.5 7.0 3.0 <b>DefPI/G</b> 56.5 52.5 45.5 32.4 47.5 8.7 6.1 8.8 0.0 0.0 0.0 0.0 0.0 <b>DefPI/G</b> 60.5 56.9 56.9 56.9 56.9 56.9 55.4 38.8 33.1 2.1 1.6 2.7	74.1 54.9 52.0 47.3 19.3 12.2 12.0 9.9 5.1 <b>DefPI%</b> 91.6 85.1 73.7 53.3 74.2 14.1 9.8 14.5 0.0 0.0 0.0 0.0 <b>DefPI%</b> 98.1 92.2 92.2 89.8 62.9 53.6 3.5 2.6 4.1	37 30 75 53 11 0 4 1 0 <b>SpTmPl</b> 3 6 84 5 1 181 163 115 77 31 24 18 119 28 5 1 19 28 5 1 19 28 5 1 19 236 150 242 57	3.7 3.0 7.5 5.3 1.8 0.0 2.0 1.0 0.0 <b>SpTmPI/G</b> 0.3 0.6 8.4 0.6 0.3 18.1 18.1 18.1 18.1 18.1 18.1 15.5 24.0 15.9 15.9 24.0 15.9 24.0 18.0 <b>SpTmPI/G</b> 11.9 2.8 0.5 0.1 8.9 23.66 18.8 24.2 19.0	12.6 10.2 25.6 18.1 6.1 0.0 7.1 3.3 0.0 <b>SpTmPl%</b> 1.0 2.0 28.7 2.2 0.8 61.8 61.5 79.9 51.7 45.6 85.7 64.3 <b>SpTmPl%</b> 40.6 9.6 1.7 0.3 30.4 80.5 64.9 82.6 66.3

			BR	ONCOS	2017 SE	ASON G	AME-B	Y-GAME	STATIST	ICS							
	vs. LAC (9/11)	vs. Dal.(9/17)	at Buf. (9/24)	vs. Oak. (10/1)	vs. NYG(10/15)	at LAC (10/22)	at K.C. (10/30)	at Phi. (11/5)	vs. N.E. (11/12)	vs. Cin. (11/19)	at Oak. (11/26)	at Mia. (12/3)	vs. NYJ(12/10)	at Ind. (12/14)	at Was. (12/24)	vs. K.C. (12/31)	TOTALS
First Downs	22													••			
Total Rushing	22	26 11	21 7	<u>16</u> 5	20 4	12 3	23 8	14 1	<u>17</u> 5	20 5							191 56
Passing	14	12	10	10	14	8	13	12	11	15							119
Penalty Third-Down Efficiency	1	3	4	1	2	1	2	1	1	0							16
Converted	8	9	6	5	5	3	5	3	8	12							64
Attempts Efficiency	15 53.0%	15 60.0%	14 43.0%	16 31.0%	17 29.0%	14 21.0%	13 38.0%	13 23.0%	15 53.0%	21 57.0%							153 40.8%
Fourth-Down Efficiency								20.070									10.070
Converted Attempts	0	0	0	0	0	0	0	1	0	1							2 10
Efficiency	0.0%	0.0%	0.0%	0.0%	0.0%	0.0%	0.0%	100.0%	0.0%	50.0%							15.0%
Total Offense Net Yards	321	380	366	298	412	251	364	226	339	341							3,298
Plays	68	73	66	62	75	59	70	60	61	79							673
Avg./play Rushing	4.7	5.2	5.5	4.8	5.5	4.3	5.2	3.8	5.6	4.3							4.9
Net Yards	140	178	111	143	46	69	177	35	118	112							1129
Attempts Avg./rush	<u>36</u> 3.9	<u>39</u> 4.6	<u>23</u> 4.8	<u>32</u> 4.5	<u>17</u> 2.7	<u>19</u> 3.9	<u>31</u> 5.7	<u>19</u> 1.8	<u>28</u> 4.2	34 3.3							278 3.9
TFL - yds.	1-2	3-6	1-3	4.5	1-2	2-4	3-6	5-7	1-1	3-6							24-42
Passing Net Yards	181	202	255	155	366	182	187	191	221	229							2,169
Sacks	4	202	3	3	4	2	3	3	0	3							27
Yds. Lost Gross Yds.	38 219	29 231	4 259	24 179	28 394	25 207	11 198	17 208	0	25							201
Attempts	219	32	40	26	54	35	36	38	221 33	254 42							2,370 364
Compl.	17	22	24	16	31	25	19	19	18	23							191
Pct. Int.	<u>60.7%</u> 1	<u>68.7%</u> 1	<u>60.0%</u> 2	<u>61.5%</u> 0	57.4% 2	<u>71.4%</u> 1	52.7% 3	50.0% 2	55.0% 1	54.8% 1							59.2% 14
Avg./play	5.7	5.9	5.9	5.2	6.3	4.6	4.8	4.7	6.7	5.1							5.5
Kickoffs No.	5	7	5	5	3	1	5	6	5	4							46
In End Zone-TB	5-5	7-7	2-2	4-2	2-2	1-1	2-1	4-3	5-4	4-4							39-34
Punts No.	3	3	3	6	3	8	4	6	3	5							44
Yards	144	129	125	271	153	349	162	302	95	222							1,952
Avg. Net Avg.	48.0 49.0	43.0 36.7	41.7 28.3	45.0 43.8	51.0 44.3	43.6 32.6	40.5 40.5	50.3 46.7	47.5 31.7	44.4 43.6							45.5 39.7
Had Blocked	0	0	0	0	0	0	0	0	1	0							1
Kicks, Had Blocked Field Goals-PATs	0-0	0-0	0-0	0-0	0	0-0	0-0	0-0	0-0	0 1-0							0 2-0
Punt Returns			0.0	0.0	10		00	0.0	00								
No. Yards	<u>3</u> 48	2	<u>1</u> 16	5 38	4 23	5 55	4	<u>1</u> 44	1	3 13							29 260
Avg.	16.0	10.0	16.0	7.6	5.8	11.0	0.8	44.0	0.0	4.3							11.6
Kickoff Returns No.	1	1	3	1	2	3	4	5	5	0							25
Yards	36	25	81	12	75	93	69	106	107	0							604
Avg. Interception Returns	36.0	25.0	27.0	12.0	37.5	31.0	17.3	21.2	21.4	0.0							22.8
No.	1	2	0	1	0	0	1	0	0	0							5
Yards	0	126 63.0	0.0	0	0	0	0.0	0	0	0							126
Avg. Penalties	0.0	63.0	0.0	0.0	0.0	0.0	0.0	0.0	0.0	0.0							6.3
Number Yds. Lost	3	8	10	6	5	10	7	14	5	5							73 592
Fumbles	62	61	79	40	46	68	53	105	28	50							592
No.	1	2	1	2	3	3	2	1	1	1							16
Lost Touchdowns	1	1	0	0	1	2	2	0	1	1							9
Total TDs	3	6	1	1	1	0	2	2	1	2							19
Rush Pass	2	<u>1</u> 5	<u>1</u> 0	0	0	0	1	0	0	1							6 12
Returns	0	0	0	0	0	0	0	0	0	Û							0
Fumble Returns Interception Returns	0	0	0	0	0	0	0	<u>1</u> 0	0	0							1
Extra Points																	
Made-Attempts Kicking MdAtt.	<u>3-3</u> 3-3	<u>6-6</u> 6-6	<u>1-1</u> 1-1	<u>1-1</u> 1-1	<u>1-1</u> 1-1	0-0	<u>1-2</u> 1-1	<u>2-2</u> 2-2	<u>1-1</u> 1-1	<u>2-2</u> 2-2							18-19 18-18
Rushing MdAtt.	0-0	0-0	0-0	0-0	0-0	0-0	0-0	0-0	0-0	0-0							0-0
Passing MdAtt. Field Goals	0-0	0-0	0-0	0-0	0-0	0-0	0-1	0-0	0-0	0-0							0-1
Made-Attempts	1-2	0-1	3-3	3-4	1-3	0-0	2-2	3-3	3-3	1-2							17-23
Red Zone Efficiency Scored-Attempts	3-5	4-4	1-3	0-4	1-4	0-1	2-4	1-2	1-3	2-3							15-33
Efficiency	3-5 60.0%	4-4	33.3%	0.0%	25.0%	0.0%	2-4 50.0%	50.0%	33.0%	67.0%							41.8%
Goal-to-Go Efficiency	0.0	0.0	0.0	0.0	0.0	0.0	1.0	1.0	4.4	4.4							0.10
Scored-Attempts Efficiency	<u>2-3</u> 67.0%	3-3 100%	0-0	0-2	0-2	0-0	<u>1-2</u> 50.0%	<u>1-2</u> 50.0%	<u>1-1</u> 100.0%	<u>1-1</u> 100.0%							9-16 46.7%
Safeties	0	0	0	0	0	0	0	0	0	0							0
Total Points Time of Poss. Avg.	24 34:13	42 33:50	16 29:34	16 32:57	10 29:24	0 31:04	19 31:23	23 30:06	16 30:17	17 35:11							183 31:48
	55	20.00	_0.01		1	2	220	20.00		1							

				OPPON	ENTS 20	17 SEAS	ON GAN	/IE-BY-G	AME ST <i>i</i>	ATISTICS							
	(11)	17)	24)	0/1)	)/15)	(22)	/30)	/5)	1/12)	1/19)	1/26)	2/3)	(01/	(14)	2/24)	2/31)	
	rs. LAC (9/11)	vs. Dal.(9/17)	at Buf. (9/24)	vs. Oak. (10/1)	vs. NYG(10/15)	at LAC (10/22)	at K.C. (10/30)	at Phi. (11/5)	vs. N.E. (11/12)	vs. Cin. (11/19)	at Oak. (11/26)	at Mia. (12/3)	vs. NYJ(12/10)	at Ind. (12/14)	at Was. (12/24)	vs. K.C. (12/31)	TOTALS
First Downs											5	9	5	0	9	5	
Total Rushing	<u>17</u> 3	16 1	16 4	<u>11</u> 1	<u>12</u> 4	14 2	16 5	25 9	28 6	12 1							167 36
Passing	12	12	11	10	8	8	9	13	18	9							110
Penalty Third-Down Efficiency	2	3	1	0	0	4	2	3	4	2							21
Converted	3	3	6	2	4	3	2	5	4	7							39
Attempts	12	14	16 38.0%	12	14 29.0%	12 25.0%	12	13	11	15 47.0%							131
Efficiency Fourth-Down Efficiency	25.0%	21.0%	30.0%	17.0%	29.0%	25.0%	17.0%	38.0%	36.0%	47.0%							29.3%
Converted	1	2	0	0	0	0	0	2	1	0							6
Attempts Efficiency	2 50.0%	5 40.0%	0.0%	0.0%	0.0%	0.0%	0.0%	4 50.0%	3 33.0%	0.0%							18 17.3%
Total Offense																	
Net Yards Plays	249 56	268 66	272 63	254 53	<u>148</u> 54	242 55	<u>276</u> 59	<u>419</u> 67	<u>396</u> 67	<u>190</u> 53							2,714 593
Avg./play	4.4	4.1	4.3	4.8	4.9	4.4	4.7	6.3	5.9	3.6							4.7
Rushing Net Yards	64	40	75	24	148	80	79	197	99	49							855
Attempts	22	14	33	15	32	26	26	37	29	26							260
Avg./rush TFL - yds.	2.9 2-4	2.9 1-5	<u>2.3</u> 3-10	<u>1.6</u> 2-6	4.6	<u>3.1</u> 2-4	<u>3.0</u> 4-10	<u>5.3</u> 5-12	<u>3.4</u> 2-2	<u>1.9</u> 6-14							3.1 29-71
Passing																	
Net Yards Sacks	<u>185</u> 1	228 2	<u>197</u> 4	230 4	<u>118</u> 3	<u>162</u> 3	<u>197</u> 1	222 2	<u>297</u> 1	<u>141</u> 2							1,977 23
Yds. Lost	7	10	16	19	10	21	5	12	6	13							119
Gross Yds. Attempts	192 33	238 50	213 26	249 35	128 19	183 26	202 32	234 28	303 37	154 25							2,096 311
Compl.	22	30	20	21	11	15	14	16	28	15							192
Pct. Int.	66.7%	<u>60.0%</u> 2	77.0% 0	60.0% 1	57.9% 0	58.0% 0	44.0%	57.1% 0	75.7% 0	<u>60.0%</u> 0							61.6% 5
Avg./play	5.4	4.4	6.7	6.1	5.4	5.6	6.0	7.4	7.8	5.2							6.0
Kickoffs No.	4	4	7	3	6	4	8	9	8	4							53
In End Zone-TB	4-3	4-3	5-3	2-2	6-4	4-1	5-4	7-4	3-1	4-4							44-29
Punts No.	5	5	5	6	6	8	4	2	1	8							50
Yards	230	249	226	306	299	413	209	108	46	318							2,404
Avg. Net Avg.	46.0 36.4	49.8 49.8	45.2 38.0	51.0 44.7	49.8 46.0	51.6 44.8	41.8 41.2	54.0 32.0	46.0 46.0	39.8 35.6							47.5 41.5
Had Blocked	<u> </u>	49.0	<u> </u>	44.7	40.0	44.0	41.2	<u>32.0</u> 0	40.0	<u> </u>							41.5
Kicks, Had Blocked Field Goals-PATs	0	0-0	0-0	0-0	0	0-0	0-0	0-0	0-0	0-0							0 2-0
Punt Returns	1-0	0-0	0-0	0-0	1-0	0-0	0-0	0-0	0-0	0-0							2-0
No. Yards	1 -3	1 19	2 20	2	1 20	3 88	1	5 22	1	1 4							18 178
Avg.	-3.0	19.0	10.0	4.0	20.0	29.3	0.0	4.4	0.0	4.0							8.8
Kickoff Returns	E	7	0	0	0	0	0	0	- 1	0							00
No. Yards	5 0	7	2 41	3 85	2	0	3 54	<u>2</u> 33	103	0							28 316
Avg.	0.0	0.0	20.5	28.3	0.0	0.0	18.0	16.5	103.0	0.0							18.6
Interception Returns No.	1	1	2	0	2	1	3	2	1	1							14
Yards	4	25	15	0	64	-2	18	67	30	101							322
Avg. Penalties	4.0	25.0	7.5	0.0	32.0	-2.0	6.0	33.5	30.0	101.0							23.7
Number Yds. Lost	4	8	8	7	5	9	7	5	1	3							57
Fumbles	40	69	69	75	77	81	69	35	5	14							534
No. Lost	0	0	0 0	0	1	0	1	1	0	2							5 2
Touchdowns	0	0	U	0	0	0	- 1	1	0	0							2
Total TDs	3	2	2	1	2	3	2	7	5	3							30
Rush Pass	0	0	0	0	0	0	0	3	<u>1</u> 3	0							4 22
Returns	0	0	0	0	0	1	0	0	1	0							1
Fumble Returns Interception Returns	0	0	0	0	0	0	1	0	0	0							1
Extra Points	-																
Made-Attempts Kicking MdAtt.	<u>3-3</u> 3-3	<u>2-2</u> 2-2	<u>2-2</u> 2-2	<u>1-1</u> 1-1	<u>2-2</u> 2-2	<u>3-3</u> 3-3	<u>2-2</u> 2-2	<u>6-7</u> 6-7	<u>5-5</u> 5-5	<u>2-3</u> 2-3							28-30 28-30
Rushing MdAtt.	0-0	0-0	0-0	0-0	0-0	0-0	0-0	0-0	0-0	0-0							0-0
Passing MdAtt. Field Goals	0-0	0-0	0-0	0-0	0-0	0-0	0-0	0-0	0-0	0-0							0-0
Made-Attempts	0-1	1-1	4-4	1-1	3-4	0-0	5-5	1-1	2-2	0-0							17-19
Red Zone Efficiency Scored-Attempts	2-2	1-3	2-3	0-0	1-2	1-2	0-3	4-4	4-6	2-2							17-27
Efficiency	100%	33.0%	67.0%	0.0%	50.0%	50.0%		100.0%	67.0%								59.3%
Goal-to-Go Efficiency Scored-Attempts	1-1	1-2	2-3	0-0	0-1	1-2	0-2	2-2	0-1	1-1							8-15
Efficiency	100%	50.0%	67.0%	0.0%	0.0%	50.0%	0.0%	100.0%	0.0%	100.0%							46.7%
Safeties Total Points	0 21	0 17	0 26	0	23	0 21	0 29	<u>0</u> 51	<u>0</u> 41	0 20							0 259
Time of Poss. Avg.	25:47	26:10	30:26	27:03	30:36	28:56	28:37	29:54	29:43	24:49							28:12

### DENVER BRONCOS 2017 SEASON QUARTER-BY-QUARTER STATISTICS

			F	IRST Q	UAR	TER									SI	CON	D QUA	ARTER					
	Die	Vda D		Dana			i Dwn. Pct.		th Dwn. It. Pct.	TOP	Penalties		Die	V.d.	Durah	Dess 1	at Duur		d Dwn.		n Dwn.	TOP	Penalties
Denver	Pts. 7 0		19	Pass 1st [ 51	4	Md. Att. 4 5 1 2	80.09	Md. At	0 0.0%	8:36	No. Yds 1 40	Denver	Pts. 7 7	Yds. 80	56	Pass 1 24	st Dwn.	Md. Att. 1 3 2 4		Md. Att.		8:00	No. Yds. 1 0 0 0
vs LAC (9/11) Denver	7		49 49	9 92	v	1 2	50.0% 50.0%	0 0	0 0.0%	6:25 7:44	3 10 0 0	vs LAC (9/11) Denver	14	71 135	14 48	57 87	12	3 5	50.0% 60.0%	0 0		7:00	0 0
vs Dal. (9/17) Denver	0	52 96		40 83	0	1 4 2 5	25.0% 40.0%		0 0.0%	7:16		vs Dal. (9/17) Denver	10 10		0 45	68 70	5	0 2	0.0%			4:08	2 25 2 9
at Buf. (9/24)	0	10	10	0		0 2	0.0%	0 (	0.0%	4:19	2 1	at Buf. (9/24)	13	154	24	130	9	3 5	60.0%		0.0%	9:45	4 43
Denver vs Oak. (10/1)	10 0	140 22	35 96	105 163		1 3	33.3% 0.0%	0 0	0 0.0% 0 0.0%	9:21 5:39	3 45	Denver vs Oak. (10/1)	0 7	65 143	35 15	29 128	4	2 5 1 3	40.0% 33.3%	0 0	0.0%	8:35 6:25	4 20 1 0
Denver vs NYG (10/15)	0 3	52 76	10 24	42 52		0 3	0.0%			5:36 9:24	1 10	Denver vs NYG (10/15)	0 14	140 75	20 59	120 16	6 3	3 7 2 4	42.9% 50.0%	0 0		8:56 6:04	2 25 3 25
Denver	0	67	21	46	2	1 5	20.0%	0 0	0 0.0%	9:35	3 15	Denver	0	42	10	32	1	1 4	25.0% 33.3%	0 0	0.0%	6:43	3 15
at LAC (10/22) Denver	7	32 79	4 53	28	4	0 3	0.0%	0	1 0.0% 0 0.0%	5:25 8:05	2 20	at LAC (10/22) Denver	7	74 29	26 9	48 20	4	1 3	33.3%	0 0	0.0%	8:17 6:37	3 25 2 10
at K.C. (10/30) Denver	14	111	20	91	6	1 2	50.0%	0 0	0 0.0%	6:55	3 30	at K.C. (10/30) Denver	3	88	37	51	7	0 2	0.0%	0 0	0.0%	8:23	0 0
at Phil. (11/5)	3 17	57 109	19 13	38 96	3	2 3	0.0% 66.7%		0 0.0% 0 0.0%	7:54 7:06	5 35	at Phil. (11/5)	ь 14	69 157	76	62 81	8	1 3	20.0% 33.3%	0 0	0.0%	8:28 6:32	5 30 1 10
Denver vs N.E. (11/12)	6 14	122 99	29 20	93 79	4 6	2 4 1 3	50.0% 33.3%		0 0.0% 1 100.0%	7:03	0 0	Denver vs N.E. (11/12)	3 13	67 85	32 34	35 51	3 6	2 4 0 2	50.0% 0.0%	0 0	0.0%	9:36 5:24	2 8 1 5
Denver vs Cin (11/19)	7	113	69 11	44		4 7	57.1% 50.0%		1 100.0% 0 0.0%	11:39 3:21	1 10	Denver vs Cin. (11/19)	0	47 84	12 10	35 74	5	2 5	40.0% 40.0%	0 0		8:23 6:37	1 10 2 10
Denver							22.07					Denver											
at Oak. (11/26) Denver												at Oak. (11/26) Denver											
at Mia. (12/3) Denver		-	-	-		-	-		-			at Mia. (12/3) Denver	-	-	-	-	-				-		
vs NYJ (12/10) Denver												vs NYJ (12/10) Denver											
at Ind. (12/14)												at Ind. (12/14)											
Denver at Was. (12/24)												Denver at Was. (12/24)											
Deriver vs K.C, (12/31)	_											Denver vs K.C. (12/31)							_				
Denver TOTALS		824	417	620	46	16 39 8 27	41.0%	1 1	1 100.0%	8:37	19 200 17 123	Denver TOTALS	43	747 925	264	453	48 54	16 42	38.1%	0 0	0.0%	8:08	21 127 14 118
Opponent TOTALS	61	580		558 HIRD ()			29.6%	1 1	2 50.0%	6:22	17 12	Opponent TOTALS	88	925					26.7%	0 3	0.0%	6:51	14 118
					(UAII		i Dwn.	4	th Dwn.		Penalties						1 00/		d Dwn.	4th	n Dwn.		Penalties
Denver	Pts.	Yds. R 137	ush 36	Pass 1st 0 101		Md. Att. 3 4	Pct. 75.09	Md. At	tt. Pct. 0 0.0%	<b>TOP</b> 11:16	No. Yds	Denver	Pts.	Yds. 62	Rush 18	Pass 1 44	st Dwn.	Md. Att.	Pct. 0.0%	Md. Att.	Pct. 0.0%	TOP 6:22	No. Yds.
vs LAC (9/11)	0	12	4	9	0	0 2	0.0%	0 (	0 0.0%	3:44	0 0	vs LAC (9/11)	14	139	6	133	9	0 4	0.0%	1 2	50.0%	8:38	2 30
Denver vs Dal. (9/17)	14 0	104 47	59 14	45 33		5 5 1 4	100.0° 25.0%			7:29 7:31	3 30 3 20	Denver vs Dal. (9/17)	7	43 131	36 19	7 112	6 11	0 3	0.0% 25.0%	0 0 0	0.0% 0.0%	7:45 7:15	5 31 2 19
Denver at Buf. (9/24)	3	76 73	40 18	36 55		2 4 0 2	50.0% 0.0%	0	1 0.0% 0 0.0%	9:03 5:57	3 20	Denver at Buf. (9/24)	0	79 35	13 23	66 12	4	1 2	50.0% 42.9%	0 1	0.0%	4:25 10:25	2 25 1 5
Denver	6	59 -5		-11 -3	3	1 3	33.3° 0.0%	0	0 0.0%	7:41	0 0	Denver	0	34 94	2	32	1	1 5	20.0%	0 0		7:20 7:40	1 0 2 10
vs Oak. (10/1) Denver	0	-5 74	-2	61	4	1 4	25.0%	0 0	1 0.0% 0 0.0%	7:19	1 0	vs Oak. (10/1) Denver	3	146	3	143	7	1 3	33.3%	0 2	0.0%	6:58	3 11
vs NYG (10/15) Denver	3	75 58	21	54 36		0 3	0.0%	0 0	0 0.0%	7:06	1 0	vs NYG (10/15) Denver	3	40 84	44	-4 68	2	1 4	25.0% 33.3%	0 0	0.0%	8:02 6:45	1 37 4 33
at LAC (10/22) Denver	0	46 136	-	41 57		0 3	0.0%	0 0	0 0.0%	6:59 10:03		at LAC (10/22) Denver	7	90 120	45 36	45 84	4	2 3	66.7% 50.0%	0 0	0.0%	8:15 6:38	1 6
at K.C. (10/30)	3	22	4	18		1 4	25.0%	0 0	0 0.0%	4:57	1 14	at K.C. (10/30)	9	55	18	37	2	0 4	0.0%	0 0	0.0%	8:22	3 25
Denver at Phil. (11/5)	0	51 90	3 72	48 18	2 7	1 2 2	50.0% 50.0%		0 0.0% 1 100.0%	5:06 9:54	0 0	Denver at Phil. (11/5)	14 7	49 63	6 36	43 27	5	1 4	25.0% 0.0%	1 1 1	100.0% 50.0%	8:38 6:22	6 35 1 5
				62	7	3 4	75.0%			10:07 4:53	1 10	Denver vs N.E. (11/12)	0	40 109	9 20	31 89	2	1 3	33.3% 33.3%	0 0	0.0%	3:31 11:29	2 10 0 0
Denver vs N F (11/12)	7	110			6	0 0	0.0%																
vs N.E. (11/12) Denver	7 7 3	103 65	48 25 27	78 38	3	0 0 3 5	0.0%	0 0	0.0%	7:27	1 10	Denver	7	116	4	112	6	3 4			0.0%		2 20
vs N.E. (11/12) Denver vs Cin. (11/19) Denver		103	25	78	3			0 0	0 0.0%			Denver vs Cin. (11/19) Denver	7 7		4 22		6 3	3 4 3 4	75.0% 75.0%		0.0%	7:36 7:24	2 20 0 0
vs N.E. (11/12) Denver vs Cin. (11/19)	7 7 3	103 65	25	78 38	3	3 5	60.0%	0 0	0.0%	7:27		vs Cin. (11/19)	7 7 7	116	4	112	6 3	3 4			0.0%		
vs N.E. (11/12) Denver vs Cin. (11/19) Denver at Oak. (11/26) Denver at Mia. (12/3)	7 7 3	103 65	25	78 38	3	3 5	60.0%	0 0	0.0%	7:27		vs Cin. (11/19) Derver at Oak. (11/26) Derver at Mia. (12/3)	7 7	116	4	112	6 3	3 4			0.0%		
vs N.E. (11/12) Denver vs Cin. (11/19) Denver al Oak. (11/26) Denver	7 7 3	103 65	25	78 38	3	3 5	60.0%	0 0	0.0%	7:27		vs Cin. (11/19) Denver at Oak. (11/26) Denver	7 7	116	4	112	63	3 4			0.0%		
vs N.E. (11/12) Deriver vs Cin. (11/19) Deriver at Oak. (11/26) Deriver at Mia. (12/3) Deriver	7 7 3	103 65	25	78 38	3	3 5	60.0%	0 0	0.0%	7:27		vs Cin. (11/19) Denver at Cak. (11/26) Denver at Mia. (12/3) Denver	7 7	116	4	112	6 3	3 4			0.0%		
se N.E. (11/12) Deriver vol Cin. (11/19) Deriver at Oak (11/26) Deriver at Mik. (122) Deriver at Mik. (122) Deriver at Mik. (1274) Deriver Deriv	7 7 3	103 65	25	78 38	3	3 5	60.0%	0 0	0.0%	7:27		s Din, (11.19) Denver af Dak (11.26) Denver at Mia (122) Denver with (12.10) Denver at Indi, (12.14) Denver at Indi, (12.14) Denver	777	116	4	112	633	3 4			0.0%		
se N.E. (11/12) Deriver we Gim (11/19) Deriver d Deriver d Deriver d Mill (122) Deriver d Mill (1220) Deriver d Mill (122/4) Deriver d Will (122/4) Deriver d Will (122/4) Deriver	7 7 3	103 65	25	78 38	3	3 5	60.0%	0 0	0.0%	7:27		s Em. (11.19) Denver af Dak (11.26) Denver af Ma (12.2) Denver af Ma (12.2) Denver si N/d (12.10) Denver af Ma (12.14) Denver af Ma (12.14) Denver af Ma (12.14) Denver	777	116	4	112	633	3 4			0.0%		
vs N.E. (11/12) Donver vs Om (11/19) Donver al dok. (11/26) Donver vs NV (12/20) Denver al had. (12/20) Denver al had. (12/24) Denver al dws. (12/24)	7 7 3 0	103 65 39	25 27 6	78 38 33 33	3 2	3 5	60.09 25.09	0 0	0 0.0%	7:27 7:33		vs Dim, (117.9)           Denver           al Das, (112.6)           Denver           al Mia, (127.3)           Denver           vii Wei (127.0)           Denver           al Mia, (127.3)           Denver           al Mia, (127.0)           Denver           al Mid, (127.0)           Denver           al Mid, (127.4)           Denver           al Wei, (127.4)	777	116	4	112	43	3 4	75.0% 75.0%		0.0%	7:36 7:24	

## DENVER BRONCOS 2017 HALF-BY-HALF STATISTICS

					FIRST	H/	۱LF													S	ECON	DH	ALF							
	Pts.	Yds.	Rush		1st Dwn.		3rd Att.	Dwn. Pct.	Md.	4th E Att.	)wn. Pct.	тор	F	enaltie . Yd	-		Pts.	Yds.	Rush		1st Dwn.	Md.	3rd	Dwn. Pct.	Md.	4th D Att.	lwn. Pct.	TOP	Pen No.	nalties Yds.
Denver	14	153	88	65	12	5	8	63.0%	0	0	0.0%	16:35	1	4		Denver	10	168	52	116	11	3	7	42.9%	0	4	0.0%	17:38	2	22
vs. LAC (9/11)	1	110	58	52	8	3	6	50.0%	0	0	0.0%	13:25	2			vs. LAC (9/11)	14	139	12	133	9	0	6	0.0%	1	2	50.0%	12:22	2	30
Denver vs Dal. (9/17)	21 10	246 97	96 12	179 85	17	4	7	57.0% 17.0%	0	0	0.0%	18:36 11:24	0			Denver vs Dal. (9/17)	21 7	134 171	82 28	52 143	9 11	5	8	62.5% 25.0%	0	0	0.0%	15:14 14:46	8	61 39
Denver	13	211	58	153	13	3	8	37.5%		0	0.0%	15:56	5			Denver	3	155	53	102	8	3	6	50.0%	0	2	0.0%	13:38	5	50
at Buf. (9/24)	13	371	34	130	9	3	7	42.9%	0	0	0.0%	14:04	5	4	L I	at Buf. (9/24)	13	99	41	67	7	3	9	33.3%	0	0	0.0%	16:22	3	25
Denver vs Oak. (10/1)	10	205 165	71 23	134 142	12 5	3	8	38.0% 17.0%	0	0	0.0%	17:56 12:04	5			Denver vs Oak. (10/1)	6	93 89	72	21 88	4	2	8	25.0% 16.6%	0	0	0.0%	15:01 14:59	1	5 30
Denver	3	192	30	162	8	3	10	30.0%	0	0	0.0%	14:32	3			Denver	7	220	16	204	11	2	7	11.8%	0	2	0.0%	14:52	2	11
vs NYG (10/15)	17		83	68	7	3	7	43.0%	0	0	0.0%	15:28	4	4		vs NYG (10/15)	6	115	65	50	5	1	7	14.3%	0	0	0.0%	15:08	1	37
Denver at LAC (10/22)	0 14	109 106	31 30	78 76	4	2	9	22.0% 17.0%	0	0	0.0%	16:18 13:42	5			Denver at LAC (10/22)	0	142 136	38 50	116 86	8	1	5	20.0% 33.3%	0	2	0.0%	14:46 15:14	5	38 35
Denver	3		62	46	5	2	8	25.0%	0	0	0.0%	14:42	4	3		Denver	16	256	115	141	18	3	-	60.0%	0	1	0.0%	16:41	3	23
at K.C.(10/30)	17	199	57	142	13	1	4	25.0%	0	0	0.0%	15:18	3	3	)	at K.C.(10/30)	12	77	22	55	3	1	8	12.5%	0	0	0.0%	13:19	4	39
Denver at Phil. (11/5)	9 31	126 266	26 89	100 177	7	1	7	14.0% 50.0%	0	0	0.0%	16:22 13:38	9			Denver at Phil. (11/5)	14 20	100 153	91 108	9 45	7 10	2	6	33.3% 28.6%	1	1	100.0%	13:44 16:16	5	35 15
Denver	9	189	61	128	8	4	8	50.0%	0	0	0.0%	16:39	2	8		Denver	7	150	57	93	9	4	7	57.1%	0	0	0.0%	13:38	3	20
vs N.E. (11/12)	27	184	54	130	14	1	5	20.0%	1	1	100.0%	13:21	1	5		vs N.E. (11/12)	14	212	45	167	12	3	6	50.0%	0	2	0.0%	16:22	0	0
Denver vs Cin. (11/19)	7 13	160 95	81 21	79 74	11 5	6	12 7	50.0% 43.0%	1	1	100.0%	20:02 9:58	2			Denver vs Cin. (11/19)	10 7	181 95	31 28	159 67	9 5	6	9 8	66.7% 50.0%	0	1	0.0%	15:09 14:51	3	30 4
Denver																Denver														
at Oak. (11/26)																at Oak. (11/26)														
Denver																Denver														
at Mia. (12/3)																at Mia. (12/3)														
Denver vs NYJ (12/10)																Denver vs NYJ (12/10)														_
Denver	-	-	-	-			-				-			-		Denver	-	-	-	-			-				_			
at Ind, (12/14)																at Ind, (12/14)														
Denver																Denver														
at Was. (12/24)																at Was. (12/24)														
Denver vs K.C. (12/31)																Denver vs K.C. (12/31)														
DEN. SEASON TOT. OPP. TOT.	89	1699 1744	533 438	1124 1016	97 84	33	85 60	38.8% 65.0%	1	1 5	100.0%	16:45 13:14	36			DEN. SEASON TOT. Opp. Tot.	80	1499 1133	573 292	1004 857	89 63	29	62 58	46.8% 29.3%	0	10	0.0%	15:02 14:57	32 24	260 239

### DENVER BRONCOS 2017 TIME SPENT IN LEAD CHART

		LE	D	TI	ED	BEH	IND
GAME	W/L	TIME	PCT	TIME	PCT	TIME	PCT
vs. LAC (9/11)	W, 24-21	40:22:00	67.3%	19:38:00	32.7%	0:00:00	0.0%
vs. Dal (9/17)	W, 42-17	47:40:00	79.4%	12:20:00	20.6%	0:00:00	0.0%
at Buf. (9/24)	L, 26-16	13:51:00	23.1%	23:34:00	39.3%	22:35:00	37.6%
vs. Oak. (10/1)	W, 16-10	53:11:00	88.6%	6:49:00	11.4%	0:00:00	0.0%
vs. NYG (10/15)	L, 23-10	0:00:00	0.0%	8:06:00	13.5%	51:54:00	86.5%
at LAC (10/22)	L, 21-0	0:00:00	0.0%	7:33:00	12.6%	52:27:00	87.4%
at K.C. (10/30)	L, 29-19	0:00:00	0.0%	5:31:00	9.2%	54:29:00	90.8%
at Phi. (11/5)	L, 51-23	4:01:00	6.7%	4:25:00	7.4%	51:34:00	85.9%
vs. N.E. (11/12)	L, 41-16	0:00:00	0.0%	2:24:00	4.0%	57:36:00	96.0%
vs. Cin. (11/19)	L, 20-17	2:46:00	4.6%	7:54:00	13.2%	49:20:00	82.2%
at Oak. (11/26)							
at Mia. (12/3)							
vs. NYJ (12/10)							
at Ind. (12/14)							
at Was. (12/24)							
vs. K.C. (12/31)							
	TOTAL	161:51:00	27.0%	98:14:00	16.4%	339:55:00	56.7%
	AVERAGE	16:11:06	<i>LI</i> .U/0	9:49:24	10.4 /0	33:59:30	JU.1 70

									BBU	NCOS		יטטון	DNENT
Yards	TD Length	TD Drive Length	Posession Time	TDs	Plays	TDs	YARDS		TD	FG		TD	FG
1-9 yards	9	-	00:00-00:59	1	1	-	(MINUS)		-	-		-	2
10-19 yards	6	-	01:00-01:59	1	2	1	0-9		-	2		2	2
20-29 yards	2	1	02:00-02:59	3	3	1	10-19		-	1		2	2
30-39 yards	-	-	03:00-03:59	4	4	-	20-29		1	-		1	2
40-49 yards	-	1	04:00-04:59	4 1	4 5	-	30-39		-	_		2	2
50-59 yards	-	3	05:00-05:59	1	6	1	40-49		1	2		3	1
60-69 yards	-	-	06:00-06:59	3	7	1 2	40-49 50-59		3	4		-	2
				-									
70-79 yards	-	9	07:00-07:59	2	8	2	60-69		-	4		3	2
80-89 yards	-	3	08:00-08:59	1	9	1	70-79		9	4		10	1
90-99 yards	-	-	09:00-09:59	-	10	3	80-89		3	-		-	-
			10:00-10:59	-	11	-	90-99		-	-		3	-
			11:00-11:59	-	12	-	TOTAL		17	17		26	17
			12:00-12:59	-	13	3							
			13:00-13:59	-	14	2							
			14:00-14:59	-	15	1							
			15:00 +	-	16	-							
TOTAL	17	17	13.00	17	10	17							
IOTAL	17	17	I	1/		17							
004714								47.0					
2017 LU	JNGE	SI/SH	ORTEST SC	UKIN	NG DRI	VES	20	17 G/	AIVIE-U	OPENI	NG DH	IVES	
									BRONCO	DS .		OPPONEN	т
MOST PLAYS								Pts.	FD	Yds.	Pts.	FD	Yds.
Broncos:	15	(vs. Dal, S	Sept. 17, TD, 75 yds	5., 7:04)			vs. LAC (9/11)	0	1	13	0	1	21
Opponent:	16		st vs. N.E., Nov. 12				vs. Dal (9/17)	7	4	78	0	0	9
FEWEST PLAYS	10	(0000) 10		,,	,,		at Buf. (9/24)	0	0	-1	0	0	0
Broncos:	2	(vs Dal S	Sept. 17, TD, 23 yds	0.14)			vs. Oak. (10/1)	0	0	-2	0	0	7
Opponent:	1		Sept. 11, TD, 38 yd				vs. NYG (10/15)	0	0	4	3	4	, 69
MOST YARDS	1	(VS. LAC, .	Sept. 11, 1D, 58 yu	5., 0.07	)			0	0	4 29	0	4 2	44
	00		Oct 4 TD 7 alars	2.47)			at LAC (10/22)				-		
Broncos:	88	-	Oct. 1, TD, 7 plays,				at K.C. (10/30)	0	0	4	0	1	24
Opponent:	99	(vs. Oak,	Oct. 1, TD, 5 plays,	2:23)			at Phi. (11/5)	3	3	41	7	4	75
FEWEST YARDS							vs. N.E. (11/12)	3	2	58	0	0	5
Broncos:	3	(at Oak.,	Oct. 1, FG, 5 plays,	2:07)			vs. Cin. (11/19)	0	0	3	0	0	4
Opponent:	-3	(at Buf., S	Sept. 24, FG, 4 play	s, 1:37)			at Oak. (11/26)						
MOST TIME							at Mia. (12/3)						
Broncos:	8:16	(vs. LAC, S	Sept. 11, FG, 14 pla	ays, 78 y	yds.)		vs. NYJ (12/10)						
Opponent:	7:31	(vs. N.E.,	Nov. 12, TD, 16 pla	iys, 94 y	/ds.)		at Ind. (12/14)						
LEAST TIME							at Was. (12/24)						
Broncos:	0:14	(vs. Dal, S	Sept. 17, TD, 2 play	s, 23 yd	ls.)		vs. K.C. (12/31)						
Opponent:	0:07	(vs. LAC, S	Sept. 11, TD, 1 play	, 38 yd	s.)		TOTAL	13	10	227	10	12	258
			,								1		
							0017						
							2017	ZND	HALI	UPEI		DRIVES	
									BRONCO	DS .		OPPONEN	т
								Pts.	FD	Yds.	Pts.	FD	Yds.
							vs. LAC (9/11)	7	2	43	0	0	4
							vs. Dal (9/17)	, 7	6	75	0	1	10
								3	3	49		0	10
							at Buf. (9/24)				0		
							vs. Oak. (10/1)	3	1	55	0	0	-3
							vs. NYG (10/15)	0	1	18	0	1	19
							at LAC (10/22)	0	1	18	0	0	5
							at K.C. (10/30)	3	3	60	0	0	7
							at Phi. (11/5)	0	0	3	7	6	77
							vs. N.E. (11/12)	7	5	75	7	4	75
									-			•	
							vs. Cin. (11/19)	0	2	40	0	0	9

at Oak. (11/26) at Mia. (12/3) vs. NYJ (12/10) at Ind. (12/14) at Was. (12/24) vs. K.C. (12/31) **TOTAL 30** 

204

12

24

436

14

	3	BRONC	DS 201	7 GAM	E-BY-(	GAME SCORING DRIVES	
Opponent	Plays	Yards	Time	Res.	Qtr	Scoring Play	Quarterback
vs. LAC (9/11)	13	70	6:05	TD	1	Fowler III 5 yd. pass from Siemian	Siemian
	9	56	4:38	TD	2	Siemian 1 yd. run	Siemian
	6	43	3:00	TD	3	Fowler III 6 yd. pass from Siemian	Siemian
	14	78	8:16	FG	3	McManus 20 yd. Field Goal	Siemian
vs. Dal. (9/17)	8	78	3:45	TD	1	Sanders 10 yd. pass from Siemian	Siemian
	14	81	6:45	TD	2	C. Anderson 16 yd. pass from Siemian	Siemian
	8	51	2:42	TD	2	Sanders 6 yd. pass form Siemian	Siemian
	15	75	7:04	TD	3	Green 2 yd. pass from Siemian	Siemian
	2	23	0:14	TD	3	C. Anderson 23 yd. run	Siemian
at Buf. (9/24)	12	53	5:03	FG	1	McManus 38 yd. Field Goal	Siemian
	3	79	1:15	TD	2	Charles 12 yd. run	Siemian
	9	58	2:09	FG	2	McManus 35 yd. Field Goal	Siemian
	10	49	4:58	FG	3	McManus 28 yd. Field Goal	Siemian
vs. Oak. (10/1)	7	88	3:17	TD	1	Derby 22 yd. pass from Siemian	Siemian
	8	79	4:08	FG	1	McManus 28 yd. Field Goal	Siemian
	6	55	3:08	FG	3	McManus 36 yd. Field Goal	Siemian
	5	3	2:07	FG	3	McManus 46 yd. Field Goal	Siemian
vs. NYG (10/15)	9	70	3:06	FG	2	McManus 28 yd. Field Goal	Siemian
	7	58	2:03	TD	4	Heuerman 13 yd. pass from Siemian	Siemian
at LAC (10/22)						None	
at K.C. (10/30)	13	71	7:07	FG	2	McManus 27 yd. Field Goal	Siemian
	9	60	4:19	FG	3	McManus 34 yd. Field Goal	Siemian
	10	80	5:44	TD	3	Booker 6 yd. run	Siemian
	10	75	2:46	TD	4	Derby 11 yd. pass from Siemian	Siemian
at Phi. (11/5)	9	41	4:25	FG	1	McManus 52 yd. Field Goal	Osweiler
	4	8	1:00	FG	2	McManus 53 yd. Field Goal	Osweiler
	12	69	6:12	FG	2	McManus 24 yd. Field Goal	Osweiler
	13	75	8:15	TD	4	Thomas 1 yd. pass from Osweiler	Osweiler
vs. N.E. (11/12)	8	58	3:57	FG	1	McManus 39 yd. Field Goal	Osweiler
	8	64	3:06	FG	1	McManus 33 yd. Field Goal	Osweiler
	12	63	6:11	FG	2	McManus 36 yd. Field Goal	Osweiler
	13	75	7:06	TD	3	Thomas 7 yd. pass from Osweiler	Osweiler
vs. Cin. (11/19)	14	75	6:25	TD	1	Anderson 3 yd. run	Osweiler
	7	17	2:14	FG	3	McManus 45 yd. Field Goal	Osweiler
	10	75	3:51	TD	4	Thomas 17 yd. pass from Osweiler	Osweiler
AVERAGE	9.3	60.4	4:18				
TD AVG.	9.5	68.1	4:24				
FG AVG.	9.1	52.7	4:12				

					DE	NVER BR	ONCO	<b>DS 20</b> 1	17 SEASO	N THIRD D	OWN DISTA	NCE CHART				
Game	TOTA Md.	L 3RD I Att.	DOWNS Pct.	Md.	RUSH Att.	HNG Pct.	Md.	PASS Att.	SING Pct.	Penalty	3RD DOW Yds. Needed	N TOTALS Yds. Gained	YARDS Run	GAINED Pass	3RD DOWN Yds. Needed	AVERAGES Yds. Gained
Denver	8	15	53.0%	1	3	33.3%	7	12	58.3%	1	97	75	-7	67	6.5	5.0
vs. LAC (9/11)	3	12	25.0%	0	1	0.0%	3	11	27.3%	1	71	33	0	33	5.9	2.8
Denver	9	15	60.0%	2	6	33.3%	7	9	77.7	0	85	79	-16	95	5.6	5.2
vs. Dal. (9/17)	3	14	21.0%	0	2	0.0%	3	12	8.3%	2	75	47	7	40	5.3	3.4
Denver	6	14	43.0%	3	4	75.0%	3	10	30.0%	2	95	89	9	80	6.7	5.7
at Buf. (9/24)	6	16	38.0%	1	2	50.0%	5	14	33.0%	0	152	89	12	77	9.5	4.8
Denver vs Oak. (10/1)	5	16 12	31.0% 17.0%	1	4	25.0% 33.3%	4	12 9	33.3% 11.1%	3	164 96	89 21	5 -5	84 26	5.5 8.0	10.3 1.8
Denver	5	17	29.0%	3	4	75.0%	1	13	7.7%	1	139	85	13	72	8.2	5.0
vs. NYG (10/15)	4	14	29.0%	1	6	16.7%	3	8	21.4%	4	106	48	17	31	7.6	3.4
Denver	3	14	21.0%	2	5	40.0%	1	9	11.0%	4	113	70	11	59	8.1	5.0
at LAC (10/22)	3	12	25.0%	_	2	0.0%	3	10	30.0%		116	64	-10	74	9.6	5.3
Denver at K.C. (10/30)	5	13 12	38.0% 17.0%	2	3	66.6% 0.0%	3	10 11	30.0% 18.2%	2	72 92	68 34	31 -2	37 36	5.5 7.7	5.2 2.8
Denver	3	13	23.0%	0	0	0.0%	3	13	23.0%	5	142	62	0	62	10.9	4.8
at Phi. (11/5)	5	13	38.0%	1	7	14.3%	4	6	66.7%	1	86	55	3	52	6.6	4.2
Denver vs. N.E. (11/12)	8	15 11	53.0% 36.0%	1	1 5	100.0% 20.0%	7	14 6	50.0% 50.0%	1	80 45	153 56	3 21	150 35	10.0 11.2	19.1 7.0
Denver	12	21	57.0%	4	6	50.0%	8	15	53.3%	1	147	153	29	124	12.3	12.8
vs. Cin. (11/19)	7	15	47.0%	1	5	20.0%	6	10	60.0%	0	80	57	-14	71	11.4	8.1
Denver at Oak. (11/26)		_			_			_								
Denver		-			-			-								
at Mia. (12/3)																
Denver																
vs. NYJ (12/10)																
Denver at Ind. (12/14)																_
Denver																
at Was. (12/24)																
Denver																
vs. K.C. (12/31)																
DENVER TOTAL	64	153	41.8%	19	36	52.8%	44	117	37.6%	20	1134	923	78	830	17.7	14.4
OPPONENT TOTAL	39	131	29.8%	6	44	13.6%	33	97	34.0%	15	919	504	29	475	23.6	12.9

	DENVER BRONCOS 2017 SEASON FIELD POSITION CHART									
		CUMULATIVE	AVG.	INSIDE	AT	INSIDE	AT	PAST	INSIDE	
Game	OFF. DRIVES	STARTING LINE	START	OWN 20	OWN 20	50	50	50	OPP. 20	
Denver	12	382	32	2	1	10	0	2	0	
vs. LAC (9/11)	11	348	32	2	0	9	0	2	0	
Denver	12	323	27	4	1	11	0	1	0	
vs. Dal. (9/17)	13	489	38	1	0	10	0	3	0	
Denver	12	261	24	2	1	12	0	0	0	
at Buf. (9/24)	12	477	40	0	1	9	0	3	0	
Denver	12	346	29	5	0	10	0	2	1	
vs Oak. (10/1)	12	296	25	4	1	12	0	0	0	
Denver	13	351	27	2	1	13	0	0	0	
vs. NYG (10/15)	11	343	31	1	0	10	0	1	0	
Denver	13	301	23	6	0	12	0	1	0	
at LAC (10/22)	12	357	30	4	0	11	0 0	1	0	
Denver	14	335	24	2	3	14	0	0	0	
at K.C. (10/30)	14	560	40	2	0	9	0	5	0	
Denver	12	313	26	2	0	11	0	1	0	
at Phi. (11/5)	12	528	38	0	0	11	0	3	2	
				-			-			
Denver	10 10	237 341	24 38	2	0	10 5	0	0 3	0	
vs. N.E. (11/12)					0		0		-	
Denver	12	378	32	2	1	9	0	3	0	
vs. Cin. (11/19)	12	398	33	4	0	9	0	3	1	
Denver										
at Oak. (11/26)										
Denver										
at Mia. (12/3)										
Denver										
vs. NYJ 12/10)										
Denver										
at Ind. (12/14)										
Denver										
at Was. (12/24)										
Denver										
vs. K.C. (12/31)										
DENVER TOTAL	122	3227	268	27	8	98	0	11	0	
OPPONENT TOTAL	121	4137	345	19	2	81	0	23	3	

		DENVER BRONCOS 2017 SEASON GOAL-TO-GO CHART											
Game		TD BREAKDOWN				SCORING EFFICIENCY			FAILED				
	Pos.	TDs	Run	Pass	TD%	FGs	Score%	MFG	DWN	TO	EOH		
Denver	3	2	1	1	66.7%	1	100.0%	0	0	0	0		
vs. LAC (9/11)	1	1	0	1	100.0%	0	100.0%	0	0	0	0		
Denver	3	3	0	3	100.0%	0	100.0%	0	0	0	0		
vs. Dal. (9/17)	2	1	0	1	100.0%	0	50.0%	0	1	0	0		
Denver	0	0	0	0	0.0%	0	0.0%	0	0	0	0		
at Buf. (9/24)	3	2	0	2	66.7%	1	100.0%	0	0	0	0		
Denver	2	0	0	0	0.0%	1	50.0%	1	0	0	0		
vs Oak. (10/1)	0	0	0	0	0.0%	0	0.0%	0	0	0	0		
Denver	2	0	0	0	0.0%	1	50.0%	0	1	0	0		
vs. NYG (10/15)	1	0	0	0	0.0%	1	100.0%	0	0	0	0		
Denver	0	0	0	0	0.0%	0	0.0%	0	0	0	0		
at LAC (10/22)	2	1	0	1	100.0%	0	100.0%	0	1	0	0		
Denver	2	1	1	0	100.0%	1	50.0%	0	0	0	0		
at K.C. (10/30)	2	0	0	0	0.0%	1	100.0%	0	0	1	0		
Denver	2	1	0	1	100.0%	1	50.0%	0	0	0	0		
at Phi. (11/5)	3	3	1	2	100.0%	0	100.0%	0	0	0	0		
Denver	1	1	0	1	100.0%	0	100.0%	0	0	0	0		
vs. N.E. (11/12)	4	2	1	1	50.0%	1	50.0%	0	0	1	0		
Denver	2	1	1	0	100.0%	0	100.0%	0	0	1	0		
vs. Cin. (11/19)	1	1	0	1	100.0%	0	100.0%	0	0	0	0		
Denver	Í			-	-		-						
at Oak. (11/26)													
Denver													
at Mia. (12/3)													
Denver													
vs. NYG (12/10)													
Denver													
at Ind. (12/14)													
Denver													
at Was. (12/24)													
Denver													
vs. K.C. (12/31)													
DENVER TOTAL	17	9	3	6	52.9%	5	82.4%	1	1	1	0		
OPPONENT TOTAL	19	11	2	9	57.9%	4	78.9%	0	2	2	0		

		DENVER BRONCOS 2017 SEASON RED ZONE CHART										
			) BREAKDOV		SCORING EFFICIENCY				FAILED			
Game	Pos.	TDs	Run	Pass	TD%	FGs	Score%	MFG	DWN	TO	EOH	
Denver	5	3	1	2	60.0%	1	80.0%	1	0	0	0	
vs. LAC(9/11)	2	2	0	2	100.0%	0	100.0%	0	0	0	0	
Denver	4	4	0	4	100.0%	0	100.0%	0	0	0	0	
vs. Dal. (9/17)	3	1	0	1	33.3%	0	33.3%	0	1	1	0	
Denver	3	1	1	0	33.3%	2	100.0%	0	0	0	0	
at Buf. (9/24)	3	2	0	2	66.7%	1	100.0%	0	0	0	0	
Denver	4	0	0	0	0.0%	3	75.0%	1	0	0	0	
vs Oak. (10/1)	0	0	0	0	0.0%	0	0.0%	0	0	0	0	
Denver	4	1	0	1	25.0%	1	50.0%	1	1	0	0	
vs. NYG (10/15)	2	1	0	1	50.0%	1	100.0%	0	0	0	0	
Denver	1	0	0	0	0.0%	0	0.0%	0	1	0	0	
at LAC (10/22)	2	1	0	1	100.0%	0	50.0%	0	1	0	0	
Denver	4	2	1	1	100.0%	2	100.0%	0	0	0	0	
at K.C. (10/30)	3	0	0	0	0.0%	2	100.0%	0	0	1	0	
Denver	2	1	0	1	50.0%	1	100.0%	0	0	0	0	
at Phi. (11/5)	4	4	1	3	100.0%	0	0.0%	0	0	0	0	
Denver	3	1	0	1	33.3%	2	100.0%	0	0	1	0	
vs. N.E. (11/12)	6	4	3	1	67.0%	2	100.0%	0	0	0	0	
Denver	3	2	1	1	67.0%	0	67.0%	0	0	0	0	
vs. Cin. (11/19)	2	2	0	2	100.0%	0	100.0%	0	0	0	0	
Denver						-						
at Oak. (11/26)												
Denver												
at Mia. (12/3)												
Denver												
vs. NYJ (12/10)												
Denver at Ind. (12/14)												
Denver at Was. (12/24)												
Denver												
vs. K.C. (12/31)												
DENVER TOTAL	33	15	4	11	45.5%	12	81.8%	3	2	1	0	
OPPONENT TOTAL	27	17	4	14	85.0%	6	85.2%	0	2	2	0	

### **DENVER BRONCOS 2017 SEASON LEADERS BY CATEGORY**

Category	Player	AFC Rank	AFC Leader	NFL Rank	NFL Leader
Scoring	Brandon McManus - 69	T-7th	Stephen Gostkowski, N.E 106	T-16th	Greg Zuerlein, LAR - 115
Rushing Yards	C.J. Anderson - 573	7th	Le'Veon Bell, Pit 886	13th	Le'Veon Bell, Pit 886
Passing Yards	Trevor Siemian - 1,669	14th	Tom Brady, N.E 3,146	27th	Tom Brady, N.E 3,146
Passer Rating	Trevor Siemian - 76.8	14th	Tom Brady, N.E 110.9	30th	Alex Smith, K.C 110.9
Receiving Yards	Demaryius Thomas - 633	9th	Antonio Brown, Pit 1,026	16th	Antonio Brown, Pit 1,026
Receptions	Demaryius Thomas - 53	6th	Antonio Brown, Pit 70	13th	Antonio Brown, Pit - 70
Gross Punting Avg	Riley Dixon - 45.4	11th	Brett Kern, Ten 51.9	17th	Brett Kern, Ten 51.9
Net Punting Avg	Riley Dixon - 39.9	13th	Brett Kern, Ten 45.6	24th	Brett Kern, Ten 45.6
Interceptions	Trevor Siemian - 7	T-35th	11 tied - 0	T-41st	21 tied - 0
Sacks	Von Miller - 8	T-5th	Calais Campbell, Jac 11.5	T-8th	Two tied - 11.5
Kickoff Ret. Avg	Devontae Booker - 21.3	14th	Cordarrelle Patterson, Oak 30.8	13th	Cordarrelle Patterson, Oak 30.8
Punt Ret. Avg	Isaiah McKenzie - 9.3	4th	Michael Campanaro, Bal 23.0	13th	Jamal Agnew, Det 16.8

### HOW THE BRONCOS RANK IN THE AFC AND NFL — 2017 SEASON

0//	T-1-1				
Offense	Total	AFC Rank	AFC Leader	NFL Rank	NFL Leader
Points Per Game	Denver - 18.3	12th	New England - 29.0	24th	Philadelphia - 32.0
Total Yards Per Game	Denver - 329.8	7th	New England - 410.5	18th	New England - 415.7
Yards Per Play	Denver - 4.90	10th	Kansas City - 6.09	26th	New Orleans - 6.40
Rushing Yards Per Game	Denver - 112.9	8th	Jacksonville - 160.6	15th	Jacksonville - 160.0
Net Passing Yds. Per Game	Denver - 216.9	7th	New England - 304.5	18th	New England - 304.5
Interceptions (fewest)	Denver - 14	15th	New England - 2	31st	New England - 2
First Downs Per Game	Denver - 19.1	T-7th	New England - 25	T-19th	New England - 25.0
Third-Down Efficiency	Denver - 41.83%	2nd	New England - 45.45%	8th	Carolina - 46.85%
Fourth-Down Efficiency	Denver - 20.00%	T-13th	Jacksonville - 66.67%	T-25th	New Orleans - 77.78%
Red-Zone Efficiency	Denver - 45.45%	13th	Oakland - 61.90%	29th	Philadelphia - 73.53%
Kickoff Ret. Avg.	Denver - 23.4	4th	Baltimore - 28.4	8th	Los Angeles Rams - 29.3
Punt Ret. Avg.	Denver - 9.0	7th	Baltimore - 12.6	12th	Detroit - 16.5
Defense	Total	AFC Rank	AFC Leader	NFL Rank	NFL Leader
Points Per Game	Denver - 25.9	T-13th	Jacksonville - 14.1	T-27th	Jacksonville - 14.1
Total Yards Per Game	Denver - 283.2	2nd	Jacksonville - 275.6	3rd	Jacksonville - 275.6
Yards Per Play	Denver - 4.78	4th	Jacksonville - 4.48	5th	Jacksonville - 4.48
Rushing Yards Per Game	Denver - 85.5	1st	Denver - 85.5	4th	Philadelphia - 71.0
Net Passing Yds. Per Game	Denver - 283.2	4th	Jacksonville - 162.0	5th	Jacksonville - 162.0
Interceptions Thrown (most)	Denver - 5	14th	Baltimore - 13	T-25th	Baltimore - 13
First Downs Per Game	Denver - 16.7	3rd	Jacksonville - 15.7	4th	Two Teams - 15.7
Third-Down Efficiency	Denver - 29.7%	1st	Denver - 33.3%	4th	Minnesota - 28.6%
Fourth-Down Efficiency	Denver - 33.3%	T-4th	Jacksonville - 14.3%	T-7th	Two Teams - 14.3%
Red-Zone Efficiency	Denver - 62.9%	14th	Los Angeles Chargers - 40.0%	27th	Los Angeles Chargers - 40.0%
Kickoff Ret. Avg.	Denver - 28.7	16th	Cleveland- 13.9	32nd	Cleveland - 13.9
Punt Ret. Avg.	Denver - 10.5	14th	Buffalo - 4.9	26th	San Francisco - 2.5

### 2017 DENVER BRONCOS WEEK-BY-WEEK NFL RANKINGS

		OFFENSE			DEFENSE	
Game	Total	Rush	Pass	Total	Rush	Pass
vs. Los Angeles Chargers (9/11)	14th (321.0)	5th (140.0)	19th (181.0)	9th (249.0)	T-10th (64.0)	13th (185.0)
vs. Dallas Cowboys (9/17)	12th (350.0)	1st (159.0)	21st (191.5)	4th (285.5)	4th (52.0)	4th (206.5)
at Buffalo Bills (9/24)	11th (355.7)	3rd (143.0)	212.7 (20th)	4th (263.0)	1st (59.7)	11th (203.3)
vs. Oakland Raiders (10/1)	13th (341.3)	T-3rd (143.0)	23rd (198.3)	1st (260.8)	1st (50.8)	10th (210.0)
vs. New York Giants (10/15)	13th (341.3)	3rd (143.0)	24th (198.3)	1st (260.8)	1st (50.8)	11th (210.0)
at Los Angeles Chargers (10/22)	12th (355.4)	9th (123.6)	14th (231.8)	1st (261.8)	2nd (70.2)	6th (191.6)
at Kansas City Chiefs (10/30)	15th (341.7)	10th (123.4)	18th (218.3)	1st (261.0)	2nd (72.9)	6th (188.1)
at Philadelphia Eagles (11/5)	18th (327.3)	14th (112.4)	19th (214.9)	2nd (280.8)	5th (88.4)	4th (192.4)
vs. New England Patriots (11/12)	20th (328.6)	14th (113.0)	19th (215.6)	4th (293.6)	5th (89.6)	8th (204.0)
vs. Cincinnati Bengals (11/19)	18th (329.8)	15th (112.9_	18th (216.9)	3rd (283.2)	4th (85.5)	5th (197.7)

### BRONCOS 2017 SEASON 100-YARD RUSHING AND RECEIVING / 300-YARD PASSING GAMES

					100-Y <i>P</i>	RD R	JSHING GAMES						
	BRO	NCOS						OPF	PONENTS				
GAME	Player	Att.	Yds.	Avg.	LG	TDs	GAME	Player	Att.	Yds.	Avg.	LG	TDs
vs. LAC (9/11)	-	-	-	-	-	-	vs. LAC (9/11)	-	-	-	-	-	-
vs. Dal. (9/17)	C. Anderson	25	118	4.7	28	1	vs. Dal. (9/17)	-	-	-	-	-	-
at Buf. (9/24)	-	-	-	-	-	-	at Buf. (9/24)	-	-	-	-	-	-
vs. Oak. (10/1)	-	-	-	-	-	-	vs. Oak. (10/1)	-	-	-	-	-	-
BYE WEEK	-	-	-	-	-	-	BYE WEEK	-	-	-	-	-	-
vs. NYG (10/15)	-	-	-	-	-	-	vs. NYG (10/15)	0. Darkwa	21	117	5.6	47	0
at LAC (10/22)	-	-	-	-	-	-	at LAC (10/22)	-	-	-	-	-	-
at K.C. (10/22)	-	-	-	-	-	-	at K.C. (10/22)	-	-	-	-	-	-
at Phi. (11/5)	-	-	-	-	-	-	at Phi. (11/5)	-	-	-	-	-	-
vs. N.E. (11/12)	-	-	-	-	-	-	vs. N.E. (11/12)	-	-	-	-	-	-
vs. Cin. (11/19)	-	-	-	-	-	-	vs. Cin. (11/19)	-	-	-	-	-	-
at Oak. (11/26)							at Oak. (11/26)						
at Mia. (12/3)							at Mia. (12/3)						
vs. NYJ (12/10)							vs. NYJ (12/10)						
at Ind. (12/14)							at Ind. (12/14)						
at Was. (12/24)							at Was. (12/24)						
vs. K.C. (12/31)							vs. K.C. (12/31) CEIVING GAMES						

## 100-YARD RECEIVING GAMES

	BR	ONCOS						OF	PONENTS				
GAME	Player	Rec.	Yds.	Avg.	LG	TDs	GAME	Player	Rec.	Yds.	Avg.	LG	TDs
vs. LAC (9/11)	-	-	-	-	-	-	vs. LAC (9/11)	-	-	-	-	-	-
vs. Dal. (9/17)	-	-	-	-	-	-	vs. Dal. (9/17)	-	-	-	-	-	-
at Buf. (9/24)	-	-	-	-	-	-	at Buf. (9/24)	-	-	-	-	-	-
vs. Oak. (10/1)	-	-	-	-	-	-	vs. Oak. (10/1)	-	-	-	-	-	-
BYE WEEK	-	-	-	-	-	-	BYE WEEK	-	-	-	-	-	-
vs. NYG (10/15)	D. Thomas	10	133	13.3	40	0	vs. NYG (10/15)	-	-	-	-		-
at LAC (10/22)	-	-	-	-	-	-	at LAC (10/22)	-	-	-	-	-	-
at K.C. (10/22)	-	-	-	-	-	-	at K.C. (10/22)	T. Kelce	7	133	19.0	33	1
at Phi. (11/5)	-	-	-	-	-	-	at Phi. (11/5)	-	-	-	-	-	-
vs. N.E. (11/12)	E. Sanders	6	137	22.8	38	0	vs. N.E. (11/12)	-	-	-	-	-	-
vs. Cin. (11/19)	-	-	-	-	-	-	vs. Cin. (11/19)	-	-	-	-	-	-
at Oak. (11/26)							at Oak. (11/26)						
at Mia. (12/3)							at Mia. (12/3)						
vs. NYJ (12/10)							vs. NYJ (12/10)						
at Ind. (12/14)							at Ind. (12/14)						
at Was. (12/24)							at Was. (12/24)						
vs. K.C. (12/31)							vs. K.C. (12/31)						

#### vs. K.C. (12/31) 300-YARD PASSING GAMES

	E	RONCOS							OPPONENTS				
GAME	Player	CmpAtt.	Yds.	TDs	INTs	Rtg.	GAME	Player	CmpAtt.	Yds.	TDs	INTs	Rtg.
vs. LAC (9/11)	-	-	-	-	-	-	vs. LAC (9/11)	-	-	-	-	-	-
vs. Dal. (9/17)	-	-	-	-	-	-	vs. Dal. (9/17)	-	-	-	-	-	-
at Buf. (9/24)	-	-	-	-	-	-	at Buf. (9/24)	-	-	-	-	-	-
vs. Oak. (10/1)	-	-	-	-	-	-	vs. Oak. (10/1)	-	-	-	-	-	-
BYE WEEK	-	-	-	-	-	-	BYE WEEK	-	-	-	-	-	-
vs. NYG (10/15)	T. Siemian	29-50	376	1	2	71.8	vs. NYG (10/15)	-	-	-	-	-	-
at LAC (10/22)	-	-	-	-	-	-	at LAC (10/22)	-	-	-	-	-	-
at K.C. (10/22)	-	-	-	-	-	-	at K.C. (10/22)	-	-	-	-	-	-
at Phi. (11/5)	-	-	-	-	-	-	at Phi. (11/5)	-	-	-	-	-	-
vs. N.E. (11/12)	-	-	-	-	-	-	vs. N.E. (11/12)	-	-	-	-	-	-
vs. Cin. (11/19)	-	-	-	-	-	-	vs. Cin. (11/19)	-	-	-	-	-	-
at Oak. (11/26)							at Oak. (11/26)						
at Mia. (12/3)							at Mia. (12/3)						
vs. NYJ (12/10)							vs. NYJ (12/10)						
at Ind. (12/14)							at Ind. (12/14)						
at Was. (12/24)							at Was. (12/24)						
vs. K.C. (12/31)							vs. K.C. (12/31)						

## DENVER BRONCOS 2017 SEASON BIG-PLAY LOG

	BRONCOS R	USHING (	(10+Yard	ds)
Game	Qtr.	Time	Yards	Player
vs. LAC (9/11)	1	9:05	11	C. Anderson
	2	8:40	18	C. Anderson
	3	6:58	12	Charles
vs. Dal. (9/17)	1	3:51	28	C. Anderson
	2	3:50	14	Charles
	3	6:23	23t	C. Anderson
at Buf. (9/24)	2	10:59	32	C. Anderson
	2	10:33	12	Charles
	3	11:34	19	Charles
	4	11:20	12	Charles
vs. Oak. (10/1)	1	4:44	16	Charles
	3	12:09	40	C. Anderson
	3	7:13	12	C. Anderson
vs. NYG (10/15)		None		
at LAC (10/22)	3	2:37	11	C. Anderson
at K.C. (10/30)	1	10:49	18	Charles
	3	12:26	11	C. Anderson
	3	11:50	12	C. Anderson
	3	9:46	26	Booker
	4	3:53	14	Siemian
	4	2:09	10	Charles
at Phi. (11/5)			None	
vs. N.E. (11/12)	1	6:55	21	C. Anderson
	3	11:37	10	Charles
	3	8:38	11	Charles
vs. Cin. (11/19)	1	10:28	12	Osweiler

	BRONCOS P	ASSING (	20+Yarc	is)
Game	Qtr.	Time	Yards	QB/Receiver
vs. LAC (9/11)	1	8:20	20	Siemian/Heuerman
	3	12:51	29	Siemian/Thomas
	3	4:46	20	Siemian/Sanders
	4	7:00	44	Siemian/Green
vs. Dal. (9/17)	1	11:59	27	Siemian/Thomas
	1	11:23	25	Siemian/Sanders
at Buf. (9/24)	1	9:14	29	Siemian/Sanders
	1	5:13	20	Siemian/Fowler
	2	2:51	20	Siemian/Sanders
	2	1:32	21	Siemian/Thomas
	4	13:45	23	Siemian/Thomas
	4	2:44	29	Siemian/Thomas
vs. Oak. (10/1)	1	8:46	29	Siemian/Derby
	1	8:19	22t	Siemian/Derby
vs. NYG (10/15)	1	2:36	33	Siemian/Sanders
	2	7:06	24	Siemian/Green
	2	5:26	40	Siemian/Thomas
	3	8:08	24	Siemian/Thomas
	4	11:44	21	Siemian/Thomas
	4	6:03	23	Siemian/Booker
	4	0:19	29	Siemian/Booker
at LAC (10/22)	1	13:42	23	Siemian/Derby
at K.C. (10/30)	1	3:55	22	Siemian/Thomas
	3	5:51	29	Simeian/Fowler
at Phi. (11/5)	1	6:37	30	Osweiler/Sanders
	3	0:16	32	Osweiler/Latimer
vs. N.E. (11/12)	1	12:33	31	Osweiler/Sanders
	1	7:36	38	Osweiler/Sanders
	2	7:21	23	Osweiler/Sanders
	3	9:39	23	Osweiler/Sanders
vs. Cin. (11/19)	1	6:25	21	Osweiler/Latimer
	3	12:28	21	Osweiler/Booker

# DENVER BRONCOS 2017 OPPONENT SEASON BIG-PLAY LOG

	<b>OPPONENT R</b>	USHING	(10+Yar	ds)
Game	Qtr.	Time	Yards	Player
vs. LAC (9/11)	1	12:30	21	Gordon
	1	1:07	10	Gordon
vs. Dal. (9/17)		None		
at Buf. (9/24)	3	13:29	10	Tolbert
vs. Oak. (10/1)		None		
vs. NYG (10/15)	2	14:28	47	Darkwa
	3	15:00	14	Darkwa
	4	8:23	15	Darkwa
	4	3:19	19	Darkwa
at LAC (10/22)	4	12:35	11	Ekeler
	4	7:58	21	Gordon
at K.C. (10/30)	1	5:59	15	Hunt
	2	7:12	11	Hunt
	2	1:56	17	Smith
	4	9:00	14	Smith
at Phi. (11/5)	2	2:00	14	Ajayi
	2	1:28	46t	Ajayi
	3	14:55	28	Clement
	3	11:20	10	Blount
	4	2:55	26	Smallwood
vs. N.E. (11/12)			None	
vs. Cin. (11/19)			None	

	OPPONENT	PASSING	(20+Yar	ds)
Game	Qtr.	Time	Yards	QB/Receiver
vs. LAC (9/11)	4	7:07	38t	Rivers/Benjamin
vs. Dal. (9/17)	4	14:32	28t	Prescott/Witten
at Buf. (9/24)	2	15:00	28	Taylor/Matthews
	2	14:07	28	Taylor/Clay
	3	7:40	31	Taylor/O'Leary
	3	6:54	25	Taylor/Matthews
vs. Oak. (10/1)	2	4:33	20	Carr/Richard
	2	3:46	64t	Carr/Holton
	4	8:03	28	Manuel/Cook
	4	7:30	22	Manuel/Roberts
vs. NYG (10/15)	1	8:56	26	Manning/Engram
	3	10:13	21	Manning/Engram
at LAC (10/22)	1	13:31	34	Rivers/Henry
	4	5:51	42t	Rivers/Benjamin
at K.C. (10/30)	1	6:18	29t	Smith/Kelce
	2	8:24	25	Smith/Hill
	4	15:00	33	Smith/Kelce
at Phi. (11/5)	1	6:40	32t	Wentz/Jeffery
	2	9:21	27t	Wentz/Burton
	4	5:34	35	Foles/Agholor
vs. N.E. (11/12)	1	5:18	27	Brady/Bennett
	2	1:11	22	Brady/Gronkowski
	3	7:22	26	Brady/Gronkowski
	3	6:38	25	Brady/Cooks
	4	3:50	27	Hoyer/Cooks
vs. Cin. (11/19)	2	14:18	29	Dalton/LaFell
	2	13:01	29t	Dalton/Erickson

				BRO	NCOS			OPPO	NENTS	
GAME	W/L	+/-	INT	FUM	Total	Pts.	INT		Total	Pts.
vs. LAC (9/11)	W	-1	1	0	1	7	1	1	2	14
vs. Dal (9/17)	W	EVEN	2	0	2	14	1	1	2	14
at Buf. (9/24)	L	-2	0	0	0	0	2	0	2	3
vs. Oak. (10/1)	W	+1	1	0	1	0	0	0	0	0
vs. NYG (10/15)	L	-3	0	0	0	0	2	1	3	7
at LAC (10/22)	L	-3	0	0	0	0	1	2	3	7
at K.C. (10/30)	L	-3	1	1	2	3	3	2	5	13
at Phi. (11/5)	L	-1	0	1	1	7	2	0	2	14
vs. N.E. (11/12)	L	-2	0	0	0	0	1	1	2	7
vs. Cin. (11/19)	L	-2	0	0	0	0	1	1	2	13
TOTALS	3-7	-16	5	2	7	31	14	9	23	92

# DENVER BRONCOS 2017 TURNOVER LOG (-16)

TA	<b>KE</b> A	WAYS	S (7 T <u>0</u>	T., <u>5</u> I	NT, 2 FUM,	31 pts.)		GIV	/EAV	VAYS	(23 TO	ī., 1 <u>4</u>	INT, 9 FUM	, 92 pts.)	
Game	Qtr.	Time	Takeawa	ay	Player	Field Pos.	Pts.	Game	Qtr.	Time	Giveawa	у	Player	Field Pos.	Pts.
vs. LAC (9/11)	3	13:33	Intercep	tion	Roby	LAC 43	7	vs. LAC (9/11)	4	10:44	Intercep	ion	Siemian	<b>DEN 43</b>	7
. ,			-		-			. ,	4	7:22	Fumble		Charles	DEN 38	7
vs. Dal. (9/17)	3	6:41	Intercep	tion	Harris Jr.	DAL 23	7	vs. Dal. (9/17)	2	13:35	Fumble		Siemian	DEN 3	7
	4	1:12	Intercep	tion	Talib	TD	7	. ,	3	2:10	Intercep	ion	Siemian	DEN 39	7
at Buf. (9/24)					None			at Buf. (9/24)	3	5:21	Intercep	ion	Siemian	DEN 32	0
									4	10:55	Intercep	ion	Siemian	BUF 38	3
vs. Oak. (10/1)	4	1:56	Intercep	tion	Simmons	DEN 8	0	vs. Oak. (10/1)					None		
vs. NYG (10/15)					None			vs. NYG (10/15)	2	9:21	Intercep	ion	Siemian	NYG 35	0
									2	1:01	Intercept	ion	Siemian	TD	7
									4	15:00	Fumble		Thomas	NYG 39	0
at LAC (10/22)					None			at LAC (10/22)	1	13:42	Fumble		Derby	DEN 45	0
									2	4:09	Fumble		Siemian	LAC 38	0
									4	12:49	Intercep	ion	Siemian	LAC 8	7
at K.C. (10/30)	1	4:02	Intercep	tion	Stewart	DEN 20	3	at K.C. (10/30)	1	9:41	Fumble		Charles	TD	7
	2	1:36	Fumble		Peko Sr.	DEN 39	0		1	6:11	Intercep	ion	Siemian	DEN 43	0
									2	4:09	Intercept	ion	Siemian	KC 21	0
									3	13:38	Fumble		McKenzie	DEN 16	3
									4	6:35	Intercep	ion	Siemian	<b>DEN 22</b>	3
at Phi. (11/5)	4	8:17	Fumble		Marshall	TD	7	at Phi. (11/5)	1	1:53	Intercep	ion	Osweiler	DEN 15	7
									3	4:41	Intercept	ion	Osweiler	DEN 11	7
vs. N.E. (11/12)					None			vs. N.E. (11/12)	1	13:30	Fumble		McKenzie	DEN 24	7
									4	6:54	Intercept	ion	Osweiler	DEN 32	0
vs. Cin. (11/19)					None			vs. Cin. (11/19)	1	8:41	Intercep	ion	Osweiler	DEN 1	6
									4	12:21	Fumble		Anderson	DEN 44	7
BRONCOS T	AKE	AWAY		BS				BRONCOS G	IVE	AWAY	I FADF	RS			
Player		FUM	Totals	Pts.				Player		FUM	Totals	Pts.			
Roby	1	0	1	7				Siemian	10	2	12	44			
Talib	1	0	1	7				Osweiler	4	0	4	20			
Harris	1	0	1	7				Charles	0	2	2	14			
Marshall	0	1	1	7				McKenzie	0	2	2	10			
Stewart	1	0	1	3				Anderson	0	1	1	7			
Peko Sr.	0	1	1	0				Derby	0	1	1	0			
Simmons	1	0	1	0				Thomas	0	1	1	0			
TOTALS	5	2	7	31				TOTALS	14	9	23	96			
IUIALO	U	2	1	31				TUTALO	14	3	23	30			

	2017 SEASO	N INDIV	IDUAL GAM	E-BY-G	AME STATIST	IICS —	<b>OPPONENTS</b>	LEADE	RS	
	SCORIN	IG	RUSHE	S	RUSH Y	DS	RECEPTIO	DNS	REC. YI	DS
Game										
vs. LAC (9/11)	Three Players	6	M. Gordon	18	M. Gordon	54	Three Players	5	Ty. Williams	54
vs. Dal. (9/17)	Two Players	6	E. Elliott	9	D. Prescott	24	D. Bryant	7	J. Witten	97
at Buf. (9/24)	S. Hauschka	14	M. Tolbert	14	M. Tolbert	41	L. McCoy	7	J. Matthews	61
vs. Oak. (10/1)	J. Holton	6	M. Lynch	9	M. Lynch	12	C. Patterson	6	J. Holton	64
. ,			-		-	117		0 5		
vs. NYG (10/15)	A. Rosas	11	0. Darkwa	21	O. Darkwa		E.Engram		E. Engram	82
at LAC (10/22)	T. Benjamin	12	M. Gordon	18	M. Gordon	38	H. Henry	4	H. Henry	73
at K.C. (10/30)	H. Butker	17	K. Hunt	22	K. Hunt	46	T. Kelce	7	T. Kelce	133
at Phi. (11/5)	Two Players	12	C. Clement	12	J. Ajayi	77	A. Jeffery	6	A. Jeffery	84
vs. N.E. (11/12)	D. Lewis	12	D. Lewis	14	D. Lewis	55	B. Cooks	6	Two Players	74
vs. Cin. (11/19)	Three Players	6	J. Mixon	20	J. Mixon	49	A. Green	4	A. Green	50
at Oak. (11/26)										
at Mia. (12/3)										
vs. NYJ (12/10)										
at Ind. (12/14)										
at Was. (12/24)										
vs. K.C. (12/31)										
AVERAGE		10.2		15.7		51.3		5.7		77.2
	TACKLE		SACKS		INTS		PASSES D		ST. TACK	
Game										
vs. LAC (9/11)	J. Brown	14	Two Players	1.5	A. Phillips	1	Five Players	1	Four Players	1
. ,			-		•				-	
vs. Dal. (9/17)	J. Smith	10	D. Lawrence	2.0	J. Lewis	1	Three Players	1	J. Heath	2
at Buf. (9/24)	P. Brown	10	Three Players	1.0	Two Players	1	T. White	4	Two Players	2
vs. Oak. (10/1)	C. James	10	K. Mack	2.0	-		R. Nelson	1	Five Players	1
vs. NYG (10/15)	J. Pierre-Paul	8	J. Pierre-Paul	3.0	Two Players	1	E. Apple	3	D. Deayon	2
at LAC (10/22)	J. Addae	9	Two Players	2.0	C. Hayward	1	Five Players	1	M. Davis	3
at K.C. (10/30)	Two Players	7	J. Houston	2.0	Three Players	1	Five Players	1	Two Players	2
at Phi. (11/5)	B. Graham	5	Three Players	1.0	Two Players	1	Four Players	2	K. Grugier-Hill	2
vs. N.E. (11/12)	K. Van Noy	5	-		P. Chung	1	Six Players	1	Two Players	2
vs. Cin. (11/19)	V. Burfict	12	C. Dunlap	2.0	D. Kirkpatrick	1	D. Kirkpatrick	3	C. Fejedelem	2
at Oak. (11/26)										
at Mia. (12/3)										
vs. NYJ (12/10)										
at Ind. (12/14)										
at Was. (12/24)										
vs. K.C. (12/31) AVERAGE		9.0		1.7		0.9		1.8		1.9
AVENAUE	PUNT RE		PR YD		KICKOFF F		KOR YD		PUNT	
•	FONT H	-1.		<b>.</b>	RICKUIT	161.	KON TE	0	TONIA	0
Game										
vs. LAC (9/11)	T. Benjamin	1	T. Benjamin	-3	-		-		D. Kaser	5
vs. Dal. (9/17)	R. Switzer	1	R. Switzer	19	-		-		C. Jones	5
at Buf. (9/24)	B. Tate	2	B. Tate	20	B. Tate	2	B. Tate	41	C. Schmidt	5
vs. Oak. (10/1)	J. Richard	2	J. Richards	8	C. Patterson	2	C. Paterson	70	M. King	6
vs. NYG (10/15)	E. Eagan	1	E. Eagan	1	-		-		B. Wing	6
at LAC (10/22)	T. Benjamin	3	T. Benjamin	88	-		-		D. Kaser	8
at K.C. (10/30)	T. Hill	1	T. Hill	0	A. Hunt	2	A. Hunt	47	D. Colquitt	5
at Phi. (11/5)	K. Barner	5	K. Barner	22	K Barner	2	K. Barner	33	D. Jones	2
vs. N.E. (11/12)	D. Amendola	1	D. Amendola	0	D. Lewis	1	D. Lewis	103	R. Allen	1
vs. Cin. (11/19)	A. Erickson	1	DA. Erickson	4	-		-		K. Huber	7
at Oak. (11/26)										
at Mia. (12/3)										
vs. NYJ (12/10)										
al 1110. (12/14)			1				1		1	
at Ind. (12/14) at Was (12/24)										
at Was. (12/14) at Was. (12/24) vs. K.C. (12/31)										

	2017 SEAS	ON IND	VIDUAL GAN	IE-BY-0	GAME STATIS	STICS –	- BRONCOS L	EADERS	3	
	SCORIN	IG	RUSHE	S	RUSH Y	'DS	RECEPTIO	ONS	REC. Y	DS
Game										
vs. LAC (9/11)	B. Fowler	12	C. Anderson	20	C. Anderson	81	D. Thomas	5	D. Thomas	67
vs. Dal. (9/17)	E. Sanders	12	C. Anderson	25	C. Anderson	118	Two Players	6	D. Thomas	71
at Buf. (9/24)	B. McManus	9	J. Charles	9	J. Charles	56	E. Sanders	7	D. Thomas	98
vs. Oak. (10/1)	B. McManus	12	C. Anderson	20	C. Anderson	95	A. Derby	4	A. Derby	75
vs. NYG (10/15)	J. Heuerman	6	C. Anderson	9	J. Charles	19	D. Thomas	10	D. Thomas	133
at LAC (10/22)	_		C. Anderson	10	C. Anderson	44	A. Derby	6	A. Derby	66
at K.C. (10/30)	B. McManus	7	C. Anderson	15	C. Anderson	78	D. Thomas	5	D. Thomas	66
at Phi. (11/5)	B. McManus	11	C. Anderson	9	D. Booker	21	D. Thomas	8	D. Thomas	70
vs. N.E. (11/12)	B. McManus	10	C. Anderson	10	C. Anderson	54	E. Sanders	6	E. Sanders	137
vs. Cin. (11/19)	Two Players	6	D. Booker	10	D. Booker	44	Two Players	5	D. Thomas	64
at Oak. (11/26)	Two Tidyers	0	D. DOOKEI	14	D. DOOKEI		Two Tiayers	5	D. momas	04
at Mia. (12/3)										
vs. NYJ (12/10)										
at Ind. (12/14) at Was. (12/24)										
vs. K.C. (12/31)										
AVERAGE		8.5		14.1		61.0		6.2		84.7
	TACKL	ES	SACKS	}	INTS		PASSES I	DEF.	ST. TAC	KLES
Game										
vs. LAC (9/11)	B. Marshall	8	S. Barrett	1.0	B. Roby	1	B. Roby	2	C. Latimer	1
vs. Dal. (9/17)	Two Players	7	V. Miller	2.0	Two Players	2	A. Talib	3	C. Kreiter	1
at Buf. (9/24)	Two Players	10	Four Players	1.0	-		Three Players	1	Four Players	1
vs. Oak. (10/1)	D. Stewart	7	Three Players	1.0	J. Simmons	1	J. Simmons	2	Z. Anderson	2
vs. NYG (10/15)	J. Simmons	11	Three Players	1.0	-		J. Simmons	2	Two Players	- 1
at LAC (10/22)	T. Davis	10	V. Miller	2.0	-		B. Roby	2	R. Dixon	1
at K.C. (10/30)	B. Marshall	8	S. Barrett	1.0	D. Stewart	1	D. Stewart	2	Five Players	1
at Phi. (11/5)	V. Miller	8	Two Players	1.0	D. Slewall	1	Four Players	1	J. Simmons	3
	B. Marshall	10	J. Simmons	1.0	-		Three Players	1	I. McKenzie	1
vs. N.E. (11/12)		6			-		1	2		
vs. Cin. (11/19)	D. Peko	0	Two Players	1.0	-		A. Gotsis	2	W. Parks	1
at Oak. (11/26)										
at Mia. (12/3)										
vs. NYJ (12/10)										
at Ind. (12/14)										
at Was. (12/24)										
vs. K.C. (12/31) AVERAGE		8.5		1.2		1.0		1.8		1.3
AVENAUE	PUNT R		PR YDS		KICKOFF		KOR YE		PUNT	
Game								~		Č –
vs. LAC (9/11)	I. McKenzie	3	I. McKenzie	48	C. Latimer	1	C. Latimer	36	R. Dixon	3
vs. Dal. (9/17)	I. McKenzie	2	I. McKenzie	40 20	C. Latimer	1	C. Latimer	30 25	R. Dixon	
										3
at Buf. (9/24)	I. McKenzie	1	I. McKenzie	16	C. Latimer	3	C. Latimer	81	R. Dixon	3
vs. Oak. (10/1)	I. McKenzie	5	I. McKenzie	38	I. McKenzie	1	I. McKenzie	12	R. Dixon	6
vs. NYG (10/15)	I. McKenzie	3	I. McKenzie	17	B. Langley	2	B. Langley	75	R. Dixon	3
at LAC (10/22)	H. Sharp	5	H. Sharp	55	B. Langley	3	B. Langley	93	R. Dixon	8
at K.C. (10/30)	I. McKenzie	4	I. McKenzie	3	C. Latimer	3	C. Latimer	48	R. Dixon	4
at Phi. (11/5)	I. McKenzie	1	I. McKenzie	44	D. Booker	5	D. Booker	106	R. Dixon	6
vs. N.E. (11/12)	I. McKenzie	1	I. McKenzie	0	D. Booker	5	D. Booker	107	R. Dixon	2
vs. Cin. (11/19)	E. Sanders	1	J. Taylor	15	-		-		R. Dixon	5
at Oak. (11/26)										
at Mia. (12/3)										
/s. NYJ (12/10)										
at Ind. (12/14)										
at Was. (12/24)										
/s. K.C. (12/31)										
AVERAGE		2.6		25.6		2.7		64.8		4.

	vs. LAC (9/11)	vs. Dal. (9/17)	at Buf. (9/24)	vs. Oak. (10/1)	vs. NYG (10/15)	at LAC (10/22)	at K.C. (10/30)	at Phi. (11/5)	vs. N.E. (11/12)	vs. Cin. (11/19)	at Oak. (11/26)	at Mia. (12/3)	vs. NYJ (12/10)	at Ind. (12/14)	at Was. (12/24)	vs. K.C. (12/31)	
randon Marshall	5 8	<b>5</b> 7	ਸ਼ 10	<b>5</b> 6	<b>s</b> 4	7 <b>6</b> 7	ज 8	ज्ञ 6	≌ 10	<b>5</b> 3	a	a.	Ň	폐	ai	ŝ	
istin Simmons	6	6	5	1	11	2	5	2	10	5							
dd Davis	3		10	3	9	10			6	5							
rian Stewart n Miller	6 4	3 2	7 6	7 2	6 1	1 5	2 3	8	6 1	1 2							
ris Harris Jr.	1	6	3	5	2	3	2	2	5	1							
rek Wolfe	2	2	3	3	2	3	2	4	4	5							
nata Peko Sr.	2	1	3	1	7	4	2	2	1	6							
dley Roby	5 5	2	4	2 1	2 2	3 2	2	5	2 4	1							
am Gotsis I Parks	э 1	4 4	3 1	5	2	2 5	1 2	3 3	4	2 3							
aquil Barrett	1	7	2	2	4	1	2	2	3	1							
elby Harris	2	1	2	1	3	2	3	3	2	1							
b Talib	1	1	2	4		2	3	2		4							
re Anderson						4	3 3	5 1	4	0							
ine Ray ey Nelson	1	1			2		3	I	4	2							
h Kerr	1		1		L				3								
Marcus Walker					1	1											
sim Edebali		1															
ique Jarrett	1																
dan Taylor TALS																	
	49	48	62	1 44	56	55	43	48	63	42	n	n	n	n	n	n	
	49	48 B	62 RONO	44	56 2017	55 GAI	43 VIE-B	48 8 <b>Y-G</b> /	63 AME	42 SAC	° K Cl	₀ IAR1	0	0	0	0	
aquil Barrett elby Harris andon Marshall rek Wolfe dd Davis am Gotsis mata Peko Sr. stin Simmons ane Ray	L vs. LAC (9/11)	2 vs. Dal. (9/17)	<b>SONO</b> 1 1 1 1 1 <b>4</b>	44 COS (10/1) Nr. 0ak. (10/1) 1 1	2017 (10/12) 9XN NXC (10/12) 1	<b>GAI</b> 3 at LAC (10/22)	at K.C. (10/30)	<b>A.</b> at Phi. (11/5)	VS. N.E. (11/12)	SAC Ns. Cin. (11/19) 1 2	at Dak. (11/26) A	at Mia. (12/3) at Mia. (12/3)	O1/21) LYN .sv	at Ind. (12/14)	at Was. (12/24) O	G vs. K.C. (12/31) G	
aquil Barrett elby Harris Indon Marshall rek Wolfe Id Davis am Gotsis mata Peko Sr. ttin Simmons ane Ray	L vs. LAC (9/11)	2 vs. Dal. (9/17)	<b>SONC</b> 1 1 1 (9/24)	44 COS (10/1) Nr. 0ak. (10/1) 1 1	2017 (10/12) 9XN NXC (10/12) 1	<b>GAI</b> 3 at LAC (10/22)	at K.C. (10/30)	<b>A.</b> at Phi. (11/5)	VS. N.E. (11/12)	SAC Ns. Cin. (11/19) 1 2	at Dak. (11/26) A	at Mia. (12/3) at Mia. (12/3)	O1/21) LYN .sv	at Ind. (12/14)	at Was. (12/24)	vs. K. C. (12/31)	
aquil Barrett elby Harris andon Marshall rek Wolfe dd Davis am Gotsis mata Peko Sr. stin Simmons ane Ray	L vs. LAC (9/11)	2 vs. Dal. (9/17)	<b>SONO</b> 1 1 1 1 1 <b>4</b>	44 COS (10/1) Nr. 0ak. (10/1) 1 1	2017 (10/12) 9XN NXC (10/12) 1	<b>GAI</b> 3 at LAC (10/22)	at K.C. (10/30)	<b>A.</b> at Phi. (11/5)	VS. N.E. (11/12)	SAC Ns. Cin. (11/19) 1 2	at Dak. (11/26) A	at Mia. (12/3) at Mia. (12/3)	O1/21) LYN .sv	at Ind. (12/14)	at Was. (12/24)	vs. K. C. (12/31)	
n Miller aquil Barrett elby Harris andon Marshall rek Wolfe dd Davis lam Gotsis omata Peko Sr. stin Simmons iane Ray JTALS	L vs. LAC (9/11)	2 vs. Dal. (9/17)	<b>SONO</b> 1 1 1 1 1 <b>4</b>	44 COS (10/1) Nr. 0ak. (10/1) 1 1	2017 (10/12) 9XN NXC (10/12) 1	<b>GAI</b> 3 at LAC (10/22)	at K.C. (10/30)	<b>A.</b> at Phi. (11/5)	VS. N.E. (11/12)	SAC Ns. Cin. (11/19) 1 2	at Dak. (11/26) A	at Mia. (12/3) at Mia. (12/3)	O1/21) LYN .sv	at Ind. (12/14)	at Was. (12/24)	vs. K. C. (12/31)	2
aquil Barrett elby Harris andon Marshall orek Wolfe dd Davis am Gotsis umata Peko Sr. stin Simmons ane Ray	L vs. LAC (9/11)	2 NS. Dal. (9/17)	RON( 1 1 1 1 1 1 1 1 1 1 1 1 1 1 1 1 1 1 1	44 COS ( (1/01) (1/01) 1 1 3 2 2017	2017 (51/01) 9AN SA 1 1 1 3 GAN	(22/01) 3 1 1/2 2 1 3 7 IE-B	VE-B (0000) 1 Y-GA	(gy-G) (gy-G) (gy-G) (11/2) 1 1 2 2 <b>ME</b>	AME NS. N.E. (11/12) 1 INTE	SAC (61/11). UI3. SN 1 2 RCE	at Dak. (11/26)	at Mia. (12/3) at Mia. (12/3)	0 (17/10) MAR	at Ind. (12/14)	c at Was. (12/24)	o vs. K.C. (12/31)	

	DENVE	R BRONCOS	S 2017 S	EASON	<b>MISCE</b>	LLANE	DUS GAME INFORM	ATION
GAME	W/L	KICKOFF	LENGTH	ATTN.	TEMP.	τν	BROADCAST CREW	OFFICIALS
vs LAC (9/11)	W, 24-21	8:21 PM MDT	2:54	76,324	73°	ESPN	Beth Mowins Rex Ryan Sergio Dipp	REF: McAulay (77); UMP: Woods (54); HL: Bergman (91); LJ: Johnson (101); FJ: Banks (72); SJ: Monroe (120); BJ: Martinez (39); RO: Frantz (0)
vs Dal. (9/17)	W, 42-17	2:25 PM MDT	4:15	76,919	72°	FOX	Erin Andrews Joe Buck Troy Aikman	REF: Allen (122); UMP: Bryan (11); DJ: Mello (48); LJ: Bolinger (40); FJ Hill (97); SJ: Walker (26); BJ: Hochuli (83); RO: Lapetina (0)
at Buf. (9/24)	L, 26-16	1:02 PM EDT	3:03	68,865	85°	CBS	Adam Archuleta Spero Dedes	REF: Cheffers (51); UMP: Martin (19); DJ Symonette (100); LJ: Payne (79); FJ: Robinson (31); SJ: Freeman (88); BJ: (5); RO: Stewart
vs Oak. (10/1)	W, 16-11	2:25 PM MDT	2:58	76,909	72°	CBS	Jim Nantz Tony Romo Tracy Wolfson	REF: Parry (132); UMP: Pellis (131); DJ: Spainer (90); LJ: Seeman (45); FJ: (118); SJ: Washington (7); BJ: Paganelli (46); RO: Oldham (0)
vs NYG (10/15)	L, 23-10	6:30 PM MDT	3:05	76,721	61°	NBC	Al Michaels Cris Collinsworth Michele Tafoya	REF: Vinovich (52); UMP: Stritesky (102); DJ: McKinnely (110); LJ: Periman (8); FJ: Patterson (15); SJ: Cavaletto (6); BJ: Meyer (78); RO: Nazzaro (0)
at LAC (10/22)	L, 21-0	1:25 PM PDT	2:53	25,388	90°	CBS	Kevin Harlan Rich Gannon Amanda Balionis	REF: Hussey (35); UMP: Michalek (115); DJ: Walker (123); LJ: Marinucci (107); FJ Buchanan (86); SJ: Baynes (56); BJ: Ferguson (61); RO: Wimmer (0)
at K.C. (10/30)	L, 29-19	7:31 PM CDT	3:05	76,573	44°	ESPN	Sean McDonough Jon Gruden Lisa Salters	REF: Corrente (99); UMP: Eck (76); DJ: Turner (13); LJ: Longson (2); FJ: Horton (82); SJ: Dickson (25); BJ: Prukop (30); RO: Valenti (0)
at Phi. (11/5)	L, 51-23	1:02 PM EST	3:21	65,596	61°	CBS	lan Eagle Dan Fouts Evan Washburn	REF: Steratore (114); UMP: Ellison (81); DJ: Oliver (24); LJ: Arthur (108); FJ: Weatherford (116); SJ: Hill (29); BJ: Paganelli (29); RO: Weidner (0)
vs N.E. (11/12)	L, 41-16	6:32 PM MST	3:00	76,820	48°	NBC	Al Michaels Cris Collinsworth Michele Tafoya	REF: Coleman (65); UMP: Rice (44); DJ: Bowers (74); LJ: Codey (16); FJ: Novak (1); SJ: Coleman (95); BJ: Miles (111); RO: Lewis (0)
vs Cin. (11/19)	L, 20-17	2:25 PM MST	3:04	75,707	60°	CBS	Greg Gumbel Trent Green Jamie Erdahl	REF: Wrolstad (4): UMP: Anderson (20); DJ: Hittner (28); LJ: Mapp (10); FJ: Zimmer (33); SJ: Lamberth (21); BJ: Dyer (27); RO: Nemmers (0)
at Oak. (11/26)								
at Mia. (12/4)								
vs NYJ (12/10)								
at Ind. (12/14)								
at Was. (12/24)								
vs K.C. (12/31)								

### 2017 DENVER BRONCO MISCELLANEOUS STATISTICS (Won 3, Lost 7)

DRIVE ENGINEERING	Drives	Drive	es En	ded By							Points	Pts./	Quarterba	ack	Direct	ing Offe	nse**	
Quarterback	Started	TD	FG	FGA	PNT	DWN	TRN	SAF	CLK	RPL	Yielded	Drive	Drive Effic	ciency*	Plays	Yards	Avg.	3 & Out
T. SIEMIAN	86	13	10	5	30	5	16	0	7	0	120	1.40	26.7%	35.4%	461	2378	5.2	28
B. OSWEILER	35	4	7	1	14	1	5	0	3	0	49	1.40	31.4%	37.5%	204	927	4.7	10
COLORADO	121	17	17	6	44	6	21	0	10	0	169	1.40	28.1%	36.0%	665	3305	5.0	38
Opponents	120	26	17	2	51	11	7	0	6	(1)	231	1.93	35.8%	39.5%	584	2843	4.9	42

the game during a drive only get a replacement credit if team goes on to earn at least one first down. Blocked punts for safeties counted as drive ended by punt; \*\*—does not include plays when not at helm or not truly setting a play in motion, i.e., muffed punts/kneeldowns/spiked balls: Siemian 5-for-[-5], Osweiler 3-for-[-2]; Opponents 9-for-[-11]. (3 & outs includes all drives without first downs, minus FGs and clock.)

KICKOFF ANALYSIS	No.	Орр,											OSY-		ASY		
Kicker	Total	Ret.	FC	MF	NA	TB EZ	+ In20/25	5 TD	OB	OnS	SQB	FK	All	Ret.	All	Ret.	In Denver
B. McMANUS	43	11	1	0	0	31 2	4 2/5	50	0	(3)	(0)	(0)	1162	376	027	O34	28 KO / 24 TB / 19 EZ+
Opponents	56	27	0	0	0	29 1	2 9/17	0 '	0	(0)	(1)	(0)	1383	658	D25	D24	29 KO / 17 TB / 10 EZ+
(KEY: MF—muffed; EZ+—through a	or over e	nd zone	; OSY	—Ор	ponent	Cumulati	ive Starting Y	ardline	s; AS	Y—Aver	rage Si	tarting	g Yardline	; Ret—	averages	using retu	irned kicks only. Onsides (OnS), short squibs
(SQB) and free kicks (FK) omitted in	figuring	the abo	ove (re	turn c	counts	could be	off); out-of-b	ounds	(OB) a	re not. 1	Yardlin	nes de	termined	from sp	oot of per	nalties. Re	eturns on onside kicks/squibs are <u>omitted</u> from the above.)

**FIRST DOWN TENDENCIES** Rushing----- Passing----- Overall-----Times Gained------ Miscellany------Т

Team	Plays	Yards	Avg.	Plays	Yards	Avg.	Plays	Yards /	Avg.	20+	10+	5+	2-	0	Neg.	TD	QBS	то
DENVER	141	498	3.5	148	858	5.8	289	1356	4.69	12	52	111	136	66	32	5	11	5
Opponents	134	556	4.1	121	886	7.3	255	1442	5.65	21	50	99	130	64	22	12	8	2

#### **YARDS GAINED ANALYSIS**

	1st 🛙	Down		2nd I	Down		3rd I	Down		4th D	own		Seas	on		By Qua	rter				Plus	Territor	y (50-i	n)
Team	Att	Yards	Avg.	Att `	Yards A	vg.	Att	Yards	Avg.	Att	Yards	Avg.	Att.	Yards	Avg.	1st	2nd	3rd	4th	ОТ	Att.	Yards	Avg.	Pts
DENVER	289	1356	4.7	221	1005	4.5	153	901	5.9	10	36	3.6	673	3298	4.90	950	749	855	744		270	1215	4.5	153
Opponents	255	1442	5.7	189	834	4.4	131	509	3.9	18	47	2.6	593	2832	4.78	571	966	490	805		262	1210	4.6	221
Drives In Oppo	nent T	erritory	(minu:	s drive	s with 5	0+ sc	ores	or no pla	ays): D	)enve	er 56/12	21 (46	.3%, 2	1.7 ypc	d); Oppo	nents 64	4/119 (5	53.8%,	18.9 yp	d).				

#### THIRD DOWN EFFICIENCY ANALYSIS

THIRD DOWN EF	FICIENC	Y ANAL	YSIS													Second		
Team 3rd Down	&: 1	2	3	4	5	6	7	8	9	10	11-14	15-19	20+	Rush	Pass	Half/OT	Total	Pct.
DENVER	10-11	7-12	8-13	6-12	9-18	6-14	6-11	2-9	4-7	3-14	3-15	0-13	0-4	19- 33	45-120	33-73	64-153	41.8
Opponents	5-10	6-10	2-8	5-11	5-14	5-19	1-6	1-6	5-8	2-14	2-16	0-9	0-0	7-29	32-102	19-71	39-131	29.8
OVERTIME: N/A. A	VERAGE	YARDS T	TO GO: De	enver 7.4	(153/113	5); Oppor	nents 7.2	(131/942)										
DENVER DEFENS	<b>E:</b> 10 QB s	acks (69 y	yards), 1 I	NT/(0 TD	), 1 FR/(1	TD). OF	PPONEN	T DEFEN	SE: 7 QB	sacks (7	1 yards),	4 INT (1 T	D), 2 FR					

SECOND DOWN EFFICIENCY: Denver 54-221 (24.4; 1-4 yds: 24-41); Opponent 45-189 (23.8; 1-4 yds: 21-42)

#### TURNOVER ANALYSIS

DENVER's 23 turnovers have led to 91 Opponent points: 12 TD, 3 FG; 35.1% of Opponents' total points (259). BY QTR (23): 6 / 5 / 4 / 8 (0 OT) OPPONENTS' 7 turnovers have led to 31 Denver points: 4 TD, 1 FG; 16.9% of Denver's total points (183). BY QTR (7): 1/2/2/2 (0 OT)

#### **AVERAGE STARTING FIELD POSITION**

	Denver	Opponent
Drives Started	121	120
Cumulative Starting Yardlines	3227	4137
Average Field Position	D27	O34
Drives Started In Plus Territory	10	24
Scores/TD, FG	5/2,3	17/10,7
FGA/Punts/Downs	1/1/1	0/1/3
Turnovers/Clock/Ran Out Clock	2/0/0	2/0/1
Drives Started Inside Own 20/At Own 20	37 (29/8)	21 (19/2)
Points Scored (TD/FG)	36 (3/5)	24 (3/1)
Drives Started Inside Opponent 20 (Pts)	1 (0)	5 (29)

#### SCORING PERCENTAGE INSIDE-THE-20 (RED ZONE)

	Denver	Opponent
Times Penetrated Opponent 20	33	27
Total Scores	27	23
Touchdowns (Rush/Pass)	15 (4/11)	17 (3/14)
Field Goals-Attempts	12-15	6-6
Turnovers/Downs/Punts/Clock	1/2/0/0	2/2/0/0
Scores From The 20 & Outside/TD,FG	7/2,5	20/9,11
Total Red Zone Plays-Yards	85-194/2.3	65-203/3.1
Third Down Efficiency	8-24/33.3	6-15/40.0
Fourth Down Efficiency	1-2/50.0	0-2/0.0
Overall Scoring Percentage	81.8	85.2
TD Percentage	45.5	63.0
#-Ran Out Clock Not Trying To Score	0	0

(#-not included in total count or any stats above once choice is made.)

TIME ODENT IN THE LEAD

#### YARDS LOST DUE TO PENALTIES Denver Opponent Times Penalized After Offensive Gain/Score ... 17 9 Yards Lost Due To Penalties ..... 202 83 Touchdowns Called Back ..... 1 0 Field Goals Called Back..... 0 0 7 2 First Downs Lost .....

#### FIRST DOWNS EARNED

FINGT DOWNS EARNED						
Player	Rush	Pass	Rec.	—	Total	(3/4)
T. SIEMIAN	6	81	0	-	87	(31)
B. OSWEILER	1	38	0	-	39	(20)
D. THOMAS	0	0	36	-	36	(16)
C. ANDERSON	26	0	3	-	29	(7)
E. SANDERS	0	0	23	-	23	(9)
J. CHARLES	16	0	2	-	18	(6)
M. BOOKER	5	0	9	-	14	(6)
B. FOWLER	0	0	11	-	11	(5)
A. DERBY	0	0	10	-	10	(2)
C. LATIMER	0	0	8	-	8	(4)
V. GREEN	0	0	5	_	5	(2)
J. HEUERMAN	0	0	4	_	4	(1)
A. JANOVICH	2	0	1	-	3	(2)
J. TAYLOR	0	0	3	-	3	(0)
A. TRAYLOR	0	0	3	-	3	(1)
I. McKENZIE	0	0	1	_	1	(0)
(O) / Euch decision a sum and an ab	the state of the second		المراجب والمراج	<b>\</b>		

(3/4-first downs earned on third and fourth down plays.)

#### **TRUE QUARTERBACK RUSHING**

Player	Att.	Yds	Avg.	K-downs Abo	rt	Adjusted		Spiked Ps
T. SIEMIAN	23	89	3.9	5-(-5)	0	18 94	5.2	0
B. OSWEILER	6	22	3.7	2-(-2)	0	4 24	6.0	1

#### **GOAL-TO-GO SITUATIONS**

	Summa	ary						GTG F	Plays		
Team	Total*	TD	FG F	GA	DWN	то	CLK	Plays	TDs	Pct.	TD Pct.
DENVER	16	9	5	1	1	0	0	45	9	20.0	56.3
OPPONENTS	. 15	8	4	0	1	2	0	42	8	19.0	53.3
(*-does not inclu	ıde purp	osely	runni	ing (	out th	e clo	ck: De	enver O, O	ppone	ent O.)	

TIME SPENT IN THE LEAD	Denver	Tied	Opponent				_					
10 Games (600:00 total time)	161:51	98:14	339:55	Denve	r has le	d in <b>6</b> games.						
Percentage	27.9	16.4	57.7	Oppon	ent has	led in 7 games.						
EXPANDED PUNTING	No.	Return Av	/g. Long	Pct. Not	Net				Own 25 & I	nside	Plus Terr.	Adjusted 50 & Out
Player Punts Yards	Avg. Ret.	Yards Retu	urn Return	Returned	Avg.	In 20/15/10/5 T	TB FC	60+ 50+	No. Yds.	Avg.	NoYds (In20)	No. Yds. Avg.
R. DIXON 43 1952	2 <b>45.40</b> 17	7 178 10	).5 65t	60.5	40.79	14/9/5/2	1 16	0 9	17 745	43.8	3-123 (2)	40 1829 <b>45.7</b>



Monday, Sept. 11, 2017 • 8:20 p.m. MDT • Sports Authority Field at Mile High • Denver

WEATHER: Mostly Cloudy, 73°, Wind SW 12 mph • TIME: 2:54 • ATTENDANCE: 76,324

Vance Joseph became the 12th head coach in Denver Broncos history to win his regular-season debut after his team defeated the Los Angeles Chargers 24-21 in front of 76,324 fans at Sports Authority Field at Mile High.

The Broncos took a 24-7 lead into the fourth quarter and sustained a Chargers rally to hold on for the three-point win. A blocked field goal by defensive end Shelby Harris with five seconds remaining sealed the victory for the home team.

Denver quarterback Trevor Siemian completed 17-of-28 passes (60.7%) for 219 yards with two touchdowns and one interception (94.2 rtg.)while accounting for 19 more yards and a score on six rushes.

The Broncos' defense, which allowed just one sustained scoring drive on the night, yielded just 249 yards and held the Chargers to 3-of-12 (25.0%) on third downs.

Denver scored the initial points of the game on its second drive after Siemian found wide receiver Bennie Fowler III in the end zone for a 5-yard touchdown pass.

The Chargers answered on the next possession converting two of their three third downs during the game—including one on a 40-yard defensive pass interference penalty—as quarterback Philip Rivers found running back Melvin Gordon for an 11-yard touchdown pass.

Siemian put the Broncos ahead again on a 1-yard touchdown run to give Denver a 14-7 lead at halftime.

Broncos cornerback Bradley Roby intercepted a pass from Rivers on the Chargers' first drive of the second half to set Denver up near midfield.

Siemian capped the ensuing possession with his second touchdown pass to Fowler III—a 6-yarder to make the score 21-7.

Denver's next drive spanned 14 plays and took more than a half quarter. Kicker Brandon McManus capitalized for the Broncos with a 20-yard field goal as time expired int he third quarter to put the home team ahead 24-7.

The Broncos stopped the Chargers on fourth down near midfield early in the fourth quarter and appeared poised to seal the game before a pair of turnovers halted their momentum.

Chargers safety Adrian Phillips intercepted a wide receiver screen pass from Siemian and cornerback Casey Hayward recovered a fumble from Broncos running back Jamaal Charles on back-to-back possessions. Eight plays and two touchdowns later, the visitors cut Denver's lead to 24-21.

After McManus missed a 50-yard field goal attempt, the Chargers had a chance to send the game into overtime with a field goal of their own. Rookie Younghoe Koo's 44-yard attempt was blocked by Harris to give Denver's win.

#### OFFICIALS:

Referee — Terry McAulay (77); Umpire — Steven Woods (54); Head Linesman — Jerry Bergman (91); Line Judge — Carl Johnson (101); Side Judge — Jonah Monroe (120); Field Judge — Michael Banks (72); Back Judge — Rich Martinez (39); Replay —Earnie Frantz

#### **DENVER BRONCOS**

OFFE	NSE		DEFEN	ISE -	
WR	88	D. Thomas	DE	95	D. Wolfe
LT	72	G. Bolles	NT	94	D. Peko Sr.
LG	76	M. Garcia	DE	96	S. Harris
C	61	M. Paradis	SLB	48	S. Barrett
RG	65	R. Leary	WLB	58	V. Miller
RT	75	M. Watson	ILB	54	B. Marshall
TE	85	V. Green	ILB	51	T. Davis
WR	10	E. Sanders	LCB	21	A. Talib
RB	22	C. Anderson	RCB	25	C. Harris Jr.
QB	13	T. Siemian	SS	31	J. Simmons
FB	32	A. Janovich	FS	26	D. Stewart

BRONCOS SUBSTITUTIONS: K 8 B.McManus, P 9 R.Dixon, WR 14 C.Latimer, WR 16 B.Fowler, S 20 J.Carter, CB 27 B.Langley, RB 28 J.Charles, CB 29 B.Roby, RB 33 D.Henderson, S 34 W.Parks, LS 42 C.Kreiter, ILB 50 Z.Anderson, ILB 52 C.Nelson, DE 57 D.Walker, G/C 60 C.McGovern, T 71 D.Stephenson, G 73 A.Barbre, TE 82 J.Heuerman, TE 83 A.Derby, WR 84 I.McKenzie, OLB 91 K.Edebali, DT 98 T.Jarrett, DE 99 A.Gotsis. DID NOT PLAY: QB 17 B.Osweiler. IMACTIVE: QB 12 P.Lynch, RB 23 D.Booker, CB 37 L.Doss, G 77 B.Turner, WR 87 J.Taylor, DE 92 Z.Kerr, DE 93 J.Crick.

#### LOS ANGELES CHARGERS

OFFE	NCE		DEFEN	195	
	NOL			IOL	
WR	13	K. Allen	DE	99	J. Bosa
LT	76	R. Okung	NT	92	B. Mebane
LG	68	M. Slauson	DT	94	C. Liuget
C	73	S. Pulley	LE0	54	M. Ingram
RG	79	K. Wiggins	OTTO	51	K. Emanuel
RT	72	J. Barksdale	MIKE	56	K. Toomer
TE	85	A. Gates			J. Brown
WR	16	Ty. Williams	LCB	26	C. Hayward
QB	17	P. Rivers	SS	37	J. Addae
FB	34	D. Watt	FS	33	T. Boston
RB	28	M. Gordon	RCB	22	J. Verrett

CHARGERS SUBSTITUTIONS: QB 1 T.Knight, P 8 D.Kaser, K 9 Y.Koo, WR 11 G.Davis, WR-KR 12 T.Benjamin, CB 20 D.King, CB 24 Tr.Williams, S 25 R.Jenkins, RB 30 A.Ekeler, S 31 A.Phillips, RB 32 B.Oliver, DE 40 C.MCcain, LS 47 M.Windt, QLB 49 J.Onwualu, LB 50 H.Pullard, QLB 58 N.Harris, G 66 D.Feeney, NT 71 D.Square, G-T 75 C.Hairston, G 78 M.Schofield, TE 80 S.Culkin, TE 86 H.Henry, DE 93 D.Philon, DE 98 I.Rochell. DID NOT PLAY: QB 10 K.Clemens. INACTIVE: QB 7 C.Jones, WR 15 D.Inman, S 23 D.McCoil, T 69 S.Tevi, WR 81 M.Williams, TE 84 S.McGrath, DE 97 J.Attaochu.

			1	2	3	4	OT	TOTAL	FIELD GOALS	(made	() & mi	ssed)
VISITOR	Los Ange	les Chargers	6 0	7	0	14	0	21	Y. Koo	44		
HOME	Denver B	roncos	7	7	10	7	0	24	B. McManus	(20) 50		
Team	Qtr	Clock Time	PLAY DI	SCRIPTIO	N (Extra F	Point) (Driv	e Info)				SC( Visitor	)RE Home
BRONCOS	S 1	4:50	B.Fowler	5 yd. pass fr	rom T.Siemi	ian (B.McMa	nus kick) ( <sup>.</sup>	13-70, 6:05)			0	7
CHARGEF	RS 2	14:55	M.Gordor	11 yd. pas	s from P.Riv	/ers (Y.Koo I	kick) (9-75,	4:55)			7	7
BRONCOS	52	5:27	T.Siemian	1 yd. run (l	B.McManus	kick) (9-56,	4:38)				7	14
BRONCOS	53	10:27	B.Fowler	6 yd. pass fi	rom T.Siemi	ian (B.McMa	nus kick) (I	6-43, 3:00)			7	21
BRONCOS	S 3	0:00	B.McMan	us 20 yd. Fie	eld Goal (14	-78, 8:16)					7	24
CHARGEF	RS 4	8:10	K.Allen 5	yd. pass fro	m P.Rivers	(Y.Koo kick)	(6-43, 2:2)	7)			14	24
CHARGEF	RS 4	7:00						(1-38, 0:07)			21	24

#### DENVER BRONCOS **FINAL INDIVIDUAL STATISTICS** Los Angeles Chargers **Denver Broncos** RUSHING ATT YDS AVG LG TD RUSHING ATT YDS AVG LG TD M. Gordon 18 54 3.0 21 0 C. Anderson 20 4.1 18 81 0 B. Oliver 4 10 2.5 6 0 J. Charles 10 40 4.0 12 0 T. Siemian 6 19 3.2 8 1 TOTAL 22 64 2.9 21 0 TOTAL 36 140 3.9 18 1 TKD/ TKD/ PASSING ATT CMP PASSING CMP YDS YD TD LG IN Rtg. ATT YDS YD TD LG IN Rtg. P. Rivers 33 22 192 1/7 3 38 1 99.6 T. Siemian 28 17 219 4/38 2 44 1 94.2 TOTAL 33 22 192 1/7 3 38 1 99.6 TOTAL 28 17 219 4/38 2 44 1 94.2 PASS RECEIVING TD PASS RECEIVING LG TD NO YDS AVG LG NO YDS AVG 5 0 29 0 Ty. Williams 54 10.8 14 D. Thomas 5 67 13.4 K. Allen 5 35 7.0 9 1 A. Derby 3 34 11.3 13 0 M. Gordon 5 25 5.0 11 E. Sanders 3 26 8.7 20 0 1 T. Benjamin 3 43 14.3 38 1 B. Fowler 3 21 7.0 10 2 A. Ekeler 2 9.0 11 0 44 44.0 44 0 18 V. Green 1 20 20 0 A. Gates 2 17 8.5 11 0 J. Heuerman 20.0 1 C. Anderson 1 7 7.0 7 0 TOTAL 22 192 3 TOTAL 28 219 8.7 38 12.9 44 2 INTERCEPTIONS AVG LG TD INTERCEPTIONS AVG TD NO YDS NO YDS LG A. Phillips 1 4 4.0 4 0 B. Roby 1 0 0.0 0 0 TOTAL 0 TOTAL 1 4 4.0 0 1 0 0.0 0 0 PUNTING PUNTING NO YDS AVG NET TB IN20 LG NO YDS AVG NET ΤВ IN20 LG 5 230 36.4 62 144 D. Kaser 46.0 0 2 R. Dixon 3 48.0 49.0 0 2 53 TOTAL 5 230 46.0 36.4 0 2 62 TOTAL 3 144 48.0 49.0 0 2 53

#### **FINAL TEAM STATISTICS**

PUNT RETURNS

KICKOFF RETURNS

**Denver Broncos** 

Fum

1 1

I. McKenzie

RETURNS

C. Latimer

RETURNS

FUMBLES

J. Charles

TOTAL

	CHARGERS	BRONCOS	
TOTAL FIRST DOWNS	17	22	
By Rushing	3	7	
By Passing	12	14	
By Penalty	2	1	
THIRD DOWN EFFICIENCY	3-12-25%	8-15-53%	
FOURTH DOWN EFFICIENCY	1-2-50%		
TOTAL NET YARDS	249	321	
Total Offensive Plays (inc. times thrown passing)		68	
Average gain per offensive play	4.4	4.7	
NET YARDS RUSHING	64	140	
Total Rushing Plays	22	36	
Average gain per rushing play	2.9		
Tackles for a loss-number and yards	2-4	1-2	
NET YARDS PASSING	185		
Times thrown - yards lost attempting to pass	1-7		
Gross yards passing	192	219	
PASS ATTEMPTS-COMPLETIONS-HAD INTERCEPT		28-17-1	
Avg gain per pass play (inc.# thrown passing)	5.4	5.7	
KICKOFFS Number-In End Zone-Touchbacks	4-3-3		
PUNTS Number and Average	5-46.0	3-48.0	
Had Blocked	0	0	

NO

1

1

NO

1

1

Yds TD FF Rec. Yds TD Bnds

Own

Fum Lost Rec.

0 0 0 0 0

 $0 \quad 0 \quad 0 \quad 0 \quad 0 \quad 0 \quad 1 \quad 11 \quad 0 \quad 0$ 

0 0 0 0 0

YDS

-3

-3

YDS

35

35

AVG

-3.0

-3.0

AVG

35.0

35.0

1

1 1

Opp.

0 0 0 0

FC

2

2

FC

0 35

0

11

LG TD

-3 0

0 0

LG TD

35

0

0

0

Out

0

PUNT RETURNS

KICKOFF RETURNS

Los Angeles Chargers

T. Beniamin

RETURNS

J. Ross

RETURNS

FUMBLES

K. Toomer

C. Hayward

TOTAL

	CHARGERS	BRONCOS
FGs - PATs Had Blocked	1-0	0-0
Net Punting Average	36.4	49.0
TOTAL RETURN YARDAGE (Not Including Kickoffs	;) 1	48
No. and Yards Punt Returns	1-3	3-48
No. and Yards Kickoff Returns	0-0	1-36
No. and Yards Interception Returns	1-4	1-0
PENALTIES Number and Yards	4-40	3-62
FUMBLES Number and Lost	0-0	1-1
TOUCHDOWNS	3	3
Rushing	0	1
Passing	3	2
EXTRA POINTS Made-Attempts	3-3	3-3
Kicking Made-Attempts	3-3	3-3
FIELD GOALS Made-Attempts	0-1	1-2
RED ZONE EFFICIENCY	2-2-100%	
GOAL TO GO EFFICIENCY	1-1-100%	2-3-67%
SAFETIES	0	0
FINAL SCORE	21	24
TIME OF POSSESSION	25:47	34:13

NO

3

3

NO

1

1

0wn

Lost Rec. Yds

1 1

0 0 0 0 0 0 0

0 0 0

YDS

48

48

YDS

36

36

TD

AVG

16.0

16.0

AVG

36.0

36.0

FF Rec.

0

Opp.

0 0 0 0

FC

0 31 0

0 31 0

FC

0 36 0

0 36 0

Yds

LG TD

LG TD

Out

TD Bnds

					B	RONO	COS E	DEFEN	ISIVE STATI	STICS							
							(	Press B	ox Totals)								
PLAYER	UT	Α	TT	S-YDS	I-YDS	PD	FF	FR	PLAYER	UT	Α	TT	S-YDS	I-YDS	PD	FF	FR
B. Marshall	5	3	8	0-0	0-0	0	0	0	S. Harris	0	2	2	0-0	0-0	0	0	0
D. Stewart	5	1	6	0-0	0-0	0	0	0	S. Barrett	1	0	1	1-7	0-0	0	0	0
J. Simmons	3	3	6	0-0	0-0	0	0	0	C. Harris Jr.	1	0	1	0-0	0-0	1	0	0
A. Gotsis	5	0	5	0-0	0-0	0	0	0	C. Nelson	1	0	1	0-0	0-0	0	0	0
B. Roby	3	2	5	0-0	1-0	2	0	0	A. Talib	1	0	1	0-0	0-0	0	0	0
V. Miller	4	0	4	0-0	0-0	0	0	0	W. Parks	1	0	1	0-0	0-0	0	0	0
T. Davis	1	2	3	0-0	0-0	0	0	0	T. Jarrett	0	1	1	0-0	0-0	1	0	0
D. Peko Sr.	2	0	2	0-0	0-0	0	0	0	TEAM TOTALS	34	15	49	1-7	1-0	3	0	0
D. Wolfe	1	1	2	0-0	0-0	0	0	0									



BRONCOS

# 2Image: Constraint of the second systemDenver 42, Dallas 17Sunday, Sept. 17, 2017 • 2:25 p.m. MDT • Sports Authority Field at Mile High • Denver

WEATHER: Partly Cloudy, 72°, Wind SW 5 mph • TIME: 4:15 • ATTENDANCE: 76,919

The Denver Broncos improved to 2-0 and extended their win streak over the Dallas Cowboys to six games after earning a 42-17 victory in front of 76,919 fans at Sports Authority Field at Mile High.

The Broncos' offense accounted for 35 points through a balanced attack. Defensively, Denver contained the Cowboys' rushers to 40 yards, including just eight yards on nine carries by the NFL's reigning rushing leader Ezekiel Elliott.

Broncos quarterback Trevor Siemian completed 22-of-32 passes (68.8%) for 231 yards and tied a career high with four touchdown passes. Running back C.J. Anderson recorded his sixth career 100-yard rushing performance, totaling 118 yards on 25 carries (4.7 avg.) with one touchdown while adding a receiving score.

Denver forced a Dallas three-and-out on the first possession of the game and the Broncos' offense responded by driving 78 yards on eight plays, capped by a 10-yard touchdown pass from Siemian to wide receiver Emmanuel Sanders.

Shortly after kicker Brandon McManus missed a 49-yard field goal for Denver, the game was suspended for just over an hour due to inclement weather.

Following the delay, the Cowboys strip-sacked Siemian on third down deep in Denver territory and took over on the Broncos' 3-yard line.

Dallas quarterback Dak Prescott found wide receiver Dez Bryant in the end zone to tie the game up at 7-7.

On the ensuing drive, McManus connected on a 50-yard attempt but a Cowboys penalty gave the Broncos first down on Dallas' 17-yard line. Siemian found Anderson for a 16-yard touchdown pass to put Denver up 14-7.

After a turnover on downs by Dallas, Siemian threw his second touchdown pass to Sanders—from six yards out—to give Denver a 21-7 lead.

Dallas kicker Dan Bailey booted a 56-yard field goal for Dallas to make the score 21-10 at the half.

Denver took charge of the game with a pair of touchdowns in the third quarter to go up 35-10.

The first drive took 15 plays and nearly a half quarter before a 2-yard touchdown pass from Siemian to tight end Virgil Green. The second took just two plays—capped by a 23-yard scoring run from Anderson—following an interception by cornerback Chris Harris Jr.

The Cowboys cut the lead to 35-17 on a 28-yard touchdown pass from Prescott to tight end Jason Witten early in the fourth quarter, but linebacker Von Miller (2 sacks) and the Denver defense didn't allow Dallas to get any closer.

The Broncos put an exclamation on the win with a 103-yard interception return by cornerback Aqib Talib with less than one minute remaining to give the home team the 42-17 win.

OFFICIALS:	
Referee — Brad Allen (122); Umpire — Fred Bryan (11); He Linesman — Jim Mello (48); Line Judge — Brian Bolinger (40); Si Judge — Jabir Walker (26); Field Judge — Tom Hill (97); Back Jud — Shawn Hochuli (83); Replay — Jim Lapetina	ide

#### **DENVER BRONCOS**

OFFE	NSE		DEFEN	ISE -	
WR	88	D. Thomas	DE	95	D. Wolfe
LT	72	G. Bolles	NT	94	D. Peko Sr.
LG	76	M. Garcia	DE	99	A. Gotsis
C	61	M. Paradis	SLB	48	S. Barrett
RG	65	R. Leary	WLB	58	V. Miller
RT	75	M. Watson	ILB	54	B. Marshall
TE	85	V. Green	ILB	51	T. Davis
WR	10	E. Sanders	LCB	21	A. Talib
RB	22	C. Anderson	RCB	25	C. Harris Jr.
QB	13	T. Siemian	CB	29	B. Roby
WR	16	B. Fowler	SS	31	J. Simmons

BRONCOS SUBSTITUTIONS: K 8 B.McManus, P 9 R.Dixon, WR 14 C.Latimer, S 20 J.Carter, S 26 D.Stewart, RB 28 J.Charles, FB 32 A.Janovich, RB 33 D.Henderson, S 34 W.Parks, CB 37 L.Doss, LS 42 C.Kreiter, ILB 50 Z.Anderson, ILB 52 C.Nelson, DE 57 D.Walker, G/C 60 C.McGovern, T 71 D.Stephenson, G 73 A.Barbre, TE 82 J.Heuerman, TE 83 A.Derby, WR 84 I.McKenzie, DT 90 K.Peko, OLB 91 K.Edebali, DE 96 S.Harris. DID NOT PLAY. CB 17 B.Osweiler. INACTIVE: OB 12 P.Lynch, RB 23 D.Booker, CB 27 B.Langley, G 77 B.Turner, NT 78 A.Rubin, WR 87 J.Taylor, DE 92 Z.Kerr.

#### DALLAS COWBOYS

OFFE	NGE		DEFEN	ISE-	
WK	88	D. Bryant	וט	96	M. Collins
LT	77	T. Smith	DT	55	S. Paea
LG	79	C. Green	DE	90	D. Lawrence
C	72	T. Frederick	DE	93	B. Mayowa
RG	70	Z. Martin	MLB	54	J. Smith
RT	71	L. Collins	WLB	50	S. Lee
TE	82	J. Witten	CB	24	N. Carroll
WR	11	C. Beasley	CB	30	A. Brown
WR	83	T. Williams	CB	33	C. Awuzie
QB	4	D. Prescott	SS	38	J. Heath
RB	21	E. Elliot	FS	31	B. Jones

COWBOYS SUBSTITUTIONS: K 5 D.Bailey, P 6 C.Jones, WR 10 R.Switzer, WR 19 B.Butler, S 25 X.Woods, CB 27 J.Lewis, S 35 K.Frazier, FB 41 K.Smith, RB 45 R.Smith, LB 51 K.Wilber, OLB 52 J.Durant, LB 57 D.Wilson, C 73 J.Looney, T 75 B.Bell, TE 84 J.Hanna, WR 85 N.Brown, TE 87 G.Swaim, LS 91 L.Ladouceur, DT 92 B.Price, DE 97 T.Charlton, DL 98 T.Crawford, DE 99 C.Tapper. DID NOT PLAY: QB 17 K.Moore, RB 46 A.Morris. INACTIVE: QB 7 C.Rush, RB 20 D.McFadden, CB 23 B.Benwikere, CB 32 O.Scandrick, LB 56 J.Elliott, LB 59 A.Hitchens, G 64 J.Cooper.

			1	2	3	4	ОТ	TOTAL		FIELD GOALS	6 (made	()& mi	ssed)
/ISITOR	Dallas Co	wboys	0	10	0	7	0	17		D. Bailey	(56)		
HOME	Denver Bi	oncos	7	14	14	7	0	42		B. McManus	49ŴR		
<b>T</b>	04-	Clock				atat) (Data	·····					SCO	DRE
Team	Qtr	Time	PLAT DE	:20812110	N (Extra P	oint) (Driv	e into)					Visitor	Home
BRONCOS	; 1	9:25	E.Sanders	10 yd. pas	s from T.Sier	mian (B.Mc	Manus kick	) (8-78, 3:45)				0	7
COWBOYS	52	12:39	D.Bryant 3	3 vd. pass f	rom D.Presco	ott (D.Baile)	/ kick) (2-3	0:46)				7	7
BRONCOS	2	5:54	C.Anderso	on 16 yd. pa	ss from T.Si	emian (B.M	cManus kic	k) (14-81, 6:	45)			7	14
BRONCOS	2	1:38	E.Sanders	6 vd. pass	from T.Siem	ian (B.McN	lanus kick)	(8-51, 2:42)	ŕ			7	21
COWBOYS	5 2	0:02	D.Bailev 5	6 vd. Field	Goal (8-37, 1	:36)	,	( , ,				10	21
BRONCOS	3	7:56	V.Green 2	vd. pass fr	om T.Siemia	n (B.McMar	us kick) (1	5-75, 7:04)				10	28
BRONCOS	3	6:14			n (B.McMani			, ,				10	35
COWBOYS	S 4	14:24			from D.Preso			39, 2:35)				17	35
BRONCOS	3 4	0:53	A Talih 10	3 vd interc	eption return	(R McMan	us kick)	· · ·				17	42

# Denver 🎇 Broncos

										C B										
							FINA	AL IN	DIVID	UAL STATIS	<b>FICS</b>									
			Dalla	s Cow	boys									Denve	er Bro	ncos	;			
RUSHING		A	π	YDS		AVG		LG	TD	RUSHING			ATT	١	YDS	A۱	VG	L	G	TD
D. Prescott			3	24		8.0		11	0	C. Anderson			20		81		4.1	18		(
E. Elliot			9	8		0.9		5	0	J. Charles			10		40	4	1.0	1:	2	(
R. Smith			2	8		4.0		8	0	T. Siemian			6		19	3	3.2	1	8	1
TOTAL			14	40		2.9		11	0	TOTAL			36		140	3	8.9	1	8	1
					TKD/											rkd/				
PASSING	ATT	CIM		DS	YD	TD	LG	IN	Rtg.	PASSING	AT		CMP	YDS		YD	TD	LG	IN	Rtg
D. Prescott	50			238	2/10	2	28	2	68.6	T. Siemian	3		22	23		/29	4	27		116.0
TOTAL	50	3	80 2	238	2/10	2	28	2	68.6	TOTAL	3	2	22	23	1 2	/29	4	27	1	116.0
PASS RECEIVING				NO	YDS	P	VG	LG	TD	PASS RECEIVII	NG			N	10	YDS		AVG	LG	T
J. Witten				10	97		9.7	28	1	D. Thomas					6	71		11.8	27	(
D. Bryant				7	59		8.4	15	1	E. Sanders					6	62		10.3	25	2
C. Beasley				4	33		8.3	10	0	C. Anderson					3	36		12.0	16	
Γ. Williams				4	17		4.3	6	0	C. Latimer					2	22		11.0	13	
E. Elliot				4	14		3.5	9	0	V. Green					2	11		5.5	9	
B. Butler				1	18	1	8.0	18	0	J. Heuerman					1	15		15.0	15	
										B. Fowler					1	8		8.0	8	
										J. Charles					1	6		6.0	6	
TOTAL				30	238		7.9	28	2	TOTAL				2	22	231		10.5	27	
NTERCEPTIONS			NO	Y	DS	AVO	3	LG	TD	INTERCEPTION	S			NO	YDS		AVG		LG	TI
C. Jones			1		25	25.0	)	25	0	A. Talib				1	103		103.0		103	
										C. Harris				1	23		23.0		23	
TOTAL			1		25	25.0	0	25	0	TOTAL				2	126		63.0		103	
PUNTING	NC	<u>ו</u>	YDS	AVG		NET	ТВ	IN20	LG	PUNTING		NO		YDS	AVG	;	NET	ТВ	IN20	L
C. Jones		5	249	49.8		1.8	1	2	62	R. Dixon		3		129	43.0		36.7	0	1	4
TOTAL		5	249	49.8		1.8	1	2	62	TOTAL		3		129	43.0		36.7	0	1	4
PUNT RETURNS			NO	YDS	AV	10	FC	LG	TD	PUNT RETURN	e			NO	YDS	,	AVG	FC	LG	
R. Switzer			1	19	19		0	19	0	I. McKenzie	3			2	20		10.0	0	20	
RETURNS			1	19	19		0	19	0	RETURNS				2	20 20		0.0	0	20	
KICKOFF RETURNS	6		NO	YDS	AV		FC	LG	TD	KICKOFF RETU	RNS			NO	YDS		AVG	FC	LG	
										C. Latimer				1	25	2	25.0	0	25	0
RETURNS			0	0	U	.0	0	0	0	RETURNS				1	25	2	25.0	0	25	
Dallas Cowboys		0wn		TD		Opp		70	Out	Denver Bronco			)wn	<b>V</b> -1-	TD		Opp.	<b>V</b> -1-	TD	Out
	m Los				FF	Rec.		TD	Bnds	FUMBLES			Rec.	Yds	TD	FF	Rec.	Yds		Bnds
J. Heath	0 0		0 0		1	0		0	0	C. Latimer	1	0	1	0	0	0	0	0		
D. Lawrence	0 0		0 0		1	0		0	0	T. Siemian	1	1	0	0	0	0	0	0	0	(
M. Collins TOTAL	0 0		0 0 0 0		0 2	1			0 0	TOTAL	2	1	1	0	0	0	0	0	0	(
IUTAL	0 (	, ,	5 0	U	2		-	-		I STATISTIC			•	0	0		U		U	
						COM	/BOYS		NCOS		,					(	соwво	DYS	BRO	NCOS
TOTAL FIRST DO	WNS						16		26	FGs - PATs H	ad Blocke	d						0-0	-	0-0
By Rushing							1		11	Net Punting A	verage							11.8		36.
By Passing							12		12	TOTAL RETU				ncludir	ng Kicko	offs)		44		14
By Penalty FHIRD DOWN EF	FICIEN	CY				3-1/	3 4-21%	9-1	3 5-60%	No. and Ya No. and Ya								-19 0-0		2-2 1-2
FOURTH DOWN I							5-40%		-0-0%	No. and Ya								-25	1	2-12
FOTAL NET YARI							268		380	PENALTIES N			ds					3-69		8-6
Total Offensive				own pa	ssing)		66		73	FUMBLES Nu		Lost						0-0		2-
Average gain p NET YARDS RUS		isive p	lay				4.1 40		5.2 178	TOUCHDOWN Rushing	12							2 0		
Total Rushing							14		39	Passing								2		
Average gain p	er rush						2.9		4.6	Interceptio								0		
Tackles for a lo		nber a	nd yard	S			1-5		3-6	EXTRA POINT			pts					2-2		6-
IET YARDS PAS Times thrown -		lost at	temntir	na to pa	ss		228 2-10		202 2-29	Kicking Ma FIELD GOALS			s					2-2 1-1		6- 0-
Gross yards pa	ssing			• •			238		231	RED ZONE EF			5				1-3-3		4-4-	
PASS ATTEMPTS	G-COMF					ED 50		32	2-22-1	GOAL TO GO							1-2-5	50%	3-3-	1009
Avg gain per pa					ng)		4.4		5.9	SAFETIES								0		4
CICKOFFS Number a			e-IOUC	IDACKS			4-4-3 5-49.8		7-7-7 3-43.0	FINAL SCORE TIME OF POS							26	17 5:10		4 33:5
Had Blocked		nuyo					0-49.0 0		0-43.0		SLOUIDIN						20			50.0
							DUN	200	NECEN	ISIVE STATI	STICS									
							NUN			ox Totals)	01100									
PLAYER	UT	A	π	S-YI	DS I-1	/DS	PD	FF	FR	PLAYER	UT	A	т	T S-	YDS	I-YDS	S P	D	FF	FR
B. Marshall	6	1	7		)-0	0-0	0	0	0	B. Roby	2	0		2	0-0	0-0		1	0	0
			_			0.0								~	0.0			~		

0 B. Roby 0 D. Wolfe 0 A. Talib 0 D. Peko Sr. 0 C. Nelson 0 S. Harris 0 K. Edebali 0 TEAM TOTALS 
 0-0
 0-0

 0-0
 0-0

 0-0
 1-103

 0-0
 0-0

 0-0
 0-0

 0-0
 0-0

 0-0
 0-0

 0-0
 0-0

 0-0
 0-0

 0-0
 0-0

 0-0
 0-0

 0-0
 0-0

 2-10
 2-126
 0-0 0-0 1-23 0-0 0-0 1 1 1 1 1 1 6 4 2 3 2 0 0 0 0 0 0 2 0 0 0 0 1 S. Barrett 6 4 4 3 2 0-0 0-0 0-0 0-0 0-0 0-0 2-10 0 0 0 0 0 0 0 0 0 0 0 0 0 2 0 2 3 0 0 0 0 7 C. Harris Jr. J. Simmons 1 W. Parks A. Gotsis D. Stewart V. Miller 0 37 0-0 0-0 0-0 11 48





WEATHER: Sunny, 83°, Wind W 5 mph • TIME: 3:03 • ATTENDANCE: 68,865

The Denver Broncos suffered their first loss of the season, falling 26-16 to the Buffalo Bills in their initial road test of the year. A pair of turnovers combined with their inefficiency in the red

zone (1-of-3) prevented the Broncos from starting 3-0 for the third consecutive season. Buffalo, which outscored Denver 13-3 in the second half, was

paced by kicker Steven Hauschka's four field goals, including two conversions from 50-plus yards.

The Broncos' defense contained the Bills' rushers to just 75 yards and posted four sacks, but quarterback Tyrod Taylor had an efficient outing, completing 20-of-26 passes (77.0%) for 213 yards with two touchdowns.

The Broncos got on the scoreboard first on their third drive of the afternoon, taking a 3-0 lead following a 38-yard field goal from kicker Brandon McManus.

Buffalo got a break on its next drive as Taylor's third-down pass into the end zone deflected off wide receiver Zay Jones and landed in the arms of wide receiver Andre Holmes, making the score 7-3.

Denver mounted its longest drive of the game on the next possession, covering 79 yards in just three plays. Running back Jamaal Charles finished the sequence with a 12-yard scoring run—his first touchdown with the Broncos—to give Denver a 10-7 lead.

McManus' 35-yard field goal with 42 seconds remaining in the half put the Broncos back on top, but Hauschka nailed a 55-yarder for the Bills with one second remaining to knot the game up at 13-13 entering the half.

Denver took its fourth and final lead of the game after McManus converted a 28-yard field goal on the Broncos' first possession of the second half.

On Buffalo's ensuing drive, Taylor threw a 6-yard touchdown to tight end Charles Clay to reclaim the lead for the Bills, 20-16. The scoring drive took just four plays and 1:27 as Taylor completed all three of his passes.

A failed fake punt attempt by Denver late in the third quarter gave Buffalo good field position but the Broncos' defense responded by moving the Bills out of field goal range and forcing a punt.

Siemian threw the second of his two interceptions on Denver's next possession, ending a promising drive that was deep inside Bills' territory.

Buffalo capitalized off the takeaway by opening a 26-16 lead with Hauschka's 27-yard field goal. The drive—assisted by a 15-yard unsportsmanlike conduct penalty on linebacker Von Miller—took 7:30 and covered 16 plays.

Denver's comeback effort ended with a turnover on downs inside Bills territory with less than two minutes remaining.

#### OFFICIALS:

Referee — Carl Cheffers (51); Umpire — Clay Martin (19); Head Linesman — Thomas Symonette (100); Line Judge — Kent Payne (79); Side Judge — Brad Freeman (88); Field Judge — Mearl Robinson (31); Back Judge — Jim Quirk (5); Replay — Charles Stewart

				DITON	00	U
0	FFE	NSE		DEFEN	ISE -	
۱	WR	88	D. Thomas	DE	95	D. Wolfe
	LT	72	G. Bolles	NT	94	D. Peko Sr.
	LG	76	M. Garcia	DE	99	A. Gotsis
	C	61	M. Paradis	SLB	48	S. Barrett
	RG	65	R. Leary	WLB	58	V. Miller
	RT	75	M. Watson	ILB	51	T. Davis
	ΤE	85	V. Green	ILB	54	B. Marshall
١	WR	10	E. Sanders	LCB	21	A. Talib
	QB	13	T. Siemian	RCB	25	C. Harris Jr.
	RB	22	C. Anderson	FS	26	D. Stewart
	TE	83	A. Derby	SS	31	J. Simmons

DENVER BRONCOS

BRONCOS SUBSTITUTIONS: K 8 B.McManus, P 9 R.Dixon, WR 14 C.Latimer, WR 16 B.Fowler, S 20 J.Carter,RB 28 J.Charles, CB 29 B.Roby, FB 32 A.Janovich, RB 33 D.Henderson, S 34W.Parks, CB 37 L.Doss, LS 42 C.Kreiter, ILB 50 Z.Anderson, ILB 52 C.Nelson, DE 57 D.Walker, G/C 60 C.McGovern, G 73 A.Barbre, TE 82 J.Heuerman, WR 84 I.McKenzie, OLB 91 K.Edebali, DE 92 Z.Kerr, DE 96 S.Harris. DID NOT PLAY: QB 17 B.Osweiler, T 71 D. Stephenson. INACTIVE: QB 12 P.Lynch, RB 23 D.Booker, CB 27 B.Langley, G 77 B.Turner, NT 78 A.Rubin, WR 87 J.Taylor, DT 90 K.Peko.

#### **BUFFALO BILLS**

OFFE	NSF		DEFEN	ISE	
WR	87	J. Matthews	LDE	90	S. Lawson
LT	73	D. Dawkins	LDT	95	K. Williams
LG	64	R. Incognito			C. Thornton
C	70	E. Wood	RDE	55	J. Hughes
RG	76	J. Miller	SLB	57	L. Alexander
RT	79	J. Mills	MLB	52	P. Brown
TE	85	C. Clay	WLB	50	R. Humber
WR	11	Z. Jones	LCB	27	T. White
QB	5	T. Taylor	RCB	28	E. Gaines
RB	25	L. McCoy	SS	23	M. Hyde
FB	42	P. DiMarco	FS	21	J. Poyer

BILLS SUBSTITUTIONS: K 4 S.Hauschka, P 6 C.Schmidt, WR 13 K.Clay, QB 14 J.Webb, WR 15 B.Tate,WR 18 A.Holmes, DB 20 S.Wright, DB 24 L.Johnson, RB 26 T.Jones, DB 29 R. Blanton, DB 33 C.Anderson, FB 35 M.Tolbert, LB 40 T.Vallejo, LB 44 D.Lacey, LB 54 E.Yarbrough, DE 56 R.Davis, LB 58 M.Milano, T 68 C.McDermott, LS 69 R.Ferguson, G 72 R.Groy, TE 82 L.Thomas, TE 84 N.O'Leary, DT 92 A.Washington. DID NOT PLAY: QB 2 N.Peterman. INACTIVE: RB 22 J.Banyard, G 62 V.Ducasse, T 77 C.Glenn, TE 88 K.Lee, DE 94 J.Worthy, DT 98 D.Coleman, DT 99 M.Dareus.

		1	2	3	4	OT	TOTAL	FIELD GOALS (made ( ) & missed)
VISITOR	Denver Broncos	3	10	3	0	0	16	B. McManus (38) (35) (28)
HOME	Buffalo Bills	0	13	7	6	0	26	S. Hauschka (49) (55) (53) (27)

Teem	04	Clock		SCO	DRE
Team	Qtr	Time	PLAY DESCRIPTION (Extra Point) (Drive Info)	Visitor	Home
BRONCOS	1	0:49	B.McManus 38 yd. Field Goal (12-53, 5:03)	3	0
BILLS	2	11:41	A.Holmes 2 yd. pass from T.Taylor (S.Hauschka kick) (10-74, 4:08)	3	7
BRONCOS	2	10:26	J.Charles 12 yd. run (B.McManus kick) (3-79, 1:15)	10	7
BILLS	2	2:51	S.Hauschka 49 yd. Field Goal (5-1, 1:55)	10	10
BRONCOS	2	0:42	B.McManus 35 yd. Field Goal (9-58, 2:09)	13	10
BILLS	2	0:01	S.Hauschka 55 yd. Field Goal (5-38, 0:41)	13	13
BRONCOS	3	7:47	B.McManus 28 yd. Field Goal (10-49, 4:58)	16	13
BILLS	3	6:20	C.Clay 6 yd. pass from T.Taylor (S.Hauschka kick) (4-69, 1:27)	16	20
BILLS	4	13:52	S.Hauschka 53 vd. Field Goal (43, 1:37)	16	23
BILLS	4	3:14	S.Hauschka 27 yd. Field Goal (16-53, 7:30)	16	26

# Denver Broncos

								FIN	AL IN	UIVIDI	JAL STATISTI	22								
				Buff	alo	Bills									Denve	er Broi	icos			
RUSHING			ATT		YD	s	AVG		LG	TD	RUSHING			ATT	١	/DS	AVG	L	G	TD
M. Tolbert			11		4		3.7		10	0	J. Charles			9		56	6.2		9	
L. McCoy			14		2	1	1.5		7	0	C. Anderson			8		36	4.5	3	2	C
T. Taylor			8		1	3	1.6		7	0	T. Siemian			3		12	4.0		7	C
											I. McKenzie			1		4	4.0		4	0
											A. Janovich			1		2	2.0		2	0
											D. Henderson			1		1	1.0		1	0
TOTAL			33		7	5	2.3		10	0	TOTAL			23		111	4.8	3	2	1
						TKD	/									Т	KD/			
PASSING	A	TT	CMP	YE	)S	YD	TD	LG	IN	Rtg.	PASSING	AT	Т	CMP	YDS	s '	YD TD	LG	IN	Rtg.
T. Taylor		26	20	2	13	4/16	0	31	2	126.0	T. Siemian	4	0	24	259	9 3	3/4 0	29	2	58.2
TOTAL		26	20	2	13	4/16	0	31	2	126.0	TOTAL	4	0	24	259	93	3/4 0	29	2	58.2
PASS RECEIVING				N	10	YDS		AVG	LG	TD	PASS RECEIVING				N	0	YDS	AVG	LG	TD
L. McCoy					7	48		6.9	15	0	E. Sanders					7	75	10.7	29	0
C. Clay					6	39		6.5	10	1	D. Thomas					6	98	16.3	29	0
J. Matthews					3	61		20.3	28	0	B. Fowler					4	55	13.8	20	0
A. Holmes					2	6		3.0	4	1	V. Green					3	18	6.0	14	0
N. O'Leary					1	31		31.0	31	0	C. Anderson					2	7	3.5	5	0
K. Clay					1	28		28.0	28	0	A. Derby					1	5	5.0	5	0
-								10 7		•	J. Charles					1	1	1.0	1	0
TOTAL					20	213		10.7	31	2	TOTAL				2	24	259	10.8	29	0
INTERCEPTIONS				NO		YDS	AV	G	LG	TD	INTERCEPTIONS				NO	YDS	AV	G	LG	TD
T. White				1		14	14	.0	14	0										
A. Gaines				1		1	1		1	0										
TOTAL				1		15	7.	5	15	0	TOTAL				0	0	0.	.0	0	0
PUNTING		NO	Y	DS	A۱	/G	NET	ТВ	IN20	LG	PUNTING		NO		YDS	AVG	NET	тв	IN20	LG
C. Schmidt		5	2	26	45	.2	38.8	1	2	58	R. Dixon		3		125	41.7	28.3	1	0	45
TOTAL		5	2	26	45	.2	41.8	1	2	58	TOTAL		3		125	41.7	28.3	1	0	45
PUNT RETURNS				NO	YDS	S	AVG	FC	LG	TD	PUNT RETURNS				NO	YDS	AVG	FC	LG	TD
B. Tate				2	20		10.0	0	17	0	I. McKenzie				1	16	16.0	3	16	
RETURNS				2	20	D .	10.0	0	17	0	RETURNS				1	16	16.0	3	16	0
KICKOFF RETURNS	c			NO	YDS	2	AVG	FC	LG	TD	KICKOFF RETURN	c			NO	YDS	AVG	FC	LG	TD
B. Tate	3			2	4		20.5	0	23	0	C. Latimer	3			3	81	27.0	0	36	
M. Tolbert				0	4		0.0	1	23	0	G. Laumer				5	01	27.0	0	30	0
RETURNS				2	4		20.5	1	23	Ŭ	RETURNS				3	81	27.0	0	36	0
									-						-	-				
Buffalo Bills			Own				Op			Out	Denver Broncos	_		Own			Op			Out
FUMBLES Fu	ım	Lost	Rec.	Yds	T	) F	F Rec	. Yds	TD	Bnds	FUMBLES	Fum	Lost	Rec.	Yds	TD	FF Re	c. Yd	s TD	Bnds
TOTAL	0	0	0	0	(	D	2	16	0	0	TOTAL	2	1	1	0	0	0	0 0	) 0	0
										TEAM	<b>STATISTICS</b>									
											31A1131163									
		0						BILLS	BRO	NCOS		<b>D</b> I I						BILLS	BRO	NCOS
TOTAL FIRST DO By Rushing	)WN	S						16 4		21 7	FGs - PATs Had Net Punting Ave		d					0-0 38.0		0-0 28.3
By Passing								11		10	TOTAL RETURN	YARD	AGE	(Not	Includin	ig Kicko	offs)	35		16
By Penalty		-	,					1		4	No. and Yard							2-20		1-16
THIRD DOWN EF								6-38% )-0-0%		4-43% -2-0%	No. and Yards No. and Yards							2-41 2-15		3-81 0-0
TOTAL NET YARI			01					272	0	366	PENALTIES Nun				turno			8-69		10-79
Total Offensive					own p	passing	g)	63		66	FUMBLES Numb	er and	Los	t				0-0		0-0
Average gain p NET YARDS RUS			ive pla	У				4.3 75		5.5 111	TOUCHDOWNS Rushing							2 1		1 0
Total Rushing								33		23	Passing							2		4
Average gain p								2.3		4.8	Interceptions		• · ·					0		2
Tackles for a lo NET YARDS PAS			per and	yards	;			3-10 197		1-3 255	EXTRA POINTS Kicking Made			npts				2-2 2-2		1-1 1-1
Times thrown -	- yaı	rds lo	ost atte	mpting	g to p	oass		4-16		3-4	FIELD GOALS M	ade-At	temp	ots				4-4		3-3
Gross yards pa	assir	ıg						213		259	RED ZONE EFFIC	CIENCY	· ·					3-67%		-33%
PASS ATTEMPTS Avg gain per pa							IEU 2	6.6	4(	)-24-2 5.9	GOAL TO GO EF SAFETIES	FIGIEN	υY				2-3	3-67% 0	0-	0-0% 0
KICKOFFS Numb	er-Ir	n End	Zone-					7-5-3		5-2-2	FINAL SCORE							26		16
PUNTS Number a Had Blocked	and	Avera	age					5-45.2 0	;	3-41.7 0	TIME OF POSSE	SSION						30:26		29:34
Hau DIOGREU								0		U										
								BRON	COS	DEFEN	ISIVE STATIST	ICS								
		-				VBC				•	ox Totals)			_		VDC	VDC			
PLAYER	U	1	Α	TT	S-	YDS	1-402	PD	FF	FR	PLAYER	UT	Α	T	1 8-	YDS	-YUS	PD	FF	FR

							(1	Press B	ox Totals)								
PLAYER	UT	Α	TT	S-YDS	I-YDS	PD	FF	FR	PLAYER	UT	Α	TT	S-YDS	I-YDS	PD	FF	FR
T. Davis	9	1	10	1-2	0-0	0	0	0	D. Wolfe	2	1	3	0-0	0-0	0	0	0
B. Marshall	8	2	10	1-2	0-0	0	0	0	D. Peko Sr.	1	2	3	0-0	0-0	0	0	0
D. Stewart	6	1	7	0-0	0-0	0	0	0	S. Barrett	2	0	2	0-0	0-0	0	0	0
V. Miller	6	0	6	1-7	0-0	0	0	0	A. Talib	2	0	2	0-0	0-0	1	0	0
J. Simmons	4	1	5	0-0	0-0	0	0	0	S. Harris	1	1	2	1-5	0-0	0	0	0
B. Roby	3	1	4	0-0	0-0	1	0	0	W. Parks	1	0	1	0-0	0-0	0	0	0
C. Harris Jr.	3	0	3	0-0	0-0	0	0	0	Z. Kerr	0	1	1	0-0	0-0	0	0	0
A. Gotsis	2	1	3	0-0	0-0	1	0	0	TEAM TOTALS	50	12	62	4-16	0-0	3	0	0



BRONCOS -

Sunday, Oct. 1, 2017 • 2:25 p.m. MDT • Sports Authority Field at Mile High • Denver

WEATHER: Mostly Cloudy, 72°, Wind E 7 mph • TIME: 2:58 • ATTENDANCE: 76,909

The Denver Broncos improved to 3-1 on the season and 2-0 in the AFC West heading into their bye week after defeating the Oakland Raiders 16-10 at Sports Authority Field at Mile High.

Safety Justin Simmons sealed the victory for Denver by intercepting a pass deep in Broncos territory with 1:53 remaining.

The Broncos' defense held the Raiders to 24 rushing yards on 15 attempts, including just 12 yards on nine carries by five-time Pro Bowl running back Marshawn Lynch.

Denver's ground game was the highlight of its offense as running backs C.J. Anderson (20-95) and Jamaal Charles (5-33) helped the Broncos rack up 143 yards rushing on the afternoon.

The Broncos scored first for the fourth consecutive game as quarterback Trevor Siemian (16-of-26, 179 yds., 1 TD) launched a pass for tight end A.J. Derby, who made an acrobatic catch for a 22-yard touchdown.

Derby finished the game with four receptions for a career-high 75 yards (18.8 avg.) to lead all players on the day.

Denver's first-quarter scoring was capped off by a 28-yard field goal by Kicker Brandon McManus for a 10-0 lead.

The Raiders' offense finally broke through in the second quarter when quarterback Derek Carr led a 99-yard scoring drive topped off by a 64-yard touchdown pass to wide receiver Johnny Holton to close within 10-7 at halftime.

Denver responded in the third quarter with back-to-back field goals on its first two possessions with McManus connecting from 36 and 46 yards.

On the Raiders' ensuing drive, Carr was sacked by defensive end Shelby Harris and left the game with a back injury.

After the sack of Carr on third down, Oakland punter Marquette King attempted a fake punt rush but was stopped short of the first down, turning over the ball on the Raiders' 15-yard line.

Denver wasn't able to capitalize on the turnover on downs as McManus' 29-yard field goal attempt hit off the left upright.

After four consecutive second-half possessions netted negative yardage for Oakland, E.J. Manuel replaced the injured Carr at quarterback and quickly gave the visitors a spark on offense.

Manuel led the Raiders on a 73-yard field goal drive capped by a 38-vard kick by Giogrio Tavecchio to pull within one score. 16-10.

After a three-and-out by Denver, Oakland got the ball back on its own 42-yard line with 2:30 remaining.

Manuel drove Oakland past midfield, but on second-and-15 from Denver's 41-yard line, his pass intended for wide receiver Amari Cooper was intercepted by Simmons at the Broncos' 8-yard line.

The Broncos held the Raiders to a combined 2-of-15 (13.3%) on third and fourth down while limiting the visitors to just 254 yards of total offense.

#### OFFICIALS:

Referee — John Parry (132); Umpire — Mark Pellis (131); Head Linesman — Michael Spanier (90); Line Judge — Jeff Seeman (45); Side Judge — Keith Washington (7); Field Judge — David Meslow (118); Back Judge — Perry Paganelli (46); Replay —James Oldham

#### **DENVER BRONCOS**

OFFE	NSE		DEFEN	ISE -	
WR	88	D. Thomas	DE	95	D. Wolfe
LT	72	G. Bolles	NT	94	D. Peko Sr.
LG	76	M. Garcia	DE	99	A. Gotsis
C	61	M. Paradis	SLB	48	S. Barrett
RG	65	R. Leary	WLB	58	V. Miller
RT	75	M. Watson	ILB	54	B. Marshall
TE	85	V. Green	ILB	51	T. Davis
WR	10	E. Sanders	LCB	21	A. Talib
RB	22	C. Anderson	RCB	25	C. Harris Jr.
QB	13	T. Siemian	SS	31	J. Simmons
TE	82	J. Heuerman	FS	26	D. Stewart

BRONCOS SUBSTITUTIONS: K 8 B.McManus, P 9 R.Dixon, WR 16 B.Fowler, S 20 J.Carter, RB 23 D.Booker,CB 27 B.Langley, RB 28 J.Charles, CB 29 B.Roby, FB 32 A.Janovich, S 34W.Parks, LS 42 C.Kreiter, ILB 50 Z.Anderson, ILB 52 C.Nelson, DE 57D.Walker, G/C 60 C.McGovern, T 71 D.Stephenson, G 73 A.Barbre, NT 78 A.Rubin, TE 83 A.Derby, WR 84 I.McKenzie, WR 87 J.Taylor, OLB 91 K.Edebali, DE 96 S.Harris. DID NOT PLAY: QB 17 B.Osweiler. INACTIVE: QB 12 P.Lynch, WR 14 C.Latimer, RB 33 D.Henderson, CB 37 L.Doss, G 77 B.Turner, DT 90 K.Peko, DE 92 Z.Kerr.

#### OAKLAND RAIDERS

OFFE	NSE		DEFEN	ISE -	
WR	10	S. Roberts	DE	97	M. Edwards
LT	72	D. Penn	DT	94	E. Vanderdoes
LG	70	K. Osemele	NT	78	J. Ellis
C	61	R. Hudson	DE	52	K. Mack
RG	66	G. Jackson	SLB	51	B. Irvin
RT	73	M. Newhouse	MLB	55	M. Lee
TE	87	J. Cook	WLB	57	C. James
TE	86	L. Smith	LCB	29	D. Amerson
WR	89	A. Cooper	RCB	38	T. Carrie
QB	4	D. Carr	FS	27	R. Nelson
RB	24	M. Lynch	SS	42	K. Joseph

RAIDERS SUBSTITUTIONS: K 2 G.Tavecchio, QB 3 E.Manuel, P 7 M.King, WR 16 J.Holton, CB 21 S.Smith, CB 23 D.McDonald, S 26 S.Luani, RB 30 J.Richard, CB 32 A.Hamilton, RB 33 D.Washington, S 41 E.Harris, LB-DE 47 J.Cowser, FB 49 J.Olawale, LB 50 N.Morrow, LB 56 X.Woodson-Luster, LB 58 T.Adams, LS 59 J.Condo, G/T 74 V.Alexander, G/C 76 J.Feliciano, WR 84 C.Patterson, TE 88 C.Walford, DT 90 T.Hester, DE 95 J.Ward, DT 96 D.Autry. INACTIVE: WR 15 M.Crabtree, QB 18 C.Cook, CB 22 G.Conley, DB 39 K.McGill, T 69 J.Ware, T 71 D.Sharpe, DT 75 D.Latham.

			1	2	3	4	OT	TOTAL	FIELD GOALS (made ( ) & missed)
VISITOR	Oakland	Raiders	0	7	0	3	0	10	G. Tavecchio (38)
HOME	Denver B	Broncos	10	0	6	0	0	16	B. McManus (28) (36) (46) 29LU
Team	Qtr	Clock Time	PLAY DE	SCRIPTIO	N (Extra P	oint) (Driv	re Info)		SCORE Visitor Home
BRONCO	)S 1	8.11	A Derby 2	2 vd_ nass f	rom T Siemi	an (B McMa	nus kick)	(7-88 3.17)	0 7

BRONCOS	1	8:11	A.Derby 22 yd. pass from T.Siemian (B.McManus kick) (7-88, 3:17)	0	7
BRONCOS	1	1:09	B.McManus 28 yd. Field Goal (8-79, 4:08)	0	10
RAIDERS	2	3:36	J.Holton 64 yd. pass from D.Carr (G.Tavecchio kick) (5-99, 2:23)	7	10
BRONCOS	3	9:40	B.McManus 36 yd. Field Goal (6-55, 3:08)	7	13
BRONCOS	3	5:06	B.McManus 46 yd. Field Goal (5-3, 2:07)	7	16
RAIDERS	4	5:23	G.Tavecchio 38 yd. Field Goal (9-73, 3:07)	10	16

								TIN		ומועום		0									
								FIN	AL IN	טועוענ	JAL STATISTIC	9			_						
			0	aklaı	nd R	aiders	5								Den	ver B	roncos	;			
RUSHING			ATT		YDS	;	AVG		LG	TD	RUSHING			ATT		YDS	A	/G	L	<b>i</b>	T
M. Lynch			9		12		1.3		4	0	C. Anderson			20		95		1.8	4(		(
J. Richard			2		7		3.5		7	0	J. Charles			5		33		6.6	10		(
D. Washington			1		4		4.0		4	0	D. Booker			3		14		1.7		5	(
C. Patterson			1		2		2.0		2	0	T. Siemian			4		1	(	).3	4	1	(
J. Olawale			1		2		2.0		2	0											
M. King			1		-3		-3.0		-3	0								_			
TOTAL			15		24	ļ	1.6		7	0	TOTAL			32		143	4	.5	4	)	(
						TKD/											TKD/				
PASSING		ATT	CMP	YE		YD	TD	LG	IN	Rtg.	PASSING		TT	CMP		DS	YD	TD	LG	IN	Rtg.
D. Carr		18	10		43	2/12	1	64	0	100.0	T. Siemian		26	16	1	79	4/24	1	29	0	94.9
E. Manuel		17	11		06	1/7	0	28	1	57.5			~~						~~	•	
TOTAL		35	21		49	3/19	1	64	0	79.3	TOTAL		26	16	1	79	4/24	1	29	0	94.9
PASS RECEIVING				N	10	YDS	1	AVG	LG	TD	PASS RECEIVING					NO	YDS		AVG	LG	TD
C. Patterson					6	33		5.5	11	0	A. Derby					4	75		18.8	29	1
S. Roberts					4	49		2.3	22	0	E. Sanders					4	27		6.8	15	(
J. Cook					3	46	1	5.3	28	0	C. Anderson					4	17		4.3	8	(
L. Smith					2	15		7.5	11	0	B. Fowler					2	35		17.5	18	(
J. Olawale					2 2	13 9		6.5	9 8	0 0	J. Charles					1	14 11		14.0	14 11	(
A. Cooper J. Holton					2	9 64		4.5 64.0	о 64	1	D. Thomas					1	11		11.0		(
J. Richard					1	20		20.0	20	0											
TOTAL					21	249		1.9	20 64	1	TOTAL					16	179		11.2	29	1
						-		-											11.2	-	
INTERCEPTIONS				NO	1	/DS	AV	á	LG	TD	INTERCEPTIONS J. Simmons				NO 1	Ŷ	<b>DS</b> 0	AVG		LG 0	TC
TOTAL				0		0	0.	n	0	0	J. Similions				1		0	0.0 <b>0.0</b>		0	0
				-		-	-	-	-								-		-	-	
PUNTING		NO	YE		AV		NET	TB	IN20	LG	PUNTING		NO		YDS		AVG	NET	TB	IN20	
M. King TOTAL		6 6		)6 	51.		44.7	0 0	2 2	58 58	R. Dixon TOTAL		6 6		271 271		45.2 <b>15.2</b>	43.8 <b>43.8</b>	0 0	3 3	
		0		06	51.		44.7						0						-		
PUNT RETURNS			I	00	YDS		VG	FC	LG	TD	PUNT RETURNS				NO	YD		AVG	FC	LG	
J. Richard				2	8		4.0	1	5	0	<ol> <li>McKenzie</li> </ol>				5		38	7.6	0	29	
RETURNS				2	8		4.0	1	5	0	RETURNS				5	3	38	7.6	0	29	0
KICKOFF RETURN	S		I	0	YDS	A	VG	FC	LG	TD	KICKOFF RETURNS	3			NO	YD	IS I	AVG	FC	LG	T
C. Patterson				2	70		5.0	0	49	0	I. McKenzie				1	1	2	2.0	0	12	. (
J. Feliciano				1	15		5.0	0	15	0											
RETURNS				3	85	2	8.3	0	49	0	RETURNS				1	1	12 1	2.0	0	12	: (
Oakland Raiders			Own				Opp			Out	Denver Broncos			Own				Opp.			Ou
	ım	Lost	Rec.	Yds	TD	FF			TD	Bnds		um	Lost		Yds	т	) FF	Rec.	Yds	TD	Bnds
											I. McKenzie	2	0	1	0			0			
TOTAL	0	0	0	0	0	0	(	) (	0	0	TOTAL	2	Ű	1				Ő			

15

\_

#### **FINAL TEAM STATISTICS**

RAIDERS	BRONCOS		RAIDERS	BRONCOS
11	16	FGs - PATs Had Blocked	0-0	0-0
1	5	Net Punting Average	44.7	43.8
10	10	TOTAL RETURN YARDAGE (Not Including Kickoffs)	8	38
0	1	No. and Yards Punt Returns	2-8	5-38
2-12-17%	5-16-31%	No. and Yards Kickoff Returns	3-85	1-12
0-3-0%	0-0-0%	No. and Yards Interception Returns	0-0	1-0
254	298		7-75	6-40
			0-0	2-0
4.8	4.8	TOUCHDOWNS	1	1
24	143	Rushing	0	0
		Passing	1	1
1.6	4.5	EXTRA POINTS Made-Attempts	1-1	1-1
2-6	4-5	Kicking Made-Attempts	1-1	1-1
				3-4
				0-4-0%
			0-0-0%	0-2-0%
			0	0
				16
		TIME OF POSSESSION	27:03	32:57
6-51.0	6-45.2			
0	0			
	11 1 0 2-12-17% 0-3-0% 254 53 4.8 24 53 4.8 24 15 1.6	$ \begin{array}{cccccccccccccccccccccccccccccccccccc$	11     16       1     5       10     10       0     10       0     10       10     10       11     10       12:12:17%     5-16-31%       03:04:12:12     No. and Yards Punt Returns       12:12:12:12:12:12     10:00       12:12:12:12:12:12:12:12     10:00       13:12:12:12:12:12:12:12:12:12     10:00       14:14:12:12:12:12:12:12:12:12:12:12:12:12:12:	11         16         FGs - PATs Had Blocked         0-0           1         5         Net Punting Average         44.7           10         10         TOTAL RETURN YARDAGE (Not Including Kickoffs)         8           0         1         No. and Yards Punt Returns         2-8           2-12-17%         5-16-31%         No. and Yards Kickoff Returns         3-85           0-30%         0-00%         No. and Yards Interception Returns         0-6           254         298         PENALTIES Number and Yards         7-75           53         62         FUMBLES Number and Lost         0-0           4.8         4.8         TOUCHDOWNS         1           24         143         Rushing         0           15         32         Passing         1           2.6         4-5         Kicking Made-Attempts         1-1           2.30         155         FIELD GOALS Made-Attempts         1-1           3-19         4-24         RD ZONE EFFICIENCY         0-0-0%           249         179         GOAL TO GO EFFICIENCY         0-0-0%           230         155         FIELD GOALS Made-Attempts         1-1           3-19         4-24         RED ZONE EFFICIENCY<

					B	RONO	COS C	DEFEN	ISIVE STATI	STICS							
							(1	Press B	ox Totals)								
PLAYER	UT	Α	TT	S-YDS	I-YDS	PD	FF	FR	PLAYER	UT	Α	TT	S-YDS	I-YDS	PD	FF	FR
D. Stewart	5	2	7	0-0	0-0	0	0	0	S. Barrett	2	0	2	0-0	0-0	0	0	0
B. Marshall	3	3	6	0-0	0-0	0	0	0	D. Peko Sr.	1	1	2	0-0	0-0	0	0	0
W. Parks	5	0	5	0-0	0-0	1	0	0	T. Davis	1	1	2	0-0	0-0	0	0	0
C. Harris Jr.	4	2	6	0-0	0-0	0	0	0	S. Harris	1	0	1	1-4	0-0	0	0	0
A. Talib	3	1	4	0-0	0-0	0	0	0	J. Simmons	1	0	1	0-0	1-0	2	0	0
D. Wolfe	2	1	3	1-8	0-0	0	0	0	A. Gotsis	1	0	1	0-0	0-0	0	0	0
V. Miller	2	0	2	1-7	0-0	0	0	0	J. Taylor	1	0	1	0-0	0-0	0	0	0
B. Roby	2	0	2	0-0	0-0	1	0	0	TEAM TOTALS	33	11	44	3-19	1-0	5	0	0



# Sunday, Oct. 15, 20176:30 p.m. MDTNew York 23, Denver 10

WEATHER: Clear, 61°, Wind NE 4 mph • TIME: 6:30 • ATTENDANCE: 76,721

The Denver Broncos fell to the New York Giants, 23-10, in their first home loss of the season at Sports Authority Field at Mile High in front of 76,721 fans.

Offensively, three turnovers and ineffective red zone execution (1-for-4) prevented the Broncos from coming back. New York's defense was able to shut down Denver's third-ranked run game, forcing quarterback Trevor Siemian to attempt 50 passes (29-of-50) for 376 yards with one touchdown and two interceptions—one returned by the Giants for a score.

After a three-and-out by Denver to start the game, New York was able to finish off a 13-play drive with kicker Aldrick Rosas booting a 25-yard field goal. The score represented the first points surrendered by the Broncos in the first quarter all season.

On the Broncos' final drive of the first quarter, Siemian led the offense to the Giants' 16-yard line but kicker Brandon McManus' potential equalizer from 35 yards out missed wide right.

New York capitalized off the Denver miscue and drove 75 yards on seven plays, capping the possession with a 5-yard touchdown pass from quarterback Eli Manning to rookie tight end Evan Engram.

During the drive, Manning converted a crucial 3rd-and-10 in Giants territory. On the next play, running back Orleans Darkwa broke loose for a 47-yard run—the longest rush allowed by Denver on the year—to set up New York for the score and a 10-0 lead.

Darkwa finished with 21 carries for 117 yards to mark the first 100-yard rushing performance against the Broncos in nearly a year.

On the ensuing drive, Siemian's pass intended for wide receiver Demaryius Thomas at the Giants' 14-yard line was intercepted by Giants safety Landon Collins to end the Denver scoring threat.

Denver forced a punt on the Giant's next series and was finally able to get on the scoreboard with a 28-yard field goal by McManus to close within 10-3.

With a minute remaining in the first half, Siemian's third down pass intended for wide receiver Bennie Fowler was intercepted by Giants cornerback Janoris Jenkins and returned 43 yards for a touchdown.

The Giants tacked on another field goal early in the third quarter to go up 20-3 on the home team.

Attempting to pull within two scores, Denver drove into Giants territory and attempted a 53-yard field goal that was blocked by New York defensive end Kerry Winn.

Denver's best chance to come back came midway through the fourth quarter, but a failed conversion on 4th-and-goal from the 1-yard line allowed the Giants to protect their 20-3 lead.

The Broncos finally found the end zone on a 13-yard pass from Siemian to tight end Jeff Heuerman to pull within 20-10 with four minutes remaining but the Giants put the game away with a field goal with less than 30 seconds remaining.

OFFICIALS:
Referee — Bill Vinovich (52); <b>Umpire</b> — Bruce Stritesky (102); <b>Head</b> Linesman — Phil McKinnely (110); Line Judge — Mark Perlman (9);
Side Judge — Gary Cavaletto 60); Field Judge — Rick Patterson (15); Back Judge — Greg Meyer (78); Replay — Louis Nazzaro

#### **DENVER BRONCOS**

OFFE	NSE		DEFEN	ISE -	
WR	88	D. Thomas	DE	95	D. Wolfe
WR	16	B. Fowler	NT	94	D. Peko Sr.
LT	72	G. Bolles	DE	99	A. Gotsis
LG	76	M. Garcia	SLB	48	S. Barrett
C	61	M. Paradis	WLB	58	V. Miller
RG	65	R. Leary	ILB	54	B. Marshall
RT	75	M. Watson	ILB	51	T. Davis
TE	85	V. Green	LCB	21	A. Talib
WR	10	E. Sanders	RCB	25	C. Harris Jr.
RB	22	C. Anderson	SS	31	J. Simmons
QB	13	T. Siemian	FS	26	D. Stewart

BRONCOS SUBSTITUTIONS: K 8 B.McManus, P 9 R.Dixon, QB 17 B.Osweiler, S 20 J.Carter, RB 23 D.Booker, CB 27 B.Langley, RB 28 J.Charles, CB 29 B.Roby, FB 32 A.Janovich, S 34 W.Parks, LS 42 C.Kreiter, ILB 50 Z.Anderson, ILB 52 C.Nelson, DE 57 D.Walker, G/C 60 C.McGovern, G 73 A.Barbre, G 77 B.Turner, NT 78 A.Rubin, TE 82 J.Heuerman, TE 83 A.Derby, WR 84 I.McKenzie, WR 87 Taylor, OLB 91 K.Edebali, DE 96 S.Harris. INACTIVE: QB 12 P.Lynch, WR 14 C.Latimer, RB 33 D.Henderson, CB 37 L.Doss, T 71 D.Stephenson, DT 90 K.Peko, DE 92 Z.Kerr.

#### **NEW YORK GIANTS**

OFFE	NSE		DEFEN	ISE-	
WR	18	R. Lewis	LDE	90	J. Pierre-Paul
LT	74	E. Flowers	LDT	98	D. Harrison
LG	77	J. Jerry	RDT	94	D. Tomlinson
C	69	B. Jones	RDE	72	K. Wynn
RG	76	D. Fluker	MLB	93	B. Goodson
RT	67	J. Pugh	WLB	57	K. Robinson
TE	85	R. Ellison	CB	24	E. Apple
TE	88	E. Engram	SS	21	L. Collins
QB	10	E. Manning	FS	27	D. Thompson
RB	26	0. Darkwa	CB	20	J. Jenkins
WR	12	T. King	CB	37	R. Cockrell

GIANTS SUBSTITUTIONS: K 2 A.Rosas, P 9 B.Wing, WR 19 T.Rudolph, RB 22 W.Gallman, CB 23M.Hunter, S 29 N.Berhe, S 33 A.Adams, RB 34 S.Vereen, CB 38 D.Deayon, LB46 C.Munson, LS 51 Z.DeOssie, LB 58 C.Grant, LB 59 D.Kennard, T 63 C.Wheeler, TE 81 M.LaCosse, WR 84 E.Eagan, TE 89 J.Adams, DE 91 A.Moss, DE 95 N.Capi, DT 96 J.Bromley, DT 99 R.Thomas. DID NOT PLAY: OB 3 G.Smith, T 68 B.Hart, G 75 J.Halapio. INACTIVE: QB 5 D.Webb, RB 28 P.Perkins, LB 52 J.Casillas, DE 54 O.Vernon, C 70 W.Richburg, DE 78 R.Okwara, WR 87 S.Shepard.

		1	2	3	4	OT	TOTAL	FIELD GOALS (made ( ) & missed)
VISITOR	New York Giants	3	14	3	3	0	23	A. Rosas (25) (51) 49B (40)
HOME	Denver Broncos	0	3	0	7	0	10	B. McManus 35WR (28) 53B

Team	Qtr	Clock Time	PLAY DESCRIPTION (Extra Point) (Drive Info)	SC( Visitor	ORE Home
GIANTS	1	6:54	A.Rosas 25 yd. Field Goal (13-69, 7:02)	3	0
GIANTS	2	12:30	E.Engram 5 yd. pass from E.Manning (A.Rosas kick) (7-75, 3:23)	10	0
BRONCOS	2	4:21	B.McManus 28 yd. Field Goal (9-70, 3:06)	10	3
GIANTS	2	0:48	J.Jenkins 43 yd. interception return (A.Rosas kick)	17	3
GIANTS	3	8:08	A.Rosas 51 yd. Field Goal (6-30, 2:45)	20	3
BRONCOS	4	4:00	J.Heuerman 13 yd. pass from T.Siemian (B.McManus kick) (7-58, 2:03)	20	10
GIANTS	4	0:27	A.Rosas 40 yd. Field Goal (7-19, 3:40)	23	10

#### DENVER BRONCOS **FINAL INDIVIDUAL STATISTICS New York Giants Denver Broncos** RUSHING RUSHING ATT YDS AVG LG TD ATT YDS AVG LG TD 0. Darkwa 117 5.6 47 0 J. Charles 19 3.8 0 21 5 6 W. Gallman 9 27 3.0 8 0 C. Anderson 9 17 1.9 6 0 S. Vereen 4 4.0 4 0 T. Siemian 9 9.0 9 0 1 1 E. Manning 1 0 0.0 0 0 D. Booker 1 2 2.0 2 0 B Osweiler 1 -1 -10 -1 0 TOTAL 32 148 4.6 47 0 TOTAL 17 46 2.7 9 0 TKD/ TKD/ PASSING ATT CMP YDS YD TD LG IN Rtg. PASSING ATT CMP YDS YD TD LG IN Rtg. E. Manning 19 11 128 3/10 1 26 0 95.9 T. Siemian 50 29 376 4/28 40 2 71.8 B. Osweiler 4 2 18 0/0 9 0 62.5 0 TOTAL 19 11 128 3/10 1 26 0 95.9 TOTAL 54 31 394 4/28 40 2 71.1 PASS RECEIVING тп PASS RECEIVING NO I G TD NO YDS AVG I G YDS AVG E. Engram 16.4 D. Thomas 10 133 40 5 82 26 1 13.3 0 33 W. Gallman 2 5 2.5 7 0 E. Sanders 5 76 15.2 0 R. Lewis 1 15 15.0 15 0 D. Booker 4 78 19.5 29 0 0. Darkwa 13 13.0 13 0 J. Taylor 3 26 8.7 11 0 1 T. King 1 7.0 0 B. Fowler 3 21 7.0 9 0 J. Adams 1 6 6.0 6 0 J. Heuerman 2 24 12.0 13 1 V. Green 24 1 24.0 24 0 A. Derby 10 10.0 10 0 J. Charles 2 2.0 2 0 1 I. McKenzie 0 0.0 0 0 1 TOTAL 11 128 11.6 26 1 TOTAL 31 394 12.7 40 1 INTERCEPTIONS AVG LG TD INTERCEPTIONS NO YDS TD NO YDS AVG LG J. Jenkins 1 43 43.0 43 1 L. Collins 21 21.0 21 0 TOTAL 2 64 32.0 43 TOTAL 0 0 0.0 0 1 \_ PUNTING IN20 LG PUNTING YDS AVG NET IN20 LG NO YDS AVG NET NO ΤВ TB B. Wina 6 299 49.8 46.0 62 R. Dixon 153 51.0 44.3 55 0 2 3 0 0 TOTAL 6 299 49.8 46.0 0 2 62 TOTAL 3 51.0 44.3 0 0 55 153 PUNT RETURNS PUNT RETURNS NO YDS NO LG TD AVG LG TD YDS AVG FC FC I. McKenzie E. Eagan 1 20 20.0 2 20 0 3 17 5.7 10 0 B. Langley 6.0 0 6 0 6 RETURNS 1 20 20.0 2 20 0 RETURNS 23 10 0 4 5.8 1 KICKOFF RETURNS KICKOFF RETURNS YDS AVG FC LG TD NO YDS FC LG TD NO AVG B. Langlev 75 37.5 47 0 0 2 RETURNS 0 0 0.0 0 0 RETURNS 75 37.5 0 47 0 2

Out Denver Broncos Own Opp. Own Opp. Lost Rec. Yds TD FF Rec. Yds TD Bnds FUMBLES Fum Lost Rec. Yds TD FF Rec. 0 -5 0 0 0 0 0 I. McKenzie 0 0 0 0 0 0 1 0 0 0 0 0 0 0 0 T. Siemian 0 1 0 0 0 0 1 0 0 0 0 0 0 0 0 D. Thomas 1 1 0 0 0 0 0 1 0 0 0 0 0 1 0 0 0 TOTAL 2 0 0 0 0 0 -5 0 0 0 3 1 1 2 1 0 **FINAL TEAM STATISTICS** CIANTS GIANTS RRONCOS

Out

TD Bnds

Yds

0 0 0

0 0 0

0 0 0

0 0 0

New York Giants

Fum

0

0

0

1

FUMBLES

E. Manning

.I .lenkins

E. Apple

TOTAL

J. Pierre-Paul

	GIANTS	BRONCOS		GIANTS	BRONCOS
TOTAL FIRST DOWNS	12	20	FGs - PATs Had Blocked	1-0	1-0
By Rushing	4	4	Net Punting Average	46.0	44.3
By Passing	8	14	TOTAL RETURN YARDAGE (Not Including Kickoffs)	84	23
By Penalty	0	2	No. and Yards Punt Returns	1-20	4-23
THIRD DOWN EFFICIENCY	4-14-29%	5-17-29%	No. and Yards Kickoff Returns	0-0	2-75
FOURTH DOWN EFFICIENCY	0-0-0%	0-2-0%	No. and Yards Interception Returns	2-64	0-0
TOTAL NET YARDS	266	412	PENALTIES Number and Yards	5-77	5-46
Total Offensive Plays (inc. times thrown passing)	54	75	FUMBLES Number and Lost	1-0	3-1
Average gain per offensive play	4.9	5.5	TOUCHDOWNS	2	1
NET YARDS RUSHING	148	46	Rushing	0	0
Total Rushing Plays	32	17	Passing	1	1
Average gain per rushing play	4.6	2.7	Interceptions	1	0
Tackles for a loss-number and yards	2-4	1-2	EXTRA POINTS Made-Attempts	2-2	1-1
NET YARDS PASSING	118	366	Kicking Made-Attempts	2-2	1-1
Times thrown - yards lost attempting to pass	3-10	4-28	FIELD GOALS Made-Attempts	3-4	1-3
Gross yards passing	128	394	RED ZONE EFFICIENCY	1-2-50%	1-4-25%
PASS ATTEMPTS-COMPLETIONS-HAD INTERCEPTE		54-31-2	GOAL TO GO EFFICIENCY	0-1-0%	0-2-0%
Avg gain per pass play (inc.# thrown passing)	5.4	6.3	SAFETIES	0	0
KICKOFFS Number-In End Zone-Touchbacks	6-6-4	3-2-2	FINAL SCORE	23	10
PUNTS Number and Average	6-49.8	3-51.0	TIME OF POSSESSION	30:36	29:24
Had Blocked	0	0			

					В	RONO	COS E	DEFEN	ISIVE STATI	STICS							
							(	Press B	ox Totals)								
PLAYER	UT	Α	TT	S-YDS	I-YDS	PD	FF	FR	PLAYER	UT	Α	TT	S-YDS	I-YDS	PD	FF	FR
J. Simmons	11	0	11	0-0	0-0	2	0	0	B. Roby	2	0	2	0-0	0-0	1	0	0
T. Davis	4	5	9	0-0	0-0	0	0	0	C. Nelson	0	2	2	0-0	0-0	0	0	0
D. Peko Sr.	3	4	7	0-0	0-0	0	0	0	C. Harris Jr.	0	2	2	0-0	0-0	0	0	0
D. Stewart	4	2	6	0-0	0-0	0	0	0	A. Gotsis	1	0	1	1-4	0-0	0	0	0
S. Barrett	3	1	4	1-2	0-0	0	0	0	V. Miller	1	0	1	1-4	1-0	0	0	0
B. Marshall	1	3	4	0-0	0-0	0	0	0	D. Walker	1	0	1	0-0	0-0	0	0	0
D. Wolfe	3	0	3	0-0	0-0	0	0	0	TEAM TOTALS	36	20	56	3-10	0-0	4	0	0
S. Harris	2	1	3	0-0	0-0	1	0	0									



Sunday, Oct. 22, 2017 • 1:25 p.m. PDT • StubHub Center • Carson, Calif.

WEATHER: Sunny, 90°, Wind W 4 mph • TIME: 2:53 • ATTENDANCE: 25,388

The Denver Broncos were shut out by the Los Angeles Chargers, 21-0, at the StubHub Center to end their 394-game scoring streak.

Playing in Los Angeles for the first time in 23 seasons, the Broncos' scoring streak—the second-longest such streak in NFL history—came to an end in front of 25,388 fans in the Chargers' temporary home stadium.

Denver's offense was powerless throughout the game due to three costly turnovers and a 3-for-14 (21.4%) performance on third downs.

The Chargers were sparked by wide receiver Travis Benjamin, who gave Los Angeles a 7-0 lead with a 65-yard punt return score in the first quarter and sealed the win with a 42-yard touchdown reception in the fourth quarter.

Denver's defense held the Chargers to 242 yards of offense and 3-of-12 (25.0%) on third downs but was unable to produce a takeaway for the second consecutive game.

After receiving the opening kickoff, Denver's first third-down attempt produced a 23-yard pass from quarterback Trevor Siemian to tight end A.J. Derby. The play ended with Derby fumbling and the Chargers recovering inside Broncos territory.

After driving to the Denver 1-yard line, the Chargers were turned away on four consecutive runs to give the ball back to the Broncos.

Denver made one first down before a Riley Dixon punt was caught by Benjamin and returned 65 yards for a touchdown and a 7-0 Chargers lead.

The Chargers boosted their lead midway through the second quarter after a 10-play drive led by quarterback Philip Rivers ended with a 1-yard scoring pass to rookie running back Austin Ekeler.

Denver drove into Los Angeles territory on its next possession, but a sack-fumble by defensive end Chris McCain gave the Chargers the ball back and ended the Broncos' scoring threat.

The Broncos had an opportunity to get back in the game in the third quarter but an 81-yard pass from Siemian to wide receiver Demaryius Thomas was called back due to offensive pass interference.

At the start of the fourth quarter, Siemian led the offense to the Chargers' 31-yard line with another chance to pull within one score, but an interception by cornerback Casey Hayward on 4th-and-6 turned the Broncos away again.

Los Angeles capitalized on the turnover and sealed the game with a 10-play drive capped by a 42-yard touchdown from Rivers to Benjamin.

In the loss, Broncos linebacker Von Miller recorded a pair of sacks to give him 80.5 for his career. He passed Ring of Fame linebacker Karl Mecklenburg for second on the franchise's all-time list and became the second-fastest NFL player ever to reach 80 sacks.

OFFICIALS:
Referee — John Hussey (35); Umpire — Tony Michalek (115); Head
Linesman — Ed Walker (123); Line Judge — Ron Marinucci (107);
Side Judge — Jimmy Buchanan (86); Field Judge — Allen Baynes
(56); Back Judge — Keith Ferguson (61); Replay — Mike Wimmer

#### **DENVER BRONCOS**

L.A. Chargers 21, Denver 0

OFFE	NSE		DEFEN	ISE -	
WR	88	D. Thomas	DE	95	D. Wolfe
TE	82	J. Heuerman	NT	94	D. Peko Sr.
LT	72	MG. Bolles	DE	99	A. Gotsis
LG	76	M. Garcia	SLB	48	S. Barrett
C	61	M. Paradis	WLB	58	V. Miller
RG	65	R. Leary	ILB	51	T. Davis
RT	73	A. Barbre	ILB	54	B. Marshall
TE	85	V. Green	LCB	21	A. Talib
WR	87	J. Taylor	RCB	25	C. Harris Jr.
RB	22	C. Anderson	SS	31	J. Simmons
QB	13	T. Siemian	FS	26	D. Stewart

BRONCOS SUBSTITUTIONS: K 8 B.McManus, P 9 R.Dixon, WR 15 H.Sharp, WR 16 B.Fowler, S 20 J.Carter,RB 23 D.Booker, CB 27 B.Langley, RB 28 J.Charles, CB 29 B.Roby, FB 32A.Janovich, S 34 W.Parks, CB 37 L.Doss, MLB 41 J.Garcia-Williams, LS 42 C.Kreiter, ILB 50 Z.Anderson, DE 57 D.Walker, TE 83 A.Derby, OLB 91 K.Edebali, DE 92 Z.Kerr, DE 96 S.Harris. DID NOT PLAY: OB 17 B.Osweiler, C 55 D.Day, G/C 60 C.McGovern, T 68 E.Wilkinson. INACTIVE: WR 10 E.Sanders, OB 12 P.Lynch, WR 14 C.Latimer, RB 33 D.Henderson, T 71 D.Stephenson, T 75 M.Watson, WR 84 I.McKenzie.

#### LOS ANGELES CHARGERS

OFFE	NCE		DEFEN	195	
WR	13	K. Allen	DE	99	J. Bosa
TE	84	S. McGrath	NT	92	B. Mebane
LT	76	R. Okung	DT	93	D. Philon
LG	68	M. Slauson	LE0	54	M. Ingram
C	73	S. Pulley	OTTO	51	K. Emanuel
RG	79	K. Wiggins	MIKE	56	K. Toomer
RT	78	M. Schofield	WILL	50	H. Pullard
TE	86	H. Henry	LCB	26	C. Hayward
WR	16	Ty. Williams	SS	37	J. Addae
QB	17	P. Rivers	FS	33	T. Boston
RB	28	M. Gordon	RCB	24	Tr. Williams

CHARGERS SUBSTITUTIONS: P 8 D.Kaser, K 9 N.Novak, WR-KR 12 T.Benjamin, CB 20 D.King, S 25 R.Jenkins, RB 30 A.Ekeler, S 31 A.Phillips, FB 34 D.Watt, DE 40 C.McCain, CB 43 M.Davis, RB 44 A.Williams, LS 47 M.Windt, LB 48 N.Dzubnar, OLB 49 J.Onwualu, LB 53 J.Keyes, OLB 57 J.Brown, G 66 D.Feeney, T 69 S.Tevi, NT 71 D.Square, WR 81 M.Williams, TE 85 A.Gates, DT 95 T.Palepoi, DE 97 J.Attaochu. DID NOT PLAY: QB 10 K.Clemens. INACTIVE: QB 7 C.Jones, WR 15 D.Inman, RB 32 B.Oliver, T 61 T.Marz, T 72 J.Barksdale,TE 80 S.Culkin, DT 94 C.Liuget.

> 14 21

			2	3	4	OT	TOTAL	FIELD GOALS (made ( ) & missed)
VISITOR	Denver Broncos	0	0	0	0	0	0	
HOME	Los Angeles Charger	s 7	7	0	7	0	21	
Team	Qtr Clock Time	PLAY DE	SCRIPTIO	N (Extra P	oint) (Driv	re Info)		SCORE Visitor Home

CHARGERS	1	7:27	T.Benjamin 65 yd. punt return (N.Novak kick)	0
CHARGERS	2	7:07	A.Ekeler 1 yd. pass from P.Rivers (N.Novak kick) (9-65, 5:55)	0
CHARGERS	4	5:42	T. Benjamin 42 yd. pass from P.Rivers (N.Novak kick) (10-92, 6:53)	0

# DENVER BRONCOS

							FINA	AL IN	DIVID	JAL STATISTIC	CS									
		Los	s Ang	eles (	Charg	ers								Denv	er Bro	ncos	6			
RUSHING		AT	т	YDS		AVG		LG	TD	RUSHING			ATT	,	YDS	A	VG	LC	ì	TD
M. Gordon		1	8	38		2.1		21	0	C. Anderson			10		44	4	4.4	11	1	0
A. Ekeler			7	38		5.4		11	0	T. Siemian			2		14	1	7.0	8	3	0
T. Benjamin			1	4		4.0		4	0	D. Booker			2		6	3	3.0	6	6	0
										A. Janovich			1		3	3	3.0	3	3	0
										J. Charles			4		2		0.5		3	0
TOTAL		2	6	80		3.1		21	0	TOTAL			19		69	3	3.6	11	1	0
			_		TKD/											KD/				-
PASSING	ATT	CM		DS	YD	TD	LG	IN	Rtg.	PASSING		TT	CMP	YD		YD	TD	LG	IN	Rtg.
P. Rivers	26 26	1		83	3/21	2 2	42 <b>42</b>	0 0	105.1	T. Siemian		35	25	20		/25	0 0	23	1 1	74.3
TOTAL	26	1	0	83	3/21	2	42	U	105.1	TOTAL		35	25	20	/ 5	/25	U	23	1	74.3
PASS RECEIVING				NO	YDS	P	VG	LG	TD	PASS RECEIVING				Ν	10	YDS		AVG	LG	TD
H. Henry				4	54		8.3	34	0	A. Derby					6	66		11.0	23	0
A. Ekeler				4	35		1.5	3	1	B.Fowler					5	45		9.0	13	0
K. Allen				3	25		3.7	19	0	J. Charles					4	20		5.0	9	0
T. Benjamin				1	43		2.0	42	1	D. Booker					3	22		7.3	15	0
Ty. Williams				1	18		1.0	11	0	A. Janovich					2	14		7.0	10	0
M. Gordon				1	17		6.0	6	0	D. Thomas					2	9		4.5	13	0
A. Gates				1	4		4.0	4	0	C. Anderson					1	17		17.0	17	0
										J. Taylor					1	7		7.0	7	0
TOTAL				15	183	-	2.2	42	2	V. Green TOTAL					1 25	7 207		7.0 <b>8.3</b>	7 23	0 0
				-											-	207		0.3	-	-
INTERCEPTIONS			<b>NO</b> 1	١	' <b>DS</b> -2	AV0 -2.0		LG -2	<b>TD</b> 0	INTERCEPTIONS				NO	YDS		AVG		LG	TD
C. Hayward TOTAL			1		-2 -2	-2.0		-2 -2	0	TOTAL				0	0		0.0		_	0
PUNTING	N	0 .	YDS	AV	G	NET	ТВ	IN20	LG	PUNTING		NO		YDS	AV	3	NET	ТВ	IN20	LG
D. Kaser		8	413	51.	6	44.8	0	3	69	R. Dixon		8		349	43.0	6	32.6	0	2	46
TOTAL		8	413	51.	6 4	14.8	0	3	69	TOTAL		8		349	43.	6	32.6	0	2	46
PUNT RETURNS			NO	YDS	A1	VG	FC	LG	TD	PUNT RETURNS				NO	YDS		AVG	FC	LG	TD
T. Benjamin			3	88		9.3	5	65	0	H. Sharp				5	55		11.0	1	16	0
RETURNS			3	88		).3	5	65	0	RETURNS				5	55		11.0	1	16	0
KICKOFF RETURNS	;		NO	YDS		VG	FC	LG	TD	KICKOFF RETURN	IS			NO	YDS		AVG	FC	LG	TD
										B. Langley				3	93	3	31.0	0	61	0
RETURNS			0	0	(	).0	0	_	0	RETURNS				3	93	3	31.0	0	61	0
Los Angeles Charg		Own				Opp			Out	Denver Broncos			Own				Opp.			Out
FUMBLES Fu			Yds		FF	Rec.		TD	Bnds		Fum		Rec.	Yds	TD	FF	Rec.	Yds		Bnds
		0 0				0		0	0	T. Siemian	2	1	0	0	0	0	0	0	0	0
F		0 0				0		0	0	A. Derby	1	1	0	0	0	0	0	0	0	0
		0 0				1		0	0	M. Garcia	0	0	1	0	0	0	0	0	0	0
		D 0 D 0				1		0 0	0 0	TOTAL	3	2	1	0	0	0	0	0	0	0
					U	-	-		-			-			U		0			
										STATISTICS										
						CHAF	GERS	BRC	ONCOS							C	HARGI		BROM	
TOTAL FIRST DO	WNS						14		12	FGs - PATs Had		ked						0-0		0-0
By Rushing By Passing							2 8		3 8	Net Punting Ave TOTAL RETURN		DAGE	(Not	Includir	na Kick	offs)	2	44.8 86		32.6 55
By Penalty							4		1	No. and Yards				monuum	ig nick	0113)	3	3-88		5-55
THIRD DOWN EFF	FICIEN	CY				3-12	2-25%	3-1-	4-21%	No. and Yards								0-0		3-93
FOURTH DOWN E		NCY				0	-1-0%	0	-2-0%	No. and Yards				turns				1-2		0-0
TOTAL NET YARD		(inc. tin	aaa thu		accina)		242 55		251	PENALTIES Nun FUMBLES Numb								9-81 0-0	1	0-68
Total Offensive Average gain pe				own p	assing)		4.4		59 4.3	TOUCHDOWNS		u Los	L					3		3-2 0
NET YARDS RUSI		pi	J				80		69	Rushing								0		0
Total Rushing F							26		19	Passing								2		0
Average gain pe							3.1		3.6	Punt Returns	Mad	A 44 -	ant-					1		0
Tackles for a lo NET YARDS PASS		nber an	d yard	S			2-4 162		2-4 182	EXTRA POINTS Kicking Made			npts					3-3 3-3		0-0 0-0
Times thrown -		lost att	emptir	na to n	ass		3-21		5-25	FIELD GOALS M			ots					0-0		0-0
Gross yards pa	ssing						183		207	RED ZONE EFFIC							1-2-5			1-0%
PASS ATTEMPTS	-COMF					ED 20	6-15-0	3	5-25-1	GOAL TO GO EF							1-2-5			)-0%
Avg gain per pa							5.6		4.6	SAFETIES								0		0
KICKOFFS Number PUNTS Number a			-10UC	IDACKS			4-4-1 8-51.6		1-1-1 8-43.6	FINAL SCORE TIME OF POSSE	SSIN	M					20	21 3:56		24 31:04
Had Blocked	nu Avt	naye					0-51.0		o-43.0 0	TIME OF PUSSE	0010	I VI					20	0.00	Ċ	01.04
									-											
						R	RON	COS	DEFEN	<b>ISIVE STATIST</b>										
										ox Totals)										

							(	Press B	ox Totals)								
PLAYER	UT	Α	TT	S-YDS	I-YDS	PD	FF	FR	PLAYER	UT	Α	TT	S-YDS	I-YDS	PD	FF	FR
T. Davis	7	3	10	0-0	0-0	0	0	0	A. Talib	2	0	2	0-0	0-0	1	0	0
B. Marshall	3	4	7	0-0	0-0	0	0	0	S. Harris	2	0	2	0-0	0-0	0	0	0
V. Miller	5	0	5	2-16	0-0	0	0	0	A. Gotsis	1	1	2	0-0	0-0	0	0	0
W. Parks	1	4	5	0-0	0-0	0	0	0	J. Simmons	1	1	2	0-0	0-0	0	0	0
D. Peko Sr.	4	0	4	1-5	0-0	0	0	0	S. Barrett	1	0	1	0-0	0-0	0	0	0
Z. Anderson	4	0	4	0-0	0-0	0	0	0	D. Stewart	1	0	1	0-0	0-0	0	0	0
B. Roby	3	0	3	0-0	0-0	2	0	0	D. Walker	1	0	1	0-0	0-0	0	0	0
D. Wolfe	2	1	3	0-0	0-0	0	0	0	TEAM TOTALS	40	15	55	3-21	1-0	3	0	0
C. Harris Jr.	2	1	3	0-0	0-0	0	0	0									



	)
Monday, Oct. 30, 2017 • 7:31 p.m. CDT • Arrowhead Stadium • Kansas City, Mo.	

WEATHER: Clear, 44°, Wind NW 12 mph • TIME: 3:05 • ATTENDANCE: 76,573

The Denver Broncos lost their third consecutive game after a 29-19 setback to the Kansas City Chiefs in front of 76,573 fans at Arrowhead Stadium.

The Broncos were plagued by five turnovers yet remained in the game with a solid defensive effort and two takeaways of their own. Denver's defense held Kansas City to 276 total yards and

allowed only two conversions on 12 third-down attempts (16.7%). The Broncos held quarterback and midseason MVP candidate Alex Smith to his lowest passer rating (77.6) of the season while

limiting running back and Rookie of the Year frontrunner Kareem Hunt to a season-low 2.1 yards per rush (22-46). Chief's rookie kicker Harrison Butker completed all five of his field agel attempts and accounted for 1.2 of his teams 20 points to

field goal attempts and accounted for 17 of his teams 29 points to hold off the Broncos.

Kansas City scored first after Broncos running back Jamaal Charles—a former Chief of nine seasons—fumbled the ball on Denver's second drive. Chiefs cornerback Marcus Peters forced and recovered the fumble, returning it 45 yards for a touchdown.

On Kansas City's next drive, Smith found tight end Travis Kelce for a 29-yard touchdown pass to give the Chiefs a 14-0 lead.

After Broncos quarterback Trevor Siemian threw the first of his three interceptions on Denver's next offensive play, Kansas City looked poised to take a three-score lead. An ill-fated trick play—a pass attempt by wide receiver Tyreek Hill—was intercepted by Broncos safety Darian Stewart in the end zone to end the threat.

Denver responded with a 13-play drive capped by a 27-yard field goal by kicker Brandon McManus to pull within 14-3.

The Chiefs answered with a 25-yard field goal by Butker with just over five minutes remaining in the second quarter to give them a 17-3 halftime lead.

Kansas City was able to score another field goal at the start the third quarter after a punt return by wide receiver Isaiah McKenzie was muffed and recovered by Chiefs wide receiver De'Anthony Thomas deep inside Denver territory.

Denver scored 10 consecutive points to close out the third quarter and pull within one score, 20-13. Denver's first touchdown of the day came from a 6-yard run from running back Devontae Booker that capped a 10-play, 80-yard drive.

Aided by another Denver turnover—Siemian's third interception of the day—the Chiefs scored three field goals in the fourth quarter to take a 29-13 lead.

Following the two-minute warning, Siemian found tight end A.J. Derby in the end zone for an 11-yard touchdown, but a failed two-point conversion kept it a two-score game.

An offside kick recovered by Kansas City helped stamp the 29-19 victory for the home team.

OFFICIALS:
Referee — Tony Corrente (99); Umpire — Alan Eck (76); Head
Linesman — Patrick Turner (13); Line Judge — Bart Longson (2); Side Judge — Ryan Dickson (25); Field Judge — Buddy Horton (82);
Back Judge — Todd Prukop (30); Replay — Terry Valenti

#### **DENVER BRONCOS**

OFFE	NSE		DEFEN	ISE -	
WR	88	D. Thomas	DE	95	D. Wolfe
LT	72	G. Bolles	NT	94	D. Peko Sr.
LG	76	M. Garcia	DE	99	A. Gotsis
C	61	M. Paradis	SLB	56	S. Ray
RG	65	R. Leary	WLB	58	V. Miller
RT	75	M. Watson	ILB	50	Z. Anderson
TE	85	V. Green	ILB	54	B. Marshall
TE	82	J. Heuerman	LCB	21	A. Talib
WR	87	J. Taylor	DB	34	W. Parks
RB	22	C. Anderson	SS	31	J. Simmons
QB	13	T. Siemian	FS	26	D. Stewart

BRONCOS SUBSTITUTIONS: K 8 B.McManus, P 9 R.Dixon, WR 14 C.Latimer, WR 16 B.Fowler, S 20 J.Carter, RB 23 D.Booker, CB 25 C.Harris, CB 27 B.Langley, RB 28 J.Charles, CB 29 B.Roby, FB 24 A.Janovich, MLB 41 J.Garcia-Williams, LS 42 C.Kreiter, LB 45 K.Snyder, OLB 48 S.Barrett, G/C 60 C.McGovern, T 68 E.Wilkinson , G 73 A.Barbre, TE 83 A.Derby, WR 84 I.McKenzie, OLB 91 K.Edebali, DE 92 Z.Kerr, DE 96 S.Harris. DID NOT PLAY: OB 17 B.Osweiler. INACTIVE: WR 10 E.Sanders, QB 12 P.Lynch, RB 33 D.Henderson, CB 37 L.Doss, ILB 51T.Davis, DE 57 D.Walker, T 71 D.Stephenson.

#### KANSAS CITY CHIEFS

OFFE	NSE		DEFEN	ISE -	
WR	10	T. Hill	LDE	97	A. Bailey
LT	72	E. Fischer	NT	96	B. Logan
LG	70	B. Witzmann	RDE	99	R. Nunez-Roches
C	61	M. Morse	LOLB	50	J. Houston
RG	73	Z. Fulton	LILB	59	R. Ragland
RT	71	M. Schwartz	RILB	56	D. Johnson
TE	84	D. Harris	ROLB	55	D. Ford
TE	87	T. Kelce	LCB	22	M. Peters
TE	88	R. Travis	RCB	25	K. Acker
QB	11	A. Smith	S	38	R. Parker
RB	27	K. Hunt	S	49	D. Sorensen

CHIEFS SUBSTITUTIONS: P 2 D.Colquitt, K 7 H.Butker, WR 12 A.Wilson, WR 13 D.Thomas, WR 14 D.Robinson, DB 20 S.Nelson, DB 21 E.Murray, CB 23 P.Gaines, RB 31 A.Hunt, RB 35 C.West, LS 41 J.Winchester, FB 42 A.Sherman, LB 45 U.Eligwe, LB 48 T.Smith, LB 51 F.Zombo, LB 57 K.Pierre-Louis, OL 75 C.Erving, WR 80 J.Chesson, LB 92 T.Kpassagnon, DL 94 J.Jenkins, DL 95 C.Jones. DID NOT PLAY: QB 15 P.Mahomes, CB 39 T.Mitchell, OL 79 P.Ehinger. INACTIVE: QB 91 E.Pray, CB 24 D.White, S 30 S.Terrell, LB 53 R.Wilson, G 65 J.Devey, T76 L.Duvernay-Tardif, DT 98 R.Miller.

		1	2	3	4	OT	TOTAL	FIELD GOALS (made ( ) & missed)
VISITOR	Denver Broncos	0	3	10	6	0	19	B. McManus (27) (34)
HOME	Kansas City Chiefs	14	3	3	9	0	29	H. Butker (25) (32) (43) (51) (42)

Team	Qtr	Clock Time	PLAY DESCRIPTION (Extra Point) (Drive Info)	SCC Visitor	DRE Home
CHIEFS	1	9:29	M.Peters 45 yd. fumble return (H.Butker kick)	0	7
CHIEFS	1	6:11	T.Kelce 29 yd. pass from A.Smith (H.Butker kick) (5-68, 1:39)	0	14
BRONCOS	2	11:48	B.McManus 27 yd. Field Goal (13-71, 7:07)	3	14
CHIEFS	2	5:02	H.Butker 25 yd. Field Goal (7-47, 4:05)	3	17
CHIEFS	3	12:30	H.Butker 32 yd. Field Goal (4-2, 0:54)	3	20
BRONCOS	3	8:11	B.McManus 34 yd. Field Goal (9-60, 4:19)	6	20
BRONCOS	3	1:14	D.Booker 6 yd. run (B.McManus kick) (10-80, 5:44)	13	20
CHIEFS	4	12:30	H.Butker 43 yd. Field Goal (8-50, 3:44)	13	23
CHIEFS	4	7:03	H.Butker 51 yd. Field Goal (6-15, 3:03)	13	26
CHIEFS	4	4:41	H.Butker 42 yd. Field Goal (42, 1:42)	13	29
BRONCOS	4	1:55	A.Derby 11 vd. pass from T.Siemian (pass failed) (10-75, 2:46)	19	29

								FINA		יחועום	JAL STATISTI	2.3									
			Kans	sas (	City C	hief	s	1 111/				00			Denve	r Bron	cos				
RUSHING			ATT		YDS	-	AVG		LG	TD	RUSHING			ATT	Y	DS	AV	G	LG	1	TD
K. Hunt			22		46		2.1		15	0	C. Anderson			15		78	5		12		0
A. Smith			4		33		8.3		17	0	D. Booker			6		40	6		26		1
											J. Charles			8		39	4		18		0
TOTAL			26		79		3.0		17	0	T. Siemian <b>TOTAL</b>			2 31		20 77	10 5		14 26		0 1
TUTAL			20				5.0		17	U	TOTAL			51					20	,	
PASSING	ATT		СМР	YDS		TKD/ Yd	TD	LG	IN	Dia	PASSING	,	ATT	CMP	YDS		(D/ D	TD	LG	IN	Dia
A. Smith	31		14	202		<b>נו</b> 1/5	1	23 33	0	Rtg. 77.6	T. Siemian	4	36	19	198			1	29	1N 3	<b>Rtg.</b> 43.5
T. Hill	1		0	202		0/0	0	0	1	0.0	1. Oloman		00	10	100	0,			20	0	40.0
TOTAL	32		14	202	2	1/5	1	33	1	62.2	TOTAL		36	19	198	3/	1	1	29	3	43.5
PASS RECEIVING				NC	)	DS	A	VG	LG	TD	PASS RECEIVING				N	0	YDS		AVG	LG	TD
T. Kelce				7		133		9.0	33	1	D. Thomas					5	66		13.3	22	0
K. Hunt				3		22		7.3	12	0	D. Booker					3	14		15.2	11	0
T. Hill				2		38		9.0	25	0	B. Fowler					2	35		19.5	29	0
D. Robinson				1		5		5.0	5	0	A. Derby					2	21		8.7	11	1
C. West				1		4	4	4.0	4	0	C. Latimer					2	15		7.0	11	0
											V. Green J. Heuerman					1 1	16 11		12.0 24.0	16 11	0 0
											J. Taylor					1	8		10.0	8	0
											C. Anderson					1	7		2.0	7	0
											J. Charles					1	5		0.0	5	0
TOTAL				14	L :	202	14	1.4	33	1	TOTAL				1	9	198	1	10.4	29	1
INTERCEPTIONS			N	0	YD	s	AVG		LG	TD	INTERCEPTIONS				NO	YDS		AVG		LG	TD
M. Peters						9	9.0		9	0	D. Stewart				1	0		0.0		0	0
K. Acker				1		9	9.0		9	0											
R. Parker TOTAL				1 3	1	0	0.0 6.0		0 9	0 <b>0</b>	TOTAL				1	0		0.0		0	0
				3		-			-	-						-				-	
PUNTING	N		YDS		AVG		NET	TB	IN20	LG	PUNTING		NO		YDS	AVG		NET	TB	IN20	LG
D. Colquitt TOTAL		5 5	209 209		41.8 <b>41.8</b>		41.2 1 <b>1.2</b>	0 0	2 2	53 53	R. Dixon TOTAL		4		162 162	40.5 40.5		40.5 <b>10.5</b>	0 0	1	48 <b>48</b>
-					-			-					4		-				-		
PUNT RETURNS			NO 1		YDS 0		/G	FC 0	LG	<b>TD</b> 0	PUNT RETURNS				NO	YDS		VG 0.8	FC	LG	TD
T. Hill Returns			1		0	-	0.0 . <b>0</b>	0	0 0	0	I. McKenzie RETURNS				4 <b>4</b>	3 3		0.8 <b>1.8</b>	0 0	3 3	0 0
					-			-								-			-		
KICKOFF RETURNS			NO		YDS		/G	FC	LG	TD	KICKOFF RETURN	IS			NO	YDS		VG	FC	LG	TD
A. Hunt A. Sherman			2		47 7		8.5 7.0	0 0	28 7	0 0	C. Latimer I. McKenzie				3 1	48 21		6.0 1.0	0 0	21 21	0 0
RETURNS			3		54	18		Ō	28	0	RETURNS				4	69		7.3	0	21	Ő
		-					•			•				•				•			
Kansas City Chiefs FUMBLES Fur	n Los		)wn Rec. Y	íds 🕹	TD	FF	Opp. Rec.	Yds	TD	Out Bnds	Denver Broncos FUMBLES	Fum	Lact	Own Rec.	Yds	TD	FF	Opp. Rec.	Yds	TD	Out Bnds
	n Los 1		1ec. 1 0	ras O	0	<b>FF</b>	нес. 0	Y OS	<b>UI</b> 0	Bnas O	J. Charles	Fum 1	LOST 1	нес. 0	ras O	0	<b>FF</b>	нес. 0	Y OS	0	Bnas
	י כו (		0	0	0	1	1	45	1	0	I. McKenzie	1	1	0	0	0	0	0	0	0	0
		)	0	0	0	0	1	0	0	Ő	S. Barrett	0	0	0	0	0	1	0	0	0	0
											D. Peko	0	0	0	0	0	0	1	1	0	0
											B. I Olto	2	2		Ő	•				0	0

#### **FINAL TEAM STATISTICS**

	CHIEFS	BRONCOS		CHIEFS	BRONCOS
TOTAL FIRST DOWNS	16	23	FGs - PATs Had Blocked	0-0	0-0
By Rushing	5	8	Net Punting Average	41.2	40.5
By Passing	9	13	TOTAL RETURN YARDAGE (Not Including Kickoffs)	18	3
By Penalty	2	2	No. and Yards Punt Returns	1-0	4-3
THIRD DOWN EFFICIENCY	2-12-17%	5-13-38%	No. and Yards Kickoff Returns	3-54	4-69
FOURTH DOWN EFFICIENCY	0-0-0%	0-1-0%	No. and Yards Interception Returns	3-18	1-0
TOTAL NET YARDS	276	364	PENALTIES Number and Yards	7-69	7-53
Total Offensive Plays (inc. times thrown passing)	59	70	FUMBLES Number and Lost	1-1	2-2
Average gain per offensive play	4.7	5.2	TOUCHDOWNS	2	2
NET YARDS RUSHING	79	177	Rushing	0	1
Total Rushing Plays	26	31	Passing	1	1
Average gain per rushing play	3.0	5.7	Fumbles	1	0
Tackles for a loss-number and yards	4-10	3-6	EXTRA POINTS Made-Attempts	2-2	1-2
NET YARDS PASSING	197	187	Kicking Made-Attempts	2-2	1-1
Times thrown - yards lost attempting to pass	1-5	3-11	FIELD GOALS Made-Attempts	5-5	0-1
Gross yards passing	202	198	RED ZONE EFFICIENCY	0-3-0%	2-4-50%
PASS ATTEMPTS-COMPLETIONS-HAD INTERCEPTED	) 32-14-1	36-19-3	GOAL TO GO EFFICIENCY	0-2-0%	1-2-50%
Avg gain per pass play (inc.# thrown passing)	6.0	4.8	SAFETIES	0	0
KICKOFFS Number-In End Zone-Touchbacks	8-5-4	5-2-1	FINAL SCORE	29	19
PUNTS Number and Average	5-41.8	4-40.5	TIME OF POSSESSION	28:37	31:23
Had Blocked	0	0			

					В	RONO	COS E	DEFEN	ISIVE STATI	STICS							
							(	Press B	ox Totals)								
PLAYER	UT	Α	TT	S-YDS	I-YDS	PD	FF	FR	PLAYER	UT	Α	TT	S-YDS	I-YDS	PD	FF	FR
B. Marshall	7	1	8	0-0	0-0	2	0	0	S. Barrett	2	0	2	1-5	0-0	0	1	0
J. Simmons	3	2	5	0-0	0-0	0	0	0	D. Stewart	2	0	2	0-0	1-0	2	0	0
S. Harris	3	0	3	0-0	0-0	0	0	0	W. Parks	2	0	2	0-0	0-0	0	0	0
V. Miller	3	0	3	0-0	0-0	0	0	0	B. Roby	2	0	2	0-0	0-0	0	0	0
S. Ray	1	2	3	0-0	0-0	0	0	0	D. Peko Sr.	1	1	2	0-0	0-0	0	0	1
A. Talib	1	2	3	0-0	0-0	0	0	0	C. Harris Jr.	1	1	2	0-0	0-0	0	0	0
Z. Anderson	1	2	3	0-0	0-0	0	0	0	A. Gotsis	1	0	1	0-0	0-0	0	0	0
D. Wolfe	1	1	2	0-0	0-0	0	0	0	TEAM TOTALS	31	12	43	1-5	1-0	2	1	1



8	NFL	Philadelphia 51, Denver 23
		Lincoln Financial Field • Philadelphia

WEATHER: Cloudy, 61°, Wind SE 5 mph • TIME: 3:21 • ATTENDANCE: 69,596

The Denver Broncos lost their fourth consecutive game in a 51-23 setback to the Philadelphia Eagles at Lincoln Financial Field.

Denver was plagued by 14 penalties for 105 yards and had a pair of turnovers in the game. Those mistakes proved too much to overcome against the Eagles, who came into the game with the NFL's best record (7-1).

Philadelphia quarterback and midseason MVP candidate Carson Wentz completed 15-of-27 passes (55.6%) for 199 yards with four touchdowns and the Eagles added 197 yards and three touchdowns on the ground.

Brock Osweiler started at quarterback for the Broncos and led Denver to its first opening-drive points in six games. The possession ended with a 52-yard Brandon McManus field goal to give the visitors an early 3-0 lead.

Philadelphia answered back on its next possession, converting two key third downs before Wentz found wide receiver Alshon Jeffery for a 32-yard touchdown pass to put the Eagles up 7-3.

The Eagles' next two drives netted 10 points—via a 45-yard field goal by Jake Elliott and a 15-yard touchdown pass from Wentz to running back Corey Clement— to put them on top 17-3 at the end of the first quarter.

Denver looked to get back in the game with a 44-yard punt return by wide receiver Isaiah McKenzie that put the Broncos in Eagles territory. The drive stalled, however, and Denver settled for another long field goal—a 53-yarder—to pull within 17-6.

The Eagles began to pull away with another scoring drive capped by a 27-yard touchdown pass from Wentz to tight end Trey Burton.

McManus kicked his third field goal of the game on the next possession but another Eagles touchdown—a 46-yard run by Jay Ajayi—just before the half gave Philadelphia a comfortable 31-9 lead at the break.

The Eagles tacked on a pair of touchdowns in the third quarter to go up 44-9.

The first score came on a 2-yard touchdown run by Clement that capped a 13-play, 77-yard drive. The second touchdown was a 4-yard reception by Jeffery that was set up by Rodney McLeod's 50-yard interception return.

The Broncos finally found the end zone in the fourth quarter when Osweiler found wide receiver Demaryius Thomas for a 1-yard score to cap a 13-play, 75-yard drive.

On the next drive, Eagles backup quarterback Nick Foles was strip-sacked by Von Miller and fellow linebacker Brandon Marshall returned it 19 yards for a touchdown to pull Denver within 44-23.

A failed onside kick attempt by Denver and a late touchdown by Philadelphia ended any hope of a miracle comeback.

OFFICIALS:
Referee — Gene Steratore (114); Umpire — Roy Ellison (81); Head
Linesman — David Oliver (24); Line Judge — Gary Arthur (108); Side
Judge — Adrian Hill (29); Field Judge — Mike Weatherford (116);
Back Judge — Dino Paganelli (29); Replay — Paul Weidner

#### **DENVER BRONCOS**

OFFE	NSE		DEFEN	ISE -	
WR	88	D. Thomas	DE	95	D. Wolfe
LT	72	G. Bolles	NT	94	D. Peko Sr.
LG	76	M. Garcia	DE	99	A. Gotsis
C	61	M. Paradis	SLB	56	S. Ray
RG	65	R. Leary	WLB	58	V. Miller
RT	75	M. Watson	ILB	50	Z. Anderson
TE	85	V. Green	ILB	54	B. Marshall
WR	10	E. Sanders	LCB	21	A. Talib
RB	22	C. Anderson	RCB	25	C. Harris Jr.
QB	17	B. Osweiler	SS	31	J. Simmons
FB	32	A. Janovich	FS	26	D. Stewart

BRONCOS SUBSTITUTIONS: K 8 B.McManus, P 9 R.Dixon, WR 14 C.Latimer, WR 16 B.Fowler, S 20 J.Carter, RB 23 D.Booker, CB 27 B.Langley, RB 28 J.Charles, CB 29 B.Roby, S 34 W.Parks, ILB 11 J.Garcia-Williams, LS 42 C.Kreiter, ILB 45 K.Snyder, OLB 48 S.Barrett, G/C C. McGovern, T 68 E. Wilkinson G 73 A.Barbre, TE 82 J.Heuerman, TE 83 A.Derby, WR 84 I.McKenzie, OLB 91 K.Edebali, DE 92 Z.Kerr, DE 96 S.Harris. DID NOT PLAY: QB 13 T. Siemian. INACTIVE: QB 12 P.Lynch, RB 33 D.Henderson, CB 37 L.Doss, ILB 51 T.Davis, DE 57 D.Walker, T 71 D.Stephenson, WR 87 J.Taylor.

#### PHILADELPHIA EAGLES

OFFE	NSE		DEFEN	ISE -	
		A. Jeffery			V. Curry
		H. Vaitai	DT	93	T. Jernigan
LG	61	S. Wisniewski	DT	91	F. Cox
C	62	J. Kelce	DE	55	B. Graham
RG	79	B. Brooks	OLB	95	M. Kendricks
RT	65	L. Johnson	MLB	59	J. Walker
TE	87	B. Celek	OLB	53	N. Bradham
TE	88	T. Burton	CB	31	J. Mills
WR	82	T. Smith	CB	21	P. Robinson
RB	38	K. Barner	S	23	R. McLeod
QB	11	C. Wentz	S	27	M. Jenkins

EAGLES SUBSTITUTIONS: K 4 J.Elliott, P 8 D.Jones, QB 9 N.Foles, WR 10 M.Hollins, WR 13 N.Agholor, WR 14 M.Johnson, S 24 C.Graham, S 26 J.Watkins, RB 28 W.Smallwood, RB 29 L.Blount, RB 30 C.Clement, CB 32 R.Douglas, CB 33 D.McDougle, RB 36 J.Ajayi, LS 45 R.Lovato, DB 47 N.Gerry, LB 52 N.Goode, LB 54 K.Grugier-Hill, DE 56 C.Long, G 67 C.Warmack, G 73 I.Seumalo, DT 94 B.Allen, DE 96 D.Barnett, DT 97 D.Vaeao. INACTIVE: QB 7 N.Sudfeld, WR 18 S.Gibson, CB 41 R.Darby, DE 51 S.Means, OT 77 T.Hart, TE 86 Z.Ertz, DT 98 E.Qualls.

		1	2	3	4	OT	TOTAL	FIELD GOALS (made ( ) & missed)
VISITOR	Denver Broncos	3	6	0	14	0	23	B. McManus (52) (53) (24)
HOME	Philadelphia Eagles	17	14	13	7	0	51	J. Elliott (45)

Term	04-	Clock		SCO	DRE
Team	Qtr	Time	PLAY DESCRIPTION (Extra Point) (Drive Info)	Visitor	Home
BRONCOS	1	10:35	B.McManus 52 yd. Field Goal (9-41, 4:25)	3	0
EAGLES	1	6:34	A.Jeffery 32 yd. pass from C.Wentz (J.Elliott kick) (7-75, 4:01)	3	7
EAGLES	1	1:53	J.Elliott 45 yd. Field Goal (6-29, 2:14)	3	10
EAGLES	1	0:53	C.Clement 15 yd. pass from C.Wentz (J.Elliott kick) (3-15, 0:51)	3	17
BRONCOS	2	11:05	B.McManus 53 yd. Field Goal (4-8, 1:00)	6	17
EAGLES	2	9:15	T.Burton 27 yd. pass from C.Wentz (J.Elliott kick) (6-75, 1:50)	6	24
BRONCOS	2	3:03	B.McManus 24 yd. Field Goal (12-69, 6:12)	9	24
EAGLES	2	1:20	J.Ajayi 46 yd. run (J.Elliott kick) (4-75, 1:43)	9	31
EAGLES	3	7:32	C.Clement 2 yd. run (J.Elliott kick) (13-77, 7:28)	9	38
EAGLES	3	3:00	A.Jeffery 4 vd. pass from C.Wentz (kick failed, wr) (3-11, 1:25)	9	44
BRONCOS	4	9:45	D. Thomas 1 vd. pass from B.Osweiler (B.McManus kick) (13-75, 8:15)	16	44
BRONCOS	4	8:09	B.Marshall 19 vd. fumble return (B.McManus kick)	23	44
EAGLES	4	4:44	C.Clement 4 yd. run (J.Elliott kick) (5-48, 3:25)	23	51

# DENVER BRONCOS

							FINA	<b>L IN</b>	DIVIDL	IAL STATISTIC	CS									
		Ph	ilad	elph	ia Eag	les								Denve	r Bron	icos				
RUSHING		AT	т	Y	)S	AVG		LG	TD	RUSHING			ATT	Y	DS	AV	/G	LG	1	TD
J. Ajayi			8		77	9.6		46	1	D. Booker			6		21		.5			0
C. Clement		1	2		51	4.3		28	2	C. Anderson			9		13	1	.4	4	Ļ	C
L. Blount			9		37	4.1		10	0	J. Charles			4		1	0	.3	1		(
W. Smallwood			5		25	5.0		26	0											
C. Wentz			2		8	4.0		7	0											
N. Foles			1		-1	-1.0		-1	0											
TOTAL		3	7	1	97	5.3		46	3	TOTAL			19		35	1	.8	ç	)	(
					TKI	<b>)</b> /									T	(D/				
PASSING	ATT	CMF	יי	YDS	YD	TD	LG	IN	Rtg.	PASSING	AT	Т	CMP	YDS	S Y	/D	TD	LG	IN	Rtg.
C. Wentz	27	15	5	199	1/4	4	32	0	118.7	B. Osweiler	3	8	19	208	3/*	17	1	32	2	53.4
N. Foles	1	1		35	1/8		35	0	118.8											
TOTAL	28	16	i i	234	2/12	4	35	0	124.1	TOTAL	3	8	19	208	3/3/	17	1	32	2	53.4
PASS RECEIVING				NO	YDS		AVG	LG	TD	PASS RECEIVING				N	0	YDS		AVG	LG	TD
A. Jeffery				6	84		14.0	32	2	D. Thomas					8	70		14.0	14	1
B. Celek				3	39		13.0	15	0	J. Charles					4	23		13.0	11	(
T. Burton				2	41		20.5	27	1	C. Latimer					2	51		20.5	32	C
N. Agholor				2	36		18.0	35	0	D. Booker					2	9		18.0	11	(
C. Clement				1	15		15.0	15	1	E. Sanders					1	30		15.0	30	C
T. Smith				1	11		11.0	11	0	I. McKenzie					1	14		11.0	14	(
M. Hollins				1	8		8.0	8	0	A. Derby					1	11		8.0	11	0
TOTAL				16	234		14.6	35	4	TOTAL				1	9	208		10.9	32	1
INTERCEPTIONS			NO		YDS	A	/G	LG	TD	INTERCEPTIONS				NO	YDS		AVG		LG	TD
R. McLeod			1		50	50	0.0	50	0											
P. Robinson			1		17	17	7.0	17	0											
TOTAL			2		67	33	.5	50	0	TOTAL				0	0		0.0		—	0
PUNTING	NO	,	/DS	A	VG	NET	ТВ	IN20	LG	PUNTING		NO		YDS	AVG		NET	ТВ	IN20	LG
D. Jones	2		108		4.0	32.0	0	0	55	R. Dixon		6		302	50.3		46.7	0	0	55
TOTAL	2		108		4.0	32.0	0	0	55	TOTAL		6		302	50.3		46.7	0	0	55
PUNT RETURNS			NO	vr		AVG	FC	10	TD	PUNT RETURNS				NO	VDC		NC	50	10	то
K. Barner			NO 5	YE	22	4.4	г <b>с</b> 1	L <b>G</b> 8	0	I. McKenzie				1	<b>YDS</b> 44		4.0	FC 0	LG 44	<b>TD</b> 0
RETURNS			5		22	4.4	1	8	0	RETURNS				1	44		4.0 4.0	0	44	0
			-															-		
KICKOFF RETURNS			NO	YE		AVG	FC	LG	TD	KICKOFF RETURN	S			NO	YDS		VG	FC	LG	TD
K. Barner			2		33	16.5	0	25	0	D. Booker				5	106		1.2	0	25	0
RETURNS			2		33	16.5	0	25	0	RETURNS				5	106	2	1.2	0	25	0
Philadelphia Eagles	;	Own				Op	p.		Out	Denver Broncos			Own				Opp.			Out
FUMBLES Fun	n Lost	Rec.	Yd	s 1	D F	FRe	c. Yds	TD	Bnds	FUMBLES	Fum I	Lost	Rec.	Yds	TD	FF	Rec.	Yds	TD	Bnds
N. Foles	1 1	0	(	0	0	0	0 0	0	0	B. Osweiler	1	0	0	0	0	0	0	0	0	0
C. Long	0 0	0	(	0	0	1	0 0	0	0	M. Paradis	0	0	1	0	0	0	0	0	0	0
										V. Miller	0	0	0	0	0	1	0	0	0	0
										B. Marshall	0	0	0	0	0	0	1	19	1	0
TOTAL	1 1	0	1	0	0	1	0 0	0	0	TOTAL	1	0	1	0	0	1	1	19	1	0
							E	INAL	TEAM	<b>STATISTICS</b>										
							EAGLES	BRO	NCOS								EAG		BROM	
							25		14	FGs - PATs Had	Rlocka	d						0-0		0-0
TOTAL FIRST DOV	VNS																3	32.0		46.7
By Rushing	VNS						9		1	Net Punting Aver	rage	AGE	(Not I	neludin		ffe)		80		- 11
By Rushing By Passing	VNS						9 13		12	TOTAL RETURN	rage YARD/			ncludin	д кіско	ffs)	5	89 -22		
By Rushing		Y				5-	9	3-13		Net Punting Aver TOTAL RETURN No. and Yards No. and Yards	rage YARD/ s Punt	Retu	irns		g Kicko	ffs)		89 -22 -33		1-44
By Rushing By Passing By Penalty THIRD DOWN EFF FOURTH DOWN E	ICIENC						9 13 3 13-38% -4-50%		12 1 3-23% 100%	TOTAL RETURN No. and Yards No. and Yards No. and Yards	rage YARDA s Punt s Kicko s Interc	Retu ff Re epti	irns eturns on Rei		д кіско	ffs)	2 2	-22 -33 -67	5	1-44 5-106 0-0
By Rushing By Passing By Penalty THIRD DOWN EFF FOURTH DOWN EI TOTAL NET YARD	ICIENC FFICIEI S	VCY				2	9 13 3 13-38% -4-50% 419		12 1 3-23% 100% 226	TOTAL RETURN No. and Yards No. and Yards No. and Yards PENALTIES Num	rage YARD/ s Punt s Kicko s Interc nber an	Retu ff Re epti d Ya	irns eturns on Rei ards		д кіско	ffs)	2 2 5	-22 -33 -67 -35	5	1-44 5-106 0-0
By Rushing By Passing By Penalty THIRD DOWN EFF FOURTH DOWN EI TOTAL NET YARD Total Offensive I	ICIENC FFICIEI S Plays (1	NCY inc. tin	nes th	rown	passin	2	9 13 3 13-38% -4-50% 419 67		12 1 3-23% 100% 226 60	TOTAL RETURN No. and Yards No. and Yards No. and Yards PENALTIES Num FUMBLES Numb	rage YARD/ s Punt s Kicko s Interc nber an	Retu ff Re epti d Ya	irns eturns on Rei ards		g kicko	ffs)	2 2 5	-22 -33 -67 -35 1-1	5	1-44 5-106 0-0 1-105 1-0
By Rushing By Passing By Penalty THIRD DOWN EFF FOURTH DOWN EI TOTAL NET YARD Total Offensive I Average gain pe	ICIENC FFICIEI S Plays ( r offen	NCY inc. tin	nes th ay	rown	passin	2	9 13 3 13-38% -4-50% 419 67 6.3		12 1 3-23% 100% 226 60 3.8	TOTAL RETURN No. and Yards No. and Yards No. and Yards PENALTIES Num FUMBLES Numb TOUCHDOWNS	rage YARD/ s Punt s Kicko s Interc nber an	Retu ff Re epti d Ya	irns eturns on Rei ards		д кіско	ffs)	2 2 5	-22 -33 -67 -35 1-1 7	5	1-44 5-106 0-0 1-105 1-0 2
By Rushing By Passing By Penalty THIRD DOWN EFF FOURTH DOWN EI TOTAL NET YARD Total Offensive I Average gain pe NET YARDS RUSH Total Rushing P	ICIENC FFICIEI S Plays (i r offen fING lays	NCY inc. tin sive pl	ay	rown	passin	2	9 13 3 13-38% -4-50% 419 67 6.3 197 37		12 1 3-23% 100% 226 60	TOTAL RETURN No. and Yards No. and Yards No. and Yards PENALTIES Num FUMBLES Numb	rage YARD/ s Punt s Kicko s Interc nber an	Retu ff Re epti d Ya	irns eturns on Rei ards		g kicko	ffs)	2 2 5	-22 -33 -67 -35 1-1 7 3 4	5	1-44 5-106 0-0 1-05 1-0 2 0 1
By Rushing By Passing By Penalty THIRD DOWN EFF FOURTH DOWN EFF TOTAL NET YARD Total Offensive I Average gain pe NET YARDS RUSF Total Rushing P Average gain pe	ICIENC FFICIEI S Plays (i r offen IING lays r rushi	NCY inc. tin sive play	ay 1		passin	2	9 13 3 13-38% -4-50% 419 67 6.3 197 37 5.3		12 1 3-23% 100% 226 60 3.8 35 19 1.8	TOTAL RETURN No. and Yards No. and Yards No. and Yards PENALTIES Numb FUMBLES Numb TOUCHDOWNS Rushing Passing Fumbles	rage YARD/ s Punt s Kicko s Interc nber and	Retu ff Re epti d Ya Los	eturns on Ref ards t		д кіско	ffs)	2 2 5	i-22 -33 -67 i-35 1-1 7 3 4 1	5	1-44 5-106 0-0 1-105 1-0 2 0 1 1
By Rushing By Passing By Penalty THIRD DOWN EFF FOURTH DOWN EIF TOTAL NET YARDD Total Offensive I Average gain pe NET YARDS RUSH Total Rushing P Average gain pe Tackles for a los	ICIENC FFICIEI S Plays (i r offen IING lays r rushi ss-num	NCY inc. tin sive play	ay 1		passin	2	9 13 3 13-38% -4-50% 419 67 6.3 197 37 5.3 5-12		12 1 3-23% 100% 226 60 3.8 35 19 1.8 5-7	TOTAL RETURN No. and Yards No. and Yards PENALTIES Num FUMBLES Numb TOUCHDOWNS Rushing Passing Fumbles EXTRA POINTS I	rage YARD/ s Punt s Kicko s Interc ber and ber and Made-/	Retu ff Re epti d Ya Los	eturns on Ref ards t		g kicko	ffs)	2 2 5	i-22 -33 -67 i-35 1-1 7 3 4 1 6-7	5	1-44 5-106 0-0 1-105 1-0 2 0 1 2-2
By Rushing By Peasing By Penalty THIRD DOWN EFF FOURTH DOWN EFF TOTAL NET YARD Total Offensive I Average gain pe NET YARDS RUSH Total Rushing P Average gain pe Average gain pe Average gain pe Average Star Austria	ICIENC FFICIEI S Plays (i r offen IING lays r rushi ss-num ING	NCY inc. tin sive play ng play ber an	ay / d yarc	ls		2	9 13 3 13-38% -4-50% 419 67 6.3 197 37 5.3 5-12 222		12 1 3-23% 100% 226 60 3.8 35 19 1.8 5-7 191	TOTAL RETURN No. and Yards No. and Yards PENALTIES Num FUMBLES Numb TOUCHDOWNS Rushing Passing Fumbles EXTRA POINTS I Kicking Made	rage YARD/ s Punt s Kicko s Interc nber an ber and Made- <i>A</i> -Attem	Retu ff Re epti d Ya Los Atten pts	nrns eturns on Ref ards t		g kicko	ffs)	2 2 5	i-22 2-33 2-67 i-35 1-1 7 3 4 1 6-7 6-7	5	1-44 5-106 0-0 1-105 1-0 2 0 1 2-2 2-2
By Rushing By Passing By Penalty THIRD DOWN EFF FOURTH DOWN EFF TOTAL NET YARD Total Offensive I Average gain pe NET YARDS RUSH Total Rushing P Average gain pe Tackles for a los NET YARDS PASS Times thrown -	ICIENC FFICIEI S Plays (i r offen IING lays r rushi ss-num ING yards l	NCY inc. tin sive play ng play ber an	ay / d yarc	ls		2	9 13 3 13-38% -4-50% 419 67 6.3 197 5.3 5-12 222 2-12		12 1 3-23% 100% 226 60 3.8 35 19 1.8 5-7 191 3-17	TOTAL RETURN No. and Yards No. and Yards PENALTIES Num FUMBLES Numb TOUCHDOWNS Rushing Passing Fumbles EXTRA POINTS I Kicking Made- FIELD GOALS M	rage YARD/ s Punt s Kicko s Interco ber and per and Made-A -Attem ade-Att	Retu ff Re epti d Ya Los Atten pts temp	nrns eturns on Ref ards t		g kicko		2 2 5	i-22 i-33 i-67 i-35 1-1 7 3 4 1 6-7 6-7 6-7 1-1	5 14	1-44 5-106 0-0 1-105 1-0 2 0 1 2-2 2-2 3-3
By Rushing By Peasing By Penalty THIRD DOWN EFF FOURTH DOWN EFF TOTAL NET YARD Total Offensive I Average gain pe NET YARDS RUSH Total Rushing P Average gain pe Average gain pe Average gain pe Average Star Austria	ICIENC FFICIEI S Plays (i r offen IING lays r rushi ss-num ING yards l ssing	NCY inc. tin sive play ber an ost att	ay / d yarc emptii	ls ng to	pass	2 g)	9 13 3 13-38% -4-50% 419 67 6.3 197 37 5.3 5-12 222 2-12 224	1-1-	12 1 3-23% 100% 226 60 3.8 35 19 1.8 5-7 191	TOTAL RETURN No. and Yards No. and Yards PENALTIES Num FUMBLES Numb TOUCHDOWNS Rushing Passing Fumbles EXTRA POINTS I Kicking Made	rage YARD/ s Punt s Kicko s Interc ber and per and Made-A -Attem ade-Att	Retu ff Re epti d Ya Los Atten pts	nrns eturns on Ref ards t		g kicko		2 2 5	i-22 -33 -67 i-35 1-1 7 3 4 1 6-7 6-7 1-1 10%	5 14 1-2-	1-44 5-106 0-0 1-105 1-0 2 0 1 2-2 2-2 3-3 -50%
By Rushing By Passing By Penalty THIRD DOWN EFF FOURTH DOWN EFF TOTAL NET YARD Total Offensive I Average gain pe Total Rushing P Average gain pe Tackles for a los NET YARDS PASS Times thrown - Gross yards pas PASS ATTEMPTS- Avg gain per pass	ICIENC FFICIEI S Plays (i r offen IING lays r rushi ss-num IING yards I ssing COMP play (i	NCY inc. tin sive play ber an ost attu LETIOM nc.# th	ay d yarc emptii IS-HA rown	ds ng to \D IN pass	pass TERCEF ing)	2 g)	9 13 3 13-38% -4-50% 419 6.3 197 37 5.3 5-12 222 2-12 234 28-16-0 7.4	1-1-	12 1 3-23% 100% 226 60 3.8 35 19 1.8 5-7 191 3-17 208 3-17-2 4.7	TOTAL RETURN No. and Yards No. and Yards PENALTIES Numb FUMBLES Numb TOUCHDOWNS Rushing Passing Fumbles EXTRA POINTS I Kicking Made- FIELD GOALS M. RED ZONE EFFIC GOAL TO GO EFF	rage YARD/ s Punt s Kicko s Interc ber and per and Made-A -Attem ade-Att	Retu ff Re epti d Ya Los Atten pts	nrns eturns on Ref ards t		g kicko		2 2 5 4-4-10	-22 -33 -67 -35 1-1 7 3 4 1 6-7 6-7 1-1 00% 00% 0	5 14 1-2-	44 1-44 5-106 0-0 1-105 1-0 2 0 1 2-2 2-2 3-3 -50% -50% 0
By Rushing By Passing By Penalty THIRD DOWN EFF FOURTH DOWN EFF TOTAL NET YARD Total Offensive I Average gain pe NET YARDS RUSF Total Rushing P Average gain pe Average gain pe Average gain pe Gross YardS PASS PASS ATTEMPTS-	ICIENC FFICIEI S Plays (i r offen IING lays r rushi Ss-num IING yards I ssing COMP play (i r-In En	NCY inc. tin sive play ber an ost attr LETIOM nc.# th d Zone	ay d yarc emptii IS-HA rown	ds ng to \D IN pass	pass TERCEF ing)	2 g)	9 13 3 13-38% -4-50% 419 67 6.3 197 37 5.3 5-12 222 2-12 234 28-16-0	1-1-	12 1 3-23% 100% 226 60 3.8 35 19 1.8 5-7 191 3-17 208 3-17-208	TOTAL RETURN No. and Yards No. and Yards PENALTIES Num FUMBLES Numb TOUCHDOWNS Rushing Passing Fumbles EXTRA POINTS I Kicking Made FIELD GOALS M RED ZONE EFFIC GOAL TO GO EFF	rage YARD/ s Punt   s Kicko s Interc ber and er and Made-A -Attem ade-Att CIENCY FICIEN	Retu ff Re epti d Ya Los Atten pts	nrns eturns on Ref ards t		g kicko		2 2 5 4-4-10 2-2-10	i-22 -33 -67 i-35 1-1 7 3 4 1 6-7 6-7 1-1 0% 10%	5 14 1-2- 1-2-	1-44 -106 0-0 1-105 1-0 2 0 1 1 2-2 2-2 3-3 -50% -50%

					B	RONO	COS E	DEFEN	ISIVE STATI	STICS							
							(1	Press B	ox Totals)								
PLAYER	UT	Α	TT	S-YDS	I-YDS	PD	FF	FR	PLAYER	UT	Α	TT	S-YDS	I-YDS	PD	FF	FR
V. Miller	8	0	8	1-8	0-0	0	1	0	C. Harris Jr.	2	0	2	0-0	0-0	1	0	0
B. Marshall	6	1	7	1-4	0-0	1	0	1	J. Simmons	2	0	2	0-0	0-0	0	0	0
B. Roby	5	0	5	0-0	0-0	1	0	0	D. Peko Sr.	2	0	2	0-0	0-0	0	0	0
Z. Anderson	4	1	5	0-0	0-0	0	0	0	A. Talib	2	0	2	0-0	0-0	0	0	0
S. Harris	3	0	3	0-0	0-0	1	0	0	S. Barrett	2	0	2	0-0	0-0	0	0	1
W. Parks	2	1	3	0-0	0-0	0	0	0	S. Ray	1	0	1	0-0	0-0	0	0	0
A. Gotsis	2	1	3	0-0	0-0	0	0	0	TEAM TOTALS	42	6	48	2-12	0-0	4	1	1
D. Wolfe	1	2	3	0-0	0-0	0	0	0									



 Year
 Year
 Year
 New England 41, Denver 16

 Sunday, Nov. 12, 2017
 6:32 p.m. MST
 • Sports Authority Field at Mile High • Denver

 WEATHER: Partly Cloudy, 48°, Wind NE 5 mph
 • TIME: 3:00
 • ATTENDANCE: 76,820

The Denver Broncos dropped their fifth consecutive game, 41-23, against the New England Patriots at Sports Authority Field at Mile High.

New England scored 24 points off a quartet of Denver special teams mistakes and the Broncos once again lost the turnover battle to match their longest losing streak in six years.

Denver struggled inside the red zone as well, going 1-for-3, while the visiting team went 4-for-6.

Patriots quarterback Tom Brady spread the ball around to nine different receivers, completing 25-of-34 passes (73.5%) for 266 yards with three touchdowns.

On the first drive of the game, the Broncos' defense forced a three-and-out only to have the ball end up back in New England's hands at the Denver 24-yard line after a muffed punt by rookie wide receiver Isaiah McKenzie.

Brady took advantage of the turnover and put the Patriots on the board first after a two-play drive resulting in a 14-yard touchdown pass to running back Rex Burkhead.

On the next drive, Broncos quarterback Brock Osweiler led Denver to the Patriots' 21-yard line but had to settle for a 39-yard field goal by kicker Brandon McManus.

On the ensuing kickoff, New England running back Dion Lewis found a clear path down the field and ran the ball back for a 103-yard touchdown and a 14-3 lead.

After the teams traded field goals, a blocked punt by New England put the Patriots inside Denver's 41-yard line. The visitors tacked on another field goal by Gostkowski to increase their lead to 20-6.

The Broncos capped their first-half scoring with a 36-yard field goal to close within 20-9.

New England regained possession with 2:36 remaining in the first half and with 31 seconds remaining on second-and-11, Brady found tight end David Allen in the end zone to for a touchdown and a 27-9 halftime lead.

Denver opened up the third quarter with a 13-play, 85-yard drive that was capped off by a 7-yard touchdown pass from Osweiler to wide receiver Demaryius Thomas to pull the Broncos within 27-16.

The Patriots answered back when Lewis found the end zone for the second time and rushed the ball in for an 8-yard touchdown.

On New England's next possession, a Broncos special-teams penalty on fourth down gave the Patriots a first down in Denver territory. Brady took advantage of the extended drive and finished it with a 6-yard touchdown pass to running back James White to put the visiting team up 41-16.

The win marked the first time in five decades the Patriots won back-to-back games in Denver.

OFFICIALS:
Referee — Walt Coleman (65); Umpire — Jeff Rice (44); Head Linesman — Derick Bowers (74); Line Judge — Kevin Codey (16); Side Judge — James Coleman (95); Field Judge — Scott Novak (1); Back Judge — Terrence Miles (111); Replay — Darryll Lewis

#### **DENVER BRONCOS**

OFFE	NSE		DEFEN	ISE -	
WR	88	D. Thomas	DE	95	D. Wolfe
LT	72	G. Bolles	NT	94	D. Peko Sr.
LG	76	M. Garcia	DE	99	A. Gotsis
C	61	M. Paradis	SLB	56	S. Ray
RG	65	R. Leary	WLB	58	V. Miller
RT	73	A. Barbre	ILB	54	B. Marshall
TE	85	V. Green	ILB	51	T. Davis
WR	10	E. Sanders	LCB	21	A. Talib
RB	22	C. Anderson	RCB	25	C. Harris Jr.
QB	17	B. Osweiler	SS	31	J. Simmons
TE	82	J. Heuerman	FS	26	D. Stewart

BRONCOS SUBSTITUTIONS: K 8 B.McManus, P 9 R.Dixon, WR 14 C.Latimer, WR 16 B.Fowler, S 20 J.Carter, RB 23 D.Booker, CB 27 B.Langley, RB 28 J.Charles, CB 29 B.Roby, FB 32 A.Janovich, S 34 W.Parks, ILB 41 J.Garcia-Williams, LS 42 C.Kreiter, OLB 48 S.Barrett, ILB 50 Z.Anderson, G/C 60 C.McGovern, T 68 E.Wilkinson, T 79] C.Kouandjio, TE 83 A.Derby, WR 84 I.McKenzie, OLB 91 K.Edebali,] DE 92 Z.Kerr, DE 96 S.Harris. DID NOT PLAY: OB 13 T. Siemian. INACTIVE: OB 12 P.Lynch, RB 33 D.Henderson, CB 37 L.Doss, LB 43 J. Jones, DE 57 D.Walker, T 71 D.Stephenson, WR 87 J.Taylor.

#### **NEW ENGLAND PATRIOTS**

OFFE	NCE		DEFEN	ISE-	
WR	14	B. Cooks	LE	93	L. Guy
LT	77	N. Solder	DT	97	A. Branch
LG	62	J. Thuney	DT	70	A. Butler
C	60	D. Andrews	RE	98	T. Flowers
RG	69	S. Mason	LB	53	K. Van Noy
RT	68	L. Waddle	LB	52	E. Roberts
TE	87	R. Gronkowski	LB	51	T. Reilly
WR	13	P. Dorsett	RCB	24	S. Gilmore
QB	12	T. Brady	LCB	21	M. Butler
RB	33	D. Lewis	S	37	J. Richards
RB	46	J. Develin	S	32	D. McCourty

PATRIOTS SUBSTITUTIONS: QB 2 B.Hoyer, K 3 S.Gostkowski, P 6 R.Allen, WR 18 M.Slater, S 23 P.Chung, RB 28 J.White, CB 29 J.Bademosi, DB 30 D.Harmon, DB 31 J.Jones, RB 34 R.Burkhead, DB 36 B.King, RB 38 B.Bolden, DB 43 N.Ebner, LB 45 D.Harris, TE 47 J.Hollister, LS 49 J.Cardona, LB 59 M.Flowers, OL 71 C.Fleming, G 75 T.Karras, WR 80 D.Amendola, TE 83 D.Allen, TE 88 M.Bennett, DL 91 D.Wise, NT 94 R.Jean Francois. INACTIVE: WR 15 C.Hogan, DB 25 E.Rowe, RB 35 M.Gillislee, DE 55 C.Marsh, OL 61M.Cannon, OL 74 C.Croston, DL 90 M.Brown.

		1	2	3	4	OT	TOTAL	FIELD GOALS (made ( ) & missed)
VISITOR	New England Patriots	14	13	7	7	0	41	S. Gostkowski (25) (28)
HOME	Denver Broncos	6	3	7	0	0	16	B. McManus (39) (33) (36)

Term	04	Clock		SCO	DRE
Team	Qtr	Time	PLAY DESCRIPTION (Extra Point) (Drive Info)	Visitor	Home
PATRIOTS	1	12:36	R.Burkhead 14 yd. pass from T.Brady (S.Gostkowski kick) (2-24, 0:46)	7	0
BRONCOS	1	8:39	B.McManus 39 yd. Field Goal (8-58, 3:57)	7	3
PATRIOTS	1	8:24	8:24 D.Lewis 103 yd. kickoff return (S.Gostkowski kick) (0-0, 0:15)	14	3
BRONCOS	1	5:18	B.McManus 33 yd. Field Goal (8-64, 3:06)	14	6
PATRIOTS	2	13:38	S.Gostkowski 25 yd. Field Goal (14-68, 6:40)	17	6
PATRIOTS	2	8:47	S.Gostkowski 28 yd. Field Goal (5-20, 1:51)	20	6
BRONCOS	2	2:36	B.McManus 36 yd. Field Goal (12-63, 6:11)	20	9
PATRIOTS	2	0:25	D.Allen 11 yd. pass from T.Brady (S.Gostkowski kick) (9-75, 2:11)	27	9
BRONCOS	3	7:54	D. Thomas 7 yd. pass from B.Osweiler (B.McManus kick) (13-75, 7:06)	27	16
PATRIOTS	3	4:36	D.Lewis 8 vd. run (S.Gostkowski kick) (7-75, 3:18)	34	16
PATRIOTS	4	9:04	J.White 6 yd. pass from T.Brady (S.Gostkowski kick) (16-94, 7:31)	41	16

						<b>FIN</b>	AL INI		IAL STATISTI	CS									
		New E	nglar	d Patri	ots								Denve	r Broi	1005	;			
RUSHING		ATT	-	DS	AVG		LG	TD	RUSHING			ATT	Y	DS	A	VG	LC	ì	TD
D. Lewis		14		55	3.9		9	1	C. Anderson			10		54	ę	5.4	21	I	C
R. Burkhead		10		36	3.6		8	0	J. Charles			8		38		4.8	11		(
J. White		2		7	3.5		4	0	D. Booker			8		24		3.0	ī		C
B. Bolden T. Brady		2 1		1 0	0.5 0.0		2 0	0 0	A. Janovich B. Osweiler			1		3 -1		3.0 1.0	3 -1		0
TOTAL		29		99	0.0 3.4		9	1	TOTAL			28	1	118		1.0 1.2	2		0
				TKD/			-							-	KD/			-	-
PASSING	ATT	СМР	YDS	YD	TD	LG	IN	Rtg.	PASSING	A	тт	CMP	YDS		YD	TD	LG	IN	Rtg.
T. Brady	34	25	266	1/6	3	27	0	125.4	B. Osweiler		33	18	221		)/0	1	38	1	72.9
B. Hoyer	3	3	37	0/0	0	27	0	118.1											
TOTAL	37	28	303	1/6	3	27	0	126.3	TOTAL	;	33	18	221		)/0	1	38	1	72.9
PASS RECEIVING			NO	YDS		VG	LG	TD	PASS RECEIVING				Ν		YDS		AVG	LG	TD
B. Cooks			6	74		2.3	27	0	E. Sanders					6	137		22.8	38	0
R. Gronkowski			4	74		8.5	26	0	D. Thomas					5	44		8.8	17	1
D. Amendola M. Bennett			4 3	36 38		9.0 2.7	16 27	0 0	C. Latimer D. Booker					3 1	28 5		9.3 5.0	11 5	0 0
R. Burkhead			3	27	1	9.0	14	1	J. Heuerman					1	4		4.0	4	0
J. White			3	11		3.7	8	1	A. Derby					1	2		2.0	2	0
P. Dorsett			2	16		8.0	11	0	C. Anderson					1	1		1.0	1	0
J. Develin D. Allen			2 1	16 11		8.0	10	0 1											
TOTAL			28	303		1.0 <b>0.8</b>	11 27	3	TOTAL				1	8	221		12.3	38	1
INTERCEPTIONS		N	-	YDS	AV		LG	TD	INTERCEPTIONS				NO	YDS		AVG		LG	TD.
P. Chung		NU.		30	30.		30	0	INTERGEFTIONS				NU	103		AVG		Lu	10
TOTAL			1	30	30.		30	0	TOTAL				0	0		0.0		_	0
PUNTING	NO	YDS	A	VG	NET	ТВ	IN20	LG	PUNTING		NO		YDS	AVG		NET	ТВ	IN20	LG
R. Allen	1	46			46.0	0	0	46	R. Dixon		2		95	47.5		31.7	0	1	49
									[BLOCKED]		1		0						
TOTAL	1	46	4	6.0 4	46.0	0	0	46	TOTAL		3		95	31.7		31.7	0	1	49
PUNT RETURNS		NO			VG	FC	LG	TD	PUNT RETURNS				NO	YDS	1	AVG	FC	LG	TD
D. Amendola		0			0.0	2	0	0	I. McKenzie				1	0		0.0	0	0	0
RETURNS		0		0 (	).0	2	0	0	RETURNS				1	0		0.0	0	0	0
KICKOFF RETURNS		NO			VG	FC	LG	TD	KICKOFF RETURN	IS			NO	YDS		AVG	FC	LG	TD
D. Lewis		1	10	03 103	3.0	0	103	1	D. Booker I. McKenzie				5 1	107 17		21.4 17.0	0 0	28 17	0
									A. Janovich				1	10		10.0	0	10	0
RETURNS		1	10	03 103	8.0	0	103	1	RETURNS				7	134		9.1	0	28	0
New England Patriot	•	Own			0			Out	Denver Broncos			Own				Opp.			Out
FUMBLES Fum			′ds 1	D FF	Opp Rec		TD	Bnds	FUMBLES	Fum	Lost		Yds	TD	FF	Rec.		TD	Bnds
J. Hollister C		0	0	0 0	1			0	I. McKenzie	1	1	0	0	0	0	C			0
TOTAL 0	0	0	0	0 0	1	0	0	0	TOTAL	1	1	0	0	0	0	0	0	0	0
						F	INAL	TEAM	<b>STATISTICS</b>										
					DAT	RIOTS		NCOS	••••••								оте	BROI	1000
TOTAL FIRST DOW	/MS				FAI	28	bhu	17	FGs - PATs Had	Block	od					PATR	0-0	bhui	0-0
By Rushing	NO					6		5	Net Punting Ave		cu						46.0		31.7
By Passing						18		11	TOTAL RETURN				ncludin	g Kicko	offs)		30		0
By Penalty THIRD DOWN EFFI	CIENC	4			4-1	4 1-36%	8-15	1 5-53%	No. and Yard No. and Yard							1	0-0 -103	-	1-0 134 <sup>-7</sup>
FOURTH DOWN EF	FICIEN					3-33%		-0-0%	No. and Yard	s Inter	cepti	on Ret	turns				1-30		0-0
TOTAL NET YARDS Total Offensive F		a timor	thrown	paccing)		396 67		339 61	PENALTIES Nur FUMBLES Num								1-5 0-0		5-28
Average gain per			unown	passing)		5.9		5.6	TOUCHDOWNS		1 LUS	L					5		1
NET YARDS RUSH						99		118	Rushing								1		0
Total Rushing Pl Average gain per		a plav				29 3.4		28 4.2	Passing Kickoff Retur	ns							3 1		1 0
Tackles for a los	s-numb	per and ya	rds			2-2		1-1	EXTRA POINTS	Made-		npts					5-5		1-1
NET YARDS PASS Times thrown - y		et attams	ting to	0200		297 1-6		221 0-0	Kicking Made			ote					5-5 2-2		1-1 3-3
Gross yards pas		σι αιιθΠβ	ung to	μασσ		303		221	FIELD GOALS N RED ZONE EFFI			110				4-6-	2-2 67%	1-3	3-3 33%-
PASS ATTEMPTS-	COMPL				ED 3	7-28-0	33	3-18-1	GOAL TO GO EF								-0%	1-1-1	00%
Avg gain per pass						7.8 8-3-1		6.7 5-5-4	SAFETIES FINAL SCORE								0 41		0 16
	TH EHU		uunnau	1.0															
KICKOFFS Number PUNTS Number an		age				1-46.0		3-31.7	TIME OF POSSE	SSION	1					2	9:43		30:17

							(4	Press B	ox Totals)								
PLAYER	UT	Α	TT	S-YDS	I-YDS	PD	FF	FR	PLAYER	UT	Α	TT	S-YDS	I-YDS	PD	FF	FR
B. Marshall	7	3	10	0-0	0-0	0	0	0	S. Barrett	2	1	3	0-0	0-0	0	0	0
J. Simmons	6	4	10	1-6	0-0	0	0	0	Z. Kerr	1	2	3	0-0	0-0	0	0	0
D. Stewart	3	3	6	0-0	0-0	0	0	0	B. Roby	2	0	2	0-0	0-0	1	0	0
T. Davis	3	3	6	0-0	0-0	0	0	0	W. Parks	2	0	2	0-0	0-0	1	0	0
C. Harris Jr.	5	0	5	0-0	0-0	0	0	0	S. Harris	1	1	2	0-0	0-0	1	0	1
S. Ray	3	1	4	0-0	0-0	0	0	0	V. Miller	1	0	1	0-0	0-0	0	0	0
A. Gotsis	2	2	4	0-0	0-0	0	0	0	D. Peko Sr.	1	0	1	0-0	0-0	0	0	0
D. Wolfe	0	4	4	0-0	0-0	0	0	0	TEAM TOTALS	39	24	63	1-6	0-0	3	0	0
									1								



 Sunday, Nov. 19, 2017
 2:25
 p.m. MST
 Sports Authority Field at Mile High
 Denver

WEATHER: Mostly Cloudy, 60°, Wind N 7 mph • TIME: 3:04 • ATTENDANCE: 75,707

The Denver Broncos matched their longest losing streak (six games) in 27 years after losing to the Cincinnati Bengals by a score of 20-17 at Sports Authority Field at Mile High.

The Broncos out-gained the Bengals 341-190, but two takeaways by Cincinnati—a 101-yard interception return by cornerback Dre Kirkpatrick and a fumble recovery by safety Shawn Williams netted 13 points for the visiting team.

Cincinnati quarterback Andy Dalton completed 15-of-25 (60.0%) passes for just 154 yards, but his three touchdowns helped the Bengals end their two-game losing streak to the Broncos.

After Denver blocked a punt in Bengals territory, Denver quarterback Brock Osweiler drove the offense near the goal line before being intercepted by Kirkpatrick in the end zone.

Kirkpatrick took the interception 101 yards the other way but fumbled before crossing the goal line.

Cincinnati still capitalized on the turnover with a touchdown pass from Dalton to tight end Tyler Kroft from one yard out. Kicker Randy Bullock missed the extra point attempt, putting the Bengals up 6-0.

Denver responded with a 14-play, 75-yard drive that resulted in a 3-yard touchdown rush by running back C.J. Anderson to go up 7-6.

On the ensuing drive, on third-and 4 on the Broncos' 29-yard line, Dalton passed the ball deep to wide receiver Alex Erickson for a touchdown and a 13-7 lead.

Denver had a chance to tack on three more points before halftime but kicker Brandon McManus' 61-yard field goal attempt was blocked as time expired in the first half.

The Broncos cut the Bengals' lead to three, 13-10, in the third quarter after McManus connected on a 45-yard field goal.

At the start of the fourth quarter, the Broncos were executing a promising scoring drive before Anderson fumbled the ball, forced by linebacker Vontaze Burfict and recovered by Williams at Denver's 44-yard line.

Dalton again made the most of the turnover, throwing a 17-yardtouchdown pass to wide receiver A.J. Green to put Cincinnati up 20-10.

On the next possession, Denver's offense answered back with a 75-play scoring drive. The Broncos pulled within 20-17 on Osweiler's 17-yard touchdown pass to wide receiver Demaryius Thomas with 5:05 remaining.

Denver stopped Cincinnati on the next series and took over at its own 20-yard line following the two-minute warning.

A sack by Bengals defensive end Carlos Dunlap on second down put Denver behind the sticks. Osweiler's short pass to wide receiver Emmanuel Sanders on fourth down fell incomplete and sealed the Bengals' first win in Denver since 1975.

OFFICIALS:
Referee — Craig Wrolstad (4); Umpire — Barry Anderson (20); Head
Linesman — Mark Hittner (28); Line Judge — Julian Mapp (10); Side
Judge — Jeff Lamberth (21); Field Judge — Steve Zimmer (33); Back
Judge — Lee Dyer (27); Replay — Larry Nemmers

#### **DENVER BRONCOS**

OFFE	NSE		DEFEN	ISE -	
TE	86	A. Traylor	DE	95	D. Wolfe
WR	88	D. Thomas	NT	94	D. Peko Sr.
LT	72	G. Bolles	CB	29	B. Roby
LG	76	M. Garcia	SLB	56	S. Ray
C	61	M. Paradis	WLB	58	V. Miller
RG	65	R. Leary	ILB	54	B. Marshall
RT	73	A. Barbre	ILB	51	T. Davis
TE	85	V. Green	LCB	21	A. Talib
RB	22	C. Anderson	RCB	25	C. Harris Jr.
QB	17	B. Osweiler	SS	31	J. Simmons
FB	32	A. Janovich	FS	26	D. Stewart

BRONCOS SUBSTITUTIONS: K 8 B.McManus, P 9 R.Dixon, WR 10 E.Sanders, WR 14 C.Latimer, WR 16 B.Fowler, S 20 J.Carter, RB 23 D.Booker, CB 27 B.Langley, RB 28 J.Charles, S 34 W.Parks, ILB 41 J.Garcia-Williams, LS 42 C.Kreiter, LB 43 J.Jones, OLB 48 S.Barrett, ILB 50 Z.Anderson, LB 53 D.Mount, G/C 60 C.McGovern, T 68 E.Wilkinson, WR 87 J.Taylor, DE 92 Z.Kerr, DE 96 S.Harris, DE 99 A.Gotsis. DID NOT PLAY: QB 12 P.Lynch, T 71 D.Stephenson. INACTIVE: QB 13 T.Siemian, RB 33 D.Henderson, CB 37 L.Doss, DE 57 D.Walker, T 79 C.Kouandijo, TE 82 J.Heuerman, WR 84 I.McKenzie.

#### **CINCINNATI BENGALS**

OFF	NSE		DEFEN		
WR	18	A. Green	LDE	96	C. Dunlap
LT	70	C. Ogbuehi	NT	99	A. Billings
LG	65	C. Boling	DT	97	G. Atkins
C	61	R. Bodine	RDE	90	M. Johnson
RG	66	T. Hopkins	SLB	59	N. Vigil
RT	71	A. Smith	MLB	57	V. Rey
TE	81	T. Kroft	WLB	55	V. Burfict
WR	80	J. Malone	LCB	27	D. Kirkpatrick
WR	11	B. LaFell	RCB	21	D. Dennard
QB	14	A. Dalton	SS	36	S. Williams
HB	28	J. Mixon	FS	43	G. Iloka

**BENGALS SUBSTITUTIONS:** K 4 R.Bullock, P 10 K.Huber, WR 12 A.Erickson, WR 16 C.Core, CB 20 K.Russell, RB 23 B.Hill, HB 25 G.Bernard, CB 26 J.Shaw, DB 40 B.Wilson, S 42 C.Fejedelem, LS 46 C.Harris, LB 50 J.Evans, LB 56 H.Nickerson, LB 58 C.Lawson, C 60 T.Johnson, T 73 E.Winston, DE 75 J.Willis, H-B 82 C.Carter, WR 83 T.Boyd, TE 87 C.Uzomah, H-B 89 R.Hewitt, DE 94 C.Smith, DT 98 R.Glasgow. DID NOT PLAY: 0B 5 A.McCarron. INACTIVE: WR 15 J.Ross, CB 22 W.Jackson, CB 24 A.Jones, LB 51 K.Minter, G 62 A.Redmond, G 63 C.Westerman, DT 68 J.Tupou.

			1	2	3	4	OT	TOTAL	FIELD GOALS (made	() & mi	ssed)
VISITOR	Cincinnat	i Bengals	6	7	0	7	0	20			
HOME	Denver B	roncos	7	0	3	7	0	17	B. McManus 61B (4	5)	
Team	Qtr	Clock Time	PLAY DE	SCRIPTIO	N (Extra P	oint) (Driv	re Info)			SC( Visitor	DRE Home
BENGALS	; 1	7:06	T.Kroft 1	/d. pass froi	n A.Dalton (	kick failed, v	wl) (3-1, 1:	:17)		6	0
BRONCOS	S 1	0:41	C.Anderso	n 3 yd. run	(B.McManus	s kick) (14-7	75, 6:25)	,		6	7
BENGALS	2	12:55	A.Ericksor	n 29 yd. pas	s from A.Da	lton (R.Bullo	ock kick) (7	7-75, 2:46)		13	7
BRONCOS	53	4:54	B.McManu	us 45 yd. Fie	eld Goal (7-1	7, 2:14)	, ,			13	10
BENGALS	; 4	8:56	A.Green 1	8 yd. pass f	rom A.Daltoi	n (R.Bullock	kick) (6-4	4, 3:17)		20	10
BRONCOS	S 4	5:05	D. Thoma:	s 17 vd nas	s from B Os	weiler (B M	cManus kir	ck) (10-75, 3:5	1)	20	17

# DENVER BRONCOS

						FIN	AL IN	DIVID	JAL STATISTI	CS								
		Cinc	cinna	ti Ber	ngals							Denve	er Bror	ncos				
RUSHING		ATT		YDS	AVG		LG	TD	RUSHING		ATT	Y	DS	AV	/G	LG	1	TD
J. Mixon		20		49	2.5	j	8	0	D. Booker		14		44	3	.1	8	3	0
A. Dalton		3		4	1.3		6	0	C. Anderson		13		37	2	.8	7		1
G. Bernard		3		-4	-1.3	i -	4	0	B. Osweiler		4		24		.0	12		0
TOTAL		26		49	1.9	J	8	0	J. Charles TOTAL		3 34		7 112		.3 .3	3 12		0 1
				7	TKD/								TI	KD/				
PASSING	ATT	CMP	YDS		YD TD	LG	IN	Rtg.	PASSING	ATT	CMP	YDS	5 1	YD	TD	LG	IN	Rtg.
A. Dalton	25	15	154	2/	/13 3		0	117.3	B. Osweiler	42	23			25	1	21	1	70.9
TOTAL	25	15	154	2/	/13 3	29	0	117.3	TOTAL	42	23	254	1 3/	25	1	21	1	70.9
PASS RECEIVING			NO	Y	DS	AVG	LG	TD	PASS RECEIVING			Ν	0	YDS	1	AVG	LG	TD
A. Green			4		50	12.5	18	1	D. Thomas				5	64	1	12.8	17	1
B. LaFell			3		37	12.3	29	0	D. Booker				5	54	1	10.8	21	0
A. Erickson			2		42	21.0	29	1	A. Traylor				4	36		9.0	13	0
T. Croft			2		12	6.0	11	1	C. Anderson				2	19		9.5	13	0
J. Mixon			2		0	0.0	1	0	E. Sanders				2	15		7.5	10	0
G. Bernard			1		8	8.0	8	0	V. Green				2	13		6.5	8	0
T. Boyd			1		5	5.0	5	0	C. Latimer				1	21		21.0	21	0
									B.Fowler				1 1	18 14		18.0	18	0
TOTAL			15	-	154	10.3	29	3	J. Taylor <b>TOTAL</b>				3	14 254		14.0	14 <b>21</b>	0 1
													-	204		1.0		
INTERCEPTIONS D. Kirkpatrick		N	10	<b>YDS</b> 101		VG	LG 101	<b>TD</b> 0	INTERCEPTIONS			NO	YDS		AVG		LG	TD
TOTAL			1	101			<b>101</b>	0	TOTAL			0	0		0.0		_	0
PUNTING	NO	YDS	3	AVG	NET	ТВ	IN20	LG	PUNTING	N	D	YDS	AVG	i	NET	ТВ	IN20	LG
K. Huber	7	318	3	45.4	35.6	1	2	58	R. Dixon		5	222	44.4		43.6	0	4	46
[BLOCKED]	1	(			0.0	0	0	0										
TOTAL	8	318	3	39.8	35.6	1	2	58	TOTAL		5	222	44.4		43.6	0	4	46
PUNT RETURNS		N	0 1	YDS	AVG	FC	LG	TD	PUNT RETURNS			NO	YDS	A	VG	FC	LG	TD
A. Erickson			1	4	4.0	3	4	0	E. Sanders			2	-2	-	1.0	0	3	0
									J. Taylor			1	15		5.0	2	15	0
RETURNS			1	4	4.0	3	4	0	RETURNS			3	13		4.3	2	15	0
KICKOFF RETURNS		N	יכ	YDS	AVG	FC	LG	TD	KICKOFF RETURI	VS		NO	YDS	A	VG	FC	LG	TD
RETURNS			0	0	0.0	0	_	0	RETURNS			0	0		0.0	0	_	0
Cincinnati Bengals		Own			<b>O</b> p	Jp.		Out										<u>.</u>
FUMBLES Fum	n Lost	Rec.	Yds	TD					Denver Broncos		Own				Opp.			Out
A. Erickson			-	10	FF Re	ec. Yds	s TD	Bnds	Denver Broncos FUMBLES	Fum Los	Own t Rec.	Yds	TD	FF	Opp. Rec.	Yds	TD	Out Bnds
D. I/ interact 1.1		1	0	0	0	0 0	0 0	0		1	t Rec.	0	0	0	Rec. 0	0	0	Bnds 0
	1 0	1 1	0 0	0 0	0 0	0 0	0 0 0 0	0 0	FUMBLES		t Rec.	0			Rec.			Bnds
V. Burfict 0	1 0 D 0	1 1 0	0 0 0	0 0 0	0 0 1	0 0 0 0 0 0	0 0 0 0 0 0	0 0 0	FUMBLES C. Anderson	1	t Rec.	0	0	0	Rec. 0	0	0	Bnds 0
V. Burfict 0 S. Williams 0	1 0 D 0 D 0	1 1 0 0	0 0 0 0	0 0 0 0	0 0 1 0	0 0 0 0 1 0	0 0 0 0 0 0 0 0	0 0 0	FUMBLES C. Anderson A. Talib	1 0	t Rec. 0	0 0	0 0	0 1	<b>Rec.</b> 0 0	0 0	0 0	Bnds 0 0
V. Burfict C S. Williams C	1 0 D 0	1 1 0	0 0 0	0 0 0	0 0 1	0 ( 0 ( 1 ( <b>1</b> (	0 0 0 0 0 0 0 0 0	0 0 0 0	FUMBLES C. Anderson A. Talib TOTAL	1	t Rec. 0	0 0	0	0	Rec. 0	0	0	Bnds 0
V. Burfict 0 S. Williams 0	1 0 D 0 D 0	1 1 0 0	0 0 0 0	0 0 0 0	0 0 1 0 <b>1</b>	0 0 0 0 1 0 <b>1</b>	0 0 0 0 0 0 0 0 0 0 0 <b>FINAL</b>	0 0 0 0 0	FUMBLES C. Anderson A. Talib	1 0	t Rec. 0	0 0	0 0	0 1 <b>1</b>	Rec. 0 0	0 0 0	0 0 0	<b>Bnds</b> 0 0
V. Burfict () S. Williams () <b>TOTAL 2</b>	1 0 0 0 0 0 <b>2 0</b>	1 1 0 0	0 0 0 0	0 0 0 0	0 0 1 0 <b>1</b>	0 ( 0 ( 1 ( 1 ( ENGALS	0 0 0 0 0 0 0 0 0 0 FINAL 8 BR0	0 0 0 0 0 0 0 0 0 0	FUMBLES C. Anderson A. Talib TOTAL STATISTICS	1 · · · · · · · · · · · · · · · · · · ·	t Rec. 0	0 0	0 0	0 1 <b>1</b>	Rec. 0 0 0 0 BENGA	0 0 0	0 0	Bnds 0 0 0
V. Burfict ( S. Williams ( TOTAL 2 TOTAL FIRST DOW	1 0 0 0 0 0 <b>2 0</b>	1 1 0 0	0 0 0 0	0 0 0 0	0 0 1 0 <b>1</b>	0 ( 0 ( 1 ( 1 ) ENGALS 12	0 0 0 0 0 0 0 0 0 0 <b>FINAL</b>	0 0 0 0 0 0 0 0 0 0 0 0 0 0 0 0 0 0 0	FUMBLES C. Anderson A. Talib TOTAL STATISTICS FGs - PATs Had	1 1 0 1 <b>1</b> -	t Rec. 0	0 0	0 0	0 1 <b>1</b>	Rec. 0 0 0 BENGA	0 0 0 1 1 5 0 0-0	0 0 0	Bnds 0 0 0 0 0 0 0 0 0 0 0 0 0 0 0 0 0 0 0
V. Burfict () S. Williams () <b>TOTAL 2</b>	1 0 0 0 0 0 <b>2 0</b>	1 1 0 0	0 0 0 0	0 0 0 0	0 0 1 0 <b>1</b>	0 (0 0 (0 1 (0 <b>1</b> (0 <b>1</b> (1 ENGALS 12 1 9	) 0 ) 0 ) 0 ) 0 <b>) 0</b> <b>FINAL</b>	0 0 0 0 0 0 0 0 0 0	FUMBLES C. Anderson A. Talib TOTAL STATISTICS	1 0 1 Blocked erage	t Rec.   0   0	0 0	0	0 1 <b>1</b>	Rec. 0 0 0 BENGA	0 0 0	0 0 0	Bnds 0 0 0 0 0 0 0 0 0 0 0 0 0 0 0 0 0 0 0
V. Burfict ( S. Williams ( TOTAL 2 TOTAL FIRST DOW By Rushing By Passing By Penalty	1 0 0 0 0 0 2 0	1 1 0 2	0 0 0 0	0 0 0 0	0 0 1 0 1 8	0 (0 0 (0 1 (0 <b>1</b> (0 <b>1</b> (1 <b>ENGALS</b> 12 1 9 2	) 0 ) 0 ) 0 ) 0 <b>) 0</b> <b>FINAL</b>	0 0 0 0 0 0 0 0 0 0 0 0 0 0 0 0 0 0 0	FUMBLES C. Anderson A. Talib TOTAL STATISTICS FGs - PATs Had Net Punting Ave TOTAL RETURN No. and Yard	1 0 1 Blocked erage I YARDAGI IS Punt Rei	t Rec. 0 0 0 1 0	0 0 0 Includin	0	0 1 <b>1</b>	Rec. 0 0 0 BENGA	0 0 <b>0</b> <b>1</b> <b>0</b> <b>0</b> <b>0</b> <b>0</b> <b>0</b> <b>0</b> <b>0</b> <b>0</b> <b>0</b> <b>0</b>	0 0 0	Bnds 0 0 0 0 0 0 0 0 0 0 0 0 0 0 0 0 0 0 0
V. Burfict ( S. Williams ( TOTAL 2 TOTAL FIRST DOW By Rushing By Passing By Penalty THIRD DOWN EFF	1 0 0 0 0 0 2 0 VNS	1 1 0 2	0 0 0 0	0 0 0 0	0 0 1 0 1 8 8	0 (0 0 (0 1 (0 <b>1</b> (0 <b>1</b> (1 <b>1</b> 1 <b>ENGALS</b> 12 11 9 2 2 15-47%	0 0 0 0 0 0 0 0 0 0 0 0 0 0 0 0 0 0 0 0	0 0 0 0 0 0 0 0 0 0 0 5 15 0 1-57%	FUMBLES C. Anderson A. Talib TOTAL STATISTICS FGS - PATS Had Net Punting Ave TOTAL RETURN No. and Yard No. and Yard	1 0 1 Blocked erage I YARDAG Is Punt Re Is Kickoff F	t Rec. 0 0 0 1 0	0 0 Includin	0	0 1 <b>1</b>	Rec. 0 0 0 BENGA	0 0 <b>1LS</b> 0-0 5.6 105 1-4 0-0	0 0 0	Bnds 0 0 0 0 0 0 0 0 0 0 0 0 0 0 0 0 0 0 0
V. Burfict ( S. Williams ( TOTAL 7 TOTAL FIRST DOW By Rushing By Passing By Penalty THIRD DOWN EFF FOURTH DOWN F	1 0 0 0 2 0 2 0 VNS	1 1 0 2	0 0 0 0	0 0 0 0	0 0 1 0 1 8 8	0 (0 0 (0 1 (0 <b>1</b> (0 <b>1</b> (1 <b>1</b> 1 <b>ENGALS</b> 12 15 12 12 12 12 12 12 12 0 0 0-0-0%	0 0 0 0 0 0 0 0 0 0 0 0 0 0 0 0 0 0 0 0	0 0 0 0 0 0 0 0 0 0 0 0 0 0 0 0 0 0 0	FUMBLES C. Anderson A. Talib TOTAL STATISTICS FGS - PATS Had Net Punting Ave TOTAL RETURN No. and Yard No. and Yard No. and Yard	1 0 1 Blocked rrage YARDAG is Punt Rei is Nickoff is Intercep	t Rec. 0 0 0 1 0	0 0 Includin	0	0 1 <b>1</b>	Rec. 0 0 0 BENGA 3 1 1-1	0 0 0 0 0 0 0 0 0 0 0 0 0 0 0 0 0 0 0	0 0 0	Bnds 0 0 0 0 0 0 0 0 0 0 0 0 0 0 0 0 0 0 0
V. Burfict C S. Williams C TOTAL 2 TOTAL FIRST DOW By Rushing By Passing By Penathy THIRD DOWN EFF FOURTH DOWN EF TOTAL NET YARDS	1 0 0 0 2 0 VNS ICIENCY FFICIEN S	1 1 0 2 2 Y CY	0 0 0 0	0 0 0 0	0 0 1 0 1 8 8	0 ( 0 ( 1 ( 1 ( 1 ( ENGALS 12 12 13 2 2 15-47% 0-0-0% 190	0 0 0 0 0 0 0 0 0 0 0 0 0 0 0 0 0 0 0 0	0 0 0 0 0 0 0 0 0 0 0 5 15 0 1-57%	FUMBLES C. Anderson A. Talib TOTAL STATISTICS FGs - PATS Had Net Punting Ave TOTAL RETURN No. and Yard No. and Yard No. and Yard No. and Yard PENALTIES Num FUMBLES Num	1 0 1 Blocked rage I YARDAG Is Punt Re is Kickoff F is Intercep nber and 1	t Rec. 00000 1000 E (Not urns Returns tion Re 'ards	0 0 Includin	0	0 1 <b>1</b>	Rec. 0 0 0 BENGA 1 1-1 3	0 0 <b>1LS</b> 0-0 5.6 105 1-4 0-0	0 0 0	Bnds 0 0 0 0 0 0 0 0 0 0 0 0 0 0 0 0 0 0 0
V. Burfict (C S. Williams (C TOTAL FIRST DOW By Rushing By Passing By Penalty THIRD DOWN EFF FOURTH DOWN EFF TOTAL NET YARDO Total Offensive F Average gain per	1 0 0 0 2 0 VNS ICIENCI FFICIEN S Plays (ir r offens	1 1 0 2 2 Y CY nc. times	0 0 0 0	0 0 0 0	0 0 1 0 1 8 8	0 (0 0 (0 1 (0) 1 (0) 1 (0 1 (0)	0 0 0 0 0 0 0 0 0 0 0 0 0 0 0 0 0 0 0 0	0 0 0 0 0 0 0 0 0 0 0 0 0 0 0 0 0 0 0	FUMBLES C. Anderson A. Talib TOTAL STATISTICS FGs - PATs Had Net Punting Ave TOTAL RETURN No. and Yard No. and Yard No. and Yard PENALTIES Num TOUCHDOWNS	1 0 1 Blocked rage I YARDAG Is Punt Re is Kickoff F is Intercep nber and 1	t Rec. 00000 1000 E (Not urns Returns tion Re 'ards	0 0 Includin	0	0 1 <b>1</b>	Rec. 0 0 0 BENGA 1 1-1 3	0 0 0 0 0 0 0 0 0 0 0 0 0 0 0 0 1 0 1 0	0 0 0	Bnds 0 0 0 0 0 0 0 0 0 0 0 0 0 0 0 0 0 0 0
V. Burfict C S. Williams C TOTAL 7 TOTAL 7 TOTAL FIRST DOW By Rushing By Passing By Penafty THIRD DOWN EFT FOURTH DOWN EFT AVERAGE gain pen NET YARDS RUSH	1 0 0 0 2 0 2 0 VNS ICIENC\ FFICIEN S Plays (irr offens IING	1 1 0 2 2 Y CY nc. times	0 0 0 0	0 0 0 0	0 0 1 0 1 8 8	0 (0 0 (0 1 (0)) 1 (0)) 1 (0) 1 (0)) 1 (0) 1 (0)) 1 (0) 1 (0)) 1 (0)) 1 (0) 1 (0))	0 0 0 0 0 0 0 0 0 0 0 0 0 0 0 0 0 0 0 0	0 0 0 0 0 0 0 0 0 0 0 0 0 0 0 0 0 0 0	FUMBLES C. Anderson A. Talib TOTAL STATISTICS FGS - PATS Had Net Punting Ave TOTAL RETURN No. and Yard No. an	1 0 1 Blocked rage I YARDAG Is Punt Re is Kickoff F is Intercep nber and 1	t Rec. 00000 1000 E (Not urns Returns tion Re 'ards	0 0 Includin	0	0 1 <b>1</b>	Rec. 0 0 0 BENGA 1 1-1 3	0 0 0-0 5.6 105 1-4 0-0 101 -14 2-0 3 0	0 0 0	Bnds 0 0 0 0 0 0 0 0 0 0 0 0 0 0 0 0 0 0 0
V. Burfict C S. Williams C TOTAL FIRST DOV By Rushing By Peasing By Penatty THIRD DOWN EFF FOURTH DOWN EFF TOTAL NET YARDS TOTAL NET YARDS TOTAL NET YARDS TOTAL NET YARDS TOTAL NET YARDS TOTAL NET YARDS	1 0 0 0 2 0 VNS ICIENC\ FFICIEN S Plays (irr r offens IING lays	1 1 0 2 2 Y CY nc. times ive play	0 0 0 0	0 0 0 0	0 0 1 0 1 8 8	0 (0 0 (0 1 (0) 1 (0) 1 (0 1 (0)	0 0 0 0 0 0 0 0 0 0 0 0 0 0 0 0 0 0 0 0	0 0 0 0 0 0 0 0 0 0 0 0 0 0 0 0 0 0 0	FUMBLES C. Anderson A. Talib TOTAL STATISTICS FGs - PATS Had Net Punting Ave TOTAL RETURN No. and Yard No. and Yard PENALTIES Num TOUCHDOWNS Rushing Passing	1 0 1 Blocked rage I YARDAG Is Punt Re S Funt Re S Kickoff F s Intercep nber and Lo	t Rec. 0 0 0 0 1 0 E (Not urns Returns Returns tion Re ards st	0 0 Includin	0	0 1 <b>1</b>	Rec. 0 0 0 BENGA	0 0 0 0 0 0 0 0 0 0 0 0 0 0 0 0 0 0 0	0 0 0	Bnds 0 0 0 0 0 0 0 0 0 0 0 0 0 0 0 0 0 0 0
V. Burfict C S. Williams C TOTAL FIRST DOW By Rushing By Passing By Penalty THRD DOWN EFF FOURTH DOWN EFF FOURTH DOWN EFF TOTAL NET YARDS Total Offensive F Average gain pel NET YARDS RUSH Total Rushing PI Average gain pel	1 0 0 0 2 0 VNS ICIENC\ FFICIEN S Plays (ir r offens IING Iays r rushin	1 1 0 2 2 Y CY nc. times ive play	0 0 0 0 0	0 0 0 0	0 0 1 0 1 8 8	0 0 0 0 0 0 1 0 1 0 ENGALS 12 12 12 12 12 12 12 12 12 12	0 0 0 0 0 0 0 0 0 0 0 0 0 0 0 0 0 0 0 0	0 0 0 0 0 0 0 0 0 0 0 0 0 0 0 0 0 0 0	FUMBLES C. Anderson A. Talib TOTAL STATISTICS FGS - PATS Had Net Punting Ave TOTAL RETURN No. and Yard No. and Yard PENALTIES Num FUMBLES Num TOUCHDOWNS Rushing Passing EXTRA POINTS	1 0 1 Blocked rrage I YARDAG S Punt Rei s Kickoff F is Intercep mber and \ ber and Lo Made-Atte	t Rec. 0 0 0 1 0 1 0 1 0 1 0 1 0 1 0 1	0 0 Includin	0	0 1 <b>1</b>	Rec. 0 0 8ENGA 1-1-1 3 3	0 0 0 0 0 0 0 0 0 0 0 0 0 0 0 0 0 0 0	0 0 0	Bnds 0 0 0 0 0 0 0 0 0 0 0 0 0 0 0 0 0 0 0
V. Burfict C S. Williams C TOTAL 2 TOTAL FIRST DOV By Rushing By Passing By Penalty THIRD DOWN EFT FOURTH DOWN EFT FOURTH DOWN EFT TOTAL NET YARDS TOTAL OFFENSIVE F Average gain pet NET YARDS RUSH Tatal Rushing P Average gain pet Tackles for a los	1 0 0 0 2 0 2 0 VNS FFICIEN S Plays (ir r offens IING lays r rushin ss-numb	1 1 0 2 2 Y CY nc. times ive play	0 0 0 0 0	0 0 0 0	0 0 1 0 1 8 8	0 (0 0 (0 1 (0) 1 (0) 1 (0 1 (0)	0 0 0 0 0 0 0 0 0 0 0 0 0 0 0 0 0 0 0 0	0 0 0 0 0 0 0 0 0 0 0 0 0 0 0 0 0 0 0	FUMBLES C. Anderson A. Talib TOTAL STATISTICS FGs - PATS Had Net Punting Ave TOTAL RETURN No. and Yard No. and Yard PENALTIES Num TOUCHDOWNS Rushing Passing	1 0 1 Blocked rrage I YARDAG Is Punt Rei Is Kickoff F Is Kickoff F Is Intercep nber and Lo ber and Lo Made-Atternsts	t Rec. 1 0 1 0 E (Not urns Returns Returns fards st mpts	0 0 Includin	0	0 1 <b>1</b>	Rec. 0 0 0 8ENGA	0 0 0 0 0 0 0 0 0 0 0 0 0 0 0 0 0 0 0	0 0 0	Bnds 0 0 0 0 0 0 0 0 0 0 0 0 0 0 0 0 0 0 0
V. Burfict 0 S. Williams 0 TOTAL FIRST DOW By Rushing By Passing By Penalty THRD DOWN EFF FOURTH DOWN EFF TOTAL NET YARDS Total Offensive F Average gain per NET YARDS RUSH Total Rushing P Average gain per Tackles for a los NET YARDS PASS Times thrown - 1	1 0 0 0 2 0 2 0 VNS FFICIENCS FFICIEN S Plays (ir r offens IING lays r rushin rs-numb IING yards Io	1 1 0 2 2 Y CY nc. times ive play oper and y	0 0 0 0 0 t throw	0 0 0 0	0 0 1 0 1 7- sing)	0 0 0 0 0 0 1 0 1 0 ENGALS 12 15-47% 0-0-0% 190 53 3.66 49 266 1.9 6-141 2-13	) 0 0 0 0 0 0 0 0 0 0 0 0 0 0 0 0 0 0 0	0 0 0 0 0 0 0 0 0 0 0 0 0 0 0 0 0 0 0	FUMBLES C. Anderson A. Talib TOTAL STATISTICS FGS - PATS Had Net Punting Ave TOTAL RETURN No. and Yard No. and Yard No. and Yard PENALTIES Num FUMBLES Num TOUCHDOWNS Rushing Passing EXTRA POINTS Kicking Madd FIELD GOALS M RED ZONE EFFI	1 0 1 Blocked rage I YARDAG S Punt Rei s Kickoff F is Intercep nber and \ ber and Lo ber and Lo Made-Attempts Ade-Attempts CIENCY	t Rec. 1 0 1 0 E (Not urns Returns Returns fards st mpts	0 0 Includin	0	0 1 1 0 ffs)	Rec. 0 0 0 8ENGA 1-1-1-3-3-1-1-1-1-1-1-1-1-1-1-1-1-1-1-1	0 0 0 0 0 0 0 0 0 0 0 0 0 0 0 0 0 0 0	0 0 BRON 2-3-	Bnds 0 0 0 0 0 0 0 0 0 0 0 0 0 0 0 0 0 0 0
V. Burfict C S. Williams C TOTAL 2 TOTAL FIRST DOV By Rushing By Passing By Penalty THIRD DOWN EFT FOURTH DOWN EFT FOURTH DOWN EFT TOTAL NET YARDS TOTAL NET YARDS TOTAL NET YARDS NET YARDS RUSH Tackles for a los NET YARDS PASS Times thrown - Y Gross yards pas	1 0 0 0 0 0 0 0 0 0 0 0 0 0 0 0 0 0 0 0	1 1 0 2 Y CY nc. times vive play ber and y ber and y best attem	0 0 0 0 0 0 0 0 0 0 0 0	0 0 0 0 0 0	0 0 1 0 1 7- sing)	0 0 0 0 0 0 1 1 0 ENGALS 12 15-47% 15-47% 19 2 2 3.6.6 49 49 20 53 3.6.6 49 19 6-14 141 2-13 154 154 154 154 154 154 154 154	0 0 0 0 0 0 0 0 0 0 0 0 0 0 0 0 0 0 0	0 0 0 0 0 0 0 0 0 0 0 0 0 0 0 0 0 0 0	FUMBLES C. Anderson A. Talib TOTAL STATISTICS FGS - PATS Had Net Punting Ave TOTAL RETURN No. and Yard No. and Yard No. and Yard No. and Yard No. and Yard PENALTIES Nur FUMBLES Nur TOUCHDOWNS Rushing Passing EXTRA POINTS Kicking Madk FIELD GOALS M RED ZONE EFFI GOAL TO GO EF	1 0 1 Blocked rage I YARDAG S Punt Rei s Kickoff F is Intercep nber and \ ber and Lo ber and Lo Made-Attempts Ade-Attempts CIENCY	t Rec. 1 0 1 0 E (Not urns Returns Returns fards st mpts	0 0 Includin	0	0 1 1 0 ffs)	Rec. 0 0 0 8 8 8 8 8 8 8 9 1 1 1 1 -1 -1 3 3 2 1	0 0 0 0 0 0 0 0 0 0 0 0 0 0 0 0 0 0 0	0 0 8R0M	Bnds 0 0 0 0 0 0 0 0 0 0 0 0 0 0 0 0 0 0 0
V. Burfict C S. Williams C TOTAL FIRST DOV By Rushing By Peasing By Penalty THIRD DOWN EFF FOURTH DOWN EFF TOTAL NET YARD Total Offensive F Average gain pee Total Rushing PI Average gain pee Tackles for a los NET YARDS RUSH Total Rushing PI Average gain pee Tackles for a los NET YARDS PASS Times thrown - y Gross yards pas PASS ATTEMPTS-	1 0 0 0 0 0 2 0 0 VVNS VVNS VVNS VVNS VVNS VVNS VVNS VVN	1 1 0 2 Y CY nc. times ive play bg play bg play bg r and y bst attem .ETIONS-	0 0 0 0 0 0 0 0 0 0 0 0 0 0 0 0 0 0 0	0 0 0 0 0 0 0 0	0 0 1 0 1 7- sing)	0 0 0 0 0 0 0 0 0 0 0 0 0 0 0 0 0 0 0	0 0 0 0 0 0 0 0 0 0 0 0 0 0 0 0 0 0 0 0	0 0 0 0 0 0 0 0 0 0 0 0 0 0 0 0 0 0 0	FUMBLES C. Anderson A. Talib TOTAL STATISTICS FGS - PATS Had Net Punting Ave TOTAL RETURN No. and Yard No. an	1 0 1 Blocked rage I YARDAG S Punt Rei s Kickoff F is Intercep nber and \ ber and Lo ber and Lo Made-Attempts Ade-Attempts CIENCY	t Rec. 1 0 1 0 E (Not urns Returns Returns fards st mpts	0 0 Includin	0	0 1 1 0 ffs)	Rec. 0 0 0 8ENGA 1-1-1-3-3-1-1-1-1-1-1-1-1-1-1-1-1-1-1-1	0 0 0 0 0 0 0 0 0 0 0 0 0 0 0 0 0 0 0	0 0 BRON 2-3-	Bnds 0 0 0 0 0 0 0 0 0 0 0 0 0 0 0 0 0 0 0
V. Burfict 0 S. Williams 0 TOTAL FIRST DOW By Rushing By Passing By Penalty THIRD DOWN EFF FOURTH DOWN EFF TOTAL NET YARDS Total Offensive F Average gain pel Total Rushing PI Average gain pel Tackles for a los NET YARDS PASS Times thrown – Y Gross yards pas PASS ATTEMPTS- Aver gain per pass	1 0 0 0 0 0 0 0 0 0 0 0 0 0 0 0 0 0 0 0	1 1 0 2 Y CY nc. times ive play ber and y ber and y ber attern .ETIONS- .c.# throv	0 0 0 0 0 0 0 0 0 0 0 0 0 0 0 0 0 0 0	0 0 0 0 0 0 0 0 0 0 0 0 0 0 0 0 0 0 0	0 0 1 0 1 7- sing)	0 0 0 0 0 0 1 0 1 0 1 0 1 1 1 1 1	0 0 0 0 0 0 0 0 0 0 0 0 0 0 0 0 0 0 0	0 0 0 0 0 0 0 0 0 0 0 0 0 0 0 0 0 0 0	FUMBLES C. Anderson A. Talib TOTAL STATISTICS FGS - PATS Had Net Punting Ave TOTAL RETURN No. and Yard No. and Yard No. and Yard PENALTIES Num TOUCHDOWNS Rushing PASSING EXTRA POINTS Kicking Made FIELD GOALS N RED ZONE EFFI GOAL TO GO EFFI GOAL TO GO EFFI SAFETIES FINAL SCORE	1 0 1 Blocked rage I YARDAG S Punt Rei s Kickoff F is Intercep mber and Lo ber and Lo ber and Lo Made-Atter Attempts Made-Atter S-Attempts Made-Atter S-FICIENCY	t Rec. 1 0 1 0 E (Not urns Returns Returns fards st mpts	0 0 Includin	0	0 1 1 0 ffs)	Rec. 0 0 8ENGA 3 3 1 1 1-1 3 3 2-2-100 1-1-10	0 0 0 0 0 0 0 0 0 0 0 0 0 0 0 0 0 0 0	0 0 BRON 2-3- 1-1-1	Bnds 0 0 0 0 0 0 0 0 0 0 0 0 0 0 0 0 0 0 0
V. Burfict (C S. Williams (C TOTAL FIRST DOV By Rushing By Peasing By Penatty THIRD DOWN EFF FOURTH DOWN EFF FOURTH DOWN EFF TOTAL NET YARDS Total Offensive F Average gain pei Total Rushing PI Average gain pei Tackles for a los NET YARDS PASS Times thrown - Gross yards pas PASS ATTEMPTS-	1 0 0 0 2 0 2 0 VNS VNS VNS VNS VNS VNS VNS VNS VNS VNS	1 1 0 2 Y CY nc. times ive play ber and y ber and y best attem ETIONS- ic.# throws- To S- the Zone-To	0 0 0 0 0 0 0 0 0 0 0 0 0 0 0 0 0 0 0	0 0 0 0 0 0 0 0 0 0 0 0 0 0 0 0 0 0 0	0 0 1 0 1 7- sing)	0 0 0 0 0 0 0 0 0 0 0 0 0 0 0 0 0 0 0	) 0 0 0 0 0 0 0 0 0 0 0 0 0 0 0 0 0 0 0	0 0 0 0 0 0 0 0 0 0 0 0 0 0 0 0 0 0 0	FUMBLES C. Anderson A. Talib TOTAL STATISTICS FGS - PATS Had Net Punting Ave TOTAL RETURN No. and Yard No. an	1 0 1 Blocked rage I YARDAG S Punt Rei s Kickoff F is Intercep mber and Lo ber and Lo ber and Lo Made-Atter Attempts Made-Atter S-Attempts Made-Atter S-FICIENCY	t Rec. 1 0 1 0 E (Not urns Returns Returns fards st mpts	0 0 Includin	0	0 1 1 0 ffs)	Rec. 0 0 8ENGA 3 3 1 1 1-1 3 3 2-2-100 1-1-10	0 0 0 0 0 0 0 0 0 0 0 0 0 0 0 0 0 0 0	0 0 BRON 2-3- 1-1-1	Bnds 0 0 0 0 0 0 0 0 0 0 0 0 0 0 0 0 0 0 0

					B	RONO	COS E	DEFEN	ISIVE STATI	STICS							
							(	Press B	ox Totals)								
PLAYER	UT	Α	TT	S-YDS	I-YDS	PD	FF	FR	PLAYER	UT	Α	TT	S-YDS	I-YDS	PD	FF	FR
D. Peko Sr.	5	1	6	0-0	0-0	0	0	0	V. Miller	2	0	2	0-0	0-0	1	0	0
D. Wolfe	5	0	5	1-5	0-0	0	0	0	A. Gotsis	1	1	2	0-0	0-0	2	0	0
J. Simmons	5	0	5	0-0	0-0	0	0	0	S. Barrett	1	0	1	0-0	0-0	0	0	0
T. Davis	3	2	5	0-0	0-0	0	0	0	S. Harris	1	0	1	0-0	0-0	0	0	0
A. Talib	4	0	4	0-0	0-0	1	1	0	D. Stewart	1	0	1	0-0	0-0	0	0	0
B. Marshall	3	0	3	0-0	0-0	0	0	0	C. Harris Jr.	1	0	1	0-0	0-0	0	0	0
W. Parks	1	2	3	0-0	0-0	0	0	0	B. Roby	0	1	1	0-0	0-0	1	0	0
S. Ray	2	0	2	1-8	0-0	0	0	0	TEAM TOTALS	35	7	42	2-13	0-0	5	1	0

## Regular Season Game #11 National Football League Game Summary

NFL Copyright © 2017 by The National Football League. All rights reserved. This summary and play-by-play is for the express purpose of assisting media in their coverage of the game; any other use of this material is prohibited without the written permission of the National Football League. Updated: 11/20/2017

Broncos 3 4:54 B.McManus 45 yd. Field Goal (7-17, 2:14)	25 PN	M MS1
Game Weather: Mostly Cloudy         Temp: 60° F (15.6° C) Humidity: 10%, Wind: F           Played Outdoor on Turf. Grass         Officials           Officials         Officials           Referee: Wolstad, Craig (4)         Umpire: Anderson, Barry (20)         Down Judge: Hittner, Mark (26)           Back Judge: Uper, Lee (27)         Replay Official: Nemmers, Larry (0)         Denver Broncos           Offense         Defense         Denver Broncos           Offense         Defense         Denver Broncos           VM< 18 A Green         LDE         90 C. Dunlap         TE         66 A Traylor         DE         95 D. Wolfe           C Go Scholing         DT         70 C. Glaucehi         NT         90 A. Biflings         WR         88 D. Thomas         NT         94 D. Peko           C G Sc Scholing         DT         70 C. Glaucehi         NT         95 D. Willier         73 A. Barbre         ILB 54 B. Marshi           R G 65 Thopkins         SLB 59 N. Wigli         C 61 R. Booline         RDE 20 D. Kirkpatrick.         TE 65 V. Green         LCB 21 A. Tails           W R 80 J. Malone         LDB 27 D. Kirkpatrick.         TE 65 V. Green         LCB 23 A. Janovich         FS 26 D. Stevari           W R 10 J. Malone         LS S H. Mither, G 20 D. Core, S 20 D. Core, S 20 D. Core, S 20 D. Stevarise, LB 31 J. Simmon		
Refere:       Wroklad, Craig (4)       Limpire:       Anderson, Barry (20)       Down Judge:       Hittner, Mark (28)         Line Judge:       Mage, Julian (10)       Field Judge:       Side Judge:       Lamberth, Jeff (21)         Back Judge:       Der, Lee (27)       Replay Official:       Normers, Lary (0)       Side Judge:       Lamberth, Jeff (21)         Image: Conclinant Bangals       Dernver Broncos       Defense       Offense       Defense       Defense         Offense       Defense       Offense       Defense       Offense       Defense       Defense         C 6 A Green       RDE 90       M Johnson       LG       76       M Garcia       SLB       55       Ray         C 6 6 T-Hopkins       SLB 50       NVgil       C       61       M Paradis       WLB       54       MR 80       J Alabrone       LLB       54       SK		•
Line Judge: Mapp, Julian (10)       Field Judge: Zimmer, Steve (33)       Side Judge: Lamberth, Jeff (21)         Back Judge: Dyer, Lee (27)       Raplay Official: Nemmers, Larry (0)       Side Judge: Lamberth, Jeff (21)         Cincinnati Bengals       Defense       Offense       Defense         Offense       Offense       Offense       Defense       Defense         VR 18 A Green       LDE 96 C.Dunlap       TE 86 A.Traylor       DE 95 D.Wolfe       De 95 D.Wolfe         L G 65 C.Beling       D 7 9 G.Atkins       LT 70 C.Ogbuehi       NT 99 A.Billings       WR 88 D. Ibromas       NT 94 D.Peko         C 61 R.Bodine       RDE 95 N.Vijil       C 61 M.Baradis       WLB 55 V.Burfict       RT 73 A.Barbre       LIB 51 T.Davis         RT 71 A.Smith       MLB 55 V.Burfict       RT 73 A.Barbre       LIB 51 T.Davis       VWB 80 J.Maione       LCB 27 D.Khapatrick       TE 85 V.Green       LCB 21 A.Tails       Stobstitutions         WR 10 Likelei       RCG 21 D.Dennard       RB 22 C.Andersoon       RCB 25 C.Harris       CB 17 B.Osweiler       ST 31 J.Simmon         B 28 J.Mikon       FS 43 G.Iloka       FB 32 Z.Janovich       FS 20 D.Steward       Stabstitutions       Stabstitutions         K 48 Bulkek, P 10 K.Muber, WR 12 A.Erickson, MB 16 C.Gree, CB 20       K.8 B.McManus, P 9 R.Dixon, WR 10 E.Sandees, WR 14 C.Latimaer, RC 82 B.Hill, HB 25 G.Bernar		
Cincinnati Bengals         Derver Broncos           Offense         Offense         Offense         Defense           WR         18 AGreen         LDE         96 C.Dunlap         TE         86 A.Traylor         DE         95 D.Wolfe           LT         70 C.Ogbuehl         MT         94 A.Billings         WR         88 D.Thomas         NT         94 D.Peko           C         61 R.Bodine         RDE         90 M.Johnson         LG         76 M.Garcia         SLB         59 V.Wigil           C         61 R.Bodine         RDE         97 O.Mikins         LT         72 G.Bolies         CB         29 R.Oby           RG         66 T.Hopkins         SLB         59 N.Vigil         C         61 M.Paradis         WLB         58 V.Miller           RT         73 A.Smith         MLB         55 V.Burfict         RT         73 A.Barbre         LLB         51 T.Davis           WR         10 J.Malone         LCB         27 D.Kirkpatrick         TE         85 V.Green         LCB         21 A.Tails           WR         11 B.LaFell         RCB         21 D.Dennard         RB         22 A.Janovich         FS         26 D.Steward           Lawoon, Cod J.Tohnson, T3 Z.Bod S.SWUBION         A         B.Bernar	l	
Offense         Defense         Offense         Defense         DEfense <t< td=""><td></td><td></td></t<>		
Offense         Defense         Offense         Defense         DEfense <t< td=""><td></td><td></td></t<>		
LT       70       C. Ogbuehi       NT       99       A.Billings       WR       88       D. Thomas       NT       94       D.Peko         LG       65       C. Boling       DT       97       G. Atkins       LT       72       G. Bolies       CB       29       B.Roky         RG       66       T.Hopkins       S.LB       59       N.Vigil       C       61       M.Paradis       WLB       58       V.B.       58       S9       V.B.       58       S.S.       S.S. <t< td=""><td></td><td></td></t<>		
LG       65       C.Bolling       DT       97       G.Atkins       LT       72       G.Bolles       CB       29       B.Roby         C       61       R.Bodine       RDE       90       M.Johnson       LG       76       M.Garcia       SLB       56       S.Rag         RG       66       F.Hopkins       SLB       59       N/ligit       C       61       M.Paradis       WLB       58       V.Miller         RT       71       A.Smith       MLB       57       V.Rey       RG       65       R.Larry       ILB       54       B.Marshal         WR       80       J.Malone       LCB       27       D.KrApatrick       TE       85       V.Green       LCB       21       Talk         WR       11       B.LaFell       RCB       21       D.Dennard       RB       22       C.Anderson       RCB       25       C.Harris         WR       11       B.LaFell       RCB       21       D.Dennard       RB       22       C.Anderson       RCB       25       C.Harris         WR       14       D.Blook       RS       S.S.WIIIIams       DB       B.Solok       S.Dosocr, CB       S.Dosocr, CB		
C         61         R.Bound         R.B         90         M.Johnson         L.G         76         M.Garcia         S.L.B         56         S.R.ay           RT         71         A.Smith         MLB         57         V.Rey         RG         65         R.Lary         ILB         54         B.Marshal           RT         71         A.Smith         MLB         57         V.Rey         RG         65         R.Lary         ILB         54         B.Marshal           WR         80         J.Malone         LCB         27         D.Kirkpatrick         TE         85         V.Green         LCB         21         A.Barbre         ILB         51         T.Davis           WR         10         J.Malone         LCB         21         D.Dennard         RB         22         C.Anderson         RCB         25         C.Haris           QB         14         A.Datlon         FS         35         G. Biokins         SU         Substitutions         SU         Substitutions		
RG         66         T.Hopkins         SLB         59         N. Vigil         C         61         M.Paradis         WLB         58         V.Mier           RT         71         A.Smith         MLB         57         V.Rey         RG         65         R.Leary         ILB         54         B.Maradis           TE         81         T.Kroft         WLB         55         V.Buritci         RT         73         A.Barbre         ILB         51         T.Davis           WR         80         J.Mikon         LCB         27         D.Kirkpatrick         TE         85         V.Green         LCB         21         A.Talib           WR         11         B.Lafell         RCB         22         C.Anderson         RCB         22         C.Anderson         RCB         22         C.Anderson         RCB         22         C.Anderson         RCB         31         J.Simmon           HB         28         J.Mikon         FS         43         G.B         A.Banovich         FS         20         C.Anderson         B.S         24         W.Parks, ILB         A.Janovich         C6         C.Anderson         B.S         21         A.Banovich         C6         C		
RT       71       A.Smith       MLB       57       V.Rey       RG       65       R.Leary       ILB       54       B.Marshal         TE       81       T.Kroft       WUB       55       V.Burfict       TT       33       A.Barbre       ILB       51       T.Davis         WR       80       J.Maione       LCB       27       D.Kirkpatrick       TE       85       V.Green       LCB       21       A.Talib         WR       10       B.Lafell       RCB       21       D.Dennard       RB       22       C.Anderson       RCB       25       C.Harris         QB       14       A.Daton       SS       36       S.Williams       QB       17       B.Osweiler       SS       31       J.Simmon         K 4. R.Bullock, P       10       K.Huber, WR 12       A.Erickson, WR 16       C.Core, CB 20       K.8       B.McManus, P       9       D.Dooker, S 20       J.Sanders, RB 43       J.Garcer, RB 23       D.Booker, S 20       J.Sanders, RB 43       J.Garcer, RB 23       D.Booker, CB 27       B.Langley, RB 24       J.Sanders, RB 43       J.Garcer, RB 23       D.Mooker, S 20       J.Sanders, RB 43       J.McManus       S.Barrett, ILB 50       J.Maves, RB 43       J.Maves, RB 43       J.Maves,		
TE       81       T.Kroft       WLB       55       V.Burfict       RT       73       A.Barbre       ILB       51       T.Davis         WR       80       J.Malone       LCB       27       D.Kirkpatrick       TE       85       V.Green       LCB       21       A.Talib         WR       11       B.LaFell       RCB       21       D.Dennard       RB       22       C.Anderson       RCB       25       C.Harris         QB       14       A.Daiton       RS       36       S.Williams       QB       17       B.Osweller       RS       31       J.Simmon         HB       28       J.Mikon       FS       43       G.Iloka       FB       32       A.Janovich       FS       26       D.Stewart         Clavson, C6       O. Larter, RB       23       B.Hill, HB 25       G.Bernard, CB 20       J.Simmon       S.Bernard, CB 20       J.Karest       B.Fowler, S 20       J.Carter, RB 23       D.Booker, CB 27       B.Langley, RB 23       J.Janovich       FS       24       J.Janovich       FS       34       J.Darcia       Willams, LS 42       C.Kreiter, LB 43       J.Garcia-Williams, LS 42       C.Kreiter, LB 43       J.Garcia-Williams, LS 42       C.Kreiter, LB 43       J.Garcia-Wi		
WR       80 J.Malone       LCB       27 D.Kirkpatrick       TE       85 V.Green       LCB       21 A.Talib         WR       11 B.LaFell       RCB       21 D.Dennard       RB       22 C.Anderson       RCB       25 C.Harris         QB       14 A.Daiton       SS       36 S.Williams       QB       17 B.Osweiler       SS       31 J.Simmon         K4       A.Bubton       FS       43 G.Iloka       FB       32 J.anovich       FS       26 D.Stewart         Classon       C6 D.Johnson, T.JS E.Winson, DE 75 J.Wills       FB       22 J.Canderson       RCB       22 C.Anderson       RCB       25 C.Harris         Classon       C6 D.Steward       Substitutions       Substitutions </td <td>11</td> <td></td>	11	
WR       11       B.LaFell       RCB       21       D.Denard       RB       22       C.Anderson       RCB       25       C.Harris         QB       14       A. Dalton       SS       36       S.Williams       QB       17       B.Osweiler       SS       31       J.Simmon         HB       28       J.Mixon       FS       43       G.Iloka       FB       32       A.Janovich       FS       26       D.Steward         Substitutions		
OB         14         A.Dalton         SS         36         S.Williams         OB         17         B.Osweiler         SS         31         J.Simmon           HB         28         J.Mixon         FS         43         G.Iloka         FB         32         A.Janovich         FS         26         D.Stewart           Substitutions		
Substitutions Su	IS	
K 4 R.Bullock, P 10 K.Huber, WR 12 A.Erickson, WR 16 C.Core, CB 20 K.Russell, RB 23 B.Hill, HB 25 G.Bernard, CB 26 J.Shaw, DB 40 B.Wilson, S 42 C.Fejedelem, LS 46 C.Harris, LB 50 J.Evans, LB 56 H.Nickerson, LB 58 C.Lawson, C 60 T.Johnson, DT 73 E.Winston, DE 75 J.Willis, H-B 82 C.Carter, RB 23 D.Booker, CB 27 B.Langley, RB 28 J. 34 W.Parks, ILB 41 J.Garcia-Williams, LS 42 C.Kreiter, LB 43 J.Jone S.Barrett, ILB 50 Z.Anderson, LB 53 D.Mount, G/C 60 C.McGovern, WR 83 T.Boyd, TE 87 C.Uzomah, H-B 89 R.Hewitt, DE 94 C.Smith, DT 98 R.Glasgow Did Not Play OB 12 P.Lynch, T 71 D.Stephenson Not Active Not Active N	t	
K 4 R.Bullock, P 10 K.Huber, WR 12 A.Erickson, WR 16 C.Core, CB 20 K.Russell, RB 23 B.Hill, HB 25 G.Bernard, CB 26 J.Shaw, DB 40 B.Wilson, S 42 C.Fejedelem, LS 46 C.Harris, LB 50 J.Evans, LB 56 H.Nickerson, LB 58 C.Lawson, C 60 T.Johnson, T 73 E.Winston, DE 75 J.Willis, H-B 82 C.Carter, RB 23 D.Booker, CB 27 B.Langley, RB 28 J. 34 W.Parks, ILB 41 J.Garcia-Williams, LS 42 C.Kreiter, LB 43 J.Jone S.Barrett, ILB 50 Z.Anderson, LB 53 D.Mount, G/C 60 C.McGovern, WR 83 T.Boyd, TE 87 C.Uzomah, H-B 89 R.Hewitt, DE 94 C.Smith, DT 98 R.Glasgow Did Not Play Did Not Play Did Not Play MR 15 J.Ross, CB 22 W.Jackson, CB 24 A.Jones, LB 51 K.Minter, G 62 A.Redmond, G 63 C.Westerman, DT 68 J.Tupou Field Goals (made () & missed Field Goals (made () & missed B.McManus 61B (45) VISITOR: Cincinnati Bengals 67 0 7 0 HOME: Denver Broncos 7 0 3 7 0 HOME: Denver Broncos 1 0:4. Kroft 1 yd. pass from A.Dalton (kick failed, wi) (3-1, 1:17) Kroncos 1 0:41 C.Anderson 2 yd. pass from A.Dalton (Kick failed, wi) (3-1, 1:17) Kroncos 3 4:54 B.McManus 45 yd. Field Goal (7-17, 2:14)		
QB 5 A.McCarron       Not Active       Not Active       Not Active         WR 15 J.Ross, CB 22 W.Jackson, CB 24 A.Jones, LB 51 K.Minter, G 62       QB 13 T.Siemian, RB 33 D.Henderson, CB 37 L.Doss, DE 57 D.Wal         A.Redmond, G 63 C.Westerman, DT 68 J.Tupou       C.Kouandjio, TE 82 J.Heuerman, WR 84 I.McKenzie         Field Goals (made () & missed)         Field Goals (made () & missed)         Scouring Plays         VISITOR:         Cincinnati Bengals       6       7       0         MOME:       Denver Broncos       7       0       3       7       0         Scoring Plays         Field Qualtor (Extra Point) (Drive Info)       Visit         Scoring Plays         Gengals       1       7:06       7.Kroft 1 yd. pass from A.Dalton (kick failed, wl) (3-1, 1:17)       37       0         B.McManus kick) (14-75, 6:25)       3       4:55       4.54       8.McManus 45 yd. Field Goal (7-17, 2:14)       4.54	, T 68	3
QB 5 A.McCarron       Not Active       Not Active       Not Active         WR 15 J.Ross, CB 22 W.Jackson, CB 24 A.Jones, LB 51 K.Minter, G 62       QB 13 T.Siemian, RB 33 D.Henderson, CB 37 L.Doss, DE 57 D.Wal         A.Redmond, G 63 C.Westerman, DT 68 J.Tupou       C.Kouandjio, TE 82 J.Heuerman, WR 84 I.McKenzie         Field Goals (made () & missed)         Field Goals (made () & missed)         Scouring Plays         0       3       7       0         Scoring Plays         Field Soalt (num, Criter Point) (Drive Info)         Visit         1       7       0       3       7       0         Scoring Plays         Field Goalt (num, Criter Point) (Drive Info)       Visit         Visit         Scoring Plays         Field Goalt (7-17, 2:14)		
Not Active       Not Active         WR 15 J.Ross, CB 22 W.Jackson, CB 24 A.Jones, LB 51 K.Minter, G 62       OB 13 T.Siemian, RB 33 D.Henderson, CB 37 L.Doss, DE 57 D.Wal         A.Redmond, G 63 C.Westerman, DT 68 J.Tupou       Field Goals (made () & missed)         Field Goals (made () & missed)       B.McManus         6 1B (45)       1       2       3       4       OT         VISITOR:       Cincinnati Bengals       6       7       0       7       0         HOME:       Denver Broncos       7       0       3       7       0         Scoring Plays		
WR 15 J.Ross, CB 22 W.Jackson, CB 24 A.Jones, LB 51 K.Minter, G 62       QB 13 T.Siemian, RB 33 D.Henderson, CB 37 L.Doss, DE 57 D.Wal C.Kouandjio, TE 82 J.Heuerman, WR 84 I.McKenzie         Field Goals (made () & missed)		
Field Goals (made ( ) & missed)         B.McManus       61B (45)         B.McManus       1       2       3       4       OT         VISITOR:       Cincinnati Bengals       6       7       0       7       0         HOME:       Denver Broncos       7       0       3       7       0         Feam       Qtr       Time       Play Description (Extra Point) (Drive Info)       Visit         Sengals       1       7:06       T.Kroft 1 yd. pass from A.Dalton (kick failed, wl) (3-1, 1:17)       Visit         Broncos       1       0:41       C.Anderson 3 yd. run (B.McManus kick) (14-75, 6:25)       Sengals       2       12:55       A.Erickson 29 yd. pass from A.Dalton (R.Bullock kick) (7-75, 2:46)         Broncos       3       4:54       B.McManus 45 yd. Field Goal (7-17, 2:14)       3       4       5		
VISITOR:       Cincinnati Bengals       6       7       0       7       0         HOME:       Denver Broncos       7       0       3       7       0         Scoring Plays		
VISITOR:       Cincinnati Bengals       6       7       0       7       0         HOME:       Denver Broncos       7       0       3       7       0         Scoring Plays		
VISITOR:       Cincinnati Bengals       6       7       0       7       0         HOME:       Denver Broncos       7       0       3       7       0         Scoring Plays		Tota
HOME:       Denver Broncos       7       0       3       7       0         Scoring Plays		20
TeamQtrTimePlay Description (Extra Point) (Drive Info)VisitBengals17:06T.Kroft 1 yd. pass from A.Dalton (kick failed, wl) (3-1, 1:17)VisitBroncos10:41C.Anderson 3 yd. run (B.McManus kick) (14-75, 6:25)Sengals212:55A.Erickson 29 yd. pass from A.Dalton (R.Bullock kick) (7-75, 2:46)Broncos34:54B.McManus 45 yd. Field Goal (7-17, 2:14)Sengals212:55		17
Bengals       1       7:06       T.Kroft 1 yd. pass from A.Dalton (kick failed, wl) (3-1, 1:17)         Broncos       1       0:41       C.Anderson 3 yd. run (B.McManus kick) (14-75, 6:25)         Bengals       2       12:55       A.Erickson 29 yd. pass from A.Dalton (R.Bullock kick) (7-75, 2:46)         Broncos       3       4:54       B.McManus 45 yd. Field Goal (7-17, 2:14)		
Broncos         1         0:41         C.Anderson 3 yd. run (B.McManus kick) (14-75, 6:25)           bengals         2         12:55         A.Erickson 29 yd. pass from A.Dalton (R.Bullock kick) (7-75, 2:46)           Broncos         3         4:54         B.McManus 45 yd. Field Goal (7-17, 2:14)	tor	Hom
Image: Name         0:41         C.Anderson 3 yd. run (B.McManus kick) (14-75, 6:25)           Image: Name         2         12:55         A.Erickson 29 yd. pass from A.Dalton (R.Bullock kick) (7-75, 2:46)           Image: Name         3         4:54         B.McManus 45 yd. Field Goal (7-17, 2:14)	6	
Broncos 3 4:54 B.McManus 45 yd. Field Goal (7-17, 2:14)	6	
-	13	
engals 4 8:56 A.Green 18 yd. pass from A.Dalton (R.Bullock kick) (6-44, 3:17)	13	1
	20	1
	20 	1
aid Attendance: 75,707	i ime	ie: 3:0

# Final Individual Statistics

	Cinc	innat	i Ben	gals		Denver Broncos											
RUSHING			ATT	YDS	AVG	LG	TD	RUSH	ING				ATT	YDS	AVG	LG	TD
J.Mixon			20	49	2.5	8	0	D.Boo	ker				14	44	3.1	8	0
A.Dalton			3	4	1.3	6	0	C.And	erson				13	37	2.8	7	1
G.Bernard			3	-4	-1.3	4	0	B.Osw					4	24	6.0	12	0
								J.Char	les				3	7	2.3	3	0
Total			26	49	1.9	8	0	Total					34	112	3.3	12	1
PASSING	ATT	CMP	YDS	SK/YD	TD LO	G IN	RT	PASS	ING		ATT	CMP	YDS	SK/YD	TD L	GIN	RT
A.Dalton	25	15	154	2/13	3 29	90	117.3	B.Osw	eiler		42	23	254	3/25	1 2	21 1	70.9
Total	25	15	154	2/13	3 2	9 0	117.3	Total			42	23	254	3/25	1 2	21 1	70.9
PASS RECEIVING		TAR	REC	YDS	AVG	LG	TD	PASS	RECE	IVING		TAR	REC	YDS	AVG	LG	TD
A.Green		9	4	50	12.5	18	1	D. Tho	omas			9	5	64	12.8	17	1
B.LaFell		5	3	37	12.3	29	0	D.Boo	ker			6	5	54	10.8	21	0
A.Erickson		2	2	42	21.0	29	1	A.Tray	lor			5	4	36	9.0	13	0
T.Kroft		3	2	12	6.0	11	1	C.And				3	2	19	9.5	13	0
J.Mixon		2	2	0	0.0	1		E.Sano				8	2	15	7.5	10	0
G.Bernard		2	1	8	8.0	8		V.Gree				4	2	13	6.5	8	0
T.Boyd		1	1	5	5.0	5	0	C.Latir				3	1	21	21.0	21	0
								B.Fow				1	1	18	18.0	18	0
							_	J.Taylo	or			1	1	14	14.0	14	0
Total		24	15	154	10.3	29	3	Total				40	23	254	11.0	21	1
INTERCEPTIONS			NO	YDS	AVG	LG		INTER	RCEPT	TIONS			NO	YDS	AVG	LG	TD
D.Kirkpatrick Total			1 1	101 101	101.0 101.0	101 101	0 0	Total					0	0	0	0	0
PUNTING	NO	YDS	AVG	NET	ТВ	IN20		PUNT			NO	YDS	AVG	NET	TB	IN20	LG
K.Huber	7	318	45.4	35.6	1	2		R.Dixo	n		5	222	44.4	43.6	0	4	46
[BLOCKED] Total	1 8	0 318	39.8	0.0 35.6	0 1	0 2		Total			5	222	44.4	43.6	0	4	46
	0										5						
PUNT RETURNS		NO	YDS	AVG	FC	LG		PUNT		JRNS		NO	YDS	AVG	FC	LG	TD
A.Erickson		1	4	4.0	3	4		E.Sand				2	-2	-1.0	0	3	0
[DOWNED]		1	0	0.0	0	0	0	J.Taylo				1	15	15.0	2	15	0
								[DOW	-	1/1		1	0	0.0	0	0	0
Tatal		1	4	4.0	2		0	[TOUC	HBAC	KJ		1	0	0.0	0	0	0
Total		1	4	4.0	3	4		Total				3	13	4.3	2	15	0
KICKOFF RETURNS		NO	YDS	AVG	FC	LG				ETURNS		NO	YDS	AVG	FC	LG	TD
[TOUCHBACK]		4	0	0.0	0	0		[TOUC	CHBAC	K]		4	0	0.0	0	0	0
Total		0	0	0.0	0	0	0	Total				0	0	0.0	0	0	0
Cincinnati Be	engals																
FUMBLES				FUM	LOST	0	WN-REC	YDS	TD	FORCED	OPP	-REC	YDS	TD	OUT-I	BDS	
A.Erickson				1	0		1	0	0	0		0	0	0		0	
D.Kirkpatrick				1	0		1	0	0	0		0	0	0		0	
V.Burfict				0	0		0	0	0	1		0	0	0		0	
S.Williams				0	0		0	0	0	0		1	0	0		0	
Total				2	0		2	0	0	1		1	0	0		0	
Denver Bron FUMBLES	cos			FUM	LOST	0	WN-REC	YDS	TD	FORCED	OPP	-REC	YDS	TD	OUT-I	BDS	
C.Anderson				1	1		0	0	0	0		0	0	0		0	
A.Talib				0	0		0	0	0	1		0	0	0		0	
Total				1	1		0	0	0	1		0	0	0		0	

# **Final Team Statistics**

	Visitor	Home
	Bengals	Broncos
TOTAL FIRST DOWNS	12	20
By Rushing	1	5
By Passing	9	15
By Penalty	2	0
THIRD DOWN EFFICIENCY	7-15-47%	12-21-57%
FOURTH DOWN EFFICIENCY	0-0-0%	1-2-50%
TOTAL NET YARDS	190	341
Total Offensive Plays (inc. times thrown passing)	53	79
Average gain per offensive play	3.6	4.3
NET YARDS RUSHING	49	112
Total Rushing Plays	26	34
Average gain per rushing play	1.9	3.3
Tackles for a loss-number and yards	6-14	3-6
NET YARDS PASSING	141	229
Times thrown - yards lost attempting to pass	2-13	3-25
Gross yards passing	154	254
PASS ATTEMPTS-COMPLETIONS-HAD INTERCEPTED	25-15-0	42-23-1
Avg gain per pass play (inc.# thrown passing)	5.2	5.1
KICKOFFS Number-In End Zone-Touchbacks	4-4-4	4-4-4
PUNTS Number and Average	8-39.8	5-44.4
Had Blocked	1	0
FGs - PATs Had Blocked	0-0	1-0
Net Punting Average	35.6	43.6
TOTAL RETURN YARDAGE (Not Including Kickoffs)	105	13
No. and Yards Punt Returns	1-4	3-13
No. and Yards Kickoff Returns	0-0	0-0
No. and Yards Interception Returns	1-101	0-0
PENALTIES Number and Yards	3-14	5-50
FUMBLES Number and Lost	2-0	1-1
TOUCHDOWNS	3	2
Rushing	0	1
Passing	3	1
EXTRA POINTS Made-Attempts	2-3	2-2
Kicking Made-Attempts	2-3	2-2
FIELD GOALS Made-Attempts	0-0	1-2
RED ZONE EFFICIENCY	2-2-100%	2-3-67%
GOAL TO GO EFFICIENCY	1-1-100%	1-1-100%
SAFETIES	0	0
FINAL SCORE	20	17
	20	17

#### Cincinnati Bengals vs Denver Broncos 11/19/2017 at Sports Authority Field at Mile High

# Ball Possession And Drive Chart

Ci	ncinnati	Bengals	S										
#	Time Recd	Time Lost		How Ball Obtained	Drive Began	# Play	Yds Gain	Yds Pen	Net Yds	1st Down	Last Scrm	How Given Up	
1	12:34	11:11	1:23	Punt	CIN 30	3	4	0	4	0	CIN 34	Blocked Punt	
2	8:23	7:06	1:17	Interception	DEN 1	3	1	0	1	1	* DEN 1	Touchdown	
3	0:41	12:55	2:46	Kickoff	CIN 25	7	75	0	75	3	DEN 29	Touchdown	
4	10:33	8:50	1:43	Punt	CIN 18	3	0	0	0	0	CIN 18	Punt	
5	5:23	3:07	2:16	Punt	CIN 8	3	7	0	7	0	CIN 15	Punt	
6	1:10	0:37	0:33	Punt	CIN 12	4	8	0	8	1	CIN 20	Punt	
7	15:00	13:37	1:23	Kickoff	CIN 25	3	9	0	9	0	CIN 34	Punt	
8	8:43	7:08	1:35	Punt	CIN 1	4	7	-4	3	0	CIN 4	Punt	
9	4:54	0:25	4:29	Kickoff	CIN 25	7	23	0	23	2	CIN 48	Punt	
10	12:13	8:56	3:17	Fumble	DEN 44	6	44	0	44	2	* DEN 18	Touchdown	
11	5:05	1:52	3:13	Kickoff	CIN 25	8	14	20	34	3	DEN 41	Punt	
12	0:54	0:00	0:54	Downs	DEN 26	2	-2	0	-2	0	DEN 27	End of Game	
				(398) Aver	age CIN 33								
De	enver Br	oncos											
#	Time Recd	Time Lost		How Ball Obtained	Drive Began	# Play	Yds Gain	Yds Pen	Net Yds	1st Down	Last Scrm	How Given Up	
1	15:00	12:34	2:26	Kickoff	DEN 25	3	13	-10	3	0	DEN 28	Punt	
2	11:11	8:23	2:48	Blocked Punt	CIN 29	6	25	0	25	1	* CIN 4	Interception	
3	7:06	0:41	6:25	Kickoff	DEN 25	14	75	0	75	5	* CIN 3	Touchdown	
4	12:55	10:33	2:22	Kickoff	DEN 25	6	13	0	13	1	DEN 38	Punt	
5	8:50	5:23	3:27	Punt	DEN 29	6	17	0	17	1	DEN 46	Punt	
6	3:07	1:10	1:57	Punt	CIN 49	3	-8	0	-8	0	DEN 43	Punt	
7	0:37	0:00	0:37	Punt	DEN 23	5	25	10	35	3	CIN 42	Missed FG	
8	13:37	8:43	4:54	Punt	DEN 18	10	50	-10	40	2	CIN 42	Punt	
9	7:08	4:54	2:14	Punt	CIN 44	7	17	0	17	1	CIN 27	Field Goal	
10	0:25	12:13	3:12	Punt	DEN 10	7	33	0	33	2	DEN 41	Fumble	
11	8:56	5:05	3:51	Kickoff	DEN 25	10	75	0	75	4	* CIN 17	Touchdown	
12	1:52	0:54	0:58	Punt	DEN 20	4	6	0	6	0	DEN 26	Downs	
				(378) Aver	age DEN 32								
* ir	side opp	ponent's	s 20										
ime	of Poss	ession b	y Quar	ter				1st		2nd	3rd	4th OT	Total
/isit	or Cin	cinnati Be	engals					3:21		6:37	7:27	7:24	24:49
lom	e Der	nver Bron	ICOS					11:39		8:23	7:33	7:36	35:11
ick	off Drive	NoSta	art Avei	rage				Bengals:	4 - CII	N 25	Bron	icos: 4 - DEN 25	

#### Cincinnati Bengals vs Denver Broncos 11/19/2017 at Sports Authority Field at Mile High

## **Final Defensive Statistics**

Cincinnati Bengals			Re	egular	Defens	ive Pl	ays					S	pecial	Team	IS			Misc		
	TKL	AST	COMB	SK	/ YDS	TFL	Q	IN	PD	FF	FR	TKL	AST	FF	FR	BL	TKL	AST	FF	FR
V.Burfict	11	1	12	1	12	1	1	0	0	1	0	0	0	0	0	0	0	0	0	0
D.Dennard	8	0	8	0	0	0	0	0	1	0	0	0	0	0	0	0	0	0	0	0
N.Vigil	6	0	6	0	0	0	0	0	0	0	0	0	0	0	0	0	0	0	0	0
G.Iloka	3	3	6	0	0	0	0	0	1	0	0	0	0	0	0	0	0	0	0	0
J.Shaw	3	2	5	0	0	0	0	0	1	0	0	0	0	0	0	0	0	0	0	0
C.Dunlap	4	0	4	2	13	2	4	0	1	0	0	0	0	0	0	0	0	0	0	0
D.Kirkpatrick	4	0	4	0	0	0	0	1	3	0	1	0	0	0	0	0	0	0	0	0
S.Williams	3	1	4	0	0	0	0	0	0	0	1	0	0	0	0	0	0	0	0	0
M.Johnson	3	1	4	0	0	1	0	0	0	0	0	0	0	0	0	0	0	0	0	0
R.Glasgow	3	0	3	0	0	0	0	0	0	0	0	0	0	0	0	0	0	0	0	0
V.Rey	2	0	2	0	0	0	0	0	0	0	0	0	0	0	0	0	0	0	0	0
J.Evans	1	1	2	0	0	1	0	0	0	0	0	1	0	0	0	0	0	0	0	0
G.Atkins	1	0	1	0	0	0	2	0	0	0	0	0	0	0	0	0	0	0	0	0
C.Smith	1	0	1	0	0	0	1	0	0	0	0	0	0	0	0	0	0	0	0	0
A.Billings	0	1	1	0	0	0	1	0	0	0	0	0	0	0	0	0	0	0	0	0
J.Willis	0	0	0	0	0	0	1	0	0	0	0	0	0	0	0	0	0	0	0	0
C.Lawson	0	0	0	0	0	0	1	0	0	0	0	0	0	0	0	0	0	0	0	0
C.Fejedelem	0	0	0	0	0	0	0	0	0	0	0	2	0	0	0	0	0	0	0	0
B.Wilson	0	0	0	0	0	0	0	0	0	0	0	1	0	0	0	0	0	0	0	0
K.Russell	0	0	0	0	0	0	0	0	0	0	0	0	0	0	0	1	0	0	0	0
A.Erickson	0	0	0	0	0	0	0	0	0	0	0	0	0	0	0	0	0	0	0	1
Total	53	10	63	3	25	5	11	1	7	1	2	4	0	0	0	1	0	0	0	1

TKL = Tackle AST = Assist COMB = Combined QH=QB Hit IN = Interception PD = Pass Defense FF = Forced Fumble FR = Fumble Recovery

Denver Broncos			F	egular	Defensi	ive Pla	ays					S	pecial -	Team	IS			Misc		
	TKL	AST	COMB	SK	/ YDS	TFL	QH	IN	PD	FF	FR	TKL	AST	FF	FR	BL	TKL	AST	FF	FR
D.Peko	5	1	6	0	0	2	0	0	0	0	0	0	0	0	0	0	0	0	0	0
D.Wolfe	5	0	5	1	5	3	2	0	0	0	0	0	0	0	0	0	0	0	0	0
J.Simmons	5	0	5	0	0	0	0	0	0	0	0	0	0	0	0	0	0	0	0	0
T.Davis	3	2	5	0	0	0	0	0	0	0	0	0	0	0	0	0	0	0	0	0
A.Talib	4	0	4	0	0	0	0	0	1	1	0	0	0	0	0	0	0	0	0	0
B.Marshall	3	0	3	0	0	0	0	0	0	0	0	0	0	0	0	0	0	0	0	0
W.Parks	1	2	3	0	0	0	0	0	0	0	0	1	0	0	0	0	0	0	0	0
S.Ray	2	0	2	1	8	1	2	0	0	0	0	0	0	0	0	0	0	0	0	0
V.Miller	2	0	2	0	0	1	0	0	1	0	0	0	0	0	0	0	0	0	0	0
A.Gotsis	1	1	2	0	0	0	0	0	2	0	0	0	0	0	0	0	0	0	0	0
S.Barrett	1	0	1	0	0	1	0	0	0	0	0	0	0	0	0	1	0	0	0	0
S.Harris	1	0	1	0	0	0	0	0	0	0	0	0	0	0	0	0	0	0	0	0
D.Stewart	1	0	1	0	0	0	0	0	0	0	0	0	0	0	0	0	0	0	0	0
C.Harris	1	0	1	0	0	0	0	0	0	0	0	0	0	0	0	0	0	0	0	0
B.Roby	0	1	1	0	0	0	0	0	1	0	0	0	0	0	0	0	0	0	0	0
E.Sanders	0	0	0	0	0	0	0	0	0	0	0	0	0	0	0	0	2	0	0	0
Total	35	7	42	2	13	8	4	0	5	1	0	1	0	0	0	1	2	0	0	0

# First Half Summary

		DE	RIOD S	CODES						Jun		•	OF POS	CECC							
Bengals		PE		7 = 13				Be	engals			TIVIE	9:58	SESS	ION						
Broncos				0 = 7					oncos				20:02								
								S	Scorir	ng Play	/s ——										
Team	Qtr	Time	Play D	escript	ion (Exti	ra Point	) (D	rive	Info)	)									Visit	or F	lome
Bengals	1	7:06	T.Kroft	1 yd. p	ass from <i>i</i>	A.Dalton	(kick	c faile	ed, wl	) (3-1, 1	1:17)									6	0
Broncos	1	0:41	C.Ander	rson 3 y	/d. run (B	.McManu	ıs kic	k) (1	4-75,	6:25)										6	7
Bengals	2	12:55	A.Ericks	son 29 <u>-</u>	yd. pass fi	rom A.Da	alton	(R.B	ullock	kick) (	7-75, 2	:46)								13	7
													Cinci	nnati	Bengal	s			Denve	r Bron	cos
TOTAL FIRST																5					11
	wns Rushing	-	ng-by P	enalty											0 - 5 -					4 - 7	-
THIRD DOWN		CY													3-7-43%				6	6-12-5	
		~													9						160 42
NET YARDS	fensive Play	s													2						42 81
NET YARDS															7						79
	ards Passin	a													7						97
	nrown-yards	-	empting	i to pas	s										1-					2	-18
Pass Attempt	-													1	3 - 8 -					19 - 9	
Punts-Numbe	-			•											4 - 3	6				4 - 4	5.3
Penalties-Nu	mber and Y	′ards													2 - 1	0				2 -	20
Fumbles-Nur		ost													1 -	0				0	- 0
Red Zone Eff	iciency													1	-1-100%					1-2-5	
Average Driv	e Start														CIN 3	2				DEN	36
		Cir	ncinnat	i Beng	als									De	nver B	roncos	5				
RUSHING				ATT	YDS	AVG	L	.G	TD	RUS	HING					ATT	YDS	A	VG	LG	TD
J.Mixon				8	26	3.3		6	0	C.An	derson					10	36		3.6	7	1
G.Bernard				1	-5	-5.0		-5	0	D.Bo	oker					8	25		3.1	8	0
										B.Os	weiler					3	20		6.7	12	0
Total				9	21	2.3		6	0	Total						21	81		3.9	12	1
PASSING		ATT	CMP	YDS	SK/YD	TD L	G II	N	RT	PAS	SING		A	TT	CMP	YDS	SK/YE	) ΤΙ	D LG	5 IN	RT
A.Dalton		13	8	79	1/5	22	9	0 1	18.3	B.Os	weiler			19	9	97	2/18	3	0 21	1	40.9
Total		13	8	79	1/5	2 2	9	0 1	18.3	Total				19	9	97	2/18	3	0 21	1	40.9
PASS RECEI	IVING																				
			TAR	REC	YDS	AVG	L	.G	TD	PAS	S RECI	EIVING			TAR	REC	YDS	A	VG	LG	TD
B.LaFell			1AR 2	REC 2	YDS 31	AVG 15.5		.G 29	TD 0	PAS A.Tra		EIVING			TAR 3	REC 2	YDS 19		VG 9.5	LG 11	TD 0
B.LaFell J.Mixon										A.Tra		EIVING									0
			2	2	31	15.5	2	29	0	A.Tra C.An	aylor	EIVING			3	2	19		9.5	11	0 0
J.Mixon A.Erickson A.Green			2 2	2 2	31 0	15.5 0.0	2	29 1	0 0	A.Tra C.An E.Sar C.Lat	aylor derson nders timer	EIVING			3 2	2 2	19 19		9.5 9.5	11 13	0 0
J.Mixon A.Erickson A.Green T.Boyd			2 2 1 4 1	2 2 1 1 1	31 0 29 13 5	15.5 0.0 29.0 13.0 5.0	2	29 1 29 13 5	0 0 1 0 0	A.Tra C.An E.Sar C.Lat B.Fo	aylor derson nders timer wler	EIVING			3 2 3 2 1	2 2 2 1	19 19 15 21 18	2	9.5 9.5 7.5 21.0 8.0	11 13 10 21 18	0 0 0 0 0
J.Mixon A.Erickson A.Green T.Boyd T.Kroft			2 2 1 4 1	2 2 1 1 1 1	31 0 29 13 5 1	15.5 0.0 29.0 13.0 5.0 1.0	2	29 1 29 13 5 1	0 0 1 0 0 1	A.Tra C.An E.Sar C.Lat B.Fov D.Bo	aylor derson nders timer wler oker	EIVING			3 2 3 2 1 2	2 2 1 1 1	19 19 15 21 18 5	2	9.5 9.5 7.5 1.0 8.0 5.0	11 13 10 21 18 5	0 0 0 0 0 0
J.Mixon A.Erickson A.Green T.Boyd			2 2 1 4 1	2 2 1 1 1	31 0 29 13 5	15.5 0.0 29.0 13.0 5.0	2	29 1 29 13 5	0 0 1 0 0	A.Tra C.An E.Sar C.Lat B.Fov D.Bo D. Th	aylor derson nders timer wler oker nomas	EIVING			3 2 3 2 1 2 3	2 2 1 1 1 0	19 19 15 21 18 5 0	2	9.5 9.5 7.5 21.0 8.0 5.0 0.0	11 13 10 21 18 5 0	0 0 0 0 0 0 0
J.Mixon A.Erickson A.Green T.Boyd T.Kroft			2 2 1 4 1	2 2 1 1 1 1	31 0 29 13 5 1	15.5 0.0 29.0 13.0 5.0 1.0	2	29 1 29 13 5 1	0 0 1 0 0 1	A.Tra C.An E.Sar C.Lat B.Fov D.Bo	aylor derson nders timer wler oker nomas een	EIVING			3 2 3 2 1 2	2 2 1 1 1	19 19 15 21 18 5	2	9.5 9.5 7.5 1.0 8.0 5.0	11 13 10 21 18 5	0 0 0 0 0 0 0 0
J.Mixon A.Erickson A.Green T.Boyd T.Kroft G.Bernard	engals		2 2 1 4 1 1	2 2 1 1 1 1 1 0	31 0 29 13 5 1 0 79	15.5 0.0 29.0 13.0 5.0 1.0 0.0	2	29 1 29 13 5 1 0 29	0 0 1 0 1 0 1 0 2	A.Tra C.An E.Sar C.Lat B.Fo D.Bo D. Th V.Gre	aylor derson nders timer wler oker nomas een	EIVING		cial 1	3 2 3 2 1 2 3 2	2 2 1 1 1 0 0	19 19 15 21 18 5 0	2	9.5 9.5 7.5 21.0 8.0 5.0 0.0 0.0	11 13 10 21 18 5 0 0 21	0 0 0 0 0 0 0 0
J.Mixon A.Erickson A.Green T.Boyd T.Kroft G.Bernard Total	engals	ТК	2 2 1 4 1 1 1 12	2 2 1 1 1 1 1 0	31 0 29 13 5 1 0 79 Regu	15.5 0.0 29.0 13.0 5.0 1.0 0.0 9.9	2 2 2 2 2 2 2 2 2	29 1 29 13 5 1 0 29 29	0 0 1 0 1 0 2 2 ays	A.Tra C.An E.Sar C.Lat B.Fo D.Bo D. Th V.Gre	aylor derson nders timer wler oker nomas een	FR		cial 1 AST	3 2 3 2 1 2 3 2 18	2 2 1 1 1 0 0	19 19 15 21 18 5 0 0 97	2	9.5 9.5 7.5 21.0 8.0 5.0 0.0 0.0 0.0 0.8	11 13 10 21 18 5 0 0 21	0 0 0 0 0 0 0 0
J.Mixon A.Erickson A.Green T.Boyd T.Kroft G.Bernard Total	engals	ТК	2 2 1 4 1 1 1 12	2 2 1 1 1 1 0 8	31 0 29 13 5 1 0 79 Regu	15.5 0.0 29.0 13.0 5.0 1.0 0.0 9.9 Iar Defe	2 2 2 2 2 2 2 2 2	29 1 29 13 5 1 0 29 29	0 0 1 0 1 0 2 2 ays	A.Tra C.An E.Sar C.Lat B.Fov D.Bo D. Th V.Gre Total	aylor derson nders timer wler oker nomas een	FR	Spec	AST	3 2 3 2 1 2 3 2 18	2 2 1 1 1 0 0 9	19 19 15 21 18 5 0 0 97	2 1 1	9.5 9.5 7.5 21.0 8.0 5.0 0.0 0.0 0.8 Misc	11 13 10 21 18 5 0 21 21 5 FF	0 0 0 0 0 0 0 0 0
J.Mixon A.Erickson A.Green T.Boyd T.Kroft G.Bernard Total Cincinnati Be	engals	ТК	2 2 1 4 1 1 1 12	2 2 1 1 1 1 0 8 7	31 0 29 13 5 1 0 79 79 Regu	15.5 0.0 29.0 13.0 5.0 1.0 0.0 9.9 Iar Defe	2 2 ensiv	29 1 29 13 5 1 0 29 29 7FL	0 0 1 0 1 0 2 ays Q 1	A.Tra C.An E.Sar C.Lat B.Fov D.Bo D. Th V.Gre Total	aylor derson nders timer wler oker nomas een I	FR 0	Spec	AST	3 2 3 2 1 2 3 2 18 7 eams FF	2 2 1 1 0 9 FR	19 19 15 21 18 5 0 0 97 BL _ T	2 1 1 KL	9.5 9.5 7.5 21.0 8.0 5.0 0.0 0.0 0.0 0.8 Misc AST	11 13 10 21 18 5 0 21 21 5 FF 0 0	0 0 0 0 0 0 0 0 7 8
J.Mixon A.Erickson A.Green T.Boyd T.Kroft G.Bernard Total Cincinnati Bo V.Burfict	engals	ТК	2 2 1 4 1 1 1 12 5	2 2 1 1 1 1 0 8 7 7 0	31 0 29 13 5 1 0 79 79 Regu MB S 6	15.5 0.0 29.0 13.0 5.0 1.0 0.0 9.9 lar Defe K / YI 1	2 2 2 2 2 2 2 2 2 2 2 2 2 2 2 2 2 2 2	29 1 29 13 5 1 0 29 29 7 FFL 1	0 0 1 0 1 0 2 ays Q 1 0	A.Tra C.An E.Sar C.Lat B.Fov D.Bo D. Th V.Gre Total	aylor derson nders timer wler oker nomas een I D FF 0 0	FR 0 0	Spec TKL 0	AST	3 2 3 2 1 2 3 2 18 7 eams FF 0 0	2 2 1 1 1 0 9 FR 0	19 19 15 21 18 5 0 0 97 BL T 0	2 1 1 	9.5 9.5 7.5 21.0 8.0 5.0 0.0 0.0 0.0 0.8 Misc AST	11 13 10 21 18 5 0 0 21 21 5 FF 0 0 0 0 0	0 0 0 0 0 0 0 0 0 7 R 0
J.Mixon A.Erickson A.Green T.Boyd T.Kroft G.Bernard Total Cincinnati Be V.Burfict N.Vigil	-	ТК	2 2 1 4 1 1 1 12 3 5 5	2 2 1 1 1 1 0 8 T COM 1 0	31 0 29 13 5 1 0 79 79 Regu MB S 6 5	15.5 0.0 29.0 13.0 5.0 1.0 0.0 9.9 Iar Defe K / YI 1 0	2 2 2 2 2 2 2 2 2 2 2 2 2 2 2 2 2 2 2	29 1 29 13 5 1 0 29 29 29 re Pla 1 1 0	0 0 1 0 0 1 0 2 ays Q 1 0 0	A.Tra C.An E.Sar C.Lat B.Fov D.Bo D. Th V.Gre Total	aylor derson nders timer wler oker nomas een l D FF 0 0 0 0	FR 0   0   0	Spec TKL 0 0	AST	3 2 3 2 1 2 3 2 18 7 eams FF 0 0 0 0	2 2 1 1 0 0 9 FR 0 0	19 19 21 18 5 0 0 97 BL T 0   0	2 1 1 KL 0 0	9.5 9.5 7.5 21.0 8.0 5.0 0.0 0.0 0.0 0.8 Misc AST	11 13 10 21 18 5 0 0 21 2 5 FF 0 0 0 0 0 0 0	0 0 0 0 0 0 0 FR 0 0

#### Cincinnati Bengals vs Denver Broncos 11/19/2017 at Sports Authority Field at Mile High

# First Half Summary

Denver Broncos			R	egular	Defens	ive Pla	ays					S	pecial <sup>-</sup>	Team	าร			Misc		
	TKL	AST	COMB	SK	/ YDS	TFL (	QH	IN	PD	FF	FR	TKL	AST	FF	FR	BL	TKL	AST	FF	FR
D.Wolfe	3	0	3	1	5	2	1	0	0	0	0	0	0	0	0	0	0	0	0	0
W.Parks	1	2	3	0	0	0	0	0	0	0	0	1	0	0	0	0	0	0	0	0
D.Peko	2	0	2	0	0	1	0	0	0	0	0	0	0	0	0	0	0	0	0	0
J.Simmons	2	0	2	0	0	0	0	0	0	0	0	0	0	0	0	0	0	0	0	0
Total	8	2	10	1	5	3	1	0	0	0	0	1	0	0	0	0	0	0	0	0

# Play By Play First Quarter CIN wins the coin toss and elects to defer. DEN elects to Receive, and CIN elects to defend the kick goal.

11/19/2017

CIN wins the coin to	ss and elects to defer. DEN elects to Receive, and CIN elects to defend the kick goal.	
R.Bullock kicks 65	vards from CIN 35 to end zone, Touchback.	
Denver Broncos at	15:00	
1-10-DEN 25	(15:00) C.Anderson up the middle to DEN 28 for 3 yards (N.Vigil).	
	PENALTY on DEN-A.Barbre, Offensive Holding, 10 yards, enforced at DEN 25 - No Play.	
1-20-DEN 15	(14:41) (Shotgun) C.Anderson right tackle to DEN 22 for 7 yards (V.Burfict).	
2-13-DEN 22	(14:03) (Shotgun) B.Osweiler pass short left to E.Sanders to DEN 27 for 5 yards (D.Dennard).	
3-8-DEN 27	(13:22) (Shotgun) B.Osweiler scrambles up the middle to DEN 28 for 1 yard (G.Atkins).	
4-7-DEN 28	(12:47) R.Dixon punts 46 yards to CIN 26, Center-C.Kreiter. A.Erickson to CIN 30 for 4 yards (W.Parks).	
Cincinnati Bengals	at 12:34	
1-10-CIN 30	(12:34) J.Mixon left guard to CIN 35 for 5 yards (J.Simmons).	
2-5-CIN 35	(11:58) A.Dalton pass short left to J.Mixon to CIN 34 for -1 yards (D.Peko).	
3-6-CIN 34	(11:24) (No Huddle, Shotgun) A.Dalton pass incomplete short left.	
4-6-CIN 34	(11:17) K.Huber punt is BLOCKED by S.Barrett, Center-C.Harris, RECOVERED by DEN-W.Parks at CIN 29. W.Parks to CIN 29 for no gain (C.Fejedelem).	
Denver Broncos at		
1-10-CIN 29	(11:11) (Shotgun) B.Osweiler pass incomplete deep left to D. Thomas.	
2-10-CIN 29	(11:06) C.Anderson right tackle to CIN 23 for 6 yards (C.Smith, G.Iloka).	
3-4-CIN 23	(10:28) (Shotgun) B.Osweiler scrambles right tackle ran ob at CIN 11 for 12 yards (D.Kirkpatrick).	R1
<u>1-10-CIN 11</u>	(9:57) (Shotgun) D.Booker left tackle to CIN 11 for no gain (V.Burfict).	
2-10-CIN 11	(9:20) D.Booker up the middle to CIN 4 for 7 yards (V.Rey).	
3-3-CIN 4 Cincinnati Bengals	(8:41) (Shotgun) B.Osweiler pass short right intended for C.Latimer INTERCEPTED by D.Kirkpatrick [C.Dunlap] at CIN -2. D.Kirkpatrick to DEN 15 for 87 yards. FUMBLES, and recovers at DEN 1. D.Kirkpatrick to DEN 1 for no gain (E.Sanders). at 8:23	
1-1-DEN 1		
	(8:23) J.Mixon left tackle to DEN 1 for no gain (W.Parks; T.Davis). (7:50) J.Mixon left tackle to DEN 1 for no gain (W.Parks).	
2-1-DEN 1		DI
3-1-DEN 1	(7:11) A.Dalton pass short left to T.Kroft for 1 yard, TOUCHDOWN.	Pl
	R.Bullock extra point is No Good, Wide Left, Center-C.Harris, Holder-K.Huber.	7
D Dullaalt Irialta 65 y	CIN 6 DEN 0, 3 plays, 1 yards, 1:17 drive, 7:54 elapsed /ards from CIN 35 to end zone, Touchback.	
Denver Broncos at		
	(7:06) (Shotgun) C.Anderson left guard to DEN 30 for 5 yards (V.Burfict).	
1-10-DEN 25		
2-5-DEN 30	(6:29) (Shotgun) B.Osweiler pass incomplete short left to D.Booker [J.Willis].	D
3-5-DEN 30	(6:25) (Shotgun) B.Osweiler pass deep right to C.Latimer to CIN 49 for 21 yards (D.Kirkpatrick).	P2
<u>1-10-CIN 49</u>	(5:46) B.Osweiler pass short left to B.Fowler to CIN 31 for 18 yards (V.Rey).	P3
<u>1-10-CIN 31</u>	(5:17) (Shotgun) D.Booker up the middle to CIN 29 for 2 yards (R.Glasgow).	
2-8-CIN 29	(4:52) (Shotgun) B.Osweiler pass incomplete short right to D. Thomas.	
3-8-CIN 29	(4:47) (Shotgun) B.Osweiler scrambles left tackle to CIN 22 for 7 yards (S.Williams).	D
4-1-CIN 22	(4:08) C.Anderson right tackle to CIN 19 for 3 yards (N.Vigil).	R4
<u>1-10-CIN 19</u>	(3:23) (Shotgun) D.Booker up the middle to CIN 14 for 5 yards (N.Vigil).	
2-5-CIN 14	(2:47) (Shotgun) D.Booker left tackle to CIN 11 for 3 yards (G.Iloka; J.Shaw).	_
3-2-CIN 11	(2:01) D.Booker up the middle to CIN 8 for 3 yards (G.Iloka).	R5
<u>1-8-CIN 8</u>	(1:30) B.Osweiler pass incomplete short left [G.Atkins].	
2-8-CIN 8	(1:25) C.Anderson up the middle to CIN 3 for 5 yards (G.Iloka).	
3-3-CIN 3	(:45) (Shotgun) C.Anderson up the middle for 3 yards, TOUCHDOWN. The Replay Official reviewed the runner broke the plane ruling, and the play was Upheld. The ruling on the field stands. B.McManus extra point is GOOD, Center-C.Kreiter, Holder-R.Dixon.	Re
	CIN 6 DEN 7, 14 plays, 75 yards, 6:25 drive, 14:19 elapsed	٦

#### Cincinnati Bengals at 0:41, (1st play from scrimmage 0:40)

1-10-CIN 25	(:40) (Shotgun) J.Mixon right tackle to CIN 30 for 5 yards (S.Ray).
2-5-CIN 30	(:01) (Shotgun) J.Mixon right tackle to CIN 31 for 1 yard (A.Gotsis, T.Davis).

	Cin	cinnati Be	ngals v	vs Den	ver Bi	oncos	at Sports Au	thority Field at Mile High
END OF QUARTER		Time	F	irst D	owns		Effici	encies
	Score	Poss	R	Р	Х	Т	3 Down	4 Down
Cincinnati Bengals	6	3:21	0	1	0	1	1/2	0/0
Denver Broncos	7	11:39	4	2	0	6	4/7	1/1

Cincinnati Bengals vs Denver Broncos at Sports Authority Field at Mile High

	Cinclination bengais vs Denver Broncos at Sports Authority Field at Mile ringh	
Play By Play	Second Quarter	11/19/2017
Cincinnati Bengals	continued.	
3-4-CIN 31	(15:00) (Shotgun) A.Dalton pass short left to T.Boyd to CIN 36 for 5 yards (B.Roby; W.Parks).	P2
<u>1-10-CIN 36</u>	(14:18) (Shotgun) A.Dalton pass deep left to B.LaFell pushed ob at DEN 35 for 29 yards (J.Simmons).	P3
<u>1-10-DEN 35</u>	(13:51) (Shotgun) A.Dalton pass incomplete deep left to A.Green.	
2-10-DEN 35	(13:45) (Shotgun) J.Mixon left tackle to DEN 29 for 6 yards (S.Harris).	
3-4-DEN 29	(13:01) (Shotgun) A.Dalton pass deep left to A.Erickson for 29 yards, TOUCHDOWN.	P4
	R.Bullock extra point is GOOD, Center-C.Harris, Holder-K.Huber.	
	CIN 13 DEN 7, 7 plays, 75 yards, 2:46 drive, 2:05 elapsed	
	yards from CIN 35 to end zone, Touchback.	
Denver Broncos at		
1-10-DEN 25	(12:55) B.Osweiler pass incomplete short right to V.Green (G.Iloka) [C.Dunlap].	
2-10-DEN 25	(12:50) C.Anderson left tackle to DEN 27 for 2 yards (D.Dennard).	
3-8-DEN 27	(12:10) (Shotgun) B.Osweiler pass short right to E.Sanders to DEN 37 for 10 yards (D.Kirkpatrick).	P7
<u>1-10-DEN 37</u>	(11:30) (Shotgun) C.Anderson left end to DEN 38 for 1 yard (N.Vigil, M.Johnson).	
2-9-DEN 38	(10:51) (Shotgun) B.Osweiler pass incomplete short left to V.Green.	
3-9-DEN 38	(10:46) (Shotgun) B.Osweiler pass incomplete short right to D. Thomas.	
4-9-DEN 38	(10:42) R.Dixon punts 44 yards to CIN 18, Center-C.Kreiter, fair catch by A.Erickson.	
Cincinnati Bengals	s at 10:33	
1-10-CIN 18	(10:33) A.Dalton pass incomplete short left to A.Green (A.Gotsis).	
2-10-CIN 18	(10:29) J.Mixon right tackle to CIN 23 for 5 yards (D.Wolfe).	
3-5-CIN 23	(9:46) (Shotgun) A.Dalton sacked at CIN 18 for -5 yards (D.Wolfe).	
4-10-CIN 18	(9:04) K.Huber punts 58 yards to DEN 24, Center-C.Harris. J.Taylor to DEN 39 for 15 yards (B.Wilson).	
	PENALTY on DEN-J.Garcia-Williams, Illegal Block Above the Waist, 10 yards, enforced at DEN 39.	
Denver Broncos at	8:50	
1-10-DEN 29	(8:50) (Shotgun) B.Osweiler pass incomplete short left to A.Traylor (D.Dennard).	
2-10-DEN 29	(8:47) D.Booker right guard to DEN 37 for 8 yards (M.Johnson).	
3-2-DEN 37	(8:05) (Shotgun) B.Osweiler pass short right to D.Booker to DEN 42 for 5 yards (V.Burfict; S.Williams).	P8
<u>1-10-DEN 42</u>	(7:29) D.Booker left tackle to DEN 39 for -3 yards (M.Johnson).	
2-13-DEN 39	(6:46) (Shotgun) B.Osweiler sacked at DEN 33 for -6 yards (C.Dunlap).	
3-19-DEN 33	(6:09) (Shotgun) B.Osweiler pass short middle to C.Anderson to DEN 46 for 13 yards (V.Burfict).	
4-6-DEN 46	(5:32) R.Dixon punts 46 yards to CIN 8, Center-C.Kreiter, fair catch by A.Erickson.	
Cincinnati Bengals	s at 5:23	
1-10-CIN 8	(5:23) (Shotgun) J.Mixon up the middle to CIN 12 for 4 yards (V.Miller).	
2-6-CIN 12	(4:44) (Shotgun) A.Dalton pass short middle to B.LaFell to CIN 14 for 2 yards (D.Peko).	
3-4-CIN 14	(4:03) (Shotgun) A.Dalton pass short right to J.Mixon to CIN 15 for 1 yard (B.Marshall).	
4-3-CIN 15	(3:19) K.Huber punts 34 yards to CIN 49, Center-C.Harris, downed by CIN-C.Carter.	
Denver Broncos at	3:07	
1-10-CIN 49	(3:07) C.Anderson right tackle to CIN 44 for 5 yards (G.Iloka; J.Evans).	
2-5-CIN 44	(2:38) (Shotgun) C.Anderson left guard to CIN 45 for -1 yards (J.Shaw; A.Billings).	
Two-Minute Warni	ng	
3-6-CIN 45	(2:00) (Shotgun) B.Osweiler sacked at DEN 43 for -12 yards (V.Burfict).	
4-18-DEN 43	(1:20) R.Dixon punts 45 yards to CIN 12, Center-C.Kreiter, fair catch by A.Erickson.	
Cincinnati Bengals	s at 1:10	
1-10-CIN 12	(1:10) (Shotgun) A.Dalton pass short right to A.Green pushed ob at CIN 25 for 13 yards (A.Talib).	Р5
<u>1-10-CIN 25</u>	(1:04) (Shotgun) A.Dalton pass incomplete short left to A.Green (B.Roby).	
2-10-CIN 25	(:58) (Shotgun) A.Dalton pass incomplete short right to G.Bernard.	
3-10-CIN 25	(:54) (Shotgun) G.Bernard left end to CIN 20 for -5 yards (D.Wolfe).	
	Timeout #1 by DEN at 00:49.	
4-15-CIN 20	(:49) K.Huber punts 52 yards to DEN 28, Center-C.Harris. E.Sanders to DEN 23 for -5 yards (J.Evans).	
D D		

**Denver Broncos at 0:37** 

Cincinnati Bengals vs	Denver Broncos at	Sports Authority	Field at Mile High

	Cine	cinnati Ber	igals vs	s Denve	er Bron	cos at Sports A	uthority Field	at Mile High			
1-10-DEN 23	(:37) (Shotgun) B.Osweiler pa	iss short lef	t to A.T	Fraylor	to DEN	34 for 11 yards	(N.Vigil).		P9		
	Timeout #2 by DEN at 00:31.										
<u>1-10-DEN 34</u>	(:31) (Shotgun) B.Osweiler pa	iss incompl	ete sho	rt midd	le to E.S	Sanders.					
	PENALTY on CIN-C.Lawson,	Defensive	Offside,	, 5 yara	ls, enfor	ced at DEN 34	- No Play.				
1-5-DEN 39	(:26) (Shotgun) B.Osweiler pa	ss incompl	ete sho	rt right	to E.Sa	nders [C.Smith]					
2-5-DEN 39	(:20) (Shotgun) B.Osweiler pa	iss short lef	t to A.T	Fraylor	to DEN	47 for 8 yards	(N.Vigil).		P10		
	Timeout #3 by DEN at 00:14.										
<u>1-10-DEN 47</u>	(:14) (Shotgun) B.Osweiler pass short left to C.Latimer to 50 for 3 yards.										
	PENALTY on CIN-C.Lawson,	Neutral Za	one Infra	action,	5 yards	, enforced at DE	EN 47 - No Play				
1-5-CIN 48	(:10) (Shotgun) B.Osweiler pa	iss short lef	t to C.A	Anderso	on ran ol	b at CIN 42 for	6 yards.		P11		
	Timeout #1 by CIN at 00:05.										
<u>1-10-CIN 42</u>	(:05) B.McManus 61 yard fiel	d goal is B	LOCKE	ED (K.F	Russell)	, Center-C.Kreit	er, Holder-R.D	ixon.			
END OF QUARTE	R	Time	Fir	rst Dow	ns	Effic	ciencies				
	Score	Poss	R	Р	X I	3 Down	4 Down				
Cincinnati Bengals	13	6:37	0	4	0 4	2/5	0/0				
Denver Broncos	7	8:23	0	5	0 5	5 2/5	0/0				

### **Third Quarter**

CIN elects to Receive, and DEN elects to defend the South goal.

B.McManus kicks 65 yards from DEN 35 to end zone, Touchback.

#### Cincinnati Bengals at 15:00

Play By Play

4-1-CIN 34 (13:46) K.Huber punts 48 yards to DEN 18, Center-C.Harris, fair catch by J.Taylor.

#### Denver Broncos at 13:37

1-10-DEN 18	(13:37) B.Osweiler scrambles left end to DEN 22 for 4 yards (C.Dunlap).	
2-6-DEN 22	(13:01) C.Anderson right tackle to DEN 23 for 1 yard (V.Burfict).	
3-5-DEN 23	(12:28) (Shotgun) B.Osweiler pass short left to D.Booker pushed ob at DEN 44 for 21 yards (G.Iloka).	P12
<u>1-10-DEN 44</u>	(11:56) D.Booker up the middle to DEN 48 for 4 yards (R.Glasgow).	
2-6-DEN 48	(11:26) (No Huddle, Shotgun) D.Booker right guard to CIN 47 for 5 yards (J.Shaw).	
3-1-CIN 47	(10:59) J.Charles left end pushed ob at CIN 44 for 3 yards (D.Dennard).	R13
<u>1-10-CIN 44</u>	(10:35) (No Huddle) J.Charles left tackle to CIN 43 for 1 yard (J.Shaw).	
	PENALTY on DEN-A.Barbre, Offensive Holding, 10 yards, enforced at CIN 43.	
1-19-DEN 47	(10:16) (Shotgun) B.Osweiler pass short left to V.Green to CIN 45 for 8 yards (N.Vigil).	
2-11-CIN 45	(9:41) (No Huddle, Shotgun) J.Charles right tackle to CIN 42 for 3 yards (C.Dunlap).	
3-8-CIN 42	(8:58) (Shotgun) B.Osweiler pass incomplete short middle to E.Sanders (D.Kirkpatrick) [C.Lawson].	
4-8-CIN 42	(8:54) R.Dixon punts 41 yards to CIN 1, Center-C.Kreiter, downed by DEN-B.Fowler.	
Cincinnati Bengals	s at 8:43	
1-10-CIN 1	(8:43) J.Mixon left guard to CIN 5 for 4 yards (T.Davis).	
2-6-CIN 5	(7:58) (Shotgun) J.Mixon up the middle to CIN 8 for 3 yards (T.Davis).	
	PENALTY on CIN-C.Boling, Offensive Holding, 4 yards, enforced at CIN 8.	
2-7-CIN 4	(7:27) (Shotgun) A.Dalton pass incomplete short middle to B.LaFell (V.Miller).	
3-7-CIN 4	(7:25) (Shotgun) A.Dalton pass incomplete deep right to A.Green [D.Wolfe].	
4-7-CIN 4	(7:19) K.Huber punts 43 yards to CIN 47, Center-C.Harris. E.Sanders to CIN 44 for 3 yards (C.Fejedelem).	
Denver Broncos at	7:08	
1-10-CIN 44	(7:08) B.Osweiler pass incomplete deep right [A.Billings].	
2-10-CIN 44	(7:00) (Shotgun) D.Booker left guard to CIN 41 for 3 yards (V.Burfict).	
3-7-CIN 41	(6:19) (Shotgun) B.Osweiler pass short left to D. Thomas to CIN 32 for 9 yards (D.Dennard).	P14
<u>1-10-CIN 32</u>	(5:38) (Shotgun) D.Booker left tackle to CIN 27 for 5 yards (S.Williams).	
2-5-CIN 27	(5:07) (No Huddle, Shotgun) B.Osweiler pass incomplete short left to E.Sanders.	
3-5-CIN 27	(5:03) (Shotgun) B.Osweiler pass incomplete short right to C.Latimer (C.Dunlap).	
4-5-CIN 27	(4:58) B.McManus 45 yard field goal is GOOD, Center-C.Kreiter, Holder-R.Dixon.	

(4:58) B.McManus 45 yard field goal is GOOD, Center-C.Kreiter, Holder-R.Dixon.

CIN 13 DEN 10, 7 plays, 17 yards, 2:14 drive, 10:06 elapsed										
B.McManus kicks 65 yards from DEN 35 to end zone, Touchback.										
Cincinnati Bengals	s at 4:54									
1-10-CIN 25	(4:54) A.Dalton pass short right to A.Green to CIN 41 for 16 yards (J.Simmons) [S.Ray].		P6							
<u>1-10-CIN 41</u>	(4:13) (Shotgun) G.Bernard right tackle to CIN 38 for -3 yards (S.Barrett).									
2-13-CIN 38	(3:31) (Shotgun) A.Dalton pass short middle to G.Bernard to CIN 46 for 8 yards (B.Marshall).									
3-5-CIN 46	(2:44) (Shotgun) A.Dalton pass short right to B.LaFell to DEN 48 for 6 yards (A.Talib).		P7							
<u>1-10-DEN 48</u>	(2:06) (Shotgun) A.Dalton pass incomplete short middle to T.Kroft.									
2-10-DEN 48	(2:01) (Shotgun) G.Bernard right guard to DEN 44 for 4 yards (B.Marshall).									
3-6-DEN 44	(1:15) (Shotgun) A.Dalton sacked at CIN 48 for -8 yards (S.Ray).									
4-14-CIN 48	(:34) K.Huber punts 42 yards to DEN 10, Center-C.Harris, fair catch by J.Taylor.									

#### **Denver Broncos at 0:25**

1-10-DEN 10 (:25) C.Anderson up the middle to DEN 8 for -2 yards (J.Evans).

	Cincinnati Bengals vs Denver Broncos at Sports Authority Field at Mile High										
END OF QUARTER		Time	F	irst D	owns		Efficiencies				
	Score	Poss	R	Р	Х	Т	3 Down	4 Down			
Cincinnati Bengals	13	7:27	0	2	0	2	1/4	0/0			
Denver Broncos	10	7:33	1	2	0	3	3/5	0/0			

Cincinnati Bengals vs Denver Broncos at Sports Authority Field at Mile High

	Cincinnati Bengals vs Denver Broncos at Sports Authority Field at Mile High	
Play By Play	Fourth Quarter	11/19/2017
Denver Broncos cont	tinued.	
2-12-DEN 8	(15:00) (Shotgun) B.Osweiler pass incomplete short right to C.Anderson.	
3-12-DEN 8	(14:53) (Shotgun) B.Osweiler pass short middle to A.Traylor to DEN 21 for 13 yards (V.Burfict).	P15
<u>1-10-DEN 21</u>	(14:16) (Shotgun) B.Osweiler pass short right to A.Traylor to DEN 25 for 4 yards (J.Shaw).	
2-6-DEN 25	(13:36) (No Huddle, Shotgun) B.Osweiler pass short left to J.Taylor to DEN 39 for 14 yards (D.Dennard).	P16
<u>1-10-DEN 39</u>	(12:55) (No Huddle) D.Booker right guard to DEN 41 for 2 yards (M.Johnson).	
2-8-DEN 41 Cincinnati Bengals	(12:21) (No Huddle, Shotgun) C.Anderson up the middle to DEN 43 for 2 yards (V.Burfict). FUMBLES (V.Burfict), RECOVERED by CIN- S.Williams at DEN 44. S.Williams to DEN 44 for no gain (E.Sanders).	
1-10-DEN 44		
	(12:13) J.Mixon left guard to DEN 42 for 2 yards (D.Wolfe).	
2-8-DEN 42	(11:32) (Shotgun) A.Dalton pass short right to A.Green to DEN 39 for 3 yards (C.Harris).	٥d
3-5-DEN 39 <u>1-10-DEN 26</u>	<ul> <li>(10:48) (Shotgun) A.Dalton pass short right to A.Erickson to DEN 26 for 13 yards (A.Talib). FUMBLES (A.Talib), and recovers at DEN 26.</li> <li>A.Erickson to DEN 26 for no gain (A.Talib).</li> <li>(10:06) (Shotgun) J.Mixon left end to DEN 23 for 3 yards (J.Simmons). DEN-S.Ray was injured during the play. His return is Probable.</li> </ul>	P8
2-7-DEN 23	(9:43) J.Mixon left end pushed ob at DEN 18 for 5 yards (J.Simmons).	
	Timeout #1 by CIN at 09:02.	
3-2-DEN 18	(9:02) (Shotgun) A.Dalton pass deep left to A.Green for 18 yards, TOUCHDOWN.	P9
	R.Bullock extra point is GOOD, Center-C.Harris, Holder-K.Huber.	
	CIN 20 DEN 10, 6 plays, 44 yards, 3:17 drive, 6:04 elapsed	
R.Bullock kicks 65 y	ards from CIN 35 to end zone, Touchback.	
۔ Denver Broncos at 8		
1-10-DEN 25	(8:56) B.Osweiler pass incomplete deep left to D. Thomas.	
2-10-DEN 25	(8:49) (Shotgun) B.Osweiler pass short middle to V.Green to DEN 30 for 5 yards (V.Burfict).	
3-5-DEN 30	(8:16) (No Huddle, Shotgun) B.Osweiler pass short left to D. Thomas to DEN 47 for 17 yards (D.Dennard).	P17
<u>1-10-DEN 47</u>	(7:37) (No Huddle, Shotgun) D.Booker up the middle to DEN 47 for no gain (R.Glasgow).	
2-10-DEN 47	(6:58) (Shotgun) B.Osweiler pass incomplete deep right to E.Sanders.	
3-10-DEN 47	(6:52) (Shotgun) B.Osweiler pass short middle to D. Thomas to CIN 39 for 14 yards (S.Williams).	P18
<u>1-10-CIN 39</u>	(6:21) (No Huddle, Shotgun) B.Osweiler pass short left to D.Booker to CIN 31 for 8 yards (D.Dennard).	
2-2-CIN 31	(5:54) (Shotgun) B.Osweiler pass short left to D. Thomas pushed ob at CIN 24 for 7 yards (V.Burfict).	P19
1-10-CIN 24	(5:41) (Shotgun) B.Osweiler pass short right to D.Booker pushed ob at CIN 17 for 7 yards (D.Kirkpatrick).	
2-3-CIN 17	(5:12) (Shotgun) B.Osweiler pass deep left to D. Thomas for 17 yards, TOUCHDOWN [G.Atkins].	P20
	B.McManus extra point is GOOD, Center-C.Kreiter, Holder-R.Dixon.	
	CIN 20 DEN 17, 10 plays, 75 yards, 3:51 drive, 9:55 elapsed	
B.McManus kicks 65	5 yards from DEN 35 to end zone, Touchback.	
Cincinnati Bengals		
1-10-CIN 25	(5:05) A.Dalton pass incomplete short left to B.LaFell.	
	PENALTY on DEN-C.Harris, Defensive Holding, 5 yards, enforced at CIN 25 - No Play.	X10
1-10-CIN 30	(5:00) (Shotgun) J.Mixon left end pushed ob at CIN 38 for 8 yards (T.Davis).	
2-2-CIN 38	(4:14) J.Mixon left tackle to CIN 37 for -1 yards (D.Peko; A.Gotsis).	
2201100	Timeout #1 by DEN at 04:09.	
3-3-CIN 37	(4:09) (Shotgun) A.Dalton right guard to CIN 43 for 6 yards.	R11
1-10-CIN 43	(3:24) (Shotgun) A.Dalton pass incomplete short right to B.LaFell (A.Talib).	
2-10-CIN 43	(3:20) J.Mixon left tackle to CIN 47 for 4 yards (D.Peko).	
2 10 011 15	Timeout #2 by DEN at 03:15.	
3-6-CIN 47	(3:15) (Shotgun) A.Dalton pass incomplete deep left to A.Green.	
C C CH ( 1/	PENALTY on DEN-B.Roby, Defensive Pass Interference, 15 yards, enforced at CIN 47 - No Play.	X12
1-10-DEN 38	(3:10) J.Mixon left tackle to DEN 39 for -1 yards (V.Miller).	2112
<u>1-10-DEN 38</u> 2-11-DEN 39	(2:26) J.Mixon left guard to DEN 39 for no gain (D.Peko).	
2 11 001 37	Timeout #3 by DEN at 02:22.	
3-11-DEN 39	(2:22) J.Mixon right tackle to DEN 41 for -2 yards (D.Wolfe).	
Two-Minute Warnin		
4-13-DEN 41	(2:00) K.Huber punts 41 yards to end zone, Center-C.Harris, Touchback.	

4-13-DEN 41 (2:00) K.Huber punts 41 yards to end zone, Center-C.Harris, Touchback.

#### Cincinnati Bengals vs Denver Broncos at Sports Authority Field at Mile High

#### Denver Broncos at 1:52

1-10-DEN 20 (1:52) (Shotgun) B.Osweiler pass incomplete short right to E.Sanders (J.Shaw).

2-10-DEN 20 (1:49) (Shotgun) B.Osweiler sacked at DEN 13 for -7 yards (C.Dunlap).

3-17-DEN 13 (1:27) (No Huddle, Shotgun) B.Osweiler pass short left to D.Booker to DEN 26 for 13 yards (D.Dennard).

4-4-DEN 26 (1:00) (No Huddle, Shotgun) B.Osweiler pass incomplete short right to E.Sanders (D.Kirkpatrick).

#### Cincinnati Bengals at 0:54

1-10-DEN 26 (:54) A.Dalton kneels to DEN 27 for -1 yards.

2-11-DEN 27 (:33) A.Dalton kneels to DEN 28 for -1 yards.

END OF QUARTER		Time	F	irst D	owns		Efficiencies		
	Score	Poss	R	R P		Т	3 Down	4 Down	
Cincinnati Bengals	20	7:24	1	2	2	5	3/4	0/0	
Denver Broncos	17	7:36	0	6	0	6	3/4	0/1	

## Miscellaneous Statistics Report

Cincinnati Bengals vs Denver Broncos

11/19/2017 at Sports Authority Field at Mile High

#### Ten Longest Plays for Cincinnati Bengals

Yards	Qtr	Play Start	Play Description
29	2	1-10-CIN 36	(14:18) (Shotgun) A.Dalton pass deep left to B.LaFell pushed ob at DEN 35 for 29 yards (J.Simmons).
29	2	3-4-DEN 29	(13:01) (Shotgun) A.Dalton pass deep left to A.Erickson for 29 yards, TOUCHDOWN.
18	4	3-2-DEN 18	(9:02) (Shotgun) A.Dalton pass deep left to A.Green for 18 yards, TOUCHDOWN.
16	3	1-10-CIN 25	(4:54) A.Dalton pass short right to A.Green to CIN 41 for 16 yards (J.Simmons) [S.Ray].
13	2	1-10-CIN 12	(1:10) (Shotgun) A.Dalton pass short right to A.Green pushed ob at CIN 25 for 13 yards (A.Talib).
13	4	3-5-DEN 39	(10:48) (Shotgun) A.Dalton pass short right to A.Erickson to DEN 26 for 13 yards (A.Talib). FUMBLES (A.Talib), and recovers at DEN 26. A.Erickson to DEN 26 for no gain (A.Talib).
11	3	3-12-CIN 23	(14:22) (Shotgun) A.Dalton pass short left to T.Kroft to CIN 34 for 11 yards (D.Stewart).
8	3	2-13-CIN 38	(3:31) (Shotgun) A.Dalton pass short middle to G.Bernard to CIN 46 for 8 yards (B.Marshall).
8	4	1-10-CIN 30	(5:00) (Shotgun) J.Mixon left end pushed ob at CIN 38 for 8 yards (T.Davis).
6	2	2-10-DEN 35	(13:45) (Shotgun) J.Mixon left tackle to DEN 29 for 6 yards (S.Harris).

#### Ten Longest Plays for Denver Broncos

Yards	Qtr	Play Start	Play Description
21	1	3-5-DEN 30	(6:25) (Shotgun) B.Osweiler pass deep right to C.Latimer to CIN 49 for 21 yards (D.Kirkpatrick).
21	3	3-5-DEN 23	(12:28) (Shotgun) B.Osweiler pass short left to D.Booker pushed ob at DEN 44 for 21 yards (G.Iloka).
18	1	1-10-CIN 49	(5:46) B.Osweiler pass short left to B.Fowler to CIN 31 for 18 yards (V.Rey).
17	4	3-5-DEN 30	(8:16) (No Huddle, Shotgun) B.Osweiler pass short left to D. Thomas to DEN 47 for 17 yards (D.Dennard)
17	4	2-3-CIN 17	(5:12) (Shotgun) B.Osweiler pass deep left to D. Thomas for 17 yards, TOUCHDOWN [G.Atkins].
14	4	2-6-DEN 25	(13:36) (No Huddle, Shotgun) B.Osweiler pass short left to J.Taylor to DEN 39 for 14 yards (D.Dennard).
14	4	3-10-DEN 47	(6:52) (Shotgun) B.Osweiler pass short middle to D. Thomas to CIN 39 for 14 yards (S.Williams).
13	2	3-19-DEN 33	(6:09) (Shotgun) B.Osweiler pass short middle to C.Anderson to DEN 46 for 13 yards (V.Burfict).
13	4	3-12-DEN 8	(14:53) (Shotgun) B.Osweiler pass short middle to A.Traylor to DEN 21 for 13 yards (V.Burfict).
13	4	3-17-DEN 13	(1:27) (No Huddle, Shotgun) B.Osweiler pass short left to D.Booker to DEN 26 for 13 yards (D.Dennard).

Touchdown	Scoring Information				0	ffense	Defe	ense	Special	Teams					
VISITOR Cincinnati Bengals						3		0		0					
HOME	Denver Broncos					2		0		0					
Player Scori	ing Information														
Club Playe	r	TD	Rush TD	Rec K TD	O TD	Punt In TD	t TD	Fum TD	Misc TD	FG	ХР	2Pt Rush	2Pt Rec	Sfty	Points
CIN A.Gree	en	0	0	1	0	0	0	0	0	0	0	0	0	0	6
CIN A.Eric	kson	0	0	1	0	0	0	0	0	0	0	0	0	0	6
CIN T.Krof	Ĩt	0	0	1	0	0	0	0	0	0	0	0	0	0	6
CIN R.Bull	ock	0	0	0	0	0	0	0	0	0	2	0	0	0	2
DEN C.And	erson	0	1	0	0	0	0	0	0	0	0	0	0	0	6
DEN D. The	omas	0	0	1	0	0	0	0	0	0	0	0	0	0	6
DEN B.McN	lanus	0	0	0	0	0	0	0	0	1	2	0	0	0	5
Possession	First	Half			Seco	ond H	alf				Game	е			
	Visitor	Ho	ome		Visito	or	Hom	ne		V	'isitor	Но	me		

	Visitor	Home	Visitor	Home	Visitor	Home	
Largest Lead	6	1	10	0	10	1	
Drives Leading	3	0	6	0	9	0	
Time of Possession Leading	4:32	0:00	14:51	0:00	19:23	0:00	
Largest Deficit	-1	-6	0	-10	-1	-10	
Drives Trailing	1	5	0	5	1	10	
Time of Possession Trailing	2:46	14:48	0:00	15:09	2:46	29:57	
Times Score Tied Up		0		0		0	
Lead Changes		3		0		3	

# Playtime Percentage Percent of playtime per player on offense, defense and special teams Denver Broncos

Cincinnati Bengals

	Gineminati bengais					Deriver Diolicos									
		Offens	se	Def	ense	Special	Teams			Off	fense	Def	ense	Special	Teams
A Smith	Т	55 100	0%			3	11%	A Barbre	G	81	100%			4	14%
T Hopkins	G	55 100	0%			3	11%	M Paradis	С	81	100%			4	14%
C Boling	G	55 100	0%			3	11%	M Garcia	G	81	100%			4	14%
A Dalton	QB	55 100	0%					G Bolles	Т	81	100%			4	14%
R Bodine	С	55 100	0%					B Osweiler	QB	81	100%				
C Ogbuehi	Т	55 100	0%					R Leary	G	81	100%				
A Green	WR	48 87	7%					E Sanders	WR	76	94%			2	7%
T Kroft	ΤE	47 85	5%			3	11%	D Thomas	WR	71	88%				
B LaFell	WR	38 69	9%					A Traylor	TE	53	65%			4	14%
J Mixon	RB	35 64	4%					C Latimer	WR	48	59%			8	29%
T Boyd	WR	22 40	0%					D Booker	RB	48	59%			7	25%
G Bernard	RB	20 36	6%					V Green	TE	41	51%			4	14%
C Uzomah	ΤE	18 33	3%			15	54%	C Anderson	RB	29	36%				
J Malone	WR	18 33	3%					B Fowler	WR	24	30%			21	75%
R Hewitt	ΤE	14 25	5%			18	64%	A Janovich	FB	9				21	75%
A Erickson	WR	11 20	0%			11	39%	J Charles	RB	4	5%				
T Johnson	С	3 5	5%			3	11%	J Taylor	WR	2				6	21%
C Core	WR	1 2	2%			17	61%	J Simmons	SS	-	270	55	100%	10	36%
D Dennard	СВ			81	100%	8	29%	V Miller	LB				100%	10	0070
G Iloka	FS			80	99%	9	32%	B Marshall	LB				100%		
N Vigil	LB			78	96%	12	43%	D Stewart	FS			52	95%		
V Burfict	LB			76	94%			A Talib	CB			50	91%		
D Kirkpatrick	СВ			75	93%			C Harris	СВ			49	89%		
S Williams	SS			74	91%			D Wolfe	DE				73%		
J Shaw	СВ			65	80%	5	18%					40			
C Dunlap	DE			60	74%	4	14%	S Ray	LB			38	69%	10	420/
G Atkins	DT			53	65%			B Roby	СВ			36	65%	12	43%
M Johnson	DE			48	59%	4	14%	T Davis	LB			36	65%	1/	<b>F7</b> 0/
A Billings	NT			42	52%			S Barrett	LB			30	55%	16	57%
C Smith	DE			40	49%	4	14%	D Peko	NT			29	53%	4	14%
R Glasgow	DT			32	40%	11	39%	A Gotsis	DE			26	47%	7	25%
C Lawson	LB			31	38%	8	29%	W Parks	FS			24	44%	24	86%
J Willis	DE			18	22%	2	7%	S Harris	DE			21	38%	3	11%
J Evans	LB			10	12%	20	71%	Z Kerr	DE			6	11%	3	11%
V Rey	LB			10	12%	5	18%	B Langley	CB			3	5%	11	39%
C Fejedelem	FS			8	10%	25	89%	J Jones	LB					24	86%
K Russell	СВ			7	9%	13	46%	J Carter	SS					24	86%
H Nickerson	LB			3	4%	21	75%	D Mount	LB					18	64%
C Carter	TE					21	75%	J Garcia-Williams	LB					16	57%
B Wilson	S					19	68%	Z Anderson	LB					13	46%
K Huber	Р					11	39%	C Kreiter	LS					9	32%
C Harris	LS					11	39%	R Dixon	Р					9	32%
B Hill	RB					9	32%	B McManus	К					8	29%
R Bullock	K					7	25%	C McGovern	С					4	14%
E Winston	G					3	11%	E Wilkinson	Т					4	14%