UNDER ARMOUR PERFORMANCE CENTER | 1 WINNING DRIVE | OWINGS MILLS, MD 21117 PH: 410-701-4000 | BALTIMORERAVENS.COM | TWITTER: @RAVENS

TWO-TIME WORLD CHAMPIONS: SUPER BOWL XXXV (2000) & SUPER BOWL XLVII (2012)

HOUSTON TEXANS vs. BALTIMORE RAVENS

WEEK 12 - MONDAY, NOV. 27, 2017 8:30 P.M. ET - M&T BANK STADIUM (71,008)

JUST THE FACTS

- It's a Maryland-Texas primetime showdown when the Baltimore Ravens (5-5) square off against the Houston Texans (4-6) on Monday Night Football (Nov. 27). These AFC foes will kick off at 8:30 p.m. for a game that is nationally-televised on ESPN. Baltimore has not played at home in over a month, last doing so on Oct. 26 when it beat Miami, 40-0, on Thursday Night Football.
- The Ravens lead the all-time series, producing a 6-2 mark against the Texans, including a 3-0 record at M&T Bank Stadium. The teams last played in 2014, when Houston won, 25-13, at NRG Stadium. Under John Harbaugh, Baltimore is 4-2 (5-2 including playoffs) vs. the Texans.
- Last Sunday (Nov. 19) at Green Bay, Baltimore's defense suffocated the Packers' offense, producing 6 sacks and forcing 5 turnovers in a 23-0 shutout victory. OLB Terrell Suggs, OLB Matthew Judon and DT Willie Henry each posted 2 sacks, while CB Jimmy Smith, S Eric Weddle and CB Marlon Humphrey recorded INTs. QB Joe Flacco was an efficient 22-of-28 for 183 yards and 1 TD (WR Mike Wallace) in a game that marked Baltimore's NFL-best third shutout of the season.
- In their 22nd year of existence, the Ravens have earned a playoff berth in six of the past nine full seasons. Since head coach John Harbaugh's arrival in 2008, Baltimore has posted the NFL's fourthmost total victories (100), won the league's second-most playoff games (10), advanced to an impressive three AFC Championship contests, and in 2012, captured the World Championship in SB XLVII.

- Weekly schedule -

Wed. Nov.	22:	1 p.m Coach Harbaugh & Players at Podium 2:25 p.m Practice / Media Viewing 4:15 p.m Open Locker Room
Thur. Nov.	23:	Happy Thanksgiving / No Practice or Media Availability
Fri. Nov.	24:	1 p.m Three Coordinators at Podium 2:25 p.m Practice / Media Viewing 4:15 p.m Open Locker Room
Sat. Nov.	25:	11:15 a.m Practice / Media Viewing 12:45 p.m Coach Harbaugh & Open Locker Room

CONFERENCE CALLS •

Tuesday - Texans: Head Coach Bill O'Brien at 1 p.m. ET Wednesday - Ravens: Head Coach John Harbaugh at 1:15 p.m. ET

CALLING THE ACTION —

Television: ESPN Nationally / WBAL-TV 11 (Local Baltimore)

- Sean McDonough (PBP) Jon Gruden (analyst) Lisa Salters (sideline)
- Jay Rothman (producer) Chip Dean (director)

National Radio: Westwood One Sports

- Kevin Harlan (PBP) - Boomer Esiason (analyst)
- Ross Tucker (sideline)

Local Radio: WBAL (1090 AM) & 98Rock (97.9 FM)

- Gerry Sandusky (PBP) Stan White / Justin Forsett (analysts)

COACH HARBAUGH SAYS

JOHN HARBAUGH ON HIS TEAM'S UNIQUE ABILTITY TO FOCUS ON THE TASK AT HAND:

"It's a pretty rare team in the way that they brush off adversity. They don't get distracted. Everything is straight ahead, eyes downfield, and they just try to improve. They just look at the next opponent. In a game like [the Green Bay win], they will be excited, but it will be about moving on to Houston. And after disappointing losses, they have been the same way. Nobody's pointing a finger. Nobody's wallowing in selfpity. We've had a great two weeks of practice. The positive energy has been really just amazing. I just love this team."

INJURY UPDATE


Standouts on Injured Reserve include Pro Bowl RG Marshal Yanda (ankle), LG Alex Lewis (shoulder), DE Brent Urban (foot) and CB Tavon Young (knee). Starting LT Ronnie Stanley missed last week's game at Green Bay with a concussion sustained in Week 9. The Ravens have used both of their Injured Reserve - Designated for Return allowances, activating RB Danny Woodhead and CB Maurice Canady.

NOTE THE QUOTE

OLB Terrell Suggs. Who leads **Baltimore** with **7.5** sacks in his **15**th season: "From the moment I played my first snap in the NFL [in 2003], I've only

been one type of player, one brand of player. I cherish and relish every game. I love being a Raven, and it's who I am. It's in my DNA. Like I said before, I only know one way to play. And that's The Raven Way."





2017 RAVENS INFORMATION

2017 SCHEDULE & RESULTS (5-5)

Date		Opponent	Result/Time				
Sun.	Sept. 10	at Cincinnati Bengals	W 20-0				
Sun.	Sept. 17	CLEVELAND BROWNS	W 24-10				
Sun.	Sept. 24	at Jacksonville Jaguars	L 7-44				
Sun.	Oct. 1	PITTSBURGH STEELERS	L 9-26				
Sun.	Oct. 8	at Oakland Raiders	W 30-17				
Sun.	Oct. 15	CHICAGO BEARS	L 24-27 (OT)				
Sun.	Oct. 22	at Minnesota Vikings	L 16-24				
Thurs.	Oct. 26	MIAMI DOLPHINS	W 40-0				
Sun.	Nov. 5	at Tennessee Titans	L 20-23				
Sun.	Nov. 12	BYE					
Sun.	Nov. 19	at Green Bay Packers	W 23-0				
Mon.	Nov. 27	HOUSTON TEXANS	8:30 p.m. (ESPN)				
Sun.	Dec. 3*	DETROIT LIONS	1:00 p.m.				
Sun.	Dec. 10*	at Pittsburgh Steelers	8:30 p.m. (NBC)				
Sun.	Dec. 17*	at Cleveland Browns	1:00 p.m.				
Sat.	Dec. 23	INDIANAPOLIS COLTS	4:30 p.m. (NFLN)				
Sun.	Dec. 31*	CINCINNATI BENGALS	1:00 p.m.				
*Flexible	*Flexible Scheduling Games Home Games in CAPS All Times Eastern						

SPOTLIGHT: CB JIMMY SMITH



Ht: 6-3 Wt: 210 Exp. (NFL/Ravens): 7/7 College: Colorado Hometown: Colton, CA

What would it mean to you if you made the Pro Bowl? "It would mean a lot. That has actually been one of my goals. I've been in the NFL for seven years, and I haven't made it yet. I was an alternate last year. When the team plays well, that's when you get those nods."

You've been known to be a very superstitious player. Is it true you're trying to be less superstitious this year? "I'm trying to fall out of the superstition, but there's a few things I do ritually every game. One of them is listening to Kirk Franklin's 'Gonna Be a Lovely Day.' There's another one you'll only see on the field before a game: Right before we do the seven-on-seven, I go up to Mike Wallace and sometimes Jeremy Maclin or Breshad Perriman, if they're there, and I do this little weird dance. Win, lose, it doesn't matter; I do it every game."

You're very calm during a game. Have you ever showed any crazy emotion in a game? "My senior year of high school, my team was ranked No. 1 and undefeated. We were playing another undefeated team. The game came down to the wire, and we lost by a point because of a two-point conversion. I cried, threw my helmet. My brother told me, 'Don't ever cry over a football game again.' So, I haven't done it from that day forward. It's probably why I don't show much emotion."

What would you say is your biggest achievement outside of football? "My kids. I have two sons."

Is fatherhood easier with your second son? "My first kid is still really young, so I'm learning and getting used to being a father. He says 'Dad' now, which trips me out. He'll say, 'Thank you, Dad!' I'm like, 'Oh, that's weird.' (laughs) He used to call me 'Papa,' so now, 'Dad' just sounds different."

Did you always play defense? "No, I played wide receiver and tight end in high school. I got more college scholarships to play wide receiver than I did to play corner, just because of my height and size."

What's your favorite vacation spot? "My house, going home and relaxing. I don't go to many places, to be honest with you. I do want to go to Croatia and Greece. I want to travel Europe a little bit."

If you weren't playing football, what would you be doing? "I would be in the secret service or a homicide detective. My mom was always into those kind of shows, so I would watch it growing up. I'd watch it on TV and figure the case out on my own, before the show was over."

WE'LL TAKE THAT

The Ravens' 23 take-aways tie (Jacksonville) for the NFL's most entering Week 12. Baltimore has produced 16 interceptions, which stand No. 1 in the league.

TOTAL TAKE-AWAYS (2017 Season)

<u>Rk.</u>	<u>Team</u>	<u>Take-aways</u>
1.	Baltimore	23
	Jacksonville	23
3.	Philadelphia	20

INTERCEPTIONS (2017 Season)

<u>Rk.</u>	<u>Team</u>	<u>INTs</u>
1.	Baltimore	16
2.	Philadelphia	. 14
3.	Jacksonville	. 13

SHUT 'EM DOWN

The Ravens have posted an NFL-high 13 shutouts since their 1996 inception, a mark that includes three opponent "blankings" this season. Baltimore is the fifth team – and first since 2003 (NE) – in the past 30 years to record at least three shutouts in a season.

MOST SHUTOUTS (Since 1996 / Ravens' Inception)

<u>Rk.</u>	<u>Team</u>	<u>Shutou</u>
1.	Baltimore Ravens	13
2.	San Francisco 49ers	11
	Seattle Seahawks	11
4.	New England Patriot	s10
	Pittsburgh Steelers.	10

MOST SHUTOUTS IN A SEASON (Past 30 Years)

<u>Rk.</u>	<u>Team</u>	<u>Shutouts</u>
1.	Baltimore (2000)	4
2.	Baltimore (2017)	3
	New England (2003)) 3
	San Francisco (2001) 3
	Washington (1991)	3

FACT OF THE WEEK: 20/20

Baltimore and Philadelphia are the only teams to record at least 20 sacks and 20 take-aways this season. The Ravens have posted 28 sacks (tied for eighth in the NFL) and 23 take-aways (tied for the most).



MONDAY NIGHT NUMBERS

1

Home game the Ravens have had on Monday Night Football during the **John Harbaugh** Era, a 44-13 victory vs. Cincinnati in Week 1 of the 2012 campaign.

12

Total Monday Night Football games played by Baltimore under **John Harbaugh**, 11 of which have been on the road. (The Ravens are 7-5 on MNF with Harbaugh at the helm.)

22

All-time Monday Night Football games for the Ravens, producing an 11-11 record, including a 4-2 mark at home.

193-96

How the Ravens have outscored opponents in their all-time home Monday Night Football games (4-2 record).

2017 AFC NORTH STANDINGS

<u>Teams</u>	<u>W</u>	L	Ι	<u>Home</u>	Road	<u>Div.</u>	Con.	PF PA
Pittsburgh	8	2	0	3-1	5-1	3-0	6-1	227 165
Baltimore	5	5	0	2-2	3-3	2-1	4-3	213 171
Cincinnati	4	6	0	2-2	2-4	1-2	4-5	169 199
Cleveland	0	10	0	0-6	0-4	0-3	0-8	150 259

QUOTH THE RAVENS

QB JOE FLACCO ON HIS RELATIONSHIP WITH JOHN HARBAUGH:

"The relationship we've built, I can go into his office and close the door and have a conversation, and we can both walk out of that room feeling better than when we walked into it. ... He's always in my corner, and that's big. When your coach is able to confidently support you, it means a lot. Even though it might not go a long way publicly, it goes a long way in the locker room."

John Harbaugh on QB Joe Flacco:

"Even the best quarterbacks ever, guys like [Tom] Brady and [Aaron] Rodgers and [Johnny] Unitas – those guys had their bad moments. It goes with the position. Joe, or any quarterback, is going to take responsibility for whatever issues the team has. But for me, it's your obligation and duty as a coach to have all of your players' backs, none more so than the quarterback. That having been said, it's genuine. Because I genuinely like the guy, and I genuinely believe that no matter what happens, he is honestly trying to do everything he can to win football games."

S Eric Weddle on what RB Danny Woodhead brings to the offense after missing games 2-9 this season:

"He gives us a shot in the arm. He gives us some juice, some energy. He is a guy that creates matchups, not only in the running game, but also in the passing game. It gives Joe [Flacco] another weapon when things may not be open. He can always check it down or see the matchup. The thing with 'Woody' is there are not many linebackers or safeties in this league that can cover him. When you know you have that matchup, you get him the ball and let him work."

OLB Terrell Suggs on the Ravens' Week 11 shutout at Green Bay, their third this season:

"It doesn't mean [anything] if we don't make the playoffs. It's good, but if we don't get in, y'all aren't even going to remember them. Y'all won't remember them. It's a good thing to build on, but we've got to keep going. We have to keep getting these wins. If we win six out of these next seven, we have a good chance of getting in [the playoffs]. I don't care if we give up 19 points, 35 points; as long as we are winning games, we will take that. We've had shutouts, and we've come back after games and not played so well. We have to build on that. I said it before, 'The worst thing in the world is mediocrity.' We don't want to be mediocre. We want to take the next step. We want to get above .500."

OLB Matthew Judon on his role on the Ravens' defense, for which he has 5 sacks:

"The more I'm out there, hopefully the more impact I can have on the game. Sometimes I'm in coverage, and sometimes I'm blitzing. We keep changing it up, and it's hard for opposing offenses to know what I'm doing."

LB C.J. Mosley on individual accomplishments and working to establish himself as the next great Ravens MLB:

"I pride myself in being the inside linebacker and one of the captains on this team and on this defense. At the end of the day, you want to be known as one of the best linebackers in the league, but I am not really a big individual guy. As long as the team is winning, as long as the defense is doing good, I am happy with that. As long as I am playing my part in it, that is all that matters."

The Baltimore Sun's Childs Walker on the emergence of rookie first-rounder CB Marlon Humphrey:

"Many fans and analysts were surprised when [the Ravens] picked cornerback Marlon Humphrey in the first round ahead of defensive end Jonathan Allen and tight end O.J. Howard. Humphrey was probably the least touted of that Alabama trio, but he's been excellent. ... If he weren't around, the Ravens would be living in fear of [Jimmy] Smith's tender Achilles tendon. Instead, they know they have a world-class athlete and fierce one-on-one defender to plug in whenever [Jimmy] Smith needs to take a series off. Humphrey hasn't played as much as some of the other cornerbacks from his draft class, and thus, hasn't received as much national hype. But he could evolve into a Pro Bowl player."

John Harbaugh on the defense leading the NFL in INTs:

"The system is built really well, in terms of the way we run our coverages, but really it is the guys back there playing. Eric [Weddle] and Tony [Jefferson] are doing a great job of disguising, and our corners are making plays in tight coverage. We have had some batted balls. We have disrupted with our pass rush. Those are the things that generally lead to interceptions, and I just think our guys deserve all the credit for it."

Offensive coordinator Marty Mornhinweg on if RB Alex Collins' success is something he expected:

"He initially showed great quickness and speed. You really never know until they've been given an opportunity in a league game; then you really find out a lot. I'll tell you about Alex: He's getting better every day, as well — with little things, all the details. It was a heck of a job by our personnel department, heck of a job by Thomas [Hammock, RBs coach] for getting him prepared, and a heck of a job by Alex getting himself prepared to play at a high level."

3-01-

RAVENS / OPPONENT INFORMATION

SERIES HISTORY

- Regular Season: Ravens lead series, 6-2.
- Postseason: Ravens lead, 1-0.
- Under John Harbaugh: Ravens are 5-2 (1-0 playoffs).

<u>Date</u>	Location	<u>Result</u>	Attendance
12/15/02	Houston	Ravens, 23-19	70,108
12/04/05	Baltimore	Ravens, 16-15	69,909
11/09/08	Houston	Ravens, 41-13	70,552
12/13/10	Houston	Ravens, 34-28 (OT)	71,413
10/16/11	Baltimore	Ravens, 29-14	71,154
01/15/12*	Baltimore	Ravens, 20-13	71,547
10/21/12	Houston	Texans, 43-13	71,708
09/22/13	Baltimore	Ravens, 30-9	71,168
12/21/14	Houston	Texans, 25-13	71,771
* Divisional Pl	avoff		

2017 RANKINGS

	D	EFENSE				
	Rav	ens	Texa	Texans		
<u>Category</u>	<u>Stats</u>	<u>Rank</u>	<u>Stats</u>	<u>Rank</u>		
Total Defense	306.0	6	344.8	20		
Rush Defense	120.8	26	92.0	7		
Pass Defense	185.2	2	252.8	26		
Points Per Game	17.1	3	26.2	30		
3rd-Down Def. %	33.3	5t	34.6	8		
4th-Down Def. %	33.3	7t	40.0	15		
Red Zone Def. (TD%)	44.0	5	53.3	17		

	C	FFENSE					
	RavensTexans						
<u>Category</u>	<u>Stats</u>	<u>Rank</u>	<u>Stats</u>	<u>Rank</u>			
Total Offense	279.8	31	350.0	12			
Rush Offense	114.6	13	128.5	6			
Pass Offense	165.2	32	221.5	17			
Points Per Game	21.3	17t	26.7	6			
3rd-Down Off. %	32.9	31	37.0	21			
4th-Down Off. %	60.0	7 t	50.0	10t			
Red Zone Off. (TD%)	50.0	22t	54.8	14			

TEAM						
RavensTexans						
Category	<u>Stats</u>	<u>Rank</u>	<u>Stats</u>	<u>Rank</u>		
Turnover Ratio	+8	3t	-5	24t		
Penalties	60	6t	71	24		
Penalty Yards	471	3	607	23		

NOVEMBER REIGN

The Ravens have excelled in the month of November dating back to 2008, posting a 29-12 record, which ranks No. 1 in the NFL.

NFL'S BEST RECORDS IN NOVEMBER (John Harbaugh Era / Since 2008)

	(John Harbaugh Era / Jinec 2000)							
<u>Rk.</u>	<u>Team</u>	<u>Record</u>	Pct.					
1.	Baltimore Ravens	29-12	.707					
2.	New England Patriots	25-11	.694					
3.	Indianapolis Colts	26-13	.667					
	New Orleans Saints	26-13	.667					

2017 RAVENS-TEXANS LEADERS

PASSING YARDS (TDs/INTs)

Joe Flacco.....1,734 (9/11) De. Watson (IR) ..1,699 (19/8) Ryan Mallett...... 56 (2/0) Tom Savage732 (4/3)

RUSHING YARDS (YPC)

Alex Collins..... 570 (5.04) Lamar Miller 604 (3.73) Javorius Allen... 385 (3.53) D'Onta Foreman...327 (4.19)

RECEIVING YARDS (CATCHES)

 Jeremy Maclin 344 (31)
 DeAndre Hopkins . . 879 (62)

 Mike Wallace 323 (24)
 Will Fuller V. 326 (17)

 Benjamin Watson . . 294 (39)
 Bruce Ellington 294 (25)

POINTS

INTERCEPTIONS (YARDS)

SACKS (YARDS)

Terrell Suggs...... 7.5 (-44) Jadeveon Clowney ... 8 (-54) Matthew Judon 5 (-47) Four Players. 2 (n/a)

TACKLES (SOLO)

GROSS PUNTING (NET)

Sam Koch 45.5 (40.8) Shane Lechler . . . 49.5 (42.1)

FIELD GOALS (PCT.)

Justin Tucker 20/23 (87.0) Ka'imi Fairbairn . . 12/14 (85.7)

PUNT RETURN YARDS (AVG.)

M. Campanaro... 221 (14.7) Will Fuller V.....119 (14.9)

KICKOFF RETURN YARDS (AVG.)

Bobby Rainey (NOR). .338 (30.7) Chris Thompson . . 227 (22.7)

2017 TALE OF THE TAPE

Category	<u>Ravens</u>	<u>Texans</u>
Record	5-5	4-6
Current Streak	Won 1	Won 1
Points Scored		
TDs Scored	22	33
Rushing TDs Scored		
Passing TDs Scored	11	23
TDs on Returns	6	4
Points Against	171	262
TDs Allowed	18	29
Rushing TDs Allowed		
Passing TDs Allowed		
TDs on Returns Allowed		
Time of Poss. Avg		
KOR Avg. For	28.4	20.9
KOR Avg. Against		
PR Avg. For		
PR Avg. Against		
Sacks	28	25
Sacks Allowed	22	32
Interceptions		
Interceptions Thrown		
Own Fumbles Lost	4	8
Opp. Fumbles Recovered	7	4

3-01

RAVENS / OPPONENT INFORMATION

TOP RAVENS-TEXANS CONNECTIONS

PRO CONNECTIONS

- Ravens senior offensive assistant/tight ends coach **Greg Roman** served as both the Texans' tight ends (2002-03) and quarterbacks (2004-05) coach.
- Baltimore **QB Ryan Mallett** spent the 2014 season and 2015 offseason with Houston.
- Ravens Midwest area scout **Dwaune Jones** participated in the Texans' training camp as a wide receiver in 2002.
- Texans defensive line coach **Anthony Weaver** was the Ravens' 2002 second-round draft pick and played in Baltimore from 2002-05.
- Houston college scouting coordinator **Matt Jansen** served as a player personnel assistant from 2013-14 with Baltimore. Also, before joining the Texans as a pro scout, **Tolu Lasaki** spent six seasons with the Ravens assisting the pro and college scouting departments in various personnel assistant capacities.
- Houston assistant director of pro personnel Larry Wright Jr. and corporate communications manager Allie LeClair started their careers as interns for the Ravens. Wright worked in scouting (2000) and LeClair served in the public relations department (2012).

COLLEGE CONNECTIONS

- Texans head coach **Bill O'Brien** was the running backs coach at Maryland from 2003-04. Texans head strength and conditioning coach **Craig Fitzgerald** played for Maryland from 1994-96 and was the assistant director of strength and conditioning coach for the Terrapins from 2000-05.
- Ravens rookie **OLB Tyus Bowser** played from 2012-16 at the University of Houston, where he appeared in 48 games, earning second-team All-AAC honors in 2016.
- Ravens **G/T Jermaine Eluemunor** played at Texas A&M from 2014-16, starting 11 games in 2016.
- Ravens **K Justin Tucker** played at Texas (2007-11), handling kickoff duties all four years and posting 190-career points by hitting 40 of 48 FGAs.
- Ravens offensive coordinator **Marty Mornhinweg** (Texas at El-Paso, 1986-87) and offensive line coach **Joe D'Alessandris** (Texas A&M, 1994) both coached in Texas.
- Ravens senior advisor to player engagement **O.J. Brigance** was a three-year starter at Rice and was born in Houston.

HOMETOWN CONNECTIONS

- Texans **CB Kevin Johnson** won two state championships at River Hill (Clarksville, MD) HS alongside Ravens **WR/RS Michael Campanaro**. Johnson and Campanaro also attended Wake Forest together, where they were roommates.
- The following Ravens players hail from the state of Texas: OLB Tyus Bowser (Tyler), QB Ryan Mallett (Texarkana), K Justin Tucker (Austin), practice squad WR Quincy Adeboyejo (Cedar Hill), practice squad DT Kapron Lewis-Moore (Weatherford), and Injured Reserve TE Crockett Gillmore (Bushland).
- Ravens assistant director of pro personnel **Chad Alexander** was an All-District football selection at Coppell (TX) HS.
- Texans **LB Jelani Jenkins** was born in Rockville, MD, and attended Our Lady of Good Counsel (Montgomery County) HS, where he was named Maryland Gatorade Player of the Year in 2007 and 2008.

REGULAR SEASON STANDOUTS VS. TEXANS

		(QB JOE	FLACCO			
Record	Att.	Cmp.	Pct.	<u>Yds</u>	<u>TDs</u>	<u>INT</u>	<u>Rate</u>
4-2	206	115	55.8	1,238	7	6	72.8

- In his six regular season games vs. Houston, Flacco has produced 100-plus passer ratings in two contests (2008 & 2010).
- In 2014's defeat at Houston, Flacco was 21-of-50 for 195 yards, 2 TDs and 3 INTs.

WR JEREMY MACLIN								
<u>G</u>	Rec.	<u>Yds</u>	Avg.	<u>LG</u>	<u>TDs</u>	<u>1st</u>	<u>25+</u>	
4	22	346	15.7	59t	2	15	3	

- While playing for the Eagles in 2014, Maclin registered 6 catches for 158 yards and 2 TDs in a 31-21 win.
- Last year while with Kansas City, Maclin tallied 6 catches for 68 yards against the Texans.

	OLB TERRELL SUGGS								
<u>G</u>	TT	<u>Solo</u>	<u>AS</u>	<u>INT</u>	<u>TD</u>	FF	<u>FR</u>	Sk-Yds	<u>PD</u>
6	27	22	5	0-0	0	1	0	6-43	2

- Suggs has tallied at least 1 sack in four of his seven career games played vs. Houston.
- In 2005's 16-15 win at M&T Bank Stadium, he posted a career-high 3 QB drops and 1 FF.

S ERIC WEDDLE <u>G</u> IΤ <u>Solo</u> <u> AS</u> <u>INT</u> <u>TD</u> <u>FF</u> <u>FR</u> Sk-Yds <u>PD</u> 21 17 4 1-1 0 0 0 0-0 4

• Weddle tallied an INT and 4 tackles in a 35-10 win over Houston while playing for San Diego as a rookie in 2007. It marked the first INT of his NFL career.

WEEK 11 RECAP AT GREEN BAY

RAVENS 23, PACKERS 0 · WEEK 11, NOV. 19 · LAMBEAU FIELD

The Ravens stole the ball 5 times, scoring 13 points after those turnovers, recorded 6 sacks and produced their third shutout in 10 games when they beat the Packers, 23-0, at Lambeau Field last Sunday. These are the most shutouts the Ravens have registered since their historic defense claimed four in 2000. Baltimore's defense intercepted 3 QB Brett Hundley passes, including 1 by CB Jimmy Smith in the Ravens' end zone at the end of the game's opening drive. S Eric Weddle also secured an INT, as did rookie CB Marlon Humphrey, who had the first of his NFL career. QB Joe Flacco was 22-of-28 for 183 yards, including a sharp 21-yard TD strike to WR Mike Wallace on the opening series of the third quarter. That made the score 13-0 after 2 K Justin Tucker FGs (32 and 39 yards) gave the Ravens a 6-0 halftime advantage. (On two of Green Bay's third quarter possessions, the Packers attempted fourth-down conversions and were stopped by the powerful Ravens defense.) Tucker added a third FG in the final quarter, a 23-yard boot that gave the Ravens a 16-0 lead. The final points came when RB Alex Collins scored his first TD as a Raven with a 3-yard run. That score was set up by Humphrey's INT. Hundley completed 21 of 36 for 239 yards, including 8 to WR Davante Adams for 126 yards. RB Danny Woodhead, in his first game back since the season opener, led the Ravens with 5 catches for 21 yards. WRs Mike Wallace (56 yards) and Jeremy Maclin (34), along with Collins (22), had 4 receptions each. Collins added 49 rushing yards. Baltimore enjoyed outstanding field position throughout the game with P Sam Koch landing 5 punts inside the 20. OLB Terrell Suggs, OLB Matthew **Judon** and **DT Willie Henry** each produced 2 sacks. The victory was John Harbaugh's 100th overall as the Ravens' head coach.

3 = 3

RAVENS WINNING WAYS

TOP FRANCHISES / SINCE 2000 •

	WINNING SEASONS
1.	New England Patriots 16
2.	Green Bay Packers 14
3.	Indianapolis Colts 13
	Pittsburgh Steelers13
5.	BAL. , Den., Phi., Sea 11

SUPER BOWL BERTHS	
1. New England Patriots	7
2. New York Giants	3
Pittsburgh Steelers	3
Seattle Seahawks	3
5. BALTIMORE RAVENS	2
Car., Den., Ind	2

PLAYOFF BERTHS	
1. New England Patriots	14
2. Indianapolis Colts	13
Green Bay Packers	.13
4. Pittsburgh, Seattle	11
6. BALTIMORE, Philadelphia	10

SUPER BOWL TITLES	
1. New England Patriots	5
2. BALTIMORE RAVENS	2
New York Giants	2
Pittsburgh Steelers	2
5. Den., GB, Ind.,	1
NO, Sea., TB	1

PLAYUFF GAMES
1. New England Patriots 34
2. Green Bay Packers 24
Indianapolis Colts 24
Pittsburgh Steelers 24
5. BALTIMORE, Seattle 23

3. Green Bay Packers 98

4. New Orleans Saints 92

5. Atlanta Falcons.....91

6. BALTIMORE RAVENS 90

Denver Broncos 90

Indianapolis Colts.....90

CONF. TITLE GAMES
1. New England Patriots 11
2. Pittsburgh Steelers 6
3. Philadelphia Eagles 5
4. BALTIMORE RAVENS 4
Green Bay Packers 4
Indianapolis Colts 4

PLAYOFF WINS	
1. New England Patriots 25	
2. BALTIMORE RAVENS 15	
Pittsburgh Steelers15	
4. Seattle Seahawks 13	
5. Green Bay, Indianapolis 12	

SUPER BOWL CHAMPIONS



LB Ray Lewis - 2000 Super Bowl XXXV MVP

In a magnificent effort showcasing thrilling performances by their defense, offense and special teams units, the Baltimore Ravens won Super Bowl XXXV with a 34-7 victory over the New York Giants. Allowing the Giants a meager 152 total net yards, New York's attack crossed midfield just twice, while Baltimore's "D" posted 4 INTs. LB Ray Lewis was named the game's MVP, capping an accolade-filled season in which he was also tabbed the NFL's Defensive Player of the Year.



QB Joe Flacco - 2012 Super Bowl XLVII MVP

Baltimore defeated San Francisco, 34-31, in Super Bowl XLVII, capturing the franchise's second World Championship. After an amazing firsthalf performance, the Ravens took a commanding 28-6 lead. But following a bizarre, 34-minute power outage that halted play, the 49ers stormed back into contention. Clinging to a 34-29 edge late in the game, the Ravens stood firm on a pivotal goal-line stand, jamming SF on four-straight plays inside the 7-yard line. QB Joe Flacco was named the game's MVP.

JOHN HARBAUGH ERA (Since 2008)

(Since	2008)
PLAYOFF BERTHS 1. Green Bay Packers 8 New England Patriots 8 3. BALTIMORE RAVENS 6 Cincinnati Bengals 6 Indianapolis Colts 6 Pittsburgh Steelers 6 Seattle Seahawks 6	TOTAL WINS 1. New England Patriots 129 2. Pittsburgh Steelers 109 3. Green Bay Packers 107 4. BALTIMORE RAVENS 100 5. New Orleans Saints 97 6. Denver Broncos 96
PLAYOFF WINS	PLAYOFF GAMES
1. New England Patriots 11 2. BALTIMORE RAVENS 10 3. Green Bay Packers 9 Seattle Seahawks 9 5. Pittsburgh Steelers 8	1. New England Patriots 17 2. Green Bay Packers 16 3. BALTIMORE RAVENS 15 4. Seattle Seahawks 14 5. Pittsburgh Steelers 13
AFC TITLE GAMES	PLAYOFF ROAD WINS
1. New England Patriots 6 2. BALTIMORE RAVENS 3 Pittsburgh Steelers 3 4. Denver Broncos 2 Indianapolis Colts 2 New York Jets 2	1. BALTIMORE RAVENS 7 2. Green Bay Packers 5 3. New York Jets 4 4. San Francisco 49ers 3 5. NY Giants, Philadelphia 2 Pittsburgh, Seattle 2
REG. SEASON WINS	REG. SEASON HOME WINS
 New England Patriots 118 Pittsburgh Steelers 101 	1. New England Patriots 65 2. Green Bay Packers 58

PLAYOFF PERFORMERS

PLAYOFF WINNING PERCENTAGE (Since 1970 Merger)

	<u>Team</u>	<u>Record</u>	Pct.
1.	BALTIMORE RAVENS**	15-8	.652
2.	New England Patriots****	31-18	.633
	New York Giants****	20-12	.625
	San Francisco 49ers****	30-19	.612
5.	Pittsburgh Steelers*****	36-23	.610
* 1	Number of Super Bowl Titles		

SUPER BOWL SUCCESS

3. BALTIMORE RAVENS 56

4. Pittsburgh Steelers 55

5. Seattle Seahawks 52

Minnesota Vikings 52

New Orleans Saints 52

The Baltimore Ravens are one of four franchises (New England, NY Giants and Pittsburgh) to win multiple Super Bowls since 2000.

3 = 3

HEAD COACH JOHN HARBAUGH

ALL-TIME RAVENS COACHING RECORDS

John Harbaugh is the third head coach in Baltimore Ravens history. He is the franchise's all-time winningest coach (100 total victories), with Brian Billick (85) ranking second.

<u>Coach</u>	<u>Seasons</u>	Reg. Season	<u>Playoffs</u>	<u>Total</u>
John Harbaugh	2008-17	90-64	10-5	100-69
Brian Billick	1999-2007	80-64	5-3	85-67
Ted Marchibroda	1996-98	16-31-1	n/a	16-31-1

SEASONS RAVENS: 10TH NFL: 20TH

HARBAUGH HEAD COACHING RECORDS (2008-17)

• Overall Career Record 100-69	• vs. Houston 4-2 (1-0 playoffs)
• Regular Season Record 90-64	• vs. NFC 22-17
• at Home 56-20	• Playoffs Record 10-5
• on Road 34-44	• Home Playoff Games 2-0
• vs. AFC 68-47	• Road Playoff Games 7-5
• vs. AFC North	• Super Bowl Record1-0



RAVENS WINS UNDER HARBAUGH

Including playoffs (10-5), the Ravens are 100-69 since **John Harbaugh** became head coach in 2008, producing the NFL's fourth-most total victories. "Harbs" has led the Ravens to 90 regular season wins, tying for sixth most since 2008.

TOTAL NFL WINS / INCLUDING PLAYOFFS (Since Harbaugh's 2008 Baltimore Arrival)

<u>Rk.</u>	<u>Team</u>	Total Wins
1.	New England Patriots	129
2.	Pittsburgh Steelers	109
3.	Green Bay Packers	107
4.	Baltimore Ravens	100
5.	New Orleans Saints	97

HARBAUGH SEASON -BY-SEASON

<u>Year</u>	Record	Playoffs (Result)
2017	5-5	TBD
2016	8-8	No Playoff Berth
2015	5-11	No Playoff Berth
2014	10-6	1-1 (Advanced to Divisional Round)
2013	8-8	No Playoff Berth
2012	10-6	4-0 (won Super Bowl XLVII)
2011	12-4	1-1 (Advanced to AFC Championship)
2010	12-4	1-1 (Advanced to Divisional Round)
2009	9-7	1-1 (Advanced to Divisional Round)
2008	11-5	2-1 (Advanced to AFC Championship)

HARBS IS HISTORICALLY GOOD

MOST PLAYOFF WINS BY A COACH / FIRST NINE SEASONS (Since 1970 Merger)

Coach (Team)	Playoff Wins	<u>Seasons</u>
Joe Gibbs (Was.)	11	1981-89
John Harbaugh (Bal.)	10	2008-16
George Seifert (SF, Car.)	10	1989-96, '99

THE HARBAUGH FILE

John Harbaugh has led the Ravens to a playoff berth in six (2008-12 & 2014) of his nine full seasons in Baltimore, and in 2012, captured the franchise's second Super Bowl title. Under his guidance, the Ravens have secured an appearance in three AFC Championships (2008, 2011 & 2012).

Here are several Harbaugh quick hits:

- The Ravens are one of seven teams with at least six playoff berths in the past nine seasons (2008-16): GB (8), NE (8), Bal. (6), Cin. (6), Ind. (6), Pit. (6) & Sea. (6).
- The Ravens' 10 playoff wins since 2008 rank second only to New England's 11.
- "Harbs" is the only head coach in NFL history to win a playoff game in each of his first four and five seasons.
- John and his brother, Jim (formerly of the 49ers), are the only head coaches to advance to three conference title games in the first five years as NFL bosses.
- Harbaugh is the only coach in NFL history to win a playoff game in six of the first seven seasons of a coaching career.
- In 2012, Harbaugh became the third coach (with Bill Cowher & Chuck Knox) since the 1970 merger to guide his team to the playoffs in each of his first five seasons.
- Harbaugh owns the second-most playoff wins (10, tied) by a coach in his first nine seasons (since the 1970 merger).
- With the Ravens' 2014 playoff berth, Harbaugh became one of eight coaches in NFL history to make the postseason in six of their first seven seasons coaching.
- For coaches to make the playoffs in at least six of their first nine years, "Harbs" is one of five active coaches to do so (Pete Carroll, Mike McCarthy, Andy Reid & Mike Tomlin).
- Harbaugh, Tom Landry (Dal.) and Tom Coughlin (Jax./NYG) own the most road playoff wins (7) by a HC in NFL history.

3-0-1

HEAD COACH JOHN HARBAUGH

ACTIVE HEAD COACH WINNING PERCENTAGE

John Harbaugh owns the seventh-best winning percentage (.592) among active coaches, compiling a 100-69 record (including playoffs). For coaches who've coached a minimum of 90 games, Harbaugh's record is sixth best.

ACTIVE HEAD COACHES / CAREER WINNING PERCENTAGE (Totals Include Regular Season and Playoff Games / Min. 40 Games)

<u>Rk.</u>	<u>Coach</u>	<u>Team</u>	<u>Seasons</u>	Record	Pct.
1.	Bill Belichick	Cle./NE	1991-95, 2000-17	271-127	.681
2.	Mike Tomlin	Steelers	2007-17	119-65	.647
3.	Mike McCarthy	Packers	2006-17	129-74-1	.635
4.	Bruce Arians	Cardinals	2013-17	46-30	.605
5.	Sean Payton	Saints	2006-17	108-72	.600
6.	Andy Reid	Phi./KC	1999-2017	190-130-1	.593
7.	John Harbaugh	Ravens	2008-17	100-69	.592
8.	Pete Carroll	NYJ/NE/Sea.	'94, '97-99, '10-17	119-83-1	.587

TRENDS UNDER HARBS

On grass
Artificial turf
September22-11
October
November
December
January
Leading at halftime71-17
Leading After 3 quarters79-14
When scoring first67-20
Positive or even turnover ratio71-26
Scoring 20 or more points73-26
Scoring 30 or more points34-4
Totaling 350 or more net yards47-22
Rushing for 150 or more yards 28-5
Holding opp. under 250 net yards 32-6
Holding opp. under 21 points73-14
Holding opp. under 15 points55-6

POSTSEASON SUCCESS: ACTIVE COACHES

PLAYOFFS WIN PERCENTAGE				SUPER BOWL TITLES
<u>Rk.</u>	<u>Coach</u>	Rec.	Pct.	1.Bill Belichick5
1.	Bill Belichick	26-10	.722	2. John Harbaugh 1
2.	John Harbaugh	10-5	.667	Pete Carroll 1
	Dan Quinn	2-1	.667	Mike McCarthy 1
4.	Sean Payton	6-4	.600	Sean Payton1
5.	Pete Carroll	10-7	.588	Mike Tomlin1

HARBAUGH'S PATH TO THE NFL

<u>Team</u>	<u>Position</u>	<u>Years</u>
Baltimore Ravens	Head Coach	2008-17
Philadelphia Eagles	Secondary	2007
Philadelphia Eagles	Special Teams Coord.	1998-2006
Indiana University	DBs/Special Teams Coord.	1997
University of Cincinnati	Assistant Head Coach	1995-96
University of Cincinnati	TEs/OLBs/RBs/Special Teams	1989-94
Morehead State	DBs/ST Coord./S&C Coach	1988
University of Pittsburgh	Tight Ends	1987
Western Michigan	Graduate Assistant	1984-86

RAVENS UNDER HARBAUGH: SINCE 2008



AFC TITLE GAMES (2nd Most - tied, Pit.)



ROAD PLAYOFF WINS (NFL High)



PLAYOFF WINS (2nd Most, NE - 11)



WINS AT HOME (3rd Most)



TOTAL VICTORIES (4th Most)

"John is the best coach I know, the best I've ever come across or competed against. I'm envious of the grasp he has of the entire game. I think offensively and with quarterback play, I'm right there with him. But I've got a ways to go in terms of special teams and understanding defense the way he does. I'm half as good as John is, but I'm trying."

- Jim Harbaugh on his brother, John



JERRY ROSBURG & SPECIAL TEAMS NOTES



ROSBURG LEADS RAVENS SPECIALISTS

SEASONS RAVENS: 10TH NFL: 17TH Special teams coordinator/associate head coach **Jerry Rosburg** has guided a stellar special teams group since arriving in Baltimore in 2008. Below are several standout notes about the coach and his successful group of specialists:

SIX PRO BOWLERS

• Six Ravens have earned eight combined Pro Bowl honors while playing for Rosburg: ST Brendon Ayanbadejo (2008), K Billy Cundiff (2010), RS Jacoby Jones (2012), K Justin Tucker (2013 & 2016), LS Morgan Cox (2015 & 2016) and P Sam Koch (2015).

PRIME KICKER & PUNTER

• Two-time Pro Bowl **K Justin Tucker**, who Rosburg scouted and helped sign as a rookie free agent, owns the NFL's most FGs (188) since entering the NFL in 2012. With an 89.5% career success mark, "Tuck" is the second-most accurate kicker in league history (188-of-210 on FGAs). Earning his first Pro Bowl nod in 2015, **P Sam Koch**'s 46.7 gross average ranked No. 9 in the NFL that season, while his 42.9 net average was No. 2. In 2014, Koch posted the NFL's No. 3 gross (47.4) and No. 1 net (43.3) averages, both career highs and Ravens records.

RAVENS' BIG RETURNS

• Led by Pro Bowl RS Jacoby Jones in the 2012 Super Bowl season, Baltimore ranked first in the NFL in KOR average (27.3). Jones, who became the first player ever to record dual KORs of at least 105 yards in a career, tied for a league-leading 3 kick return TDs (2 KORs & 1 PR). He also tied an NFL record for longest KOR in a Super Bowl with his 108-yard KOR-TD. (In 2014's game at Pit., he added another 108-yarder to his resume, marking 4 total KOR-TDs over 100 yards in his career.)

2017: RAVENS RETURN GAMES SOARS IN WEEK 6 VS. CHICAGO

• In Week 6 vs. Chicago, for the first time in franchise history, the Ravens returned a kickoff and punt return for a TD in the same game. **RB Bobby Rainey Jr.** posted a 96-yard KOR-TD, while **WR Michael Campanaro** registered a 77-yard PR-TD. The Ravens are the first NFL team to have KOR and PR touchdowns in the same game since 2013, when Detroit and Kansas City each accomplished the feat on 12/8/13.

BALTIMORE BLOCK PARTY

Since 2014, the Ravens have produced the NFL's most blocked kicks (12, tied), including an NFL-high 4 (tied, Mia.) in 2016.

MOST BLOCKED KICKS
(Since 2014)

<u>Rk.</u>	<u>Team</u>	Blocks
1.	Baltimore	12
	Miami, New England.	. 12
	Philadelphia	. 12

MOST BLOCKED KICKS (2016 Season)

<u>Rk.</u>	<u>Team</u>	Blocks
1.	Baltimore	4
	Miami	4
3.	Five Teams	3

RAVENS' NFL-HIGH 12 BLOCKS: BREAKDOWN (SINCE 2014)

Total Blocks 12	1st Qtr 2	When Losing 8
FG Blocks 6	2nd Qtr 1	When Winning 2
PAT Blocks 3	3rd Qtr 3	When Tied 2
Punt Blocks 3	4th Qtr 6	Record w/ Block 7-5







J. Tucker FGs Made
J. Tucker Points Scored
J. Tucker Career FG %
NFL's Most (tied) Since '12 NFL's Second Most Since 2012
Second Best in NFL History





Ravens Total Kick Return TDs NFL's Second Most (tied, KC) Since 2011

FIVE STRAIGHT IN THE TOP 5

In the past five full seasons (2012-16), the Ravens' special teams units have consistently been acknowledged as one of the league's best. In the annual special teams report from *The Dallas Morning News*, senior NFL writer Rick Gosselin has ranked Baltimore in the NFL's Top 5 for five-straight seasons.(Gosselin's report is recognized by NFL teams as a special teams measuring stick.)

RAVENS SPECIAL TEAMS RANKINGS IN THE DALLAS MORNING NEWS' ANNUAL REPORT (Past Five Full Seasons)

<u>Season</u>		Ra	nking
2016.			5th
2015.			1st
2014.			5th
2013.			5th
2012			2nd

No other NFL team has been in the Top 5 in each of the past five full seasons.

TOP KOR AVERAGE

Since 2008, when **Jerry Rosburg** became the Ravens' ST coordinator, Baltimore owns the NFL's No. 1 KOR average (25.3).

NFL KICKOFF RETURN AVERAGE (Since 2008 / Rosburg's Baltimore Tenure)

<u>Rk.</u>	<u>Team</u>	<u>KOR</u>	<u>Yards</u>	Avg.	Long	<u>TDs</u>
1.	Baltimore Ravens	427	10,810	25.3	108t	7
2.	Minnesota Vikings	490	12,035	24.6	109t	10
3.	Atlanta Falcons	361	8,635	23.9	102t	1
	Seattle Seahawks	439	10,475	23.9	105t	5
5.	New York Jets	483	11,481	23.8	107t	6

MARTY MOI

MARTY MORNHINWEG & OFFENSIVE NOTES

MARTY MANS THE OFFENSE

Marty Mornhinweg was elevated to offensive coordinator on Oct. 10, 2016. A 23-year NFL coaching veteran, Mornhinweg, who joined Baltimore as QBs coach in 2015, is a former head coach of the Lions (2001-02). He has also served as offensive coordinator for the New York Jets (2013-14), Philadelphia Eagles (2004-12) and San Francisco 49ers (1997-2000).

FIVE PRO BOWLERS

• Throughout his NFL coaching career, five quarterbacks have earned Pro Bowl honors under Mornhinweg's direction: Michael Vick, Donovan McNabb, Steve Young, Jeff Garcia and Brett Favre.





MARTY'S NFL COORDINATOR ROLES

1997-2000: 49ers - Offensive Coordinator/QBs Coach

- During this span, SF offense ranked third in total net yards (364.6 ypg), including third in rushing (131.4 ypg) and fifth in passing (233.2 ypg).
- In 1999, the 49ers boasted the NFL's No. 1 rush offense (130.9 ypg).
- In 1998, SF offense ranked No. 1 in the NFL (425.0 ypg), including first in rushing (159.0 ypg) and second in passing (266.0 ypg).

2004-12: Eagles - Offensive Coordinator/Asst. Head Coach

- Under Mornhinweg, 10 offensive players earned a total of 17 Pro Bowl honors. Philly set a then-franchise best with 6,386 total net yards in 2011.
- In his first season (2004) guiding the offense, Philadelphia advanced to Super Bowl XXXIX.

2013-14: NY Jets - Offensive Coordinator

- Jets ranked third in the NFL rush offense (138.7 ypg) during this span.
- In 2014, helped guide a rushing attack that finished third in the NFL (142.5 ypg) behind RBs Chris Ivory and Chris Johnson.

2016: Baltimore Ravens - Offensive Coordinator

• QB Joe Flacco threw for a franchise-record 4,317 yards.

TOP "O" UNDER HARBAUGH

The Ravens' Top 6 all-time single-game offensive outputs have come during the **John Harbaugh/QB Joe Flacco** Era, including a 496-yard performance vs. Miami with **Marty Mornhinweg** as O.C. in 2016.

RAVENS TOP TOTAL NET YARDS (Single-Game History)

Cama/Data

<u>rarus</u>	<u>Game/Date</u>	Results
553	09/25/11 at STL	W, 37-7
548	12/13/09 vs. Det.	W, 48-3
533	12/23/12 vs. NYG	W, 33-14
503	09/23/12 vs. NE	W, 31-30
501	09/13/09 vs. KC	W, 38-24
496	12/04/16 vs. Mia.	W, 38-6

BALTIMORE RAVENS MOST TOTAL YARDS (Since 2012 / Past Five Years)

12/23/12 vs. NYG	533
09/23/12 vs. NE	503
12/04/16 vs. Mia	496
09/20/15 at Oak	493
10/12/14 at TB	475
09/28/14 vs. Car	454

RUN GAME QUICK HITS

- ✓ Under John Harbaugh (since 2008), the Ravens have averaged the NFL's 13th-most rushing yards per game (115.2).
- ✓ Since 2008, the Ravens' 131 rushing TDs rank ninth in the NFL.
- ✓ Under Harbaugh, when rushing for at least 125 yards in a game, the Ravens have produced a 48-9 record. Baltimore is 28-5 when rushing for at least 150 yards during the Harbaugh Era.

RAVENS' BEST MARKS

With Marty Mornhinweg as a member of the Ravens' coaching staff (QBs coach in 2015 & O.C. for much of 2016), Baltimore tallied the Top 2 net passing yards seasons in team history. (The Ravens also posted the second-most net yards in team history in 2015.)

RAVENS "O" OUTPUT / SINGLE-SEASON HISTORY

NET PASSIN	IG YARDS	TOTAL NET YARDS				
<u>Year</u>	<u>Yards</u>	<u>Year</u>	<u>Yards</u>			
2015	4,271	2014	5,838			
2016	4,100	2015	5,749			
1996	3,978	1996	5,723			

PRIME PROTECTION

Since 2014 (a 58-game span), Baltimore's 98 sacks permitted rank as the NFL's second fewest. The Ravens have allowed zero sacks in 14 games since 2014, a mark that ranks as the NFL's third most.

NFL'S FEWEST SACKS ALLOWED / SINCE 2014

<u>Rk.</u>	<u>Team</u>	Sack
1.	Oakland Raiders	94
2.	Baltimore Ravens	98
3.	New Orleans Saints	99

ZERO SACKS ALLOWED / GAMES / SINCE 2014

Oakland Raiders			 					.15
New York Giants			 					.15
Baltimore Raven	s.							14
Pittsburgh Steele	rs		 					.13



RB Alex Collins' YPC Rushing Average (No. 6 in 2017)



2017 Games w/ at Least 135 Rushing Yards (All Victories)



Rushing Yards by RB Alex Collins (NFL's 14th-best mark)



Rushing Yards Per Game by Ravens in 2017 (NFL's 13th-best mark)

3 0

DEAN PEES & DEFENSIVE NOTES

PEES A PREMIER DEFENSIVE COORDINATOR

Defensive coordinator **Dean Pees** led the Ravens' seventh-ranked defense (322.1 ypg) in 2016, marking the sixth time a defense has finished in the NFL's Top 10 with Pees at the helm (despite only nine years of D.C. experience). Dating back to 1990 (the past 27 seasons), Pees ranks first (tied, Jim Bates) in percentage of Top 10 finishes (.667) as a defensive coordinator.

PERCENTAGE OF TOP 10 FINISHES AS A DEFENSIVE COORDINATOR / SINCE 1990 (Minimum Six Years of Coordinator Experience)

<u>Rk.</u>	Defensive Coordinator (Teams)	Pct. of Top	10 Finishes
1.	Dean Pees (NE/Bal.)	.667	(6 of 9)
	Jim Bates (Atl./Mia./GB/Den./TB)	.667	(6 of 9)
3.	Monte Kiffin (Min./NO/TB/Dal.)	.647	(11 of 17)
4.	Dave Campo (Dal./Cle.)		(4 of 7)
	Marvin Lewis (Bal./Was.)	.571	(4 of 7)
	Tim Lewis (Pit./NYG)	.571	(4 of 7)
4.	Marvin Lewis (Bal./Was.)	.571	(4 of 7)



DEFENSIVE QUICK HITS

- ✓ The Ravens are one of three teams (Denver & Seattle) to finish in the Top 10 on defense in each of the past three full seasons.
- ✓ Ranking seventh overall (322.1 ypg) in 2016, it marked the 12th time in the past 14 seasons that Baltimore boasted a Top 10 unit.
- ✓ In 2016, Baltimore extended its NFL record to 21-consecutive seasons of not permitting over 4.0 yards per carry (3.7 average).

ALL-TIME RAVENS 'D' COORDINATORS

Dean Pees is another standout in a long line of great Ravens defensive coordinators, four of whom have gone on to become NFL head coaches: Marvin Lewis (1996-2001), Mike Nolan (2002-04), Rex Ryan (2005-08) and Chuck Pagano (2011).

RAVENS ALL-TIME DEFENSIVE COORDINATORS

Dean Pees (2012-17)*		Rex Ryan (2005-08)
Chuck Pagano (2011)		Mike Nolan (2002-04)
Greg Mattison (2009-10)	ı	Marvin Lewis (1996-2001)*

^{*} Super Bowl-winning "D" Coordinator

GET 'EM OUT

Since **Dean Pees** was named "D" coordinator in 2012, Baltimore has forced the NFL's third-most (tied) three-&-outs (269).

DEFENSIVE THREE-AND-OUTS / SINCE 2012

Rk. Team	3-&-Out Drives
 Denver Broncos 	301
2. Houston Texans	277
3. Baltimore Ravens	269
Arizona Cardinals	269
New York Jets	269

2017 DEFENSIVE NUMBERS TO RAVE ABOUT

16

A league-best interceptions by the Ravens' defense, including 3 in Week 11's 23-0 shutout win at Green Bay.

23

Total take-aways (16 INTs & 7 FRs) by the Ravens, tying (Jax.) for the NFL's most.

66.9

Defensive passer rating for Baltimore, ranking as the NFL's second-best mark entering Week 12. (Jax. is first at 64.5.)

RAVENS "D" UNDER HARBAUGH (SINCE '08)


Dean Pees leads a defensive unit that, during the **John Harbaugh** Era (2008-17), has been superb.

POINTS PER GAME ALLOWED	TOUCHDOWNS ALLOWED
1. Pittsburgh 18.6	1. Pittsburgh306
2. Baltimore 19.0	2. Baltimore 308
3. New England 19.5	3. Seattle 323
TOTAL NET YARDS ALLOWED	OPPONENT PASSER RATING
1. Pittsburgh 305.8	1. Baltimore79.2
2. Baltimore 316.2	2. Cincinnati 80.1
3. NY Jets 316.7	3. Pittsburgh 80.9
RUSHING YARDS ALLOWED	THIRD-DOWN DEFENSE
1. Pittsburgh 92.6	1. Houston 35.6
2. Baltimore 98.3	2. Baltimore 35.9
3. NY Jets 100.4	3. Denver 36.1

SHUTOUTS IN 2017

The Ravens have posted an NFL-high 13 shutouts since their 1996 inception, a mark that includes three opponent "blankings" this season. Baltimore is the fifth team – and first since 2003 (NE) – in the past 30 years to record at least three shutouts in a season.

OZZIE NEWSOME / PERSONNEL NOTES



THE WIZARDRY OF OZ

Ozzie Newsome's legacy is unlike any the game has seen. Known throughout all of sports as a premier leader, Newsome is a Hall of Fame player, the architect of Baltimore's 2000 and 2012 Super Bowl championship teams and an elite personnel evaluator who became the NFL's first African American GM.

OZZIE NEWSOME CAREER SNAPSHOT

- NFL's first African American General Manager (promoted in 2002)
- Architect of Ravens 2000 & 2012 Super Bowl Championship Teams
- NFL Executive of the Year (2000)
- Pro Football Hall of Fame (class of 1999)
- State of Alabama Hall of Fame (class of 1995)
- National Football Foundation College Hall of Fame and NCAA Hall of Fame (class of 1994)
- 13-Year NFL Tight End with Cleveland Browns (1978-90)
- Three-Time Pro Bowler (1981, 1984-85)
- Four-Time Cleveland Touchdown Club Offensive Player of the Year
- Current Member of Two Major NFL Policy-Making Groups:
 Competition Committee and Player Care Foundation Board

FIRST-ROUND FINDS

Led by **Ozzie Newsome**, the Ravens have selected 22 players in the NFL Draft's first round. These picks have earned 58 combined Pro Bowls, many All-Rookie honors, multiple Defensive Player of the Year Awards and two Super Bowl MVP honors.

RAVENS ALL-TIME FIRST-ROUND DRAFT PICKS

<u>Year</u>	<u>Name</u>	<u>Pick</u>	Pro Bowls
1996	T Jonathan Ogden*	4	11
1996	LB Ray Lewis* ++ ~	26	13
1997	LB Peter Boulware*	4	4
1998	CB Duane Starks*	10	
1999	CB Chris McAlister*	10	3
2000	RB Jamal Lewis*=	5	1
2000	WR Travis Taylor	10	
2001	TE Todd Heap*	31	2
2002	S Ed Reed* +	24	9
2003	OLB Terrell Suggs* +	10	6
2003	QB Kyle Boller	19	
2005	WR Mark Clayton*	22	
2006	DT Haloti Ngata*	12	5
2007	G Ben Grubbs*	29	2
2008	QB Joe Flacco^ ~	18	
2009	T Michael Oher*	23	
2011	CB Jimmy Smith	27	
2013	S Matt Elam	32	
2014	LB C.J. Mosley*	17	2
2015	WR Breshad Perriman	26	
2016	T Ronnie Stanley	6	
2017	CB Marlon Humphrey	16	

- ~ Super Bowl MVP + Defensive Player of the Year Awards
- = Offensive Player of the Year Award

HOMEGROWN PRO BOWLERS

Year Drafted (Rd.)	<u>Name</u>	Pro Bowls
1996 (1st)	LB Ray Lewis	13
1996 (1st)	T Jonathan Ogden	11
2002 (1st)	S Ed Reed	9
2003 (1st)	OLB Terrell Suggs	6
2007 (3rd)	G Marshal Yanda	6
2006 (1st)	DT Haloti Ngata	5
1997 (1st)	OLB Peter Boulware	4
1999 (1st)	CB Chris McAlister	3
2008 (2nd)	RB Ray Rice	3
2015 (RFA)	LS Morgan Cox #	2
2001 (1st)	TE Todd Heap	2
1996 (5th)	WR/RS Jermaine Lewis	2
2007 (4th)	FB Le'Ron McClain	2
2014 (1st)	LB C.J. Mosley	2
2000 (6th)	OLB Adalius Thomas	2
2012 (RFA)	K Justin Tucker #	2
2007 (1st)	G Ben Grubbs	1
2013 (4th)	FB Kyle Juszczyk	1
2006 (6th)	P Sam Koch	1
2000 (1st)	RB Jamal Lewis	1
2002 (RFA)	LB Bart Scott #	1

Undrafted rookie free agent **Bold** indicates 2016 Pro Bowler



HOMEGROWN RAVENS
RAVENS PRO BOWL
PLAYERS TO Earn Pro Bowls



RAVENS
ROOKIE FREE AGENTS
To Earn Pro Bowls

"Really, Ozzie is an ambassador for the NFL, period. I think about three 'C's' when I think about Ozzie: classy, consistency and championships. That's what I think about. We're all chasing Ozzie Newsome, man. He doesn't talk about it, but go in his office, he's got skins on the wall. He doesn't have to talk about it. His resume says it all for him." — Jerry Reese, Giants GM

3

OZZIE NEWSOME / PERSONNEL NOTES

AN ELITE CLUB

The Baltimore Ravens have won two Super Bowl titles during their 21-year history, capturing the Lombardi Trophy in 2000 and 2012. Baltimore is just one of four NFL franchises to win multiple World Championships since 2000.



MOST SUPER BOWL CHAMPIONSHIPS (Since 2000 Season)

tles	<u>Team</u>	<u>Seasons</u>
5	New England Patriots	2001, '03-04, '14, '16
2	Baltimore Ravens	2000, '12
2	New York Giants	2007, '11
2	Pittsburgh Steelers	2005, '08

CONSISTENT CONTENDERS

The Baltimore Ravens have earned 10 playoff berths in their history (2014, 2012, 2011, 2010, 2009, 2008, 2006, 2003, 2001, 2000). Baltimore's 10 berths from 2000-16 rank fourth in the AFC and tie (Philadelphia) for sixth overall in the NFL.

MOST NFL PLAYOFF BERTHS (2000-16 / Past 17 Full Seasons)

<u>AFC</u>	<u>NFC</u>
14 - New England	13 - Green Bay
13 - Indianapolis	11 - Seattle
11 - Pittsburgh	10 - Philadelphia
10 - Baltimore	8 - NY Giants

PLAYOFFS SINCE 2008

Baltimore is one of seven teams to earn a playoff berth six of the past nine seasons. In each of those respective playoff years, the Ravens won at least one playoff games.

MOST NFL PLAYOFF BERTHS/ 2008-16 / PAST NINE SEASONS

Berths	<u>Team</u>	<u>Seasons</u>
8	Green Bay Packers	2009-16
8	New England Patriots	2009-16
6	Baltimore Ravens	2008-12, 2014
6	Cincinnati Bengals	2009, 2011-15
6	Indianapolis Colts	2008-10, 2012-14
6	Pittsburgh Steelers	2008, 2010-11, 2014-16
6	Seattle Seahawks	2010, 2012-16

RAVENS "20/20" CLUB

The Ravens' "20/20 Club" includes members of the team's personnel staff who started with the Ravens as young assistants and grew into evaluators with more input. The term "20/20" refers to hiring 20-year-olds for \$20,000. But according to **Ozzie Newsome**: "The guys actually started when they were a little older than 20 and for more than \$20,000, but that's what we call them."

RAVENS "20/20 CLUB" GRADUATES / CURRENT SCOUTS

<u>Name</u>	Joined Ravens	<u>Current Title</u>
George Kokinis (Cle.) 1991	Senior Personnel Assistant
Eric DeCosta	1996	Assistant General Manager
Joe Hortiz	1998	Director of College Scouting
Chad Alexander	1999	Asst. Dir. of Pro Personnel
Mark Azevedo	2005	Northeast Area Scout
David Blackburn	2007	West Area Scout
Andrew Raphael	2013	Southeast Area Scout
Brandon Berning	2015	Midwest/SW Area Scout

UNDRAFTED GEMS

Undrafted rookie free agents LB Bam Bradley, CB Jaylen Hill, FB/DL Patrick Ricard made the Ravens' 2017 Week 1 roster. Their statuses marked the 14th-straight season a RFA has made Baltimore's roster, tying for the NFL's second-longest active streak.

CONSECUTIVE SEASONS W/ ROOKIE FA ON WEEK 1 ROSTER (Current NFL Streaks)

<u>Rk.</u>	<u>Team</u>	<u>Seasons</u>
1.	Indianapolis Colts	18
2.	Baltimore Ravens	14
	Denver, New England	14

ROOKIE FREE AGENTS

The Ravens have a history of unearthing rookie free agent gems. On their Week 12 roster, Baltimore has 13 players who entered the NFL as RFAs. Of those, nine were originally signed by the Ravens.

ORIGINAL RAVENS ROOKIE FA SIGNINGS / WEEK 12 ROSTER

2010: LS Morgan Cox	2016: G/C Matt Skura
2012: K Justin Tucker	2017: CB Jaylen Hill
2014: T James Hurst	2017: FB/DL Patrick Ricard
2016: LB Patrick Onwuasor	2017: G Maurquice Shakir
2016: DT Michael Biorce	

RAVENS SUCCESS ACROSS THE DRAFT BOARD

1st-	Jonathan Ogden (196), Ray Lewis (196), Peter Boulware (197), Chris McAlister (199), Jamai Lewis (100), Todd Heap (101), Ed Reed
ist —	('02), Terrell Suggs ('03), Haloti Ngata ('06), Joe Flacco ('08), Jimmy Smith ('11), C.J. Mosley ('14), Ronnie Stanley ('16)

2nd → Jamie Sharper ('97), Ray Rice ('08), Torrey Smith ('11), Courtney Upshaw ('12), Kelechi Osemele ('12), Timmy Jernigan ('14)

🔁 📥 Casey Rabach ('01), Marshal Yanda ('07), Lardarius Webb ('09), Brandon Williams ('13), Crockett Gillmore ('14)

4th — Edwin Mulitalo ('99), Jarret Johnson ('03), Le'Ron McClain ('07), Dennis Pitta ('10), Kyle Juszczyk ('13), Alex Lewis ('16), Tavon Young ('16)

= Jermaine Lewis ('96), Dawan Landry ('06), Arthur Jones ('10), Pernell McPhee ('11), Rick Wagner ('13), John Urschel ('14)

Adalius Thomas ('00), Chester Taylor ('02), Sam Koch ('06), Haruki Nakamura ('08), Tyrod Taylor ('11)

7th — DeAngelo Tyson ('12), Michael Campanaro ('14)

Mike Flynn ('97), Priest Holmes ('97), Will Demps ('02), Bart Scott ('02), Ma'ake Kemoeatu ('02), Jameel McClain ('08), Dannell Ellerbe ('09), Morgan Cox ('10), Justin Tucker ('12), Zach Orr ('14), Michael Pierce ('16)

3

IRONMEN & TURNOVER NOTES

NFL IRONMEN

Among active NFL players, Ravens **P Sam Koch** (186) & **CB Brandon Carr** (154) each rank third and second at their respective positions for current streaks of most consecutive games played. Koch's streak also ranks as the longest in Ravens history.

CONSECUTIVE GAMES PLAYED / CURRENT NFL STREAKS

PUNTERS	CORNERBACKS
1. Shane Lechler (Hou.) 248	1. William Gay (Pit.)170
2. Donnie Jones (Phi.) 202	2. Brandon Carr (Bal.) 154
3. Sam Koch (Bal.) 186	3. Patrick Peterson (Ari.) 106
4. Brett Kern (Ten.) 154	4. Justin Bethel (Ari.) 90

CARR IS THE IRON HORSE

Ravens **CB Brandon Carr**'s 154-consecutive starts rank as the NFL's longest active streak among defensive players, and it stands fifth overall among all NFL position players.

NFL CONSECUTIVE GAMES STARTED / CURRENT STREAKS

<u>Rk.</u>	<u>Player</u>	Game
1.	Eli Manning (NYG)	209
2.	Philip Rivers (LAC)	186
3.	Jason Witten (Dal.)	173
4.	Donald Penn (Oak.)	166
5.	Brandon Carr (Bal.)	154*
6.	Andy Levitre (Atl.)	138
7.	Glover Quin (Det.)	126

^{*} longest streak among NFL defenders

RAVENS IRONMEN

RAVENS CONSECUTIVE GAMES PLAYED / CURRENT STREAKS

<u>Rk.</u>	<u>Plaver</u>	<u>Game</u> :
1.	Sam Koch	186
2.	Justin Tucker	90
3.	Anthony Levine Sr.	74

RAVENS CONSECUTIVE GAMES PLAYED / ALL-TIME STREAKS

<u>Rk.</u>	<u>Player</u>	<u>Games</u>	<u>Years</u>
1.	Sam Koch	186	2006-present
2.	Jarret Johnson	129	2003-11
3.	Joe Flacco	122	2008-2015
4.	Peter Boulware	111	1997-2003
5.	Matt Stover	110	2002-08

BALTIMORE RAVENS MOST ALL-TIME GAMES PLAYED

<u>Rk.</u>	<u>Player</u>	<u>Games</u>	<u>Years</u>		
1.	Ray Lewis	228	1996-2012		
2.	Matt Stover	207	1996-2008		
	Terrell Suggs	207	2003-present		
4.	Sam Koch	186	2006-present		
5.	Jonathan Ogden	177	1996-2007		
6.	Ed Reed	160	2002-12		
7.	Joe Flacco	148	2008-present		
8.	Marshal Yanda	146	2007-present		
9.	Jarret Johnson	143	2003-11		
10.	Chris McAlister	135	1999-2008		
	Haloti Ngata	135	2006-14		
12.	Kelly Gregg	134	2001-10		
13.	Mike Flynn	133	1998-2007		
	Todd Heap	133	2001-10		

TURNOVER MARGIN SINCE 2008

<u>Rk.</u>	<u>Team</u>	Take-Aways	Give-Aways	Turnover Diff.
1.	New England	274	149	+125
2.	Green Bay	273	175	+98
4.	Kansas City	245	204	+41
4.	Seattle	248	208	+40
5.	Baltimore*	255	218	+37
6.	Atlanta	241	206	+35
7.	San Francisco	239	206	+33
8.	Carolina	269	238	+31

^{*} Ravens (+8) rank No. 3 (tied, NE) in the NFL in 2017.

2017 TURNOVER DIFFERENTIAL

- Entering Week 12, the Ravens' +8 turnover ratio ranks third in the NFL (tied with New England).
- Baltimore's 23 total take-aways (16 INTs & 7 FRs) rank No. 1 in the NFL (tied with Jacksonville).
- The Ravens' 16 interceptions rank No. 1 in the NFL entering Week 12. (Eagles are second with 14.)
- After registering a +4 turnover ratio in Week 1 at Cincinnati, the Ravens followed up that performance with a +3 outing vs. Cleveland. (Both performances yielded wins.)
- In each of those games, Baltimore produced 5 take-aways, marking the first time in franchise history the Ravens have boasted back-to-back games forcing 5 turnovers.

TURNOVER TABLE SINCE 2000

<u>Year</u>	TA/TO	Plus/Minus	<u>Record</u>
2017	23/15	+8	5-5
2016	28/23	+5	8-8
2015	14/28	-14	5-11
2014	22/20	+2	10-6
2013	24/29	-5	8-8
2012	25/16	+9	10-6
2011	26/24	+2	12-4
2010	27/20	+7	12-4
2009	32/22	+10	9-7
2008	34/21	+13	11-5
2007	23/40	-17	5-11
2006	40/23	+17	13-3
2005	26/36	-10	6-10
2004	34/23	+11	9-7
2003	41/38	+3	10-6
2002	31/32	-1	7-9
2001	28/36	-8	10-6
2000	49/26	+23	12-4
Total	527/472	+55	162-120

ravens are...

Since 2000, here are the Ravens' records in a	game:
When turnover ratio is +2 or better	. 73-5
When turnover ratio is +1 or better	105-16
When turnover ratio is even	29-21
When turnover ratio is negative	27-81

Note: Since 2000, the Ravens own a 73-5 record when posting at least a +2 turnover margin in a game, with the only losses coming in 2010 (23-20 OT at NE), 2012 (24-23 at Phi.), 2014 (34-33 vs. SD) and twice in 2016 (27-23 at NYG & 30-23 at NE).

THAT M&T MAGIC



AT HOME UNDER HARBAUGH

Under John Harbaugh (since 2008) the Ravens own the NFL's third-best home winning percentage (.737), going 56-20 at M&T Bank Stadium.

NFL'S BEST REGULAR SEASON HOME RECORDS (John Harbaugh Era / Since 2008)

<u>Rk.</u>	<u>Team</u>	<u>Record</u>	Pct.
1.	New England Patriots	65-12	.844
2.	Green Bay Packers	58-19-1	.750
3.	Baltimore Ravens	56-20	.737
4.	Pittsburgh Steelers	55-21	.724
5	New Orleans/Seattle	52-25	675

RAVENS DOMINATE AT HOME

Simply put, the Ravens have been dominant at home since the day they arrived in Baltimore. Below are the Ravens' respective home records and corresponding NFL rankings during several periods.

RAVENS HOME RECORDS / NFL RANKINGS

<u>Time Period (Milestone)</u>	Record	NFL Rank
Since 2010 (Past Eight Seasons)	44-16	4
Since 2008 (John Harbaugh's Arrival)	56-20	3
Since 2000 (First Super Bowl Season)	102-38	2
Since 1998 (M&T Bank Stadium Opened)	110-46	3
Since 1996 (Team's Inception)	117-54-1	5

TOP "D" AT HOME

Baltimore has permitted an NFLbest 16.4 ppg at home during the John Harbaugh Era. Under "Harbs," the Ravens are 29-0 at home when allowing 10 points or fewer. In 18 of those games, the Ravens gave up no more than 7 points.

FEWEST POINTS/GAME ALLOWED AT HOME (Since 2008)

<u>Rk.</u>	<u>Team</u>	<u>PPG</u>
1.	Baltimore	16.4
2.	Pittsburgh	17.8
	Seattle	17.8

AT HOME, RAVENS ARE...

- Under John Harbaugh, the Ravens are 17-3 in November home games, producing the NFL's best record. The Ravens have won 15 of their past 17 home games during the month and went 3-0 in 2016.
- Under Harbaugh, the Ravens are 15-2 in September home games. The Ravens have won 18 of their past 20 home games in the month of September.
- The Ravens are 14-7 at home in the month of December under Harbaugh and 34-15 in such games during their history.
- Under coach Harbaugh, the Ravens are 21-8 in home games played against AFC North foes.
- Baltimore has won 16 of its last 21 home games vs. AFC North foes.
- Baltimore has won 18 of its last 22 home games vs. NFC teams.
- The Ravens are 12-3 at home all time against teams from the West Coast (Oak. - 5-1, SD - 3-1, SF - 2-0 and Sea. - 2-1).
- In the Ravens' history, Baltimore has hosted 17 games when the temperature was below 40 degrees. Impressively, the Ravens are 15-2 in these contests, winning 15 of the past 16.

RAVENS DEFENSE AT HOME (SINCE 2008)



Game Allowed (NFL's Fewest)



Opponent Passer Rating (NFL's Best)



Yards Per **Game Allowed** (NFL's Second Fewest)

M&T BANK STADIUM FAST FACTS

✔ Dating back to 2008, the Ravens have outscored opponents 1,871 to 1,244 at home. In their 56 wins during this span, the margin of victory has been a strong 14.1 points per game.

QUITE THE HOME HISTORY

The Ravens' "D" has been stout at home for many seasons. Since 2003, Baltimore ranks first in fewest points allowed per game (16.3) among home teams. The Ravens have also registered the top mark in terms of fewest yards allowed per game (291.8).

BEST NFL DEFENSES AT HOME / SINCE 2003

POINTS PER GAME

(Fewest Allowed)

1. Baltimore 16.3

TOTAL DEFENSE (Fewest Yards Allowed) 1. Baltimore 291.8 2. Pittsburgh.... . . 294.5 3. NY

2. Pittsburgh	2. New England 17.2 3. Seattle
INTERCEPTIONS (Most in NFL)	SACKS (Most in NFL)
1. Baltimore	1. Minnesota 324
Green Bay 146	2. Baltimore312
3. Cincinnati 144	3. Seattle 304
4. New England 143	4. LA Rams 303



ALL-TIME RESULTS / TRENDS

RAVERS ALL-THAL RECORDS			
	Overall Record	<u>Home</u>	<u>Away</u>
Overall			
In M&T Bank Stadium (since 1998)			
Coached by Ted Marchibroda	16-31-1	11-12-1	5-19
Coached by Brian Billick	80-64	50-22	30-42
Coached by John Harbaugh			34-44
vs. AFC Teams	144-123		53-75
vs. AFC North	54-39		21-25
vs. AFC Central (1996-2001)	26-28		13-14
vs. AFC East	22-21		6-16
vs. AFC South			5-12
vs. AFC West	23-18		8-11
vs. NFC Teams			
vs. NFC North		5-2	2-6
vs. NFC Central (1996-2001)			0-4
vs. NFC East	13-9-1	8-2-1	5-7
vs. NFC South		5-3	5-3
vs. NFC West			4-8
On Monday Night Football - ABC/ESPN			
On NBC/ESPN - Sunday Night or Thursday Night	16-13		4-8
On NFL Network		4-0	2-2
In Overtime	12-11-1		5-7
Ravens Shutout Wins		6-0	7-0
In Season Openers	10-11	7-4	4-7
Indoors		n/a	6-15

RAVENS ALL-TIME RECORDS

Note: Baltimore has played in Houston's Reliant/NRG Stadium five times (3-2), Indy's Lucas Oil Stadium twice (0-2) and Dallas' Texas Stadium once (1-0). Three of those games at Reliant Stadium (12/13/10, 10/21/12 & 12/21/14) came when the roof was closed, meaning those games were "indoors," while the other games listed are considered "outdoors" due to open roofs.

In August		0-1	0-0
In September			16-22
In October			16-30
In November			22-26
In December	47-38		13-23
In January	5-4		2-4

RAVENS RESULTS WHEN...

<u>Team</u>	Since 2000	Since 2008	<u>2017</u>	<u>Offense</u>	Since 2000	Since 2008	<u>2017</u>
<u>ream</u> Record				Scoring 20 or more points	124-41	73-26	5-2
vs. AFC North (since 2002)				Scoring 30 or more points			
vs. AFC				Having 20 or more first downs			
vs. NFC				_			
Home				Totaling 350 or more net yards			
Away				At least 35 minutes time of poss.			
On grass				Rushing for 150 or more yards	53-13	28-5	2-0
Artificial turf				When not throwing an INT	88-20	50-13	2-1
Outdoors				With a 100-yard rusher	52-20	24-7	1-0
Indoors				Without a 100-yard rusher			
September				With a 100-yard receiver			
October							
December				Without a 100-yard receiver			
January		-		With a 300-yard passer			
Leading at halftime				Without a 300-yard passer	141-102	72-51	5-5
Leading at nantime			50				
Trailing at halftime	27-84	14-42	0-5	Defense	Since 2000	Since 2008	2017
Trailing at halftime				<u>Defense</u> When scoring a defensive TD	Since 2000	Since 2008	2017
Tied at halftime	9-13	5-5	0-0	When scoring a defensive TD	40-7	18-5	2-0
Tied at halftime	9-13	5-5 1-2	0-0 0-0	When scoring a defensive TD When returning an INT for a TD .	32-3	18-5 14-2	2-0
Tied at halftime	9-13 3-6 37-16	5-5 1-2 79-14	0-0 0-0 5-0	When scoring a defensive TD When returning an INT for a TD . When returning a fumble for a T	40-7 32-3 D8-4	18-5	2-0 1-0 1-0
Tied at halftime Tied after 3 quarters Leading After 3 quarters Trailing after 3 quarters	9-13 3-6 137-16 23-97	5-5 1-2 79-14 10-51	0-0 0-0 5-0 0-5	When scoring a defensive TD When returning an INT for a TD .	40-7 32-3 D8-4	18-5	2-0 1-0 1-0
Tied at halftime	9-13 3-6 137-16 23-97 68-65	5-5 1-2 79-14 10-51 37-41	0-0 0-0 5-0 0-5 0-2	When scoring a defensive TD When returning an INT for a TD . When returning a fumble for a T	40-7 32-3 D8-4 89-36	18-5 14-2 4-3 43-22	2-0 1-0 1-0 5-2
Tied at halftime	9-13 3-6 137-16 23-97 68-65 39-37	5-5 1-2 79-14 10-51 37-41 23-23	0-0 0-0 5-0 0-5 0-2	When scoring a defensive TD When returning an INT for a TD. When returning a fumble for a TRecording 3 or more sacks Holding opp. under 250 net yard		18-5 14-2 4-3 43-22 32-6	2-0 1-0 1-0 5-2 3-0
Tied at halftime Tied after 3 quarters Leading After 3 quarters Trailing after 3 quarters Decided by 7 points or less	9-133-6	5-5	0-0 0-0 5-0 0-5 0-2 0-2 5-1	When scoring a defensive TD When returning an INT for a TD. When returning a fumble for a TR Recording 3 or more sacks Holding opp. under 250 net yard Holding opp. under 21 points		18-5 14-2 4-3 43-22 32-6 73-14	2-0 1-0 1-0 5-2 3-0
Tied at halftime Tied after 3 quarters Leading After 3 quarters Trailing after 3 quarters Decided by 7 points or less Decided by 3 points or less When scoring first	9-133-6137-1623-9768-6539-37113-3550-85	5-5	0-0 0-0 5-0 0-5 0-2 0-2 5-1 0-4	When scoring a defensive TD When returning an INT for a TD. When returning a fumble for a TI Recording 3 or more sacks Holding opp. under 250 net yard Holding opp. under 21 points Holding opp. under 15 points		18-5 14-2 4-3 43-22 32-6 73-14	2-0 1-0 1-0 5-2 3-0 5-0 4-0
Tied at halftime Tied after 3 quarters Leading After 3 quarters Trailing after 3 quarters Decided by 7 points or less Decided by 3 points or less When scoring first Positive or even turnover ratio Negative turnover ratio	9-13	5-5 79-14 10-51 37-41 23-23 67-20 23-44 71-26 19-38	0-0 0-0 5-0 0-5 0-2 0-2 5-1 0-4	When scoring a defensive TD When returning an INT for a TD . When returning a fumble for a TI . Recording 3 or more sacks Holding opp. under 250 net yard Holding opp. under 21 points Holding opp. under 15 points Allowing a 100-yard rusher			2-0 1-0 1-0 5-2 3-0 5-0 4-0
Tied at halftime Tied after 3 quarters Leading After 3 quarters Trailing after 3 quarters Decided by 7 points or less Decided by 3 points or less When scoring first When not scoring first Positive or even turnover ratio Negative turnover ratio Winning penalty ratio	9-13	5-5 79-14 10-51 37-41 23-23 67-20 23-44 71-26 19-38 43-21	0-0 0-0 5-0 0-5 0-2 0-2 5-1 0-4 5-1	When scoring a defensive TD When returning an INT for a TD . When returning a fumble for a TI . Recording 3 or more sacks Holding opp. under 250 net yard Holding opp. under 21 points Holding opp. under 15 points Allowing a 100-yard rusher Not allowing a 100-yard rusher			2-0 1-0 1-0 5-2 3-0 5-0 4-0 0-3
Tied at halftime Tied after 3 quarters Leading After 3 quarters Trailing after 3 quarters Decided by 7 points or less Decided by 3 points or less When scoring first When not scoring first Positive or even turnover ratio Negative turnover ratio Winning penalty ratio Losing penalty ratio		5-5 79-14 10-51 37-41 23-23 67-20 23-44 71-26 19-38 43-21	0-0 0-0 5-0 0-5 0-2 0-2 5-1 0-4 5-1 0-4 4-2 1-3	When scoring a defensive TD When returning an INT for a TD . When returning a fumble for a TI . Recording 3 or more sacks Holding opp. under 250 net yard Holding opp. under 21 points Holding opp. under 15 points Allowing a 100-yard rusher Not allowing a 100-yard receiver Allowing a 100-yard receiver			2-0 1-0 1-0 5-2 3-0 5-0 4-0 0-3 5-2 1-0
Tied at halftime Tied after 3 quarters Leading After 3 quarters Trailing after 3 quarters Decided by 7 points or less Decided by 3 points or less When scoring first When not scoring first Positive or even turnover ratio Negative turnover ratio Winning penalty ratio Losing penalty ratio Overtime	9-13	5-5 79-14 10-51 37-41 23-23 67-20 23-44 71-26 19-38 43-21 39-35	0-0 0-0 5-0 0-5 0-2 0-2 5-1 0-4 5-1 0-4 4-2 1-3	When scoring a defensive TD When returning an INT for a TD . When returning a fumble for a TD			2-0 1-0 1-0 5-2 3-0 5-0 4-0 0-3 5-2 1-0
Tied at halftime Tied after 3 quarters Leading After 3 quarters Trailing after 3 quarters Decided by 7 points or less Decided by 3 points or less When scoring first When not scoring first Positive or even turnover ratio Negative turnover ratio Winning penalty ratio Losing penalty ratio	9-13	5-5 79-14 10-51 37-41 23-23 67-20 23-44 71-26 19-38 43-21 39-35 6-6 5-2	0-0 0-0 5-0 0-5 0-2 0-2 5-1 0-4 5-1 0-4 4-2 1-3 0-1	When scoring a defensive TD When returning an INT for a TD . When returning a fumble for a TI . Recording 3 or more sacks Holding opp. under 250 net yard Holding opp. under 21 points Holding opp. under 15 points Allowing a 100-yard rusher Not allowing a 100-yard receiver Allowing a 100-yard receiver			2-0 1-0 1-0 5-2 3-0 5-0 4-0 0-3 5-2 1-0

TERRELL SUGGS NOTES



SUGGS SIZZLES

OLB Terrell Suggs, the 2011 Defensive Player of the Year and Ravens' alltime sacks leader (122.0), tallied 2 sacks and 1 FF in Week 11's win at Green Bay, and for the season, owns 7.5 QB drops entering Week 12 vs. Houston. "Sizzle" also ranks No. 2 in career Ravens tackles (885).

RAVENS ALL-TIME SACKS

<u>k.</u>	Player (Years)	<u>Sacks</u>
1.	Terrell Suggs (2003-17)	122.0
2.	Peter Boulware (1997-2005)	70.0
3.	Michael McCrary (1997-2002)	51.0
4.	Ray Lewis (1996-2012)	41.5
5	Adalius Thomas (2000-06)	38 5

RAVENS ALL-TIME TACKLES

<u>Rk.</u>	Player (Years)	<u>Tackles</u>
1.	Ray Lewis (1996-2012)	2,643
	Terrell Suggs (2003-17)	885
3.	Kelly Gregg (2001-10)	721
4.	Ed Reed (2002-12)	661
5.	Haloti Ngata (2006-14)	528

"Man, he's a Hall of Famer to me. The guy is ridiculous. I have the utmost respect for him. I loved him when he was in college. I love watching him play in the NFL. He's one of the best to ever do it." — Derek Carr, Raiders QB

SUGGS' STANDINGS

SUGGS' CAREER SACKS (Most vs. a Single Team) 1. Cleveland Browns18 2. Pittsburgh Steelers. . . . 14.5 3. Cincinnati Bengals 12.5 4. Miami Dolphins 8.5

2011 NFL DPOY 6-3, 265 OUTSIDE LINEBACKER

Note: Including playoffs, Suggs has totaled 19.5 sacks vs. Pittsburgh.

RAVENS SACKS LEADERS (2017 Spacon)

(2017 Season)	
1. Terrell Suggs 7.	5
2. Matthew Judon	5
3. Willie Henry 2.	5
4. Tyus Bowser	2
Tony Jefferson	2
A. Levine, L. Webb	2

RAVENS SACKS LEADERS (Single-Season Records)

1. Elvis Dumervil (2014) 17
2. Peter Boulware (2001) 15
3. Michael McCrary (1998) 14.5
4. Terrell Suggs (2011) 14
5. Trevor Pryce (2006) 13
6. Terrell Suggs (2014, 2003) 12

RAVENS FORCED FUMBLES (Career Leaders)

4. Towns II Common	25
1. Terrell Suggs	35
2. Ray Lewis	20
3. Adalius Thomas	17
4. Peter Boulware	13
5. Ed Reed	11
6. Jarret Johnson	. 9

ACTIVE NFL SACK LEADERS

OLB Terrell Suggs' 122 career sacks rank third among active players, as do his 866 yards lost. Suggs had a team-, career- and AFC-high 14 sacks in 2011. He posted 10 QB drops during the 2013 campaign, 12 in 2014, 8 in 2016 and has 7.5 so far in 2017.

NEL SACKS LEADERS / ACTIVE PLAYERS

	NEL SACKS LEADERS / ACTIVE PEATERS					
<u>Rk.</u>	<u>Player</u>	<u>Sacks</u>	<u>Yards</u>			
1.	Julius Peppers (Car.)	151.0	902.5			
2.	Dwight Freeney (Sea.)	125.5	953.5			
3.	Terrell Suggs (Bal.)	122.0	866.0			
4.	Elvis Dumervil (SF)	103.5	675.5			
5.	Tamba Hali (KC)	89.5	591.5			
6.	Cameron Wake (Mia.)	87.5	553.0			
7.	James Harrison (Pit.)	82.5	526.5			
8.	Von Miller (Den.)	81.5	513.0			
9.	Clay Matthews (GB)	76.0	489.5			
	J.J. Watt (Hou.)	76.0	519.0			

A PLAYOFF PERFORMER

OLB Terrell Suggs has posted 12.5 sacks in the playoffs, producing a mark that ranks third in all-time NFL postseason history.

NFL POSTSEASON SACKS LEADERS / ALL TIME

<u>Rk.</u>	<u>Player</u>	<u>Sacks</u>	<u>Yards</u>
1.	Willie McGinest	16.0	113.5
2.	Bruce Smith	14.5	109.5
3.	Terrell Suggs	12.5	79.0

SUGGS SURPASSES 200

MOST REGULAR SEASON GAMES PLAYED / ACTIVE DEFENDERS				
Rk.	Player (Year Entered NFL)	<u>Games</u>		
1	DE Julius Penners (2002)	2//		

Rk.	Player (Year Entered NFL)	<u>Games</u>
1.	DE Julius Peppers (2002)	244
2.	CB Terence Newman (2003)	215
3.	DE Dwight Freeney (2002)	212
4.	OLB Terrell Suggs (2003)	207

SUGGS FAST FACTS

- ✓ The Ravens are 70-29 all time when Suggs records at least a half-sack.
- **✔** Baltimore is 19-1 when he tallies 2-or-more sacks.
- ✓ The Ravens are 5-0 when he posts 3 sacks.
- ✓ Suggs is the only active NFL player to post 800 tackles, 100 sacks & 30 FFs.



(Most by a Raven)





JOE FLACCO NOTES



THE FRANCHISE QUARTERBACK

In 2016, **QB Joe Flacco** set a Ravens' single-season franchise record for passing yards (4,317), which also ranked as the NFL's seventh most (second in the AFC). Flacco now owns four of the Top 5 passing yards campaigns in team history. In 2016, he also set Baltimore's single-season completions record (436), breaking his previous record (362 in 2013).

RAVENS CAREER PASSING LEADERS

Rk. Player	<u>G</u>	<u>Att</u>	<u>Cmp</u>	<u>Pct</u>	<u>Yards</u>	<u>TDs</u>	<u>INTs</u>	<u>Rate</u>
1. Joe Flacco	148	5,061	3,124	61.7	34,373	191	128	83.9
Kyle Boller	53	1,311	746	56.9	7,846	45	44	71.9
3. V. Testaverde	29	1,019	596	58.5	7,148	51	34	82.8

PLAYOFF PERFECTION

Super Bowl XLVII MVP **QB Joe Flacco** was masterful during the Ravens' 2012 playoff run, completing 73 of 126 passes for 1,140 yards, 11 TDs and 0 INTs to produce a 117.2 passer rating. Flacco joined Hall of Fame QB Joe Montana (1989) as the only players to produce 11 TDs and 0 INTs during an NFL postseason.

JOE FLACCO STATISTICS / 2012 PLAYOFFS

Game (Opp./Rd.)	Cmp-Att	Pct.	<u>Yards</u>	<u>TDs</u>	<u>INTs</u>	<u>Rate</u>
1/06/13 vs. Ind. (WC)	12-23	52.2	282	2	0	125.6
1/12/13 at Den. (Div.)	18-34	52.9	331	3	0	116.2
1/20/13 at NE (AFC)	21-36	58.3	240	3	0	106.3
2/03/13 at SF (SB)	22-33	66.6	287	3	0	124.2
Totals (Record: 4-0)	73-126	57.9	1,140	11	0	117.2

FLACCO POSTSEASON QUICK HITS

- ✓ Flacco, Joe Montana (1989) and Kurt Warner (2008) are the only QBs in NFL history to throw 11 TDs in a single postseason. Neither Flacco nor Montana threw an INT.
- ✓ In the Ravens' last 10 playoff games (since the 2010 season), Flacco is 196-of-327 for 2,563 yards, 24 TDs and 4 INTs (104.1 rating). He has led the Ravens to a 7-3 record in these contests.
- ✓ In Baltimore's last six playoff games (5-1 record), Flacco has thrown 17 TDs and 2 INTs. Completing 119 of 200 passes for 1,691 yards, he owns a magnificent 111.1 QB rating.
- ✓ Flacco has thrown at least 2 TDs in eight-straight playoff games, marking the longest streak in NFL postseason history.

QUARTERBACK WINS

MOST TOTAL WINS BY QBs (Includes Playoffs / Since 2008)

(Includes Playoffs / Sind	ce 2008)
Rk. Player	Record
1. Tom Brady	116-36
2. Aaron Rodgers	103-54
3. Ben Roethlisberger	100-51
4. Joe Flacco	98-65
5. Drew Brees	97-63
MOST REGULAR SEASON WI	NS BY QBs
(First SEVEN Seasons / NF	L History)
Rk. Player	Wins
1. Joe Flacco (2008-14)	72
2. Tom Brady (2000-06)	70
3. Ben Roethlisberger (2004	4-10) 69

MOST REGULAR SEASON WINS BY QBS (First EIGHT Seasons / NFL History)

<u> </u>	riayei	VVIIIS
1.	Tom Brady (2000-07)	. 86
2.	Ben Roethlisberger (2004-11).	. 80
3.	Peyton Manning (1998-2005).	. 80
4.	Jim Kelly (1986-93)	. 76

MOST REGULAR SEASON WINS BY QBs (First NINE Seasons / NFL History)

5. Joe Flacco (2008-15) 75

<u>Player</u>	Wins
Peyton Manning (1998-2006).	. 92
Tom Brady (2000-08)	. 87
Ben Roethlisberger (2004-12).	. 87
Matt Ryan (2008-16)	. 85
Joe Flacco (2008-16)	. 83
Jim Kelly (1986-94)	. 83
	Peyton Manning (1998-2006). Tom Brady (2000-08)

QB PLAYOFF VICTORIES

ROAD PLAYOFF WINS (By QBs / NFL HISTORY)

1. Joe Flacco 7
2. E. Manning, A. Rodgers 5
B. Roethlisberger 5
5. L. Dawson, J. Delhomme 4
M. Sanchez, R. Staubach 4

QB/HC DUOS

MOST REGULAR SEASON STARTS BY A QUARTERBACK /
ENTIRE CAREER WITH SAME HEAD COACH
(NFL History)

<u>Rk.</u>	Quarterback/Head Coach (Years)	<u>Starts</u>
1.	Tom Brady/Bill Belichick (2001-present)	245
2.	Terry Bradshaw/Chuck Knoll (1970-83)	158
3.	Joe Flacco/John Harbaugh (2008-present)	148

3 = 3

JOE FLACCO NOTES

JOE'S RAVENS PASSING RECORDS

300-YARD PASSING GAMES (Ravens Single Seasons)

<u>Rk.</u>	Player (Year)	Games
1.	Joe Flacco (2015)	5
	Joe Flacco (2014)	5
	Joe Flacco (2012)	5
	Vinny Testaverde (1996)	5
4	loe Flacco (2016, 2011)	4

300-YARD PASSING GAMES (Ravens Career History)

<u>Rk.</u>	Player (Year)	<u>Games</u>
1.	Joe Flacco (2008-17)	30
2.	V. Testaverde (1996-97)	
3.		
	Jeff Blake (2002)	2
	Eric Zeier (1996-97)	2

MOST PASSES WITHOUT AN INT (Ravens History)

<u>Rk.</u>	Player (Year)	Passes
1.	Joe Flacco (2016)	176
	Eric Zeier (1997-98)	
3.	Steve McNair (2006)	162
4.	Joe Flacco (2010)	137
5.	Joe Flacco (2014, 2012)	126

MORE RAVENS RECORDS

RAV	RAVENS SINGLE-GAME PASSING YARDS				
<u>Yards</u>	<u>Player</u>	(Opp./Date)			
429	Vinny Testaverde	vs. STL, 10/27/96			
389	Joe Flacco	at STL, 9/25/11			
385	Joe Flacco	at Min., 10/18/09			
384	Joe Flacco	at Oak., 9/20/15			
382	Joe Flacco	vs. NE, 9/23/12			

RAVENS SINGLE-SEASON PASSING YARDS

Rk. Player (Year)	Cmp-Att	Pct.	<u>Yards</u>	<u>TD</u>	<u>INT</u>	<u>Rate</u>
1. Joe Flacco ('16)	436-672	64.9	4,317	20	15	83.5
2. V. Testaverde ('96)	325-549	59.2	4,177	33	19	88.7
3. Joe Flacco ('14)	344-554	62.0	3,986	27	12	91.0
4. Joe Flacco ('13)	362-614	59.0	3,912	19	22	73.1
5. Joe Flacco ('12)	317-531	59.7	3,817	22	10	87.7



2016 Passing Yards

Seventh in NFL, Second in AFC



Passing Yards Since 2011, 10th in NFL

QUARTERBACK IRONMAN

Prior to his knee injury in 2015, **QB Joe Flacco** made 122-straight regular season starts, the sixth-longest streak in NFL history.

MOST CONSECUTIVE STARTS / QUARTERBACKS / NFL HISTORY

<u>Rk.</u>	<u>Player (Years)</u>	Games
1.	Brett Favre (1992-2010)	297
2.	Peyton Manning (1998-2011)	208
3.	Eli Manning (2004-present)	209
4.	Philip Rivers (2006-present)	186
5.	Matt Ryan (2009-present)	125
6.	Joe Flacco (2008-15)	122

RAVENS RECORD & FLACCO...

With 300 passing yards	18-12
With 3-or-more TD passes	13-3
When not throwing an INT	50-14
With at least 4 comps. 25+ yards.	9-4
With at least a 100 QB rating .	38-6
With at least a 110 QB rating.	22-3
When not sacked	17-6
Playing in < 40 degree weather	11-6

vs. AFC North	34-20
vs. AFC	66-44
vs. NFC	22-16
In September	22-11
In October	16-22
In November	28-12
In December/January	22-15
In season's final four games	20-12

GAME-WINNING DRIVES: 26 (24 REGULAR SEASON & 2 PLAYOFFS)

GAME-WINNING DRIVES IN FOURTH QUARTER OR OVERTIME (26 TOTAL)				
<u>Date/Opp.</u> 11/02/08 at Cle. 01/10/09 at Ten. (Div.)	Drive Length 5 plays, 59 yards in 1:54 9 plays, 51 yards in 3:30	Scoring Play Stover 22-yard field goal Stover 43-yard field goal	Time Left 5:36 0:53	Score 30-27 13-10
09/13/09 vs. KC	8 plays, 74 yards in 3:15	Clayton 31-yard pass from Flacco	2:06	38-24
11/29/09 vs. Pit.	6 plays, 17 yards in 3:23	Cundiff 29-yard field goal	6:42 (OT)	20-17
09/26/10 vs. Cle.	10 plays, 69 yards in 5:41	Boldin 27-yard pass from Flacco	9:13	21-17
10/03/10 at Pit.	4 plays, 40 yards in 0:36	Houshmandzadeh 18-yard pass from Flacco	0:32	17-14
10/24/10 vs. Buf.	4 plays, 9 yards in 1:58	Cundiff 38-yard field goal	10:54 (OT)	37-34
12/19/10 vs. NO	5 plays, 66 yards in 1:31	Cundiff 32-yard field goal	10:03	27-24 (30-24 final)
10/30/11 vs. Ari.	5 plays, 37 yards in 0:52	Cundiff 25-yard field goal	0:00	30-27
11/06/11 at Pit.	13 plays, 92 yards in 2:16	T. Smith 26-yard pass from Flacco	0:08	23-20
11/24/11 vs. SF	16 plays, 76 yards in 7:34	Pitta 8-yard pass from Flacco	14:56	13-6 (16-6 final)
09/23/12 vs. NE 11/04/12 at Cle. 11/25/12 at SD 01/12/13 at Den. (Div.)	7 plays, 70 yards in 1:55 9 plays, 81 yards in 4:22 12 plays, 40 yards in 3:09 12 plays, 69 yards in 3:49 3 plays, 77 yards in :38 6 plays, 16 yards in 2:33	Tucker 27-yard field goal T. Smith 19-yard pass from Flacco Tucker 38-yard field goal Tucker 38-yard field goal J. Jones 70-yard pass from Flacco Tucker 47-yard field goal	0:00 4:26 0:00 1:07 (OT) 0:31 13:18 (20T)	31-30 22-15 (25-15 final) 13-13 16-13 35-35 38-35
10/06/13 at Mia.	7 plays, 34 yards in 2:25	Tucker 44-yard field goal	1:42	26-23
11/10/13 vs. Cin.	8 plays, 28 yards in 4:34	Tucker 46-yard field goal	5:27 (OT)	20-17
12/08/13 vs. Min.	5 plays, 80 yards in 0:41	M. Brown 9-yard pass from Flacco	0:04	29-26
12/16/13 at Det.	7 plays, 24 yards in 1:43	Tucker 61-yard field goal	0:38	18-16
09/21/14 at Cle.	6 plays, 37 yards in 1:58	Tucker 32-yard field goal	0:00	23-21
12/28/14 vs. Cle.	2 plays, 69 yards in :50	T. Smith 16-yard pass from Flacco	7:33	13-10 (20-10 final)
10/01/15 at Pit. 11/01/15 vs. SD 11/22/15 vs. STL	7 plays, 45 yards in :58 8 plays, 32 yards in 4:33 9 plays, 59 yards in 2:27 5 plays, 12 yards in :54	J. Tucker 42-yard field goal J. Tucker 52-yard field goal J. Tucker 39-yard field goal J. Tucker 47-yard field goal	0:03 5:08 (OT) 0:00 0:00	20-20 23-20 29-26 16-13
09/18/16 at Cle.	5 plays, 27 yards in 2:35	J. Tucker 49-yard field goal	11:19	22-20 (25-20 final)
09/25/16 at Jax.	8 plays, 22 yards in 1:57	J. Tucker 54-yard field goal	1:02	19-17

3-01

MIKE WALLACE NOTES



"You bring him here to an organization like the Ravens — the culture here, the toughness, the kind of guys we have in our locker room and just the men of character we have throughout the building — I think he has thrived in that environment."

- Bobby Engram, Ravens WRs Coach

CLUB 95

In 2016's win vs. Pittsburgh, **WR Mike Wallace** became the third player in NFL history to post 2 TD catches of 95-or-more yards when he produced the longest offensive play in Ravens regular season history with a 95-yard catch and sprint.

PLAYERS WITH TWO CAREER 95-PLUS-YARD TOUCHDOWN RECEPTIONS / NFL HISTORY

<u>Player</u>	Lengths/Years			
John Taylor (SF)	95 in 1989 & 97 in 1991			
Gus Tinsley (Chi.)	97 in 1937 & 98 in 1938			
Mike Wallace (Pit./Bal.)	95 in both 2011 & 2016			

LONG BALL LOVE

50-YARD RECEPTIONS (Since 2016)

1. Mike Wallace	7
2. Brandin Cooks	6
Marquise Goodwin	6
4. A.J. Green/T.Y. Hilton	5

50-YARD RECEPTIONS (Since 2009)

1. DeSean Jackson	36
2. Mike Wallace	.25
3. Jordy Nelson	. 22
A.J. Green	22

TWO OF A KIND

WR Mike Wallace and Rob Gronkowski are the only active NFL players to produce at least 50 receiving TDs and sport a 15.0 ypc average. (Wallace has an impressive 56 TDs, including 3 in 2017, & a 15.0 average.)

ACTIVE PLAYERS WITH 50 RECEIVING TOUCHDOWNS & A 15.0 YARDS-PER-CATCH AVERAGE

<u>Player</u>	Rec.	<u>Yards</u>	Avg.	<u>LG</u>	<u>TDs</u>
Mike Wallace (Bal.)	510	7,647	15.0	95t	56
Rob Gronkowski (NE)	446	6,714	15.1	76t	73

WALLACE QUICK HITS

- ✓ In Week 5's 30-17 win at Oakland, Wallace set a Ravens' single-game receiving yards-per-catch average (44.3) when he posted 133 yards on 3 receptions. On the day, Wallace reeled in 27-, 54-, 52-yard bombs from QB Joe Flacco.
- ✓ In 2016, Wallace tallied a team-high 1,017 receiving yards and 4 TDs on 72 receptions, posting the third 1K campaign of his career.
- ✓ Wallace's 95-yard TD catch and run on 11/6 vs. Pittsburgh is the longest offensive play in Ravens regular season history and was the NFL's second-longest play from scrimmage in 2016.



Catches of 50+ Yards
NFL's Most
Since 2016

15.0

YPC Avg. 10th Among Active Players 25

Catches of 50+ Yards Second Among Active Players Since 2009 72

Receptions Ravens' Second Most in 2016 74

Catches of 25+ Yards Seventh (Tied) Among Active Players Since 2009



Receiving Yards Ravens' Team High in 2016

RAVENS LONGEST PLAYS

LONGEST OFFENSIVE PLAYS / RAVENS HISTORY

LO	LONGEST OTTENSIVE FEATS / NAVENS HISTORY			
Yards Players Involved		<u>Game</u>		
95t	Joe Flacco to Mike Wallace	11/6/16 vs. Pit.		
92	Eric Zeier to Derrick Alexander	12/7/97 vs. Sea		
87t	Steve McNair to Mark Clayton	12/10/06 at KC		
	•			

RAVENS CATCHES OF 50+ YARDS

2016 NFL S	EASON	RAVENS SINGLE SEASONS		
<u>Team</u>	50+ Yd. Rec.	<u>Year</u>	50+ Yd. Rec.	
Miami	11	1998	8	
New England	8	1999	8	
San Diego	8	2016	7	
Washington	8	2013	6	
Baltimore, Atlai	nta 7	1996, 201	.0 5	

C.J. MOSLEY NOTES



MOSLEY MANS THE MIDDLE

NFL DEFENDERS W/ 400 TACKLES, 5 INTS & 5 SACKS / SINCE 2014

Player (Team)	<u>Tackles</u>	<u>INTs</u>	<u>Sacks</u>
Luke Kuechly (Car.)	444	9	6.0
C.J. Mosley (Bal.)	420	8	8.0
Telvin Smith (Jax.)	421	7	6.5

C.J.'s STOPS

LB C.J. Mosley, Baltimore's 2014 first-round draft pick and a two-time Pro Bowler, has produced the NFL's seventh-most total tackles (420) over the past four seasons.

NFL'S TACKLE LEADERS (Since 2014)

<u>Rk.</u>	Player (Team)	<u>Tackles</u>
1.	Bobby Wagner (Sea.)	477
2.	Luke Kuechly (Car.)	444
3.	Preston Brown (Buf.)	443
4.	Lavonte David (TB)	437
5.	K.J. Wright (Sea.)	427
6.	Telvin Smith (Jax.)	421
7.	C.J. Mosley (Bal.)	420
	Lawrence Timmons (Mia.)	420
9.	Demario Davis (NYJ)	385
10.	Karlos Dansby (Ari.)	375



MOSLEY: A TACKLE MACHINE

Two-time Pro Bowler LB C.J. Mosley ranks fifth (tied) in the NFL in total tackles (83) entering Week 12. He has also tallied 8 TFL, 2 INTs (1 for a 63-yard TD), 1 sack, 2 FFs and 2 FRs.

NFL'S TACKLES LEADERS / 2017 SEASON

Rk.	<u>Player</u>	Total Tackles	<u>Solo</u>
1.	Zach Brown (Was.)	101	67
2.	Bobby Wagner (Sea.)	92	69
3.	Christian Kirksey (Cle.)	87	51
4.	Joe Schobert (Cle.)	86	50
5.	C.J. Mosley (Bal.)	83	64
	Preston Brown (Buf.)	83	42
	Blake Martinez (GB)	83	60

MOSLEY QUICK HITS

- ✓ In 2016, Mosley tallied 92 stops, 5 TFL, 4 INTs, 8 PD and 1 FF, earning the second Pro Bowl honor of his career.
- ✓ Mosley was the NFL's only player with at least 125 tackles, 3 sacks and 2 INTs in 2014, when he finished second to DT Aaron Donald in the 2014 NFL Defensive Rookie of the Year voting.
- ✓ Mosley (2014), Daryl Smith (2013) & Ray Lewis (1998, 1999, 2000 & 2001) are the only Raven defenders to register at least 115 tackles, 3 sacks and 2 INTs in a single season.
- **✓** Mosley is the first-ever Ravens rookie to earn Pro Bowl honors (2014).



Total Tackles
NFL's 7th Most (tied)
Since 2014



2017 NFL Defender w/ 80 tackles, 2 INTs & 1 sack (Mosley)



Total Tackles Ravens Most in 2017 (5th in NFL, tied)



Pro Bowls for Mosley in Just Three Full Seasons

'BACKER THEFTS

LB C.J. Mosley has produced the NFL's second-most INTs by an LB (8) since Mosley entered the NFL in 2014. Mosley has 2 thefts in 2017, including a 63-yard pick-6 in Week 8 vs. the Dolphins.

INTS / NFL LINEBACKERS (Since 2014)

1. Luke Kuechly (Car.)
2. C.J. Mosley (Bal.) 8
3. Thomas Davis (Car.)
Jordan Hicks (Phi.)
Juluan Hicks (Fill.)
Ryan Shazier (Pit.)
-1 · · · · · · · · · · ·
Telvin Smith (Jax.)

INTS / RAVENS LINEBACKERS (All-Time Career Leaders)

(All-Time Career Leader	s)
1. Ray Lewis	31
2. C.J. Mosley	. 8
3. Terrell Suggs	.7
4. Adalius Thomas	.6
5. Daryl Smith	.5

INTS / RAVENS LINEBACKERS (Single-Season History)

(
1. Ray Lewis (2003)	6
2. C.J. Mosley (2016)	4
3. Zachary Orr (2016)	3
Ray Lewis (3 times)	3
Daryl Smith (2013)	3

YANDA, B. WILLIAMS & J. SMITH NOTES



"Of the many traits that have marked Yanda as a great player over the years, one is his ability to shift positions without losing effectiveness. That versatility is a product of his intelligence and his underappreciated athleticism. He's also a straight-up tough dude, much like Terrell Suggs on the other side of the ball. Only the elite of the elite guards earn serious Hall of Fame consideration. Yanda belongs in that realm." — Childs Walker, The Baltimore Sun

PERENNIAL PRO BOWLER

The 2016 campaign marked the sixth-consecutive Pro Bowl invite for **G Marshal Yanda**. The 11-year veteran has played in 146 games (135 starts) during his career, ranking as the second-most games played among offensive linemen in Ravens history (Jonathan Ogden – 177). Prior to the 2015 campaign, Ravens' season ticket holders voted Yanda as one of the Top 10 players in the franchise's 20-year existence.

MOST PRO BOWLS / ACTIVE NFL OFFENSIVE LINEMEN

Rk. Player (Team)	Pro Bowls
 T Joe Thomas (Cle.) 	10
2. T Jason Peters (Phi.)	9
3. C Nick Mangold (FA)	7
4. G Marshal Yanda (Bal.)	6
G Jahri Evans (GB)	6



A DOMINANT D-LINEMAN

Named a second alternate to the Pro Bowl in 2016, **DT Brandon Williams** continued to emerge as one of the NFL's best linemen. Impressively, his 51 total tackles ranked third among all NFL nose tackles, while his 34 solo stops were second.

TOTAL TACKLES / NFL NTS (2016 Season)

- 1. Damon Harrison (NYG) ...86 2. Danny Shelton (Cle.) ... 59
- 3. Brandon Williams (Bal.). .51
- 4. Sylvester Williams (Den.). . 29

SOLO TACKLES /NFL NTS (2016 Season)

- 1. Damon Harrison (NYG) . . . 55

 2. Brandon Williams (Bal.) . . 34
- 3. Danny Shelton (Cle.) . . . 32
- 4. Sylvester Williams (Den.). . 20



THE LOCKDOWN DEFENDER

BEST DEFENSIVE PASSER RATINGS (Cornerbacks / 2017 Season / Min. 15 Targets)

	(**************************************				
<u>Rk.</u>	Cornerback	Rating	<u>Targets</u>	Passes Defensed	<u>INTs</u>
1.	William Jackson (Cin.)	38.1	29	7	1
2.	Jimmy Smith (Bal.)	38.2	36	9	3
3.	A.J. Bouye (Jax.)	42.0	56	12	4
4.	Tramon Williams (Ari.)	56.7	34	6	1
5.	Jalen Ramsey (Jax.)	57.4	57	14	2

CARR, JEFFERSON & WOODHEAD NOTES



DROPPIN' FOR LOSS

In 2016, S Tony Jefferson's 13 tackles for loss led all NFL defensive backs. The 13 TFL rank as the NFL's most by a DB in a season since the stat began being tracked in 2008. Since 2015, Jefferson leads the NFL in TFL by a DB, with 22 such stops.

MOST TACKLES FOR LOSS / NFL DEFENSIVE BACKS / SINCE 2015

<u>Rk.</u>	<u>Player</u>	Tackles for Los
1.	Tony Jefferson (Bal.)	22
2.	Reshad Jones (Mia.)	18
3.	Tyrann Mathieu (Ari.)	17
4.	Kenny Vaccaro (NO)	16

"No disrespect to any of the guys I've played with, but it's nice not to have to explain why I do certain things or why I'm doing this in this coverage. From Day One, [Jefferson] already had a feel for how I play and how to work off me. . . . It frees me up a lot more mentally. I don't have to tell him after each play why I did this or, before the snap, say, 'Let's do this.' He already knows. That is just light years ahead of most guys I've played with. I've loved every guy I've played with, but he's just on another level."

- Eric Weddle, Ravens Safety



NFL Safeties in 2017



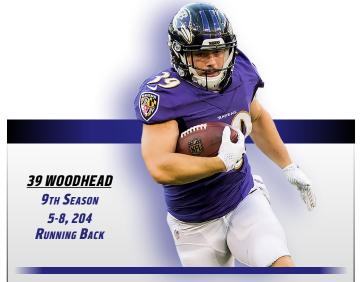




JEFFERSON MAKES HIS MARK

MOST SINGLE-SEASON TACKLES FOR LOSS / NFL DBs / SINCE 2008

Rk.	<u>Player</u>	<u>Year</u>	Tackles for Loss
1.	Tony Jefferson (Ari.)	2016	13
2.	Antoine Winfield (Min.)	2008	12
3.	Six Players	n/a	11



Since he entered the NFL in 2009, RB Danny Woodhead is one of four players (Jamaal Charles, Matt Forte & Darren Sproles) to produce at least 15 rushing TDs and 15 receiving TDs. (He has 15 rushing and 17 receiving scores in his career.)

SINCE 2009 / NFL PLAYERS WITH AT LEAST 15 RUSHING & 15 RECEIVING TOUCHDOWNS

✓ Danny Woodhead ✓ Matt Forte

✓ Jamaal Charles ✓ Darren Sproles

CARR A STEADY VETERAN **RAVENS INTERCEPTIONS** (2017 Season)

<u>Rk.</u>	<u>Player</u>	<u>INTs</u>
1.	Eric Weddle	4
2.	Brandon Carr	3
	Jimmy Smith	3
4.	C.J. Mosley	2
	Lardarius Webb	

24 CARR **10**TH **S**EASON 6-0.210 CORNERBACK

NFL INTERCEPTIONS (2017 Season)

	(=0=7 000001.)	
<u>R</u>	<u>k.</u> <u>Team</u>	<u>INTs</u>
1	L. Baltimore	16
2	2. Philadelphia	. 14
3	B. Jacksonville	. 13
4	1. Three Teams	. 12
7	7. Three Teams	. 11

Quick Hit: CB Brandon Carr's 7 PD rank second on the team in 2017.

SAM KOCH NOTES

SOARING WITH SAM


Pro Bowl P Sam Koch owns a 45.2 career gross average and 39.5 career net, both marks that rank first in Ravens history. In 2014, Koch posted a career-high and Ravens franchise-record 47.4-yard gross average and a 43.3-yard net average, shattering his previous personal bests.

CAREER GROSS PUNTING AVG
(Ravens History)

(,	
<u>Player</u>	Avg.
Sam Koch	.45.2
Greg Montgomery	.43.2
Dave Zastudil	.41.6

CAREER NET PUNTING AVG. (Ravens History)

<u> Rk.</u>	Player	Avg.
1.	Sam Koch	39.5
2.	Greg Montgomery	37.2
3.	Kyle Richardson	35.4



PINNING 'EM DEEP

"He's a unique punter. He's changing the way the game is going to be played. It's remarkable to me that more have not necessarily followed the lead. Perhaps that's an indication of how difficult it is to do what he's doing. because you don't see much of it — even from the highly-skilled professionals that we see on a weekly basis."

- Jerry Rosburg, Ravens Special Teams Coordinator

SAM IN THE 20

P Sam Koch is the Ravens' all-time leader in punts inside the 20 (currently has 341 during his career). In 2010, he posted a career-high 39 boots inside the 20, which were the NFL's second most and tie for 11th best all time in league history.

* In 2017, Koch's 24 punts inside the 20 rank No. 1 in the NFL. *

PUNTS INSIDE THE 20 (Ravens History)		PUNTS INSIDE THE 20 (2017 NFL Season)
Rk. Player	<u>In 20</u>	Rk. Player (Team) In 20
1. Sam Koch	341	1. Sam Koch (Bal.) 24
2. Kyle Richardson	128	2. Kevin Huber (Cin.) 23
3. Dave Zastudil	89	Chris Jones (Dal.) 23
Greg Montgomery.	47	Bradley Pinion (SF) 23

RAVENS IRONMAN

RAVENS CONSECUTIVE GAMES PLAYED / ALL-TIME STREAKS

<u>Rk.</u>	<u>Player</u>	<u>Games</u>	<u>Years</u>
1.	Sam Koch	186	2006-present
2.	Jarret Johnson	129	2003-11
3.	Joe Flacco	122	2008-2015

BALTIMORE RAVENS MOST ALL-TIME GAMES PLAYED

<u>Rk.</u>	<u>Player</u>	<u>Games</u>	<u>Years</u>
1.	Ray Lewis	228	1996-2012
2.	Matt Stover	207	1996-2008
	Terrell Suggs	207	2003-present
4.	Sam Koch	186	2006-present
5.	Jonathan Ogden	177	1996-2007

Dating back to 2006, when he entered the NFL, P Sam Koch's 341 punts inside the 20 rank second in the NFL.

NFL PUNTS INSIDE THE 20 / SINCE 2006

<u>Rk.</u>	<u>Player</u>	<u>In 20</u>
1.	Dustin Colquitt (KC)	386
2.	Sam Koch (Bal.)	341
3.	Andy Lee (Ari.)	321
4.	Shane Lechler (Hou.)	319
5.	Donnie Jones (Phi.)	316

PRO BOWL PUNTER



In his 10th season (2015), P Sam Koch was finally named to his first Pro Bowl, as the standout punter's net average (42.9) ranked No. 2 in the NFL, while his gross average (46.7) was ninth. Koch also dominated the league in 2014, producing the No. 1 net (43.3) and No. 3 gross (47.4) averages.

NOTE THE QUOTE

ESPN.com's Kevin Seifert on Sam Koch's arsenal of punts:

"Some are designed to hook toward the sideline with maximum hang time. Others use an intentionally low trajectory to aid coverage teams. He has a knuckler and one kick that drops, from the returner's perspective, roughly in the shape of the letter "S." He's debuted a "boomerang" punt that does just what you would imagine it might. Most, but not all, of these punts are intended to discourage a clean catch and minimize the return.

"It's not unusual for NFL punters to develop a "changeup" of sorts, but no one has ever had multiple options at the ready. ... The NFL changes every day, but there are only a few moments in each generation when it transforms. This is one of them. In plain sight, Sam Koch and the Ravens have introduced a new way to punt."



Punts In 20 NFL's Fourth Most Since 2014



Net Punt Average NFL's Fifth Best Since 2014



Gross Punt Average NFL's 10th Best Since 2014

3-01-

JUSTIN TUCKER NOTES



K Justin Tucker is the NFL's second-most accurate kicker of all time, hitting on 188 of 210 FGAs to produce an 89.5 success rate. In 2016, he connected on 38 of 39 FGAs (lone miss was a block), posting the fifth-best pct. (97.4) in NFL single-season history.

BEST CAREER FIELD GOAL PERCENTAGE (NFL History / Min. 100 Att.)

Rk.	Player	FGM-FGA	Pct.
1.	Dan Bailey	178-198	89.9
2.	Justin Tucker	188-210	89.5
3.	Steven Hauschka	209-239	87.4
4.	Stephen Gostkowski	329-377	87.3
5.	Kai Forbath	107-123	87.0



"We've got the best kicker in the league. There's no doubt about it. It's great to have a kicker with ice in his veins."

— Terrell Suggs, Ravens OLB

TUCKER'S CAREER STATS										
<u>Year</u>	<u>1-19</u>	<u> 20-29</u>	<u>30-39</u>	<u>40-49</u>	<u>50+</u>	<u>Total</u>	Pct.	<u>LG</u>	<u>PAT</u>	<u>Pts</u>
2012	0-0	8-8	8-8	10-13	4-4	30-33	90.9	56	42-42	132
2013	0-0	10-10	12-13	10-11	6-7	38-41	92.7	61	26-26	140
2014	0-0	10-10	11-11	4-4	4-9	29-34	85.3	55	42-42	129
2015	0-0	10-10	9-9	10-11	4-10	33-40	82.5	52	29-29	128
2016	0-0	4-4	10-11	14-14	10-10	38-39	97.4	57	27-27	141
2017	0-0	7-7	4-4	6-7	3-5	20-23	87.0	57	19-19	79
Totals	0-0	49-49	54-56	54-60	21_45	188-210	89 5	61	185-185	749

A TREMENDOUS 2016

In 2016, All-Pro **K Justin Tucker** connected on 38 of 39 FGAs (lone miss was a block), posting the fifth-best percentage in NFL single-season history. In addition to making 35-straight FGs at one point (tied for fifth-best streak ever), here are several facts about his remarkable season, which is arguably the best ever by a kicker:

- ✓ Tucker's 38 FGs made ranked No. 1 in the NFL. He was also 27-of-27 on PATs. An NFL single-season record 24 of Tucker's 38 FGs made in 2016 came from 40 yards or beyond.
- ✓ Tucker's 10 FGs of 50-plus yards are a Ravens' single-season record. They tie (Blair Walsh, 2012) for the most in NFL history. (Tucker was a perfect 10-for-10 from 50 yards and out during the 2016 season.)
- ✓ Tucker's 141 points ranked second in the league only behind Atlanta's Matt Bryant (158).
- ✓ In Week 12 vs. Cincy, Tucker became just the ninth kicker in league history to make 3 FGs of 50-plus yards in a single game (52, 57 & 54). He is also the first kicker in NFL history to make 3 FGs of 50-plus yards in the first half of a game. (These feats earned him AFC ST POW honors.)

BEST FG PERCENTAGE / NFL SINGLE-SEASON HISTORY

<u>Rk.</u>	<u>Player (Team)</u>	<u>FGM-FGA</u>	<u>Pct.</u>
1.	Gary Anderson (1998)	35-35	100.0
	Mike Vanderjagt (2003)	37-37	100.0
	Jeff Wilkins (2000)	17-17	100.0
	Tony Zendejas (1991)	17-17	100.0
5.	Justin Tucker (2016)	38-39	97.4





Points Scored
NFL's Second
Most Since 2012

Career FG Pct.
Second-Best Mark
in NFL History

85

Since 2012

40-Plus-Yard FGs NFL's Most Since 2012



Since 2012

TUCKER TIDBITS

- ✓ Since PATs were moved back in 2015, Tucker (75-of-75) and Dan Bailey (87-of-87) are the only kickers yet to miss.
- ✓ Tucker is a three-time AFC Player of the Month, which ties him with Ed Reed & Matt Stover for most in Ravens history. Tucker has also earned seven AFC Special Teams Player of the Week honors.
- ✓ Tucker's 6 FGs on 12/16/13 at Det. set a team record and a single-game NFL high in 2013. Against the Lions, he became the first NFL kicker ever to connect from the 20-. 30-. 40-. 50- & 60-vard range in a game.
- ✓ Tucker's 92.8 career FG% when kicking on grass (90-of-97) ranks as the NFL's best of all time. (The next best is Dan Bailey at 87.7%.)
- ✓ Tucker's 91.9 career FG% (91-of-99) in the second half/overtime ranks as the NFL's best second half/OT mark of all time.



JUSTIN TUCKER & ERIC WEDDLE NOTES

TUCK'S CHART TALK

MOST FIELD GOALS MADE / SINCE 2012

<u>Rk.</u>	Player (Team)	<u>FGM</u>
1.	Justin Tucker (Bal.)	188
	Stephen Gostkowski (NE)	188
3.	Steven Hauschka (Buf.)	168
4.	Adam Vinatieri (Ind.)	161
5.	Matt Bryant (Atl.)	153

MOST NFL POINTS / SINCE 2012

<u>Rk.</u>	Player (Team)	<u>Points</u>			
1.	Stephen Gostkowski (NE)	851			
2.	Justin Tucker (Bal.)	749			
3.	Steven Hauschka (Buf.)	726			
4.	Adam Vinatieri (Ind.)	695			
5.	Matt Bryant (Atl.)	688			

CONSECUTIVE FIELD GOALS MADE (All-Time NFL Streaks)

	(-,
Rk.	Kicker (Years)	FGs Made
1.	Adam Vinatieri (2015-16)	44
2.	Mike Vanderjagt (2002-04)	42
3.	Gary Anderson (1997-98)	40
4.	Matt Stover (2005-06)	36
5.	Justin Tucker (2015-16)	35
	Adam Vinatieri (2013-14)	35

BEST NFL FIELD GOAL PERCENTAGE (2016 Season)

<u>Rk.</u>	Player (Team)	FGM-FGA	Pct.
1.	Justin Tucker (Bal.)	38-39	97.4
2.	Matt Bryant (Atl.)	34-37	91.9
3.	Ryan Succop (Ten.)	22-24	91.7
4.	Steven Hauschka (Sea.	.) 33-37	89.2
5.	Cairo Santos (KC)	31-35	88.6
6.	Two Players	27-31	87.1

BEST FIELD GOAL PERCENTAGE / ROOKIES (NFL History)

<u>Rk.</u>	<u>Player (Year)</u>	<u>FGM-FGA</u>	<u>Pct.</u>
1.	Blair Walsh (2012)	35-38	92.1
2.	Justin Tucker (2012)	30-33	90.9
3.	Cody Parkey (2014)	32-36	88.9
	Alex Henery (2011)	24-27	88.9
5.	Chandler Catanzaro (2014	1) 29-33	87.9
6.	Dan Bailey (2011)	32-37	86.5

BEST FIELD GOAL PERCENTAGE (Ravens Single-Season History)

(marchs single season mistery)									
<u>Rk.</u>	Player (Year)	FGM-FGA	Pct.						
1.	Justin Tucker (2016)	38-39	97.4						
2.	Matt Stover (2006)	28-30	93.3						
3.	Justin Tucker (2013)	38-41	92.7						
4.	Justin Tucker (2012)	30-33	90.9						
5.	Matt Stover (2004)	29-32	90.6						
	(min 16 a	att)							

TUCKER'S GAME-WINNERS

12

Career game-winning FGs by K Justin Tucker:

- 2016: Week 3 at Jax., 53 yards
- 2016: Week 2 at Cle., 49 yards
- 2015: Week 11 vs. STL, 47 yards
- 2015: Week 8 vs. SD, 39 yards
- 2015: Week 4 at Pit., 52 yards OT
- 2014: Week 3 at Cle., 32 yards
- 2013: Week 15 at Det., 61 yards
- 2013: Week 10 vs. Cin., 46 yards OT
- 2013: Week 5 at Mia., 44 yards
- 2012: Div. at Den., 47 yards 20T
- 2012: Week 12 at SD, 38 yards OT
- 2012: Week 3 vs. NE, 27 yards

"He's very valuable. I'm a Justin Tucker guy, along with Morgan [Cox, snapper] and Sam [Koch, holder]. It's a team effort in there with the protection, and those guys do a good job. But when it's all said and done, the kicker is key. He's the guy that's going to knock it through the uprights, and there's nobody better than Justin Tucker."


- John Harbaugh, Ravens Head Coach

THE SECONDARY'S SERGEANT

S Eric Weddle's 27-career INTs tie for third among active safeties. In his first year (2016) as a Raven, he earned Pro Bowl honors by producing a team-high 4 picks (tied, C.J. Mosley) and 89 tackles. The four-time NFL All-Star has already posted 4 INTs this season, ranking as a team high and tying for third among all safeties.

NFL INTERCEPTIONS LEADERS / ACTIVE NFL SAFETIES

	Player (Team)	<u>INTs</u>	<u>Yards</u>	<u>TDs</u>
1.	DeAngelo Hall (Was.)	43	838	5
2.	Reggie Nelson (Oak.)	35	483	1
3.	Eric Weddle (Bal.)	27	409	3
	Mike Adams (Car.)	27	326	2
5.	Jairus Byrd (Car.)	25	468	2
	Earl Thomas (Sea.)	25	392	2



INTERCEPTIONS LEADERS / SAFETIES / SINCE 2016

<u>Rk.</u>	Player (Team)	<u>INTs</u>	<u>Yards</u>
1.	Eric Weddle (Bal.)	8	119
	Micah Hyde (Buf.)	8	75
3.	Ha Ha Clinton-Dix (GB)	7	78
	Landon Collins (NYG)	7	93
5.	Five Plavers	6	n/a







3-01

RAVENS IN OUR COMMUNITY

USO MILITARY CARE PACKAGE STUFFING

Following the Ravens' bye week, the team partnered with United Service Organizations (USO) of Metropolitan Washington-Baltimore to put together care packages for military children. On Monday, Nov. 13, over 40 Ravens staff members were joined by Ravens head coach **John Harbauagh** (pictured bottom left) and various Ravens players at the Under Armour Performance Center, where they worked together to stuff over 1,500 care packages. The package stuffing was part of the Ravens' *Salute to Service* campaign, and the "Polar Express"-themed packages will be delivered to local military families during the holiday season.





PLAY 60 SCHOOL VISITS

Throughout the season, the Baltimore Ravens have been surprising students at local elementary and middle schools that have exceled in the Ravens' *PLAY 60 Challenge*. Several local schools completed the challenge by encouraging their students to become physically active for at least 60 minutes every day. On Oct. 30, **DE Bronson Kaufusi** (pictured right), and **QB Josh Woodrum** visited the first of three elementary schools whose children recorded the most hours spent exercising over a two-week period. Each of the three winning schools will receive a PLAY 60 assembly featuring Ravens cheerleaders, mascot Poe and a surprise visit by current Ravens players.



COCA-COLA MILITARY COMBINE

On Nov. 18, the Ravens and Coca-Cola invited 120 service members from four military branches to participate in a combine competition at the Under Armour Performance Center. Through a partnership with USO of Metropolitan Washington-Baltimore, each service branch competed against one another in sets of football and military training drills. At the end of the competition, members of the Navy branch were crowned victorious. As winners of the military combine, these individuals earned the opportunity to lead the Ravens onto the field during the *Salute to Service* game on Nov. 27 against the Houston Texans.









JOHN HARBAUGH MONDAY PRESS CONFERENCE: WEEK 12 VS. TEXANS

Opening statement: "Good to see you guys. A lot of travel – did everybody get back safe? Apparently you have, since you are here." (Reporter: "No delays?") "No delays? You had no delays? I wish we could say the same. (laughter) We had some good bonding time in the plane, in the airport. We had the lottery winners with us, too; you probably didn't know that. They were great – great people. We had some fun with them in the airport, and it's all good. It was a good day all around. I am really happy with the performance of the players. The coaches did a tremendous job preparing for that game, and they have throughout the season with their guys. Now, the preparation is on for the Houston game."

You will probably not get sick of talking about the defense, but yesterday's performance also included a great job against the run, which is something you have had difficulty against. Could that be the start of a trend? (David Ginsburg) "We have been pretty good the last few weeks and overall through the season. We have probably had a couple of games where we weren't as good. But we need to be great against the run the rest of the year; there is no question about that. That is going to be critically important if we are going to play good defense."

Was there some form of alignment or was it just DT Brandon Williams in the middle did the job and everyone around him did their job? (David Ginsburg) "Yes, everyone did their job, ran hard to the ball. We were very physical up front. We played good run defense."

You guys lead Buffalo for that final playoff spot. Do you pay any attention to the standings, or is it just winning and it will take care of itself? (Todd Karpovich) "The latter – win, and it will take care of itself. It is not like we do not know what is happening. We certainly know who does what. We watched some games, because the TVs were on in the airport there, so we watched some games that were on. But you have to take care of yourself. What did Al Davis say?" (Reporter: "Just win.") "Just win, baby. That is really what we have to do."

You are always going to be excited when you win and your defense pitches a shutout like that, but DT Willie Henry with two sacks, OLB Matt Judon with two sacks and CB Marlon Humphrey had an interception. When you have guys that are younger players and not necessarily proven commodities, even though you are excited about them, is there an extra level of excitement thinking what they are doing now, but also thinking big picture? (Luke Jones) "It is. It is good to see guys you had hopes for. Those are young guys that we drafted that are practicing and developing. Maybe media and fans have not heard much about [them], because fans are not at practice every day. Then, you want to get guys to the games and see how they grow and develop once they get out there. Those are guys, and there are other guys, too. We have a good group of young players. But those three guys that you mentioned are very deserving of being mentioned. And yet, at the same time, you forge ahead. There is no reading the press clippings. Those guys have to play better next week, and the opponent is going to know them more. The opponent will be more aware of those players in the future than they have been in the past, and they are going to have to step up their game accordingly."

Alongside of those young guys, you had hopes for OLB Terrell Suggs. Has it surprised you that he has been able to bring it with the same intensity and success? (Stan Charles) "I would say, in some ways, yes, because of how long he has been playing. There are not many players in any sport – especially in this sport – that can play that many years and maintain the high level that he has played at. I really think he is playing the best football I have seen him play in a number of years, this year. I would credit the hard work. So, in that aspect, I am not surprised, because I saw the hard work he put in through the offseason and training camp. It seems to be paying off in a big way."

A lot of fans were surprised about T Ronnie Stanley's concussion and the fact that it lasted through the bye week and has carried into this week. When did it happen? Was it the final play there or at the end of the fourth quarter? (Jerry Coleman) "It was towards the end of the fourth quarter. I do not know exactly what play it was. It was on a screen pass."

Obviously, everyone is different with that, so it is just something that you are going to have to monitor this week? The bye week was just some time down where T Ronnie Stanley was able to recover, but still, more time is necessary? (Jerry Coleman) "Yes. You really already answered it. It is different for everybody. Concussions are what they are – they are very unique. You are not going to put a player out there until he is healed, and that is up to the doctors. I am sure Ronnie did everything he was told to do, as far as trying to get right, and he will continue to do that."



The criticism of the offensive line, there has been some, yet the running game has done pretty well this year. Without getting a total evaluation of the offensive line, your response to the criticisms out there where some say they don't give QB Joe Flacco enough time, yet the running game seems to have prospered for the most part this year behind that offensive line. (Jerry Coleman) "Right." (Reporter: "Do you think the criticisms are fair?") "I don't get into judging it. I do not evaluate it. I do not even know what they are, really to be honest with you. I think that we need to continue to improve in every area. That is really the bottom line. Wherever you are at, in any particular spot, whether it is the offensive line, which is what you are asking about, or the secondary or the quarterback, the defensive line, you strive for improvement and you try to improve and get better every single week. In some cases, it is one percent better, and in some cases, you can use more improvement than that. That is what we are working hard for, trying to play your best football the next week, continue to do that through the season, and that is what those guys are really working hard to do, and we will see next Monday night if we can continue to improve there."

We talked yesterday about your 100th career victory, and I saw the video of the locker room. What kind of a moment was that when you get handed the game ball? (Jamison Hensley) "I'm not great at describing those moments, but it was fun. A winning locker room is really fun. Hey — I haven't been given too many game balls over the years, you know? That was pretty cool. For it to be handed to you by Terrell Suggs is a great honor, because my respect for him is as high as it can be. It's just fun. That's one thing about coaching ... I think anyone who has coached at any level ... You guys have done a lot of coaching, you know. It kind of keeps you young. When you're coaching, you're right there with guys, or the girls, that you're coaching. You're in there; you're part of it. To me, that's the great thing about this business."

What explanation were you given on the ball that they ruled a touchback? Did they say that OLB Tyus Bowser had touched it and had been in the end zone? (Stan Charles) "They said that they couldn't tell. It's in New York, so it's hard for the [officials] on the field to really explain the reasoning. I don't think they always know." (Reporter: "I'm not trying to get you in trouble, but did you think it was a touchback?") "I thought it was the greatest punt in the history of football. Seriously! I thought it was the greatest punt play in the history of football, or at least, the history that I've seen. I've seen all the punts in the National Football League for the last 20 years, and that's the best one I've ever seen."

Was it explained to you who was mouthing off or said something to the referees to get a 15-yard penalty of that nature? (*Jerry Coleman*) "Yes, it was. It was announced, too. Ryan Mallett was the offender. You're welcome to ask him what he said; I won't repeat it here." (*Reporter: "Did you hear it?"*) "No, I didn't hear it." (*Reporter: "Did it merit [the penalty]?"*) "If he said what the officials said he said, sure. He will be disciplined, here, in-house, I promise you, because as much as I love Ryan Mallett, I'm not cool with that. He knows it. He's a competitor; he's into the game. He and I talk a lot, about the offense and the calls and things like that, during the game. But, [special teams coordinator/associate head] coach [Jerry] Rosburg and his special teams coaches – they don't need his help on specials teams; they're doing just fine. We've played, pretty much, penalty-free on special teams for a lot of games here, so it's a point of emphasis. Until Ryan starts sitting in this room in special teams meetings – unless he's cheering for us – we probably aren't going to need his help that way."

On a serious nature – even though his name is Ha Ha – Clinton-Dix is accusing C Ryan Jensen of dirty play. Is there any evidence of that after watching tape? He accused him of taking a dirty shot at DT Kenny Clark. (Jerry Coleman) "I can't speak to his comments. I talked to Ryan after the game, and he explained to me what happened. When I watched the tape, that was exactly what I saw. Basically, what happened was Ryan was blocking, and Kenny was engaged in the block. Our running back got hit from the side hard, from the outside in, and got knocked right into Kenny Clark's legs. He got bent over [backwards] and Ryan was blocking him. Ryan said he felt it right away, and said he felt him bending backwards, and tried to hold him up. When you look at the tape, that's what I saw. He was really trying to hold him up; he wasn't pushing him over the pile. He felt really bad about it. I know he has every intention to get a hold of Kenny and let him know."

So many four- or five-year veterans were so excited after the game about the performance, but they kept using the word "consistency." You guys have proven this season that you can play with anybody, and beat anybody, when you're playing at your best. Is that the next step, do you think, for this team to get to the next level? You haven't won back-to-back games since Week 1 and Week 2. (*Jeff Zrebiec*) "I do. That's the thing – we have to play winning football. The formula begins to present itself as the season wears on here, as to what that is for us. We need to put that together for a string of football games."

You spent the offseason improving the defense. When you see a defense that has forced all those turnovers and gotten three shutouts – what does that say about this defense and the determination to make it among the best in the league? (David Ginsburg) "The story is still to be written, as to what this defense is. We're in the process of doing that. So, really, it's nose to the grindstone to try to accomplish that. What it says about that, I think, will be better said at the end of the year. We have a lot of work

to do. We have a really good offense coming in here, with a really good offensive coach who knows how to attack defenses in a great way. Really, that's where our focus has to be."

CB Marlon Humphrey played more snaps than CB Brandon Carr yesterday. Is that a result of Marlon bringing a different element to the secondary? (Ed Lee) "It's just the way it worked out. Like I said last night, all three of those guys are considered starters, and they're all going to play probably different amounts, different games, [depending on] how they're feeling [and] what's going on. Sometimes, it might just be happenstance; I don't think there's anything to read into it."

How excited are you to have a home Monday Night Football game? (Garrett Downing) "I'm excited, but I'm kind of past all of that. I'm excited for the fans – big time. I'm really excited for the fans. Monday Night Football is a lot of fun, and we've been in a lot of stadiums – as you're alluding to – with the opposing crowd rocking. I'm looking forward to seeing our crowd in there shaking the place up a little bit. It should be fun."

Are you going to adjust your schedule? A few weeks ago, you said you fell asleep at halftime. (Jerry Coleman) (laughter) "I definitely won't fall asleep at halftime of our Monday night game. (laughter) I might be accused of that by some of you at times. (laughter) But, I'll try to stay awake."

You talked about the young players before. DT Willie Henry, specifically, where has he grown his game from the start of the season? (Ryan Mink) "He's just more consistent with his technique. He has really established himself as a physical player; he's getting his hands and his feet where they're supposed to be against the various blocks. That's not easy to do, because you see a lot of blocking schemes against some really good blockers in the course of the game, and he's just getting better and better at doing that. He has a lot of talent, he's playing really hard, and it's coming together for him."

Coach, can you talk a little bit about the special teams? Two of the big returns set up scores in the game, one right at the end of the half and another at the beginning of the second half. (Jim Forner) "No question. Great point. Our special teams are playing at a really high level – penalty free, except for Ryan Mallett. (laughter) Obviously, you can see that's on my mind a little bit. But the two big returns ... The punt return that set up the score and then the kickoff return ... What we did at the end of the half, too, we scored a field goal, and then we got the touchdown [to open the second half]; that was a 10-point swing. We kind of call that at halftime a 'possession sandwich,' where we try to get the ball at the end of the half and to start the half, and if you can score on both of those, it's a real big factor in winning games. So, that was a 10-point part of the game right there, and that was huge, obviously. Special teams were a big part of that. And then the kickoff return was beautifully blocked. Chris Moore did a great job with it. [Michael] Campanaro on the punt return ... Our guys made adjustments on the punt return, just to explain to you ... This is a formation-motion punt team, so we start off in a slot-formation, which is unusual, motion the gunner to the right, and Chuck Clark, who is a rookie, made the adjustment perfectly, where they were able to bump the vice all the way across to where he and the corner were on the right side and get that vice player blocked, which is really hard to do. That was the key to setting up that return."

Were you aware that WR Mike Wallace might do the "Lambeau Leap?" (Jerry Coleman) "I thought it was great. I wasn't aware of it. I would have done it myself if I could still jump at all. (Jaughter) We had a lot of fans there. I don't know if you knew that or not. We had a lot of fans there. I mean, man, the 'O' was loud, [there was] a lot of purple, and when we came out for pregame I was amazed by how much purple we had there. You see a lot in Miami and places like that, but that was pretty special for our fans. It was a real big statement for Ravens fans to show up the way they did in Lambeau."

Do you have an update on ILB C.J. Mosley? (Ed Lee) "Nothing negative, just kind of where it was at – just a sprain."

No prayers needed yet? (Jamison Hensley) "Pray. Always pray. Prayers are always needed. It says in the Bible to pray constantly. Pray continuously, always pray. You especially, buddy." (laughter)



ALPHABETICAL ROSTER

No.	Name	Pos.	Ht.	Wt.	Birthdate	Exp.	College	Hometown
37	Allen, Javorius	RB	6-0	222	8/27/91	3	Southern California	Miccosukee, FL
	•							-
61	Bowanko, Luke	C/G	6-6	300	6/13/91	4	Virginia	Clifton, VA
54	Bowser, Tyus	OLB	6-3	240	5/23/95	R	Houston	Tyler, TX
86	Boyle, Nick	TE	6-4	270	2/17/93	3	Delaware	Sussex, NJ
12	Campanaro, Michael	WR/RS	5-9	191	1/25/91	4	Wake Forest	Clarksville, MD
26	Canady, Maurice	CB	6-1	193	5/26/94	2	Virginia	Richmond, VA
24	Carr, Brandon	CB	6-0	210	5/19/86	10	Grand Valley State	Flint, MI
36	Clark, Chuck	S	6-0	210	4/19/95	R	Virginia Tech	Suffolk, VA
34	Collins, Alex	RB	5-10	210	8/26/94	2	Arkansas	Ft. Lauderdale, FL
51	Correa, Kamalei	LB	6-3	241	4/27/94	2	Boise State	Honolulu, HI
46	Cox, Morgan	LS	6-4	235	4/26/86	8	Tennessee	Collierville, TN
94		DT						
-	Davis, Carl		6-5	321	3/2/92	3	lowa	Detroit, MI
70	Donnal, Andrew	G/T	6-6	310	3/3/92	3	lowa	Monclova, OH
71	Eluemunor, Jermaine	G/T	6-4	338	12/13/94	R	Texas A&M	London, England
5		•						Audubon, NJ
	Flacco, Joe	QB	6-6	245	1/16/85	10	Delaware	•
69	Henry, Willie	DT	6-3	308	3/20/94	2	Michigan	Cleveland, OH
43	Hill, Jaylen	CB	5-10	178	5/26/94	R	Jacksonville State	Marietta, GA
77	Howard, Austin	Ť	6-7	330	3/22/87	8	Northern Iowa	Davenport, IA
29	Humphrey, Marlon	CB	6-0	197	7/8/96	R	Alabama	Hoover, AL
74	Hurst, James	G/T	6-5	317	12/17/91	4	North Carolina	Plainfield, IN
23	Jefferson, Tony	s [']	5-11	215	1/27/92	5	Oklahoma	Chula Vista, CA
	•				'. '."			-
66	Jensen, Ryan	G/C	6-4	319	5/27/91	4	Colorado State-Pueblo	Fort Morgan, CO
58	Johnson, Steven	ILB	6-1	237	3/28/88	6	Kansas	Wallingford, PA
99	Judon, Matthew	OLB	6-3	263	8/15/92	2	Grand Valley State	West Bloomfield, MI
92	Kaufusi, Bronson	DE	6-6	285	7/6/91	2	BYU	Provo, UT
								-
4	Koch, Sam	Р	6-1	222	8/13/82	12	Nebraska	Seward, NE
41	Levine Sr., Anthony	DB/LB	5-11	209	3/27/87	6	Tennessee State	Winston-Salem, NC
18	Maclin, Jeremy	WR	6-0	198	5/11/88	9	Missouri	Kirkwood, MO
								,
15	Mallett, Ryan	QB	6-6	250	6/5/88	7	Arkansas	Texarkana, TX
88	Mayle, Vince	TE/WR	6-2	247	6/12/91	2	Washington State	Sacramento, CA
10	Moore, Chris	WR/RS	6-1	204	6/16/93	2	Cincinnati	Tampa, FL
		•						
57	Mosley, C.J.	ILB	6-2	250	6/19/92	4	Alabama	Mobile, AL
48	Onwuasor, Patrick	ILB	6-0	227	8/22/92	2	Portland State	Inglewood, CA
11	Perriman, Breshad	WR	6-2	215	9/10/93	3	Central Florida	Lithonia, GA
97	Pierce, Michael	DT .	6-0	340	11/6/92	2	Samford	Daphne, AL
42	Ricard, Patrick	DL/FB	6-3	304	5/27/94	R	Maine	Spencer, MA
76	Shakir, Maurquice	G	6-4	313	10/14/93	R	Middle Tennessee State	Los Angeles, CA
68			6-3	313	2/17/93	1	Duke	
	Skura, Matt	G/C						Columbus, OH
22	Smith, Jimmy	CB	6-2	210	7/26/88	7	Colorado	Colton, CA
90	Smith, Za'Darius	OLB	6-4	275	9/8/92	3	Kentucky	Greenville, AL
79	Stanley, Ronnie	T	6-6	320	3/18/94	2	Notre Dame	
								Las Vegas, NV
55	Suggs, Terrell	OLB	6-3	265	10/11/82	15	Arizona State	Chandler, AZ
9	Tucker, Justin	K	6-1	183	11/21/89	6	Texas	Austin, TX
17	Wallace, Mike	WR	6-0	200	8/1/86	9	Mississippi	New Orleans, LA
	-							-
82	Watson, Benjamin	TE	6-3	251	12/18/80	14	Georgia	Rock Hill, SC
21	Webb, Lardarius	DB/RS	5-10	185	10/12/85	9	Nicholls State	Opelika, AL
32	Weddle, Eric	s ´	5-11	200	1/4/85	11	Utah	Alta Loma, CA
	-							
28	West, Terrance	RB	5-10	225	1/28/91	4	Towson	Baltimore, MD
98	Williams, Brandon	DT	6-1	340	2/21/89	5	Missouri Southern St.	Kirkwood, MO
87	Williams, Maxx	TE	6-4	257	4/12/94	3	Minnesota	Waconia, MN
56	Williams, Tim	OLB	6-3	260	11/12/93	R	Alabama	Baton Rouge, LA
39	Woodhead, Danny	RB	5-8	204	1/25/85	9	Chadron State	North Platte, NE
93	Wormley, Chris	DE	6-5	300	10/25/93	R	Michigan	Toledo, OH
	,,				//			,
_								
	tice Squad							
16	Adeboyejo, Quincy	WR	6-3	197	5/26/95	R	Mississippi	Cedar Hill, TX
85	Bell, Kenny	WR	6-1	188	2/25/92	2	Nebraska	Boulder, CO
45	Crockett, John	RB	6-0	215	2/16/92	2	North Dakota State	Minneapolis, MN
59	Grigsby, Nicholas	LB	6-2	230	7/2/92	2	Pittsburgh	Trotwood, OH
38	Jean-Baptiste, Stanley	CB	6-3	218	4/12/90	3	Nebraska	Miami, FL
78	Joseph, Dieugot	T	6-6	300	3/21/94	R	Florida International	Orlando, FL
								•
95	Lewis-Moore, Kapron	DT	6-4	315	1/24/90	4	Notre Dame	Weatherford, TX
62	Moore, Steven	T	6-6	303	9/28/93	R	California	Elk Grove, CA
44	Ortiz, Ricky	FB	6-0	233	4/15/94	R	Oregon State	Corona, CA
7	Woodrum, Josh	QB	6-3	231	11/7/92	1	Liberty	Roanoke, VA
Iniu	red Reserve							
35	Boykin, Brandon	СВ	5-10	173	7/13/90	6	Georgia	Fayetteville, GA
	•				*. *.		· ·	•
53	Bradley, Bam	ILB	5-11	237	6/26/94	R	Pittsburgh	Trotwood, OH
30	Dixon, Kenneth	RB	5-10	223	1/21/94	2	Louisiana Tech	Strong, AR
80	Gillmore, Crockett	TE	6-6	266	11/16/91	4	Colorado State	Bushland, TX
								-
60	Kublanow, Brandon	C	6-2	300	4/5/95	R	Georgia	Atlanta, GA
72	Lewis, Alex	G/T	6-6	315	4/21/92	2	Nebraska	Tempe, AZ
50	McClellan, Albert	LB	6-2	250	6/4/86	7	Marshall	Lakeland, FL
67	Nembot, Stephane	T	6-6	320	12/7/91	2	Colorado	Douala, Cameroon
65	Siragusa, Nico	G	6-4	320	5/10/94	R	San Diego State	San Diego, CA
96	Urban, Brent	DE	6-7	300	5/5/91	4	Virginia	Mississauga, ON, CAN
6	White, Tim	WR	5-10	181	7/15/94	R	Arizona State	Los Angeles, CA
73	Yanda, Marshal	G/T	6-3	305	9/15/84	11	lowa	Anamosa, IA
25	Young, Tavon	CB	5-9	177	3/14/94	2	Temple	Oxon Hill, MD





						1000				. 2017	Games	UI NUV. 21
No.	Name	Pos.	Ht.	Wt.	Birthdate	Exp.	College	How Acq.	P	S .	DNP	INA
4	Sam Koch	Р	6-1	222	8/13/82	12	Nebraska	D6a '06	10	0	0	0
5	Joe Flacco	QB	6-6	245	1/16/85	10	Delaware	D1 '08	10	10	0	0
9 10	Justin Tucker Chris Moore	K WR/RS	6-1 6-1	183 204	11/21/89 6/16/93	6 2	Texas Cincinnati	FA '12 D4b '16	10 7	0 1	0 0	0 3
11	Breshad Perriman	WR	6-2	215	9/10/93	3	Central Florida	D1 '15	8	2	0	2
12	Michael Campanaro	WR/RS	5-9	191	1/25/91	4	Wake Forest	D7 '14	8	0	0	2
15	Ryan Mallett	QB	6-6	250	6/5/88	7	Arkansas	FA '15	2	0	8	0
17	Mike Wallace	WR	6-0	200	8/1/86	9	Mississippi	FA '16	9	8	0	1
18 21	Jeremy Maclin Lardarius Webb	WR DB/RS	6-0 5-10	198 185	5/11/88 10/12/85	9 9	Missouri Nicholls State	FA '17 D3 '09	8 10	8 2	0 0	2 0
22	Jimmy Smith	CB	6-2	210	7/26/88	9 7	Colorado	D1 '11	10	10	0	0
23	Tony Jefferson	S	5-11	215	1/27/92	5	Oklahoma	UFA (ARI) '17	10	10	Ö	Ö
24	Brandon Carr	СВ	6-0	210	5/19/86	10	Grand Valley State	UFA (DAĹ) '17	10	10	0	0
26	Maurice Canady	СВ	6-1	193	5/26/94	2	Virginia	D6b '16	2	1	0	0
28 29	Terrance West	RB	5-10	225	1/28/91	4	Towson	FA '15	5	4	0	5 0
32	Marlon Humphrey Eric Weddle	CB S	6-0 5-11	197 200	7/8/96 1/4/85	R 11	Alabama Utah	D1 '17 UFA (SD) '16	10 10	1 10	0 0	0
34	Alex Collins	RB	5-10	210	8/26/94	2	Arkansas	FA '17	9	6	0	0
36	Chuck Clark	S	6-0	210	4/19/95	R	Virginia Tech	D6 '17	9	0	0	1
37	Javorius Allen	RB	6-0	222	8/27/91	3	Southern California	D4b '15	10	0	0	0
39	Danny Woodhead	RB	5-8	204	1/25/85	9		UFA (SD) '17	2	0	0	0
41 42	Anthony Levine Sr. Patrick Ricard	DB/LB DL/FB	5-11 6-3	209 304	3/27/87 5/27/94	6 R	Tennessee State Maine	FA '12 FA '17	10 10	0 0	0 0	0 0
43	Jaylen Hill	CB	5-10	178	5/26/94	R	Jacksonville State	FA '17	3	0	0	7
46	Morgan Cox	LS	6-4	235	4/26/86	8	Tennessee	FA '10	10	Ö	Ö	Ó
48	Patrick Onwuasor	ILB	6-0	227	8/22/92	2	Portland State	FA '16	10	7	0	0
51	Kamalei Correa	LB	6-3	241	4/27/94	2	Boise State	D2 '16	10	3	0	0
54	Tyus Bowser	OLB	6-3	240	5/23/95	R	Houston	D2 '17	10	0	0	0
55 56	Terrell Suggs Tim Williams	OLB OLB	6-3 6-3	265 260	10/11/82 11/12/93	15 R	Arizona State Alabama	D1a '03 D3b '17	10 5	10 0	0 0	0 5
57	C.J. Mosley	ILB	6-2	250	6/19/92	4	Alabama	D1 '14	10	10	0	0
58	Steven Johnson	ILB	6-1	237	3/28/88	6	Kansas	FA '17	5	0	Ö	Ö
61	Luke Bowanko	С	6-6	300	6/13/91	4	Virginia	TR (JAX) '17	10	1	0	0
66	Ryan Jensen	G/C	6-4	319	5/27/91	4	Colorado State-Pueblo		10	10	0	0
68	Matt Skura	G/C DT	6-3	313	2/17/93	1 2	Duke	FA '16 D4d '16	6 8	6 2	0 0	2 2
69 70	Willie Henry Andrew Donnal	G/T	6-3 6-6	308 310	3/20/94 3/3/92	3	Michigan Iowa	WAV (LAR) '17	0	0	1	8
71	Jermaine Eluemunor	G/T	6-4	338	12/13/94	R	Texas A&M	D5 '17	8	2	Ō	2
74	James Hurst	G/T	6-5	317	12/17/91	4	North Carolina	FA '14	10	10	0	0
76	Maurquice Shakir	G	6-4	313	10/14/93	R	Middle Tennessee State		0	0	0	2
77	Austin Howard	T	6-7	330	3/22/87	8	Northern Iowa	FA '17	10	10	0	0
79 82	Ronnie Stanley Benjamin Watson	T TE	6-6 6-3	320 251	3/18/94 12/18/80	2 14	Notre Dame Georgia	D1 '16 UFA (NO) '16	9 10	9 9	0 0	1 0
86	Nick Boyle	TE	6-4	270	2/17/93	3	Delaware	D5a '15	9	8	0	1
87	Maxx Williams	TE	6-4	257	4/12/94	3	Minnesota	D2 '15	5	4	Ö	5
88	Vince Mayle	TE/WR	6-2	247	6/12/91	2		WAV (DAL) '16		0	0	0
90	Za'Darius Smith	OLB	6-4	275	9/8/92	3	Kentucky	D4a '15	9	3	0	1
92 93	Bronson Kaufusi Chris Wormley	DE DE	6-6 6-5	285 300	7/6/91 10/25/93	2 R	BYU	D3 '16 D3a '17	3 5	1 2	0 0	7 5
93 94	Carl Davis	DT	6-5	321	3/2/92	3	Michigan Iowa	D3 '15	9	4	0	1
97	Michael Pierce	DT	6-0	340	11/6/92	2	Samford		10	8	Ö	Ō
98	Brandon Williams	DT	6-1	340	2/21/89	5	Missouri Southern St.	D3 '13	6	6	0	4
99	Matthew Judon	OLB	6-3	263	8/15/92	2	Grand Valley State	D5 '16	10	7	0	0
Draci	Hoo Caucad											
7	tice Squad Josh Woodrum	QB	6-3	231	11/7/92	1	Liberty	FA '17	0	0	0	0
16	Quincy Adeboyejo	WR	6-3	197	5/26/95	Ř	Mississippi	FA '17	Ö	Ö	Ö	Ö
38	Stanley Jean-Baptiste	CB	6-3	218	4/12/90	3		FA '17	0	0	0	0
44	Ricky Ortiz	FB	6-0	233	4/15/94	R	0	FA '17	0	0	0	0
45	John Crockett	RB	6-0	215	2/16/92	2		FA '17	0	0	0	0
59 62	Nicholas Grigsby Steven Moore	LB T	6-2 6-6	230 303	7/2/92 9/28/93	2 R		FA '17 FA '17	0 0	0 0	0 0	0 0
78	Dieugot Joseph	T	6-6	300	3/20/94	R		FA '17	0	0	0	1
85	Kenny Bell	WR	6-1	188	2/25/92	2		FA '16	Ö	Ö	Ö	0
95	Kapron Lewis-Moore	DT	6-4	315	1/24/90	4	Notre Dame	FA '17	0	0	0	0
Inion	ad Dasamia											
injur 6	ed Reserve Tim White	WR	5-10	181	7/15/94	R	Arizona State	FA '17	0	0	0	0
25	Tavon Young	CB	5-9	177	3/14/94	2	Temple	D4a '16	0	Ö	Ö	0
30	Kenneth Dixon	RB	5-10	223	1/21/94	2	Louisiana Tech	D4e '16	0	0	0	0
35	Brandon Boykin	СВ	5-10	173	7/13/90	6		UFA (CHI) '17	0	0	0	0
50	Albert McClellan	LB	6-2	250	6/4/86	7		FA '10	0	0	0	0
53 60	Bam Bradley Brandon Kublanow	ILB C	5-11 6-2	237 300	6/26/94 4/5/95	R R		FA '17 FA '17	2 0	0 0	0 0	0 0
65	Nico Siragusa	G	6-2 6-4	320	5/10/94	R		D4 '17	0	0	0	0
67	Stephane Nembot	T	6-6	320	12/7/91	2	Colorado	FA '16	0	0	0	0
72	Alex Lewis	G/T	6-6	315	4/21/92	2	Nebraska	D4c '16	0	0	0	0
73	Marshal Yanda	G/T	6-3	305	9/15/84	11	lowa	D3b '07	2	2	0	0
80 96	Crockett Gillmore Brent Urban	TE DE	6-6 6-7	266 300	11/16/91 5/5/91	4 4		D3b '14 D4a '14	0 3	0 3	0 0	0 0
90	DI CITT OI DAII	J.L	0-7	500	2/3/31	7	viigiilia	D-70 14	J	J	J	J



QU.	ARTERBACKS (2)
5	Flacco, Joe QB
15	Mallett, Ryan QB
	,
WIE	DE RECEIVERS (5)
10	Moore, Chris WR/RS
11	Perriman, Breshad WR
12	Campanaro, Michael WR/RS
17	Wallace, Mike WR
	Manife Language MA
18	Maclin, Jeremy WR
RUI	NNING BACKS (4)
28	West, Terrance RB
34	Collins, Alex RB
37	Allen, Javorius RB
39	Woodhead, Danny RB
33	Woodineda, Barriny
<u>TIG</u>	HT ENDS (4)
82	Watson, Benjamin TE
86	Boyle, Nick TE
87	Williams, Maxx TE
88	Mayle, Vince TE
	, ,
OFF	ENSIVE LINE (9)
61	Bowanko, Luke C/G
66	Jensen, Ryan G/C
68	Skura, Matt G/C
70	Donnal, Andrew G/T
71	Eluemunor, Jermaine G/T
74	Hurst, James G/T
76	
77	Shakir, Maurquice
79	Stanley, Ronnie
SEC	ONDARY (10)
21	Webb, Lardarius DB/RS
22	Smith, Jimmy
23	Jefferson, Tony
24	Carr, Brandon
26	Canady, Maurice
29	Humphrey, Marlon
32	
	Weddle, Eric
36	Clark, Chuck
41	Levine Sr., Anthony DB/LB
43	Hill, Jaylen CB
<u>SP</u> E	CIALISTS (3)
4	Koch, Sam
9	Tucker, Justin
46	Cox, Morgan LS

LINE	BACKERS (9)
48	Onwuasor, Patrick
51	Correa, Kamalei LB
54	Bowser, Tyus OLB
55	Suggs, Terrell OLB
56	Williams, Tim OLB
57	Mosley, C.J
58	Johnson, Steven
90	Smith, Za'Darius OLB
99	Judon, Matthew OLB
DEF	ENSIVE LINE (7)
42	Ricard, Patrick DL/FB
69	Henry, Willie DT
92	Kaufusi, Bronson DE
93	Wormley, Chris DE
94	Davis, Carl
97	Pierce, Michael
98	Williams, Brandon DT
90	Williams, Brandon Di
PRA	CTICE SQUAD (10)
7	Woodrum, Josh QB
16	Adeboyejo, Quincy WR
38	Jean-Baptiste, Stanley
44	Ortiz, Ricky
45	Crockett, John
59	Grigsby, Nicholas LB
	Manage Character
62	Moore, Steven
	Joseph, Dieugot
85	Bell, Kenny WR
95	Lewis-Moore, Kapron DT
RESE	FRVE / INILIRED (13)
6	ERVE / INJURED (13) White, Tim WR
25	Young, Tavon
30	
	Dixon, Kenneth
35	Boykin, Brandon
50	McClellan, Albert LB
53	Bradley, Bam
60	Kublanow, Brandon
65	Siragusa, Nico G
67	Nembot, Stephane
72	Lewis, Alex G/T
73	Yanda, Marshal G/1
80	Gillmore, Crockett
50	Orban, brent
96	Urban, Brent

2017 COACHING STAFF

	John Harbaugh	Head Coach
	Jerry Rosburg Special Teams Co	ordinator / Associate Head Coach
l	Marty Mornhinweg Offensive Co	oordinator / Quarterbacks Coach
l	Dean Pees	Defensive Coordinator
l	Richard Angulo	Assistant Offensive Line
l	Juney Barnett	Strength & Conditioning Coach
l	Andy Bischoff	Offensive Assistant
l	Randy Brown	Specialists Coach
ı	Joe Cullen	Defensive Line Coach
l	Joe D'Alessandris	Offensive Line Coach
ı	Bobby Engram	Wide Receivers Coach



DEPTH CHART

Updated by Ravens PR staff on Nov. 21

\sim	_	_	_		•	_
0	r	r	E	IN	3	E

WR	11	Breshad Perriman	12	Michael Campanaro				
WR	17	Mike Wallace	10	Chris Moore				
WR	18	Jeremy Maclin						
LT	79	Ronnie Stanley*	74	James Hurst				
LG	74	James Hurst	61	Luke Bowanko	70	Andrew Donnal		
С	66	Ryan Jensen	61	Luke Bowanko				
RG	68	Matt Skura	61	Luke Bowanko	71	Jermaine Eluemunor		
RT	77	Austin Howard	74	James Hurst	76	Maurquice Shakir		
TE	82	Benjamin Watson	86	Nick Boyle	87	Maxx Williams	88	Vince Mayle
QB	5	Joe Flacco	15	Ryan Mallett				
RB	34	Alex Collins	39	Danny Woodhead	37	Javorius Allen	28	Terrance West*
DEFEN	ISE							
DT	98	Brandon Williams	69	Willie Henry				
NT	97	Michael Pierce	93	Chris Wormley	42	Patrick Ricard		
DE	94	Carl Davis	92	Bronson Kaufusi				
RUSH	55	Terrell Suggs	90	Za'Darius Smith	56	Tim Williams		
MLB	57	C.J. Mosley	58	Steven Johnson				
WLB	48	Patrick Onwuasor	51	Kamalei Correa				
SLB	99	Matthew Judon	54	Tyus Bowser				
LCB	24	Brandon Carr	29	Marlon Humphrey				

SPECIAL TEAMS

23

32

SS

FS

RCB

Tony Jefferson

Eric Weddle

22 Jimmy Smith

 KOR
 10
 Chris Moore
 34
 Alex Collins

 PR
 12
 Michael Campanaro
 21
 Lardarius Webb

12 Michael Campanaro

Chuck Clark

Jaylen Hill

Missed Previous Game w/Injury*

Rookies Underlined

41

21

26

Anthony Levine Sr.

Lardarius Webb

Maurice Canady

PRONUNCIATION GUIDE

PLAYERS: Quincy Adeboyejo (add-ah-BOY-joe); Javorius Allen (juh-VAR-us); Luke Bowanko (boh-WAIN-koh); Michael Campanaro (camp-ah-NAIR-oh); Maurice Canady (CAN-uh-dee); Kamalei Correa (KAH-mah-lay, corr-A-uh); Jermaine Eluemunor (EE-lew-mun-or); Dieugot Joseph (jeh-GO); Matthew Judon (JOO-don); Bronson Kaufusi (cow-FOO-see); Sam Koch (Cook); Anthony Levine Sr. (luh-VEEN); Vince Mayle (MAY-lee); Stephane Nembot (steff-ON, NAME-bot); Patrick Onwuasor (o-WAH-so); Za'Darius Smith (zuh-DARE-ee-us); Lardarius Webb (lahr-DARE-ee-us); Marshal Yanda (YAWN-da); Tavon Young (TAY-von); COACHES: Richard Angulo (an-GOO-low); Andy Bischoff (BISH-off); Joe D'Alessandris (dell-ah-SAN-dress); Marty Mornhinweg (MORNING-wig); Craig Ver Steeg (ver-STEGG)



HOW THE RAVENS ARE BUILT

	BY YEAR SIGNED		BY DRAFT ROUND				
YEAR	PLAYER	ACQ.	1st ROUND (9)	TEAM	YEAR		
2003	OLB Terrell Suggs	D1a	OLB Terrell Suggs	Baltimore	2003 (10th)		
2006	P Sam Koch	D6a	TE Benjamin Watson QB Joe Flacco	New England Baltimore	2004 (32nd) 2008 (18th)		
2007	G/T Marshal Yanda [Injured Reserve]	D3b	WR Jeremy Maclin	Philadelphia	2009 (19th)		
			CB Jimmy Smith	Baltimore	2011 (27th)		
2008	QB Joe Flacco	D1	LB C.J. Mosley	Baltimore	2014 (17th)		
2009	DB Lardarius Webb	D3	WR Breshad Perriman T Ronnie Stanley	Baltimore Baltimore	2015 (26th) 2016 (6th)		
2010	LS Morgan Cox	RFA	CB Marlon Humphrey	Baltimore	2016 (6th) 2017 (16th)		
	LB Albert McClellan [Injured Reserve]	RFA					
2011	CB Jimmy Smith	D1	2nd ROUND (4)				
	•		S Eric Weddle TE Maxx Williams	San Diego Baltimore	2007 2015		
2012	DB/LB Anthony Levine Sr.	FA	OLB Kamalei Correa	Baltimore	2015		
	K Justin Tucker	RFA	OLB Tyus Bowser	Baltimore	2017		
2013	G/C Ryan Jensen	D6b					
	DT Brandon Williams	D3	3rd ROUND (9) G/T Marshal Yanda [Injured Reserve]	Baltimore	2007		
2014	WR/RS Michael Campanaro	D7	WR Mike Wallace	Pittsburgh	2007		
	TE Crockett Gillmore [Injured Reserve]	D3b	CB/RS Lardarius Webb	Baltimore	2009		
	OL James Hurst	RFA	QB Ryan Mallett	New England	2011		
	LB C.J. Mosley	D1	DT Brandon Williams	Baltimore	2013		
	DE Brent Urban [Injured Reserve]	D4a	TE Crockett Gillmore [Injured Reserve] RB Terrance West	<i>Baltimore</i> Cleveland	<i>2014</i> 2014		
2 015	RB Javorius Allen	D4b	DT Carl Davis	Baltimore	2015		
	TE Nick Boyle	D5a	DE Bronson Kaufusi	Baltimore	2016		
	DT Carl Davis	D3	DE Chris Wormley	Baltimore	2017		
	QB Ryan Mallett	FA	OLB Tim Williams	Baltimore	2017		
	WR Breshad Perriman	D1	4th ROUND (6)				
	OLB Za'Darius Smith	D4a	CB Brandon Boykin [Injured Reserve]	Philadelphia	2012		
	RB Terrance West	FA	DE Brent Urban [Injured Reserve]	Baltimore	2014		
	TE Maxx Williams	D2	RB Javorius Allen	Baltimore	2015		
2016	CB Maurice Canady	D6b	G/T Andrew Donnal	St. Louis	2015		
	OLB Kamalei Correa	D2	TE Vince Mayle OLB Za'Darius Smith	Cleveland Baltimore	2015 2015		
	RB Kenneth Dixon [Injured Reserve]	D4e	DT Willie Henry	Baltimore	2016		
	DT Willie Henry	D4d	RB Kenneth Dixon [Injured Reserve]	Baltimore	2016		
	OLB Matthew Judon	D5	G/T Alex Lewis [Injured Reserve]	Baltimore	2016		
	DE Bronson Kaufusi	D3 <i>D4c</i>	WR Chris Moore CB Tavon Young [Injured Reserve]	Baltimore <i>Baltimore</i>	2016 <i>2016</i>		
	G/T Alex Lewis [Injured Reserve] TE Vince Mayle	WAV (Dal.)	G Nico Siragusa [Injured Reserve]	Baltimore	2017		
	WR Chris Moore	D4b	[,				
	T Stephane Nembot [Injured Reserve]	RFA	5th ROUND (5)				
	ILB Patrick Onwuasor	RFA	CB Brandon Carr	Kansas City	2008		
	DT Michael Pierce	RFA	TE Nick Boyle RB Alex Collins	Baltimore Seattle	2015 2016		
	G/C Matt Skura	FA	OLB Matthew Judon	Baltimore	2016		
	T Ronnie Stanley	D1	G Jermaine Eluemunor	Baltimore	2017		
	WR Mike Wallace	FA	sul pours (=)				
	TE Benjamin Watson	UFA (NO)	6th ROUND (5) P Sam Koch	Baltimore	2006		
	S Eric Weddle	UFA (SD)	OL Ryan Jensen	Baltimore	2013		
	CB Tavon Young [Injured Reserve]	D4a	C Luke Bowanko	Jacksonville	2014		
2017	C Luke Bowanko	TR (Jax.)	CB Maurice Canady	Baltimore	2016		
	OLB Tyus Bowser	D2	S Chuck Clark	Baltimore	2017		
	CB Brandon Boykin [Injured Reserve]	UFA (Chi.)	7th ROUND (1)				
	LB Bam Bradley [Injured Reserve]	RFA	WR/RS Michael Campanaro	Baltimore	2014		
	CB Brandon Carr	UFA (Dal.)	·				
	S Chuck Clark	D6	UNDRAFTED (13)		2000		
	RB Alex Collins G/T Andrew Donnal	FA WAV (LAR)	RB Danny Woodhead LS Morgan Cox	NY Jets Baltimore	2009 2010		
	G Jermaine Eluemunor	D5	DB Anthony Levine Sr.	Green Bay	2010		
	CB Jaylen Hill	RFA	T Austin Howard	Philadelphia	2010		
	T Austin Howard	FA	LB Albert McClellan [Injured Reserve]	Baltimore	2010		
	CB Marlon Humphrey	D1	ILB Steven Johnson	Denver	2012		
	S Tony Jefferson	UFA (Ari.)	K Justin Tucker S Tony Jefferson	Baltimore Arizona	2012 2013		
	ILB Steven Johnson	` FA	OL James Hurst	Baltimore	2013		
	G/C Brandon Kublanow [Injured Reserve]	RFA	T Stephane Nembot [Injured Reserve]	Baltimore	2016		
	WR Jeremy Maclin	FA	ILB Patrick Onwuasor	Baltimore	2016		
	FB/DL Patrick Ricard	RFA	DT Michael Pierce	Baltimore	2016		
	G Maurquice Shakir	RFA	G/C Matt Skura LB Bam Bradley [Injured Reserve]	Baltimore <i>Baltimore</i>	2016 <i>2017</i>		
	G Nice Siragusa [Injured Reserve]	D4	CB Jaylen Hill	Baltimore	2017		
	WR Tim White [Injured Reserve]	RFA	G/C Brandon Kublanow [Injured Reserve]		2017		
	OLB Tim Williams	D3b	FB/DL Patrick Ricard	Baltimore	2017		
	RB Danny Woodhead	UFA (SD)	G Maurquice Shakir	Baltimore	2017		
	DE Chris Wormley	D3a	WR Tim White [Injured Reserve]	Baltimore	2017		



OFFENSE

GAME	WR	5	ار ا	O	2	RT	2	WR	QB	RB	WB	OTER
Sept. 10 at Cincinnati	Maclin	Stanley	Hurst	Jensen Yanda	Yanda	Howard	Watson n/a	n/a	Flacco	West	Boyle (TE)	M. Williams (TE)
Sept. 17 vs. Cleveland Maclin	Maclin	Stanley	Hurst	Jensen Yanda	Yanda	Howard	Watson	Wallace	Flacco	West	n/a	M. Williams (TE)
Sept. 24 at Jacksonville Maclin	Maclin	Stanley	Hurst	Jensen	Skura	Howard	Watson	Wallace	Flacco	West	n/a	Boyle (TE)
Oct. 1 vs. Pittsburgh	Maclin	Stanley	Hurst	Jensen	Skura	Howard	Watson	Wallace	Flacco	Collins	n/a	Boyle (TE)
Oct. 8 at Oakland	Maclin	Stanley	Hurst	Jensen	Skura	Howard	Watson	Wallace	Flacco	West	n/a	Boyle (TE)
Oct. 15 vs. Chicago	Perriman	Stanley	Hurst	Jensen	Eluemuno	Eluemunor Howard	Watson	Wallace	Flacco	Collins	n/a	Boyle (TE)
Oct. 22 at Minnesota	Moore	Stanley	Hurst	Jensen	Eluemunor	Eluemunor Howard	Watson	Wallace	Flacco	Collins	n/a	Boyle (TE)
Oct. 26 vs. Miami	Maclin	Stanley	Hurst	Jensen	Skura	Howard	Watson	Perriman	Flacco	Collins	n/a	Boyle (TE)
Nov. 5 at Tennessee	Maclin	Stanley	Hurst	Jensen	Skura	Howard	Watson	Wallace	Flacco	Collins	n/a	M. Williams (TE)
Nov. 19 at Green Bay	Maclin	Hurst	Bowanko	ko Jensen	Skura	Howard	Boyle	Wallace	Flacco	Collins	n/a	M. Williams (TE)
Nov. 27 vs. Houston												
Dec. 3 vs. Detroit												
Dec. 10 at Pittsburgh												
Dec. 17 at Cleveland												
Dec. 23 vs. Indianapolis												
Dec. 31 vs. Cincinnati												

DEFENSE

GAME	ТО	DE NT		SAM	MIKE WILL	WILL	RUSH	RCB LCB	LCB	SS	FS	ОТНЕВ
Sept. 10 at. Cincinnati B. Williams Urban Pierce	B. Williams	Urban		Judon	Mosley	Correa	Suggs	J. Smith	Carr	Jefferson	Weddle	
Sept. 17 vs. Cleveland B. Williams Urban n/a	B. Williams	Urban	n/a	Judon	Mosley	Correa	Suggs	J. Smith	Carr	Jefferson	Weddle	Webb (DB)
Sept. 24 at Jacksonville Pierce	Pierce	Urban n/a	n/a	Z. Smith	Mosley	Onwuasor	Suggs	J. Smith	Carr	Jefferson	Weddle	Webb (DB)
Oct. 1 vs. Pittsburgh	Davis	Kaufusi Pierce	Pierce	Judon	Mosley	Correa	Suggs	J. Smith	Carr	Jefferson	Weddle	n/a
Oct. 8 at Oakland	Davis	n/a	Pierce	Z. Smith	Mosley		Suggs		Carr	Jefferson	Weddle	Humphrey (CB)
Oct. 15 vs. Chicago	Henry	Wormley Pierce	Pierce	Judon	Mosley	Onwuasor	Suggs		Carr	Jefferson	Weddle	n/a
Oct. 22 at Minnesota	B. Williams Wormley Pierce	Wormley	Pierce	Judon	Mosley (Onwuasor	Suggs	J. Smith	Carr	Jefferson	Weddle	n/a
Oct. 26 vs. Miami	B. Williams Davis	Davis	Pierce	Judon	Mosley	Dnwuasor	Suggs		Carr	Jefferson	Weddle	n/a
Nov. 5 at Tennessee	B. Williams Davis	Davis	Pierce	Judon	Mosley	Onwuasor	Suggs	J. Smith	Carr	Jefferson	Weddle	n/a
Nov. 19 at Green Bay	B. Williams Henry	Henry	n/a	Z. Smith	Mosley	Mosley Onwuasor Suggs	Suggs	J. Smith	Carr	Jefferson	Weddle	Canady (DB)
Nov. 27 vs. Houston												
Dec. 3 vs. Detroit												
Dec. 10 at Pittsburgh												
Dec. 17 at Cleveland												
Dec. 23 vs. Indianapolis												
Dec. 31 vs. Cincinnati												

Bold denotes first NFL start



PARTICIPATION CHART

The content of the			- i	*.			ΞĖ	÷	ï <u>e</u>		_	on.	ىد		ď.	ē	. <u>⊆</u>	RE	GULAR TOT	SEASO	ON
Section		¥t Cin.	/s. Cle.	at Jax.*	/s. Pit.	at Oak.	vs. C	at Mir	vs.	rt Ten.	at GB	vs.	/s. Def	at Pit	at Cle	vs. In	vs.	ES	G	ь	TIVE
Mary	Player	9/10 8	9/17 \		10/1	10/8 8	10/15	10/22	10/26	11/5 8	11/19	11/27	12/3 \	12/10	12/17	12/23	12/31	GAMI PLA	GAMI	PEAY	INAC
Self-Servicy NORE MORE	Adeboyejo, Quincy	PS	PS	PS														0		0	
Segregation No. X	Bell, Kenny																		_	-	-
Source Part	Bergstrom, Tony	Х	Х	INA	INA	INA	Х	Х										_	_		
System Process System	Bowanko, Luke Bowser, Tyus																			-	
Francisco Marco No. 1, 19	Boykin, Brandon	IR	IR	IR	IR	IR	IR	IR	IR	IR	IR							0	_		0
Camproport Cam																					
September Code Co	Campanaro, Michael																				
Simple Charles	Canady, Maurice					_														-	_
Column Price Price No.	Clark, Chuck																				_
December 2016 December 201	Collins, Alex	PS	Х	Х	RB	Х	RB	RB	RB	RB	RB							9	6	0	0
Disposed_Carden					_														_		-
Discort, Aerone IR IR IR IR IR IR IR I	Crockett, John																		_		_
District Andrew NOR	Davis, Carl																			-	
Simple S	Donnal, Andrew																	_	_	_	
Filesco, Joseph G. B. G.	Escobar, Gavin	NOR	NOR	NOR	NOR	NOR	NOR	NOR	Х	Х	NOR							2	0	0	0
Freery, Londshahm		_																			
Singsty, Nichrichaes NoR NoR SR SR SR SR SR SR SR	Freeny, Jonathan																				
Febrush Park	Gillmore, Crockett	IR	IR	IR	IR	IR	IR		IR												
Hill July Park Pa	Grigsby, Nicholas Henry, Willie	_				_	_	_		_										-	
From the Comment Fig. Fi	Hill, Jaylen	INA	INA	INA	INA	INA	INA	Х	Х	Х	INA							3	0	0	7
Humphery, Marion X	Holmes, Gabe																			_	
Funct Larnes G. G. C. G. C. G. C. G. G.																					
Intellement Total	Hurst, James	LG	LG	LG	LG	LG	LG	LG	LG	LG	LT							10	_	0	0
Intensee, Rayam																					
Joseph Deleget NOR NOR NOR NA NA NA NA PS PS PS PS PS NOR NO	Jensen, Ryan																			_	-
Judon Matthew SLB SLB X SLB X SLB SLB SLB SLB SLB X	Johnson, Steven																				
Sadussignmen																					
Scoch Sam	Kaufusi, Bronson		INA	INA			Х	Х	INA	INA											7
Scientifical Architecture Note	King, Jason																				
Kühlanönk, Brandon IR																					
Lewins Alex IR R R R R R R R R	Kublanow, Brandon	IR	IR	IR	IR	IR	IR	IR	IR	IR	IR										
Lewis, Alex IF, R R R R R R R R R R																			_		_
	Lewis, Alex																		_	_	_
Maclin, Jeremy	Lewis-Moore, Kapron																	_	_		
Malleck, Ryan																			_	-	_
Martin, Ronald NOR	Malleck, Ryan	PS	NOR	NOR	PS	PS	NOR	NOR	NOR	NOR	NOR							0	0	0	0
Matthews, Chris X																			_		
McClelan Albert	Matthews, Chris	_						_											-	-	
McRae, Tony	Mayle, Vince																			-	
Moore, Chris																			_		_
Moseley, C.J. MLB	Moore, Chris									Х	Х										
Nembol, Stephane																					
Domusen: Patrick	Nembot, Stephane						IR														_
Perriman, Breshad	Onwuasor, Patrick	Х	Х																		
Perce, Michael NT X DT NT	Ortiz, Ricky Perriman, Breshad																		_	-	-
Price, Sheldon INA IR IR IR IR IR IR NOR NOR NOR NOR NOR NOR NOR NOR NOR NO	Pierce, Michael	NT	Х	DT	NT	NT	NT	NT	NT	NT	Х							10	8	0	0
Rainey, Bobby NOR NOR NOR NOR NOR NOR NOR X X X X X X X X X	Porter, Reggie Price, Sheldon																		_		
Ricard, Patrick	Rainey, Bobby																				
Siragusa, Nico IR IR IR IR IR IR IR I	Ricard, Patrick																				
Skura, Matt																					-
Smith, Za'Darius	Skura, Matt																	_	_		
Stanley, Ronnie	Smith, Jimmy																				
Suggs, Terrell RUSH RUSH RUSH RUSH RUSH RUSH RUSH RUSH																					
Thomton, Josh	Suggs, Terrell	RUSH	RUSH	RUSH	RUSH	RUSH	RUSH	RUSH	RUSH	RUSH	RUSH							10	10	0	0
Urban, Brent DE DE DE IR IR IR IR IR IR IR I	Tucker, Justin Thornton, Josh																				
Wallace, Mike X WR WR WR WR WR INA WR WR WR INA WR WR WR INA WR WR INA WR WR INA INA WR WR INA INA WR INA INA WR INA INA WR INA INA WR WR INA INA WR WR INA WR WR INA INA WR WR INA INA WR WR INA INA WR	Urban, Brent																				
Webb, Lardarius X DB DB X	Wallace, Mike	Х	WR	WR	WR	WR	WR	WR	INA	WR	WR							9	8	0	1
Weddle, Eric FS																					
Whalen, Griff NOR NOR NOR NOR NOR NOR NOR X X NOR NOR Q 0 <t< td=""><td>Weddle, Eric</td><td>FS</td><td>FS</td><td>FS</td><td>FS</td><td>FS</td><td>FS</td><td>FS</td><td>FS</td><td>FS</td><td>FS</td><td></td><td></td><td></td><td></td><td></td><td></td><td>10</td><td></td><td>0</td><td>0</td></t<>	Weddle, Eric	FS	FS	FS	FS	FS	FS	FS	FS	FS	FS							10		0	0
White, Tim IR	West, Terrance																				
Williams, Brandon DT DT INA INA INA INA DT DT DT DT DT	Whalen, Griff White, Tim					_															
Williams, Tim INA X X X INA INA INA X S 0 0 5 Woodhead, Danny X IR IR IR IR IR IR IR 2 0 0 0 Woodrum, Josh NOR PS PS PS PS PS PS 0 <td>Williams, Brandon</td> <td>DT</td> <td>DT</td> <td>INA</td> <td>INA</td> <td>INA</td> <td>INA</td> <td>DT</td> <td>DT</td> <td>DT</td> <td>DT</td> <td></td> <td></td> <td></td> <td></td> <td></td> <td></td> <td>6</td> <td>6</td> <td>0</td> <td>4</td>	Williams, Brandon	DT	DT	INA	INA	INA	INA	DT	DT	DT	DT							6	6	0	4
Woodhead, Danny X IR	Williams, Maxx																				
Woodrum, Josh NOR PS PS PS PS PS PS PS PS O	Woodhead, Danny																		_		
Yanda, Marshal RG RG IR R R	Woodrum, Josh	NOR	PS	PS	PS	PS	PS	PS	PS	PS	PS							0	0	0	0
																				-	
	Young, Tavon																				

2017 TRANSACTIONS



- Jan. 2: Signed WR Kenny Bell, G Jarell Broxton, RB Stephen Houston, G Jarrod Pughsley, C Matt Skura and QB Dustin Vaughan to reserve future contracts.
- Jan. 4: Signed CB Robertson Daniel to a reserve future contract.
- Jan. 31: Signed DB Otha Foster and LB Boseko Lokombo to reserve future contracts.
- March 7: Terminated the contracts of vested veterans S Kendrick Lewis and CB Shareece Wright.
- March 8: Terminated the contract of vested veteran OLB Elvis Dumervil.
- March 10: Terminated the contract of vested veteran DB Lardarius Webb;
 Signed UFAs S Tony Jefferson and RB Danny Woodhead.
- Marh 13: Re-signed unrestricted free agents DB/LB Anthony Levine Sr. and NT Brandon Williams.
- March 15: Re-signed unrestricted free agent QB Ryan Mallett; Traded C Jeremy Zuttah and a 2017 sixth-round pick (198th overall) to San Francisco in exchange for a for a 2017 sixth-round choice (186th overall).
- March 20: Signed unrestricted free agent CB Brandon Carr.
- April 4: Traded DT Timmy Jernigan and the 99th-overall selection (a thirdround compensatory choice) in the 2017 NFL Draft to the Philadelphia Eagles in exchange for the 74th pick in the 2017 draft.
- April 6: Re-signed restricted free agent WR/RS Michael Campanaro.
- April 11: Re-signed free agent DB Lardarius Webb.
- April 19: Re-signed restricted free agents T James Hurst and G/C Ryan Jensen; Re-signed exclusive rights free agent WR Chris Matthews.
- April 25: Re-signed exclusive rights free agent OLB Brennen Beyer.
- April 26: Re-signed exclusive rights free agents WR/RS Keenan Reynolds and G De'Ondre Wesley.
- May: 2 Waived LB Cavellis Luckett; Signed 2017 NFL Draft choices OLB Tyus Bowser, S Chuck Clark, G/T Jermaine Eluemunor, CB Marlon Humphrey and G Nico Siragusa; Signed rookie free agents P Kenny Allen, WR Quincy Adeboyejo, WR C.J. Board, ILB Bam Bradley, DE Omarius Bryant, CB Carlos Davis, S Daniel Henry, C Brandon Kublanow, RB Taquan Mizzell, FB Ricky Ortiz, WR Tim Patrick, ILB Donald Payne, DE Patrick Ricard, G Maurquice Shakir, QB Zach Terrell and WR Tim White.
- May 8: Re-signed restricted free agent RB Terrance West and exclusive rights free agent CB Sheldon Price; Waived DE Omarius Bryant, RB Stephen Houston and QB Zach Terrell.
- May 9: Re-signed exclusive rights free agent LB Patrick Onwuasor.
- May 12: Re-signed exclusive rights free agent LB Lamar Louis.
- May 15: Signed undrafted rookie free agents LB Randy Allen, WR Aaron Bailey, CB Jaylen Hill and T Roubbens Joseph.
- May 18: Signed 2017 NFL Draft choices OLB Tim Williams and DE Chris Wormley.
- June 5: Terminated the contract of vested veteran (failed physical) CB Kyle Arrington; Signed free agent CB Brandon Boykin and Al-Hajj Shabazz.
- June 6: Waived (injured) CB Carlos Davis, who reverted to Injured Reserve;
 Signed free agent TE Ryan Malleck.
- June 7: Terminated the contract of vested veteran TE Dennis Pitta (injury waiver); Signed free agent TE Barrett Burns.
- June 8: Waived (injury settlement) CB Carlos Davis.
- June 13: Waived TE Barrett Burns; Signed free agent WR Jeremy Maclin
- July 19: Placed WR Aaron Bailey and DE Patrick Ricard on Active/Physically Unable to Perform; Waived (injured) DB Daniel Henry, who reverted to Injured Reserve
- July 21: Placed WR/RS Michael Campanaro and CB Tavon Young on Active/ Physically Unable to Perform; Waived (injured) WR Aaron Bailey, who reverted to Injured Reserve; Signed free agents CB Reggie Porter and WR Griff Whalen.
- July 24: Waived (injury settlement) DB Daniel Henry.
- July 26: Signed free agent RB Bobby Rainey; Activated DE Patrick Ricard from Active/Physically Unable to Perform.
- July 28: Placed G/C John Urschel on the Exempt/Left Squad list; Signed free agent QB David Olson; Waived (injury settlement) WR Aaron Bailey.
- July 30: Waived WR Tim Patrick and signed free agent TE Larry Donnell.
- July 31: Waived QB David Olson and signed free agent QB Josh Woodrum; Activated WR/RS Michael Campanaro from Active PUP.
- Aug. 4: Waived (injured) C Brandon Kublanow and signed rookie free agent C
 Derrick Nelson; Waived (injured) TE Crockett Gillmore and signed free agent
 T Austin Howard; Gillmore and Kublanow both reverted to Injured Reserve.
- Aug. 7: Waived (injured) CB Al-Hajj Shabazz, who reverted to Injured Reserve but then reached an injury settlement, and signed free agent CB Trevin Wade.
- Aug. 14: Waived QB Dustin Vaughn and signed QB Thaddeus Lewis.
- Aug. 18: Waived (injured) WR Kenny Bell, who later reached an injury settlement, and re-signed G/C Jeremy Zuttah.
- Aug. 20: Waived LB Lamar Louis.
- Aug. 28: Signed LS Taybor Pepper.
- Sept. 1: Waived the following players: P/K Kenny Allen, LB Randy Allen, WR C.J. Board, G Jarrell Broxton, DB Otha Foster, T Roubbens Joseph, C Derrick

- Nelson, LS Taybor Pepper, G Jarrod Pughsley, WR/RS Keenan Reynolds, FB/RB Lorenzo Taliaferro and G/T De'Ondre Wesley; Terminated the contracts of vested veterans: TE Larry Donnell, QB Thaddeus Lewis, RB Bobby Rainey CB Trevin Wade, WR Griff Whalen and G/C Jeremy Zuttah; Placed RB Kenneth Dixon, G/T Alex Lewis, LB Albert McClellan, G Nico Siragusa, WR Tim White and CB Tavon Young on Injured Reserve; Traded a 2018 conditional seventh-round pick to Arizona in exchange for G/C Tony Bergstrom.
- Sept. 2: Waived the following players: WR Quincy Adeboyejo, LB Boseko Lokombo, TE Ryan Malleck, WR Chris Matthews, RB Taquan Mizzell, FB Ricky Ortiz, ILB Donald Payne, CB Reggie Porter, G Maurquice Shakir, G/C Matt Skura and QB Josh Woodrum; Waived (injured) OLB Brennen Beyer, CB Robertson Daniel and T Stephane Nembot (who all revertd to Injured Reserve); Placed CB Brandon Boykin on Injured Reserve; Traded an undisclosed draft pick to Jacksonville in exchange for C Luke Bowanko.
- Sept. 3: Signed the following players to the practice sqaud: WR Quincy Adeboyejo, LB Boseko Lokombo, TE Ryan Malleck, FB Ricky Ortiz, CB Reggie Porter and G Maurquice Shakir.
- Sept. 4: Placed CB Maurice Canady on Injured Reserve; Re-signed WR Chris Matthews
- Sept. 5: Signed RB Alex Collins, CB Tony McRae and G/C Matt Skura to the practice squad.
- Sept. 6: Reached an injury settlement with OLB Brennen Beyer.
- Sept. 7 Reached an injury settlement with CB Robertson Daniel.
- Sept. 12: Waived TE Ryan Malleck from the practice squad and re-signed QB Josh Woodrum to the practice squad.
- **Sept. 14:** Placed RB Danny Woodhead on Injured Reserve and signed RB Jeremy Langford from the practice squad to the active roster.
- Sept. 17: Placed CB Sheldon Price on Injured Reserve and waived RB Jeremy Langford; Signed Alex Collins and CB Tony McRae from the practice sqaud to the 53-man roster.
- Sept. 18: Signed S Ronald Martin to the practice squad.
- Sept. 19: Placed LB Bam Bradley and G Marshal Yanda on Injured Reserve; Signed G/C Matt Skura from the practice sqaud and T Dieugot Joseph off Chicago's practice squad to the 53-man roster; Re-signed RB Jeremy Langford to the practice squad; Signed LB Nicholas Grigsby and G Arie Kouandjio to the practice squad.
- Sept. 20: Signed CB Josh Thornton to the practice squad after CB Reggie Porter was signed to Cleveland's active roster.
- Sept. 21: Placed RB Jeremy Langford on Practice Squad Injured Reserve and signed RB John Crockett to the practice squad.
- Sept. 26: Waived OLB Boseko Lokombo from the practice squad.
- Sept. 27: Reached an injury settlement with RB Jeremy Langford; Re-signed TE Ryan Malleck to the practice squad; Placed DE Brent Urban on Injured Reserve and signed LB Jonathan Freeny to the 53-man roster.
- Oct. 3: Placed FB Ricky Ortiz on practice squad Injured Reserve and waived CB Josh Thornton from the practice squad; Signed TE Gabe Holmes and CB Stanley Jean-Baptiste to the practice squad. (The team later reached an injury settlement with Ortiz.)
- Oct. 10: Terminated the practice squad contracts of TE Ryan Malleck and CB Ronald Martin; Waived T Dieugot Joseph; Signed DT Kapron Lewis-Moore and C Derrick Nelson to the practice squad and re-signed RB Bobby Rainey to the active roster.
- Oct. 12: Terminated the practice squad contract of C Derrick Nelson and resigned T Dieugot Joseph to the practice squad.
- Oct. 17: Terminated the contract of LB Jonathan Freeny and signed free agent LB Steven Johnson.
- Oct. 19: Terminated the contract of vested veteran G Tony Bergstrom and resigned WR Griff Whalen; Terminated CB Sheldon Price from Injured Reserve.
- Oct. 21: Waived CB Tony McRae and re-signed G Tony Bergstrom to the active roster.
- Oct. 23: Terminated the contract of vested veteran G Tony Bergstrom and signed TE Gavin Escobar to the active roster.
- Oct. 24: Waived TE Gabe Holmes from the practice squad and re-signed WR Kenny Bell to the practice squad.
- Oct. 31: Terminated the contract of vested veteran WR Griff Whalen; Signed G
 Maurquice Shakir from the practice squad to the active roster; Signed G Jason
 King and T Steven Moore to the practice squad following the Shakir move and
 T Arie Kouandijo being signed to Washington's active roster on Oct. 28.
- Nov. 3: Waived (injured) WR Chris Matthews, who reverted to Injured Reserve but then reached an injury settlement, and activated CB Maurice Canady from Injured Reserve-Designated for Return.
- Nov. 13: Waived veteran RB Bobby Rainey after being awarded G/T Andrew Donnal off waivers from the LA Rams.
- Nov. 14: Waived G Jason King from the practice squad and re-signed FB Ricky Ortiz to the practice squad.
- Nov. 18: Waived TE Gavin Escobar and activated RB Danny Woodhead from Injured Reserve Designated for Return.

(Bold denotes first time player has joined the Ravens.)

3-2

2017 STATISTICS

WON 5, LOST 5			* RUSHING	No. Yds Avg Long TD
09/10 W 20- 0	at Cincinnati	55,254	Collins	113 570 5.0 50 1
09/17 W 24-10	Cleveland	70,605	Allen	109 385 3.5 37 1
09/24 L 7-44	at Jacksonville	•	West	39 138 3.5 13 2
10/01 L 9-26	Pittsburgh	71,126	Campanaro	4 33 8.3 19 0
10/01 H 9 20 10/08 W 30-17	at Oakland	54,980	Flacco	10 12 1.2 9 0
10/08 W 30-17 10/15 L 24-27 Of		•	Woodhead	2 6 3.0 4 0
	_	70,616		
10/22 L 16-24	at Minnesota	66,751	Wallace	
10/26 W 40- 0	Miami	70,408	Mayle	2 2 1.0 2t 1
11/05 L 20-23	at Tennessee	67,322	Rainey	1 2 2.0 2 0
11/19 W 23- 0	at Green Bay	77,945	M. Williams	1 2 2.0 2 0
11/27	Houston		Mallett	4 -38 0 0
12/03	Detroit		C. Moore	1 -5 -5.0 -5 0
12/10	at Pittsburgh		TEAM	287 1146 4.0 50 5
12/17	at Cleveland		OPPONENTS	297 1208 4.1 58 6
12/23	Indianapolis		* RECEIVING	No. Yds Avg Long TD
12/31	Cincinnati		Allen	40 198 5.0 14 2
	Balt.	Opp.	Watson	39 294 7.5 33 2
TOTAL FIRST DOWN		173	Maclin	31 344 11.1 48t 3
Rushing	62	59	Wallace	24 323 13.5 54 3
Passing	99	97	Boyle	19 140 7.4 14 0
Penalty	18	17	Campanaro	12 91 7.6 18 0
-		45/135	M. Williams	12 91 7.6 18 0
3rd Down: Made				
3rd Down Pct.	32.9	33.3	Woodhead	8 54 6.8 13 0
4th Down: Made		4/12	Collins	7 55 7.9 27 0
4th Down Pct.	60.0	33.3	Perriman	7 54 7.7 14 0
POSSESSION AVG.	30:02	29:58	C. Moore	6 96 16.0 23 1
TOTAL NET YARDS	2798	3060	Rainey	5 18 3.6 12 0
Avg. Per Game	279.8	306.0	Whalen	4 23 5.8 9 0
Total Plays	645	643	Matthews	3 25 8.3 12 0
Avg. Per Play	4.3	4.8	West	2 23 11.5 15 0
NET YARDS RUSHIN	IG 1146	1208	Ricard	1 1 1.0 1 0
Avg. Per Game	114.6	120.8	TEAM	219 1806 8.2 54 11
Total Rushes	287	297	OPPONENTS	181 2044 11.3 49 11
NET YARDS PASSIN		1852	* INTERCEPTIONS	No. Yds Avg Long TD
Avg. Per Game	165.2	185.2	Weddle	4 27 6.8 22 0
Sacked/Yards I		28/192	J. Smith	3 58 19.3 50t 1
Gross Yards	1806	2044	Carr	
		318/181	Mosley	2 94 47.0 63t 1
Att./Completion			-	
Completion Pct	65.2	56.9	Webb	2 10 5.0 10 0
Completion Pct Had Intercepte	65.2 ed 11	56.9 16	-	$\begin{array}{cccccccccccccccccccccccccccccccccccc$
Completion Pct	65.2	56.9	Webb	2 10 5.0 10 0 1 27 27.0 27 0 1 15 15.0 15 0
Completion Pct Had Intercepte	65.2 ed 11 55/45.5	56.9 16	Webb Bowser	$\begin{array}{cccccccccccccccccccccccccccccccccccc$
Completion Pct Had Intercepte PUNTS/AVERAGE	65.2 ed 11 55/45.5	56.9 16 49/45.2	Webb Bowser Humphrey	2 10 5.0 10 0 1 27 27.0 27 0 1 15 15.0 15 0
Completion Pct Had Intercepte PUNTS/AVERAGE NET PUNTING AVG.	65.2 ed 11 55/45.5 55/40.8 60/471	56.9 16 49/45.2 49/39.7	Webb Bowser Humphrey TEAM	2 10 5.0 10 0 1 27 27.0 27 0 1 15 15.0 15 0 16 288 18.0 63t 2
Completion Pot Had Intercepte PUNTS/AVERAGE NET PUNTING AVG PENALTIES/YARDS	65.2 ed 11 55/45.5 55/40.8 60/471	56.9 16 49/45.2 49/39.7 64/511	Webb Bowser Humphrey TEAM OPPONENTS	2 10 5.0 10 0 1 27 27.0 27 0 1 15 15.0 15 0 16 288 18.0 63t 2 11 216 19.6 90t 1
Completion Pot Had Intercepte PUNTS/AVERAGE NET PUNTING AVG PENALTIES/YARDS FUMBLES/BALL LOS TOUCHDOWNS	65.2 ed 11 55/45.5 . 55/40.8 60/471 14/4 22	56.9 16 49/45.2 49/39.7 64/511 13/7	Webb Bowser Humphrey TEAM OPPONENTS * PUNTING	2 10 5.0 10 0 1 27 27.0 27 0 1 15 15.0 15 0 16 288 18.0 63t 2 11 216 19.6 90t 1 No. Yds Avg Net TB In Lg B
Completion Pct Had Intercepte PUNTS/AVERAGE NET PUNTING AVG. PENALTIES/YARDS FUMBLES/BALL LOS TOUCHDOWNS Rushing	65.2 ed 11 55/45.5 . 55/40.8 . 60/471 14/4 22 . 5	56.9 16 49/45.2 49/39.7 64/511 13/7 18 6	Webb Bowser Humphrey TEAM OPPONENTS * PUNTING Koch TEAM	2 10 5.0 10 0 1 27 27.0 27 0 1 15 15.0 15 0 16 288 18.0 63t 2 11 216 19.6 90t 1 No. Yds Avg Net TB In Lg B 55 2504 45.5 40.8 3 24 67 0 55 2504 45.5 40.8 3 24 67 0
Completion Pct Had Intercepte PUNTS/AVERAGE NET PUNTING AVG. PENALTIES/YARDS FUMBLES/BALL LOS TOUCHDOWNS Rushing Passing	65.2 ed 11 55/45.5 . 55/40.8 . 60/471 14/4 22 . 5	56.9 16 49/45.2 49/39.7 64/511 13/7 18 6	Webb Bowser Humphrey TEAM OPPONENTS * PUNTING Koch TEAM OPPONENTS	2 10 5.0 10 0 1 27 27.0 27 0 1 15 15.0 15 0 16 288 18.0 63t 2 11 216 19.6 90t 1 NO. Yds Avg Net TB In Lg B 55 2504 45.5 40.8 3 24 67 0 49 2216 45.2 39.7 1 10 67 0
Completion Pct Had Intercepte PUNTS/AVERAGE NET PUNTING AVG. PENALTIES/YARDS FUMBLES/BALL LOS TOUCHDOWNS Rushing Passing Returns	65.2 ed 11 55/45.5 55/40.8 60/471 14/4 22 5 11	56.9 16 49/45.2 49/39.7 64/511 13/7 18 6 11	Webb Bowser Humphrey TEAM OPPONENTS * PUNTING Koch TEAM OPPONENTS * PUNT RETURNS	2 10 5.0 10 0 1 27 27.0 27 0 1 15 15.0 15 0 16 288 18.0 63t 2 11 216 19.6 90t 1 NO. Yds Avg Net TB In Lg B 55 2504 45.5 40.8 3 24 67 0 49 2216 45.2 39.7 1 10 67 0 Ret FC Yds Avg Long TD
Completion Pct Had Intercepte PUNTS/AVERAGE NET PUNTING AVG. PENALTIES/YARDS FUMBLES/BALL LOS TOUCHDOWNS Rushing Passing Returns * SCORE BY PERIO	65. 2 ed 11 55/45.5 55/40.8 60/471 14/4 22 5 11 6 DDS Q1 Q2 Q3	56.9 16 49/45.2 49/39.7 64/511 13/7 18 6 11 1	Webb Bowser Humphrey TEAM OPPONENTS * PUNTING Koch TEAM OPPONENTS * PUNT RETURNS Campanaro	2 10 5.0 10 0 1 27 27.0 27 0 1 15 15.0 15 0 16 288 18.0 63t 2 11 216 19.6 90t 1 No. Yds Avg Net TB In Lg B 55 2504 45.5 40.8 3 24 67 0 49 2216 45.2 39.7 1 10 67 0 Ret FC Yds Avg Long TD 15 11 221 14.7 77t 1
Completion Pot Had Intercepte PUNTS/AVERAGE NET PUNTING AVG PENALTIES/YARDS FUMBLES/BALL LOS TOUCHDOWNS Rushing Passing Returns * SCORE BY PERIO TEAM	65.2 ed 11 55/45.5 55/40.8 60/471 14/4 22 5 11 6 6 6 6 6 6 6 6 6 6 6 6 6 6 6 6 6	56.9 16 49/45.2 49/39.7 64/511 13/7 18 6 11 1 Q4 OT PTS 81 0 213	Webb Bowser Humphrey TEAM OPPONENTS * PUNTING Koch TEAM OPPONENTS * PUNT RETURNS Campanaro Rainey	2 10 5.0 10 0 1 27 27.0 27 0 1 15 15.0 15 0 16 288 18.0 63t 2 11 216 19.6 90t 1 No. Yds Avg Net TB In Lg B 55 2504 45.5 40.8 3 24 67 0 49 2216 45.2 39.7 1 10 67 0 Ret FC Yds Avg Long TD 15 11 221 14.7 77t 1 2 0 22 11.0 13 0
Completion Pot Had Intercepte PUNTS/AVERAGE NET PUNTING AVG PENALTIES/YARDS FUMBLES/BALL LOS TOUCHDOWNS Rushing Passing Returns * SCORE BY PERIO TEAM OPPONENTS	65.2 ed 11 55/45.5 55/40.8 60/471 14/4 22 5 11 6 DDS Q1 Q2 Q3 37 66 29 29 65 40	56.9 16 49/45.2 49/45.2 49/39.7 64/511 13/7 18 6 11 1 Q4 OT PTS 81 0 213 34 3 171	Webb Bowser Humphrey TEAM OPPONENTS * PUNTING Koch TEAM OPPONENTS * PUNT RETURNS Campanaro Rainey Webb	2 10 5.0 10 0 1 27 27.0 27 0 1 15 15.0 15 0 16 288 18.0 63t 2 11 216 19.6 90t 1 No. Yds Avg Net TB In Lg B 55 2504 45.5 40.8 3 24 67 0 49 2216 45.2 39.7 1 10 67 0 Ret FC Yds Avg Long TD 15 11 221 14.7 77t 1 2 0 22 11.0 13 0 2 6 7 3.5 7 0
Completion Pot Had Intercepte PUNTS/AVERAGE NET PUNTING AVG PENALTIES/YARDS FUMBLES/BALL LOS TOUCHDOWNS Rushing Passing Returns * SCORE BY PERIO TEAM OPPONENTS * SCORING	65.2 ed 11 55/45.5 55/40.8 60/471 14/4 22 5 11 6 0DS Q1 Q2 Q3 37 66 29 29 65 40 CD-Ru-Pa-Rt K-PAT	56.9 16 49/45.2 49/39.7 64/511 13/7 18 6 11 1 Q4 OT PTS 81 0 213 34 0 3171 FG S PTS	Webb Bowser Humphrey TEAM OPPONENTS * PUNTING Koch TEAM OPPONENTS * PUNT RETURNS Campanaro Rainey Webb Whalen	2 10 5.0 10 0 1 27 27.0 27 0 1 15 15.0 15 0 16 288 18.0 63t 2 11 216 19.6 90t 1 No. Yds Avg Net TB In Lg B 55 2504 45.5 40.8 3 24 67 0 55 2504 45.5 40.8 3 24 67 0 49 2216 45.2 39.7 1 10 67 0 Ret FC Yds Avg Long TD 15 11 221 14.7 77t 1 2 0 22 11.0 13 0 2 6 7 3.5 7 0 1 1 2 2.0 2 0
Completion Pot Had Intercepte PUNTS/AVERAGE NET PUNTING AVG PENALTIES/YARDS FUMBLES/BALL LOS TOUCHDOWNS Rushing Passing Returns * SCORE BY PERIO TEAM OPPONENTS * SCORING Tucker	2. 65.2 ed 11 55/45.5 55/40.8 60/471 3T 14/4 22 5 11 6 DDS Q1 Q2 Q3 37 66 29 29 65 40 DD-Ru-Pa-Rt K-PAT 0 0 0 0 19/19	56.9 16 49/45.2 49/39.7 64/511 13/7 18 6 11 1 Q4 OT PTS 81 0 213 34 3 171 FG S PTS 20/23 0 79	Webb Bowser Humphrey TEAM OPPONENTS * PUNTING Koch TEAM OPPONENTS * PUNT RETURNS Campanaro Rainey Webb Whalen TEAM	2 10 5.0 10 0 1 27 27.0 27 0 1 15 15.0 15 0 16 288 18.0 63t 2 11 216 19.6 90t 1 No. Yds Avg Net TB In Lg B 55 2504 45.5 40.8 3 24 67 0 49 2216 45.2 39.7 1 10 67 0 Ret FC Yds Avg Long TD 15 11 221 14.7 77t 1 2 0 22 11.0 13 0 2 6 7 3.5 7 0 1 1 2 2.0 2 0 20 18 252 12.6 77t 1
Completion Pot Had Intercepte PUNTS/AVERAGE NET PUNTING AVG. PENALTIES/YARDS FUMBLES/BALL LOS TOUCHDOWNS Rushing Passing Returns * SCORE BY PERIO TEAM OPPONENTS * SCORING Tucker Allen	2. 65.2 ed 11 55/45.5 55/40.8 60/471 22 5 11 6 DDS Q1 Q2 Q3 37 66 29 29 65 40 CD-RU-PA-Rt K-PAT 0 0 0 0 19/19 3 1 2 0	56.9 16 49/45.2 49/39.7 64/511 13/7 18 6 11 1 1 Q4 OT PTS 81 O 213 34 3 171 FG S PTS 20/23 0 79 0 18	Webb Bowser Humphrey TEAM OPPONENTS * PUNTING Koch TEAM OPPONENTS * PUNT RETURNS Campanaro Rainey Webb Whalen TEAM OPPONENTS	2 10 5.0 10 0 1 27 27.0 27 0 1 15 15.0 15 0 16 288 18.0 63t 2 11 216 19.6 90t 1 NO. Yds Avg Net TB In Lg B 55 2504 45.5 40.8 3 24 67 0 49 2216 45.2 39.7 1 10 67 0 Ret FC Yds Avg Long TD 15 11 221 14.7 77t 1 2 0 22 11.0 13 0 2 6 7 3.5 7 0 1 1 2 2 2.0 2 0 20 18 252 12.6 77t 1 22 8 200 9.1 46 0
Completion Pot Had Intercepte PUNTS/AVERAGE NET PUNTING AVG PENALTIES/YARDS FUMBLES/BALL LOS TOUCHDOWNS Rushing Passing Returns * SCORE BY PERIO TEAM OPPONENTS * SCORING Tucker Allen Maclin	65.2 ed 11 55/45.5 55/40.8 60/471 11 22 5 11 6 DDS Q1 Q2 Q3 37 66 29 29 65 40 D-Ru-Pa-Rt K-PAT 0 0 0 0 19/19 3 1 2 0 3 0 3 0	56.9 16 49/45.2 49/39.7 64/511 13/7 18 66 11 1 1 Q4 OT PTS 81 0 213 34 3 171 FG S PTS 20/23 0 78 0 18	Webb Bowser Humphrey TEAM OPPONENTS * PUNTING Koch TEAM OPPONENTS * PUNT RETURNS Campanaro Rainey Webb Whalen TEAM OPPONENTS * KICKOFF RETURNS	2 10 5.0 10 0 1 27 27.0 27 0 1 15 15.0 15 0 16 288 18.0 63t 2 11 216 19.6 90t 1 No. Yds Avg Net TB In Lg B 55 2504 45.5 40.8 3 24 67 0 49 2216 45.2 39.7 1 10 67 0 Ret FC Yds Avg Long TD 15 11 221 14.7 77t 1 2 0 22 11.0 13 0 2 6 7 3.5 7 0 1 1 2 2 2.0 2 0 20 18 252 12.6 77t 1 22 8 200 9.1 46 0 No. Yds Avg Long TD
Completion Pot Had Intercepte PUNTS/AVERAGE NET PUNTING AVG PENALTIES/YARDS FUMBLES/BALL LOS TOUCHDOWNS Rushing Passing Returns * SCORE BY PERIO TEAM OPPONENTS * SCORING Tucker Allen Maclin Wallace	65.2 ed 11 55/45.5 55/40.8 60/471 14/4 22 5 11 6 DDS Q1 Q2 Q3 37 66 29 29 65 40 CD-Ru-Pa-Rt K-PAT 0 0 0 0 19/19 3 1 2 0 3 0 3 0 3 0 3 0 3 0 3 0	56.9 16 49/45.2 49/39.7 64/511 13/7 18 6 11 1 1 1 1 1 1 1 1 1 1 1 1 1 1 1 1	Webb Bowser Humphrey TEAM OPPONENTS * PUNTING Koch TEAM OPPONENTS * PUNT RETURNS Campanaro Rainey Webb Whalen TEAM OPPONENTS * KICKOFF RETURNS Rainey	2 10 5.0 10 0 1 27 27.0 27 0 1 15 15.0 15 0 16 288 18.0 63t 2 11 216 19.6 90t 1 No. Yds Avg Net TB In Lg B 55 2504 45.5 40.8 3 24 67 0 49 2216 45.2 39.7 1 10 67 0 Ret FC Yds Avg Long TD 15 11 221 14.7 77t 1 2 0 22 11.0 13 0 2 6 7 3.5 7 0 1 1 2 2 0 2 0 2 0 20 18 252 12.6 77t 1 22 8 200 9.1 46 0 No. Yds Avg Long TD 11 338 30.7 96t 1
Completion Pot Had Intercepte PUNTS/AVERAGE NET PUNTING AVG PENALTIES/YARDS FUMBLES/BALL LOS TOUCHDOWNS Rushing Passing Returns * SCORE BY PERIO TEAM OPPONENTS * SCORING Tucker Allen Maclin Wallace C. Moore	65.2 ed 11 55/45.5 55/40.8 60/471 14/4 22 5 11 6 DDS Q1 Q2 Q3 37 66 29 29 65 40 CD-Ru-Pa-Rt K-PAT 0 0 0 0 19/19 3 1 2 0 3 0 3 0 3 0 3 0 2 0 1 1	56.9 16 49/45.2 49/39.7 64/511 13/7 18 6 11 1 1 1 1 1 1 1 1 1 1 1 1 1 1 1 1	Webb Bowser Humphrey TEAM OPPONENTS * PUNTING Koch TEAM OPPONENTS * PUNT RETURNS Campanaro Rainey Webb Whalen TEAM OPPONENTS * KICKOFF RETURNS	2 10 5.0 10 0 1 27 27.0 27 0 1 15 15.0 15 0 16 288 18.0 63t 2 11 216 19.6 90t 1 No. Yds Avg Net TB In Lg B 55 2504 45.5 40.8 3 24 67 0 49 2216 45.2 39.7 1 10 67 0 Ret FC Yds Avg Long TD 15 11 221 14.7 77t 1 2 0 22 11.0 13 0 2 6 7 3.5 7 0 1 1 2 2.0 2 0 20 18 252 12.6 77t 1 22 8 200 9.1 46 0 No. Yds Avg Long TD 15 338 30.7 96t 1 2 46 23.0 29 0
Completion Pot Had Intercepte PUNTS/AVERAGE NET PUNTING AVG PENALTIES/YARDS FUMBLES/BALL LOS TOUCHDOWNS Rushing Passing Returns * SCORE BY PERIO TEAM OPPONENTS * SCORING Tucker Allen Maclin Wallace	2. 65.2 ed 11 55/45.5 55/40.8 60/471 14/4 22 5 11 6 DDS Q1 Q2 Q3 37 66 29 29 65 40 TD-Ru-Pa-Rt K-PAT 0 0 0 0 19/19 3 1 2 0 3 0 3 0 3 0 3 0 2 0 1 1 2 0 0 2	56.9 16 49/45.2 49/39.7 64/511 13/7 18 6 11 1 1 Q4 OT PTS 81 O 213 34 3 171 FG S PTS 20/23 0 79 0 18 0 18 0 18 0 18 0 12 0 12	Webb Bowser Humphrey TEAM OPPONENTS * PUNTING Koch TEAM OPPONENTS * PUNT RETURNS Campanaro Rainey Webb Whalen TEAM OPPONENTS * KICKOFF RETURNS Rainey Campanaro Collins	2 10 5.0 10 0 1 27 27.0 27 0 1 15 15.0 15 0 16 288 18.0 63t 2 11 216 19.6 90t 1 No. Yds Avg Net TB In Lg B 55 2504 45.5 40.8 3 24 67 0 55 2504 45.5 40.8 3 24 67 0 49 2216 45.2 39.7 1 10 67 0 Ret FC Yds Avg Long TD 15 11 221 14.7 77t 1 2 0 22 11.0 13 0 2 6 7 3.5 7 0 1 1 2 2.0 2 0 20 18 252 12.6 77t 1 22 8 200 9.1 46 0 No. Yds Avg Long TD 11 338 30.7 96t 1 2 46 23.0 29 0 2 50 25.0 27 0
Completion Pot Had Intercepte PUNTS/AVERAGE NET PUNTING AVG PENALTIES/YARDS FUMBLES/BALL LOS TOUCHDOWNS Rushing Passing Returns * SCORE BY PERIO TEAM OPPONENTS * SCORING Tucker Allen Maclin Wallace C. Moore	65.2 ed 11 55/45.5 55/40.8 60/471 14/4 22 5 11 6 DDS Q1 Q2 Q3 37 66 29 29 65 40 CD-Ru-Pa-Rt K-PAT 0 0 0 0 19/19 3 1 2 0 3 0 3 0 3 0 3 0 2 0 1 1	56.9 16 49/45.2 49/39.7 64/511 13/7 18 6 11 1 1 1 1 1 1 1 1 1 1 1 1 1 1 1 1	Webb Bowser Humphrey TEAM OPPONENTS * PUNTING Koch TEAM OPPONENTS * PUNT RETURNS Campanaro Rainey Webb Whalen TEAM OPPONENTS * KICKOFF RETURNS Rainey Campanaro Collins	2 10 5.0 10 0 1 27 27.0 27 0 1 15 15.0 15 0 16 288 18.0 63t 2 11 216 19.6 90t 1 No. Yds Avg Net TB In Lg B 55 2504 45.5 40.8 3 24 67 0 49 2216 45.2 39.7 1 10 67 0 Ret FC Yds Avg Long TD 15 11 221 14.7 77t 1 2 0 22 11.0 13 0 2 6 7 3.5 7 0 1 1 2 2.0 2 0 20 18 252 12.6 77t 1 22 8 200 9.1 46 0 No. Yds Avg Long TD 15 338 30.7 96t 1 2 46 23.0 29 0
Completion Pot Had Intercepte PUNTS/AVERAGE NET PUNTING AVG PENALTIES/YARDS FUMBLES/BALL LOS TOUCHDOWNS Rushing Passing Returns * SCORE BY PERIO TEAM OPPONENTS * SCORING Tucker Allen Maclin Wallace C. Moore J. Smith	2. 65.2 ed 11 55/45.5 55/40.8 60/471 14/4 22 5 11 6 DDS Q1 Q2 Q3 37 66 29 29 65 40 TD-Ru-Pa-Rt K-PAT 0 0 0 0 19/19 3 1 2 0 3 0 3 0 3 0 3 0 2 0 1 1 2 0 0 2	56.9 16 49/45.2 49/39.7 64/511 13/7 18 6 11 1 1 Q4 OT PTS 81 O 213 34 3 171 FG S PTS 20/23 0 79 0 18 0 18 0 18 0 18 0 12 0 12	Webb Bowser Humphrey TEAM OPPONENTS * PUNTING Koch TEAM OPPONENTS * PUNT RETURNS Campanaro Rainey Webb Whalen TEAM OPPONENTS * KICKOFF RETURNS Rainey Campanaro Collins	2 10 5.0 10 0 1 27 27.0 27 0 1 15 15.0 15 0 16 288 18.0 63t 2 11 216 19.6 90t 1 No. Yds Avg Net TB In Lg B 55 2504 45.5 40.8 3 24 67 0 55 2504 45.5 40.8 3 24 67 0 49 2216 45.2 39.7 1 10 67 0 Ret FC Yds Avg Long TD 15 11 221 14.7 77t 1 2 0 22 11.0 13 0 2 6 7 3.5 7 0 1 1 2 2.0 2 0 20 18 252 12.6 77t 1 22 8 200 9.1 46 0 No. Yds Avg Long TD 11 338 30.7 96t 1 2 46 23.0 29 0 2 50 25.0 27 0
Completion Pot Had Intercepte PUNTS/AVERAGE NET PUNTING AVG PENALTIES/YARDS FUMBLES/BALL LOS TOUCHDOWNS Rushing Passing Returns * SCORE BY PERIO TEAM OPPONENTS * SCORING Tucker Allen Maclin Wallace C. Moore J. Smith Watson	2. 65.2 ed 11 55/45.5 55/40.8 60/471 14/4 22 5 11 6 DDS Q1 Q2 Q3 37 66 29 29 65 40 D-Ru-Pa-Rt K-PAT 0 0 0 0 19/19 3 1 2 0 3 0 3 0 3 0 3 0 2 0 1 1 2 0 0 2 2 0 2 0	56.9 16 49/45.2 49/39.7 64/511 13/7 18 6 11 1 Q4 OT PTS 81 0 213 34 0 213 34 3 171 FG S PTS 20/23 0 79 0 18 0 18 0 18 0 18 0 12 0 12	Webb Bowser Humphrey TEAM OPPONENTS * PUNTING Koch TEAM OPPONENTS * PUNT RETURNS Campanaro Rainey Webb Whalen TEAM OPPONENTS * KICKOFF RETURNS Rainey Campanaro Collins Mayle	2 10 5.0 10 0 1 27 27.0 27 0 1 15 15.0 15 0 16 288 18.0 63t 2 11 216 19.6 90t 1 No. Yds Avg Net TB In Lg B 55 2504 45.5 40.8 3 24 67 0 49 2216 45.2 39.7 1 10 67 0 Ret FC Yds Avg Long TD 15 11 221 14.7 77t 1 2 0 22 11.0 13 0 2 6 7 3.5 7 0 1 1 2 2 2.0 2 0 20 18 252 12.6 77t 1 22 8 200 9.1 46 0 No. Yds Avg Long TD 11 338 30.7 96t 1 2 46 23.0 29 0 2 50 25.0 27 0 1 14 14 14.0 14
Completion Pot Had Intercepte PUNTS/AVERAGE NET PUNTING AVG. PENALTIES/YARDS FUMBLES/BALL LOS TOUCHDOWNS Rushing Passing Returns * SCORE BY PERIO TEAM OPPONENTS * SCORING Tucker Allen Maclin Wallace C. Moore J. Smith Watson West	2. 65.2 ed 11 55/45.5 55/40.8 60/471 14/4 22 5 11 6 DDS Q1 Q2 Q3 37 66 29 29 65 40 CD-Ru-Pa-Rt K-PAT 0 0 0 0 19/19 3 1 2 0 3 0 3 0 3 0 3 0 3 0 3 0 2 0 1 1 2 0 0 2 2 0 2 0 2 2 0 0	56.9 16 49/45.2 49/39.7 64/511 13/7 18 6 11 1 Q4 OT PTS 81 0 213 34 3 171 FG S PTS 20/23 0 79 0 18 0 18 0 18 0 18 0 12 0 12 0 12	Webb Bowser Humphrey TEAM OPPONENTS * PUNTING Koch TEAM OPPONENTS * PUNT RETURNS Campanaro Rainey Webb Whalen TEAM OPPONENTS * KICKOFF RETURNS Rainey Campanaro Collins Mayle C. Moore	2 10 5.0 10 0 1 27 27.0 27 0 1 15 15.0 15 0 16 288 18.0 63t 2 11 216 19.6 90t 1 No. Yds Avg Net TB In Lg B 55 2504 45.5 40.8 3 24 67 0 49 2216 45.2 39.7 1 10 67 0 Ret FC Yds Avg Long TD 15 11 221 14.7 77t 1 2 0 22 11.0 13 0 2 6 7 3.5 7 0 1 1 2 2 2.0 2 0 20 18 252 12.6 77t 1 22 8 200 9.1 46 0 No. Yds Avg Long TD 11 338 30.7 96t 1 2 46 23.0 29 0 2 50 25.0 27 0 1 14 14.0 14 0 1 35 35.0 35 0
Completion Pot Had Intercepte PUNTS/AVERAGE NET PUNTING AVG PENALTIES/YARDS FUMBLES/BALL LOS TOUCHDOWNS Rushing Passing Returns * SCORE BY PERIO TEAM OPPONENTS * SCORING Tucker Allen Maclin Wallace C. Moore J. Smith Watson West Campanaro Collins	65.2 ed 11 55/45.5 55/40.8 60/471 14/4 22 5 11 6 DDS Q1 Q2 Q3 37 66 29 29 65 40 D-Ru-Pa-Rt K-PAT 0 0 0 0 0 19/19 3 1 2 0 3 0 3 0 3 0 3 0 2 0 1 1 2 0 0 2 2 0 0 2 2 0 0 0 1 0 0 1	56.9 16 49/45.2 49/39.7 64/511 13/7 18 6 11 11 11 11 Q4 OT PTS 81 0 213 34 3 171 FG S PTS 20/23 0 79 0 18 0 18 0 18 0 18 0 12 0 12 0 12 0 12	Webb Bowser Humphrey TEAM OPPONENTS * PUNTING Koch TEAM OPPONENTS * PUNT RETURNS Campanaro Rainey Webb Whalen TEAM OPPONENTS * KICKOFF RETURNS Rainey Campanaro Collins Mayle C. Moore TEAM	2 10 5.0 10 0 1 27 27.0 27 0 1 15 15.0 15 0 16 288 18.0 63t 2 11 216 19.6 90t 1 No. Yds Avg Net TB In Lg B 55 2504 45.5 40.8 3 24 67 0 49 2216 45.2 39.7 1 10 67 0 Ret FC Yds Avg Long TD 15 11 221 14.7 77t 1 2 0 22 11.0 13 0 2 6 7 3.5 7 0 1 1 2 2.0 2 0 20 18 252 12.6 77t 1 22 8 200 9.1 46 0 No. Yds Avg Long TD 11 338 30.7 96t 1 2 46 23.0 29 0 2 50 25.0 27 0 1 14 14.0 14 0 1 35 35.0 35 0 17 483 28.4 96t 1 16 300 18.8 37 0
Completion Pot Had Intercepte PUNTS/AVERAGE NET PUNTING AVG PENALTIES/YARDS FUMBLES/BALL LOS TOUCHDOWNS Rushing Passing Returns * SCORE BY PERIO TEAM OPPONENTS * SCORING Tucker Allen Maclin Wallace C. Moore J. Smith Watson West Campanaro Collins Mayle	65.2 ed 11 55/45.5 55/40.8 60/471 14/4 22 5 11 6 DDS Q1 Q2 Q3 37 66 29 29 65 40 CD-Ru-Pa-Rt K-PAT 0 0 0 0 19/19 3 1 2 0 3 0 3 0 3 0 3 0 2 0 1 1 2 0 0 2 2 0 0 0 2 2 0 0 1 0 0 1 1 1 0 0 1 1 0 0	56.9 16 49/45.2 49/39.7 64/511 13/7 18 6 11 1 1 1 1 1 1 1 1 1 1 1 1 1 1 1 1	Webb Bowser Humphrey TEAM OPPONENTS * PUNTING Koch TEAM OPPONENTS * PUNT RETURNS Campanaro Rainey Webb Whalen TEAM OPPONENTS * KICKOFF RETURNS Rainey Campanaro Collins Mayle C. Moore TEAM OPPONENTS * FIELD GOALS	2 10 5.0 10 0 1 27 27.0 27 0 1 15 15.0 15 0 16 288 18.0 63t 2 11 216 19.6 90t 1 No. Yds Avg Net TB In Lg B 55 2504 45.5 40.8 3 24 67 0 49 2216 45.2 39.7 1 10 67 0 Ret FC Yds Avg Long TD 15 11 221 14.7 77t 1 2 0 22 11.0 13 0 2 6 7 3.5 7 0 1 1 2 2.0 2 0 20 18 252 12.6 77t 1 22 8 200 9.1 46 0 No. Yds Avg Long TD 11 338 30.7 96t 1 2 46 23.0 29 0 2 50 25.0 27 0 1 14 14.0 14 0 1 35 35.0 35 0 17 483 28.4 96t 1 16 300 18.8 37 0
Completion Pot Had Intercepte PUNTS/AVERAGE NET PUNTING AVG PENALTIES/YARDS FUMBLES/BALL LOS TOUCHDOWNS Rushing Passing Returns * SCORE BY PERIO TEAM OPPONENTS * SCORING Tucker Allen Maclin Wallace C. Moore J. Smith Watson West Campanaro Collins Mayle Mosley	65.2 ed 11 55/45.5 55/40.8 60/471 14/4 22 5 11 6 DDS Q1 Q2 Q3 37 66 29 29 65 40 TD-Ru-Pa-Rt K-PAT 0 0 0 0 19/19 3 1 2 0 3 0 3 0 3 0 3 0 2 0 1 1 2 0 0 2 2 0 0 2 2 0 0 0 1 0 0 1 1 1 0 0 1 1 0 0 1 0 0 1	56.9 16 49/45.2 49/39.7 64/511 13/7 18 6 11 1 Q4 OT PTS 81 O 213 34 3 171 FG S PTS 20/23 0 79 0 18 0 18 0 18 0 18 0 12 0 12 0 12 0 12 0 66 0 66 0 66	Webb Bowser Humphrey TEAM OPPONENTS * PUNTING Koch TEAM OPPONENTS * PUNT RETURNS Campanaro Rainey Webb Whalen TEAM OPPONENTS * KICKOFF RETURNS Rainey Campanaro Collins Mayle C. Moore TEAM OPPONENTS * FIELD GOALS Tucker	2 10 5.0 10 0 1 27 27.0 27 0 1 15 15.0 15 0 16 288 18.0 63t 2 11 216 19.6 90t 1 No. Yds Avg Net TB In Lg B 55 2504 45.5 40.8 3 24 67 0 49 2216 45.2 39.7 1 10 67 0 Ret FC Yds Avg Long TD 15 11 221 14.7 77t 1 2 0 22 11.0 13 0 2 6 7 3.5 7 0 1 1 2 2 2.0 2 0 20 18 252 12.6 77t 1 22 8 200 9.1 46 0 No. Yds Avg Long TD 11 338 30.7 96t 1 2 46 23.0 29 0 2 50 25.0 27 0 1 14 14.0 14 0 1 35 35.0 35 0 17 483 28.4 96t 1 16 300 18.8 37 0 1-19 20-29 30-39 40-49 50+ 0/0 7/7 4/4 6/7 3/5
Completion Pot Had Intercepte PUNTS/AVERAGE NET PUNTING AVG PENALTIES/YARDS FUMBLES/BALL LOS TOUCHDOWNS Rushing Passing Returns * SCORE BY PERIO TEAM OPPONENTS * SCORING Tucker Allen Maclin Wallace C. Moore J. Smith Watson West Campanaro Collins Mayle Mosley Rainey	65.2 ed 11 55/45.5 60/471 14/4 22 5 11 6 DDS Q1 Q2 Q3 37 66 29 29 65 40 D-Ru-Pa-Rt K-PAT 0 0 0 0 19/19 3 1 2 0 3 0 3 0 3 0 3 0 2 0 1 1 2 0 0 2 2 0 2 0 2 2 0 0 1 0 0 1 1 0 0 0 1 0 0 1 1 0 0 0 1 0 0 1	56.9 16 49/45.2 49/39.7 64/511 13/7 18 6 11 1 Q4 OT PTS 81 0 213 34 0 171 FG S PTS 20/23 0 79 0 18 0 18 0 18 0 18 0 12 0 12 0 12 0 12 0 66 0 66 0 66 0 66	Webb Bowser Humphrey TEAM OPPONENTS * PUNTING Koch TEAM OPPONENTS * PUNT RETURNS Campanaro Rainey Webb Whalen TEAM OPPONENTS * KICKOFF RETURNS Rainey Campanaro Collins Mayle C. Moore TEAM OPPONENTS * FIELD GOALS Tucker TEAM	2 10 5.0 10 0 1 27 27.0 27 0 1 15 15.0 15 0 16 288 18.0 63t 2 11 216 19.6 90t 1 No. Yds Avg Net TB In Lg B 55 2504 45.5 40.8 3 24 67 0 49 2216 45.2 39.7 1 10 67 0 Ret FC Yds Avg Long TD 15 11 221 14.7 77t 1 2 0 22 11.0 13 0 2 6 7 3.5 7 0 1 1 2 2.0 2 0 20 18 252 12.6 77t 1 22 8 200 9.1 46 0 No. Yds Avg Long TD 11 338 30.7 96t 1 2 46 23.0 29 0 2 50 25.0 27 0 1 14 14.0 14 0 1 35 35.0 35 0 17 483 28.4 96t 1 16 300 18.8 37 0 1-19 20-29 30-39 40-49 50+ 0/0 7/7 4/4 6/7 3/5
Completion Pot Had Intercepte PUNTS/AVERAGE NET PUNTING AVG PENALTIES/YARDS FUMBLES/BALL LOS TOUCHDOWNS Rushing Passing Returns * SCORE BY PERIO TEAM OPPONENTS * SCORING Tucker Allen Maclin Wallace C. Moore J. Smith Watson West Campanaro Collins Mayle Mosley Rainey Boyle	65.2 ed 11 55/45.5 55/40.8 60/471 11 22 5 11 6 DDS Q1 Q2 Q3 37 66 29 29 65 40 D-Ru-Pa-Rt K-PAT 0 0 0 0 0 19/19 3 1 2 0 3 0 3 0 3 0 3 0 3 0 3 0 2 0 1 1 2 0 0 2 2 0 0 2 2 0 0 2 1 0 0 1 1 0 0 0 1 1 0 0 1 1 0 0 1 1 0 0 1 0 0 0 0 0 0 0	56.9 16 49/45.2 49/39.7 64/511 13/7 18 6 11 1 1 Q4 OT PTS 81 0 213 34 3 171 FG S PTS 20/23 0 79 0 18 0 18 0 18 0 12 0 12 0 12 0 12 0 12 0 12 0 66 0 66 0 66 0 66 0 66	Webb Bowser Humphrey TEAM OPPONENTS * PUNTING Koch TEAM OPPONENTS * PUNT RETURNS Campanaro Rainey Webb Whalen TEAM OPPONENTS * KICKOFF RETURNS Rainey Campanaro Collins Mayle C. Moore TEAM OPPONENTS * FIELD GOALS TUCKET TEAM OPPONENTS	2 10 5.0 10 0 1 27 27.0 27 0 1 15 15.0 15 0 16 288 18.0 63t 2 11 216 19.6 90t 1 No. Yds Avg Net TB In Lg B 55 2504 45.5 40.8 3 24 67 0 49 2216 45.2 39.7 1 10 67 0 Ret FC Yds Avg Long TD 15 11 221 14.7 77t 1 2 0 22 11.0 13 0 2 6 7 3.5 7 0 1 1 2 2 2.0 2 0 20 18 252 12.6 77t 1 22 8 200 9.1 46 0 No. Yds Avg Long TD 11 338 30.7 96t 1 2 46 23.0 29 0 2 50 25.0 27 0 1 14 14.0 14 0 1 35 35.0 35 0 17 483 28.4 96t 1 16 300 18.8 37 0 1-19 20-29 30-39 40-49 50+ 0/0 7/7 4/4 6/7 3/5 0/0 7/7 4/4 6/7 3/5 0/0 7/7 4/4 6/7 3/5
Completion Pot Had Intercepte PUNTS/AVERAGE NET PUNTING AVG PENALTIES/YARDS FUMBLES/BALL LOS TOUCHDOWNS Rushing Passing Returns * SCORE BY PERIO TEAM OPPONENTS * SCORING Tucker Allen Maclin Wallace C. Moore J. Smith Watson West Campanaro Collins Mayle Mosley Rainey Boyle TEAM	65.2 ed 11 55/45.5 55/40.8 60/471 14/4 22 5 11 6 DDS Q1 Q2 Q3 37 66 29 29 65 40 D-RU-PA-Rt K-PAT 0 0 0 0 0 19/19 3 1 2 0 3 0 3 0 3 0 3 0 2 0 1 1 2 0 0 2 2 0 0 0 1 0 0 1 1 0 0 0 1 1 0 0 1 1 0 0 1 1 0 0 1 0 0 1 0 0 0 0 22 5 11 6 19/19	56.9 16 49/45.2 49/39.7 64/511 13/7 18 66 11 1 1 1 1 1 1 1 1 1 1 1 1 1 1 1	Webb Bowser Humphrey TEAM OPPONENTS * PUNTING Koch TEAM OPPONENTS * PUNT RETURNS Campanaro Rainey Webb Whalen TEAM OPPONENTS * KICKOFF RETURNS Rainey Campanaro Collins Mayle C. Moore TEAM OPPONENTS * FIELD GOALS Tucker TEAM OPPONENTS Tucker: (25G,25G)	2 10 5.0 10 0 1 27 27.0 27 0 1 15 15.0 15 0 16 288 18.0 63t 2 11 216 19.6 90t 1 No. Yds Avg Net TB In Lg E 55 2504 45.5 40.8 3 24 67 0 49 2216 45.2 39.7 1 10 67 0 Ret FC Yds Avg Long TD 15 11 221 14.7 77t 1 2 0 22 11.0 13 0 2 6 7 3.5 7 0 1 1 2 22.0 2 0 20 18 252 12.6 77t 1 22 8 200 9.1 46 0 No. Yds Avg Long TD 11 338 30.7 96t 1 2 46 23.0 29 0 2 50 25.0 27 0 1 14 14.0 14 0 1 35 35.0 35 0 17 483 28.4 96t 1 16 300 18.8 37 0 1-19 20-29 30-39 40-49 50+ 0/0 7/7 4/4 6/7 3/5 0/0 3/3 5/5 6/7 2/3 (58N,28G)()(62N,42G)(22G,21G,
Completion Pot Had Intercepte PUNTS/AVERAGE NET PUNTING AVG PENALTIES/YARDS FUMBLES/BALL LOS TOUCHDOWNS Rushing Passing Returns * SCORE BY PERIO TEAM OPPONENTS * SCORING Tucker Allen Maclin Wallace C. Moore J. Smith Watson West Campanaro Collins Mayle Mosley Rainey Boyle TEAM	65.2 ed 11 55/45.5 55/40.8 60/471 14/4 22 5 11 6 DDS Q1 Q2 Q3 37 66 29 29 65 40 D-RU-PA-Rt K-PAT 0 0 0 0 0 19/19 3 1 2 0 3 0 3 0 3 0 3 0 2 0 1 1 2 0 0 2 2 0 0 0 1 0 0 1 1 0 0 0 1 1 0 0 1 1 0 0 1 1 0 0 1 0 0 1 0 0 0 0 22 5 11 6 19/19	56.9 16 49/45.2 49/39.7 64/511 13/7 18 6 11 1 1 Q4 OT PTS 81 0 213 34 3 171 FG S PTS 20/23 0 79 0 18 0 18 0 18 0 12 0 12 0 12 0 12 0 12 0 12 0 66 0 66 0 66 0 66 0 66	Webb Bowser Humphrey TEAM OPPONENTS * PUNTING Koch TEAM OPPONENTS * PUNTING Campanaro Rainey Webb Whalen TEAM OPPONENTS * KICKOFF RETURNS Rainey Campanaro Collins Mayle C. Moore TEAM OPPONENTS * FIELD GOALS Tucker TEAM OPPONENTS Tucker: (25G,25G) 44G)(27G,31G,50G)	2 10 5.0 10 0 1 27 27.0 27 0 1 15 15.0 15 0 16 288 18.0 63t 2 11 216 19.6 90t 1 No. Yds Avg Net TB In Lg E 55 2504 45.5 40.8 3 24 67 0 49 2216 45.2 39.7 1 10 67 0 Ret FC Yds Avg Long TD 15 11 221 14.7 77t 1 2 0 22 11.0 13 0 2 6 7 3.5 7 0 1 1 2 22.0 2 0 20 18 252 12.6 77t 1 22 8 200 9.1 46 0 No. Yds Avg Long TD 11 338 30.7 96t 1 2 46 23.0 29 0 2 50 25.0 27 0 1 14 14.0 14 0 1 335 35.0 35 0 17 483 28.4 96t 1 16 300 18.8 37 0 1-19 20-29 30-39 40-49 50+ 0/0 7/7 4/4 6/7 3/5 0/0 3/3 5/5 6/7 2/3 (58N,28G)()(62N,42G)(22G,21G,(48G,57G,47G)(55G,48G,46B)(30G,
Completion Pot Had Intercepte PUNTS/AVERAGE NET PUNTING AVG PENALTIES/YARDS FUMBLES/BALL LOS TOUCHDOWNS Rushing Passing Returns * SCORE BY PERIO TEAM OPPONENTS * SCORING Tucker Allen Maclin Wallace C. Moore J. Smith Watson West Campanaro Collins Mayle Mosley Rainey Boyle TEAM	65.2 ed 11 55/45.5 55/40.8 60/471 14/4 22 5 11 6 DDS Q1 Q2 Q3 37 66 29 29 65 40 D-RU-PA-Rt K-PAT 0 0 0 0 0 19/19 3 1 2 0 3 0 3 0 3 0 3 0 2 0 1 1 2 0 0 2 2 0 0 0 1 0 0 1 1 0 0 0 1 1 0 0 1 1 0 0 1 1 0 0 1 0 0 1 0 0 0 0 22 5 11 6 19/19	56.9 16 49/45.2 49/39.7 64/511 13/7 18 66 11 1 1 1 1 1 1 1 1 1 1 1 1 1 1 1	Webb Bowser Humphrey TEAM OPPONENTS * PUNTING Koch TEAM OPPONENTS * PUNT RETURNS Campanaro Rainey Webb Whalen TEAM OPPONENTS * KICKOFF RETURNS Rainey Campanaro Collins Mayle C. Moore TEAM OPPONENTS * FIELD GOALS Tucker TEAM OPPONENTS Tucker: (25G,25G) 44G)(27G,31G,50G) 49G)(32G,39G,23G)	2 10 5.0 10 0 1 27 27.0 27 0 1 15 15.0 15 0 16 288 18.0 63t 2 11 216 19.6 90t 1 No. Yds Avg Net TB In Lg B 55 2504 45.5 40.8 3 24 67 0 49 2216 45.2 39.7 1 10 67 0 Ret FC Yds Avg Long TD 15 11 221 14.7 77t 1 2 0 22 11.0 13 0 2 6 7 3.5 7 0 1 1 2 2.0 2 0 2 0 20 18 252 12.6 77t 1 22 8 200 9.1 46 0 No. Yds Avg Long TD 15 338 30.7 96t 1 2 46 23.0 29 0 2 50 25.0 27 0 1 1 4 14.0 14 0 1 35 35.0 35 0 1 7 483 28.4 96t 1 16 300 18.8 37 0 1-19 20-29 30-39 40-49 50+ 0/0 7/7 4/4 6/7 3/5 0/0 3/3 5/5 6/7 2/3 (58N,28G)()(62N,42G)(22G,21G, (48G,57G,47G)(55G,48G,46B)(30G,
Completion Pot Had Intercepte PUNTS/AVERAGE NET PUNTING AVG PENALTIES/YARDS FUMBLES/BALL LOS TOUCHDOWNS Rushing Passing Returns * SCORE BY PERIO TEAM OPPONENTS * SCORING Tucker Allen Maclin Wallace C. Moore J. Smith Watson West Campanaro Collins Mayle Mosley Rainey Boyle TEAM OPPONENTS	65.2 ed 11 55/45.5 55/40.8 60/471 14/4 22 5 11 6 DDS Q1 Q2 Q3 37 66 29 29 65 40 D-RU-PA-Rt K-PAT 0 0 0 0 0 19/19 3 1 2 0 3 0 3 0 3 0 3 0 2 0 1 1 2 0 0 2 2 0 0 0 1 0 0 1 1 0 0 0 1 1 0 0 1 1 0 0 1 1 0 0 1 0 0 1 0 0 0 0 22 5 11 6 19/19	56.9 16 49/45.2 49/39.7 64/511 13/7 18 6 11 1 Q4 OT PTS 81 O 213 34 3 171 FG S PTS 20/23 0 79 0 18 0 18 0 18 0 18 0 12 0 12 0 12 0 12 0 12 0 66 0 66 0 66 0 66 0 66 0 66 0 66 0 6	Webb Bowser Humphrey TEAM OPPONENTS * PUNTING Koch TEAM OPPONENTS * PUNT RETURNS Campanaro Rainey Webb Whalen TEAM OPPONENTS * KICKOFF RETURNS Rainey Campanaro Collins Mayle C. Moore TEAM OPPONENTS * FIELD GOALS Tucker TEAM OPPONENTS Tucker: (25G,25G) 44G)(27G,31G,50G) 49G)(32G,39G,23G) OPP: ()(38G)(23G,	2 10 5.0 10 0 1 27 27.0 27 0 1 15 15.0 15 0 16 288 18.0 63t 2 11 216 19.6 90t 1 No. Yds Avg Net TB In Lg E 55 2504 45.5 40.8 3 24 67 0 49 2216 45.2 39.7 1 10 67 0 Ret FC Yds Avg Long TD 15 11 221 14.7 77t 1 2 0 22 11.0 13 0 2 6 7 3.5 7 0 1 1 2 2.0 2 0 2 0 20 18 252 12.6 77t 1 22 8 200 9.1 46 0 No. Yds Avg Long TD 11 338 30.7 96t 1 2 46 23.0 29 0 2 50 25.0 27 0 1 14 14.0 14 0 1 335 35.0 35 0 17 483 28.4 96t 1 16 300 18.8 37 0 1-19 20-29 30-39 40-49 50+ 0/0 7/7 4/4 6/7 3/5 0/0 3/3 5/5 6/7 2/3 (58N,28G)()(62N,42G)(22G,21G,(48G,57G,47G)(55G,48G,46B)(30G,

2-Pt Conv: Boyle, TEAM 1-3, OPPONENTS 0-1 40G)(52G,51G,43G,43G,34G,32G)(50N)(48G)()
SACKS: Suggs 7.5, Judon 5, Henry 2.5, Bowser 2, Jefferson 2, Levine 2, Webb 2, Z. Smith 1.5,
Mosley 1, Onwuasor 1, Pierce 1, Davis 0.5, TEAM 28, OPPONENTS 22
FUM/LOST: Flacco 5/0, Campanaro 2/0, Collins 2/2, Jensen 1/0, Mallett 1/0, Watson 1/0, West 1/1,
M. Williams 1/1

* PASSING	Att	Cmp	Yds	Cmp%	Yds/Att	TD	TD%	Int	Int%	Long	SK/Lost	Rating
Flacco	319	209	1734	65.5	5.44	9	2.8	11	3.4	54	22/154	74.4
Mallett	16	9	56	56.3	3.50	2	12.5	0	0.0	12	0/0	103.1
Koch	1	1	16	100.0	16.00	0	0.0	0	0.0	16	0/0	118.8
TEAM	336	219	1806	65.2	5.38	11	3.3	11	3.3	54	22/154	76.1
OPPONENTS	318	181	2044	56.9	6.43	11	3.5	16	5.0	49	28/192	66.9



2017 DEFENSIVE STATISTICS

from Press Box Stats

			Jic	טט פפארווורונ	JA Stats					
Name	Total	Solo	Assists	Sacks	Yds.	INT	Yds.	PD	FF	FR
Mosley, C.J.	83	64	19	1	13	2	94	2	2	2
Onwuasor, Patrick	49	37	12	1	1	0	0	1	1	1
Jefferson, Tony	47	32	15	2	9	0	0	0	0	0
Weddle, Eric	44	35	9	0	0	4	27	6	1	0
Judon, Matthew	38	33	5	5	47	0	0	2	1	1
Carr, Brandon	35	29	6	0	0	3	57	7	0	0
Webb, Lardarius	32	30	2	2	13	2	10	4	1	0
Pierce, Michael	31	24	7	1	5	0	0	0	0	2
Suggs, Terrell	27	21	6	7.5	44	0	0	2	3	0
Smith, Jimmy	25	23	2	0	0	3	58	9	0	1
Henry, Willie	22	16	6	2.5	15	0	0	4	0	0
Humphrey, Marlon	18	16	2	0	0	1	15	7	0	0
Williams, Brandon	16	13	3	0	0	0	0	1	0	0
Smith, Za'Darius	15	8	7	1.5	15	0	0	0	0	0
Davis, Carl	11	9	2	0.5	7	0	0	0	0	0
Correa, Kamalei	8	6	2	0	0	0	0	1	0	0
Levine Sr., Anthony	8	7	1	2	16	0	0	0	0	0
Bowser, Tyus	7	6	1	2	7	1	27	3	0	0
Williams, Tim	5	4	1	0	0	0	0	0	0	0
Wormley, Chris	5	5	0	0	0	0	0	0	0	0
Kaufusi, Bronson	4	1	3	0	0	0	0	0	0	0
Ricard, Patrick	4	3	1	0	0	0	0	0	0	0
Urban, Brent	4	3	1	0	0	0	0	1	0	0
Clark, Chuck	2	2	0	0	0	0	0	0	0	0
Canady, Maurice	1	1	0	0	0	0	0	0	0	0
Hill, Jaylen	1	1	0	0	0	0	0	1	0	0
Totals	542	429	113	28	192	16	288	51	9	7



2017 SPECIAL TEAMS TACKLES

Blocked

from Press Box Stats

						ыоскей
Name	Total	Solo	Assists	FF	FR	Kicks
Levine Sr., Anthony	7	3	4	0	0	0
Correa, Kamalei	5	3	2	0	0	0
Mayle, Vince	5	5	0	0	0	0
Clark, Chuck	4	4	0	0	0	0
Matthews, Chris	4	4	0	0	0	0
Allen, Javorius	3	2	1	0	0	0
Judon, Matthew	3	1	2	0	0	0
Freeny, Jonathan	2	2	0	0	0	0
Johnson, Steven	2	1	1	0	0	0
Bowser, Tyus	1	1	0	0	0	0
Cox, Morgan	1	1	0	0	0	0
Kaufusi, Bronson	1	1	0	0	0	0
McRae, Tony	1	1	0	0	0	0
Moore, Chris	1	1	0	0	0	0
Onwuasor, Patrick	1	1	0	0	0	0
Webb, Lardarius	1	1	0	0	0	0
Tucker, Justin	1	1	0	0	0	0
Totals	43	33	10	0	0	0



2017 SINGLE-GAME BESTS

Tackles: 12 by Matthew Judon vs. Chi. (10/15) and C.J. Mosley vs. Pit. (10/1)

Sacks: 2 by three different players; last by Willie Henry, Matthew Judon and Terrell Suggs at GB (11/19)
Interceptions: 1 by seven different players; last by Marlon Humphrey, Jimmy Smith and Eric Weddle at GB (11/19)

Passes Defensed: 4 by Brandon Carr vs. Cle. (9/17)

Forced Fumbles: 1 by six different players; last by Matthew Judon, C.J. Mosley and Terrell Suggs at GB (11/19)

Fumble Recoveries: 1 by five different players; last by C.J. Mosley and Patrick Onwuasor at GB (11/19)

Special Teams Tackles: 3 by Chris Matthews vs. Chi. (10/15)

BALTIMORE RAVENS 2017 REGULAR SEASON GAME BY GAME OFFENSIVE STATISTICS Game 9/17 vs. Cle. 9/24 at Jax. 10/1 vs. Pit. 10/8 at Oak. 10/15 vs. Chi. 10/22 at Min. 10/26 vs. Mia. 11/5 at Ten. 11/19 at GB 11/27 vs. Hou. 12/3 vs. Det. 12/10 at Pit. 12/17 at Cle. 12/23 vs. Ind. 12/31 vs. Cin. 20 24 30 24 16 40 20 23 Points 0 0 1st Qtr 14 14 10 3 13 2nd Qtr 0 9 0 0 3rd Qtr 3 3 20 14 10 4th Qtr 0 3 14 0 0 0 0 Overtime 1-1-0 1-2-0 0-1-0 0-1-0 2-0-1 0-0-2 0-1-0 0-2-3 0-2-0 1-1-0 TDs (Ru-P-Ret) PATs (M/A) 3/3 1/1 1/1 4/4 2/2 2/2 0/0 3/3 1/1 2/2 0/0 0/0 0/0 0/1 0/0 1/1 0/0 0/1 0/0 0/0 2PT Convs (M/A) 2/2 0/0 1/2 1/2 3/3 3/3 3/3 2/3 2/2 3/3 FGs (M/A) ٥ 0 0 0 0 Ω Ω 0 0 0 Safeties 17 24 12 18 16 16 19 24 14 First Downs 4 4 11 5 9 4 Rushing 16 14 9 10 19 Passing 0 3 Penalty 6/14 4/11 3/11 5/13 7/14 3/18 6/16 3/13 6/16 3/14 3rd Down Conv (M/A) 43% 36% 27% 39% 17% 38% 23% 38% 21% 3rd Down Conv Pct 50% 0-0 0/0 0/1 0/2 0/0 1/1 1/1 0/0 3/4 1/1 4th Down Conv (M/A) 0% 0% 0% 0% 0% 100% 100% 0% 75% 100% 4th Down Conv Pct 268 186 288 365 337 291 208 295 341 219 Total Net Yards 60 54 65 77 57 Total Off. Plays 68 68 70 64 62 4.5 5.0 3.4 4.2 5.6 3.3 4.8 4.4 3.8 Avg. Gain Per Play 157 136 134 125 174 73 58 Net Yards Rushing 82 64 Total Rushing Plays 42 32 25 15 39 26 20 40 22 26 3.7 3.3 Avg. Gain Per Rush 4.3 5.4 5.5 3.7 4.8 3.2 44 22 111 222 144 121 268 Net Yards Passing 201 52 206 166 161 2 2 4 0 2 Times Sacked 3 5 3 10 16 12 29 14 42 9 22 0 Yards Lost on Sacks 121 217 64 235 222 180 186 121 277 183 Gross Yards Passing 17 27 53 Pass Attempts 34 49 26 41 39 22 28 25 14 31 19 24 27 13 35 22 Pass Completions 52.9% 73.5% 51.9% 63.3% 73.1% 58.5% 69.2% 59.1% 66.0% 78.6% Completion Pct 1.8 4.9 Avg. Gain Per Pass 6.2 5.6 3.9 8.5 3.8 3.3 5.5 5.2 2 2 0 0 2 Interceptions 1/0 1/1 1/1 3/1 1/0 1/1 3/0 1/0 1/0 1/0 Fumbles / Fum. Lost 11 7 10 6 6 8 3 5 3 Penalties 85 45 88 55 40 39 30 69 15 Penalty Yards 5 4 Punts 41.7 47.0 44.4 44.4 39 55.0 48.2 45.0 45.0 41.4 Gross Punting Average 0 0 0 0 Touchbacks Inside20 2 2 Punts Blocked 0 0 0 0 0 0 0 0 0 0 43 41.3 41.4 34.3 44.0 39.5 39.3 36.7 48.9 37.3 Net Punting Average 3 3 0 1 2 5 Ω 3 2 1 Punt Returns 23 19 0 0 19 132 22 28 0 9 Punt Return Yards 7.7 0.0 0.0 9.5 11.0 28.0 6.3 26.4 0.0 3.0 Punt Return Avg. 2 Fair Catches Kickoff Returns 5 5 0 0 0 96 0 191 113 26 22 35 Kickoff Return Yards 0.0 0.0 0.0 24.0 0.0 38.2 22.6 26.0 22.0 35.0 Kickoff Return Avg. 34:00 33:24 25:57 24:31 33:43 31:09 27:59 31:14 32.22 30.03 Time of Possession

BALTIMORE RAVENS 2017 REGULAR SEASON GAME BY GAME DEFENSIVE STATISTICS

Game	9/10 @ Cin.	9/17 vs. Cle.	9/24 @ Jax.	10/1 vs. Pit.	10/8 @ Oak.	10/15 vs. Chi.	10/22 @ Min.	10/26 vs. Mia.	11/5 vs. Ten.	11/19 @ GB	11/27 vs. Hou.	12/3 vs. Det.	12/10 @ Pit.	12/17 @ Cle.	12/23 vs. Ind.	12/31 vs. Cin.
Points	0	10	44	26	17	27	24	0	23	0						
1st Qtr	0	0	10	3	3	0	3	0	10	0						
2nd Qtr	0	7	13	16	7	10	6	0	6	0						
3rd Qtr	0	3	14	0	7	7	9	0	0	0						
4th Qtr	0	0	7	7	0	7	6	0	7	0						
Overtime	0	0	0	0	0	3	0	0	0	0						
TDs (Ru-P-Ret)	0-0-0	0-1-0	1-4-0	2-1-0	1-1-0	0-2-1	1-0-0	0-0-0	1-2-0	0-0-0						
PATs (M/A)	0-0	1-1	5-5	2-2	2-2	3-3	0-1	0-0	2-3	0-0						
2PT Convs (M/A)	0-0	0-0	0-0	0-1	0-0	0-0	0-0	0-0	0-0	0-0						
FGs (M/A)	0-0	1-1	3-3	2-3	1-1	2-2	6-6	0-1	1-1	0-0						
Safeties	0	0	0	0	0	0	0	0-0	0	0						
First Downs	14	20	24	22	15	18	17	13	14	16						
Rushing	3	6	7	10	7	10	5	3	3	5						
-	8	12	13	10	8	5	11	9	10	11						
Passing	3	2	4	2	0	3	1	1	10	0						
Penalty 2rd Down Copy (M/A)	4-13	2-12	3-12	7-15	6-12	5-17	7-15	4-15	3-11	4-13						
3rd Down Conv (M/A)	30.8%	16.7%	25%	47%	50%	29%	47%	27%	27%	31%						
3rd Down Conv Pct	0-1	1-2	2-2	0-0	0-1	0-0	0-0	0-2	0-0	1-4						
4th Down Conv (M/A)	0%	50%	100%	0%	0%	0%	0%	0%	0%	25%						
4th Down Conv Pct	221	386	410	381	245	342	357	196	257	265						
Total Net Yards	58	66	68	73	54	75	64	66	52	67						
Total Off. Plays	3.8	5.8	6.0	5.2	4.5	4.6	5.6	3.0	4.9	4.0						
Avg. Gain Per Play	77	93	166	173	108	231	169	45	71	75						
Net Yards Rushing																
Total Rushing Plays	22	21	35	42	25	54	33	19	21	25						
Avg. Gain Per Rush	3.5	4.4	4.7	4.1	4.3	4.3	5.1	2.4	3.4	3.0						
Net Yards Passing	144	293	244	208	137	111	188	151	186	190						
Times Sacked	5	3	0	1	3	4	0	3	3	6						
Yards Lost on Sacks	26	7	0 244	8	22	23	0	25	32	49						
Gross Yards Passing	170	300		216	159	134	188	176	218	239						
Pass Attempts	31	42	33	30 18	26 13	17 9	31	44	28	36						
Pass Completions	16	20	20				20	25	19	21						
Completion Pct	51.6%	47.6%	60.6%	60.0%	50.0%	52.9%	64.5%	56.8%	67.9%	58.3%						
Avg. Gain Per Pass	4.0	6.5 4	7.4 0	6.7	4.7 0	5.3	6.1	3.2	6.0	4.5						
Interceptions				•		0	•									
Fumbles / Fum. Lost	1-1 9	2-1	0-0 9	1-0 8	1-1 3	4-2 5	0-0	0-0 7	0-0 3	4-2 5						
Penalties	66	11 65	9 70			44	4 47	43	39	53						
Penalty Yards	5	4	3	60	24	9	2	8	5	53						
Punts							46.0		51.2	40.4						
Gross Punting Average	42.4	52.3	50.0	37.5	49.3	46.7		41.0								
Touchbacks	0	0	0	0	1	0	0	0	0	0						
Inside20	1	0	1	1	0	3	0	0	3	1						
Punts Blocked	0	0	0	0	0	0	0	0	0	0						
Net Punting Average	37.8	47.5	50.0	37.5	39.5	32.0	46.0	39.9	46.8	34.8						
Punt Returns	3	1	2	2	1	4	3	2	2	2						
Punt Return Yards	14	0	2	15	7	43	83	5	22	9						
Punt Return Avg.	4.7	0.0	1.0	7.5	7.0	10.8	27.7	2.5	11.0	4.5						
Fair Catches	2		1	1	0	0	0	0	1	2						
Kickoff Returns	1	1	1	2	1	5	1	1	1	2						
Kickoff Return Yards	11	18	12	36	31	105	20	15	4	48						
Kickoff Return Avg.	11.0	18.0	12.0	18.0	31.0	21.0	20.0	15.0	4.0	24.0						
Time of Possession	26:00	26:36	34:03	35:29	26:17	36:45	32:01	28:46	27:38	29:57						