

NEWS RELE

November 6, 2017

SEATTLE

EAHAWKS

Seahawks Travel to the Desert to Face the Cardinals on Thursday Night Football **Seahawks at Cardinals**

Thursday, November 9 5:25 p.m. (PT), NBC/Amazon University of Phoenix Stadium

ARIZONA CARDINALS

2017 Schedule

Prese	Preseason (4-0)					
Day	Date	Opponent	Time (PT)	TV		
Sun.	8/13	at L.A. Chargers	W	48-17		
Fri.	8/18	Minnesota	W	20-13		
Fri.	8/25	Kansas City	W	26-13		
Thu.	8/31	at Oakland	W	17-13		
Regu	lar Seas	on (5-3)				
Day	Date	Opponent	Time (PT)	TV		
Sun.	9/10	at Green Bay	L	17-9		
Sun.	9/17	San Francisco	W	12-9		
Sun.	9/24	at Tennessee	L	33-27		
Sun.	10/1	Indianapolis	W	46-18		
Sun.	10/8	at L.A. Rams	W	16-10		
Sun.	10/15	Bye Week				
Sun.	10/22	at N.Y. Giants	W	24-7		
Sun.	10/29	Houston	W	41-38		
Sun.	11/5	Washington	L	17-14		
Thu.	11/9	at Arizona	5:25 p.m.	NBC		
Mon.	11/20	Atlanta	5:30 p.m.	ESPN		
Sun.	11/26	at San Francisco*	1:05 p.m.	FOX		
Sun.	12/3	Philadelphia*	5:30 p.m.	NBC		
Sun.	12/10	at Jacksonville*	10:00 a.m.	FOX		
Sun.	12/17	L.A. Rams*	1:05 p.m.	FOX		
Sun.	12/24	at Dallas	1:25 p.m.	FOX		
Sun.	12/31	Arizona*	1:25 p.m.	FOX		
* Gar	* Game time subject to NFL Flexible Scheduling					

Table of Contents

Page Note

- What to Look for 2
- Series vs. Cardinals 3
- 4-9 Team Notes
- 10-12 Russell Wilson
- 13-15 Player Notes (by jersey number)
- Pete Carroll 16
- 17 Steve Hutchinson Eligible for Hall of Fame
- 18 CenturyLink Field Enhancements
- 19-20 Statistics
- 21-24 Transactions, Participation Chart, How Built
- 25-27 Rosters, Depth Chart, Pronunciation Guide

On a short week, Seattle (5-3) plays in prime time for the second time this season, this time facing Arizona (4-4) on Thursday night. Kickoff is set for 5:25 p.m. (PT).

Under the lights since 2010, the Seahawks have posted a 20-3-1 combined record in Sunday, Monday and Thursday night games, and outscored opponents 627-316.

The Seahawks are 52-28-1 all-time in prime time and 6-1 on Thursday Night Football under Carroll.

This will be the 37th meeting between the two teams with Arizona leading the series, 18-17-1. In its trip to Phoenix last season, Seattle played to its first tie in franchise history, a 6-6 draw on October 23.

Broadcast Information

Television	NBC (channel 5 in Seattle)	Mike Tirico (play-by-play) Cris Collinsworth (analyst) Heather Cox (sidelines)
Local Radio	710 ESPN Seattle KIRO Radio 97.3	Steve Raible (play-by-play) Warren Moon (analyst) Jen Mueller (sidelines) John Clayton (sidelines)
National Radio	Westwood One	Kevin Kugler (play-by-play) Tony Boselli (analyst)

This Week's Schedule

Monday, November 6

worday, woven				
2:00 p.m.	Head Coach Pete Carroll press conference			
2:20 p.m.	Open locker room			
Tuesday, Novem	nber 7			
12:05 p.m.	Cardinals Head Coach Bruce Arians conference call			
12:30 p.m.	QB Russell Wilson available, selected players available			
12:40 p.m.	Open locker room			
1:45 p.m.	Practice*			
3:30 p.m.	Darrell Bevell, Kris Richard available after practice			
Wednesday, Nov	vember 8			
11:15 a.m.	Walk-thru*			
12:10 p.m.	Coach Carroll available; locker room closed			
	Travel Day			
Thursday, Nover	mber 9			
5:25 p.m.	Seahawks at Cardinals			
Friday, November 10				
	Players day off			
Saturday-Sunday, November 11-12				
	Players day off			
*Local TV cameras may shoot the first 5-10 minutes of practice				

What to Look for



Pete Carroll

* Needs three more wins to tie Marvin Lewis for 32nd place on the NFL's all-time coaches wins list with 121.

Doug Baldwin

* Has played in 80 consecutive games, the fourth-longest active streak among wide receivers.

Most Consecutive Games Played by a WR, Active Streak

Eric Weems, Ten	142
Demaryius Thomas, Den	99
Golden Tate, Det	86
Doug Baldwin, Sea	80
Cordarrelle Patterson, Oak	73

* Needs 25 receptions to pass Darrell Jackson for fourth-place on Seattle's all-time receptions list with 442.

* Needs eight touchdowns to tie Darrell Jackson for second-place on Seattle's all-time receiving touchdowns list with 47.

* Needs three touchdowns to tie Joey Galloway for seventh-place on Seattle's all-time total touchdowns list with 42.

* Ranks fifth on Seattle's all-time receptions list with 417.

* Ranks fourth on Seattle's all-time receiving yards list with 5,492.

Michael Bennett

* Ranks ninth on Seattle's all-time sacks list with 37.0.

* Needs 0.5 sack to tie Rufus Porter for eighth-place (37.5) and

1.0 sack to tie Chris Clemons for seventh-place on Seattle's alltime sacks list with 38.0.

Jimmy Graham

* Needs 19 more receptions to pass Itula Mili for second-place (165) and 21 more receptions to pass Christian Fauria for firstplace on Seattle's all-time receptions by a tight end list with 167. * At the N.Y. Giants (10/22), passed Itula Mili for first-place on Seattle's all-time receiving yards by a tight end. He currently has 1,856 yards in his Seahawks career.

* Needs one more touchdown to tie John Carlson and Itula Mili for second-place on Seattle's all-time touchdowns by a tight end list with 13.

Richard Sherman

* Has started 98 consecutive games, the fourth-longest active streak among cornerbacks, and has never missed a game in his career (104).

Most Consecutive Games Started by a CB, Active Streak

153	
123	
104	
98	
32	
	123 104 98

Bobby Wagner

* Needs two tackles to pass Jacob Green for fifth-place on Seattle's all-time tackles list with 719 and 28 more to pass Chad Brown for fourth-place with 745.

Russell Wilson

* Has seven career games with at least four touchdowns and one or fewer interceptions. Only Dan Marino (10) and Brett Favre (9) have more such games in a player's first six seasons.

* Has 30 career games with multiple touchdown passes and no interceptions, the most such performances by a quarterback in his first six seasons.

* Has started 88 consecutive games, the fifth-longest active streak among quarterbacks.

Most Consecutive Games Started by a QB, Active Streak

Eli Manning, NYG	207
Philip Rivers, LAC	184
Matt Ryan, Atl	123
Matthew Stafford, Det	103
Russell Wilson, Sea	88

* Needs one more win to tie Joe Flacco for the most wins by a quarterback in his first six seasons with 62.

* Needs 409 passing attempts to pass Jim Zorn for third-place on Seattle's all-time passing attempts list with 2,993.

* Against Houston (10/29), passed Jim Zorn for third-place on Seattle's all-time passing yards list. He currently has 20,498 yards in his Seahawks career.

* At the N.Y. Giants (10/22), passed Jim Zorn for third-place on Seattle's all-time completions list. He currently has 1,664 completions in his Seahawks career.

* Needs 76 rushing attempts to pass Maurice Morris for eighthplace on Seattle's all-time rushing attempts list with 605.

* Needs 470 rushing yards to pass Sherman Smith for seventhplace on Seattle's all-time rushing yards list with 3,430.

* Since becoming a Day 1 starter his rookie season, and not missing a start, Wilson became the fastest quarterback to win 50 games in NFL history.

* Tied (Matt Ryan) for the most wins by a quarterback in his first five seasons with 56 wins.

* Has started every game played with 100 (88 regular season, 12 postseason).

K.J. Wright

* Has started 56 consecutive games, tied for the third-longest active streak among linebackers.

Most Consecutive Games Started by a LB, Active Streak

Ryan Kerrigan, Was	104
Khalil Mack, Oak	57
K.J. Wright, Sea	56
Von Miller, Den	56
Thomas Davis, Car	53

Series vs. Cardinals



1 111	- 77				_
Regular Seaso	n: Ca	rdina	als lead 1	18-17-1	
September 12, 1976	L		30-24	58,441	
November 13, 1983	L	@	33-28	33,280	
September 17, 1989	L		34-24	60,444	
December 19, 1993	L		30-27 ot	45,737	
October 29, 1995	L	@	20-14 ot	39,600	
September 13, 1998	W		33-14	57,678	
September 15, 2002	L	-	24-13	63,104	
November 10, 2002	W	@	27-6	29,252	
September 14, 2003	W	@	38-0	23,127	
December 21, 2003	W	0	28-10	64,899	
October 24, 2004	L W	@	25-17 24-21	35,695 66,825	
December 26, 2004 September 25, 2005	W		37-12	64,843	
November 6, 2005	Ŵ	@	33-19	43,542	
September 17, 2006	Ŵ	e	21-10	67,470	
December 10, 2006	L	@	27-21	63,603	
September 16, 2007	Ē	@	23-20	64,542	
December 9, 2007	W	C	42-21	68,193	
November 16, 2008	L		26-20	67,616	
December 28, 2008	L	@	34-21	63,874	
October 18, 2009	L		27-3	67,588	
November 15, 2009	L	@	31-20	62,278	
October 24, 2010	W		22-10	67,132	
November 14, 2010	W	@	36-18	61,904	
September 25, 2011	W	0	13-10	66,199	
January 1, 2012	L	@	23-20 ot	61,798	
September 9, 2012	L	@	20-16	60,032	
December 9, 2012	W W	0	58-0 34-22	67,685	
October 17, 2013 December 22, 2013	L	@	17-10	61,200 68,266	
November 23, 2013	W		19-3	68,327	
December 21, 2014	Ŵ	@	35-6	63,806	
November 15, 2015	Ĺ	e	39-32	69,005	
January 3, 2016	Ŵ	@	36-6	64,646	
October 23, 2016	Т	@	6-6 ot	65,089	
December 24, 2016	L		34-31	69,050	
<u>Record in Seattle</u>					
Kingdome					
CenturyLink Field					
Record at Arizona					
in St. Louis					
Sun Devil Stadiu	m	••••			2
University of Pho					
Current Streaks		Ariz	ona won the	e last meeting	3
Longest Win Streaks				4 2004 00	-
Seahawks				,	
Cardinals	• • • • • •				°
Seattle	Cardir	als 34	Soabawks	21 /12/24/16	
Arizona					
Total Points in Series	. Seana	wks 0,	carumais o	01 (10/25/10	ή
Seahawks				903 (25 1	
Cardinals					· •
Largest Margin of Victor					ΎΙ
Seahawks			58 points, 5	8-0 (12/9/12	
Cardinals					
Combined Points				- (,,	ΎΙ
Highest	. 71 (C	ardinal	s win 39-32	on 11/15/15	
Lowest					
Shutouts					ΎΙ
Seahawks		twi	ce (last: 58-	0 on 12/9/12	
Cardinals					
Pete Carroll vs. Cardinal					
With Seattle					
With New Engla					1
Playoffs					

Head-to-Head Comparison

2017 Regular Season	<u>Seahawks</u>	Cardinals		
Record	5-3	4-4		
Total Yards Gained	3,029	2,700		
Total Offense (NFL Rank)	378.6 (4)	337.5 (15)		
Rush Offense	103.9 (19)	76.4 (31)		
Pass Offense	274.8 (2)	261.1 (5)		
Points Per Game	23.6 (10)	17.4 (26)		
Total Yards Allowed	2,580	2,798		
Total Defense	322.5 (13)	349.8 (24)		
Rush Defense	109.4 (15)	100.5 (11)		
Pass Defense	213.1 (13)	249.3 (24)		
Points Allowed/Game	18.6 (T5)	25.1 (27)		
Possession Avg.	30:44	29:32		
Sacked/Yds. Lost	18/107	24/156		
Sacks Made/Yds. Lost	23/158	18/115		
Interceptions By	8	8		
Penalties/Yds.	82/672	54/438		
Punts/Avg.	44/44.0	42/46.5		
Turnover Differential	+5 (6)	-4 (T25)		
2017 Stat Loadors				

2017 Stat Leaders

	<u>Seahawks</u>	Cardinals
Rushing	Russell Wilson	Adrian Peterson
	271 (46-5.9-1)	314 (74-4.2-2)
Passing	Russell Wilson	Drew Stanton
	2,305 (303-188-17-6-95.9)	267 (44-20-2-2-61.5)
Receiving	Doug Baldwin	Larry Fitzgerald
	538 (49-11.0-3)	564 (50-11.3-3)
Scoring	Paul Richardson	Larry Fitzgerald
(Non kicker) 30	18
Sacks	Michael Bennett	Chandler Jones
	6.5	9.0
Int.	Sherman & Thomas	Antoine Bethea
	2	3
Punting	Jon Ryan	Andy Lee
	44.0/40.2 net (17 ln 20)	46.5/38.0 net (10 In 20)
Kicking	Blair Walsh	Phil Dawson
	53 (12/16 FG, 17/18 PAT)	49 (12/18 FG, 13/13 PAT)

Top Single-Game Performances

	<u>Seahawks</u>	Cardinals		
Rushing	Shaun Alexander	Thomas Jones		
Yards	23-173-7.5-2	24-173-7.2-1		
	11/6/05	9/15/02		
Passing	Trent Dilfer	Steve Beuerlein		
Yards	47-29-352-1-0	53-34-431-3-2		
	9/15/02	12/19/93		
Receiving	Darrell Jackson	Anquan Boldin		
Yards	10-174-17.4-0	13-186-14.3-0		
	9/15/02	11/16/08		
Bruce Arians vs. Seahawks (Regular Season) 2-3-1 With Arizona				



No. 3 in Redzone Defense (40.0%)

Seattle has allowed the sixth-fewest trips to the redzone by opponents in the NFL with 20 possessions.

Of those 20 possessions, opponents have scored a touch-down only eight times (40.0%).

Top Redzone Defense, NFL

Team	Poss.	TD	TD %
Cincinnati	28	9	32.1
L.A. Chargers	20	7	35.0
Seattle	20	8	40.0
Minnesota	20	8	40.0
Jacksonville	16	7	43.8

No. 6 in Opponent Passer Rating (77.0)

Seattle's defense has continued to hold quarterbacks to subpar performances since 2012 during during an era of unprecedented scoring and yardage numbers in NFL history.

Seattle ranks sixth in the NFL holding opposing quarterbacks to a rating of 77.0.

Opposing Team Quarterback Rating, NFL

Team	Points
Jacksonville	63.5
Baltimore	69.8
Pittsburgh	74.4
L.A. Rams	75.8
Buffalo	76.6
Seattle	77.0

Season Single-Game Highs

Offense

Points Scored: 46 vs. Indianapolis (10/1) First Downs: 26 at N.Y. Giants (10/22) 3rd Down Eff.: 67%, 10 for 15 vs. Indianapolis (10/1) Total Yards: 479 vs. Houston (10/29) Rushing Yards: 194 vs. Indianapolis (10/1) Passing Yards: 446 vs. Houston (10/29)

Defense

Points Allowed: 7 at N.Y. Giants (10/22) First Downs: 11 vs. San Francisco (9/17) 3rd Down Eff.: 17% twice, last at N.Y. Giants (10/22) Total Yards: 177 at N.Y. Giants (10/22) Rushing Yards: 46 at N.Y. Giants (10/22) Passing Yards: 89 vs. San Francisco (9/17) Takeaways: 5 at L.A. Rams (10/8)

12s Shake CenturyLink Field on Jimmy Graham Game-Winning Touchdown

According to the Pacific Northwest Seismic Network, the ground shook yet again near CenturyLink Field following a big Seattle touchdown.

The seismic activity was recorded as Jimmy Graham caught the game-winning touchdown vs. Houston (10/29) with 21 seconds remaining.



Follow	V

This is what seismologists see when @TheJimmyGraham gets a game winning touchdown! #GoHawks @Seahawks



QuickShake replay of the fans shaking the Century Link stadium after Graham's ga,...

1:36 PM - 30 Oct 2017

Best Record in Nov./Dec. Since 2012

The Seahawks know how to finish. Seattle's record of 32-10 in the months of November/December is tops in the NFL.

Best Record in Prime Time Games Since 2010						
Team	W	L	Pct.			
Seattle Seahawks	32	10	.762			
New England Patriots	30	9	.769			
Carolina Panthers	31	12	.721			
Indianapolis Colts	28	14	.667			
Denver Broncos	28	15	.651			

Team Captains: 3, 31 & 54, 9

In a vote by teammates, Russell Wilson will be the offensive captain for the fifth time in his six seasons, Kam Chancellor will be the defensive captain for the third time, sharing duties with twotimer Bobby Wagner, while Jon Ryan serves as the special teams captain for the fourth time.



126 Consecutive Sell Outs

Since the Seahawks trip to Super Bowl XL, NFC West crowns from 2004-07, 2010, 2013-14 and 2016, a Super Bowl XLVIII championship and Super Bowl XLIX appearance, Seattle's fans do not want to miss out on seeing their team in action. Since 2003, all but one game has sold out, giving the team 126 consecutive sell outs through Week 10 of the 2017 season, including playoffs.

Fans set the CenturyLink Field attendance record (69,190) in Week 11 vs. Philadelphia (11/20/16).

For the fourth-consecutive year, Seattle posted at least a 99% season ticket renewal rate while selling all 61,000 available season tickets.

Training Camp presented by Safeway practices open to the public also sold out. In all, more than 30,000 fans attended the team's 12 open camp sessions.

158 False Starts at Home

Armed with the loudest fans in the NFL, CenturyLink Field and the 12s lead the NFL with 158 false start penalties since the 2005 season.

Opponent False Start Penalties at Home (2005-current)

	Games	Penalties	Average
Seattle Seahawks	100	158	1.58
Arizona Cardinals	91	152	1.67
Philadelphia Eagles	101	148	1.47
Detroit Lions	100	146	1.46
Houston Texans	101	139	1.38

47-10 When Winning the T.O. Battle

Since 2010, Seattle is 47-10 when winning the turnover battle. It led the NFL in 2013 with 39 takeaways and a +20 differential, ranked fourth in the league in 2014 at +10 and finished 2015 tied for fifth at +7.

Seattle Record when Winning the Turnover Battle

		Year		Record			
		2010		4-0			
		2011		6-2			
		2012		7-1			
		2013		10-1			
		2014		6-2			
		2015		4-4			
		2016		7-0			
		2017		3-0			
		Totals		47-10			
Tur	nover	Differ	ential S	Since 20	11, NF	<u>L</u>	
	Та	ke-awa	ays	Gi	ve-aw	/ays	
Team	Int	Fum	Total	Int	Fum	Total	Diff
New England	107	75	182	52	44	96	+86
Seattle	114	67	181	67	50	117	+64
Green Bay	117	53	170	61	50	111	+59
San Francisco	103	62	165	61	61	122	+43
Carolina	104	73	177	94	57	151	+26

1,774 Roster Transactions Since 2010

Since forming their relationship in 2010, General Manager John Schneider and Pete Carroll have put together the NFL's most competitive, deep and talented roster over the last eight seasons.

As a result of the numerous transactions, Seattle has had 200 players play at least one NFL game with another team, and 119 play at least 10 games after being released, traded or un-signed after their time with Seattle since 2010.

Of the 53 players on Seattle's 2017 roster, 18 originally entered the league as undrafted free agents (six with Seattle) and the remaining 35 were drafted (six in the first-round, seven in the second-round, 10 in the third-round, three in the fourth-round, seven in the fifth-round and two in the sixth-round), including 25 drafted by Seattle (exceptions: Aboushi, Alexander, Battle, Freeney, Graham, Joeckel, Lacy, S. Richardson, M. Smith, Walsh).

88-36 NFC Home Record Since 2002

One thing that has been a constant from the early days of the Kingdome through the championship years of CenturyLink Field is that the 12s have given that extra edge to the Seahawks when playing in the Puget Sound.

Seattle has the NFC's second-best home winning percentage since moving to the NFC in 2002 with an 88-36 record, and is one of three teams with 80-plus wins during that span.

NFC Best Home Record Since 2002					
Team	Record	Pct.			
Green Bay	88-35-1	.714			
Seattle	88-36	.710			
Minnesota	80-45	.640			
Philadelphia	76-49	.608			
Arizona	73-49-1	.598			
Atlanta	73-50	.593			
Dallas	71-53	.573			
New Orleans	71-53	.573			
Carolina	70-54	.565			
Chicago	67-57	.540			

13,975 Team Rushing Yards Since '11

Seattle ranks first in the NFL with 13,975 team rushing yards since 2011.

Seattle's franchise-record 25-game streak of 100-plus rushing yards was snapped vs. St. Louis (12/27/15).

Most Team	Rushing	Yards	Since	2011.	NFL
Integer i calli	Tradition in the	14145	011100	,	

Team	Yards
Seattle	13,975
Buffalo	13,924
Carolina	13,636
Philadelphia	13,495
San Francisco	13,304



Only Three Double-Digit Losses in Last 108 games (including playoffs)

Seattle's NFL-record streak of not losing by more than 10 points in 85 regular season games (95 games including playoffs) ended at Green Bay (12/11/16).

Also, the Seahawks largest defeat from Week 9 (11/6/11) of 2011 through Week 2 of 2015 was a 10-point loss at Green Bay (9/20/15), a span of 57 games (65 including playoffs).

Largest Defeats Since Week 9 of 2011 (including playoffs)

Deficit	Score	Opponent	Date
28	38-10	at Green Bay	12/11/16
16	36-20	at Atlanta*	1/14/17
10	27-17	at Green Bay	9/20/15
9	14-5	at Tampa Bay	11/27/16
9	30-21	at San Diego	9/14/14
8	17-9	at Green Bay	9/10/17
7	five times	last: at Carolina*	1/17/16

* NFC Divisional Playoff

66-29-1 Record in Last 96 Games

Seattle has compiled a 66-29-1 record since the final half of the 2011 regular season and in those 29 losses, the average margin of victory for the opponent has been 5.9 points (173 points).

NFL-Record 98 Straight Games Within One Score in the 4th Quarter Ends

Seattle's NFL-record streak of 88 regular season games (98 games including playoffs) where it has led or been within one score in the fourth quarter came to an end at Tampa Bay (11/27/16) last season.

The previous time the Seahawks were not in the lead or within a score in the fourth quarter was at Pittsburgh (9/18/11), a 24-0 loss.

Seattle's NFL-record of holding a lead at some point in 62 straight games was snapped vs. St. Louis (12/27/15).

21-14-1 Road Record Since 2013

Seattle is 21-14-1 in its last 36 road games dating back to 2013 and posted an 8-6 record in its last 14 10 a.m. (PT) kickoff starts.

The Seahawks posted a franchise-best 6-2 road record in 2013 and 5-3 records in 2014 and 2015. They are 2-2 this year.

Best Road Records in Franchise History

Record	Year
6-2	2013
5-3	2015
5-3	2014
5-3	2005
5-3	1984
4-4	12 times

Defensive Consistency from 2012-16; Top-5 Offense in 2015

Following four seasons of leading the NFL in scoring defense (2012-15), Seattle finished 2016 with the third-ranked scoring defense (18.3). The Seahawks also finished in the top-five in total defense for the fifth-consecutive season during an era of unprecedented scoring and yardage numbers in NFL history.

Seattle also won 10 or more games for the fifth-consecutive season.

Seahawks	2012	<u>2013</u>	2014	2015	2016
Record	11-5	13-3	12-4	10-6	10-5-1
Total Yards Gained	5,610	5,424	6,012	6,058	5,715
Total Offense (NFL Rank)	350.6 (17)	339.0 (17)	375.8 (9)	378.6 (4)	357.2 (12)
Rush Offense	161.2 (3)	136.8 (4)	172.6 (1)	141.8 (3)	99.4 (25)
Pass Offense	189.4 (27)	202.3 (26)	203.1 (27)	236.9 (20)	257.8 (10)
Points Per Game	25.8 (9)	26.1 (T8)	24.6 (10)	26.4 (T4)	22.1 (T18)
Total Yards Allowed	4,899	4,378	4,274	4,668	5,099
Total Defense	306.2 (4)	273.6 (1)	267.1 (1)	291.8 (2)	318.7 (5)
Rush Defense	103.1 (10)	101.6 (T7)	81.5 (3)	81.5 (1)	92.9 (7)
Pass Defense	203.1 (6)	172.0 (1)	185.6 (1)	210.3 (2)	225.8 (8)
Points Allowed/Game	15.3 (1)	14.4 (1)	15.9 (1)	17.3 (1)	18.3 (3)
Possession Avg.	31:36	29:57	32:11	31:40	29:36
Sacked/Yds. Lost	33/203	44/272	42/242	46/271	42/298
Sacks Made/Yds. Lost	36/247	44/298	37/234	37/255	42/272
Interceptions By	18	28	13	14	11
Penalties/Yds.	110/890	128/1,183	130/1,009	117/1,007	117/970
Punts/Avg.	65/45.6	76/41.6	62/43.4	68/45.7	72/43.4
Turnover Differential	+13 (T5)	+20 (1)	+10 (4)	+7 (T5)	+1 (16)



23-8 on Monday Night Football

Seattle is 23-8 all-time in Monday night play and currently has an 11-game winning streak on Mondays. Its .742 winning percentage to start the work week ranks first all-time in the NFL.

The Seahawks are 17-5 at home and have outscored opponents 279-117 in their last 11 appearances, including three shutouts.

Best All-Time Winnin	g %, Monday	y Night Foo	tball
Seattle	23-8	.742	
San Francisco	48-25	.658	
Pittsburgh	44-24	.647	
Carolina	9-6	.600	
Oakland	38-27-1	.583	

Seahawks on Monday Night Football (23-8)

Seallawks on Monday Night Pootball (25-8)						
Oct. 29, 1979	W	31-28	at Atlanta			
Nov. 26, 1979	W	30-7	N.Y. Jets			
Nov. 17, 1980	L	19-17	Oakland			
Nov. 16, 1981	W	44-23	San Diego			
Oct. 29, 1984	W	24-0	at San Diego			
Nov. 12, 1984	W	17-14	L.A. Raiders			
Sept. 23, 1985	L	35-24	L.A. Rams			
Nov. 25, 1985	L	19-6	at San Francisco			
Oct. 6, 1986	W	33-7	San Diego			
Dec. 8, 1986	W	37-0	L.A. Raiders			
Nov. 9, 1987	L	30-14	at N.Y. Jets			
Nov. 30, 1987	L	37-14	L.A. Raiders			
Nov. 28, 1988	W	35-27	L.A. Raiders			
Dec. 4, 1989	W	17-16	Buffalo			
Oct. 1, 1990	W	31-16	Cincinnati			
Nov. 30, 1992	W (ot)	16-13	Denver			
Nov. 1, 1999	W	27-7	at Green Bay			
Oct. 2, 2000	L	24-17	at Kansas City			
Oct. 14, 2002	L	28-21	San Francisco			
Dec. 6, 2004	L	43-39	Dallas			
Dec. 5, 2005	W	42-0	at Philadelphia			
Nov. 6, 2006	W	16-0	Oakland			
Nov. 27, 2006	W	34-24	Green Bay			
Nov. 12, 2007	W	24-0	San Francisco			
Dec. 12, 2011	W	30-13	St. Louis			
Sept. 24, 2012	W	14-12	Green Bay			
Oct. 28, 2013	W	14-9	at St. Louis			
Dec. 2, 2013	W	34-7	New Orleans			
Oct. 6, 2014	W	27-17	at Washington			
Oct. 5, 2015	W	13-10	Detroit			
Nov. 7, 2016	W	31-25	Buffalo			

11 Straight Wins on Monday Night Football

Seattle defeated Buffalo, 31-25, on Monday Night Football (11/7/16), its 11th-consecutive win on Mondays. Its 11-game winning streak on MNF ranks as the second-longest streak since 1970 (Raiders, 14).

Most consecutive Monday Night Football wins since 1970

Dates	Team	Wins
9/22/75 - 12/7/81	Oakland	14
12/5/05 - present	Seattle	11
11/24/08 - 9/30/13	New Orleans	9
12/2/96 - 9/27/99	San Francisco	9

20-3-1 in Prime Time Games Since 2010

Since Pete Carroll took over in 2010, the Seahawks have turned in prime time performances in prime time games, posting a 20-3-1 combined record in Sunday, Monday and Thursday night games, and **outscoring opponents 627-316**.

The Seahawks are 7-2-1 on Sunday Night Football, 7-0 on Monday Night Football and 6-1 on Thursday Night Football under Carroll, and are **13-1 at home in prime time games** dating back to 2010.

Seattle's Prime Time Games Under Pete Carroll (20-3-1)

Opponent	W/L	Score
vs. St. Louis	Ŵ	16-6
vs. Philadelphia	W	31-14
vs. St. Louis	W	30-13
vs. Green Bay	W	14-12
at San Francisco	L	13-6
vs. San Francisco	W	42-13
vs. San Francisco	W	29-3
at Arizona	W	34-22
at St. Louis	W	14-9
vs. New Orleans	W	34-7
vs. Green Bay	W	36-16
at Washington	W	27-17
at San Francisco	W	19-3
at Arizona	W	35-6
at Green Bay	L	27-17
vs. Detroit	W	13-10
at San Francisco	W	20-3
vs. Arizona	L	39-32
at Arizona	Т	6-6 (ot)
vs. Buffalo	W	31-25
at New England	W	31-24
vs. Carolina	W	40-7
vs. L.A. Rams	W	24-3
vs. Indianapolis	W	46-18
	Opponent vs. St. Louis vs. Philadelphia vs. St. Louis vs. Green Bay at San Francisco vs. San Francisco vs. San Francisco at Arizona at St. Louis vs. New Orleans vs. Green Bay at Washington at San Francisco at Arizona at Green Bay vs. Detroit at San Francisco vs. Arizona at Arizona at Arizona at Arizona at Arizona at Arizona vs. Buffalo at New England vs. Carolina vs. L.A. Rams	OpponentW/Lvs. St. LouisWvs. PhiladelphiaWvs. St. LouisWvs. St. LouisWvs. Green BayWat San FranciscoLvs. San FranciscoWat ArizonaWat St. LouisWvs. San FranciscoWat ArizonaWat St. LouisWvs. San FranciscoWat ArizonaWat St. LouisWvs. New OrleansWvs. Green BayWat WashingtonWat San FranciscoWat Green BayLvs. DetroitWat Green BayLvs. ArizonaLat ArizonaTvs. BuffaloWat New EnglandWvs. L.A. RamsW



.854 Winning % in Prime Time

Seattle has played its best football in prime time, as its 20-3-1 record and .854 winning percentage rank first in the NFL since Pete Carroll took over in 2010.

Best Record in Prime Time Games Since 2010						
Team	W	L	т	Pct.		
Seattle Seahawks	20	3	1	.854		
New England Patriots	27	7	0	.794		
Baltimore Ravens	17	8	0	.680		
New Orleans Saints	19	10	0	.655		

Largest Comebacks & Overtime Record

Seattle's overtime record is 12-20-1 and 4-3-1 under Carroll.

Largest Comebacks in Franchise History						
Points	Opponent	Score	Result			
		/ · · / · / · · · · · · ·				

21	vs. Tampa Bay (11/3/13)	Trail 21-0	Won 27-24 (ot)
20	at Denver (12/10/95)	Trail 20-0	Won 31-27
18	at Oakland (12/14/97)	Trail 21-3	Won 22-21

37-7 at Home Since 2012

Seattle's NFL Ranking for Last 44 Home Games

Wins		Takea	aways
37	Seattle	84	Carolina
37	New England	82	Seattle
36	Denver	79	Arizona
33	Green Bay	78	New England
31	Minnesota	77	Cincinnati
Point	Differential	Turno	over Margin
Point +533		Turno +44	over Margin New England
	Seattle		0
+533	Seattle New England	+44	New England
+533 +521	Seattle New England Denver	+44 +38	New England Seattle

Longest Home Winning Streak, Franchise History

Most Consecutive Games Won, Franchise History 14 2012-13 11 2005 12 2004-06 9 2012-13 10 2002-04 8 1984

13 Special Teams Scores Since 2010

It takes all three phases to win in the NFL and special teams coach Brian Schneider has put together one of the best special teams units in the NFL over the last eight seasons.

Seattle Special Teams Scores Since 2010					
Game	Date	Play		Game	Date
vs. SD	9/26/10	Muffed punt in endzo	one TD, Malcolm Smi	th vs. Ari	12/9/12
vs. SD	9/26/10	90-yd. blocked field g	oal TD, Richard Sherr	man vs. SF	12/23/12
vs. KC	11/28/10	blocked punt out of e	ndzone, Jermaine Kea	arse at Ind	10/6/13
vs. SF	12/12/10	25-yd. blocked punt 1	TD, Mike Morgan	vs. Dal	10/12/14
vs. StL	11/12/11	57-yd. punt return by Tyler Lockett at StL			9/13/15
vs. Dal	9/16/12	105-yd. kickoff return by Tyler Lockett		vs. Chi	9/27/15
at Mia	11/25/12	/12			
	Most TDs/	Safeties Since 2010	Most Takeaways	on Punt/KOR Sir	nce 2010
	16	Baltimore	25 (Oakland	
	15	Minnesota	21	Kansas City	
	14	Philadelphia	18	N.Y. Giants	
	13	Seattle	16 I	New England	
	11	New England	15 5	Seattle	
	Game vs. SD vs. SD vs. KC vs. SF vs. StL vs. Dal	Game Date vs. SD 9/26/10 vs. SD 9/26/10 vs. KC 11/28/10 vs. SF 12/12/10 vs. SF 12/12/10 vs. StL 11/12/11 vs. Dal 9/16/12 at Mia 11/25/12 Most TDs/ 16 15 14 13	GameDatePlayvs. SD9/26/10Muffed punt in endzedvs. SD9/26/1090-yd. blocked field gvs. SC11/28/10blocked punt out of evs. SF12/12/1025-yd. blocked punt Tvs. StL11/12/1157-yd. punt return byvs. Dal9/16/12105-yd. kickoff returnat Mia11/25/12Most TDs/Safeties Since 201016Baltimore15Minnesota14Philadelphia13Seattle	GameDatePlayvs. SD9/26/10Muffed punt in endzone TD, Malcolm Smivs. SD9/26/1090-yd. blocked field goal TD, Richard Sherrvs. SD11/28/10blocked punt out of endzone, Jermaine Kezvs. SF12/12/1025-yd. blocked punt TD, Mike Morganvs. SF12/12/1157-yd. punt return by Tyler Lockettvs. Dal9/16/12105-yd. kickoff return by Tyler Lockettat Mia11/25/12105-yd. kickoff return by Tyler Lockett16Baltimore2515Minnesota2114Philadelphia1813Seattle16	GameDatePlayGamevs. SD9/26/10Muffed punt in endzone TD, Malcolm Smithvs. Arivs. SD9/26/1090-yd. blocked field goal TD, Richard Shermanvs. SFvs. KC11/28/10blocked punt out of endzone, Jermaine Kearseat Indvs. SF12/12/1025-yd. blocked punt TD, Mike Morganvs. Dalvs. StL11/12/1157-yd. punt return by Tyler Lockettat StLvs. Dal9/16/12105-yd. kickoff return by Tyler Lockettvs. Chiat Mia11/25/1211/25/12vs. Chi16Baltimore25Oakland15Minnesota21Kansas City14Philadelphia18N.Y. Giants13Seattle16New England



12 Flag Raisers at the Toyota Fan Deck

Just before every kickoff at CenturyLink Field, fans turn their attention to the Toyota Fan Deck in the south endzone with anticipation to see who is going to raise the team's signature 12 flag and turn CenturyLink Field in to a frenzy. From former Seahawks greats, to local celebrities and sports personalities, the flag has become a love affair for Seahawks supporters all over the Northwest and the spirit of community that the organization and fans share. Who will raise it next?

2017 Flag Raisers

Minnesota - Officer Mike McClaughry Kansas City - Seattle Storm G Sue Bird San Francisco - Former LB Lofa Tatupu Indianapolis - HOFs Walter Jones, Steve Largent, Courtney Kennedy Houston - Former Mariners C Dan Wilson Washington - Former WR Sidney Rice Atlanta -Philadelphia -L.A. Rams -Arizona -

25,688 Estimated Miles Flown During 2016 Season

The team strives to offer first-class amenities and that has not changed this season as Seattle has signed on with Delta Airlines as its 2017 official charter.

The Boeing aircraft will carry the Seahawks "around the world" (a trip around the world is 25,000 miles) as they travel the sixth-most miles, 25,688.

2017 Total Miles	I raveled				
(regular season)					
1. L.A. Rams	32,498				
2. Arizona	30,422				
3. Oakland	29,048				
4. Miami	27,458				
5. L.A. Chargers	26,866				
6. Seattle	25,688				

Flight Times

Seattle is among the league leaders in miles traveled each season, and this year is no different. Tucked away in the Northwest, Seattle takes a while to reach via air travel, especially traveling east to west.

2017 Flight Times

Seattle to L.A. Chargers - 2:07	Seattle to N.Y. Giants - 4:37
L.A. Chargers to Seattle - 2:07	N.Y. Giants to Seattle - 5:15
Seattle to Oakland - 1:34	Seattle to Arizona -
Oakland to Seattle - 1:32	Arizona to Seattle -
Seattle to Green Bay - 3:11	Seattle to San Francisco -
Green Bay to Seattle - 3:37	San Francisco to Seattle -
Seattle to Tennessee - 3:54	Seattle to Jacksonville -
Tennessee to Seattle - 4:05	Jacksonville to Seattle -
Seattle to L.A. Rams - 2:02	Seattle to Dallas -
L.A. Rams to Seattle - 2:34	Dallas to Seattle -

69,190 Largest Home Attendance Record

With the addition of the Toyota Fan Deck in the south end zone in 2016, adding 1,000 new seats, Seattle's home attendance record has been broken and will add to the record books as the season unfolds.

Week 11's game last season with 69,190 fans vs. Philadelphia (11/20/16) broke the Seahawks old record of 69,084, established vs. Buffalo (11/7/16).

Largest Home Attendance, Franchise History						
Att.	Opponent	Stadium	Date	W/L	Score	
69,190	Philadelphia	CenturyLink Field	11/20/16	W	26-15	
69,104	Carolina	CenturyLink Field	12/4/16	W	40-7	
69,084	Buffalo	CenturyLink Field	11/7/16	W	31-25	
69,080	St. Louis	CenturyLink Field	12/27/15	L	23-17	
69,071	Atlanta	CenturyLink Field	10/16/16	W	26-24	
69,067	L.A. Rams	CenturyLink Field	12/15/16	W	24-3	
69 <i>,</i> 055	Pittsburgh	CenturyLink Field	11/29/15	W	39-30	
69,050	Arizona	CenturyLink Field	12/24/16	L	34-31	
69,025	Houston	CenturyLink Field	10/29/17	W	41-38	
69,020	Carolina	CenturyLink Field	10/18/15	L	27-23	

#3 Russell Wilson



99.2 Career Passer Rating

Wilson is just one of four players with a passer rating over 99.0 since 2012 with a club-record **99.2 career rating (2nd in NFL history).**

He has 42-career 100-plus passer rating games in 88 starts, with the last coming vs. Houston (10/29) with a 123.2 rating.

Russell Wilson Career Passing							
Year	Att	Comp	Pct	Yards	TD	Int	Rating
2012	393	252	64.1	3,118	26	10	100.0
2013	407	257	63.1	3,357	26	9	101.2
2014	452	285	63.1	3,475	20	7	95.0
2015	483	329	68.1	4,024	34	8	110.1
2016	546	353	64.7	4,219	21	11	92.6
2017	303	188	62.0	2,305	17	6	95.9
TOTAL	2,584	1,664	64.4	20,498	144	51	99.2

NFL Highest Passer Rating Since 2012

Player	Rating
Aaron Rodgers, GB	104.1
Drew Brees, NO	100.5
Tom Brady, NE	99.5
Russell Wilson, Sea	99.2
Matt Ryan, Atl	96.8

144 Career Touchdown Passes

Through only 88 games, Russell Wilson's 144 touchdown passes (third-most in club history) are the fifth-most in NFL history in a quarterback's first six seasons.

Most Passing TDs in a QB's First Six Seasons, NFL History

1.	Dan Marino	196
2.	Peyton Manning	167
3.	Matt Ryan	153
4.	Brett Favre	147
5.	Russell Wilson	144 *
6.	Andy Dalton	142
7.	Jim Kelly	138

* through 88 games

37 Home Wins to Begin Career

Wilson is 37-7 at home during his career, ranking first in NFL history in home wins to begin a career through his first 44 home games.

In those games, he carries a 103.0 passer rating (2nd NFL history) completing 797 of 1,238 passes (64.4%) for 10,255 yards with 76 touchdowns and 23 interceptions.

Most Home Wins in a QB's	First Six Seasons, NFL History
Joe Flacco	39

Russell Wilson	37 *
Matt Ryan	36
John Elway	34
Ben Roethlisberger	34

* through 44 home games

61 Wins to Begin a Career

Wilson's 56 regular season wins ranked tied for first in NFL history for most wins in a quarterback's first five seasons, and through only 88 games, he ranks second in NFL history with 61 wins in a quarterback's first six seasons.

Most Regular Season Wins in a QB's First Six Seasons

Joe Flacco	62
Russell Wilson	61 *
Ben Roethlisberger	60
Matt Ryan	60
Tom Brady	58
Andy Dalton	56
0	

*through 88 games

Franchise-Record 452 Yards Passing

Wilson set the franchise record with 452 yards vs. Houston (10/29).

Wilson's Highest-Yardage Passing Games
452 vs. Houston (10/29/17)
385* at Atlanta (1/13/13)
373 at Tennessee (9/24/17)
366* at Carolina (1/17/16)
350 vs. Arizona (12/24/16)
348 at New England (11/13/16)
345 vs. Pittsburgh (11/29/15)
339 at Arizona (12/21/14)
334 at N.Y. Giants (10/22/17)
320 at Carolina (9/8/13)
313 at St. Louis (10/19/14)
310 vs. New Orleans (12/2/13)
309 at N.Y. Jets (10/2/16)
ional Discoff Come

* NFC Divisional Playoff Game

Top-13 Holder of QB Rushing Yards

Wilson holds the top-13 marks for rushing yards by a quarterback in franchise history.

His career-high 122 yards at Washington (10/6/14) also marked the most yards by a quarterback in Monday Night Football history.

At St. Louis (10/19/14), Wilson also became the **first player to record a 300-yard passing game and 100-yard rushing game in a single-game in NFL history**. He threw for 313 yards and rushed for 106.

He has four-career 100-yard rushing games.

Single-Game,	Most Quarterbac	k Rushing	Yards,	Club His	tory
Diawan	Ownerst	A ++	Vela	A	TD

Player	Opponent	Att.	Yds.	Avg.	TD
Russell Wilson	at Was (10/6/14)	11	122	11.1	1
Russell Wilson	NYG (11/9/14)	14	107	7.6	1
Russell Wilson	at StL (10/19/14)	7	106	15.1	1
Russell Wilson	at Ind (10/6/13)	13	102	7.8	0
Russell Wilson	at Buf (12/16/12)	9	92	10.2	3
Russell Wilson	at Ari (12/21/14)	6	88	14.7	1

#3 Russell Wilson



2nd All-Time in Passer Rating

Russell Wilson's franchise-record 99.2 passer rating ranks second all-time in NFL history.

Highest Passer Rating, NFL History (min. 1,500 att.)

Player	Rating
Aaron Rodgers, GB	104.1
Russell Wilson, Sea	99.2
Tom Brady, NE	97.5
Tony Romo	97.1
Steve Young	96.8

2nd All-Time in Home Passer Rating

Russell Wilson's **103.0 passer rating at home** ranks second all-time in NFL history.

Highest Passer Rating at Home, NFL History (min. 670 att.)

Rating
109.2
103.0
101.5
100.3
99.8

.699 Winning Percentage

Best Winning Percentage

of current Notable NFL Quarterbacks			
Player	Record	Winning Pct.	
Tom Brady, NE	189-54	.778	
Dak Prescott, Dal	18-6	.750	
Russell Wilson, Sea	61-26-1	.699	
Ben Roethlisberger, Pit	129-62	.675	
Aaron Rodgers, GB	94-47	.667	
Andrew Luck, Ind	43-27	.614	
Carson Wentz, Phi	15-10	.600	
Andy Dalton, Cin	59-40-2	.594	
Matt Ryan, Atl	89-61	.593	
Joe Flacco, Bal	87-60	.592	

4th All-Time in Road Passer Rating

Russell Wilson's **95.6 passer rating on the road** ranks fourth all-time in NFL history.

Highest Passer Rating on the Road, NFL History (min. 670 att.)

Player	Rating
Aaron Rodgers, GB	99.2
Tony Romo	97.1
Tom Brady, NE	96.5
Russell Wilson, Sea	95.6
Joe Montana	95.2

3rd All-Time TD/INT Ratio

Russell Wilson's 2.82 TD/INT ratio ranks third all-time in NFL history.

Highest TD/INT Ratio, NFL History (min. 1,500 att.)

Player	TDs	INTs	Ratio
Aaron Rodgers, GB	310	75	4.13
Tom Brady, NE	472	154	3.06
Russell Wilson, Sea	144	51	2.82
Derek Carr, Oak	94	38	2.47
Colin Kaepernick	72	30	2.40

3rd All-Time in Home TD/INT Ratio

Russell Wilson's **3.30 TD/INT ratio at home** ranks third alltime in NFL history.

Highest TD/INT Ratio at Home, NFL History (min. 670 att.)

Player	TDs	INTs	Ratio
Aaron Rodgers, GB	169	32	5.28
Tom Brady, NE	230	59	3.90
Russell Wilson, Sea	76	23	3.30
Drew Brees, NO	276	108	2.56
Peyton Manning	277	109	2.54

Franchise-Record 452 Passing Yards

Russell Wilson set the franchise record with 452 passing yards vs. Houston (10/29).

Most Passing Yards, Single-Game, Club History

452	Russell Wilson vs. Houston	10/29/17
449	Matt Hasselbeck at San Diego	12/29/02
427	Matt Hasselbeck at San Francisco	12/1/02
418	Dave Krieg at Denver	11/20/83
414	Matt Hasselbeck vs. Dallas	12/6/04

144 Seattle Touchdown Passes

Russell Wilson ranks third in Seahawks history with 144 touchdown passes in his Seattle career.

Most Passing Touchdowns, Club History

1.	195	Dave Krieg	1980-91
2.	174	Matt Hasselbeck	2001-10
2	4 4 4	Deserved II MARIE and	2012
5.	144	Russell Wilson	2012-
		Jim Zorn	2012- 1976-84

6-Time Player of the Week Award Winner

Russell Wilson's performance vs. Houston (10/29) garnered him his sixth-career NFC Offensive Player of the Week award. Those six awards trail only RB Shaun Alexander for most in franchise history (7).

#3 Russell Wilson



23 Fourth-Quarter/Overtime Comebacks in 100 Games

Wilson has 23 fourth-quarter or overtime comeback victories in 100 career games (regular and postseason).

He had three game-winning drives last season, three game-winning drives in 2015, and directed come-from-behind victories in the 2013 and 2014 NFC Championship Games to advance Seattle to the Super Bowl.

In 2012, Wilson threw a game-winning touchdown pass in the final two minutes of regulation or overtime three times (vs. Green Bay, vs. New England, at Chicago), the most ever by a rookie since at least the 1970 merger, and won another (vs. St. Louis) with a 1-yard touchdown run.

His 23 fourth-quarter comebacks rank first in the NFL since the beginning of 2012.

Russell Wilson 4th Quarter/OT Comebacks				
Game	Score	Final	Play	
vs. Green Bay (9/24/12)	trail 12-7	Won 14-12	24-yd. pass to Golden Tate at 0:00	
vs. New England (10/14/12)	trail 23-17	Won 24-23	46-yd. pass to Sidney Rice at 1:18	
at Chicago (12/2/12)	trail 14-10		14-yd. pass to Golden Tate at :24	
	tied 17-17	Won 23-17 (ot)	13-yd. pass to Sidney Rice with 7:33 left in OT	
vs. St. Louis (12/30/12)	tied 13-13	Won 20-13	1-yd. touchdown run at 1:39	
at Washington (1/6/13)*	trail 14-13	Won 24-14	touchdown drive at 7:08	
at Carolina (9/8/13)	trail 7-6	Won 12-7	43-yd. TD pass to Jermaine Kearse at 10:13	
at Houston (9/29/13)	trail 20-6	Won 23-20 (ot)	45-yd. field goal drive with 3:19 left in overtime	
vs. Tennessee (10/13/13)	tied 10-10	Won 20-13	29-yd. field goal drive at 11:23	
vs. Tampa Bay (11/3/13)	trail 24-14	Won 27-24 (ot)	27-yd. field goal drive with 8:11 left in overtime	
vs. San Francisco (1/19/14)^	trail 17-13	Won 23-17	35-yd. pass to Jermaine Kearse at 13:44	
vs. Denver (9/21/14)	tied 20-20	Won 26-20	touchdown drive with 9:14 left in overtime	
at Carolina (10/26/14)	trail 9-6	Won 13-9	23-yd. pass to Luke Willson at 0:47	
vs. N.Y. Giants (11/9/14)	tied 17-17	Won 38-17	touchdown drive at 12:47	
vs. St. Louis (12/28/14)	tied 6-6	Won 20-6	touchdown drive at 12:07	
vs. Green Bay (1/18/15)^	tied 22-22	Won 28-22 (ot)	35-yd. pass to Jermaine Kearse with 11:41 left in OT	
at Dallas (11/1/15)	trail 12-10	Won 13-12	24-yd. field goal drive at 1:04	
vs. Pittsburgh (11/29/15)	trail 27-26	Won 39-30	30-yd. pass to Doug Baldwin at 8:12	
at Minnesota (1/10/16)*	trail 9-0	Won 10-9	46-yd. field goal drive at 8:04	
vs. Miami (9/11/16)	trail 10-6	Won 12-10	2-yd. pass to Doug Baldwin at 0:31	
vs. Atlanta (10/16/16)	trail 24-23	Won 26-24	44-yd. field goal drive at 1:57	
at New England (11/13/16)	trail 24-22	Won 31-24	23-yd. field goal drive at 8:56	
vs. San Francisco (9/17/17)	trail 9-6	Won 12-9	9-yd. pass to Paul Richardson at 7:06	
vs. Houston (10/29/17)	trail 38-34	Won 41-38	18-yd. pass to Jimmy Graham at 0:21	

* NFC Wild Card Game

^ NFC Championship Game

Most Game-Winning Drives in 4th Qtr./OT Since 2012 (Regular Season & Postseason)

Russell Wilson, Sea	23
Matthew Stafford, Det	22
Matt Ryan, Atl	19
Andrew Luck, Ind	17
Joe Flacco, Bal	15

6-0 on Monday Night Football

Russell Wilson has won his first six starts on Monday Night Football, joining Neil O'Donnell (7-0) and Bob Griese (6-0) as the only quarterbacks to win their first six-plus starts in Monday Night Football history. Seattle defeated Buffalo, 31-25, in Week 9 last season.

Quarterbacks to Win their First Six-Plus Starts on MNF

Neil O'Donnell7-0Russell Wilson6-0Bob Griese6-0

Most Wins as a Starting QB on MNF Without a Loss

- 7 Neil O'Donnell
- 6 Russell Wilson

Player Notes (by number)



#7

K Blair Walsh

10 50-plus Yard Field Goals in a Season

Kicker Blair Walsh earned first-team All-Pro and Pro Bowl honors as a rookie in 2012, setting NFL records with 10 field goals of 50-plus yards in single-season and three field goals of 50-plus in a single-game.

He led the NFL with 34 field goals made in 2015 and ended his Vikings career as the franchise leader with 24 field goals made from 50-plus yards.

#9 P Jon Ryan

151 Consecutive Games Played

In his tenth season in Seattle, punter Jon Ryan holds franchise records for most punts (722), punt yards (32,285), punts inside the 20 (264) and longest punt (77).

Ryan has also played in a franchise-record 151 consecutive games.

Most Consecutive Games Played, Club History

151	Jon Ryan	2008-
135	Chris Gray	1998-2006
125	Joe Nash	1988-95

#16 WR Tyler Lockett

45.6 Yards per Touchdown

Since 2015, Tyler Lockett has averaged 45.6 yards per touchdown, good for the third-highest yards per touchdown average in the NFL.

Highest Yards per Touchdown Since 2015, NFL (min. 10 TD)

Player	TD	Yards	Avg.
Tyreek Hill, KC	17	836	49.2
DeSean Jackson, TB	10	461	46.1
Tyler Lockett, Sea	10	456	45.6

Tyler Lockett Career Touchdowns (10)

57-yard punt return at St. Louis (9/13/15) 105 kickoff return vs. Chicago (9/27/15) 43-yard reception at San Francisco (10/22/15) 24-yard & 11-yard reception vs. San Francisco (11/22/15) 49-yard & 8-yard reception at Baltimore (12/13/15) 27-yard reception vs. Cleveland (12/20/15) 75-yard rush vs. Carolina (12/4/16) 57-yard reception vs. Los Angeles (12/15/16)

#25 CB Richard Sherman #29 FS Earl Thomas #31 Kam Chancellor

8 Combined Player of the Week Honors

With his performance at the Rams (10/8), Earl Thomas earned his first-career NFC Defensive Player of the Week honor.

That gave Seattle's secondary trio of Thomas, Kam Chancellor and Richard Sherman eight total player of the week honors since 2012.

Sherman has won it four times (2012, twice in 2013, 2014), and Chancellor has won it three times (twice in 2014, 2016).

32 Interceptions Since 2011

With a career-high eight interceptions in 2012 and 2013, Richard Sherman became the first player since Champ Bailey (2005-06) to record back-to-back seasons of at least eight interceptions.

Most Interceptions Since 2011		
Player	No.	
Richard Sherman, Sea	32	
Reggie Nelson, Oak	26	
Glover Quin, Det	21	
Earl Thomas, Sea	20	
Kurt Coleman, Car	20	

102 Passes Defensed Since 2011

Despite quarterbacks avoiding Richard Sherman's side of the field in recent years, he still ranks first in the NFL with 102 passes defensed since 2011.

Most Passes Defensed Since 2011

Player	No.
Richard Sherman, Sea	102
Johnathan Joseph, Hou	89
Joe Haden, Pit	88
Brent Grimes, TB	86
Dominique Rodgers-Cromartie, NYG	82

Most Interceptions in Club History

Richard Sherman and Earl Thomas rank fifth and sixth on Seattle's all-time interceptions list, respectively.

Most Career Interceptions, Club History

Dave Brown, 1976-86	50
Eugene Robinson, 1985-95	42
John Harris, 1978-85	41
Richard Sherman, 2011-	32
Kenny Easley, 1981-87	32
Earl Thomas, 2010-	25
Marcus Trufant, 2003-12	21

Player Notes (by number)



#34 RB Thomas Rawls

Rawls in the Record Books

Thomas Rawls had a career day vs. San Francisco (11/22/15), placing himself in the top-three of two of the best performances in Seattle history.

Most Rushing Yards in a Single-Game, Club History			
266	Shaun Alexander	vs. Oakland	11/11/01
209	Thomas Rawls	vs. San Francisco	11/22/15
207	Curt Warner	vs. Kansas City (ot)	11/27/83

Most Scrimmage Yards in a Single-Game, Club History

273	Shaun Alexander	vs. Oakland	11/11/01
261	Steve Largent	vs. Detroit	10/18/87
255	Thomas Rawls	vs. San Francisco	11/22/15

#50 LB K.J. Wright

Named to his first-career Pro Bowl last season after setting career-highs with 126 tackles (72 solo) and 4.0 sacks.

It was his third-consecutive season with 100-plus tackles.

#54 LB Bobby Wagner

2016 NFL Leading Tackler

Bobby Wagner ranks fourth in the NFL with 72 tackles (54 solo) this season.

Last season, he became the first player in franchise history to record five-consecutive 100-tackle seasons, recording a single-season franchise mark of 167 that also led the NFL.

2017 NFL Leading Tacklers						
Player	Total	Solo	Ast.			
Zach Brown, Was	86	57	29			
C.J. Mosley, Bal	76	57	19			
Demario Davis, NYJ	75	54	21			
Bobby Wagner, Sea	72	54	18			
Wesley Woodyard, Ten	71	50	21			

Most Tackles, Club History

Player	Year	Total	Solo	Ast.
1. Bobby Wagner	2016	167	85	82
2. Terry Beeson	1978	153	n/a	n/a
3. Chad Brown	1998	150	119	31
4. Anthony Simmons	2000	147	119	28
5. Bobby Wagner	2012	140	86	54

#72 DE Michael Bennett

Top-10 Seahawks Sack Leaders

Michael Bennett ranks ninth on the Seahawks all-time sacks leaders list and is tied for seventh in the NFC with 6.5 sacks this season.

Most Sacks, Franchise History

- 1. 116.0 Jacob Green, 1980-91
- 2. 73.5 Michael Sinclair, 1991-01
- 3. 63.0 Jeff Bryant, 1982-93
- 4. 58.0 Cortez Kennedy, 1990-2000
- 5. 48.0 Chad Brown, 1997-2004
- 6. 47.5 Joe Nash, 1982-96
- 7. 38.0 Chris Clemons, 2010-13
- 8. 37.5 Rufus Porter, 1988-94
- 9. 37.0 Michael Bennett, 2013-
- 10. 34.5 Cliff Avril, 2013-

#88

Jimmy Graham

100 Yard Games Back-to-Back

Jimmy Graham became the first tight end in franchise history to record back-to-back 100 yard games in Weeks 3-4 in 2016, and holds four of the top-nine 100-yard games in franchise history.

100-yard Games by a TE, Franchise History

Player	Att.	Yards	Avg.	LG	TD
Jimmy Graham vs. Car (10/18/15)) 8	140	17.5	45	0
Charle Young at SD (10/9/83)	7	140	20.0	43	0
Luke Willson at Ari (12/21/14)	3	139	46.3	80t	2
Itula Mili at SD (12/29/02)	7	119	17.0	49	0
Jimmy Graham at NYJ (10/2/16)	6	113	18.8	27	0
John Carlson at Dal (11/27/08)	6	105	17.5	33	0
Anthony McCoy vs. Ari (12/9/12)	3	105	35.0	67	0
Jimmy Graham vs. Buf (11/7/16)	8	103	12.9	18t	2
Jimmy Graham vs. SF (9/25/16)	6	100	16.7	40	1

5 100-Yard Games Since 2014

Jimmy Graham had three 100-yard games last season, and since 2014, his five 100-yard games ranks fourth in the NFL.

100-yard Games by a TE Since 2014, NFL

Rob Gronkowski, NE	12
Travis Kelce, KC	11
Greg Olsen, Car	8
Jimmy Graham, Sea	5
Martellus Bennett, GB	5
Zach Ertz, Phi	5

Player Notes (by number)



All-Time Touchdowns by a Tight End

With four touchdowns this season, Jimmy Graham has 63 career touchdowns, placing him fifth in NFL history for touchdowns by a tight end.

Most Touchdown Receptions by a TE, NFL History

- 1. Antonio Gates, LAC 112
- 2. Tony Gonzalez 111
- 73 3. Rob Gronkowski, NE
- 4. Jason Witten, Dal 66
- 5. Jimmy Graham, Sea 63 62
- 6. Shannon Sharpe

#89

Doug Baldwin

417 Seahawks Receptions

In Week 7 at the N.Y. Giants (10/22), Doug Baldwin passed Bobby Engram for fifth-place on Seattle's all-time receptions list.

Most Receptions, Club History

1.819	Steve Largent	1976-89
2.581	Brian Blades	1988-98
3. 471	John L. Williams	1986-93
4.441	Darrell Jackson	2000-06
5. 417	Doug Baldwin	2011-
6. 399	Bobby Engram	2001-08
7. 283	Joey Galloway	1995-99
8. 244	Koren Robinson	2001-04, '08
9. 232	Sam McCullum	1976-81
10. 218	Mack Strong	1994-07

5,492 Seahawks Receiving Yards

Doug Baldwin ranks fourth in Seahawks history with 5,492 receiving yards.

Most Receiving Yards, Club History

_		<u> </u>	
1.	13,089	Steve Largent	1976-89
2.	7,620	Brian Blades	1988-98
3.	6,445	Darrell Jackson	2000-06
4.	5,492	Doug Baldwin	2011-
5.	4,859	Bobby Engram	2001-08
6.	4,457	Joey Galloway	1995-99
7.	4,151	John L. Williams	1986-93
8.	3,567	Koren Robinson	2001-04, '08
9.	3,409	Sam McCullum	1976-81
10.	2,347	Deion Branch	2006-10

39 Seahawks Receiving Touchdowns

In Week 7 at the N.Y. Giants (10/22), Doug Baldwin moved in to third-place on Seattle's all-time receiving touchdowns list.

Most Receiving Touchdowns, Club History

1.	100	Steve Largent	1976-89
2.	47	Darrell Jackson	2000-06
3.	39	Doug Baldwin	2011-
4.	37	Joey Galloway	1995-99
5.	36	Daryl Turner	1984-87
6.	34	Brian Blades	1988-98
7.	21	Sam McCullum	1976-81
8.	18	Bobby Engram	2001-08
9.	16	John L. Williams	1986-93
		e	

10. 15 four players tied

#93

DE Dwight Freeney

125.0 Career Sacks

Dwight Freeney's 125.0 career sacks rank 17th in NFL history and he is the second-highest active sack leader in the NFL (Julius Peppers, 151.0).

Most Sacks, NFL History

11. 136.0	Jared Allen
12. 133.5	John Abraham
13. 132.5	Leslie O'Neal
132.5	Lawrence Taylor
15. 128.0	Rickey Jackson
16. 126.5	Derrick Thomas
17. 125.0	Dwight Freeney
18. 123.0	Robert Mathis
19. 122.0	Simeon Rice
20. 121.5	Clyde Simmons

47 Forced Fumbles

Since forced fumbles were tracked beginning in 1994, Dwight Freeney's 47 rank as the fifth-most during that period.

Most Forced Fumbles Since 1994

50

48

 Robert Mathis
1. Robert Wathis

- 2. Julius Peppers, Car 49
- 3. John Abraham 48
- 4. Jason Taylor
- 5. Dwight Freeney, Sea 47

16-Year Veteran

Excluding kickers, Dwight Freeney is the third-longest tenured veteran in the league, trailing Tom Brady (18 years) and Drew Brees (17 years).

Pete Carroll



Sixth-Winningest Active Head Coach (Belichick, Reid, Fox, McCarthy, Lewis)

Pete Carroll ranks 33rd in NFL history with 118 combined wins and became the 39th coach in NFL history with 100 wins in the regular season.

			M	ost C	Combin	ed Wins in NF	L His	tory				
		I	Regular	Seas	son	Po	stsea	son		Comb	oined	
	Coach	W	L	Т	Pct.	W	L	Pct.	W	L	Т	Pct.
28.	Dick Vermeil	120	109	0	.524	6	5	.545	126	114	0	.525
29.	Jim Mora	125	106	0	.541	0	6	.000	125	112	0	.527
30.	George Seifert	114	62	0	.648	10	5	.667	124	67	0	.649
31.	Sid Gillman	122	99	7	.552	1	5	.167	123	104	7	.542
32.	Marvin Lewis, Cin	121	108	3	.528	0	7	.000	121	115	3	.513
33.	Pete Carroll, Sea	108	75	1	.590	10	7	.588	118	82	1	.590
	George Allen	116	47	5	.712	2	7	.222	118	54	5	.686
	Norv Turner	114	122	1	.483	4	4	.500	118	126	1	.484
36.	Dennis Green	113	94	0	.546	4	8	.333	117	102	0	.534
	Mike Tomlin, Pit	109	59	0	.649	8	6	.571	117	65	0	.643

118 Career Wins for Pete Carroll (Regular + Postseason)

Pete Carroll became the 43rd head coach in NFL history with 100 combined wins.

Year	Team	W	L	т	Pct.	Finish
1994	N.Y. Jets	6	10	0	.375	5th, AFC East
1997	New England	10	6	0	.625	1st, AFC East
						Wild Card victory vs. Miami, 17-3
					D	vivisional Playoff loss at Pittsburgh, 7-6
1998	New England	9	7	0	.563	4th, AFC East
	0					Wild Card loss at Jacksonville, 25-10
1999	New England	8	8	0	.500	T4th, AFC East
2010	Seattle	7	9	0	.438	1st, NFC West
					Wi	ld Card victory vs. New Orleans, 41-36
					D	ivisional Playoff loss at Chicago, 35-24
2011	Seattle	7	9	0	.438	3rd, NFC West
2012	Seattle	11	5	0	.688	2nd, NFC West
					И	/ild Card victory at Washington, 24-14
					Ľ	Divisional Playoff loss at Atlanta, 30-28
2013	Seattle	13	3	0	.813	1st, NFC West
			Ľ	Divis	sional	Playoff victory vs. New Orleans, 23-15
			Chan	npic	onship	Game victory vs. San Francisco, 23-17
					Sup	er Bowl XLVIII victory vs. Denver, 43-8
2014	Seattle	12	4	0	.750	
					Divisio	onal Playoff victory vs. Carolina, 31-17
		Char	npi	onship	Game victory vs. Green Bay, 28-22 ot	
				S	Super l	Bowl XLIX loss vs. New England, 28-24
2015	Seattle	10	6	0	.600	2nd, NFC West
						Wild Card victory at Minnesota, 10-9
					Di	ivisional Playoff loss at Carolina, 31-24
2016	Seattle	10	5	1	.656	1st, NFC West
						Wild Card victory vs. Detroit, 26-6
					Ľ	Divisional Playoff loss at Atlanta, 36-20
2017	Seattle	5	3	0	.625	
Reg. Se	eason (12 Yrs.)	108	75	1	.590	
Postse	ason (8 Yrs.)	10	7	0	.588	
Combi	ned Record	118	82	1	.590	

Steve Hutchinson Eligible for HOF



76 Steve Hutchinson

Guard 6-5 311 Michigan 5 Seahawks Seasons, 12 NFL Seasons 1st Round 2001 Seattle Games/Starts: 68/68 Career Games/Starts: 169/169 Birthdate: November 1, 1977 Fort Lauderdale, Fla.

Former Seahawks first-round draft choice (17th overall), left guard Steve Hutchinson, will be eligible for the Pro Football Hall of Fame's Class of 2018.

A seven-time All-Pro, he earned first-team honors in 2003, 2005, 2007-09 and second-team honors in 2004 and 2006, while being named to the NFL's All-Decade Team Offensive Line for the 2000s. He was also a seven-time Pro Bowler.

He started all 169 regular season games played and all eight postseason games played, helping his teams to four division titles, one conference title and a Super Bowl XL appearance after the 2005 season with Seattle.

Along with teammate and Hall of Fame left tackle Walter Jones, the two were the most dominant left-side duo of their time.

Hutchinson's running backs Shaun Alexander and Adrian Peterson earned eight Pro Bowls between each other running behind his blocks and Alexander earned NFL MVP honors after rushing for a franchise-record 1,880 yards and accumulating an NFL record 28 total touchdowns in 2005.

In 11 of his 12 seasons with Seattle (2001-05), Minnesota (2006-11) and Tennessee (2012), Hutchinson blocked for a 1,000vard rusher.

Hutchinson played four years at the University of Michigan, starting 46 of 47 games played, and became the second player in Michigan history to garner first-team All-Big Ten honors four times. He was also a first-team All-America his junior and senior seasons and named a freshman All-American his freshman year.



Pro Bowl Running Backs behind Steve Hutchinson

Shaun Alexander, Sea	2003-05
Adrian Peterson, Min	2007-10, 2012

NFL All-Decade Team Offensive Line for the 2000s

Guard: Steve Hutchinson, Larry Allen, Will Shields, Alan Faneca Tackle: Walter Jones, Jonathan Ogden, Orlando Pace, Willie Roaf Center: Kevin Mawae, Olin Kruetz

Hutchinson's 1,000-yard Rushers

Player, Year	Yards
Shaun Alexander, 2001	1,318
Shaun Alexander, 2002	1,175
Shaun Alexander, 2003	1,435
Shaun Alexander, 2004	1,696
Shaun Alexander, 2005	1,880 *
Chester Taylor, 2006	1,216
Adrian Peterson, 2007	1,341
Adrian Peterson, 2008	1,760
Adrian Peterson, 2009	1,383
Adrian Peterson, 2010	1,298
Adrian Peterson, 2011	970 ^
Chris Johnson, 2012	1,243

* NFL MVP

^ Injured, played in 12 games

CenturyLink Field Enhancements



On August 14, the Seattle Seahawks announced enhancements to the fan experience on gamedays at CenturyLink Field.

Last season, Seahawks fans rated the Seahawks' gameday experience No. 1 in the NFL, based on the NFL's Voice of the Fan survey data collected for each team from thousands of NFL fans league-wide. The Seahawks are always looking to exceed fan expectations at every opportunity and fan feedback collected throughout the season played a vital role in many of the new gameday upgrades. New enhancements in 2017 include:

• On March 1, the Seahawks and First & Goal, Inc. created First & Goal Hospitality as part of a continued effort to enhance the gameday experience at CenturyLink Field. FGH manages and operates all general concessions and premium dining at Seahawks games and other stadium and event center events. By managing concessions, it is easier to bring fans new offerings and expanded menu. New this season:

- Stadium Street Market: FGH partnered with award-winning executive chef and Huxley Wallace Collective founder Josh
 Henderson to celebrate local restaurant talent through marketplace concepts. The Stadium Street Market, located at section
 115, will showcase four local chefs each game who will bring the flair from their restaurants to your gameday experience.
- o Night Market: Located in the West Field Plaza, this marketplace will feature global offerings from popular local restaurants in the International District, Pioneer Square and SODO.
- o Tapped & Corked: Already a fan favorite in section 120, an additional open concept bar will be available in section 139 to offer local craft beers and select Washington wines.
- o Papa John's Pizza: Back by popular demand, Papa John's pizza will now be available at all former Pizza of Seattle locations at sections 107, 137, 307 and 333.
- o More Pho Rito: In section 105, fans will enjoy more unique concepts including the Pho Rito from our local partners at Pho Cyclo.
- o More Options Upstairs: New experiences have been added on the east side of the upper level, including Smokehouse BBQ in section 305 and an Elysian Brewing Company walk-in bar featuring local craft beers in section 309.
- o Farm-to-Stadium Ingredients: The Seahawks are proud to take their sustainability program full circle by partnering with Cedar Grove and their Sound Sustainable Farm to take compost and use it to grow fresh produce served at CenturyLink Field.
- After reviewing fan feedback collected through fan surveys, the Seahawks significantly increased the number of toilet fix tures in men's restrooms by 32% in the upper level of the stadium, including a 59% increase in the south end of the upper level near the Toyota Fan Deck. In total, 79 additional toilet fixtures have been added in men's and women's restrooms in the upper level.
- This past offseason, the Seahawks upgraded the video and audio elements at CenturyLink Field, including:
- o Upgraded to high definition (HD) 1080p on the primary video boards
- o Added live video display capabilities to the digital hustle boards
- o Launched a new wireless camera system to bring unique live footage angles and perspectives to the game presentation.
- o Increased the number of camera feeds from eight to 16 to showcase different camera angles on the primary video boards
- o Installed four new speakers in the corners of the upper deck to supplement the current audio system
- o Enhanced in-stadium Wi-Fi

Fans are also encouraged to download the Seahawks Mobile App to improve their game day experience. New this season, fans are able to stop by any Seahawks Pro Shop location and use their in-app mobile discount card to receive 15% off Seahawks merchandise. The app also allows fans quick access to a variety of stats, extensive gameday information and "Eye of the Hawk" video feature with live and on-demand video from 16 different angles for fans attending CenturyLink Field. Fans are able to manage their account in the app by transferring tickets to friends, securely posting tickets for resale on NFL Ticket Exchange and downloading game tickets to a mobile phone.

Seahawks Gameday Experience Ranked No. 1 in the NFL

NFL's Voice of the Fan survey

After each NFL game, the league surveys thousands of fans league-wide to get their input on their gameday experience, including the process of arriving and leaving the stadium, the guest services experience, sense of safety and security, the quality and variety of the food and beverages, and the overall game experience. For the 2016 season, Seahawks fans ranked the Seahawks' gameday experience No. 1 in the NFL.

WON 5, LOST 3 09/10 L 9-17 09/17 W 12- 9 09/24 L 27-33 10/01 W 46-18 10/08 W 16-10 10/22 W 24- 7 10/29 W 41-38 11/05 L 14-17 11/09 11/20 11/26 12/03 12/10 12/17 12/24 12/31	at Green Bay San Francisco at Tennessee Indianapolis at L.A. Rams at N.Y. Giants Houston Washington at Arizona Atlanta at San Francisc Philadelphia at Jacksonville L.A. Rams at Dallas Arizona	68,729 69,127 68,872 60,745 78,527 69,025 68,927	-	No. Yds Avg Long TD 46 271 5.9 29 1 49 208 4.2 30 0 48 128 2.7 19 0 39 98 2.5 11 0 16 66 4.1 30t 1 7 44 6.3 22 0 8 20 2.5 8 0 1 -1 -1.0 -1 0 1 -3 -3.0 -3 0 215 831 3.9 30t 2 203 875 4.3 75t 7 No. Yds Avg Long TD 49 538 11.0 36 3 33 328 9.9 33 4 28 355 12.7 54 0 25 415 16.6 48 5
TOTAL FIRST DOWN Rushing Passing Penalty 3rd Down: Made 3rd Down Pct. 4th Down: Made 4th Down Pct. POSSESSION AVG. TOTAL NET YARDS	41 108 14 /Att 49/116 42.2	Opp. 150 38 87 25 37/106 34.9 1/3 33.3 29:16 2580	Willson McKissic Carson Prosise Rawls Darboh Vannett Lacy Madden McEvoy TEAM	$\begin{array}{cccccccccccccccccccccccccccccccccccc$
Avg. Per Game Total Plays Avg. Per Play NET YARDS RUSHIN Avg. Per Game Total Rushes NET YARDS PASSIN Avg. Per Game Sacked/Yards L Gross Yards Att./Completio	103.9 215 G 2198 274.8 ost 18/107 2305 ns 304/188	322.5 503 5.1 875 109.4 203 1705 213.1 23/158 1863 277/160	OPPONENTS * INTERCEPTIONS Thomas Sherman Coleman N. Jones Wagner S. Richardson TEAM OPPONENTS * PUNTING	160 1863 11.6 72t 9 No. Yds Avg Long TD 2 97 48.5 78t 1 2 20 10.0 19 0 1 28 28.0 28t 1 1 24 24.0 24 0 1 7 7.0 7 0 1 5 5.0 5 0 8 181 22.6 78t 2 7 102 14.6 69 0 No. Yds Avg Net TB In Lg B
Completion Pct Had Intercepte PUNTS/AVERAGE NET PUNTING AVG. PENALTIES/YARDS FUMBLES/BALL LOS TOUCHDOWNS Rushing Passing Returns * SCORE BY PERIO	d 7 44/44.0 44/40.2 82/672 T 9/2 22 2 17 3 DS Q1 Q2 Q3			44 1934 44.0 40.2 2 17 64 0 44 1934 44.0 40.2 2 17 64 0 47 2142 45.6 42.2 1 13 66 0 Ret FC Yds Avg Long TD 20 11 139 7.0 21 0 20 11 139 7.0 21 0 19 9 125 6.6 22 0 No. Yds Avg Long TD 12 263 21.9 43 0 1 13 13.0 13 0 13 276 21.2 43 0
Walsh P. Richardson Graham Baldwin Willson McKissic Wagner Carson Coleman	$\begin{array}{cccccccccccccccccccccccccccccccccccc$	30 0 149 FG S PTS 12/16 0 53 0 30 0 24 0 20 0 18	TEAM OPPONENTS Walsh: (33G,21G,41 49G,35G)(39G)(21G,	,34G)(24G,37G,47G,35G)(40G)
	1 1 0 0 2 2 17 3 17/18 6 7 9 0 15/15 in, TM 1-4, OPP .5, Clark 4.5, F th 1.5, Wagner 1 son LG 1, Jeffer man 0.5, TM 23,	0 6 12/16 1 189 12/14 1 149 0-1 reeney 3, .5, Avril 1, son TM 1, OPP 18		
* PASSING Wilson McEvoy TEAM OPPONENTS	1 304 1	88 2305 62.0 0 0 0.0 88 2305 61.8	07.61175.600.0000.087.58175.6	nt Int% Long Sack/Lost Rating 6 2.0 66 18/107 95.9 1 100.0 0/ 0 0.0 7 2.3 66 18/107 94.3 8 2.9 72t 23/158 77.0

SEATTLE SEAHAWKS / WEEK 9 / THROUGH SUNDAY, NOVEMBER 5, 2017

Defensive Statistics



	Total	Solo	Assist	Sacks	Yards	QH	Int	PD	FF	FR
Wagner, B.	72	54	18	1.5	13.0	7	1	5	0	1
Wright, K.	64	40	24	0	0	1	0	1	0	0
Chancellor, K.	38	24	14	0	0	0	0	1	0	0
Thomas, E.	38	24	14	0	0	0	2	5	1	0
Griffin, S.	33	29	4	0	0	0	0	8	0	0
Sherman, R.	31	22	9	0	0	0	2	6	0	1
Reed, J.	29	17	12	1.5	7.5	5	0	1	1	0
Bennett, M.	23	15	8	6.5	43.5	16	0	1	0	0
Clark, F.	18	10	8	4.5	31.5	9	0	1	1	1
Coleman, J.	16	12	4	0.5	3.0	1	1	4	0	0
Richardson, S.	15	8	7	0	0	2	1	1	0	1
Jones, N.	13	6	7	1.0	6.0	2	1	3	1	0
McDougald, B.	12	7	5	0	0	0	0	0	0	0
Wilhoite, M.	10	7	3	0	0	0	0	0	0	0
Lane, J.	9	9	0	0	0	0	0	0	0	0
Smith, M.	8	5	3	1.5	2.5	3	0	0	1	0
Garvin, T.	4	1	3	1.0	6.0	2	0	0	0	0
Smith, G.	4	1	3	0	0	0	0	0	0	0
Freeney, D.	3	3	0	3.0	31.0	3	0	1	0	0
Jackson, B.	3	1	2	0	0	0	0	0	0	0
Avril, C.	2	2	0	1.0	6.0	2	0	0	0	0
Bass, D.	1	0	1	0	0	0	0	0	0	0
Jefferson, Q.	1	1	0	1.0	8.0	1	0	0	0	0

Special Teams Tackles

	Total	Solo	Assist	FF	FR	Blocks
McDougald, B.	7	6	1	0	0	0
Madden, T.	6	3	3	0	0	0
Coleman, J.	5	4	1	0	0	0
Thorpe, N.	6	4	2	0	1	0
McEvoy, T.	3	3	0	1	0	0
Alexander, D.	2	2	0	0	0	0
Garvin, T.	3	2	1	0	0	0
Hill, D.	2	1	1	0	0	0
Wilhoite, M.	2	1	1	0	0	0
Chancellor, K.	1	1	0	0	0	0
Griffin, S.	1	0	1	0	0	0
McDonald, D.	1	1	0	0	0	0
McKissic, J.	1	1	0	0	0	0
Ott, T.	1	1	0	0	0	0
Smith, M.	1	1	0	0	0	0
Thompson, T.	1	0	1	0	0	0
Willson, L.	1	1	0	0	0	0

	Fumbles										
	Fum	Lost	Own-Rec	O.B.							
Wilson, R.	6	1	4	0							
Britt, J.	1	0	0	0							
Rawls, T.	1	1	1	0							
Willson, L.	0	0	1	0							

Transactions



1/3	Placed on injured reserve	LS Nolan Frese	5/12	cont. Signed	FB Algernon Brown	8/16	Waived/injured	S Jordan Simone
	Signed	LS Tyler Ott			QB Skyler Howard		Released	WR Jamel Johnson
1/4	Released	S Tyvis Powell			DT Jeremy Liggins		Signed	CB Tramaine Brock
	Signed	WR Devin Hester			LB Otha Peters			LB Rodney Butler
1/16	Signed 2017 future contract	C Ross Burbank			WR Darreus Rogers	8/17	Signed to extension	C Justin Britt
		FS Pierre Desir			G Jordan Roos	8/21	Waived/injured	T Justin Senior
		RB George Farmer			TE Tyrone Swoopes		Signed	T Tyrus Thompson
		DT Tylor Harris			LB Nick Usher		Waived/injured	TE Marcus Lucas
		DT Shaneil Jenkins			TE Bryce Williams		Traded to Philadelphia	2018 5th Rd. Choice
		FB Malcolm Johnson		Waived/injured	FB Malcolm Johnson		Acquired from Philadelphia	T Matt Tobin
		WR Kenny Lawler	5/15	Released	FB Brandon Cottom			2018 7th Rd. Choice
		TE Marcus Lucas			QB Skyler Howard	9/1	Traded to N.Y. Jets	WR Jermaine Kearse
		C/G Will Pericak		Signed	FB Kyle Coleman			'18 2nd Rd. draft pick
		RB Kelvin Taylor			WR Speedy Noil			'18 7th Rd. draft pick
1/19	Signed 2017 future contract	TE Chris Briggs	5/17	Signed draft pick	CB Mike Tyson		Acquired from N.Y. Jets	DT Sheldon Richardson
		DT Rodney Coe	5/19	Signed draft pick	DT Nazair Jones			'18 7th Rd. draft pick
		WR Jamel Johnson	5/23	Signed draft pick	WR Amara Darboh		Released	TE Steve Donatell
		DB Demetrius McCray	5/25	Signed draft pick	DT Malik McDowell		Traded to New England	'18 7th Rd. draft pick
		WR Rodney Smith	5/31	Released	WR Speedy Noil		Acquired from New England	CB Justin Coleman
1/20	Signed 2017 future contract	CB Perrish Cox			RB Troymaine Pope	9/2	Traded to Minnesota	CB Tramaine Brock
		T Robert Myers		Signed	FS Marcus Cromartie		Acquired from Minnesota	'18 7th Rd. draft pick
2/9	Signed	K Blair Walsh			SS Jordan Simone		Traded to New England	DE Cassius Marsh
3/11	Signed	G/T Luke Joeckel	6/5	Released	QB Jake Heaps		Acquired from New England	'18 5th Rd. draft pick
3/14	Signed	RB Eddie Lacy		Signed	QB Austin Davis			'18 7th Rd. draft pick
	Re-signed	CB Neiko Thorpe	6/8	Released	TE Bryce Williams		Traded to Kansas City	'18 7th Rd. draft pick
3/17	Signed	LB Arthur Brown			TE Steve Donatell		Acquired from Kansas City	T Isaiah Battle
	Re-signed	CB DeShawn Shead	6/9	Signed draft pick	G/T Ethan Pocic		Placed on injured reserve	S Marcus Cromartie
3/20	Re-signed	TE Luke Willson	6/15	Signed draft pick	CB Shaquill Griffin			CB DeAndre Elliott
	Signed	G/T Oday Aboushi			S Delano Hill			T George Fant
3/22	Signed	K John Lunsford	7/28	Traded to Kansas City	LB Kevin Pierre-Louis		Placed on PUP	CB DeShawn Shead
		S Bradley McDougald		Acquired from Kansas City	LB D.J. Alexander		Placed on non-football inj.	DE Dion Jordan
3/24	Signed	LB Michael Wilhoite		Hired as offensive assistant	Lemuel Jeanpierre			DT Malik McDowell
3/28	Signed	LB Terence Garvin	7/29	Released	FB Algernon Brown		Waived/injured	LB Christian French
	Re-signed	LB Dewey McDonald			LB Nick Usher			CB Demetrius McCray
4/10	Signed	WR Cyril Grayson, Jr.		Signed	FB Marcel Reece			DT Rodney Coe
4/14	Signed	DE Dion Jordan			DE Marcus Smith		Terminated veteran contract	LB Mike Morgan
4/18	Signed	LB Kache Palacio	7/30	Signed	DT Rodney Coe			FB Marcel Reece
	Re-signed	RB Terrence Magee	7/31	Released	LB Arthur Brown			DT Ahtyba Rubin
		RB Troymaine Pope		Signed	LB Mike Morgan		Waived	QB Trevone Boykin
5/2	Signed	QB Jake Heaps	8/1	Signed contract extension	S Kam Chancellor			T Darrell Brown
5/5	Re-signed	FB Brandon Cottom	8/2	Released	LS Nolan Frese			LB Rodney Butler
5/8	Claimed	RB Mike Davis	8/3	Released	WR Rodney Smith			RB Alex Collins
5/9	Signed	DE David Bass		Signed	WR Jamel Johnson			RB Mike Davis
	Released	CB Perrish Cox	8/6	Released	S Jordan Simone			CB Pierre Desir
		TE Chris Briggs		Signed	T Darrell Brown			WR Cyril Grayson, Jr.
		C Ross Burbank	8/8	Released	FB Kyle Coleman			DT Tylor Harris
		DT Rodney Coe		Waived/injured	T Robert Myers			C Joey Hunt
		RB George Farmer	8/9	Signed	DT Greg Milhouse			DT Quinton Jefferson
		WR Jamel Johnson			S Jordan Simone			WR Kenny Lawler
		K John Lunsford	8/10	Waived/injured	LB Ronald Powell			DT Jeremy Liggins
		RB Terrence Magee		Signed	DE Christian French			DT Greg Milhouse
5/12	Signed draft picks	RB Chris Carson	8/12	Released	DT Shaneil Jenkins			WR David Moore
		WR David Moore		Signed	WR Rodney Smith			LB Kache Palacio
		T Justin Senior						C/G Will Pericak
		FS Tedric Thompson						LB Otha Peters
				21		1		

Transactions

9/2 cont. Waived	WR Darreus Rogers
	DT Garrison Smith
	WR Rodney Smith
	TE Tyrone Swoopes
	T Tyrus Thompson
	CB Mike Tyson
	WR Kasen Williams
9/4 Signed to practice squad	QB Trevone Boykin
	LB Austin Calitro
	RB Mike Davis
	WR Cyril Grayson, Jr.
	C Joey Hunt
	T Jarron Jones
	WR David Moore
	DT Garrison Smith
	TE Tyrone Swoopes
	CB Mike Tyson
9/8 Released from practice sq.	
	WR Cyril Grayson, Jr. WR Kenny Lawler
Signed to practice squad	T Jarron Jones
9/13 Released from practice sq.	
	WR Kenny Lawler
Signed to practice squad	TE Gabe Holmes
	CB Akeem King
9/19 Released	DE David Bass
Signed from practice squad	DT Garrison Smith
Released from practice sq.	LB Austin Calitro
Signed to practice squad	LB Joseph Jones
	CB Tyvis Powell
9/27 Placed on injured reserve	LB Dewey McDonald
Claimed off waivers	LB Justin March-Lillard
Released from practice sq.	TE Gabe Holmes
	CB Tyvis Powell
Signed to practice squad	WR K.J. Brent
	DE Branden Jackson
10/2 Placed on injured reserve	RB Chris Carson
Signed from L.A. Rams PS	DE Quinton Jefferson
10/7 Released	LB Justin March-Lillard
Signed from practice squad	DE Branden Jackson
10/16 Signed to practice squad	LB Josh Forrest
10/20 Placed on injured reserve	DE Cliff Avril
10/24 Released from practice sq.	CB Tyvis Powell
10/25 Signed	DE Dwight Freeney
Signed to practice squad	DT Rodney Coe
11/1 Released	T Isaiah Battle
Traded to Houston	2018 3rd Rd. Pick
	2019 2nd Rd. Pick
Acquired from Houston	T Duane Brown
	2018 5th Rd. Pick

(1,774th transaction since 2010)

Participation Chart



	/		'//		//															
Game	1	2	3	4	5	6	7	8	9	10	11	12	13	14	15	16			2017	
Date	9/10	9/17	9/24	10/1	10/8	10/22	10/29	11/5	11/9	11/20	11/26	12/3	12/10	12/17	12/24	12/31	G	S	IN	DNP
Game	@GB	SF	@Ten	Ind	@LAR	@NYG	Hou	Was	@Ari	Atl	@SF	Phi	@Jac	LAR	@Dal	Ari				
Aboushi, O.	dnp	in	RG	RG	RG	RG	RG	RG									6	6	1	1
Alexander, D.	lb	sub	in	sub	sub	sub	sub	sub									7	0	1	0
Avril, C.	RDE	RDE	RDE	RDE	in	ir	ir	ir									4	4	1	0
Baldwin, D.	WR									8	8	0	0							
Bass, D.	de	de															2	0	0	0
Battle, I.	in										0	0	7	0						
Bennett, M.	LDE									8	8	0	0							
Britt, J.	С	С	С	С	С	С	С	С									8	8	0	0
Brown, D.								LT									1	1	0	0
Carson, C.	RB	rb	RB	RB	ir	ir	ir	ir									4	3	0	0
Chancellor, K.	SS									8	8	0	0							
Clark, F.	de	de	de	de	RDE	RDE	RDE	RDE									8	4	0	0
Coleman, J.	cb	sub	cb	cb	CB	cb	CB	cb									8	2	0	0
Darboh, A.	wr									8	0	0	0							
Davis, A.	dnp	dnp	dnp	dnp	dnp	qb	dnp	dnp									1	0	0	7
Freeney, D.							de	de									2	0	0	0
Garvin, T.	OLB	in	sub	lb	sub	sub	sub	lb									7	1	1	0
Glowinski, M.	RG	RG	in	in	in	g	sub	sub									5	2	3	0
Graham, J.	TE	te	TE	ΤE	TE	TE	TE	TE									8	7	0	0
Griffin, S.	cb	cb	cb	cb	RCB	RCB	RCB	RCB									8	4	0	0
Hill, D.	in	sub	sub	S	sub	sub	sub	S									7	0	1	0
lfedi, G.	RT									8	8	0	0							
Jackson, B.				ps	de	de	de	de									4	0	0	0
Jefferson, Q.					in	de	in	de									2	0	2	0
Joeckel, J.	LG	LG	LG	LG	LG	in	in	in									5	5	3	0
Jones, N.	dt	RDT									8	1	0	0						
Lacy, E.	rb	in	dnp	rb	RB	rb	RB	RB									6	3	1	1
Lane, J.	RCB	RCB	RCB	RCB	in	in	cb	in									5	4	3	0
Lockett, T.	wr									8	4	0	0							
McDonald, D.	lb	sub	sub	ir	ir	ir	ir	ir									3	0	0	0
McDougald, B.	S	S	S	S	S	S	S	FS									8	1	0	0
McEvoy, T.	wr									8	0	0	0							
McKissic, J.	in	in	in	rb	rb	rb	rb	rb									5	0	3	0
Madden, T.	FB									8	3	0	0							
March-Lillard, J.				sub				•									1	0	0	0
Odhiambo, R.	LT	in									7	7	1	0						
Ott, T.	sub									8	0	0	0							
Pocic, E.	sub	sub	sub	sub	sub	LG/C	LG	LG									8	3	0	0
Prosise, C.	rb in	rb	rb rb	in :~	in "h	rb	in "h	in rb									4	0	4	0
Rawls, T.	in	RB	rb LDT	in	rb	RB LDT	rb LDT	rb LDT									6	2 8	2 0	0
Reed, J.							WR										8 8	° 7	0	0 0
Richardson, P. Richardson, S.	WR RDT	WR RDT	WR RDT	WR RDT	WR RDT	WR RDT	RDT	wr									° 7	7	1	0
Roos, J.								in in									0	0	8	0
	in									8	0	0	0							
Ryan, J. Sherman, R.	р LCB									° 8	8	0	0							
Smith, G.			dt					dt									о 4	0	2	0
Smith, G. Smith, M.	ps de	ps dnp	de	dt de	dt de	in de	in de	de									4	0	2	1
Thomas, E.	FS	in									, 7	7	1	0						
Thompson, T.	in	in	in	in	dnp	in	in	sub									1	0	6	1
Thorpe, N.	cb	sub	in	in	sub	sub	sub	sub									6	0	2	0
Tobin, M.	t	dnp	t	t	t	t	t	t									7	0	2	1
Vannett, N.	te	ΤE									8	1	0	0						
Wagner, B.	MLB									° 8	8	0	0							
Walsh, B.	k	k	k	k	k	k	k	k									° 8	0	0	0
Wilhoite, M.	in	к OLB	к OLB	к OLB	к Ib	к OLB	к Ib	к OLB									° 7	5	1	0
Willson, L.	te									8	2	0	0							
Wilson, R.	QB									о 8	2	0	0							
Wright, K.	OLB									8	8	0	0							
CAPS - starter l									only	dnn - d	lid not i	n lav•ii	n - inact	ive nc	- nract		-	-		

CAPS - starter; lower case - substitute at position; sub - special teams only; dnp - did not play; in - inactive; ps - practice squad; ir - injured reserve; nfi - non-football injury; sus - suspended, pup - physically unable to perform, exp - exempt 23

How Built



		// //				
Year 2017	By Draft C/G Ethan Pocic (2b) CB Shaquill Griffin (3a) S Delano Hill (3b) DT Nazair Jones (3c) WR Amara Darboh (3d) S Tedric Thompson (4)	Trade/Waivers/Practice Squad LB D.J. Alexander (T) T Duane Brown (T) CB Justin Coleman (T) DT Sheldon Richardson (T) T Matt Tobin (T)	Free Agents G/T Oday Aboushi (UFA) QB Austin Davis DE Dwight Freeney LB Terence Garvin (UFA) DE Branden Jackson G/T Luke Joeckel (UFA) RB Eddie Lacy (UFA) S Bradley McDougald (UFA) G Jordan Roos DE Marcus Smith K Blair Walsh	By E DE P T DE SS TE FS WR CB LB QB CB LB	Experience Dwight Freeney Jon Ryan Duane Brown Michael Bennett Kam Chancellor Jimmy Graham Earl Thomas Doug Baldwin Richard Sherman K.J. Wright Austin Davis Jeremy Lane Bobby Wagner	16 12 10 9 8 8 8 7 7 7 6 6 6
2016	G/T Germain Ifedi (1) DT Jarran Reed (2) RB C.J. Prosise (3a) TE Nick Vannett (3b) G Rees Odhiambo (3c) DE Quinton Jefferson (5a)	RB J.D. McKissic (W) DT Garrison Smith (W)	LB Michael Wilhoite (UFA) S Tanner McEvoy RB Tre Madden LS Tyler Ott CB Neiko Thorpe	— K LB QB G/T LB G/T RB FS DT	Blair Walsh Michael Wilhoite Russell Wilson Oday Aboushi Terence Garvin Luke Joeckel Eddie Lacy Bradley McDougald Sheldon Richardson	6 6 5 5 5 5 5 5 5 5
2015	DE Frank Clark (2) WR Tyler Lockett (3) G Mark Glowinski (4b)	TE Jimmy Graham (T)	RB Thomas Rawls	CB T TE C	Neiko Thorpe Matt Tobin Luke Willson Justin Britt	5 5 5 4
2014	WR Paul Richardson (2a) T Justin Britt (2b)			WR DT DE LB	Paul Richardson Garrison Smith Marcus Smith D.J. Alexander	4 4 4 3
2013	TE Luke Willson (5c)		DE Michael Bennett (UFA)	DE CB G	Frank Clark Justin Coleman Mark Glowinski	3 3 3
2012	LB Bobby Wagner (2) QB Russell Wilson (3) CB Jeremy Lane (6a)			WR LS RB G/T — DE	Tyler Lockett Tyler Ott Thomas Rawls Germain Ifedi Branden Jackson	3 3 3 2 2
2011	LB K.J. Wright (4a) CB Richard Sherman (5a)		WR Doug Baldwin	DE DE WR RB	Quinton Jefferson Tanner McEvoy J.D. McKissic	2 2 2 2
2010	S Earl Thomas (1b) S Kam Chancellor (5)			FB G/T RB	Tre Madden Rees Odhiambo C.J. Prosise	2 2 2
2008			P Jon Ryan	DT TE WR CB SS DT C/G	Jarran Reed Nick Vannett Amara Darboh Shaquill Griffin Delano Hill Nazair Jones Ethan Pocic	2 2 R R R R R

G

FS

Jordan Roos

Tedric Thompson

R

R

2017 Seattle Seahawks Numerical Roster (updated 11/1/17)

		<u>20</u>	17 Sea	ttle S	eahawks N	lume	rical	Roster (updated 1	<u>1/1/17)</u>	
No.	Name	Pos.	Ht.	Wt.	Birthdate			College	Hometown	Acquired
3	Russell Wilson	QB	5-11	215	11/29/1988	28	6	Wisconsin	Richmond, Va.	D3-'12
6	Austin Davis	QB	6-2	221	6/2/1989	28	6	Southern Mississippi	Collinsville, Miss.	FA-'17
7	Blair Walsh	К	5-10	175	1/8/1990	27	6	Georgia	Fort Lauderdale, Fla.	FA-'17
9	Jon Ryan	Р	6-0	217	11/26/1981	35	12	Regina	Regina, Saskatchewan	FA-'08
10	Paul Richardson	WR	6-0	183	4/13/1992	25	4	Colorado	Los Angeles, Calif.	D2(a)-'14
16	Tyler Lockett	WR	5-10	182	9/28/1992	25	3	Kansas State	Tulsa, Okla.	D3-'15
19	Tanner McEvoy	WR	6-6	230	1/26/1993	24	2	Wisconsin	Hillsdale, N.J.	FA-'16
20	Jeremy Lane	CB	6-0	190	7/14/1990	27	6	Northwestern St. (La.)	Tyler, Texas	D6(a)-'12
21	J.D. McKissic	RB	5-10	195	8/15/1993	24	2	Arkansas State	Phenix City, Ala.	W(Atl)-'16
22	C.J. Prosise	RB	6-1	225	5/20/1994	23	2	Notre Dame	Petersburg, Va.	D3(a)-'16
23	Neiko Thorpe	CB	6-2	210	2/11/1990	27	5	Auburn	Tucker, Ga.	FA-'16
25	Richard Sherman	CB	6-3	195	3/30/1988	29	7	Stanford	Compton, Calif.	D5(a)-'11
26	Shaquill Griffin	CB	6-0	198	7/20/1995	22	R	Central Florida	St. Petersburg, Fla.	D3(a)-'17
27	Eddie Lacy	RB	5-11	250	6/2/1990	27	5	Alabama	Geismar, La.	UFA(GB)-'17
28	Justin Coleman	СВ	5-11	190	3/27/1993	24	3	Tennessee	Brunswick, Ga.	T(NE)-'17
29	Earl Thomas	FS	5-10	202	5/7/1989	28	8	Texas	Orange, Texas	D1(b)-'10
30	Bradley McDougald	FS	6-1	215	11/15/1990	26	5	Kansas	Columbus, Ohio	UFA(TB)-'17
31	Kam Chancellor	SS	6-3	225	4/3/1988	29	8	Virginia Tech	Norfolk, Va.	D5-'10
33	Tedric Thompson	FS	6-0	204	1/20/1995	22	R	Colorado	Valencia, Calif.	D4-'17
34	Thomas Rawls	RB	5-9	215	8/3/1993	24	3	Central Michigan	Flint, Mich.	FA-'15
38	Tre Madden	FB	6-0	235	8/16/1993	24	2	USC	Alisa Viejo, Calif.	FA-'16
42	Delano Hill	SS	6-1	216	11/26/1995	21	R	Michigan	Detroit, Mich.	D3(b)-'17
42 50	K.J. Wright	LB	6-4	246	7/23/1989	28	7	Mississippi State	Olive Branch, Miss.	D4(a)-'11
52	Terence Garvin	LB	6-3	235	1/1/1991	26	5	West Virginia	Upper Marlboro, Md.	UFA(Was)-'17
52 54	Bobby Wagner	LB	6-0	245	6/27/1990	27	6	Utah State	Ontario, Calif.	D2-'12
55	Frank Clark	DE	6-3	260	6/14/1993	24	3	Michigan	Cleveland, Ohio	D2-'12 D2-'15
57	Michael Wilhoite	LB	6-0	245	12/7/1986	30	6	Washburn	Topeka, Kan.	UFA(SF)-'17
58	D.J. Alexander	LB	6-2	233	9/30/1991	26	3	Oregon State	Long Beach, Calif.	T(KC)-'17
63	Mark Glowinski	G	6-4	310	5/3/1992	25	3	West Virginia	Wilkes-Barre, Pa.	D4(b)-'15
64	Jordan Roos	G	6-3	302	7/6/1993	24	R	Purdue	Celina, Texas	FA-'17
65	Germain Ifedi	G/T	6-5	325	6/2/1994	23	2	Texas A&M	Houston, Texas	D1-'16
67	Branden Jackson	DE	6-4	273	11/11/1992	24	2	Texas Tech	McKeesport, Pa.	FA-'17
68	Justin Britt	С	6-6	315	5/29/1991	26	4	Missouri	Lebanon, Mo.	D2(b)-'14
69	Tyler Ott	LS	6-3	253	2/28/1992	25	3	Harvard	Tulsa, Okla.	FA-'16
70	Rees Odhiambo	G/T	6-4	315	9/23/1992	25	2	Boise State	Mansfield, Ohio	D3(c)-'16
72	Michael Bennett	DE	6-4	274	11/13/1985	31	9	Texas A&M	Alief, Texas	UFA(TB)-'13
73	Matt Tobin	Т	6-6	303	6/5/1990	27	5	Iowa	Dyersville, Iowa	T(Phi)-'17
75	Oday Aboushi	G/T	6-5	315	6/5/1991	26	5	Virginia	Brooklyn, N.Y.	UFA(Hou)-'17
76	Duane Brown	Т	6-4	315	8/30/1985	32	10	Virginia Tech	Richmond, Va.	T(Hou)-'17
77	Ethan Pocic	C/G	6-6	309	8/5/1995	22	R	Louisiana State	Lemont, III.	D2(b)-'17
78	Luke Joeckel	G/T	6-6	307	11/6/1991	25	5	Texas A&M	Arlington, Texas	UFA(Jac)-'17
81	Nick Vannett	TE	6-6	261	3/6/1993	24	2	Ohio State	Westerville, Ohio	D3(b)-'16
82 04	Luke Willson	TE	6-5	254	1/15/1990	27	5	Rice Michigan	LaSalle, Ontario	D5(c)-'13
84 88	Amara Darboh	WR TE	6-2 6-7	219 265	2/1/1994	23 30	R 8	Michigan Miami	West Des Moines, Iowa	D3(d)-'17 T(NO)-'15
88 89	Jimmy Graham Doug Baldwin	WR	6-7 5-10	265 192	11/24/1986 9/21/1988	30 29	8 7	Stanford	Goldsboro, N.C. Gulf Breeze, Fla.	T(NO)-'15 FA-'11
69 90	Jarran Reed	DT	6-3	306	9/21/1988	29 24	2	Alabama	Goldsboro, N.C.	D2-'16
90 91	Sheldon Richardson	DT	6-3	295	11/29/1992	24 26	2 5	Missouri	St. Louis, Mo.	T(NYJ)-'17
91 92	Nazair Jones	DT	6-5	295 304	12/13/1994	20	R	North Carolina	Roanoke Rapids, N.C.	
92 93	Dwight Freeney	DE	6-1	268	2/19/1980	37	16	Syracuse	Hartford, Conn.	FA-'17
97	Marcus Smith	DE	6-3	258	3/31/1992	25	4	Louisville	Columbus, Ga.	FA-'17
98	Garrison Smith	DT	6-1	295	10/9/1991	26	4	Georgia	Atlanta, Ga.	W(SF)-'16
99	Quinton Jefferson	DE	6-4	291	3/31/1993	24	2	Maryland	Pittsburgh, Pa.	D5(a)-'16
	tice Squad	-							U ,	· · · ·
2	Trevone Boykin	QB	6-0	213	8/22/1993	24	2	TCU	Dallas, Texas	FA-'16
36	Akeem King	CB	6-1	215	8/29/1992	25	3	San Jose State	Visalia, Calif	FA-'17
39	Mike Davis	RB	5-9	217	2/19/1993	24	3	South Carolina	Atlanta, Ga.	W(SF)-'17
40	Mike Tyson	CB	6-1	207	7/27/1993	24	R	Cincinnati	Norfolk, Va.	D6(a)-'17
46	Tyrone Swoopes	TE	6-4	254	11/14/1994	22	R	Texas	Whitewright, Texas	FA-'17
51	Joseph Jones	LB	6-0	231	2/21/1994	23	R	Northwestern	Plano, III.	FA-'17
53	Joey Hunt	С	6-2	299	2/22/1994	23	2	TCU	El Campo, Texas	D6-'16
59	Josh Forrest	LB	6-3	249	2/24/1992	25	2	Kentucky	Paducah, Ky.	FA-'17
61	Rodney Coe	DT	6-3	315	5/18/1993	24	2	Akron	Fulton, Mo.	FA-'17
83	David Moore	WR	6-0	219	1/15/1995	22	R	East Central (Okla.)	Gainesville, Texas	D7(a)-'17
	sically Unable to Perfor		0.0	040	0/00/4000	~~	~	Dentleast Otati	Delmidel - O-III	EA 140
35	DeShawn Shead	CB	6-2	212	6/28/1989	28	6	Portland State	Palmdale, Calif.	FA-'12
	Football Injury	БТ	6.0	200	6/20/4000	04	Б	Michigan Ctata	Detroit Mich	D2(a) 117
94 05	Malik McDowell	DT	6-6	299 275	6/20/1996 3/5/1000	21 27	R ⊿	Michigan State	Detroit, Mich.	D2(a)-'17
95 Iniur	Dion Jordan	DE	6-6	275	3/5/1990	27	4	Oregon	Chandler, Ariz.	FA-'17
millin	ed Reserve	CD	6 1	100	11/01/1000	24	2	Colorada Stata	Dollog Toyoo	EA '16
	DeAndre Elliott	CB	6-1	189	11/21/1992	24	2	Colorado State	Dallas, Texas	FA-'16
21	Chris Carson	RB	5-11	218	9/16/1994	23	R ₁	Oklahoma State	Lilburn, Ga.	D7(b)-'17
21 32		SS	5-11	191 229	7/21/1992	24 27	1	Arizona State	Sammamish, Wash.	FA-'17
21 32 37	Jordan Simone				6/10/1990	27	4	California Univ. (Pa.)	Ranson, W. Va.	T(Oak)-'16
21 32 37 41	Jordan Simone Dewey McDonald	LB	6-0 6-5			25		Orogon		
21 32 37 41 48	Jordan Simone Dewey McDonald Christian French	LB DE	6-5	249	8/18/1992	25 31	1	Oregon	Cedar Rapids, Iowa	FA-'17
21 32 37 41 48 56	Jordan Simone Dewey McDonald Christian French Cliff Avril	LB DE DE	6-5 6-3	249 260	8/18/1992 4/8/1986	31	10	Purdue	Green Cove Springs, Fla.	UFA(Det)-'13
21 32 37 41 48	Jordan Simone Dewey McDonald Christian French Cliff Avril George Fant	LB DE DE T	6-5 6-3 6-5	249 260 322	8/18/1992 4/8/1986 7/19/1992	31 25	10 2	Purdue Western Kentucky	Green Cove Springs, Fla. Bowling Green, Ky.	UFA(Det)-'13 FA-'16
21 32 37 41 48 56	Jordan Simone Dewey McDonald Christian French Cliff Avril	LB DE DE	6-5 6-3	249 260	8/18/1992 4/8/1986	31	10	Purdue	Green Cove Springs, Fla.	UFA(Det)-'13

	2017 Seattle Seahawks Alphabetical Roster (Updated 11/1/17)											
No.												
75	Aboushi, Oday	G/T	6-5	315	6/5/1991	26	5	Virginia	Brooklyn, N.Y.	UFA(Hou)-'17		
58	Alexander, D.J.	LB	6-2	233	9/30/1991	26	3	Oregon State	Long Beach, Calif.	T(KC)-'17		
89	Baldwin, Doug	WR	5-10	192	9/21/1988	29	7	Stanford	Gulf Breeze, Fla.	FA-'11		
72	Bennett, Michael	DE	6-4	274	11/13/1985	31	9	Texas A&M	Alief, Texas	UFA(TB)-'13		
68	Britt, Justin	C	6-6	315	5/29/1991	26	4	Missouri	Lebanon, Mo.	D2(b)-'14		
76	Brown, Duane	Ť	6-4	315	8/30/1985	32	10	Virginia Tech	Richmond, Va.	T(Hou)-'17		
31	Chancellor, Kam	SS	6-3	225	4/3/1988	29	8	Virginia Tech	Norfolk, Va.	D5-'10		
55	Clark, Frank	DE	6-3	260	6/14/1993	24	3	Michigan	Cleveland, Ohio	D2-'15		
28	Coleman, Justin	CB	5-11	190	3/27/1993	24	3	Tennessee	Brunswick, Ga.	T(NE)-'17		
20 84	Darboh, Amara	WR	6-2	219	2/1/1993	24	R	Michigan	West Des Moines, Iowa	D3(d)-'17		
6	Davis, Austin	QB	6-2	219	6/2/1989	28	6	Southern Mississippi	Collinsville, Miss.	FA-'17		
93	•	DE	6-1	268	2/19/1980	37	16	Syracuse	Hartford, Conn.	FA-'17		
	Freeney, Dwight	LB	6-3	200	2/19/1980	26						
52	Garvin, Terence						5	West Virginia	Upper Marlboro, Md.	UFA(Was)-'17		
63	Glowinski, Mark	G	6-4	310	5/3/1992	25	3	West Virginia	Wilkes-Barre, Pa.	D4(b)-'15		
88	Graham, Jimmy	TE	6-7	265	11/24/1986	30	8	Miami	Goldsboro, N.C.	T(NO)-'15		
26	Griffin, Shaquill	CB	6-0	198	7/20/1995	22	R	Central Florida	St. Petersburg, Fla.	D3(a)-'17		
42	Hill, Delano	SS	6-1	216	11/26/1995	21	R	Michigan	Detroit, Mich.	D3(b)-'17		
65	lfedi, Germain	G/T	6-5	325	6/2/1994	23	2	Texas A&M	Houston, Texas	D1-'16		
67	Jackson, Branden	DE	6-4	273	11/11/1992	24	2	Texas Tech	McKeesport, Pa.	FA-'17		
99	Jefferson, Quinton	DE	6-4	291	3/31/1993	24	2	Maryland	Pittsburgh, Pa.	D5(a)-'16		
78	Joeckel, Luke	G/T	6-6	307	11/6/1991	25	5	Texas A&M	Arlington, Texas	UFA(Jac)-'17		
92	Jones, Nazair	DT	6-5	304	12/13/1994	22	R	North Carolina	Roanoke Rapids, N.C.	()		
27	Lacy, Eddie	RB	5-11	250	6/2/1990	27	5	Alabama	Geismar, La.	UFA(GB)-'17		
20	Lane, Jeremy	CB	6-0	190	7/14/1990	27	6	Northwestern St. (La.)	Tyler, Texas	D6(a)-'12		
16	Lockett, Tyler	WR	5-10	182	9/28/1992	25	3	Kansas State	Tulsa, Okla.	D3-'15		
30	McDougald, Bradley	FS	6-1	215	11/15/1990	26	5	Kansas	Columbus, Ohio	UFA(TB)-'17		
19	McEvoy, Tanner	WR	6-6	230	1/26/1993	24	2	Wisconsin	Hillsdale, N.J.	FA-'16		
21	McKissic, J.D.	RB	5-10	195	8/15/1993	24	2	Arkansas State	Phenix City, Ala.	W(Atl)-'16		
38	Madden, Tre	FB	6-0	235	8/16/1993	24	2	USC	Alisa Viejo, Calif.	FA-'16		
70	Odhiambo, Rees	G/T	6-4	315	9/23/1992	25	2	Boise State	Mansfield, Ohio	D3(c)-'16		
69	Ott, Tyler	LS	6-3	253	2/28/1992	25	3	Harvard	Tulsa, Okla.	FA-'16		
77	Pocic, Ethan	C/G	6-6	309	8/5/1995	22	R	Louisiana State	Lemont, III.	D2(b)-'17		
22	Prosise, C.J.	RB	6-1	225	5/20/1994	23	2	Notre Dame	Petersburg, Va.	D3(a)-'16		
34	Rawls, Thomas	RB	5-9	215	8/3/1993	24	3	Central Michigan	Flint, Mich.	FA-'15		
90	Reed, Jarran	DT	6-3	306	12/16/1992	24	2	Alabama	Goldsboro, N.C.	D2-'16		
10	Richardson, Paul	WR	6-0	183	4/13/1992	25	4	Colorado	Los Angeles, Calif.	D2(a)-'14		
91	Richardson, Sheldon	DT	6-3	295	11/29/1990	26	5	Missouri	St. Louis, Mo.	T(NYJ)-'17		
64	Roos, Jordan	G	6-3	302	7/6/1993	24	R	Purdue	Celina, Texas	FA-'17		
9	Ryan, Jon	P	6-0	217	11/26/1981	35	12	Regina	Regina, Saskatchewan			
25	Sherman, Richard	СB	6-3	195	3/30/1988	29	7	Stanford	Compton, Calif.	D5(a)-'11		
98	Smith, Garrison	DT	6-1	295	10/9/1991	26	4	Georgia	Atlanta, Ga.	W(SF)-'16		
97	Smith, Marcus	DE	6-3	258	3/31/1992	25	4	Louisville	Columbus, Ga.	FA-'17		
29	Thomas, Earl	FS	5-10	202	5/7/1989	28	8	Texas	Orange, Texas	D1(b)-'10		
33	Thompson, Tedric	FS	6-0	202	1/20/1995	22	R	Colorado	Valencia, Calif.	D4-'17		
23	Thorpe, Neiko	CB	6-2	204	2/11/1990	27	5	Auburn	Tucker, Ga.	FA-'16		
73 81	Tobin, Matt Vannett, Nick	T TE	6-6	303 261	6/5/1990 3/6/1993	27 24	5	lowa Obio Stato	Dyersville, Iowa	T(Phi)-'17 D3(b)-'16		
81 54			6-6	261	3/6/1993	24 27	2	Ohio State	Westerville, Ohio	D3(b)-'16		
54 7	Wagner, Bobby	LB	6-0	245	6/27/1990	27	6	Utah State	Ontario, Calif.	D2-'12		
7	Walsh, Blair	K	5-10	175	1/8/1990	27	6	Georgia	Fort Lauderdale, Fla.	FA-'17		
57	Wilhoite, Michael	LB	6-0	245	12/7/1986	30	6	Washburn	Topeka, Kan.	UFA(SF)-'17		
82	Willson, Luke	TE	6-5	254	1/15/1990	27	5	Rice	LaSalle, Ontario	D5(c)-'13		
3	Wilson, Russell	QB	5-11	215	11/29/1988	28	6	Wisconsin	Richmond, Va.	D3-'12		
50	Wright, K.J.	LB	6-4	246	7/23/1989	28	7	Mississippi State	Olive Branch, Miss.	D4(a)-'11		
неа	d Coach: Pete Carroll, I	Jarrell	Revell (C	JITENSIV	e Coordinator), Kris	кıcha	ira, (Detensive Coordina	ator), Iviicnael Barrow (A	sst. Head		

Head Coach: Pete Carroll, Darrell Bevell (Offensive Coordinator), Kris Richard, (Defensive Coordinator), Michael Barrow (Asst. Head Coach/Defense/Linebackers), Dwaine Board (Asst. Defensive Line), Tom Cable (Asst. Head Coach/Offensive Line), Dave Canales (Wide Receivers), Chris Carlisle (Head Strength & Conditioning), Brennan Carroll (Asst. Offensive Line), Nate Carroll (Asst. Wide Receivers), Andre Curtis (Defensive Backs), Tom Donatell (Quality Control/Defense), Heath Farwell (Asst. Special Teams), Mondray Gee (Asst. Strength & Conditioning), John Glenn (Asst. Linebackers), Will Harriger (Asst. Quarterbacks), Clint Hurtt (Defensive Line), Lemuel Jeanpierre (Offensive Asst.), Travis Jones (Senior Defensive Asst.), Pat McPherson (Tight Ends), Ricky Manning, Jr. (Asst. Defensive Backs), Chad Morton (Running Backs), Pat Ruel (Asst. Offensive Line), Brian Schneider (Special Teams Coordinator), Carl Smith (Quarterbacks), Nick Sorensen (Secondary), Jamie Yanchar (Assistant Strength & Conditioning).

Unofficial Depth Chart & Pronunciation Guide

					Offense		
WR	89	Doug Baldwin		16	Tyler Lockett		
LT	76	Duane Brown		70	Rees Odhiambo	73	Matt Tobin
LG	77	<u>Ethan Pocic</u>		63	Mark Glowinski	64	<u>Jordan Roos</u>
						78	(Luke Joeckel)
С	68	Justin Britt		77	<u>Ethan Pocic</u>		
RG	75	Oday Aboushi		63	Mark Glowinski	77	<u>Ethan Pocic</u>
RT	65	Germain Ifedi					
TE	88	Jimmy Graham		82	Luke Willson	81	Nick Vannett
WR	10	Paul Richardson		19	Tanner McEvoy	84	<u>Amara Darboh</u>
QB	3	Russell Wilson		6	Austin Davis		
FB	38	Tre Madden					
RB	34	Thomas Rawls	OR	27	Eddie Lacy	22	C.J. Prosise
						21	J.D. McKissic

Defense

LDE	72	Michael Bennett	67	Branden Jackson	99	Quinton Jefferson
LDT	90	Jarran Reed	98	Garrison Smith		
RDT	91	Sheldon Richardson	92	<u>Nazair Jones</u>		
RDE	55	Frank Clark	97	Marcus Smith	93	Dwight Freeney
OLB	57	Michael Wilhoite	52	Terence Garvin	58	D.J. Alexander
MLB	54	Bobby Wagner	57	Michael Wilhoite		
OLB	50	K.J. Wright	52	Terence Garvin		
LCB	25	Richard Sherman	28	Justin Coleman	23	Neiko Thorpe
RCB	26	Shaquill Griffin	20	Jeremy Lane		
SS	31	Kam Chancellor	42	<u>Delano Hill</u>	33	Tedric Thompson
FS	29	Earl Thomas	30	Bradley McDougald		

Specialists

К	7	Blair Walsh				
Р	9	Jon Ryan				
н	9	Jon Ryan	3	Russell Wilson		
PR	16	Tyler Lockett	21	J.D. McKissic		
KR	16	Tyler Lockett	10	Paul Richardson	21	J.D. McKissic
LS	69	Tyler Ott				

() injured; Underline Rookie or 1st Year

Pronunciation Guide

Oday Aboushi
OH-day ah-BOO-shee
Amara Darboh
uh-MAR-uh DAR-bo
Delano Hill
duh-LAY-no
Germain Ifedi
jermaine ih-FEH-dee

Luke Joeckel... JOKE-ull Nazair Jones... nah-ZAIR Bradley McDougald... mick-DOO-gull Rees Odhiambo... reese oh-dee-AHM-bo Ethan Pocic... PO-sick Jarran Reed... JAIR-in Tedric Thompson... TEH-drick Nick Vannett... van-NET

GREEN BAY 17, SEATTLE SEAHAWKS 9 SUNDAY, SEPTEMBER 10, 2017 LAMBEAU FIELD



The Seattle Seahawks could not sustain drives, converting just three of 12 on third downs, possessing the ball for just 20:47 to the Green Bay Packers' 39:13 as the Seahawks lost to the Packers in Green Bay by a score of 17-9. The Seahawks led the first scoring drive of the game at the end of the first half, as Russell Wilson drove the team into field goal range and Blair Walsh connected on a 33-yard field goal to take the 3-0 halftime lead. On Seattle's first drive of the second half, Wilson was sacked by Mike Daniels and fumbled, which the Packers recovered on the Seahawks'

6-yard line. Ty Montgomery ran into the end zone for a 6-yard score on the following play, giving Green Bay the 7-3 lead. Seattle responded with a 71-yard drive and Walsh kicked a 21-yard field goal to bring the score to 7-6. Aaron Rodgers caught the Seahawks in a substitution and hit Jordy Nelson on a 32-yard touchdown pass to push the lead to 14-6. Seattle was forced to punt and the Packers added a Mason Crosby 40-yard field goal on the ensuing possession to go up 17-6. The Seahawks added a third Walsh field goal, this time from 41 yards, to bring the score to 17-9, but the Packers were able to run the clock out on their final possession, sealing the Green Bay victory.

		eattle Ireen Bay		0 0		3 0			3 3		9 17				
SEA 2 GB 3 SEA 3 GB 3 GB 4 SEA 4 Att. 78,381															
							STATIS								
Seattle R. Wilson C. Carson C. Prosise E. Lacy D. Baldwin TOTAL	Att 2 6 4 5 1 18	Yds 40 39 11 3 -3 90	Avg 20.0 6.5 2.8 0.6 -3.0 5.0		.G 29 30 8 -3 30	TD 0 0 0 0 0 0		IING Green Bay T. Montgomery A. Rodgers J. Williams TOTAL	Att 19 7 2 28		Yds 54 21 9 84	Avg 2.8 3.0 4.5 3.0	LG 8 13 6 13	TD 1 0 0	
TOTAL	10	50	5.0		50	0	Pass	-	20		04	3.0	15		
Seattle R. Wilson TOTAL	A 27 27	C Yds14 15814 158	SK/YD 3/23 3/23	TD 0 0	LG 34 34	INT 0 0	RT 69.7 69.7	Green Bay A. Rodgers TOTAL	A 42 42	C 28 28	Yds 311 311	SK/YD 4/25 4/25	TD LG 1 32t 1 32t		RT 86.5 86.5
0		N/ I	•		~	TD	RECEN				X I	•		TD	
Seattle D. Baldwin P. Richardsco J. Graham C. Carson N. Vannett T. Lockett TOTAL	No 4 3 1 1 1 1 14	Yds 63 59 8 10 10 8 158	Avg 15.8 14.8 2.7 10.0 10.0 8.0 11.3		G 34 28 6 10 8 34	TD 0 0 0 0 0 0 0 0		Green Bay R. Cobb J. Nelson T. Montgomery D. Adams M. Bennett L. Kendricks TOTAL	No 9 7 4 3 2 28		Yds 85 79 39 47 43 18 311	Avg 9.4 11.3 9.8 15.7 14.3 9.0 11.1	LG 29 32t 20 21 26 9 32t	TD 0 1 0 0 0 0 0 1	

TEAM ST	ATISTICS						Def	ENSE					
	Seattle	Green Bay	Seattle	Т	S	Α	QB	Yds.	Int.	Yds.	PD	FF	FR
Total First Downs	12	26	E. Thomas	11	7	4	0.0	0.0	0	0	1	0	0
Third Down Eff.	3-12-25%	9-16-56%	S. Griffin	10	10	0	0.0	0.0	0	0	1	0	0
Total Net Yards	225	370	K. Wright	9	7	2	0.0	0.0	0	0	0	0	0
Total Off. Plays	48	74	B. Wagner	9	6	3	0.0	0.0	0	0	1	0	0
Avg. per Play	4.7	5.0	S. Richardson	4	4	0	0.0	0.0	0	0	0	0	0
Net Yards Rushing	90	84	Additional St	ats:	Sack	s: M.	Benn	ett 1.5	5. C. A	Avril, 1	.0. T	. Garv	/in
Total Rushing Plays	18	28	1.0, F. Clark 0.							,	- /		
Net Yards Passing	135	286	-,										
Times Sacked/Yards Lost	3/23	4/25	Green Bay	т	S	Α	QB	Yds.	Int.	Yds.	PD	FF	FR
Pass Atts-Comps-Ints	27-14-0	42-28-1	Q. Rollins	8	4	4	0.0	0.0	0	0	1	0	0
Punts-No. and Avg.	6-45.8	5-43.8	M. Daniels	7	5	2	1.5	12.0	Õ	Õ	0	1	Õ
Penalties-No. and Yards Fumbles-No. and Lost	8-50 1-1	8-70 1-0	D. Randall	6	6	0	0.0	0.0	Õ	Õ	1	0	Õ
Touchdowns	1-1	1-0	H. Clinton-Dix	4	4	õ	0.0	0.0	õ	õ	1	õ	õ
Field Goals Made-Att	3-3	2 1-1	M. Burnett	4	3	1	0.0	0.0	õ	õ	1	õ	õ
Time of Possession	20:47	39:13	Additional St		0	с. N	0.0	0.0	R •̃ K	Fackre	1 ااد	0	0
11116 01 1 0336321011	20.47	59.15	Additional of		outh	3. IN.	i ony	1.0, 1	IX.	I GORI			





SEATTLE SEAHAWKS 12, SAN FRANCISCO 49ERS 9 SUNDAY, SEPTEMBER 17, 2017 CENTURYLINK FIELD



The Seattle Seahawks needed a fourth quarter touchdown pass by Russell Wilson to Paul Richardson to give the Seahawks a 12-9 victory over the visiting San Francisco 49ers, advancing Seattle's record to 1-1. Seattle took a 6-0 lead after two first-quarter field goals by Blair Walsh, one of which was set up by a Bobby Wagner interception. The 49ers responded in the second quarter with two Robbie Gould field goals, tying the game at 6-6 at halftime. Carlos Hyde reeled off two long runs of 61 and 27 yards to help set up both field goals. San Francisco scored again in the set the field goal of the day, taking a 9-6 lead with 11:26 remaining. Seattle responded with a 10-play. 82/ard drived drive taking a 9-6 lead with 11:26 remaining.

fourth quarter on Gould's third field goal of the day, taking a 9-6 lead with 11:36 remaining. Seattle responded with a 10-play, 82-yard drive with Wilson evading the rush and hitting Richardson for a 9-yard TD, and a missed extra point gave Seattle the 12-9 lead with just over 7 minutes left in the game. Seattle's defense forced a three-and-out and Seattle's offense was able to run the clock out with Chris Carson, who rushed 20 times for 93 yards on the day.

			San Francisco	0	6	0	3	9	
			Seattle	6	0	0	6	12	
								San Francisco	Seattle
SEA	1	8:38	Walsh 25 FG (16-	68, 6:22)				0	3
SEA	1	0:49	Walsh 27 FG (10-	27, 4:42)				0	6
SF	2	1:55	Gould 40 FG (6-67	7, 2:37)				3	6
SF	2	0:17	Gould 37 FG (7-49	9, 0:39)				6	6
SF	4	11:36	Gould 34 FG (10-	54, 3:58)				9	6
SEA	4	7:06	Richardson 9 pas	s Wilson (kick	(10 (10 k failed, hru	0-82, 4:30)		9	12
Att. 68	3,729								

STATISTICS RUSHING **Avg** 8.3 8.8 **Avg** 4.7 San Francisco Yds LG TD Seattle Yds LG TD Att Att C. Hyde 15 124 61 0 Carson 20 93 16 0 M. Breida 4 35 13 0 R. Wilson 12 34 2.8 11 0 Т Rawls 5 4 0.8 7 0 37 TOTAL 19 159 8.4 61 0 TOTAL 131 3.5 16 0 PASSING San Francisco С Yds SK/YD TD LG INT RT Seattle С Yds SK/YD TD LG INT RT Α Α 15 48.2 R. Wilson 39 23 3/17 22 80.9 B. Hover 27 99 2/10 0 14 198 1 0 1 0 22 TOTAL 27 15 99 2/10 14 1 48.2 TOTAL 39 23 198 3/17 1 0 80.9 RECEIVING San Francisco No Yds **Avg** 8.7 LG TD Seattle No Yds LG TD Avg 22 18 M. Goodwin 12 0 T. Lockett 64 10. 0 26 6 3 3 3 2 8.7 0 0 0 0 P. Garcon 26 11 D. Baldwin 44 7.3 6 3 3 C. Hyde 19 6.3 8 L. Willson 25 8.3 19 Ċ. P. G. Kittle 13 6.5 14 0 Prosise 22 7.3 9 0 2 3.0 5 0 Richardson 2 19 9.5 10 1 T. Taylor 6 6 3 6 3 А. С. 16 7 G. Celek 6.0 Ō Darboh 1 16 Ò 1 16.0 M. Breida 1 3.0 0 Carson 1 7 7.0 0 Graham 1.0 0 1 1 1 TOTAL 15 99 6.6 14 0 TOTAL 198 22 1 23 8.6

	TATISTICS an Francisco	Seattle
Total First Downs	11	21
Third Down Eff.	2-12-17%	8-19-42%
Total Net Yards	248	312
Total Off. Plays	48	79
Avg. per Play	5.2	3.9
Net Yards Rushing	159	131
Total Rushing Plays	19	37
Net Yards Passing	89	181
Times Sacked/Yards Lost	2/10	3/17
Pass Atts-Comps-Ints	27-15-1	39-23-0
Punts-No. and Avg. Penalties-No. and Yards	7-43.9 6-66	7-44.1 9-71
Fumbles-No. and Lost	0-00	2-0
Touchdowns	0-0	2-0 1
Field Goals Made-Att	3-3	2-2
Time of Possession	23:02	36:58

				Def	ENSE					
San Francisco	ъТ	S	Α	QB	Yds.	Int.	Yds.	PD	FF	FR
N. Bowman	10	7	3	0.0	0.0	0	0	0	0	0
R. Armstrong	8	4	4	0.0	0.0	0	0	0	0	0
E. Reid	7	5	2	0.0	0.0	0	0	0	0	0
K. Williams	6	4	2	0.0	0.0	0	0	2	0	0
R. Robinson	5	5	0	0.0	0.0	0	0	0	0	0
J. Ward	5	3	2	0.0	0.0	0	0	1	0	0
J. Tartt	5	2	3	0.0	0.0	0	0	1	0	0
Additional St	ats:	Sacl	(s: A.	Arms	tead 1.	.0, T.	Carrao	dine 1	1.0, A	
Lynch 1.0.										
Seattle	Т	S	Α	QB	Yds.	Int.	Yds.	PD	FF	FR
K. Wright	8	5	3	0.0	0.0	0	0	1	0	0
B. Wagner	7	4	3	0.0	0.0	1	7	1	0	0
J. Lane	5	5	0	0.0	0.0	0	0	0	0	0
R. Sherman	5	4	1	0.0	0.0	0	0	0	0	1
J. Reed	4	1	3	0.0	0.0	0	0	0	0	0
K. Chancellor	4	0	4	0.0	0.0	0	0	0	0	0
Additional Stats: Sacks: M. Bennett 1.0, F. Clark 1.0.										





TENNESSEE TITANS 33, SEATTLE SEAHAWKS 27 SUNDAY, SEPTEMBER 24, 2017 NISSAN STADIUM



The Seattle Seahawks got off to a slow start in Nashville, down 16 points heading into the fourth quarter and 433 yards on offense and 373 passing yards from Russell Wilson proved to be not enough, as the Seahawks lost to the Tennessee Titans, 33-27. The Seahawks punted on their first six possessions, while the Titans were able to take a 6-0 lead with two Ryan Succop field goals. On the Seahawks' final possession of the first half, they drove 86 yards and Wilson hit Doug Baldwin on a 4-yard TD to take a 7-6 lead. The Titans responded with a Succop field goal as time

expired for a 9-7 halftime lead. Wilson hit Chris Carson on a 10-yard TD to re-take the lead, but the Titans reeled off touchdown drives on all three third quarter possessions as Marcus Mariota hit Rishard Matthews on a 55-yard TD, then Jonnu Smith on a 24-yard TD, and then DeMarco Murray ran 75 yards to give the Titans a 30-14 lead. Wilson connected with Luke Willson to cut the lead to 30-20, before the Titans added a fourth Succop field goal for a 33-20 lead with 10 minutes remaining. Wilson threw his fourth TD of the day to Paul Richardson with 1:50 remaining, but a failed onside kick returned the ball to Tennessee, which ran the clock out and sealed the 33-27 loss for the Seahawks.

			Seattle	0	7	7	13	27	
			Tennessee	0	9	21	3	33	
								Seattle	Tennessee
TEN	2	13:23	Succop 24 FG (11-61	, 5:20)				0	3
TEN	2	5:51	Succop 37 FG (12-49	, 6:30)				0	6
SEA	2	1:15	Baldwin 4 pass Wilso	on (Walsh	n kick) (5-86, 0:4	9)		7	6
TEN	2	0:00	Succop 47 FG (8-47,	1:15)				7	9
SEA	3	10:09	Carson 10 pass Wils	on (Walsl	h kick) (9-75, 4:5	51)		14	9
TEN	3	7:34	Matthews 55 pass N	1ariota (S	uccop kick) (4-7	5, 2:35)		14	16
TEN	3	3:50	Smith 24 pass Mario	ta (Succo	op kick) (5-54, 2:	40)		14	23
TEN	3	1:34	Murray 75 run (Succ	op kick) (1-75, 0:15)			14	30
SEA	4	13:59	Willson 27 pass Wils	on (pass	failed) (8-75, 2:3	35)		20	30
TEN	4	10:00	Succop 35 FG (8-58,	3:59)				20	33
SEA	4	1:50	Richardson 8 pass W	/ilson (Wa	alsh kick) (12-72	, 3:19)		27	33
Att. 69	9,127								

S TATISTICS	
-	

								Ru	SHING								
Seattle C. Carson R. Wilson C. Prosise	Att 11 7 4		Yds 34 26 9	Avg 3.1 3.7 2.3		. G 7 11 6	TD 0 0 0)	Tennessee D. Murray D. Henry M. Mariota T. Taylor	Att 14 13 7		Yds 115 54 27 -1	Avg 8.2 4.2 3.9 -1.0	7	_G '5t 25 10 -1	TD 1 0 0)
TOTAL	22		69	3.1		11	0)	TOTAL	35		195	5.6		'5t	1	
								PA	SSING								
Seattle	Α	С	Yds	SK/YD	TD	LG	INT	RT	Tennessee	Α	С	Yds	SK/YD	TD	LG	INT	RT
R. Wilson	49	29	373	1/9	4	46		110.3	M. Mariota	32	20	225	0/0	2	55t		104.3
TOTAL	49	29	373	1/9	4	46	0	110.3	TOTAL	32	20	225	0/0	2	55t	0	104.3
									EIVING								
Seattle D. Baldwin	No 10		Yds 105	Avg		G 36			Tennessee	No		Yds 87	Avg 14.5		G 5t	TD	
J. Graham	10		72	10.5 10.3		26	0		R. Matthews E. Decker	2		87 49	14.5		วเ 7	0	
C. Prosise	3		65	21.7		16	Ő		D. Walker	Z		31	7.8		1	Ő	
L. Willson	3		53	17.7		7t	1		T. Taylor	2	2	16	8.0		1	0	
P. Richardson	2		30	15.0		22	1		J. Smith	1		24	24.0		4t	1	
T. Lockett	2 2		30	15.0		6	0		D. Henry	1		10	10.0	1	0	0	
C. Carson	2		18	9.0	1	Ot	I		D. Murray P. Supernaw	1		5 3	5.0 3.0		5 3	0 0	
TOTAL	29		373	12.9	4	6	4		TOTAL	20)	225	11.3	5	5t	2	

TEAM STATISTICS									
	Seattle	Tennessee							
Total First Downs	24	21							
Third Down Eff.	4-14-29%	4-14-29%							
Total Net Yards	433	420							
Total Off. Plays	72	67							
Avg. per Play	6.0	6.3							
Net Yards Rushing	69	195							
Total Rushing Plays	22	35							
Net Yards Passing	364	225							
Times Sacked/Yards Lost	1/9	0/0							
Pass Atts-Comps-Ints	49-29-0	32-20-0							
Punts-No. and Avg.	8-48.5	6-56.8							
Penalties-No. and Yards	11-98	5-45							
Fumbles-No. and Lost	3-0	0-0							
Touchdowns	4	3							
Field Goals Made-Att	0-0	4-4							
Time of Possession	27:19	32:41							

				DEF	ENSE					
Seattle	Т	S	Α	QB	Yds.	Int.	Yds.	PD	FF	FR
B. Wagner	11	8	3	0.0	0.0	0	0	0	0	0
K. Wright	8	5	3	0.0	0.0	0	0	0	0	0
K. Chancellor	7	7	0	0.0	0.0	0	0	0	0	0
S. Griffin	4	2	2	0.0	0.0	0	0	0	0	0
M. Bennett	3	3	0	0.0	0.0	0	0	0	0	0
Tennessee	т	S	Α	QB	Yds.	Int.	Yds.	PD	FF	FR
Tennessee W. Woodyard	T 10	S 8	A 2	QB 0.0	Yds. 0.0	Int . 0	Yds. 0	PD 0	FF 0	FR 0
		-					-			
W. Woodyard	10	8	2	0.0	0.0	0	0	0	0	0
W. Woodyard L. Ryan	10 6	8 5	2 1	0.0	0.0 0.0	0 0	0	0 3	0 0	0
W. Woodyard L. Ryan A. Williamson	10 6 6	8 5 4	2 1 2	0.0 0.0 0.0	0.0 0.0 0.0	0 0 0	0 0 0	0 3	0 0 0	0 0 0

4



SEATTLE SEAHAWKS 46, INDIANAPOLIS 18 SUNDAY, OCTOBER 1, 2017 CENTURYLINK FIELD



Down 15-10 at the half, the Seattle Seahawks outscored the Indianapolis Colts 36-3 in the second half, and were helped by two defensive scores on their way to a 46-18 victory over the Colts at CenturyLink Field on Sunday Night Football. Seattle scored first with a 44-yd. field goal by Blair Walsh. Russell Wilson was sacked in the end zone for a safety, bringing the score to 3-2. Justin Coleman stepped in at cornerback after Jeremy Lane left the game with a groin injury and intercepted Jacoby Brissett, returning it 28 yards for the TD and the 10-2 Seattle lead. The Colts

responded with a Robert Turbin 1-yard TD run, and Brissett hit Donte Moncrief for an 18-yard TD, giving the Colts the 15-10 lead at the half. On the Seahawks opening possession of the second half, Wilson scrambled for a TD from 23 yards out, and converted the two-point try to take the 18-15 lead. Adam Vinatieri tied the game with a 40-yard FG. But then the Seahawks took over as J.D. McKissic scored on a 30-yard run before Bobby Wagner recovered a fumble and returned it 21 yards for a TD, giving Seattle the 32-18 lead after three quarters. Wilson hit Luke Willson on a 6-yard TD in the fourth, then connected with McKissic on a 27-yard TD with 2:22 remaining, giving Seattle the 46-18 victory.

			Indianapolis Seattle	2 3	13 7	3 22	0 14	18 46	
SEA	1	8:59	Walsh 44 FG (7-3)	3 3.04)				Indianapolis	Seattle 3
IND	1	3:33	Wilson sacked in		Hairston for a	safetv		2	3
SEA	2	12:25	Coleman 28 INT r			,		2	10
IND	2	5:25	Turbin 1 run (pass	failed) (12-8	30, 7:00)			8	10
IND	2	0:25	Moncrief 18 pass	Brissett (Vir	natieri kick) (9-5	5, 3:09)		15	10
SEA	3	9:23	Wilson 23 run (W	lson-Baldwi	n pass) (9-84, 5	:37)		15	18
IND	3	4:53	Vinatieri 40 FG (4-	2, 0:56)				18	18
SEA	3	2:12	McKissic 30 run (Walsh kick)	(6-75, 2:41)			18	25
SEA	3	1:59	Wagner 21 fumble	e return (Wa	alsh kick)			18	32
SEA	4	11:16	Willson 6 pass W	lson (Walsh	kick) (9-74, 4:4	6)		18	39
SEA	4	2:22	McKissic 27 pass	Wilson (Wa	lsh kick) (11-84	, 6:56)		18	46
Att. 68	8,872								

STATISTICS RUSHING LG TD TD Yds Seattle Yds LG Indianapolis Att Avg Att Avg 12 3 F. Gore J. Brissett E. Lacy C. Carson 14 25 4.7 46 3.8 0 0 11 19 0 52 110 42 0 33 12 11 4 R. Wilson 23t M. Jones 11 2.8 5 0 4 38 9.5 1 R. Turbin 6 8 1.3 4 1 J. McKissic 4 38 9.5 30t 1 Lockett 2 24 12.0 22 0 TOTAL 25 98 3.9 25 1 TOTAL 33 194 5.9 30 2 PASSING Indianapolis Δ С Yds SK/YD TD LG INT RT Seattle Δ С Yds SK/YD TD LG INT RT J. Brissett 29 16 157 3/18 32 67.7 R. Wilson 26 21 295 3/12 2 41 2 107.5 1 1 TOTAL 1 TOTAL 21 2 29 16 157 3/18 32 1 67.7 26 295 3/12 41 2 107.5 RECEIVING TD TD Indianapolis No Yds Avg LG Seattle No Yds Avg LG J. Doyle F. Gore 5 3 27 34 5.4 11.3 0 0 0 T. Lockett 4 67 16.8 41 19 J. Graham 4 61 15.3 33 P. Richardson 3 0 0 T. Hilton 30 10.0 13 3 65 21.7 37 3 3 0 D. Moncrief 3 30 10.0 18t 1 D. Baldwin 35 11.7 27 0 0 B. Williams 1 32 32.0 32 С. Carson 24 80 9 2 K. Aiken 4 40 4 0 A. Darboh 10 5.0 5 0 1 J. McKissic 1 27 27.0 27t 1 Willson 1 6 6.0 6t 1 TOTAL 16 157 9.8 32 1 TOTAL 21 295 14.0 41 2 TEAM STATISTICS DEFENSE Yds. Int. Yds. PD Indianapolis Indianapolis Т FF FR Seattle S Α QB 12 **Total First Downs** 16 22 J. Bostic 5 7 0.0 0.0 0 0 0 0 0 Third Down Eff. 6-14-43% 10-15-67% M. Farley 10 4 6 0.0 0.0 0 0 0 1 1 Total Net Yards 237 477 2 J. Sheard 7 5 3 3 1.0 3.0 0 0 0 0 0 Total Off. Plays 57 62 7 4 0 0 A. Morrison 0.0 0.0 0 0 0 Avg. per Play Net Yards Rushing 4.2 7.7 3 6 0 0 0 0 0 N. Hairston 1.0 6.0 98 194 Additional Stats: Sacks: J. Hankins 1.0. INT: M. Hooker 1 Total Rushing Plays 25 33 Net Yards Passing 139 283 Seattle Т S Α QB Yds. Int. Yds. PD FF FR Times Sacked/Yards Lost 3/18 3/12 3 2 0.0 E. Thomas 7 4 0.0 0 0 1 0 0 Pass Atts-Comps-Ints 26-21-2 29-16-1 B. Wagner 6 4 0.5 7.0 0 0 0 0 1 6-41.7 1-35.0

Punts-No. and Avg. Penalties-No. and Yards K. Chancellor 5 4 1 0.0 0.0 0 0 0 0 0 5-31 6-45 S. Griffin 5 3 2 0.0 0.0 0 0 0 0 1 Fumbles-No. and Lost 2-1 0-0 K. Wright 3 4 1 0 0.0 0.0 0 0 Touchdowns 2 6 0 0 Additional Stats: Sacks: M. Smith 1.5, M. Bennett 0.5, N. Jones Field Goals Made-Att 1-1 1-2 Time of Possession 0.5. INT: J. Coleman 1. FF: M. Smith 1. 27:48 32:12

5



SEATTLE SEAHAWKS 16, L.A. RAMS 10 SUNDAY, OCTOBER 8, 2017 L.A. MEMORIAL COLISEUM



The Seattle Seahawks forced five turnovers and held the Los Angeles Rams scoreless through the final two and a half quarters in a 16-10 victory in Los Angeles. On the Rams' opening possession, Earl Thomas saved a touchdown by forcing a Todd Gurley fumble, knocking the ball out as he was stretching out for the goal line, as the ball went out of the end zone for a Seahawks touchback. The Rams later scored at the start of the second quarter, when Tavon Austin broke free for a 27-yard TD run. A Greg Zuerlein 35-yd. field goal on the Rams' next possession gave L.A. a

10-0 lead. Seattle scored with 1:55 remaining in the half when Russell Wilson connected with Jimmy Graham on a 4-yd. fade for a TD. After a quick Rams three-and-out, Seattle added a Blair Walsh field goal to even the score at the half at 10-10. A Zuerlein missed field goal led to a Walsh field goal for Seattle in the third quarter to take the 13-10 lead. Jared Goff was intercepted twice in the second half – first by Sheldon Richardson then by Earl Thomas – and a Frank Clark sack of Goff in the fourth quarter led to Walsh's third field goal of the game and a 16-0 lead for Seattle. On the Rams' final drive, the Seahawks defense held firm and forced a turnover on downs at the Seahawks' 20-yard line, securing the 16-0 victory.

			Seattle	0	10	3	3	16	
			L.A. Rams	0	10	0	0	10	
								Seattle	L.A. Rams
LAR	2	14:13	Austin 27 run (2	Zuerlein kick) (*	10-79, 3:57)			0	7
LAR	2	9:29	Zuerlein 35 FG	(4-2, 0:56)				0	10
SEA	2	1:55	Graham 4 pass	Wilson (Walsh	n kick) (15-75, 7:	34)		7	10
SEA	2	0:00	Walsh 48 FG (S	9-46, 1:28)				10	10
SEA	3	5:41	Walsh 49 FG (9	-43, 4:13)				13	10
SEA	4	1:09	Walsh 35 FG (4	-3, 1:37)				16	10
A++ 60	745								

Att. 60,745

					S τΑ	TISTICS					
Seattle T. Rawls E. Lacy R. Wilson T. Lockett	Att 8 9 5 1 2	Yds 20 19 16 7 0	Avg 2.5 2.1 3.2 7.0	LG 7 9 7 3	TD 0 0 0 0	SHING L.A. Rams T. Gurley T. Austin J. Goff R. Woods	Att 14 6 1	Yds 43 27 22 8	Avg 3.1 4.5 22.0 8.0	LG 11 27t 22 8	TD 0 1 0 0
J. McKissic TOTAL	25	62	0.0 2.5	3 9	0 0	TOTAL	22	100	4.5	27t	1
					ΡΑ	SSING					
Seattle R. Wilson T. McEvoy	A C 37 24 1 0	198	SK/YD 3/19 0/0	TD LG 1 21 0 0	INT RT 1 76.2 1 0.0	L.A. Rams J. Goff	A 47	C Yds 22 288	SK/YD 2/13	TD LG 0 35	INT RT 2 48.9
TOTAL	38 24		3/19	1 21	2 63.3	TOTAL	47	22 288	2/13	0 35	2 48.9
					REC	EIVING					
Seattle J. Graham D. Baldwin J. McKissic P. Richardson T. Lockett T. Rawls N. Vannett E. Lacy TOTAL	No 6 4 3 3 2 2 1 24	Yds 37 36 35 26 15 3 9 198	Avg 6.2 9.3 12.0 11.7 8.7 7.5 1.5 9.0 8.3	LG 9 15 21 14 12 14 3 9 21	TD 1 0 0 0 0 0 0 0 0 1	L.A. Rams R. Woods T. Higbee C. Kupp T. Austin M. Brown P. Cooper T. Gurley G. Everett TOTAL	No 5 4 3 2 2 2 1 22	Yds 66 98 44 14 29 22 7 8 288	Avg 13.2 24.5 14.7 4.7 14.5 11.0 3.5 8.0 13.1	LG 20 35 19 9 16 19 6 8 35	TD 0 0 0 0 0 0 0 0 0 0 0 0
	I	TEAM STA							ENSE		
Net Yards Pas	f. s Plays Play hing shing Plays sing		8-17-47 24 6 3 6 2 17	5 % 11 56 .7 52 25 79	A. Rams 21 8-15-53% 375 71 5.3 100 22 275	Seattle B. Wagner & E. Thomas 7 S. Griffin & R. Sherman & M. Bennett 4 Additional Stat Clark 1. FR: S. F	8 8 7 6 6 6 6 6 8 3 8: Sacks		0.0 0 0.0 1 0.0 0 0.0 0 10.0 0 1.0. INT: S	Yds. PD 0 0 19 1 0 1 0 0 0 0 . Richardso	0 0 1 0 0 0 0 0 0 0
	and Yards nd Lost ade-Att		-	-2 .5 10 -0 1 -3	2/13 47-22-2 3-45.3 5-45 4-3 1 1-2 28:44	L.A. Rams M. Barron N. Robey Co. Davis A. Donald A. Ogletree Additional Stat Johnson 1.	5 12 5 5 5 4 5 3 4 3	A OB 3 0.0 1 0.0 1 0.0 2 0.0 1 1.0 M. Long	0.0 0 0.0 0 0.0 1 0.0 0 6.0 0	Yds. PD 0 0 0 3 0 0 0 0 0 0 0 0	0 0 0 0 0 0 0 0 0 0 0 0

6



SEATTLE SEAHAWKS 24, NEW YORK GIANTS 7 SUNDAY, OCTOBER 22, 2017 METLIFE STADIUM



The Seattle Seahawks defense held the New York Giants to 177 total yards and the Seahawks offense put up 425 yards as the Seahawks won by a score of 24-7 at MetLife Stadium. After a Thomas Rawls fumble in the second quarter, the Giants drove 17 yards in two plays as Eli Manning hit Evan Engram on a 5-yard TD to take a 7-0 lead. The Seahawks scored on a Blair Walsh field goal near the end of the first half to go into halftime down 7-3. In the third quarter, Russell Wilson found Doug Baldwin for a 22-yard TD to take a 10-7 lead. The Giants nearly tied the game but 47-yard FG attempt. Wilson connected with Paul Richardson on a jump ball in the end zone for a 38-yard TD. Late in

Aldrick Rosas missed a 47-yard FG attempt. Wilson connected with Paul Richardson on a jump ball in the end zone for a 38-yard TD. Late in the fourth quarter, Wilson hit Jimmy Graham on a 1-yard TD, advancing Seattle's lead to 24-7 with 2:14 remaining. Seattle's defense prevented any further points from the Giants, securing the 24-7 victory.

			Seattle N.Y. Giants	0 0	3 7	7 0	14 0	24 7	
								Seattle	N.Y. Giants
NYG	2	11:51	Engram 5 pass	Manning (Rosa	as kick) (2-17, 0	:42)		0	7
SEA	2	0:42	Walsh 39 FG (8	-49, 1:57)				3	7
SEA	3	7:30	Baldwin 22 pas	s Wilson (Wals	h kick) (4-59, 1	:17)		10	7
SEA	4	9:34	Richardson 38 p	bass Wilson (M	/alsh kick) (1-38	8, 0:15)		17	7
SEA	4	2:14	Graham 1 pass	Wilson (Walsh	kick) (12-50, 5	56)		24	7
Att. 78	3,527								

									FISTICS										
Seattle T. Rawls E. Lacy T. Lockett J. McKissic R. Wilson A. Davis	Att 11 11 3 2 1		Yds 36 34 15 10 10 -1	Avg 3.3 3.1 5.0 3.3 5.0 -1.0		- G 9 12 6 10 7 -1	TD 0 0 0 0 0	KU	SHING N.Y. Giants O. Darkwa W. Gallman S. Vereen T. King		Att 9 5 2 1		Yds 35 15 4 -8		3.9 3.0 2.0 8.0		G 7 9 6 8	TD 0 0 0	
TOTAL	31		104	3.4		12	Ŏ		TOTAL		17		46	:	2.7		9	0	
	_								SSING			_							
Seattle R. Wilson TOTAL	A 39 39	C 27 27	Yds 334 334	SK/YD 1/13 1/13	TD 3 3	LG 38t 38t		RT 121.1 121.1	N.Y. Giants E. Manning TOTAL		A 39 39	С 19 19	Yds 134 134		/D 1/3 /3	TD 1 1	LG 25 25	INT 0 0	RT 65.5 65.5
								REC	EIVING										
Seattle D. Baldwin T. Lockett J. Graham P. Richardson A. Darboh J. McKissic T. Rawls L. Willson N. Vannett E. Lacy	No 9 4 3 2 2 2 1 1 1		Yds 92 29 51 61 29 23 16 13 12 9	Avg 10.2 7.3 17.0 30.5 14.5 11.5 16.0 13.0 12.0 9.0	3	.G 32 14 29 8t 16 16 13 12 9	TD 1 1 1 0 0 0 0 0 0 0		N.Y. Giants E. Engram T. Rudolph O. Darkwa S. Vereen W. Gallman R. Lewis T. King		No 3 3 2 1 1		Yds 60 32 13 2 14 12 1	10 10 2 7 12	vg).0).7 I.3).7 7.0 2.0 I.0	LC 2! 1! 10 12	5 5 6 1 0 2	TD 1 0 0 0 0 0 0	
T. Madden TOTAL	1 27		-1 334	-1.0 12.4		-1 8t	0 3		TOTAL		19)	134	7	7.1	2	5	1	
Total First Dow Third Down Eff Total Net Yards Total Off. Avg. per Net Yards Rusl Total Rus	f. S Plays Play ning		AM STA	Seat 6-13-46 4 6	26		Y. Gia 2-12-1	14	Seattle K. Wright B. Wagner J. Reed K. Chancellor J. Coleman Additional St	T 11 8 7 6 4 tats :	S 6 7 3 4 FR: F	A 5 2 0 3 0	OB 0.0 1.0 0.0 0.0	ENSE Yds. 0.0 0.0 3.0 0.0 0.0	Int. 0 0 0 0	Yds. 0 0 0 0	PD 0 1 0 0 1	FF 0 0 1 0	FR 0 0 0 0
Net Yards Pass Times Sa Pass Atts Punts-No. and Penalties-No. a Fumbles-No. a Touchdowns Field Goals Ma Time of Posses	sing cked/Y s-Comp Avg. Ind Yar nd Los de-Att	′ards os-Int ods		3 1/ 39-27 5-38 15-1	21 13 7-0 3.0 10 I-1 3 I-1		39-1 7-4 7	131 1/3	N.Y. Giants K. Robinson D. Harrison E. Apple D. Kennard L. Collins Additional St	T 9 7 5 5 tats :	S 6 5 4 4 Sack	A 3 1 1 1 3 S: N	OB 0.0 0.0 0.0 0.0 0.0 0.0 . Berhe	0.0 0.0 0.0 0.0 0.0	0 0 0 0 0	Yds. 0 0 0 0 Moss	0 0 2 0 0	FF 0 0 0 0	FR 0 0 0 1

SEATTLE SEAHAWKS 41, HOUSTON TEXANS 38 SUNDAY, OCTOBER 29, 2017 CENTURYLINK FIELD



The Seattle Seahawks and Houston Texans combined for 988 yards of offense, as both Russell Wilson and Deshaun Watson passed for over 400 yards and 4 TDs, and Wilson completed his 23rd career 4th-quarter or OT comeback, leading the Seahawks to a 41-38 victory when he hit Jimmy Graham for the go-ahead touchdown with 21 seconds remaining. Wilson set a franchise record with a career-high 452 passing yards, while both Tyler Lockett and Paul Richardson had over 100 yards receiving. Richardson and Jimmy Graham each caught two TDs. Deshaun Watson

threw for 402 yards, but threw three interceptions – two to Richard Sherman and one that Earl Thomas returned 78 yards for a TD in the first quarter. Deandre Hopkins caught 8 balls for 224 yards and one TD while Will Fuller caught 5 for 125 and two TDs. Tied at 14 after the first quarter, the teams traded passing touchdowns in the second quarter to leave the game tied at 21 at the half. Seattle took its first lead of the game in the third quarter after Blair Walsh's second field goal made it 27-24. Watson hit Lamar Miller to take a 31-27 lead early in the fourth quarter, but Seattle responded when Wilson found Jimmy Graham on a 1-yard TD, retaking the 34-31 lead. Hopkins split the defense and scored on a 72-yard WR screen, taking a 38-34 lead with 4:49 remaining. Marcus Williams intercepted Wilson on the Seahawks' next drive, but a quick three and out returned the ball to Seattle with 1:39 remaining. Wilson drove Seattle 80 yards in three plays and found Graham for the winning touchdown with :21 remaining in the game and the 41-38 victory.

		Houst Seatt			14 14		7 7		3 6	14 14			38 41		0 1	41-			
	12:38 10:08 6:08 2:11 9:34 6:02 7:05 4:36 2:24 9:09 5:37 4:49 0:21	Thor Mille Rich Fulle Rich Fairb Wals Wals Mille Grah Hopl	mas 78 er 3 run ardson er 20 pa ardson bairn 31 sh 21 F sh 21 F er 2 pas ham 1 p kins 72	INT return (Fairbairn 20 pass V ss Watso 7 pass W FG (10-6 G (6-75, 2 G (5-5, 1:2 s Watson ass Wilso pass Wilso pass Wilso	n (Wal kick) Vilson n (Fair (ilson (3, 4:19 :29) 21) (Fairb on (Wa son (F	sh kic (8-82, (Wals bairn (Walsl 9) bairn k ilsh ki fairba	:k) 4:00) sh kick) kick) (1 n kick) (n kick) (ck) (7-7 irn kick)	(8-75, 1-84, 5 (6-75, 3 71, 2:1 5, 3:32) (2-75,	3:57) :06) :32) 5)) 0:48)			н	7 7 14 14 21 21 24 24 31 31 38 38		Seat 0 7 14 14 21 24 27 27 34 34 41				
									TISTICS										
Houston D. Watson L. Miller A. Blue	Att 8 21 5		Yds 67 54 21	Avg 8.4 2.6 4.2		. G 18 13 7	TD 0 1 0	RU	SHING Seattle R. Wilson J. McKissic E. Lacy T. Rawls T. Lockett		Att 4 6 6		Yds 30 6 0 -1 -2	1 0 -0	.5 .5 .0 .2	LG 21 4 3 -2	L 3 3	TD 0 0 0 0 0	
TOTAL	34		142	4.2		18	1		TOTAL		21		33		.6	21		ŏ	
									SSING		_				_				
Houston D. Watson TOTAL	A 30 30	C 19 19	Yds 402 402	5/35 5 /35	TD 4 4	LG 72t 72t		RT 06.9 06.9	Seattle R. Wilson TOTAL		A 41 41	C 26 26	Yds 452 452	SK/Y 2, 2/	6	4	LG 66 66		RT 123.2 123.2
						~		REC	EIVING										
Houston D. Hopkins W. Fuller L. Miller B. Ellington S. Anderson R. Griffin	No 8 5 3 1 1 1 1		Yds 224 125 19 13 11 10 402	Avg 28.0 25.0 6.3 13.0 11.0 10.0 21.2	7: 5: 1 1 1	G 2t 9t 3 1 0 2t	TD 1 2 1 0 0 0 0		Seattle T. Lockett P. Richardso D. Baldwin J. Graham T. Madden T. McEvoy N. Vannett J. McKissic TOTAL		No 6 6 4 1 1 1 26		Yds 121 105 54 39 66 53 8 6 452	Av 20. 17. 9. 66. 53. 8. 6. 17.	2 5 0 8 0 0 0 0	LG 54 48 13 18t 66 53 8 6 66		TD 0 2 0 2 0 0 0 0 0 0 4	
							-							ENSE				•	
Total First Dc Third Down E Total Net Yar Total O Avg. pe Net Yards Ru Total Ru Net Yards Pa	Eff. ds ff. Plays r Play shing ushing F			Housto 2-10-20 51 7 14	25	!	5-12-42 4 7	21	Houston D. Reader K. Jackson K. Johnson A. Hal B. McKinney Additional S Williams 1. F	Stats:			QB 0.0 0.0 0.0 0.0 0.0 Clown	Yds. 0.0 0.0 0.0 0.0 0.0 0.0	0 0 0 0 0	0 0 0 0 0	0 0 1 0 0	FF 0 0 0 0 0 INT :	FR 0 0 0 0 0 0 0
Times S	Sacked/A ts-Comp d Avg. and Yau and Los 1ade-Att	os-Int: rds st		5/3 30-19 5-53 8-1 1	35)-3 9.0 93 -0 5 -1		2 41-26 5-47 10-1 1	2/6 5-1 7.4 20 1-0 5 2-2	Seattle K. Wright B. Wagner M. Bennett F. Clark E. Thomas Additional S Coleman 0.5					0.0 7.0 19.0 0.0 dson 0	0 0 0 1 .5, D	0 0 0 78t . Free	0 0 0 1	FF 0 0 0 0 0 0.5, J	FR 0 0 0 0 0





WASHINGTON REDSKINS 17, SEATTLE SEAHAWKS 14 SUNDAY, NOVEMBER 5, 2017 CENTURYLINK FIELD



Despite outgaining the Washington Redskins in yards by a total of 437-244, the Seattle Seahawks lost the turnover battle and committed 16 penalties for 138 yards and could not finish the game in the fourth quarter, losing to the Redskins by a score of 17-14. Seattle scored early when Bobby Wagner sacked Kirk Cousins in the end zone for a safety. The Redskins took a 7-2 lead with a Rob Kelley touchdown run while Blair Walsh missed three first half field goals for Seattle, including a 49-yarder as time expired in the first half. The Redskins added a Nick Rose 28-yard field

goal in the third quarter to push their lead to 10-2. Russell Wilson threw two fourth quarter touchdowns, hitting Luke Willson on a 10-yard pass and then connected with Doug Baldwin on a 30-yard touchdown to take a 14-10 lead with 1:34 remaining after failing on both two-point conversion tries. But in just 35 seconds and four plays, Cousins drove the Redskins 71 yards, hitting Brian Quick for 31 yards and then Josh Doctson for 38 yards to the one-yard line before Kelley ran it in for his second touchdown, taking back the lead at 17-14 with 0:59 remaining. On the final drive, Wilson drove the Seahawks to midfield, but his Hail Mary attempt fell incomplete as time expired and the Seahawks fell by a final score of 17-14.

		Wash Seatt	ington le		0 2		7 0		3 0	7 12			17 14						
WAS 2 WAS 3 1 SEA 4 1 SEA 4	6:48 2:52 0:19 1:48 1:34 0:59	Kelle Rose Wills Bald	ey 1 rur e 28 FG son 10 Iwin 30	cked in er (Rose kin (7-57, 3: pass Wils pass Wils (Rose kin	ck) (13 07) on (pa son (pa	8-71, 6 Iss fail ass fa	:45) ed) (6 iled) (5	-66, 2:54)				Was	shingt 0 7 10 10 10 17	on	Sea 2 2 2 8 14	4			
									ISTICS										
Washington C. Thompson R. Kelley S. Perine K. Cousins TOTAL	Att 4 14 2 3 23		Yds 20 18 9 4 51	Avg 5.0 1.3 4.5 1.3 2.2		- G 11 5 4 11	TD 0 2 0 0 2 2	KUS	HING Seattle R. Wilson T. Rawls E. Lacy J. McKissic TOTAL		Att 10 9 6 3 28		Yds 77 39 20 12 148		vg 7.7 4.3 3.3 4.0 5.3	1	G 3 1 8 6 3	TD 0 0 0 0 0 0	
Washington	А	с	Yds	SK/YD	TD	LG	INT	PAS RT	SING Seattle		А	С	Yds	SK/	νD	TD	LG	INT	RT
K. Cousins TOTAL	31 31	21 21	247 247	6/54 6/54	0 0	38 38	0 0	91.7 91.7	R. Wilson TOTAL		45 45	24 24	297 297		2/8 2/8	2 2 2	30t 30t	2	70.3 70.3
\ A /	N		Vala	A		~	TD	RECE					Vala					TD	
Washington V. Davis C. Thompson J. Doctson B. Quick R. Grant T. Pryor	No 6 4 3 3 3 2		Yds 72 11 59 49 39 17	Avg 12.0 2.8 19.7 16.3 13.0 8.5		G 23 6 38 31 23 12	TD 0 0 0 0 0		Seattle D. Baldwin J. Graham P. Richardsor T. Rawls J. McKissic T. Lockett E. Lacy T. McEvoy L. Willson	٦	No 222222 1 1		Yds 108 59 41 31 14 10 14 10 14	15 11 15 15 15 14 14	vg 5.4 1.8 3.7 5.5 7.0 5.0 4.0 0.0		nt 1 6 2 9 6 4 0	TD 1 0 0 0 0 0 0 1	
TOTAL	21		247	11.8	;	38	0		TOTAL		24		297		2.4	30		2	
Total First Dov Third Down Ef Total Net Yard Total Off Avg. per Net Yards Rus Total Rus	ff. Is f. Plays Play shing shing F	i	eam Sta V	Vashingto 4-13-31 2	16 % 44 60 1.1 51 23	ļ		22 6% 437 75 5.8 148 28	Washington Z. Brown W. Compton J. Norman T. McClain D. Hall Additional St	T 11 8 5 5 ats :	S 8 7 5 5 4 INT :	A 3 1 0 1 K. Fu	OB 1.0 0.0 0.0 1.0 0.0	ENSE Yds. 0.0 0.0 0.0 8.0 0.0	Int . 0 1 0 0	Yds. 0 2 0 0 0	PD 0 3 1 0 2	FF 0 0 0 0	FR 0 0 0 0
Net Yards Pas Times Sa Pass Att Punts-No. and Penalties-No. a Fumbles-No. a Touchdowns Field Goals Ma Time of Posse	acked/\ s-Comp Avg. and Yai and Los ade-Att	ps-Int rds st		6/ 31-21 8-40 7- 2).0 62 2-1 2 -1		45-2 6-4 16-1	3.8	Seattle B. Wagner K. Wright R. Sherman J. Coleman J. Reed Additional St Jefferson 1.0,					6.0 0.0 0.0 4.5 ey 2.0	0 0 0 0 0, M.	Yds. 0 0 0 0 Benne	1 0 1 1 0	FF 0 0 0 0 0 0, Q.	FR 0 0 0 0

The Last Time

OVERTIME GAME			300 YARDS PASSING
Seattle 6, at Arizor	na 6	10/23/16	BY SEAHAWKS: 452, R. Wilson vs. Houston 10/29/17
OVERTIME WIN			BY OPPONENTS: 402, D. Watson vs. Houston 10/29/17
BY SEAHAWKS:	Seattle 26, vs. Denver 20	9/21/14	200 YARDS RECEIVING
BY OPPONENTS:	at Cincinnati 27, Seattle 24	10/11/15	BY SEAHAWKS: 261, S. Largent at Detroit 10/18/87
OVERTIME TIE:	Seattle 6, at Arizona 6	10/23/16	BY OPPONENTS: 224, D. Hopkins vs. Houston 10/29/17
500 TOTAL YARDS			100 YARDS RECEIVING
BY SEAHAWKS:	534, vs. Carolina	12/4/16	BY SEAHAWKS: 108, D. Baldwin vs. Washington 11/5/17
BY OPPONENTS:	509, vs. Houston	10/29/17	BY OPPONENTS: Hopkins (224) & Fuller (125) vs. Hou 10/29/17
400 TOTAL YARDS			10 RECEPTIONS
BY SEAHAWKS:	437, vs. Washington	11/5/17	BY SEAHAWKS: 10-105, D. Baldwin at Tennessee 9/24/17
BY OPPONENTS:	509, vs. Houston	10/29/17	BY OPPONENTS: 10-162, R. Woods vs. Buffalo 11/7/16
300 YARDS RUSHING	-		100 YD RUSHER, 300 YD PASSER, 100 YD RECEIVER
BY SEAHAWKS:	350, vs. New York Giants	11/9/14	BY SEAHAWKS: at Arizona 12/21/14
BY OPPONENTS:	356, vs. LA Raiders	11/30/87	339 (pass) R. Wilson, 113 (rush) M. Lynch,
200 YARDS RUSHING	-		113 (rec) D. Baldwin, 139 (rec) L. Willson
BY SEAHAWKS:	240, vs. Carolina	12/4/16	BY OPPONENTS: at Houston 9/29/13
BY OPPONENTS:	205, vs. Tampa Bay	11/3/13	355 (pass) M. Schaub, 27-102 (rush) A. Foster,
400 NET YARDS PASSI			9-110 (rec) A. Johnson
BY SEAHAWKS:	446, vs. Houston	10/29/17	100 YD RUSHER, 100 YD RECEIVER
BY OPPONENTS:	480, vs. Pittsburgh	11/29/15	BY SEAHAWKS: vs. San Francisco 9/25/16
300 NET YARDS PASSI			20-106 (rush) Michael, 8-164 (rec) Baldwin, 6-100 (rec) Graham
BY SEAHAWKS:	446, vs. Houston	10/29/17	BY OPPONENTS: at Houston 9/29/13
BY OPPONENTS:	367, vs. Houston	10/29/17	27-102 (rush) A. Foster, 9-110 (rec) A. Johnson
50 OR MORE POINTS	-		TWO 100 YD RECEIVERS, 300 YD PASSER
BY SEAHAWKS:	50, at Buffalo (in Toronto)	12/16/12	BY SEAHAWKS: vs. Houston 10/29/17
BY OPPONENTS:	51, at Dallas	11/27/80	6-121 T. Lockett, 6-105 P. Richardson, 452 R. Wilson
40 OR MORE POINTS	SCORED		BY OPPONENTS: vs. Houston 10/29/17
BY SEAHAWKS:	41, vs. Houston	10/29/17	224 D. Hopkins, 125 W. Fuller, 402 D. Watson
BY OPPONENTS:	40, at San Francisco	12/12/10	100 YD RUSHER, 300 YD PASSER, TWO 100 YD RECEIVERS
30 OR MORE POINTS	SCORED		BY SEAHAWKS: at Arizona 12/21/14
BY SEAHAWKS:	41, vs. Houston	10/29/17	113 (rush) M. Lynch, 339 (pass) R. Wilson
BY OPPONENTS:	38, vs. Houston	10/29/17	139 (rec) L. Willson, 113 (rec) D. Baldwin
SHUTOUT			BY OPPONENTS: at Kansas City 10/29/06
BY SEAHAWKS:	26-0, vs. Chicago	9/27/15	312 (pass) D. Huard, 39-155 (rush) L. Johnson,
BY OPPONENTS:	24-0, at Pittsburgh	9/18/11	6-132 (rec) E. Kennison, 6-116 (rec) T. Gonzalez
TWO 100-YARD RUSH	ERS IN SAME GAME		FOUR TOUCHDOWNS RUSHING
BY SEAHAWKS:	vs. New York Giants	11/9/14	BY SEAHAWKS: M. Lynch vs. New York Giants 11/9/14
M. Lynch 21-140, F	R. Wilson 14-107		BY OPPONENTS: J. Lewis at Cleveland 11/4/07
BY OPPONENTS:	at Philadelphia	12/12/76	THREE TOUCHDOWNS RUSHING
Tom Sullivan 121,	Mike Hogan 104		BY SEAHAWKS: M. Lynch (4) vs. New York Giants 11/9/14
TWO 100-YARD RECEI	VERS IN SAME GAME		BY OPPONENTS: D. Johnson vs. Arizona 12/24/16
BY SEAHAWKS:	vs. Houston	10/29/17	TWO TOUCHDOWNS RUSHING
T. Lockett 6-121, P	P. Richardson 6-105		BY SEAHAWKS: T. Rawls vs. Carolina 12/4/16
BY OPPONENTS:	vs. Houston	10/29/17	BY OPPONENTS: R. Kelley vs. Washington 11/5/17
D. Hopkins 8-224,	W. Fuller 5-125		FIVE TOUCHDOWN PASSES
200 YARDS RUSHING			BY SEAHAWKS: R. Wilson at Baltimore 12/13/15
BY SEAHAWKS:	209, T. Rawls vs. San Francisco	11/22/15	BY OPPONENTS: J. Freeman at Tampa Bay 12/26/10
BY OPPONENTS:	207, F. Gore at San Francisco	9/20/09	FOUR TOUCHDOWN PASSES
100 YARDS RUSHING			BY SEAHAWKS: R. Wilson vs. Houston 10/29/17
BY SEAHAWKS:	106, T. Rawls vs. Carolina	12/4/16	BY OPPONENTS: D. Watson vs. Houston 10/29/17
BY OPPONENTS:	115, D. Murray at Tennessee	9/24/17	THREE TOUCHDOWN PASSES
30+ CARRIES			BY SEAHAWKS: R. Wilson (4) vs. Houston 10/29/17
BY SEAHAWKS:	30, T. Rawls vs. San Francisco	11/22/15	BY OPPONENTS: D. Watson (4) vs. Houston 10/29/17
BY OPPONENTS:	33, D. Johnson at Arizona	10/23/16	FOUR TOUCHDOWN RECEPTIONS
400 YARDS PASSING		_	BY SEAHAWKS: Daryl Turner at San Diego 9/15/85
BY SEAHAWKS:	452, R. Wilson vs. Houston	10/29/17	BY OPPONENTS: M. Robinson at Baltimore 11/23/03
BY OPPONENTS:	402, D. Watson vs. Houston	10/29/17	

The Last Time Continued...

THREE TOUCHDOWN	RECEPTIONS		FOUR INTERCEPTION	s	
BY SEAHAWKS:	D. Baldwin at New England	11/13/16	BY SEAHAWKS:	None	
BY OPPONENTS:	A. Gates at San Diego	9/14/14	BY OPPONENTS:	Deron Cherry vs. Kansas City	9/29/85
TWO TOUCHDOWN R			THREE INTERCEPTION	-	
BY SEAHAWKS:	Richardson & Graham vs. Hou	10/29/17	BY SEAHAWKS:	M. Trufant vs. Arizona	12/9/07
BY OPPONENTS:	W. Fuller vs. Houston	10/29/17	BY OPPONENTS:	Deron Cherry (4) vs. Kansas City	9/29/85
BY SEAHAWKS:	RUSHING AND RECEIVING YDS C. Prosise at New England	11/13/16	TWO INTERCEPTIONS BY SEAHAWKS:	R. Sherman vs. Houston	10/29/17
DI JEANAWKS.	66 (rushing), 87 (receiving)	11/15/10	BY OPPONENTS:	D. Randall at Green Bay	12/11/16
BY OPPONENTS:	F. Gore vs. Indianapolis	10/1/17	FOUR SACKS	b. Randan at Green bay	12/11/10
	46 (rushing), 34 (receiving)		BY SEAHAWKS:	C. Clemons vs. Green Bay	9/24/12
FIVE FIELD GOALS			BY OPPONENTS:	L. O'Neal vs. San Diego	10/22/95
BY SEAHAWKS:	S. Hauschka vs. Baltimore	11/13/11	THREE SACKS		,,
BY OPPONENTS:	J. Carney vs. San Diego	9/21/97	BY SEAHAWKS:	M. Bennett (3.5) at San Francisco	10/22/15
FOUR FIELD GOALS		-,,-:	BY OPPONENTS:	W. Hayes vs. St. Louis	12/27/15
BY SEAHAWKS:	S. Hauschka at San Francisco	1/1/17	10+ PUNTS		,,
BY OPPONENTS:	R. Succup at Tennessee	9/24/17	BY SEAHAWKS:	10, J. Ryan at Chicago	10/17/10
THREE FIELD GOALS	·····	-, ,	BY OPPONENTS:	10, P. O'Donnell vs. Chicago	9/27/15
BY SEAHAWKS:	B. Walsh at L.A. Rams	10/8/17	PUNT BLOCKED	,	-, , -
BY OPPONENTS:	R. Succup (4) at Tennessee	9/24/17	BY SEAHAWKS:	T. McEvoy at Arizona	10/23/16
TWO 50-YARD FIELD G			BY OPPONENTS:	J. Hughes vs. Buffalo	11/7/16
BY SEAHAWKS:	S. Hauschka at Arizona (52 & 52)	1/3/16	FIELD GOAL BLOCKED	•	, , -
BY OPPONENTS:	G. Zuerlein at StL (58 & 60)	9/30/12	BY SEAHAWKS:	B. Wagner at Arizona	10/23/16
SAFETY		-,,	BY OPPONENTS:	R. Gunter vs. Arizona	12/24/16
BY SEAHAWKS:	B. Wagner sack in end zone, vs. Wash.	11/5/17	PAT BLOCKED		
BY OPPONENTS:	N. Hairston sack in end zone, vs. Ind.	10/1/17	BY SEAHAWKS:	R. Bryant vs. Washington	11/27/11
KICKOFF RETURN TOU	CHDOWN		BY OPPONENTS:	C. Jones at San Francisco	1/1/17
BY SEAHAWKS:	T. Lockett vs. Chicago, 105 yds.	9/27/15	PAT MISSED		
BY OPPONENTS:	C. Patterson at Minn., 101 yds.	12/6/15	BY SEAHAWKS:	B. Walsh vs. San Francisco	9/17/17
PUNT RETURN TOUCH	IDOWN		BY OPPONENTS:	C. Catanzaro at Arizona	1/3/16
BY SEAHAWKS:	T. Lockett at St. Louis, 57 yds.	9/13/15	FAKE PAT KICK		
BY OPPONENTS:	T. Austin at St. Louis, 75 yds.	9/13/15	BY SEAHAWKS:	Feagles vs. Oakland, no good	12/16/00
INTERCEPTION RETUR	N TOUCHDOWN		BY OPPONENTS:	None	
BY SEAHAWKS:	E. Thomas vs. Houston, 78 yds	10/29/17	FAKE PUNT		
BY OPPONENTS:	C. Munnerlyn at Car, 33 yards	10/7/12	BY SEAHAWKS:	vs. Los Angeles, successful	12/15/16
FUMBLE RETURN TOU			BY OPPONENTS:	vs. Los Angeles, unsuccessful	12/15/16
BY SEAHAWKS:	B. Wagner vs. Indianapolis, 21 yds.	10/1/17	FAKE FIELD GOAL		
BY OPPONENTS:	A. Ayers vs. St. Louis, 45 yards	12/27/15	BY SEAHAWKS:	at Washington, successful	10/6/14
BLOCKED PUNT RETUI	RN TOUCHDOWN		BY OPPONENTS:	vs. Pittsburgh, unsuccessful	11/29/15
BY SEAHAWKS:	M. Morgan vs. Dallas, 25 yards	10/12/14	ONSIDE KICK		
BY OPPONENTS:	B. Butler vs. Oakland, 0 yds.	11/2/14	BY SEAHAWKS:	at Tennessee, unsuccessful	9/24/17
BLOCKED FIELD GOAL	RETURN TOUCHDOWN		BY OPPONENTS:	vs. Philadelphia, unsuccessful	11/20/16
BY SEAHAWKS:	R. Sherman vs. SF, 90 yards	12/23/12	TWO POINT CONVER	SION	
BY OPPONENTS:	D. Howell at IND, 61 yds.	10/6/13	BY SEAHAWKS:	vs. Washington, unsuccessful	11/5/17
			BY OPPONENTS:	vs. Indianapolis, unsuccessful	10/1/17

Seahawks Game-by-Game

	9/10 at GB	9/17 SE	9/24 at Ten	-	-	10/22 at NYG	-	11/5 Was	11/9 at Ari	11/20 ^+l	- 11/26 at SF	12/3 Phi	12/10 at Jac	12/17 LAR	12/24 at Dal	-
Points	9	12	27	46	16	24	41	14		~~	at 51	••••	at fac	LAN		
1 Qtr	0	6	0	3	0	0	14	2								
2 Qtr	3	0	7	7	10	3	7	0								
3 Qtr	3	0	7	22	3	7	6	0								
4 Qtr	3	6	13	14	3	14	14	12								
ОТ	-	-	-	-	-	-	-	-								
First Down	12	21	24	22	15	26	21	22								
Rush	3	9	4	9	3	4	3	6								
Pass	8	10	20	11	11	19	15	14								
Penalty	1	2	0	2	1	3	3	2								
3rd Down Eff	3/12	8/19	4/14	10/15	8/17	6/13	5/12	5/14								
Percent		42%	29%	67%	47%	46%	42%	36%								
4th Down Eff	0/0	1/1	1/2	1/1	0/0	0/1	0/0	0/0								
Percent	-	100%	50%	100%		0%	-	-								
Total Net Yds	225	312	433	477	241	425	479	437								
Plays	48	79	72	62	66	71	64	75								
Avg	4.7	3.9	6.0	7.7	3.7	6.0	7.5	5.8								
Net Yds Rush	90	131	69	194	62	104	33	148								
Plays	18	37	22	33	25	31	21	28								
Avg	5.0	3.5	3.1	5.9	2.5	3.4	1.6	5.3								
Net Yds Pass	135	181	364	283	179	321	446	289								
Sack/loss	3/23		1/9	3/12	3/19	1/13	2/6	2/8								
Gross Yds		198	373	295	198	334	452	297								
Att/Comp	-	39/23		26/21		39/27		45/24 2								
Int	0 4.5	0 4.3	0 7.3	2 9.8	2 4.4	0 8.0	1 10.4	2								
Avg Punts/Avg		4.5 7/44.1		9.0 1/35.0		8.0 5/38.0		6/43.8								
Blocked	0/45.8	0	0	0	0	0	0	0/43.8								
Punt Ret/Yds	1/7	3/0	3/32		1/10	4/35	3/10									
Kickoff Ret/Yds			0/0	1/16		2/45	2/32	-								
Int Ret/Yds	1/24		0/0	1/28	2/24	0/0	3/98									
Penalties/Yds	8/50		11/98		7/40	15/110										
Fumbles/Lost	1/1	2/0		0/0	0/0	1/1	1/0	1/0								
Touchdowns	0	1	4	6	1	3	5	2								
Rush	0	0	0	2	0	0	0	0								
Pass	0	1	4	2	1	3	4	2								
Returns	0	0	0	0	0	0	0	0								
Defense	0	0	0	2	0	0	1	0								
Safeties	0	0	0	0	0	0	0	1								
1 Pt PAT/Att	0/0	0/1	3/3	5/5	1/1	3/3	5/5	0/0								
2 Pt PAT/Att	0/0	0/0	0/1	1/1	0/0	0/0	0/0	0/2								
FG/Att	3/3	2/2	0/0	1/2	3/3	1/1	2/2	0/3								
Time of Poss	20:47	36:58		32:12	31:16	35:26	29:38	32:19								
Take/Give Ratio	1/1	1/0	0/0	2/2	5/2	1/1	3/1	1/2								
Avg Drive Start	Sea28	Sea24	Sea23	Sea20	Sea35	Sea34	Sea27	Sea31								

Opponent Game-by-Game

					10/8	10/22	-	-	11/9	11/20	-	-	12/10	-	12/24	12/31
	at GB		at Ten			at NYG		Was	at Ari	Atl	at SF	Phi	at Jac	LAR	at Dal	Ari
Points	17	9	33	18 2	10	7	38	17								
1 Qtr	0	0	0	2	0	0	14 7	0								
2 Qtr 3 Qtr	0 14	6 0	9 21	13 3	10 0	7 0	7 3	7 3								
4 Qtr	14 3	3	3	0	0	0	5 14	5 7								
4 Qu OT	5	5	-	-	0	-	-	-								
First Down	26	11	21	16	21	14	25	16								
Rush	8	5	5	6	4	0	8	2								
Pass	16	4	10	8	14	8	15	- 12								
Penalty	2	2	6	2	3	6	2	2								
3rd Down Eff	9/16	2/12			8/15	2/12		4/13								
Percent	56%	17%	29%	43%	53%	17%	20%	31%								
4th Down Eff	0/0	0/0	0/0	0/0	0/1	0/1	1/1	0/0								
Percent	-	-	-	-	0%	0%	100%	-								
Total Net Yds	370	248	420	237	375	177	509	244								
Plays	74	48	67	57	71	57	69	60								
Avg	5.0	5.2	6.3	4.2	5.3	3.1	7.4	4.1								
Net Yds Rush	84	159	195	98	100	46	142	51								
Plays	28	19	35	25	22	17	34	23								
Avg	3.0	8.4	5.6	3.9	4.5	2.7	4.2	2.2								
Net Yds Pass	286	89	225	139	275	131	367	193								
Sack/loss	4/25	2/10	0/0	3/18	2/13	1/3	5/35	6/54								
Gross Yds		99	225	157	288	134	402	247								
Att/Comp	42/28	8 27/15	32/20	29/16	47/22	39/19	30/19	31/21								
Int	1	1	0	1	2	0	3	0								
Avg	6.2	3.1	7.0	4.3	5.6	3.3	10.5									
Punts/Avg		7/43.9	•			7/43.4	5/53.0									
Blocked	0	0	0	0	0	0	0	0								
Punt Ret/Yds	2/0	3/40	5/51	-	2/0	2/0	3/27	-								
Kickoff Ret/Yds		3/71	2/27			1/18		2/36								
Int Ret/Yds	0/0	0/0	0/0 5/45		2/69	0/0 7/28	1/2	2/2								
Penalties/Yds Fumbles/Lost	8/70 1/0	6/66 0/0	0/0	2/1	5/45 4/3	7/28 1/1	8/93 1/0	7/62 2/1								
Touchdowns	2	0/0	3	2/1	4/J	1	5	2/1								
Rush	1	0	1	1	1	0	1	2								
Pass	1	0	2	1	0	1	4	0								
Returns	0	0	0	0	0	0	0	0								
Defense	0	0	0	0	0	0	0	0								
Safeties	0	0	0	1	0	0	0	0								
1 Pt PAT/Att	2/2	0/0	3/3	1/1	1/1	1/1	5/5	2/2								
2 Pt PAT/Att	0/0	0/0	0/0	0/1	0/0	0/0	0/0	0/0								
FG/Att	1/1	3/3	4/4	1/1	1/2	0/1	1/1	1/1								
Time of Poss	39:13	23:02	32:41	27:48	28:44	24:34	30:22									
Take/Give Ratio	1/1	0/1	0/0	2/2	2/5	1/1	1/3	2/1								
Avg Drive Start	GB26	SF24	TEN30	IND28	LAR29	NYG23	HOU22	WAS28								

Drive Chart

Seahawks Drives Ended By...

1	Seuliuwks Drives Ellueu Dy													
Date	Teams	Drives	3/Out	TD	FG	FGA	Pnt	Dwn	Trn	Saf	Clk	Points	Pts/Drv	Eff
9/10	Seattle	10	5	0	3	3	6	0	1	0	0	9	0.9	0.300
at C	Green Bay	10	1	2	1	1	5	0	1	0	1	17	1.7	0.300
9/17	Seattle	12	5	1	2	2	7	0	0	0	2	12	1.0	0.250
San	Francisco	11	4	0	3	3	7	1	1	0	0	9	0.8	0.273
9/24	Seattle	13	6	4	0	0	8	1	0	0	0	27	2.1	0.308
at T	ennessee	14	6	3	4	4	6	0	0	0	1	33	2.4	0.500
10/1	Seattle	10	1	4	1	2	1	0	2	1	0	32	3.2	0.500
Inc	lianapolis	12	6	2	1	1	6	0	2	0	1	16	1.3	0.250
10/8	Seattle	13	7	1	3	3	6	0	2	0	1	16	1.2	0.308
at	L.A. Rams	11	4	1	1	2	3	1	4	0	0	10	0.9	0.182
10/22	Seattle	12	3	3	1	1	5	1	1	0	1	24	2.0	0.333
at N	.Y. Giants	12	5	1	0	1	7	1	1	0	1	7	0.6	0.083
10/29	Seattle	14	4	4	2	2	5	0	1	0	2	34	2.4	0.429
	Houston	15	4	5	1	1	5	0	3	0	0	38	2.5	0.400
11/5	Seattle	14	6	2	0	3	6	0	2	0	1	12	0.9	0.143
W	ashington	13	7	2	1	1	8	0	1	1	0	17	1.3	0.231
11/9	Seattle													
â	at Arizona													
11/20	Seattle													
	Atlanta													
11/26	Seattle													
at San	Francisco													
12/3	Seattle													
Phi	iladelphia													
12/10	Seattle													
at Ja	cksonville													
12/17	Seattle													
	L.A. Rams													
12/24	Seattle													
	at Dallas													
12/31	Seattle													
	Arizona													
Totals	Seahawks	98	37	19	12	16	44	2	9	1	7	166	1.7	0.316
	Opponents	98	37	16	12	14	47	3	13	1	4	147	1.5	0.286

Drive Breakdown

Seahawks Longest Drives

IVIUSL Plays					
Date	Opponent	# of Plays	Net Yards	Time	Result
10/22/17	at N.Y. Giants	16	89	8:43	Downs
09/17/17	vs. San Francisco	16	68	6:22	Field Goal
10/08/17	at L.A. Rams	15	75	7:34	Touchdown
09/24/17	at Tennessee	12	72	3:19	Touchdown
10/22/17	at N.Y. Giants	12	50	5:56	Touchdown
Most Net Yards					
Date	Opponent	Net Yards	# of Plays	Time	Result
10/22/17	at N.Y. Giants	89	16	8:43	Downs
09/24/17	at Tennessee	86	5	0:49	Touchdown
10/01/17	vs. Indianapolis	84	11	6:56	Touchdown
10/01/17	vs. Indianapolis	84	9	5:37	Touchdown
09/17/17	vs. San Francisco	82	10	4:30	Touchdown
Longest Time of Poss	ession				
Date	Opponent	Time	Net Yards	# of Plays	Result
10/22/17	at N.Y. Giants	8:43	89	16	Downs
10/08/17	at L.A. Rams	7:34	75	15	Touchdown
10/01/17	vs. Indianapolis	6:56	84	11	Touchdown
10/22/17	at N.Y. Giants	6:50	33	11	Punt
09/17/17	vs. San Francisco	6:22	68	16	Field Goal
	O	oponents Long	est Drives		
Most Plays					
Date	Team	# of Plays	Net Yards	Time	Result
11/05/17	vs. Washington	13	71	6:45	Touchdown

Date	Team	# of Plays	Net Yards	lime	Result	
11/05/17	vs. Washington	13	71	6:45	Touchdown	
10/08/17	at L.A. Rams	13	50	5:06	Missed FG	
10/01/17	vs. Indianapolis	12	80	7:00	Touchdown	
09/10/17	at Green Bay	12	53	5:37	Field Goal	
09/24/17	at Tennessee	12	49	6:30	Field Goal	
10/01/17 09/10/17	vs. Indianapolis at Green Bay	12 12	80 53	7:00 5:37	Touchdown Field Goal	

Most Net Yards

Most Plays

Date	Team	Net Yards	# of Plays	Time	Result
10/29/17	vs. Houston	84	11	5:06	Touchdown
10/29/17	vs. Houston	82	8	4:00	Touchdown
10/01/17	vs. Indianapolis	80	12	7:00	Touchdown
10/08/17	at L.A. Rams	79	10	3:57	Touchdown
09/10/17	at Green Bay	75	9	4:03	Touchdown

Longest Time of Possession

Team	Time	Net Yards	# of Plays	Result
vs. Indianpolis	7:00	80	12	Touchdown
vs. Washington	6:45	71	13	Touchdown
at Tennessee	6:30	49	12	Field Goal
at Green Bay	6:19	32	11	Punt
at Green Bay	6:17	48	12	End of Game
	vs. Indianpolis vs. Washington at Tennessee at Green Bay	vs. Indianpolis7:00vs. Washington6:45at Tennessee6:30at Green Bay6:19	vs. Indianpolis7:0080vs. Washington6:4571at Tennessee6:3049at Green Bay6:1932	vs. Indianpolis 7:00 80 12 vs. Washington 6:45 71 13 at Tennessee 6:30 49 12 at Green Bay 6:19 32 11

Inside 20

Date	Teams	Scores/ Trips	TD	FG/ Att	Points	Int	Fum	Downs	Clock
9/10	Seattle	2 / 2	0	2 / 2	6	0	0	0	0
	at Green Bay	1 / 1	1	0/0	7	0	0	0	0
9/17	Seattle	3 / 3	1	2 / 2	12	0	0	0	0
	San Francisco	3 / 3	0	3 / 3	9	0	0	0	0
9/24	Seattle	3 / 4	3	0/0	20	0	0	1	0
	at Tennessee	3 / 3	0	3 / 3	9	0	0	0	0
10/1	Seattle	1 / 2	1	0/1	7	0	0	0	0
	Indianapolis	2 / 2	2	0/0	13	0	0	0	0
10/8	Seattle	2 / 3	1	1/1	10	1	0	0	0
	at L.A. Rams	1/4	0	1 / 2	3	1	1	0	0
10/22	Seattle	2 / 3	2	0/0	14	0	0	1	0
	at N.Y. Giants	1/1	1	0/0	7	0	0	0	0
10/29	Seattle	5 / 5	3	2 / 2	27	0	0	0	0
	Houston	3 / 3	2	1 / 1	17	0	0	0	0
11/5	Seattle	1 / 2	1	0/1	6	0	0	0	0
	Washington	3 / 3	2	1 / 1	17	0	0	0	0
11/9	Seattle								
	at Arizona								
11/20	Seattle								
	Atlanta								
11/26	Seattle								
at	San Francisco								
12/3	Seattle								
	Philadelphia								
12/10	Seattle								
	at Jacksonville								
12/17	Seattle								
	L.A. Rams								
12/24	Seattle								
	at Dallas								
12/31	Seattle								
	Arizona								
Tota	s Seahawks	19 / 24	12	7 / 9	102	1	0	2	0
	Opponents	17 / 20	8	9 / 10	82	1	1	0	0

Third Down Efficiency

Yards to go													
Date	Teams	1	2	3	4	5	6	7	8	9	10+	Total	Pct.
9/10	Seattle	1/1	0/1	2/4	0/0	0/0	0/1	0/0	0/0	0/0	0/5	3 / 12	25%
at G	ireen Bay	0/0	2 / 2	0/0	3/3	1/1	0/0	0/4	0/0	0/0	3/6	9 / 16	56%
9/17	Seattle	1/1	2/2	0/1	0/0	0/0	2/3	1/3	1/3	0/2	1/4	8 / 19	42%
San I	Francisco	0/2	1/1	0/0	0/0	0/0	0/3	0/0	0/1	0/1	1/4	2 / 12	17%
9/24	Seattle	0/1	1/1	1/1	2/2	0/0	0/1	0/1	0/0	0/1	0/6	4 / 14	29%
at Te	ennessee	0/0	1/2	1/2	0/2	1/2	0/0	0/1	0/0	0/0	1/5	4 / 14	29%
10/1	Seattle	1/2	3/3	1/1	1/2	0/1	0/0	0/1	2/2	1/1	1/2	10 / 15	67%
Ind	lianapolis	2/2	1/2	0/2	0/1	0/0	2/2	0/0	0/2	0/1	1/3	6 / 14	43%
10/8	Seattle	1/1	2/3	0/1	3/3	0/0	0/1	1/3	0/0	0/0	1/5	8 / 17	47%
at L	A. Rams	0/1	1/1	0/0	2/2	0/0	0/0	0/0	2/3	0/1	3 / 7	8 / 15	53%
10/22	Seattle	0/0	0/1	0/0	3/3	1/1	1/2	0/2	1/1	0/0	0/3	6 / 13	46%
at N.	.Y. Giants	0/1	0/1	0/0	0/1	1/2	0/1	0/0	1/2	0/0	0/4	2 / 12	17%
10/29	Seattle	1/2	1/1	2/3	0/0	0/0	0/1	0/1	1/1	0/0	0/3	5 / 12	42%
	Houston	0/0	0/0	0/0	0/1	0/1	1/3	0/1	0/0	0/0	1/4	2 / 10	20%
11/5	Seattle	2/3	0/0	1/1	0/0	0/0	0/0	1/3	0/0	0/0	1/5	5 / 14	36%
Wa	shington	1/1	0/0	1/1	2/2	0/0	0/0	0/0	0/1	0/1	0/7	4 / 13	31%
11/9	Seattle												
a	t Arizona												
11/20	Seattle												
	Atlanta												
11/26	Seattle												
at San I	Francisco												
12/3	Seattle												
Phi	ladelphia												
12/10	Seattle												
at Jac	cksonville												
12/17	Seattle												
L	.A. Rams												
12/24	Seattle												
	at Dallas												
12/31	Seattle												
	Arizona												
Totals	Seahawks	7 / 11	9 / 12	7 / 12	9 / 10	1 / 2	3 / 9	3 / 14	5 / 7	1/4	4 / 33	49 / 116	42%
	Opponents	3 / 7	6 / 9	2 / 5	7 / 12	3 / 6	3 / 9	0/6	3 / 9	0 / 4	10 / 40	37 / 106	35%

Passer Ratings

Date	Teams	Attempts	Completions	Pct.	Yards	TD	INT	Rating
9/10	Seattle	27	14	52%	158	0	0	69.7
at	Green Bay	42	28	67%	311	1	1	86.5
9/17	Seattle	39	23	59%	198	1	0	80.9
Sar	n Francisco	27	15	56%	99	0	1	48.2
9/24	Seattle	49	29	59%	373	4	0	110.3
at	Tennessee	32	20	63%	225	2	0	104.3
10/1	Seattle	26	21	81%	295	2	2	107.3
Ir	ndianapolis	29	16	55%	157	1	1	67.7
10/8	Seattle	38	24	63%	198	1	2	63.3
at	t L.A. Rams	47	22	47%	288	0	2	48.9
10/22	Seattle	39	27	69%	334	3	0	121.1
at	N.Y. Giants	39	19	49%	134	1	0	65.5
10/29	Seattle	41	26	63%	452	4	1	123.2
	Houston	30	19	63%	402	4	3	106.9
11/5	Seattle	45	24	53%	297	2	2	70.3
W	Vashington	31	21	68%	247	0	0	91.7
11/9	Seattle							
	at Arizona							
11/20	Seattle							
	Atlanta							
11/26	Seattle							
	n Francisco							
12/3	Seattle							
12/10	hiladelphia Seattle							
-	acksonville							
12/17	Seattle							
12/1/	L.A. Rams							
12/24	Seattle							
12/24	at Dallas							
12/31	Seattle							
12/31	Arizona							
Totals	Seahawks	304	188	62%	2305	17	7	94.3
	Opponents	277	160	58%	1863	9	8	77.0

Superlatives

Overall	5-3	When Leading at Halftime	0-1
Home	3-1	When Trailing at Halftime	2-2
Road	2-2	When Leading After 3 Quarters	4-0
Noau	2-2	When Trailing After 3 Quarters	4-0 0-3
Dy Month		When Tied After 3 Quarters	0-3
By Month	1-2	when neu Alter 5 Quarters	0-2
September October		Million Cooring	
	4-0	When Scoring	2.2
November	0-1	First	2-2
December	0-0	Less than 20	2-2
January	0-0	20+	3-1
Turf		When Outrushing Opponents	2-2
Artificial	4-1		
Natural	1-2	When + in Time of Possession	4-1
		When - in Time of Possession	1-2
Indoors	0-0	When = in Time of Possession	0-0
Vs. AFC	2-1	When + in Takeaway/Giveaway	3-0
North	0-0	When - in Takeaway/Giveaway	0-1
West	0-0	When = in Takeaway/Giveaway	2-2
East	0-0		
South	2-1	With a 100-Yard Rusher	0-0
boutin		With a 100-Yard Receiver	1-2
Vs. NFC	3-2	With a 300-Yard Passer	2-1
North	0-1		2-1
West	2-0	Versus a 100-Yard Rusher	1-1
	-		
East	1-1	Versus a 100-Yard Receiver	1-0
South	0-0	Versus a 300-Yard Passer	1-1

Weekly Team Rankings

			Ν	IFL						Ν	FC		
		OFFENSE			DEFENSE				OFFENSE			DEFENSE	
Week	Total	Rush	Pass	Total	Rush	Pass	Week	Total	Rush	Pass	Total	Rush	Pass
1	25T	14	27	23	16	25	1	14	5	15	12	10	12
2	26	13	29	15	23	10	2	14	3	15	8	12	5
3	15	18T	17	23	30	8	3	10	9Т	11	14	15	4
4	10	11	13	14	27	4	4	8	4	10	8	14	1
5	15	15	18	17	26	7	5	10	8	13	8	14	3
6	16	15	16	15	26	9	6	10	9	11	7	15	3
7	13	18	11	8	17T	8	7	9	9	7	4	9T	2
8	7	21	3	17	20	12	8	5	11	2	9	11	5
9	4	19	2	13	15	13	9	3	9	1	6	8	7
10							10						
11							11						
12							12						
13							13						
14							14						
15							15						
16							16						
17							17						
т	= Tied for	r position		Italics = E	Bye week								

Individual Highs

		SCORING	
POINTS		(non kicker)	
Seahawks:	12	3 Times (Last: Graham & Richardson vs. Hou	10/29
Opponents:	12	2 Times (Last: R. Kelley vs. Was)	11/5
LONGEST TD			40/00
Seahawks:		E. Thomas vs. Houston (Int. ret.)	10/29
Opponents:	/5	D. Murray at Tennessee	9/24
		RUSHING	
ATTEMPTS			
Seahawks:	20	C. Carson vs. San Fransciso	9/17
Opponents:	21	L. Miller vs. Houston	10/29
YARDS			
Seahawks:		C. Carson vs. San Fransciso	9/17
Opponents:	115	D. Murray at Tennessee	9/24
LONGEST, NO TD Seahawks:	22	T. Lockett vs. Indianapolis	10/1
Opponents:		C. Hyde vs. San Francisco	9/17
TOUCHDOWNS	01		3/1/
Seahawks:	1	2 Times (Last: J. McKissic vs. Ind)	10/1
Opponents:	2	R. Kelley vs. Washington	11/5
LONGEST TD			
Seahawks:		J. McKissic vs. Indianapolis	10/1
Opponents:	75	D. Murray at Tennessee	9/24
		PASSING	
ATTEMPTS		I ASSING	
Seahawks:	49	R. Wilson at Tennessee	9/24
Opponents:	47	J. Goff at L.A. Rams	10/8
COMPLETIONS			
Seahawks:	-	R. Wilson at Tennessee	9/24
Opponents:	28	A. Rodgers at Green Bay	9/10
YARDS Seahawks:	450	D. Wilson vo. Houston	10/20
Opponents:	-	R. Wilson vs. Houston D. Watson vs. Houston	10/29 10/29
COMPLETION PCT.	402	D. Watson vs. nouston	10/29
Seahawks:	80.8	R. Wilson vs. Indianapolis	10/1
Opponents:		K. Cousins vs. Washington	11/5
LONGEST, NO TD			
Seahawks:		R. Wilson vs. Houston	10/29
Opponents:	38	K. Cousins vs. Washington	11/5
PASSER RATING	1 2 2 2	R. Wilson vs. Houston	10/20
	-	D. Watson vs. Houston	10/29 10/29
TOUCHDOWNS	100.5		10/25
Seahawks:	4	2 Times (Last: R. Wilson vs. Hou)	10/29
Opponents:	4	D. Watson vs. Houston	10/29
LONGEST TD			
Seahawks:		R. Wilson at N.Y. Giants	10/22
Opponents:	72	D. Watson vs. Houston	10/29
INTERCEPTIONS	2	2 Timos (Last: D.) (last vs.) (last)	11/F
Seahawks: Opponents:		2 Times (Last: R. Wilson vs. Was) D. Watson vs. Houston	11/5 10/29
opponents.	5		10/23
		RECEIVING	
RECEPTIONS			
Seahawks:	10	D. Baldwin at Tennessee	9/24

9 R. Cobb at Green Bay

9/10

Opponents:

	Seahawks:	121 T. Lockett vs. Houston	10/29
	Opponents:	224 D. Hopkins vs. Houston	10/29
LONGE	ST, NO TD		
	Seahawks:	66 T. Madden vs. Houston	10/29
тонси	Opponents: DOWNS	38 J. Doctson vs. Washington	11/5
TOUCH	Seahawks:	2 P. Richardson & J. Graham vs. Hou	10/29
	Opponents:	2 W. Fuller vs. Houston	10/29
LONGE	••		,
	Seahawks:	38 P. Richardson at N.Y. Giants	10/22
	Opponents:	72 D. Hopkins vs. Houston	10/29
		INTERCEPTIONS	
INTERC	EPTIONS Seahawks:	2 R. Sherman vs. Houston	10/20
	Opponents:	1 7 Times (Last: W. Compton vs. Was)	10/29 11/5
YARDS	opponents.	1 / Times (Last. W. Compton vs. Was)	11/5
	Seahawks:	78 E. Thomas vs. Houston	10/29
	Opponents:	69 J. Johnson at L.A. Rams	10/8
LONGE			
	Seahawks:	78 E. Thomas vs. Houston	10/29
	Opponents:	69 J. Johnson at L.A. Rams	10/8
TOUCH	DOWNS Seahawks:	1 2 Times (Last: E. Thomas vs. Hou)	10/29
	Opponents:	None	10/25
	opponentsi	itone	
		PUNT RETURNS	
RETURI	-		/-
	Seahawks:	5 T. Lockett vs. Washington	11/5
FAIR CA	Opponents:	5 A. Jackson at Tennessee	9/24
FAIRCA	Seahawks:	4 T. Lockett at Green Bay	9/10
		-	
		2 3 Times (Last: E. Eagan at NYG)	10/22
YARDS	Opponents:	2 3 Times (Last: E. Eagan at NYG)	10/22
YARDS		45 T. Lockett vs. Washington	11/5
	Opponents: Seahawks: Opponents:		
YARDS	Opponents: Seahawks: Opponents: ST	45 T. Lockett vs. Washington 51 A. Jackson at Tennessee	11/5 9/24
	Opponents: Seahawks: Opponents: ST Seahawks:	45 T. Lockett vs. Washington51 A. Jackson at Tennessee21 T. Lockett vs. Washington	11/5 9/24 11/5
LONGE	Opponents: Seahawks: Opponents: ST Seahawks: Opponents:	45 T. Lockett vs. Washington 51 A. Jackson at Tennessee	11/5 9/24
LONGE	Opponents: Seahawks: Opponents: ST Seahawks:	45 T. Lockett vs. Washington51 A. Jackson at Tennessee21 T. Lockett vs. Washington	11/5 9/24 11/5
LONGE	Opponents: Seahawks: Opponents: ST Seahawks: Opponents: DOWNS	45 T. Lockett vs. Washington51 A. Jackson at Tennessee21 T. Lockett vs. Washington22 A. Jackson at Tennessee	11/5 9/24 11/5
LONGE	Opponents: Seahawks: Opponents: ST Seahawks: Opponents: DOWNS Seahawks:	 45 T. Lockett vs. Washington 51 A. Jackson at Tennessee 21 T. Lockett vs. Washington 22 A. Jackson at Tennessee None None 	11/5 9/24 11/5
LONGE	Opponents: Seahawks: Opponents: ST Seahawks: Opponents: DOWNS Seahawks: Opponents:	 45 T. Lockett vs. Washington 51 A. Jackson at Tennessee 21 T. Lockett vs. Washington 22 A. Jackson at Tennessee None 	11/5 9/24 11/5
LONGE	Opponents: Seahawks: Opponents: ST Seahawks: Opponents: DOWNS Seahawks: Opponents:	45 T. Lockett vs. Washington 51 A. Jackson at Tennessee 21 T. Lockett vs. Washington 22 A. Jackson at Tennessee None None KICKOFF RETURNS	11/5 9/24 11/5 9/24
LONGE	Opponents: Seahawks: Opponents: ST Seahawks: Opponents: DOWNS Seahawks: Opponents: NS Seahawks:	45 T. Lockett vs. Washington 51 A. Jackson at Tennessee 21 T. Lockett vs. Washington 22 A. Jackson at Tennessee None None KICKOFF RETURNS 3 T. Lockett at Green Bay	11/5 9/24 11/5 9/24 9/24
LONGE	Opponents: Seahawks: Opponents: ST Seahawks: Opponents: DOWNS Seahawks: Opponents:	45 T. Lockett vs. Washington 51 A. Jackson at Tennessee 21 T. Lockett vs. Washington 22 A. Jackson at Tennessee None None KICKOFF RETURNS	11/5 9/24 11/5 9/24
LONGE	Opponents: Seahawks: Opponents: ST Seahawks: Opponents: DOWNS Seahawks: Opponents: NS Seahawks:	45 T. Lockett vs. Washington 51 A. Jackson at Tennessee 21 T. Lockett vs. Washington 22 A. Jackson at Tennessee None None KICKOFF RETURNS 3 T. Lockett at Green Bay	11/5 9/24 11/5 9/24 9/24
LONGE	Opponents: Seahawks: Opponents: ST Seahawks: Opponents: DOWNS Seahawks: Opponents: NS Seahawks: Opponents:	45 T. Lockett vs. Washington 51 A. Jackson at Tennessee 21 T. Lockett vs. Washington 22 A. Jackson at Tennessee None None KICKOFF RETURNS 3 T. Lockett at Green Bay 5 Q. Bray vs. Indianapolis	11/5 9/24 11/5 9/24 9/24
LONGE	Opponents: Seahawks: Opponents: ST Seahawks: Opponents: DOWNS Seahawks: Opponents: NS Seahawks: Opponents: Seahawks: Opponents: Seahawks:	45 T. Lockett vs. Washington 51 A. Jackson at Tennessee 21 T. Lockett vs. Washington 22 A. Jackson at Tennessee None None KICKOFF RETURNS 3 T. Lockett at Green Bay 5 Q. Bray vs. Indianapolis 91 T. Lockett at Green Bay 83 Q. Bray vs. Indianapolis	11/5 9/24 11/5 9/24 9/24 9/10 10/1 9/10 10/1
LONGE TOUCH RETURI YARDS	Opponents: Seahawks: Opponents: ST Seahawks: Opponents: DOWNS Seahawks: Opponents: NS Seahawks: Opponents: Seahawks: Opponents: St Seahawks:	 45 T. Lockett vs. Washington 51 A. Jackson at Tennessee 21 T. Lockett vs. Washington 22 A. Jackson at Tennessee None None KICKOFF RETURNS 3 T. Lockett at Green Bay 5 Q. Bray vs. Indianapolis 91 T. Lockett at Green Bay 83 Q. Bray vs. Indianapolis 43 T. Lockett at Green Bay 	11/5 9/24 11/5 9/24 9/24 9/10 10/1 9/10 10/1 9/10
LONGE TOUCH RETURI YARDS LONGE	Opponents: Seahawks: Opponents: ST Seahawks: Opponents: DOWNS Seahawks: Opponents: Seahawks: Opponents: Seahawks: Opponents: ST Seahawks: Opponents:	45 T. Lockett vs. Washington 51 A. Jackson at Tennessee 21 T. Lockett vs. Washington 22 A. Jackson at Tennessee None None KICKOFF RETURNS 3 T. Lockett at Green Bay 5 Q. Bray vs. Indianapolis 91 T. Lockett at Green Bay 83 Q. Bray vs. Indianapolis	11/5 9/24 11/5 9/24 9/24 9/10 10/1 9/10 10/1
LONGE TOUCH RETURI YARDS LONGE	Opponents: Seahawks: Opponents: ST Seahawks: Opponents: DOWNS Seahawks: Opponents: NS Seahawks: Opponents: Seahawks: Opponents: St Seahawks:	 45 T. Lockett vs. Washington 51 A. Jackson at Tennessee 21 T. Lockett vs. Washington 22 A. Jackson at Tennessee None None None XICKOFF RETURNS 3 T. Lockett at Green Bay 5 Q. Bray vs. Indianapolis 91 T. Lockett at Green Bay 83 Q. Bray vs. Indianapolis 43 T. Lockett at Green Bay 34 V. Bolden vs. San Francisco 	11/5 9/24 11/5 9/24 9/24 9/10 10/1 9/10 10/1 9/10
LONGE TOUCH RETURI YARDS LONGE	Opponents: Seahawks: Opponents: ST Seahawks: Opponents: DOWNS Seahawks: Opponents: Seahawks: Opponents: Seahawks: Opponents: ST Seahawks: Opponents: ST Seahawks: Opponents: ST	 45 T. Lockett vs. Washington 51 A. Jackson at Tennessee 21 T. Lockett vs. Washington 22 A. Jackson at Tennessee None None KICKOFF RETURNS 3 T. Lockett at Green Bay 5 Q. Bray vs. Indianapolis 91 T. Lockett at Green Bay 83 Q. Bray vs. Indianapolis 43 T. Lockett at Green Bay 	11/5 9/24 11/5 9/24 9/24 9/10 10/1 9/10 10/1 9/10

Top Performances

100 Yards Rus	hing							100 Yards Rusl
Player	Game	Date	Att.	Yds	Avg.	LG	TD	Player DeMarco Murray Carlos Hyde
300 Yards Pass	sing							300 Yards Pass
Player	Game	Date	Att.	Comp.	Yds.	TD	Int	Player
Russell Wilson	vs. Hou	10/29	41	26	452	4	1	Deshaun Watson
Russell Wilson	at Ten	9/24	49	29	373	4	0	Aaron Rodgers
Russell Wilson	at NYG	10/22	39	27	334	3	0	
100 Yards Rec	eiving							100 Yards Reco
Player	Game	Date		No.	Yds.	LG	TD	Player
Tyler Lockett	vs. Hou	10/29		6	121	54	0	Deandre Hopkins
Doug Baldwin	vs. Was	11/5		7	108	30t	1	Will Fuller
Paul Richardson	vs. Hou	10/29		6	105	48	2	
Doug Baldwin	at Ten	9/24		10	105	36	1	

Opponents:100 Yards RushingPlayerGameDateAtt.YdsDeMarco Murrayat Ten9/2414115Carlos Hydevs. SF9/1715124

Avg.

8.2

8.3

LG

75t

61

TD

1

0

300 Yards Passing										
Player	Game	Date	Att.	Comp.	Yds.	TD	Int			
Deshaun Watson	vs. Hou	10/29	30	19	402	4	3			
Aaron Rodgers	at GB	9/10	42	28	311	1	1			

100 Yards Receiving Player Game Date No. Yds. LG TD Deandre Hopkins 8 224 vs. Hou 10/29 72t 1 Will Fuller 5 vs. Hou 10/29 125 59t 2

Multi-Sack Games									
Player	Game	Date	No.						
Dwight Freeney	vs. Was	11/5	2.0						
Frank Clark	vs. Hou	10/29	2.0						
Michael Bennett	vs. Hou	10/29	1.5						
Michael Bennett	at GB	9/10	1.5						
Marcus Smith	vs. Ind	10/1	1.5						

Multi-Sack Games								
Player	Game	Date	No.					
Mike Daniels	at GB	9/10	1.5					
Nick Perry	at GB	9/10	1.5					

Offensive Starters

Date	Game	WR	LT	LG	с	RG	RT	TE	WR	QB	RB	FB	к
9/10	at Green Bay	Baldwin	Odhiambo	Joeckel	Britt	Glowinski	Ifedi	Graham	Richardson	Wilson	Carson	Madden	Walsh
9/17	San Francisco	Baldwin	Odhiambo	Joeckel	Britt	Glowinski	Ifedi	Lockett (WR)	Richardson	Wilson	Rawls	Madden	Walsh
9/24	at Tennessee	Baldwin	Odhiambo	Joeckel	Britt	Aboushi	Ifedi	Graham	Richardson	Wilson	Carson	Lockett (WR)	Walsh
10/1	Indianapolis	Baldwin	Odhiambo	Joeckel	Britt	Aboushi	Ifedi	Graham	Richardson	Wilson	Carson	Lockett (WR)	Walsh
10/8	at L.A. Rams	Baldwin	Odhiambo	Joeckel	Britt	Aboushi	Ifedi	Graham	Richardson	Wilson	Lacy	Lockett (WR)	Walsh
10/22	at N.Y. Giants	Baldwin	Odhiambo	Pocic	Britt	Aboushi	Ifedi	Graham	Richardson	Wilson	Rawls	Willson (TE)	Walsh
10/29	Houston	Baldwin	Odhiambo	Pocic	Britt	Aboushi	Ifedi	Graham	Richardson	Wilson	Lacy	Madden	Walsh
11/5	Washington	Baldwin	Brown	Pocic	Britt	Aboushi	Ifedi	Graham	Willson (TE)	Wilson	Lacy	Vannett (TE)	Walsh
11/9	at Arizona												

- 11/20 Atlanta
- 11/26 at San Francisco
- 12/3 Philadelphia
- 12/10 at Jacksonville
- 12/17 L.A. Rams
- 12/24 at Dallas
- 12/31 Arizona

Defensive Starters

Date	Game	LDE	LDT	RDT	RDE	OLB	MLB	OLB	LCB	RCB	SS	FS	Ρ
9/10	at Green Bay	Bennett	Reed	Richardson	Avril	Garvin	Wagner	Wright	Sherman	Lane	Chancellor	Thomas	Ryan
9/17	San Francisco	Bennett	Reed	Richardson	Avril	Wilhoite	Wagner	Wright	Sherman	Lane	Chancellor	Thomas	Ryan
9/24	at Tennessee	Bennett	Reed	Richardson	Avril	Wilhoite	Wagner	Wright	Sherman	Lane	Chancellor	Thomas	Ryan
10/1	Indianapolis	Bennett	Reed	Richardson	Avril	Wilhoite	Wagner	Wright	Sherman	Lane	Chancellor	Thomas	Ryan
10/8	at L.A. Rams	Bennett	Reed	RIchardson	Clark	Coleman (CB)	Wagner	Wright	Sherman	Griffin	Chancellor	Thomas	Ryan
10/22	at N.Y. Giants	Bennett	Reed	Richardson	Clark	Wilhoite	Wagner	Wright	Sherman	Griffin	Chancellor	Thomas	Ryan
10/29	Houston	Bennett	Reed	Richardson	Clark	Coleman (CB)	Wagner	Wright	Sherman	Griffin	Chancellor	Thomas	Ryan
11/5	Washington	Bennett	Reed	Jones	Clark	Wilhoite	Wagner	Wright	Sherman	Griffin	Chancellor	McDougald	Ryan

- 11/9 at Arizona 11/20 Atlanta
- 11/26 at San Francisco
- 12/3 Philadelphia
- 12/10 at Jacksonville
- 12/17 L.A. Rams
- 12/24 at Dallas
- 12/31 Arizona

Miscellaneous Statistics

DRIVE ENGINEERING

	I	Drives				Driv	es Ended B	Зу				POINTS	POINTS		DRIVE
QB	S	tarted	TD	FG	FGA	Punt	Down	Trn	Saf	Gm	Hlf	Yld	Drive		Eff
R. Wilson		97	19	12	16	44	2	9	1	4	2	166	1.7		0.320
A. Davis		1	0	0	0	0	0	0	0	1	0	0	0.0		0.000
SEATTLE		98	19	12	16	44	2	9	1	5	2	166	1.7		0.316
OPPONENTS		98	16	12	14	47	3	13	1	3	1	147	1.5		0.286
YARDS GAINEL	D BY DO	wn													
		1st Dowr	n ,		2nd Down			3rd Down		1	4th Down	1		Season	
TEAM	Att	Yds	Avg	Att	Yds	Avg	Att	Yds	Avg	Att	Yds	Avg	Att	Yds	Av
SEATTLE	240	1272	5.3	176	1124	6.4	116	583	5.0	5	50	10.0	537	3029	5.6
OPPONENTS	223	1016	4.6	171	1031	6.0	106	531	5.0	3	2	0.7	503	2580	5.1
FIRST DOWN T	ENDEN	CIES													
		Rushing			Passing			Overall				Time	es Gained.		
TEAM	Plays	Yds	Avg	Plays	Yds	Avg	Plays	Yds	Avg		1	0+ 5+	· 0	Neg	5
SEATTLE	115	359	3.1	125	913	7.3	240	1272	5.3		1	15 11		-	
OPPONENTS	115	418	3.6	108	598	5.5	223	1016	4.6			99 95			
THIRD DOWN	EFFICIE	NCY													
						3rc	l Down Sit	uation							
TEAM		1	2	3	4	5	6	7	8	9	10+	тот	AL	P	ст
SEATTLE		7/11	9 / 12	7 / 12	9 / 10	1/2	3/9	3 / 14	5/7	1/4	4 / 33	49 /	116	42	.2%
OPPONENTS		3/7	6/9	2 / 5	7 / 12	3/6	3/9	0/6	3/9	0/4	10 / 40	37 /	106	34	.9%
INSIDE THE 20															
		NO		TD	FG	FGA		Int	Fmb	Down		Game	Half	Ро	oints
SEATTLE		24		12	7	9		1	0	2		0	0	1	.02
OPPONENTS		20		8	9	10		1	1	0		0	0	8	82
GOAL-TO-GO															
		NO		TD	FG	FGA		Int	Fmb	Down		Game	Half	Ро	oints
SEATTLE		13		8	4	4		0	0	1		0	0	(68
OPPONENTS		7		7	0	0		0	0	0		0	0	2	48
TAKEAWAYS /	GIVEA	NAYS													
	NO	Resultir	ng in	TD	FG	FGA	Saf	Int	Fmb	Punt	Down	Gm	Half	Ро	oints
TAKEAWAYS	14			4	4	4	0	1	0	4	0	1	0	4	40
	NO	Resultir	ng in	TD	FG	FGA	Saf	Int	Fmb	Punt	Down	Gm	Half	Ро	oints
GIVEAWAYS	9			3	1	1	0	0	0	3	0	0	0	3	34
KICKOFF ANAL	YSIS														
	т	otal	Ret	urn	Touch	back	Sq	uib	On	side	Out-of-B	Bounds	FC	Avg O	pp Sta
B. Walsh	:	39	1	8	2	0	(כ		1	1		0	2	3.8
J. Ryan		1	1	L	C)	(C		0	0		0	3	6.0
TOTAL		40	1	9	2	0	(C		1	1		0	2	4.1

		Take	aways	Give	aways	
Date	Opponent	Fumbles	Interceptions	Fumbles	Interceptions	+/-
9/10	at Green Bay	0	1	1	0	0
9/17	San Francisco	0	1	0	0	1
9/24	at Tennessee	0	0	0	0	0
10/1	Indianapolis	1	1	0	2	0
10/8	at L.A. Rams	3	2	0	2	3
10/22	at N.Y. Giants	1	0	1	0	0
10/29	Houston	0	3	0	1	2
11/5	Washington	1	0	0	2	- 1
11/9	at Arizona					
11/20	Atlanta					
11/26	at San Francisco					
12/3	Philadelphia					
12/10	at Jacksonville					
12/17	L.A. Rams					
12/24	at Dallas					
12/31	Arizona					
	Totals	6	8	2	7	5

Takeaways/Giveaways

Longest Plays

Passes 20+ Yards (Top 5 in bold)		TOP 5	Runs 10+ Yards (Top 5 in bold)	
9/10 at Green Bay		Passes	9/10 at Green Bay	
Russell Wilson to Doug Baldwin	34	66	Chris Carson	30
Russell Wilson to Paul Richardson	28	54	Russell Wilson	29
		53	Russell Wilson	11
9/17 vs. San Francisco		48		
Russell Wilson to Tyler Lockett	22	46	9/17 vs. San Francisco	
0/24 at Tappage			Chris Carson	16
9/24 at Tennessee Russell Wilson to C.J. Prosise	16		Chris Carson	14 12
Russell Wilson to Doug Baldwin	46 36	Runs	Chris Carson Russell Wilson	12
Russell Wilson to Luke Willson	27t	30	Russell Wilson	11
Russell Wilson to Jimmy Graham	270	30	9/24 at Tennessee	
Russell Wilson to Paul Richardson	20	29	Russell Wilson	11
	22	23		11
10/1 vs. Indianapolis		22	10/1 vs. Indianapolis	
Russell Wilson to Tyler Lockett	41	21	J.D. McKissic	30t
Russell Wilson to Paul Richardson	37		Russell Wilson	23t
Russell Wilson to Jimmy Graham	33		Tyler Lockett	22
Russell Wilson to Doug Baldwin	27		Eddie Lacy	19
Russell Wilson to J.D. McKissic	27t			
Russell Wilson to Paul Richardson	21		10/8 at Los Angeles Rams	
10/8 at Los Angeles Rams			10/22 at New York Giants	
Russell Wilson to J.D. McKissic	21		Eddie Lacy	12
			J.D. McKissic	10
10/22 at New York Giants				
Russell Wilson to Paul Richardson	38t		10/29 vs. Houston Texans	
Russell Wilson to Doug Baldwin	32		Russell Wilson	21
Russell Wilson to Jimmy Graham	29		Russell Wilson	11
Russell Wilson to Paul Richardson	23		11/F ve Mechinsten Dedeking	
Russell Wilson to Doug Baldwin	22t		11/5 vs. Washington Redskins Russell Wilson	10
Russell Wilson to Jimmy Graham	21			13
10/20 vc. Houston Toyons			Russell Wilson	13 11
10/29 vs. Houston Texans			Thomas Rawls	
Russell Wilson to Tre Madden	66 54		Russell Wilson	11
Russell Wilson to Tyler Lockett	54 53		Russell Wilson Russell Wilson	11 11
Russell Wilson to Tanner McEvoy Russell Wilson to Paul Richardson	55 48		Russell Wilson	11
Russell Wilson to Tyler Lockett	40 27			
Russell Wilson to Paul Richardson	27 20t			
Russen Wilson to Faul Menaruson	201			
11/5 vs. Washington Redskins				
Russell Wilson to Doug Baldwin	30t			
Russell Wilson to Paul Richardson	26			
Russell Wilson to Doug Baldwin	23			
Russell Wilson to Thomas Rawls	22			
Russell Wilson to Jimmy Graham	21			
Russell Wilson to Doug Baldwin	20			



ABOUSHI'S 2017 SEASON

at GB (9/10): Saw limited action on special teams. SF (9/17): Inactive. at Ten (9/24): Made first start of the season at RG. Indy (10/1): Started at RG and helped lead team to 477 total yards, including a season high 194 rushing yards. Hou (10/29): Helped block for Russell Wilson who set a franchise record with 452 passing yards.

AE	BOUSH	łl'S	NFL	RECORD
Year	Team	_	GP/GS	Postseason
2013	N.Y. Jets	—	0/0	
2014	N.Y. Jets	-	15/10	
2015	N.Y Jets	_	0/0	
	Houston	-	7/5	0/0
2016	Houston	_	4/3	2/0
2017	Seattle	_	7/6	
NFL 1	TOTALS	_	33/24	2/0



D.J. ALEXANDER LINEBACKER

6-2 233 Oregon State NFL 3rd, Seahawks 1st September 30, 1991 Seasons Long Beach, Calif. Hometown

ALEXANDER'S 2017 SEASON

at GB (9/10): Saw action on special teams and had one tackle. SF (9/17): Saw action on special teams. at Ten (9/24): Inactive (hamstring). Indy (10/1): Saw action on special teams. at LA Rams (10/8): Saw action on special teams. at NYG (10/22): Saw action on speical teams and deflected a punt that only netted 16 yards.

Height

Weight College

Born

ALEXANDER'S 2017 GAME-BY-GAME

Game	G/S	т	S	Α	QB	Yds.	QH	Int.	Yds.	PD	FF	FR	Yds.
Games 1-2	2/0	Spe	ecial	Tear	ns Or	nly							
at Ten	0/0	Ina	ctive	(ha	mstri	ng)							
Games 4-8	5/0	Spe	ecial	Tear	ns Or	ıly							
Totals	7/0	0	0	0	0.0	0.0	0	0	0	0	0	0	0
Special Tear	ms Tack	les:	2										

ALEXANDER'S NFL RECORD

		Tackles Sa		Sa	cks	1	Interc	eptio	ns						
Club	G/S	Tkl	So	Ast	QB	Yds	No	Yds	Avg	LG	TD	PD	FF	FR `	Yds
2015 K.C.	16/0	2	1	1	0.0	0.0	0	0	0.0	0	0	0	0	0	0
2016 K.C.	16/1	5	5	0	0.0	0.0	0	0	0.0	0	0	0	1	0	0
2017 Seattle	7/0	0	0	0	0.0	0.0	0	0	0.0	0	0	0	0	0	0
NFL TOTALS	39/1	7	6	1	0.0	0.0	0	0	0.0	0	0	0	1	0	0
					POS	TSEA	SON	N							
		т	ackl			TSEA cks		-	eptio	ns					
Club	G/S				Sa		I	Interc	eptio Avg		TD	PD	FF	FR	Ýds
Club 2015 K.C.	G/S 2/0			es	Sa	cks	I	Interc			TD 0	PD 0	FF 0	FR ` 0	Yds 0
		Tkl	So	es Ast	Sa QB	cks Yds	l No	Intero Yds	Avg	LG					

ALEXANDER'S SINGLE-GAME HIGHS

Tackles: 4 vs. Tennessee (12/18/16) Sacks: None INT: None

FF: 1 vs. Jacksonville (11/6/16) FR: None

ADDITIONAL STATS

Special Teams Tackles: 2015 (11), 2016 (12), 2017 (2); Career: (25). Postseason Special Teams Tackles: 2015 (1), 2016 (0); Career: (1).



AVRIL'S 2017 SEASON

Placed on injured reserve (neck) October 20. at GB (9/10): Collected a sack and two QB hits. Indy (10/1): Left the game with a neck injury and did not return. at LA (10/8): Inactive (neck).

AVRIL'S 2017 GAME-BY-GAME

Game	G/S	т	s	Α	QB	Yds.	QH	Int.	Yds.	PD	FF	FR	Yds.
at GB (9/10)	1/1	1	1	0	1.0	6.0	2	0	0	0	0	0	0
SF (9/17)	1/1	0	0	0	0.0	0.0	0	0	0	0	0	0	0
at Ten (9/24)	1/1	1	1	0	0.0	0.0	0	0	0	0	0	0	0
Indy (10/1)	1/1	0	0	0	0.0	0.0	0	0	0	0	0	0	0
at LA (10/8)		Ina	Inactive (neck)										
Totals	4/4	2	2	0	1.0	6.0	2	0	0	0	0	0	0

AVRIL'S NFL RECORD

			Tackles		Sa	cks		Interc	eptio	ns						
	Club	G/S	Tkl	So	Ast	QB	Yds	No	Yds	Avg	LG	TD	PD	FF	FR	Yds
2	2008 Detroit	15/4	22	17	5	5.0	30.0	0	0	0.0	0	0	0	4	1	10
2	2009 Detroit	13/11	40	26	14	5.5	37.5	0	0	0.0	0	0	3	3	0	0
2	2010 Detroit	13/13	31	22	9	8.5	61.0	0	0	0.0	0	0	5	1	1	10
2	2011 Detroit	16/16	36	29	7	11.0	92.0	1	4	4.0	4t	1	4	6	3	24
2	2012 Detroit	16/16	34	27	7	9.5	67.0	0	0	0.0	0	0	1	2	0	0
2	2013 Seattle	15/2	20	14	6	8.0	43.5	0	0	0.0	0	0	4	5	1	0
2	2014 Seattle	16/16	23	16	7	5.0	28.5	0	0	0.0	0	0	1	1	1	0
2	2015 Seattle	16/16	47	31	16	9.0	64.0	0	0	0.0	0	0	7	2	0	0
2	2016 Seattle	16/16	39	20	19	11.5	83.5	0	0	0.0	0	0	3	5	0	0
2	2017 Seattle	4/4	2	2	0	1.0	6.0	0	0	0.0	0	0	0	0	0	0
i	NFL TOTALS	140/114	294	204	90	74.0	516.0	1	4	4.0	4t	1	28	29	7	44

POSTSEASON

		Tackles Sa		cks	1	nterc	eptio	ns							
Club	G/S	Tkl	So	Ast	QB	Yds	No	Yds	Avg	LG	TD	PD	FF	FR \	íds 🛛
2011 Detroit	1/1	2	1	1	0.5	3.0	0	0	0.0	0	0	0	0	0	0
2013 Seattle	3/1	5	4	1	1.5	10.0	0	0	0.0	0	0	3	2	0	0
2014 Seattle	3/3	7	5	2	2.0	15.0	0	0	0.0	0	0	0	0	0	0
2015 Seattle	2/2	8	7	1	1.0	6.0	0	0	0.0	0	0	0	0	0	0
2016 Seattle	2/2	4	4	0	2.0	16.0	0	0	0.0	0	0	0	0	0	0
NFL TOTALS	11/9	26	21	5	7.0	50.0	0	0	0.0	0	0	3	2	0	0

AVRIL'S SINGLE-GAME HIGHS

Tackles: 8, vs. Minnesota (12/12/11) Sacks: 3.0, vs. Chicago (12/5/10) INT: 1, vs. San Diego (12/24/11) INT TD: 1, vs. San Diego (12/24/11) **FF:** 2, at Denver (10/30/11) **FR:** 1, 7 Times, Last at Carolina (10/26/14) **FR TD:** 1, at Denver (10/30/11)

ADDITIONAL STATS

Special Teams Tackles: 2008 (1), 2009 (1), 2010 (1); Career: (3).



BALDWIN'S 2017 SEASON

at GB (9/10): Led team with 63 yards and tied team high with four receptions. Had a key 34-yard reception with under 1:00 to play in the first half that helped set up the game's first score. SF (9/17): Tied for team lead with six receptions. at Ten (9/24): Set a season high with 10 receptions totaling 105 yards and a TD. Left the game in the second half with a groin injury. Indy (10/1): Battled through a groin injury during the week and started the game totaling three receptions for 35 yards. at NYG (10/22): Led team with nine receptions and 92 yards with a TD. Hou (10/29): Tied for team lead with six receptions. Wash (11/5): Led team with seven receptions and 108 yards (11th of career), including a go-ahead, 30-yard TD with 1:34 left in the game.

2017	Opponent	No	Yds	Avg	LG	TD
09/10	at Green Bay	4	63	15.8	34	0
09/17	San Francisco	6	44	7.3	18	0
09/24	at Tennessee	10	105	10.5	36	1
10/01	Indianapolis	3	35	11.7	27	0
10/08	at L.A. Rams	4	37	9.3	15	0
10/22	at N.Y. Giants	9	92	10.2	32	1
10/29	Houston	6	54	9.0	13	0
11/05	Washington	7	108	15.4	30t	1
TOTAL	S (8/8)	49	538	11.0	36	3

BALDWIN'S NFL RECORD

						F	Rushing	3				
	Club	G/S	No	Yds	Avg	LG	TD	Att	Yds	Avg	LG	TD
2011	Seattle	16/1	51	788	15.5	55t	4	1	-2	-2.0	-2	0
2012	Seattle	14/4	29	366	12.6	50	3	0	0	0.0	0	0
2013	Seattle	16/9	50	778	15.6	52	5	2	6	3.0	0	0
2014	Seattle	16/16	66	825	12.5	49	3	1	8	8.0	8	0
2015	Seattle	16/16	78	1,069	13.7	80t	14	0	0	0.0	0	0
2016	Seattle	16/15	94	1,128	12.0	59	7	3	2	0.7	4	0
2017	Seattle	8/8	49	538	11.0	36	3	1	-3	-3.0	-3	0
NFL T	OTALS	102/69	417	5,492	13.2	80t	39	8	11	1.4	8	0
				Р	OSTSE	EASO	N					
				Recei	ving				1	Rushin	g	
	Club	G/S	No	Yds	Avg	LG	TD	Att	Yds	Avg	LG	TD
2012	Seattle	2/0	3	45	15.0	33	0	0	0	0.0	0	0
2013	Seattle	3/2	13	202	15.5	51	1	0	0	0.0	0	0
2014	Seattle	3/3	10	147	14.7	35	2	1	0	0.0	0	0
2015	Seattle	2/2	13	124	9.5	22	1	0	0	0.0	0	0
2016	Seattle	2/1	16	184	11.5	42	2	2	7	3.5	6	0
NFL T	OTALS	12/8	55	702	12.8	51	6	2	6	3.0	6	0

BALDWIN'S SINGLE-GAME HIGHS

Most Receiving Yards: 171, at Arizona (9/24/16)

Most Touchdowns: 3, 2 Times, Last at Balt (12/13/15)

Most Receptions: 13, at Arizona (9/24/16) Most Receiv Longest Reception: 80t, vs. Pittsburgh (11/29/15) Most Toucho ADDITIONAL STATS

Special Teams: 2011: Blocked punt (1 vs. St. Louis 12/12/11); Kickoff returns (1 for 37 yards vs. St. Louis 12/12/11). 2012: Tackles 1. Kickoff returns (1 for 3 yards at Carolina 10/7/12). 2013: Kickoff returns (2 for 57 yards - long 37 - vs. Arizona 12/22/13). 2014: Kickoff returns (5 for 81 yards - 16.2 avg. - 24 long); Punt returns (6 for 42 yards - 7.0 avg. - 38 long); Blocked punt (1 vs. Dallas 10/12/14). Passing: 2016: 1-1 for 15 yards and a TD: Career: 1-1 for 15 yards and a TD.

Postseason Special Teams: 2014: Tackles 1. Kickoff returns (3 for 58 yards - 19.3 avg. - 28 long).

BALDWIN'S GAME-BY-GAME RECEIVING

2011 9/11 9/25 10/2 10/9 10/23 10/20 11/6	Opponent at San Francisco at Pittsburgh Arizona Atlanta at NY Giants at Cleveland Cincinnati at Dallas	No 4 1 2 5 8 0 5 3	Yds 83 4 23 84 136 0 73 31	Avg 20.8 4.0 11.5 16.8 17.0 0.0 14.6 10.3	LG 55t 4 20 30 27t 0 31 25	TD 1 0 0 1 0 0 0	2012 9/9 9/16 9/24 9/30 10/7 10/14 10/18 10/28	Opponent at Arizona Dallas GB at St. Louis at Carolina New England at San Francisco at Detroit	1 3 2 2	10 37 74 15	Avg 2.5 8.0 (should 10.0 12.3 37.0 7.5 (ankle)	10 19 50 8	TD 0 0 0 1 0
11/13 11/20	Baltimore at St. Louis	1 3	50 60	50.0 20.0	50 35	0	11/4 11/11	Minnesota N.Y. Jets	1	6 42	6.0 14.0	6 18	0 0
11/27 12/1	Washington Philadelphia	5 1	60 21	12.0 21.0	24 21	0 0	11/25 12/2	at Miami at Chicago	1 4	14 46	14.0 11.5	14 20	0 0
12/12		7	93	13.3	29t	1	12/9	Arizona	2	29	14.5	27	0
12/18 12/24	at Chicago San Francisco	1 2	13 17	13.0 8.5	13 13t	0 1	12/16 12/23	at Buffalo San Francisco	1 4	8 53	8.0 13.3	8 43	0 2
1/1	at Arizona .S (16/1)	3 51	40 788	13.3 15.5	21 55t	0	12/30	St. Louis	2 29	19 366	9.5 12.6	12 50	0
TOTAL	.5 (10/1)	51	100	15.5	551	4	1/6	-S (14/4) at Washington	29	300	12.0 19.5	50 33	0
							1/13	at Atlanta DFF TOTALS (2/0)	1 3	6 45	6.0 15.0	6 33	0
0010	Onnonat	Na	Vda	A	10	TD							
2013 9/8	Opponent at Carolina	No 7	Yds 91	Avg 13.0	LG 25	TD 0	2014 9/4	Opponent Green Bay	No 3	Yds 14	Avg 4.7	LG 6	TD 0
9/15	San Francisco	1	51	51.0	51	0	9/14	at San Diego	3	35	11.7	16	0
9/22 9/29	Jacksonville at Houston	1 3	35 39	35.0 13.0	35t 24	1 0	9/21 10/6	Denver at Washington	4	56 50	14.0 12.5	16 20	0 0
10/6	at Indianapolis	5	80	16.0	27	0	10/12	Dallas	2	32	16.0	20	0
10/13	Tennessee	4	48	12.0	28	0	10/19	at St. Louis	7	123	17.6	49	1
10/17 10/28	at Arizona at St. Louis	1	16 12	16.0 12.0	16 12	0 0	10/26 11/2	at Carolina Oakland	6 5	61 38	10.2 7.6	18 20	0 0
11/3	Tampa Bay	6	75	12.5	28	1	11/9	N.Y. Giants	4	31	7.8	14	Ő
11/10	at Atlanta	5	76	15.2	30	0	11/16	,	6	45	7.5	23	1
11/17 12/2	Minnesota New Orleans	2 4	63 77	31.5 19.3	44 52	1	11/23 11/27	Arizona at San Francisco	2 2	6 28	3.0 14.0	3 24	0 0
12/8	at San Francisco	3	36	12.0	14	0	12/7	at Philadelphia	5	97	19.4	25	1
12/15	at N.Y. Giants	6	71	11.8	25	1	12/14	San Francisco	3	53	17.7	35	0
12/22 12/29	Ariziona St. Louis	1 0	8 0	8.0 0.0	8 0	0 0	12/21 12/28	at Arizona St. Louis	7 3	113 43	16.1 14.3	49 38	0 0
	.S (16/9)	50	778	15.6	52	5		-S (16/16)	66	825	12.5	49	3
1/11	New Orleans	2	30	15.0	24	0	1/10	Carolina	3	38	12.7	16t	
1/19 2/2	San Francisco Denver	6 5	106 66	17.7 13.2	51 37	0 1	1/18 2/1	Green Bay New England	6 1	106 3	17.7 3.0	35 3t	0 1
	OFF TOTALS (3/2)	13	202	15.5	51	1		OFF TOTALS (3/3)	10	147	14.7	35	2
2015	Opponent	No	Yds	Avg	LG	TD	2016	Opponent	No	Yds	Avg	LG	TD
9/13	at St. Louis	7	35	5.0	8	0	9/11	Miami	9	92	10.2	22	1
9/20 9/27	at Green Bay	7 3	92 35	13.1 11.7	32 22	1 0	9/18 9/25	at L.A. Rams San Francisco	3 8	20 164	6.7 20.5	8 59	0 1
9/27 10/5	Chicago Detroit	3	36	12.0	22 24t	1	9/25 10/2	at N.Y. Jets	o 4	54	13.5	38	0
10/11	at Cincinnati	3	70	23.3	46	0	10/16	Atlanta	4	31	7.8	11	0
10/18 10/22	Carolina at San Francisco	3 2	23 19	7.7 9.5	14 15	0 0	10/23 10/30	at Arizona at New Orleans	6 4	69 51	11.5 12.8	27 27	0 0
11/1	at Dallas	2	35	9.5	15	0	11/7	Buffalo	4	89	12.0	50	0
11/15	Arizona	7	134	19.1	33	1	11/13	at New England	6	59	9.8	18t	
11/22	San Francisco	6	60	10.0	21	0	11/20	Philadelphia	4	104	26.0	44	0
11/29 12/6	Pittsburgh at Minnesota	6 5	145 94	24.2 18.8	80t 53t	3 2	11/27 12/4	at Tampa Bay Carolina	7 7	34 65	4.9 9.3	12 29	0 0
12/13	at Baltimore	6	82	13.7	22t	3	12/11	at Green Bay	6	46	7.7	10	0
12/20		4	45	11.3	27	2		L.A. Rams	5	35	7.0	17	1
12/27 1/3	St. Louis at Arizona	8 5	118 46	14.8 9.2	28 15	1 0	12/24 1/1	Arizona at San Francisco	13 2	171 44	13.2 22.0	42t 41	1 0
TOTAL	.S (16/16)	78	1,069	13.7	80t	14	TOTAL	_S (16/15)	94	1,128	12.0	59	7
1/10	at Minnesota	5 8	42	8.4	22	1	1/7	Detroit	11 5	104	9.5 16.0	42	1
1/17 PLAYC	at Carolina DFF TOTALS (2/2)	13	82 124	10.3 9.5	20 22	0	1/14 TOTAL	at Atlanta .S (2/1)	5 16	80 184	16.0 11.5	31t 42	1 2
	- (/	-		-				• •	-		-		



BASS' 2017 SEASON

Waived on September 19. at GB (9/10): Assisted on one tackle in Seahawks debut.

BASS' 2017 GAME-BY-GAME

Game	G/S	т	s	Α	QB	Yds.	ΩН	Int.	Yds.	PD	FF	FR	Yds.
at GB (9/10)	1/0	1	0	1	0.0	0.0	0	0	0	0	0	0	0
SF (9/17)	1/0	0	0	0	0.0	0.0	0	0	0	0	0	0	0
Totals	2/0	1	0	1	0.0	0.0	0	0	0	0	0	0	0

BASS' NFL RECORD

		т	Tackles			cks		Interd	ceptio	ns					
Club	G/S	Tkl	So	Ast	QB	Yds	No	Yds	Avg	LG	TD	PD	FF	FR `	Yds
2013 Chicago	12/1	23	9	14	1.0	9.0	1	24	24.0	24t	1	2	0	0	0
2014 Chicago	8/1	9	5	4	3.0	34.0	0	0	0.0	0	0	0	1	0	0
2015 Tennessee	16/7	42	23	19	1.5	11.5	1	8	8.0	8	0	5	0	2	0
2016 Tennessee	13/0	16	8	8	0.0	0.0	0	0	0.0	0	0	0	0	0	0
2017 Seattle	2/0	1	0	1	0.0	0.0	0	0	0.0	0	0	0	0	0	0
NFL TOTALS	51/9	91	45	46	5.5	54.5	2	32	16.0	24t	1	7	1	2	0

BASS' SINGLE-GAME HIGHS

Tackles: 7. at Indianapolis (1/3/15) Sacks: 1.0. 5 Times. Last at Indianapolis (1/3/15) **INT:** 1, 2 Times, Last vs. Atlanta (10/25/15) INT TD: 1, vs. Baltimore (11/17/13)

FF: 1, vs. Tampa Bay (11/23/14) FR: 1, 2 Times, Last vs. Houston (12/27/15)

ADDITIONAL STATS

Special Teams Tackles: 2015 (8), 2016 (6); Career: (14).



ISAIAH BATTLE TACKLE

Born

6-7 290 Height Weight College Clemson NFL 3rd, Seahawks 1st February 10, 1993 Seasons Brooklyn, N.Y. Hometown

NFL TRANSACTIONS:

07/09/15:	Drafted by St. Louis Rams in the Supplemental Draft in 2015
09/05/15:	Waived by St. Louis
09/07/15:	Signed to St. Louis PS
11/17/15:	Signed by St. Louis as FA
09/03/16:	Waived by L.A. Rams
09/04/16:	Signed with L.A. Rams PS
01/03/17:	Signed reserve/future contract with
	Kansas City
02/06/17:	Activated from reserve by Kansas City
09/02/17:	Traded to Seattle

NFL CAREER HIGHLIGHTS:

• Originally entered the NFL as a fifth-round pick of the NFL's Supplemental Draft with the St. Louis Rams in 2015.

• Second-year offensive lineman enters his first season with the Seahawks in 2017. Was inactive for seven games in 2015 with the Rams and spent 12 weeks in 2016 on the Rams' practice squad.

COLLEGE: A standout at Clemson University, Battle tallied 32 knockdowns in 1,336 snaps across 27 games (15 starts). Finished Clemson career rank-

BATTLE'S 2017 SEASON

Waived November 1. at GB (9/10): Inactive. SF (9/17): Inactive. at Ten (9/24): Inactive. Indy (10/1): Inactive. at LA (10/8): Inactive. at NYG (10/22): Inactive. Hou (10/29): Inactive.

ing eighth all-time in snaps by an offensive tackle. Named preseason fourth-team All-ACC by Athlon prior to Junior season. Two-time letter recipient. PERSONAL: Attended Blue Ridge (Va.) High

School, where he collected several accolades as a senior: was a two-time first-team all-state selection, first-team All-Virginia Independent Conference selection and was named all-conference as an offensive and defensive lineman. Also competed in basketball as a prep at Fork Union Military Academy and Blue Ridge High School. Majored in parks, recreation & tourism management at Clemson. Born February 10, 1993. Native of Brooklyn N.Y.

BAT	TLE'S I	NFL R	ECORD
Year	Team —	GP/GS	Postseason
2015	St. Louis —	0/0	0/0
2016	LA Rams –	0/0	0/0
2017	Seattle -	0/0	0/0
NFL 1	TOTALS -	0/0	0/0



BENNETT'S 2017 SEASON

at GB (9/10): Led team with 1.5 sacks and had three total tackles. SF (9/17): Had three tackles, including a sack and pass defensed. at Ten (9/24): Had three solo stops, all for loss. Indy (10/1): Assisted on two tackles, including a sack. Had three QB hits. at LA (10/8): Had a sack and two QB hits. at NYG (10/22): Had two QB hits. Hou (10/29): Had a season-high six tackles, including 1.5 sacks. Wash (11/5): Had a sack and two QB hits.

BENNETT'S 2017 GAME-BY-GAME

Game	G/S	т	s	Α	QB	Yds.	QH	Int.	Yds.	PD	FF	FR	Yds.
at GB (9/10)	1/1	3	2	1	1.5	9.5	2	0	0	0	0	0	0
SF (9/17)	1/1	3	2	1	1.0	4.0	2	0	0	1	0	0	0
at Ten (9/24)	1/1	3	3	0	0.0	0.0	0	0	0	0	0	0	0
Indy (10/1)	1/1	2	0	2	0.5	7.0	3	0	0	0	0	0	0
at LA (10/8)	1/1	4	3	1	1.0	10.0	2	0	0	0	0	0	0
at NYG (10/2	2)1/1	0	0	0	0.0	0.0	2	0	0	0	0	0	0
Hou (10/29)	1/1	6	4	2	1.5	7.0	2	0	0	0	0	0	0
Wash (11/5)	1/1	2	1	1	1.0	6.0	2	0	0	0	0	0	0
Totals	8/8	23	15	8	6.5	43.5	15	0	0	1	0	0	0

BENNETT'S NFL RECORD

		٦	ackl	es	Sa	cks		Interc	eptio	ns					
Club	G/S	Tkl	So	Ast	QB	Yds	No	Yds	Avg	LG	TD	PD	FF	FR	Yds
2009 Tampa Ba	y 7/0	5	4	1	1.0	5.0	0	0	0.0	0	0	0	0	0	0
2010 Tampa Ba	y 13/2	21	14	7	1.0	2.0	0	0	0.0	0	0	0	0	0	0
2011 Tampa Ba	y 14/10	47	32	15	4.0	25.0	0	0	0.0	0	0	0	1	2	0
2012 Tampa Ba	y 16/16	41	34	7	9.0	57.0	0	0	0.0	0	0	2	3	0	0
2013 Seattle	16/3	31	17	14	8.5	59.5	0	0	0.0	0	0	0	1	1	22
2014 Seattle	16/16	39	27	12	7.0	38.0	0	0	0.0	0	0	0	1	0	0
2015 Seattle	16/16	52	33	19	10.0	61.0	0	0	0.0	0	0	0	2	0	0
2016 Seattle	11/11	34	23	11	5.0	40.0	0	0	0.0	0	0	0	0	0	0
2017 Seattle	8/8	23	15	8	6.5	43.5	0	0	0.0	0	0	1	0	0	0
NFL TOTALS	117/82	293	199	94	52.0	331.0	0	0	0.0	0	0	3	8	3	22

	POSTSEASON														
		Tae	ckle	5	Sa	cks		Interc	eptio	ns					
Club	G/S	Tkl	So	Ast	QB	Yds	No	Yds	Avg	LG	TD	PD	FF	FR	Yds
2013 Seattle	3/1	11	6	5	1.5	4.0	0	0	0.0	0	0	0	2	2	17
2014 Seattle	3/3	9	5	4	0.0	0.0	0	0	0.0	0	0	0	0	0	0
2015 Seattle	2/2	10	7	3	0.0	0.0	0	0	0.0	0	0	2	1	0	0
2016 Seattle	2/2	6	5	1	2.0	11.0	0	0	0.0	0	0	1	0	0	0
NFL TOTALS	10/8	36	23	13	3.5	15.0	0	0	0.0	0	0	3	3	2	17

BENNETT'S SINGLE-GAME HIGHS


Tackles: 6, at Cincinnati (10/11/15) Sacks: 3.5, at San Francisco (10/22/15) TDs: 1, 22 yd FR vs. New Orleans (12/2/13) FF: 1, 8 Times, Last vs. Cleveland (12/20/15) FR: 1, 3 Times, Last vs. New Orleans (12/2/13)



BRITT'S 2017 SEASON

at GB (9/10): Started at center. SF (9/17): Started at center. at Ten (9/24): Started at center. Indy (10/1): Started at C and helped lead team to 477 total yards, including a season high 194 rushing yards. Hou (10/29): Helped protect Russell Wilson allowing him to set a franchise record with 452 passing yards and the team total a season-high 479 total yards.

BRITT'S	NF	L RE	CORD
Year Team	_	GP/GS	Postseason
2014 Seattle	_	16/16	2/2
2015 Seattle	_	16/16	2/2
2016 Seattle	_	15/15	2/2
2017 Seattle	_	8/8	
NFL TOTALS	_	55/55	6/6



2014

04/26/08: Drafted by Houston (1st round, 26th)

• Ranks second on Houston's all-time games

• Has been called for holding just seven times in

• Was the second rookie in Texans history to start

• Garnered All-Pro honors in 2011 and 2012 and

Pro Bowl honors following the 2012 and 2013 sea-

Has blocked for six 1,000-yard rushers and was

PROBOWI

2013

2011 (2nd Team) 2012 (1st Team)

08/06/12: Re-signed with Houston

all 16 games on the offensive line.

played and games started lists with 133.

NFL CAREER HIGHLIGHTS:

NFL TRANSACTIONS:

2012

ALL PRO:

133 games

sons

DUANE BROWN

Height Weight College Seasons Born Hometown 6-4 305 Virginia Tech NFL 10th, Seahawks 1st August 30, 1985 Richmond, Va.

a part of a top-10 offense in four of his first five years in the League.

COLLEGE: Played four seasons (2004-07) at Virginia Tech after redshirting the 2003 campaign. Registered 71 knockdown blocks in his three seasons as an offensive tackle and earned second-team All-Atlantic Coast Conference recognition for two-straight seasons. Was a two-time state Offensive Lineman/End of the Year pick by the Richmond Touchdown Club. Recorded six tackles and blocked three kicks on special teams as a senior and also caught three passes for 64 yards (21.3 average) and one touchdown, adding three yards on a rushing attempt. Won an ACC Championship in 2007.

PERSONAL: Attended Hermitage High School in Richmond, Va., where he lettered twice as a tight end and defensive end. Played in the Panthers' first three games his senior year before suffering a broken leg, but returned for the Central Region semifinal game, catching seven passes for just under 100 yards in his limited playing time, and also recorded 15 tackles along with a pair of sacks to earn second-team All-District honors. Lettered in basketball and track.

BROWN'S 2017 SEASON

Traded to Seattle by Houston on November 1. at SEA (10/29): After missing the Texans first six games, reported to the team and started versus Seattle at LT. Wash (11/5): Started first-career game for Seattle.

BROWN'S NFL RECORD

Year	Team	_	GP/GS	Postseason	Year Tean	n —	GP/GS	Postseason
2008	Houston	_	16/16		2014 Hous	ston —	16/16	
2009	Houston	_	16/16		2015 Hous	ston —	14/14	
2010	Houston	_	12/12		2016 Hous	ston —	12/12	2/2
2011	Houston	_	16/16	2/2	2017 Hous	ston —	1/1	
2012	Houston	_	16/16	2/2	Seat	tle —	1/1	
2013	Houston	-	14/14		NFL TOTA	ls –	134/134	6/6



CARSON'S 2017 SEASON

Placed on injured reserve (ankle) October 2. at GB (9/10): Started first-career game and rushed six times for 39 yards and caught one 10-yard pass. SF (9/17): Led team in rushing with 20 carries for 93 yards, including five carries for 41 yards on the Seahawks final drive which allowed the team to run out the final 4:47. Totaled 100 yards from scrimmage with a 7-yard reception. at Ten (9/24): Started at RB and had first-career TD on a 10-yard reception. Indy (10/1): Rushed 12 times for 42 yards and had three receptions for 24 yards before leaving late in the game with a leg injury.

			F	Rushing					Receivi	ng		
2017	Opponent	Att	Yds	Avg	LG	TD	Rec	Yds	Avg	ĽG	TD	Total
09/10	at Green Bay	6	39	6.5	30	0	1	10	10.0	10	0	49
09/17	San Francisco	20	93	4.7	16	0	1	7	7.0	7	0	100
09/24	at Tennessee	11	34	3.1	7	0	2	18	9.0	10t	1	52
10/01	Indianapolis	12	42	3.5	11	0	3	24	8.0	9	0	66
10/08	at L.A. Rams	li li	njured	Reserv	e (ankl	e)						
TOTAL	S (4/3)	49	208	4.2	30	0	7	59	8.4	10t	1	267



CHANCELLOR'S 2017 SEASON

at GB (9/10): Notched four tackles (3 solo). at Ten (9/24): Finished third on team with seven tackles (all solo). Indy (10/1): Part of a defense that limited the Colts to 32 total yards in the second half, including zero passing. at LA (10/8): Part of a defense that limited the NFL's top scoring offense (35.5) to just 10 points, including zero over the final 40 minutes.

CHANCELLOR'S 2017 GAME-BY-GAME

Game	G/S	т	s	Α	QB	Yds.	QH	Int.	Yds.	PD	FF	FR	Yds.
at GB (9/10)	1/1	4	3	1	0.0	0.0	0	0	0	0	0	0	0
SF (9/17)	1/1	4	0	4	0.0	0.0	0	0	0	0	0	0	0
at Ten (9/24)	1/1	7	7	0	0.0	0.0	0	0	0	0	0	0	0
Indy (10/1)	1/1	5	4	1	0.0	0.0	0	0	0	0	0	0	0
at LA (10/8)	1/1	4	3	1	0.0	0.0	0	0	0	1	0	0	0
at NYG (10/2	2)1/1	6	3	3	0.0	0.0	0	0	0	0	0	0	0
Hou (10/29)	1/1	4	3	1	0.0	0.0	0	0	0	0	0	0	0
Wash (11/5)	1/1	4	1	3	0.0	0.0	0	0	0	0	0	0	0
Totals	8/8	38	24	14	0.0	0.0	0	0	0	1	0	0	0
Additional St	ater Sno	oial To	ame	Tool	doe: 1								

Additional Stats: Special Teams Tackles: 1.

CHANCELLOR'S NFL RECORD

Tackles Sacks Interceptions															
Club	G/S			Ast		Yds			Avg		TD	PD	FF	FR	Yds
2010 Seattle	16/0	12	10	2	1.0	3.0	0	0	0.0	0	0	1	0	0	0
2011 Seattle	15/15	94	73	21	1.0	10.0	4	27	6.7	9	0	13	1	1	0
2012 Seattle	16/16	94	71	23	0.0	0.0	0	0	0.0	0	0	5	1	1	0
2013 Seattle	16/16	93	61	32	0.0	0.0	3	78	26.0	32	0	6	1	0	0
2014 Seattle	14/14	76	58	18	0.0	0.0	1	52	52.0	52	0	6	1	0	0
2015 Seattle	11/11	74	44	30	0.0	0.0	2	6	3.0	6	0	4	1	0	0
2016 Seattle	12/12	80	46	34	0.0	0.0	2	5	2.5	5	0	8	1	0	0
2017 Seattle	8/8	38	24	14	0.0	0.0	0	0	0.0	0	0	1	0	0	0
NFL TOTALS	108/92	561	387	174	2.0	13.0	12	168	14.0	52	0	44	6	2	0
		sor	N												
		Тас	kles		Sa	cks		Inter	ceptio	ons					
Club	G/S	Tkl	So	Ast	QB	Yds	No	Yds	Avg	LG	TD	PD	FF	FR 1	/ds
2010 Seattle	2/0	0	0	0	0.0	0.0	0	0	0.0	0	0	0	0	0	0
2012 Seattle	2/2	9	4	5	0.0	0.0	0	0	0.0	0	0	0	0	0	0
2013 Seattle	3/3	34	14	20	0.0	0.0	2	2	1.0	2	0	6	0	0	0
2014 Seattle	3/3	25	19	6	0.0	0.0	1	90	90.0	90t	1	1	0	0	0
2015 Seattle	2/1	8	4	4	0.0	0.0	0	0	0.0	0	0	1	1	0	0
2016 Seattle	2/2	15	12	3	0.0	0.0	0	0	0	0	0	0	0	0	0

CHANCELLOR'S SINGLE-GAME HIGHS

14/11 91 53 38 0.0 0.0 3 92 30.7 90t 1 8 1 0 0

Tackles: 19* vs. Arizona (11/15/15) FF: 1, 6 Times, Last at New England (11/13/16) Sacks: 1, 2 Times, Last at Cleveland (10/23/11) FR: 1, 2 Times, Last vs. San Francisco (12/23/12) Interceptions: 1, 12 Times, Last at Tampa Bay (11/27/16)

ADDITIONAL STATS

Special Teams Tackles: 2010 (11, FF), 2011 (3, FF), 2012 (6, FR) 2013 (6), 2014 (2), 2015 (2), 2016 (5), 2017 (1); Career: 36, 2 FF, 1 FR.

Postseason: 2010 (1), 2012 (1), 2014 (1), 2015 (1), 2016 (1); Career: (5).

* Club Record

NFL TOTALS



CLARK'S 2017 SEASON

at GB (9/10): Assisted on one of Seattle's four sacks. SF (9/17): Had two solo stops, including a sack that was marked just short of being called a safety. Had four tackles (2 solo) and a QB hit. at LA (10/8): Started in place of Cliff Avril (neck) and had three solo stops, including a sack and FF with 2:57 to play in the game that led to a Seahawks FG and a 16-10 lead. Also had a pass defensed. at NYG (10/22): Assisted on one tackles, had two QB hits and had a FR at the Giants' 38-yard line that led to a Seahawks TD pass the very next play. Hou (10/29): Had a season-high five tackles and tied a career high with 2.0 sacks.

CLARK'S 2017 GAME-BY-GAME

Game	G/S	т	s	Α	QB	Yds.	QH	Int.	Yds.	PD	FF	FR	Yds.
at GB (9/10)	1/0	1	0	1	0.5	3.5	1	0	0	0	0	0	0
SF (9/17)	1/0	2	2	0	1.0	6.0	1	0	0	0	0	0	0
at Ten (9/24)	1/0	1	0	1	0.0	0.0	0	0	0	0	0	0	0
Indy (10/1)	1/0	4	2	2	0.0	0.0	1	0	0	0	0	0	0
at LA (10/8)	1/1	3	3	0	1.0	3.0	2	0	0	1	1	0	0
at NYG (10/22	2)1/1	1	0	1	0.0	0.0	2	0	0	0	0	1	0
Hou (10/29)	1/1	5	4	1	2.0	19.0	2	0	0	0	0	0	0
Wash (11/5)	1/1	2	0	2	0.0	0.0	1	0	0	0	0	0	0
Totals	8/4	19	11	8	4.5	31.5	10	0	0	1	1	2	0

CLARK'S NFL RECORD

		Tac	kles	5	Sac	ks	I	nterc	eptio	ns					
Club	G/S	Tkl	So	Ast	QB	Yds	No	Yds	Åvg	LG	TD	PD	FF	FR	Yds
2015 Seattle	15/0	16	15	1	3.0	16.0	0	0	0.0	0	0	2	1	0	0
2016 Seattle	15/5	47	25	22	10.0	68.5	0	0	0.0	0	0	1	2	1	27
2017 Seattle	8/4	19	11	8	4.5	31.5	0	0	0.0	0	0	1	1	1	0
NFL TOTALS	38/9	81	50	31	17.5	115.0	0	0	0.0	0	0	4	4	2	27
DOSTSEASON															
POSTSEASON															
		Tac	kles		Sac	ks		Inter	cepti	ons					
Club	G/S	Tkl	So	Ast	QB	Yds	No	Yds	Avg	LG	TC	PD	FF	FR \	/ds
2015 Seattle	2/0	3	2	1	1.0	10.0	0	0	0.0	C) () 1	0	0	0
2016 Seattle	2/0	1	1	0	1.0	6.0	0	0	0.0	C) (0 0	1	0	0
NFL TOTALS	4/0	4	3	1	2.0	16.0	0	0	0.0	C) () 1	1	0	0

CLARK'S SINGLE-GAME HIGHS

Tackles: 6, at New Orleans (10/30/16) Sacks: 2, 3 Times, Last vs. Houston (10/29/17) Interceptions: None FF: 1, 4 Times, Last at L.A. Rams (10/8/17) FR: 1, 2 Times, Last at N.Y. Giants (10/22/17)



· Played in 20 games with 3 starts for the Patriots from 2015-16. Tallied 29 tackles (25 solo), 8 pass-

· Played in two postseason games in the 2015

season, logging 7 tackles (7 solo) and 2 passes

COLLEGE: Started 38-of-50 games he appeared

in at Tennessee and compiled five interceptions in

his collegiate career. As a senior in 2014, tied for

fourth in the SEC with four interceptions. Became

the first true freshman DB to start for the Vols

es defensed and 1 fumble recovery.

defensed.

since Eric Berry.

NFL TRANSACTIONS:

05/08/15: Signed with Minnesota as undrafted rookie free agent 08/31/15: Waived by Minnesota 09/04/15: Signed with New England as FA 09/05/15: Waived by New England 09/07/15: Signed to Seattle PS 09/09/15: Released from Seattle PS 09/09/15: Signed with New England as FA 04/12/16: Re-signed with New England 03/16/17: Re-signed with New England 09/01/17: Traded to Seattle

NFL CAREER HIGHLIGHTS:

PERSONAL: Participated in track and field in addition to football in high school. Born March · Originally signed with Minnesota as an undrafted free agent in 2015. 27. 1993.

COLEMAN'S 2017 SEASON

at GB (9/10): Saw action as an extra defensive back and on special teams. Had two solo stops and a pass defensed. SF (9/17): Saw action on special teams and had one stop. at Ten (9/24): Saw limited action at CB and on special teams. Indy (10/1): Forced into action at CB early in the game when Jeremy Lane exited the game (groin). Intercepted and scored first-career TD on a 28-yard return to give Seattle a 10-2 lead early in the second guarter. Hou (10/29): Assisted on first-career sack. Wash (11/5): Had a career-high six tackles to go with a pass defensed and a special teams tackle.

COLEMAN'S 2017 GAME-BY-GAME

Game	G/S	т	S	Α	QB	Yds.	QH	Int.	Yds.	PD	FF	FR	Yds.
at GB (9/10)	1/0	2	2	0	0.0	0.0	0	0	0	1	0	0	0
SF (9/17)	1/0	Spe	ecial	Tear	ms Or	ily							
at Ten (9/24)	1/0	0	0	0	0.0	0.0	0	0	0	0	0	0	0
Indy (10/1)	1/0	1	1	0	0.0	0.0	0	1	28t	1	0	0	0
at LA (10/8)	1/1	2	2	0	0.0	0.0	0	0	0	0	0	0	0
at NYG (10/2	2)1/0	4	4	0	0.0	0.0	0	0	0	1	0	0	0
Hou (10/29)	1/1	1	0	1	0.5	3.0	1	0	0	0	0	0	0
Wash (11/5)	1/0	6	3	3	0.0	0.0	0	0	0	1	0	0	0
Totals	8/2	16	12	4	0.5	3.0	1	1	28t	4	0	0	0
Additional	Stats: S	Specia	al Tea	ms	Tackle	s: 5. To	uchdov	wns: 1,	28-yard	d INT r	eturn.		

COLEMAN'S NFL RECORD

		Та	ackle	s	Sa	cks		Inter	eptio	ns					
Club	G/S	Tkl	So	Ast	QB	Yds	No	Yds	Avg	LG	TD	PD	FF	FR	Yds
2015 New England	10/2	21	17	4	0.0	0.0	0	0	0.0	0	0	5	0	1	0
2016 New England	10/1	8	8	0	0.0	0.0	0	0	0.0	0	0	3	0	0	0
2017 Seattle	8/2	16	12	4	0.5	3.0	1	28	28.0	28t	1	4	0	0	0
NFL TOTALS	28/5	45	37	8	0.5	3.0	1	28	28.0	28t	1	12	0	1	0
				F	POS	TSEA	SO	N							
		Та	ackle	s	Sa	cks		Inter	eptio	ns					
Club	G/S	Tkl	So	Ast	QB	Yds	No	Yds	Ávg	LG	TD	PD	FF	FR	Yds
2015 New England	2/0	7	7	0	0.0	0.0	0	0	0.0	0	0	2	0	0	0
NFL TOTALS	2/0	7	7	0	0.0	0.0	0	0	0.0	0	0	2	0	0	0

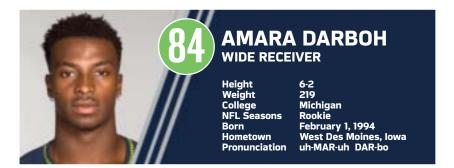
COLEMAN'S SINGLE-GAME HIGHS

Tackles: 6, vs. Washington (11/5/17) Sacks: 0.5, vs. Houston (10/29/17) INT: 1, vs. Indianapolis (10/1/17)

FF: None FR: 1, at N.Y. Giants (11/15/15) TDs: 1, vs. Indianapolis (10/1/17) INT

ADDITIONAL STATS

Special Teams Tackles: 2017 (5); Career: 4.



DARBOH'S 2017 SEASON

at GB (9/10): Saw action at WR and had one target. SF (9/17): Recorded first-career reception.

2017	Opponent	No	Yds	Avg	LG	TD
09/10	at Green Bay	0	0	0.0	0	0
09/17	San Francisco	1	16	16.0	16	0
09/24	at Tennessee	0	0	0.0	0	0
10/01	Indianapolis	2	10	5.0	5	0
10/08	at L.A. Rams	0	0	0.0	0	0
10/22	at N.Y. Giants	2	29	14.5	16	0
10/29	Houston	0	0	0.0	0	0
11/5	Washington	0	0	0.0	0	0
TOTAL	-S (8/0)	5	55	11.0	16	0



DAVIS' 2017 SEASON

at GB (9/10): Did not play. SF (9/17): Did not play. at Ten (9/24): Did not play. Indy (10/1): Did not play. at LA (10/8): Did not play. at NYG (10/22): Saw action in first game of season on the game's final play, a kneel down. Hou (10/29): Did not play. Wash (11/5): Did not play.

2017					PASSIN	IG					
Date	Opponent	P/S	Att	Com	Yds	Pct	TD	Int	LG	Sacked	W/L Rating
Games ⁻	1-5	0/0	C	Did Not I	Play						
10/22	at N.Y. Giants	1/0	0	0	0	0.0	0	0	0	0/0	0.0
Games	7-8	0/0	C	Did Not I	Play						
TOTALS	;	(1/0)	0	0	0	0.0	0	0	0	0/0	0.0
W/L reco	ord reflects game	es started	only								

2017	F	RUSHING									
Date	Opponent	P/S	Att	Yds	Avg	LG	TD				
Games	1-5	0/0	D	id Not	t Play						
10/22	at N.Y. Giants	1/0	1	-1	-1.0	-1	0				
Games	7-8	0/0	D	id Not	t Play						
TOTALS	3	1/0	1	-1	-1.0	-1	0				

A. DAVIS' NFL RECORD

	PASSING												
Year	Club	G/S	Att	Comp	Yds	Pct	TD	Int	LG	Sacked	Rate		
2012	St. Louis	0/0	0	0	0	0.0	0	0	0	0/0	0.0		
2013	St. Louis	0/0	0	0	0	0.0	0	0	0	0/0	0.0		
2014	St. Louis	10/8	284	180	2,001	63.4	12	9	59t	29/179	85.1		
2015	Cleveland	3/2	94	56	547	59.6	1	3	42t	11/96	66.2		
2016	Denver	0/0	0	0	0	0.0	0	0	0	0/0	0.0		
2017	Seattle	1/0	0	0	0	0.0	0	0	0	0/0	0.0		
NFL T	OTALS	14/10	378	236	2,548	62.4	13	12	59t	40/275	80.4		
				RU	ISHING								
Year	Club	G/S	Att	Yds	Avg	LG	TD						
2012	St. Louis	0/0	0	0	0.0	0	0						
2013	St. Louis	0/0	0	0	0.0	0	0						
2014	St. Louis	10/8	16	36	2.3	12	0						
2015	Cleveland	3/2	7	33	4.7	17	0						
	olovolaria	0, 2	•	00									
2016	Denver	0/0	0		0.0	0	0						
			-				0						

A. DAVIS' SINGLE-GAME HIGHS

Attempts:	49 at Philadelphia	(10/5/14)
Completions:	30 vs. Dallas	(9/21/14)
Completion %:*	85.0 vs. Seattle (17/20)	(10/19/14)
Yards:	375 at Philadelphia	(10/5/14)
Longest, No TD:	43, 2 Times, Last at Kansas City	(10/26/14)
Longest TD:	59 at Arizona	(11/9/14)
Most TDs:	3, 2 Times, Last at Philadelphia	(10/5/14)
Highest Pass Rating (Home):	132.3 vs. Seattle	(10/19/14)
Highest Pass Rating (Away):	103.7 at Philadelphia	(10/5/14)
Interceptions:	2, 4 Times, Last vs. Pittsburgh	(1/3/16)
Rushes:	3, 4 Times Last vs. Pittsburgh	(1/3/16)
Rushing Yds.:	30 at Philadelphia	(10/5/14)
Longest Rush:	17 vs. Pittsburgh	(1/3/16)
Rushing TD:	None	

A. DAVIS' GAME-BY-GAME

2012					PASSIN	IG							
Date	Opponent	P/S	Att	Com	Yds	Pct	TD	Int	LG	Sacked	W/L R	ating	
9/9	at Detroit	Did	Not Pla	ay									
Games	2-16	Inac	tive										
TOTAL	s	(0/0)	0	0	0	0.0	0	0	0	0/0	0-0	0.0	
W/L red	cord reflects gan	nes started	l only										
2013					PASSI	NG							

2013 PASSING

Date	Opponent	P/S	Att	Com	Yds	Pct	TD	Int	LG	Sacked	W/L Ra	ating
Games 1	-7	Not w	ith a to	eam								
Games 8	3-16	Did N	lot Play	/								
TOTALS		(0/0)	0	0	0	0.0	0	0	0	0/0	0-0	0.0
W/L reco	ord reflects gam	es started	only									

2014					PASSI	NG						
Date	Opponent	P/S	Att	Com	Yds	Pct	TD	Int	LG	Sacked	W/L	Rating
09/07	Minnesota	1/0	23	16	192	69.6	0	1	28	4/21		76.7
09/14	at Tampa Bay	1/1	29	22	235	75.9	0	0	27	2/15	W	99.1
09/21	Dallas	1/1	42	30	327	71.4	3	2	51t	0/0	L	98.0
10/05	at Philadelphia	1/1	49	29	375	59.2	3	0	43	4/34	L	103.7
10/13	San Francisco	1/1	42	21	236	50.0	1	1	39	5/20	L	65.2
10/19	Seattle	1/1	20	17	155	85.0	2	0	30	0/0	W	132.3
10/26	at Kansas City	1/1	25	15	160	60.0	1	1	43	7/44	L	75.4
11/02	at San Franciso	co 1/1	24	13	105	54.2	1	2	21t	1/3	W	44.6
11/09	at Arizona	1/1	30	17	216	56.7	1	2	59t	6/42	L	62.6
11/30	Oakland	1/0	0	0	0	0.0	0	0	0	0/0		0.0
TOTALS W/L rec	3 ord reflects game	(10/8) es startec	284 I only	180	2,001	63.4	12	9	59t	29/179	3-5	85.1


2014	R	USHII	NG					
Date	Opponent	P/S	Att	Yds	Avg	LG	TD	
09/07	Minnesota	1/0	1	0	0.0	0	0	
09/14	at Tampa Bay	1/1	1	0	0.0	0	0	
09/21	Dallas	1/1	2	-1	-0.5	0	0	
10/05	at Philadelphia	1/1	3	30	10.0	12	0	
10/13	San Francisco	1/1	1	-1	-1.0	-1	0	
10/19	Seattle	1/1	2	-2	-1.0	-1	0	
10/26	at Kansas City	1/1	1	1	1.0	1	0	
11/02	at San Francisco	1/1	2	9	4.5	10	0	
11/09	at Arizona	1/1	3	0	0.0	3	0	
11/30	Oakland	1/0	0	0	0.0	0	0	
TOTALS		(10/8)	16	36	2.3	12	0	

A. DAVIS' GAME-BY-GAME

2015					PASSII	NG						
Date	Opponent	P/S	Att	Com	Yds	Pct	TD	Int	LG	Sacked	W/L F	Rating
11/30	Baltimore	1/0	10	7	77	70.0	1	0	42t	1/8		125.8
12/06	Cincinnati	1/1	38	25	230	65.8	0	1	24	3/25	L	71.2
01/03/16	3 Pittsburgh	1/1	46	24	240	52.2	0	2	42	7/63	L	49.2
TOTALS	6	(3/2)	94	56	547	59.6	1	3	42t	11/96	0-2	66.2
W/L rec	ord reflects gan	nes started	l only									

RUSHING 2015

Date	Opponent	P/S	Att	Yds	Avg	LG	TD
11/30	Baltimore	1/0	1	7	7.0	7	0
12/06	Cincinnati	1/1	3	4	1.3	8	0
1/3/16	Pittsburgh	1/1	3	22	7.3	17	0
TOTALS		(3/2)	7	33	4.7	17	0



DWIGHT FREENEY DEFENSIVE END

Height Weight College Seasons Born Hometown

6-1 268 Syracuse NFL 16th, Seahawks 1st February 19, 1980 Hartford, Conn.

COLLEGE: Started 22 of 39 career games played

at Syracuse and tallied 34.0 sacks (second in





ALL PRO:

2003: (2nd Team) 2004: (1st Team) 2005: (1st Team) 2009: (1st Team)

NFL TRANSACTIONS:

04/20/02: Drafted by Indianapolis (1st round, 11th) 07/13/07: Re-signed with Indianapolis 05/18/13: Signed as UFA with San Diego 10/13/15: Signed as UFA with Arizona 08/04/16: Signed as UFA with Atlanta 10/24/17: Signed as UFA with Seattle

FREENEY'S 2017 SEASON

Signed as a free agent with Seattle on October 24. Hou (10/29): Had a sack in first game with Seattle. Wash (11/5): Had 2.0 sacks and a pass defensed in second game with Seattle.

FREENEY'S 2017 GAME-BY-GAME

Game	G/S	т	S	Α	QB	Yds.	QH	Int.	Yds.	PD	FF	FR	Yds.
Hou (10/29)	1/0	1	1	0	1.0	6.0	1	0	0	0	0	0	0
Wash (11/5)	1/0	2	2	0	2.0	25.0	2	0	0	1	0	0	0
Totals	2/0	3	3	0	3.0	31.0	3	0	0	1	0	0	0

school history), 104 tackles,14 forced fumbles, 51 tackles for loss, 43 pressures and six passes defensed. Earned All-American and All-Big East
honors and was named co-Big East Defensive
Player of Year as a senior after leading nation with
school-record 17.5 sacks. Tied conference record
with four Big East Player of Week awards in 2001.
Set school record with 11 forced fumbles and
three recoveries as senior in 2001. Was a BCS
Football.com second-team All-American and a
first-team All-Big East selection as a junior.

PERSONAL: Attended Bloomfield (CT) High School where he earned All-American and All-Central Connecticut West honors. Oversees the Dwight Freeney Foundation and raises funds for charities in his home state of Connecticut through events including a celebrity golf classic. Graduated with Information Studies and Technology degree.

FREENEY'S NFL RECORD

		٦	Tackl	es	Sa	acks		Interd	ceptio	ns					
Club	G/S	Tkl	So	Ast	QB	Yds	No	Yds	Avg	LG	TD	PD	FF	FR \	/ds
2002 Indianapolis	16/8	46	45	1	13.0	92.0	0	0	0.0	0	0	1	9	1	0
2003 Indianapolis	15/13	32	28	4	11.0	89.0	0	0	0.0	0	0	1	4	2	0
2004 Indianapolis	16/16	36	33	3	16.0	120.0	0	0	0.0	0	0	3	4	0	0
2005 Indianapolis	16/13	35	30	5	11.0	71.5	0	0	0.0	0	0	3	6	0	0
2006 Indianapolis	16/16	29	26	3	5.5	35.5	0	0	0.0	0	0	2	4	0	0
2007 Indianapolis	9/9	21	18	3	3.5	15.5	0	0	0.0	0	0	0	4	0	0
2008 Indianapolis	15/14	28	24	4	10.5	78.5	0	0	0.0	0	0	0	4	0	0
2009 Indianapolis	14/9	24	19	5	13.5	95.5	0	0	0.0	0	0	1	1	0	0
2010 Indianapolis	16/16	25	21	4	10.0	74.0	0	0	0.0	0	0	2	5	0	0
2011 Indianapolis	16/15	19	13	6	8.5	87.5	0	0	0.0	0	0	0	2	0	0
2012 Indianapolis	14/14	12	10	2	5.0	24.0	0	0	0.0	0	0	1	1	0	0
2013 San Diego	4/4	2	1	1	0.5	5.5	0	0	0.0	0	0	0	0	0	0
2014 San Diego	16/9	10	6	4	3.5	35.0	0	0	0.0	0	0	1	0	1	0
2015 Arizona	11/0	9	8	1	8.0	76.0	0	0	0.0	0	0	0	3	0	0
2016 Atlanta	15/1	10	7	3	3.0	23.0	0	0	0.0	0	0	0	0	0	0
2017 Seattle	2/0	3	3	0	3.0	31.0	0	0	0.0	0	0	1	0	0	0
NFL TOTALS 21	1/157	291	242	500	125.5	953.5	0	0	0.0	0	0	16	47	4	0

POSTSEASON

		Т	ackl	es	Sa	cks		Interd	eptio	ns					
Club	G/S	Tkl	So	Ast	QB	Yds	No	Yds	Avg	LG	TD	PD	FF	FR `	Yds
2002 Indianapolis	1/1	7	7	0	1.0	5.0	0	0	0.0	0	0	0	0	0	0
2003 Indianapolis	3/3	5	5	0	1.0	0.0	0	0	0.0	0	0	0	1	0	0
2004 Indianapolis	2/2	3	2	1	1.0	9.0	0	0	0.0	0	0	0	0	0	0
2005 Indianapolis	1/1	1	1	0	1.0	4.0	0	0	0.0	0	0	1	0	0	0
2006 Indianapolis	4/4	5	4	1	2.0	18.0	0	0	0.0	0	0	0	1	1	0
2008 Indianapolis	1/1	2	2	0	2.0	14.0	0	0	0.0	0	0	0	0	0	0
2009 Indianapolis	3/3	8	4	4	1.0	7.0	0	0	0.0	0	0	0	0	0	0
2010 Indianapolis	1/1	4	3	1	0.0	0.0	0	0	0.0	0	0	0	0	0	0
2012 Indianapolis	1/1	0	0	0	0.0	0.0	0	0	0.0	0	0	0	0	0	0
2015 Arizona	2/0	1	1	0	1.0	10.0	0	0	0.0	0	0	0	0	0	0
2016 Atlanta	3/2	2	1	1	1.0	5.0	0	0	0.0	0	0	0	0	0	0
NFL TOTALS 2	2/19	38	30	8	11.0	72.0	0	0	0.0	0	0	1	2	1	0

FREENEY'S SINGLE-GAME HIGHS

Tackles: 9, at Cleveland (12/15/02) Sacks: 3, 6 Times, Last vs. Green Bay (12/27/15) INT: None **FF:** 3, 2 Times, Last vs. Cincinnati (12/18/06) **FR:** 1, 4 Times, Last at Arizona (9/8/14)



TERENCE GARVIN LINEBACKER

Height 6-3 Weight 235 College Wes Seasons NFL Born Jan Hometown Upp

6-3 235 West Virginia NFL 5th, Seahawks 1st January 1, 1991 Upper Marlboro, Md.

GARVIN'S 2017 SEASON

at GB (9/10): Started first game for Seattle and had three tackles, including a sack - first solo sack of his career. SF (9/17): Inactive (shoulder). at Ten (9/24): Saw action on special teams. Indy (10/1): Saw action on special teams and at LB in goal line. Assisted on one tackle. at LA (10/8): Had one special teams tackle. at NYG (10/22): Had a special teams tackle. Wash (11/5): Had one special teams tackle.

GARVIN'S 2017 GAME-BY-GAME

Game	G/S	т	s	Α	QB	Yds.	QH	Int.	Yds.	PD	FF	FR	Yds.
at GB (9/10)	1/1	3	1	2	1.0	6.0	2	0	0	0	0	0	0
SF (9/17)	0/0	Ina	Inactive (shoulder)										
at Ten (9/24)	1/0	Sp	ecial	Tear	ns Or	ily							
Indy (10/1)	1/0	1	0	1	0.0	0.0	0	0	0	0	0	0	0
Games 5-8	4/0	Sp	ecial	Tear	ns Or	ily							
Totals	7/1	4	1	3	1.0	6.0	2	0	0	0	0	0	0
Additional St	ats: Spe	cial te	ams	tack	les: 3.								

.

GARVIN'S NFL RECORD Tackles Sacks Interceptions Club G/S Tkl So Ast QB Yds No Yds Avg LG TD PD FF. FR Yds 2013 Pittsburgh 15/1 2 2 0 0.0 0.0 0 0 0.0 0 0 0 0 0 0 2014 Pittsburgh 16/0 0 0 0 0.0 0.0 0 0 0 0 0 0.0 0 0 0 2015 Pittsburgh 12/0 0 0 0 0.0 0.0 0 0 0.0 0 0 0 0 0 0 2016 Washington 16/0 8 6 2 0.5 4.0 0 0 0.0 0 0 0 0 0 0 2017 Seattle 7/1 4 1 3 1.0 6.0 0 0 0.0 0 0 0 0 0 0 NFL TOTALS 66/2 14 9 5 1.5 10.0 0 0 0.0 0 0 0 0 0 0 POSTSEASON Tackles Sacks Interceptions Club G/S Tkl So Ast QB Yds No Yds Avg LG TD PD FF FR Yds 0 0.0 0 0 2014 Pittsburgh 1/0 0 0 0 0.0 0.0 0 0 0 0 0 2015 Pittsburgh 2/0 0 0 0 0.0 0.0 0 0 0.0 0 0 0 0 0 0 NFL TOTALS 3/0 0 0 0.0 0.0 0 0 0.0 0 0 0 0 0 0 0

GARVIN'S SINGLE-GAME HIGHS

Tackles: 5, at Chicago (12/24/16) Sacks: 1, at Green Bay (9/10/17) INT: None FF: None FR: None

ADDITIONAL STATS

Special Teams Tackles: 2013 (9), 2014 (15), 2015 (9), 2016 (8), 2017 (3); Career: (44).



GLOWINSKI'S 2017 SEASON

at GB (9/10): Started at RG. SF (9/17): Started at RG. at Ten (9/24): Inactive. Indy (10/1): Inactive. at LA (10/8): Inactive. at NYG (10/22): Split time at LG with Ethan Pocic in place of Luke Joeckel (knee). Hou (10/29): Saw action on special teams. Wash (11/5): Active and saw action on special teams.

GLOWI	NSKI'S	NFL I	RECORD
Year Tear	n —	GP/GS	Postseason
2015 Seat	tle —	9/1	0/0
2016 Seat	tle —	16/16	2/2
2017 Seat	tle —	5/2	
NFL TOTA	LS –	30/19	2/2



JIMMY GRAHAM TIGHT END

6-7 265 Miami (Fla.) NFL 8th, Seahawks 3rd November 24, 1986 Goldsboro, N.C. Height Weight College Seasons Hometown

GRAHAM'S 2017 SEASON

at GB (9/10): Had three receptions for 8 yards. Reception total put him over 500 for his career. SF (9/17): Did not start when team opened in 3-WR set. at Ten (9/24): Finished second on team with seven receptions for 72 yards. at LA (10/8): Led team with six catches for 37 yards, including a 4-yard TD. at NYG (10/22): Had three receptions for 51 yards and a TD. Hou (10/29): Had two TDs for the fourth time of his career. Both TDs came in the fourth quarter, including the game-winner on an 18-yard strike with :21 remaining in the game. Wash (11/5): Had five receptions for 59 yards.

Born

2017	Opponent	No	Yds	Avg	LG	TD	
09/10	at Green Bay	3	8	2.7	6	0	
09/17	San Francisco	1	1	1.0	1	0	
09/24	at Tennessee	7	72	10.3	26	0	
10/01	Indianapolis	4	61	15.3	33	0	
10/08	at L.A. Rams	6	37	6.2	9	1	
10/22	at N.Y. Giants	3	51	17.0	29	1	
10/29	Houston	4	39	9.8	18t	2	
11/05	Washington	5	59	11.8	21	0	
TOTAL	S (8/7)	33	328	9.9	33	4	

GRAHAM'S NFL RECORD

					R	ushing						
	Club	G/S	No	Yds	Avg	LG	TD	Att	Yds	Avg	LG	TD
2010	New Orleans	15/5	31	356	11.5	52	5	1	3	3.0	3	0
2011	New Orleans	16/11	99	1,310	13.2	59	11	0	0	0.0	0	0
2012	New Orleans	15/9	85	982	11.6	46	9	0	0	0.0	0	0
2013	New Orleans	16/12	86	1,215	14.1	56t	16	0	0	0.0	0	0
2014	New Orleans	16/13	85	889	10.5	29	10	0	0	0.0	0	0
2015	Seattle	11/11	48	605	12.6	45	2	0	0	0.0	0	0
2016	Seattle	16/15	65	923	14.2	42	6	1	0	0.0	0	0
2017	Seattle	8/7	33	328	9.9	33	4	0	0	0.0	0	0
NFL T	OTALS	113/83	532	6,608	12.4	59	63	2	3	1.5	0	0
				POS	TSEA	SON						
			R	eceiving	9				R	ushing		
	Club	G/S	No	Yds	Avg	LG	TD	Att	Yds	Avg	LG	TD
2011	New Orleans	2/2	12	158	13.2	66t	3	0	0	0.0	0	0
2013	New Orleans	2/1	4	52	13.0	21	0	0	0	0.0	0	0
2015	Seattle			Reserve (
2016	Seattle	2/2	6	59	9.8	14	1	0	0	0.0	0	0
NFL 1	TOTALS	6/5	22	269	12.2	66t	4	0	0	0.0	0	0

GRAHAM'S SINGLE-GAME HIGHS

 Most Receptions:
 10, 5 Times, Last vs. SF (11/9/14)
 Most Receiving Yards:
 179, at Tampa Bay (9/15/13)

 Longest Reception:
 59, at Jacksonville (10/2/11)
 Most TDs:
 2, 14 Times, Last vs. Houston (10/29/17)

ADDITIONAL STATS

Special Teams: 2010: Tackles (1). Career: Tackles 1.

100-YARD RECEIVING GAMES (17)

Yards Opponent Date Rec. Avg. LG	TD
179 Tampa Bay 9/15/13 10 17.9 56t	1
146 Atlanta 11/11/12 7 20.9 46	2
140 Carolina 10/18/15 8 17.5 45	0
135 at Chicago 10/6/13 10 13.5 38	0
134 Arizona 9/22/13 9 14.9 29	2
132 at Jacksonville 10/2/11 10 13.2 59	1
129 at Carolina 10/9/11 8 16.1 30	0
124 at Tampa Bay 10/16/11 7 17.7 43	0
118 at Cleveland 9/16/14 10 11.8 23	2
115 Carolina 12/30/12 9 12.8 27	1
115 at N.Y. Jets 11/3/13 9 12.9 51t	2
113 at N.Y. Jets 10/2/16 6 18.8 27	0
103 Buffalo 11/7/16 8 12.9 18t	2
100 Houston 9/25/11 4 25.0 32	1
100 Miami 9/30/13 4 25.0 43t	2
100 at Atlanta 11/21/13 5 20.0 44t	1
100 San Francisco 9/25/16 6 16.7 40	1

GRAHAM'S GAME-BY-GAME RECEIVING

2010	Opponent	No	Yds	Avg	LG	TD	2011	Opponent	No	Yds	Avg	LG	TD
9/9	Minnesota		Did Not				9/8	at Green Bay	4	56	14.0	21	1
9/20	at San Francisco	0	0	0.0	0	0	9/18	Chicago	6	79	13.2	31	0
9/26	Atlanta	0	0	0.0	0	0	9/25	Houston	4	100	25.0	32	1
10/3	Carolina	0	0	0.0	0	0	10/2	at Jacksonville	10	132	13.2	59	1
10/10	at Arizona	0	0	0.0	0	0	10/9	at Carolina	8	129	16.1	30	0
10/17	at Tampa Bay	1	11	11.0	11	0	10/16	at Tampa Bay	7	124	17.7	43	0
10/24	Cleveland	4	38	9.5	14	0	10/23	Indianapolis	6	54	9.0	16	2
10/31	Pittsburgh	0	0	0.0	0	0	10/30	at St. Louis	4	39	9.8	13	0
11/7	at Carolina	3	49	16.3	19t	1	11/6	Tampa Bay	6	78	13.0	23	0
11/21	Seattle	5	72	14.4	27	0	11/13	at Atlanta	7	82	11.7	29	1
11/25	at Dallas	3	23	7.7	14	0	11/28	N.Y. Giants	5	84	16.8	29t	2
12/5	at Cincinnati	3	72	24.0	52	0	12/4	Detroit	8	89	11.1	16	0
12/12	St. Louis	1	21	21.0	21	0	12/11	at Tennessee	5	55	11.0	33	0
12/19	at Baltimore	5	29	5.8	18t	2	12/18	at Minnesota	7	70	10.0	18	1
12/27	at Atlanta	4	26	6.5	10	1	12/26	Atlanta	4	42	10.5	17	1
1/2/11	Tampa Bay	2	15	7.5	11	1	1/1/12	Carolina	8	97	12.1	29	1
TOTAL	_S (15/5)	31	356	11.5	52	5	TOTAL	.S (16/11)	99	1310	13.2	59	11
							1/7	Detroit	7	55	7.9	14	1
							1/14	at San Francisco	5	103	20.6	66t	2
							PLAYO	OFF TOTALS (2/2)	12	158	13.2	66t	3

2012												
2012	Opponent	No	Yds	Avg	LG	TD	2013	Opponent	No	Yds	Avg	LG TI
9/9	Washington	6	85	14.2	23	1	9/8	Atlanta	4	45	11.3	21
9/16	at Carolina	7	71	10.1	17	1	9/15	at Tampa Bay	10	179	17.9	56t
9/23	Kansas City	4	16	4.0	7	1	9/22	Arizona	9	134	14.9	29
9/30	at Green Bay	7	76	10.9	24	0	9/30	Miami	4	100	25.0	43t
10/7	San Diego	1	4	4.0	4	0	10/6	at Chicago	10	135	13.5	38
10/21	at Tampa Bay	h	nactive	(ankle)			10/13	at New England	0	0	0.0	0
10/28	at Denver	5	63	12.6	20	1	10/27	Buffalo	3	37	12.3	15t
11/5	Philadelphia	8	72	9.0	17	1	11/3	at N.Y. Jets	9	116	12.9	51t
11/11	Atlanta	7	146	20.9	46	2	11/10	Dallas	5	59	11.8	26
11/18	at Oakland	6	29	4.8	10	1	11/17	San Francisco	6	41	6.8	13
11/25	San Francisco	4	33	8.3	12	0	11/21	at Atlanta	5	100	20.0	44t
11/29	at Atlanta	4	59	14.8	25	0	12/2	at Seattle	3	42	14.0	20
12/9	at N.Y. Giants	5	56	11.2	27	0	12/8	Carolina	6	58	9.7	22
12/16	Tampa Bay	5	69	13.8	24	0	12/15	at St. Louis	2	25	12.5	13
12/23	at Dallas	7	88	12.6	26	0	12/22	at Carolina	5	73	14.6	46
12/30	Carolina	9	115	12.8	27	1	12/29	Tampa Bay	5	71	14.2	33
TOTAL	S (15/9)	85	982	11.6	46	9	TOTAL	_S (16/12)	86	1215	14.1	56t 1
						-	1/4	at Philadelphia	3	44	14.7	21
							1/8	at Seattle	1	8	8.0	8
								OFF TOTALS (2/1)	4	52	13.0	21
							FLAI		4	52	13.0	21
2014	Opponent	No	Yds	Avg	LG	TD	2015	Opponent	No	Yds	Avg	LG TI
2014 9/7	at Atlanta	8	82	10.3	17	0	9/13	at St. Louis	6	51	8.5	19
9/14	at Cleveland	10	118	11.8	23	2	9/20	at Green Bay	1	11	11.0	11
9/21	Minnesota	6	54	9.0	15	0	9/20	Chicago	7	83	11.9	30t
9/28	at Dallas	8	86	10.8	17	1	10/5	Detroit	4	29	7.3	13
10/5	Tampa Bay	2	36	18.0	23	Ó	10/11	at Cincinnati	3	30	10.0	22
10/19	at Detroit	0	0	0.0	23	0	10/18	Carolina	8	140	17.5	45
10/19	Green Bay	5	59	11.8	22t		10/18	at San Francisco	2	31	15.5	23
	,	7				1				75		
10/30	at Carolina		83	11.9	27		11/1	at Dallas	7		10.7	19
11/9	San Francisco	10	76	7.6	15	2	11/15	Arizona	3	41	13.7	30
	Cincinnati	3	29	9.7	13	0	11/22	San Francisco	3	39	13.0	20
11/24	Baltimore	6	47	7.8	11	2		Pittsburgh	4	75	18.8	36
11/30	at Pittsburgh	0	0	0.0	0	0	TOTAL	_S (11/11)	48	605	12.6	45
12/7	Carolina	3	25	8.3	10	0						
12/15	at Chicago	5	87	17.4	29	0						
12/21	Atlanta	6	53	8.8	15	1						
12/28	at Tampa Bay	6	54	9.0	14	0						
TOTAL	S (16/13)	85	889	10.5	29	10						
2016	Oppopp	No	Vde	Ava	16	тр						
2016	Opponent	No	Yds	Avg	LG	TD						
09/11	Miami	1	11	11.0	11	0						
09/11 09/18	Miami at L.A. Rams	1 3	11 42	11.0 14.0	11 17	0 0						
09/11 09/18 09/25	Miami at L.A. Rams San Francisco	1 3 6	11 42 100	11.0 14.0 16.7	11 17 40	0 0 1						
09/11 09/18 09/25 10/02	Miami at L.A. Rams San Francisco at N.Y. Jets	1 3 6 6	11 42 100 113	11.0 14.0 16.7 18.8	11 17 40 27	0 0 1 0						
09/11 09/18 09/25 10/02 10/16	Miami at L.A. Rams San Francisco at N.Y. Jets Atlanta	1 3 6 6	11 42 100 113 89	11.0 14.0 16.7 18.8 14.8	11 17 40 27 25	0 0 1 0 0						
09/11 09/18 09/25 10/02 10/16 10/23	Miami at L.A. Rams San Francisco at N.Y. Jets Atlanta at Arizona	1 3 6 6 5	11 42 100 113 89 53	11.0 14.0 16.7 18.8 14.8 10.6	11 17 40 27 25 14	0 0 1 0 0						
09/11 09/18 09/25 10/02 10/16 10/23 10/30	Miami at L.A. Rams San Francisco at N.Y. Jets Atlanta at Arizona at New Orleans	1 3 6 6 5 3	11 42 100 113 89 53 34	11.0 14.0 16.7 18.8 14.8 10.6 11.3	11 17 40 27 25 14 15	0 0 1 0 0 0						
09/11 09/18 09/25 10/02 10/16 10/23 10/30 11/7	Miami at L.A. Rams San Francisco at N.Y. Jets Atlanta at Arizona at New Orleans Buffalo	1 6 6 5 3 8	11 42 100 113 89 53 34 103	11.0 14.0 16.7 18.8 14.8 10.6 11.3 12.9	11 17 40 27 25 14 15 18t	0 1 0 0 0 2						
09/11 09/18 09/25 10/02 10/16 10/23 10/30 11/7 11/13	Miami at L.A. Rams San Francisco at N.Y. Jets Atlanta at Arizona at New Orleans Buffalo at New England	1 3 6 5 3 8 4	11 42 100 113 89 53 34 103 48	11.0 14.0 16.7 18.8 14.8 10.6 11.3 12.9 12.0	11 17 40 27 25 14 15 18t 19	0 0 1 0 0 0 2 0						
09/11 09/18 09/25 10/02 10/16 10/23 10/30 11/7 11/13 11/20	Miami at L.A. Rams San Francisco at N.Y. Jets Atlanta at Arizona at New Orleans Buffalo at New England Philadelphia	1 6 6 5 3 8 4 3	11 42 100 113 89 53 34 103 48 46	11.0 14.0 16.7 18.8 14.8 10.6 11.3 12.9 12.0 15.3	11 17 40 27 25 14 15 18t 19 35t	0 0 1 0 0 0 2 0 1						
09/11 09/18 09/25 10/02 10/16 10/23 10/30 11/7 11/13 11/20 11/27	Miami at L.A. Rams San Francisco at N.Y. Jets Atlanta at Arizona at New Orleans Buffalo at New England Philadelphia at Tampa Bay	1 3 6 6 5 3 8 4 3 6	11 42 100 113 89 53 34 103 48 46 67	11.0 14.0 16.7 18.8 14.8 10.6 11.3 12.9 12.0 15.3 11.2	11 17 40 27 25 14 15 18t 19 35t 21	0 0 1 0 0 0 2 0 1 0						
09/11 09/18 09/25 10/02 10/16 10/23 10/30 11/7 11/13 11/20 11/27 12/4	Miami at L.A. Rams San Francisco at N.Y. Jets Atlanta at Arizona at New Orleans Buffalo at New England Philadelphia at Tampa Bay Carolina	1 6 6 5 3 8 4 3 6 6	11 42 100 113 89 53 34 103 48 46 67 63	11.0 14.0 16.7 18.8 14.8 10.6 11.3 12.9 12.0 15.3 11.2 10.5	11 17 40 27 25 14 15 18t 19 35t 21 18	0 1 0 0 0 2 0 1 0 1						
09/11 09/18 09/25 10/02 10/16 10/23 10/30 11/7 11/13 11/20 11/27 12/4 12/11	Miami at L.A. Rams San Francisco at N.Y. Jets Atlanta at Arizona at New Orleans Buffalo at New England Philadelphia at Tampa Bay Carolina at Green Bay	1 6 6 5 3 8 4 3 6 1	11 42 100 113 89 53 34 103 48 46 67 63 16	11.0 14.0 16.7 18.8 14.8 10.6 11.3 12.9 12.0 15.3 11.2 10.5 16.0	11 17 40 27 25 14 15 18t 19 35t 21 18 16	0 1 0 0 2 0 1 0 1 0						
09/11 09/18 09/25 10/02 10/16 10/23 10/30 11/7 11/13 11/20 11/27 12/4 12/11 12/15	Miami at L.A. Rams San Francisco at N.Y. Jets Atlanta at Arizona at New Orleans Buffalo at New England Philadelphia at Tampa Bay Carolina at Green Bay L.A. Rams	1 6 6 5 3 8 4 3 6 1 1	11 42 100 113 89 53 34 103 48 46 67 63 16 31	11.0 14.0 16.7 18.8 14.8 10.6 11.3 12.9 12.0 15.3 11.2 10.5 16.0 31.0	11 17 40 27 25 14 15 18t 19 35t 21 18 16 31	0 1 0 0 2 0 1 0 1 0 0						
09/11 09/18 09/25 10/02 10/16 10/23 10/30 11/7 11/13 11/20 11/27 12/4 12/11 12/15 12/24	Miami at L.A. Rams San Francisco at N.Y. Jets Atlanta at Arizona at New Orleans Buffalo at New England Philadelphia at Tampa Bay Carolina at Green Bay L.A. Rams Arizona	1 3 6 6 5 3 8 4 3 6 6 1 2	11 42 100 113 89 53 34 103 48 46 67 63 16 31 43	11.0 14.0 16.7 18.8 14.8 10.6 11.3 12.9 12.0 15.3 11.2 10.5 16.0 31.0 21.4	11 17 40 27 25 14 15 18t 19 35t 21 18 16 31 37t	0 1 0 0 0 2 0 1 0 1 0 1						
09/11 09/18 09/25 10/02 10/16 10/23 10/30 11/7 11/13 11/20 11/27 12/4 12/11 12/15 12/24 1/1/17	Miami at L.A. Rams San Francisco at N.Y. Jets Atlanta at Arizona at New Orleans Buffalo at New England Philadelphia at Tampa Bay Carolina at Green Bay L.A. Rams Arizona at San Francisco	1 3 6 6 5 3 8 4 3 6 6 1 1 2 4	11 42 100 113 89 53 34 103 48 46 67 63 16 31 43 64	11.0 14.0 16.7 18.8 14.8 10.6 11.3 12.9 12.0 15.3 11.2 10.5 16.0 31.0 21.4 16.0	11 17 40 27 25 14 15 18t 19 35t 21 18 16 31 37t 42	0 1 0 0 2 0 1 0 1 0 1 0						
09/11 09/18 09/25 10/02 10/16 10/23 10/30 11/7 11/13 11/20 11/27 12/4 12/11 12/15 12/24 1/1/17 TOTAL	Miami at L.A. Rams San Francisco at N.Y. Jets Atlanta at Arizona at New Orleans Buffalo at New England Philadelphia at Tampa Bay Carolina at Green Bay L.A. Rams Arizona at San Francisco S (16/15)	1 3 6 6 6 5 3 8 4 3 6 6 1 1 2 4 65	11 42 100 113 89 53 34 103 48 46 67 63 16 31 43 64 923	11.0 14.0 16.7 18.8 14.8 10.6 11.3 12.9 12.0 15.3 11.2 10.5 16.0 31.0 21.4 16.0 14.2	11 17 40 27 25 14 15 18t 19 35t 21 18 16 31 37t 42 42	0 1 0 0 0 0 2 0 1 0 1 0 1 0 0 1 0 0 1 0 0 0 0 0 0 0 0 0 0 0 0 0						
09/11 09/18 09/25 10/02 10/16 10/23 10/30 11/7 11/13 11/20 11/27 12/4 12/15 12/24 12/15 12/24 1//17 TOTAL 1/7	Miami at L.A. Rams San Francisco at N.Y. Jets Atlanta at Arizona at New Orleans Buffalo at New England Philadelphia at Tampa Bay Carolina at Green Bay L.A. Rams Arizona at San Francisco S (16/15) Detroit	1 3 6 6 6 5 3 8 4 3 6 6 1 1 2 4 65 3 8 4 3 6 5 3 8 4 3 6 5 3 8 4 3 6 6 5 3 8 4 3 6 6 6 5 3 8 4 3 6 6 6 6 5 5 3 8 4 5 8 6 6 6 6 6 6 6 6 6 6 6 6 6 6 6 6 6 6	11 42 100 113 89 53 34 103 48 46 67 63 16 31 43 64 923 37	11.0 14.0 16.7 18.8 14.8 10.6 11.3 12.9 12.0 15.3 11.2 10.5 16.0 31.0 21.4 16.0 14.2 12.3	11 17 40 27 25 14 15 18t 19 35t 21 18 16 31 37t 42 42 14	0 0 1 0 0 0 0 0 0 0 0 0 0 0 0 0						
09/11 09/18 09/25 10/02 10/16 10/23 10/30 11/7 11/13 11/20 11/27 12/4 12/11 12/15 12/24 1/1/17 TOTALL 1/7 1/7	Miami at L.A. Rams San Francisco at N.Y. Jets Atlanta at Arizona at New Orleans Buffalo at New England Philadelphia at Tampa Bay Carolina at Green Bay L.A. Rams Arizona at San Francisco S (16/15) Detroit at Atlanta	1 3 6 6 6 5 3 8 4 3 6 6 1 1 2 4 65 3 3 3 3	11 42 100 113 89 53 34 103 48 46 67 63 16 31 43 64 923 37 22	11.0 14.0 16.7 18.8 14.8 10.6 11.3 12.9 12.0 15.3 11.2 10.5 16.0 31.0 21.4 16.0 14.2 12.3 7.3	11 17 40 27 25 14 15 18t 19 35t 21 18 16 31 37t 42 42 14 11	0 1 0 0 0 0 0 0 1 0 0 1 0 0 1 0 0 1 0 0 0 0 0 0 0 0 0 0 0 0 0						
09/11 09/18 09/25 10/02 10/16 10/23 10/30 11/7 11/13 11/20 11/27 12/4 12/11 12/15 12/24 1/1/17 TOTALL 1/7 1/7	Miami at L.A. Rams San Francisco at N.Y. Jets Atlanta at Arizona at New Orleans Buffalo at New England Philadelphia at Tampa Bay Carolina at Green Bay L.A. Rams Arizona at San Francisco S (16/15) Detroit	1 3 6 6 6 5 3 8 4 3 6 6 1 1 2 4 65 3 8 4 3 6 5 3 8 4 3 6 5 3 8 4 3 6 6 5 3 8 4 3 6 6 6 5 3 8 4 3 6 6 6 6 5 5 3 8 4 5 8 6 6 6 6 6 6 6 6 6 6 6 6 6 6 6 6 6 6	11 42 100 113 89 53 34 103 48 46 67 63 16 31 43 64 923 37	11.0 14.0 16.7 18.8 14.8 10.6 11.3 12.9 12.0 15.3 11.2 10.5 16.0 31.0 21.4 16.0 14.2 12.3	11 17 40 27 25 14 15 18t 19 35t 21 18 16 31 37t 42 42 14	0 0 1 0 0 0 0 0 0 0 0 0 0 0 0 0						




GRIFFIN'S 2017 SEASON

at GB (9/10): Saw first NFL action in nickel, but was forced to play CB in base after starter Jeremy Lane was ejected. Had 10 solo stops and a pass defensed. SF (9/17): Saw action in nickel but did not record a tackle. Indy (10/1): Helped limit the Colts to zero passing yards in the second half. at LA (10/8): Made first-career start in place of Lane (groin).

GRIFFIN'S 2017 GAME-BY-GAME

Game	G/S	т	s	Α	QB	Yds.	QH	Int.	Yds.	PD	FF	FR	Yds.
at GB (9/10)	1/0	10	10	0	0.0	0.0	0	0	0	1	0	0	0
SF (9/17)	1/0	0	0	0	0.0	0.0	0	0	0	0	0	0	0
at Ten (9/24)	1/0	4	2	2	0.0	0.0	0	0	0	0	0	0	0
Indy (10/1)	1/0	5	3	2	0.0	0.0	0	0	0	1	0	0	0
at LA (10/8)	1/1	6	6	0	0.0	0.0	0	0	0	1	0	0	0
at NYG (10/2	2)1/1	3	3	0	0.0	0.0	0	0	0	3	0	0	0
Hou (10/29)	1/1	3	3	0	0.0	0.0	0	0	0	2	0	0	0
Wash (11/5)	1/1	2	2	0	0.0	0.0	0	0	0	0	0	0	0
Totals	8/4	33	29	4	0.0	0.0	0	0	0	8	0	0	0
Additional	Stats: S	Specia	l Tea	ms'	Tackle	s: 1.							




HILL'S 2017 SEASON

at GB (9/10): Inactive. SF (9/17): Saw action in first-career game on special teams. at Ten (9/24): Saw action on special teams. Indy (10/1): Saw action on special teams and had two stops. at LA (10/8): Saw action on special teams. at NYG (10/22): Saw action on special teams. Wash (11/5): Saw first action on defense at safety in certain nickel situations.

HILL'S 2017 GAME-BY-GAME

Game	G/S	т	s	Α	QB	Yds.	QH	Int.	Yds.	PD	FF	FR	Yds.		
at GB (9/10)		Ina	Inactive												
SF (9/17)	1/0	Sp	ecial	Tear	ns Or	nly									
at Ten (9/24)	1/0	Sp	Special Teams Only												
Indy (10/1)	1/0	Sp	Special Teams Only												
at LA (10/8)	1/0	Sp	ecial	Tear	ns Or	nlý									
at NYG (10/2)	2)1/0	Sp	ecial	Tear	ns Or	ıly									
Hou (10/29)	1/0	Sp	ecial	Tear	ns Or	ıly									
Wash (11/5)	1/0	0	0	0	0.0	0.0	0	0	0	0	0	0	0		
Totals	7/0	0	0	0	0.0	0.0	0	0	0	0	0	0	0		
at GB (9/10) Inactive SF (9/17) 1/0 Special Teams Only at Ten (9/24) 1/0 Special Teams Only Indy (10/1) 1/0 Special Teams Only at LA (10/8) 1/0 Special Teams Only at NYG (10/22)1/0 Special Teams Only Hou (10/29) 1/0 Special Teams Only Wash (11/5) 1/0 0 0 0 0 0															



GERMAIN IFEDI GUARD/TACKLE

6-5 325 Texas A&M Seasons NFL 2nd, Seahawks 2nd June 2, 1994 Houston, Texas Hometown Pronunciation Jermaine ih-FEH-dee

IFEDI'S 2017 SEASON

at GB (9/10): Started at RT. SF (9/17): Started at RT. at Ten (9/24): Started at RT. Indy (10/1): Started at RT and helped lead team to 477 total yards, including a season high 194 rushing yards. Hou (10/29): Helped protect Russell Wilson allowing him to set a franchise record with 452 passing yards and the team total a season-high 479 total vards.

Height Weight College

Born

IFEDI'S	NFL	REC	ORD
Year Team	_	GP/GS	Postseason
2016 Seattle	-	13/13	2/2
2017 Seattle	_	8/8	
NFL TOTALS	_	21/21	2/2



BRANDEN JACKSON DEFENSIVE END

Height Weight College Seasons Born Hometown

6-4 273 **Texas Tech** NFL 2nd, Seahawks 1st November 11, 1992 McKeesport, Pa.

NFL TRANSACTIONS:

05/16/16: Signed with Oakland as undrafted FA 09/03/16: Waived by Oakland 09/04/16: Signed to Oakland PS 12/03/16: Signed to Oakland 53-man roster 09/02/17: Waived by Oakland

09/26/17: Signed to Seattle PS

10/07/17: Signed to Seattle 53-man roster

NFL CAREER HIGHLIGHTS:

• Originally signed by Oakland as a free agent on May 16, 2016, after participating on a tryout basis at the team's rookie minicamp. Was waived following training camp and signed to their practice squad. Signed to active roster on December 3, 2016.

• Saw action in three games with Oakland in 2016 totalling two tackles after spending the first 11 games on the Raiders practice squad. Was inactive the final two games of the season.

COLLEGE: Played four years at Texas Tech, seeing action in 51 career games with 38 starts. Totaled 138 career tackles (97 solo). 11 sacks. three forced fumbles, two fumble recoveries and seven passes defensed. As a senior, played in 13 games with 11 starts and totaled 31 tackles (24)

with two sacks, one forced fumble and one pass defensed. As a junior, started all 12 games in which he appeared and recorded 44 tackles (27) and set career highs with five sacks. 10.5 tackles for loss and two fumble recoveries. Also notched two passes defensed and one forced fumble. As a sophomore, started all 13 games. Notched 44 tackles (29), nine tackles for loss, four sacks and three passes defensed. As a redshirt freshman, played in 13 games and credited with 19 tackles (17), one forced fumble and one pass defensed. Redshirted as a true freshman.

PERSONAL: Attended McKeesport (Pa.) High School. Named a four-star prospect by Scout.com and Named a three-star prospect by Rivals.com and ESPN.com. Ranked by Rivals.com as the No. 29 strong-side defensive end in the nation and ranked by Scout.com as the No. 9 outside linebacker in the nation. Tabbed by ESPN.com as the No. 40 outside linebacker in the nation. PrepStar All-East Team selection and SuperPrep's No. 51 All-American defensive lineman. Led team to a league championship and named first-team all-conference. Also lettered in basketball.

B. JACKSON'S NFL RECORD

		Tackles			Sa	Sacks Interceptions									
Club	G/S	Tkl	So	Ast	QB	Yds	No	Yds	Avg	LG	TD	PD	FF	FR	Yds
2016 Oakland	3/0	2	1	1	0.0	0.0	0	0	0.0	0	0	0	0	0	0
2017 Seattle	4/0	1	1	0	0.0	0.0	0	0	0.0	0	0	0	0	0	0
NFL TOTALS	7/0	3	2	1	0.0	0.0	0	0	0.0	0	0	0	0	0	0

B. JACKSON'S SINGLE-GAME HIGHS Tackles: 2, vs. Buffalo (12/4/16)

Sacks: None INT: None

FF: None FR: None

B. JACKSON'S 2017 SEASON

Signed from pactice squad to active roster on October 7. at LA (10/8): Saw action in first game for Seattle at DE.

B. JACKSON'S 2017 GAME-BY-GAME

Game	G/S	Т	S	Α	QB	Yds.	QH	Int.	Yds.	PD	FF	FR	Yds.
Indy (10/1)		Prac	tice	Squ	ad								
at LA (10/8)	1/0	0	0	0	0.0	0.0	0	0	0	0	0	0	0
at NYG (10/22))1/0	1	1	0	0.0	0.0	0	0	0	0	0	0	0
Hou (10/29)	1/0	0	0	0	0.0	0.0	0	0	0	0	0	0	0
Wash (11/5)	1/0	0	0	0	0.0	0.0	0	0	0	0	0	0	0
Totals	4/0	1	1	0	0.0	0.0	0	0	0	0	0	0	0



LUKE JOECKEL

Height6-6Weight307CollegeTexas A&MSeasonsNFL 5th, Seahawks 1stBornNovember 6, 1991HometownArlington, TexasPronunciationJOKE-ull

JOECKEL'S 2017 SEASON

at GB (9/10): Made first start with Seattle at LG. SF (9/17): Started at LG. at Ten (9/24): Started at LG. Indy (10/1): Started at LG and helped lead team to 477 total yards, including a season high 194 rushing yards. at NYG (10/22): Inactive (knee) after having surgery during the bye week. Hou (10/29): Inactive (knee). Wash (11/5): Inactive (knee).

JOECKEL'S NFL RECORD

Year	Team	_	GP/GS	Postseason
2013	Jacksonville	_	5/5	-
2014	Jacksonville	_	16/16	-
2015	Jacksonville	_	14/14	-
2016	Jacksonville	-	4/4	
2017	Seattle	_	5/5	
NFL 1	TOTALS	_	44/44	-




JONES' 2017 SEASON

at GB (9/10): Saw first NFL action in defensive line rotation and intercepted Aaron Rodgers and returned it 64 yards for an apparent TD before a penalty negated the return. Also had one solo stop and a pass defensed. Indy (10/1): Assisted on two tackles, including first-career sack. Also had a pass defensed. Wash (11/5): Made first-career start in place of Sheldon Richardson (oblique) and had three tackles, half a sack, and first-career fumble recovery.

JONES' 2017 GAME-BY-GAME

Game	G/S	т	s	Α	QB	Yds.	QH	Int.	Yds.	PD	FF	FR	Yds.
at GB (9/10)	1/0	1	1	0	0.0	0.0	0	1	24	1	0	0	0
SF (9/17)	1/0	0	0	0	0.0	0.0	0	0	0	0	0	0	0
at Ten (9/24)	1/0	1	1	0	0.0	0.0	0	0	0	0	0	0	0
Indy (10/1)	1/0	2	0	2	0.5	1.5	1	0	0	1	0	0	0
at LA (10/8)	1/0	3	2	1	0.0	0.0	0	0	0	0	0	0	0
at NYG (10/2	2)1/0	0	0	0	0.0	0.0	0	0	0	1	0	0	0
Hou (10/29)	1/0	3	1	2	0.0	0.0	0	0	0	0	0	0	0
Wash (11/5)	1/1	3	1	2	0.5	4.5	1	0	0	0	0	1	0
Totals	8/1	13	6	7	1.0	6.0	2	1	24	3	0	1	0



DION JORDAN

 Height
 6-6

 Weight
 275

 College
 Oregon

 Seasons
 NFL 4th, Seahawks 1st

 Born
 March 5, 1990

 Hometown
 Chandler, Ariz.

JORDAN'S 2017 SEASON

Began the season on NFI. Returned to practice October 25.

JORDAN'S NFL RECORD

			Tackles			Sa	cks	Interceptions								
	Club	G/S	Tkl	So	Ast	QB	Yds	No	Yds	Avg	LG	TD	PD	FF	FR \	/ds
2013	Miami	16/0	24	18	6	2.0	18.0	0	0	0.0	0	0	2	0	0	0
2014	Miami	10/1	13	13	0	1.0	7.0	0	0	0.0	0	0	1	0	0	0
2015	2015 Suspended by NFL															
2016	Miami	0/0			R	eserv	e/Non	-Foot	tball li	njury l	_ist					
2017	Seattle	0/0														
NFL	TOTALS	26/1	37	31	6	3.0	25.0	0	0	0	0	0	3	0	0	0

JORDAN'S SINGLE-GAME HIGHS

 Tackles: 4 at Buffalo (12/22/13)
 F

 Sacks: 1.0 three times, last vs. Minnesota (12/21/14)
 F

 Int.: None
 F

FF: None FR: None



LACY'S 2017 SEASON

at GB (9/10): Saw action in first game with Seattle against his former team the Packers. SF (9/17): Inactive. at Ten (9/24): Active, but did not play. Indy (10/1): Contributed to a team season-high 194 rushing yards with 11 carries for 52 yards. at LA (10/8): Started at RB. at NYG (10/22): Had 11 carries for 34 yards. Wash (11/5): Started the game and rushed six times for 20 yards, but left with a groin injury in the first half and did not return.

			R	lushing					Receiv	ing		
2017	Opponent	Att	Yds	Avg	LG	TD	Rec	Yds	Avg	ĽG	TD	Total
09/10	at Green Bay	5	3	0.6	6	0	0	0	0.Ō	0	0	3
09/17	San Francisco	Ir	nactive									
09/24	at Tennessee	Ľ	id Not	Play								
10/01	Indianapolis	11	52	4.7	19	0	0	0	0.0	0	0	52
10/08	at L.A. Rams	9	19	2.1	6	0	1	9	9.0	9	0	28
10/22	at N.Y. Giants	11	34	3.1	12	0	1	9	9.0	9	0	43
10/29	Houston	6	0	0.0	3	0	0	0	0.0	0	0	0
11/05	Washington	6	20	3.3	8	0	1	14	14.0	14	0	34
TOTAL	S (6/3)	48	128	2.7	19	0	3	32	10.7	14	0	160

LACY'S NFL RECORD

				R	eceivii	ng						
	Club	G/S	Att	Yds	Avg	LG	TD	No	Yds	Avg	ĽG	TD
2013	Green Bay	15/15	284	1,178	4.1	60	11	35	257	7.3	34	0
2014	Green Bay	16/16	246	1,139	4.6	44t	9	42	427	10.2	67	4
2015	Green Bay	15/12	187	758	4.1	29	3	20	188	9.4	28t	2
2016	Green Bay	5/5	71	360	5.1	31	0	4	28	7.0	17	0
2017	Seattle	6/3	48	128	2.7	19	0	3	32	10.7	14	0
NFL 1	OTALS	57/51	836	3,563	4.3	60	23	104	932	8.9	67	6
				1	POST	SEAS	ON					
				Rus	shing				Re	eceivin	g	
	Club	G/S	Att	Yds	Avg	LG	TD	No	Yds	Avg.	LG	TD
2013	Green Bay	1/1	21	81	3.9	8	0	2	7	3.5	4	0
2014	Green Bay	2/2	40	174	4.4	29	0	1	10	10.0	10	0
2015	Green Bay	2/2	24	152	6.3	61	1	2	2	1.0	4	0
NEL T	OTALS	5/5	85	407	4.8	61	1	5	19	3.8	10	0

LACY'S GAME-BY-GAME

			F				Receiv	ing				
2013	Opponent	Att	Yds	Avg	LG	TD		Yds	Avg	ĽG	TD	Total
9/8	at San Francisco	14	41	2.9	7	1	1	31	31.0	31	0	72
9/15	Washington	1	10	10.0	10	0	0	0	0.0	0.0	0	10
9/22	at Cincinnati			4.0		active (c				~	~	07
10/6	Detroit	23	99	4.3	13	0	1	-2	-2.0	-2	0	97
10/13	at Baltimore	23	120	5.2	37	0	1	5	5.0	5	0	125
10/20 10/27	Cleveland	22 29	82 94	3.7 3.2	13 17	1 1	5	26	5.2	7 9	0	108 112
10/27	at Minnesota	29	94 150	3.2 6.8	56	1	4 0	18 0	4.5 0.0	9	0 0	150
	Chicago		73			0		11		13		84
11/10 11/17	Philadelphia at N.Y. Giants	24 14	27	3.0 1.9	11 5	1	2 2	21	5.5 10.5	16	0	64 48
		25	110		э 17	1	2	∠ı 48	10.5 8.0		-	158
11/24 11/28	Minnesota at Detroit	10	16	4.4 1.6	4	0	6 2	48 23	8.0 11.5	16 20	0 0	39
12/8	Atlanta	20	65	3.3	11	1	23	23 25	8.3	20 16	0	39 90
12/8	at Dallas	20	00 141	3.3 6.7	60	1	3	25 30	0.3 7.5	34	0	171
12/13	Pittsburgh	15	84	5.6	14t	2	2	6	3.0	5	0	90
12/22	at Chicago	21	66	3.1	17	1	2	15	7.5	8	0	81
	S (15/15)		1,178	4.1	60	11	35	257	7.3	34	0	1,435
1/5	San Francisco	21	81	3.9	8	0	2	7	3.5	4	ŏ	88
PLAYO	FFS (1/1)	21	81	3.9	8	0	2	7	3.5	4	0	88
			_									
				liichina					Receiv	ina		
2014	Opponent		Yds	lushing Avg	LG	TD		Yds	Receiv Avg	LG	TD	Total
2014 9/4	Opponent at Seattle			lushing Avg 2.8					Receiv Avg 3.7		TD 0	Total 45
		Att	Yds	Avg	LG	TD	Rec	Yds	Avg	ĽG		
9/4	at Seattle	Att 12	Yds 34	Avg 2.8	LG 15	TD 0	Rec 3	Yds 11	Avg 3.7	ĽG 12	0	45
9/4 9/14	at Seattle N.Y. Jets	Att 12 13	Yds 34 43	Avg 2.8 3.3	LG 15 10	TD 0 0	Rec 3 2	Yds 11 18	Avg 3.7 9.0	ĽG 12 11	0 0	45 61
9/4 9/14 9/21 9/28 10/2	at Seattle N.Y. Jets at Detroit	Att 12 13 11	Yds 34 43 36 48 105	Avg 2.8 3.3 3.3 2.8 8.1	LG 15 10 17 10 29	TD 0 0 1 2	Rec 3 2 1 1 3	Yds 11 18 9	Avg 3.7 9.0 9.0	ĽG 12 11 9 11 21	0 0 0	45 61 45 59 132
9/4 9/14 9/21 9/28 10/2 10/12	at Seattle N.Y. Jets at Detroit at Chicago	Att 12 13 11 17 13 14	Yds 34 43 36 48 105 40	Avg 2.8 3.3 3.3 2.8 8.1 2.9	LG 15 10 17 10 29 10	TD 0 0 1 2 0	Rec 3 2 1 1 3 0	Yds 11 18 9 11 27 0	Avg 3.7 9.0 9.0 11.0 9.0 0.0	ĽG 12 11 9 11 21 0	0 0 0 0 0	45 61 45 59 132 40
9/4 9/14 9/21 9/28 10/2 10/12 10/19	at Seattle N.Y. Jets at Detroit at Chicago Minnesota at Miami Carolina	Att 12 13 11 17 13 14 12	Yds 34 43 36 48 105 40 63	Avg 2.8 3.3 2.8 8.1 2.9 5.3	LG 15 10 17 10 29 10 11	TD 0 0 1 2 0 1	Rec 3 2 1 1 3 0 3	Yds 11 18 9 11 27 0 10	Avg 3.7 9.0 9.0 11.0 9.0 0.0 3.3	ĽG 12 11 9 11 21 0 5	0 0 0 0 0 0	45 61 45 59 132 40 73
9/4 9/14 9/21 9/28 10/2 10/12 10/19 10/26	at Seattle N.Y. Jets at Detroit at Chicago Minnesota at Miami Carolina at New Orleans	Att 12 13 11 17 13 14 12 13	Yds 34 43 36 48 105 40 63 59	Avg 2.8 3.3 3.3 2.8 8.1 2.9 5.3 4.5	LG 15 10 17 10 29 10 11 19	TD 0 0 1 2 0 1 0	Rec 3 2 1 1 3 0 3 8	Yds 11 18 9 11 27 0 10 123	Avg 3.7 9.0 9.0 11.0 9.0 0.0 3.3 15.4	ĽG 12 11 9 11 21 0 5 67	0 0 0 0 0 0 0	45 61 45 59 132 40 73 182
9/4 9/14 9/21 9/28 10/2 10/12 10/19 10/26 11/9	at Seattle N.Y. Jets at Detroit at Chicago Minnesota at Miami Carolina at New Orleans Chicago	Att 12 13 11 17 13 14 12 13 14	Yds 34 43 36 48 105 40 63 59 50	Avg 2.8 3.3 2.8 8.1 2.9 5.3 4.5 3.6	LG 15 10 17 10 29 10 11 19 16	TD 0 0 1 2 0 1 0 0	Rec 3 2 1 1 3 0 3 8 3	Yds 11 18 9 11 27 0 10 123 68	Avg 3.7 9.0 9.0 11.0 9.0 0.0 3.3 15.4 22.7	ĽG 12 11 9 11 21 0 5 67 56t	0 0 0 0 0 0 0 1	45 61 45 59 132 40 73 182 118
9/4 9/14 9/21 9/28 10/2 10/12 10/19 10/26 11/9 11/16	at Seattle N.Y. Jets at Detroit at Chicago Minnesota at Miami Carolina at New Orleans Chicago Philadelphia	Att 12 13 11 17 13 14 12 13 14 10	Yds 34 43 36 48 105 40 63 59 50 69	Avg 2.8 3.3 2.8 8.1 2.9 5.3 4.5 3.6 6.9	LG 15 10 17 10 29 10 11 19 16 37	TD 0 0 1 2 0 1 0 0 1	Rec 3 2 1 3 0 3 8 3 3	Yds 11 18 9 11 27 0 10 123 68 45	Avg 3.7 9.0 9.0 11.0 9.0 0.0 3.3 15.4 22.7 15.0	ĽG 12 11 9 11 21 0 5 67 56t 32t	0 0 0 0 0 0 0 1 1	45 61 45 59 132 40 73 182 118 114
9/4 9/14 9/21 9/28 10/2 10/12 10/19 10/26 11/9 11/16 11/23	at Seattle N.Y. Jets at Detroit at Chicago Minnesota at Miami Carolina at New Orleans Chicago Philadelphia at Minnesota	Att 12 13 11 17 13 14 12 13 14 10 25	Yds 34 43 36 48 105 40 63 59 50 69 125	Avg 2.8 3.3 2.8 8.1 2.9 5.3 4.5 3.6 6.9 5.0	LG 15 10 17 10 29 10 11 19 16 37 16	TD 0 0 1 2 0 1 0 0 1 1	Rec 3 2 1 1 3 0 3 8 3 3 2	Yds 11 18 9 11 27 0 10 123 68 45 13	Avg 3.7 9.0 9.0 11.0 9.0 0.0 3.3 15.4 22.7 15.0 6.5	ĽG 12 11 9 11 21 0 5 67 56t 32t 10t	0 0 0 0 0 0 1 1	45 61 45 59 132 40 73 182 118 114 138
9/4 9/14 9/21 9/28 10/2 10/12 10/19 10/26 11/9 11/16 11/23 11/30	at Seattle N.Y. Jets at Detroit at Chicago Minnesota at Miami Carolina at New Orleans Chicago Philadelphia at Minnesota New England	Att 12 13 11 17 13 14 12 13 14 10 25 21	Yds 34 43 36 48 105 40 63 59 50 69 125 98	Avg 2.8 3.3 3.3 2.8 8.1 2.9 5.3 4.5 3.6 6.9 5.0 4.7	LG 15 10 17 10 29 10 11 19 16 37 16 24	TD 0 0 1 2 0 1 0 0 1 1 0 0	Rec 3 2 1 1 3 0 3 8 3 2 2	Yds 11 18 9 11 27 0 10 123 68 45 13 17	Avg 3.7 9.0 9.0 11.0 9.0 0.0 3.3 15.4 22.7 15.0 6.5 8.5	ĽG 12 11 9 11 21 0 5 67 56t 32t 10t 12	0 0 0 0 0 0 0 1 1 1	45 61 45 59 132 40 73 182 118 114 138 115
9/4 9/14 9/21 9/28 10/2 10/12 10/19 10/19 11/16 11/23 11/30 12/8	at Seattle N.Y. Jets at Detroit at Chicago Minnesota at Miami Carolina at New Orleans Chicago Philadelphia at Minnesota New England Atlanta	Att 12 13 11 17 13 14 12 13 14 10 25 21 13	Yds 34 43 36 48 105 40 63 59 50 69 125 98 73	Avg 2.8 3.3 3.3 2.8 8.1 2.9 5.3 4.5 3.6 6.9 5.0 4.7 5.6	LG 15 10 17 10 29 10 11 19 16 37 16 24 22	TD 0 0 1 2 0 1 0 0 1 1 0 0 1	Rec 3 2 1 1 3 0 3 8 3 2 2 5	Yds 11 18 9 11 27 0 10 123 68 45 13 17 33	Avg 3.7 9.0 9.0 11.0 9.0 0.0 3.3 15.4 22.7 15.0 6.5 8.5 6.6	ĽG 12 11 9 11 21 0 5 67 56t 32t 10t 12 13	0 0 0 0 0 0 1 1 1 0	45 61 45 59 132 40 73 182 118 114 138 115 106
9/4 9/14 9/21 9/28 10/2 10/12 10/19 10/26 11/9 11/16 11/23 11/30 12/8 12/14	at Seattle N.Y. Jets at Detroit at Chicago Minnesota at Miami Carolina at New Orleans Chicago Philadelphia at Minnesota New England Atlanta at Buffalo	Att 12 13 11 17 13 14 12 13 14 10 25 21 13 15	Yds 34 43 36 48 105 40 63 59 50 69 125 98 73 97	Avg 2.8 3.3 2.8 8.1 2.9 5.3 4.5 3.6 6.9 5.0 4.7 5.6 6.5	LG 15 10 17 10 29 10 11 19 16 37 16 24 22 22	TD 0 0 1 2 0 1 0 0 1 1 0 0 1 1 1	Rec 3 2 1 1 3 0 3 8 3 3 2 2 5 2	Yds 11 18 9 11 27 0 10 123 68 45 13 17 33 11	Avg 3.7 9.0 9.0 11.0 9.0 0.0 3.3 15.4 22.7 15.0 6.5 8.5 6.6 5.5	ĽG 12 11 9 11 21 0 5 67 56t 32t 10t 12 13 12	0 0 0 0 0 1 1 1 0 1 0	45 61 45 59 132 40 73 182 118 114 138 115 106 108
9/4 9/14 9/21 9/28 10/2 10/12 10/19 10/26 11/9 11/16 11/23 11/30 12/8 12/14 12/14	at Seattle N.Y. Jets at Detroit at Chicago Minnesota at Miami Carolina at New Orleans Chicago Philadelphia at Minnesota New England Atlanta at Buffalo at Tampa Bay	Att 12 13 11 17 13 14 12 13 14 10 25 21 13 15 17	Yds 34 43 36 48 105 40 63 59 50 69 125 98 73 97 99	Avg 2.8 3.3 3.3 2.8 8.1 2.9 5.3 4.5 3.6 6.9 5.0 4.7 5.6 6.5 5.8	LG 15 10 17 10 29 10 11 19 16 37 16 24 22 22 44t	TD 0 0 1 2 0 1 0 1 1 0 1 1 1	Rec 3 2 1 1 3 0 3 8 3 2 2 5 2 1	Yds 11 18 9 11 27 0 10 123 68 45 13 17 33 11 5	Avg 3.7 9.0 9.0 11.0 9.0 0.0 3.3 15.4 22.7 15.0 6.5 8.5 6.6 5.5 5.0	ĽG 12 11 9 11 21 0 5 67 56t 32t 10t 12 13 12 5	0 0 0 0 0 1 1 1 0 0	45 61 45 59 132 40 73 182 118 114 138 115 106 108 104
9/4 9/14 9/21 9/28 10/2 10/12 10/19 10/26 11/9 11/16 11/23 11/30 12/8 12/14	at Seattle N.Y. Jets at Detroit at Chicago Minnesota at Miami Carolina at New Orleans Chicago Philadelphia at Minnesota New England Atlanta at Buffalo	Att 12 13 11 17 13 14 12 13 14 12 13 14 10 25 21 13 15 17 26	Yds 34 43 36 48 105 40 63 59 50 69 125 98 73 97 99 100	Avg 2.8 3.3 2.8 3.3 2.8 8.1 2.9 5.3 4.5 3.6 6.9 5.0 4.7 5.6 6.5 5.8 3.8	LG 15 10 17 10 29 10 11 19 16 37 16 24 22 22	TD 0 0 1 2 0 1 0 1 1 0 1 1 1 0	Rec 3 2 1 1 3 0 3 8 3 2 2 5 2 1 3 3 3 3 2 2 5 2 1 3 3 3 3 3 3 3 3 3 3 3 3 3	Yds 11 18 9 11 27 0 10 123 68 45 13 17 33 11 5 26	Avg 3.7 9.0 9.0 11.0 9.0 0.0 3.3 15.4 22.7 15.0 6.5 8.5 6.6 5.5 5.0 8.7	LG 12 11 9 11 21 0 5 67 56t 32t 10t 12 13 12 5 15	0 0 0 0 0 1 1 1 0 1 0	45 61 45 59 132 40 73 182 118 118 115 106 108 104 126
9/4 9/14 9/28 10/2 10/12 10/19 10/26 11/9 11/16 11/23 11/30 12/8 12/14 12/21 12/28 TOTAL	at Seattle N.Y. Jets at Detroit at Chicago Minnesota at Miami Carolina at New Orleans Chicago Philadelphia at Minnesota New England Atlanta at Buffalo at Tampa Bay Detroit S (16/16)	Att 12 13 11 17 13 14 12 13 14 10 25 21 15 17 26 246	Yds 34 43 36 48 105 40 63 59 50 69 125 98 73 97 99 100 1,139	Avg 2.8 3.3 2.8 3.3 2.8 8.1 2.9 5.3 4.5 3.6 6.9 5.0 4.7 5.6 6.5 5.8 3.8 4.6	LG 15 10 17 10 29 10 11 19 16 37 16 24 22 22 22 44t 22 44t	TD 0 0 1 2 0 1 0 1 1 0 1 1 1 0 1 1 9	Rec 3 2 1 1 3 0 3 8 3 2 2 5 2 1 3 42 42	Yds 11 18 9 11 27 0 10 123 68 45 13 17 33 11 5 26 427	Avg 3.7 9.0 9.0 11.0 9.0 1.0 9.0 3.3 15.4 22.7 15.0 6.5 8.5 5.0 8.7 10.2	LG 12 11 9 11 21 0 5 67 56t 32t 10t 12 13 12 5 15 67t	0 0 0 0 0 0 0 0 1 1 1 0 0 0 0 4	45 61 45 59 132 40 73 182 118 118 115 106 108 104 126 1,566
9/4 9/14 9/21 10/2 10/12 10/19 10/26 11/9 11/16 11/23 11/30 12/8 12/14 12/21 12/28 TOTAL 1/11	at Seattle N.Y. Jets at Detroit at Chicago Minnesota at Miami Carolina at New Orleans Chicago Philadelphia at Minnesota New England Atlanta at Buffalo at Tampa Bay Detroit S (16/16) Dallas	Att 12 13 11 17 13 14 12 13 14 10 25 21 13 15 17 26 246 19	Yds 34 43 36 48 105 40 63 59 50 69 125 98 73 97 99 100 1,139 101	Avg 2.8 3.3 2.8 8.1 2.9 5.3 4.5 3.6 6.9 5.0 4.7 5.6 6.5 5.8 3.8 4.6 5.3	LG 15 10 17 10 29 10 11 19 16 37 16 24 22 22 44t 22 24 44t 29	TD 0 0 1 2 0 1 1 0 0 1 1 1 0 1 1 1 0 9 0	Rec 3 2 1 1 3 0 3 8 3 3 2 2 5 2 1 3 42 1 3 42 1 1 1 3 0 3 8 3 3 2 2 5 2 1 1 3 0 3 8 3 3 2 1 1 3 0 3 8 3 3 2 1 5 2 1 1 3 0 3 8 3 3 2 2 1 3 8 3 3 3 2 2 5 5 2 1 1 3 8 3 3 2 2 5 5 2 1 1 3 8 3 3 3 2 2 5 5 2 1 1 3 8 3 3 2 2 5 5 2 1 1 3 8 3 3 3 2 2 5 5 1 1 3 3 3 2 2 5 5 2 1 1 3 3 3 2 2 5 5 2 1 3 3 3 2 2 5 5 2 1 3 3 3 2 2 1 3 3 2 2 1 3 3 3 2 2 1 3 3 3 2 2 5 5 2 1 3 3 3 2 2 1 3 3 3 3 2 2 1 3 3 3 2 2 1 3 3 3 3 2 2 1 3 3 3 3 3 2 2 1 3 3 3 3 2 2 1 1 3 3 3 3 2 2 1 3 3 3 3 3 3 3 3 3 3 3 3 3	Yds 11 18 9 11 27 0 10 123 68 45 13 17 33 11 5 26 427 10	Avg 3.7 9.0 9.0 11.0 9.0 1.0 9.0 3.3 15.4 22.7 15.0 6.5 8.5 5.0 8.7 10.2 10.0	LG 12 11 9 11 21 0 5 67 56t 32t 10t 12 13 12 5 15 67t 10	0 0 0 0 0 0 0 0 1 1 1 1 0 0 0 0 4 0	45 61 45 59 132 40 73 182 118 114 138 115 106 108 104 126 1,566 111
9/4 9/14 9/21 10/2 10/12 10/12 10/19 11/16 11/23 11/30 12/8 12/14 12/21 12/28 TOTALL 1/11 1/18	at Seattle N.Y. Jets at Detroit at Chicago Minnesota at Miami Carolina at New Orleans Chicago Philadelphia at Minnesota New England Atlanta at Buffalo at Tampa Bay Detroit S (16/16)	Att 12 13 11 17 13 14 12 13 14 10 25 21 15 17 26 246	Yds 34 43 36 48 105 40 63 59 50 69 125 98 73 97 99 100 1,139	Avg 2.8 3.3 2.8 3.3 2.8 8.1 2.9 5.3 4.5 3.6 6.9 5.0 4.7 5.6 6.5 5.8 3.8 4.6	LG 15 10 17 10 29 10 11 19 16 37 16 24 22 22 22 44t 22 44t	TD 0 0 1 2 0 1 0 1 1 0 1 1 1 0 1 1 9	Rec 3 2 1 1 3 0 3 8 3 2 2 5 2 1 3 42 42	Yds 11 18 9 11 27 0 10 123 68 45 13 17 33 11 5 26 427	Avg 3.7 9.0 9.0 11.0 9.0 1.0 9.0 3.3 15.4 22.7 15.0 6.5 8.5 5.0 8.7 10.2	LG 12 11 9 11 21 0 5 67 56t 32t 10t 12 13 12 5 15 67t	0 0 0 0 0 0 0 0 1 1 1 0 0 0 0 4	45 61 45 59 132 40 73 182 118 118 115 106 108 104 126 1,566

Rushing

Rush Attempts: 29 at Minnesota (10/27/13) Rush Yards: 150 vs. Chicago (11/4/13) Longest Rush: 60 at Dallas (12/15/13) Most Rush TDs: 2 twice, last vs. Minnesota (10/2/14) Most Rec. TDs: 1 six times, last at Arizona (12/27/15)

LACY'S SINGLE-GAME HIGHS

Receiving Most Rec.: 8 at New Orleans (10/26/14) Most Rec. Yards: 123 at New Orleans (10/26/14) Longest Reception: 67 at New Orleans (10/26/14)

			F	lushing					Receiv	ing			
2015	Opponent	Att	Yds	Avg	LG	TD	Rec	Yds	Avg	ĽG	TD	Total	
9/13	at Chicago	19	85	4.5	16	1	2	14	7.0	9	0	99	
9/20	Seattle	3	9	3.0	8	0	0	0	0.0	0	0	9	
9/28	Kansas City	10	46	4.6	13	0	3	41	13.7	26	0	87	
10/4	at San Francisco	18	90	5.0	15	0	1	3	3.0	3	0	93	
10/11	St. Louis	13	27	2.1	8	0	1	8	8.0	8	0	35	
10/18	San Diego	4	3	0.8	3	0	2	17	8.5	12	0	20	
11/1	at Denver	11	38	3.5	15	1	1	9	9.0	0	0	47	
11/8	at Carolina	5	10	2.0	7	0	0	0	0.0	0	0	10	
11/15	Detroit					active (g	roin)						
11/22	at Minnesota	22	100	4.5	27	0	1	6	6.0	6	0	106	
11/26	Chicago	17	105	6.2	29	0	4	34	8.5	25t	1	139	
12/3	at Detriot	5	4	0.8	2	0	1	-3	-3.0	-3	0	1	
12/13	Dallas	24	124	5.2	24	1	1	24	24.0	24	0	148	
12/20	at Oakland	11	23	2.1	8	0	0	0	0.0	0	0	23	
12/27	at Arizona	12	60	5.0	25	0	1	28	28.0	28t	1	88	
1/3	Minnesota	13	34	2.6	11	0	2	7	3.5	14	0	41	
	S (15/12)	187	758	4.1	29	3	20	188	9.4	28t	2	946	
1/10	at Washington	12	63	5.3	30	1	0	0	0.0	0	0	63	
1/16	at Arizona	12	89	7.4	61	0	2	2	1.0	4	0	91	
PLAYC	FF TOTALS (2/2)	24	152	6.3	61	1	2	2	1.0	4	0	154	
				ushing					Receiv	ing			
2016	Opponent	Att	Yds	Avg	LG	TD			Avg	LG	TD	Total	
9/11	at Jacksonville	14	61	4.4	28	0	1	17	17.0	17	0	78	
9/18	at Minnesota	12	50	4.2	13	0	Ö	0	0.0	0	õ	50	
9/25	Detroit	17	103	6.1	25	Ő	1	2	2.0	2	Õ	105	
10/9	N.Y. Giants	11	81	7.4	31	0	1	3	3.0	3	õ	84	
10/16	Dallas	17	65	3.8	25	Ő	1	6	6.0	6	Õ	71	
Games			50			Reserve	(ankle)		5.0	0	•		
TOTAL		71	360	5.1	31	0	4	28	7.0	17	0	388	



LANE'S 2017 SEASON

at GB (9/10): Started at RCB in base and had one solo tackle before being ejected after apparently throwing a punch at an opponent. SF (9/17): Started at RCB and had five solo stops. Indy (10/1): Started at RCB, but left the game early with a groin injury. at LA (10/8): Inactive (groin). at NYG (10/22): Inactive (groin). Wash (11/5): Inactive.

LANE'S 2017 GAME-BY-GAME

Game	G/S	т	s	Α	QB	Yds.	QH	Int.	Yds.	PD	FF	FR	Yds.
at GB (9/10)	1/1	1	1	0	0.0	0.0	0	0	0	0	0	0	0
SF (9/17)	1/1	5	5	0	0.0	0.0	0	0	0	0	0	0	0
at Ten (9/24)	1/1	3	3	0	0.0	0.0	0	0	0	0	0	0	0
Indy (10/1)	1/1	0	0	0	0.0	0.0	0	0	0	0	0	0	0
at LA (10/8)	0/0	Ina	ctive	(Gr	oin)								
at NYG (10/2	2)0/0	Ina	ctive	(Gr	oin)								
Hou (10/29)	1/0	0	0	0	0.0	0.0	0	0	0	0	0	0	0
Wash (11/5)	0/0	Ina	ctive										
Totals	5/4	9	9	0	0.0	0.0	0	0	0	0	0	0	0

LANE'S NFL RECORD

		Та	ckles	3	Sa	cks	I	Interd	ceptio	ns					
Club	G/S	Tkl	So	Ast	QB	Yds	No	Yds	Avg	LG	TD	PD	FF	FR \	íds 🛛
2012 Seattle	13/3	10	5	5	0.0	0.0	0	0	0.0	0	0	0	0	0	0
2013 Seattle	15/0	12	9	3	0.0	0.0	0	0	0.0	0	0	4	0	0	0
2014 Seattle	7/1	12	8	4	0.0	0.0	0	0	0.0	0	0	3	1	0	0
2015 Seattle	6/2	11	10	1	0.0	0.0	2	60	30.0	54	0	6	0	0	0
2016 Seattle	16/9	46	33	13	0.0	0.0	0	0	0.0	0	0	3	0	0	0
2017 Seattle	5/4	9	9	0	0.0	0.0	0	0	0.0	0	0	0	0	0	0
NFL TOTALS	62/19	100	74	26	0.0	0.0	2	60	30.0	54	0	16	1	0	0

POSTSEASON

. . .

		Ia	скіе	s	Sa	CKS		nter	ceptio	ns						
Club	G/S	Tkl	So	Ast	QB	Yds	No	Yds	Avg	LG	TD	PD	FF	FR Y	Y ds	
2012 Seattle	2/0			S	Specia	al Tean	ns Only	у								
2013 Seattle	3/0	1	1	0	0.0	0.0	0	0	0.0	0	0	0	0	0	0	
2014 Seattle	3/0	7	5	2	0.0	0.0	1	14	14.0	14	0	1	0	0	0	
2015 Seattle	2/1	4	2	2	0.0	0.0	0	0	0.0	0	0	1	0	0	0	
2016 Seattle	2/1	7	5	2	0.0	0.0	0	0	0.0	0	0	0	0	0	0	
NFL TOTALS	12/2	19	13	6	0.0	0.0	1	14	14.0	14	0	2	0	0	0	

LANE'S SINGLE-GAME HIGHS

Tackles: 7 at Arizona (10/23/16) Sacks: None Int.: 1 twice, last at Arizona (1/3/16) FF: 1 vs. Arizona (11/23/14) FR: None

ADDITIONAL STATS

Special Teams Tackles: 2012 (5), 2013 (13), 2014 (1), 2015 (1), 2016 (3); Career: (23). Postseason Special Teams Tackles: 2012 (2), 2013 (3), 2014 (3), 2015 (0); Career: (8).



LOCKETT'S 2017 SEASON

at GB (9/10): Saw action at WR and as the punt and kickoff returner. Averaged 30.3 yards on three kickoff returns. SF (9/17): Led team with 64 receiving yards and tied for team high with six catches. Indy (10/1): Led team with 67 receiving yards on four catches. Hou (10/29): Tied for team lead with six receptions and led team with 121 yards. Had key 19-yard reception on game-winning drive that set up the go-head 18-yard TD on the very next play.

2017	Opponent	No	Yds	Avg	LG	TD
09/10	at Green Bay	1	8	8.0	8	0
09/17	San Francisco	6	64	10.7	22	0
09/24	at Tennessee	2	30	15.0	16	0
10/01	Indianapolis	4	67	16.8	41	0
10/08	at L.A. Rams	3	26	8.7	12	0
10/22	at N.Y. Giants	4	29	7.3	14	0
10/29	Houston	6	121	20.2	54	0
11/05	Washington	2	10	5.0	6	0
TOTAL	.S (8/4)	28	355	12.7	54	0
Additi	onal Stats: Rus	hing	:7 fo	r 44 y	ards	(6.3
avu) w	ith a long of 22					

avg) with a long of 22.

LOCKETT'S NFL RECORD

Year	Club	G/\$	s	No		Yds		Avg	LC	3	TD)
2015	Seattle	16/	8	51		664		13.0	49	t	6	6
2016	Seattle	15/	9	41		597		14.6	57	ťt	1	l
2017	Seattle	8/-	4	28		355		12.7	5	4	()
NFL	TOTALS	39/2	1	120		1,616		13.5	57	t	7	7
				Kicka	off Ret	turns			Punt	Retur	ns	
Year	Club	G/S	No	Yds	Avg	LG	TD	No	Yds	Avg	LG	TD
2015	Seattle	16/8	33	852	25.8	105t	1	40	379	9.5	66	1
2016	Seattle	15/9	23	606	26.3	46	0	29	243	8.4	62	0
2017	Seattle	8/4	12	263	21.9	43	0	20	139	7.0	21	0
NFL TO	OTALS	39/21	68	1,721	25.3	105t	1	89	761	8.6	66	1
					POS	TSEA	SON					
Year	Club	G/3	s	No		Yds		Avg	LC	3	ТС)
2015	Seattle	2/	0	4		110		27.5	3	5	1	I
NFL	TOTALS	2/	0	4		110		27.5	3	5	1	I
				Kicka	off Re	turns			Punt	Retur	ns	
Year	Club	G/S	No	Yds	Avg	LG	TD	No	Yds	Avg	LG	TD
2015	Seattle	2/0	4	104	26.0	50	0	4	18	4.5	8	0
NFL TO	DTALS	2/0	4	104	26.0	50	0	4	18	4.5	8	0

LOCKETT'S SINGLE-GAME HIGHS

Most Rec.: 7, 2 Times, Last vs. L.A. Rams (12/15/16) Most TDs: 2, 2 Times, Last at Baltimore (12/13/15) Longest Rec.: 57t vs. L.A. Rams (12/15/16)

ADDITIONAL STATS

Rushing: 2015: (Rushed 5 times for 20 yards, 4.0 avg., with a long of 8.), 2016: (Rushed 6 times for 114 yards, 19.0 avg, with a long of 75 and 1 TD), 2017: (Rushed 7 times for 44 yards, 6.3 avg. with a long of 22); Career: (Rushed 18 times for 178 yards, 9.9 avg, with a long of 75 and 1 TD).

LOCKETT'S GAME-BY-GAME RECEIVING

2015	Opponent	No	Yds	Avg	LG	TD	2016	Opponent	No	Yds	Avg	LG	TD
9/13	at St. Louis	4	34	8.5	12	0	9/11	Miami	3	17	5.7	6	0
9/20	at Green Bay	2	17	8.5	17	Ō	9/18	at L.A. Rams	4	99	24.8	53	Ō
9/27	Chicago	0	0	0.0	0	0	9/25	San Francisco	0	0	0.0	0	0
10/5	Detroit	4	58	14.5	23	0	10/2	at N.Y. Jets	1	13	13.0	13	0
10/11	at Cincinnati	2	29	14.5	22	0	10/16	Atlanta	3	23	7.7	10	0
10/18	Carolina	0	0	0.0	0	0	10/23	at Arizona	2	13	6.5	8	0
10/22	at San Francisco	5	79	15.8	43t	1	10/30	at New Orleans	4	32	8.0	10	0
11/1	at Dallas	3	36	12.0	16	0	11/7	Buffalo	1	17	17.0	17	0
11/15	Arizona	1	7	7.0	7	0	11/13	at New England	3	72	24.0	36	0
11/22	San Francisco	4	48	12.0	24t	2	11/20	Philadelphia	2	39	19.5	30	0
11/29	Pittsburgh	3	38	12.7	16	0	11/27	at Tampa Bay	0	0	0.0	0	0
12/6	at Minnesota	7	90	12.9	29	0	12/4	Carolina	5	63	12.6	40	0
12/13	at Baltimore	6	104	17.3	49t	2	12/11	at Green Bay	4	41	10.3	15	0
12/20	Cleveland	5	55	11.0	27t	1	12/15	L.A. Rams	7	130	18.6	57t	1
12/27	St. Louis	3	33	11.0	16	0	12/24	Arizona	2	38	19.0	28	0
1/3	at Arizona	2	36	18.0	36	0	TOTAI	LS (15/9)	41	597	14.6	57t	1
TOTAL	LS (16/8)	51	664	13.0	49t	6							
1/10	at Minnesota	1	35	35.0	35	0							
1/17	at Carolina	3	75	25.0	33t	1							
PLAY	OFF TOTALS (2/0)	4	110	27.5	35	1							

49 Seahawks 2017 Media Guide



McDONALD'S 2017 SEASON

MCDONAL D'S NEL RECORD

Was placed on IR (knee) September 27. at GB (9/10): Saw limited action at linebacker and a key member of special teams. SF (9/17): Saw action on special teams and had a tackle. at Ten (9/24): Injured knee on opening kickoff and did not return.

McDONALD'S 2017 GAME-BY-GAME

Game at GB (9/10)	G/S 1/0	-	-			Yds. 0.0	ОН 0	Int. 0	Yds. 0	PD 0	FF 0	FR 0	Yds. 0		
SF (9/17)	1/0	Sp	Special Teams Only												
at Ten (9/24)	1/0	Sp	ecial	Tear	ns Or	nlý									
Totals	3/0	0	0	0	0.0	0.0	0	0	0	0	0	0	0		
Additional	Stats: S	Specia	al Tea	ims ⁻	Tackle	s: 1.									

MCDONAL															
		Та	ckle	s	Sa	cks		Interd	eptio	ns					
Club	G/S	Tkl	So	Ast	QB	Yds	No	Yds	Avg	LG	TD	PD	FF	FR `	Y ds
2014 Indianapolis	12/0	0	0	0	0.0	0.0	0	0	0.0	0	0	0	0	0	0
2015 Indianapolis	1/0	1	0	1	0.0	0.0	0	0	0.0	0	0	0	0	0	0
New England	1/0	0	0	0	0.0	0.0	0	0	0.0	0	0	0	0	0	0
Oakland	1/0	0	0	0	0.0	0.0	0	0	0.0	0	0	0	0	0	0
2016 Seattle	14/0	0	0	0	0.0	0.0	0	0	0.0	0	0	1	0	0	0
2017 Seattle	3/0	0	0	0	0.0	0.0	0	0	0.0	0	0	0	0	0	0
NFL TOTALS	32/0	1	0	1	0.0	0.0	0	0	0.0	0	0	1	0	0	0
					POS	TSEA	SOI	N							
		Та	ckle	s	Sa	cks		Interd	eptio	ns					
Club	G/S	Tkl	So	Ast	QB	Yds	No	Yds	Avg	LG	TD	PD	FF	FR `	Yds
2014 Indianapolis	3/0	0	0	0	0.0	0.0	0	0	0.0	0	0	0	0	0	0
2016 Seattle	2/0	0	0	0	0.0	0.0	0	0	0.0	0	0	0	0	0	0
NFL TOTALS	5/0	0	0	0	0.0	0.0	0	0	0.0	0	0	0	0	0	0

McDONALD'S SINGLE-GAME HIGHS

Tackles: 1 vs. New Orleans (10/25/15) Sacks: None Int.: None

FF: None FR: None

ADDITIONAL STATS

Special Teams Tackles: 2014 (13), 2015 (0), 2016 (8), 2017 (1); Career: 22.



BRADLEY **McDOUGALD** SAFETY

Height 6-1 Weight 215 College Kansas Seasons Born Hometown Pronunciation

NFL 5th, Seahawks 1st November 15, 1990 Columbus, Ohio mick-D00-gull

McDOUGALD'S NFL RECORD

at GB (9/10): Saw limited action at safety and a key member of special teams. SF (9/17): Saw action as a third safety on defense and and had three special teams tackles. Indy (10/1): Assisted on two tackles and had a special teams stop. at NYG (10/22): Had a season-high three tackles. Hou (10/29): Had one solo stop and a special teams stop. Replaced Earl Thomas (hamstring) at FS in the game's final two drives. Wash (11/5): Made first start for Seattle at FS in place of Thomas (hamstring) and had five tackles.

			M	c DO I	JGAL	D'S 20	17 GA	ME-B\	-GAME				
Game	G/S	т	S	Α	QB	Yds.	QH	Int.	Yds.	PD	FF	FR	Yds.
at GB (9/10)	1/0	0	0	0	0.0	0.0	0	0	0	0	0	0	0
SF (9/17)	1/0	0	0	0	0.0	0.0	0	0	0	0	0	0	0
at Ten (9/24)	1/0	1	1	0	0.0	0.0	0	0	0	0	0	0	0
Indy (10/1)	1/0	2	0	2	0.0	0.0	0	0	0	0	0	0	0
at LA (10/8)	1/0	0	0	0	0.0	0.0	0	0	0	0	0	0	0
at NYG (10/22	2)1/0	3	3	0	0.0	0.0	0	0	0	0	0	0	0
Hou (10/29)	1/0	1	1	0	0.0	0.0	0	0	0	0	0	0	0
Wash (11/5)	1/1	5	2	3	0.0	0.0	0	0	0	0	0	0	0
Totals	8/1	12	7	5	0.0	0.0	0	0	0	0	0	0	0
Additional 9	Stats:	Specia	l Tea	ims'	Tackle	s: 7.							

Additional Stats: Special learns lackles: /.

McDOUGALD'S NFL RECORD

			Та	ckle	s	Sa	cks	1	nterc	eptio	ns					
	Club	G/S	Tkl	So	Ast	QB	Yds	No	Yds	Avg	LG	TD	PD	FF	FR \	Yds
2013	Kansas City	1/0	0	0	0	0.0	0.0	0	0	0.0	0	0	0	0	0	0
	Tampa Bay	3/0	0	0	0	0.0	0.0	0	0	0.0	0	0	0	0	0	0
2014	Tampa Bay	15/5	46	37	9	0.0	0.0	1	0	0.0	0	0	7	0	0	0
2015	Tampa Bay	16/15	87	67	20	0.0	0.0	2	1	0.5	1	0	4	0	0	0
2016	Tampa Bay	16/16	91	79	12	0.0	0.0	2	32	16.0	32	0	10	0	1	6
2017	Seattle	8/1	12	7	5	0.0	0.0	0	0	0.0	0	0	0	0	0	0
NFL 1	TOTALS	59/37	236	190	46	0.0	0.0	5	33	6.6	32	0	21	0	1	6

McDOUGALD'S SINGLE-GAME HIGHS Tackles: 15 at Carolina (12/14/14)

Sacks: None Int.: 1 five times, last vs. Seattle (11/27/16) FF: None FR: 1 vs. Chicago (11/13/16)

ADDITIONAL STATS

Special Teams Tackles: 2014 (4), 2017 (7); Career: (11).



McDOWELL'S 2017 SEASON

Began the season on NFI.



TANNER McEVOY WIDE RECEIVER

Height Weight College Seasons Born Hometown

6-6	
230	
Wisconsin	
NFL 2nd, Seahawks 2n	d
January 26, 1993	
Hillsdale, N.J.	

McEVOY'S 2017 SEASON

at GB (9/10): Saw action at WR and on special teams. at LA (10/8): Had a special teams tackle and passed for an interception on an end-around-pass. Hou (10/29): Had first reception of the season, a career-long 53-yarder. Also had a special teams stop and forced fumble.

2017	Opponent	No	Yds	Avg	LG	TD	2016	Opponent	No	Yds	Avg	LG	TD
09/10	at Green Bay	0	0	0.0	0	0	09/11	Miami	0	0	0.0	0	0
09/17	San Francisco	0	0	0.0	0	0	09/18	at L.A. Rams	- II	nactive			
09/24	at Tennessee	0	0	0.0	0	0	09/25	San Francisco	0	0	0.0	0	0
10/01	Indianapolis	0	0	0.0	0	0	10/02	at N.Y. Jets	1	42	42.0	42t	1
10/08	at L.A. Rams	0	0	0.0	0	0	10/16	Atlanta	1	17	17.0	17	0
10/22	at N.Y. Giants	0	0	0.0	0	0	10/23	at Arizona	1	10	10.0	10	0
10/29	Houston	1	53	53.0	53	0	10/30	at New Orleans	0	0	0.0	0	0
11/05	Washington	1	10	10.0	10	0	11/07	Buffalo	0	0	0.0	0	0
TOTAL	_S (8/0)	2	63	31.5	53	0	11/13	at New England	li	nactive			
Addit	tional Stats: S	specia	al Tean	ns Tack	des: 3	3,	11/20	Philadelphia	0	0	0.0	0	0
FF.							11/27	at Tampa Bay	0	0	0.0	0	0
							12/04	Carolina	1	14	14.0	14	0
							12/11	at Green Bay	3	41	13.7	21t	1
							12/15	L.A. Rams	0	0	0.0	0	0
							12/24	Arizona	0	0	0.0	0	0
							1/1/17	at San Francisco	2	16	8.0	9	0
							TOTAL	_S (14/0)	9	140	15.6	42t	2

				TOTAL	.S (14/0) 9 140 15.6 42t 2					
				01/07	Detroit	0	0	0.0	0	0
				01/14	at Atlanta	0	0	0.0	0	0
				TOTAL	S (2/0)	0	0	0.0	0	0
McE	voy's	NFL F	RECOR	RD						
Year	Club	G/S	No	Yds	Avg	L	G	TD)	
2016	Seattle	14/0	9	140	15.6	42	2t	2		
2017	Seattle	8/0	2	63	31.5	5	3	C	1	
NFL TO	DTALS	22/0	11	203	18.5	5	3	2	2	_
			PO	STSEASO	N					
Year	Club	G/S	No	Yds	Avg	L	G	TD)	
2016	Seattle	2/0	0	0	0.0		0	C	1	
NFL TO	DTALS	2/0	0	0	0.0		0	0		_

McEVOY'S SINGLE-GAME HIGHS

Most Rec.: 3 at Green Bay (12/11/16) Most TDs: 1, 2 Time, Last Green Bay (12/11/16) Most Yards: 53 vs. Houston (10/29/17) Longest Reception: 53 vs. Houston (10/29/17)

ADDITIONAL STATS

Special Teams Tackles: 2016 (blocked punt), 2017 (3, FF); Career: 3, FF, blocked punt. Passing: 2016 (1-1, 43 yards), 2017 (0-1, INT) Career: (1-2, 43 yards, INT).



McKISSIC'S 2017 SEASON

at GB (9/10): Inactive. SF (9/17): Inactive. at Ten (9/24): Inactive. Indy (10/1): Active for first game of 2017 in place of C.J. Prosise (ankle) and first touch on offense resulted in a 30-yard TD run. Also had a 27-yard TD reception late in the game on a fourth down play.

			R	ushing					Receivi	ng			
2017	Opponent	Att	Yds	Avg	LG	TD	Rec	Yds	Avg	ĽG	TD	Total	
09/10	at Green Bay	In	active										
09/17	San Francisco	In	active										
09/24	at Tennessee	In	active										
10/01	Indianapolis	4	38	9.5	30t	1	1	27	27.0	27t	1	65	
10/08	at L.A. Rams	2	0	0.0	3	0	3	36	12.0	21	0	36	
10/22	at N.Y. Giants	3	10	3.3	10	0	2	23	11.5	16	0	33	
10/29	Houston	4	6	1.5	4	0	1	6	6.0	6	0	12	
11/05	Washington	3	12	4.0	6	0	2	14	7.0	9	0	26	
TOTAL	S (5/0)	16	66	4.1	30t	1	9	106	11.8	27t	1	172	

Additional Stats: Special Teams Tackles: 1.

McKISSIC'S NFL RECORD

				Receiving													
Club	G/S	Att	Yds	Avg	LG	TD	No	Yds	Avg	LG	TD						
2016 Seattle	1/0	1	2	2.0	2	0	2	16	8.0	10	0						
2017 Seattle	5/0	16	66	4.1	30t	1	9	106	11.8	27t	1						
NFL TOTALS	6/0	17	68	4.0	30t	1	11	122	11.1	27t	1						
				POST	POSTSEASON												
Rushing Receiving																	
			Rus	shing				R	eceivin	g							
Club	G/S	Att	Rus Yds	shing Avg	LG	TD	No	Ro Yds	eceivin Avg.	•	TD						
Club 2016 Seattle	G/S 2/0	Att 1		•	LG 3	TD 0	No 1			•	TD 0						

McKISSIC'S SINGLE-GAME HIGHS

Rushing

Rush Attempts: 4 vs. Indianapolis (10/1/17) Rush Yards: 38 vs. Indianapolis (10/1/17) Longest Rush: 30 vs. Indianapolis (10/1/17) Most Rush TDs: 1 vs. Indianapolis (10/1/17)

Longest Reception: 27 vs. Indianapolis (10/1/17) Most Rec. TDs: 1 vs. Indianapolis (10/1/17) ADDITIONAL STATS

Most Rec.: 3 at L.A. Rams (10/8/17)

Most Rec. Yards: 36 at L.A. Rams (10/8/17)

Receiving

Special Teams Tackles: 2017 (1); Career: 1.

 Big
 TRE MADDEN

 FULLBACK
 Fullback

 Bight
 6-0

 Seasons
 Southern California

 Born
 NFL 2nd, Seahawks 2nd

 August 16, 1993
 Aliso Viejo, Calif.

MADDEN'S 2017 SEASON

at GB (9/10): Made first-career start at FB. SF (9/17): Started at FB. at Ten (9/24): Had a special teams tackle. at NYG (10/22): Had first-career scrimmage touch on a reception. Hou (10/29): Started third game of the season and had 66-yard reception. Also led the team with three special teams tackles.

		Receiving										
2017	Opponent	Att	Yds	Avg	LG	TD	Rec	Yds	Avg	ĽG	TD	Total
09/10	at Green Bay	0	0	0.0	0	0	0	0	0.0	0	0	0
09/17	San Francisco	0	0	0.0	0	0	0	0	0.0	0	0	0
09/24	at Tennessee	0	0	0.0	0	0	0	0	0.0	0	0	0
10/01	Indianapolis	0	0	0.0	0	0	0	0	0.0	0	0	0
10/08	at L.A. Rams	0	0	0.0	0	0	0	0	0.0	0	0	0
10/22	at N.Y. Giants	0	0	0.0	0	0	1	-1	-1.0	-1	0	-1
10/29	Houston	0	0	0.0	0	0	1	66	66.0	66	0	66
11/05	Washington	0	0	0.0	0	0	0	0	0.0	0	0	0
TOTAL	S (8/3)	0	0	0.0	0	0	2	65	32.5	66	0	65

Additional Stats: Special Teams Tackles: 5.

MADDEN'S NFL RECORD

Rushing

Rush Attempts: None

Rush Yards: None

Longest Rush: None

Most Rush TDs: None

				Receiving							
Club	G/S	Att	Yds	Avg	LG	TD	No	Yds	Avg	LG	TD
2016 Seattle	Injur	ed Res	serve	-					-		
2017 Seattle	8/3	0	0	0.0	0	0	2	65	32.5	66	0
NFL TOTALS	8/3	0	0	0.0	0	0	2	65	32.5	66	0

MADDEN'S SINGLE-GAME HIGHS

Receiving

Most Rec.: 1, 2 Times, Last vs. Houston (10/29/17) Most Rec. Yards: 66 vs. Houston (10/29/17) Longest Reception: 66 vs. Houston (10/29/17) Most Rec. TDs: None

ADDITIONAL STATS

Special Teams Tackles: 2017 (5); Career: 5.

Special leams lackles: 2017 (1); C



NFL TRANSACTIONS:

05/11/15:	Signed with Kansas City as undrafted rookie free agent
09/01/15:	Placed on IR
02/16/16:	Activated from IR
10/18/16:	Placed on IR
12/21/16:	Designated to return from IR
12/30/16:	Activated from IR
09/02/17:	Waived by Kansas City
09/03/17:	Claimed off waivers by Miami
09/26/17:	Waived by Miami
09/27/17:	Claimed off waivers by Seattle
	,

NFL CAREER HIGHLIGHTS:

• Originally signed with Kansas City as an undrafted free agent on May 11, 2015.

 Was waived by Kansas City following training camp in 2017 and was claimed by Miami. Saw action in two games for the Dolphins, all on special teams.

• Started the first five games of 2016 for the Chiefs totalling 22 tackles and two passes

defensed before before being placed on injured reserve. Returned from IR the final week of the regular season but was inactive. Saw action in one postseason game in 2016.

• Spent the entire 2015 season on injured reserve.

COLLEGE: Played in 46 games (35 starts), recording 250 tackles (125 solo), including 3.5 sacks (-22 yards) and 14 tackles for loss in four seasons at Akron. Also had four interceptions returned 34 yards, 14 pass breakups and two forced fumbles. Returned one interception for a touchdown in 2013.

PERSONAL: Four-year letterwinner at Danville High School in Danville, III. Earned first-team allconference and all-area honors and was named all-area player of the year as a senior after he recorded 153 tackles. Played in the 2010 East-West All-Star Game. Member of two conference championship teams his junior and senior seasons. Also was a three-year letterwinner in basketball and a two-year letter-winner in baseball.

MARCH-LILLARD'S 2017 SEASON

Claimed off waivers from Miami on September 27. Waived October 7. at Indy (10/1): Saw action in first game with Seattle, all on special teams.

MARCH-LILLARD'S 2017 GAME-BY-GAME

Game With Miami	G/S	т	5 A	QB	Yds.	QH	Int.	Yds.	PD	FF	FR	Yds.
at LAC (9/17)	1/0	Speic	alTea	ms On	nly							
at NYJ (9/24) With Seattle	1/0	Speci	al Tea	ms On	ly							
Indy (10/1)	1/0	Speci	al Tea	ms On	ıly							
Totals	3/0	0 0) ()	0.0	0.0	0	0	0	0	0	0	0

Additional Stats: Special Teams Tackles: 1.

MARCH-LILLARD'S NFL RECORD

		Та	ckle	s	Sa	cks	I	Interd	eptio	ns					
Club	G/S	Tkl	So	Ast	QB	Yds	No	Yds	Avg	LG	TD	PD	FF	FR \	/ds
2015 Kansas City	0/0	1	njure	ed Re	serve	;									
2016 Kansas City	5/5	22	15	7	0.0	0.0	0	0	0.0	0	0	2	0	0	0
2017 Miami	2/0	0	0	0	0.0	0.0	0	0	0.0	0	0	0	0	0	0
Seattle	1/0	0	0	0	0.0	0.0	0	0	0.0	0	0	0	0	0	0
NFL TOTALS	8/0	22	15	7	0.0	0.0	0	0	0.0	0	0	2	0	0	0
					POS	TSEA	SO	I							
		Та	ckle	s	Sa	cks	1	Interd	eptio	ns					
Club	G/S	Tkl	So	Ast	QB	Yds	No	Yds	Avg	LG	TD	PD	FF	FR \	íds 🖌
2015 Kansas City	0/0	h	njure	d Re	serve										
2016 Kansas City	1/0	0	0	0	0.0	0.0	0	0	0.0	0	0	0	0	0	0
NFL TOTALS	1/0	0	0	0	0.0	0.0	0	0	0.0	0	0	0	0	0	0

MARCH-LILLARD'S SINGLE-GAME HIGHS

Tackles: 9 vs. San Diego (9/11/16)	FF: None
Sacks: None	FR: None
Int.: None	

ADDITIONAL STATS

Special Teams Tackles: 2017 (1); Career: 1.



Reece oh-dee-AHM-bo

ODHIAMBO'S 2017 SEASON

at GB (9/10): Made first-career start at LT. SF (9/17): Started at LT. at Ten (9/24): Started at LT. Indy (10/1): Started at LT and helped lead team to 477 total yards, including a season high 194 rushing yards. Wash (11/5): Inactive.



TYLER OTT LONG SNAPPER

Height Weight

College

Seasons

Born

6-3 253 Harvard NFL 3rd, Seahawks 2nd February 28, 1992 Hometown Tulsa, Okla.

OTT'S 2017 SEASON

at GB (9/10): Handled snapping duties. SF (9/17): Handled snapping duties. at Ten (9/24): Handled snapping duties. Indy (10/1): Handled snapping duties. at LA (10/8): Handled snapping duties. at NYG (10/22): Handled snapping duties. Hou (10/29): Handled snapping duties and had a special teams tackle. Wash (11/5): Handled snapping duties.

Additional Stats: Special Teams Tackles: 1.

OTT'S NFL RECORD

Team		GP/GS	Postseason
N.Y. Giants	_	1/0	
Cincinnati	_	3/0	
Seattle	_	-	2/0
Seattle	_	8/0	
TOTALS	-	12/0	2/0
	Cincinnati	N.Y. Giants – Cincinnati – Seattle – Seattle –	N.Y. Giants — 1/0 Cincinnati — 3/0 Seattle — - Seattle — 8/0

OTT'S ADDITIONAL STATS

Special Teams Tackles: 2017 (1); Career: 1.

ODHIAM	BO'S	NFL R	ECORD
Year Team	_	GP/GS	Postseason
2016 Seattle	ə —	8/0	1/0
2017 Seattle	ə —	7/7	
NFL TOTAL	s —	15/7	1/0
	-		



POCIC'S 2017 SEASON

at GB (9/10): Saw action on special teams. SF (9/17): Saw action on special teams. at Ten (9/24): Saw action on special teams. Indy (10/1): Saw action on special teams. at LA (10/8): Saw action on special teams and had a 13-yard kickoff return. at NYG (10/22): Saw first-career action on O-Line and started at LG in place of Luke Joeckel (knee). Hou (10/29): Started second-straight game at LG and helped block for Russell Wilson to pass for a franchise-record 452 yards.

POCIC'S NFL RECORD												
Year Team 2017 Seattle	_	GP/GS 8/3	Postseason									
NFL TOTALS	_	8/3	0/0									



PROSISE'S 2017 SEASON

at GB (9/10): Saw action at RB. SF (9/17): Saw action at RB. Indy (10/1): Inactive (ankle). at LA (10/8): Inactive (ankle). at NYG (10/22): Returned to action but left early in the game after an ankle injury. Hou (10/29): Inactive (ankle). Wash (11/5): Inactive (ankle).

			Rushing					Receiving				
2017	Opponent	Att	Yds	Avg	LG	TD	Rec	Yds	Avg	ĹĠ	TD	Total
09/10	at Green Bay	4	11	2.8	8	0	0	0	0.0	0	0	11
09/17	San Francisco	0	0	0.0	0	0	3	22	7.3	9	0	22
09/24	at Tennessee	4	9	2.3	6	0	3	65	21.7	46	0	74
10/01	Indianapolis	Ir	nactive	(ankle)								
10/08	at L.A. Rams	Ir	nactive	(ankle)								
10/22	at N.Y. Giants	0	0	0.0	0	0	0	0	0.0	0	0	0
10/29	Houston	Ir	nactive	(ankle)								
11/05	Washington	Ir	nactive	(ankle)								
TOTAL	_S (4/0)	8	20	2.5	8	0	6	87	14.5	46	0	107

PR	osisi	E'S N	FL F	REC	ORI)						
				Rus	hing				R	eceivir	ng	
	Team	G/S	Att	Yds	Avg	LG	TD	No	Yds	Avg	LG	TD
2016	Seattle	6/2	30	172	5.7	72t	1	17	208	12.2	43	0
2017	Seattle	4/0	8	20	2.5	8	0	6	87	14.5	46	0
NFL T	OTALS	10/2	38	192	5.1	72t	1	23	295	12.8	46	0

PROSISE'S SINGLE-GAME HIGHS

RECEIVING

Rush Attempts: 17 at New England (11/13/16) Rush Yards: 76 vs. Philadelphia (11/20/16) Longest Rush: 72t vs. Philadelphia (11/20/16) Most Rush TDs: 1 vs. Philadelphia (11/20/16)

RUSHING

Most Rec.: 7 at New England (11/13/16) Most Rec. Yards: 87 at New England (11/13/16) Longest Reception: 46 at Tennessee (9/24/17) Most Rec. TDs: None

PROSISE'S GAME-BY-GAME

		RushingReceivingReceiving										
2016	Opponent	Att	Yds	Avg	LG	TD	Rec	Yds	Avg	ĹĠ	TD	Total
9/11	Miami	1	-2	-2.0	-2	0	1	13	13.0	13	0	11
Games	2-5			Ir	nactive	(wrist)						
10/23	at Arizona	1	0	0.0	0	0	2	17	8.5	9	0	17
10/30	at New Orleans	4	23	5.8	8	0	4	80	20.0	43	0	103
11/7	Buffalo	3	9	3.0	4	0	1	6	6.0	6	0	15
11/13	at New England	17	66	3.9	10	0	7	87	12.4	38	0	153
11/20	Philadelphia	4	76	19.0	72t	1	2	5	2.5	5	0	81
Games	11-16			Ir	nactive	(shoulder))					
TOTAL	.S (6/2)	30	172	5.7	72T	1	17	208	12.2	43	0	380
1/7	Detroit			lr	nactive	(shoulder))					
1/14	at Atlanta	Inactive (shoulder)										
TOTAL	.S (0/0)	0	0	0.0	0	0	0	0	0.0	0	0	0



RAWLS' 2017 SEASON

at GB (9/10): Inactive (ankle). SF (9/17): Started at RB and had five rushes for four yards. at Ten (9/24): Saw limited action at RB. Indy (10/1): Inactive. at LA (10/8): Saw action at RB. at NYG (10/22): Started at RB and led team with 36 yards on 11 carries. Wash (11/5): Rushed nine times for 39 yards and had two receptions for 31 yards.

			Rushing					Receiving					
2017	Opponent	Att	Yds	Avg	LG	TD	Rec	Yds	Avg	LG	TD	Total	
09/10	at Green Bay	Ir	nactive	(ankle)									
09/17	San Francisco	5	4	0.8	7	0	0	0	0.0	0	0	4	
09/24	at Tennessee	0	0	0.0	0	0	0	0	0.0	0	0	0	
10/01	Indianapolis	Ir	nactive										
10/08	at L.A. Rams	8	20	2.5	7	0	2	15	7.5	14	0	35	
10/22	at N.Y. Giants	11	36	3.3	9	0	1	16	16.0	16	0	52	
10/29	Houston	6	-1	-0.2	3	0	0	0	0.0	0	0	-1	
11/05	Washington	9	39	4.3	11	0	2	31	15.5	22	0	70	
TOTAL	_S (6/2)	39	98	2.5	11	0	5	62	12.4	22	0	160	_

RAWLS' NFL RECORD

				Receiving								
Club	Team	G/S	Att	Yds	Avg	LG	TD	No	Yds	Avg	LG	TD
2015	Seattle	13/7	147	830	5.6	69t	4	9	76	8.4	31t	1
2016	Seattle	9/7	109	349	3.2	45t	3	13	96	7.4	20	0
2017	Seattle	6/2	39	98	2.5	11	0	5	62	12.4	22	0
NFL TO	OTALS	28/16	295	1,277	4.3	69t	7	27	234	8.71	31t	1
					POST	SEAS	ON					
					Rushin	g			R	eceiving		
Club	Team	G/S	Att	Yds	Avg	LG	TD	No	Yds	Avg	LG	TD
2015	Seattle			Ir	njured F	Reserve	e (ankle)			-		
2016	Seattle	2/2	38	195	5.1	32	<u>1</u>	1	1	1.0	1	0
2010												

RAWLS' SINGLE-GAME HIGHS

RECEIVING

RUSHING Rush Attempts: 30 vs. San Francisco (11/22/15) Rush Yards: 209 vs. San Francisco (11/22/15) Longest Rush: 69t at Cincinnati (10/11/15) Most Rush TDs: 2 vs. Carolina (12/4/16)

Most Rec.: 3, 3 Times, Last at L.A. Rams (9/18/16) Most Rec. Yards: 46 vs. San Francisco (11/22/15) Longest Reception: 31t vs. San Francisco (11/22/15) Most Rec. TDs: 1 vs. San Francisco (11/22/15)

RAWLS' GAME-BY-GAME

			Rushing					Receiving					
2015	Opponent	Att	Yds	Avg	LG	TD	Rec	Yds	Avg	ĽG	TD	Total	
9/13	at St. Louis	2	5	2.5	4	0	0	0	0.0	0	0	5	
9/20	at Green Bay	0	0	0.0	0	0	0	0	0.0	0	0	0	
9/27	Chicago	16	104	6.5	21	0	0	0	0.0	0	0	104	
10/5	Detroit	17	48	2.8	10	0	1	-1	-1.0	-1	0	47	
10/11	at Cincinnati	23	169	7.3	69t	1	0	0	0.0	0	0	169	
10/18	Carolina	1	8	8.0	8	0	0	0	0.0	0	0	8	
10/22	at San Francisco	6	32	5.3	17	0	2	9	4.5	5	0	41	
11/1	at Dallas	4	10	2.5	7	0	0	0	0.0	0	0	10	
11/15	Arizona	2	19	9.5	13	0	0	0	0.0	0	0	19	
11/22	San Francisco	30	209	7.0	30	1	3	46	15.3	31t	1	255	
11/29	Pittsburgh	21	81	3.9	17	1	0	0	0.0	0	0	81	
12/6	at Minnesota	19	101	5.3	20	1	3	22	7.3	9	0	123	
12/13	at Baltimore	6	44	7.3	16	0	0	0	0.0	0	0	44	
TOTAL	S (13/7)	147	830	5.6	69t	4	9	76	8.4	31t	1	906	

			Rushing				Receiving					
2016	Opponent	Att	Yds	Avg	LG	TD	Rec	Yds	Avg	ĹĠ	TD	Total
9/11	Miami	12	32	2.7	8	0	3	26	8.7	11	0	58
9/18	at L.A. Rams	7	-7	-1.0	-11	0	3	15	5.0	11	0	8
Games	3-9			In	nactive	(fibula)						
11/20	Philadelphia	14	57	4.1	18	0	3	31	10.3	20	0	88
11/27	at Tampa Bay	12	38	3.2	8	0	0	0	0.0	0	0	38
12/4	Carolina	15	106	7.1	45t	2	1	12	12.0	12	0	118
12/11	at Green Bay	12	67	5.6	15	0	1	7	7.0	7	0	74
12/15	L.A. Rams	21	34	1.6	12	0	2	5	2.5	6	0	39
12/24	Arizona	8	8	1.0	4	0	0	0	0.0	0	0	8
1/1/17	at San Francisco	8	14	1.8	7	1	0	0	0.0	0	0	14
TOTAL	S (9/7)	109	349	3.2	45t	3	13	96	7.4	20	0	393
1/7	Detroit	27	161	6.0	32	1	1	1	1.0	1	0	162
1/14	at Atlanta	11	34	3.1	11	0	0	0	0.0	0	0	34
TOTAL	_S (2/2)	38	195	5.1	32	1	1	1	1.0	1	0	196



REED'S 2017 SEASON

at GB (9/10): Started at DT and had three tackles. SF (9/17): Started at DT and had four tackles. Indy (10/1): Started at DT. at LA (10/8): Started at DT and helped limit Rams to zero points over the final 40 minutes. at NYG (10/22): Had a career-high seven tackles, including a sack and first-career FF that was recovered by Frank Clark. The turnover set up a Seahawks TD. Wash (11/5): Had five tackles, including half a sack.

REED'S 2017 GAME-BY-GAME

Game	G/S	т	s	Α	QB	Yds.	QH	Int.	Yds.	PD	FF	FR	Yds.
at GB (9/10)	1/1	3	2	1	0.0	0.0	0	0	0	0	0	0	0
SF (9/17)	1/1	4	1	3	0.0	0.0	0	0	0	0	0	0	0
at Ten (9/24)	1/1	1	1	0	0.0	0.0	0	0	0	1	0	0	0
Indy (10/1)	1/1	3	1	2	0.0	0.0	1	0	0	0	0	0	0
at LA (10/8)	1/1	1	0	1	0.0	0.0	0	0	0	0	0	0	0
at NYG (10/2	2)1/1	7	7	0	1.0	3.0	1	0	0	0	1	0	0
Hou (10/29)	1/1	4	2	2	0.0	0.0	1	0	0	0	0	0	0
Wash (11/5)	1/1	5	2	3	0.5	4.5	2	0	0	0	0	0	0
Totals	8/8	28	16	12	1.5	7.5	5	0	0	1	1	0	0

REED'S NFL RECORD															
	Tackles				Sa	cks		Interd	eption	ıs					
Club	G/S	Tkl	So	Ast	QB	Yds	No	Yds	Avg	LG	TD	PD	FF	FR	Yds
2016 Seattle	15/6	35	13	22	1.5	3.5	0	0	0.0	0	0	3	0	0	0
2017 Seattle	8/8	28	16	12	1.5	7.5	0	0	0.0	0	0	1	1	0	0
NFL TOTALS	23/14	63	29	34	3.0	11.0	0	0	0.0	0	0	4	1	0	0

REED'S SINGLE-GAME HIGHS

Tackles: 7 at N.Y. Giants (10/22/17) Sacks: 1.0, 2 Times, Last at N.Y. Giants (10/22/17) Int.: None FF: 1 at N.Y. Giants (10/22/17) FR: None



PAUL RICHARDSON wide receiver

Height 6-0 Weight 183 College Colorado Seasons NFL 4th, Seahawks 4th Born April 13, 1992 Hometown Los Angeles, Calif.

P. RICHARDSON'S 2017 SEASON

at GB (9/10): Made first start since 2014 and had four receptions for 59 yards. SF (9/17): Dislocated a finger early in the game, but returned to have two receptions for 19 yards, including the game-winning 9-yard TD reception in the fourth quarter. at Ten (9/24): Had a TD reception for second-straight week. Hou (10/29): Set career highs in receptions (6), yards (105), and TDs (2). Had a key 48-yard reception on the game-winning, 3-play TD drive. Wash (11/5): Didn't start when team opened in 3-TE set.

2017	Opponent	No	Yds	Avg	LG	TD
09/10	at Green Bay	4	59	14.8	28	0
09/17	San Francisco	2	19	9.5	10	1
09/24	at Tennessee	2	30	15.0	22	1
10/01	Indianapolis	3	65	21.7	37	0
10/08	at L.A. Rams	3	35	11.7	14	0
10/22	at N.Y. Giants	2	61	30.5	38t	1
10/29	Houston	6	105	17.5	48	2
11/05	Washington	3	41	13.7	26	0
TOTAL	.S (8/7)	25	415	16.6	48	5

RICH	ARDS	ON'S I	NFL R	ECORD									
Year	Club	G/S	No	Yds	Avg	LG	TD						
2014	Seattle	15/6	29	271	9.3	32	1						
2015	Seattle	1/0	1	40	40.0	40	0						
2016	Seattle	15/0	21	288	13.7	39	1						
2017	Seattle	8/7	25	415	16.6	48	5						
NFL TO	DTALS	39/13	76	1,006	13.2	48	7						
POSTSEASON													
Year	Club	G/S	No	Yds	Avg	LG	TD						
2014	Seattle	1/0	1	21	21.0	21	0						
2015	Seattle		Inju	red Reserve (I	namstring)								
2016	Seattle	2/1	7	131	18.7	40	1						
NFL TO	TALS	3/1	8	152	19.0	40	1						

RICHARDSON'S SINGLE-GAME HIGHS

Most Receptions: 6 vs. Houston (10/29/17) Most TDs: 2 vs. Houston (10/29/17) Most Yards: 105 vs. Houston (10/29/17) Longest Reception: 48 vs. Houston (10/29/17)

ADDITIONAL STATS

Special Teams Tackles: 2016 (2); Career: (2). Kickoff Returns: 2014 (16 for 376 yards, 23.5 avg., long of 47), 2016 (5 for 105 yards, 21.0 avg., long of 32); Career: (21 for 481 yards, 22.9 avg. long of 47). Rushing: 2016 (1 for 5 yards); Career: (1 for 5 yards).

P. RICHARDSON'S GAME-BY-GAME RECEIVING

2014 09/04	Opponent Green Bay	No 0	Yds 0	Avg 0.0	LG 0	TD 0	2015 Games	Opponent		Yds PUP (K	Avg	LG	TD
09/04	at San Diego	0	0	0.0	0	0	11/15	Arizona	1	40 - UP	40.0	40	0
09/21	Denver	1	7	7.0	7	0	11/22	San Francisco			Hams		0
10/06		0	0	0.0	0	0	11/22	Pittsburgh			(Hams	0,	
10/08	at Washington Dallas	•	nactive		0	0			1		`	0,	
10/12	at St. Louis	4	33	8.3	11	0	TOTAL	.S (1/0)	1	40	40.0	40	0
10/19	at Carolina	2	20	0.3 10.0	11	0							
11/02	Oakland	2	12	4.0	10	0	2016	Opponent	No	Yds	Avg	LG	TD
11/02	NY Giants	0	0	4.0	0	0	9/11	Miami	1	11	11.0	11	0
11/16	at Kansas City	3	24	8.0	10	0	9/18	at L.A. Rams	3	35	11.7	14	0
11/23	Arizona	0	24	0.0	0	0	9/25	San Francisco	0	0	0.0	0	0
11/23	at San Francisco	1	6	6.0	6	0	10/2	at N.Y. Jets	1	27	27.0	27	0
12/07		2	27	13.5	20	0	10/16	Atlanta	0	0	0.0	0	0
12/07	at Philadelphia San Francisco	2	30	10.0	20	1	10/23	at Arizona	1	10	10.0	10	0
	at Arizona	3 5					10/30	at New Orleans	2	33	16.5	23	0
12/21		-	52	10.4	22 32	0	11/7	Buffalo	1	15	17.0	15	0
12/28	St. Louis	5	60	12.0	-	0	11/13	at New England	2	52	26.0	39	0
TOTAL	_S (15/6)	29	271	9.3	32	1	11/20	Philadelphia	1	6	6.0	6	0
1/10	Carolina	1	21	21.0	21	0	11/27	at Tampa Bay	1	17	17.0	17	0
	OFFS (1/0)	1	21	21.0	21	0	12/4	Carolina	l l	nactive	(hams	tring)	
1 2711 4		•		2110		Ũ	12/11	at Green Bay	0	0	0.0	0	0
							12/15	L.A. Rams	0	0	0.0	0	0
							12/24	Arizona	4	42	10.5	16	1
							1/1/17	at San Francisco	4	40	10.0	18	0
							TOTA	LS (15/0)	21	288	13.7	39	1
							1/7	Detroit	3	48	16.0	27	1
							1/14	at Atlanta	4	83	20.8	40	0
							TOTA	LS (2/1)	7	131	18.7	40	1



SHELDON RICHARDSON DEFENSIVE TACKLE

Height 6-3 Weight 295 College Missouri Seasons NFL 5th, Seahawks 1st Born November 29, 1990 Hometown St. Louis, Mo.



NFL TRANSACTIONS:

04/25/13: Drafted by N.Y. Jets (1st Round, 13th) 09/05/15: Reserve/Suspended 09/03/16: Reserve/Suspended 09/01/17: Traded to Seattle

NFL CAREER HIGHLIGHTS:

• Originally drafted by the New York Jets in the first round (13th overall) in the 2013 NFL Draft.

• Started 56-of-58 games and posted 298 tackles, 18.0 sacks, six forced fumbles and three fumble recoveries in four seasons with the Jets.

• In 2014, led the team with a career-best 8.0 sacks, adding 84 tackles and earning his first Pro Bowl.

• Named NFL Defensive Rookie of the Year (2013) after starting 15-of-16 games, amassing 101 tackles, 3.5 sacks, one forced fumble, one pass defensed and two rushing touchdowns.

• Tied with DL William "The Refrigerator" Perry for the most rushing touchdowns in a season and career by a defensive lineman with two.

HONORS: 2014: Pro Bowl. 2013: NFL Defensive Rookie of the Year.

COLLEGE: Started 23-of-34 college games he played, including 13-of-24 in two seasons at Missouri. In his time with the Tigers, recorded 116 tackles, 6.0 sacks, nine QB pressures, two fumble recoveries and four forced fumbles. Started all 11 games as a redshirt junior and earned All-American Dream Team and All-SEC second-team honors from The NFL Draft Report. Led SEC defensive tackles with a career-high 79 tackles. Registered 4.0 sacks, seven QB pressures, three passes defensed and blocked a kick. In his lone season at College of the Sequoias, he registered 65 tackles (including 17.0 for loss), 2.5 sacks, 15 QB pressures and two passes defensed.

PERSONAL: Played high school football at Gateway Technical (MO) HS. As a senior, was considered the best defensive tackle and fourthbest player overall in the nation by Rivals.com. Named first-team All-American by EA Sports after he scored six defensive touchdowns and recorded 88 tackles and 19.0 sacks, while adding seven fumble recoveries, five forced fumbles and one interception. The five-star recruit (Rivals.com) also added 27 recep-tions for 541 yards and eight touchdowns from the tight end position. Son of Zelda and Michael Richardson. While in high school, he lettered in basketball and baseball. Also participated in track and field as a weight man.

S. RICHARDSON'S NFL RECORD

I			٦	Tackles			Sacks Interceptions st QB Yds No Yds Avg LG									
	Club	G/S	Tkl	So	Ast	QB	Yds	No	Yds	Avg	LG	TD	PD	FF	FR	Yds
	2013 N.Y. Jets	16/15	78	42	36	3.5	29.0	0	0	0.0	0	0	1	1	0	0
	2014 N.Y. Jets	16/16	67	42	25	8.0	41.5	0	0	0.0	0	0	1	1	1	0
	2015 N.Y. Jets	11/11	35	20	15	5.0	28.5	0	0	0.0	0	0	2	2	0	0
	2016 N.Y. Jets	15/14	62	38	24	1.5	13.0	0	0	0.0	0	0	2	1	2	0
	2017 Seattle	7/7	15	8	7	0.0	0.0	1	5	5.0	5	0	1	0	1	20
	NFL TOTALS	65/63	257	150	107	18.0	112.0	1	5	5.0	5	0	7	5	4	20

S. RICHARDSON'S SINGLE-GAME HIGHS

Tackles: 9, 3Times, Last vs. Buffalo (10/26/14) Sacks: 3.0, at Minnesota (12/7/14) INT: 1, at L.A. Rams (10/8/17) **FF:** 1, 5 Times, Last vs. Buffalo (1/1/17) **FR:** 1, 4 Times, Last at L.A. Rams (10/8/17)

ADDITIONAL STATS

Safeties: 2014 (1); Career: (3). Rushing: 2013 (4 rushes, 4 yards, 1.0 avg., 1 long); Career: (4 rushes, 4 yards, 1.0 avg., 1 long). Rushing Touchdowns: 2013 (2); Career: (2).

S. RICHARDSON'S 2017 SEASON

at GB (9/10): Started at DT in first game with Seattle and had four solo stops. at LA (10/8): Hauled in first-career interception on an attempted screen pass. Also recovered a Frank Clark forced fumble and returned it 20 yards late in the fourth quarter that set up the Seahawks final field goal. Wash (11/5): Inactive (oblique).

S. RICHARDSON'S 2017 GAME-BY-GAME

Game	G/S	т	S	Α	QB	Yds.	QH	Int.	Yds.	PD	FF	FR	Yds.
at GB (9/10)	1/1	4	4	0	0.0	0.0	1	0	0	0	0	0	0
SF (9/17)	1/1	2	0	2	0.0	0.0	1	0	0	0	0	0	0
at Ten (9/24)	1/1	2	2	0	0.0	0.0	0	0	0	0	0	0	0
Indy (10/1)	1/1	4	1	3	0.0	0.0	0	0	0	0	0	0	0
at LA (10/8)	1/1	0	0	0	0.0	0.0	0	1	5	1	0	1	20
at NYG (10/22	2)1/1	2	1	1	0.0	0.0	0	0	0	0	0	0	0
Hou (10/29)	1/1	2	0	2	0.5	3.0	1	0	0	0	0	0	0
Wash (11/5)	0/0		Ina	ctiv	e (Obl	lique)							
Totals	7/7	16	8	8	0.5	3.0	3	1	5	1	0	1	20



ROOS' 2017 SEASON

at GB (9/10): Inactive. SF (9/17): Inactive. at Ten (9/24): Inactive. Indy (10/1): Inactive. at LA (10/8): Inactive. at NYG (10/22): Inactive. Hou (10/29): Inactive. Wash (11/5): Inactive.

ROOS' NF	L RI	ECORI	C
Year Team 2017 Seattle	_	GP/GS 0/0	Postseason
NFL TOTALS	-	0/0	0/0



RYAN'S 2017 SEASON

at GB (9/10): Landed four punts inside the 20. at NYG (10/22): Landed all five punts inside the 20.

2017 Opponent	No	Yds	Avg	Net Avg	LG	120	тв	Blk
09/10 at Green Bay	6	275	45.8	45.8	59	4	0	0
09/17 San Francisco	7	309	44.1	38.4	57	3	0	0
09/24 at Tennessee	8	388	48.5	39.6	64	0	1	0
10/01 Indianapolis	1	35	35.0	35.0	35	1	0	0
10/08 at L.A. Rams	6	237	39.5	39.5	44	2	0	0
10/22 at N.Y. Giants	5	190	38.0	38.0	49	5	0	0
10/29 Houston	5	237	47.4	42.0	55	1	0	0
11/05 Washington	6	263	43.8	39.3	59	1	1	0
TOTALS	44	1,934	44.0	40.2	64	17	2	0

RYAN'S NFL RECORD

	Club	G/S	No	Yds	Avg	Net Avg	LG	120	тв	BI
2006	Green Bay	16/0	84	3,739	44.5	35.7	66	17	12	0
2007	Green Bay	16/0	60	2,664	44.4	37.6	72	18	11	2
2008	Seattle	15/0	78	3,557	45.6	37.9	63	22	12	1
2009	Seattle	16/0	88	4,068	46.2	38.7	70	28	9	0
2010	Seattle	16/0	78	3,254	41.7	37.3	63	27	1	0
2011	Seattle	16/0	95	4,431	46.6*	39.3	77*	34	8	0
2012	Seattle	16/0	65	2,963	45.6	40.8*	73	30	3	0
2013	Seattle	16/0	74	3,159	42.7	39.2	69	28	5	2
2014	Seattle	16/0	61	2,688	44.1	38.3	66	28	6	1
2015	Seattle	16/0	68	3,105	45.7	37.9	73	24	7	0
2016	Seattle	16/0	71	3,126	44.0	39.3	64	26	3	1
2017	Seattle	8/0	44	1,934	44.0	40.2	64	17	2	0
NFL T	OTALS	183/0	866	38,688	44.7	38.3	77	299	79	7
				POS	TSEA	SON				
	Club	G/S	No	Yds	Avg	Net Avg	LG	120	тв	BI
2007	Green Bay	2/0	9	298	33.1	28.2	43	3	1	0
2010	Seattle	2/0	13	470	36.2	33.0	52	4	0	0
2012	Seattle	2/0	6	214	35.7	30.3	50	2	1	0
2013	Seattle	3/0	9	356	39.6	28.9	46	2	0	0
2014	Seattle	3/0	15	635	42.3	36.2	61	6	0	0
2015	Seattle	2/0	8	286	35.8	34.9	42	4	0	0
2016	Seattle	2/0	5	232	46.4	44.4	60	2	0	0
NFL T	OTALS	16/0	65	2,491	38.3	35.1	61	23	2	0

RYAN'S SINGLE-GAME HIGHS

Punts: 11 vs. Philadelphia (11/2/08) Avg. (3 min.): 61.0 at Dallas (11/6/11) Net (3 min.): 58.3 at Dallas (11/6/11) Longest: 77* at San Francisco (9/11/11) Inside 20: 6, 3 Times, Last at Miami (11/25/12)

ADDITIONAL STATS

Special Teams Tackles: 2006 (1), 2007 (FR), 2009 (3), 2011 (3), 2015 (2); Career: (9, FR). Passing: 2007: 1-1 for 18 yards, 2009: 1-1 for 42 yards, 2016: 0-1 for 0 yards; Career: 2-3 for 60 yards.
 Rushing: 2006: One for -11, 2007: Two for 7, 2009: One for 0, 2010: One for -9; 2014: Two for 5 (fake FG and fumble punt snap), 2016: One for 26 (fake punt); Career: Eight for 18 yards.
 Postseason Special Teams Passing: 2014 (1-1, 19-yard TD on Fake FG). Rushing: 2015 (One for 4 yards fol-

lowing a low snap).



SHERMAN'S 2017 SEASON

at GB (9/10): Started at left CB and had two solo tackles. SF (9/17): Fought through sore hamstring during the practice week and started at LCB and had five tackles. Indy (10/1): Part of a defense that limited the Colts to 32 total yards in the second half, including zero passing. at LA (10/8): Helped limit NFL's leading scoring offense (35.5) 10 total points and zero over the final 40 minutes. Hou (10/29): Had two interceptions in a game for the sixth time of career.

SHERMAN'S 2017 GAME-BY-GAME

Game	G/S	т	s	А	QB	Yds.	QH	Int.	Yds.	PD	FF	FR	Yds.
at GB (9/10)	1/1	2	2	0	0.0	0.0	0	0	0	0	0	0	0
SF (9/17)	1/1	5	4	1	0.0	0.0	0	0	0	0	0	1	0
at Ten (9/24)	1/1	3	2	1	0.0	0.0	0	0	0	1	0	0	0
Indy (10/1)	1/1	2	1	1	0.0	0.0	0	0	0	1	0	0	0
at LA (10/8)	1/1	6	6	0	0.0	0.0	0	0	0	0	0	0	0
at NYG (10/2	2)1/1	3	2	1	0.0	0.0	0	0	0	1	0	0	0
Hou (10/29)	1/1	4	1	3	0.0	0.0	0	2	20	2	0	0	0
Wash (11/5)	1/1	6	4	2	0.0	0.0	0	0	0	1	0	0	0
Totals	8/8	31	22	9	0.0	0.0	0	2	20	6	0	1	0

SHERMAN'S NFL RECORD

	Tackles			Sacks Interceptions					S					
Club	G/S Tkl	So	Ast	QB	Yds	No	Yds	Avg	LG	TD	PD	FF	FR `	Yds
2011 Seattle	16/10 53	46	7	0.0	0.0	4	45	11.3	33	0	17	1	0	0
2012 Seattle	16/16 62	52	10	1.0	16.0	8	57	7.1	29	1	24	3	1	0
2013 Seattle	16/16 49	38	11	0.0	0.0	8	125	15.6	58t	1	19	0	0	0
2014 Seattle	16/16 57	45	12	0.0	0.0	4	81	10.3	53	0	8	1	0	0
2015 Seattle	16/16 50	32	18	0.0	0.0	2	30	15.0	26	0	15	0	0	0
2016 Seattle	16/16 58	38	20	0.0	0.0	4	37	9.3	31	0	13	0	1	14
2017 Seattle	8/8 31	22	9	0.0	0.0	2	20	10.0	19	0	6	0	1	0
NFL TOTALS	104/98 360	273	87	1.0	16.0	32	395	12.3	58t	2	102	5	3	14

POSTSEASON															
		Tac	kles		Sa	cks	h	nterce	eption	s					
Club	G/S	Tkl	So	Ast	QB	Yds	No	Yds	Avg	LG	TD	PD	FF	FR	Yds
2012 Seattle	2/2	0	0	0	0.0	0.0	0	0	0.0	0	0	3	0	0	0
2013 Seattle	3/3	10	4	6	0.0	0.0	0	0	0.0	0	0	2	0	0	0
2014 Seattle	3/3	10	7	3	0.0	0.0	2	0	0.0	0	0	3	0	0	0
2015 Seattle	2/2	9	8	1	0.0	0.0	0	0	0.0	0	0	2	0	0	0
2016 Seattle	2/2	13	7	6	0.0	0.0	0	0	0.0	0	0	0	0	0	0
NFL TOTALS	10/10	42	26	16	0.0	0.0	2	0	0.0	0	0	10	0	0	0

SHERMAN'S SINGLE-GAME HIGHS

 Tackles: 8, 5 Times, Last at New Orleans (10/30/16)
 Forced Fumbles: 1, 5 Times, Last vs. Oakland (12/9/14)

 Interceptions: 2, 6 Times, Last vs. Houston (10/29/17)
 Fumble Recoveries: 1, 2 Times, Last vs. N.E. (12/9/12)

 Sacks: 1.0, vs. N.Y. Jets (11/11/12)
 Fumble Recoveries: 1, 2 Times, Last vs. N.E. (12/9/12)

ADDITIONAL STATS

Special Teams Tackles: 2011 (2); Career: (2).

Punt Returns: 2013 (1 for -6), 2014 (1 for 0), 2015 (1 for 64), 2016 (1 for 6); Career: (4 for 64, 16.0 avg.). Touchdowns: 2012 (19 yd. INT return, 90 yd. FG block return); 2013 (58 yd. INT return).



G. SMITH'S 2017 SEASON

Signed to the active roster on September 19. at Ten (9/24): Saw action in first game of the season and assisted on one tackle. at NYG (10/22): Inactive. Hou (10/29): Inactive. Wash (11/5): Saw limited action at DT.

	6
97	
	Height Weight College Seasons Born Hometov

MARCUS SMITH DEFENSIVE END

6-3 258 Louisville NFL 4th, Seahawks 1st March 31, 1992 Hometown Columbus, Ga.

M. SMITH'S 2017 SEASON

at GB (9/10): Saw limited action at DE and had a solo stop for a loss. SF (9/17): Active but did not play. Indy (10/1): Part of a defense that limited the Colts to 32 total yards in the second half, including zero passing. Led team with a career high 1.5 sacks, including a sack fumble that led to a Bobby Wagner 21-yard TD return.

G. SMITH'S 2017 GAME-BY-GAME													
Game	G/S	т	s	Α	QB	Yds.	QH	Int.	Yds.	PD	FF	FR	Yds.
at Ten (9/24)	1/0	1	0	1	0.0	0.0	0	0	0	0	0	0	0
Indy (10/1)	1/0	3	1	2	0.0	0.0	0	0	0	0	0	0	0
at LA (10/8)	1/0	0	0	0	0.0	0.0	0	0	0	0	0	0	0
at NYG (10/2	2)	Ina	ctive										
Hou (10/29)		Ina	ctive										
Wash (11/5)	1/0	0	0	0	0.0	0.0	0	0	0	0	0	0	0
Totals	4/0	4	1	3	0.0	0.0	0	0	0	0	0	0	0

M. SMITH'S 2017 GAME-BY-GAME --

Game	G/S	Т	S	Α	QB	Yds.	QH	Int.	Yds.	PD	FF	FR	Yds.
at GB (9/10)	1/0	1	1	0	0.0	0.0	0	0	0	0	0	0	0
SF (9/17)	0/0	Did	Not I	Play									
at Ten (9/24)	1/0	1	1	0	0.0	0.0	0	0	0	0	0	0	0
Indy (10/1)	1/0	2	1	1	1.5	2.5	1	0	0	0	1	0	0
at LA (10/8)	1/0	1	1	0	0.0	0.0	0	0	0	0	0	0	0
at NYG (10/22)	1/0	0	0	0	0.0	0.0	0	0	0	0	0	0	0
Hou (10/29)	1/0	1	0	1	0.0	0.0	1	0	0	0	0	0	0
Wash (11/5)	1/0	2	1	1	0.0	0.0	0	0	0	0	0	0	0
Totals	7/0	8	5	3	1.5	2.5	2	0	0	0	1	0	0

Additional Stats: Special Teams Tackles: 1.

M SMITH'S NEL RECORD

G. SMITH'S NFL RECORD

			Tac	kles		Sac	ks	l	Interc	eptio	ns					
	Club	G/S	Tkl	So A	st	QB	Yds	No	Yds	Avg	LG	TD	PD	FF	FR)	/ds
2014	Miami		Pi	actic	e S	quad										
	New Orleans		Pi	actic	e S	quad										
	San Francisco)	Pi	ractic	e S	quad										
2015	San Francisco)	Pi	actic	e S	quad										
2016	Seattle	3/0	5	1	4	0.0	0.0	0	0	0.0	0	0	0	0	0	0
2017	Seattle	4/0	4	1	3	0.0	0.0	0	0	0.0	0	0	0	0	0	0
NFL	TOTALS	7/0	9	2	7	0.0	0.0	0	0	0.0	0	0	0	0	0	0

		т	ackle	es	Sa	cks	I	Interd	eptio	ns					
Club	G/S	Tkl	So	Ast	QB	Yds	No	Yds	Avg	LG	TD	PD	FF	FR Y	/ds
2014 Philadelph	ia 8/0	1	0	1	0.0	0.0	0	0	0.0	0	0	0	0	0	0
2015 Philadelph	ia13/0	7	2	5	1.5	8.5	0	0	0.0	0	0	0	0	0	0
2016 Philadelph	ia16/0	16	9	7	2.5	4.0	0	0	0.0	0	0	0	0	0	0
2017 Seattle	7/0	8	5	3	1.5	2.5	0	0	0.0	0	0	0	1	0	0
NFL TOTALS	44/0	32	16	16	5.5	14.5	0	0	0.0	0	0	0	1	0	0

M. SMITH'S SINGLE-GAME HIGHS

Tackles: 3, 2 Times, Last vs. NYG (12/22/16) Sacks: 1.5 vs. Indianapolis (10/1/17) FR: None INT: None

FF: 1 vs. Indianapolis (10/1/17)

ADDITIONAL STATS

Special Teams Tackles: 2015 (3), 2016 (4), 2017 (1); Career: (8).

79 Seahawks 2017 Media Guide



THOMAS' 2017 SEASON

at GB (9/10): Led team with 11 tackles, one shy of tying a career high. Also had a pass defensed. Indy (10/1): Part of a defense that limited the Colts to 32 total yards in the second half, including zero passing. Led team with seven tackles and had a pass defensed. at LA (10/8): Earned NFC Defensive Player of the Week. Finished second on the team with seven tackles. Had a forced fumble inches from the Seahawks goal line preventing a Todd Gurley TD that resulted in a touchback on the Rams opening drive. Also had a fourth-quarter interception. Part of a defense playing on the road that limited NFL's leading scoring offense to 10 total points and zero points over the final 40 minutes and five turnovers. Defense forced Rams second-half drives to end in missed FG, an interception, three-and-out punt, interception, fumble, turnover on downs. Hou (10/29): Scored fourth-career TD on a career-long 78-yard interception return in the first quarter. Also had five tackles. Wash (11/5): Inactive (hamstring).

THOMAS' 2017 GAME-BY-GAME

Game	G/S	т	s	Α	QB	Yds.	QH	Int.	Yds.	PD	FF	FR	Yds.
at GB (9/10)	1/1	11	7	4	0.0	0.0	0	0	0	1	0	0	0
SF (9/17)	1/1	3	2	1	0.0	0.0	0	0	0	0	0	0	0
at Ten (9/24)	1/1	3	2	1	0.0	0.0	0	0	0	0	0	0	0
Indy (10/1)	1/1	7	4	3	0.0	0.0	0	0	0	1	0	0	0
at LA (10/8)	1/1	7	6	1	0.0	0.0	0	1	19	1	1	0	0
at NYG (10/22	2)1/1	2	0	2	0.0	0.0	0	0	0	0	0	0	0
Hou (10/29)	1/1	5	3	2	0.0	0.0	0	1	78t	1	0	0	0
Wash (11/5)	0/0	Ina	ctive	(Ha	mstri	ng)							
Totals	7/7	38	24	14	0.0	0.0	0	2	97	4	1	0	0

THOMAS' NFL RECORD

	Tackles				Sa	cks	1	nterc	eption	IS					
Club	G/S	Tkl	So	Ast	QB	Yds	No	Yds	Avg	LG	TD	PD	FF	FR	Yds
2010 Seattle	16/16	71	60	11	0.0	0.0	5	68	13.6	34	0	7	1	0	0
2011 Seattle	16/16	92	67	25	0.0	0.0	2	19	9.5	11	0	6	1	2	0
2012 Seattle	16/16	61	39	22	0.0	0.0	3	80	26.7	57t	1	10	1	1	0
2013 Seattle	16/16	100	75	25	0.0	0.0	5	9	1.8	11	0	8	2	0	0
2014 Seattle	16/16	95	69	26	0.0	0.0	1	47	47.0	47	0	6	3	1	0
2015 Seattle	16/16	61	42	19	0.0	0.0	5	67	13.4	32	0	9	1	0	0
2016 Seattle	11/11	46	24	22	0.0	0.0	2	5	2.5	5	0	10	0	1	34t
2017 Seattle	7/7	38	24	14	0.0	0.0	2	97	48.5	78t	1	4	1	0	0
NFL TOTALS	114/11	4 564	400	164	0.0	0.0	25	392	15.7	78t	2	60	10	5	34
					PO	STSE	EASC	N							
		Tac	kles		Sa	cks	1	nterc	eption	IS					
Club	G/S	Tkl	So	Ast	QB	Yds	No	Yds	Avg	LG	TD	PD	FF	FR	Yds
2010 Seattle	2/2	12	12	0	0.0	0.0	0	0	0.0	0	0	1	0	0	0
2012 Seattle	2/2	8	3	5	0.0	0.0	2	1	0.5	2	Ō	2	0	0	Ō
2013 Seattle	3/3	24	17	7	0.0	0.0	0	0	0.0	0	Ō	3	0	0	0
2014 Seattle	3/3	25	17	8	0.0	0.0	0	0	0.0	0	0	2	1	0	0

THOMAS' SINGLE-GAME HIGHS

0.0

0

2

0 0.0

1 0.5

Tackles: 12, 2 Times, Last vs. St. Louis (12/28/14) Interceptions: 2, vs. San Diego (9/26/10) Sacks: None

2015 Seattle 2/2 13 5 8 0.0 0.0

28 0.0

NFL TOTALS 12/12 82 54

Forced Fumbles: 2, at Kansas City (11/16/14) Fumble Recoveries: 1, 5 Times, Last at NO (10/30/16) Touchdowns: 1, 4 Times

0 0

2 0 9 1 0 0

1

0 0 0

Kansas City (11/28/10) - blocked punt return at Buffalo (12/16/12) - 57 INT return at New Orleans (10/30/16) - 34 fumble return Houston (10/29/17) - 78 INT return

ADDITIONAL STATS

Special Teams Tackles: 2010 (4), 2011 (6), 2012 (5, FR), 2013 (5), 2014 (2), 2015 (3), 2016 (2); Career: (27, FR). Punt Returns: 2014 (2 punt returns for 3 yards, 1.5 avg.) Special Teams Touchdowns: 10-yard return of a blocked punt for a TD.



THOMPSON'S 2017 SEASON

at GB (9/10): Inactive. SF (9/17): Inactive. at Ten (9/24): Inactive. Indy (10/1): Inactive. at LA (10/8): Active for first game, but did not play. at NYG (10/22): Inactive. Hou (10/29): Inactive. Wash (11/5): Active and saw action in first-career game on special teams and had one special teams tackle.

THOMPSON'S 2017 GAME-BY-GAME

Game	G/S	т	S	Α	QB	Yds.	QH	Int.	Yds.	PD	FF	FR	Yds.
at GB (9/10)	0/0	Ina	ctive										
SF (9/17)	0/0	Ina	ctive										
at Ten (9/24)	0/0	Ina	ctive										
Indy (10/1)	0/0	Ina	ctive										
at LA (10/8)	0/0	Did	l Not	Play	/								
at NYG (10/22	2)0/0	Ina	ctive										
Hou (10/29)	0/0	Ina	ctive										
Wash (11/5)	1/0	Spe	ecial ⁻	Fear	ns Or	nly							
Totals	1/0	0	0	0	0.0	0.0	0	0	0	0	0	0	0
Special Tear	ns Tack	les:	1.										



THORPE'S 2017 SEASON

at GB (9/10): Saw action at CB and on special teams where he had one tackle. SF (9/17): Saw action on special teams but injured ankle and did not return. at Ten (9/24): Inactive (ankle). Indy (10/1): Inactive (ankle). at LA (10/8): Returned from ankle injury and had a special teams tackle and recovered a fumble on punt return. at NYG (10/22): Had one special teams stop. Wash (11/5): Had two special teams tackles.

THORPE'S 2017 GAME-BY-GAME

Game	G/S	т	s	Α	QB	Yds.	QH	Int.	Yds.	PD	FF	FR	Yds.
at GB (9/10)	1/0	0	0	0	0.0	0.0	0	0	0	0	0	0	0
SF (9/17)	1/0	Spe	cial	Tear	ns Or	ily							
at Ten (9/24)	0/0	Inac	active (ankle)										
Indy (10/1)	0/0	Inad	Inactive (ankle)										
at LA (10/8)	1/0	Spe	Special Teams Only										
at NYG (10/2	2)1/0	Spe	cial	Tean	ns Or	ıly							
Hou (10/29)	1/0	Spe	cial	Tear	ns Or	ıly							
Wash (11/5)	1/0	Spe	cial	Гear	ns Or	ly							
Totals	6/0	0	0	0	0.0	0.0	0	0	0	0	0	0	0
Special Teams Tackles: 6, FR.													

THORPE'S NFL RECORD

			Тас	kles	6	Sa	cks	I	nte	rcept	ions						
Club		G/S	Tkl	So	Ast	Q	3 Yd	ls I	No	Yds	Avg	LG	TD	PD	FF	FR	Yds
2012	Kansas City	9/0	4	4	0	0.0	0 0.	.0	0	0	0.0	0	0	0	0	0	0
2014	Oakland	14/0	2	1	1	0.0	0 0.	.0	0	0	0.0	0	0	3	0) C	0
2015	Oakland	14/2	36	33	3	0.0	0 0.	.0	1	-12	-12.0	-12	0	6	0	0	0
2016	Seattle	15/0	10	7	3	0.0	0 0.	.0	0	0	0.0	0	0	0	0) C	0
2017	Seattle	6/0	0	0	0	0.0	0 0.	.0	0	0	0.0	0	0	0	0	0 0	0
NFL	TOTALS	58/2	52	45	7	0.	0 0.	.0	1	-12	-12.0	-12	0	9	0	0	0
					1	POS	TSE	ASC	N								
			Tac	kles		Sa	cks	1	nte	rcept	ions						
Club		G/S	Tkl	So /	\st	QB	Yds	No	Y	ds Ar	vg L	.G	TD	PD I	FF	FR `	Yds
2016	Seattle	2/2	2	2	0	0.0	0.0	0		0 0	0.0	0	0	0	0	0	0
NFL	TOTALS	2/0	2	2	0	0.0	0.0	0		0 0	0.0	0	0	0	0	0	0

THORPE'S SINGLE-GAME HIGHS

 Tackles: 7 vs. N.Y. Jets (11/1/15)
 Forced Fumbles: None

 Interceptions: 1 vs. Baltimore (9/20/15)
 Fumble Recoveries: None

 Sacks: None
 Touchdowns: None

ADDITIONAL STATS

Special Teams Tackles: 2014 (6), 2015 (4), 2016 (9), 2017 (6, FR); Career: (25, FR). Postseason Special Teams Tackles: 2016 (1); Career: (1).



NFL TRANSACTIONS:

05/10/13: Signed with Philadelphia as undrafted FA 05/16/16: Re-signed with Philadelphia 12/13/16: Placed on IR (knee) 08/22/17: Traded to Seattle

NFL CAREER HIGHLIGHTS:

• Started 21 of 42 games played for Philadelphia from 2013-16.

• In 2015, replaced T/G Andrew Gardner as the starting RG after Gardner suffered a season-ending injury in Week 3 at NYJ (9/27/15). Went on to start 13 games.

• Made his first NFL start at SF (9/28/14), filling in for an injured Evan Mathis at left guard.

COLLEGE: Started the final 22 games of his collegiate career, seeing time at both tackle and guard for the Hawkeves. Honored with the 2012 Brett Greenwood Award, which is awarded to a walk-on student-athlete who embodies the values and behaviors of former Hawkeye walk-on Brett Greenwood. Started all 12 contests for the Hawkeyes as a senior, seeing time at both tackle


and quard. Saw action in all 13 games as a junior in 2011, with 10 starts at left guard.

PERSONAL: Earned second-team all-state honors as a senior captain at Beckman Catholic High School in Dyersville, IA. Played on both the offensive and defensive lines. Also earned first-team All-District honors and was named captain of the All-Area squad. Also earned two letters in baseball and track and field at Beckman Tobin is married to wife Shawna Determann. Tobin earned his degree from lowa in geoscience.

TOBIN'S	NI	FL RE	CORD
Year Team	_	GP/GS	Postseason
2013 Philadelpha	—	1/0	1/0
2014 Philadelpha	—	13/7	0/0
2015 Philadelpha	—	16/13	0/0
2016 Philadelpha	—	12/1	0/0
2017 Seattle	_	6/0	0/0
NFL TOTALS	-	48/21	1/0

TOBIN'S 2017 SEASON

at GB (9/10): Saw action on special teams. SF (9/17): Active but did not play. at Ten (9/24): Saw limited action as extra blocker in jumbo package and at the end of the game for Rees Odhiambo. Indy (10/1): Saw action as extra blocker in jumbo package and on special teams. at LA (10/8): Saw action as extra blocker in jumbo package and on special teams. Hou (10/29): Saw action on special teams. Wash (11/5): Saw action as extra blocker in jumbo package and on special teams.



NICK VANNETT TIGHT END

eight	6-6
eight	261
llege	Ohio State
asons	NFL 2nd. Seahawks 2nd
orn	March 6, 1993
ometown	Westerville, Ohio
onunciation	VAN-NET

VANNETT'S 2017 SEASON

at GB (9/10): Saw action at TE and had a 10-yard reception. Hou (10/29): Had an 8-yard reception. Wash (11/5): Made first start of the season when team opened in a 3-TE set.

He Wo Co Se Bo Ho Pro

VANNETT'S GAME-BY-GAME

Receiving						Re	Receiving					
2017 Oppone	nt No	Ýds	Avg	LG	TD	2016	Opponent	No	Ýds	Avg	LG	TD
09/10 at Green	Bay 1	10	10.0	10	0	Games	s 1-4	h	nactive	(Ankle)		
09/17 San Fra	ncicso 0	0	0.0	0	0	10/16	Atlanta	0	0	0.0	0	0
09/24 at Tenne	ssee 0	0	0.0	0	0	10/23 at Arizona		0	0	0.0	0	0
10/01 Indianap	olis 0	0	0.0	0	0	10/30 at New Orleans		1	7	7.0	7	0
10/08 at L.A. F	lams 2	3	1.5	3	0	11/7	Buffalo	0	0	0.0	0	0
10/22 at N.Y. 0	aints 1	12	12.0	12	0	11/13	at New England	0	0	0.0	0	0
10/29 Houstor	1	8	8.0	8	0	11/20	Philadelphia	h	nactive	•		
11/05 Washing	ton 0	0	0.0	0	0	11/27	at Tampa Bay	0	0	0.0	0	0
TOTALS (8/1)	5	33	6.6	12	0	12/4	Carolina	2	25	12.5	21	0
	•		•.•		•	12/11	at Green Bay	0	0	0.0	0	0
						12/15	L.A. Rams	0	0	0.0	0	0
						12/24	Arizona	h	nactive	•		
						1/1/17	at San Francisco	h	nactive	•		
						TOTAL	_S (9/2)	3 32 10.7 21				
						1/7	Detroit	h	nactive	•		
						1/14 at Atlanta		h	nactive	•		
						Playoff Totals (0/0)		0	0	0.0	0	0

VANNETT'S NFL RECORD

			RECE	EIVING		
Club	G/S	No	Yds	Avg	LG	TD
2016 Seattle	9/2	3	32	10.7	21	0
2017 Seattle	8/1	5	33	6.6	12	0
NFL TOTALS	17/3	8	65	8.1	21	0
			POSTS	EASON		
Club	G/S	No	Yds	Avg	LG	TD
2016 Seattle	0/0	0	0	0.0	0	0
NFL TOTALS	0/0	0	0	0.0	0	0

VANNETT'S SINGLE-GAME HIGHS

Receptions: 2, 2 Times, Last at L.A. Rams (10/8/17) Touchdowns: None

Receiving Yards: 25 vs. Carolina (12/4/16) Longest Reception: 21 vs. Carolina (12/4/16)



WAGNER'S 2017 SEASON

at GB (9/10): Started at MLB and had nine tackles and a pass defensed. SF (9/17): Had seven tackles and seventh-career interception. at Ten (9/24): Led team with 11 tackles. Indy (10/1): Part of a defense that limited the Colts to 32 total yards in the second half, including zero passing. Finished second on team with six tackles, including a half sack and three QB hits. Recovered a fumble and returned it 21 yards for a TD, his third-career TD. at NYG (10/22): Had eight tackles (6 solo), a QB hit and pass defensed. Hou (10/29): Had a season-high 12 tackles. Wash (11/5): Led team and tied a season-best with 12 tackles (10 solo). Had a 6-yard sack in the first quarter that resulted in a safety. Also had a pass defensed and two QB hits.

WAGNER'S NFL RECORD

		Тас	kles		Sa	cks	Interceptions								
Club	G/S	Tkl	So	Ast	QB	Yds	No	Yds	Avg	LG	TD	PD	FF	FR	Yds
2012 Seattle	16/15	140	86	54	2.0	11.0	3	55	18.3	45	0	4	0	0	0
2013 Seattle	14/14	119	71	48	5.0	36.5	2	9	4.5	9	0	6	0	1	0
2014 Seattle	11/11	104	67	37	2.0	13.0	0	0	0.0	0	0	3	0	0	0
2015 Seattle	15/15	114	67	47	0.5	4.5	0	0	0.0	0	0	7	2	3	55
2016 Seattle	16/16	167	85	82	4.5	27.0	1	9	9.0	9	0	3	0	1	0
2017 Seattle	8/8	73	54	19	1.5	13.0	1	7	7.0	7	0	5	0	1	21
NFL TOTALS	80/79	717	430	287	15.5	105.0	7	80	11.4	45	0	28	2	6	76
					PC	OSTS	EAS	ON							
		Тас	kles			DSTS cks		ON nterce	eptior	ıs					
Club	G/S	Tac Tkl		Ast	Sa		I		•		TD	PD	FF	FR	Yds
Club 2012 Seattle	G/S 2/2			Ast 5	Sa	cks	I	nterco	•		TD 0	PD	FF 0	FR 0	Yds 0
		Tkl	So		Sa QB	cks Yds	I No	nterco Yds	Avg	LG					
2012 Seattle	2/2	Tkl 17	So 12	5	Sa QB 0.0	cks Yds 0.0	1 No 1	nterco Yds 4	Avg 4.0	LG 4	0	1	0	0	0
2012 Seattle 2013 Seattle	2/2 3/3	Tkl 17 34	So 12 17	5 17	Sa QB 0.0 0.0	cks Yds 0.0 0.0	No 1 0	nterce Yds 4 0	Avg 4.0 0.0	LG 4 0	0 0	1 1	0 0	0 0	0 0
2012 Seattle 2013 Seattle 2014 Seattle	2/2 3/3 3/3	Tkl 17 34 31	So 12 17 16	5 17 15	Sa QB 0.0 0.0 0.0	cks Yds 0.0 0.0 0.0	No 1 0 1	nterce Yds 4 0 0	Avg 4.0 0.0 0.0	LG 4 0 0	0 0 0	1 1 1	0 0 0	0 0 0	0 0 0

WAGNER'S SINGLE-GAME HIGHS

Tackles: 16, vs. Buffalo (11/7/16) Forced Fumbles: 1 vs. Pittsburgh (11/29/15)

Sacks: 2.0, at San Francisco (1/1/17) Interceptions: 2, vs. Arizona (12/9/12) Fumble Recoveries: 1, 6 Times, Last vs. Indy (10/1/17) Touchdowns: 1, 3 Times, Last FR vs. Indy (10/1/17)

ADDITIONAL STATS

Special Teams Tackles: 2016 (Block FG); Career: (Block FG).

WAGNER'S 2017 GAME-BY-GAME

Game	G/S	т	S	Α	QB	Yds.	QH	Int.	Yds.	PD	FF	FR	Yds.
at GB (9/10)	1/1	9	6	3	0.0	0.0	0	0	0	1	0	0	0
SF (9/17)	1/1	7	4	3	0.0	0.0	0	1	7	2	0	0	0
at Ten (924)	1/1	11	8	3	0.0	0.0	0	0	0	0	0	0	0
Indy (10/1)	1/1	6	4	2	0.5	7.0	3	0	0	0	0	1	21t
at LA (10/8)	1/1	8	8	0	0.0	0.0	1	0	0	0	0	0	0
at NYG (10/2	2)1/1	8	6	2	0.0	0.0	1	0	0	1	0	0	0
Hou (10/29)	1/1	12	8	4	0.0	0.0	0	0	0	0	0	0	0
Wash (11/5)	1/1	12	10	2	1.0	6.0	2	0	0	1	0	0	0
Totals	8/8	73	54	19	1.5	13.0	7	1	7	5	0	1	21t



BLAIR WALSH

KICKER

ght	5-10
ght	175
ege	Georgia
sons	NFL 6th, Seahawks 1s
n	January 8, 1990
netown	Fort Lauderdale, Fla.

WALSH'S 2017 SEASON

at GB (9/10): Made all three FG attempts in first game with the Seahawks. SF (9/17): Connected on both FG attempts from 25 and 27 yards. at LA (10/8): Connected on all three FG attempts, including a 48-yarder as time expired in the first half and a 35-yarder with 1:09 remaining in the game sandwiched around a season-long 49-yarder. Hou (10/29): Connected on a pair of 21-yard FGs and all five PATs. Wash (11/5): Missed wide left on three first-half FG attempts.

2017	Орр	Pts	PAT-Att	FG-FGA	Made
09/10	at GB	9	0-0	3-3	33,21,41
09/17	SF	6	0-1	2-2	25,27
09/24	at Ten	3	3-3	0-0	
10/01	Indy	8	5-5	1-2	WR,44
10/08	at LAR	10	1-1	3-3	48,49,35
10/22	at NYG	6	3-3	1-1	39
10/29	Hou	11	5-5	2-2	21,21
11/05	Wash	0	0-0	0-3	WL,WL,WL
TOTAL	S (8/0)	53	17-18	12-16	Long:49

WALSH'S NFL RECORD

				KIC	KING						
Club	G	PAT-Att	FG-Att	1-19	20-29	30-39	40-49	50+	FG%	LG	Pts
2012 Minnesota	16/0	36-36	35-38	0-0	10-10	8-9	7-9	10-10	92.1	56	141
2013 Minnesota	16/0	43-44	26-30	0-0	7-7	12-12	5-6	2-5	86.7	54	121
2014 Minnesota	16/0	29-29	26-35	2-2	4-5	8-10	7-9	5-9	74.3	55	107
2015 Minnesota	16/0	33-37	34-39	0-0	9-9	13-15	6-7	6-8	87.2	54	135
2016 Minnesota	9/0	15-19	12-16	1-1	1-1	5-6	4-6	1-2	75.0	50	51
2017 Seattle	8/0	17-18	12-16	0-0	5-5	3-5	4-6	0-0	75.0	49	53
NFL TOTALS	81/0	173-183	145-174	3-3	36-37	49-57	34-44	24-34	83.3	56	617
			P	DSTS	EASO	ł					
Club	G	PAT-Att	FG-Att	1-19	20-29	30-39	40-49	50+	FG%	LG	Pts
2012 Minnesota	1/0	1-1	1-1	0-0	0-0	1-1	0-0	0-0	100.0	33	4
2015 Minnesota	1/0	0-0	3-4	0-0	1-2	0-0	2-2	0-0	75.0	47	9
PLAYOFFS	2/0	1-1	4-5	0-0	1-2	1-1	2-2	0-0	80.0	47	13

WALSH'S SINGLE-GAME HIGHS

Most FGs Att.: 6 at Tennessee (9/11/16) Most FGs Made: 5, 3 Times, Last vs. NYG (12/27/15) Most PATs Made: 6 vs. Philadelphia (12/15/13) Longest FG Att.: 57* vs. Chicago (12/1/13) Longest FG Made: 56 at Houston (12/23/12)

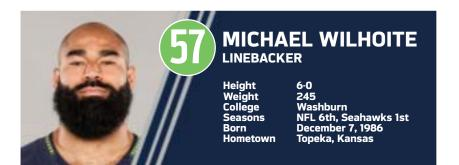
Most PATs Att.: 6 vs. Philadelphia (12/15/13) Points Scored: 18, 2 Times, Last vs. NYG (12/27/15) Consecutive Games with FG: 11 (12/21/14 -1/15/15)

WALSH'S GAME-BY-GAME KICKING

2012	Opp	Pts	PAT-Att	FG-FGA	Made	2013	Орр	Pts	PAT-Att	FG-FGA	Made
9/9	Jac	14	2-2	4-4	20,42,55,38	9/8	at Det	6	3-3	1-1	52
9/16	at Ind	8	2-2	2-2	51,29	9/15	at Chi	12	3-3	3-3	28,28,22
9/23	SF	6	3-3	1-1	52	9/22	Cle	9	3-3	2-2	43,30
9/30	at Det	8	2-2	2-3	49,27,(46)	9/29	Pit	10	4-4	2-3	54,37,(44)
10/7	Tenn	12	3-3	3-3	42,36,26	10/13	Car	4	1-1	1-1	22
10/14	at Was	12	0-0	4-4	20,27,27,37	10/21	at NYG	1	1-1	0-1	(54)
10/21	Ari	3	3-3	0-0		10/27	GB	7	4-4	1-1	36
10/25	TB	5	2-2	1-1	51	11/3	at Dal	5	2-3	1-1	23
11/4	at Sea	8	2-2	2-2	36,55	11/7	Was	10	4-4	2-2	39,40
11/11	Det	14	2-2	4-4	48,23,23,33	11/17	at Sea	8	2-2	2-2	32,45
11/25	at Chi	4	1-1	1-2	40,(30B)	11/24	at GB	14	2-2	4-4	36,47,29,35
12/2	at GB	2	2-2	0-1	(42)	12/1	Chi	11	2-2	3-4	32,30,(57)34
12/9	Chi	3	3-3	0-0		12/8	at Bal	8	2-2	2-2	39,40
12/16	at StL	18	3-3	5-5 5	50,38,42,53,51	12/15	Phi	12	6-6	2-3	(55),21,38
12/23	at Hou	11	2-2	3-3	56,41,39	12/22	at Cin	2	2-2	0-0	
12/30	GB	13	4-4	3-3	54,37,29	12/29	Det	2	2-2	0-0	
TOTAL	.S (16/0)	141	36-36	35-38	Long: 56	TOTAL	.S (16/0)	121	43-44	26-30	Long: 54
1/5/13	at GB	4	1-1	1-1	33						-
PLAYC	OFFS (1/0) 4	1-1	1-1	Long: 33						

2014	Орр	Pts	PAT-Att	FG-FGA	Made	2015	Орр	Pts	PAT-Att	FG-FG	A Made
9/7	at StL	10	4-4	2-2	52,46	9/14	at SF	3	0-0	1-2	(44),37
9/14	NE	1	1-1	0-1	(48)	9/20	Det	8	2-3	2-2	28,23
9/21	at NO	9	0-0	3-3	25,30,40	9/27	SD	7	4-4	1-1	24
9/28	Atl	15	3-3	4-518,	33,41,55,(48)	10/4	at Den	8	2-2	2-3	(38),38,33
10/2	at GB	4	1-1	1-1	26	10/18	KC	10	1-1	3-3	24,45,45
10/12	Det	3	0-0	1-1	40	10/25	at Det	16	1-2	5-5	37,53,51,35,22
10/19	at Buf	10	1-1	3-3	33,40,55	11/1	at Chi	11	2-2	3-3	43,48,36
10/26	at TB	7	1-1	2-3	38,46,(56)	11/8	StL	7	1-1	2-2	34,40
11/2	Was	3	3-3	0-0		11/15	at Oak	12	3-3	3-5 2	20,38,(53),(39),34
11/16	at Chi	7	1-1	2-3	26,50,(38)	11/22	GB	1	1-2	0-0	
11/23	GB	7	1-1	2-2	39,51	11/29	at Atl	8	2-2	2-3	(51),29,39
11/30	Car	7	4-4	1-1	39	12/6	Sea	1	1-1	0-0	
12/7	NYJ	6	3-3	1-3	20,(39),(56)	12/10	at Ari	8	2-2	2-2	44,54
12/14	at Det	2	2-2	0-3	(26),(53),(68)	12/20	Chi	8	5-5	1-1	53
12/21	at Mia	9	3-3	2-2	18,33	12/27	NYG	18	3-4	5-5	32,52,22,53,27
12/28	Chi	7	1-1	2-2	37,44	1/3/16	at GB	8	2-2	2-2	39,32
TOTAL	.S (16/0)	107	29-29	26-35	Long: 54	TOTAL	S (16/0)	135	33-37	34-39	Long:54

2016	Орр	Pts	PAT-Att	FG-FGA	Made
9/11	at Ten	13	1-2	4-6(37),	(56),50,33,45,30
9/18	GB	5	2-2	1-1	46
9/25	at Car	6	0-1	2-2	28,31
10/3	NYG	6	3-3	1-2	(46),44
10/9	Hou	7	4-4	1-1	19
10/23	at Phi	4	1-1	1-1	48
10/31	at Chi	4	1-1	1-1	30
11/6	Det	4	1-2	1-2	33,(46B)
11/13	at Was	2	2-3	0-0	
TOTAL	S (9/0)	51	15-19	12-16	Long:50



WILHOITE'S 2017 SEASON

at GB (9/10): Inactive (calf). SF (9/17): Made first start for Seattle at OLB. at Ten (9/24): Started second straight game at OLB. Indy (10/1): Started at OLB and part of a defense that limited the Colts to 32 total yards in the second half, including zero passing.

WILHOITE'S 2017 GAME-BY-GAME

Game	G/S	т	s	Α	QB	Yds.	QH	Int.	Yds.	PD	FF	FR	Yds.
at GB (9/10)		Ina	ctive	(ca	lf)								
SF (9/17)	1/1	2	2	0	0.0	0.0	0	0	0	0	0	0	0
at Ten (9/24)	1/1	3	3	0	0.0	0.0	0	0	0	0	0	0	0
Indy (10/1)	1/1	3	2	1	0.0	0.0	0	0	0	0	0	0	0
at LA (10/8)	1/0	1	0	1	0.0	0.0	0	0	0	0	0	0	0
at NYG (10/2	2)1/1	0	0	0	0.0	0.0	0	0	0	0	0	0	0
Hou (10/29)	1/0	0	0	0	0.0	0.0	0	0	0	0	0	0	0
Wash (11/5)	1/1	1	0	1	0.0	0.0	0	0	0	0	0	0	0
Totals	7/5	10	7	3	0.0	0.0	0	0	0	0	0	0	0
Additional	Stats: S	Specia	al Tea	ims	Tackle	s: 2							

Additional Stats: Special Teams Tackles: 2.

WILHOITE'S NFL RECORD

	Tackles					acks Interceptions				ıs					
Club	G/S	Tkl	So	Ast	QB	Yds	No	Yds	Avg	LG	TD	PD	FF	FR	Yds
2012 San Fran	5/0	0	0	0	0.0	0.0	0	C	0.0	0	0	0	0	0	0
2013 San Fran	16/2	24	14	10	0.0	0.0	0	C	0.0	0	0	1	0	0	0
2014 San Fran	16/16	121	72	49	0.0	0.0	2	1	1.0	1	0	6	1	0	0
2015 San Fran	12/12	86	65	21	0.0	0.0	1	C	0.0	0	0	1	0	0	0
2016 San Fran	16/6	59	41	18	0.5	4.0	0	C	0.0	0	0	0	1	1	0
2017 Seattle	7/5	10	7	3	0.0	0.0	0	C	0.0	0	0	0	0	0	0
NFL TOTALS	72/41	300	199	101	0.5	4.0	3	1	0.3	1	0	8	2	1	0
					PC	OSTS	EAS	ON							
		Tac	kles		Sa	cks	1	nterc	eptior	าร					
Club	G/S	Tkl	So	Ast	QB	Yds	No	Yds	Avg	LG	TD	PD	FF	FR	Yds
2012 San Fran	3/0	0	0	0	0.0	0.0	0	0	0.0	0	0	0	0	0	0
2013 San Fran	3/0	0	0	0	0.0	0.0	0	0	0.0	0	0	0	0	0	0
NFL TOTALS	6/0	0	0	0	0.0	0.0	0	0	0.0	0	0	0	0	0	0

WILHOITE'S SINGLE-GAME HIGHS

Tackles: 15, at N.Y. Giants (10/11/15) Forced Fumbles: 1, 2 Times, Last vs. S.D. (12/20/14) Fumble Recoveries: 1, at Atlanta (12/18/16) Sacks: 0.5, vs. Arizona (10/6/16) Interceptions: 1, 3 Times, Last at Baltimore (10/18/15) Touchdowns: None

ADDITIONAL STATS

Special Teams Tackles: 2012 (7), 2013 (17), 2014 (3), 2016 (9), 2017 (2); Career: 38. Postseason Special Teams Tackles: 2012 (3), 2013 (3); Career: 6.



WILLSON'S 2017 SEASON

at GB (9/10): Saw action at TE. at Ten (9/24): Had three receptions for 53 yards including a 27-yard TD. Indy (10/1): Had one catch for a 6-yard TD. First time of career with TDs in consecutive games. at NYG (10/22): Started and had a 13-yard reception. Wash (11/5): Started when team opened in a 3-TE set and had one catch for a 10-yard TD. Was his third TD of the season tying a career high (2014).

Receiving									
2017	Opponent	No	Yds	Avg	LG	TD			
09/10	at Green Bay	0	0	0.0	0	0			
09/17	San Francisco	3	25	8.3	19	0			
09/24	at Tennessee	3	53	17.7	27t	1			
10/01	Indianapolis	1	6	6.0	6t	1			
10/08	at L.A. Rams	0	0	0.0	0	0			
10/22	at N.Y. Giants	1	13	13.0	13	0			
10/29	Houston	0	0	0.0	0	0			
11/05	Washington	1	10	10.0	10t	1			
TOTAL	S (8/2)	9	107	11.9	27t	3			

WILLSON'S NFL RECORD

			RECE	EIVING		
Club	G/S	No	Yds	Avg	LG	TD
2013 Seattle	16/7	20	272	13.6	39t	1
2014 Seattle	15/10	22	362	16.5	80t	3
2015 Seattle	14/7	17	213	12.5	24	1
2016 Seattle	11/6	15	129	8.6	19	2
2017 Seattle	8/2	9	107	11.9	27t	3
NFL TOTALS	64/32	83	1,083	13.0	80t	10
			POSTS	SEASON		
Club	G/S	No	Yds	Avg	LG	TD
2013 Seattle	3/0	2	17	8.5	12	0
2014 Seattle	3/3	6	79	13.2	29	1
2015 Seattle	1/1	4	54	13.5	22	0
2016 Seattle	2/1	1	4	4.0	4	0
NFL TOTALS	9/5	13	154	11.8	29	1

WILLSON'S SINGLE-GAME HIGHS

Receptions: 5 vs. Jacksonville (9/22/13) **Touchdowns:** 2 at Arizona (12/21/14) Receiving Yards: 139 at Arizona (12/21/14) Longest Reception: 80t at Arizona (12/21/14)

WILLSON'S GAME-BY-GAME

	Re	ceivi	ng				Receiving								
2013 Opponent No Yds Avg LG TD 2014 Oppone										Ÿds	Avg	LG	TD		
9/8	at Carolina	0	0	0.0	0	0	9/04	Green Bay	1	1	1.0	1	0		
9/15	San Francisco	0	0	0.0	0	0	9/14	at San Diego	0	0	0.0	0	0		
9/22	Jacksonville	5	76	15.2	35	0	9/21	Denver	0	0	0.0	0	0		
9/29	at Houston	0	0	0.0	0	0	10/06	at Washington	3	28	9.3	19	0		
10/6	at Indianapolis	2	28	14.0	17	0	10/12	Dallas	2	11	5.5	10	0		
10/13	Tennessee	2	17	8.5	14	0	10/19	at St. Louis	h	nactive	(groin)				
10/17	at Arizona	1	23	23.0	23	0	10/26	at Carolina	1	23	23.0	23t	1		
10/28	at St. Louis	0	0	0.0	0	0	11/02	Oakland	1	16	16.0	16	0		
11/3	Tampa Bay	0	0	0.0	0	0	11/09	NY Giants	0	0	0.0	0	0		
11/10	at Atlanta	1	19	19.0	19	0	11/16	at Kansas City	3	51	17.0	27	0		
11/17	Minnesota	1	7	7.0	7	0	11/23	Arizona	1	21	21.0	21	0		
12/2	New Orleans	1	2	2.0	2	0	11/27	at San Francisco	4	39	9.8	15	0		
12/8	at San Francisco	3	70	23.3	39t	1	12/07	at Philadelphia	1	1	1.0	1	0		
12/15	at NY Giants	2	23	11.5	15	0	12/14	San Francisco	0	0	0.0	0	0		
12/22	Arizona	1	3	3.0	3	0	12/21	at Arizona	3	139	46.3	80t	2		
12/29	St. Louis	1	4	4.0	4	0	12/28	St. Louis	2	32	16.0	28	0		
TOTAL	_S (16/7)	20	272	13.6	39t	1	TOTAL	_S (15/10)	22	362	16.5	80t	3		
1/11	New Orleans	0	0	0.0	0	0	1/10	Carolina	4	68	17.0	29	1		
1/19	San Francisco	0	0	0.0	0	0	1/18	Green Bay	2	11	5.5	8	0		
2/2	Denver	2	17	8.5	12	0	2/1	New England	0	0	0.0	0	0		
Playoff Totals (3/0) 2 17 8.5 12 0 TOTALS (3/3) 6 79 1								13.2	29	1					

	Re	ceivi	ing				Receiving								
2015	Opponent	No	Yds	Avg	LG	TD	2016	Opponent	No	Yds	Avg	LG	TD		
9/13	at St. Louis	0	0	0.0	0	0	9/11	Miami	2	26	13.0	19	0		
9/20	at Green Bay	2	36	18.0	24	0	9/18	at L.A. Rams	1	6	6.0	6	0		
9/27	Chicago	h	nactive	(Back)			9/25	San Francisco	2	9	4.5	7	0		
10/05	Detroit	2	15	7.5	9	0	10/2	at N.Y. Jets	0	0	0.0	0	0		
10/11	at Cincinnati	2	17	8.5	9	0	10/16	Atlanta	1	9	9.0	9	0		
10/18	Carolina	1	16	16.0	16	0	Games	s 6-9	h	nactive	(Knee)				
10/22	at San Francisco	0	0	0.0	0	0	11/20	Philadelphia	12.0	12	0				
11/01	at Dallas	2	41	20.5	22t	1	11/27	at Tampa Bay	1	11	11.0	11	0		
11/15	Arizona	0	0	0.0	0	0	12/4	Carolina	h	nactive	(Knee)				
11/22	San Francisco	2	15	7.5	10	0	12/11	at Green Bay	1	11	11.0	11	0		
11/29	Pittsburgh	1	12	12.0	12	0	12/15	L.A. Rams	3	19	6.3	9	1		
12/06	at Minnesota	2	36	18.0	22	0	12/24	Arizona	0	0	0.0	0	0		
12/13	at Baltimore	1	8	8.0	8	0	1/1/17	at San Francisco	3	26	8.7	11t	1		
12/20	Cleveland	2	17	8.5	11	0	TOTAL	.S (11/6)	15	129	8.6	19	2		
12/27	St. Louis	0	0	0.0	0	0	1/7	Detroit	1	4	4.0	4	0		
1/03	at Arizona	h	nactive	(Concu	ission	ı)	1/14	at Atlanta	0	0	0.0	0	0		
TOTAL	.S (14/7)	17	213	12.5	24	1		.S (2/1)	1	4	4.0	4	0		
1/10	at Minnesota	h	nactive	(Concu	ission	ı)	101/1		•	•		•	°.		
1/17	at Carolina	4	54	13.5	22	0									
TOTAL	.S (1/1)	4	54	13.5	22	0									



WILSON'S 2017 SEASON

at GB (9/10): Started at QB. SF (9/17): Led 22nd career game-winning drive when tied or behind in the fourth quarter or overtime when he led a 10-play, 82-yard TD drive that resulted in a 9-yard TD pass to Paul Richardson. On the drive, Wilson rushed four times for 27 yards and two first downs. at Ten (9/24): Set career highs in attempts (49) and passing yards (373). Marked his ninth career 300-yard passing game (11th including playoffs). at NYG (10/22): Posted a season-best 121.1 passer rating with his 10th-career 300-yard game to go with three TD passes. Hou (10/29): Passed for a franchise record 452 yards and four TDs to go along with his 23rd career 4th quarter or OT comeback. Had two fourth-quarter TDs, including the game winning drive. Earned NFC Offensive Player of the Week for his performance. Wash (11/5): Rushed season-high 77 yards on 10 carries.

2017					PASSI	NG						
Date	Opponent	P/S	Att	Com	Yds	Pct	TD	Int	LG	Sacked	W/LI	Rating
09/10	at Green Bay	(S)	27	14	158	51.9	0	0	34	3/23	L	69.7
09/17	San Francisco	(S)	39	23	198	58.9	1	0	22	3/17	W	80.9
09/24	at Tennessee	(S)	49	29	373	59.2	4	0	46	1/9	L	110.3
10/01	Indianapolis	(S)	26	21	295	80.8	2	2	41	3/12	W	107.5
10/08	at L.A. Rams	(S)	37	24	198	64.9	1	1	21	3/19	W	76.2
10/22	at N.Y. Giants	(S)	39	27	334	69.2	3	0	38t	1/13	W	121.1
10/29	Houston	(S)	41	26	452	63.4	4	1	66	2/6	W	123.2
11/05	Washington	(S)	45	24	297	53.3	2	2	30t	2/8	L	70.3
TOTALS	;	(8/8)	303	188	2,305	62.0	17	6	66	18/107	5-3	95.9

R	USHI	NG					
Opponent	P/S	Att	Yds	Avg	LG	TD	
at Green Bay	(S)	2	40	20.0	29	0	
San Francisco	(S)	12	34	2.8	11	0	
at Tennessee	(S)	7	26	3.7	11	0	
Indianapolis	(S)	4	38	9.5	23t	1	
at L.A. Rams	(S)	5	16	3.2	9	0	
at N.Y. Giants	(S)	2	10	5.0	7	0	
Houston	(S)	4	30	7.5	21	0	
Washington	(S)	10	77	7.7	13	0	
	(8/8)	46	271	5.9	29	1	
	Opponent at Green Bay San Francisco at Tennessee Indianapolis at L.A. Rams at N.Y. Giants Houston	OpponentP/Sat Green Bay(S)San Francisco(S)at Tennessee(S)Indianapolis(S)at L.A. Rams(S)at N.Y. Giants(S)Houston(S)Washington(S)	at Green Bay(S)2San Francisco(S)12at Tennessee(S)7Indianapolis(S)4at L.A. Rams(S)5at N.Y. Giants(S)2Houston(S)4Washington(S)10	Opponent at Green Bay P/S Att Yds San Francisco (S) 2 40 San Francisco (S) 12 34 at Tennessee (S) 7 26 Indianapolis (S) 4 38 at L.A. Rams (S) 5 16 at N.Y. Giants (S) 2 10 Houston (S) 4 30 Washington (S) 10 77	Opponent at Green Bay P/S (S) Att Yds Avg 20.0 San Francisco at Tennessee (S) 12 34 2.8 at Tennessee (S) 7 26 3.7 Indianapolis (S) 4 38 9.5 at L.A. Rams (S) 5 16 3.2 at N.Y. Giants (S) 2 10 5.0 Houston (S) 4 30 7.5 Washington (S) 10 77 7.7	Opponent P/S Att Yds Avg LG at Green Bay (S) 2 40 20.0 29 San Francisco (S) 12 34 2.8 11 at Tennessee (S) 7 26 3.7 11 Indianapolis (S) 4 38 9.5 23t at L.A. Rams (S) 5 16 3.2 9 at N.Y. Giants (S) 2 10 5.0 7 Houston (S) 4 30 7.5 21	Opponent at Green Bay P/S Att Yds Avg LG TD at Green Bay (S) 2 40 20.0 29 0 San Francisco (S) 12 34 2.8 11 0 at Tennessee (S) 7 26 3.7 11 0 Indianapolis (S) 4 38 9.5 23t 1 at L.A. Rams (S) 5 16 3.2 9 0 at N.Y. Giants (S) 2 10 5.0 7 0 Houston (S) 4 30 7.5 21 0

_....

WILSON'S NFL RECORD

				PA	SSING						
Year	Club	G/S	Att	Comp	Yds	Pct	TD	Int	LG	Sacked	Rate
2012	Seattle	16/16	393	252	3,118	64.1	26	10	67	33/203	100.
2013	Seattle	16/16	407	257	3,357	63.1	26	9	80t	44/272	101.
2014	Seattle	16/16	452	285	3,475	63.1	20	7	80t	42/242	95.
2015	Seattle	16/16	483	329	4,024	*68.1	*34	8	80t	45/265	*110.
2016	Seattle	16/16	546	*353	*4,219	64.7	21	11	59	41/293	92.
2017	Seattle	8/8	303	188	2,305	62.0	17	6	66	18/107	95.
NFL T	OTALS	88/88	2,584	1,664	20,498	64.4	144	51	80t	223/1,382	99.
				RU	SHING						
Year	Club	G/S	Att	Yds	Avg	LG	TD				
2012	Seattle	16/16	94	489	5.2	25t	4				
2013	Seattle	16/16	96	539	5.6	27	1				
2014	Seattle	16/16	**118	**849	**7.2	**55	**6				
2015	Seattle	16/16	103	553	5.4	24	1				
2016	Seattle	16/16	72	259	3.6	18	1				
2017	Seattle	8/8	46	371	5.9	29	1				
NFL T	OTALS	88/88	529	2,959	5.6	55	14				
*Club r	ecord **Clu	ub record b	V QB								

SINGLE-GAME HIGHS

Attempts:	49 at Tennessee	(9/24/17)
Completions:	32 at St. Louis	(9/13/15)
Completion %:*	82.8 vs. San Francisco (24/29)	(11/22/15)
Yards:	452# vs. Houston	(9/24/17)
Longest, No TD:	67 vs. Arizona	(12/9/12) to Anthony McCoy
Longest TD:	80t, 3 Times, Last vs. Pittsburgh	(11/29/15) to Doug Baldwin
Most TDs:	5, 2 Times, Last at Baltimore	(12/13/15)
Highest Pass Rating (Home):	151.4 vs. Minnesota	(11/17/13)
Highest Pass Rating (Away):	146.0 at Minnesota	(12/6/15)
Interceptions:	5 at Green Bay	(12/11/16)
Rushes:	14** vs. N.Y. Giants	(10/6/13)
Rushing Yds.:	122** at Washington	(10/6/13)
Longest Rush:	55**, at Arizona	(12/21/14)
Rushing TD:	3** at Buffalo	(12/16/12)
*Min. 20 attempts **Club	record by QB #Club record	

POSTSEASON


					PASS	SING					
Year	Club	G/S	Att	Comp	Yds	Pct	TD	Int	LG	Sacked	Rate
2012	Seattle	2/2	62	39	572	62.9	3	1	34	7/48	101.0
2013	Seattle	3/3	68	43	524	63.2	3	0	51	7/22	101.6
2014	Seattle	3/3	72	41	724	56.9	6	5	63t	10/58	81.9
2015	Seattle	2/2	74	44	508	59.5	4	3	35	7/54	81.4
2016	Seattle	2/2	60	40	449	66.7	4	2	42	6/31	97.2
NFL T	OTALS	12/12	336	207	2,777	61.6	20	11	63t	37/213	94.1
					RUS	HING					
Year	Club	G	à/S	Att	RUSI Yds	HING Avg	LG	TD			
Year 2012	Club Seattle		3/S 2/2	Att 15			LG 17	TD 1			
		1			Yds	Avg					
2012	Seattle		2/2	15	Yds 127	Avg 8.5	17	1			
2012 2013	Seattle Seattle		2/2 3/3	15 11	Yds 127 42	Avg 8.5 3.8	17 16	1 0			
2012 2013 2014	Seattle Seattle Seattle		2/2 3/3 3/3	15 11 17	Yds 127 42 86	Avg 8.5 3.8 5.1	17 16 17	1 0 1			
2012 2013 2014 2015 2016	Seattle Seattle Seattle Seattle		2/2 3/3 3/3 2/2	15 11 17 8	Yds 127 42 86 53	Avg 8.5 3.8 5.1 6.6	17 16 17 14	1 0 1 0			

4TH-QUARTER WINS - 23 (BEHIND OR TIED ENTERING 4TH QUARTER)

Date	Орр	Situatio	n	Resu	It	Play/Drive & Time Remaining
09/24/12	GB	Behind	12-7	Won	14-12	24 yd TD pass as time expired
10/14/12	NE	Behind	23-17	Won	24-23	46 yd TD pass @1:18
12/02/12	at Chi	Behind	14-10			14 yd TD pass @ :24
12/02/12	at on	Tied	17-17	Won	23-17 (ot)	13 yd TD pass @7:33 in OT
12/30/12	StL	Tied	13-13	Won	20-13	1 yd TD run @ 1:39
01/06/13*	at Wash	Behind	14-13	Won	24-14	TD drive @ 7:08
09/08/13	at Car	Behind	7-6	Won	12-7	43 yd TD pass at 10:13
09/29/13	at Hou	Behind	20-6	Won	23-20 (ot)	45 yd FG @ 3:19 in OT
10/13/13	Tenn	Tied	10-10	Won	20-13	Lynch 3-yd TD run @ 7:33
11/03/13	TB	Behind	24-14	Won	27-24 (ot)	27 yd FG @ 8:11 in OT
01/19/14*	SF	Behind	17-13	Won	23-17 ົ໌	35-yd TD pass @ 13:44
09/21/14	Den	Tied	20-20	Won	26-20 (ot)	TD drive @ 9:14 in OT
10/26/14	at Car	Behind	9-6	Won	13-9 ົ໌	23-yd TD pass @0:47
11/09/14	NYG	Tied	17-17	Won	38-17	TD drive @ 12:47
12/28/14	StL	Tied	6-6	Won	20-6	TD drive @ 12:07
01/18/15*	GB	Tied	22-22	Won	28-22	35-yd TD pass @ 11:41 in OT
11/01/15	at Dal	Behind	12-10	Won	13-12	24-yard FG drive @ 1:04
11/29/15	Pitt	Behind	27-26	Won	39-30	30-yd TD pass @ 8:12
01/10/16*	at Minn	Behind	9-0	Won	10-9	46-yd FG drive @ 8:04
09/11/16	Mia	Behind	10-6	Won	12-10	2-yd TD pass @ 0:31
10/16/16	Atlanta	Behind	24-23	Won	26-24	44-yd FG @ 1:57
11/13/16	at NE	Behind	24-22	Won	31-24	23 yd FG @ 8:56
09/17/17	SF	Behind	9-6	Won	12-9	9 yd TD pass @ 7:06
10/29/17	Hou	Behind	38-34	Won	41-38	18 yd TD pass @ 0:21
*Playoffs						

WILSON'S GAME-BY-GAME

2012					PASSI	NG						
Date	Opponent	P/S	Att	Com	Yds	Pct	TD	Int	LG	Sacked	W/L	Rating
09/09	at Arizona	(S)	34	18	153	52.9	1	1	27	3/14	L	62.5
09/16	Dallas	(S)	20	15	151	75.0	1	0	22t	2/18	W	112.7
09/24	Green Bay	(S)	21	10	130	47.6	2	0	41t	1/19	W	99.3
09/30	at St. Louis	(S)	25	17	160	68.0	0	3	17	2/20	L	45.8
10/07	at Carolina	(S)	25	19	221	76.0	1	2	30	2/9	W	82.3
10/14	New England	(S)	27	16	293	59.3	3	0	51	2/10	W	133.7
10/18	at San Franciso	co (S)	23	9	122	39.1	0	1	36	2/7	L	38.7
10/28	at Detroit	(S)	35	25	236	71.4	2	1	19	0/0	L	96.8
11/04	Minnesota	(S)	24	16	173	66.7	3	0	23	1/8	W	127.3
11/11	N.Y. Jets	(S)	19	12	188	63.2	2	0	38t	4/22	W	131.0
11/25	at Miami	(S)	27	21	224	77.8	2	0	32	2/8	L	125.9
12/02	at Chicago	(S)	37	23	293	62.2	2	0	49	2/0	W	104.9
12/09	Arizona	(S)	13	7	148	53.8	1	1	67	1/7	W	88.0
12/16	at Buffalo	(S)	23	14	205	60.9	1	0	44	2/9	W	104.4
12/23	San Francisco	(S)	21	15	171	71.4	4	1	43	1/1	W	115.3
12/30	St. Louis	(S)	19	15	250	78.9	1	0	49	6/41	W	136.3
TOTALS		(16/16)	393	252	3,118	64.1	26	10	67	33/203	11-5	100.0
01/06/13	at Washington	(S)	26	15	187	57.7	1	0	33	5/31	W	92.9
01/13/13	at Atlanta	(S)	36	24	385	66.7	2	1	34	2/17	L	109.1
	F TOTALS ord reflects game	(2/2)	62	39	572	62.9	3	1	34	7/48	1-1	101.0
	na ronooto gam		Unity									




Date Opponent P/S Att Yds Avg	5 5	TD 0
		0
09/09 at Arizona (S) 8 20 2.5	1/	
09/16 Dallas (S) 4 28 7.0	J 14	0
09/24 Green Bay (S) 3 18 6.0) 12	0
09/30 at St. Louis (S) 7 14 2.0	8 (0
10/07 at Carolina (S) 5 12 2.4	19	0
10/14 New England (S) 5 17 3.4	1 9	0
10/18 at San Francisco (S) 3 10 3.3	39	0
10/28 at Detroit (S) 1 9 9.0) 9	0
11/04 Minnesota (S) 9 27 3.0) 13	0
11/11 N.Y. Jets (S) 7 34 4.9	9 18	0
11/25 at Miami (S) 5 38 7.6	5 20	0
12/02 at Chicago (S) 9 71 7.9	9 13	0
12/09 Arizona (S) 3 12 4.0) 6	0
12/16 at Buffalo (S) 9 92 10.2	2 25t	3
12/23 San Francisco (S) 6 29 4.8	3 9	0
12/30 St. Louis (S) 10 58 5.8	3 15	1
TOTALS (16/16) 94 489 5.2	2 25t	4
01/06/13 at Washington (S) 8 67 8.4	1 28	0
01/13/13 at Atlanta (S) 7 60 8.6	6 17	1
PLAYOFF TOTALS (2/2) 15 127 8.5	5 28	1

WILSON'S GAME-BY-GAME

2013					PASSI	NG						
Date	Opponent	P/S	Att	Com	Yds	Pct	TD	Int	LG	Sacked	W/L	Rating
09/8	at Carolina	(S)	33	25	320	75.8	1	0	43t	2/20	W	115.7
09/15	San Francisco	(S)	19	8	142	42.1	1	1	51	4/24	W	63.9
09/22	Jacksonville	(S)	21	14	202	66.7	4	1	30	2/8	W	117.5
09/29	at Houston	(S)	23	12	123	52.2	0	1	24	5/32	W	49.7
10/06	at Indianapolis	(S)	31	15	210	48.4	2	1	28t	2/5	L	78.7
10/13	Tennessee	(S)	31	23	257	74.2	0	0	55	2/4	W	98.5
10/17	at Arizona	(S)	29	18	235	62.1	3	0	32	3/26	W	122.1
10/28	at St. Louis	(S)	18	10	139	55.6	2	0	80t	7/48	W	117.6
11/03	Tampa Bay	(S)	26	19	217	73.1	2	2	28	0/0	W	91.3
11/10	at Atlanta	(S)	26	19	287	73.1	2	0	46	1/8	W	134.6
11/17	Minnesota	(S)	18	13	230	72.2	2	0	44	1/6	W	151.4
12/02	New Orleans	(S)	30	22	310	73.3	3	0	60	1/8	W	139.6
12/08	at San Francisc	o (S)	25	15	199	60.0	1	1	39t	2/21	L	81.9
12/15	at NY Giants	(S)	27	18	206	66.7	1	1	30	4/29	W	86.3
12/22	Arizona	(S)	27	11	108	40.7	1	1	28	4/19	L	49.6
12/29	St. Louis	(S)	23	15	172	65.2	1	0	47t	4/14	W	102.1
TOTALS	6	(16/16)	407	257	3,357	63.1	26	9	80t	44/272	13-3	101.2
01/11	New Orleans	(S)	18	9	103	50.0	0	0	25	3/0	W	67.6
01/19	San Francisco	(S)	25	16	215	64.0	1	0	51	4/22	W	104.6
02/02	Denver	(S)	25	18	206	72.0	2	0	37	0/0	W	123.1
PLAYO	FF TOTALS	(3/3)	68	43	524	63.2	3	0	51	7/22	3-0	101.6
W/L rec	ord reflects game	s starteo	only									

W/L record reflects games started only

2013	RU	JSHI	١G			
Date	Opponent	P/S	Att	Yds	Avg	LG [·]
09/08	at Carolina	(S)	5	7	1.4	7
09/15	San Francisco	(S)	10	33	3.3	11
09/22	Jacksonville	(S)	2	14	7.0	10
09/29	at Houston	(S)	10	77	7.7	25
10/06	at Indianapolis	(S)	13	102	7.8	22
10/13	Tennessee	(S)	10	61	6.1	23
10/17	at Arizona	(S)	8	29	3.6	11
10/28	at St. Louis	(S)	3	16	5.3	17
11/03	Tampa Bay	(S)	6	36	6.0	16
11/10	at Atlanta	(S)	3	20	6.7	10
11/17	Minnesota	(S)	2	14	7.0	12
12/02	New Orleans	(S)	8	47	5.9	15
12/08	at San Francisco	(S)	1	2	2.0	2
12/15	at NY Giants	(S)	8	50	6.3	16
12/22	Arizona	(S)	2	32	16.0	27
12/29	St. Louis	(S)	5	-1	-0.2	8
TOTALS	(16/16)	96	539	5.6	27
01/11	New Orleans	(S)	3	16	5.3	8
01/19	San Francisco	(S)	5	0	0.0	3
02/02	Denver	(S)	3	26	8.7	16
PLAYOF	F TOTALS	(3/3)	11	42	3.8	16



WILSON'S GAME-BY-GAME

2014					PASSI	NG						
Date	Opponent	P/S	Att	Com	Yds	Pct	TD	Int	LG	Sacked	W/L F	Rating
09/04	Green Bay	(S)	28	19	191	67.9	2	0	33t	1/0	W	110.9
09/14	at San Diego	(S)	25	17	202	68.0	2	0	32	2/22	L	119.1
09/21	Denver	(S)	34	24	258	70.6	2	1	39t	3/20	W	99.9
10/06	at Washington	(S)	24	18	201	75.0	2	0	36	3/23	W	127.3
10/12	Dallas	(S)	28	14	126	50.0	0	1	53	2/0	L	47.6
10/19	at St. Louis	(S)	36	23	313	63.9	2	0	49	3/21	L	110.1
10/26	at Carolina	(S)	32	20	199	62.5	1	1	23t	1/8	W	77.5
11/02	Oakland	(S)	35	17	179	48.6	0	0	39	1/2	W	63.9
11/09	NY Giants	(S)	17	10	172	58.8	0	2	60	2/12	W	53.7
11/16	at Kansas City	(S)	32	20	178	62.5	2	0	27	2/10	L	98.2
11/23	Arizona	(S)	22	17	211	77.3	1	0	48	7/42	W	121.6
11/27	at San Franciso	co (S)	22	15	236	68.2	1	0	63	4/14	W	118.8
12/07	at Philadelphia	(S)	37	22	263	59.5	2	0	25	2/11	W	99.3
12/14	San Francisco	(S)	24	12	168	50.0	1	1	47	5/30	W	69.4
12/21	at Arizona	(S)	31	20	339	64.5	2	0	80t	1/10	W	122.9
12/28	St. Louis	(S)	25	17	239	68.0	0	1	38	3/17	W	81.9
TOTALS		(16/16)	452	285	3,475	63.1	20	7	80t	42/242	12-4	95.0
01/10	Carolina	(S)	22	15	268	68.2	3	0	63t	2/20	W	149.2
01/18	Green Bay	(S)	29	14	209	48.3	1	4	35t	5/25	W	44.3
02/01	New England	(S)	21	12	247	57.1	2	1	45	3/13	L	110.6
TOTALS		(3/3)	72	41	724	56.9	6	5	63t	10/58	2-1	81.9
W/L reco	ord reflects game	es started	only									

2014 RUSHING

Date	Opponent	P/S	Att	Yds	Avg	LG [·]	TD	
09/04	Green Bay	(S)	7	29	4.1	13	0	
09/14	at San Diego	(S)	2	18	9.0	13	0	
09/21	Denver	(S)	9	40	4.4	9	0	
10/06	at Washington	(S)	11	122*	11.1	29	1	
10/12	Dallas	(S)	2	12	6.0	9t	1	
10/19	at St. Louis	(S)	7	106	15.1	52	1	
10/26	at Carolina	(S)	6	35	5.8	15	0	
11/02	Oakland	(S)	8	31	3.9	19	0	
11/09	NY Giants	(S)	14*	107	7.6	26	1	
11/16	at Kansas City	(S)	8	71	8.9	14	0	
11/23	Arizona	(S)	10	73	7.3	40	0	
11/27	at San Francisco	(S)	7	35	5.0	12	0	
12/07	at Philadelphia	(S)	10	48	4.8	26t	1	
12/14	San Francisco	(S)	5	27	5.4	19	0	
12/21	at Arizona	(S)	6	88	14.7	55*	1	
12/29	St. Louis	(S)	6	7	1.2	6	0	
TOTALS	(16/16)	118	849	7.2	55	6	
01/10	Carolina	(S)	7	22	3.1	14	0	
01/18	Green Bay	(S)	7	25	3.6	15	1	
02/01	New England	(S)	3	39	13.0	17	0	
TOTALS		(3/3)	17	86	5.1	17	1	
*Club red	cord by QB							




WILSON'S GAME-BY-GAME

2015					PASSI	NG						
Date	Opponent	P/S	Att	Com	Yds	Pct	TD	Int	LG	Sacked	W/L	Rating
09/13	at St. Louis	(S)	41	32	251	78.0	1	1	23	6/32	L	90.1
09/20	at Green Bay	(S)	30	19	206	63.3	2	1	32	2/1	L	91.8
09/27	Chicago	(S)	30	20	235	66.7	1	0	30t	4/23	W	101.4
10/05	Detroit	(S)	26	20	287	76.9	1	0	50	6/52	W	125.0
10/11	at Cincinnati	(S)	23	15	213	65.2	1	1	46	4/16	L	91.4
10/18	Carolina	(S)	30	18	241	60.0	1	0	45	4/22	L	96.7
10/22	at San Francis	co (S)	24	18	235	75.0	1	2	43t	5/23	W	84.5
11/01	at Dallas	(S)	30	19	210	63.3	1	1	22t	0/0	W	81.3
11/15	Arizona	(S)	32	14	240	43.8	1	1	40	2/12	L	67.2
11/22	San Francisco	(S)	29	24	260	82.8	3	0	31t	2/7	W	138.6
11/29	Pittsburgh	(S)	30	21	345	70.0	5	0	80t	2/9	W	147.9
12/06	at Minnesota	(S)	27	21	274	77.8	3	0	53t	1/8	W	146.0
12/13	at Baltimore	(S)	32	23	292	71.9	5	0	49t	0/0	W	139.6
12/20	Cleveland	(S)	30	21	249	70.0	3	0	39	2/8	W	128.3
12/27	St. Louis	(S)	41	25	289	61.0	2	1	28	4/36	L	88.4
01/03	at Arizona	(S)	28	19	197	67.9	3	0	36	1/16	W	123.7
TOTALS	6	(16/16)	483	329	4,024	68.1	34	8	80t	45/265	10-6	110.1
01/10	at Minnesota	(S)	26	13	142	50.0	1	1	35	2/13	W	63.3
01/17	at Carolina	(S)	48	31	366	64.6	3	2	33t	5/41	L	91.1
PLAYOF	FF TOTALS	(2/2)	74	44	508	59.5	4	3	35	7/54	1-1	81.4
W/L rec	ord reflects gam	es starteo	l only									

ga a only

2015 RUSHING Date Opponent P/S Att Yds Avg LG TD (S) 8 31 3.9 10 0 09/13 at St. Louis 09/20 at Green Bay (S) 10 78 7.8 17 0 (S) 6 28 4.7 13 0 09/27 Chicago 10/05 Detroit (S) 10 40 4.0 15 0 10/11 at Cincinnati (S) 3 21 7.0 9 10/18 Carolina (S) 8 53 6.6 24 0 10/22 at San Francisco (S) 7 20 2.9 9 0 11/01 at Dallas (S) 6 32 5.3 10 0 (S) 6 52 8.7 20 0 11/15 Arizona 11/22 San Francisco (S) 9 30 3.3 8 0 (S) 4 14 3.5 11/29 Pittsburgh 10 0 12/06 at Minnesota (S) 9 51 5.7 14 1 12/13 at Baltimore (S) 1 6 6.0 6 0 12/20 Cleveland (S) 5 46 9.2 16 0 12/27 St. Louis (S) 6 38 6.5 21 0 01/03 at Arizona (S) 5 13 2.6 9 0 TOTALS (16/16) 103 553 5.4 24 1 01/10 at Minnesota (S) 5 21 4.2 11 0 01/17 at Carolina (S) 3 32 10.7 14 0 PLAYOFF TOTALS (2/2) 8 53 6.6 14 0



WILSON'S GAME-BY-GAME

2016					PASSI	NG						
Date	Opponent	P/S	Att	Com	Yds	Pct	TD	Int	LG	Sacked	W/L	Rating
09/11	Miami	(S)	43	27	258	62.8	1	1	24	3/18	W	77.5
09/18	at L.A.	(S)	35	22	254	62.9	0	0	53	2/15	L	84.7
09/25	San Francisco	(S)	23	15	243	65.2	1	0	59	2/17	W	114.9
10/02	at N.Y. Jets	(S)	32	23	309	71.9	3	0	42t	2/21	W	133.5
10/16	Atlanta	(S)	37	25	270	67.6	0	0	25	1/9	W	88.8
10/23	at Arizona	(S)	37	24	225	64.9	0	0	31	1/20	Т	81.5
10/30	at New Orleans	(S)	34	22	253	64.7	0	1	27	1/11	L	74.8
11/07	Buffalo	(S)	26	20	282	76.9	2	0	50	4/37	W	137.0
11/13	at New England	(S)	37	25	348	67.6	3	0	39	3/24	W	124.6
11/20	Philadelphia	(S)	31	18	272	58.1	1	0	44	1/0	W	97.8
11/27	at Tampa Bay	(S)	33	17	151	51.5	0	2	21	6/33	L	38.8
12/4	Carolina	(S)	36	26	277	72.2	1	1	40	3/21	W	92.0
12/11	at Green Bay	(S)	39	22	240	56.4	1	5	31	3/22	L	43.7
12/15	L.A. Rams	(S)	26	19	229	73.1	3	1	57t	2/2	W	122.1
12/24	Arizona	(S)	45	29	350	64.4	4	0	42t	6/37	L	117.8
1/1/17	at San Francisco	o (S)	32	19	258	59.4	1	0	42	1/6	W	95.6
TOTALS	6 (16/16)	546	353	4,219	64.7	21	11	59	41/293	10-5-1	92.6
1/7	Detroit	(S)	30	23	224	76.7	2	0	42	3/14	W	119.3
1/14	at Atlanta	(S)	30	17	225	56.7	2	2	40	3/17	L	75.0
TOTALS	5	(2/2)	60	40	449	66.7	4	2	42	6/31	1-1	97.2
W/L reco	ord reflects game	s starteo	only									

2016 RUSHING

Date	Opponent	P/S	Att	Yds	Avg	LG	TD	
09/11	Miami	1/1	4	16	4.0	9	0	
09/18	at L.A.	1/1	5	14	2.8	8	0	
09/25	San Francisco	1/1	1	3	3.0	3	0	
10/02	at N.Y. Jets	1/1	5	-5	-1.0	2	0	
10/16	Atlanta	1/1	6	7	1.2	6	0	
10/23	at Arizona	1/1	1	-2	-2.0	-2	0	
10/30	at New Orleans	1/1	3	11	3.7	5	0	
11/07	Buffalo	1/1	3	10	3.3	8	1	
11/13	at New England	1/1	3	6	2.0	6	0	
11/20	Philadelphia	1/1	8	19	2.4	7	0	
11/27	at Tampa Bay	1/1	8	80	10.0	17	0	
12/4	Carolina	1/1	3	29	9.7	18	0	
12/11	at Green Bay	1/1	4	19	4.8	8	0	
12/15	L.A. Rams	1/1	6	12	2.0	9	0	
12/24	Arizona	1/1	10	36	3.6	15	0	
1/1/17	a San Francisco	1/1	2	4	2.0	4	0	
TOTALS		(16/16)	72	259	3.6	18	1	
1/7	Detroit	1/1	3	-3	-1.0	-1	0	
1/14	at Atlanta	1/1	6	49	8.2	14	0	
PLAYOF	F TOTALS	(2/2)	9	46	5.1	14	0	





WRIGHT'S 2017 SEASON

at GB (9/10): Started at LB and had nine tackles. SF (9/17): Led team with eight tackles. Indy (10/1): Part of a defense that limited the Colts to 32 total yards in the second half, including zero passing. at NYG (10/22): Led team with 11 stops. Hou (10/29): Had a career-high 14 tackles.

WRIGHT'S 2017 GAME-BY-GAME

Game	G/S	т	s	Α	QB	Yds.	QH	Int.	Yds.	PD	FF	FR	Yds.
at GB (9/10)	1/1	9	7	2	0.0	0.0	0	0	0	0	0	0	0
SF (9/17)	1/1	8	5	3	0.0	0.0	0	0	0	1	0	0	0
at Ten (9/24)	1/1	8	5	3	0.0	0.0	0	0	0	0	0	0	0
Indy (10/1)	1/1	4	3	1	0.0	0.0	1	0	0	0	0	0	0
at LA (10/08)	1/1	2	1	1	0.0	0.0	0	0	0	0	0	0	0
at NYG (10/2	2)1/1	11	6	5	0.0	0.0	0	0	0	0	0	0	0
Hou (10/29)	1/1	14	9	5	0.0	0.0	0	0	0	0	0	0	0
Wash (11/5)	1/1	7	4	3	0.0	0.0	0	0	0	0	0	0	0
Totals	8/8	63	40	23	0.0	0.0	1	0	0	1	0	0	0

WRIGHT'S NFL RECORD

	Tac	kles	Sa	cks	Ir	nterce	ption	s					
Club	G/S Tkl	So A	st QB	Yds	No	Yds	Avg	LG	TD	PD	FF	FR `	Yds
2011 Seattle	16/12 61	46	15 2.0	9.0	0	0	0.0	0	0	2	1	1	30
2012 Seattle	15/15 96	66 3	30 1.0	13.0	1	24	24.0	24	0	5	1	0	0
2013 Seattle	13/13 80	46 🕄	34 1.5	4.5	0	0	0.0	0	0	4	0	1	0
2014 Seattle	16/16 107	74 3	33 2.0	8.0	0	0	0.0	0	0	4	2	1	0
2015 Seattle	16/16 116	71 4	45 1.0	11.0	0	0	0.0	0	0	3	4	2	4
2016 Seattle	16/16 126	72 5	54 4.0	7.0	0	0	0.0	0	0	5	1	1	0
2017 Seattle	8/8 63	40 2	23 0.0	0.0	0	0	0.0	0	0	1	0	0	0
NFL TOTALS	100/96 649	415 2	34 11.5	52.5	1	24	24.0	24	0	24	9	6	34

					PO	STSE	ASO	Ν								
		Tac	kles		Sa	cks	lr Ir	nterce	ption	s						
Club	G/S	Tkl	So	Ast	QB	Yds	No	Yds	Avg	LG	TD	PD	FF	FR `	íds 🛛	
2012 Seattle	2/2	16	8	8	0.0	0.0	0	0	0.0	0	0	2	0	0	0	
2013 Seattle	2/1	8	5	3	0.0	0.0	0	0	0.0	0	0	0	0	0	0	
2014 Seattle	3/3	23	16	7	0.0	0.0	0	0	0.0	0	0	1	0	0	0	
2015 Seattle	2/2	21	11	10	0.5	3.0	0	0	0.0	0	0	0	0	0	0	
2016 Seattle	2/2	16	8	8	0.0	0.0	0	0	0.0	0	0	0	0	0	0	
NFL TOTALS	11/10	84	48	36	0.5	3.0	0	0	0.0	0	0	3	0	0	0	

WRIGHT'S SINGLE-GAME HIGHS

Tackles: 13, vs. Oakland (11/2/14) Forced Fumbles: 1, 9 Times, Last vs. Carolina (12/4/16) Interceptions: 1, at Buffalo (12/16/12) Fumble Recoveries: 1, 6 Times, Last vs. Arizona (12/24/16) Sacks: 1.0, 11 Times, Last at San Francisco (1/1/17) Touchdowns: 1, FR at Dallas (11/1/15)

ADDITIONAL STATS

Special Teams Tackles: 2011 (4), 2012 (3); Career: (7). Postseason: 2013 (1), 2014 (1); Career: (2).

National Football League Game Summary

NFL Copyright © 2017 by The National Football League. All rights reserved. This summary and play-by-play is for the express purpose of assisting media in their coverage of the game; any other use of this material is prohibited without the written permission of the National Football League. Updated: 11/6/2017

	y, 11/5/2017		Washington Redsk			eahawks			Start Time: 1:0	5 PM PST
			,	k Field, Seattle,	WA					
	n an Dain		Game Da	ay Weather —						
Game Weath	oor on Turf: F	FieldTurf				Temp: 36	F (2.2° C)	Humidity:	86%, Wind: NN Outdoor Weat	•
Tiayeu Outu									Outdoor Wear	
			0	fficials						
		rt, Ronald (62)		ıg, Paul (121)					mas, Sarah (53)	
		erchner, Mark (84)	Field Judge: Sar	,			Side Ju	dge: Edwa	ards, Scott (3)	
Back J	udge: Yette,	Greg (38)	Replay Official: Spy	yksma, Bill (0)						
			L	ineups ———						
		Washington Redskin	15			S	eattle Sea	hawks		
	Offense	2	Defense			Offense			Defense	
WR 8	3 B.Quick	DE	92 S.McGee	WR	89	D.Baldwin		LDE	72 M.Bennett	
LT 6	9 T.Clemmin	gs NT	90 E.Hood	LT	76	D.Brown		LDT	90 J.Reed	
LG 6	0 A.Kouandji	o DE	97 T.McClain	LG	77	E.Pocic		RDT	92 N.Jones	
C 7	'3 C.Roullier	SLB	94 P.Smith	C	68	J.Britt		RDE	55 F.Clark	
RG 6	8 T.Catalina	MLB	53 Z.Brown	RG	75	O.Aboushi		OLB	57 M.Wilhoite	
	6 M.Moses		51 W.Compton	RT		G.Ifedi			54 B.Wagner	
	5 V.Davis		91 R.Kerrigan	TE		J.Graham			50 K.Wright	
	4 R.Grant		26 B.Breeland			L.Willson			25 R.Sherman	
	8 J.Doctson		47 Q.Dunbar	QB		R.Wilson			26 S.Griffin	
c	8 K.Cousins		36 D.Swearinger	RB		E.Lacy			31 K.Chancello	
RB 2	0 R.Kelley	CB	23 D.Hall	IE	81	N.Vannett		г5	30 B.McDouga	Id
		——————————————————————————————————————		1			– Substitu	tions		
J.Holsey, LB C.Carter, LS	40 J.Harvey- 57 N.Sundbe	Fuller, CB 31 F.Moreau, Clemons, LB 50 M.Spaigl rg, LB 58 J.Galette, OL 6 e, DT 96 A.Jones	ht, LB 52 R.Anderson, LB 55	5 T.Thompson 58 D.Alexan	n, RB der, R 84	34 T.Rawls, I G 63 M.Glowi A.Darboh, DE	⁻ B 38 T.Mac nski, DE 67	lden, SS 4 B.Jackson	3 J.Coleman, FS 3 2 D.Hill, LB 52 T 1, LS 69 T.Ott, T 2 M.Smith, DT 98	.Garvin, L 73
		Did Not Play					— Did Not	Play		
			T 70 T Ncekbe				– Did Not	Play —		
		licholson, G 75 B.Scherff	, T 79 T.Nsekhe	QB 6 A.Davi	s			-		
QB 12 C.McC	Coy, S 35 M.N	licholson, G 75 B.Scherff Not Active	, T 79 T.Nsekhe	QB 6 A.Davis			– Not Act	tive —		
QB 12 C.McC	Coy, S 35 M.N , T 71 T.Willia	licholson, G 75 B.Scherff Not Active ams, G 77 S.Lauvao, WR	, T 79 T.Nsekhe	QB 6 A.Davi	e, RB	3 22 C.Prosise	 – Not Act , FS 29 E.Th 	t ive	64 J.Roos, G/T 70	
QB 12 C.McC	Coy, S 35 M.N	licholson, G 75 B.Scherff Not Active ams, G 77 S.Lauvao, WR	7 79 T.Nsekhe 80 J.Crowder, TE 84 N.Pau	QB 6 A.Davi	e, RB), G/1	3 22 C.Prosise 78 L.Joecke	 – Not Act , FS 29 E.Th 	t ive	64 J.Roos, G/T 70	
QB 12 C.McC	Coy, S 35 M.N , T 71 T.Willia	licholson, G 75 B.Scherff Not Active — ams, G 77 S.Lauvao, WR annidis	7 79 T.Nsekhe 80 J.Crowder, TE 84 N.Pau	QB 6 A.Davi II, CB 20 J.Lan R.Odhiambo made () & miss	e, RB), G/1	3 22 C.Prosise 78 L.Joecke	 Not Act , FS 29 E.TH , DT 91 S.R 	t ive	64 J.Roos, G/T 7	
QB 12 C.McC C 61 S.Long, TE 86 J.Reed	Coy, S 35 M.N , T 71 T.Willia	licholson, G 75 B.Scherff Not Active ams, G 77 S.Lauvao, WR	7 79 T.Nsekhe 80 J.Crowder, TE 84 N.Pau	QB 6 A.Davi II, CB 20 J.Land R.Odhiambo made () & miss B.Walsh	e, RB), G/1	3 22 C.Prosise 78 L.Joecke	– Not Act , FS 29 E.TH , DT 91 S.R 4	tive nomas, G (ichardson 44WL 39W	64 J.Roos, G/T 70 /L 49WL	0
QB 12 C.McC C 61 S.Long, TE 86 J.Reed N.Rose	Coy, S 35 M.N , T 71 T.Willia d, DL 98 M.Io	licholson, G 75 B.Scherff Not Active — ams, G 77 S.Lauvao, WR bannidis (28)	7 79 T.Nsekhe 80 J.Crowder, TE 84 N.Pau	QB 6 A.Davi II, CB 20 J.Lan R.Odhiambo made () & miss	e, RB), G/1	3 22 C.Prosise 78 L.Joecke	 Not Act , FS 29 E.TH , DT 91 S.R 	t ive nomas, G (ichardson	64 J.Roos, G/T 7	
QB 12 C.McC C 61 S.Long, TE 86 J.Reed	Coy, S 35 M.N , T 71 T.Willia d, DL 98 M.Io Washi	licholson, G 75 B.Scherff Not Active — ams, G 77 S.Lauvao, WR annidis	7 79 T.Nsekhe 80 J.Crowder, TE 84 N.Pau	QB 6 A.Davi II, CB 20 J.Land R.Odhiambo made () & miss B.Walsh 1	e, RB), G/1	3 22 C.Prosise 78 L.Joecke 2	- Not Act , FS 29 E.TH , DT 91 S.R 4 3	tive nomas, G (ichardson 44WL 39W 4	64 J.Roos, G/T 70 1L 49WL OT	0 Total
QB 12 C.McC C 61 S.Long, TE 86 J.Reed N.Rose VISITOR:	Coy, S 35 M.N , T 71 T.Willia d, DL 98 M.Io Washi	licholson, G 75 B.Scherff Not Active — ams, G 77 S.Lauvao, WR vannidis (28) ington Redskins	, T 79 T.Nsekhe 80 J.Crowder, TE 84 N.Pau Field Goals (r	QB 6 A.Davi II, CB 20 J.Land R.Odhiambo made () & miss B.Walsh 1 0	e, RB), G/1	22 C.Prosise 78 L.Joecke 2 7	– Not Act , FS 29 E.TH , DT 91 S.R 4 3 3 3	tive nomas, G (ichardson 44WL 39W 4 7	64 J.Roos, G/T 70 /L 49WL OT 0	0 Total 17
QB 12 C.McC C 61 S.Long, TE 86 J.Reed N.Rose VISITOR: HOME:	Coy, S 35 M.N , T 71 T.Willia d, DL 98 M.Io Washi Seatth	licholson, G 75 B.Scherff —— Not Active — ams, G 77 S.Lauvao, WR bannidis (28) (28) ington Redskins e Seahawks	, T 79 T.Nsekhe 80 J.Crowder, TE 84 N.Pau Field Goals (r	QB 6 A.Davi II, CB 20 J.Land R.Odhiambo made () & miss B.Walsh 1 0 2 ring Plays	e, RB), G/1	22 C.Prosise 78 L.Joecke 2 7	– Not Act , FS 29 E.TH , DT 91 S.R 4 3 3 3	tive nomas, G (ichardson 44WL 39W 4 7	64 J.Roos, G/T 70 /L 49WL OT 0	0 Total 17 14
QB 12 C.McC C 61 S.Long, TE 86 J.Reed N.Rose VISITOR: HOME: Team	Coy, S 35 M.N , T 71 T.Willia d, DL 98 M.Io Washi Seattl Qtr	licholson, G 75 B.Scherff — Not Active — ams, G 77 S.Lauvao, WR annidis (28) ington Redskins e Seahawks Time Play Description	F, T 79 T.Nsekhe 80 J.Crowder, TE 84 N.Pau Field Goals (r Sco n (Extra Point) (Drive In	QB 6 A.Davis II, CB 20 J.Land R.Odhiambo made () & miss B.Walsh 1 0 2 ring Plays	e, RB), G/1	22 C.Prosise 78 L.Joecke 2 7	– Not Act , FS 29 E.TH , DT 91 S.R 4 3 3 3	tive nomas, G (ichardson 44WL 39W 4 7	64 J.Roos, G/T 7 /L 49WL OT 0 0 Visito	0 Total 17 14 r Home
QB 12 C.McC C 61 S.Long, TE 86 J.Reed N.Rose VISITOR: HOME:	Coy, S 35 M.N , T 71 T.Willia d, DL 98 M.Io Washi Seattl Qtr T 1	licholson, G 75 B.Scherff Not Active — ams, G 77 S.Lauvao, WR annidis (28) ington Redskins e Seahawks Time Play Description 6:48 K.Cousins sacked	F, T 79 T.Nsekhe 80 J.Crowder, TE 84 N.Pau Field Goals (r Scon n (Extra Point) (Drive In in end zone by B.Wagner fo	QB 6 A.Davis II, CB 20 J.Land R.Odhiambo made () & miss B.Walsh 1 0 2 ring Plays	e, RB), G/1	22 C.Prosise 78 L.Joecke 2 7	– Not Act , FS 29 E.TH , DT 91 S.R 4 3 3 3	tive nomas, G (ichardson 44WL 39W 4 7	64 J.Roos, G/T 7 /L 49WL OT 0 0 Visito	0 Total 17 14 r Hom 0
QB 12 C.McC C 61 S.Long, TE 86 J.Reed N.Rose VISITOR: HOME: Team Seahawks	Coy, S 35 M.N , T 71 T.Willia d, DL 98 M.Io Washi Seatth Qtr 1 1 2	licholson, G 75 B.Scherff Not Active — ams, G 77 S.Lauvao, WR annidis (28) ington Redskins e Seahawks Time Play Description 6:48 K.Cousins sacked	F, T 79 T.Nsekhe 80 J.Crowder, TE 84 N.Pau Field Goals (r Scon n (Extra Point) (Drive In in end zone by B.Wagner fr n (N.Rose kick) (13-71, 6:45	QB 6 A.Davis II, CB 20 J.Land R.Odhiambo made () & miss B.Walsh 1 0 2 ring Plays	e, RB), G/1	22 C.Prosise 78 L.Joecke 2 7	– Not Act , FS 29 E.TH , DT 91 S.R 4 3 3 3	tive nomas, G (ichardson 44WL 39W 4 7	64 J.Roos, G/T 7 /L 49WL OT 0 0 Visito	0 Total 17 14 r Home 0 2 7 2
QB 12 C.McC C 61 S.Long, TE 86 J.Reed N.Rose VISITOR: HOME: Team Seahawks Redskins Redskins	Coy, S 35 M.N , T 71 T.Willia d, DL 98 M.Io Washi Seattl Qtr 1 1 2 3 1	licholson, G 75 B.Scherff Not Active — ams, G 77 S.Lauvao, WR vannidis (28) ington Redskins e Seahawks Fime Play Description 6:48 K.Cousins sacked 2:52 R.Kelley 1 yd. run 10:19 N.Rose 28 yd. Fie	F, T 79 T.Nsekhe 80 J.Crowder, TE 84 N.Pau Field Goals (r Scon n (Extra Point) (Drive In in end zone by B.Wagner fr n (N.Rose kick) (13-71, 6:45	QB 6 A.Davi II, CB 20 J.Land R.Odhiambo made () & miss B.Walsh 1 0 2 ring Plays fo) or a Safety ;)	e, RB , G/T ed) -	22 C.Prosise 78 L.Joecke 2 7	– Not Act , FS 29 E.TH , DT 91 S.R 4 3 3 3	tive nomas, G (ichardson 44WL 39W 4 7	64 J.Roos, G/T 70 /L 49WL 0 0 Visito	0 Total 17 14 r Home 0 2 0 2 0
QB 12 C.McC C 61 S.Long, TE 86 J.Reed N.Rose VISITOR: HOME: Team Seahawks Redskins	Coy, S 35 M.N , T 71 T.Willia d, DL 98 M.Io Washi Seattl Qtr 1 1 2 3 1	licholson, G 75 B.Scherff Not Active — ams, G 77 S.Lauvao, WR annidis (28) (28) ington Redskins e Seahawks Fime Play Description 6:48 K.Cousins sacked 2:52 R.Kelley 1 yd. run 10:19 N.Rose 28 yd. Fie 11:48 L.Willson 10 yd. p	F, T 79 T.Nsekhe 80 J.Crowder, TE 84 N.Pau Field Goals (r Sco n (Extra Point) (Drive In in end zone by B.Wagner fo n (N.Rose kick) (13-71, 6:45 eld Goal (7-57, 3:07)	QB 6 A.Davi I, CB 20 J.Land R.Odhiambo made () & miss B.Walsh 1 0 2 ring Plays fo) or a Safety ;) iled) (6-66, 2:54)	e, RB , G/T ed) -	22 C.Prosise 78 L.Joecke 2 7	– Not Act , FS 29 E.TH , DT 91 S.R 4 3 3 3	tive nomas, G (ichardson 44WL 39W 4 7	64 J.Roos, G/T 70 7L 49WL 0 0 Visito	0 Total 17 14 r Home 0 2 7 2 0 2 0 8
QB 12 C.McC C 61 S.Long, TE 86 J.Reed N.Rose VISITOR: HOME: Team Seahawks Redskins Redskins Seahawks	Coy, S 35 M.N , T 71 T.Willia d, DL 98 M.Io Washi Seattle Qtr 7 1 2 3 1 4 1	Iicholson, G 75 B.Scherff Not Active ams, G 77 S.Lauvao, WR annidis (28) ington Redskins e Seahawks Time Play Description 6:48 K.Cousins sacked 2:52 R.Kelley 1 yd. run I0:19 N.Rose 28 yd. Fie 11:48 L.Willson 10 yd. p 1:34 D.Baldwin 30 yd.	F, T 79 T.Nsekhe 80 J.Crowder, TE 84 N.Pau Field Goals (r Scon n (Extra Point) (Drive In in end zone by B.Wagner for (N.Rose kick) (13-71, 6:45 eld Goal (7-57, 3:07) pass from R.Wilson (pass fai	QB 6 A.Davis I, CB 20 J.Land R.Odhiambo made () & miss B.Walsh 1 0 2 ring Plays fo) or a Safety 5) iled) (6-66, 2:54) ailed) (5-71, 0:48	e, RB , G/T ed) -	22 C.Prosise 78 L.Joecke 2 7	– Not Act , FS 29 E.TH , DT 91 S.R 4 3 3 3	tive nomas, G (ichardson 44WL 39W 4 7	64 J.Roos, G/T 70 <u>/L 49WL</u> 0 0 Visito 10 11 11 11	0 Total 17 14 r Hom 0 7 0 0 1 1 1 1 1 1 1 1 1 1 1 1 1

Washington Redskins vs Seattle Seahawks 11/5/2017 at CenturyLink Field

Final Individual Statistics

	Wash	ingto	n Red	lskins							Sea	ttle S	Seaha	wks			
RUSHING			ATT	YDS	AVG	LG	TD	RUSH	ING				ATT	YDS	AVG	LG	TD
C.Thompson			4	20	5.0	11	0	R.Wils	on				10	77	7.7	13	0
R.Kelley			14	18	1.3	5	2	T.Raw	ls				9	39	4.3	11	0
S.Perine			2	9	4.5	8	0	E.Lacy	,				6	20	3.3	8	0
K.Cousins			3	4	1.3	4	0	J.McKi	ssic				3	12	4.0	6	0
Total			23	51	2.2	11	2	Total					28	148	5.3	13	0
PASSING	ATT	СМР	YDS	SK/YD	TD L	G IN	RT	PASS	ING		ATT	СМР	YDS	SK/YD	TD L	G IN	RT
K.Cousins	31	21	247	6/54	0 3	8 0	91.7	R.Wils	on		45	24	297	2/8	23	02	70.3
Total	31	21	247	6/54	03	8 0	91.7	Total			45	24	297	2/8	2 3	80 2	70.3
PASS RECEIVING		TAR	REC	YDS	AVG	LG	TD	PASS	RECE	IVING		TAR	REC	YDS	AVG	LG	TD
V.Davis		9	6	72	12.0	23	0	D.Bald	win			12	7	108	15.4	30	1
C.Thompson		6	4	11	2.8	6	0	J.Grah	am			8	5	59	11.8	21	0
J.Doctson		5	3	59	19.7	38	0	P.Rich	ardsor	ı		3	3	41	13.7	26	0
B.Quick		3	3	49	16.3	31	0	T.Raw	ls			2	2	31	15.5	22	0
R.Grant		3	3	39	13.0	23	0	J.McKi	ssic			3	2	14	7.0	9	0
T.Pryor		3	2	17	8.5	12	0	T.Lock	ett			8	2	10	5.0	6	0
J.Sprinkle		1	0	0	0.0	0	0	E.Lacy				1	1	14	14.0	14	0
		-	Ū	Ū.	0.0	•	Ŭ	T.McE				2	1	10	10.0	10	0
								L.Wills				2	1	10	10.0	10	1
Total		30	21	247	11.8	38	0	Total	on			41	24	297	12.4	30	2
INTERCEPTIONS			NO	YDS	AVG	LG	TD	INTE	RCEPT	IONS			NO	YDS	AVG	LG	TD
W.Compton			1	2	2.0	2	0										
K.Fuller			1	0	0.0	0	0										
Total			2	2	1.0	2	0	Total					0	0	0	0	0
PUNTING	NO	YDS	AVG	NET	ТВ	IN20	LG	PUNT	ING		NO	YDS	AVG	NET	ТВ	IN20	LG
T.Way	8	320	40.0	34.4	0	1	53	J.Ryan	1		6	263	43.8	39.3	1	1	59
Total	8	320	40.0	34.4	0	1	53	Total			6	263	43.8	39.3	1	1	59
PUNT RETURNS		NO	YDS	AVG	FC	LG	TD	PUNT	RETU	IRNS		NO	YDS	AVG	FC	LG	TD
D.Hall		2	7	3.5	0	7	0	T.Lock	ett			5	45	9.0	1	21	0
[DOWNED]		2	0	0.0	0	0	0	[DOW	NED]			1	0	0.0	0	0	0
[OUT OF BOUNDS]		1	0	0.0	0	0	0	[OUT (OF BO	UNDS]		1	0	0.0	0	0	0
[TOUCHBACK]		1	0	0.0	0	0	0										
Total		2	7	3.5	0	7	0	Total				5	45	9.0	1	21	0
KICKOFF RETURNS		NO	YDS	AVG	FC	LG	TD	KICK	OFF R	ETURNS		NO	YDS	AVG	FC	LG	TD
S.Perine		1	20	20.0	0	20	0	T.Lock				2	33	16.5	0	21	0
R.Kelley		1	16	16.0	0	16	0	[TOUC	HBAC	K]		3	0	0.0	0	0	0
[TOUCHBACK]		1	0	0.0	0	0	0										
Total		2	36	18.0	0	20	0	Total				2	33	16.5	0	21	0
Washingto	n Redski	ns		51114	1007			VDC	TD	FORCER	000	DEC	VDC	TD			
FUMBLES				FUM			VN-REC		TD	FORCED	UPP	-REC	YDS	TD	OUT-I		
K.Cousins				2			1		0	0		0	0	0		0	
R.Kelley Total				0 2			0 1		0 0	0 0		0 0	0 0	0 0		0 0	
	hawka			Z	1		1	-14	0	U		0	0	0		0	
Seattle Sea FUMBLES	andWKS			FUM	LOST	ov	VN-REC	YDS	TD	FORCED	OPP	-REC	YDS	TD	OUT-I	BDS	
FUMBLES																	
R.Wilson				1	0		1	-4	0	0		0	0	0		0	
				1 0			1 0		0 0	0 0		0 1	0 0	0 0		0 0	

Final Team Statistics

	Visitor Redskins	Home Seahawks
TOTAL FIRST DOWNS	16	22
By Rushing	2	6
By Passing	12	14
By Penalty	2	2
THIRD DOWN EFFICIENCY	4-13-31%	5-14-36%
FOURTH DOWN EFFICIENCY	0-0-0%	0-0-0%
TOTAL NET YARDS	244	437
Total Offensive Plays (inc. times thrown passing)	60	75
Average gain per offensive play	4.1	5.8
NET YARDS RUSHING	51	148
Total Rushing Plays	23	28
Average gain per rushing play	2.2	5.3
Tackles for a loss-number and yards	3-9	0-0
NET YARDS PASSING	193	289
Times thrown - yards lost attempting to pass	6-54	2-8
Gross yards passing	247	297
PASS ATTEMPTS-COMPLETIONS-HAD INTERCEPTED	31-21-0	45-24-2
Avg gain per pass play (inc.# thrown passing)	5.2	6.1
KICKOFFS Number-In End Zone-Touchbacks	5-4-3	3-1-1
PUNTS Number and Average	8-40.0	6-43.8
Had Blocked	0	0
FGs - PATs Had Blocked	0-0	0-0
Net Punting Average	34.4	39.3
TOTAL RETURN YARDAGE (Not Including Kickoffs)	9	45
No. and Yards Punt Returns	2-7	5-45
No. and Yards Kickoff Returns	2-36	2-33
No. and Yards Interception Returns	2-2	0-0
PENALTIES Number and Yards	7-62	16-138
FUMBLES Number and Lost	2-1	1-0
TOUCHDOWNS	2	2
Rushing	2	0
Passing	0	2
EXTRA POINTS Made-Attempts	2-2	0-2
Kicking Made-Attempts	2-2	0-0
Passing Made-Attempts	0-0	0-2
FIELD GOALS Made-Attempts	1-1	0-3
RED ZONE EFFICIENCY	2-3-67%	1-2-50%
GOAL TO GO EFFICIENCY	2-2-100%	0-0-0%
SAFETIES	0	1
FINAL SCORE	17	14
TIME OF POSSESSION	27:41	32:19

Washington Redskins vs Seattle Seahawks 11/5/2017 at CenturyLink Field

Ball Possession And Drive Chart

Washington Redskins

#	Time Recd	Time Lost	-	How Ball Obtained	Drive Began	# Play	Yds Gain	Yds Pen	Net Yds	1st Down	Last Scrm	How Given Up
1	15:00	12:05	2:55	Kickoff	WAS 22	5	8	5	13	1	WAS 35	Punt
2	10:05	8:21	1:44	Punt	WAS 23	4	19	0	19	1	WAS 47	Fumble
3	6:52	6:48	0:04	Punt	WAS 6	1	-6	0	-6	0	WAS 6	Safety
4	3:45	1:54		Missed FG	WAS 34	3	-6	-5	-11	0	WAS 23	Punt
5	0:26	14:43		Interception	WAS 43	3	1	0	1	0	WAS 44	Punt
6	9:37	2:52	6:45	Missed FG	WAS 29	13	67	4	71	6	* SEA 1	Touchdown
7	1:23	0:45	0:38	Punt	WAS 29	3	-1	0	-1	0	WAS 28	Punt
8	13:26	10:19	3:07	Punt	WAS 33	7	43	14	57	3	* SEA 10	Field Goal
9	5:47	5:05	0:42	Interception	WAS 46	3	2	0	2	0	WAS 48	Punt
10	1:11	14:42	1:29	Punt	WAS 24	3	-4	0	-4	0	WAS 20	Punt
11	11:48	10:03	1:45	Kickoff	WAS 22	3	-18	0	-18	0	WAS 4	Punt
12	7:45	2:22	5:23	Punt	WAS 20	9	55	-25	30	2	50	Punt
13	1:34	0:59	0:35	Kickoff	WAS 30	4	70	0	70	3	* SEA 1	Touchdown

(361) Average WAS 28

#	Time Recd	Time Lost		How Ball Obtained	Drive Began	# Play	Yds Gain	Yds Pen	Net Yds	1st Down	Last Scrm	How Given Up
1	12:05	10:05	2:00	Punt	SEA 33	3	4	-10	-6	0	SEA 27	Punt
2	8:21	6:52	1:29	Fumble	WAS 42	3	3	0	3	0	WAS 39	Punt
3	6:48	3:45	3:03	Kickoff	SEA 31	7	43	0	43	2	WAS 26	Missed FG
4	1:54	0:26	1:28	Punt	SEA 45	3	11	-5	6	0	WAS 49	Interception
5	14:43	9:37	5:06	Punt	SEA 29	10	43	7	50	4	* WAS 21	Missed FG
6	2:52	1:23	1:29	Kickoff	SEA 25	3	23	-15	8	0	SEA 33	Punt
7	0:45	0:00	0:45	Punt	SEA 33	8	41	-5	36	3	WAS 31	Missed FG
8	15:00	13:26	1:34	Kickoff	SEA 25	3	7	0	7	0	SEA 32	Punt
9	10:19	5:47	4:32	Kickoff	SEA 18	8	31	0	31	2	SEA 49	Interception
10	5:05	1:11	3:54	Punt	SEA 13	9	52	-30	22	3	SEA 35	Punt
11	14:42	11:48	2:54	Punt	SEA 34	6	66	0	66	3	* WAS 10	Touchdown
12	10:03	7:45	2:18	Punt	SEA 32	3	9	0	9	0	SEA 41	Punt
13	2:22	1:34	0:48	Punt	SEA 29	5	71	0	71	3	WAS 30	Touchdown
14	0:59	0:00	0:59	Kickoff	SEA 25	7	29	0	29	2	WAS 46	End of Game

(430) Average SEA 31

* inside opponent's 20

Time of	Possession by Quarter	1st	2nd	3rd	4th OT	Total
Visitor	Washington Redskins	7:00	7:40	5:00	8:01	27:41
Home	Seattle Seahawks	8:00	7:20	10:00	6:59	32:19
Kickoff I	Drive NoStart Average	Redskins: 3 -	WAS 25	Sea	hawks: 5 - SEA 25	5

Washington Redskins vs Seattle Seahawks 11/5/2017 at CenturyLink Field

Final Defensive Statistics

Washington Redskins			R	egular	Defens	ive Pl	ays					S	pecial ⁻	Team	S			Misc		
	TKL	AST	СОМВ	SK	/ YDS	TFL	Q	IN	PD	FF	FR	TKL	AST	FF	FR	BL	TKL	AST	FF	FR
Z.Brown	8	3	11	1	0	0	3	0	0	0	0	0	0	0	0	0	0	0	0	0
W.Compton	7	1	8	0	0	0	0	1	3	0	0	1	0	0	0	0	0	0	0	0
J.Norman	5	1	6	0	0	0	0	0	1	0	0	0	0	0	0	0	0	0	0	0
T.McClain	5	0	5	1	8	1	1	0	0	0	0	0	0	0	0	0	0	0	0	0
D.Hall	4	1	5	0	0	0	0	0	2	0	0	0	0	0	0	0	0	0	0	0
K.Fuller	3	1	4	0	0	0	0	1	1	0	0	0	0	0	0	0	0	0	0	0
S.McGee	2	2	4	0	0	0	0	0	0	0	0	0	0	0	0	0	0	0	0	0
Q.Dunbar	3	0	3	0	0	1	0	0	1	0	0	0	0	0	0	0	0	0	0	0
D.Swearinger	2	1	3	0	0	0	0	0	2	0	0	0	0	0	0	0	0	0	0	0
R.Kerrigan	2	1	3	0	0	0	0	0	0	0	0	0	0	0	0	0	0	0	0	0
B.Breeland	1	1	2	0	0	0	0	0	1	0	0	0	0	0	0	0	0	0	0	0
E.Hood	1	0	1	0	0	0	0	0	0	0	0	0	0	0	0	0	0	0	0	0
P.Smith	0	1	1	0	0	0	2	0	0	0	0	0	0	0	0	0	0	0	0	0
R.Anderson	0	1	1	0	0	0	1	0	0	0	0	0	0	0	0	0	0	0	0	0
A.Lanier	0	0	0	0	0	0	2	0	0	0	0	0	0	0	0	0	0	0	0	0
M.Spaight	0	0	0	0	0	0	0	0	0	0	0	1	2	0	0	0	0	0	0	0
C.Carter	0	0	0	0	0	0	0	0	0	0	0	1	1	0	0	0	0	0	0	0
D.Everett	0	0	0	0	0	0	0	0	0	0	0	1	0	0	0	0	0	0	0	0
F.Moreau	0	0	0	0	0	0	0	0	0	0	0	0	1	0	0	0	0	0	0	0
B.Quick	0	0	0	0	0	0	0	0	0	0	0	0	1	0	0	0	0	0	0	0
J.Harvey-Clemons	0	0	0	0	0	0	0	0	0	0	0	0	1	0	0	0	0	0	0	0
C.Roullier	0	0	0	0	0	0	0	0	0	0	0	0	0	0	0	0	1	0	0	0
K.Cousins	0	0	0	0	0	0	0	0	0	0	0	0	0	0	0	0	0	0	0	1
Total	43	14	57	2	8	2	9	2	11	0	0	4	6	0	0	0	1	0	0	1

TKL = Tackle AST = Assist COMB = Combined QH=QB Hit IN = Interception PD = Pass Defense FF = Forced Fumble FR = Fumble Recovery

Seattle Seahawks			R	egular	Defens	ive Pl	ays					S	pecial '	Team	S			Misc		
	TKL	AST	СОМВ	SK	/ YDS	TFL	QH	IN	PD	FF	FR	TKL	AST	FF	FR	BL	TKL	AST	FF	FR
B.Wagner	10	2	12	1	6	3	2	0	1	0	0	0	0	0	0	0	0	0	0	0
K.Wright	4	3	7	0	0	0	0	0	0	0	0	0	0	0	0	0	0	0	0	0
R.Sherman	4	2	6	0	0	0	0	0	1	0	0	0	0	0	0	0	0	0	0	0
J.Coleman	3	3	6	0	0	0	0	0	1	0	0	1	0	0	0	0	0	0	0	0
J.Reed	2	3	5	0.5	4.5	0	2	0	0	0	0	0	0	0	0	0	0	0	0	0
B.McDougald	2	3	5	0	0	0	0	0	0	0	0	0	0	0	0	0	0	0	0	0
K.Chancellor	1	3	4	0	0	0	0	0	0	0	0	0	0	0	0	0	0	0	0	0
N.Jones	1	2	3	0.5	4.5	1	1	0	0	0	1	0	0	0	0	0	0	0	0	0
D.Freeney	2	0	2	2	25	2	2	0	1	0	0	0	0	0	0	0	0	0	0	0
S.Griffin	2	0	2	0	0	0	0	0	0	0	0	0	0	0	0	0	0	0	0	0
M.Bennett	1	1	2	1	6	1	2	0	0	0	0	0	0	0	0	0	0	0	0	0
M.Smith	1	1	2	0	0	0	0	0	0	0	0	0	0	0	0	0	0	0	0	0
F.Clark	0	2	2	0	0	0	1	0	0	0	0	0	0	0	0	0	0	0	0	0
Q.Jefferson	1	0	1	1	8	1	1	0	0	0	0	0	0	0	0	0	0	0	0	0
M.Wilhoite	0	1	1	0	0	0	0	0	0	0	0	0	0	0	0	0	0	0	0	0
N.Thorpe	0	0	0	0	0	0	0	0	0	0	0	1	1	0	0	0	0	0	0	0
T.Garvin	0	0	0	0	0	0	0	0	0	0	0	1	0	0	0	0	0	0	0	0
T.Thompson	0	0	0	0	0	0	0	0	0	0	0	0	1	0	0	0	0	0	0	0
D.Baldwin	0	0	0	0	0	0	0	0	0	0	0	0	0	0	0	0	1	0	0	0
T.Rawls	0	0	0	0	0	0	0	0	0	0	0	0	0	0	0	0	1	0	0	0
R.Wilson	0	0	0	0	0	0	0	0	0	0	0	0	0	0	0	0	0	0	0	1
Total	34	26	60	6	54	8	11	0	4	0	1	3	2	0	0	0	2	0	0	1

Washington Redskins vs Seattle Seahawks

11/5/2017 at CenturyLink Field

First Half Summary

PERIOD SCORES Redskins 0 7 = 7 Seahawks 2 0 = 2 Team Qtr Time Play Description (Extra Point Seahawks Seahawks 1 6:48 K.Cousins sacked in end zone to Redskins Seahawks 2 2:52 R.Kelley 1 yd. run (N.Rose kick TOTAL FIRST DOWNS First Downs Rushing-Passing-by Penalty THIRD DOWN EFFICIENCY TOTAL NET YARDS Total Offensive Plays NET YARDS RUSHING NET YARDS PASSING Gross Yards Passing Times thrown-yards lost attempting to pass Pass Attempts-Completions-Had Intercepted Punts-Number and Average Penalties-Number and Yards Functional Vards Functional Vards	by B.W	Sea —— So Orive I /agner	nfo) for a	cs g Plays —			OF POS: 14:40 15:20 Washing	jton R 3	edskin	8 1 7 2 1 6 3 7			tle Se) 7 3 - 4 - -7-14 1 ⁻ ;	9 2
Seahawks 2 0 = 2 Team Qtr Time Play Description (Extra Point Seahawks Seahawks 1 6:48 K.Cousins sacked in end zone to the Redskins Redskins 2 2:52 R.Kelley 1 yd. run (N.Rose kick TOTAL FIRST DOWNS First Downs Rushing-Passing-by Penalty THIRD DOWN EFFICIENCY TOTAL NET YARDS Total Offensive Plays Total Offensive Plays NET YARDS RUSHING RET YARDS PASSING Gross Yards Passing Times thrown-yards lost attempting to pass Pass Attempts-Completions-Had Intercepted Punts-Number and Average Penalties-Number and Yards	by B.W	Sorive I /agner	for a	g Plays —		,	15:20	3	1 - 6 - ⁻ -7-43% 3: 3 5 5 8: 3-2	8 1 7 2 1 6 3 7			(tle Se) 7 3 - 4 - -7-14 1 ⁻ ;	2 2 ks 9 · 2 % 72 34 74 98 98
Seahawks 1 6:48 K.Cousins sacked in end zone b Redskins 2 2:52 R.Kelley 1 yd. run (N.Rose kick TOTAL FIRST DOWNS First Downs Rushing-Passing-by Penalty THIRD DOWN EFFICIENCY TOTAL NET YARDS Total Offensive Plays NET YARDS RUSHING NET YARDS PASSING Gross Yards Passing Times thrown-yards lost attempting to pass Pass Attempts-Completions-Had Intercepted Punts-Number and Average Penalties-Number and Yards	by B.W	rive I /agner	nfo) for a				Washing	3	1 - 6 - ⁻ -7-43% 3: 3 5 5 8: 3-2	8 1 7 2 1 6 3 7			(tle Se) 7 3 - 4 - -7-14 1 ⁻ ;	2 2 ks 9 · 2 % 72 34 74 98 98
Seahawks 1 6:48 K.Cousins sacked in end zone b Redskins 2 2:52 R.Kelley 1 yd. run (N.Rose kick TOTAL FIRST DOWNS First Downs Rushing-Passing-by Penalty THIRD DOWN EFFICIENCY TOTAL NET YARDS Total Offensive Plays NET YARDS RUSHING NET YARDS PASSING Gross Yards Passing Times thrown-yards lost attempting to pass Pass Attempts-Completions-Had Intercepted Punts-Number and Average Penalties-Number and Yards	by B.W	/agner	for a	Safety			Washing	3	1 - 6 - ⁻ -7-43% 3: 3 5 5 8: 3-2	8 1 7 2 1 6 3 7			(tle Se) 7 3 - 4 - -7-14 1 ⁻ ;	2 2 ks 9 · 2 % 72 34 74 98 98
Redskins 2 2:52 R.Kelley 1 yd. run (N.Rose kick TOTAL FIRST DOWNS First Downs Rushing-Passing-by Penalty THIRD DOWN EFFICIENCY TOTAL NET YARDS Total Offensive Plays NET YARDS RUSHING NET YARDS PASSING Gross Yards Passing Times thrown-yards lost attempting to pass Pass Attempts-Completions-Had Intercepted Punts-Number and Average Penalties-Number and Yards				Safety			Washing	3	1 - 6 - ⁻ -7-43% 3: 3 5 5 8: 3-2	8 1 7 2 1 6 3 7		Seatt	tle Se	7 ahaw 3 - 4 - -7-14 1' ; ;	2 ks 9 · 2 % 72 34 74 98 98
TOTAL FIRST DOWNS First Downs Rushing-Passing-by Penalty THIRD DOWN EFFICIENCY TOTAL NET YARDS Total Offensive Plays NET YARDS RUSHING NET YARDS PASSING Gross Yards Passing Times thrown-yards lost attempting to pass Pass Attempts-Completions-Had Intercepted Punts-Number and Average Penalties-Number and Yards	k) (13-	71, 6:4	15)				Washing	3	1 - 6 - ⁻ -7-43% 3: 3 5 5 8: 3-2	8 1 7 2 1 6 3 7		Seatt	tle Se	ahaw 3 - 4 - -7-14 1' ;	ks 9 2 % 72 34 74 98 98
First Downs Rushing-Passing-by Penalty THIRD DOWN EFFICIENCY TOTAL NET YARDS Total Offensive Plays NET YARDS RUSHING NET YARDS PASSING Gross Yards Passing Times thrown-yards lost attempting to pass Pass Attempts-Completions-Had Intercepted Punts-Number and Average Penalties-Number and Yards							Washing	3	1 - 6 - ⁻ -7-43% 3: 3 5 5 8: 3-2	8 1 7 2 1 6 3 7		Seatt	;	3 - 4 - -7-14 1 [°]	9 ~ 2 % 72 34 74 98 98
First Downs Rushing-Passing-by Penalty THIRD DOWN EFFICIENCY TOTAL NET YARDS Total Offensive Plays NET YARDS RUSHING NET YARDS PASSING Gross Yards Passing Times thrown-yards lost attempting to pass Pass Attempts-Completions-Had Intercepted Punts-Number and Average Penalties-Number and Yards							v asını ç	3	1 - 6 - ⁻ -7-43% 3: 3 5 5 8: 3-2	8 1 7 2 1 6 3 7		Seau	;	3 - 4 - -7-14 1 [°]	9 ~ 2 % 72 34 74 98 98
First Downs Rushing-Passing-by Penalty THIRD DOWN EFFICIENCY TOTAL NET YARDS Total Offensive Plays NET YARDS RUSHING NET YARDS PASSING Gross Yards Passing Times thrown-yards lost attempting to pass Pass Attempts-Completions-Had Intercepted Punts-Number and Average Penalties-Number and Yards								3	1 - 6 - -7-43% 3: 3 5: 8: 3-2	1 % 2 1 6 3 7				-7-14 1	- 2 % 72 34 74 98 98
THIRD DOWN EFFICIENCY TOTAL NET YARDS Total Offensive Plays NET YARDS RUSHING NET YARDS PASSING Gross Yards Passing Times thrown-yards lost attempting to pass Pass Attempts-Completions-Had Intercepted Punts-Number and Average Penalties-Number and Yards									8 3: 3 5: 8: 3-2	7 2 1 6 3 7			1	1	72 34 74 98 98
Total Offensive Plays NET YARDS RUSHING NET YARDS PASSING Gross Yards Passing Times thrown-yards lost attempting to pass Pass Attempts-Completions-Had Intercepted Punts-Number and Average Penalties-Number and Yards								14	3: 3 5: 8: 3-2	2 1 6 3 7				-	34 74 98 98
NET YARDS RUSHING NET YARDS PASSING Gross Yards Passing Times thrown-yards lost attempting to pass Pass Attempts-Completions-Had Intercepted Punts-Number and Average Penalties-Number and Yards								1:	3 5 8 3-2	1 6 3 7				-	74 98 98
NET YARDS PASSING Gross Yards Passing Times thrown-yards lost attempting to pass Pass Attempts-Completions-Had Intercepted Punts-Number and Average Penalties-Number and Yards								1:	50 83 3-2	6 3 7				9	98 98
Gross Yards Passing Times thrown-yards lost attempting to pass Pass Attempts-Completions-Had Intercepted Punts-Number and Average Penalties-Number and Yards								1:	8 3-2	3 7					98
Times thrown-yards lost attempting to pass Pass Attempts-Completions-Had Intercepted Punts-Number and Average Penalties-Number and Yards								1:	3-2	7				9	
Pass Attempts-Completions-Had Intercepted Punts-Number and Average Penalties-Number and Yards								1							-0
Punts-Number and Average Penalties-Number and Yards								1:	5 - 9 - 0	0				-	
Penalties-Number and Yards														0 - 9 -	
									4 - 4				:	3 - 40	
									4 - 3					9-0	
Fumbles-Number and Lost								4	' - 1 1-100%					- 1 0-1-0	-
Red Zone Efficiency Average Drive Start									VAS 2					SEA :	
Washington Redskins								Seat	tle Se	ahawk	S				
RUSHING ATT YDS AVG	6 I	LG	TD	RUSHIN	IG					ATT	YDS	AVG	6	LG	TD
C.Thompson 2 12 6.0)	11	0	R.Wilson						4	30	7.5		13	0
S.Perine 2 9 4.5		8	0	E.Lacy						6	20	3.3		8	0
R.Kelley 8 6 0.8		5	1	T.Rawls						3	20	6.7		11	0
K.Cousins 2 4 2.0		4	0	J.McKissi	IC					1	4	4.0		4	0 0
Total 14 31 2.2	<u>-</u>	11	1	Total						14	74	5.3	0	13	0
PASSING ATT CMP YDS SK/YD TD	LG I	N	RT	PASSIN	G		A	TT (СМР	YDS	SK/YD	TD	LG	IN	RT
K.Cousins 15 9 83 3/27 0	23	0 7	5.1	R.Wilson				20	9	98	0/0	0	23	1	39.2
Total 15 9 83 3/27 0	23	0 7	5.1	Total				20	9	98	0/0	0	23	1	39.2
PASS RECEIVING TAR REC YDS AVG	6 I	LG	TD	PASS RI	ECEI	VING			TAR	REC	YDS	AVG	6	LG	TD
V.Davis 5 4 59 14.8	3	23	0	D.Baldwi	in				6	4	59	14.8	3	23	0
C.Thompson 3 2 3 1.5	5	6	0	E.Lacy					1	1	14	14.0	C	14	0
J.Doctson 2 1 10 10.0)	10	0	T.McEvo	у				1	1	10	10.0)	10	0
B.Quick 1 1 6 6.0)	6	0	J.Grahan	n				2	1	6	6.0)	6	0
T.Pryor 2 1 5 5.0)	5	0	P.Richard	dson				1	1	5	5.0	D	5	0
J.Sprinkle 1 0 0.0)	0	0	T.Locket					5	1	4	4.0)	4	0
				J.McKissi	ic				1	0	0	0.0		0	0
Total 14 9 83 9.2	2	23	0	Total					17	9	98	10.9	9	23	0
Washington Redskins Regular De	efensiv	ve Pla	ys				Spe	cial Te	eams			M	lisc		
TKL AST COMB SK /	YDS	TFL	QΙ	IN PD	FF	FR	TKL	AST	FF	FR	BL TK	L A	ST	FF	FR
Z.Brown 2 3 5 0	0	0	1	0 0	0	0	0	0	0	0	0	0	0	0	0
S.McGee 2 2 4 0	0	0	0	0 0	0	0	0	0	0	0	0	0	0	0	0
W.Compton 3 0 3 0	0	0	0	0 0	0	0	1	0	0	0	0	0	0	0	0
Q.Dunbar 3 0 3 0	0	1	0	0 0	0	0	0	0	0	0	0	0	0	0	0
Total 10 5 15 0	0	1	1	0 0	0	0	1	0	0	0	0	0	0	0	0

Washington Redskins vs Seattle Seahawks 11/5/2017 at CenturyLink Field

First Half Summary

Seattle Seahawks			R	egular	Defensi	ive Pla	ays				Special Teams Misc					Misc				
	TKL	AST	СОМВ	SK	/ YDS	TFL	QH	IN	PD	FF	FR	TKL	AST	FF	FR	BL	TKL	AST	FF	FR
B.Wagner	6	2	8	1	6	2	1	0	1	0	0	0	0	0	0	0	0	0	0	0
K.Wright	3	2	5	0	0	0	0	0	0	0	0	0	0	0	0	0	0	0	0	0
J.Reed	2	1	3	0.5	4.5	0	1	0	0	0	0	0	0	0	0	0	0	0	0	0
R.Sherman	2	1	3	0	0	0	0	0	1	0	0	0	0	0	0	0	0	0	0	0
Total	13	6	19	1.5	10.5	2	2	0	2	0	0	0	0	0	0	0	0	0	0	0

Washington Redskins vs Seattle Seahawks at CenturyLink Field

Play By Play

First Quarter

Play By Play	First Quarter	11/5/2017
SEA wins the coin to	oss and elects to defer. WAS elects to Receive, and SEA elects to defend the north goal.	
B.Walsh kicks 59 ya	rds from SEA 35 to WAS 6. R.Kelley to WAS 22 for 16 yards (N.Thorpe; T.Thompson).	
Washington Redski	ns at 15:00, (1st play from scrimmage 14:55)	
1-10-WAS 22	(14:55) R.Kelley up the middle to WAS 25 for 3 yards (K.Chancellor; F.Clark).	
	PENALTY on SEA-M.Bennett, Defensive Offside, 5 yards, enforced at WAS 22 - No Play.	
1-5-WAS 27	(14:29) (Shotgun) R.Kelley right tackle to WAS 30 for 3 yards (J.Reed).	
2-2-WAS 30	(13:51) K.Cousins pass short right to B.Quick to WAS 36 for 6 yards (R.Sherman).	P1
<u>1-10-WAS 36</u>	(13:12) R.Kelley left guard to WAS 35 for -1 yards (M.Wilhoite; F.Clark).	
2-11-WAS 35	(12:26) (Shotgun) K.Cousins pass incomplete short right to J.Sprinkle (J.Coleman).	
3-11-WAS 35	(12:20) (Shotgun) K.Cousins pass incomplete deep left to V.Davis.	
4-11-WAS 35	(12:15) T.Way punts 32 yards to SEA 33, Center-N.Sundberg, downed by WAS-M.Spaight. Punt tipped by SS #23.	
Seattle Seahawks at	12:05	
1-10-SEA 33	(12:05) R.Wilson FUMBLES (Aborted) at SEA 33, and recovers at SEA 29. R.Wilson to SEA 29 for no gain (Q.Dunbar).	
2-14-SEA 29	(11:21) (Shotgun) R.Wilson pass short left to D.Baldwin pushed ob at SEA 37 for 8 yards (Q.Dunbar).	
3-6-SEA 37	(10:43) (Shotgun) R.Wilson scrambles left end ran ob at SEA 46 for 9 yards (Z.Brown).	
	PENALTY on SEA-O.Aboushi, Offensive Holding, 10 yards, enforced at SEA 37 - No Play.	
3-16-SEA 27	(10:18) (Shotgun) R.Wilson pass incomplete short left to J.McKissic.	
4-16-SEA 27	(10:14) J.Ryan punts 50 yards to WAS 23, Center-T.Ott. D.Hall to WAS 23 for no gain (N.Thorpe).	
Washington Redski	ns at 10:05	
1-10-WAS 23	(10:05) S.Perine right guard to WAS 31 for 8 yards (B.Wagner).	
2-2-WAS 31	(9:35) S.Perine up the middle to WAS 32 for 1 yard (K.Wright).	
3-1-WAS 32	(8:58) (Shotgun) K.Cousins pass short middle to V.Davis to WAS 47 for 15 yards (B.McDougald).	P2
<u>1-10-WAS 47</u>	(8:26) K.Cousins FUMBLES (Aborted) at WAS 47, RECOVERED by SEA-N.Jones at WAS 42. N.Jones to WAS 42 for no gain (C.Roullier)	1.
Seattle Seahawks at	8:21	
1-10-WAS 42	(8:21) (Shotgun) E.Lacy left tackle to WAS 40 for 2 yards (Z.Brown; S.McGee).	
2-8-WAS 40	(7:48) E.Lacy left tackle to WAS 39 for 1 yard (S.McGee; P.Smith).	
3-7-WAS 39	(7:08) (Shotgun) R.Wilson pass incomplete short left to J.Graham [A.Lanier].	
4-7-WAS 39	(7:03) J.Ryan punts 33 yards to WAS 6, Center-T.Ott, downed by SEA-L.Willson.	
Washington Redski	ns at 6:52	
1-10-WAS 6	(6:52) (Shotgun) K.Cousins sacked in End Zone for -6 yards, SAFETY (B.Wagner).	
	WAS 0 SEA 2, Safety, 8:12 elapsed	
T.Way kicks 61 yard	s from WAS 20 to SEA 19. T.Lockett to SEA 31 for 12 yards (F.Moreau; B.Quick).	
Seattle Seahawks at	6:48, (1st play from scrimmage 6:42)	
1-10-SEA 31	(6:42) E.Lacy right tackle to SEA 34 for 3 yards (Z.Brown; R.Kerrigan).	
2-7-SEA 34	(6:06) R.Wilson pass short right to E.Lacy to SEA 48 for 14 yards (W.Compton) [P.Smith].	P1
<u>1-10-SEA 48</u>	(5:22) R.Wilson pass deep left to D.Baldwin to WAS 29 for 23 yards (Q.Dunbar).	P2
<u>1-10-WAS 29</u>	(4:42) (Shotgun) R.Wilson pass incomplete deep right to T.Lockett (J.Norman).	
2-10-WAS 29	(4:37) (Shotgun) E.Lacy up the middle to WAS 26 for 3 yards (S.McGee).	
3-7-WAS 26	(3:58) (Shotgun) R.Wilson pass incomplete deep left to T.Lockett [A.Lanier].	
4-7-WAS 26	(3:50) B.Walsh 44 yard field goal is No Good, Wide Left, Center-T.Ott, Holder-J.Ryan.	
Washington Redski	ns at 3:45	
1-10-WAS 34	(3:45) K.Cousins sacked at WAS 25 for -9 yards (sack split by J.Reed and N.Jones).	
2-19-WAS 25	(3:05) (Shotgun) K.Cousins pass short middle to C.Thompson to WAS 31 for 6 yards (K.Wright).	
3-13-WAS 31	(2:38) PENALTY on WAS, Illegal Substitution, 5 yards, enforced at WAS 31 - No Play.	
3-18-WAS 26	(2:24) (Shotgun) K.Cousins pass short right to C.Thompson to WAS 23 for -3 yards (B.Wagner).	
4-21-WAS 23	(2:06) T.Way punts 53 yards to SEA 24, Center-N.Sundberg. T.Lockett to SEA 45 for 21 yards (C.Carter).	
Seattle Seahawks at		
1-10-SEA 45	(1:54) E.Lacy left tackle to WAS 47 for 8 yards (D.Swearinger).	
2-2-WAS 47	(1:54) M.Tobin reported in as eligible. PENALTY on SEA, Illegal Substitution, 5 yards, enforced at WAS 47 - No Play.	
2-7-SEA 48	(1:13) (Shotgun) E.Lacy up the middle to WAS 49 for 3 yards (W.Compton).	

Washington Redskins vs Seattle Seahawks at CenturyLink Field

3-4-WAS 49 (:29) (Shotgun) R.Wilson pass short middle intended for D.Baldwin INTERCEPTED by K.Fuller at WAS 43. K.Fuller to SEA 33 for 24 yards (D.Brown).

The Replay Official reviewed the runner was not down by contact ruling, and the play was REVERSED. (Shotgun) R.Wilson pass short middle intended for D.Baldwin INTERCEPTED by K.Fuller at WAS 43. K.Fuller to WAS 43 for no gain (D.Baldwin).

Washington Redskins at 0:26

1-10-WAS 43 (:26) R.Kelley right tackle to WAS 44 for 1 yard (R.Sherman).

END OF QUARTER		Time	F	irst D	owns		Effici	Efficiencies			
	Score	Poss	R	Р	Х	Т	3 Down	4 Down			
Washington Redskins	0	7:00	0	2	0	2	1/3	0/0			
Seattle Seahawks	2	8:00	0	2	0	2	0/4	0/0			

lay By Play	Second Quarter	11/5/20
ashington Redskir	is continued.	
2-9-WAS 44	(15:00) (Shotgun) K.Cousins pass incomplete deep right to J.Doctson (R.Sherman).	
3-9-WAS 44	(14:54) (Shotgun) K.Cousins pass incomplete short middle to C.Thompson.	
4-9-WAS 44	(14:50) T.Way punts 27 yards to SEA 29, Center-N.Sundberg, out of bounds.	
eattle Seahawks a	t 14:43	
1-10-SEA 29	(14:43) R.Wilson pass incomplete short right to T.Lockett.	
2-10-SEA 29	(14:37) (Shotgun) R.Wilson pass incomplete short left to A.Darboh.	
	PENALTY on WAS-B.Breeland, Defensive Pass Interference, 12 yards, enforced at SEA 29 - No Play.	Х
<u>1-10-SEA 41</u>	(14:34) M.Tobin reported in as eligible. J.McKissic right tackle to SEA 45 for 4 yards (R.Kerrigan).	
2-6-SEA 45	(13:58) T.Rawls up the middle to 50 for 5 yards (Z.Brown).	
3-1-50	(13:25) M.Tobin reported in as eligible. T.Rawls right guard to WAS 46 for 4 yards (W.Compton).	R
<u>1-10-WAS 46</u>	(12:49) R.Wilson pass short right to J.Graham to WAS 40 for 6 yards (J.Norman).	
	PENALTY on WAS-J.Norman, Horse Collar Tackle, 15 yards, enforced at WAS 40.	Х
<u>1-10-WAS 25</u>	(12:29) T.Rawls right tackle to WAS 14 for 11 yards (J.Norman; D.Hall).	R
<u>1-10-WAS 14</u>	(11:45) (Shotgun) R.Wilson pass short left to A.Darboh to WAS 10 for 4 yards (W.Compton; B.Breeland).	
	PENALTY on SEA-T.Madden, Offensive Pass Interference, 10 yards, enforced at WAS 14 - No Play.	
1-20-WAS 24	(11:23) (Shotgun) R.Wilson pass incomplete deep middle to T.Lockett (B.Breeland).	
2-20-WAS 24	(11:18) (Shotgun) R.Wilson pass short right to T.Rawls to WAS 14 for 10 yards (J.Norman).	
	PENALTY on SEA-O.Aboushi, Offensive Holding, 10 yards, enforced at WAS 24 - No Play.	
2-30-WAS 34	(10:46) (Shotgun) R.Wilson pass short left to P.Richardson ran ob at WAS 29 for 5 yards (D.Hall).	
3-25-WAS 29	(10:14) (Shotgun) R.Wilson pass short middle to D.Baldwin to WAS 21 for 8 yards (K.Fuller; Z.Brown).	
4-17-WAS 21	(9:42) B.Walsh 39 yard field goal is No Good, Wide Left, Center-T.Ott, Holder-J.Ryan.	
ashington Redsk	ins at 9:37	
1-10-WAS 29	(9:37) K.Cousins scrambles left end to WAS 33 for 4 yards (B.Wagner).	
2-6-WAS 33	(9:02) (Shotgun) R.Kelley up the middle to WAS 35 for 2 yards (J.Reed).	
3-4-WAS 35	(8:23) (Shotgun) K.Cousins pass short middle to V.Davis to WAS 45 for 10 yards (K.Wright).	I
<u>1-10-WAS 45</u>	(7:48) C.Thompson left end to WAS 46 for 1 yard (M.Smith; J.Coleman).	
2-9-WAS 46	(7:05) (Shotgun) K.Cousins pass short middle to V.Davis to SEA 31 for 23 yards (K.Wright; R.Sherman).	I
<u>1-10-SEA 31</u>	(6:22) (Shotgun) K.Cousins pass incomplete short left to T.Pryor (B.Wagner).	
2-10-SEA 31	(6:19) (Shotgun) K.Cousins pass short left to J.Doctson pushed ob at SEA 21 for 10 yards (S.Griffin).	I
<u>1-10-SEA 21</u>	(5:53) R.Kelley left tackle to SEA 26 for -5 yards (M.Bennett; K.Wright).	
2-15-SEA 26	(5:11) (Shotgun) K.Cousins pass short middle to V.Davis to SEA 15 for 11 yards (K.Chancellor; B.McDougald).	
3-4-SEA 15	(4:33) (Shotgun) K.Cousins pass short middle to T.Pryor to SEA 10 for 5 yards (B.Wagner). WAS-T.Catalina was injured during the play. His	I
1-10-SEA 10	return is Probable. (4:15) (Shotgun) R.Kelley up the middle to SEA 5 for 5 yards (B.McDougald; B.Wagner).	
2-5-SEA 5	(3:39) (Shotgun) K.Cousins pass incomplete short right to T.Pryor.	
	PENALTY on SEA-R.Sherman, Defensive Pass Interference, 4 yards, enforced at SEA 5 - No Play.	Χ
1-1-SEA 1	(3:36) T.Bergstrom and R.Anderson reported in as eligible. R.Kelley right tackle to SEA 1 for no gain (B.Wagner).	
2-1-SEA 1	(2:55) T.Bergstrom and R.Anderson reported in as eligible. R.Kelley left guard for 1 yard, TOUCHDOWN.	F
	(Kick formation) PENALTY on WAS-T.Way, Delay of Game, 5 yards, enforced at SEA 15 - No Play.	
	N.Rose extra point is GOOD, Center-N.Sundberg, Holder-T.Way.	
	WAS 7 SEA 2, 13 plays, 71 yards, 1 penalty, 6:45 drive, 12:08 elapsed	

1-10-SEA 25	(2:52) (Shotgun) R.Wilson scrambles right end ran ob at SEA 31 for 6 yards (S.McGee).

- 2-4-SEA 31 (2:29) (Shotgun) R.Wilson pass deep right to D.Baldwin to WAS 22 for 47 yards (D.Swearinger).
 - PENALTY on SEA-G.Ifedi, Offensive Holding, 10 yards, enforced at SEA 31 No Play.
- 2-14-SEA 21 (2:03) (Shotgun) R.Wilson pass short left to T.Lockett to SEA 25 for 4 yards (K.Fuller).

Two-Minute Warning

3-10-SEA 25 (1:54) (Shotgun) PENALTY on SEA-E.Pocic, False Start, 5 yards, enforced at SEA 25 - No Play.
3-15-SEA 20 (1:54) (Shotgun) R.Wilson scrambles right tackle to SEA 35 for 15 yards (R.Kerrigan). The Replay Official reviewed the first down ruling, and the play was REVERSED.

	Washington Redskins vs Seattle Seahawks at CenturyLink Field (Shotgun) R.Wilson scrambles right tackle to SEA 33 for 13 yards (R.Kerrigan). WAS-J.Norman was injured during the play. His return is
	Probable. Timeout #1 by WAS at 01:30.
4-2-SEA 33	(1:30) J.Ryan punts 38 yards to WAS 29, Center-T.Ott, out of bounds.
Washington Redskin	s at 1:23
1-10-WAS 29	(1:23) (Shotgun) K.Cousins pass incomplete short right.
2-10-WAS 29	(1:18) (Shotgun) K.Cousins sacked at WAS 17 for -12 yards (D.Freeney).
	Timeout #1 by SEA at 01:08.
3-22-WAS 17	(1:08) (Shotgun) C.Thompson left end to WAS 28 for 11 yards (B.Wagner; J.Coleman).
	Timeout #2 by SEA at 00:56.
4-11-WAS 28	(:56) T.Way punts 52 yards to SEA 20, Center-N.Sundberg. T.Lockett to SEA 33 for 13 yards (W.Compton).
Seattle Seahawks at ():45
1-10-SEA 33	(:45) (Shotgun) PENALTY on SEA-J.Graham, False Start, 5 yards, enforced at SEA 33 - No Play.
1-15-SEA 28	(:45) (Shotgun) R.Wilson pass incomplete deep middle to D.Baldwin (D.Swearinger).
2-15-SEA 28	(:39) (Shotgun) R.Wilson pass deep left to D.Baldwin ran ob at SEA 48 for 20 yards.
1-10-SEA 48	(:33) (No Huddle, Shotgun) R.Wilson pass incomplete short right [Z.Brown].
2-10-SEA 48	(:28) (Shotgun) R.Wilson scrambles up the middle to WAS 41 for 11 yards (D.Hall).
	Timeout #3 by SEA at 00:21.
<u>1-10-WAS 41</u>	(:21) (Shotgun) R.Wilson pass incomplete deep left [R.Anderson].
2-10-WAS 41	(:16) (Shotgun) R.Wilson pass short middle to T.McEvoy to WAS 31 for 10 yards (Z.Brown).
<u>1-10-WAS 31</u>	(:03) R.Wilson spiked the ball to stop the clock.
2-10-WAS 31	(:02) B.Walsh 49 yard field goal is No Good, Wide Left, Center-T.Ott, Holder-J.Ryan.
END OF QUARTER	Time First Downs Efficiencies

P7

R8

P9

END OF QUARTER		Time	F	irst D	owns		Efficiencies				
	Score	Poss	R	Р	Х	Т	3 Down	4 Down			
Washington Redskins	7	7:40	1	4	1	6	2/4	0/0			
Seattle Seahawks	2	7:20	3	2	2	7	1/3	0/0			

1	1/	'5/	2	0	1	7

P9

P10 X11

P10

R11

P12 R13

P14

	Washington Redskins vs Seattle Seahawks at CenturyLink Field
Play By Play	Third Quarter
	ve, and WAS elects to defend the North goal.
	ds from WAS 35 to end zone, Touchback.
Seattle Seahawks at	
1-10-SEA 25	(15:00) T.Rawls up the middle to SEA 30 for 5 yards (T.McClain).
2-5-SEA 30	(14:25) T.Rawls left tackle to SEA 32 for 2 yards (W.Compton).
3-3-SEA 32	(13:44) (Shotgun) R.Wilson pass incomplete deep left to L.Willson (D.Hall) [P.Smith].
4-3-SEA 32	(13:36) J.Ryan punts 42 yards to WAS 26, Center-T.Ott. D.Hall pushed ob at WAS 33 for 7 yards (J.Coleman).
Washington Redski	
1-10-WAS 33	(13:26) K.Cousins pass short left to T.Pryor ran ob at WAS 45 for 12 yards (R.Sherman).
1-10-WAS 45	(12:59) R.Kelley right tackle to 50 for 5 yards (R.Sherman; K.Wright).
2-5-50	(12:23) K.Cousins pass short middle to R.Grant to SEA 27 for 23 yards (S.Griffin) [J.Reed].
	PENALTY on SEA-J.Reed, Roughing the Passer, 14 yards, enforced at SEA 27.
1-10-SEA 13	(11:52) R.Kelley up the middle to SEA 16 for -3 yards (B.Wagner).
2-13-SEA 16	(11:07) (Shotgun) K.Cousins pass short right to C.Thompson pushed ob at SEA 13 for 3 yards (K.Chancellor).
3-10-SEA 13	(10:39) (Shotgun) K.Cousins pass short left to V.Davis to SEA 10 for 3 yards (K.Wright) [F.Clark].
0 10 021110	Penalty on WAS-T.Clemmings, Illegal Formation, declined.
4-7-SEA 10	(10:22) N.Rose 28 yard field goal is GOOD, Center-N.Sundberg, Holder-T.Way.
	WAS 10 SEA 2, 7 plays, 57 yards, 1 penalty, 3:07 drive, 4:41 elapsed
N Rose kicks 68 var	ds from WAS 35 to SEA -3. T.Lockett to SEA 18 for 21 yards (M.Spaight).
-	t 10:19, (1st play from scrimmage 10:14)
1-10-SEA 18	(10:14) (Shotgun) R.Wilson sacked at SEA 18 for 0 yards (Z.Brown).
2-10-SEA 18	(9:58) (Shotgun) R.Wilson right tackle to SEA 21 for 3 yards (J.Norman).
3-7-SEA 21	(9:18) (Shotgun) R.Wilson pass short middle to J.Graham to SEA 32 for 11 yards (D.Hall).
<u>1-10-SEA 32</u>	(8:41) R.Wilson pass short right to T.Rawls to SEA 41 for 9 yards (T.McClain).
2-1-SEA 41	(7:58) T.Rawls right tackle to SEA 41 for no gain (W.Compton; R.Anderson).
3-1-SEA 41	(7:21) (Shotgun) M.Tobin reported in as eligible. T.Rawls up the middle to SEA 46 for 5 yards (Z.Brown).
<u>1-10-SEA 46</u>	(6:38) (Shotgun) R.Wilson scrambles right end to SEA 49 for 3 yards (W.Compton).
2-7-SEA 49	
2-7-SEA 49 Washington Redski	(5:56) R.Wilson pass short left intended for D.Baldwin INTERCEPTED by W.Compton at WAS 44. W.Compton to WAS 46 for 2 yards (T.Rawls). ins at 5:47
1-10-WAS 46	(5:47) K.Cousins pass incomplete short middle to V.Davis.
2-10-WAS 46	(5:43) R.Kelley right tackle to WAS 48 for 2 yards (M.Smith). SEA-M.Smith was injured during the play. His return is Doubtful.
3-8-WAS 48	(5:17) (Shotgun) K.Cousins pass incomplete deep left to V.Davis.
4-8-WAS 48	(5:12) T.Way punts 39 yards to SEA 13, Center-N.Sundberg, fair catch by T.Lockett.
Seattle Seahawks at	
1-10-SEA 13	(5:05) (Shotgun) R.Wilson pass incomplete deep middle to D.Baldwin (D.Swearinger).
2-10-SEA 13	(4:58) (Shotgun) R.Wilson pass short left to P.Richardson to SEA 23 for 10 yards (Z.Brown).
1-10-SEA 23	(4:25) (Shotgun) R.Wilson left end ran ob at SEA 36 for 13 yards (Z.Brown).
1-10-SEA 36	(3:48) (Shotgun) R.Wilson pass incomplete deep middle to T.Lockett.
	Penalty on SEA, Illegal Shift, declined.
2-10-SEA 36	(3:41) (Shotgun) R.Wilson pass short right to J.Graham to SEA 42 for 6 yards (K.Fuller).
3-4-SEA 42	(3:00) (Shotgun) R.Wilson pass short middle to D.Baldwin to WAS 46 for 12 yards (D.Hall).
1-10-WAS 46	(2:26) (Shotgun) R.Wilson pass incomplete short right.
	PENALTY on SEA-L. Willson, Offensive Pass Interference, 10 yards, enforced at WAS 46 - No Play.
1-20-SEA 44	(2:21) (Shotgun) R.Wilson scrambles left guard ran ob at WAS 45 for 11 yards (W.Compton).
2-9-WAS 45	(1:46) (Shotgun) PENALTY on SEA-D.Brown, False Start, 5 yards, enforced at WAS 45 - No Play.
2-14-50	(1:33) (Shotgun) R.Wilson pass incomplete short middle to D.Baldwin (W.Compton).

- 3-14-50 (1:29) (Shotgun) R.Wilson pass incomplete short right to J.Graham (W.Compton) [Z.Brown].
 - PENALTY on SEA-J.Britt, Unnecessary Roughness, 15 yards, enforced at 50.

4-29-SEA 35 (1:21) J.Ryan punts 41 yards to WAS 24, Center-T.Ott, downed by SEA-N.Thorpe.

Washington Redskins vs Seattle Seahawks at CenturyLink Field

1-10-WAS 24 (1:11) (Shotgun) K.Cousins FUMBLES (Aborted) at WAS 15, and recovers at WAS 15. K.Cousins to WAS 15 for no gain. Handoff to R.Kelley to WAS 15 for no gain (N.Jones).

2-19-WAS 15 (:30) (Shotgun) K.Cousins pass short left to R.Grant to WAS 20 for 5 yards (J.Coleman).

END OF QUARTER		Time	First Downs				Efficiencies		
	Score	Poss	R	Р	Х	Т	3 Down	4 Down	
Washington Redskins	10	5:00	0	2	1	3	0/2	0/0	
Seattle Seahawks	2	10:00	2	3	0	5	3/5	0/0	

Fourth Quarter

Play By Play	Fourth Quarter	1/5/2017
Washington Redskin	ns continued.	
3-14-WAS 20	(15:00) (Shotgun) K.Cousins pass incomplete short middle to C.Thompson.	
4-14-WAS 20	(14:55) T.Way punts 36 yards to SEA 44, Center-N.Sundberg. T.Lockett pushed ob at SEA 44 for no gain (C.Carter; M.Spaight). WAS-M.Spaig was injured during the play. <i>PENALTY on SEA-M.Wilhoite, Illegal Block Above the Waist, 10 yards, enforced at SEA 44.</i>	ht
Seattle Seahawks a	t 14:42	
1-10-SEA 34	(14:42) (Shotgun) R.Wilson scrambles right tackle to SEA 40 for 6 yards (T.McClain).	
2-4-SEA 40	(14:06) (Shotgun) R.Wilson pass short left to T.Rawls ran ob at WAS 38 for 22 yards (W.Compton).	P15
<u>1-10-WAS 38</u>	(13:40) (Shotgun) T.Rawls left tackle to WAS 31 for 7 yards (T.McClain). WAS-A.Jones was injured during the play. His return is Questionable	
2-3-WAS 31	(13:10) (Shotgun) R.Wilson pass short middle to J.Graham to WAS 16 for 15 yards (D.Swearinger).	P16
<u>1-10-WAS 16</u>	(12:35) M.Tobin reported in as eligible. J.McKissic right tackle to WAS 10 for 6 yards (Z.Brown).	
2-4-WAS 10	(11:53) R.Wilson pass short left to L.Willson for 10 yards, TOUCHDOWN.	P17
[TWO-POINT CONVERSION ATTEMPT. R.Wilson pass to J.McKissic is incomplete. ATTEMPT FAILS. DEFENSIVE TWO-POINT ATTEMPT. D.Swearinger intercepted the try attempt. ATTEMPT FAILS. WAS 10 SEA 8, 6 plays, 66 yards, 2:54 drive, 3:12 elapsed	
B.Walsh kicks 63 va	ards from SEA 35 to WAS 2. S.Perine to WAS 22 for 20 yards (T.Garvin).	
•	ins at 11:48, (1st play from scrimmage 11:43)	
1-10-WAS 22	(11:43) K.Cousins sacked at WAS 14 for -8 yards (Q.Jefferson).	
2-18-WAS 14	(11:03) C.Thompson right guard to WAS 17 for 3 yards (B.McDougald; F.Clark).	
3-15-WAS 17	(10:22) (Shotgun) K.Cousins sacked at WAS 4 for -13 yards (D.Freeney). FUMBLES (D.Freeney) [D.Freeney], RECOVERED by SEA- B.Jackson at WAS 0. TOUCHDOWN. The Replay Official reviewed the fumble ruling, and the play was REVERSED.	
4-28-WAS 4	 (Shotgun) K.Cousins sacked at WAS 4 for -13 yards (D.Freeney). (10:14) T.Way punts 52 yards to SEA 44, Center-N.Sundberg. T.Lockett to SEA 47 for 3 yards (M.Spaight; J.Harvey-Clemons). WAS-J.Harvey Clemons was injured during the play. His return is Questionable. PENALTY on SEA-T.Thompson, Illegal Blindside Block, 15 yards, enforced at SEA 47. 	-
Seattle Seahawks a	t 10:03	
1-10-SEA 32	(10:03) R.Wilson pass short right to D.Baldwin to SEA 39 for 7 yards (J.Norman).	
2-3-SEA 39	(9:20) (Shotgun) J.McKissic left end to SEA 41 for 2 yards (E.Hood).	
3-1-SEA 41	(8:34) T.Rawls right end to SEA 41 for no gain (J.Norman).	
4-1-SEA 41	(7:55) J.Ryan punts 59 yards to end zone, Center-T.Ott, Touchback.	
Washington Redsk	ins at 7:45	
1-10-WAS 20	(7:45) R.Kelley right tackle to WAS 24 for 4 yards (N.Jones; J.Reed).	
2-6-WAS 24	(7:08) K.Cousins pass short right to J.Doctson to WAS 35 for 11 yards (R.Sherman).	P12
<u>1-10-WAS 35</u>	(6:26) R.Kelley right guard to WAS 36 for 1 yard (M.Bennett).	
	PENALTY on WAS-V.Davis, Offensive Holding, 10 yards, enforced at WAS 35 - No Play.	
1-20-WAS 25	(6:03) (Shotgun) K.Cousins pass short middle to C.Thompson to WAS 30 for 5 yards (B.Wagner).	
2-15-WAS 30	(5:22) (Shotgun) K.Cousins pass short right to B.Quick to WAS 42 for 12 yards (B.Wagner).	
3-3-WAS 42	(4:40) (Shotgun) K.Cousins pass short left to R.Grant pushed ob at SEA 47 for 11 yards (J.Coleman) [B.Wagner].	P13
<u>1-10-SEA 47</u>	(4:34) R.Kelley right end to SEA 44 for 3 yards (K.Chancellor; J.Reed).	
2-7-SEA 44	(3:52) PENALTY on WAS-A.Kouandjio, False Start, 5 yards, enforced at SEA 44 - No Play.	
2-12-SEA 49	(3:52) (Shotgun) K.Cousins pass short right to V.Davis to SEA 39 for 10 yards (B.Wagner).	
	PENALTY on WAS-T.Catalina, Illegal Block Above the Waist, 10 yards, enforced at SEA 39.	
0.10 SEA 40	Timeout #1 by WAS at 03:44.	
2-12-SEA 49	(3:44) (Shotgun) K.Cousins sacked at WAS 45 for -6 yards (M.Bennett).	
3-18-WAS 45	(3:00) (Shotgun) C.Thompson left end to 50 for 5 yards (J.Coleman).	
4 12 50	Timeout #1 by SEA at 02:31.	
4-13-50 Seattle Seahawks a	(2:31) T.Way punts 29 yards to SEA 21, Center-N.Sundberg. T.Lockett to SEA 29 for 8 yards (D.Everett).	
1-10-SEA 29	(2:22) (Shotgun) R.Wilson pass short left to J.McKissic to SEA 38 for 9 yards (B.Breeland; D.Swearinger).	
Two-Minute Warnin		
2-1-SEA 38	(2:00) (Shotgun) R.Wilson pass short right to J.Graham pushed ob at WAS 41 for 21 yards (J.Norman).	P18
<u>1-10-WAS 41</u>	(1:52) (Shotgun) R.Wilson pass incomplete short right.	110
2-10-WAS 41	(1:46) (Shotgun) R.Wilson scrambles right end ran ob at WAS 30 for 11 yards (K.Fuller).	R19
2 10 10 10 11	(1. 10) (Shorban) is a moon obtained on the ord that of all arrests of the 11 yards (is 1 and).	N 17

	Tushington Reasons to Seattle Seana the Century Enne Field	
<u>1-10-WAS 30</u>	(1:40) (Shotgun) R.Wilson pass deep right to D.Baldwin for 30 yards, TOUCHDOWN.	P20
	Timeout #2 by SEA at 01:34.	
	TWO-POINT CONVERSION ATTEMPT. R.Wilson pass to J.Graham is incomplete. ATTEMPT FAILS.	
	WAS 10 SEA 14, 5 plays, 71 yards, 0:48 drive, 13:26 elapsed	
B.Walsh kicks 65 ya	rds from SEA 35 to end zone, Touchback.	
PENALTY on SEA-I	D.Hill, Offside on Free Kick, 5 yards, enforced at WAS 25.	
Washington Redsk	ins at 1:34	
1-10-WAS 30	(1:34) (Shotgun) K.Cousins pass incomplete short left to J.Doctson (D.Freeney).	
2-10-WAS 30	(1:31) (Shotgun) K.Cousins pass deep right to B.Quick pushed ob at SEA 39 for 31 yards (J.Coleman; K.Chancellor) [M.Bennett].	P14
<u>1-10-SEA 39</u>	(1:24) (Shotgun) K.Cousins pass deep left to J.Doctson to SEA 1 for 38 yards (B.McDougald). The Replay Official reviewed the pass completion ruling, and the play was Upheld. The ruling on the field stands. Timeout #3 by SEA at 01:02.	P15
<u>1-1-SEA 1</u>	(1:02) T.Bergstrom and R.Anderson reported in as eligible. R.Kelley left guard for 1 yard, TOUCHDOWN.	R16
	N.Rose extra point is GOOD, Center-N.Sundberg, Holder-T.Way.	
	WAS 17 SEA 14, 4 plays, 70 yards, 0:35 drive, 14:01 elapsed	
N.Rose kicks 65 yar	ds from WAS 35 to end zone, Touchback.	
Seattle Seahawks a	t 0:59	
1-10-SEA 25	(:59) (Shotgun) R.Wilson pass short right to J.McKissic ran ob at SEA 30 for 5 yards.	
2-5-SEA 30	(:53) (Shotgun) R.Wilson pass short left to T.Lockett pushed ob at SEA 36 for 6 yards (B.Breeland).	P21
<u>1-10-SEA 36</u>	(:45) (No Huddle, Shotgun) R.Wilson pass incomplete deep left to T.Lockett (Q.Dunbar).	
2-10-SEA 36	(:40) (Shotgun) R.Wilson pass incomplete deep middle to J.Graham.	
3-10-SEA 36	(:35) (Shotgun) R.Wilson pass short middle to P.Richardson to WAS 38 for 26 yards (Z.Brown).	P22
<u>1-10-WAS 38</u>	(:15) (No Huddle, Shotgun) R.Wilson sacked at WAS 46 for -8 yards (T.McClain). The Replay Official reviewed the runner was down by contact ruling, and the play was Upheld. The ruling on the field was confirmed. Timeout #2 by WAS at 00:04.	
2-18-WAS 46	(:04) (Shotgun) R.Wilson pass incomplete deep left to T.McEvoy (D.Hall).	
END OF OUARTE	R Time First Downs Efficiencies	

END OF QUARTER		Time	r	irst D	owns		Efficiencies		
	Score	Poss	R	Р	Х	Т	3 Down	4 Down	
Washington Redskins	17	8:01	1	4	0	5	1/4	0/0	
Seattle Seahawks	14	6:59	1	7	0	8	1/2	0/0	

Miscellaneous Statistics Report

Washington Redskins vs Seattle Seahawks

11/5/2017 at CenturyLink Field

Ten Longest Plays for Washington Redskins

SEA B.Wagner

Yards	Qtr	Play Start	Play Description
38	4	1-10-SEA 39	(1:24) (Shotgun) K.Cousins pass deep left to J.Doctson to SEA 1 for 38 yards (B.McDougald). The Replay Official reviewed the pass completion ruling, and the play was Upheld. The ruling on the field stands.
37	3	2-5-50	(12:23) K.Cousins pass short middle to R.Grant to SEA 27 for 23 yards (S.Griffin) [J.Reed]. PENALTY on SEA-J.Reed, Roughing the Passer, 14 yards, enforced at SEA 27.
31	4	2-10-WAS 30	(1:31) (Shotgun) K.Cousins pass deep right to B.Quick pushed ob at SEA 39 for 31 yards (J.Coleman; K.Chancellor) [M.Bennett].
23	2	2-9-WAS 46	(7:05) (Shotgun) K.Cousins pass short middle to V.Davis to SEA 31 for 23 yards (K.Wright; R.Sherman).
15	1	3-1-WAS 32	(8:58) (Shotgun) K.Cousins pass short middle to V.Davis to WAS 47 for 15 yards (B.McDougald).
12	3	1-10-WAS 33	(13:26) K.Cousins pass short left to T.Pryor ran ob at WAS 45 for 12 yards (R.Sherman).
12	4	2-15-WAS 30	(5:22) (Shotgun) K.Cousins pass short right to B.Quick to WAS 42 for 12 yards (B.Wagner).
11	2	2-15-SEA 26	(5:11) (Shotgun) K.Cousins pass short middle to V.Davis to SEA 15 for 11 yards (K.Chancellor; B.McDougald).
11	2	3-22-WAS 17	(1:08) (Shotgun) C.Thompson left end to WAS 28 for 11 yards (B.Wagner; J.Coleman).
11	4	2-6-WAS 24	(7:08) K.Cousins pass short right to J.Doctson to WAS 35 for 11 yards (R.Sherman).
<u>Ten Lo</u>	ngest	Plays for Seatt	ile Seahawks
Yards	Otr	Play Start	Play Description

Yards	Qtr	Play Start	Play Description
30	4	1-10-WAS 30	(1:40) (Shotgun) R.Wilson pass deep right to D.Baldwin for 30 yards, TOUCHDOWN.
26	4	3-10-SEA 36	(:35) (Shotgun) R.Wilson pass short middle to P.Richardson to WAS 38 for 26 yards (Z.Brown).
23	1	1-10-SEA 48	(5:22) R.Wilson pass deep left to D.Baldwin to WAS 29 for 23 yards (Q.Dunbar).
22	4	2-4-SEA 40	(14:06) (Shotgun) R.Wilson pass short left to T.Rawls ran ob at WAS 38 for 22 yards (W.Compton).
21	2	1-10-WAS 46	(12:49) R.Wilson pass short right to J.Graham to WAS 40 for 6 yards (J.Norman).
21	4	2-1-SEA 38	(2:00) (Shotgun) R.Wilson pass short right to J.Graham pushed ob at WAS 41 for 21 yards (J.Norman).
20	2	2-15-SEA 28	(:39) (Shotgun) R.Wilson pass deep left to D.Baldwin ran ob at SEA 48 for 20 yards.
15	4	2-3-WAS 31	(13:10) (Shotgun) R.Wilson pass short middle to J.Graham to WAS 16 for 15 yards (D.Swearinger).
14	1	2-7-SEA 34	(6:06) R.Wilson pass short right to E.Lacy to SEA 48 for 14 yards (W.Compton) [P.Smith].
13	2	3-15-SEA 20	(1:54) (Shotgun) R.Wilson scrambles right tackle to SEA 35 for 15 yards (R.Kerrigan).

0

Touchdown Scoring Information							Def	ense	Special	Teams					
VISITOR	Washington Redskins					2		0		0					
HOME	Seattle Seahawks					2 0		0	0						
Player Scoring	Information														
Club Player		TD	Rush TD	Rec K TD	O TD	Punt In TD	nt TD	Fum TD	Misc TD	FG	ХР	2Pt Rush	2Pt Rec	Sfty	Points
WAS R.Kelley		0	2	0	0	0	0	0	0	0	0	0	0	0	12
WAS N.Rose		0	0	0	0	0	0	0	0	1	2	0	0	0	5
SEA L.Willson		0	0	1	0	0	0	0	0	0	0	0	0	0	6
SEA D.Baldwin	1	0	0	1	0	0	0	0	0	0	0	0	0	0	6

0 0 0 0 0 0 0 0 0 0 1 2

Possession Detail	First H	alf	Second I	Half	Game		
	Visitor	Home	Visitor	Home	Visitor	Home	
Largest Lead	5	2	8	4	8	4	
Drives Leading	1	3	5	0	6	3	
Time of Possession Leading	0:38	9:37	12:26	0:00	13:04	9:37	
Largest Deficit	-2	-5	-4	-8	-4	-8	
Drives Trailing	4	2	1	7	5	9	
Time of Possession Trailing	9:23	2:14	0:35	16:59	9:58	19:13	
Times Score Tied Up		0		0		0	
Lead Changes		2		2		4	

Playtime Percentage

Percent of playtime per player on offense, defense and special teams

	offense, defense and	, defense and special teams Seattle Seahawks									
	Washington Redski Offense D		ffense Defense Special Teams						Defense	Special Teams	
C Roullier	С	63 100%		3	11%	D Brown	т	83 100%		3	11%
T Clemmings	т	63 100%		3	11%	O Aboushi	G	83 100%		3	11%
A Kouandjio	G	63 100%		3	11%	G Ifedi	т	83 100%		3	11%
M Moses	т	63 100%		3	11%	E Pocic	С	83 100%		3	11%
K Cousins	QB	63 100%				J Britt	С	83 100%			
T Catalina	G	61 97%				R Wilson	QB	83 100%			
R Grant	WR	59 94%		1	4%	D Baldwin	WR	70 84%			
J Doctson	WR	56 89%				P Richardson	WR	68 82%			
V Davis	TE	47 75%				J Graham	TE	57 69%			
T Pryor	WR	35 56%				T Lockett	WR	55 66%		12	43%
C Thompson	RB	33 52%				T Rawls	RB	42 51%			
R Kelley	RB	26 41%		9	32%	J McKissic	WR	30 36%		12	43%
J Sprinkle	TE	24 38%		8	29%	L Willson	TE	24 29%		14	50%
B Quick	WR	23 37%		13	46%	T McEvoy	WR	17 20%		15	54%
S Perine	RB	6 10%		11	39%	N Vannett	TE	15 18%		20	71%
T Bergstrom	G	5 8%		6	21%	A Darboh	WR	14 17%		10	36%
R Anderson	LB	3 5%	17 20%	19	68%	E Lacy	RB	11 13%			
D Hall	FS		83 100%	6	21%	T Madden	FB	8 10%		10	36%
J Norman	CB		83 100%	3	11%	M Tobin	т	4 5%		8	29%
D Swearinger	FS		83 100%	3	11%	B McDougald	FS		63 100%	6	21%
W Compton	LB		82 99%	11	39%	B Wagner	LB		63 100%	3	11%
Z Brown	LB		82 99%			K Chancellor	SS		63 100%		
K Fuller	CB		64 77%	11	39%	K Wright	LB		61 97%	5	18%
P Smith	LB		62 75%	3	11%	R Sherman	CB		60 95%	3	11%
E Hood	NT		58 70%	7	25%	S Griffin	CB		60 95%		
R Kerrigan	LB		56 67%	3	11%	F Clark	DE		58 92%	1	4%
Q Dunbar	CB		44 53%	12	43%	M Bennett	DE		58 92%	-	170
T McClain	DE		40 48%	3	11%	J Coleman	CB		53 84%	17	61%
B Breeland	CB		39 47%	3	11%	J Reed	DT		46 73%	3	11%
A Lanier	DE		32 39%	3	11%	N Jones	DT		31 49%	3	11%
S McGee	DE		31 37%	3	11%	D Freeney	DE		25 40%	5	11/0
J Galette	LB		31 37%			M Smith	DE		11 17%	2	7%
A Jones	DT		23 28%	3	11%	M Wilhoite	LB		10 16%	17	61%
M Spaight	LB		2 2%	16	57%	B Jackson	DE		10 16%	3	11%
D Everett	SS		1 1%	25	89%	G Smith	DT		9 14%	5	11/0
C Carter	LB			25	89%	Q Jefferson	DT		7 11%		
J Harvey-Clemons	LB			22	79%	T Garvin	LB		3 5%	25	89%
F Moreau	CB			20	71%	D Hill	SS		2 3%	25	79%
J Holsey	CB			17	61%	N Thorpe	CB		Z J70	22	89%
Т Way	P			12	43%						
N Sundberg	LS			11	39%	T Thompson	SS			16	57%
N Rose	К			7	25%		LB			12	43% 32%
						J Ryan	P			9	32%
						T Ott	LS			9	32%

M Glowinski

G

8

29%

B Walsh

Κ

6 21%