

JACKSONVILLE JAGUARS vs. LOS ANGELES CHARGERS

2017 NFL WEEK 10 GAME RELEASE SUNDAY, NOVEMBER 12 I 1 PM EST I EVERBANK FIELD



JACKSONVILLE JAGUARS

ONE EVERBANK FIELD DRIVE I JACKSONVILLE, FL I 32202

WEEKLY GAME RELEASE

WWW.JAGUARS.COM | (904) 633-6000 | @JAGUARS

FOR IMMEDIATE RELEASE TUESDAY, NOV. 7, 2017



JACKSONVILLE JAGUARS (5-3) vs. LOS ANGELES CHARGERS (3-5)

SUNDAY, NOV. 12, 2017 • 1 P.M. EST • EVERBANK FIELD (64,341)



Tad Dickman - Sr. Manager, Public Relations • Amanda Holt - Business Public Relations Strategy Manager • Alex Brooks - Public Relations Coordinator
Andy Esworthy - Public Relations Assistant • Gaby Moran - Public Relations Assistant • Dan Edwards - Sr. Vice President, Communications



THE OVERVIEW

The Jaguars (5-3) open the second half of the season at EverBank Field with their second consecutive home game, hosting the Los Angeles Chargers (3-5). The Jaguars are looking to win back-to-back home games at EverBank Field for the first time since 2015 (Week 7 vs. Buffalo, Week 11 vs. Tennessee) and win three consecutive overall games for the first time since 2013 (Weeks 12-14). They are currently tied atop the AFC South with Tennessee (5-3). The Jaguars have dropped six straight games against the Chargers, and are seeking their first win against the Chargers since Nov. 18, 2007 (24-17). Los Angeles Chargers Defensive Coordinator **Gus Bradley** will make his first return to EverBank Field after serving four seasons (2013-16) as the Jaguars' head coach.

In Week 9, the Jaguars defeated the Cincinnati Bengals, 23-7, and are now two games over .500 for the first time since Week 11 of the 2010 season (6-4) and have at least a share of the AFC South lead entering Week 10 for the first time since 2004. Against the Bengals, the Jaguars converted 12 of 18 third down attempts, and their 12 third down conversions tied the franchise record (Oct. 22, 1995 at Cleveland and Nov. 14, 2004 vs. Detroit). Their 66.7 pct. third down conversion rate was their highest in a game since Week 13 of the 2015 season against Tennessee. With wins over Baltimore (44-7), Pittsburgh (30-9) and Cincinnati (23-7), the Jaguars have outscored AFC North opponents 97-23 in three games (3-0) this season.

RECIPE FOR SUCCESS - ALL THREE PHASES

Offensively, the Jaguars lead the NFL in rushing offense, averaging 166.5 rushing yards per game, and their 4.79 rush avg. ranks second in the NFL (Dallas – 4.82 rush avg.). The Jaguars rank ninth overall in total yardage (367.4 yards per game) and moved to 11th (41.4 third down pct.) on third down after converting 12 of 18 third down attempts in Week 9 vs. Cincinnati. Jacksonville's 40:14 time of possession in Week 9 was the highest time of possession by any team in a game in the NFL this season and the highest time of possession by the Jaguars in a game since Oct. 18, 2009 vs. the Rams (42:12). The Jaguars held the Bengals without a sack in Week 9, and have now held their opponents without a sack in three games this season, which marks the first time since 2007 that the Jaguars have held their opponents without a sack in at least three games in a season.

Defensively, the Jaguars lead the NFL in a number of important categories, including scoring defense (14.6 points per game), passing defense (156.4 passing yards per game) and sacks (35). The Jaguars' 14.63 points allowed per game is on pace to be the eighth-best scoring defense in a single season over the past 15 seasons. All seven teams that allowed less than 14.63 points per game over the last 15 seasons finished with at least 11 wins. The Jaguars' top-ranked passing defense (156.4) is on pace to allow the fewest passing yards per game since the 2009 New York Jets, who finished the season allowing 153.7 passing yards per game. The Jaguars' 35 sacks are tied for their most through eight games in franchise history and are six more than the second-ranked Carolina Panthers (29 sacks).

Against Cincinnati, first-year WR **Jaydon Mickens**, appearing in his second career game and on his second career punt return, took a Bengals punt 63 yards for a TD in the fourth quarter of the team's Week 9 victory. The punt return TD marked the sixth punt return TD in franchise history and the first since WR **Rashad Greene Sr.** on Dec. 13, 2015 vs. Indianapolis. Mickens became the fifth player in franchise history to return a punt for a TD and his 63-yard score is tied for the sixth-longest punt return in franchise history. Mickens was originally signed to the Jaguars' practice squad on Sept. 18 and was promoted to the active roster on Oct. 21. He began his career as an undrafted rookie on May 12, 2016, and spent the entire 2016 season on the Raiders' practice squad.



ON THE CALL

TV BROADCAST INFORMATION: This Sunday's game will be broadcast regionally on CBS, locally on WJAX 47. **Andrew Catalon** will handle the play-by-play duties with **James Lofton** providing analysis.

NATIONAL RADIO BROADCAST INFORMATION: Sports USA will be broadcasting this week's game. **Josh Appel** will handle play-by-play duties with **Hank Bauer** providing analysis.

RADIO BROADCAST INFORMATION: WJXL 1010-AM/92.5-FM returns as the team's radio broadcast partner in 2017, along with simulcast partner WGNE 99.9-FM. Jaguars radio broadcasts feature play-by-play announcer Frank Frangie joining former Jaguars Jeff Lageman and Tony Boselli in the booth, with Rick Ballou reporting from the sidelines. Jaguars com reporter J.P. Shadrick co-hosts game day studio coverage alongside Mike Dempsey for the Jaguars radio network. The Publix tailgate show starts the gameday broadcast three hours prior to kickoff.

MEDIA SCHEDULE

Wednesday, Nov. 8

10:45 a.m. Head Coach **Doug Marrone** available in TV studio 11:45 a.m.-12:05 p.m. Practice open to media on practice fields 1:30-2:15 p.m. Locker room open for interviews 2:15 p.m. QB **Blake Bortles** available in TV studio

WEDNESDAY CONFERENCE CALLS

Chargers: DE Melvin Ingram 3:15 p.m.; HC Anthony Lynn at 3:30 p.m.

Thursday, Nov. 9

11:45 a.m.-12:05 p.m. Practice open to media on practice fields
1:30 p.m. OC Nathaniel Hackett, DC Todd Wash & STC

Joe DeCamillis available

1:30-2:15 p.m. Locker room open for interviews

Friday, Nov. 10

10:50-11:10 a.m..... Practice open to media on game field 12:25 p.m.... Head Coach **Doug Marrone** available on game field 12:25-1:10 p.m... Locker room open to media

Saturday, Nov. 11 no media availability

Sunday, Nov. 12

1 p.m..... Kickoff vs. Los Angeles Chargers



JAGUARS MEDIA

The Jaguars Public Relations department utilizes Jaguars.com/media to keep the media up-to-date with relevant materials. On this site, you will find press releases, weekly game releases, transcripts, updated player biographies, results, game books, as well as the 2017 Jaguars media guide. For a PDF version of the media guide, please visit: http://prod.static.jaguars.clubs.nfl.com/assets/PDFs/MediaGuide/2017_mediaguide.pdf

To be added to the Jaguars distribution list, please email **Gaby Moran** (morang@nfl.jaguars.com).

MEDIA INFORMATION

	201	7 REGULAR SEASON SCHEDI	JLE
Date		Opponent	Time/Result
Sun.	Sept. 10	at Houston Texans	W, 29-7
Sun.	Sept. 17	TENNESSEE TITANS	L, 16-37
Sun.	Sept. 24	BALTIMORE RAVENS	W, 44-7
Sun.	0ct. 1	at New York Jets	L, 20-23 (OT)
Sun.	Oct. 8	at Pittsburgh Steelers	W, 30-6
Sun.	Oct. 15	LOS ANGELES RAMS	L, 17-27
Sun.	Oct. 22	at Indianapolis Colts	W, 27-0
Sun.	Oct. 29	BYE WEEK	
Sun.	Nov. 5	CINCINNATI BENGALS	W, 23-7
Sun.	Nov. 12	LOS ANGELES CHARGERS	1 p.m. (CBS)
Sun.	Nov. 19	at Cleveland Browns	1 p.m. (CBS)
Sun.	Nov. 26	at Arizona Cardinals	4:25 p.m. (CBS)
Sun.	Dec. 3	INDIANAPOLIS COLTS	1 p.m. (CBS)
Sun.	Dec. 10	SEATTLE SEAHAWKS	1 p.m. (FOX)
Sun.	Dec. 17	HOUSTON TEXANS	1 p.m. (CBS)
Sun.	Dec. 24	at San Francisco 49ers	4:05 p.m. (CBS)
Sun.	Dec. 31	at Tennessee Titans	1 p.m. (CBS)

All Game Times Eastern • Bold games: HOME

	NFL WEEK 10 SCHEDULE
/	Thursday, November 9 Seattle at Arizona8:25 p.m.
	Sunday, November 12 New Orleans at Buffalo
	New England at Denver8:30 p.m.
	Monday, November 13 Miami at Carolina8:30 p.m.
	All Game Times Eastern
Wee	k 9 Bye: Baltimore, Kansas City, Oakland, Philadelphia

PROM	NUNCIATION GUIDE
Eli Ankou Arrelious Benn A.J. Bouye A.J. Cann Calais Campbell Marcell Dareus Tashaun Gipson Abry Jones Josh Lambo Yannick Ngakou Patrick Omameh Jermey Parnell William Poehls Paul Posluszny James O'Shaugh	EE-lee ANN-koo a-REEL-ee-us BOY-yay CAN kuh-LAY-us DAR-ee-us tuh-SHAWN A-bree lam-BOH yah-NEEK in-GAH-kway oh-MAH-may Jeremy pails puz-LUZ-nee
Dawuane Smoot Jarrod Wilson	duh-WAHN Jared

CHANGE OF THE PARTY OF THE PART	ZUIT IV APPILIATES
WJAX WFOX WFTV WSAV WJTC WTVY WCJB WJHG WCTV WTAT WSWG WIYC WTVM	Jacksonville (flagship) Jacksonville (flagship) Orlando, Fla. Savannah, Ga. Mobile, Ala. Dothan, Ala. Gainesville, Fla. Panama City, Fla. Tallahassee, Fla. Charleston, S.C. Albany, Ga. Montgomery Selma, Ala. Columbus, Ga. Augusta, Ga.

W	/JXL 1010 AM,	/92.5 FM	Jackson	nville (flagship)	
STATION	CITY	AM/FM	STATION	CITY	AM/FM
WGNE	Jacksonville	99.9 FM	WJEM	Valdosta, Ga.1150	AM/96.1 FM
WAOC	St. Augustine	1240 AM	WDDQ	Valdosta, Ga.	92.1 FM
WHOG	Daytona Beach	92.1FM	WHFX	Brunswick, Ga.	107.7 FM
WGGG	Gainesville 9	2.1 FM/900 AM	WIF0	Jesup, Ga.	105.5 FM
WBDO	Orlando	1080 AM	WAYX	Waycross, Ga.	96.3 FM
WJHC	Jasper	107.5 FM	WZBX	Statesboro, Ga.	106.5 FM
WIXC	Melbourne	1060 AM	WNZF	Palm Coast	1550 AM
WMOP	Ocala 100	.1 FM/1230 AM	WKBX	Kingsland, Ga.	106.3 FM

2017 RADIO AFFILIATES

		WEEKLY BROADCAST LINEUP		
DAY	SHOW NAME	SHOW HOSTS	TIME	STATION
Monday	Jaquars Monday	J.P. Shadrick, Tony Boselli, Pete Prisco	6-8 p.m.	1010 XL, 92.5, jagaurs.com
-	Jaquars All Access presented by Fields Auto Group	Brent Martineau, Jeff Lageman, Calais Campbell and a player quest	7-7:30 p.m.	WJAX-TV
Tuesday	Jags Wired		11:35 p.m.	WF0X-TV
Wednesday	Jaguars.com Live presented by EverBank		1:30 p.m.	Jaquars.com
Thursday	Doug Marrone Show	Doug Marrone, Jeff Lageman, J.P. Shadrick	6-7 p.m.	1010 XL, 92.5, 99.9, jaguars.com
•	Jaguars Thursday	J.P. Shadrick, Jeff Lageman, Tony Boselli	7-8 p.m.	1010 XL, 92.5, jaguars.com
Game day	EverBank Jaquars Weekend	J.P. Shadrick	10:30-11 a.m.	WF0X-TV
•	Publix Tailgate Show	J.P. Shadrick, Mike Dempsey, others	3 hours before game	1010 XL, 92.5, jaquars.com
	Countdown to Kickoff	J.P. Shadrick, Mike Dempsey, others	1 hour before game	1010 XL, 92.5, 99.9, jaguars.com
	Jaquars Game Day	Frank Frangie, Jeff Lageman, Tony Boselli, Rick Ballou		1010 XL, 92.5, 99.9, jaguars.com
	Jaguars Postgame	J.P. Shadrick, Mike Dempsey, Jeff Lageman, Fred Taylor	Postgame	1010 XL, 92.5, 99.9, jaguars.com
	Scoreboard Show	J.P. Shadrick, Mike Dempsey	1 hour after game ends	1010 XL, 92.5, jaguars.com

2017 STATISTICS

2017 BY THE NUMBERS

166.5

Through Week 9, the Jaguars are averaging 166.5 rushing yards per game, which leads the NFL. Jacksonville has not been ranked in the top five in rushing yards per game since 2010 (third) and have never finished a season ranked first in the category.

148

Last Sunday, the Jaguars held the Bengals to 148 net yards (29 net rushing yards and 119 net passing yards), the fifth-fewest net yards allowed in Jaguars history.

12

In Week 9 against the Bengals, the Jaguars finished the game with 12 third down conversions, tied for the most in franchise history. Jacksonville finished the first half converting 9 of 11 third downs, the most third down conversions in a half since 2000. The team finished 67 percent on third down and registered its highest single game third down percentage since Week 13 of the 2015 season against Tennessee.

8

In Week 9, the Bengals only had eight first downs, which is tied for the fourth-fewest first downs allowed in franchise history. This also marks the fewest first downs allowed since Dec. 17, 2006 when Tennessee totaled five first downs.

In 2017, the Jaguars offense held Houston in Week 1, Baltimore in Week 3 and Cincinnati in Week 9 to zero sacks of QB **Blake Bortles**. In the past 10 seasons, the Jaguars have held teams to zero sacks on nine occasions. This marks the first time the Jaguars have held their opponents to zero sacks in multiple games in a single season since 2007 (Weeks 11, 14, 15).

JAGUARS MILESTONES

QB Blake Bortles:

 Has been sacked two-or-fewer times in 10 of the last 11 games entering Week 10 vs. Los Angeles Chargers

DE Calais Campbell:

- Needs four more tackles for a loss in 2017 to register his eighth consecutive season with at least 12 tackles for a loss
- Needs 1.5 more sacks in 2017 to set a single-season franchise record, topping Tony Brackens' 12 in 1999.

RB Leonard Fournette:

- Needs one TD in Week 10 vs. LAC to extend his consecutive games with a TD streak to seven games
- Needs 145 rushing yards to surpass T.J. Yeldon (740 in 2015) for the third-most rushing yards by a rookie in franchise history

WR Margise Lee:

 Needs 100 receiving yards in Week 10 vs. LAC to register his first 100-yard receiving game since 12/11/16 vs. MIN (five receptions for 113 yards)

LB Paul Posluszny:

 Needs one INT to tie DB Derek Cox (12; 2009-12) for the fourthmost career INTs in franchise history

CB Jalen Ramsey:

Needs four more passes defensed in 2017 to set a single-season career-high

				2017	NFL S	TANDIN	GS			
AFC East										
Team	W	L	Т	PF	PA	Home	Road	Div	Conf	Streak
Patriots	6	2	0	216	179	3-2	3-0	1-0	3-1	4W
Bills	5	3	0	174	149	4-0	1-3	1-1	3-2	1L
Dolphins	4	4	0	116	179	2-2	2-2	1-1	3-3	2L
Jets	4	5	0	191	207	3-2	1-3	2-3	4-4	1W
AFC North	1									
<u>Team</u>	W		T	PF	PA	Home	Road	Div	Conf	Streak
Steelers	6	2	0	167	131	2-1	4-1	3-0	4-1	3W
Ravens	4	5	0	190	171	2-2	2-3	2-1	4-3	1L
Bengals	3	5	0	129	158	2-2	1-3	1-2	3-4	1L
Browns	0	8	0	119	202	0-5	0-3	0-3	0-7	8L
AFC South										
<u>Team</u>	W	L	T	PF	PA	Home	Road			Streak
Titans	5	3	0	181	193	3-1	2-2	2-1	4-3	3W
Jaguars	5	3	0	206	117	2-2	3-1	2-1	<i>5-2</i>	2W
Texans	3	5	0	229	208	2-3	1-2	1-2	3-4	2L
Colts	3	6	0	162	260	2-2	1-4	1-2	2-3	1W
AFC West										
Team	W	L	T	PF	PA	Home				Streak
Chiefs	6	3	0	253	208	3-1	3-2	2-1	4-2	1L
Raiders	4	5	0	196	214	2-2	2-3	1-2	4-4	1W
Chargers	3	5	0	15 0	152	1-3	2-2	2-2	2-4	1L
Broncos	3	5	0	150	198	3-1	0-4	2-2	2-3	4L
NFC East										
<u>Team</u>	W	L	T	PF	PA	Home	Road	Div	Conf	<u>Streak</u>
Eagles	8	1	0	283	179	5-0	3-1	3-0	6-0	7W
Cowboys	5	3	0	226	178	2-2	3-1	2-0	4-2	3W
Redskins	4	4	0	177	194	2-2	2-2	0-3	3-3	1W
Giants	1	7	0	129	207	0-4	1-3	0-2	0-6	2L
NFC North										
<u>Team</u>	W	L	<u>T</u>	PF	PA	Home	Road			Streak
Vikings	6	2	0	179	135	4-1	2-1	2-1	4-1	4W
Lions	4	4	0	206	186	1-3	3-1	2-0	4-3	1W
Packers	4	4	0	181	191	3-2	1-2	1-2	3-4	3L
Bears	3	5	0	134	171	2-2	1-3	0-2	1-5	1L
NFC South				_						
Team	W	L	T	PF	PA	Home	Road			Streak
Saints	6	2	0	221	155	3-1	3-1	2-0	5-1	6W
Panthers	6	3	0	168	159	2-2	4-1	2-1	4-3	2W
Falcons	4	4	0	170	172	1-2	3-2	0-1	3-1	1L
Buccaneer	s 2	6	0	158	198	2-2	0-4	0-2	2-4	5L
NFC West										
<u>Team</u>	W	L		PF	PA	Home				Streak
Rams	6	2	0	263	155	2-2	4-0	2-1	4-2	3W
Seahawks	5	3	0	189	149	3-1	2-2	2-0		1L
Cardinals	4	4	0	139	201	2-1	2-3	2-1	3-4	1W
49ers	0	9	0	143	239	0-4	0-5	0-4	8-0	9L

2017 TEAM CAPTAINS

Twelfth-year TE Marcedes Lewis and fourth-year C Brandon Linder serve as the team's offensive captains. Lewis is the longest-tenured player on the roster and the second-longest tenured player in franchise history. Linder enters his fourth year as a starting lineman and his second year as the starting center. Eleventh-year LB Paul Posluszny and fourth-year LB Telvin Smith serve as Jacksonville's defensive captains. Posluszny has registered 933 tackles for the Jaguars and this marks his fourth consecutive year as a defensive captain. Since taking over as a starter in Week 12 of the 2014 season, Smith has amassed 361 tackles, the second-most in the NFL during that span. For the special teams units, seventh-year WR Arrelious Benn serves as a captain. Benn appeared in 15 games last season. The captains were voted upon by the Jaguars' 53-man roster.

2017 STATISTICS



2017 ROSTER FACTS

Oldest Jaguars Player: Marcedes Lewis, 33, 5/19/84

Youngest Jaguars Player: Cam Robinson, 22, 10/9/95

Heaviest Jaguars Player: William Poehls, 344

Lightest Jaguars Player: Peyton Thompson, 184

Tallest Jaquars Player: Calais Campbell & William Poehls, 6-8

Shortest Jaguars Player: Tyler Patmon & Peyton Thompson, 5-10

Coaches who played football professionally: Doug Marrone (head coach), Marion Hobby (defensive line coach) Keenan McCardell (wide receivers coach), Ron Middleton (tight ends coach/assistant special teams coach), Scott Milanovich (quarterbacks coach), Tom Myslinski (strength and conditioning coordinator), Cedric Scott (assistant strength and conditioning coach), Tyrone Wheatley (running backs coach)

Most seasons with the Jaguars: Marcedes Lewis, 12

Most NFL Seasons: Marcedes Lewis, 12

College with the most Jaguars: Miami (Fla.), 3 - Calais Campbell, Allen Hurns, Brandon Linder; Michigan, 3 - Chad Henne, Patrick Omameh, Jarrod Wilson; UCLA, 3 - Eli Ankou, Marcedes Lewis, Myles Jack

Former 1st round picks: 6 - TE Marcedes Lewis (Jaguars - 2006), DT Marcell Dareus (Bills - 2011) QB Blake Bortles (Jaguars - 2014), Dante Fowler Jr. (Jaguars - 2015), CB Jalen Ramsey (Jaguars - 2016), RB Leonard Fournette (Jaguars - 2017)

Players with Super Bowl rings: DL Malik Jackson, LB Lerentee McCray

JAGUARS/CHARGERS REG. SEASON SERIES BREAKDOWN

Series Meetings:	9
Jaguars' Record:	2-7 (Home: 2-3/ Away 0-4)
First Game:	at JAX 27, SD 21 (10/05/03)
Last Game:	at SD 28, JAX 14 (9/18/16)
Current Streak:	6 Losses
Longest LAC Win Streak:	6 (9/19/10 - 9/18/16)
Last JAX Home Win:	(11/18/2007): at JAX 24, SD 17
Last JAX Home Loss:	(11/29/2015): SD 31, at JAX 25
Last JAX Road Win:	none
Last JAX Road Loss:	(9/18/16) at SD 28, JAX 14
JAX Shutouts:	none
LAC Shutouts:	none
Most JAX points:	27, (10/05/03): at JAX 27, SD 21
Most LAC points:	38, (12/05/11): at JAX 14, SD 38
Total JAX points:	158
Total LAC points:	264
Average JAX points:	17.6
Average LAC points:	29.3

Largest JAX Win:

Largest LAC Win:

Most Pts., Both Teams:

Fewest Pts., Both Teams:

7, (11/18/07): at JAX 24, SD 17
25, (9/19/10): at SD 13, JAX 38
56, (11/29/15): at JAX 31, SD 25
30, (10/20/13): at JAX 6, SD 24

JAGUARS/CHARGERS 2017 TEAM COMPARISONS

*All based on NFL Rankings

ı	All basea on the Rankings		
	Record Division Standing Turnover Margin	Jaguars 5-3 T-1st (AFCS) +7 (T3rd)	Chargers 3-5 T-3rd (AFCW) +1 (T16th)
	Offense Yds Per Game Yds Per Play Points Per Game Possession Average Rushing Yds Per Game Passing Yds Per Game Had Intercepted Sacks Allowed/Yards Fumbles/Lost Third Down Pct. Red Zone TD Pct. Give-Aways	367.4 (9th) 5.59 (12th) 25.8 (T8th) 32:09 (3rd) 166.5 (1st) 200.9 (26th) 5 11/50 9/4 41.4% (10th) 54.2% (15th) 9	332.8 (17th) 5.59 (11th) 18.8 (T22nd) 27:18 (31st) 88.9 (25th) 243.9 (12th) 6 11/77 7/2 36.1% (24th) 55.0% (14th) 9
	Defense Yds Per Game Yds Per Play Points Per Game Rushing Yds Per Game Passing Yds Per Game Interceptions Sacks/Yards Opponents Fumbles/Lost Third Down Pct. Red Zone TD Pct. Take-Aways	281.3 (3rd) 4.56 (1st) 14.6 (1st) 124.9 (27th) 156.4 (1st) 10 35/219 11/6 35.6% (T9th) 43.8% (5th)	337.0 (19th) 5.17 (16th) 19.0 (T7th) 135.1 (31st) 201.9 (8th) 5 26/167 12/4 42.2% (25th) 35.0% (2nd) 8
	Special Teams Punt-Average Yds (Gross) Punt-Average Yds (Net) Punt Returns-Avg. Per Punt Returns-Avg. Per Allowed Kickoff Returns-Avg. Per Kickoff Returns-Avg. Per Allowed Field Goals Made/Attempts	11.1 20.4	49.6 41.6 9.8 8.9 18.5 27.1 6/11
	Penalties Penalties Against/Yds Opp. Penalties Against/Yd	53/448 61/561	61/473 61/520



JAGUARS-CHARGERS CONNECTIONS

Coaching Connections

Chargers Defensive Coordinator **Gus Bradley** spent four seasons as the head coach of the Jaguars from 2013-2016... Chargers Head Coach **Anthony Lynn** spent two seasons with the Jaguars as the Running Backs Coach from 2003-2004... Chargers Tight Ends Coach **John McNulty** spent two seasons with the Jaguars as their Offensive Quality Control Coach from 1998-1999... Chargers Offensive Quality Coach **Dan Shamash** spent four seasons with the Jaguars as a Quality Control Coach from 2013-2016

Player Connections

Chargers LB **Hayes Pullard III** spent two seasons with the Jaguars (2015-2016)... Jaguars K **Josh Lambo** spent two seasons with the Chargers (2015-2016)

2017 TEAM COMPARISON

JACKSONVILLE

JAGUARS

STATISTIC	JAX	OPP
TOTAL FIRST DOWNS	166	130
Rushing	57	45
Passing	88	74
Penalty	21	11
3rd Down: Made/Att	46/111	37/104
3rd Down Pct.	41.4%	35.6%
4th Down: Made/Att	4/6	1/6
4th Down Pct.	66.7%	16.7%
POSSESSION AVG.	32:09	27:51
TOTAL NET YARDS	2,938	2,250
Avg. Per Game	367.3	281.3
Total Plays	526	493
Avg. Per Play	5.6	4.6
NET YARDS RUSHING	1,331	999
Avg. Per Game	166.4	124.9
Total Rushes	278	205
NET YARDS PASSING	1,607	1,251
Avg. Per Game	200.9	156.4
Sacked/Yards Lost	11/50	35/219
Gross Yards	1,657	1,251
Attempts/Completions	237/139	253/147
Completion Pct.	58.6%	58.1%
Had Intercepted	5	10
PUNTS/AVERAGE	37/43.5	45/44,9
NET PUNTING AVG.	39.7	41.3
PENALTIES/YARDS	53/448	61/562
FUMBLES/BALL LOST	9/4	11/6
TOUCHDOWNS	23	12
Rushing	8	6
Passing	10	4
Returns	5	2

ſIJ	1111	CF	DS
	-	E E	7

STATISTIC	LAC	OPP
TOTAL FIRST DOWNS	154	157
Rushing	33	56
Passing	101	87
Penalty	20	14
3rd Down: Made/Att	35/97	49/116
3rd Down Pct.	36.1%	25.0%
4th Down: Made/Att	3/6	2/8
4th Down Pct.	50.0%	25.0%
POSSESSION AVG.	27:18	32:42
TOTAL NET YARDS	2,662	2,696
Avg. Per Game	332.8	337.0
Total Plays	476	521
Avg. Per Play	5.6	5.2
NET YARDS RUSHING	711	1,081
Avg. Per Game	88.9	135.1
Total Rushes	179	233
NET YARDS PASSING	1,951	1,615
Avg. Per Game	243.9	201.9
Sacked/Yards Lost	11/77	26/167
Gross Yards	2,028	1,782
Attempts/Completions	286/173	262/173
Completion Pct.	60.5%	66.0%
Had Intercepted	6	5
PUNTS/AVERAGE	41/49.6	36/46.6
NET PUNTING AVG.	41.6	41.1
PENALTIES/YARDS	61/473	61/520
FUMBLES/BALL LOST	7/2	12/4
TOUCHDOWNS	19	15
Rushing	5	5
Passing	13	10
Returns	1	0

2017 OFFENSIVE LEADERS			
Category	Player	Total	
Scoring	Leonard Fournette	42	
Pass Completions	Blake Bortles	139	
Pass Attempts	Blake Bortles	234	
Completion Pct.	Blake Bortles	59.4%	
Passing Yards	Blake Bortles	1,657	
Passing TDs	Blake Bortles	10	
Passing INTs	Blake Bortles	5	
Passer Rating	Blake Bortles	86.4	
Yards Per Attempt	Blake Bortles	7.1	
Rushes	Leonard Fournette	130	
Rushing Yards	Leonard Fournette	596	
Rushing Avg.	Leonard Fournette	4.6	
Rushing TDs	Leonard Fournette	6	
Receptions	Marqise Lee	32	
Receiving Yards	Marqise Lee	438	
Reception Avg.	Marqise Lee	13.7	
Receiving TDs	Marcedes Lewis	4	

0017	OFFENOIVE (FARENC	
2017	OFFENSIVE LEADERS	
Category	Player	Total
Scoring	Melvin Gordon	48
Pass Completions	Philip Rivers	173
Pass Attempts	Philip Rivers	286
Completion Pct.	Philip Rivers	60.5%
Passing Yards	Philip Rivers	2,028
Passing TDs	Philip Rivers	13
Passing INTs	Philip Rivers	6
Passer Rating	Philip Rivers	88.4
Yards Per Attempt	Philip Rivers	7.1
Rushes	Melvin Gordon	131
Rushing Yards	Melvin Gordon	526
Rushing Avg.	Melvin Gordon	4.0
Rushing TDs	Melvin Gordon	4
Receptions	Keenan Allen	40
Receiving Yards	Keenan Allen	548
Reception Avg.	Keenan Allen	13.7
Receiving TDs	Melvin Gordon	4

IN THEIR LAST MEETING



SAN DIEGO CHARGERS 38, JACKSONVILLE JAGUARS 14 SEPT. 18, 2016 • Qualcomm Stadium • San Diego, CA



	1	2	3	4	OT	TOTAL	FG (MADE) & MISSED
JACKSONVILLE JAGUARS	0	0	0	14		14	Myers 54
SAN DIEGO CHARGERS	7	14	14	3		38	Lambo (25)

The Chargers bolted to an early and commanding lead and never looked back in posting a lopsided 38-14 win in their home opener. Scoring touchdowns on three of their first four possessions, the Chargers led 21-0 midway through the second quarter on a Melvin Gordon 3-yard run and Philip Rivers touchdown passes of six and two yards to Travis Benjamin and Antonio Gates. Tyrell Williams' 44-yard touchdown catch-and run and a Benjamin 45-yard catch made it 35-0 at the end of the third quarter, by which time the Jaguars had four punts, three turnovers and a missed 54-yard field goal try. In the fourth quarter the Jaguars put together two scoring drives, marching 75 yards in 12 plays with Marcedes Lewis catching a four-yard touchdown pass from Blake Bortles, and Bortles throwing 15 yards to Corey Grant on the team's final possession. On the day San Diego had five red zone and goal-to-go situations and came away with three touchdowns, a field goal and a lost fumble. Bortles tied his career high with 50 pass attempts, completing 31 for 329 yards with two touchdowns and two interceptions, and was the Jaguars' leading rusher with 34 yards on the ground, while Rivers threw for four touchdowns. Dante Fowler Jr. turned in the first two sacks of his career while rookie Yannick Ngakoue also got his first, but the Jaguars could not overcome 13 penalties and three turnovers.

<u>Team</u>	Q	<u>Time</u>	Scoring Play	<u>Drive</u>
S.D.	1	10:14	M. Gordon 3 yd. run (Lambo kick)	8-75, 4:46
S.D.	2	14:54	T. Benjamin 6 yd. pass from P. Rivers (Lambo kick)	7-34, 3:34
S.D.	2	9:54	A. Gates 2 yd. pass from P. Rivers (Lambo kick)	5-56, 2:11
S.D.	3	10:54	Ty. Williams 44 yd. pass from P. Rivers (Lambo kick)	3-55, 1:33
S.D.	3	2:48	T. Benjamin 45 yd. pass from P. Rivers (Lambo kick)	7-93, 4:18
Jax	4	12:54	M. Lewis 4 yd. pass from B. Bortles (Myers kick)	12-75, 4:54
S.D.	4	7:00	J. Lambo 25 yd. Field Goal	11-36, 5:54
Jax	4	1:04	C. Grant 15 yd. pass from B. Bortles (Myers kick)	9-60, 2:30

TEAM STATS			
	<u>JAX</u>	<u>LAC</u>	
First Downs (Run-Pass-Pen)	20 (6-13-1)	25(10-10-5)	
Total Yards-Plays-Avg.	388-63-6.2	357-63-5.7	
Rushing Yards-Attempts-Avg.	69-11-6.3	150-35-4.3	
Net Yards Passing (Sacked-Yds	3) 319 (2-10)	207 (3-13)	
Att-Comp-Int	50-31-2	25-17-0	
Third Down Conversions (%)	2-11 (18%)	7-13 (54%)	
Fourth Down Conversions (%)	1-2 (50%)	0-0 (0%)	
Punts-Avg.	4-44.8	4-43.3	
Fumbles-Lost	1-1	1-1	
Penalties-Yards	14-93	3-23	
Time of Possession	25:08	34:52	

INDIVIDUAL STATS					
JAGUARS					CHARGERS
B. Bortles T. Yeldon D. Robinson Total PASSING ATT CM	ATT YDS 3 34 7 28 1 7 11 69 APP YDS SK/Y 31 329 2/		LG 24 15 7 24 G IN 5 2	TD 0 0 0 0 0 RT 77.8	RUSHING ATT YDS AVG LG TD M. Gordon 24 102 4.3 21 1 D. Woodhead 3 27 9.0 23 0 K. Farrow 4 13 3.3 4 0 P. Rivers 1 10 10.0 10 0 K. CLemens 2 -1 -0.5 0 0 T. Benjamin 1 -1 -1.0 -1 0 Total 35 150 4.3 23 1
RECEIVING T. Yeldon M. Lee	REC YDS 8 10 5 75	<u>AVG</u> 1.3 15.0	5 2 7 <u>LG</u> 8 22	<u>TD</u> 0 0	PASSING ATT CMP YDS SK/YD TD LG IN RT P. Rivers 24 17 220 3/13 4 45 0138.9 K. Clemens 1 0 0 0/0 0 0 39.6 Total 25 17 220 3/13 4 45 0135.0
A. Hurns J. Thomas A. Robinson M. Lewis C. Grant A. Benn R. Greene D. Robinson Total	5 64 4 71 3 54 2 17 1 15 1 9 1 7 1 7 31 329	12.8 17.8 18.0 8.5 15.0 9.0 7.0 7.0	24 24 35 35 15 9 7 7 35	0 0 0 1 1 0 0 0 2	RECEIVING REC YDS AVG LG TD T. Benjamin 6 115 19.2 45 2 Ty. Williams 3 61 20.3 44 1 M. Gordon 3 18 6.0 11 0 A. Gates 3 15 5.0 7 1 D. Inman 1 7 7.0 7 0 D. Woodhead 1 4 4.0 4 0 Total 17 220 12.9 45 4
INTERCEPTION: 0 INTERCEPTION: 1 (C. Hayward)					
SACKS: 2.0 D. Fowler (-12 yds), 1.0 Y. Ngakoue (-1 yds) TACKLES (TOP 3): P. Posluszny 11 (6 solo) T. Smith 9 (7 solo), J. Cyprien 7 (5 solo) SACKS: 2.0 M. Ingram (-10 yds) TACKLES (TOP 3): D. Lowery 8 (7 solo), B. Flowers 7 (5 solo), J. Addae 6 (6 solo)					

SERIES HISTORY



JAGUARS ALL-TIME 300+ PASSING GAMES VS. LOS ANGELES CHARGERS



The Jaguars have posted five 300-yard passing games vs. the Chargers in franchise history. The Jaguars have a 1-4 record in such games.

PLAYER		DATE	
Blake Bortles	329 yards	Sept. 18, 2016 at San Diego	L, 14-38
Blake Bortles	329 yards	Nov. 29, 2015 vs. San Diego	L, 25-31
Chad Henne			
Byron Leftwich	357 vards	Oct. 10, 2004 at San Diego	L, 21-34
Byron Leftwich	336 vards	Oct. 5, 2003 vs. San Diego	W, 27-21



JAGUARS ALL-TIME 100+ RUSHING GAMES VS. LOS ANGELES CHARGERS



The Jaguars have had zero 100-yard rushing performances vs. the Chargers in franchise history.



JAGUARS ALL-TIME 100+ RECEIVING GAMES VS. LOS ANGELES CHARGERS

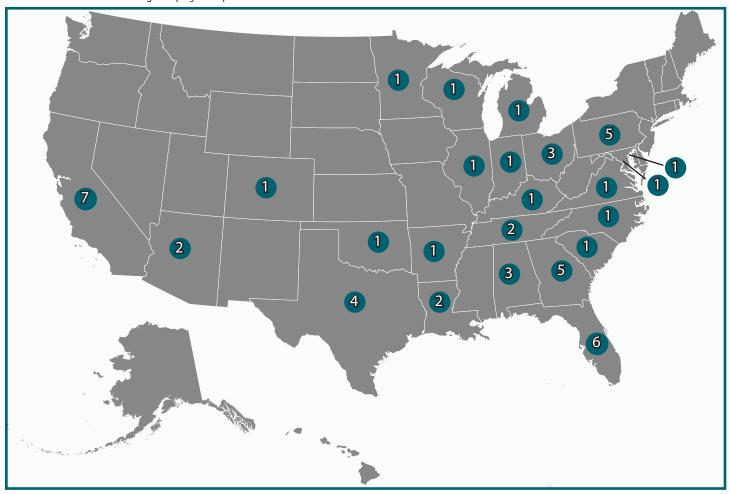




QB Blake Bortles was 31 for 51 passes for 329 yards in the two teams' last matchup, on Sept. 18, 2016.

HOMETOWN HEROES

The Jaguars players represent 24 states and two countries. Below is a breakdown. *Not seen is Canada.



ALABAMA (3)

Marcell Dareus Corey Grant T.J. Yeldon

ARKANSAS (1)

Jermey Parnell

ARIZONA (2)

Myles Jack William Poehls

CALIFORNIA (7)

Blair Brown
Malik Jackson
Marqise Lee
Marcedes Lewis
Jaydon Mickens
Matt Overton
Peyton Thompson

COLORADO (1)

Calais Campbell

DISTRICT OF COLUMBIA (1)

Arrelious Benn

FLORIDA (6)

Tommy Bohanon Blake Bortles Dante Fowler Jr. Allen Hurns Brandon Linder Lerentee McCray

GEORGIA (5)

A.J. Bouye Abry Jones Jalen Myrick Donald Payne Telvin Smith

ILLINOIS (1)

James O'Shaughnessy

INDIANA (1)

Sheldon Day

KENTUCKY (1)

Keelan Cole

LOUISIANA (2)

Leonard Fournette Cam Robinson

MARYLAND (1)

Yannick Ngakoue

MICHIGAN (1)

Josh Lambo

MINNESOTA (1)

Chris Reed

NORTH CAROLINA (1)

Tyler Shatley

OHIO (3)

Patrick Omameh Dawuane Smoot Jarrod Wilson

OKLAHOMA (1)

Aaron Colvin

PENNSLYVANIA (5)

Barry Church Chad Henne Ben Koyack Paul Posluszny Jaelen Strong

SOUTH CAROLINA (1)

A.J. Cann

TENNESSEE (2)

Jalen Ramsey Josh Walker

TEXAS (3)

Chris Ivory Tashaun Gipson Tyler Patmon

VIRGINIA (1)

Josh Wells

WISCONSIN (1)

Brad Nortman

CANADA (1)

Eli Ankou

HEAD COACH DOUG MARRONE



Doug Marrone was named the sixth head coach of the Jaguars on Jan. 9, 2017 after previously serving as the team's interim head coach for the final two games of the 2016 season. Marrone was originally hired as the team's assistant head coach-offense/offensive line coach on January 20, 2015, following a two-year stint as the head coach for the Buffalo Bills (2013-14).

In 2016, Marrone's offensive line allowed 34 sacks, 17 fewer than the previous season (51 sacks allowed) and 37 fewer than in 2014 (71 sacks allowed). The Jaguars' 34 sacks allowed were the fewest sacks allowed by the team since it yielded 31 sacks in 2007.

In his first season with the Jaguars in 2015, Marrone helped the offensive line provide protection for QB Blake Bortles, who set single-season franchise records with 355 completions, 606 pass attempts, 4,428 yards and 35 touchdowns. In addition, Marrone's squad blocked for rookie RB T.J. Yeldon, who accounted for 740 rushing yards and 279 receiving yards in 2015, becoming the first Jaguars rookie to surpass 1,000 scrimmage yards since Maurice Jones-Drew (1,377) in 2006. Yeldon also placed third among AFC RBs in 2016 with 84.9 scrimmage yards per game, trailing only LeSean McCoy and Chris Ivory.

Prior to joining the Jaguars, Marrone compiled a 15-17 mark at the Bills helm including a 9-7 mark in 2014, the team's most wins since 2004. He be-came only the third coach in Bills history to win 15 games in his first two seasons (Marv Levy, 19; Wade Phillips, 21). The Bills had six Pro Bowl selections during Marrone's two seasons.

The Bills had three different players with 60 receptions in 2014 for the first time in team history (Fred Jackson, 65; Sammy Watkins, 62; Robert Woods, 61) and the club produced six individual 100-yard receiving games. Watkins set team rookie records for receptions and receiving yards (982). The Bills ranked sixth in the NFL in 2014 with a plus-seven turnover differential.

In 2013, Marrone's offensive unit led the AFC and finished second in the NFL in rushing (144.2 avg.) while also leading the league with 95.5 pct. red zone efficiency mark. Rookie quarterback E.J. Manuel started 10 games and set team rookie records for passing touchdowns (11) and completions (180).

Prior to joining the Bills, Marrone spent four seasons (2009-12) as the head coach of his alma mater, Syracuse, where he led the program to a 21-17 record in the last three seasons. He guided the Orange to an 8-5 mark in 2010 and 2012 and both seasons culminated with a New Era Pinstripe Bowl championship. The Orange set several school records in 2012, including total yards (5,681), passing yards (3,619) and first downs (300). Marrone earned the American Football Coaches Association (AFCA) Region 1 Coach of the Year honors in 2011 and was a finalist for the Liberty Mutual Coach of the Year Award.

Marrone spent seven seasons in the NFL (2002-08) before becoming a collegiate head coach. From 2006-08, Marrone served as the offensive coordinator for the New Orleans Saints. He directed an offense that led the NFL in total offense (391.5 avg. in 2006; 410.7 avg. in 2008) and passing yards per game (281.4 avg. in 2006; 311.1 in 2008) in two different seasons (2006-08). The Saints' offensive line held their opponents to the fewest sacks al-lowed in the NFL in 2006 (16) and tied for the fewest sacks in the NFL from 2006-08 with 52 despite leading the NFL with 1,868 passing attempts dur-ing that span. Quarterback Drew Brees captured the NFL passing title in 2006 (4,418 yards) and 2008 (5,069) and became just the second passer in NFL history to eclipse 5,000 passing yards (Dan Marino, 1984).

JAX COACHING HISTORY			
Name (Years) Doug Marrone* (2016-17)	<u>W-L</u> 6-4	<u>W%</u> 600	
Gus Bradley (2013-16)	14-47	230	
Mike Mularkey (2012)			
Mel Tucker^ (2011)	2-3	400	
Jack Del Rio (2003-11)	68-71	489	
Tom Coughlin (1995-2002)			
, , ,			

* Marrone was interim head coach for last two games (1-1) in 2016

^ Tucker was interim head coach for last five games (2-3) in 2011

Prior to his arrival in New Orleans, the franchise had never had a 4,000-yard passer or registered more than 5,700 yards of offense. Brees eclipsed 4,000 passing yards and the offense posted more than 5,700 yards in each of Marrone's three seasons with the Saints. The Saints established a team record with an NFL-best 6,264 yards of offense in 2006, 5,780 in 2007 (4th in the NFL) and led the NFL again in 2008 with 6,571 yards.

In Marrone's first season as an NFL offensive coordinator in 2006, left tackle Jammal Brown was voted to the All-Pro team and to the Pro Bowl in his first year at the position, while guard Jahri Evans was a unanimous All-Rookie selection. The Saints ranked fourth in in the NFL in 2007 for total offense and set an NFL record for completions (440) and had franchise bests for passing first downs (222), attempts (652), touchdown passes (28) and completion percentage (67.5). In 2008, the Saints led the NFL in total offense while setting team records for points (463), total yards (6,571), net passing yards (4,977), touchdowns (57) and first downs (354).

Marrone was the offensive line coach of the New York Jets from 2002-05 and the team made two postseason appearances (2002, 2004) with him on the staff. In 2004, the Jets produced the NFL's third-best rushing offense (149.3 avg.) and Curtis Martin led the NFL with 1,697 rushing yards.

Before arriving in New York, Marrone served as tight ends/tackles coach at the University of Tennessee in 2001. He spent the 2000 season at the Uni-versity of Georgia as offensive line coach after spending the previous five seasons (1995-99) at Georgia Tech where he was part of three consecutive bowl appearances. He was director of football operations for the Yellow Jackets in 1995 before coaching the tight ends in 1996 and offensive line from 1997-99.

Marrone began his coaching career in 1992 at Cortland (N.Y.) State as the school's tight ends coach before having stints as the offensive line coach at U.S. Coast Guard Academy (1993) and Northeastern University in 1994. A native of Bronx, New York, Marrone was a sixth-round draft pick of the Los Angeles Raiders in 1986 and played two years in the NFL. He played with the Maimi Dolphins in 1987 and with the Saints in 1989. He also had playing stints with Pittsburgh, Dallas and Minnesota before closing his career with the NFL Europe's London Monarchs from 1991-92. Marrone was a three-year letterman at Syracuse. He returned to Syracuse and graduated in 1991 with a degree in liberal arts.

Doug and his wife, Helen, have two daughters, Madeline and Annie, and a son, Mack.

1	MARRONE'S TIMELINE	
<u>Team</u>	<u>Position</u>	<u>Years</u>
Jacksonville Jaguars	Head Coach	2017
Jacksonville Jaguars	Asst. HC-Off./Off. Line Coach	2015-16*
Buffalo Bills	Head Coach	2013-14
Syracuse	Head Coach	2009-12
New Orleans Saints	Offensive Coordinator	2006-08
New York Jets	Offensive Line Coach	2002-05
Tennessee	Tight Ends/Tackles Coach	2001
Georgia	Offensive Line Coach	2000
Georgia Tech	Offensive Line Coach	1997-99
Georgia Tech	Tight Ends Coach	1996
Georgia Tech	Director of Football Operations	1995
Northeastern	Offensive Line Coach	1994
U.S. Naval Academy	Offensive Line Coach	1993
SUNY Cortland	Tight Ends Coach	1992

* Marrone was interim head coach for last two games in 2016



SCORING MARGIN MADE

Through Week 9, the Jaguars have a scoring margin of +89, the third-highest in the NFL and the highest in the AFC by +44. Since Head Coach **Doug Marrone** took over in Week 16 of the 2016 season, the Jaguars are +106 in point differental, second-best in the NFL over that span, trailing only Philadelphia (+123).

HIGHEST SCORING MARGIN, NFL, 2017

Rk.	<u>Team</u>	Points Margin
1.	Philadelphia	+104
2.	Los Angeles Rams	+108
3.	Jacksonville	+89
4.	New Orleans	+66
5.	Dallas	+48



THE RUNNING COMMITTEE

Through Week 9, the Jaguars are averaging 166.5 rushing yards per game, which leads the NFL. Jacksonville has not been ranked in the top five in rushing yards per game since 2010 (third) and have never finished a season ranked first in the category.

RUSHING YARDS PER GAME, 2017, NFL

Rk.	<u>Team</u>	Rush Yds/Gm
1.	Jacksonville	166.5
2.	Dallas	148.1
3.	Philadelphia	136.8
4.	Houston	132.8
5.	Los Angeles Rams	131.9



OPENING DRIVE SUCCESS

In 2017, the Jaguars have scored on their opening possession in six of the first eight games, a franchise record through eight games. Their six opening drive scores are already their most in a season since 2010 (six) and are just two shy of the franchise record of eight in 2009, 2007 and 1997.

OPENING OFFENSIVE POSSESSION SCORES (TD or FG) IN FRANCHISE HISTORY

<u>Year</u>	Through 8 Games 6 0 2 2 0 2 2 2 4 2 2 3 2 1 1 1 2 1 4 4 4 5 4 8Bold - Franchise Reco	Season Total
2017	6	63434526 8 5 8 6
2016	0	3
2015	2	4
2014 2013	2	
2013	2	4 5
2011	2	2
2010	2	6
2009	4	Š
2008	2	5
2007	2	8
2006	3	
2005	2	6
2004	1	3
2003	1	1
2002	2	3
2001 2000	1 /	4
1999	4 /	5
1998	Ž	5
1997	5	Ř
1996	4	6 3 1 3 4 5 5 5 8 7
1995	4	7
	Bold - Franchise Reco	ord



THIRD DOWN SUCCESS

In Week 9 against the Bengals, the Jaguars finished the game with 12 third down conversions, tied for the most in franchise history. Jackson-ville finished the first half converting 9 of 11 third downs, the most third down conversions in a half since 2000. The team finished 67 percent on third down and registered its highest single game third down percentage since Week 13 of the 2015 season against Tennessee.

MOST THIRD DOWN CONVERSIONS IN A GAME IN FRANCHISE HISTORY

<u>Date</u>	Opponent	3rd Downs
Nov. 5, 2017	Cincinnati	12 of 18
Nov. 14, 2004	Detroit	12 of 22
Oct. 22, 1995	Cleveland	12 of 17



OFFENSIVE OUTPUT

In Week 7 against the Colts, the Jaguars finished with 518 total net yards, including 188 total rushing yards and 330 total net passing yards. The Jaguars' 518 total net yards were the most in a game since posting 519 total net yards on Sept. 20, 1998 vs. Baltimore.

MOST TOTAL NET YARDS IN A GAME IN FRANCHISE HISTORY

Rk.	<u>Date</u>	Opponent	Total Yards
1.	Oct. 20, 1996	St. Louis	538
2.	Sept. 20, 1998	Baltimore	519
3.	Oct. 22, 2017	Indianapolis	518
4.	Nov. 21, 1999	New Orleans	494
5.	Oct. 18, 2009	St. Louis	492



O-LINE RISES TO THE CHALLENGE

In 2017, the Jaguars offense held Houston in Week 1, Baltimore in Week 3 and Cincinnati in Week 9 to zero sacks of QB **Blake Bortles**. In the past 10 seasons, the Jaguars have held teams to zero sacks on nine occasions. This marks the first time the Jaguars have held their opponents to zero sacks in multiple games in a single season since 2007 (Weeks 11, 14, 15).

O-LINE ALLOWS ZERO SACKS IN A GAME, 2008-PRESENT, JAGUARS HISTORY

<u>Season</u>	<u>Week</u>	<u>Opponent</u>
2017	9	Cincinnati
2017	3	Baltimore
2017	1	Houston
2016	11	Detroit
2015	2	Miami
2013	8	San Francisco
2010	4	Indianapolis
2009	3	Houston
2008	3	Indianapolis



DRIVE STREAK

In Week 7 against the Colts, the Jaguars scored on their first four possessions (two TDs, two FGs) for the first time since Week 15 of the 2001 season (FG, TD, FG, FG) against Minnesota (W, 33-3). Jacksonville's four straight scoring drives to start a game was the third-longest streak in franchise history.

LONGEST STREAKS OF SCORING DRIVES TO START A REGULAR SEASON GAME IN FRANCHISE HISTORY

Streak	<u>Date</u>	Opponent	<u>Scores</u>
7	Dec. 12, 2000	vs. ARI	FG, TD, TD, TD, FG, FG, TD
5	Oct. 31, 1999	at CIN	TD, TD, FG, TD, FG
4	Oct. 22, 2017	at IND	TD, TD, FG, FG
4	Dec. 23, 2001	at MIN	FG, TD, FG, FG



FOURNETTE FINDS

Below is a breakdown of RB Leonard Fournette's first six career games:

FOURNETTE'S GAME-BY-GAME STATISTICS

	F	USHING			RE	CEIV	ING	
WEEK	NO YDS	AVG LG	TD	NO	YDS	AVG	LG	TD
1 at HOU	26 100	3.8 17	1	3	24	8.0	12	0
2 vs. TEN	14 40	2.9 7	1	2	21	10.5	11	0
3 vs. BAL	17 59	3.5 15	1	3	21	7.0	10	0
4 at NYJ	24 86	3.6 11	0	4	59	14.8	28	1
5 at PIT	28 181	6.5 90t	. 2	1	3	3.0	3	0
6 vs. LAR	21 130	6.2 75t	: 1	2	8	4.0	6	0
7 at IND		I	nactive	(ankl	e inju	ıry)		
9 vs. CIN		I	nactive					
Total	130 596	4.9 90	t 6	15	136	9.1	28	1



CARRIES ON CARRIES

RB **Leonard Fournette** totaled 28 rushes against Pittsburgh in Week 5, the second-most by a rookie in franchise history. Fournette's 130 carries on the season are currently the fifth-most by a rookie in Jaguars history.

MOST RUSHING ATTEMPTS IN A GAME AS A ROOKIE, FRANCHISE HISTORY

<u>Player</u>	<u>Date</u>	Attempts
Fred Taylor	Dec. 6, 1998 vs. Det.	32
Leonard Fournette	Oct. 8, 2017 at Pit.	28
Fred Taylor	Nov. 8, 1998 vs. Cin.	27
Leonard Fournette	Sept. 10, 2017 at Hou.	26

MOST RUSHING ATTEMPTS IN A SEASON AS A ROOKIE, FRANCHISE HISTORY

<u>Player</u>	<u>Year</u>	Attempts
Fred Taylor	1998	264
T.J. Yeldon	2015	182
Maurice Jones-Drew	2006	166
James Stewart	1995	137
Leonard Fournette	2017	130
Elvis Joseph	2001	68



FOURNETTE IN FRANCHISE HISTORY

In Week 6 against the Rams, RB **Leonard Fournette** recorded 21 carries for 130 rushing yards, the fifth-most rushing yards by a rookie in franchise history. The week before against the Steelers, Fournette posted 181 rushing yards, the second-most in a game by a Jaguars rookie and tied for the fifth-most in franchise history.

MOST RUSHING YARDS IN A GAME AS A ROOKIE, FRANCHISE HISTORY

<u>Player</u>	<u>Date</u>	Rush Yds
Fred Taylor	Dec. 6, 1998 vs. Det.	183
Leonard Fournette	Oct. 8, 2017 at Pit.	181
Maurice Jones-Drew	Dec. 10, 2006 vs. Ind.	166
Maurice Jones-Drew	Dec. 24, 2006 vs. N.E.	131
Leonard Fournette	Oct. 15. 2017 vs. LAR	130

MOST RUSHING YARDS IN A GAME, FRANCHISE HISTORY

<u>Player</u>	<u>Date</u>	Rush Yds
Fred Taylor	Nov. 19, 2000 at Pit.	234
Fred Taylor	Dec. 21, 2003 vs. N.O.	194
Maurice Jones-Drew	Dec. 5, 2010 at Ten.	186
Fred Taylor	Dec. 6, 1998 vs. Det.	183
Fred Taylor	Dec. 3, 2000 vs. Cle.	181
Leonard Fournette	Oct. 9. 2017 at Pit.	181



RUN, ROOKIE, RUN

This season, rookie RB **Leonard Fournette** has rushed 130 times for 596 yards, including six rushing TDs, in his first six games. This marks the most rushing yards by a Jaguars rookie through six career games.

MOST RUSHING YARDS THROUGH SIX CAREER GAMES IN JAGUARS HISTORY

Rk.	<u>Player (Year)</u>	<u>Yards</u>
1.	Leonard Fournette (2017)	596
2.	Fred Taylor (1998)	406
3.	T.J. Yeldon (2015)	406
4.	James Stewart (1995)	281
5.	Blake Bortles (2014)	191



TOUCHDOWN TOES

In Week 6, RB **Leonard Fournette** registered 21 carries for 130 yards, including a 75-yard rushing TD, and two receptions for eight yards. Fournette now has a TD in every NFL game (six rushing, one receiving), joining New England's **Robert Edwards** (1998) as the only rookies in NFL history to score a TD in each of their team's first six games of the season as well as the first player in franchise history. Fournette is the only non-QB in the NFL responsible for at least one TD in each of the first six games of this season.

CE SA

ROOKIE 100

In Week 6, RB **Leonard Fournette** recorded 21 carries for 130 rushing yards, including a 75-yard TD, against the Los Angeles Rams. His Week 6 performance marked Fournette's third 100-yard rushing game with a rushing TD, the most in 2017 and just one of six players to do so in six career games in NFL history.

MOST GAMES WITH AT LEAST 100 RUSHING YARDS AND ONE RUSHING TO IN FIRST SIX CAREER GAMES

<u>Team</u>	Player (Year)	Games
JAX	Leonard Fournette (2017)	3
S.D.	LaDainian Tomlinson`(2001)	3
STL	Eric Dickerson (1983)	3
T.B.	Warrick Dunn (1997)	3
S.D.	Don Woods (1974)	3
S.F.	Billy Kilmer (1961)	3

Fournette needs four more 100-yard games to break **Fred Taylor**'s rookie record of six 100-yard games set in 1998.

MOST 100-YARD RUSHING GAMES AS A ROOKIE, FRANCHISE HISTORY

Rk.	Player (Year)	Games
1.	Fred Taylor (1998)	6
2.	Leonard Fournette (2017)	3
	Maurice Jones-Drew (2006)	3
3.	T.J. Yeldon (2015)	2



FOURNETTE BECOMES FIFTH

Rookie RB **Leonard Fournette** has totaled 130 rushes for 596 yards, including six TDs, in his first six NFL games, becoming the fifth player in NFL history to rush for at least 550 yards and six rushing TDs through six career games.

AT LEAST 550 RUSHING YARDS AND SIX TDs THROUGH SIX CAREER GAMES, NFL

<u>Year</u>	Player (Team)	Rush Yds	Rush TD
2017	Leonard Fournette (JAX)	596	6
2004	Julius Jones (DAL)	613	6
1994	Marshall Faulk (CLE)	552	6
1983	Eric Dickerson (STL)	787	10
1980	Billy Sims (DET)	651	7



FLEET OF FOOT

In Week 6, RB **Leonard Fournette** posted a 75-yard TD run, his second-longest run from scrimmage this season and the eighth-longest in Jaguars regular season history. With rushing TDs of 90 and 75 yards in 2017, Fournette joins **Maurice Jones-Drew** (2009) as the only two players in Jaguars history to register two rushing TDs of 75-plus yards in a season in franchise history.

LONGEST RUNS IN FRANCHISE HISTORY

<u>Player</u>	<u>Date</u>	<u>Yards</u>
Leonard Fournette	Oct. 9, 2017 at Pit.	90
Maurice Jones-Drew	Nov. 1, 2009 at Ten.	80
Fred Taylor	Dec. 9, 2007 vs. Car.	80
Maurice Jones-Drew	Nov. 1, 2009 at Ten.	79
Fred Taylor	Oct. 12, 1998 vs. Mia.	77
Fred Taylor	Oct. 14, 2007 vs. Hou.	76
Fred Taylor	Dec. 10, 2006 vs. Ind.	76
Leonard Fournette	Oct. 15, 2017 vs. LAR	75

Fournette's 90-yard rushing TD in Week 5 was just the fifth time since 1950 that a player has scored a rushing TD of at least 90 yards in the fourth quarter (first since G.B.'s **Ahman Green** on Dec. 28, 2003).

FOURTH QUARTER RUSHING TDs OF 90-PLUS YARDS SINCE 1950

Player (Team)	<u>Date</u>	<u>Yards</u>
Leonard Fournette (JAX)	Oct. 9, 2017 at Pit.	90
Ahman Green (G.B.)	Dec. 28, 2003 vs. Den.	98
Tony Dorsett (DAL)	Jan. 3, 1983 at Min.	99
Bob Hoernschemever (DET)Nov. 23, 1950 vs. NYY	96
Jim Spavital (BAL)	Nov. 5, 1950 vs. G.B.	96



GOT IT DONE IN WEEK 1

Rookie RB **Leonard Fournette** rushed for 100 yards in Week 1 against the Texans, becoming the first Jaguars rookie and just the second Jaguar to rush for at least 100 yards in a season opener.

MOST RUSHING YARDS IN WEEK 1 IN JAGUARS HISTORY

Rk.	Player (Year)		<u>Yards</u>
1.	James Stewart (1998	3)	115
2.	Leonard Fournette	(2017)	100
3.	Maurice Jones-Drew	(2010)	98
4.	Maurice Jones-Drew	(2011)	97
	Maurice Jones-Drew	(2009)	97



FOURNETTE'S FIRST

Rookie RB **Leonard Fournette** rushed for 100 yards in his first NFL game at Houston in Week 1 to become the first player in Jaguars history to rush for at least 100 yards in his NFL debut. Fournette also became the eighth player in NFL history to register at least 100 rushing yards, one rushing TD and three receptions in their NFL debut according to Pro Football Reference.

AT LEAST 100 RUSHING YARDS, ONE RUSHING TD AND THREE RECEPTIONS IN NFL DEBUT

Year	<u>Player</u>	Rush Yds	Rush TD	Rec.
2017	Leonard Fournette	100	1	3
2017	Kareem Hunt	148	1	5
2012	Mikel Leshoure	100	1	4
2008	Matt Forte	123	1	3
1999	Edgerrin James	112	1	4
1982	Marcus Allen	116	1	4
1981	Randy McMillan	146	2	3
1979	William Andrews	167	1	3



RISING ROOKIE RECORDS

RB **Leonard Fournette** tallied his first multi-TD game in Week 5 against the Steelers with rushing TDs of 2 and 90 yards, marking the eighth time a rookie had two rushing TDs in a game in franchise history. Fournette has totaled six rushing TDs so far this season, the third-most by a rookie in franchise history.

MOST RUSHING TDs IN A SEASON AS A ROOKIE, FRANCHISE HISTORY

<u>Player</u>	<u>Year</u>	TDs
Fred Taylor	1998	14
Maurice Jones-Drew	2006	12
Leonard Fournette	2017	6
Grea Jones	2004	3

MOST RUSHING TDs IN A GAME AS A ROOKIE, FRANCHISE HISTORY

<u>Date</u>	TDs
Nov. 15, 1998 vs. T.B.	3
Oct. 9, 2017 at Pit.	2
Dec. 23, 2006 vs. N.E.	2
Dec. 10, 2006 vs. Ind.	2
Oct. 8, 2006 vs. NYJ	2
Oct. 13, 2002 at Ten.	2
Oct. 12, 1998 vs. Mia.	2
Dec. 6, 1998 vs. Det.	2
	Nov. 15, 1998 vs. T.B. Oct. 9, 2017 at Pit. Dec. 23, 2006 vs. N.E. Dec. 10, 2006 vs. Ind. Oct. 8, 2006 vs. NYJ Oct. 13, 2002 at Ten. Oct. 12, 1998 vs. Mia.



HE'S GOING, GOING, GONE!

On the Jaguars' first play from scrimmage in Week 6 against the Rams, RB **Leonard Fournette** took the opening carry 75 yards for a TD. After rushing for a 90-yard TD on his final carry in Week 5 at Pittsburgh, and scoring on a 75-yard TD on his first carry in Week 6 vs. the Los Angeles Rams, Fournette became the first player in NFL history to score rushing TDs of 75-plus yards on consecutive carries in a single season, according to ESPN Stats and Information.



RUNNING PACK

RB **Leonard Fournette** posted 21 carries for 130 yards and two receptions for eight yards and one rushing TD in Week 6 against the Rams. Fournette is one of two NFL players with at least 700 total scrimmage yards and seven TDs in 2017.

700-PLUS SCRIMMAGE YARDS AND AT LEAST SEVEN TDs, NFL, 2017 SEASON

<u>Player (Team)</u>	<u>Rush</u>	Rec.	Scrim. Yds	<u>TD</u>
Todd Gurley (LAR)	627	293	920	8
Melvin Gordon (LAC)	526	235	761	8
Leonard Fournette (JAX)	596	136	732	7



POINTS BY ROOKIES

Through six games this season, RB **Leonard Fournette** has totaled seven scrimmage TDs, accounting for 42 points. Fournette's 42 points are the fifth-most by a rookie in Jaguars history.

MOST POINTS SCORED BY A ROOKIE IN FRANCHISE HISTORY

Rk.	<u>Player</u>	<u>Year</u>	Points
1.	Fred Taylor	1998	102
2.	Maurice Jones-Drew	2006	96
3.	Josh Scobee	2004	93
4.	Seth Marler	2003	90
5.	Leonard Fournette	2017	42
6.	Allen Hurns	2014	36



BLAKE THE BUILDER

In 2017, QB **Blake Bortles** has thrown for 1,657 passing yards and 10 TDs on 139 of 234 passes.

BLAKE BORTLES CAREER STATISTICS									
	G/GS	ATT	CMP	YDS	SK/YD	TD	LG	IN	RT
2014	14/13	475	280	2,908	55/345	11	63t	17	69.5
2015	16/16	606	355	4,428	51/320	35	90t	18	88.2
2016	16/16	625	368	3,905	34/197	23	51t	16	78.8
2017	8/8	234	139	1,657	11/50	10	52	5	86.4
Career	54/53	1,940	1,142	12,898	151/912	79	90t	56	80.4
Single-Season Franchise Record									



BORTLES' BALL PROTECTION

QB **Blake Bortles** didn't turn the ball over and wasn't sacked against Cincinnati on Sunday, the fourth time he has achieved the feat in his career. The first was the Jaguars' victory over Miami in Week 2 in 2015, and he has accomplished it two other times this season against Houston in Week 1 and Baltimore in Week 3.



THE RUNNING QB

Since 2014, QB **Blake Bortles** has a 6.48-yard rushing avg., the highest among all QBs in the NFL with a minimum of 150 rushing attempts. In 2017, Bortles has totaled 157 rushing yards on 26 carries (6.04 rushing avg.). In Week 7, Bortles had five carries for 20 yards.

MOST YARDS PER CARRY BY A QUARTERBACK, NFL, 2014-PRESENT (min. 150 attempts)

Rk.	<u>Player</u>	Att.	Rush Avg.
1.	Blake Bortles	192	6.48
2.	Aaron Rodgers	186	5.73
3.	Russell Wilson	339	5.70
4.	Tyrod Taylor	244	5.39



MAGIC IN THE AIR

QB **Blake Bortles** became the fastest player in team history to surpass 10,000 career passing yards (41 games). Below is a breakdown of the most passing yards through 54 career games by a Jaguars QB.

PASSING YARDS THROUGH 54 CAREER GAMES BY A JAGUARS OB

Rk.	<u>Player</u>	<u>Years</u>	<u>Yards</u>
1.	Blake Bortles	2014-17	12,898
2.	Mark Brunell	1995-98	12,173
3.	Byron Leftwich	2003-06	9,042



BORTLES' SEASON BEST SO FAR

In Week 7, QB **Blake Bortles** completed 18 of 26 passes for 330 yards, one TD and zero INTs for a 124.7 passer rating. Bortles' 330 passing yards were the sixth-most in his 53-game career. Bortles finished the game averaging 12.7 yards per pass attempt, the highest mark of his career and the highest mark in franchise history among players with at least three pass attempts.

MOST PASSING YARDS BY BORTLES IN HIS 54-GAME CAREER

<u>Date</u>	Opponent	Comp.	Att.	Pass Yds.
11/8/15	New York Jets	24	40	381
12/27/15	New Orleans	27	35	368
10/27/16	Tennessee	33	54	337
10/12/14	Tennessee	32	46	336
10/18/15	Houston	30	53	331
10/22/17	Indianapolis	18	26	330



PASSER RATING BESTS

In Week 7, QB **Blake Bortles** completed 14 of 20 passes for 282 yards and one TD in the first half for a 129.2 passer rating. His 129.2 first half passer rating marks the sixth-best passer rating in a half in his NFL career and the second time he has surpassed a passer rating of 129.0 in the first half.

BORTLES' HIGHEST PASSER RATINGS IN A HALF IN HIS CAREER

Date	Opponent	Half	Passer Rating
12/27/15	New Orleans	2	158.3
12/13/15	Indianapolis	2	146.2
9/20/15	Miami	1	145.7
12/6/15	Tennessee	2	141.3
10/11/15	Tampa Bay	2	131.7
10/22/17	Indianapolis	1	129.2
9/27/15	New England	2	128.1

Against the Colts in Week 7, Bortles completed 18 of 26 passes (70.0 comp. pct.) for 330 yards and one TD for a 124.7 passer rating. His 124.7 passer rating marks the fourth-highest passer rating of his 53-game career. His 124.7 passer rating marks his second game above 120.0 this season (128.2 vs. BAL, Sept. 24, 2017).

BORTLES' HIGHEST PASSER RATINGS IN HIS CAREER

Date	Opponent	Passer Rating
12/06/15	Tennessee	134.5
9/24/17	Baltimore	128.2
10/11/15	Tampa Bay	125.4
10/22/17	Indianapolis	124.7
12/27/15	New Orleans	124.5
12/13/15	Indianapolis	114.6



BORTLES MOVES INTO THIRD

QB **Blake Bortles** ranks third in Jaguars history in career pass attempts (1,940), career pass completions (1,142) and career passing yards (12,898). In 2016, Bortles broke his single-season franchise records, previously set in 2015, for pass completions (368) and pass attempts (625).

CAREER PASS ATTEMPTS, FRANCHISE HISTORY

<u>Rk</u>	<u>Player</u>	Att.
1.	Mark Brunell	3,616
2.	David Garrard	2,281
3.	Blake Bortles	1,940
/1	Ryron Leftwich	1 3///

CAREER PASS COMPLETIONS, FRANCHISE HISTORY

<u>Rk</u>	<u>Player</u>	Comp.
1.	Mark Brunell	2,184
2.	David Garrard	1,406
3.	Blake Bortles	1,142
4.	Byron Leftwich	789

CAREER PASSING YARDS, FRANCHISE HISTORY

<u>Rk</u>	<u>Player</u>	<u>Yards</u>
1.	Mark Brunell	25,698
2.	David Garrard	16,003
3.	Blake Bortles	12,898
4.	Byron Leftwich	9.042



TDs X 4

QB **Blake Bortles** completed 20 of 31 passes for 244 yards and four TDs vs. Baltimore in Week 3, marking his fourth career game with at least four passing TDs and just the eighth time that a Jaguars QB has achieved the feat. Bortles' four career games with four-plus passing TDs are the most in franchise history.

FOUR-PLUS PASSING TDs IN A GAME, FRANCHISE HISTORY

Rk.	<u>Player (Date)</u>	Passing TDs
1.	Blake Bortles (9/24/17)	4
2.	Blake Bortles (12/27/15)	4
3.	Blake Bortles (12/6/15)	5
4.	Blake Bortles (10/11/15)	4
5.	Chad Henne (11/18/12)	4
6.	David Garrard (10/31/10)	4
7.	Quinn Gray (12/30/07)	4
8.	Mark Brunell (11/29/1998)	4



TRIPLE THREAT

In Week 7 at Indianapolis, the Jaguars had a 300-yard passer (Blake Bortles - 330), a 100-yard rusher (T.J. Yeldon - 122) and a 100-yard receiver (Allen Hurns - 101) for the first time since Nov. 14, 2010, when David Garrard threw for 342 yards, Maurice Jones-Drew rushed for 100 yards and Mike Thomas had 149 receiving yards. This marks only the seventh time in Jaguars history that the team accomplished this feat.



BORTLES 300

In Week 7 vs. the Colts, QB **Blake Bortles** threw for 330 yards, his first 300-yard passing game this season. Overall, Bortles has produced 13 300-yard performances in his 53-game NFL career, the second-most career 300-yard passing games by a Jaguars QB (**Mark Brunell**, 1995-2003 - 22 games).

MOST 300-YARD PASSING GAMES, SINGLE-SEASON, FRANCHISE HISTORY

Rk.	<u>Player (Year)</u>	<u>Games</u>
1.	Blake Bortles (2015)	6
	Mark Brunell (1996)	6
3.	Blake Bortles (2016)	
4.	Mark Brunell (2000, '99, '97	
5.	six other occurences	2

MOST 300-YARD PASSING GAMES IN FRANCHISE HISTROY

<u>Rk.</u>	Player (Year)	Game
1.	Mark Brunell (1995-2003)	22
2.	Blake Bortles (2014-17)	13
3.	David Garrard (2002-10)	6
5.	Chad Henne (2012-16)	5



SERVE AND PROTECT

In 2017, the offensive line has allowed just 11 sacks through eight games, the fewest sacks allowed through eight games in franchise history. The Jaguars are on pace to finish the season allowing 22 sacks, which would be a franchise record.

FEWEST SACKS ALLOWED THROUGH EIGHT GAMES IN FRANCHISE HISTORY

Year	Through 8 Games	Season Total
2017	11	11
2006	12	30
1999	12	36
2002	16	42
2010	18	38
2004	18	32
	Bold - Franchise Rec	ord

A FOR ALLEN

WR Allen Hurns (14.3) ranks tied for first in Jaguars history in career yards per reception (min. 100 receptions). In Week 7 at the Colts, Hurns posted five catches for 101 yards, including a long reception of 50 yards.

MOST YARDS PER RECEPTION, FRANCHISE HISTORY (min. 100 receptions)

Rk.	Player (Year)	Avq.	Rec.	Yds.
1.	Allen Hurns (2014-17)	14.3	179	2,561
	Jimmy Smith (1995-2005)	14.3	862	12,287
3.	Allen Robinson (2014-17)	14.1	202	2,848
4.	Ernest Wilford (2004-10)	13.9	153	2,120
5.	Mike Sims-Walker (2008-11)	13.5	107	1,442



THE UNDRAFTED

WR **Allen Hurns** is in his fourth season in the NFL as an undrafted player. Below is where Hurns ranks among undrafted WRs through the first four seasons in receiving yards (14th), touchdowns (ninth) and receptions (12th).

RECEIVING YARDS THROUGH FIRST FOUR SEASONS BY UDFA WRS

<u>Rk</u>	Player (Years)	Rec.
13.	Jeff Chadwick (1983-86)	2,630
14.	Allen Hurns (2014-17)	2,561
15.	Drew Bennett (2001-04)	2,558

TOUCHDOWNS THROUGH FIRST FOUR SEASONS BY UDFA WRS

<u>Rk</u>	<u>Player (Years)</u>	Rec. TDs
8.	Oronde Gadsden (1998-2001)	22
9.	Allen Hurns (2014-17)	21
	Rod Smith (1995-98)	21

RECEPTIONS THROUGH FIRST FOUR SEASONS BY UDFA WRS

Rk	Player (Years)	Receptions
11.	Drew Pearson (1973-76)	188
12.	Allen Hurns (2014-17)	179
13.	Rod Smith (1995-98)	178

HURNS ON THE HAUL

Fourth-year WR **Allen Hurns** led the team with five receptions for a game-high 101 yards (20.2 rec. avg.) in Week 7 at Indianapolis. His 100-yard performance in Week 7 marked Hurns' first 100-yard receiving performance since Dec. 27, 2015, when he posted 107 receiving yards at New Orleans. It also marked the eighth 100-yard game of Hurns' career.



WEMBLEY'S WINNERS

Fourth-year WR **Allen Hurns** posted three receptions for 20 yards (6.7 rec. avg.) and one TD against Baltimore at Wembley Stadium, marking his third consecutive game with a TD reception at London's Wembley Stadium. Hurns joins **Brandon Lloyd** and teammate **Marcedes Lewis** as the only players in NFL history to catch at least three TD passes at Wembley Stadium.



LEWIS PLAYS 150

TE Marcedes Lewis (162) has appeared in the fourth-most games in Jaguars history, trailing Brad Meester (209), Jimmy Smith (171) and Josh Scobee (168).

CAREER GAMES PLAYED AS A JAGUAR

Rk.	Player (Years)	Games
1.	Brad Meester (2000-13)	209
2.	Jimmy Smith (1995-2005)	171
3.	Josh Scobee (2004-14)	168
4.	Marcedes Lewis (2006-17)	162*
5.	Fred Taylor (1998-2008)	140
	*Active player	



TES WITH TDS

In Week 7 at the Colts, TE Marcedes Lewis caught a five-yard TD pass from QB Blake Bortles on the team's second offensive possession and finished the game with two catches for 29 yards. The TD marked Lewis' fourth of the season, tied for the third-most in the NFL by a TE.

MOST RECEIVING TDs BY A TE, 2017, NFL

Rk.	Player (Team)	TDs
1.	Zach Ertz (PHÍ)	6
	Rob Gronkowski (N.E.)	5
3.	Marcedes Lewis (JAX)	4
	Cameron Brate (T.B.)	4
	Jimmy Graham (SEA)	4
	Travis Kelce (K.C.)	4



TIGHT ENDS STAYING PUT

TE Marcedes Lewis has played in 161 career games as a Jaguar, the fourth-longest tenure among active TEs who have played their entire career with the team that drafted them.

MOST GAMES PLAYED BY A TIGHT END FOR ONE TEAM, NFL, ACTIVE PLAYERS

Rk.	Player (Team)	Games
1.	Jason Witten (DAL)	231
2.	Antonio Gates (LAĆ)	212
3.	Brent Celek (PHI)	168
4.	Marcedes Lewis (JAX)	
5.	Rob Gronkowksi (N.E.)	



HAT TRICK FOR LEWIS

In Week 3, TE Marcedes Lewis caught three TDs from QB Blake Bortles against Baltimore. Lewis joins WR Allen Robinson and former WR Jimmy Smith as the only players in franchise history to catch three TD passes in a single game.

MOST RECEIVING TDs IN A GAME, FRANCHISE HISTORY

<u>Date</u> Sept. 24, 2017	<u>Opponent</u> Baltimore	<u>Player</u> Marcedes Lewis	TDs 3
Dec. 6, 2015	Tennessee	Allen Robinson	3
Sept. 10, 2000	Baltimore	Jimmy Smith	3



TOP TIGHT END

Twelfth-year TE **Marcedes Lewis** ranks first in Jaguars history in receptions (361), receiving yards (4,338) and receiving TDs (32) by a TE.

MOST RECEPTIONS BY A TE, FRANCHISE HISTORY

Rk.	<u>Player</u>	Receptions
1.	Marcedes Lewis	361
2.	Kyle Brady	241
3.	Pete Mitchell	191

MOST RECEIVING YARDS BY A TE, FRANCHISE HISTORY

Rk.	<u>Player</u>	<u>Yards</u>
1.	Marcedes Lewis	4,338
2.	Kyle Brady	2,500
3.	Pete Mitchell	2.091

MOST RECEIVING TDs BY A TE, FRANCHISE HISTORY

Rk.	<u>Player</u>	TDs
1.	Marcedes Lewis	32
2.	Kyle Brady	13
3.	Damon Jones	11
	Pete Mitchell	11



FRANCHISE 4000

TE Marcedes Lewis (4,338) joins former WRs Jimmy Smith (12,287 from 1995-2005) and Keenan McCardell (6,393 from 1996-2001) as the only players in Jaguars history to record at least 4,000 career receiving yards.

MOST RECEIVING YARDS, FRANCHISE HISTORY

Rk.	Player (Years)	<u>Yards</u>
1.	Jimmy Smith (1995-2005)	12,287
2.	Keenan McCardell (1996-2001)	6,393
3.	Marcedes Lewis (2006-17)	4,338
4.	Maurice Jones-Drew (2006-13)	



LUXURY MARCEDES

After posting a receiving TD against Indianapolis in Week 7, TE Marcedes Lewis has produced 32 career receiving TDs, the second-most in franchise history, and has 361 career receptions, the third-most in franchise history.

MOST RECEIVING TDs, FRANCHISE HISTORY

Rk.	Player (Years)	Rec. TD
1.	Jimmy Smith (1995-2005)	67
2.	Marcedes Lewis (2006-17)	32
3.	Keenan McCardell (1996-2001)	30

MOST RECEPTIONS, FRANCHISE HISTORY

Rk.	Player (Years)	Receptions
1.	Jimmy Smith (1995-2005)	862
2.	Keenan McCardell (1996-2001	1) 499
3.	Marcedes Lewis (2006-17)	361



IVORY MAKES BACK-TO-BACK

Eighth-year RB **Chris Ivory** rushed 17 times for 47 yards, including one TD, against Indianapolis in Week 7. The TD marked Ivory's first rushing TD since Dec. 24, 2016, and Ivory scored a TD in back-to-back games after catching an 11-yard TD pass from QB **Blake Bortles** in Week 6 vs. the Rams. This marks Ivory's first time with a TD in consecutive games since scoring in three straight games from Oct. 4, 2015 through Oct. 25, 2015.



UNDRAFTED ROOKIES

Since the Jaguars' inaugural season in 1995, there have been 42 undrafted rookies to make the club's opening day roster. In the last 10 years, the Jaguars have had at least one undrafted rookie on the opening day roster each year.

<u>Year</u>	<u>Player</u>
2017	WR Keelan Cole
2016	S Jarrod Wilson
2015	LB Thurston Armbrister, RB Corey Grant, CB Nick Marshall
2014	WR Allen Hurns, G Tyler Shatley, OT Josh Wells
2013	DT Abry Jones, LB LaRoy Reynolds, LS Carson Tinker
2012	DB Antwon Blake, WR Kevin Elliott, LB Julian Stanford,
	C Mike Brewester
2011	OT Cameron Bradfield, WR Jamar Newsome, CB Kevin Rutland
2010	LB Jacob Cutrera, OT Kevin Haslam, DE Aaron Morgan
2009	LB Russell Allen, DE Julius Williams
2008	CB Brian Witherspoon, CB Isaiah Gardner



44 POINTS

The Jaguars finished with 44 points in Week 3 against the Ravens, tied for the fifth-most in franchise history and the most since scoring a franchise-record 51 points against the Colts on Dec. 13, 2015. The Jaguars' 37-point margin of victory (44-7) against the Ravens was the fifth-largest in franchise history.

MOST POINTS IN A GAME IN FRANCHISE HISTORY

Rk.	<u>Date</u>	<u>Opponent</u>	Score
1.	12/13/15	Indianapolis	51-16
2.	12/23/07	Oakland	49-11
3.	12/3/00	Cleveland	48-0
4.	11/1/98	Baltimore	45-19
5.	9/24/17	Baltimore	44-7
	12/10/09	Indianapolis	44-17
	12/10/00	Arizona	44-10



YELDON HITS 100

After being inactive for the first six games of the season, RB **T.J. Yeldon** made his 2017 debut in Week 7 and rushed nine times for 122 yards (13.6 rush avg.), including a 58-yard TD. It marked Yeldon's first rushing TD since Sept. 11, 2016 against Green Bay, and his first game with over 100 yards rushing since Oct. 25, 2015 against Buffalo. It was Yeldon's third career 100-yard game and his second in Indianapolis.

LONDON CALLING

On Aug. 21, 2012, the Jaguars made history by becoming the first NFL team to commit to playing four home games at London's historic Wembley Stadium. Jaguars Owner **Shad Khan**, along with NFL Commissioner **Roger Goodel**, declared that the Jaguars would play one game each season in the United Kingdom from 2013-16. The deal has been extended through 2020.

On Sept. 24, the Jaguars defeated Baltimore, 44-7, in a Week 3 matchup at Wembley Stadium, which was the team's third consecutive win in London. The official attendance for the game was 84,592, a record for any NFL game played in the United Kingdom.

JAGUARS ALL-TIME RECORD IN LONDON (2013-17 seasons)

Date	Week	Opponent	Result	Attendance
9/24/17	3	Baltimore Ravens	W, 44-7	84,592
10/2/16	4	Indianapolis Colts	W, 30-27	83,764
10/25/15	7	Buffalo Bills	W, 34-31	84,021
11/9/14	10	Dallas Cowboys	L, 17-31	83,603
10/27/13	8	San Francisco 49ers	L, 10-42	83,559



WINNING MARGIN

Jacksonville defeated Indianapolis, 27-0, in Week 7. The 27-point road margin of victory was the third-largest in team history and the third win on the road by at least 20 points this season (Pittsburgh, 29-7, Week 5; Houston, 30-9, Week 1). Week 3's 44-7 win at Wembley Stadium was a Jaguars home game.

LARGEST ROAD MARGIN OF VICTORY IN FRANCHISE HISTORY

Opponent	<u>Date</u>	<u>Score</u>	Margin
Cincinnati	Oct. 31, 1999	41-10	31
Minnesota	Dec. 23, 2001	33-3	30
Indianapolis	Oct. 22, 2017	27-0	27
Baltimore	Nov. 1, 1998	45-19	26
Detroit	Nov. 9, 2008	38-14	24
Atlanta	Nov. 7, 1999	30-7	23
Houston	Sept. 10, 2017	29-7	22
Pittsburgh	Oct. 8, 2017	30-9	21



#SACKSONVILLE

The Jaguars defense posted 2.0 sacks against Cincinnati QB **Andy Dalton** in Week 9. Through nine weeks, the Jaguars have totaled 35 sacks, the most in the NFL.

MOST SACKS, NFL, 2017

<u>Team</u>	Sacks
Jacksonville	35
Carolina	29
Dallas	27
Pittsburgh	26
Los Angeles Chargers	26

The Jaguars' 35 sacks are tied for the most through the first eight games of a season in franchise history. Jacksonville needs at least five sacks in Week 10 to have the most through nine games in Jaguars history.

MOST SACKS THROUGH FIRST SEVEN GAMES OF A SEASON, JAGUARS HISTORY

<u>Year</u>	<u>Sacks</u>
2017	35.0
1999	35.0
2001	27.0
1997	25.0
2014	25.0



FEWEST NET YARDS

Last Sunday, the Jaguars held the Bengals to 148 net yards (29 net rushing yards and 119 net passing yards), the fifth-fewest net yards allowed in Jaguars history.

FEWEST NET YARDS ALLOWED IN FRANCHISE HISTORY

Rk.	Opponent (Date)	<u>Yds</u>
1.	Cleveland (12/3/00)	53
2.	Tennessee (12/17/06)	98
3.	Houston (12/7/03)	124
4.	Baltimore (10/24/11)	146
5.	Cincinnati (11/5/17)	148



FEWEST FIRST DOWNS

In Week 9, the Bengals only had eight first downs, which is tied for the fourth-fewest first downs allowed in franchise history. This also marks the fewest first downs allowed since Dec. 17, 2006, when Tennessee totaled five first downs.

FEWEST FIRST DOWNS ALLOWED IN FRANCHISE HISTORY

Rk.	Opponent (Date)	Yds
1.	Cleveland (12/3/00)	2
2.	Tennessee (12/17/06)	5
3.	Houston (12/7/03)	7
4.	Cincinnati (11/5/17)	8
	Baltimore (11/13/05)	8
	St. Louis (10/20/96)	8



WELCOME TO THE SACK PARTY

The Jaguars defense recorded 10.0 sacks against the Colts in Week 7, tying a single-game franchise record that was set in Week 1 against Houston. The following players registered sacks: Yannick Ngakoue – 2.5; Calais Campbell – 2.0; Malik Jackson – 1.5; Dante Fowler Jr. – 1.5; Myles Jack – 1.0; Sheldon Day – 1.0; Eli Ankou – 0.5.

MOST SACKS IN A GAME IN JAGUARS HISTORY

<u>Date</u>	Opponent	Sacks
Oct. 22, 2017	Indianapolis	10.0
Sept. 10, 2017	Houston	10.0
Nov. 7, 1999	Atlanta	9.0
Nov. 9, 2008	Detroit	7.0
Sept. 16, 2007	Atlanta	7.0

Since 1940, Jacksonville became just the third team to record at least 10 s sacks in multiple games in a single season in the NFL and the first to do so through seven games.

TEAMS WITH 10-PLUS SACKS IN MULTIPLE GAMES OF A SINGLE SEASON, NFL, SINCE 1940

<u>Team</u>	<u>Year</u>	Games
Jacksonville	2017	2
Chicago	1984	2
Oakland .	1967	2



PDs ALL DAY

The Jaguars had two PDs against the Bengals in Week 9 and increased their season total to 44, tied for the fifth-most in the NFL. Since Head Coach **Doug Marrone** took over in Week 16 of the 2016 season, Jackson-ville has posted 65 PDs, the second-most in the NFL during that span.

PASSES DEFENSED, NFL, 2017

Rk.	<u>Team</u>	<u>PDs</u>
1.	Buffalo	51
	Philadelphia	59
3.	New Orleans	47
	Baltimore	46
5.	Jacksonville	44
	Kansas City	44



INTERCEPTION PERCEPTION

In Week 5, CB Jalen Ramsey, LB Telvin Smith, S Barry Church and FS Tashaun Gipson (two) intercepted five passes from Steelers QB Ben Roethlisberger, the most he has thrown in his 213-game regular and postseason career. The Jaguars have totaled 10 INTs, tied for the third-most in the NFL this season.

MOST INTs, NFL, 2017

Rk.		INTs
1.	Baltimore	13
2.	Buffalo	11
3.	Philadelphia	11
4.	Jacksonville	10
	Detroit	10
	Los Angeles Rams	10



SHUTOUTS

In Week 7, the Jaguars defeated the Colts, 27-0, marking the sixth shutout in franchise history and the first since Oct. 8, 2006 (vs. NYJ, 41-0). The game also marked the first shutout loss for Indianapolis in 375 regular season games (Nov. 29, 1993 vs. S.D., 0-31) and the Jaguars' first shutout on the road in 180 away games.

SHUTOUT GAMES IN FRANCHISE HISTORY

<u>Date</u>	<u>Opponent</u>	
Oct. 22, 2017	at Indianapolis	27-0
Oct. 8, 2006 \	/s. New York Jets	41-0
Sept. 18, 2006	vs. Pittsburgh	9-0
Dec. 7, 2003	vs. Houston	27-0
Dec. 3, 2000	vs. Cleveland	48-0
Sept. 17, 2000	vs. Cincinnati	13-0



NO END ZONE

The Jaguars defense held the Colts without a TD in Week 7, marking the second time this season they have held a team to zero offensive TDs. The Jaguars have held opponents to zero offensive TDs in 22 games in franchise history. Below are all the games in the past 10 years when the Jaguars held an opponent without an offensive TD in a game.

NO OFFENSIVE TDs ALLOWED IN A GAME, 2008-PRESENT, FRANCHISE HISTORY

<u>Date</u>	Opponent	Score
Oct. 22, 2017	Indianapolis	27-0
Oct. 8, 2017	Pittsburgh	30-9
Dec. 13, 2015	Indianapolis	51-16
Oct. 19, 2014	Cleveland	24-6
Nov. 24, 2013	Houston	13-6
Nov. 13, 2011	Indianapolis	17-3
Dec. 5, 2010	Tennessee	17-6



WATCH YOUR BACK

The Jaguars posted 20 QB hits against Colts QB **Jacoby Brissett** in Week 7, the most in a game in the NFL since Baltimore totaled 22 QB hits in Week 3 of the 2006 season. So far this season, Jacksonville has totaled 58 QB hits, the second-most in the NFL.

MOST QB HITS IN A GAME, NFL, 2006-PRESENT

<u>Rk.</u> 1.	<u>Team</u> Baltimore	<u>Date</u> 9/24/06	<u>Sacks</u> 7.0	QB Hits
2.	Jacksonville	10/22/17	10.0	20
3.	Denver	10/2/16	5.0	18
	Washington	9/14/14	10.0	18
	Cleveland	9/24/06	2.0	18

MOST QB HITS, NFL, 2007

Rk.	<u>Team</u>	QB Hits
1.	Philadelphia	61
2.	Jacksonville	58
	San Francisco	58



TEAM TAKEAWAY

The Jaguars defense registered one takeaway against the Rams in Week 6. The Jaguars were able to score three points from the takeaway and have totaled 77 points from turnovers on the season, the most in the league in 2017.

MOST TAKEAWAYS, NFL, 2017

Rk.	<u>Team</u>	Takeaways
1.	Baltimore	18
	Buffalo	17
3.	Jacksonville	16
	Detroit	16
	Philadelphia	16
	New York Jets	16

MOST POINTS SCORED OFF TURNOVERS, NFL, 2017

		Points
Rk.	<u>Team</u>	Scored
1.	Jacksonville	77
2.	Detroit	64
3.	Los Angeles Rams	64



PICKSBURGH

The Jaguars defense registered a franchise-record five INTs, including the first-ever game with multiple INTs returned for TDs, against Pittsburgh in Week 5. OLB **Telvin Smith** had a 28-yard INT for a TD and S **Barry Church** had a 51-yard INT for a TD in the third quarter. In the last 10 years, the Jaguars are one of three teams to register at least five INTs in a game, including at least two INTs for a TD.

AT LEAST FIVE INTs, INCLUDING TWO PICK-SIXES, IN A GAME, NFL, 2008-PRESENT

Date	<u>Team</u>	<u>Opponent</u>	INT	INT TD
Oct. 8, 2017	Jacksonville	Pittsburgh	5	2
Oct. 1, 2012	Chicago	Dallas	5	2
Oct. 23, 2011	Kansas City	0akland	6	2

MOST INTS IN A GAME, FRANCHISE HISTORY

<u>Date</u>	Opponent	INT
Oct. 8, 2017	Pittsburgh	5
OCt. 31, 2010	Dallas	4
	19 teams	3



QUARTERBACK PROBLEMS

In Week 3, the Jaguars defense held Ravens QB **Joe Flacco** to 8 of 18 passing, two INTs and two sacks for a 12.0 passer rating, the lowest passer rating by a quarterback with at least 15 pass attempts against the Jaguars in franchise history.

LOWEST PASSER RATING, FRANCHISE HISTORY (min. 15 pass attempts)

Rk.	Quarterback (Team)	<u>Year</u>	Rating
1.	Joe Flacco (BAL)	2017	12.0
2.	Steve Young (S.F.)	1999	14.3
3.	Kerry Collins (OAK)	2004	17.3
4.	JaMarcus Russell (OAK)	2007	17.4
5.	Chad Pennington (NYJ)	2005	18.6



CAMPBELL CHARGES ON

DL Calais Campbell has recorded 11.0 sacks in 2017, the most in the NFL and the most in his 10-year NFL career, topping his previous career high of 9.0 in 2013. Campbell's 11.0 sacks are tied for the second-most in a season in franchise history and he needs just 1.5 sacks over his final eight games of the season to break Tony Brackens' franchise record of 12.0 sacks (1999).

MOST SACKS BY A PLAYER, NFL, 2017

Rk. 1.	<u>Player</u> Calais Campbell	<u>Sacks</u> 11.0
2.	Demarcus Lawrence (DAL)	10.5
3.	Everson Griffen (MIN)	10.0
4.	Chandler Jones (ARI)	9.0
5.	Melvin Ingram (LAC)	8.5
	Joey Bosa (LAC)	8.5

MOST SACKS BY A PLAYER IN A SEASON IN FRANCHISE HISTORY

Rk.	<u>Player</u>	Sacks
1.	Tony Brackens (1999)	12.0
2.	Calais Campbell (2017)	11.0
	Tony Brackens (2001)	11.0
3.	Kevin Hardy (1999)	10.5



CAMPBELL'S CHUNK OF THE QBS

DL **Calais Campbell** has totaled 5.0-plus sacks in nine consecutive seasons (dating back to 2009), tied for the NFL's second-longest active streak during which he has totaled 67.5 sacks. Campbell has 11.0 sacks this season.

MOST ACTIVE CONSECUTIVE SEASONS WITH 5.0-PLUS SACKS, NFL

<u>Rk.</u>	<u>Player</u>	<u>Seasons (Sacks</u>
1.	Julius Peppers	10 (95.0)
2.	Calais Campbell	9 (67.5)
	Cameron Wake	9 (87.5)
4.	Ryan Kerrigan	7 (64.5)
	Von Miller	7 (81.5)



GLASS HALF FULL

DL Calais Campbell totaled 3.5 sacks in the first half of the game against the Texans, the third-most sacks by a single player in a half since 2015, behind OAK's Khalil Mack (5.0 in Week 14, 2015) and MIA's Cameron Wake (4.0 in Week 6, 2015).



CAMPBELL MAKING MOVES IN JAX

In his first game as a Jaguar, DL Calais Campbell recorded a career-high 4.0 sacks, which are a single-game franchise record for the Jaguars and the third-most on kickoff weekend in NFL history, trailing only **Derrick Thomas**' 6.0 sacks in 1998 and **William Gay**'s 5.5 sacks in 1983.

MOST SACKS BY A PLAYER IN A GAME IN JAGUARS HISTORY

Player	<u>Date</u>	Sacks
Calais Campbell	9/10/17 at HOU	4.0
Chris Clemons	11/23/14 at IND	3.0
Paul Spicer	9/25/05 at NYJ	3.0
John Henderson	10/6/02 vs. PHI	3.0
Kelvin Prichett	10/5/97 vs. CIN	3.0



TWO IS BETTER THAN ONE

In Week 7, DL Calais Campbell posted 2.0 sacks and DE Yannick Ngakoue totaled 2.5 sacks against Colts QB Jacoby Brissett, marking their third games this season with multiple sacks. The duo ranks first in the NFL this season with the most multiple sack games and are the only teammates ranked in the top 10.

AT LEAST 2.0 SACKS IN A GAME, NFL, 2017

Rk.	<u>Player</u>	Games
1.	Calais Campbell (JAX)	3
	Yannick Ngakoue (JAX)	3
3.	Nine plavers	2



CALAIS CLIMBS THE CHARTS

DL **Calais Campbell** has totaled at least 50 tackles and 5.0 sacks in each of the last seven seasons, the NFL's longest active streak, according to TruMedia. Campbell is also one of five active NFL players to record 50 tackles and 5.0-plus sacks in seven or more seasons. Already registering 11.0 sacks in 2017, Campbell needs 16 more tackles to accomplish this feat.

MOST CONSECUTIVE SEASONS WITH 5.0-PLUS SACKS & 50-PLUS TACKLES, NFL

<u>Player</u>	<u>Seasons</u>	<u>Sacks</u>	<u>Tackles</u>
Calais Campbell	7	51.5	425
Ndamukong Suh	3	19.5	186
Whitney Mercilus	3	24.5	155



TFLS IN THE NFL

DL **Calais Campbell** has totaled 12-plus tackles for loss in seven consecutive seasons (dating back to 2010), the NFL's longest active streak, during which he has totaled 107 tackles for loss. Campbell has eight tackles for loss in 2017.

MOST CONSECUTIVE SEASONS WITH 12-PLUS TFLs. NFL

Rk.	<u>Player (Team)</u> Se	asons (TFLs
1.	Calais Campbell (JAX)	7 (81)
2.	Ryan Kerrigan (WAS)	4 (60)
3.	Khalil Mack (OAK)	3 (53)
	Michael Bennett (SEA)	3 (46)



DEFENSE DOMINATED FIRST HALF IN WEEK 3

The Jaguars defense held the Ravens to 15 total net yards, including negative 4 net passing yards, in the first half in Week 3. The 15 total net yards in the first half marks the team's fewest total net yards allowed in a half in the past 10 years.

THE FEWEST NET YARDS ALLOWED IN A HALF, JAGUARS, 2008-PRESENT

Opponent Baltimore	Season 2017	Week 3	Half 1	Total <u>Net Yds</u> 15
Baltimore	2011	7	1	16
Houston	2011	12	2	47
Houston	2017	1	1	52
Denver	2016	13	2	53
Pittsburgh	2011	6	2	55
Miami	2014	8	1	56
Houston	2013	12	1	60



KEEP IT ON THE DL

Since Week 1 of the 2013 season, Malik Jackson (20) and Calais Campbell (19) rank in the top 10 in the NFL for passes defensed among defensive linemen.

PASSES DEFENSED BY ACTIVE DEFENSIVE LINEMAN, NFL, 2013-PRESENT

Rk.	<u>Player</u>	<u>PDs</u>
1.	Carlos Dunlap	28
2.	Jason Pierre-Paul	24
	Cameron Jordan	24
4.	Muhammad Wilkerson	21
5.	Malik Jackson	20
	Ndamukong Suh	20
7.	Calais Campbell	19
8.	Cameron Hevward	17



ABRY TIMES THREE

In Week 5 against the Steelers, DL **Abry Jones** recorded five tackles (two solo), 0.5 sacks, one QB hit and three PDs, which marked a career-high in PDs and the most by a Jaguars defensive lineman since 2000. In 2017, Jones is one of two DLs to record at least three PDs in a game.

PASSES DEFENSED BY A DEFENSIVE LINEMAN IN A GAME, NFL, 2017

Rk.	<u>Player (Team)</u>	Date	PDs PDs
1.	Kony Ealy (NYJ)	0ct. 1	4
2.	Abry Jones (JAX)	Oct. 8	3
3.	Chris Jones (K.C.)	Nov. 5	2
	Carl Nassib (CLE)	Oct. 29	2
	Tyrunn Walker (LAR)	Oct. 22	2
	DeForest Buckner (S.F.)	Oct. 22	2



BACK-TO-BACK

In Week 5 in the third quarter vs. Pittsburgh, LB **Telvin Smith** intercepted Steelers QB **Ben Roethlisberger** and ran it back 28 yards for a TD. The next Pittsburgh possession, S **Barry Church** caught a pass intended for WR **Antonio Brown** and returned it for a 51-yard TD. This game marked the first time the Jaguars scored on defense on back-to-back possessions since Oct. 25, 2015 against Buffalo in London, when they returned a fumble for a TD and returned an INT for a TD on consecutive possessions. The two pick-sixes in one quarter by the Jaguars marks the first such occurrence in the NFL since 2015 (ARI at S.F., 9/27/15, first quarter).



LBS GET THE INTS

With an INT in Week 5 vs. Pittsburgh, LB **Telvin Smith** has totaled six INTs since 2014, which ranks tied for the third-most by LBs in franchise history. Teammate LB **Paul Posluszny** has the most with 11 INTs.

MOST INTS BY A LB, FRANCHISE HISTORY

<u>Rk.</u>	<u>Player (Years)</u>	INTS
1.	Paul Poszlusny (2011-17)	11
2.	Mike Peterson (2003-08)	8
3.	Telvin Smith (2014-17)	6
	Daryl Smith (2004-12)	6
5.	Kevin Hardy (1996-2001)	6



ALL OR NOTHING

LB **Telvin Smith** joins BAL's **C.J. Mosley** as the only NFL players with 400-plus tackles and at least four FFs and FRs and five INTs since the start of 2014, according to 360 Sports Radar.

400+ TACKLES, FOUR-PLUS FORCED FUMBLES, FOUR-PLUS FUMBLE RECOVERIES & FIVE-PLUS INTS, 2014-PRESENT

Name (Team)	<u>Tackles</u>	<u>Solo</u>	Asst.	FFs	FRs	<u>INTs</u>
C.J. Mosley (Bal.)	413	272	139	4	4	8
Telvin Smith (Jax.)	407	313	94	4	4	6

TELVIN TAKEAWAY

In Week 5, LB **Telvin Smith** intercepted Steelers QB **Ben Roethlisberger** and returned it 26 yards for a TD, marking his second pick-six of his career. Smith has registered six career INTs, becoming one of six linebackers in the NFL to register six-plus INTs since 2014.

MOST INTs, NFL, LBs, 2014 - PRESENT

Rk.	<u>Player (Team)</u>	<u>INTs</u>
1.	C.J. Mosley (BAL)	8
	Luke Kuechly (CAR)	8
3.	Thomas Davis (CAR)	7
	Jordan Hicks (PHI)	7
5.	Telvin Smith (JAX)	6
	Ryan Shazier (PIT)	6

Out of his six INTs, Smith has two INTs for a TD, which only six LBs in the NFL have accomplished since 2014.

MOST INTS FOR A TD BY A LB, NFL, 2014 - PRESENT

<u>Player (Team)</u>	<u>INTs</u>	TD
Telvin Smith (JAX)	6	2
Karlos Dansby (CLE)	4	2
Lavonte David (T.B.)	4	2
Julius Peppers (G.B.)	2	2
Deion Jones (ATL)	3	2
Bruce Irvin (SEA)	2	2



TOP OF HIS CLASS

Jaguars fourth-year LB **Telvin Smith**'s 412 tackles (317 solo) through four seasons are the most by a player drafted in the fifth round or later through their first four years since 2003, according to Pro Football Reference.

MOST TACKLES THROUGH FIRST FOUR YEARS, NFL, DRAFTED FIFTH ROUND-OR-LATER, 2003-17

<u>Rk.</u> 1.	Player (Year) Telvin Smith (2014-17)*	<u>Total</u> 412	<u>Solo</u> 317	<u>Asst.</u> 95
2.	Gibril Wilson (2004-07)	360	291	69
3.	Antoine Bethea (2006-09)	351	257	94
(*still has eight games left in fourth season)				

Playing in his fourth NFL season, Smith has produced 412 career tackles, the second-most by a Jaguars player in his first four seasons, according to Pro Football Reference.

MOST TACKLES IN FIRST FOUR NFL SEASONS IN JAGUARS HISTORY

<u>Rk.</u>	Player (Years)	<u>Total</u>	<u>Solo</u>	Asst.
1.	Jonathan Cyprien (2013-16)	449	339	110
3.	Telvin Smith (2014-17)*	412	317	95
2.	Akin Ayodele (2002-05)	343	274	69
4.	Kevin Hardy (1996-99)	321	273	7
	(*still has eight games left in fo	ourth seaso	n)	



SMITH STANDS OUT

Since becoming a full-time starter in Week 12 of the 2014 season, LB **Telvin Smith** ranks second in the NFL with 371 tackles, trailing only SEA's **Bobby Wagner** (407).

MOST TACKLES, NFL, WEEK 12, 2014 - PRESENT

Rk.	Player (Team)	<u>Total</u>	<u>Solo</u>	Asst.
1.	Bobby Wagner (Sea.)	407	246	161
2.	Telvin Smith (Jax.)	371	288	83
3.	Preston Brown (Buf.)	351	84	167
4.	K.J. Wright (Sea.)	338	216	132



JAGUARS INTERCEPT

Since Week 15 of 2016 season, LB **Telvin Smith** and CB **Jalen Ramsey** have registered an INT in four of their last 11 games, which is tied for the third-most in the NFL. Ramsey and Smith are the only two with pick-sixes among the top seven players, and the only pair of teammates in the top-eight.

MOST INTs, NFL, WEEK 15, 2016 - PRESENT

Rk.	Player (Team)	<u>INTs</u>	TD
1.	Micah Hyde (BUF)	7	0
2.	Kevin Byard (TEN)	6	0
3.	Telvin Smith (JAX)	4	1
	Jalen Ramsey (JAX)	4	1
	Dominique Rodgers-Cromartie (NYG)	4	0
	Ryan Shazier (PIT)	4	0
	Malcolm Butler (N.E.)	4	0
	Marcus Peters (K.C.)	4	0



POZ MOVES INTO SECOND

LB **Paul Posluszny** ranks second on the Jaguars all-time tackles list with 930 career tackles in 92 games (10.1 tackles per game). With 10 tackles against Kansas City in Week 9 of the 2016 season, Posluszny surpassed **Donovin Darius** (858) and moved into second on the team's career tackles list.

JAGUARS ALL-TIME TACKLES

<u>Player</u>	<u>Tackles</u>
Daryl Smith (2004-12)	1,089
Paul Posluszny (2011-17)	930
Donovin Darius (1998-2006)	858
Mike Peterson (2003-08)	837



BALANCED PLAY POZ

LB **Paul Posluszny** (14.5-15) is one of only three active NFL players to record at least 14 sacks and 14 INTs since 2007, joining CLE's **Karlos Dansby** (25.0-15) and K.C.'s **Derrick Johnson** (21.0-14).

14+ SACKS & 14+ INTs, NFL, 2007-PRESENT

Player Paul Posluszny	<u>Sacks</u> 14.5	
Karlos Dansby	25.0	15
Derrick Johnson		



IT'S TACKLE TIME

Dating back to his rookie campaign in 2007, LB **Paul Posluszny** has produced 100 games with seven or more tackles, the most such games in the NFL over that span.

MOST GAMES WITH SEVEN-PLUS TACKLES, NFL, 2007-PRESENT

	<u>Player</u> Paul Posluszny	Games
	D'Qwell Jackson	
3.	Karlos Dansby	95



NGAKOUE MAKING STRIDES

With 2.5 sacks against Colts' QB **Jacoby Brissett** in Week 7, DE **Yannick Ngakoue** has totaled 14.5 sacks in his 24-game career. His 14.5 sacks through 24 career games are the most by a Jaguars player in franchise history. Teammate **Dante Fowler Jr.** has registered 9.5 sacks in his 24-game career, which ranks third in Jaguars history.

SACKS THROUGH 24 CAREER GAMES IN FRANCHISE HISTORY

Rk.	<u>Player</u>	<u>Years</u>	Sacks
1.	Yannick Ngakoue	2016-17	14.5
2.	Tony Brackens	1996-97	13.0
3.	Dante Fowler Jr.	2016-17	9.5
4.	John Henderson	2002-03	8.0
5.	Ryan Davis	2012-14	7.5



NGAKOUE NEVER STOPS

DE Yannick Ngakoue recorded seven QB hits against Colts QB Jacoby Brissett in Week 7, the most by an NFL player in a game this season. Ngakoue's seven hits are the most in the NFL since Texans DE J.J. Watt had eight on Nov. 29, 2015.

MOST QB HITS IN A GAME, NFL, 2017

<u>Rk.</u>	<u>Player</u>	Date Q	B Hits
1.	Yannick Ngakoue	10/22/17	7
2.	Demarcus Lawrence	9/24/17	6
	Calais Campbell	9/10/17	6
4.	Brian Robison	10/15/17	5
	Von Miller	9/17/17	5
	Deatrich Wise	9/17/17	5



DEFENSE DOMINATION

DL Calais Campbell, DE Dante Fowler Jr. and DE Yannick Ngakoue have totaled 23.0 sacks and seven forced fumbles so far in 2017. The trio are three of 10 players this season to register at least 5.0 sacks and two forced fumbles and the only teammates in the top-10.

AT LEAST 5.0 SACKS AND TWO FORCED FUMBLES, NFL, 2017

<u>Player</u> Calais Campbell	<u>Team</u> Jacksonville	<u>Sacks</u> 11.0	<u>FF</u> 2
Yannick Ngakoue	Jacksonville	6.5	3
Dante Fowler Jr.	Jacksonville	5.5	2
Demarcus Lawrence	Dallas	10.5	3
Joey Bosa	Los Angeles Cha	rgers 8.5	2
Everson Griffen	Minnesota	10.0	2
Julius Peppers	Carolina	7.5	2
Camerion Jordan	New Orleans	7.0	2
Ryan Kerrigan	Washington	6.0	2
Terrell Suggs	Baltimore	5.5	2



YANNY'S BIG DAY

DE Yannick Ngakoue recorded 2.5 sacks against the Colts in Week 7, marking his third multi-sack game of the season and his career. Ngakoue is one of five players to record at least 2.0 sacks and one forced fumble in multiple games since 2016. He is the only one to do so in 2017.

2.0-PLUS SACKS & AT LEAST ONE FORCED FUMBLE IN A GAME, NFL, 2016-PRESENT

<u>Player</u>	Games
Vic Beasley	4
Yannick Ngakoue	2
Terrell Suggs	2
Khalil Mack	2
Jason Pierre-Paul	2



SCOOP-AND-SCORE

In Week 4, LB **Myles Jack** recovered a fumble and returned it 81 yards for a TD. Jack's 81-yard fumble return for a TD is the third-longest fumble recovery for a TD in franchise history and the team's second this season (Week 1 vs. HOU, 53-yards by DE **Dante Fowler Jr.**).

LONGEST FUMBLE RETURNS FOR A TD IN FRANCHISE HISTORY

<u>Player</u>	<u>Date</u>	Yards
Aaron Beasley	Nov. 8, 1998	90
Donovin Darius	Nov. 1, 1998	83
Myles Jack	Oct. 1, 2017	81
Daryl Smith	Oct. 14, 2007	77
Ainsley Battles	Dec. 3, 2001	60
Dante Fowler Jr.	Sept. 10, 2017	53



GOING TO CHURCH

S **Barry Church** recorded seven tackles against Indianapolis in Week 7. Since 2010, Church has totaled 501 tackles, which ranks ninth among active safeties in the NFL over that span. Church is the only undrafted player in the top 15.

MOST TACKLES BY AN ACTIVE SAFETY, 2010-17, NFL

Rk.	<u>Player</u>	Games	Tackles	Draft
1.	Eric Weddle	118	687	2007 (37th)
2.	Morgan Burnett	95	644	2010 (71st)
3.	Reshad Jones	102	597	2010 (163rd)
4.	Malcolm Jenkins	113	592	2009 (14th)
5.	Earl Thomas	114	565	2010 (14th)
6.	Kam Chancellor	108	561	2010 (133rd)
7.	Reggie Nelson	118	552	2007 (21st)
8.	Patrick Chung	101	537	2009 (34th)
9.	Barry Church	98	501	
10.	Antoine Bethea	79	483	2006 (207th)



NO FLY ZONE

Since 2013, FS **Tashaun Gipson** ranks third in the NFL among safeties with 17 INTs. Gipson recorded two INTs in Week 5 against the Steelers. Gipson also has two INTs for a TD over the past five seasons.

MOST INTERCEPTIONS BY A SAFETY, NFL, 2013-PRESENT

Rk.	<u>Player</u>	Games	INT	TD
1.	Reggie Nelson	72	19	0
2.	Glover Quin	71	19	2
3.	Tashaun Gipson	64	17	2
4.	Quintin Demps	62	15	0
	Earl Thomas	66	15	1
5.	Kurt Coleman	66	14	2



FREE BOUYE

Among undrafted CBs in the NFL, **A.J. Bouye** ranks fourth with 145 tackles (123 solo) since 2014 according to SportsRadar 360.

MOST TACKLES BY AN UNDRAFTED CB, 2014-PRESENT

Rk.	<u>Player</u>	<u>Games</u>	Tackles
1.	Chris Harris Jr.	56	200
2.	Brent Grimes	52	187
3.	Antwon Blake	47	148
4.	A.J. Bouye	44	145
5.	Nickell Robev	56	140



RAM-BO'S TERRITORY

According to Pro Football Focus, CB **Jalen Ramsey** has allowed 20 receptions for 222 yards with zero TDs and two INTs for a 42.0 passer rating, while CB **A.J. Bouye** has allowed 20 receptions for 293 yards and zero TDs and two INTs for a 45.8 passer rating.

JALEN RAMSEY IN 2017, ACCORDING TO PRO FOOTBALL FOCUS:

Receptions:	20
Targets:	44
Rec. Yards	222
TDs Allowed:	0
INTs:	2
Passer Rating:	42 0

A.J. BOUYE IN 2017, ACCORDING TO PRO FOOTBALL FOCUS:

Receptions:	20
Targets:	47
Rec. Yards	293
TDs Allowed:	0
INTs:	2
Passer Rating:	45.8



DYNAMIC DUO

Through seven games this season, CBs **A.J. Bouye** and **Jalen Ramsey** have become one of the top CB duos in the NFL. The two currently have totaled 21 PDs, tied for the most among DB tandems in the league.

MOST COMBINED PDs, NFL, 2017

Rk.	<u>Players</u>	<u>Years</u>	-
1.	A.J. Bouye, Jalen Ramsey	JAX	21
	Patrick Robinson, Jalen Mills	PHI	21
2.	Tra'Davious White, Micah Hyde	BUF	20



RAMSEY READY

CB **Jalen Ramsey** posted two PDs in Week 7 against the Colts, increasing his season total to 11 PDs, which is tied for the third-most in the NFL. Fellow CB **A.J. Bouye** is tied for fifth with 10 PDs.

MOST PASSES DEFENSED IN THE NFL, 2017

Rk.	<u>Player (Team)</u>	<u>PDs</u>
1.	Rashaan Melvin (IND)	11
	Tre'Davious White (BUF)	11
3.	Jalen Ramsey (JAX)	11
	Patrick Robinson (PHI)	11
5.	A.J. Bouye (JAX)	10
	Terrance Mitchell (K.C.)	10
	Robert Alford (ATL)	10
	Jalen Mills (PHI)	10
	Kevin Byard (TEN)	10

SPECIAL TEAMS STATISTICS



A MICKENS MIRACLE

Last Sunday, first-year WR **Jaydon Mickens** returned a Bengals punt 63 yards for a TD in the fourth quarter of the Jaguars' Week 9 game vs. Cincinnati. The punt return TD marked the sixth career punt return TD in franchise history and the first since WR **Rashad Greene Sr.** on Dec. 13, 2015 vs. Indianapolis.

LONGEST PUNT RETURNS FOR A TD IN FRANCHISE HISTORY

<u>Player</u>	<u>Date</u>	Yards
Reggie Barlow	Sept. 13, 1998	85
Mike Thomas	Dec. 18, 2010	78
Reggie Barlow	Nov. 21, 1999	74
Rashad Greene Sr.	Dec. 13, 2015	73
Bobby Shaw	Oct. 6, 2002	69
Jaydon Mickens	Nov. 5, 2017	63



LAMBO'S DEBUT

K **Josh Lambo** made FGs from 33 and 42 yards and all three PATs in his first game as a Jaguar. Lambo's nine points in Week 7 at the Colts were the most by a Jaguars kicker in his franchise debut. Lambo has now made 54 of 66 FGs (81.8 pct.), including 18 of 25 (72.0 pct.) from 40-plus yards.

MOST POINTS BY A KICKER IN JAGUARS DEBUT

<u>Rk.</u> 1.	Player (Date) Josh Lambo (10/22/17)		XPM/XPA 3/3	Points 9
2.	Danny Boyd (12/8/02)	2/2	2/2	8
3.	Josh Scobee (9/12/04)	2/2	$\frac{-7}{1/1}$	7
	John Carney (9/3/00)	2/2	1/1	7
5.	Hayden Epstein (9/8/02)	1/2	2/2	5
	Seth Marler (9/7/03)	1/2	2/2	5
	Tim Seder (10/27/02)	1/3	2/2	5
8.	Richie Cunningham (12/1/02		1/1	4
9.	Mike Hollis (9/3/95)	1/2	0/0	3
	Jason Myers (9/13/15)	1/2	0/1	3



TOP PERCENT

K **Josh Lambo** has made 5 of 5 (100.0 pct.) career FGs, including 2 of 2 (100.0 pct.) from 40-plus yards. Last Sunday, Lambo posted three made field goals, just his fifth career game with at least three made field goals, including a 56-yarder, a career-long and third-longest in franchise history.

JAGUARS ALL-TIME KICKERS BY YEAR

Name (Years)	<u>Games</u>	XPM/XPA	XP%	FGM/FGA	FG%
Josh Lambo (2017)	2	5/5	100.0	5/5	100.0
Jason Myers (2015-17)	33	62/73	84.9	57/69	82.6
Josh Scobee (2004-14)	168	317/322	98.4	235/291	80.8
John Carney (2007)	8	20/21	95.2	9/11	81.8
Seth Marler (2003)	16	30/30	100.0	20/33	60.6
Danny Boyd (2002)	4	7/7	100.0	5/5	100.0
Richie Cunningham (2002)	1	2/2	100.0	1/1	100.0
Hayden Epstein (2002)	6	13/13	100.0	5/9	55.6
Tim Seder (2002)	5	11/11	100.0	8/12	66.7
Steve Lindsey (1999-2000)	26	5/5	100.0	5/7	71.4
Mike Hollis (1995-2001)	108	239/242	98.8	175/217	80.6



KICK IT, KICK IT REAL GOOD

Below is a breakdown of K Josh Lambo's career statistics.

YEAR	TEAM	GP	PAT	ATT	FG	FGA	PCT	LG	PTS
2015	SD	16	28	32	26	32	81.3	54	106
2016	SD	16	42	46	26	32	81.3	47	120
2017	JAX	2	5	5	5	5	100.0	56	20
NFL tot	als:	34	75	83	57	69	82.6	56	246

LAST TIME IT HAPPENED...



TEAM

OVERTIME GAME WON

By Jaguars — Jaguars 23, St. Louis 20, 10/18/09 By Opponents — at New York Jets 23, Jaguars 20, 10/1/17

SHUTOUT

By Jaguars — Jaguars 27, at Indianapolis 0, 10/22/17 By Opponents — at Seattle 41, Jaguars 0, 10/11/09

SCORELESS FIRST HALF

By Jaguars — Jaguars 0, Tennessee 27, 10/27/16 (Final: Tennessee 36, Jacksonville 22)
By Opponents — Indianapolis 0, Jaguars 20, 10/22/17 (Final: Jacksonville 27, Indianapolis 0)

SCORELESS SECOND HALF/OT

By Jaguars — Jaguars 0, İndianapolis 6, 10/4/15 (Final: Indianapolis 16, Jaguars 13) By Opponents — Cincinnati 0, Jaguars 10, 11/5/17 (Final: Jaguars 23, Cincinnati 7)

400 TOTAL YARDS

By Jaguars — Jaguars vs. Cincinnati, 407, 11/5/17 By Opponents — New York Jets vs. Jaguars, 471, 10/1/17

500 TOTAL YARDS

By Jaguars — Jaguars at Indianapolis, 518 total yards, 10/22/17 By Opponents — New Orleans vs. Jaguars, 537 total yards, 12/27/15

50 POINTS SCORED

By Jaguars — Jaguars vs. Indianapolis, 51 points (51-16), 12/13/15 By Opponents — New England vs. Jaguars, 51 points (51-17), 9/27/15



OFFENSE

100 YARDS RUSHING

By Jaguars — T.J. Yeldon at Indianapolis (122 yards), 10/22/17 By Opponents — Todd Gurley of Los Angeles Rams (116 yards), 10/15/17

200 YARDS RUSHING

By Jaguars — Fred Taylor at Pittsburgh (234 yards), 11/19/00 By Opponents — Chris Johnson of Tennessee (228 yards), 11/1/09

300 YARDS PASSING

By Jaguars — Blake Bortles at Indianapolis (330 yards), 10/22/17 By Opponents — Ben Roethlisberger of Pittsburgh (312 yards), 10/8/17

400 YARDS PASSING

By Jaguars — Mark Brunell vs. St. Louis (421 yards), 9/10/00 By Opponents — Drew Brees of New Orleans (412 yards), 12/27/15

100 YARDS RECEIVING

By Jaguars — Allen Hurns at Indianapolis (101 yards), 10/22/17 By Opponents — Antonio Brown of Pittsburgh (157 yards), 10/8/17

200 YARDS RECEIVING

By Jaguars — Justin Blackmon at Houston (236 yards), 11/18/12 By Opponents — Josh Gordon of Cleveland (261 yards), 12/01/13

100 YARDS RUSHING IN A HALF

By Jaguars — Leonard Fournette at Pittsburgh (142 in 2nd half), 10/8/17
By Opponents — Bilal Powell of New York Jets (120 in 1st half), 10/1/17

TWO 100-YARD RUSHERS IN SAME GAME

By Jaguars — R. Jennings (109 yards) & M. Jones-Drew (101 yards) vs. Oakland, 12/12/10
By Opponents — None

OFFENSE

100 YARDS RECEIVING IN A HALF

By Jaguars — Allen Robinson vs. Tennessee (103 in 1st half), 12/24/16
By Opponents — Brandin Cooks of New Orleans (107 in 1st half), 12/27/15

TWO 100-YARD RECEIVERS IN SAME GAME

By Jaguars — A. Robinson (151 yards, TD) & A. Hurns (106 yards, 2 TDs) at New Orleans, 12/27/15 By Opponents — R. Matthews (115 yards) & J. Landry (110 yards) of Miami, 9/20/15

THREE TOUCHDOWNS IN A GAME

By Jaguars — Marcedes Lewis (3 receving) vs. Baltimore, 9/24/17 By Opponents — LaGarrette Blount (3 rushing) of New England, 9/28/15

FOUR TOUCHDOWNS IN A GAME

By Jaguars — Maurice Jones-Drew (2 rushing, 2 receiving) vs. Tampa Bay, 12/11/11 By Opponents — None

30 COMPLETIONS IN A GAME

By Jaguars — Blake Bortles vs. Houston (32-of-49 passes), 11/13/16 By Opponents — Ben Roethlisberger of Pittsburgh (33-of-55 passes), 10/8/17

THREE TOUCHDOWN PASSES

By Jaguars — Blake Bortles vs. Baltimore, 9/24/17 By Opponents — Philip Rivers of San Diego, 9/18/16

FOUR TOUCHDOWN PASSES

By Jaguars — Blake Bortles vs. Baltimore, 9/24/17 By Opponents — Philip Rivers of San Diego, 9/18/16

FIVE TOUCHDOWN PASSES

By Jaguars — Blake Bortles at Tennessee, 12/6/15 By Opponents — Drew Brees of New Orleans, 12/27/15

TWO TOUCHDOWN RECEPTIONS

By Jaguars — Marcedes Lewis vs. Baltimore, 9/24/17 By Opponents — Travis Benjamin of San Diego, 9/18/16

THREE TOUCHDOWN RECEPTIONS

By Jaguars — Marcedes Lewis vs. Baltimore, 9/24/17 By Opponents — Randy Moss of New England, 12/27/09

TWO TOUCHDOWNS RUSHING

By Jaguars — Leonard Fournette at Pittsburgh, 10/8/17 By Opponents — LeSean McCoy of Buffalo, 11/27/16

THREE TOUCHDOWNS RUSHING

By Jaguars — Maurice Jones-Drew vs. St. Louis, 10/18/09 By Opponents — LeGarrette Blount of New England, 9/27/15

TD PASS BY NON-QB

By Jaguars — Marqise Lee (20 yards) vs. Tennessee, 12/24/16 By Opponents — Willie Davis (22 yards) of Tennessee Oilers, 11/16/97

LAST TIME IT HAPPENED...



DEFENSE

INTERCEPTED PASS RETURNED FOR A TOUCHDOWN

By Jaguars — Barry Church (51 yards) & Telvin Smith (28 yards) at Pittsburgh, 10/8/17

By Opponents — Rafael Bush of Detroit (39 yards), 11/20/16

FUMBLE RETURNED FOR A TOUCHDOWN

By Jaguars — Myles Jack at New York Jets (81 yards), 10/1/17 By Opponents — Wesley Woodyard of Tennessee (3 yards), 12/6/15

TWO FORCED FUMBLES

By Jaguars — Yannick Ngakoue at Houston, 9/10/17 By Opponents — John Abraham of Atlanta, 12/15/11

TWO SACKS

By Jaguars — Y. Ngakoue (2.5) and Calais Campbell (2.0) at Indianapolis, 10/22/17

By Opponents — Marcell Dareus of Buffalo (2.0), 11/27/16

THREE SACKS

By Jaguars — Calais Campbell at Houston (4.0), 9/10/17 By Opponents — W. Mercilus (3.5) & J. Watt of Houston (3.0), 1/3/16

FOUR SACKS

By Jaguars — Calais Campbell at Houston (4.0), 9/10/17 By Opponents — Ryan Kerrigan of Washington (4.0), 9/14/14

ONE INTERCEPTION

By Jaguars — B. Church, T. Gipson (2), T. Smith, & J. Ramsey at Pittsburgh, 10/8/17
By Opponents — Cody Davis of Los Angeles Rams, 10/15/17

TWO INTERCEPTIONS

By Jaguars — Tashaun Gipson at Pittsburgh, 10/8/17 By Opponents — Casey Hayward of San Diego, 9/18/16

SAFETY

By Jaguars — Holding penalty on Dallas' K. Wilber enforced in the end zone, 11/9/14
By Opponents — 1.1 Watt of Houston (Sacked OB B. Bortles in the

By Opponents — J.J. Watt of Houston (Sacked QB B. Bortles in the end zone), 12/29/14

FOUR PASSES DEFENSED

By Jaguars — Jalen Ramsey at Pittsburgh, 10/8/17 By Opponents — Johnathan Joseph of Houston, 1/3/16

SPECIAL TEAMS

FIVE FIELD GOALS

By Jaguars — Josh Scobee at Buffalo, 10/10/10 By Opponents — Jeff Reed of Pittsburgh, 12/1/02 (six field goals)

55-YARD FIELD GOAL

By Jaguars — Josh Lambo vs. Cincinnati (56 yards), 11/5/17 By Opponents — Blair Walsh of Minnesota (55 yards), 9/9/12

50-YARD FIELD GOAL

By Jaguars — Josh Lambo vs. Cincinnati (56 yards), 11/5/17 By Opponents — Cairo Santos of Kansas City (51 yards), 11/6/16

KICKOFF RETURN FOR A TOUCHDOWN

By Jaguars — Marqise Lee at Houston (100 yards), 12/18/16 By Opponents — Pharoh Cooper of Los Angeles Rams (103 yards), 10/15/17

PUNT RETURN FOR A TOUCHDOWN

By Jaguars — Jaydon Mickens vs. Cincinnati (63 yards), 11/5/17 By Opponents — Andre Roberts of Detroit (55 yards), 11/20/16

BLOCKED FIELD GOAL ATTEMPT

By Jaguars — Tyson Alualu at New Orleans (Kai Forbath), 9/27/15 By Opponents — Linval Joseph of Minnesota (Jason Myers), 12/11/16

BLOCKED FIELD GOAL RETURNED FOR A TOUCHDOWN

By Jaguars — Chris Hudson (58 yards) vs. Pittsburgh, 9/22/97 By Opponents — Antrel Rolle of Arizona (83 yards), 9/20/09

BLOCKED PUNT RETURNED FOR A TOUCHDOWN

By Jaguars — Mike Harris (19 yards) at Tennessee, 12/30/12 By Opponents — Malcolm Brown (8 yards) of Los Angeles Rams, 10/15/17

BLOCKED PUNT

By Jaguars — Dan Skuta at Indianapolis (Pat McAfee), 1/1/17 By Opponents — Cory Littleton of Los Angeles Rams (Brad Nortman), 10/15/17

BLOCKED EXTRA POINT

By Jaguars — Tony Brackens vs. Cincinnati (Doug Pelfrey), 10/5/97 By Opponents — Bernard Pollard of Tennessee (Josh Scobee), 12/22/13

MISSED EXTRA POINT

By Jaguars — Jason Myers at Pittsburgh, 10/8/17 By Opponents — Kai Forbath of Minnesota, 12/11/16

TWO-POINT CONVERSION MADE

By Jaguars — B. Bortles pass to A.Robinson vs. Houston, 11/13/16 By Opponents — L. McCoy of Buffalo run, 11/27/16

TWO-POINT CONVERSION FAILED

By Jaguars — Blake Bortles at New Orleans (pass failed), 12/27/15 By Opponents — Joe Flacco of Baltimore (pass failed), 11/15/15

RECOVERED OWN ONSIDE KICK

By Jaguars — at Baltimore (J. Cyprien), 12/14/14 By Opponents — vs. Houston (Q. Demps), 12/27/11

2017 JAGUARS STATISTICS

Jacksonville Jaguars / Week 9 / Through Sunday, November 5, 2017 / Regular Season

Won 5, Lost 3									Rushing L.Fournette			No. 130	Yds 596	Avg 4.6	Long 90t	TD 6
0/40/2047	14/	20 7	,		at I lavo	ton Tox			C.Ivory			77	279	3.6	19	1
9/10/2017	W	29- 7				ton Tex			T.Yeldon			20	163	8.2	58t	1
9/17/2017	L	16- 3				see Tita			B.Bortles			26	157	6.0	27	0
9/24/2017	W	44- 7				re Rave			C.Grant			19	123	6.5	58	0
10/1/2017	L	20- 2				York Je			M.Lee			1	17	17.0	17	0
10/8/2017	W	30- 9				ourgh St		3	T.Bohanon			2	0	0.0	0	0
10/15/2017	L	17- 2				geles Ra			C.Henne			3	-3	-1.0	-1	0
10/22/2017	W	27-0				napolis										
11/5/2017	W	23- 7	'			ati Benç			Team			278	1332	4.8	90t	8
					Jackso	nville	Oppo	onent	Opponents			205	999	4.9	75t	6
Total First Dov	wns					166		130	Receiving			No.	Yds	Ava	Long	TD
Rushing						57		45	M.Lee			32	438	13.7	45	1
Passing						88		74	A.Hurns			29	376	13.0	50	2
Penalty						21		11	C.Ivory			19	177	9.3	29	1
3rd Down: Mad	de/Att				4	6/111	37	7/104	L.Fournette			15	136	9.1	28	1
3rd Down Pct.					4	1.4%	3	5.6%	K.Cole			11	158	14.4	52	0
4th Down: Mad	le/Att					4/6		1/6	M.Lewis			10	154	15.4	37	4
4th Down Pct.					6	6.7%	1	6.7%	T.Bohanon			6	43	7.2	14	1
Possession A	va.					32:09	2	27:51	J.O'Shaughr	10001		5	47	9.4	18	0
Total Net Yard						2939		2250	T.Yeldon	icssy		4	26	6.5	8	0
Avg. Per Game						367.4		281.3	C.Grant			3	41	13.7	28	0
Total Plays	-					526	•	493				2	28	14.0	20	0
Avg. Per Play						5.6		4.6	B.Koyack			1	26 17		17	
Net Yards Rus	shina					1332		999	A.Robinson			1		17.0		0
Avg. Per Game	-					166.5		124.9	A.Benn				12	12.0	12	0
Total Rushes	•					278		205	M.McCaffrey			1	4	4.0	4	0
Net Yards Pas	eina					1607		1251	Team			139	1657	11.9	52	10
Avg. Per Game	-					200.9		156.4	Opponents			147	1470	10.0	59	4
Sacked/Yards I						200.9 11/50		5/219	Interception	ıs		No.	Yds	Ava	Long	TD
Gross Yards	LUSI								T.Gipson			3	76	25.3	67	0
					22	1657		1470 3/147	T.Smith			2	30	15.0	28t	1
Attempts/Comp						7/139 8.6%			A.Bouye			2	19	9.5	19	0
Completion Po					5	5	5	8.1% 10	J.Ramsey			2	16	8.0	15	Ö
Had Intercepte					27	7/ 43.5	45	/ 44.9	B.Church			1	51	51.0	51t	1
Punts/Average					31		45		Team			10	192	19.2	67	2
Net Punting A	-				-	39.7		41.3	Opponents			5	50	10.0	31	ō
Penalties/Yard					5.	3/448	0	1/561	• • •			•	-		٠.	
Fumbles/Ball	LOST					9/4		11/6	Punting		Yds	Avg	Net	TB In	_	В
Touchdowns						23		12	B.Nortman	36	1609	44.7	39.7	2 14	4 62	1
Rushing						8		6	Team	37	1609	43.5	39.7	2 14	4 62	1
Passing						10		4	Opponents	45	2020	44.9	41.3	3 19	70	0
Returns						5		2	Punt Return		Re	t FC	Yds	Ava	Long	TD
Score By Peri	ods		Q1	Q2	Q3	Q4	ОТ	Pts		15			13	2.6	Long 7	0
Team			54	55	47	50	0	206	M.Lee		5					
Opponents			30	23	37	24	3	117	J.Mickens		3		82	27.3	63t	1
Scoring	TD	Ru	Pa	Rt	PAT	FG	2Pt	Pts	M.McCaffrey		1		0	0.0	0	0
J.Myers	0	0	0	0	15/17	11/15	0	48	C.Grant		(6	0	6	0
L.Fournette	7	6	1	0	0/0	0/0	0	42	K.Cole		(0	0	0	0
M.Lewis	4	0	4	0	0/0	0/0	0	24	Team		9		101	11.2	63t	1
J.Lambo	0	0	0	0	5/5	5/5	0	20	Opponents		5	14	100	11.1	46	0
C.Ivory	2	1	1	0	0/0	0/0	0	12	Kickoff Retu	ırns		No.	Yds	Ava	Long	TD
A.Hurns	2	0	2	0	0/0	0/0	0	12	C.Grant			5	123	24.6	29	0
T.Smith	1	0	0	1	0/0	0/0	0	6	K.Cole			2	26	13.0	14	0
M.Lee	1	0	1	0	0/0	0/0	Ö	6	T.Bohanon			1	14	14.0	14	0
D.Fowler	1	0	0	1	0/0	0/0	0	6	Team			8	163	20.4	29	Õ
T.Bohanon	1	0	1	0	0/0	0/0	0	6	Opponents			17	414		103t	1
B.Church	1	0	Ö	1	0/0	0/0	0	6	Opponents			"	714	44.4	1031	
T.Yeldon	1	1	0	0	0/0	0/0	0	6	Field Goals		1-19	20-29	30-	39 40-	49	50+
M.Jack	1	0	0	1	0/0	0/0	0	6	J.Myers		0/0	4/4	2/	3 5	/ 5	0/3
J.Mickens	1	0	0	1	0/0	0/0	0	6	J.Lambo		0/0	1/ 1	2/	2 1	/ 1	1/ 1
Team	23	8	10	5	20/22	16/20	0	206	Team		0/ 0	5/ 5	4/		/ 6	1/4
Opponents	23 12	6	4		12/12	11/12	0	206 117	Opponents		0/ 0	5/ 5			/ 5	1/ 1
• • •						11/12	U	117		D D						
2-Pt. Conversion									Fumbles Los					•		
Sacks: C.Camp 4.0, M.Jack 2.0									Opponent Fu D.Fowler 1, I					.Colvin 1,	i.Smith	11,

4.0, M.Jack 2.0, L.McCray 1.5, A.Jones 1.0, S.Day 1.0, B.Church 1.0, T.Smith 1.0, E.Ankou 0.5 **Team: 35.0, Opponents: 11.0**

Passing	Att	Cmp	Yds	Cmp%	Yds/Att	TD	TD%	Int	Int%	Long	Sack	Lost	Rating
B.Bortles	234	139	1657	59.4%	7.1	10	4.3%	5	2.1%	52	11/	50	86.4
C.Henne	2	0	0	0.0%	0.0	0	0.0%	0	0.0%	0	0/	0	39.6
M.Lee	1	0	0	0.0%	0.0	0	0.0%	0	0.0%	0	0/	0	39.6
Team	237	139	1657	58.6%	7.0	10	4.2%	5	2.1%	52	11/	50	85.4
Opponents	253	147	1470	58.1%	5.8	4	1.6%	10	4.0%	59	35/	219	63.5

2017 CHARGERS STATISTICS

Los Angeles Chargers / Week 8 / Through Sunday, October 29, 2017 / Regular Season

									1						_	
Won 3, Lost 5									Rushing			No . 131	Yds 526	Avg 4.0	Long 87t	TD 4
0/44/0047		04 0			4 D	D			I M.Gordon A.Ekeler			151	82	5.5		1
9/11/2017	L	21-2				er Bron			B.Oliver			20	61	3.1		0
9/17/2017	L	17- 1				olphins			T.Benjamin			5	41	8.2		0
9/24/2017	L	10- 2				City Ch			P.Rivers			7	1	0.2		0
10/1/2017	L W	24- 2 27- 2				lphia Ea	•		D.Watt			1	0	0.0		0
10/8/2017	W	27- 2 17- 1				York Gi and Rai			Team			179	711	4.0		5
10/15/2017 10/22/2017	W	21- 0				Bronco			Opponents			233	1081	4.6		5
10/22/2017	L V	13- 2				England		ioto	Opponents			200	1001	7.0	031	5
10/29/2017	L	13- 2	. 1				ıralıı	ULS	Receiving			No.	Yds		Long	TD
					Los An		Oppo	onent	K.Allen			40	548	13.7		1
Total First Dov	wno				Cila	rgers 154		157	M.Gordon			30	235	7.8		4
Rushing	WIIS					33		56	H.Henry			23	312	13.6		2
Passing						101		87	T.Williams			22	322	14.6		1
Penalty						20		14	T.Benjamin			19	304	16.0		3
3rd Down: Mad	lα/Δtt					35/97	10	9/116	A.Gates			15	144	9.6		1
3rd Down Pct.	ic/Att					6.1%		2.2%	A.Ekeler			14	102	7.3		1
4th Down: Mad	le/Δtt				O	3/6	7	2/8	B.Oliver			5	20	4.0		0
4th Down Pct.	10// 111				5	0.0%	2	5.0%	M.Williams			2	22	11.0		0
Possession A	va					27:18		32:42	D.Inman			2	9	4.5		0
Total Net Yard	•					2662		2696	S.McGrath			1	10	10.0		0
Avg. Per Game	-					332.8		337.0	Team			173	2028 1782	11.7		13 10
Total Plays					•	476	•	521	Opponents			173	1/82	10.3	401	10
Avg. Per Play						5.6		5.2	Interceptions			No.	Yds	Avg	Long	TD
Net Yards Rus	shina					711		1081	T.Williams			1	21	21.0	21	0
Avg. Per Game	_					88.9		135.1	T.Boston			1	15	15.0	15	0
Total Rushes						179		233	A.Phillips			1	4	4.0) 4	0
Net Yards Pas	sing					1951		1615	H.Pullard			1	1	1.0		0
Avg. Per Game	9				2	243.9	2	201.9	C.Hayward			1	-2	-2.0		0
Sacked/Yards I	Lost					11/77	26	6/167	Team			5	39	7.8		0
Gross Yards						2028		1782	Opponents			6	44	7.3	38	0
Attempts/Comp	oletions				286	5/173	262	2/173	Punting	No	Yds	Avg	Net	тв	n Lg	В
Completion Pct	t.				6	0.5%	6	6.0%	D.Kaser		2035	49.6	41.6		4 69	0
						6		5	Team			10.0				0
Had Intercepte	d									41	2035	49.6			4 69	0
Had Intercepte Punts/Average					41	/49.6	36	/46.6			2035 1676	49.6 46.6	41.6	5 1	4 69 20 63	0
Punts/Average Net Punting A	e vg.					41.6		41.1	Opponents		1676	46.6	41.6 41.1	5 1 2 2	0 63	0
Punts/Average Net Punting A Penalties/Yard	e vg. Is					41.6 1/473		41.1 1/520	Opponents Punt Returns		1676 R	46.6 et FC	41.6 41.1 Yds	5 1 2 2 Avg	0 63 Long	0 TD
Punts/Average Net Punting A Penalties/Yard Fumbles/Ball	e vg. Is					41.6 1/473 7/2		41.1 1/520 12/4	Opponents Punt Returns T.Benjamin		1676 R	46.6 et FC 6 13	41.6 41.1 Yds 156	5 1 2 2 Avg 9.8	20 63 Long 65t	0 TD 1
Punts/Average Net Punting A Penalties/Yard Fumbles/Ball Touchdowns	e vg. Is					41.6 1/473 7/2 19		41.1 1/520 12/4 15	Opponents Punt Returns T.Benjamin Team		1676 Re 1	46.6 et FC 6 13 6 13	41.6 41.1 Yds 156 156	5 1 2 2 Avg 9.8 9.8	20 63 Long 65t 65t	0 TD 1 1
Punts/Average Net Punting A Penalties/Yard Fumbles/Ball Touchdowns Rushing	e vg. Is					41.6 1/473 7/2 19 5		41.1 1/520 12/4 15 5	Opponents Punt Returns T.Benjamin		1676 Re 1	46.6 et FC 6 13	41.6 41.1 Yds 156	5 1 2 2 Avg 9.8	20 63 Long 65t 65t	0 TD 1
Punts/Average Net Punting A Penalties/Yard Fumbles/Ball Touchdowns Rushing Passing	e vg. Is					41.6 1/473 7/2 19 5 13		41.1 1/520 12/4 15 5 10	Opponents Punt Returns T.Benjamin Team	36	1676 Re 1	46.6 et FC 6 13 6 13	41.6 41.1 Yds 156 156	5 1 2 2 Avg 9.8 9.8	20 63 Long 65t 65t	0 TD 1 1
Punts/Average Net Punting A Penalties/Yard Fumbles/Ball Touchdowns Rushing Passing Returns	e vg. Is Lost				6′	41.6 1/473 7/2 19 5 13	6	41.1 1/520 12/4 15 5 10 0	Opponents Punt Returns T.Benjamin Team Opponents	36	1676 Re 1	46.6 et FC 6 13 6 13 26 2	41.6 41.1 Yds 156 156 231	5 1 2 2 Avg 9.8 9.8	Long 65t 65t 65t 31 Long	0 TD 1 1
Punts/Average Net Punting A Penalties/Yard Fumbles/Ball Touchdowns Rushing Passing Returns Score By Perio	e vg. Is Lost		Q1	Q2	6 ² Q3	41.6 1/473 7/2 19 5 13 1 Q4	6 [,] OT	41.1 1/520 12/4 15 5 10 0 Pts	Opponents Punt Returns T.Benjamin Team Opponents Kickoff Return	36	1676 Re 1	46.6 et FC 6 13 6 13 26 2 No.	41.6 41.1 Yds 156 156 231 Yds	5 1 2 2 Avg 9.8 9.8 8.9	Long 65t 65t 65t 31 Long 25	0 TD 1 1 0
Punts/Average Net Punting A Penalties/Yard Fumbles/Ball Touchdowns Rushing Passing Returns Score By Perio	e vg. Is Lost		21	54	Q3	41.6 1/473 7/2 19 5 13 1 Q4 61	6.4 OT 0	41.1 1/520 12/4 15 5 10 0 Pts 150	Opponents Punt Returns T.Benjamin Team Opponents Kickoff Return D.King	36	1676 Re 1	46.6 et FC 6 13 6 13 6 2 No. 7	41.6 41.1 Yds 156 156 231 Yds 138	5 1 2 2 Avg 9.8 9.8 8.9 Avg 19.7	20 63 Long 65t 65t 31 Long 25 22	0 TD 1 1 0 TD 0
Punts/Average Net Punting A Penalties/Yard Fumbles/Ball Touchdowns Rushing Passing Returns Score By Period Team Opponents	e vg. ds Lost		21 50	54 34	Q3 14 33	41.6 1/473 7/2 19 5 13 1 Q4 61 35	67 OT 0 0	41.1 1/520 12/4 15 5 10 0 Pts 150 152	Opponents Punt Returns T.Benjamin Team Opponents Kickoff Return D.King A.Ekeler	36	1676 Re 1	46.6 et FC 6 13 6 13 6 2 No. 7 5	41.6 41.1 Yds 156 156 231 Yds 138 85	5 1 2 2 Avg 9.8 9.8 8.9 Avg 19.7	20 63 Long 6 65t 6 65t 31 Long 25 22 19	0 TD 1 1 0 TD 0
Punts/Average Net Punting A Penalties/Yard Fumbles/Ball I Touchdowns Rushing Passing Returns Score By Perion Team Opponents Scoring	e vg. ds Lost ods	Ru	21 50 Pa	54 34 Rt	Q3 14 33 PAT	41.6 1/473 7/2 19 5 13 1 Q4 61 35 FG	67 OT 0 0 2Pt	41.1 1/520 12/4 15 5 10 0 Pts 150 152 Pts	Opponents Punt Returns T.Benjamin Team Opponents Kickoff Return D.King A.Ekeler M.Davis	36	1676 Re 1	46.6 et FC 6 13 6 13 e6 2 No. 7 5 2	41.6 41.1 Yds 156 231 Yds 138 85 36	5 1 2 2 9.8 9.8 8.9 19.7 17.0	20 63 Long 6 65t 6 65t 31 Long 25 22 19 6 25	0 TD 1 1 0 TD 0 0
Punts/Average Net Punting A Penalties/Yard Fumbles/Ball I Touchdowns Rushing Passing Returns Score By Perion Team Opponents Scoring M.Gordon	e vg. ds Lost ods	4	21 50 Pa 4	54 34 Rt 0	Q3 14 33 PAT 0/0	41.6 1/473 7/2 19 5 13 1 Q4 61 35 FG 0/0	OT 0 0 2Pt 0	41.1 1/520 12/4 15 5 10 0 Pts 150 152 Pts 48	Opponents Punt Returns T.Benjamin Team Opponents Kickoff Return D.King A.Ekeler M.Davis Team Opponents	36	1676 Re 1 1 2	46.6 et FC 6 13 6 13 26 2 No. 7 5 2 14 21	41.6 41.1 Yds 156 156 231 Yds 138 85 36 259 570	5 1 2 2 2 2 2 2 2 2 2 2 2 2 2 2 2 2 2 2	20 63 Long 6 65t 6 65t 31 Long 7 25 9 22 9 19 6 25 71	0 TD 1 1 0 TD 0 0 0 0
Punts/Average Net Punting A Penalties/Yard Fumbles/Ball I Touchdowns Rushing Passing Returns Score By Perion Team Opponents Scoring M.Gordon T.Benjamin	e vg. ds Lost TD 8 4	4 0	21 50 Pa 4 3	54 34 Rt 0 1	Q3 14 33 PAT 0/0 0/0	41.6 1/473 7/2 19 5 13 1 Q4 61 35 FG 0/0 0/0	67 OT 0 0 2Pt 0	41.1 1/520 12/4 15 5 10 0 Pts 150 152 Pts 48 24	Opponents Punt Returns T.Benjamin Team Opponents Kickoff Return D.King A.Ekeler M.Davis Team Opponents Field Goals	36	1676 Re 1 1 2	46.6 et FC 6 13 6 13 7 7 5 2 14 21 20-29	41.6 41.1 Yds 156 231 Yds 138 85 36 259 570	5 1 2 2 Avg 9.8 9.8 8.9 19.7 17.0 18.0 18.8 27.1	Long 6 65t 6 65t 1 31 Long 25 22 29 1 29 6 25 71	0 TD 1 1 0 TD 0 0 0 0 0
Punts/Average Net Punting A Penalties/Yard Fumbles/Ball I Touchdowns Rushing Passing Returns Score By Period Team Opponents Scoring M.Gordon T.Benjamin N.Novak	e vg. ds Lost ods TD 8 4 0	4 0 0	21 50 Pa 4 3 0	54 34 Rt 0 1	Q3 14 33 PAT 0/0 0/0 9/9	41.6 1/473 7/2 19 5 13 1 Q4 61 35 FG 0/0 0/0 3/5	0 0 2Pt 0 0	41.1 1/520 12/4 15 5 10 0 Pts 150 152 Pts 48 24 18	Opponents Punt Returns T.Benjamin Team Opponents Kickoff Return D.King A.Ekeler M.Davis Team Opponents Field Goals Y.Koo	36	1676 R ₁ 1 1 2 1-19 0/ 0	46.6 et FC 6 13 6 13 6 2 No. 7 5 2 14 21 20-29 2/2	41.6 41.1 Yds 156 231 Yds 138 85 36 259 570 30-3	5 1 2 2 Avg 9.8 9.8 8.9 19.7 17.0 18.0 18.1 27.1	Long 65t 65t 65t 25 25 22 19 5 25 71	0 TD 1 1 0 TD 0 0 0 0 0 50+ 0/0
Punts/Average Net Punting A Penalties/Yard Fumbles/Ball I Touchdowns Rushing Passing Returns Score By Perio Team Opponents Scoring M.Gordon T.Benjamin N.Novak Y.Koo	evg. ds Lost ods TD 8 4 0 0	4 0 0 0	21 50 Pa 4 3 0	54 34 Rt 0 1 0	Q3 14 33 PAT 0/0 0/0 9/9 9/9	41.6 1/473 7/2 19 5 13 1 Q4 61 35 FG 0/0 0/0 3/5 3/6	OT 0 0 2Pt 0 0 0 0 0 0	41.1 1/520 12/4 15 5 10 0 Pts 150 152 Pts 48 24 18	Opponents Punt Returns T.Benjamin Team Opponents Kickoff Return D.King A.Ekeler M.Davis Team Opponents Field Goals Y.Koo N.Novak	36	1676 R: 1 1 2 1-19 0/ 0 0/ 0	46.6 et FC 6 13 6 13 6 2 No. 7 5 2 14 21 20-29 2/ 2 1/ 1	41.6 41.1 Yds 156 156 231 Yds 138 85 36 259 570 30-3 0/ 2/	5 1 2 2 Avg 9.8 9.8 8.9 19.7 17.0 18.0 18.5 27.1	Long 65t 65t 65t 25 22 19 25 71 249 1/4 0/1	0 TD 1 1 0 TD 0 0 0 0 0 50+ 0/0 0/1
Punts/Average Net Punting A Penalties/Yard Fumbles/Ball I Touchdowns Rushing Passing Returns Score By Perior Team Opponents Scoring M.Gordon T.Benjamin N.Novak Y.Koo H.Henry	evg. ds Lost ods TD 8 4 0 0 2	4 0 0 0 0	21 50 Pa 4 3 0 0	54 34 Rt 0 1 0 0	Q3 14 33 PAT 0/0 0/0 9/9 9/9 0/0	41.6 1/473 7/2 19 5 13 1 Q4 61 35 FG 0/0 0/0 3/5 3/6 0/0	67 0 0 2Pt 0 0 0	41.1 1/520 12/4 15 5 10 0 Pts 150 152 Pts 48 24 18 18	Opponents Punt Returns T.Benjamin Team Opponents Kickoff Return D.King A.Ekeler M.Davis Team Opponents Field Goals Y.Koo N.Novak Team	36	1676 Ro 1 1 2 1-19 0/ 0 0/ 0 0/ 0	46.6 et FC 6 13 6 13 6 2 No. 7 5 2 14 21 20-29 2/2 1/1 3/3	41.6 41.1 Yds 156 156 231 Yds 138 85 36 259 570 30-3 0/ 2/ 2/	5 1 2 2 Avg 9.8 8.9 19.7 17.0 18.0 18.5 27.1	20 63 Long 6 65t 6 65t 7 25 9 22 9 19 6 25 71 1-49 1/4 0/1	0 TD 1 1 0 TD 0 0 0 0 0 0 0 0 0 0 0
Punts/Average Net Punting A Penalties/Yard Fumbles/Ball Touchdowns Rushing Passing Returns Score By Perion Team Opponents Scoring M. Gordon T. Benjamin N. Novak Y. Koo H. Henry A. Ekeler	evg. is Lost ods TD 8 4 0 0 2 2	4 0 0 0 0 1	21 50 Pa 4 3 0 0 2	54 34 Rt 0 1 0 0 0	Q3 14 33 PAT 0/0 0/0 9/9 9/9 0/0 0/0	41.6 1/473 7/2 19 5 13 1 Q4 61 35 FG 0/0 0/0 3/5 3/6 0/0 0/0	6′ OT 0 0 2Pt 0 0 0 0 0 0 0	41.1 1/520 12/4 15 5 10 0 Pts 150 152 Pts 48 24 18 18 12	Opponents Punt Returns T.Benjamin Team Opponents Kickoff Return D.King A.Ekeler M.Davis Team Opponents Field Goals Y.Koo N.Novak Team Opponents	36 ns	1676 Ro 1 2 1-19 0/ 0 0/ 0 0/ 0 0/ 0	46.6 et FC 6 13 6 13 6 2 No. 7 5 2 14 21 20-29 2/2 1/1 3/3 4/4	41.6 41.1 Yds 156 156 231 Yds 138 85 36 259 570 30-3 0/ 2/ 4/	5 1 2 2 Avg 9.8 9.8 8.9 19.7 17.0 18.0 18.5 27.1 89 40 0 2 2	Long 65t 65t 65t 25 22 19 25 71 249 1/4 0/1	0 TD 1 1 0 TD 0 0 0 0 0 50+ 0/0 0/1
Punts/Average Net Punting A Penalties/Yard Fumbles/Ball Touchdowns Rushing Passing Returns Score By Perio Team Opponents Scoring M.Gordon T.Benjamin N.Novak Y.Koo H.Henry A.Ekeler T.Williams	e vg. is Lost ods TD 8 4 0 0 2 2 1	4 0 0 0 0 1	21 50 Pa 4 3 0 0 2 1	54 34 Rt 0 1 0 0 0 0	Q3 14 33 PAT 0/0 0/0 9/9 9/9 0/0 0/0 0/0	41.6 1/473 7/2 19 5 13 1 Q4 61 35 FG 0/0 0/0 3/5 3/6 0/0 0/0	OT 0 0 0 0 0 0 0 0 0 0 0 0 0 0 0 0 0 0 0	41.1 1/520 12/4 15 5 10 0 Pts 150 152 Pts 48 24 18 18 12 12 6	Opponents Punt Returns T.Benjamin Team Opponents Kickoff Return D.King A.Ekeler M.Davis Team Opponents Field Goals Y.Koo N.Novak Team Opponents Funbles Lost:	36 ns	1-19 0/0 0/0 0/0 0/0 rs 1, Ty	46.6 et FC 6 13 6 13 6 2 No. 7 5 2 14 21 20-29 2/2 1/1 3/3 4/4	41.6 41.1 Yds 156 231 Yds 138 85 36 259 570 30-3 0/ 2/ 4/	5 1 2 2 Avg 9.8 9.8 8.9 19.7 17.0 18.0 18.5 27.1 89 40 0 2 2 4	Long Long 6 65t 6 65t 7 25 9 22 9 19 6 25 71 1-49 1/ 4 1/ 4 1/ 5 1/ 5	0 TD 1 1 0 TD 0 0 0 0 0 0 0 0 0 0 0
Punts/Average Net Punting A Penalties/Yard Fumbles/Ball I Touchdowns Rushing Passing Returns Score By Perion Team Opponents Scoring M.Gordon T.Benjamin N.Novak Y.Koo H.Henry A.Ekeler T.Williams A.Gates	e vg. is Lost Ods TD 8 4 0 0 2 2 1 1 1	4 0 0 0 0 1 0	21 50 Pa 4 3 0 0 2 1 1	54 34 Rt 0 1 0 0 0 0 0	Q3 14 33 PAT 0/0 0/0 9/9 9/9 0/0 0/0 0/0 0/0	41.6 1/473 7/2 19 5 13 1 Q4 61 35 FG 0/0 0/0 3/5 3/6 0/0 0/0 0/0	OT 0 0 2Pt 0 0 0 0 0 0 0 0 0 0 0 0 0 0 0 0 0 0 0	41.1 1/520 12/4 15 5 10 0 Pts 150 152 Pts 48 24 18 18 12 12 6 6	Opponents Punt Returns T.Benjamin Team Opponents Kickoff Return D.King A.Ekeler M.Davis Team Opponents Field Goals Y.Koo N.Novak Team Opponents Fumbles Lost: Opponent Fum	P.Rive	1-19 0/0 0/0 0/0 0/0 rs 1, Ty	46.6 et FC 6 13 6 13 6 2 No. 7 5 2 14 21 20-29 2/ 2 1/ 1 3/ 3 4/ 4 // Williams es: M.Ing	41.6 41.1 Yds 156 231 Yds 138 85 36 259 570 30-3 0/ 2/ 4/	5 1 2 2 Avg 9.8 9.8 8.9 19.7 17.0 18.0 18.5 27.1 89 40 0 2 2 4	Long Long 6 65t 6 65t 7 25 9 22 9 19 6 25 71 1-49 1/ 4 1/ 4 1/ 5 1/ 5	0 TD 1 1 0 TD 0 0 0 0 0 0 0 0 0 0 0
Punts/Average Net Punting A Penalties/Yard Fumbles/Ball I Touchdowns Rushing Passing Returns Score By Perio Team Opponents Scoring M.Gordon T.Benjamin N.Novak Y.Koo H.Henry A.Ekeler T.Williams A.Gates K.Allen	e vg. ds Lost Ods TD 8 4 0 0 2 2 1 1 1 1 1	4 0 0 0 0 1 0 0	21 50 Pa 4 3 0 0 2 1 1 1	54 34 Rt 0 1 0 0 0 0 0 0	Q3 14 33 PAT 0/0 0/0 9/9 9/9 0/0 0/0 0/0 0/0	41.6 1/473 7/2 19 5 13 1 Q4 61 35 FG 0/0 0/0 3/5 3/6 0/0 0/0 0/0 0/0	6 OT 0 0 0 0 0 0 0 0 0 0 0 0 0 0 0 0 0 0	41.1 1/520 12/4 15 5 10 0 Pts 150 152 Pts 48 24 18 18 12 12 6 6	Opponents Punt Returns T.Benjamin Team Opponents Kickoff Return D.King A.Ekeler M.Davis Team Opponents Field Goals Y.Koo N.Novak Team Opponents Funbles Lost:	P.Rive	1-19 0/0 0/0 0/0 0/0 rs 1, Ty	46.6 et FC 6 13 6 13 6 2 No. 7 5 2 14 21 20-29 2/ 2 1/ 1 3/ 3 4/ 4 // Williams es: M.Ing	41.6 41.1 Yds 156 231 Yds 138 85 36 259 570 30-3 0/ 2/ 4/	5 1 2 2 Avg 9.8 9.8 8.9 19.7 17.0 18.0 18.5 27.1 89 40 0 2 2 4	Long Long 6 65t 6 65t 7 25 9 22 9 19 6 25 71 1-49 1/ 4 1/ 4 1/ 5 1/ 5	0 TD 1 1 0 TD 0 0 0 0 0 0 0 0 0 0 0
Punts/Average Net Punting A Penalties/Yard Fumbles/Ball I Touchdowns Rushing Passing Returns Score By Perion Team Opponents Scoring M.Gordon T.Benjamin N.Novak Y.Koo H.Henry A.Ekeler T.Williams A.Gates K.Allen Team	e vg. ds Lost Ods TD 8 4 0 0 2 2 1 1 1 1 19	4 0 0 0 0 1 0 0 0 5	21 50 Pa 4 3 0 0 2 1 1 1 1 1	54 34 Rt 0 1 0 0 0 0 0 0 0 1	Q3 14 33 PAT 0/0 0/0 9/9 9/9 0/0 0/0 0/0 0/0 0/0	41.6 1/473 7/2 19 5 13 1 Q4 61 35 FG 0/0 0/0 3/5 3/6 0/0 0/0 0/0 0/0 0/0 0/0	OT 0 0 0 0 0 0 0 0 0 0 0 0 0 0 0 0 0 0 0	41.1 1/520 12/4 15 5 10 0 Pts 150 152 Pts 48 24 18 18 12 6 6 6 6	Opponents Punt Returns T.Benjamin Team Opponents Kickoff Return D.King A.Ekeler M.Davis Team Opponents Field Goals Y.Koo N.Novak Team Opponents Fumbles Lost: Opponent Fum	P.Rive	1-19 0/0 0/0 0/0 0/0 rs 1, Ty	46.6 et FC 6 13 6 13 6 2 No. 7 5 2 14 21 20-29 2/ 2 1/ 1 3/ 3 4/ 4 // Williams es: M.Ing	41.6 41.1 Yds 156 231 Yds 138 85 36 259 570 30-3 0/ 2/ 4/	5 1 2 2 Avg 9.8 9.8 8.9 19.7 17.0 18.0 18.5 27.1 89 40 0 2 2 4	Long Long 6 65t 6 65t 7 25 9 22 9 19 6 25 71 1-49 1/ 4 1/ 4 1/ 5 1/ 5	0 TD 1 1 0 TD 0 0 0 0 0 0 0 0 0 0 0
Punts/Average Net Punting A Penalties/Yard Fumbles/Ball I Touchdowns Rushing Passing Returns Score By Perio Team Opponents Scoring M.Gordon T.Benjamin N.Novak Y.Koo H.Henry A.Ekeler T.Williams A.Gates K.Allen	e vg. ds Lost ods TD 8 4 0 0 2 2 1 1 1 1 19 15	4 0 0 0 0 1 0 0 5 5	21 50 Pa 4 3 0 0 2 1 1 1 1 1 13	54 34 Rt 0 1 0 0 0 0 0 0 0 1 0	Q3 14 33 PAT 0/0 0/0 9/9 9/9 0/0 0/0 0/0 0/0 18/18 13/14	41.6 1/473 7/2 19 5 13 1 Q4 61 35 FG 0/0 0/0 3/5 3/6 0/0 0/0 0/0 0/0	6 OT 0 0 0 0 0 0 0 0 0 0 0 0 0 0 0 0 0 0	41.1 1/520 12/4 15 5 10 0 Pts 150 152 Pts 48 24 18 18 12 12 6 6	Opponents Punt Returns T.Benjamin Team Opponents Kickoff Return D.King A.Ekeler M.Davis Team Opponents Field Goals Y.Koo N.Novak Team Opponents Fumbles Lost: Opponent Fum	P.Rive	1-19 0/0 0/0 0/0 0/0 rs 1, Ty	46.6 et FC 6 13 6 13 6 2 No. 7 5 2 14 21 20-29 2/ 2 1/ 1 3/ 3 4/ 4 // Williams es: M.Ing	41.6 41.1 Yds 156 231 Yds 138 85 36 259 570 30-3 0/ 2/ 4/	5 1 2 2 Avg 9.8 9.8 8.9 19.7 17.0 18.0 18.5 27.1 89 40 0 2 2 4	Long Long 6 65t 6 65t 7 25 9 22 9 19 6 25 71 1-49 1/ 4 1/ 4 1/ 5 1/ 5	0 TD 1 1 0 TD 0 0 0 0 0 0 0 0 0 0 0

Sacks: M.Ingram 8.5, J.Bosa 8.5, C.McCain 5.0, D.Philon 3.0,

D.King 1.0 Team: 26.0, Opponents: 10.0

Passing	Att	Cmp	Yds	Cmp%	Yds/Att	TD	TD%	Int	Int%	Long	Sack	Lost	Rating
P.Rivers	286	173	2028	60.5%	7.1	13	4.5%	6	2.1%	75t	11/	77	88.4
Team	286	173	2028	60.5%	7.1	13	4.5%	6	2.1%	75t	11/	77	88.4
Opponents	262	173	1782	66.0%	6.8	10	3.8%	5	1.9%	48t	26/	167	90.2



ROSTER INFORMATION REGULAR SEASON WEEK 10 VS. LOS ANGELES CHARGERS

JAGUARS 2017 ALPHABETICAL ROSTER

			JAU	JUAIN	3 ZUI/	ALIT	IAD	ELIPAL KOSIE	N	
NO	NAME	POS	HT	WT	DOB	AGE	EXP	COLLEGE	HOMETOWN	HOW ACQ
54	Ankou, Eli	DT	6-3	325	6/8/94	23	R	UCLA	Ottawa, Ontario, Can	W (Hou.)-'17
17	Benn, Arrelious	WR	6-2	228	9/8/88	29	7	Illinois	Washington, D.C.	FA-'16
40	Bohanon, Tommy	FB	6-1	246	9/10/90	27	4	Wake Forest	Fort Myers, Fla.	FA-'17
5	Bortles, Blake	QB	6-5	236	4/28/92	25	4	Central Florida	Oviedo, Fla.	D1-'14
21	Bouye, A.J.	СВ	6-0	191	8/16/91	26	5	Central Florida	Tucker, Ga.	UFA (Hou.)-'17
53	Brown, Blair	LB	6-0	238	5/27/94	23	R	Ohio	Moreno Valley, Calif.	D5-'17
93	Campbell, Calais	DL	6-8	300	9/1/86	31	10	Miami (Fla.)	Aurora, Co.	UFA (Ari.)-'17
60	Cann, A.J.	OL	6-3	315	10/23/91	26	3	South Carolina	Bamberg, S.C.	D3-'15
42	Church, Barry	S	6-2	218	2/11/88	29	8	Toledo	Pittsburgh, Pa.	UFA (Dal.)-'17
84	Cole, Keelan	WR	6-1	194	4/20/93	24	R	Kentucky Wesleyan	Louisville, Ky.	FA-'17
22	Colvin, Aaron	СВ	6-0	193	10/2/91	26	4	Oklahoma	Tulsa, Okla.	D4'-14
99	Dareus, Marcell	DT	6-3	331	3/13/90	27	7	Alabama	Birmingham, Ala.	T (Buf.)-'17
92	Day, Sheldon	DT	6-1	294	7/1/94	23	2	Notre Dame	Indianapolis, Ind.	D4-'16
27	Fournette, Leonard	RB	6-0	228	1/18/95	22	R	Louisiana State	New Orleans, La.	D1-17
56	Fowler Jr., Dante	DE	6-3	255	8/3/94	23	3	Florida	St. Petersburg, Fla.	D1-'15
39	Gipson, Tashaun	S	5-11	212	8/7/90	27	6	Wyoming	Dallas, Texas	UFA (Cle.)-'16
30	Grant, Corey	RB	5-11	203	12/19/91	25	3	Auburn	Opelika, Ala.	FA-'15
7	Henne, Chad	QB	6-3	222	7/2/85	32	10	Michigan	Wyomissing, Pa.	UFA (Mia.)-'12
88	Hurns, Allen	WR	6-3	201	11/12/91	25	4	Miami (Fla.)	Miami, Fla.	FA-'14
33	Ivory, Chris	RB	6-0	223	3/22/88	29	8	Tiffin	Longview, Texas	UFA (NYJ)-'16
44	Jack, Myles	LB	6-1	244	9/3/95	22	2	UCLA	Scottsdale, Ariz.	D2-'16
97	Jackson, Malik	DL	6-5	290	1/11/90	27	6	Tennessee	Van Nuys, Calif.	UFA (Den.)-'16
95	Jones, Abry	DT	6-4	318	9/8/91	26	5	Georgia	Warner Robins, Ga.	FA-'13
83	Koyack, Ben	TE	6-5	258	4/9/93	24	2	Notre Dame	Oil City, Pa.	D7-'15
4	Lambo, Josh	K	6-0	215	11/19/90	26	3	Texas A&M	Lansing, Mich.	FA-'17
11	Lee, Marqise	WR	6-0	196	11/25/91	25	4	Southern California	Inglewood, Calif.	D2-'14
89	Lewis, Marcedes	TE	6-6	267	5/19/84	33	12	UCLA	Long Beach, Calif.	D1-'06
65	Linder, Brandon	OL	6-6	315	1/25/92	25	4	Miami (Fla.)	Southwest Ranches, Fla.	D3-'14
55	McCray, Lerentee	LB	6-3	249	8/26/90	27	5	Florida	Ocala, Fla.	UFA (Buf.)-'17
85	Mickens, Jaydon	WR	5-11	170	4/21/94	23	1	Washington	Los Angeles, Calif.	PS-'17
31	Myrick, Jalen	СВ	5-11	200	2/27/95	22	R	Minnesota	Bloomingdale, Ga.	D7a-'17
91	Ngakoue, Yannick	DE	6-2	246	3/31/95	22	2	Maryland	Bowie, Md.	D3-'16
3	Nortman, Brad	Р	6-2	214	9/12/89	28	6	Wisconsin	Brookfield, Wis.	UFA (Car.)-'16
77	Omameh, Patrick	OL	6-4	327	12/29/89	27	5	Michigan	Columbus, Ohio	FA-'16
80	O'Shaughnessy, James		6-4	245	1/14/92	25	3	Illinois State	Naperville, III.	W (N.E.)-'17
43	Overton, Matt	LS	6-1	243	7/6/85	32	6	Western Washington	San Leandro, Calif	FA-'17
78	Parnell, Jermey	OL	6-6	326	7/20/86	31	7	Mississippi	Blytheville, Ark.	UFA (Dal.)-'15
23	Patmon, Tyler	СВ	5-10	188	1/26/91	26	3	Oklahoma State	Round Rock, Texas	FA-'17
52	Payne, Donald	LB	5-11	217	7/12/94	23	R	Stetson University	Fayetteville, Ga.	W (Bal.)-'17
75	Poehls, William	OL	6-8	344	11/27/91	25	1	Montana	Chandler, Ariz.	W (Chi.)-'17
51	Posluszny, Paul	LB	6-2	232	10/10/84	33	11	Penn State	Aliquippa, Pa.	UFA (Buf.)-'11
20	Ramsey, Jalen	СВ	6-1	208	10/24/94	23	2	Florida State	Smyrna, Tenn.	D1-'16
64	Reed, Chris	OL	6-5	310	7/22/92	25	2	Minnesota State	Omaha, Neb.	FA-'17
74	Robinson, Cam	OL	6-6	320	10/9/95	22	R	Alabama	Monroe, La.	D2-'17
69	Shatley, Tyler	OL	6-3	310	5/5/91	26	3	Clemson	Icard, N.C.	FA-'14
50	Smith, Telvin	LB	6-3	215	4/11/91	26	4	Florida State	Valdosta, Ga.	D5a-'14
94	Smoot, Dawuane	DE	6-3	264	3/2/95	22	R	Illinois	Groveport, Ohio	D3-'17
10	Strong, Jaelen	WR	6-2	220	1/25/94	23	3	Arizona State	Philadelphia, Pa.	W (Hou.)-'17
25	Thompson, Peyton	S	5-10	184	9/26/90	27	3	San Jose State	Sacramento, Calif.	FA-'14
73	Walker, Josh	OL	6-5	330	6/2/91	26	3	Middle Tennessee State	Spring City, Ten.	FA-'17
72	Wells, Josh	OL	6-6	306	2/14/91	26	3	James Madison	Mechanicsville, Va.	FA-'14
26	Wilson, Jarrod	S	6-2	210	2/9/94	23	2	Michigan	Akron, Ohio	FA-'16
24	Yeldon, T.J.	RB	6-1	223	10/2/93	24	3	Alabama	Daphne, Ala.	D2-'15
	•								• '	

Head Coach: Doug Marrone

Assistants: Joe DeCamillis (Special Teams Coordinator), Nathaniel Hackett (Offensive Coordinator), Tom Myslinski (Strength and Conditioning Coordinator), Todd Wash (Defensive Coordinator), Mark Collins (Linebackers Coach), Joe Danna (Assistant Secondary Coach), John Donovan (Offensive Quality Control Coach), Perry Fewell (Secondary Coach), Pat Flaherty (Offensive Line Coach), Marion Hobby (Defensive Line Coach), Jess Langvardt (Strength and Conditioning Associate), Mike Mallory (Assistant Special Teams Coordinator), Keenan McCardell (Wide Receivers Coach), Ron Middleton (Tight Ends/Assistant Special Teams Coach), Scott Milanovich (Quarterbacks Coach), Eric Price (Offense-Research), Jason Rebrovich (Assistant Defensive Line Coach), Mike Rutenberg (Defensive Assistant), Cedric Scott (Assistant Strength and Conditioning Coach), Tony Sparano Jr. (Assistant Offensive Line Coach), Tyrone Wheatley (Running Backs Coach).

JAGUARS 2017 NUMERICAL ROSTER

11/7/2017

NO	NAME	POS	нт	WT	DOB	AGE	EXF	COLLEGE	HOMETOWN	11/7/2017 HOW ACQ
3	Brad Nortman	P	6-2	214	9/12/89	28	6	Wisconsin	Brookfield, Wis.	UFA (Car.)-'16
4	Josh Lambo	K	6-0	215	11/19/90	26	3	Texas A&M	Lansing, Mich.	FA-'17
5	Blake Bortles	QB	6-5	236	4/28/92	25	4	Central Florida	Oviedo, Fla.	D1-'14
7	Chad Henne	QB	6-3	222	7/2/85	32	10	Michigan	Wyomissing, Pa.	UFA (Mia.)-'12
10	Jaelen Strong	WR	6-2	220	1/25/94	23	3	Arizona State	Philadelphia, Pa.	W (Hou.)-'17
11	Marqise Lee	WR	6-0	196	11/25/91	25	4	Southern California	Inglewood, Calif.	D2-'14
17	Arrelious Benn	WR	6-2	228	9/8/88	29	7	Illinois	Washington, D.C.	FA-'16
20	Jalen Ramsey	СВ	6-1	208	10/24/94	23	2	Florida State	Smyrna, Tenn.	D1-'16
21	A.J. Bouye	СВ	6-0	191	8/16/91	26	5	Central Florida	Tucker, Ga.	UFA (Hou.)-'17
22	Aaron Colvin	СВ	6-0	193	10/2/91	26	4	Oklahoma	Tulsa, Okla.	D4-'14
23	Tyler Patmon	СВ	5-10	188	1/26/1991	26	3	Oklahoma State	Round Rock, Texas	FA-'17
24	T.J. Yeldon	RB	6-1	223	10/2/93	24	3	Alabama	Daphne, Ala.	D2-'15
25	Peyton Thompson	S	5-10	184	9/26/90	27	3	San Jose State	Sacramento, Calif.	FA-'14
26	Jarrod Wilson	S	6-2	210	1/23/94	23	2	Michigan	Akron, Ohio	FA-'16
27	Leonard Fournette	RB	6-0	228	1/18/95	22	R	Louisiana State	New Orleans, La.	D1-'17
30	Corey Grant	RB	5-11	203	12/19/91	25	3	Auburn	Opelika, Ala.	FA-'15
31	Jalen Myrick	СВ	5-11	200	2/27/95	22	R	Minnesota	Bloomingdale, Ga.	D7a-'17
33	Chris Ivory	RB	6-0	223	3/22/88	29	8	Tiffin	Longview, Texas	UFA (NYJ)-'16
39	Tashaun Gipson	S	5-11	212	8/7/90	27	6	Wyoming	Dallas, Texas	UFA (Cle.)-'16
40	Tommy Bohanon	FB	6-1	246	9/10/90	27	4	Wake Forest	Fort Myers, Fla.	FA-'17
42	Barry Church	S	6-2	218	2/11/88	29	8	Toledo	Pittsburgh, Pa.	UFA (Dal.)-'17
43	Matt Overton	LS	6-1	243	7/6/85	32	6	Western Washington	San Leandro, Calif.	FA-'17
44	Myles Jack	LB	6-1	244	9/3/95	22	2	UCLA	Scottsdale, Ariz.	D2-'16
50	Telvin Smith	LB	6-3	215	4/11/91	26	4	Florida State	Valdosta, Ga.	D5a-'14
51	Paul Posluszny	LB	6-2	232	10/10/84	33	11	Penn State	Aliquippa, Pa.	UFA (Buf.)-'11
52	Donald Payne	LB	5-11	217	7/12/94	23	R	Stetson University	Fayetteville, Ga.	W (Bal.)-'17
53	Blair Brown	LB	6-0	238	5/27/94	23	R	Ohio	Moreno Valley, Calif.	D5-'17
54	Eli Ankou	DT	6-3	325	6/8/94	23	R	UCLA	Ottawa, Ontario, Can	W (Hou.)-'17
55	Lerentee McCray	LB	6-3	249	8/26/90	27		Florida	Ocala, Fl.	UFA (Buf.)-'17
56	Dante Fowler Jr.	DE	6-3	255	8/3/94	23	3	Florida	St. Petersburg, Fla.	D1-'15
60	A.J. Cann	OL	6-3	325	10/23/91	26	3	South Carolina	Bamberg, S.C.	D3-'15
64	Chris Reed	OL	6-5	310	7/22/92	25	2	Minnesota State	Omaha, Neb.	FA-'17
65	Brandon Linder	OL	6-6	315	1/25/92	25	4	Miami (Fla.)	Southwest Ranches, Fla.	D3-'14
69	Tyler Shatley	OL	6-3	310	5/5/91	26	3	Clemson	Icard, N.C.	FA-'14
72	Josh Wells	OL	6-6	306	2/14/91	26	3	James Madison	Mechanicsville, Va.	FA-'14
73	Josh Walker	OL	6-5	330	6/2/91	26	3	Middle Tennessee State	Spring City, Ten.	FA-'17
73 74	Cam Robinson	OL	6-6	320	10/9/95	22	R	Alabama	Monroe, La.	D2-'17
75	William Poehls	OL	6-8	344	11/27/91	25	1	Montana	Chandler, Ariz.	W (Chi.)-'17
73 77	Patrick Omameh	OL	6-4	327	12/29/89	27	5	Michigan	Columbus, Ohio	FA-'16
78	Jermey Parnell	OL	6-6	326	7/20/86	31	7	Mississippi	Blytheville, Ark.	UFA (Dal.)-'15
80	James O'Shaughnessy	TE	6-4	245	1/14/1992	25	3	Illinois State	Naperville, III.	W (N.E.)-'17
83	Ben Koyack	TE	6-5	258	4/9/93	24	2	Notre Dame	Oil City, Pa.	D7-'15
84	Keelan Cole	WR	6-1	194	4/20/93	24	R	Kentucky Wesleyan	Louisville, Ky.	FA-'17
85	Jaydon Mickens	WR	5-11	170	4/21/94	23	1	Washington	Los Angeles, Calif.	PS-'17
88	Allen Hurns	WR	6-3	201	11/12/91	25 25	4	Miami (Fla.)	Miami, Fla.	FA-'14
89	Marcedes Lewis	TE	6-6	267	5/19/84	33		UCLA	Long Beach, Calif.	D1-'06
91	Yannick Ngakoue	DE	6-2	246	3/31/95	22	2	Maryland	Bowie, Md.	D3-'16
92	Sheldon Day	DT	6-1	294	7/1/94	23	2	Notre Dame	Indianapolis, Ind.	D4-'16
93	Calais Campbell	DL	6-8	300	9/1/86	31			Aurora, Co.	UFA (Ari.)-'17
93 94	Dawuane Smoot	DE	6-3	264	3/2/95	22	R	Illinois	Groveport, Ohio	D3-'17
95	Abry Jones	DT	6-4	318	9/8/91	26	5	Georgia	Warner Robins, Ga.	FA-'13
95 97	Malik Jackson	DL	6-5	290	1/11/90	27	6	Tennessee	Van Nuys, Calif.	UFA (Den.)-'16
			6-3			27			-	
99	Marcell Dareus	DT	6-3	331	3/13/90		7 ice	Alabama Squad	Birmingham, Ala.	T (Buf.)-'17
18	Larry Pinkard	WR	6-0	196	2/25/92	25	1	Old Dominion	Washington, D.C.	P.S'17
19	Montay Crockett	WR	6-0	180	12/11/93	23	R	Georiga Southern	Rock Hill, S.C.	P.S'17
34	Charlie Miller	S	6-1	190	5/15/94	23	R	Dartmouth	Shoreview, Minn.	P.S'17
38	Brandon Wilds	RB	6-0	220	7/22/93	24	1	South Carolina	Chapin, S.C.	P.S'17
59	Carroll Phillips	DE	6-3	242	9/2/92	25	R	Illinois	Miami, Fla.	P.S'17
70	Brandon Thomas	OL	6-3	317	2/18/91	26	2	Clemson	Spartanburg, S.C.	P.S'17
79	Hunter Dimick	DE	6-3	268	10/29/93	24	R	Utah	Syracuse, Utah	P.S'17
86	David Grinnage	TE	6-5	265	2/24/94	23	1	North Carolina State	Newark, De.	P.S'17
90	Darius Kilgo	DT	6-3	319	12/14/91	25	3	Maryland	Washington, D.C.	P.S'17
98	Marcus Hardison	DT	6-3	310	2/14/92	25	3	Arizona State	Natchitoches, La.	P.S'17

JAGUARS BY EXPERIENCE

NO	NAME	POS	нт	WT	DOB	AGE	EXP	COLLEGE	HOMETOWN
	12th Year (1)								
89	Lewis, Marcedes	TE	6-6	280	5/19/84	33	12	UCLA	Long Beach, Calif.
	11th Year (1)								
51	Posluszny, Paul	LB	6-2	232	10/10/84	33	11	Penn State	Aliquippa, Pa.
	10th Year (2)								
93	Campbell, Calais	DL	6-8	300	9/1/86	31	10	Miami (Fla.)	Aurora, Co.
7	Henne, Chad	QB	6-3	222	7/2/85	32	10	Michigan	Wyomissing, Pa.
	8th Year (2)								
42	Church, Barry	S	6-2	218	2/11/88	29	8	Toledo	Pittsburgh, Pa.
33	Ivory, Chris	RB	6-0	223	3/22/88	29	8	Tiffin	Longview, Texas
	7th Year (2)								
17	Benn, Arrelious	WR	6-2	228	9/8/88	29	7	Illinois	Washington, D.C.
99	Dareus, Marcell	DT	6-3	331	3/13/90	27	7	Alabama	Birmingham, Ala.
78	Parnell, Jermey	OT	6-6	326	7/20/86	31	7	Mississippi	Blytheville, Ark.
	6th Year (5)								
39	Gipson, Tashaun	S	5-11	212	8/7/90	27	6	Wyoming	Dallas, Texas
54	Freeny, Jonathan	LB	6-2	255	6/15/89	28	6	Rutgers	Margate, Fla.
97	Jackson, Malik	DL	6-5	290	1/11/90	27	6	Tennessee	Van Nuys, Calif.
3	Nortman, Brad	Р	6-2	214	9/12/89	28	6	Wisconsin	Brookfield, Wis.
43	Overton, Matt	LS	6-1	243	7/6/85	32	6	Western Washington	San Leandro, Calif.
	5th Year (5)								
21	Bouye, A.J.	CB	6-0	191	8/16/91	26	5	Central Florida	Tucker, Ga.
95	Jones, Abry	DT	6-4	318	9/8/91	26	5	Georgia	Warner Robins, Ga.
55	McCray, Lerentee	LB	6-3	249	8/26/90	27	5	Florida	Ocala, Fla.
77	Omameh, Patrick	OL	6-4	327	12/29/89	27	5	Michigan	Columbus, Ohio
	4th Year (7)								
40	Bohanon, Tommy	FB	6-1	246	9/10/90	27	4	Wake Forest	Fort Myers, Fla.
5	Bortles, Blake	QB	6-5	236	4/28/92	25	4	Central Florida	Oviedo, Fla.
22	Colvin, Aaron	СВ	6-0	193	10/2/91	26	4	Oklahoma	Tulsa, Okla.
88	Hurns, Allen	WR	6-3	201	11/12/91	25	4	Miami (Fla.)	Miami, Fla.
11	Lee, Marqise	WR	6-0	196	11/25/91	25	4	Southern California	Inglewood, Calif.
65	Linder, Brandon	OL	6-6	315	1/25/92	25	4	Miami (Fla.)	Southwest Ranches, Fla.
50	Smith, Telvin	LB	6-3	215	4/11/91	26	4	Florida State	Valdosta, Ga.
	3rd Year (11)								
60	Cann, A.J.	OL	6-2	325	10/23/91	26	3	South Carolina	Bamberg, S.C.
56	Fowler Jr., Dante	DE	6-3	255	8/3/94	23	3	Florida	St. Petersburg, Fla.
30	Grant, Corey	RB	5-11	203	12/19/91	25	3	Auburn	Opelika, Ala.
4	Lambo, Josh	K	6-0	215	11/19/90	26	3	Texas A&M	Lansing, Mich.
80	O'Shaughnessy, James	TE	6-4	245	1/14/92	25	3	Illinois State	Naperville, III.
23	Patmon, Tyler	СВ	5-10	188	1/26/91	26	3	Oklahoma State	Round Rock, Texas
69	Shatley, Tyler	OL	6-3	310	5/5/91	26	3	Clemson	Icard, N.C.
10	Strong, Jaelen	WR	6-2	220	1/25/94	23	3	Arizona State	Philadelphia, Pa.
25	Thompson, Peyton	S	6-0	196	9/26/90	27	3	San Jose State	Sacramento, Calif.
73	Walker, Josh	OL	6-5	330	6/2/91	26	3	Middle Tennessee State	Spring City, Ten.
72	Wells, Josh	OL	6-6	306	2/14/91	26	3	James Madison	Mechanicsville, Va.
24	Yeldon, T.J.	RB	6-1	223	10/2/93	24	3	Alabama	Daphne, Ala.
	2nd Year (6)								
92	Day, Sheldon	DT	6-1	294	7/1/94	23	2	Notre Dame	Indianapolis, Ind.
44	Jack, Myles	LB	6-1	244	9/3/95	22	2	UCLA	Scottsdale, Ariz.
83	Koyack, Ben	TE	6-5	258	4/9/93	24	2	Notre Dame	Oil City, Pa.
91	Ngakoue, Yannick	DE	6-2	246	3/31/95	22	2	Maryland	Bowie, Md.
20	Ramsey, Jalen	СВ	6-1	208	10/24/94	23	2	Florida State	Smyrna, Tenn.
64	Reed, Chris	OL	6-5	310	7/22/92	25	2	Minnesota State	Omaha, Neb.
26	Wilson, Jarrod	S	6-2	210	2/9/94	23	2	Michigan	Arkon, Ohio
	1st Year (2)								
75	Poehls, William	OL	6-8	344	11/27/92	24	1	Montana	Chandler, Ariz.
85	Mickens, Jaydon	WR	5-11	170	4/21/94	23	1	Washington	Los Angeles, Calif.
	Rookies (9)								
54	Ankou, Eli	DT	6-3	325	6/8/94	23	R	UCLA	Ottawa, Ontario, Can.
53	Brown, Blair	LB	6-0	238	5/27/94	23	R	Ohio	Moreno Valley, Calif.
84	Cole, Keelan	WR	6-1	194	4/20/93	24	R	Kentucky Wesleyan	Louisville, Ky.
27	Fournette, Leonard	RB	6-0	228	1/18/95	22	R	Louisiana State	New Orleans, La.
31	Myrick, Jalen	СВ	5-11	200	2/27/95	22	R	Minnesota	Bloomingdale, Ga.
52	Payne, Donald	LB	5-11	217	7/12/94	23	R	Stetston University	Fayetteville, Ga.
74	Robinson, Cam	OL	6-6	320	10/9/95	22	R	Alabama	Monroe, La.
94	Smoot, Dawuane	DE	6-3	264	3/21/95	22	R	Illinois	Groveport, Ohio
	.,				30	_			1 - 9 -

			OFFENSE	26				
		NO	NAME	POS	НТ	WT	EXP	COLLEGE
2	QUARTERBACKS							
		5	Bortles, Blake	QB	6-5	236	4	Central Florida
_		7	Henne, Chad	QB	6-3	222	10	Michigan
5	RUNNING BACKS	0.4	Valda T.I.	DD	0.4	000		A I - I
		24 27	Yeldon, T.J. Fournette, Leonard	RB RB	6-1 6-0	223 228	3 R	Alabama Louisiana State
		30	Grant, Corey	RB	5-11	203	3	Auburn
		33	Ivory, Chris	RB	6-0	223	8	Tiffin
		40	Bohanon, Tommy	FB	6-1	246	4	Wake Forest
6	WIDE RECEIVERS							
Ū	THE RECEIVERS	10	Strong, Jaelen	WR	6-2	220	3	Arizona State
		11	Lee, Marqise	WR	6-0	196	4	Southern California
		17	Benn, Arrelious	WR	6-2	228	7	Illinois
		84	Cole, Keelan	WR	6-1	194	R	Kentucky Wesleyan
		85	Mickens, Jaydon	WR	5-11	170	1	Washington
		88	Hurns, Allen	WR	6-3	201	4	Miami (Fla.)
3	TIGHT ENDS		0101		0.4	0.45		W O
		80	O'Shaughnessy, James	TE TE	6-4	245	3	Illinois State Notre Dame
		83 89	Koyack, Ben Lewis, Marcedes	TE	6-5 6-6	258 280	2 12	UCLA
40		09	Lewis, Marcedes	16	0-0	200	12	OOLA
10	OFFENSIVE LINEMEN	60	Cann, A.J.	OL	6-3	325	3	South Carolina
		64	Reed, Chris	OL	6-5	310	2	Minnesota State
		65	Linder, Brandon	OL	6-6	315	4	Miami (Fla.)
		69	Shatley, Tyler	OL	6-3	310	3	Clemson
		72	Wells, Josh	OL	6-6	306	3	James Madison
		73	Walker, Josh	OL	6-5	330	3	Middle Tennessee State
		74	Robinson, Cam	OL	6-6	320	R	Alabama
		75 77	Poehls, William	OL	6-8	344	1	Montana
		77 78	Omameh, Patrick Parnell, Jermey	OL OL	6-4 6-6	327 326	5 7	Michigan Mississippi
		70	-		0 0	020	•	Wildolosippi
			SPECIAL TEAMS	3				
3	KICKERS/SPECIALISTS	4	Lamba Jaab	K	6-0	215		Texas A&M
		3	Lambo, Josh Nortman, Brad	r P	6-0 6-2	215	3 6	Wisconsin
		43	Overton, Matt	LS	6-1	243	6	Western Washington
			DEFENSE	24				Ŭ
9	DEFENSIVE LINEMEN		DEFENSE	Z 4				
Ū		54	Ankou, Eli	DT	6-3	325	R	UCLA
		56	Fowler, Jr., Dante	DE	6-3	255	3	Florida
		91	Ngakoue, Yannick	DE	6-2	246	2	Maryland
		92 93	Day, Sheldon Campbell, Calais	DT DL	6-1 6-8	294 300	2 10	Notre Dame Miami (Fla.)
		94	Smoot, Dawuane	DE	6-3	264	R	Illinois
		95	Jones, Abry	DT	6-4	318	5	Georgia
		97	Jackson, Malik	DL	6-5	290	6	Tennessee
_		99	Dareus, Marcell	DT	6-3	331	7	Alabama
6	LINEBACKERS	44	Jack, Myles	LB	6-1	244	2	UCLA
		50	Smith, Telvin	LB	6-3	215	4	Florida State
		51	Posluszny, Paul	LB	6-2	232	11	Penn State
		52	Payne, Donald	LB	5-11	217	R	Stetson University
		53	Brown, Blair	LB	6-0	238	R	Ohio
٥	DETENSIVE BACKS	55	McCray, Lerentee	LB	6-3	249	5	Florida
9	DEFENSIVE BACKS	20	Ramsey, Jalen	СВ	6-1	208	2	Florida State
		21	Bouye, A.J.	СВ	6-0	191	5	Central Florida
		22	Colvin, Aaron	СВ	6-0	193	4	Oklahoma
		23	Patmon, Tyler	СВ	5-10	188	3	Oklahoma State
		25	Thompson, Peyton	S	5-10	184	3	San Jose State
		26	Wilson, Jarrod	S CB	6-2	210 200	2 R	Michigan Minnesota
		31 39	Myrick, Jalen Gipson, Tashaun		5-11 5-11			
		39 42	Gipson, Tashaun Church, Barry	S S	5-11 5-11 6-2	212 218	6	Wyoming Toledo

JAGUARS HOW BUILT

	ROOKIE, VETERAN			OTHER TEAM'S		
	AND FIRST-YEAR	UNRESTRICTED		PRACTICE		COLLEGE
	FREE AGENTS (17)	FREE AGENTS (11)	TRADES (1)	SQUAD (1)	WAIVERS (5)	DRAFT (19)
2006	. ,	. ,			(-7	TE Marcedes Lewis
2011		LB Paul Posluszny				
2012		QB Chad Henne				
2013	DT Abry Jones					
2014	WR Allen Hurns					QB Blake Bortles
	OL Tyler Shatley					WR Margise Lee
	S Peyton Thompson					CB Aaron Colvin
						OL Brandon Linder
						LB Telvin Smith
2015	RB Corey Grant	OL Jermey Parnell				DE Dante Fowler Jr.
	•	·				RB T.J. Yeldon
						OL A.J. Cann
						TE Ben Koyack
2016	S Jarrod Wilson	RB Chris Ivory				CB Jalen Ramsey
	WR Arrelious Benn	DL Malik Jackson				LB Myles Jack
	OL Josh Wells	P Brad Nortman				DE Yannick Ngakoue
	OL Patrick Omameh	FS Tashaun Gipson				DT Sheldon Day
2017	WR Keelan Cole	CB A.J. Bouye	DT Marcell Dareus	WR Jaydon Mickens	DT Eli Ankou	RB Leonard Fournette
	FB Tommy Bohanon	DL Calais Campbell			TE James O'Shaughnessy	OL Cam Robinson
	CB Tyler Patmon	S Barry Church			LB Donald Payne	DE Dawuane Smoot
	LS Matt Overton	LB Lerentee McCray			OL William Poehls	LB Blair Brown
	OL Josh Walker	·			WR Jaelen Strong	CB Jalen Myrick
	OL Chris Reed				-	•
	K Josh Lambo					

JAGUARS 2017 ROSTER MOVES (PAGE 1)

Number Part		Unt	JOANG ZOIT NOC	, 1 – 1 × 1 ·	IOTEO (I AO	- 17
Journal						
	-		-			
June 1997 1998 1999			-			
Johann	-		-			
June	-		-			
June 1999 June			-			
Johann 19	-		-		•	
Flanking 19	-		-			
February 12 WARDER Comp.	,		9			
Model Model December Manuscript Ma	-					•
Michight	-	. •	-			•
Memory Months M						•
Methol 19.0006, June The State In Mark 19.0006	March 9	ALBERT, Branden, OL	Traded from MIA	September 2	GACHKAR, Andrew, LB	Released
Month C.						
March 10						
March M. MCDAT, Levents, DE Symmotomet (JA - Lu) Symmotome						
	March 10	CHURCH, Barry, S	Signed contract (UFA - Dal.)		DIXON, Brian, CB	Waived
March 12 MLLF Rip, CO			, ,			
March 10			, ,			
September 2	March 12				HOWARD, Tracy, DB	Waived
Manufact Control Con						
April 1						
April 17				1 '		
April PRINCE Large NR	-					
April	-			September 2		
April 22 POURSETT Licenses 69	-	•				-
April 28 SCRIBSCOL Camure, Dis Daniel Dis September 3 College Dis Branch Valle Pendode only in Microsoft College Dis Provided	-	•				-
Description Communication	-					
April 20	-		Drafted (3)			
April 22 WHINEM, Amapuz, P April 23 WHINEM, Amapuz, P April 24 WHINEM, Amapuz, P April 25 WHINEM, Amapuz, P April 26 WHINEM, Amapuz, P April 27 WHINEM, Amapuz, P April 27 WHINEM, Amapuz, P April 28 WHINEM, Amapuz, P April 29 WHINEM, Amapuz, P April 29 WHINEM, Amapuz, P April 20 WHINEM, Amapuz, P	-					
April 2	-		* *			
May	-				· •	
May PATHER, Benn LB PATHER, Benn LB Colmon of an whater from Patients Pather Path	May 1	BIBBS, E.J., TE	Released	September 3	ANKOU, Eli, DT	Claimed off waivers from Houston
May 1	-					_
May 1						
Bay SINCLAR, Carron, T. Released Section 1947 COURT, Tr. 80 Signed to practice squad				1 '		
May VAX-PRING-TON TON, WR Released Societher 3 Series TAVO, Amba, WR Signed to practice squad May VAX-PRING-TON TON, WR Released Societher 3 SCHNESSY, Ample, C. DWA, T. E. Signed contract (FA) Societher 3 WOWARD, TRUE, DWA, T. E. Signed contract (FA) Societher 4 Soc		SINCLAIR, Gannon, TE	Released		COOK, Tim, RB	Signed to practice squad
May May ROTEN, Cong. OL				1 '		
May May May Regrand May Released Segments						
May May September Sept	-					
May Col.E, Keslan, W.R. Signed contract (FA) September 4 February		KIRBY, Raphael, LB	Released	September 3	HOWARD, Tracy, DB	
May COLLINS, Parker, OL Signed contract (FA) September 4 May CUTTER, Jeeney, CB Signed contract (FA) September 5 September 6 September 7 September 6 September 7						
May COCK, Tim, RB Signed contract (FA) Superiment of No. Strike, Respease, Co.						
May CUTRER_Illemyn_CS					•	
May DIMICK Huster, DE Signed contract (FA) September 19 WALKER, Job. O. Signed contract (FA) September 19 ROPE, CALVIN, S Contract (FA) September 19 ROPE, CALVIN, S Robert 19 Robert 19 ROPE, CALVIN, S Robert 19 Rob		CUTRER, Jeremy, CB	Signed contract (FA)		WESTBROOK, Dede, WR	Placed on Injured/Reserve
May 1						
May 1			- · · ·			
May 1	May 1	HORTON, Justin, LB	Signed contract (FA)	September 8	KILGO, Darius, DL	Signed to practice squad
May MILLER, CHARLE Signed contract (FA) September 12 MCCAFFREY, MAX, WR Signed for fall were for contract (FA) September 14 GENNESSY, Avery, OL. Signed contract (FA) September 14 September 18			. ,			
May 1			- · · ·			•
May 1	-		. ,			- · · · · · · · · · · · · · · · · · · ·
May 15				September 14		
May 15			. ,			
May 15	•					
May 15 MARPER, Jarrod MURICE, Kevin, DT Signed contract (FA) September 19 BENNETT, Michael, DL Placed on Injured/reserve May 22 DIXON, Brian, CB Signed contract (FA) September 19 BENNETT, Michael, DL Placed on Injured/reserve September 19 STRONG, Jaelen, WR Claimed off waivers from Houston September 26 COOK, Tim, RB Placed on Injured Its Signed contract (FA) September 26 COOK, Tim, RB Placed on Injured Its Signed contract (FA) September 26 COOK, Tim, RB Placed on practice squald injured Its May 22 DIXON, Brian, CB Glassed Overland (FA) September 26 PRESSLEY, Jurural, RB Signed to practice squald injured Its May 22 COULTRE, Jeremy, CB Released COCK, Tim, RB Signed contract (FA) September 26 COOK, Tim, RB Signed to practice squald injured Its May 22 COLLNB, Parker, OL Released COCK, Tim, RB Signed contract (FA) Cotcher 7 REED, Chins, OL Promoted to the 53-man roster October 17 CMRS, Jason, K Signed contract (FA) Cotcher 18 CMRS, Jason, K Signed contract (FA) Cotcher 21 CMRS, Jason, K Signed contract (FA) Cotcher 21 CMRS, Jason, K Signed contract (FA) Cotcher 21 CMRS, Jason, K Signed contract (FA) Cotcher 24 PRICE, Natural, CB Signed contract (FA) Cotcher 24 PRICE, Norman, OL Released from practice squald Valved (FA) Cotcher 24 PRICE, Norman, OL Released from practice squald Divided Cotcher 24 PRICE, Natural, CB Signed contract (FA) Cotcher 25 Cotcher 24 PRICE, Natural, CB Signed contract (FA) Cotcher 26 Cotcher 27 PRICE, Natural, CB Signed contract (FA) Cotcher 28 PRICE, Nat						
May 22 DIXON, Brian, CB Signed contract (FA) September 28 OCTOBER 7, Fin. RB Placed on Injured reserve May 22 PATMON, Tyler, CB Signed contract (FA) September 28 OCTOBER 7, Fin. RB Placed on practice squad injured list September 28 OCTOBER 7, Fin. RB Placed on practice squad injured list September 28 OCTOBER 7, Fin. RB Placed on practice squad injured list September 28 OCTOBER 7, Fin. RB Placed on practice squad injured list September 28 OCTOBER 7, Fin. RB Placed on practice squad injured list September 28 OCTOBER 7, Fin. RB Placed on practice squad injured list September 28 OCTOBER 7, Fin. RB Placed on practice squad injured list September 28 OCTOBER 7, Fin. RB Placed on practice squad injured September 28 OCTOBER 7, Fin. RB Placed on practice squad injured September 28 OCTOBER 7, Fin. RB Placed on practice squad injured September 28 OCTOBER 7, Fin. RB Placed on practice squad September 28 OCTOBER 7, Fin. RB Placed on practice squad September 28 OCTOBER 7, Fin. RB Placed on practice squad September 28 OCTOBER 7, Fin. RB Placed on practice squad September 28 OCTOBER 7, Fin. RB Placed on Active PUP list OCTOBER 21 OCTOBER 24 PRICE, Norman, OL Released September 28 OCTOBER 24 PRICE, Norman, OL Released Fin. RB Placed on injured reserve Waved/liquired September 28 OCTOBER 24 PRICE, Norman, OL Released September 28					•	
May 22 DIXON, Brian, CB Signed contract (FA) September 26 PCSCK, TR., BR Placed on practice squad injured list May 22 pATMON, Tyter, CB Signed contract (FA) September 26 PCSCK, TR., BR Placed on practice squad injured list May 22 pATMON, Tyter, CB Signed contract (FA) September 26 PCSCK, TR., BR Placed on practice squad injured list May 22 part of the many 22 part of the many 23 part of the many 24 part						-
June 16 CUTRER, Jeremy, CB Released June 16 CUTRER, Jeremy, CB Claimed off waivers from Denver June 21 COLLINS, Parker, OL Jule 22 RAMSEY, John, CB Jule 23 MILLER, Charlie, S July 20 WILLIAMS, Marquez, FB July 22 COLVIN, Aaron, CB July 22 RAMSEY, Jalen, CB July 23 JEAN-BAPTETE, Starley, CB July 31 NIXON, Taurean, CB July 32 NIXON, Taurean, CB July 33 NIXON, Taurean, CB July 34 NIXON, Taurean, CB July 34 NIXON, Taurean, CB July 35 NIXON, Taurean, CB July 36 NIXON, Taurean, CB July 37 NIXON, Taurean, CB July 38 NIXON, Taurean, CB July 39 NIXON, Taurean, CB July 30 NIXON, Taurean, CB July 31 NIXON, Taurean, CB July 31 NIXON, Taurean, CB July 32 NIXON, Taurean, CB July 33 NIXON, Taurean,						
June 16 CUTRER, Jeremy, CB Released June 16 NIXON, Taurean, CB Claimed off waivers from Denver June 21 RHANEY, Demetrius, OL Claimed off waivers from Los Angeles Rams July 21 RHANEY, Demetrius, OL Claimed off waivers from Los Angeles Rams July 22 RHANEY, Demetrius, OL Claimed off waivers from Los Angeles Rams July 23 WILLIAMS, Marquez, FB Placed on Active/PUP list July 22 COLVIN, Aaron, CB Placed on Active/PUP list July 22 RAMSEY, Jalen, CB July 23 Placed on Active/PUP list July 25 RAMSEY, Jalen, CB Signed contract (FA) July 31 NIXON, Taurean, CB Waived/injured July 31 QAINES, Charles, CB Signed contract (FA) July 31 QAINES, Charles, CB Signed contract (FA) August 3 ALBERT, Transien, DL Placed on Active/PUP let am July 31 GAINES, Charles, CB Signed contract (FA) August 3 OVERTON, Mat, LS Signed contract (FA) August 6 SAMPLE, James, S Released August 7 ALBERT, Transien, DL Placed on reserved/retired August 10 JOHNSON, Jeron, S Signed contract (FA) August 11 GRINES, Jonathan, RB Signed contract (FA) August 12 GRINES, Jonathan, RB Signed contract (FA) August 13 GRINES, Jonathan, RB Signed contract (FA) August 14 JOHNSON, Jeron, S Signed contract (FA) August 15 GRINNAGE, Jonathan, RB Signed contract (FA) August 16 GRINNAGE, Jonathan, RB Signed contract (FA) August 17 HORNON, Josh, CB Waived/injured August 18 GRINNAGE, Jonathan, RB Signed contract (FA) August 19 GRINNAGE, Jonathan, RB Signed contract (FA) August 11 GRINNAGE, Jonathan, RB Signed contract (FA) August 14 GRINNAGE, David, TE Signed contract (FA) August 15 GRINNAGE, David, TE Signed contract (FA) August 16 GRINNAGE, David, TE Signed contract (FA) August 17 GRINNAGE, David, TE Signed contract (FA) August 18 GRINNAGE, David, TE Signed contract (FA) August 19 GRINNAGE, David, TE Signed contract (FA) August 20 GRINES, Charles, CB Signed contract (FA) August						
June 21	•	• •				
June 21 RHANEY, Demetrius, OL Claimed off walvers from Los Angeles Rams October 17 LAMBO, Josh, K Signed contact (FA) July 27 WILLIAMS, Marquez, FB Placed on Active/PUP list October 21 October 21 MICKENS, Jaydon, WR Promoted to the 53-man roster July 22 COLVIN, Aaron, CB Placed on Active/PUP list October 24 PITTS, Lafayette, CB Waived July 22 RAMSEY, Jalen, CB Placed on Active/PUP list October 24 PITTS, Lafayette, CB Waived July 25 JEAN-BAPTISTE, Stanley, CB Signed contract (FA) October 24 PRICE, Norman, OL Released from practice squad July 31 NIXON, Taurean, CB Waived/liqured October 24 PRICE, Norman, OL Released from practice squad July 31 RABERT, Branden, OL Placed on exemptifel team October 24 DAREUS, Marcell, DT Acquired via trade (BUF) July 31 ALBERT, Branden, OL Placed on injured reserve Waived/liqured August 3 TINKER, Carson, LS Placed on injured reserve Waived/liqured August 3 OVERTON, Matt, LS Signed contract (FA) August 6 SAMPLE, James, S Released August 11 GRIMES, Jonathan, RB Signed contract (FA) August 11 GRIMES, Jonathan, RB Signed contract (FA) August 11 GRIMES, Jonathan, RB Signed contract (FA) August 13 HORTON, Justin, LB Waived/liqured August 14 GRIMES, Jonathan, RB Signed contract (FA) Waived/liqured August 14 GRIMES, Jonathan, RB Signed contract (FA) Waived/liqured August 14 GRIMES, Jonathan, RB Signed contract (FA) Waived/liqured August 14 GRIMES, Drathan, RB Signed contract (FA) Waived/liqured August 14 GRIMES, Drathan, RB Signed contract (FA) Waived/liqured August 14 GRIMES, Charles, CB Signed contract (FA) Waived/liqured August 14 GRIMES, Charles, CB Signed contract (FA) Waived/liqured August 14 JAMES II, Charles, CB Signed contract (FA) Waived/liqured August 14 JAMES II, Charles, CB Signed contract (FA) Waived/liqured August 15 JAMES, Charles, CB Signed contract (FA) Waived/liqured August 16 JAMES II, Charles, CB Signed contract (FA) Signed contract (FA) Waived/liqured August 26 COLE, Audie, LB Signed contract (FA) Signed contract (FA) Waived/liqured August 27 JAMES II, Charles, CB Sig						
July 17 MILLER, Charlie, S Released July 20 WILLIAMS, Marquez, FB Placed on Active/PUP list July 22 COLVIN, Aaron, CB Placed on Active/PUP list July 22 RAMSEY, Jalen, CB Placed on Active/PUP list July 23 RAMSEY, Jalen, CB Placed on Active/PUP list July 25 Jan. Paper lists (Cotober 21 MicKENS, Jaydon, WR Promoted to the 53-man roster Waived July 31 NIXON, Taurean, CB Signed contract (FA) July 31 NIXON, Taurean, CB Waived/injured July 31 GAINES, Charles, CB Signed contract (FA) July 31 ALBERT, Branden, OL Placed on exemptifet team August 2 GAFFNEY, Tyler, RB Signed contract (FA) August 3 BUNCHE, Malcolm, OL Signed contract (FA) August 3 BUNCHE, Malcolm, OL Signed contract (FA) August 6 SAMPLE, James, S Released August 11 ALBERT, Branden, OL Placed on reserved/retired August 13 GACHKAR, Andrew, LB Signed contract (FA) August 14 JOHNSON, Josh, CB Waived/injured August 14 GRIMES, Jonathan, RB Waived/injured August 14 JOHNSON, Josh, CB Waived/injured August 14 JOHNSON, Josh, CB Waived/injured August 14 JAMES II, Charles, CB Signed contract (FA) August 14 JAMES II, Charles, CB Waived/injured August 14 JAMES II, Charles, CB Signed contract (FA) August 26 CALBERT, Brander, OL Waived/injured August 14 JAMES II, Charles, CB Signed contract (FA) August 14 JAMES II, Charles, CB Waived/injured August 14 JAMES II, Charles, CB Signed contract (FA) August 26 COLE, Audie, LB Waived August 27 GARRES, Charles, CB Signed contract (FA) August 28 DENT, Akeem, LB Signed contract (FA) August 28 DENT, Akeem, LB Signed contract (FA) August 28 DENT, Akeem, LB Signed contract (FA) Expendent 14 Waived August 28 DENT, Akeem, LB Signed contract (FA) Expendent 15 Waived August 28 DENT, Akeem, LB Signed contract (FA) Expendent 16 Waived Expendent 17 Waived Expendent 17 Waived Expendent 18 Waived Expendent 19						
July 20 WILLIAMS, Marquez, FB Placed on Active/PUP list October 21 MICKENS, Jaydon, WR Promoted to the 53-man roster Ulty 2 COLVIN, Aaron, CB Placed on Active/PUP list October 24 PITTS, Lafayette, CB Wahed July 22 RAMSEY, Jalen, CB Placed on Active/PUP list October 24 FREENY, Jonathan, LB Signed contract (FA) July 25 JEAN-BAPTISTE, Stanley, CB Signed contract (FA) October 24 PRICE, Norman, OL Released from practice squad July 31 NIXON, Taurean, CB Waived/injured October 24 PRICE, Norman, OL Signed to practice squad October 24 THOMAS, Brandon, OL Signed to practice squad October 24 DAREUS, Marcell, DT Acquired via trade (BUF) July 31 ALBERT, Branden, OL Placed on exemptleft team October 28 DAREUS, Marcell, DT Acquired via trade (BUF) August 3 TINKER, Carson, LS Placed on injured reserve Waived/injured August 3 DINCHE, Malcolm, OL Signed contract (FA) August 3 MATHERS, ITavius, RB Waived/injured August 13 GRIMES, Jonathan, RB Signed contract (FA) August 14 GRIMES, Jonathan, RB Signed contract (FA) Waived/injured August 13 GRIMES, Jonathan, RB Signed contract (FA) August 14 ROBINSON, Jesh, CB Waived/injured August 14 ROBINSON, Jesh, CB Waived/injured August 14 ROBINSON, Jesh, CB Waived/injured August 14 ROBINSON, Jesh, CB Signed contract (FA) Waived/injured August 14 JAMES II, Charles, CB Signed contract (FA) Waived/injured August 14 JAMES II, Charles, CB Signed contract (FA) Waived/injured August 14 JAMES II, Charles, CB Signed contract (FA) Waived/injured August 14 JAMES II, Charles, CB Signed contract (FA) Waived/injured August 14 JAMES II, Charles, CB Signed contract (FA) Waived/injured August 15 JAMES II, Charles, CB Signed contract (FA) Waived/injured August 20 GAINES, Charles, CB Signed contract (FA) Waived/injured August 20 GAINES, Charles, CB Signed contract (FA) Waived/injured August 20 GAINES, Charles, CB Signed contract (FA) Signed contr			-			
July 22 RAMSEY, Jalen, CB Placed on Active/PUP list October 24 FREENY, Jonathan, LB Signed contract (FA) October 24 JEAN-BAPTISTE, Stanley, CB Signed contract (FA) October 24 THOMAS, Frandon, OL Signed to practice squad July 31 NIXON, Taurean, CB Waived/Injured October 24 THOMAS, Brandon, OL Signed to practice squad July 31 GAINES, Charles, CB Signed contract (FA) October 24 THOMAS, Brandon, OL Signed to practice squad October 24 THOMAS, Brandon, OL Signed to practice squad October 24 THOMAS, Drandon, OL Signed to practice squad October 28 DAREUS, Marcell, DT Acquired via trade (BUF) Acquired via trade (BUF) October 28 GAFFNEY, Tyler, RB Signed contract (FA) October 28 FREENY, Jonathan, LB Released October 30 TINKER, Carson, LS Placed on injured reserve August 3 TINKER, Carson, LS Signed contract (FA) Signed contract (FA) August 3 BUNCHE, Malcolm, OL Signed contract (FA) Signed contract (FA) August 3 OVERTON, Matt, LS Signed contract (FA) August 6 JOHNSON, Jeron, S Signed contract (FA) August 11 GRIMES, Jonathan, RB Signed contract (FA) August 13 GACHKAR, Andrew, LB Waived/Injured August 14 JOHNSON, Josh, CB Waived/Injured August 14 ROBINSON, Ezra, CB Waived/Injured August 14 ROBINSON, Ezra, CB Waived/Injured August 14 JAMES II, Charles, CB Signed contract (FA) August 14 JAMES II, Charles, CB Signed contract (FA) August 14 JAMES II, Charles, CB Signed contract (FA) August 14 JAMES II, Charles, CB Signed contract (FA) August 26 GAINES, Charles, CB Waived/Injured August 27 GAREN, LB Signed contract (FA) August 28 DENT, Reemeth, LB Signed contract (FA) Waived August 28 DENT, Reemeth, LB Signed contract (FA) Signed contract (FA) Waived August 28 DENT, Reemeth, LB Signed contract (FA) S		WILLIAMS, Marquez, FB	Placed on Active/PUP list		MICKENS, Jaydon, WR	
July 25 JEAN-BAPTISTE, Stanley, CB Signed contract (FA) July 31 NIXON, Taurean, CB Waived/injured October 24 THOMAS, Brandon, OL Signed to practice squad July 31 GAINES, Charles, CB Signed contract (FA) July 31 ALBERT, Branden, OL Placed on exempt/left team August 2 GAFFNEY, Tyler, RB Signed contract (FA) August 2 GAFFNEY, Tyler, RB Signed contract (FA) August 3 MATHERS, ITavius, RB Waived/injured August 3 BUNCHE, Malcolm, OL Signed contract (FA) August 6 JOHNSON, Jeron, S Signed contract (FA) August 11 ALBERT, Branden, OL Placed on reserve/drefterd August 11 GRIMES, Jonathan, RB Signed contract (FA) August 13 GACHKAR, Andrew, LB Signed contract (FA) August 14 GRINNSON, Josh, CB Waived/injured August 14 GRINNSON, Ezra, CB Waived/injured August 14 GRINNSON, Ezra, CB Waived/injured August 14 WALKER, Kenneth, WR Waived August 14 JAMES II, Charles, CB Signed contract (FA) August 15 GAINSON, Ezra, CB Waived/injured August 14 JAMES II, Charles, CB Signed contract (FA) August 15 JAMES II, Charles, CB Signed contract (FA) August 16 GAINNAGE, David, TE Signed contract (FA) August 17 HOMAS, Dwayne, CB Signed contract (FA) August 18 DAMES II, Charles, CB Signed contract (FA) August 19 JAMES II, Charles, CB Waived/injured August 10 JAMES II, Charles, CB Signed contract (FA) August 11 GAINNAGE, David, TE Signed contract (FA) August 12 JAMES II, Charles, CB Waived/injured August 14 JAMES II, Charles, CB Signed contract (FA) August 20 GAINES, Charles, CB Waived/injured August 21 HARRIS, DuJuan, RB Signed contract (FA) August 22 HARRIS, DuJuan, RB Signed contract (FA) August 28 DENT, Akeem, LB Signed contract (FA)						
July 31 NIXON, Taurean, CB Waived/Injured October 24 THOMAS, Brandon, OL Signed to practice squad July 31 GAINES, Charles, CB Signed contract (FA) October 28 DAREUS, Marcell, DT Acquired via trade (BUF) July 31 ALBERT, Branden, OL Placed on exempt/left team October 28 FREENY, Jonathan, LB Released August 2 GAFFNEY, Tyler, RB Signed contract (FA) October 30 CROCKETT, Montay, WR Signed to practice squad Walyst 3 TINKER, Carson, LS Placed on injured reserve August 3 BUNCHE, Malcolm, OL Signed contract (FA) Signed contract (FA) August 3 DVCRTON, Matt, LS Signed contract (FA) August 6 SAMPLE, James, S Released August 6 JOHNSON, Jeron, S Signed contract (FA) August 11 ALBERT, Branden, OL Placed on reserved/retired August 11 GRIMES, Jonathan, RB Signed contract (FA) August 13 GACHKAR, Andrew, LB Waived/lnjured August 14 GRINNAGE, David, TE Signed contract (FA) Waived I HORTON, Justin, LB Waived/lnjured August 14 ROBINSON, Ezra, CB Waived/lnjured August 14 WALKER, Kenneth, WR Waived August 14 JAMES II, Charles, CB Signed contract (FA) August 14 WALKER, Kenneth, WR Waived August 14 JAMES II, Charles, CB Signed contract (FA) August 14 JAMES II, Charles, CB Signed contract (FA) August 15 GAINES, Charles, CB Waived/lnjured August 14 JAMES II, Charles, CB Signed contract (FA) August 14 WALKER, Kenneth, WR Waived August 14 JAMES II, Charles, CB Signed contract (FA) August 26 COLE, Audie, LB Waived August 26 COLE, Audie, LB Waived August 27 DEAT, Akeem, LB Signed contract (FA) Soptember 1 BLUIETT, Caleb, TE Waived						
July 31 GAINES, Charles, CB Signed contract (FA) July 31 ALBERT, Branden, OL August 2 GAFFNEY, Tyler, RB Signed contract (FA) August 3 TINKER, Carson, LS August 3 MATHERS, ITavius, RB August 3 BUNCHE, Malcolm, OL August 3 OVERTON, Matt, LS August 6 SAMPLE, James, S August 7 JOHNSON, Jeron, S August 11 ALBERT, Branden, OL August 12 ALBERT, Branden, OL August 13 HORTON, Justin, LB August 13 GACHKAR, Andrew, LB August 14 GRINNSON, Josh, CB August 14 GRINNSON, Dean, S August 14 WALKER, Kenneth, WR August 15 JOHNSON, Ezra, CB August 14 WALKER, Kenneth, WR August 15 JAMES II, Charles, CB August 14 WALKER, Kenneth, WR August 15 JAMES II, Charles, CB August 14 WALKER, Kenneth, WR August 15 JAMES II, Charles, CB August 14 WALKER, Kenneth, WR August 15 JAMES II, Charles, CB August 16 JAMES II, Charles, CB August 17 HARRIS, Duluan, RB Signed contract (FA) August 18 JAMES II, Charles, CB August 20 GAINES, Charles, CB August 20 HARRIS, Duluan, RB Signed contract (FA) August 20 GAINES, Charles, CB Signed contract (FA)						
August 2 GAFFNEY, Tyler, RB Signed contract (FA) August 3 TINKER, Carson, LS Placed on injured reserve August 3 MATHERS, ITavius, RB Waived/Injured August 3 BUNCHE, Malcolm, OL Signed contract (FA) August 3 OVERTON, Matt, LS Signed contract (FA) August 6 SAMPLE, James, S Released August 8 ALBERT, Branden, OL Placed on reserved/retired August 11 ALBERT, Branden, OL Released August 11 GRIMES, Jonathan, RB Signed contract (FA) August 13 HORTON, Justin, LB Waived/Injured August 13 GACHKAR, Andrew, LB Signed contract (FA) August 14 GRINNAGE, David, TE Signed contract (FA) August 14 ROBINSON, Ezra, CB Waived/Injured August 14 ROBINSON, Ezra, CB Waived/Injured August 14 WALKER, Kenneth, WR Waived August 14 WALKER, Kenneth, WR Waived August 14 WALKER, Kenneth, WR Waived August 10 JAMES II, Charles, CB Signed contract (FA) August 20 GAINES, Charles, CB Waived/Injured August 20 HARRIS, DuJuan, RB Signed contract (FA) August 20 ENT, Keem, LB Signed contract (FA) August 20 DENT, Akeem, LB Signed contract (FA) August 20 DENT, Akeem, LB Signed contract (FA) Belased August 20 DENT, Akeem, LB Signed contract (FA) Belased CROCKETT, Montay, WR Signed to practice squad CROCKETT, Montay, WR Signed to practice squad CROCKETT, Montay, WR Signed to practice squad CROCKETT, Montay, WR Signed to practice squad CROCKETT, Montay, WR Signed to practice squad CROCKETT, Montay, WR Signed to practice squad CROCKETT, Montay, WR Signed to practice squad CROCKETT, Montay, WR Signed to practice squad CROCKETT, Montay, WR Signed to practice squad CROCKETT, Montay, WR Signed to practice squad CROCKETT, Montay, WR Signed to practice squad CROCKETT, Montay, WR Signed to practice squad CROCKETT, Montay, WR Signed contract (FA) August 20 GOLTAG (FA) August 20 GOLTAG (FA			-			
August 3 TINKER, Carson, LS Placed on injured reserve August 3 MATHERS, I'Tavius, RB Waived/Injured August 3 BUNCHE, Malcolm, OL Signed contract (FA) August 3 OVERTON, Matt, LS Signed contract (FA) August 6 SAMPLE, James, S Released August 6 JOHNSON, Jeron, S Signed contract (FA) August 8 ALBERT, Branden, OL Placed on reserved/retired August 11 ALBERT, Branden, OL Released August 11 GRIMES, Jonathan, RB Signed contract (FA) August 13 HORTON, Justin, LB Waived/Injured August 13 GACHKAR, Andrew, LB Signed contract (FA) August 14 JOHNSON, Josh, CB Waived/Injured August 14 GRINNAGE, David, TE Signed contract (FA) August 14 ROBINSON, Ezra, CB Waived/Injured August 14 ROBINSON, Ezra, CB Signed contract (FA) August 14 WALKER, Kenneth, WR Waived August 14 JAMES II, Charles, CB Signed contract (FA) August 14 JAMES II, Charles, CB Waived/Injured August 14 JAMES II, Charles, CB Signed contract (FA) August 20 GAINES, Charles, CB Waived/Injured Signed contract (FA) August 20 DENT, Akeem, LB Signed contract (FA) BUILETT, Caleb, TE Waived September 1 BLUIETT, Caleb, TE Waived			•			
August 3 MATHERS, ITavius, RB Waived/Injured August 3 BUNCHE, Malcolm, OL Signed contract (FA) August 6 SAMPLE, James, S Released August 6 JOHNSON, Jeron, S Signed contract (FA) August 8 ALBERT, Branden, OL Placed on reserved/retired August 11 ALBERT, Branden, OL Released August 11 GRIMES, Jonathan, RB Signed contract (FA) August 13 HORTON, Justin, LB Waived/Injured August 13 GACHKAR, Andrew, LB Signed contract (FA) August 14 JOHNSON, Josh, CB Waived/Injured August 14 ROBINSON, Ezra, CB Waived/Injured August 14 ROBINSON, Ezra, CB Waived/Injured August 14 THOMAS, Dwayne, CB Signed contract (FA) August 14 WALKER, Kenneth, WR Waived August 14 JAMES II, Charles, CB Signed contract (FA) August 20 GAINES, Charles, CB Waived/Injured August 20 GAINES, Charles, CB Waived/Injured August 20 GAINES, Charles, CB Waived/Injured August 20 CDLE, Audie, LB Waived August 20 DENT, Akeem, LB Signed contract (FA) August 20 DENT, Akeem, LB Signed contract (FA) September 1 BLUIETT, Caleb, TE Waived	-	· •		October 30	CROCKETT, Montay, WR	Signed to practice squad
August 3 BUNCHE, Malcolm, OL Signed contract (FA) August 6 SAMPLE, James, S Released August 6 JOHNSON, Jeron, S Signed contract (FA) August 8 ALBERT, Branden, OL Placed on reserved/retired August 11 ALBERT, Branden, OL Released August 11 GRIMES, Jonathan, RB Signed contract (FA) August 13 HORTON, Justin, LB Waived/Injured August 13 GACHKAR, Andrew, LB Signed contract (FA) August 14 JOHNSON, Josh, CB Waived/Injured August 14 GRINNAGE, David, TE Signed contract (FA) August 14 ROBINSON, Ezra, CB Waived/Injured August 14 THOMAS, Dwayne, CB Signed contract (FA) August 14 WALKER, Kenneth, WR Waived August 14 JAMES II, Charles, CB Signed contract (FA) August 20 GAINES, Charles, CB Waived/Injured August 20 GAINES, Charles, CB Signed contract (FA) August 20 GAINES, Charles, CB Signed contract (FA) August 20 GAINES, DuJuan, RB Signed contract (FA) August 20 DENT, Akeem, LB Signed contract (FA) September 1 BLUIETT, Caleb, TE Waived						
August 3 OVERTON, Matt, LS Signed contract (FA) August 6 SAMPLE, James, S Released August 6 JOHNSON, Jeron, S Signed contract (FA) August 8 ALBERT, Branden, OL Placed on reserved/retired August 11 ALBERT, Branden, OL Released August 11 GRIMES, Jonathan, RB Signed contract (FA) August 13 HORTON, Justin, LB Waived/Injured August 13 GACHKAR, Andrew, LB Signed contract (FA) August 14 JOHNSON, Josh, CB Waived/Injured August 14 GRINNAGE, David, TE Signed contract (FA) August 14 ROBINSON, Ezra, CB Waived/Injured August 14 ROBINSON, Ezra, CB Waived/Injured August 14 WALKER, Kenneth, WR Waived August 14 WALKER, Kenneth, WR Waived August 14 JAMES II, Charles, CB Signed contract (FA) August 20 GAINES, Charles, CB Waived/Injured August 20 DENT, Akeem, LB Signed contract (FA) September 1 BLUIETT, Caleb, TE Waived			-			
August 6 JOHNSON, Jeron, S Signed contract (FA) August 8 ALBERT, Branden, OL Placed on reserved/retired August 11 ALBERT, Branden, OL Released August 11 GRIMES, Jonathan, RB Signed contract (FA) August 13 HORTON, Justin, LB Waived/Injured August 13 GACHKAR, Andrew, LB Signed contract (FA) August 14 JOHNSON, Josh, CB Waived/Injured August 14 ROBINSON, Ezra, CB Waived/Injured August 14 ROBINSON, Ezra, CB Waived/Injured August 14 THOMAS, Dwayne, CB Signed contract (FA) August 14 WALKER, Kenneth, WR Waived August 14 JAMES II, Charles, CB Signed contract (FA) August 20 GAINES, Charles, CB Waived/Injured August 20 HARRIS, DuJuan, RB Signed contract (FA) August 28 DENT, Akeem, LB Signed contract (FA) September 1 BLUIETT, Caleb, TE Waived	August 3	OVERTON, Matt, LS	. ,			
August 8 ALBERT, Branden, OL Released August 11 ALBERT, Branden, OL Released August 11 GRIMES, Jonathan, RB Signed contract (FA) August 13 HORTON, Justin, LB Waived/Injured August 13 GACHKAR, Andrew, LB Signed contract (FA) August 14 JOHNSON, Josh, CB Waived/Injured August 14 GRINNAGE, David, TE Signed contract (FA) August 14 ROBINSON, Ezra, CB Waived/Injured August 14 THOMAS, Dwayne, CB Signed contract (FA) August 14 WALKER, Kenneth, WR Waived August 14 JAMES II, Charles, CB Signed contract (FA) August 20 GAINES, Charles, CB Waived/Injured August 20 GAINES, Charles, CB Waived/Injured August 20 GAINES, Charles, CB Waived/Injured August 20 COLE, Audie, LB Waived August 28 DENT, Akeem, LB Signed contract (FA) September 1 BLUIETT, Caleb, TE Waived						
August 11 ALBERT, Branden, OL Released August 11 GRIMES, Jonathan, RB Signed contract (FA) August 13 HORTON, Justin, LB Waived/Injured August 13 GACHKAR, Andrew, LB Signed contract (FA) August 14 JOHNSON, Josh, CB Waived/Injured August 14 GRINNAGE, David, TE Signed contract (FA) August 14 ROBINSON, Ezra, CB Waived/Injured August 14 THOMAS, Dwayne, CB Signed contract (FA) August 14 WALKER, Kenneth, WR Waived August 14 JAMES II, Charles, CB Signed contract (FA) August 20 GAINES, Charles, CB Waived/Injured August 20 GAINES, Charles, CB Waived/Injured August 26 COLE, Audie, LB Waived August 28 DENT, Akeem, LB Signed contract (FA) September 1 BLUIETT, Caleb, TE Waived			- · · ·			
August 11 GRIMES, Jonathan, RB Signed contract (FA) August 13 HORTON, Justin, LB Waived/Injured August 13 GACHKAR, Andrew, LB Signed contract (FA) August 14 JOHNSON, Josh, CB Waived/Injured August 14 GRINNAGE, David, TE Signed contract (FA) August 14 ROBINSON, Ezra, CB Waived/Injured August 14 THOMAS, Dwayne, CB Signed contract (FA) August 14 WALKER, Kenneth, WR Waived August 14 JAMES II, Charles, CB Signed contract (FA) August 20 GAINES, Charles, CB Waived/Injured August 20 HARRIS, DuJuan, RB Signed contract (FA) August 26 COLE, Audie, LB Waived August 28 DENT, Akeem, LB Signed contract (FA) September 1 BLUIETT, Caleb, TE Waived						
August 13 GACHKAR, Andrew, LB Signed contract (FA) August 14 JOHNSON, Josh, CB Waived/Injured August 14 GRINNAGE, David, TE Signed contract (FA) August 14 ROBINSON, Ezra, CB Waived/Injured August 14 THOMAS, Dwayne, CB Signed contract (FA) August 14 WALKER, Kenneth, WR Waived August 14 JAMES II, Charles, CB Signed contract (FA) August 20 GAINES, Charles, CB Waived/Injured August 20 HARRIS, DuJuan, RB Signed contract (FA) August 26 COLE, Audie, LB Waived August 28 DENT, Akeem, LB Signed contract (FA) September 1 BLUIETT, Caleb, TE Waived	August 11	GRIMES, Jonathan, RB	Signed contract (FA)			
August 14 JOHNSON, Josh, CB Waived/Injured August 14 GRINNAGE, David, TE Signed contract (FA) August 14 ROBINSON, Ezra, CB Waived/Injured August 14 THOMAS, Dwayne, CB Signed contract (FA) August 14 WALKER, Kenneth, WR Waived August 14 JAMES II, Charles, CB Signed contract (FA) August 20 GAINES, Charles, CB Waived/Injured August 20 HARRIS, DuJuan, RB Signed contract (FA) August 26 COLE, Audie, LB Waived August 28 DENT, Akeem, LB Signed contract (FA) September 1 BLUIETT, Caleb, TE Waived			-			
August 14 GRINNAGE, David, TE Signed contract (FA) August 14 ROBINSON, Ezra, CB Waived/Injured August 14 THOMAS, Dwayne, CB Signed contract (FA) August 14 WALKER, Kenneth, WR Waived August 14 JAMES II, Charles, CB Signed contract (FA) August 20 GAINES, Charles, CB Waived/Injured August 20 HARRIS, DuJuan, RB Signed contract (FA) August 20 COLE, Audie, LB Waived August 28 DENT, Akeem, LB Signed contract (FA) September 1 BLUIETT, Caleb, TE Waived	-		- · · ·			
August 14 ROBINSON, Ezra, CB Waived/Injured August 14 THOMAS, Dwayne, CB Signed contract (FA) August 14 WALKER, Kenneth, WR Waived August 14 JAMES II, Charles, CB Signed contract (FA) August 20 GAINES, Charles, CB Waived/Injured August 20 HARRIS, DuJuan, RB Signed contract (FA) August 20 COLE, Audie, LB Waived August 26 COLE, Audie, LB Waived August 28 DENT, Akeem, LB Signed contract (FA) September 1 BLUIETT, Caleb, TE Waived	o .		-			
August 14 WALKER, Kenneth, WR Waived August 14 JAMES II, Charles, CB Signed contract (FA) August 20 GAINES, Charles, CB Waived/Injured August 20 HARRIS, DuJuan, RB Signed contract (FA) August 26 COLE, Audie, LB Waived August 28 DENT, Akeem, LB Signed contract (FA) September 1 BLUIETT, Caleb, TE Waived	August 14	ROBINSON, Ezra, CB	Waived/Injured			
August 14 JAMES II, Charles, CB Signed contract (FA) August 20 GAINES, Charles, CB Waived/Injured August 20 HARRIS, DuJuan, RB Signed contract (FA) August 26 COLE, Audie, LB Waived August 28 DENT, Akeem, LB Signed contract (FA) September 1 BLUIETT, Caleb, TE Waived		•	- · · ·			
August 20 GAINES, Charles, CB Waived/Injured August 20 HARRIS, DuJuan, RB Signed contract (FA) August 26 COLE, Audie, LB Waived August 28 DENT, Akeem, LB Signed contract (FA) September 1 BLUIETT, Caleb, TE Waived	-					
August 20 HARRIS, DuJuan, RB Signed contract (FA) August 26 COLE, Audie, LB Waived August 28 DENT, Akeem, LB Signed contract (FA) September 1 BLUIETT, Caleb, TE Waived			• ,			
August 28 DENT, Akeem, LB Signed contract (FA) September 1 BLUIETT, Caleb, TE Waived	August 20	HARRIS, DuJuan, RB	Signed contract (FA)			
September 1 BLUIETT, Caleb, TE Waived						
	-					
·						
				•		

Reserve/Injured

#	NAME	POS	HT	WT	DOB	AGE	EXP	COLLEGE
12	Westbrook, Dede	WR	6-0	178	11/21/93	23	R	Oklahoma
13	Greene Sr., Rashad	WR	5-11	186	9/23/92	25	3	Florida State
14	Wynn, Shane	WR	5-6	168	11/15/92	24	2	Indiana
15	Robinson, Allen	WR	6-3	211	8/24/93	24	4	Penn State
34	Gaffney, Tyler	RB	6-1	220	4/20/91	26	3	Stanford
35	Harper, Jarrod	S	6-0	210	3/28/94	23	R	West Virginia
35	Pryor, Calvin	S	5-11	208	7/12/92	25	4	Louisville
43	Mathers, I'Tavius	RB	5-11	203	11/19/93	23	R	Middle Tennessee State
46	Tinker, Carson	LS	6-0	237	11/15/89	27	5	Alabama
81	Rivera, Mychal	TE	6-3	245	9/8/90	27	5	Tennessee
96	Bennett, Michael	DT	6-2	287	2/24/93	24	3	Ohio State

JAGUARS UNOFFICIAL DEPTH CHART

OFFENSE

WR:11 Marqise Lee17 Arrelious Benn10 Jaelen StrongLT:74 Cam Robinson72 Josh Wells77 Patrick OmamehLG:77 Patrick Omameh73 Josh Walker64 Chris ReedC:65 Brandon Linder69 Tyler Shatley

RG: 60 A.J. Cann 69 Tyler Shatley 64 Chris Reed RT: 78 Jermey Parnell 75 William Poehls 77 Patrick Omameh TE: 89 Marcedes Lewis 83 Ben Koyack 80 James O'Shaughnessy WR: 88 Allen Hurns 84 Keelan Cole 85 Jaydon Mickens

QB: 5 Blake Bortles 7 Chad Henne

RB: <u>27 Leonard Fournette</u> / 33 Chris Ivory 24 T.J. Yeldon 30 Corey Grant

FB: 40 Tommy Bohanon

DEFENSE

DE 91 Yannick Ngakoue 56 Dante Fowler Jr. NT: 95 Abry Jones/ 99 Marcell Dareus 54 Eli Ankou DT: 97 Malik Jackson / 99 Marcell Dareus 92 Sheldon Day 93 Calais Campbell DE: 94 Dawuane Smoot WLB: 50 Telvin Smith 53 Blair Brown MLB: 51 Paul Posluszny 52 Donald Payne SLB 44 Myles Jack 55 Lerentee McCray LCB: 20 Jalen Ramsey 23 Tyler Patmon FS: 39 Tashaun Gipson 25 Peyton Thompson SS: 42 Barry Church 26 Jarrod Wilson

RCB: 21 A.J. Bouye 22 Aaron Colvin 31 Jalen Myrick

SPECIAL TEAMS

K: 4 Josh LamboP: 3 Brad NortmanLS: 43 Matt OvertonPH: 3 Brad Nortman

KR: 30 Corey Grant 84 Keelan Cole

PR: 11 Marqise Lee 85 Jaydon Mickens 31 Jalen Myrick

____ = ROOKIE



2017 STATISTICS REGULAR SEASON WEEK 10 VS. LOS ANGELES CHARGERS

2017 STARTERS

OFFENSIVE STARTERS

	WR	FB/TE/WR	LT	LG	С	RG	RT	TE	WR	QB	RB
9/10 at HOU /	A. Robinson	Bohanon (FB)	C. Robinson	Omameh	Linder	Cann	Parnell	Lewis	Lee	Bortles	Fournette
9/17 vs. TEN	Lee	Bohanon (FB)	C. Robinson	0mameh	Linder	Cann	Parnell	Lewis	Hurns	Bortles	Fournette
9/24 vs. BAL	Lee	Cole (WR)	C. Robinson	Omameh	Linder	Cann	Parnell	Lewis	Hurns	Bortles	Fournette
10/1 at NYJ	Lee	Bohanon (FB)	C. Robinson	Omameh	Linder	Cann	Parnell	Lewis	Hurns	Bortles	Fournette
10/8 at PIT	Lee	Bohanon (FB)	C. Robinson	Omameh	Shatley	Cann	Parnell	Lewis	Hurns	Bortles	Fournette
10/15 vs. LAR	Lee	Bohanon (FB)	C. Robinson	Omameh	Shatley	Cann	Parnell	Lewis	Hurns	Bortles	Fournette
10/22 at IND	Lee	Cole (WR)	C. Robinson	Omameh	Shatley	Cann	Parnell	Lewis	Hurns	Bortles	Ivory
11/5 vs. CIN	Lee	Koyack (TE)	C. Robinson	Omameh	Shatley	Linder	Parnell	Lewis	Hurns	Bortles	Ivory
11/12 vs. LAC											
11/19 at CLE											
11/26 at ARI											
12/3 vs. IND											
12/10 vs. SEA											
12/17 vs. HOU											
12/23 at S.F.											
12/31 at TEN											
TOTALS:	Lee - 7	Bohanon (FB)- 5	C. Robinson - 8	0mameh- 8	Linder - 4	Cann - 7	Parnell - 8	Lewis - 8	Hurns - 7	Bortles - 8	Fournette - 6

A. Robinson - 1 Cole (WR) - 2

Shatley - 4 Linder - 1 Lee - 1 Ivory - 2

Koyack (TE) - 1

DEFENSIVE STARTERS

	DE	NT	DT	DE	WLB	MLB	SLB	LCB	FS	SS	RCB
9/10 at HOU	Ngakoue	Jones	Jackson	Campbell	Smith	Posluszny	Jack	Ramsey	Gipson	Church	Bouye
9/17 vs. TEN	Ngakoue	Jones	Jackson	Campbell	Smith	Posluszny	Jack	Ramsey	Gipson	Church	Bouye
9/24 vs. BAL	Ngakoue	Jones	Jackson	Campbell	Smith	Posluszny	Jack	Ramsey	Gipson	Church	Bouye
10/1 at NYJ	Ngakoue	Jones	Jackson	Campbell	Smith	Posluszny	Jack	Ramsey	Gipson	Church	Bouye
10/8 at PIT	Ngakoue	Jones	Jackson	Campbell	Smith	Posluszny	Jack	Ramsey	Gipson	Church	Bouye
10/15 vs. LAR	R Ngakoue	Jones	Jackson	Campbell	Smith	Posluszny	Jack	Ramsey	Gipson	Church	Bouye
10/22 at IND	Ngakoue	Jones	Jackson	Campbell	Smith	Colvin (CB)	Jack	Ramsey	Gipson	Church	Bouye
11/5 vs. CIN	Ngakoue	Jones	Jackson	Campbell	Smith	Posluszny	Jack	Ramsey	Gipson	Church	Bouye
11/12 vs. LAC	•										
11/19 at CLE											
11/26 at ARI											
12/3 vs. IND											
12/10 vs. SEA	1										
12/17 vs. HOL	J										
12/23 at S.F.											
12/31 at TEN											
TOTAL S.	Naskoue - 8	Jones - 8	Jackson - 8	Campbell - 8	Smith - 8	Posluszny - 7	Jack - 8	Ramsev - 8	Ginson - 8	Church - 8	Rouve - 8

TOTALS: Ngakoue - 8 Jones - 8 Jackson - 8 Campbell - 8 Smith - 8 Posluszny - 7 Jack - 8 Ramsey - 8 Gipson - 8 Church - 8 Bouye - 8 Colvin (CB) - 1

2017 GAME-BY-GAME PARTICIPATION

	vs.	at	vs.	vs.	at	vs.	at	at	vs.	at	at	vs.	vs.	at	vs.	at	GAMES/
	HOU	TEN	BAL	NYJ	PIT	LAR	IND	CIN	lAC	CLE	ARI	IND	SEA	HOU	S.F.	TEN	STARTS
ANKOU	<u>P</u>	<u>P</u>	<u>P</u>	<u>P</u>	<u>Р</u>	<u>P</u>	<u>P</u>	<u>Р</u>									8/0
BENN	P	<u>P</u>	<u>P</u>	<u>P</u>	<u>P</u>	<u>P</u>	P	P									8/0
BENNETT	<u>INA</u> FB	<u>P</u> FB	<u>IR</u> P	IR FB	<u>IR</u> FB	<u>IR</u> FB	<u>IR</u>	IR P									1/0
BOHANON BORTLES			-	QB		OB	P QB	QB									8/5
•	QB	QB	QB		QB												8/8
BOUYE	RCB	RCB	RCB	RCB	RCB P	RCB	RCB P	RCB P									8/8
BROWN	INA	INA	<u>P</u>	P	-	P	DE	DE									5/0
CANN	DE RG	DE RG	DE	DE RG	DE	DE	RG	INA									8/8
<u>CANN</u> CHURCH	SS	SS	RG SS	SS	RG SS	RG SS	SS	SS									7/7
COLE	<u></u>	<u> </u>	WR	<u></u>	<u></u>	<u></u>	WR	<u></u>									<u>8/8</u> <u>8/2</u>
COLVIN	<u>г</u> Р	<u>г</u> Р	wĸ P	<u>г</u> Р	<u>г</u> Р	<u>г</u> Р	CB	<u>г</u> Р									8/ <u>1</u>
DAREUS		<u> </u>			<u> </u>		<u></u>	<u>г</u> Р									1/0
DAY	 P	INA	 P	 P	 P	 P	 P	INA									6/0
FOURNETTE	RB	RB	RB	RB	RB	RB	INA	INA									6/6
FOWLER JR.	P RB	P RB	<u>кь</u> Р	P RB	P RB	P RB	P	P									8/0
GIPSON	FS	FS	FS	FS	FS	FS	FS	FS									8/8
GRANT	<u> 13</u> Р	<u> 13</u> Р	<u> 13</u> Р	<u> 13</u> Р		<u> 13</u> Р	<u> 13</u> Р	<u> 13</u> Р									8/8
HENNE	DNP	DNP	<u>'</u> 	DNP	DNP	DNP	DNP	DNP									1/0
HURNS	P	WR									8/7						
IVORY	' P	P	P	P	P	P	RB	RB									8/2
JACK	SLB	SLB	SLB	SLB	SLB	SLB	SLB	SLB									8/8
JACKSON	DT	DT	DT	DT	DT	DT	DT	DT									8/8
JONES	NT	NT	NT	NT	NT	NT	NT	NT									8/8
KOYACK	P	P	P	P	P	P	P	P									8/0
LAMBO						<u> </u>	 P	<u>.</u> Р									2/0
LEE	WR	WR	WR	WR	WR	WR	WR	WR									8/8
LEWIS	TE	TE	TE	TE	TE	TE	TE	TE									8/8
LINDER	C	<u> </u>	C	C	INA	INA	INA	RG									5/5
McCAFFREY		<u> </u>	P	P	P	P											5/0
McCRAY	Р	 Р	INA	INA	INA	 P	Р	Р									4/0
MICKENS			ps	ps	ps	ps	 Р	 Р									2/0
MYERS	Р	Р	<u> Р</u>	<u>Р</u> З	P P	P											6/0
MYRICK	INA	INA	INA	INA	 Р	INA	INA	Р									2/0
NASSIB			INA	INA													0/0
NGAKOUE	DE	DE	DE	DE	DE	DE	DE	DE									8/8
NORTMAN	Р	Р	Р	Р	P	P	Р	Р									8/0
OMAMEH	LG	LG	LG	LG	LG	LG	LG	LG									8/8
O'SHAUGHNESSY	Р	P	P	P	 P	 P	P	P									8/0
OVERTON	Р	Р	Р	Р	P	P	Р	Р									8/0
PARNELL	RT	RT	RT	RT	RT	RT	RT	RT									8/8
PATMON	DNP	DNP	P	P	P	P	P	INA									5/0
PAYNE	Р	Р	Р	DNP	P	INA	Р	P									6/0
PITTS	 P	 P	 P	<u> Р.</u>	 P	P	INA										6/0
POEHLS	INA	INA	INA	INA	INA	INA	INA	INA									0/0
POSLUSZNY	MLB		MLB	MLB	MLB	MLB	P	MLB									8/7
PRYOR		INA	IR	IR	IR	IR	IR	IR									0/0

POS=Started; P=Played; DNP=Did not play; INA= Inactive; ps=Practice squad; ---=Not on roster; NFI= Reserve/non-football injury; PUP=Reserve/physically unable to perform; IR=Injured reserve; Sus=Suspended

2017 GAME-BY-GAME PARTICIPATION

	vs.	at	vs.	vs.	at	vs.	at	at	vs.	at	at	vs.	vs.	at	vs.	at	GAMES/
	HOU	TEN	BAL	NYJ	PIT	LAR	IND	CIN	lAC	CLE	ARI	IND	SEA	HOU	S.F.	TEN	STARTS
RAMSEY	LCB									8/8							
REED	ps	ps	ps	ps	Р	DNP	Р	Р									3/0
A. ROBINSON	WR	IR									1/1						
C. ROBINSON	LT									8/8							
SHATLEY	Р	Р	Р	Р	С	С	С	С									8/4
SMITH	WLB									8/8							
SM00T	Р	Р	Р	Р	Р	Р	Р	Р									8/0
STRONG			INA	INA	INA	INA	INA	INA									0/0
THOMPSON	Р	Р	Р	Р	Р	Р	Р	Р									8/0
WALKER	INA									0/0							
WELLS	Р	Р	Р	Р	Р	Р	Р	Р									8/0
WILSON	Р	Р	Р	Р	INA	Р	Р	Р									7/0
YELDON	INA	INA	INA	INA	INA	INA	Р	Р									2/0

POS=Started; P=Played; DNP=Did not play; INA= Inactive; ps=Practice squad; ---=Not on roster;
NFI= Reserve/non-football injury; PUP=Reserve/physically unable to perform; IR=Injured reserve; Sus=Suspended

2017 JAGUARS DEFENSIVE STATS

					DEFEN:	SE							SPE	CIAL 1	ГЕАМ		MISC.	
PLAYER	T	Α	TT	SK	YD	TFL	QH	INT	PD	FF	FR	T	Α	FF	FR	BL	T A FF FR	
SMITH	48	14	62	1	1	9	2	2	4	1	1	0	0	0	0	0	0 0 0 0	
JACK	40	17	57	2	11.5	4	4	0	1	0	1	0	0	0	0	0	0 0 0 0	
CHURCH	29	10	39	1	5	1	1	1	3	0	0	1	0	0	0	0	0 0 0 0	
GIPSON	28	6	34	0	0	1	0	3	5	0	0	0	0	0	0	0	0 0 0 0	
CAMPBELL	22	12	34	11	73	8	19	0	1	2	0	0	0	0	0	0	0 0 0 0	
BOUYE	25	1	26	0	0	0	0	2	10	0	0	0	0	0	0	0	0 0 0 0	
RAMSEY	23	3	26	0	0	0	0	2	11	0	0	0	0	0	0	0	0 0 0 0	
COLVIN	20	3	23	0	0	3	0	0	1	0	1	0	0	0	0	0	0 0 0 0	
NGAKOUE	13	4	17	6.5	41	6	11	0	0	3	1	0	0	0	0	0	0 0 0 0	
JONES	11	6	17	1	7	0	3	0	3	0	1	0	0	0	0	0	0 0 0 0	
JACKSON	14	2	16	4	35	3	6	0	1	1	0	0	0	0	0	0	0 0 0 0	
POSLUSZNY	12	3	15	0	0	2	1	0	1	0	0	0	0	0	0	0	0 0 0 0	
FOWLER	12	1	13	5.5	31.5	5	5	0	0	2	1	0	0	0	0	0	0 0 0 0	
ANKOU	7	6	13	0.5	1	0	1	0	0	0	0	0	0	0	0	0	0 0 0 0	
SMOOT	5	2	7	0	0	1	2	0	0	0	0	1	0	0	0	0	0 0 0 0	
DAREUS	3	0	3	0	0	0	0	0	0	0	0	0	0	0	0	0	0 0 0 0	
THOMPSON	2	1	3	0	0	0	0	0	0	0	0	1	0	0	0	0	0 0 0 0	
McCRAY	1	2	3	1.5	7	1	3	0	1	0	0	0	0	0	0	0	0 0 0 0	
DAY	1	2	3	1	6	1	2	0	1	0	0	0	0	0	0	0	0 0 0 0	
PATMON	2	0	2	0	0	0	0	0	0	0	0	0	0	0	0	0	0 0 0 0	
BENNETT	1	0	1	0	0	0	0	0	1	0	0	0	0	0	0	0	0 0 0 0	
BROWN	1	0	1	0	0	0	0	0	0	0	0	1	0	0	0	0	0 0 0 0	
WILSON	1	0	1	0	0	0	0	0	0	0	0	1	0	0	0	0	0 0 0 0	
PAYNE	0	0	0	0	0	0	0	0	0	0	0	3	1	0	0	0	0 0 0 0	
BENN	0	0	0	0	0	0	0	0	0	0	0	3	0	0	0	0	0 0 0 0	
O'SHAUGHNESSY	0	0	0	0	0	0	0	0	0	0	0	2	1	0	0	0	1 0 0 0	
MICKENS	0	0	0	0	0	0	0	0	0	0	0	2	0	0	0	0	0 0 0 0	
GRANT	0	0	0	0	0	0	0	0	0	0	0	2	0	0	0	0	0 0 0 0	
COLE	-															-		
BOHANON	0	0	0	0	0	0	0	0	0	0	0	1	0	0	0	0	1 0 0 0 0 0 0 0	
	0	0	0	0	0	0	0	0	0	0	0	1	0	0		0		
PITTS	0	0	0	0	0	0	0	0	0	0	0	1	0	0	0	0	0 0 0 0	
LEE	0	0	0	0	0	0	0	0	0	0	0	0	0	0	0	0	2 0 0 0	
BORTLES	0	0	0	0	0	0	0	0	0	0	0	0	0	0	0	0	1 0 0 0	
HURNS	0	0	0	0	0	0	0	0	0	0	0	0	0	0	0	0	1 0 0 0	
PARNELL	0	0	0	0	0	0	0	0	0	0	0	0	0	0	0	0	1 0 0 0	
SHATLEY	0	0	0	0	0	0	0	0	0	0	0	0	0	0	0	0	1 0 0 0	
OMAMEH	0	0	0	0	0	0	0	0	0	0	0	0	0	0	0	0	0 0 0 1	
ROBINSON	0	0	0	0	0	0	0	0	0	0	0	0	0	0	0	0	0 0 0 1	
Team Totals	321		416	35	219	45	60	10	44	9	6	22	2	0	0	0	9 0 0 2	
Opponent Totals	338	133	471	11	50	26	39	5	27	8	4	13	3	0	1	1	10 0 0 4	

SACK LEAI	DERS			SPECIAL TEAMS	TAC	KLE	LEA	DERS	5	PD LEADI	:RS
<u>PLAYER</u>	Sk	<u> YD</u>	<u>PL</u>	AYER	T	Α	FF	FR	BL	PLAYER	<u>PD</u>
CAMPBELL	11	73	PA	YNE	3	1	0	0	0	RAMSEY	11
NGAKOUE	6.5	5 41	BE	NN	3	0	0	0	0	BOUYE	10
FOWLER	5.5	5 31.5	0′9	SHAUGHNESSY	2	1	0	0	0	GIPSON	5
JACKSON	4	35	BR	OWN	2	0	0	0	0	SMITH	4
JACK	2	11.5	GR	ANT	2	0	0	0	0	JONES	3
McCRAY	1.5	5 7	MI	CKENS	2	0	0	0	0	CHURCH	3
JONES	1	7	ВС	HANON	1	0	0	0	0	BENNETT	1
DAY	1	6	CH	URCH	1	0	0	0	0	CAMPBELL	1
CHURCH	1	5	CO	LE	1	0	0	0	0	COLVIN	1
SMITH	1	1	MC	CRAY	1	0	0	0	0	DAY	1
ANKOU	0.5	<u>5 1</u>	SM	00T	1	0	0	0	0	JACK	1
Team Totals	35	219	TH	OMPSON	1	0	0	0	0	JACKSON	1
Opponent Totals	11	l 50	PI	rts	1	0	0	0	0	MCCRAY	1
			<u>W1</u>	LSON	1	0	0	0	0	<u>POSLUSZNY</u>	1
			Te	am Totals	12	2	0	0	0	Team Totals	44
			0p	ponent Totals	13	3	0	1	1	Opponent Totals	27

2017 TEAM OFFENSIVE STATS

JAGUARS	F	IRST	DOWN	S	TOTAL	OFF.	RUS	HING		F	PASSI	١G		IN	T BY J	XA	
	Т	R	Pa	Pe	Yds	Plays	Yds	Att	Yds	SK/Yd	Att	Com	INT	No.	Yds	TD	
9/10 at Houston	19	7	8	4	280	60	155	39	125	0/0	21	11	0	1	67	0	
9/17 vs. Tennessee	20	6	13	1	310	61	99	25	211	2/12	34	20	2	1	2	0	
9/24 vs. Baltimore	24	7	13	4	410	68	166	35	244	0/0	33	20	0	2	20	0	
10/1 at New York Jets	20	9	8	3	311	75	175	39	140	1/4	35	15	1	1	0	0	
10/8 at Pittsburgh	15	10	5	0	313	53	231	37	82	2/13	14	8	1	5	103	2	
10/15 vs. L.A. Rams	19	5	12	2	389	66	169	26	220	5/21	35	23	1	0	0	0	
10/22 at Indianapolis	23	6	14	3	518	65	188	37	330	1/0	27	18	0	0	0	0	
11/5 vs. Cincinnati	26	7	15	4	408	78	149	40	259	0/0	38	24	0	0	0	0	
11/12 vs. L.A. Chargers																	
11/19 at Cleveland																	
11/26 at Arizona																	
12/3 vs. Indianapolis																	
12/10 vs. Seattle																	
12/17 vs. Houston																	
12/24 at San Francisco																	
12/31 at Tennessee																	
Totals	166	57	88	21	2,939	526	1,332	278	1,607	11/50	237	139	5	10	192	2	

JAGUARS	P	UNTS		PUNT R	RETUR	NS	Κ.	O. RET	URNS	PEN	IALTY	FUM	IBLE
	No.	Avg.	No.	Yds	FC	TD	No	. Yds	TD	No.	Yds	No	LT
9/10 at Houston	4	46.8	1	7	3	0	0	0	0	10	89	1	0
9/17 vs. Tennessee	5	49.2	1	4	0	0	4	88	0	10	99	2	1
9/24 vs. Baltimore	3	50.0	2	2	1	0	1	12	0	9	70	0	0
10/1 at New York Jets	8	45.1	1	0	2	0	1	20	0	6	47	0	0
10/8 at Pittsburgh	5	38.0	0	0	1	0	1	14	0	4	19	0	0
10/15 vs. L.A. Rams	7	39.1	1	0	3	0	0	0	0	5	40	2	0
10/22 at Indianapolis	2	53.5	0	0	6	0	0	0	0	4	34	3	2
11/5 vs. Cincinnati	2	47.0	3	88	1	1	1	29	0				
11/12 vs. L.A. Chargers													
11/19 at Cleveland													
11/26 at Arizona													
12/3 vs. Indianapolis													
12/10 vs. Seattle													
12/17 vs. Houston													
12/24 at San Francisco													
12/31 at Tennessee													
Totals	37	43.5	9	101	18	1	8	163	0	53	448	9	4

2017 TEAM STATISTICS

JAGUARS SCORING								
	TD	TDr	TDp	TDrt	PAT	2-PT	FG	T.O.P
9/10 at Houston	3	1	1	1	2-3	0-0	3-4	30:05
9/17 vs. Tennessee	2	1	1	0	1-1	0-1	1-1	29:14
9/24 vs. Baltimore	5	1	4	0	5-5	0-0	3-3	34:03
10/1 at New York Jets	2	0	1	1	2-2	0-0	2-3	35:08
10/8 at Pittsburgh	4	2	0	2	3-4	0-0	1-1	28:52
10/15 vs. L.A. Rams	2	1	1	0	2-2	0-0	1-3	31:59
10/22 at Indianapolis	3	2	1	0	3-3	0-0	2-2	32:47
11/5 vs. Cincinnati	2	0	1	1	2-2	0-0	3-3	40:14
11/12 vs. L.A. Chargers								
11/19 at Cleveland								
11/26 at Arizona								
12/3 vs. Indianapolis								
12/10 vs. Seattle								
12/17 vs. Houston								
12/24 at San Francisco								
12/31 at Tennessee								
Totals	23	8	10	5	20-22	0-1	16-20	32:09

JAGUARS NFL RANKINGS		J	AGUAR	S OFFEI	NSE			JA	GUARS	DEFEN	ISE	
	A	AFC RAN	١K	N	IFL RAN	K	Α	FC RAN	IK	N	FL RAN	IK .
	Total	Rush	Pass	Total	Rush	Pass	Total	Rush	Pass	Total	Rush	Pass
9/10 at Houston	8	4	13	19	4	28	1	7	1	1	18	1
9/17 vs. Tennessee	11	8	12	23	9	26	6	14	2	9	29	4
9/24 vs. Baltimore	5	5	10	13	5	23	2	15	1	3	28	1
10/1 at New York Jets	7	2	14	18	2	30	6	16	1	11	32	1
10/8 at Pittsburgh	7	1	4	20	1	30	8	15	3	14	31	3
10/15 vs. L.A. Rams	8	1	13	18	1	29	6	15	3	9	31	3
10/22 at Indianapolis	3	1	13	10	1	28	4	14	2	6	30	2
BYE WEEK	5	1	13	12	1	28	4	16	1	6	32	1
11/5 vs. Cincinnati	3	1	11	9	1	26	2	13	1	3	27	1
11/12 vs. L.A. Chargers												
11/19 at Cleveland												
11/26 at Arizona												
12/3 vs. Indianapolis												
12/10 vs. Seattle												
12/17 vs. Houston												
12/24 at San Francisco												
12/31 at Tennessee												
Currently	3	1	11	9	1	26	2	13	1	3	27	1

2017 MISCELLANEOUS STATISTICS

REGULAR SEASON HIGHS & LOWS

	J	IAGUARS	OPP	ONENTS
	HIGH	LOW	HIGH	LOW
Points	44 (9/24 vs. BAL)	16 (9/17 vs. TEN)	37 (TEN, 9/17)	0 (IND, 10/22)
First Downs	26 (11/5 vs. CIN)	15 (10/8 at PIT)	23 (HOU, 9/10)	8 (CIN, 11/5)
Total Offense	518 (10/22 at IND)	280 (9/10 at HOÚ)	471 (NYJ, 10/1)	148 (CIN, 11/5)
Net Yards Rushing	231 (10/8 at PIT)	99 (9/17 vs. TEN)	256 (NYJ, 10/1)	29 (ČIN, 11/5)
Net Yards Passing	330 (10/22 at IND)	82 (10/8 at PIT)	301 (PIT, 10/8)	52 (BAL, 9/24)
Offensive Plays	78 (11/5 vs. CIN)	53 (10/8 at PIT)	77 (PIT, 10/8)	37 (CIN, 11/5)
Rushing Attempts	40 (11/5 vs. CIN)	25 (9/17 vs. TEN)	36 (TEN, 9/17)	17 (CIN, 11/5)
Pass Attempts	38 (11/5 vs. CIN)	14 (10/8 at PIT)	55 (PIT, 10/8)	18 (CIN, 11/5)
Pass Completions	24 (11/5 vs. CIN)	8 (10/8 at PIT)	33 (PIT, 10/8)	10 (CIN, 11/5)
Passes Had Intercepted		(four times, last: 11/5 vs. CIN)	5 (PIT, 10/8) 0	(three times, last: 11/5 vs. CIN)
Sacks Allowed	5 (10/25 vs. LAR) 0	(three times, last: 11/5 vs. CIN)	10 (HOU, 9/10; IND, 10/22	1 (TEN, 9/17)
Fumbles	3 (10/22 at IND)	0 (four times, last: 10/8 at PIT)	3 (HOU, 9/10; NYJ, 10/1)	0 (three times, last: 11/5 vs. CIN)
Fumbles Lost		(five times, last: 10/15 vs. LAR)	3 (H0U, 9/10) 0	(four times, last: CIN, 11/5)
Total Turnovers	3 (9/17 vs. TEN)	0 (9/10 at HOU; 9/24 vs. BAL)		(10/22 at IND; 11/5 vs. CIN)
Penalties	10 (9/10 at HOU, 9/17 vs. TE	N) 4 (10/8 at PIT; 10/22 at IND)		5 (PIT, 10/8; IND, 10/22)
Yards Penalized	99 (9/17 vs. TEN)	19 (10/8 at PIT)	94 (HOU, 9/10)	37 (PIT, 10/8)
Time of Possesion		28:52 (10/8 at PIT)	34:24 (NYJ, 10/1)	19:46 (CIN, 11/5)
Defensive Interceptions		(three times, last: 11/5 vs. CIN)		(four times, last: CIN, 11/5)
Total Takeaways	5 (10/8 at PIT) 0	(10/22 at IND; 11/5 vs. CIN)	3 (TEN, 9/17)	0 (HOU, 9/10; BAL, 9/24)
Longest Drive (plays)		10 (three times, last: 10/15 vs. LAR)	14 (three times, last: IND, 10/2	
Longest Drive (yards)		70 (10/1 at NYJ)	91 (TEN, 9/17)	66 (HOU, 9/10)
Third Down Conversions	12-18 (11/5 vs. CIN)	3-12 (9/10 at HOU; 9/24 vs. BAL)	6-13 (TEN, 9/17)	3-11 (BAL, 9/24)

REGULAR SEASON INDIVIDUAL HIGHS										
	JAGUARS	OPPONENTS								
Yards Rushing	181 - Leonard Fournette at PIT, 10/8	163 - Bilal Powell (NYJ, 10/1)								
Rushing Attempts	28 - Leonard Fournette at PIT, 10/8	21 - Bilal Powell (NYJ, 10/1)								
Rushing TDs	2 - Leonard Fournette at PIT, 10/8	1 - five players; last: Elijah McGuire (NYJ, 10/1)								
Receptions	9 - Chris Ivory vs. LAR, 10/15	10 - A. Brown, L. Bell (PIT, 10/8)								
Yards Receiving	101 - Allen Hurns at IND, 10/22	157 - Antonio Brown (PIT, 10/8)								
Receiving TDs	3 - Marcedes Lewis vs. BAL, 9/24	1 - three players, last: G. Everett (LAR, 10/15)								
Combined Yards (rush/rec)	184 - Leonard Fournette at PİT, 10/8	190 - Bilal Powell (NYJ, 10/1)								
All-Purpose Yards	184 - Leonard Fournette at PIT, 10/8	190 - Bilal Powell (NYJ, 10/1)								
Yards Passing	330 - Blake Bortles at IND, 10/22	312 - Ben Roethlisberger (PIT, 10/8)								
Pass Attempts	38 - Blake Bortles vs. CIN, 11/5	55 - Ben Roethlisberger (PIT, 10/8)								
Pass Completions	24 - Blake Bortles vs. CIN, 11/5	33 - Ben Roethlisberger (PIT, 10/8)								
TD Passes	4 - Blake Bortles vs. BAL, 9/24	1 - four players, last: J. Goff (LAR, 10/15)								
Interceptions Thrown	2 - Blake Bortles vs. TEN, 9/17	5 - Ben Roethlisberger (PIT, 10/8)								
Longest Run	90 - Leonard Fournette at PIT, 10/8	75 - Bilal Powell (NYJ, 10/1)								
Longest Pass Completion	52 - Blake Bortles to Keelan Cole at IND, 10/22	59 - A. Dalton to T. Kroft (CIN, 11/5								
Longest Kickoff Return	29 - Corey Grant vs. CIN, 11/5	36 - Quan Bray (IND, 10/22)								
Longest Punt Return	63 - Jaydon Mickens vs. CIN, 11/5	46 - Adoree Jackson (TEN, 9/17)								
Longest INT Return	67 - Tashaun Gipson at HOU, 9/10	9 - Kony Ealy (NYJ, 10/1)								
Longest Punt	62 - Brad Nortman vs. CIN, 11/5	70 - Lachlan Edwards (NÝJ, 10/1)								
Longest Field Goal	56 - Josh Lambo vs. CIN, 11/5	45 - Chandler Catanzaro (NYJ, 10/1)								
Touchdowns Scored	3 - Marcedes Lewis vs. BAL, 9/24	1 - six players, last: J. Mixon (CIN, 11/5)								
Points Scored	14 - Jason Myers vs. BAL, 9/24	13 - Ryan Succup (TEN, 9/17)								
SCORING BY QUARTERS										

SCURING DT QUARTERS												
			JAGL	JARS					OPPON	IENTS		
	1	2	3	4	OT	Total	1	2	3	4	OT	Total
9/10 at HOU	3	16*^	7#	3		29	0	0	7#	0		7
9/17 vs. TEN	3	0	0	13*#		16	3	3	17**#	14#*		37
9/24 vs. BAL	10#	13#	14##	7*		44	0	0	0	7#		44
10/1 at NYJ	7#	3	0	10^	0	20	7*	3	10*	0	3	23
10′/8 at PIT	0	7*	13@@	10*		30	3	3	3	0		9
10/15 vs. LAR	14#*	0	3	0		17	17	7	0	3		27
10/22 at IND	14*#	6	7*	0		27	0	0	0	0		0
11/5 vs. CIN	3	10#	3	7%		23	0	7*	0	0		7
11/12 vs. LAC												
11/19 at CLE												
11/26 at ARI												
12/3 vs. IND												
12/17 vs. HOU												
12/24 at S.F.												
<u>12/31 at TEN</u>												
Totals	54	55	47	50	0	206	30	23	37	24	3	117

^{*=}TD rushing // #=TD Passing // @=TD on INT return // %=TD on punt return // ^=TD on fumble return // %=TD on blocked FG // !=TD on kickoff return // ~=TD on blocked punt return

2017 SCORING DRIVES

		POSS.		NET	HOW	
OPPONENT	PLAYS	TIME	QUARTER	YARDS	ACQUIRED	SCORING PLAY
9/10 at HOU	8	2:52	1	51	Kickoff	K Jason Myers 42-yard FG
,	10	5:14	2	77	Punt	K Jason Myers 25-yard FG
	9	5:29	2	53	Fumble	RB Leonard Fournette 1-yard rush
	10	4:55	3	75	Kickoff	FB Tommy Bohanon 1-yard pass from QB Blake Bortles
	4	0:20	4	7	INT	K Jason Myers 38-yard FG
9/17 vs. TEN	12	6:01	1	51	Punt	K Jason Myers 43-yard FG
	6	2:45	4	75	Kickoff	RB Leonard Fournette 1-yard rush
	6	2:03	4	77	Kickoff	WR Allen Hurns 1-yard pass from QB Blake Bortles
9/24 vs. BAL	9	4:27	1	58	Punt	K Jason Myers 23-yard FG
	7	3:53	1	80	Punt	TE Marcedes Lewis 17-yard pass from QB Blake Bortles
	10	6:16	2	34	Punt	K Jason Myers 45-yard FG
	8	3:11	2	28	INT	WR Allen Hurns 5-yard pass from QB Blake Bortles
	9	2:15	2	66	Punt	K Jason Myers 29-yard FG
	2	0:43	3	32	INT	TE Marcedes Lewis 30-yard pass from QB Blake Bortles
	2	0:25	3	2	Fumble	TE Marcedes Lewis 4-yard pass from QB Blake Bortles
	7	3:28	4	16	Punt	RB Leonard Fournette 3-yard rush
10/1 at NYJ	10	5:15	1	61	Punt	RB Leonard Fournette 10-yard pass from QB Blake Bortles
	13	7:15	2	70	Punt	K Jason Myers 30-yard FG
	8	2:33	4	41	INT	K Jason Myers 22-yard FG
10/8 at PIT	8	4:05	2	47	INT	RB Leonard Fournette 2-yard rush
	13	8:07	4	67	Punt	K Jason Myers 47-yard FG
	3	1:29	4	98	INT	RB Leonard Fournette 90-yard rush
10/15 vs. LAR	1	0:11	1	75	Kickoff	RB Leonard Fournette 75-yard rush
	4	2:03	1	75	Kickoff	RB Chris Ivory 22-yard pass from QB Blake Bortles
	9	5:00	3	29	Fumble	K Jason Myers 41-yard FG
10/22 at IND	12	5:30	1	75	Kickoff	RB Chris Ivory 1-yard rush
	4	1:54	1	70	Punt	TE Marcedes Lewis 5-yard pass from QB Blake Bortles
	12	6:35	2	67	Punt	K Josh Lambo 42-yard FG
	8	3:51	2	66	Punt	K Josh Lambo 33-yard FG
	6	2:42	3	91	Punt	RB T.J. Yeldon 58-yard rush
11/5 vs. CIN	9	4:02	1	71	Punt	K Josh Lambo 32-yard FG
	15	7:55	2	96	Punt	WR Marqise Lee 3-yard pass from QB Blake Bortles
	11	3:50	2	32	Kickoff	K Josh Lambo 56-yard FG
	9	4:39	3	79	Punt	K Josh Lambo 25-yard FG

2017 TAKEAWAYS AND TURNOVERS

TAKEAWAYS

Date	Opponent	Takeaway	Quarter	Yard Line	Result
9/10	Houston	DE Yannick Ngakoue strip-sack of HOU QB Tom Savage,	2	JAX 47	TD
		recovered by DT Abry Jones	_		
		DE Yannick Ngakoue strip-sack of HOU QB Tom Savage,	2	JAX 47	TD
		recovered by DE Dante Fowler Jr . for TD	2	747/74	M FC
		DE Dante Fowler Jr. strip-sack of HOU QB Dashaun Watson,	3	JAX 41	M-FG
		recovered by DE Yannick Ngakoue to JAX 41-yard line FS Tashaun Gipson INT from HOU QB Dashaun Watson ,	4	JAX 6	FG
		returned 67 yards to HOU 27-yard line	4	JAN 0	10
		returned by yards to 1100 Er yard time			
9/17	Tennessee	LB Telvin Smith INT from TEN QB Marcus Mariota,	2	JAX 24	INT
,		returned 2 yards to JAX 16-yard line			
9/24	Baltimore	CB A.J. Bouye INT from BAL QB Joe Flacco,	2	BAL 20	TD
,		returned 19 yards to BAL 28-yard line			
		CB Jalen Ramsey INT from BAL QB Joe Flacco,	3	BAL 16	TD
		returned 1 yard to BAL 32-yard line			
		DE Calais Campbell forced fumble on BAL RB Terrence West,	3	JAX 45	TD
		recovered by LB Telvin Smith to BAL 2-yard line			
10/1	N.Y. Jets	LB Myles Jack returned fumble (backward pass) for TD	4	JAX 14	TD
10/1		CB A.J. Bouye INT from NYJ QB Josh McCown	4	NYJ 34	FG
10/8	Pittsburgh	CB Jalen Ramsey INT from PIT QB Ben Roethlisberger,	1	PIT 47	TD
		returned 15 yards to PIT 47-yard line			
		LB Telvin Smith INT from PIT QB Ben Roethlisberger,	3	PIT 22	TD
		returned 28 yards for a TD		DIT o	
		SS Barry Church INT from PIT QB Ben Roethlisberger,	3	PIT 34	TD
		returned 51 yards for a TD	,	DIT 20	Dunk
		FS Tashaun Gipson INT from PIT QB Ben Roethlisberger , returned 7 yards to JAX 49-yard line	4	PIT 38	Punt
		FS Tashaun Gipson INT from PIT QB Ben Roethlisberger	4	JAX 32	TD
		15 lashaan dipson int hom til do ben koedinsberger	7	JAN JL	טו
10/15	L.A. Rams	LB Telvin Smith forced fumble on LAR WR Robert Woods,	3	LAR 29	FG
,		recovered by CB Aaron Colvin			

TURNOVERS

Date	Opponent	Takeaway	Quarter	Yard Line	Result
9/10	Houston	none			
9/17	Tennessee	TEN LB Brian Orakpo strip sack of QB Blake Bortles , recovered by TEN LB Erik Walden at JAX 39-yard line	2	JAX 46	INT
		TEN DB Curtis Riley INT from QB Blake Bortles , returned 2 yards to TEN 39-yard line	2	TEN 42	FG
		TEN S Da'Norris Searcy INT from QB Blake Bortles , returned 8 yards to JAX 39-yard line	3	JAX 29	FG
9/24	Baltimore	none			
10/1	N.Y. Jets	NYJ DL Kony Ealy INT from QB Blake Bortles , returned 9 yards to JAX 7-yard line	3	JAX 31	FG
10/8	Pittsburgh	PIT LB Ryan Shazier INT from QB Blake Bortles	2	PIT 39	FG
10/15	L.A. Rams	LAR CB Nickell Robey-Colman INT from QB Blake Bortles , returned 31 yards to JAX 45	4	LAR 31	Punt
10/22	Indianapolis	IND DE Henry Anderson strip sack of QB Blake Bortles , returned by FS Darius Butler to the IND 48-yard line	2	IND 25	Time expired
		IND S Matthias Farley forced fumble of RB Chris Ivory , recovered by Farley at the IND 45-yard line	3	JAX 47	Punt
11/5	Cincinnati	CIN DE Chris Smith forced fumble of RB T.J. Yeldon , recovered by S Shawn Williams at the CIN 25-yard line	1	CIN 25	Punt

2017 LONG PLAYS

RUSHES OF 15+ YARDS (14)

9/10 at HOU

RB Chris Ivory for 17 yards in first quarter

RB Leonard Fournette for 17 yards in fourth quarter

QB Blake Bortles for 15 yards in third quarter

LB Leonard Fournette for 18 yards in second quarter

9/24 vs. BAL

RB Corey Grant for 58 yards in third quarter

RB Leonard Fournette for 15 yards in first quarter

QB Blake Bortles for 27 yards in third quarter

RB **Chris Ivory** for 19 yards in fourth quarter

RB Leonard Fournette for 90 yards (TD) in fourth quarter

RB **Leonard Fournette** for 75 yards (TD) in first guarter

 $\frac{10/22 \text{ at IND}}{\text{RB } \text{T.J. Yeldon}}$ for 58 yards (TD) in third quarter

RB T.J. Yeldon for 21 yards in fourth quarter

11/5 vs. CIN RB **T.J. Yeldon** for 15 yards in fourth quarter

PASSES OF 20+ YARDS (16)

QB Blake Bortles to WR Allen Hurns for 20 yards in first quarter

9/17 vs. TEN QB **Blake Bortles** to RB **Chris Ivory** for 29 yards in fourth quarter

QB Blake Bortles to WR Allen Hurns for 20 yards in fourth quarter

QB Blake Bortles to WR Marqise Lee for 35 yards in first quarter

QB Blake Bortles to TE Marcedes Lewis for 30 yards (TD) in third quarter

QB Blake Bortles to RB Leonard Fournette for 28 yards in second quarter

10/8 at PIT QB Blake Bortles to WR Marqise Lee for 31 yards

QB **Blake Bortles** to RB **Chris Ivory** for 22 yards (TD) in first quarter

QB Blake Bortles to WR Margise Lee for 21 yards in second guarter

QB **Blake Bortles** to WR **Keelan Cole** for 52 yards in first guarter

QB Blake Bortles to WR Allen Hurns for 50 yards in second quarter

QB Blake Bortles to WR Marqise Lee for 45 yards in second quarter QB Blake Bortles to RB Corey Grant for 28 yards in second quarter

QB Blake Bortles to TE Marcedes Lewis for 24 yards in first quarter

QB Blake Bortles to WR Allen Hurns for 20 yards in second quarter

11/5 vs. CIN QB Blake Bortles to TE Marcedes Lewis for 37 yards in first quarter

INT RETURNS OF 10+ YARDS (4)

 $\underline{9/10~at~H0U}$ FS **Tashaun Gipson** return for 67 yards in fourth quarter

CB A.J. Bouye return for 19 yards in second quarter

LB Telvin Smith return for 28 yards for a TD in third quarter

SS Barry Church return for 51 yards for a TD in third quarter

FUMBLE RETURNS OF 20+ YARDS (3)

9/10 at HOU DE **Dante Fowler Jr.** for 53 yards and a TD (forced by DE **Yannick**

Ngakoue) in second quarter

LB Telvin Smith for 52 yards (forced by DE Calais Campbell) in third quarter

LB Myles Jack for 81 yards and a TD (backward pass) in fourth quarter

LONG TDs OF 15+ YARDS (6)

9/24 vs. BAL

QB Blake Bortles to TE Marcedes Lewis for 17 yards in first quarter

QB Blake Bortles to TE Marcedes Lewis for 30 yards in third quarter

10/8 at PIT RB **Leonard Fournette** for 90 yards (TD) in fourth quarter

RB Leonard Fournette for 75 yards (TD) in first quarter

QB Blake Bortles to RB Chris Ivory for 22 yards (TD) in first guarter

RB T.J. Yeldon for 58 yards (TD) in third quarter

WR Jaydon Mickens punt return for 63 yards in the fourth quarter

FIELD GOALS OF 40+ YARDS (7)

9/10 at HOU

K Jason Myers for 42 yards in first quarter

9/17 vs. TEN K **Jason Myers** for 43 yards in first quarter

K Jason Myers for 45 yards in second quarter

K Jason Myers for 47 yards in fourth quarter

 $\frac{10/15 \text{ vs. LAR}}{\text{K Jason Myers}}$ for 41 yards in third quarter

10/22 at IND

K Josh Lambo for 42 yards in second quarter

11/5 vs. CIN K **Josh Lambo** for 56 yards in second quarter

PUNTS OF 50+ YARDS (13)

9/10 at HOU P **Brad Nortman** for 57 yards in first quarter P Brad Nortman for 61 yards in second quarter

9/17 vs. TEN
P Brad Nortman for 52 yards in first quarter
P Brad Nortman for 53 yards in second quarter

P Brad Nortman for 59 yards in third quarter

P Brad Nortman for 54 yards in second quarter

P Brad Nortman for 60 yards in third quarter

10/1 at NYJ
P Brad Nortman for 61 yards in third quarter

P Brad Nortman for 51 yards in fourth quarter

P Brad Nortman for 51 yards in OT

10/15 vs. LAR

P Brad Nortman for 53 yards in second quarter

P Brad Nortman for 52 yards in second quarter

P Brad Nortman for 61 yards in fourth quarter

11/2 vs. CIN P **Brad Nortman** for 62 yards in third quarter

2017 RED ZONE EFFICIENCY

at Houston (9/10)													
Offense Defense	1st 0-0 0-0	2nd 1-2 0-0	3rd 1-1 1-1	4th 0-1 0-1	OT - -	Total 2-4 1-2	TDs 2 1	FGs 2 0	PTs 19 7				
vs. Tenness	see (9/	17)											
Offense Defense	1st 0-0 0-0	2nd 0-0 0-0	3rd 0-0 2-3	4th 2-2 1-1	OT - -	Total 2-2 3-4	TDs 2 3	FGs 0 1	PTs 13 24				
vs. Baltimo	re (9/2	24)											
Offense Defense	1st 1-2 0-0	2nd 1-2 0-0	3rd 1-1 0-0	4th 1-1 1-1	OT - -	Total 4-6 1-1	TDs 4 1	FGs 2 0	PTs 34 7				
at N.Y. Jets	s (10/1	.)											
Offense Defense	1st 1-1 0-0	2nd 0-1 0-0	3rd 0-0 0-1	4th 0-1 0-1	OT 0-0 0-0	Total 1-3 0-2	TDs 1 0	FGs 2 1	PTs 13 3				
at Pittsburgh (10/8)													
Offense Defense	1st 0-0 0-1	2nd 1-1 0-1	3rd 0-0 0-1	4th 0-0 0-0	OT - -	Total 1-1 0-3	TDs 1 0	FGs 0 3	PTs 7 9				
vs. L.A. Raı	ms (10	/15)											
Offense Defense	1st 0-0 1-1	2nd 0-0 0-0	3rd 0-1 0-0	4th 0-0 0-1	OT 	Total 0-1 1-2	TDs 0 1	FGs 1 1	PTs 3 10				
at Indianap	oolis (1	0/22)											
Offense Defense	1st 2-2 0-0	2nd 1-2 0-0	3rd 0-0 0-1	4th 0-0 0-0	OT 	Total 2-3 0-1	TDs 2 0	FGs 1 0	PTs 17 0				
vs. Cincinn	ati (11	/5)											
Offense Defense	1st 0-0 0-1	2nd 1-1 1-1	3rd 0-0 0-1	4th 0-0 0-1	OT 	Total 1-1 1-4	TDs 1 1	FGs 0 2	PTs 7 13				

PLAYS OF 30+ YARDS

		96		98	99	00	01	02	03	04	05	06	07	08	09	10	11	12	13	14	15	16	17	Total
Jimmy Smith Fred Taylor	2	8	9	12 8	<u>8</u> 5	<u>9</u> 4	4	<u>3</u> 4	<u>6</u> 4	<u>9</u> 6	<u>5</u> 1	5	5	1										75 43
Maurice Jones-Drew				0		4		4	4	0		6	<u> </u>	1	6	3	6	1	3					30
Keenan McCardell		5	7	3	2	5	4											_						26
Marcedes Lewis												1		1	4	1	1		3	2	1	1	2	17
Allen Hurns Allen Robinson																				5	5 13	<u>4</u> 1	1	15 14
Ernest Wilford										3	5	3	2		1						13			14 14
Margise Lee																				5		4	4	13
Reggie Williams											2	6	3	2										<u>13</u>
Cecil Shorts III Matt Jones											4	4	2	2				9	11	3				13 12
James Stewart	1	1	4	1	3																			10
Willie Jackson	3	5	1																					9
Justin Blackmon																		6	2					8
<u>Kyle Brady</u> Mike Sims-Walker					11	3		2			11			1	4	2								7
Pete Mitchell	1	1	1	1				1							-									
Dennis Northcutt													2	3										5 5 5 4
Mike Thomas																3	2						4	5
T.J. Yeldon Denard Robinson																				3	3		1	<u>4</u>
Andre Rison		4																						4
Jason Hill																3	1	0	0					4
Reggie Barlow				11	2		4																	3 3 3 3 3 2 2 2
<u>Damon Jones</u> Mike Brown				1	1		1												3					<u>ਤ</u> ੨
Montell Owens														1				2						3
Clay Harbor																			1	2				3
Jordan Todman																			2	1				3
Leonard Fournette Arrelious Benn																						2	2	2
Chris Ivory																						2		2
Julius Thomas																					2			2
Rich Griffith	2																							2
<u>Curtis Marsh</u> Mark Brunell	2	1					1																	
Tavian Banks				1	1																			2 2 2 2 2 2 2 2 2 2 2 2 2 2 2 2 2 2 2
Alvis Whitted				1		11																		2
Anthony Johnson						2																		<u>2</u>
R. Jay Soward Patrick Johnson						2		2																<u> </u>
Bobby Shaw								2																2
David Garrard								1							1									2
Matthew Hatchette Troy Edwards									<u>2</u> 1	1														2
LaBrandon Toefield									1		1													2
George Wrighster									1		_		1											2
John Broussard													2											2
<u>Jerry Porter</u> Torry Holt														2	2									<u>2</u>
Zach Miller															1	1								2
Ace Sanders																			2					2
Keelan Cole																							1	1_
Blake Bortles Corey Grant																				1			1	<u>1</u>
Bryan Walters																					1			<u>+</u>
Randy Jordan	1																							1
Natrone Means		1					4																	1
Stacey Mack Kevin Lockett							1	1																<u>1</u>
Jermaine Lewis									1															1
Marc Edwards									1															1
David Allen									1	1														1
<u>Todd Yoder</u> Brian Jones										1	1													<u>1</u>
Alvin Pearman											1													1
Greg Estandia													1											1
Jarett Dillard															11									1
Nate Hughes Rashad Jennings															1	1								<u>1</u>
Laurent Robinson																		1						1
Jordan Shipley				•		•	•			•	•				•			1	•		•	•	•	1
Danny Noble	10	26	22	20	22	26	44	1.	10	20	24	25	22	11	24	4 /	10	20	1	26	27	1,	10	1
Total	12	26	22	29	23	26	11	16	18	20	21	25	22	14	21	14	10	20	18	26	27	14	12	434

PLAYS OF 30+ YARDS - LAST 10 SEASONS

	2017	2012	
1. 62 Corey Grant run 2. 35 Blake Bortles to Marqise Lee 3. 30 Blake Bortles to Marqise Lee 4. 31 Blake Bortles to Marqise Lee 5. 90 Leonard Fournette run 6. 75 Leonard Fournette run 7. 58 T.J. Yeldon run 8. 52 Blake Bortles to Keelan Cole 5. 0. Blake Bortles to Allan Hurns 8. 50 Blake Bortles to Blake Bortles to Blake Bortles to Blake Bortles to Blake Bortles to Blake Bortles to Blake Bortles to Blake Bort	9-24-17 vs. Baltimore 9-24-17 vs. Baltimore 9-24-17 vs. Baltimore 9-24-17 vs. Baltimore 10-8-17 at Pittsburgh 10-8-17 at Pittsburgh 10-15-17 vs. L.A. Rams 10-22-17 at Indianapolis 10-22-17 at Indianapolis	1. 39t	9-9-12 at Minnesota 9-16-12 vs. Houston 9-23-12 at Indianapolis 9-23-12 at Indianapolis 10-7-12 vs. Chicago 10-21-12 at Oakland 10-28-12 at Green Bay 10-28-12 at Green Bay
9. 50	10-22-17 at Indianapolis 10-22-17 at Indianapolis 11-5-17 vs. Cincinnati 11-5-17 vs. Cincinnati	9. 52	11-8-12 vs. Indianapolis 11-18-12 at Houston 11-18-12 at Houston 11-18-12 at Houston 11-18-12 at Houston 11-25-12 vs. Tennessee
Blake Bortles to Marcedes Lewis Blake Bortles to Allen Hurns Blake Bortles to Allen Hurns Blake Bortles to Allen Hurns Blake Bortles to Allen Robinson Blake Bortles to Allen Hurns Blake Bortles to Allen Hurns Blake Bortles to Arrelious Benn Chris Ivory run Blake Bortles to Arrelious Benn Blake Bortles to Arrelious Benn	9-11-16 vs. Green Bay 9-11-16 vs. Green Bay 9-11-16 vs. Green Bay 9-18-16 at San Diego 10-2-16 vs. Indianapolis 10-16-16 at Chicago 10-23-16 vs. Oakland 10-23-16 vs. Oakland	15. 32t Montell Owens run 16. 38 Chad Henne to Justin Blackmon 17. 30 Chad Henne to Cecil Shorts III 18. 36 Chad Henne to Jordan Shipley 19. 53 Chad Henne to Montell Owens 20. 30t Chad Henne to Justin Blackmon	12-9-12 vs. New York Jets 12-16-12 at Miami 12-16-12 at Miami 12-23-12 vs. New England 12-23-12 vs. New England 12-30-12 at Tennessee
9. 38. Blake Bortles to Marqise Lee 10. 31. Blake Bortles to Allen Hurns 11. 51. Blake Bortles to Marqise Lee 12. 42. Chris Ivory run 13. 39. Blake Bortles to Marqise Lee 14. 34. Blake Bortles to Marqise Lee 15. 37. Blake Bortles to Allen Robinson 16. 37. Blake Bortles to Chris Ivory 17. 57. Corey Grant run 18. 42. Blake Bortles to Allen Robinson	10-23-16 vs. Oakland 10-27-16 at Tennessee 11-6-16 at Kansas City 11-6-16 at Kansas City 12-11-16 vs. Minnesota 12-11-16 vs. Tennessee 12-24-16 vs. Tennessee 12-17 at Indianapolis 1-1-17 at Indianapolis	1. 39	9-25-11 at Carolina 9-25-11 at Carolina 10-2-11 vs. New Orleans 10-2-11 vs. New Orleans 10-9-11 vs. Cincinnati 11-27-11 vs. Houston 12-5-11 vs. San Diego 12-11-11 vs. Tampa Bay 12-15-11 at Atlanta 1-1-12 vs. Indianapolis
1. 36 Blake Bortles to Allen Robinson 2. 52t Blake Bortles to Allen Robinson 3. 46 Blake Bortles to Allen Robinson 4. 37 Blake Bortles to Allen Robinson 5. 59t Blake Bortles to Allen Hurns 6. 48 Blake Bortles to Allen Hurns 7. 36 TJ. Yeldon run 8. 59 Blake Bortles to Allen Hurns 9. 31 Blake Bortles to Allen Hurns 10. 45 TJ. Yeldon run 11. 44 Blake Bortles to Allen Robinson 12. 33 Blake Bortles to Allen Robinson 13. 30t Blake Bortles to Allen Robinson 13. 30t Blake Bortles to Allen Robinson 14. 31 Blake Bortles to Allen Robinson 15. 38 Blake Bortles to Allen Robinson	9-20-15 vs. Miami 9-20-15 vs. Miami 9-20-15 vs. Miami 9-27-15 at New England 9-27-15 at New England 10-4-15 at Indianapolis 10-4-15 at Indianapolis 10-11-15 at Tampa Bay 10-25-15 vs. Buffalo 11-8-15 at New York Jets 11-8-15 at New York Jets 11-8-15 at New York Jets 11-8-15 at New York Jets 11-8-15 at New York Jets 11-19-15 vs. Tennessee 11-19-15 vs. Tennessee	1. 33	10-10-10 at Buffalo 10-31-10 at Dallas 10-31-10 at Dallas 11-14-10 vs. Houston 11-14-10 vs. Houston 11-21-10 vs. Cleveland 12-5-10 at Tennessee 12-12-10 vs. Oakland 12-12-10 vs. Oakland 12-12-10 vs. Oakland 12-12-10 vs. Oakland 12-12-10 vs. Washington 12-26-10 vs. Washington 12-26-10 vs. Washington 12-26-10 vs. Washington 12-211 at Houston
16. 34. Blake Bortles to Julius Thomas 17. 31. Blake Bortles to Allen Robinson 18. 44. Blake Bortles to Allen Robinson 19. 67. Blake Bortles to Julius Thomas 20. 30. Blake Bortles to Julius Thomas 21. 80t. Blake Bortles to Allen Hurns 22. 31. Denard Robinson run 23. 30. Blake Bortles to Allen Robinson 25. 90t. Blake Bortles to Allen Robinson 26. 36. Blake Bortles to Allen Robinson 27. 45. Blake Bortles to Marcedes Lewis	11-29-15 vs. San Diego 12-6-15 at Tennessee 12-6-15 at Tennessee 12-6-15 at Tennessee 12-13-15 vs. Indianapolis 12-13-15 vs. Indianapolis 12-13-15 vs. Atlanta 12-20-15 vs. Atlanta 12-27-15 at New Orleans 12-27-15 at Houston 1-3-16 at Houston	2009 1. 36	9-20-09 vs. Arizona 9-20-09 vs. Arizona 9-28-09 at Houston 9-28-09 at Houston 10-4-09 vs. Tennessee 10-18-09 vs. St. Louis 11-1-09 at Tennessee 11-1-09 at Tennessee 11-8-09 vs. Kansas City 11-8-09 vs. Kansas City 11-8-09 vs. Kansas City
1. 34t	9-7-14 at Philadelphia 9-7-14 at Philadelphia 9-14-14 at Washington 9-14-14 at Washington 9-21-14 vs. Indianapolis 9-28-14 at San Diego 9-28-14 at San Diego 10-12-14 at Tennessee 10-19-14 vs. Cleveland	13. 33t	11-15-09 at New York Jets 11-15-09 at New York Jets 11-22-09 vs. Buffalo 11-29-09 at San Francisco 12-6-09 vs. Houston 12-6-09 vs. Houston 12-13-09 vs. Miami 1-3-10 at Cleveland
10. 41. Denard Robinson run 11. 32. Blake Bortles run 12. 48t. Blake Bortles to Allen Robinson 13. 39. Denard Robinson run 14. 40t. Blake Bortles to Allen Hurns 15. 32t. Denard Robinson run 16. 53. Blake Bortles to Cecil Shorts III 17. 32. Blake Bortles to Cecil Shorts III 18. 31. Blake Bortles to Marqise Lee 20. 30. Blake Bortles to Marqise Lee 21. 31. Blake Bortles to Marqise Lee 22. 35. Blake Bortles to Marqise Lee 22. 35. Blake Bortles to Marqise Lee 23. 30. Blake Bortles to Marqise Lee 24. 33. Blake Bortles to Marqise Lee 25. 34. Blake Bortles to Marqise Lee 25. 34. Blake Bortles to Marqise Lee 26. 52t. Jordan Todman run	10-26-14 vs. Miami 10-26-14 vs. Miami 10-26-14 vs. Miami 11-2-14 at Cincinnati 11-2-14 at Cincinnati 11-9-14 vs. Dallas 11-9-14 vs. Dallas 11-9-14 vs. Dallas 11-9-14 vs. Dallas 11-9-14 vs. Dallas 11-9-14 vs. Dallas 11-23-14 at Indianapolis 11-30-14 vs. New York Giants 12-7-14 vs. Houston 12-7-14 vs. Houston 12-14-14 at Baltimore 12-18-14 vs. Tennessee 12-18-14 vs. Tennessee	1. 33	9-7-08 at Tennessee 9-21-08 at Indianapolis 9-28-08 vs. Houston 10-5-08 vs. Pittsburgh 10-12-08 at Denver 10-26-08 vs. Cleveland 10-26-08 vs. Cleveland 11-2-08 at Cincinnati 11-23-08 vs. Minnesota 12-1-08 at Houston 12-14-08 vs. Green Bay 12-14-08 vs. Green Bay
	2013	Bold indicates Pla	ayoffs
1. 30 Chad Henne to Ace Sanders 2. 59 Chad Henne to Ace Canders 2. 59 Chad Henne to Cecil Shorts III 3. 31 Blaine Gabbert to Clay Harbor 4. 67 Blaine Gabbert to J. Blackmon 6. 43 Chad Henne to D. Blackmon 6. 43 Chad Henne to Mike Brown 8. 31 Chad Henne to Mike Brown 9. 30 Maurice Jones-Drew run 10. 62 Chad Henne to Ace Sanders 12. 44 Maurice Jones-Drew run 13. 48 Maurice Jones-Drew run 14. 41 Chad Henne to Ace Sanders 15. 33 Jordan Henne to M. Lewis 15. 33 Jordan Todman run 16. 30 Chad Henne to D. Lewis 18. 36 Chad Henne to M. Lewis	9-15-13 at Oakland 9-22-13 at Seattle 9-29-13 vs. Indianapolis 10-6-13 at St. Louis 10-6-13 at St. Louis 10-6-13 at St. Louis 10-20-13 vs. San Diego 10-20-13 vs. San Diego 10-20-13 vs. San Diego 10-27-13 vs. San Francisco (London) 11-17-13 vs. Arizona 11-24-13 at Houston 11-24-13 at Houston 12-5-13 vs. Houston 12-5-13 vs. Houston 12-5-13 vs. Buffalo 12-15-13 vs. Buffalo 12-15-13 vs. Buffalo 12-15-13 vs. Indianapolis		

RECORD WHEN...

95 W-L	96 W-I	97 W-L	98 W-I	99 00 W-L W-I		02 W-I	03 04 . W-L W-I			07 W-I	08 W-I	09 W-I	10 W-I	11 W-I	12 W-L	13 W-L		15 W-I	16 W-L	17 W-I	Total W-L	Post W-L
Play at home 2-6	7-1		7-1						6-2		2-6	5-3	5-3	4-4	1-7	1-7	3-5				96-83	2-1
Play on the road 2-6	2-6	4-4	4-4	7-1 3-5					2-6		3-5	2-6	3-5	1-7	1-7	3-5		3 1-7			64-112	
Play on grass field 3-8	8-3	10-2	9-2	10-2 5-8	5-9	6-8	5-7 7-6	11-	2 8-6	11-3	3-10	5-7	6-6	4-8	1-12	4-9	3-10	0 4-7	2-9	3-3	133-14	7 4-4
Play on artificial field 1-4	1-4	1-3	2-3	4-0 2-1	1-1	0-2	0-4 2-1	. 1-2	0-2	0-2	2-1	2-2	2-2	1-3	1-2	0-3	0-3	1-4	0-2	2-0	27-51	1-2
Play in a dome 1-1	1-2			1-0 0-1					0-1		2-1		1-1		0-1	1-2	0-2				13-25	
Score first 4-1	7-2	8-2	8-2	9-1 5-6		4-4					3-2	5-2	4-0	4-3	1-5	3-4	0-5				108-55	
Opponent scores first 0-11		3-3	3-3	5-1 2-3		2-6				2-4	2-9		4-8	1-8	1-9	1-8	3-8				51-143	
Score on first poss. 4-3	6-1								5-1		3-2		5-1		1-3	3-0		2-1			77-34	3-2
Score 20+ points 3-4 Score fewer than 20 pts. 1-8	8-3 1-4	10-3 1-2	0-4	11-0 5-3 3-2 2-6		6-3 0-7			1 6-4 3 2-4		5-2 0-9	6-1 1-8		1-1	2-4 0-10	3-2		. 4-5			129-56 30-139	
Allow 20+ points 1-9	3-4	5-5		4-2 1-7			2-9 2-5		3 0-7		2-10		5-8		0-10						49-163	
Allow fewer than 20 pts. 3-3	6-3	6-0		10-0 6-2		4-1					3-1	3-2	3-0	5-3	2-1	1-1	2-2				108-33	
Game decided by <7 pts. 3-5	7-5	4-4	5-2	4-1 2-5		3-8				4-2	4-6		2-2		2-3	2-1	1-2				82-87	3-0
Game decided by <3 pts. 2-2	4-2	2-0	1-2	3-1 1-3	0-3	2-5	1-2 5-2	3-1	0-3	1-2	2-1	1-1		1-1		1-0	1-1	1-0	1-1		33-33	3-0
Lead after 1st quarter 4-2	6-0	7-2	8-2	6-1 4-2	4-1	4-3	2-0 4-0	8-0	4-2	8-2	2-3	3-1	3-1	4-0	1-3	3-4	0-6	2-1	1-2	4-0	93-38	2-0
Trail after 1st quarter 0-8	3-3	2-2	2-3	3-1 2-5	0-6	2-6	1-9 2-6	3-2	3-3	1-2	3-3	4-5	2-7	1-8	1-6	0-7	2-5	2-9	0-7	1-1	41-120	3-4
Lead at halftime 4-1		10-1		9-1 6-3					6-2			5-0	4-1		1-3			2-1			110-30	
Trail at halftime 0-9	4-6	0-4	3-3	3-1 0-5		0-6				1-4	2-9	2-9	1-7	0-7			2-10	0 2-10			34-146	
Tied at halftime 0-2	1-1	1-0	1-1	2-0 1-1					2-1	0.0	1-0		3-0	1-3	0-3	0-1	0.0	1-0			16-22	1-1
Lead after 3rd quarter 2-1 Trail after 3rd quarter 2-11	6-1 3-5	10-1 1-4	9-1 2-3	11-1 7-3 2-1 0-5		6-1 0-7				9-0 2-5	3-2 1-9	4-1 2-8	6-1 1-6		1-1 1-11			2-2			123-30 26-153	
Goes into overtime	1-1		2-3	1-0		0-7	1-7 2-0		0-8	2-5	1-9	1-0	0-1	0-0	0-3	1-11	1-1	0-1	1-9	0-3	7-9	0-0
Have + turnover ratio 3-3	5-1		7-2			5-3			6-1	9-1		5-2		4-3	2-3	4-2	1-4	2-2	1-1		108-43	4-0
Have - turnover ratio 0-7	0-5	1-3	1-3	2-2 1-7		0-3				1-3	0-6	2-4	2-8	0-5	0-6	0-8	0-8		1-8		19-117	
Turnover ratio is even 1-2	4-1	3-0	3-0	3-0	1-2	1-4			1-2		1-3	0-2		1-3	0-5	0-2	2-1	2-0	0-2	0-1	33-39	1-1
Have 30:00+ T.O.P 2-5	6-5	8-1	4-1	11-1 6-5	4-1	4-3	5-5 5-5	9-2	8-3	8-2	4-6	7-1	5-6	5-4	0-6	2-2	1-4	2-2	0-5	4-2	13-77	4-1
Have < 30:00 T.O.P 2-7	3-2	3-4	7-4	3-1 1-4	2-9	2-7	0-6 3-2	3-2	0-5	3-3	1-5	0-8	3-2	0-7	2-8	2-10	2-9	3-9	2-6	1-1	49-123	1-5
Have 30:00 T.O.P							1-0														1-0	
Have 100-yard rusher		1-0	7-1	5-0 5-4		2-3							6-2	3-3	1-0		1-1				62-30	4-1
Have 300 net passing yds.	2-2	4-0	1-0	3-0 0-2		1-0			0-1		0-1	2-0	1-0	0.1	0-2	0-1		1-5		1-0	17-20	4.4
	4-3 1-1	6-2 0-1		4-2 5-5 3-0 0-1		0-2	2-1 2-2	3-3	5 1-1	0-2	1-5	2-1 1-0	2-1	0-1	1-5	0-2	0-4	3-7 0-2	0-3	1-0	42-58 6-7	1-1
Have two 100-yd. receivers In August	1-1	0-1	1-1	3-0 0-1	0-1							1-0						0-2			1-0	
In September 0-4	2-3	2-1	4-0	2-1 2-2	2-1	2-1	0-4 3-0	2-1	2-1	2-1	2-2	1-2	1-2	1-2	1-3	0-4	0-4	1-2	0-3	2-1	36-45	
In October 3-2	1-3	2-2	1-2	4-0 1-4		1-3				3-1	1-2		3-2	1-4	0-3	0-4	1-3				36-55	
In November 0-3	2-1	4-1	4-1	4-0 2-1	1-3	2-2	2-3 1-2	4-0	2-2	3-1	1-3	3-2	2-1	1-2	1-3	3-1	1-3	2-2	0-4	1-0	46-41	
In December 1-3	4-0	2-1	2-2	3-1 2-2	3-2	1-4	2-2 2-2	3-1	2-3	3-2	1-4	1-3	2-2	1-3	0-5	1-3	1-3	1-3	0-2		38-53	1-1
In January				1-0	0-1		1-0	1-0)			0-1	0-1	1-0				0-1			4-4	4-5
95 W-L	96 W-L		98 9 W-L V			02 W-L	03 04 W-L W-L	05 W-L	06 W-L	07 W-L	08 W-L	09 W-L			12 W-L \		14 W-L	-	16 W-L \		Total W-L	Post W-L
On Saturday			0-1				1-0						0-1						1-0		4-2	
On Sunday night 0-1	1-0	0-1	1-0 1	l-1	0-1	1-0	0-1 1-0			0-1								5-6			1-3	
On Monday night		1-0		2-0 0-2					2-0	0-1			0-1								8-7	
On Thursday night			1	L-0	0-1						0-1	0-1		0-1	0-1						4-6	
Kickoff is 9:30 a.m.	7.0	6.3	7 2 6	. 4 . 2 . 5		, ,	244 75	۰,	2 7	0 /	2.5	7.5	7 /		0 40 0				1-0		2-0	2-2
Kickoff is 1:00/12:30 3-8 Kickoff is 4:00/:05/:15/:25 1-3							3-11 7-5 1-0 2-1															
Kickoff is 8:00/:20/:25/:35 0-1	1-4	4-2					1-0 2-1								0-3 0-1					0-1	29-39 14-16	
Kickoff is 9:00	1-0	1-0		2-0 0-2		0-1	1-0 0-1	1-0	2-0	0-1	0-3	0-1	0-1	1-2	0-1	1-0	1-0	1-0	0-1		3-3	1-2
*All Times Eastern		10	•	. 0 0 2	0 1																3 3	
	02			04 0		06	07	80		9	10	11		2	13	14		15	16	17	Tota	
AFC Countly T	<u>W-L</u>			<u>W-L</u> <u>W</u>		<u>W-L</u>	<u>W-L</u>	<u>W-L</u>	<u>W</u>		<u>W-L</u>	W-L		<u>-L</u>	<u>W-L</u>	<u>W</u> -		<u>W-L</u>	<u>W-L</u>			_
vs. AFC South Teams	1-5			2-4 4-		2-4	2-4	2-4	3.		3-3	3-3		-4 1	3-3	1-		2-4	1-2	2-1		
vs. AFC North Teams vs. AFC East Teams	1-3 1-0			0-1 4- 1-0 1-		1-0 2-2	1-0 1-0	0-4 0-1			1-0 1-0	1-3 0-1		-1 -4	1-0 0-1	1- 0-		1-0 2-2	0-1 0-1	3-0 0-1		
vs. AFC West Teams	1-0					2-2 0-1	1-0 4-0	1-0			2-2	0-1		- 4 -1	0-1	0-		0-1	0-1	0-1	13-1	
vs. NFC South Teams	- 0	2-		0	-		3-1	- 0	-	-		1-3	3	-	٠,	J	-	0-4	· '		6-10	
vs. NFC North Teams		-		3-1				2-2				_	0-	-4				-	1-3		6-10	
vs. NFC East Teams	2-2					3-1					1-3					1-	3				7-9	
vs. NFC West Teams				3-	1				1	-3					0-4					0-1	4-9	

2017 DRIVE CHART

Week 1 – Sept. 10 at Houston Texans	Week '	1 - Sept	. 10 at Houston	Texans
-------------------------------------	--------	----------	-----------------	---------------

JAX	Start	Plys	Yds	End	Deep	Result	HOU	Start	Plys	Yds	End	Deep	Result
1.	J25	8	51	H24	H24	Field goal	1.	H25	3	-6	H19	H26	Punt
2.	J38	3	5	J43	J43	Punt	2.	H20	9	29	H49	50	Punt
3.	J16	10	77	H 7	H 7*#	Field goal	3.	H25	3	3	H28	H30	Punt
4.	J25	3	8	J33	J33	Punt	4.	H33	3	-3	H30	H37	Punt
5.	J19	3	3	J22	J23	Punt	5.	H38	3	15	J44	J44	Fumble
6.	J47	9	53	EZ	H 1*#	Touchdown	6.	H25	5	28	J37	J31	Fumble (TD on ret)
7.	J25	10	75	EZ	H 1*#	Touchdown	7.	H25	2	13	H32	H32	End of half
8.	J41	9	38	H21	H21	Missed field goal	8.	H25	14	75	EZ	J 4*#	Touchdown
9.	J25	3	4	J29	J29	Punt	9.	H25	11	34	J35	J35	Fumble
10.	H27	4	7	H20	H20	Field goal	10.	H29	5	13	H42	H42	Punt
11.	H14	2	-2	H15	H14	End of game	11.	H37	7	43	J20	J10*#	Interception
							12.	H11	4	3	H16	H19	Failed 4th down

Week 2 - Sept. 17 vs. Tennessee Titans

JAX	Start	Plys	Yds	End	Deep	Result	TEN	Start	Plys	Yds	End	Deep	Result
1.	J24	21	51	T25	T25	Field goal	1.	T25	3	3	T28	T28	Punt
2.	J25	3	4	J29	J29	Punt	2.	T25	11	53	J22	J22	Field goal
3.	J29	3	4	J33	J33	Punt	3.	T28	3	1	T29	T33	Punt
4.	J41	5	-2	J46	T48	Fumble	4.	T14	3	4	T18	T18	Punt
5.	J16	10	42	T42	T27	Interception	5.	J39	3	15	J24	J24	Interception
6.	J25	3	4	J29	J29	Interception	6.	T39	10	38	J23	J23	Field goal
7.	J25	3	-4	J21	J25	Punt	7.	J39	10	31	J 8	J 8*#	Field goal
8.	J 9	4	-3	J 6	J21	Punt	8.	J34	2	34	EZ	J17*	Touchdown
9.	J15	7	22	J37	J49	Punt	9.	J49	3	49	EZ	J 1*#	Touchdown
10.	J25	6	75	EZ	T 1*#	Touchdown	10.	T14	8	86	EZ	J32	Touchdown
11.	J23	6	77	EZ	T 7*	Touchdown	11.	J25	6	25	EZ	J 3*#	Touchdown
							12.	T20	5	16	T37	T37	End of game

Week 3 - Sept. 24 vs. Baltimore Ravens at Wembley Stadium

JAX	Start	Plys	Yds	End	Deep	Result	BAL	Start	Plys	Yds	End	Deep	Result
1.	J37	9	58	B 5	B 5*	Field goal	1.	B40	3	-1	B39	B44	Punt
2.	J20	7	80	EZ	B17*	Touchdown	2.	B25	3	8	B33	B33	Punt
3.	J39	10	34	B27	B27	Field goal	3.	B25	3	-8	B17	B25	Punt
4.	J21	3	5	J26	J26	Punt	4.	B25	3	4	B29	B29	Punt
5.	B28	8	28	EZ	B 5*#	Touchdown	5.	B20	1	0	B20	B20	Interception
6.	J23	9	66	B11	B11*	Field goal	6.	B25	5	13	B38	B38	Punt
7.	J29	1	-1	J29	J29	End of half	7.	B25	3	4	B29	B29	Punt
8.	J25	5	10	J35	J40	Punt	8.	B 5	3	11	B16	B16	Interception
9.	B32	2	32	EZ	B30	Touchdown	9.	B25	4	29	J45	J45	Fumble
10.	B 2	2	2	EZ	B 2*#	Touchdown	10.	B25	5	17	B42	B45	Punt
11.	J15	7	85	EZ	B 3*#	Touchdown	11.	B25	12	38	J40	J40	Failed 4th down
12.	J37	3	3	J40	J40	Punt	12.	B24	9	76	EZ	J 6*	Touchdown
13.	J16	5	16	J33	J34	End of game							

Week 4 - Oct. 1 at New York Jets

JAX	Start	Plys	Yds	End	Deep	Result	NYJ	Start	Plys	Yds	End	Deep	Result
1.	J39	10	61	EZ	NY10*#	Touchdown	1.	NY25	3	4	NY29	NY29	Punt
2.	J15	8	31	J46	J46	Punt	2.	NY25	1	75	EZ	NY25	Touchdown
3.	J13	13	75	NY12	NY12*	Field goal	3.	NY13	10	42	J45	J35	Punt
4.	J25	3	0	J25	J25	Punt	4.	NY31	9	42	J27	J21	Field goal
5.	J35	1	-1	J35	J35	End of half	5.	NY31	6	42	J27	J22	Missed field goal
6.	J25	6	23	J48	NY48	Punt	6.	NY18	2	82	EZ	NY31	Touchdown
7.	J25	4	6	J31	J38	Punt	7.	NY 8	7	32	NY40	NY41	Punt
8.	J13	5	18	J31	J31	Interception	8.	J 7	4	-1	J 8	J 7*#	Field goal
9.	J25	6	41	NY34	NY29	Missed field goal	9.	NY42	4	39	J14	J14*	Fumble (retTD)
10.	J20	3	9	J29	J29	Punt	10.	NY25	7	34	J41	J41	Punt
<u>11.</u>	NY35	8	31	NY 4	NY 4*#	Field goal	11.	NY20	5	14	NY34	NY34	Interception
12.	J25	5	21	J46	J46	Punt@	12.	NY25	3	6	NY39	NY39	End of half
13.	50	3	7	NY43	NY43	Punt@	13.	NY 3	3	7	NY10	NY10	Punt@
14.	J 3	3	-1	J 2	J 3	Punt@	14.	NY 9	5	16	NY25	NY25	Punt@
						_	15.	J25	4	2	J23	J23	Field goal@

2017 DRIVE CHART

JA	Start	Plys	Yds	End	Deep	Result	PIT	Start	Plys	Yds	End	Deep	Result
1.	J25	3	5	J30	J30	Punt	1.	P28	7	61	J11	J 9*	Field goal
2.	J25	6	36	P39	P39	Punt	2.	P 4	11	42	P46	P46	Interception
3.	P47	8	47	EZ	P 2*#	Touchdown	3.	P18	4	20	P38	P38	Punt
4.	J 8	13	49	P43	P42	Punt	4.	P 5	6	14	P19	P19	Punt
5.	P48	2	3	P45	P345	Interception	<u>5.</u>	P39	6	45	J16	J16*	Field goal
6.	J25	3	0	J25	J28	Punt	6.	P25	14	73	J 2	J 2*#	Field goal
7.	J 4	13	67	P29	P29	Field goal	7.	P23	2	-1	P22	P23	Interception (retTD)
8.	J44	3	9	P47	P47	Punt	8.	P25	6	9	P34	P41	Interception (retTD)
9.	J 2	3	98	EZ	J10	Touchdown	9.	P25	9	20	P45	P49	Punt
							10.	P25	5	13	P38	P38	Interception
							11.	P14	7	54	J32	J28	Interception
							12.	P30	3	9	P36	P36	End of game

Week 6 - Oct. 15 vs. Los Angeles Rams

JAX	Start	Plys	Yds	End	Deep	Result	LAR	Start	Plys	Yds	End	Deep	Result
1.	J25	1	75	EZ	J25	Touchdown	1.	LA24	3	9	LA33	LA33	Punt
2.	J20	4	9	J29	J36	Punt	2.	J45	4	8	J37	J37	Field goal
3.	J25	4	75	EZ	LA22	Touchdown	3.	LA25	3	-9	LA16	LA25	Punt
4.	J31	3	0	J31	J31	Punt	4.	LA34	7	66	EZ	J 4*#	Touchdown
5.	J25	5	24	J49	50	Punt	5.	LA23	3	4	LA27	LA29	Punt
6.	J16	4	19	J35	J35	Punt	6.	LA12	5	22	LA34	LA34	Punt
7.	J22	3	5	J27	J27	Punt	7.	LA26	5	23	LA49	J46	Punt
8.	J18	3	1	J19	J19	Punt (blocked-TD)	8.	LA11	3	38	LA29	LA29	Fumble
9.	J40	7	24	LA36	LA36	Missed field goal	9.	LA25	8	28	J47	J40	Punt
10.	J25	6	28	LA47	LA47	Punt	10.	J45	3	-10	LA45	LA45	Punt
11.	J48	9	29	LA23	LA18*	Field goal	11.	LA32	12	57	J11	J10*	Field goal
12.	J15	10	54	LA31	LA28	Interception	12.	LA44	2	-2	LA43	LA44	End of game
13.	J19	3	7	J26	J26	Punt							
14.	J25	7	39	LA36	LA36	Missed field goal							

Week 7 - Oct. 22 at Indianapolis Colts

JAX	Start	Plys	Yds	End	Deep	Result	IND	Start	Plys	Yds	End	Deep	Result
1.	J25	12	75	EZ	I 1*#	Touchdown	1.	125	5	4	129	129	Punt
2.	J30	4	70	EZ	I 5*#	Touchdown	2.	123	8	29	J48	J38	Punt
3.	J 9	12	67	124	124	Field goal	3.	I18	3	8	126	126	Punt
4.	J19	8	66	l15	l15*	Field goal	4.	125	6	19	144	144	Punt
5.	J15	5	60	125	125	Fumble	5.	148	2	-8	147	148	End of half
6.	J14	5	41	J47	J47	Fumble	6.	136	3	6	142	142	Punt
7.	J 9	6	91	EZ	J42	Touchdown	7.	145	5	0	145	J44	Punt
8.	J 6	3	8	J14	J14	Punt	8.	125	9	69	J 6	J 6*	Failed 4th down
9.	J30	3	9	J39	J39	Punt	9.	125	3	-13	l12	125	Punt
10.	J33	8	43	124	124	Failed 4 th down	10.	I15	14	52	J38	J38	Failed 4th down
11.	J31	1	-1	J31	J31	End of game	11.	123	9	46	J34	J34	Failed 4th down

Week 9 - Nov. 5 vs. Cincinnati Bengals

JAX	Start	Plys	Yds	End	Deep	Result	CIN	Start	Plys	Yds	End	Deep	Result
1.	J25	10	50	C20	C20	Fumble	1.	C25	4	25	50	50	Punt
2.	J15	9	71	C14	C14*	Field goal	2.	C27	6	27	J46	J46	Punt
3.	J 4	15	96	EZ	C 3*#	Touchdown	3.	C20	5	80	EZ	J 7*#	Touchdown
4.	J25	11	37	C38	C38	Field goal	4.	C21	2	0	C22	C22	End of half
5.	J13	9	79	C 8	C 8*	Field goal	5.	C16	6	26	C42	J48	Punt
6.	J25	6	13	J38	J48	Punt	6.	C35	3	-15	C20	C35	Punt
7.	J32	6	21	C47	C47	Punt	7.	C10	3	1	C11	C11	Punt (ret-TD)
8.	J30	15	63	C 6	C 1*#	Failed 4 th down	8.	C26	4	5	C31	C45	Punt
							9.	C15	3	0	C15	C15	Punt
							10.	C 7	1	-1	C 7	C 7	End of game

Passing		Мi	B.Bortles	S									
Date	Opponent	Att	Cmp	Yds	Cmp%	Yds/Att	₽	TD% INT	Ł	INT% LG		Sack/Lost	Rating
9/10	@ Houston	21	7	125	52.4	5.95	_	4.8	0	0.0	20	0/0	86.4
9/17	Tennessee	34	20	223	58.8	92.9	~	5.9	7	5.9 2	29	2/12	63.7
9/24	Baltimore	31	70	244	64.5	78.7	4	12.9	0	0.0	35	0/0	128.2
10/1	@ New York Jets	35	15	140	42.9	4.00	_	2.9	_	2.9 2	28	1/4	52.1
10/8	@ Pittsburgh	4	∞	92	57.1	6.79	0	0.0	_	7.1 31	-	2/13	48.2
10/15	Los Angeles Rams	35	23	241	65.7	6.89	~	2.9	_	2.9 22t	2 t	5/21	83.2
10/22	@ Indianapolis	26	18	330	69.2	12.69	_	3.8	0	0.0	52	1/0	124.7
11/5	Cincinnati	38	24	259	63.2	6.82	-	5.6	0	0.0	37	0/0	91.9
TOTALS		234	139	1657	59.4	7.08	10	4.3	2	2.1 5	52	11/50	86.4
Passing		۲	C. Henne										
Date 0) and and and	*	**************************************	ر د د د	Cmp%	TNI %OT OT #V/SPX	9	YOUT	F	O TNI		Sack/Loct	Dating
200		į	5	3	2	יייין אונר	ב ב	ָרְילָ בּרְילָ		1 ? !		N FOSE	S S S S S S S S S S S S S S S S S S S
9/10	(Houston					ACTIV	υ, Σ	Active, Did Not Play	<u>a</u>				
9/17	Tennessee					Activ	e, D	Active, Did Not F	Play				
9/24	Baltimore	7	0	0	0.0	0.00	0	0.0	0	0.0	0	0/0	39.6
10/1	@ New York Jets					Activ	e, Ö	Active, Did Not Play	اay				
10/8	@ Pittsburgh					Activ	e, O	Active, Did Not Play	Play				
10/15	Los Angeles Rams					Activ	e,	Active, Did Not Play	Play				
10/22	@ Indianapolis					Activ	e, O	Active, Did Not Play	Play				
11/5	Cincinnati					Activ	e,	Active, Did Not Play	Jay				
TOTALS		7	0	0	0.0	0.00	0	0.0	0	0.0	0	0/0	39.6
Passing			M.Lee										
Date	Opponent	Att	Cmp	Yds	Cmp%	Yds/Att	2	TD%	¥	INT% LG		Sack/Lost	Rating
9/10	@ Houston	0	. 0	0	0	0	0	0	0	0		0	0
9/17	Tennessee	0	0	0	0	0	0	0	0	0		0	0
9/24	Baltimore	0	0	0	0	0	0	0	0	0		0	0
10/1	@ New York Jets	0	0	0	0	0	0	0	0	0	,	0	0
10/8	@ Pittsburgh	0	0	0	0	0	0	0	0	0		0	0
0/15	Los Angeles Rams	0	0	0	0	0	0	0	0	0		0	0
10/22	@ Indianapolis	_	0	0	0.0	0.00	0	0.0	0	0.0	0	0/0	39.6
11/5	Cincinnati	0	0	0	0	0	0	0	0	0		0	0
TOTALS		_	0	0	0.0	0.00	0	0.0	0	0.0	0	0/0	39.6

Receiving			M.Le	o o				⋖	A.Hurns	s				<u>ပ</u>	C.Ivory		
Date Opponent	Tar	Rec	Yds.	Avg.	LG	욘	Tar	Rec)	Yds.	Avg. I	LG TD		Tar Rec	c Yds.		Avg. L	ге тр
9/10 @ Houston	4	0	0	0.0	0	0	4	က	45	14.0	20 (0	7	_		11.0 1	_
9/17 Tennessee	12	_	9/	10.9	19	0	7	9	82	13.7	. 20	_	4		31 10	10.3 2	29
9/24 Baltimore	_	4	65	16.3	32	0	က	က	70	6.7		_	7		25 1;	12.5	4
10/1 @ New York Jets	က	7	18	9.0	10	0	10	4	45	10.5	15 (0	က		7	2.0	7
10/8 @ Pittsburgh	4	7	49	24.5	31	0	က	7	21	10.5	18	0		0	0	0	0
10/15 Los Angeles Rams	10	2	83	16.6	21	0	က	က	37	12.3	18		10		74	8.2 2	22t
10/22 @ Indianapolis	9	4	72	18.0	45	0	∞	2	101	20.2	20	_			0	0	0
11/5 Cincinnati	12	∞	75	9.4	19	~	4	က	31	10.3	13 (_	4		34 1	11.3 2	29
TOTALS	28	32	438	13.7	45	_	45	53	376	13.0	20		25 1	_	14	9.3	59
Receiving		_	.Fournette	ette					K.Cole					M.L	M.Lewis		
Date Opponent	Tar	Rec	Yds.	Avg.	L G	2	Tar	Rec)	Yds.	Avg. I	G TD	-	ar Rec	c Yds.		Avg. L	LG TD
9/10 @ Houston	က	က	24	8.0	12	0	7	0	0	0.0	0	0	2	0		0.0	0
9/17 Tennessee	5	7	21	10.5	7	0	က	7	13	6.5	7	0	7	0	0	0.0	0
9/24 Baltimore	4	က	21	7.0	10	0	4	_	13	13.0	13	0	2		62 1	15.5 3	30t
10/1 @ New York Jets	5	4	29	14.8	28	~	9	_	10	10.0	10	0	4	0	0	0.0	0
10/8 @ Pittsburgh	_	_	က	3.0	က	0	_	_	4	4.0		_	7		14 1,	14.0 1	14
10/15 Los Angeles Rams	2	7	80	4.0	9	0	7	_	7	7.0	_	0	7	0	0	0.0	0
10/22 @ Indianapolis			Ina	Inactive			က	7	64	32.0		0	က		29 14	14.5 2	24
11/5 Cincinnati			Ina	Inactive			2	က	47	15.7		0	9			က	37
TOTALS	70	12	136	9.1	78	_	5 6	7	158	14.4	25 (7 7		154 15.	4	37
Receiving		_	T.Bohanon	non				J.O'S	J.O'Shaughnessy	nessy				Ţ.Y	T.Yeldon		
Date Opponent	Tar	Rec	Yds.	Avg.	L _G	2	Tar	Rec)	Yds.	Avg. I	LG TD		Tar Rec	c Yds.	s. Avg.		LG TD
9/10 @ Houston	_	_	_	1.0	#	_	_	_	18	18.0	18	0		_	Inactive	g)	
9/17 Tennessee		0	0	0	0	0		0	0	0		0		_	Inactive	g)	
9/24 Baltimore	က	_	∞	8.0	8	0	_	_	12	12.0	12 (_		_	Inactive	ø	
10/1 @ New York Jets	7	7	14	7.0	13	0	_	0	0	0.0		0			Inactive	g)	
10/8 @ Pittsburgh		0	0	0	0	0	_	0	0	0.0		0		_	Inactive	g)	
10/15 Los Angeles Rams	7	0	0	0.0	0	0	က	7	7	5.5		_		_	Inactive	ø	
10/22 @ Indianapolis	_	_	14	14.0	14	0	_	0	0	0.0	0	0	7		15	7.5	_∞
11/5 Cincinnati	_	_	9	0.9	9	0	_	_	9	0.9		0	4	2	11	5.5	9
SIATOT	5	•	•														

Pecelvilig			C.Grant	nt					B.Koyac	yack						A.Benn	uu		
Date Opponent	Tar	Rec	Yds.	Avg.	Ľ	2	Tar	Rec	Yds.	. Avg.	g. LG	3 TD		Tar	Rec	Yds.	Avg.	ГG	TD
9/10 @ Houston		0	0	0	0	0		0		_	0		0	_	_	12	12.0	12	0
9/17 Tennessee		0	0	0		0	_	0	0		0.0	0	_		0	0	0		
9/24 Baltimore	~	_	18	18.0	18	0		0					_		0	0	0		
10/1 @ New York Jets	~	~	လု	-5.0	-5	0		0					_		0	0	0		
10/8 @ Pittsburgh	~	0	0	0.0	0	0		0			0		_		0	0	0		
10/15 Los Angeles Rams		0	0	0	0	0	_	_	21	2	.0 21				0	0	0		
10/22 @ Indianapolis	~	_	28	28.0	28	0	_	_	7	7	0.) /	_	_	0	0	0.0		
11/5 Cincinnati		0	0	0	0	0		0	0			0	0		0	0	0	0	0
TOTALS	4	က	41	13.7	78	0	က		78	3 14.0	.0 21		_	7	~	12	12.0	•	
Receiving		Ą	A.Robinson	nosu				_	M.McCaffrey	affre									
Date Opponent	Tar	Rec	Yds.	Avg.	Ľ	2	Tar	Rec	Yds.	. Avg.	g. LG	3 TD							
9/10 @ Houston	~	_	17	17.0	17	0			Not	Not on Team	am								
9/17 Tennessee			Not	Not on Team	۶			0					0						
9/24 Baltimore			Not o	Not on Team	٦			0		_	0		_						
10/1 @ New York Jets			Noto	Not on Team	٦			0		0		0							
10/8 @ Pittsburgh			Not o	Not on Team	۶		_	_	7	4	0.		0						
10/15 Los Angeles Rams			Not o	Not on Team	E			0		_			_						
10/22 @ Indianapolis			Not o	Not on Team	٦				Not	Not on Team	am								
11/5 Cincinnati			Not o	Not on Team	٦				Not	Not on Team	am								
TOTALS	-	_	17	17.0	17	0	_	_	•	4	` 0.	4	0						
Punt Returns			M.Lee	as.				J.	.Mickens	sus									
Date Opponent	No.	Yds.	Avg.	P	Г	₽	Š.	Yds.	Avg.	LG	Б	<u>D</u>							
9/10 @ Houston	~	7	7.0	_	က	0		2	Not on Team	eam									
9/17 Tennessee	~	4	4.0		0	0		2	Not on Team	eam									
9/24 Baltimore	7	7	1.0		_	0		2	Not on Team	eam									
10/1 @ New York Jets	~	0	0.0		7	0		2	Not on Team	eam									
10/8 @ Pittsburgh	0	0	0		0	0		2	Not on Team	eam									
10/15 Los Angeles Rams	0	0	0		0	0		Not	t on Team	eam									
10/22 @ Indianapolis	0	0	0	0	0	0	0	0	0.0	0	9	0							
11/5 Cincinnati	0	0	0		0	0	က	82	27.3	63t	_	_							
TOTALS	r.	~	2	^	ď	<	c	ć	010	Č	1	•							

REGULAR SEASON GAME-BY-GAME STATISTICS

Punt	Punt Returns		Σ.
Date	Opponent	No.	No. Yds.
9/10	@ Houston		Not
9/17	Tennessee	0	0
9/24	Baltimore	0	0
10/1	@ New York Jets	0	0
10/8	@ Pittsburgh	0	0
10/15	Los Angeles Rams	_	0
10/22	@ Indianapolis		Not
11/5	Cincinnati		Not
TOTALS	S	_	C

	Ž.	IcCaff	rey			
No.	Yds.	Avg.	ГG	FC TD	2	Z
	Š	Not on Team	am			
0	0	0	0	0	0	
0	0	0	0	0	0	
0	0	0	0	0	0	
0	0	0.0	0	_	0	
_	0	0.0	0	က	0	
	Not	on Team	am			
	Not	on Team	am			
_	0	0.0	0	4	0	

	1	0	0	0	0	0	0	0	0	C
	Б	0	0	0	0	0	0	0	0	0
	ГG	0	0	0	0	0	0	0	9	ď
פוס:	Avg.	0	0	0	0	0	0	0	0.0	0
,	Yds.	0	0	0	0	0	0	0	9	g
	٩ No	0	0	0	0	0	0	0	0	C

unt	ount Returns
ate	Opponent
/10	@ Houston
/17	Tennessee
/24	Baltimore
0/1	@ New York Jets
8/0	@ Pittsburgh
0/15	Los Angeles Rams
0/22	@ Indianapolis
1/5	Cincinnati
SIATO	<u>u</u>

		K.Cole			
Š.	Yds.	Avg.	P P	ည	1
0	0	0	0	0	0
0	0	0	0	0	0
0	0	0	0	0	0
0	0	0.0	0	_	0
0	0	0	0	0	0
0	0	0	0	0	0
0	0	0	0	0	0
0	0	0	0	0	0
0	0	0.0	0	_	0

0	C.Grant	Ļ					K.Cole	4	
<u>s</u>	Avg.	ГG	FC	5	No	Yds.	Avg.	LG F(Ŧ
0	0	0	0	0	0	0	0	0	_
74	24.7	28	0	0	_	14	14.0	14	_
0	0	0	0	0	_	12	12.0	12	_
20	20.0	20	0	0	0	0	0	0	_
0	0	0	0	0	0	0	0	0	
0	0	0	0	0	0	0	0	0	_
0	0	0	0	0	0	0	0	0	_
29	29.0	29	0	0	0	0	0	0	
3	0	6	•	•	•	ć	•	7	

=						K.Cole			
_	Ľ	FC	₽	Š.	Yds.	Avg.	ГG	ပ္ပ	₽
0	0	0	0	0	0	0	0	0	0
_	28	0	0	_	14	14.0	1	0	0
0	0	0	0	_	12	12.0	12	0	0
0	20	0	0	0	0	0	0	0	0
0	0	0	0	0	0	0	0	0	0
0	0	0	0	0	0	0	0	0	0
0	0	0	0	0	0	0	0	0	0
\circ	29	0	0	0	0	0	0	0	0
	8	•	•	•	6	•	,	•	•

ต. Gran	_					الم الم	4		
Avg.	Ľ	5 C	2	Š.	Yds.	Avg.	Ľ	5 S	2
0	0	0	0	0	0	0	0	0	0
24.7	28	0	0	~	14	14.0	4	0	0
0	0	0	0	_	12	12.0	12	0	0
20.0	20	0	0	0	0	0	0	0	0
0	0	0	0	0	0	0	0	0	0
0	0	0	0	0	0	0	0	0	0
0	0	0	0	0	0	0	0	0	0
29.0	29	0	0	0	0	0	0	0	0
24.6	29	0	0	7	5 6	13.0	4	0	0

0 0

10/15 Los Angeles Rams

@ Pittsburgh

10/22 @ Indianapolis 11/5 Cincinnati **TOTALS**

@ New York Jets

9/24

Tennessee Baltimore

9/10

Date Opponent

0

0

KO Re	KO Returns		Ë	T.Bohanon	uo
Date	Opponent	No.	No. Yds. Avg. LG	Avg.	Ľ
9/10	@ Houston	0	0	0	J
9/17	Tennessee	0	0	0	
9/24	Baltimore	0	0	0	_
10/1	@ New York Jets	0	0	0	U
10/8	@ Pittsburgh	_	4	14.0	-
10/15	Los Angeles Rams	0	0	0	U
10/22	@ Indianapolis	0	0	0	_
11/5	Cincinnati	0	0	0	_
TOTALS	တု	_	4	14.0	-

		0	
		0	
>	0	0	4
		0	
		0	
>	0	0	_

Punting	
Date	Opponent
9/10	@ Houston
9/17	Tennessee
9/24	Baltimore
10/1	@ New York Jets
10/8	@ Pittsburgh
10/15	Los Angeles Rams
10/22	@ Indianapolis
11/5	Cincinnati
TOTALS	

		B.Nortman	rtman			
Š Š	Yds.	Avg.	T B	In20	P	Net
4	187	46.8	_	0	61	36.5
2	246	49.2	0	~	29	38.2
က	150	20.0	0	_	09	50.0
∞	361	45.1	0	2	61	44.3
2	190	38.0	0	က	42	38.0
7	274	39.1	0	7	53	32.1
7	107	53.5	0	_	61	53.5
7	94	47.0	_	~	62	37.0
36	1609	44.7	7	4	62	39.7

Placek	Placekicking				
Date	Opponent	КО	KO Yds	<u>1</u> 9	XP,
9/10	@ Houston				
9/17	Tennessee				
9/24	Baltimore				
10/1	@ New York Jets				
10/8	@ Pittsburgh				
10/15	Los Angeles Rams				
10/22	@ Indianapolis	9	388	က	
11/5	Cincinnati	9	368	0	
TOTALS	Ø	12	756	က	

KO	KO Yds	<u>1</u> B	XP Att XP	FG Att	FG	Long	Points
			Not on Team	_			
			Not on Team	_			
			Not on Team	_			
			Not on Team	_			
			Not on Team				
			Not on Team				
9	388	က	е С	7	7	42	6
9	368	0	2 2	က	က	26	1
12	756	က	5	2	2	26	70

Placekicking	icking	
Date	Opponent	X
9/10	@ Houston	
9/17	Tennessee	
9/24	Baltimore	
10/1	@ New York Jets	
10/8	@ Pittsburgh	
10/15	Los Angeles Rams	
10/22	@ Indianapolis	
11/5	Cincinnati	
S IATOT	· ·	

	Points	7	4	14	8	9	5			48
	Long	42	43	45	30	47	41			47
	FG	က	_	က	7	_	_			7
	FG Att	4	_	က	က	_	က			15
200	ΧP	7	_	2	7	က	7	Not on Team	Not on Team	15
	XP Att	3	_	5	2	4	2	Not	Not	17
	ΤB	9	7	∞	4	4	7			5 6
	KO Yds	458	187	530	326	356	260			2117
	KO	7	4	တ	2	9	4			35



PLAYER BIOS REGULAR SEASON WEEK 10 VS. LOS ANGELES CHARGERS

ELI ANKOU

ELI ANKOU 54 **DEFENSIVE LINEMAN** 6-3 325 LBS UCLA **BORN JUNE 8, 1994** OTTAWA, ONTARIO, CANADA ACQ: WAIVERS (HOUSTON) 2017 EXP: ROOKIE



TRANSACTIONS

Originally signed by Houston as an undrafted free agent on 5/12/17 ... Waived by Houston on 9/2/17 ... Signed by Jacksonville on 9/3/17

PRO (Games played/started - 8/0)

Spent offseason program and training camp with the Houston Texans before being claimed off waivers by Jacksonville

- 2017 (w/ JAX 8/0)
 9/10 at HOU: Saw action at DT and recorded one solo tackle
 9/17 vs. TEN: Recorded two solo tackles
- 9/24 vs. BAL: Recorded two solo tackles
- 10/1 at NYJ: Assisted on one tackle
- 10/8 at PIT: Totaled four tackles (one solo)
- 10/15 vs LAR: Recorded one solo tackle
- 10/22 at IND: Assisted on two tackles and recorded his first career half-sack
- 11/5 vs. CIN: Saw action at DT and on special teams

- COLLEGE (at UCLA, 2012-16)

 Appeared in 38 games with 19 starts
 Totaled 91 tackles (49 solo), 1.5 sacks, eight tackles for a loss, three passes defensed and one fumble recovery in his collge career

Attended Red Lion Christian Academy (Bear, Del.)

REGULAR SEASON CAREER STATISTICS

SOL0 TFL YEAR TEAM GP/GS TKL **ASST** ST SACKS FF FR PD 2017 JAX NFL totals: 1 yr. 8/0 **8/0** 13 13 0.5 0 0 **0** <u>0</u> ŏ Ŏ

THE PERSON NAMED IN		2017	GAME-	BY-GAN	E ST	ATISTICS	3				
DATE	OPP	TKL	SOLO	ASST	ST	SACKS	FF	FR	PD	TFL	
09/10	at Houston	1	1	0	0	0.0	0	0	0	0	
09/17	vs. Tennessee	2	2	0	0	0.0	0	0	0	0	
09/24		2	2	0	0	0.0	0	0	0	0	
10/01	at New York Jets	1	0	1	0	0.0	0	0	0	0	
	at Pittsburgh	4	1	3	0	0.0	0	0	0	0	
	vs. LA Rams	1	1	0	0	0.0	0	0	0	0	
10/22	at Indianapolis	2	0	2	0	0.5	0	0	0	0	
11/05 11/12 11/19	vs. LA Chargers	0	0	0	0	0.0	0	0	0	0	
	at Arizona										
	vs. Indianapolis										
12/10	vs. Seattle										
12/17											
12/24	at San Francisco										
12/31	at Tennessee										_
2017 t	otals:	13	7	6	0	0.5	0	0	0	0	

ARRELIOUS BENN

ARRELIOUS BENN WIDE RECEIVER

6-2 228 LBS. **ILLINOIS** BORN SEPTEMBER 8, 1988 WASHINGTON, D.C. ACQ: FREE AGENT 2015 EXP: 7TH YEAR



TRANSACTIONS

Originally drafted by Tampa Bay in the second round (39th overall) of the 2010 draft ... Traded to Philadelphia on 3/15/13 ... Waived on 5/16/14 ... Signed by Philadelphia as a free agent on 5/19/14 ... Waived on 9/6/14 ... Signed by Jacksonville as a free agent on 1/5/15 ... Placed on injured reserve on 8/24/15 ... Released on 9/3/16 ... Signed on 9/4/16.

PRO (Games played/started - 60/25)

• Seventh-year WR has spent time in Tampa Bay, Philadelphia and Jacksonville

- Selected as a special teams captain by his teammates for the 2017 season
 9/10 at HOU: Saw action at WR and on special teams and recorded one receptions for 12 yards
- 9/17 vs. TEN: Saw action at wide receiver and on special teams
- 9/24 vs. BAL: Saw action at wide receiver and on special teams • 10/1 at NYJ: Saw action at wide receiver and on special teams
- 10/8 at PIT: Saw action at wide receiver and on special teams
- 10/15 vs LAR: Saw action at wide receiver and on special teams and recorded
- one solo special teams tackle
- 10/22 at IND: Saw action at wide receiver and on special teams and recorded one solo special teams tackle
- 11/5 vs. CIN: Saw action at wide receiver and on special teams and recorded one solo special teams tackle

- 2016 (w/ JAX 15/0)
 9/11 vs. G.B.: Made his Jaguars debut and made one special teams tackle • 9/18 at S.D.: Had one reception for nine yards and played on special teams
 • 9/25 vs. BAL: Played 21 snaps on special teams

- 10/2 vs. IND: Posted one reception for one yard ... Played 20 snaps on special teams and made one special teams tackle
- 10/16 at CHI: Posted the game-winning 51-yard touchdown reception with 2:58 remaining in the fourth quarter
- 10/23 vs. OAK: Had one reception for for 39 yards, his second consecutive game with a reception of 25+ yards
 • 10/27 at TEN: Saw action at WR and on special teams

- 11/6 at K.C.: Had one reception for 16 yards 11/13 vs. HOU: Saw action at WR and on special teams
- 11/20 at DET: Saw action on special teams
- 11/27 at BUF: Saw action at WR and on special teams
- 12/4 vs. DEN: Saw action at WR and on special teams
- 12/11 vs. MIN: Saw action at WR and on special teams in his 50th career game
- 12/18 at HOU: Saw action at WR and on special teams, making one special teams
- 12/24 vs. TEN: Inactive (concussion)
- 1/1 at IND: Saw action at WR and on special teams

Spent training camp and preseason with Jacksonville and was placed on injured reserve on Sept. 6

2014 (w/ PHI - IR)

Spent preseason with Philadelphia and was placed on injured reserve on Aug. 29 and received an injury settlement on Sept. 6

2013 (w/ PHI - IR)

Missed the entire season with an ACL injury suffered in training camp

2012 (w/ T.B. - 8/1)

Played in eight games with one start in his final season with Tampa Bay ... Totaled four receptions for 26 yards, three rushes for 16 yards and 13 kickoff returns for 23.5-yard average ... Missed the final half of the season after being placed on injured reserve with shoulder and knee injuries

2011 (w/ T.B. - 14/14)
Started all 14 games played and produced a career-high 30 receptions for 441 yards and three TDs

- 10/16 vs. N.O.: Registered a season-high 83 yards on three receptions including a 65-yard TD catch
- 11/20 at G.B.: Recorded a season-high two catches of 25-plus yards and finished with 75 yards on five receptions

2010 (w/ T.B. - 15/9)

• Played in 15 games with nine starts as a rookie

• Registered 25 receptions for 395 yards and two TDs along with 35 yards on six carries

• 9/12 vs. CLE: Made NFL debut

- 11/7 vs. ATL: Scored his first career TD (13 yards)
- 12/12 at WAS: Had a career-high 122 yards on four receptions and his only career 100-yard receiving game including a career-long 64-yard catch

COLLEGE (at Illinois, 2007-09)

- Three-year letterman at Illinois
- Declared for the draft following his junior season
- Ranked fourth in school history with 3,613 all-purpose yards Finished his career with 159 receptions for 2,221 yards and seven TDs
- Saw action as a true freshman and earned Big Ten Freshman of the Year honors

PERSONAL

- Attended Dunbar High School in Washington, D.C.
- Named USA Today first-team All-American and was also a Parade All-American Five-star player by Rivals.com and ranked as the No. 2 WR in the country by Rivals.
- Son of Denise Benn

स		REGUL A	R SEASON (CAREER STA	TISTICS		
YEAR	TEAM	GP/GS	RECs	YDS	AVG.	LG	TD
2010	T.B.	15/9	25	395	15.8	64	2
2011	T.B.	14/14	30	441	14.7	65t	3
2012	T.B.	8/1	4	26	6.5	9	0
2016	JAX	15/0	5	116	23.2	51t	1
2017	JAX	8/0	1	12	12.0	12	0
NFL tot	als: 6 yrs.	60/25	65	990	15.2	65t	6

Additional statistics: 15 rushes for 44 yards (2.9 avg.)

I		CAREER HIGHS	
		GAME	<u>SEASON</u>
	Receptions:	5 (11/20/11 at G.B.)	30 (2011)
	Receiving yards:	122 (12/12/10 at WAS)	441 (2011)
	Receiving touchdowns	1 (six times, last: 10/16/16 at CHI)	3 (2011)

ARRELIOUS BENN

	27					
Œ.	201	7 GAME-I	BY-GAME S	TATISTICS		
DATE	OPP	RECs	YDS	AVG.	LG	TD
09/10	at Houston	1	12	12.0	12	0
09/17	vs. Tennessee	0	0	0.0	0	0
09/24	vs. Baltimore	0	0	0.0	0	0
10/01	at New York Jets	0	0	0.0	0	0
10/08	at Pittsburgh	0	0	0.0	0	0
10/15	vs. LA Rams	0	0	0.0	0	0
10/22	at Indianapolis	0	0	0.0	0	0
	BYE WEEK					
11/05	vs. Cincinnati	0	0	0.0	0	0
11/12	vs. LA Chargers					
11/19	at Cleveland					
11/26	at Arizona					
12/03	vs. Indianapolis					
12/10	vs. Seattle					
	vs. Houston					
12/24	at San Francisco					
12/31	at Tennessee					
2017 to	tals:	1	12	12.0	12	0

Additional statistics: Three special teams tackles

	201	6 GAME-E	BY-GAME S	STATISTICS		
DATE	OPP	RECs	YDS	AVG.	LG	TD
09/11	vs. Green Bay	0	0	0.0	0	0
09/18	at San Diego	1	9	9.0	9	0
09/25	vs. Baltimore	0	0	0.0	0	0
10/02	vs. Indianapolis BYE WEEK	1	1	1.0	1	0
10/16		1	E 1	E1 0	51t	1
10/16	at Chicago	1	51	51.0		1
10/23	vsOakland	1	39	39.0	39	0
10/27	at Tennessee	0	0	0.0	0	0
11/06	at Kansas City	1	16	16.0	16	0
11/13	vs. Houston	0	0	0.0	0	0
11/20	at Detroit	0	0	0.0	0	0
11/27	at Buffalo	0	0	0.0	0	0
12/04	vs. Denver	0	0	0.0	0	0
12/11	vs. Minnesota	0	0	0.0	0	0
12/18	at Houston	0	0	0.0	0	0
12/24	vs. Tennessee			ina		
01/01	at Indianapolis	0	0	0.0	0	0
2016 to	tals:	5	116	23.2	51t	1

 $\begin{tabular}{ll} \textbf{Additional statistics:} Five special teams tackles; 16-yard kickoff return on 11/13 vs. HOU \end{tabular}$

	2012	2 GAME-BY	-GAME ST	ATISTICS		
DATE	GAME	RECs	YDS	AVG.	LG	TD
09/09	vs. Carolina			ina		
09/16	at N.Y. Giants	0	0	0.0	0	0
09/23	at Dallas	1	8	8.0	8	0
09/30	vs. Washington	3	18	6.0	9	0
	BYE WEEK					
10/14	vs. Kansas City	0	0	0.0	0	0
10/21	vs. New Orleans	0	0	0.0	0	0
10/25	at Minnesota	0	0	0.0	0	0
11/04	at Oakland	0	0	0.0	0	0
11/11	vs. San Diego			ina		
11/18	at Carolina	0	0	0.0	0	0
11/25	vs. Atlanta			IR		
12/02	at Denver			IR		
12/09	vs. Philadelphia			IR		
12/16	at New Orleans			IR		
12/23	vs. St. Louis			IR		
12/30	at Atlanta			IR		
2012 to	tals:	4	26	6.5	9	0

Additional statistics: three rushes for 16 yards (5.3 avg.); three kick returns for 16 yards (5.3 avg.)

	2011	GAME-BY	-GAME ST	ATISTICS		
DATE	GAME	RECs	YDS	AVG.	LG	TD
09/11	vs. Detroit	4	27	6.8	10	0
09/18	at Minnesota	1	25	25.0	25T	1
09/25	vs. Atlanta	3	19	6.3	13	0
10/03	vs. Indianapolis	1	43	43.0	43	0
10/09	at San Francisco	3	46	15.3	33	0
10/16	vs. New Orleans	3	83	27.7	65T	1
10/23	vs. Chicago BYE WEEK	0	0	0.0	0	0
11/06	at New Orleans	2	22	11.0	16	0
11/13	vs. Houston	2	47	23.5	33	0
11/20	at Green Bay	5	75	15.0	37	0
11/27	at Tennessee	1	-3	-3.0	-3	0
12/04	vs. Carolina	3	46	15.3	38	0
12/11	at Jacksonville	1	7	7.0	7	0
12/17	vs. Dallas			ina		
12/24 12/30	at Carolina at Atlanta	1	4	4.0 IR	4T	1
2011 to	tals:	30	441	14.7	65	3

Additional statistics: six rushes for -7 yards (-1.2 avg.)

	2010) GAME-BY	-GAME ST	ATISTICS		
DATE	GAME	RECs	YDS	AVG.	LG	TD
09/12	vs. Cleveland	0	0	0.0	0	0
09/19	at Carolina	0	0	0.0	0	0
09/26	vs. Pittsburgh	3	33	11.0	13	0
	BYE WEEK					
10/10	at Cincinnati	2	25	12.5	18	0
10/17	vs. New Orleans	1	9	9.0	9	0
10/24	vs. St. Louis	1	9	9.0	9	0
10/31	at Arizona	1	53	53.0	53	0
11/07	at Atlanta	1	14	14.0	14T	1
11/14	vs. Carolina	2	29	14.5	21	1
11/21	at San Francisco	2	14	7.0	7	0
11/28	at Baltimore	3	9	3.0	9	0
12/05	vs. Atlanta	1	28	28.0	28	0
12/12	at Washington	4	122	30.5	64	0
12/19	vs. Detroit	3	34	11.3	13	0
12/26	vs. Seattle	1	16	16.0	16	0
2010 to	tals:	25	395	15.8	64	2

Additional statistics: six rushes for 25 yards (5.8 avg.)

TOMMY BOHANON

TOMMY BOHANON 40 **FULLBACK** 6-1 246 LBS WAKE FOREST BORN SEPTEMBER 10, 1990 FORT MYERS, FLORIDA ACQ: FREE AGENT 2017



TRANSACTIONS

Originally drafted in the seventh round (215th overall) by the N.Y. Jets in 2013 ... Released on 9/3/16 ... Signed by Jacksonville on 4/17/17

EXP: 4TH YEAR

PRO (Games played/started - 44/19)

• Has played in 42 games with 19 starts over three seasons with the N.Y. Jets (2013-15) and Jacksonville

- 2017 (w/ JAX 8/5)
 9/10 at HOU: Started at FB and recorded one rush for zero yards and one reception for one yard and one TD ... Helped pave the way for the team to rush for 155
- 9/17 vs. TEN: Started at FB
 9/24 vs. BAL: Recorded one reception for eight yards
- 10/1 at NYJ: Started at FB and recorded two receptions for 14 yards
- 10/8 at PIT: Started at FB and saw action on special teams
 10/15 vs LAR: Started at FB and saw action on special teams
- 10/22 at IND: Recorded one reception for 14 yards
- 11/5 vs. CIN: Recorded one reception for six yards

2015 (w/ NYJ - 16/4)

- Played in all 16 games with four starts
- Tallied two rushes for two yards and four receptions for 56 yards (14.0 rec. avg.)
- Added eight special teams tackles

2014 (w/ NYJ - 4/2)

- Saw action in four games with two starts
- Totaled one rushing attempt for three yards and two receptions for 30 yards

2013 (w/ NYJ - 16/4)

- Played in all 16 games with eight starts during his rookie season
- Tallied 17 rushes for 62 yards and 11 receptions for 69 yards

COLLEGE (at Wake Forest, 2009-12)

- In four seasons as a Deamon Deacon, started 22 of 49 games and rushed for 160 yards on 50 carries with three TDs
 • Also caught 51 passes for 405 yards (7.9 rec. avg.) and seven TDs
 • As a senior, started all 12 games and caught 23 passes for 208 yards (9.0 rec. avg.)
- with five TDs

- Three-time All-District, All-Conference and All-Area performer accumulated more than 1,500 yards and 18 TDs during his career at North Fort Myers (Fla.) High School
 Named team MVP as a senior, after rushing 50 times for 193 yards and four TDs
- Also lettered in track and baseball
- Played in college with Jaguars Special Assistant to the General Manager John Idzik's son, Brad Idzik

		RE	GULAI	R SEAS	SON C	ARE	ER ST	ATISTI	CS			
4	77.77				LITNIC					DECET	TNC	
				KUS	SHING					RECEIV	VING	
YEAR	TEAM	GP/GS	NO	YDS	AVG	LG	TD	NO	YDS	AVG	LG	TD
2013	NYJ	16/8	17	62	3.6	8	0	11	69	6.3	21	0
2014	NYJ	4/2	1	3	3.0	3	0	2	30	15.0	16	0
2015	NYJ	16/4	2	2	2.0	2	0	4	56	14.0	23	0
2017	JAX	8/5	2	0	0.0	0	0	6	43	7.2	14	<u>1</u>
NFL to	tals: 3 yrs	s. 44/19	22	67	3.2	8	0	25	184	7.4	23	1

CH CH		201	7 GAI	ME-BY	-GAI	ME S	TATISTIC	S			
				USHI					EIVIN	-	
DATE	GAME	NO.	YDS	AVG	LG	TD	NO_		AVG	LG	TD
09/10	at Houston	1	0	0.0	0	0	1	1	1.0	1	1
	vs. Tennessee	0	0	0.0	0	0	0	0	0.0	0	0
	vs. Baltimore	0	0	0.0	0	0	1	8	8.0	8	0
	at New York Jets	0	0	0.0	0	0	2	14	7.0	13	0
10/08	at Pittsburgh	0	0	0.0	0	0	0	0	0.0	0	0
10/15	vs. LA Rams	0	0	0.0	0	0	0	0	0.0	0	0
10/22	at Indianapolis	1	0	0.0	0	0	1	14	14.0	14	0
11/19 11/26 12/03 12/10 12/17 12/24	BYE WEEK vs. Cincinnati vs. LA Chargers at Cleveland at Arizona vs. Indianapolis vs. Seattle vs. Houston at San Francisco at Tennessee	0	0	0.0	0	0	1	6	6.0	6	0
2017 1		2	0	0.0	0	0	6	43	7.2	14	1

Additional Statistics: one special teams tackle

BLAKE BORTLES

QUARTERBACK 6-5 236 LBS CENTRAL FLORIDA **BORN APRIL 28, 1992** OVIEDO, FLORIDA ACQ: 1ST ROUND OF 2014 DRAFT (3RD) EXP: 4TH YEAR



TRANSACTIONS

Originally drafted by Jacksonville in the first round (3rd overall) of the 2014 draft

PRO (Games played/started - 54/53)

• Ranks third in career passing yards (12,898), pass attempts (1,940), pass completions (1,142) and passing touchdowns (79) in franchise history

• The first player in franchise history to have multiple games with four-plus passing TDs (four games)

2017 (w/ JAX - 8/8)

• 9/10 at HOU: Started at QB and threw for 125 yards on 11-21 passing with one TD ... Completed his third consecutive contest with at least one TD and zero INTs

dating back to Week 16 of the 2016 season ... Rushed three times for 13 yards
• 9/17 vs. TEN: Completed 20-of-34 passes (58.8 comp. pct.) for 223 yards, one
TD and two interceptions and added four rushes for 29 yards

• 9/24 vs. BAL: Completed 20-of-31 passes for 244 yards, four TDs and rushed for 18 yards on three carries

• 10/1 at NYJ: Completed 15-of-35 passes for 140 yards, one TD, one INT and rushed for 38 yards on four carries

10/8 at PIT: Completed 8-of-14 passes for 95 yards and one INT

• 10/15 vs LAR: Completed 23-of-35 passes for 241 yards, one TD and one INT

• 10/22 at IND: Completed 18-of-26 passes (69.2 comp pct.) for 330 yards and one TD ... Threw for a career high 282 yards in the first half ... Finished game with

• 11/5 vs. CIN: Completed 24-of-38 passes (63.2 comp pct.) for 259 yards and one TD and rushed for 20 yards on five carries

2016 (w/ JAX - 16/16)
Completed 368 of 625 passes, both being single-season franchise records, for 3,905 yards, 23 TDs and 16 INTs for a 78.8 passer rating ... Marked his second consecutive season with more than 3,500 passing yards and 20 TDs, the first player in franchise history to achieve this feat ... Threw his 1,000th career completion against Indianapolis in Week 17 to become the sixth-fastest player in NFL history ... Was one of two players (ATL's Matt Ryan) in the league responsible for a TD (passing/rushing/

receiving) in every game
• 9/11 vs. G.B.: Completed 24-of-39 passes (61.5 comp. pct.) for 320 yards, one TD and one INT for an 85.4 passer rating ... His 187 first-half passing yards were most for his career ... His 320 yards are the most by a Jaguars QB on kickoff weekend in franchise history

• 9/18 at S.D.: Completed 31-of-50 passes (62.0 comp. pct.) for 329 yards, two TDs

• 9/18 at S.D.: Completed 31-01-36 passes (63.2 comp. pct.) for 194 yards, two TDs and three INTs for a 60.6 passer rating ... Eclipsed 50 career passing TDs in his 33rd career game, becoming the fastest Jaguars QB to 50 career passing TDs, surpassing the previous mark set by **Mark Brunell** (41 games)

• 10/2 vs. IND: Completed 19-of-33 passes (57.6 comp. pct.) for 207 yards and two TDs ... Posted a season-best 96.4 passer rating ... Rushed seven times for 36 yards

and his third career rushing TD

• 10/16 at CHI: Completed 20 of 33 passes (60.6 comp. pct.) for 271 yards, one TD and one INT for an 84.3 passer rating ... Trailing 16-10 with 3:18 remaining in the fourth quarter, Bortles engineered a four-play, 78-yard drive that culminated in a 51-yard TD pass to WR **Arrelious Benn** with 2:58 remaining ... The victory marked Bortles' fifth come-from-behind fourth-quarter victory

• 10/23 vs. OAK: Accounted for 279 yards of offense, completing 23 of 42 passes (53.5 comp. pct.) for 246 yards, one TD and two INTs for a 58.9 passer rating, as

well as rushing for 33 yards on five carries

• 10/27 at TEN: Completed 33-for-54 passes (61.1 comp. pct.) for 337 yards and three TDs for a 97.5 passer rating

• 11/6 at K.C.: Completed 22-for-41 passes (53.7 comp. pct.) for 252 yards, two TDs and one INT

• 11/13 vs. HOU: Completed 32-of-49 passes (65.3 comp. pct.) for 265 yards, two TDs and one INT for an 84.1 passer rating
• 11/20 at DET: Completed 22-of-35 passes (62.9 comp. pct.) for 202 yards, two

TDs and two INTs

• 11/27 at BUF: Completed 13-of-26 passes (50.0 comp. pct.) for 126 yards and

• 12/4 vs. DEN: Completed 13-01-20 passes (30.0 comp. pct.) for 120 yards and two TDs ... Ran for a career-high, team-high 81 yards
• 12/4 vs. DEN: Completed 19-of-42 passes (45.2 comp. pct.) for 181 yards and two INTs ... Rushed two times for 29 yards, including a 22-yard TD run
• 12/11 vs. MIN: Completed 23-of-37 passes (62.2 comp. pct.) for 257 yards and

one TD for a 91.8 passer rating ... Rushed three times for 13 yards
• 12/18 at HOU: Completed 12-of-28 passes for 92 yards and one INT ... Rushed

two times for one TD
• 12/24 vs. TEN: Completed 26-of-38 passes for 325 yards and one TD ... His 103.5 passer rating was a season-high and his best mark since he posted a 124.5 passer rating at New Orleans on Dec. 27, 2015 ... Also had a receiving TD on a throw-back pass from WR Marqise Lee, becoming the first player in NFL history to record 300-plus passing yards and at least one receiving TD

• 1/1 at IND: Completed 25-of-39 passes for 301 yards, one touchdown and posted a 96.2 passer rating ... Threw for 300+ yards in back-to-back games for the second time this season and for the fourth time in his career

Completed 355 of 606 passes (58.6 comp. pct.) for 4,428, 35 TDs and 18 INTs for an 88.2 passer rating ... Set single-season franchise records for yards, completions, attempts and touchdowns ... Threw a TD in 15 straight games from 9/13/15 to 12/27/15, the longest streak in franchise history ... Threw for the NFL's second-most passing TDs (35) in 2015, behind only New England's **Tom Brady** ... Joins **Dan Marino** (1984) as the only first- or second-year QBs in NFL history to throw for 4,400-plus yards and 35-plus TDs in a single season ... Became the youngest QB in NFL history to throw for 4,000-plus yards and 35-plus TDs and rush for 300-plus yards in a season. ... The only other players in NFL history to achieve the feat are **Daunte Culpepper** (2004) and **Steve Young** (1998) ... Finished the season with 72 completions of 20-

plus yards, the most in the NFL and the most in a season in Jaquars history (the previous record for completions of 20-plus yards by a Jaguars QB was 44, set by Mark **Brunell** in 1997 and 2001 and **David Garrard** in 2004) ... Threw for 300-plus yards on six occasions in 2015, tied for the most 300-yard passing games by a Jaguars QB in a single season ... Youngest QB in NFL history to throw for at least 25 TDs and rush for at least one TD in a single season

• 9/13 vs. CAR: Became the second QB in franchise history to start on opening day before turning 24 years old ... Completed 22-of-40 for 183 yards and 1 TD, while also rushing four times for 26 yards (6.5 rush avg.) ... Surpassed 3,000 career passing yards on a 6-yard TD completion to Rashad Greene in the second quarter ... His 22 completions are tied for the seventh-most in a season opener in franchise history

• 9/20 vs. MIA: Completed 18-of-33 for 273 yards and two TDs ... Captained his second career fourth-quarter game-winning drive, marching the Jaguars 66 yards on nine plays to set up K Jason Myers' game-winning 28-yard FG with :40

• 10/4 at IND: Completed 28-of-50 passes (56.0 comp. pct.) for 298 yards and one TD for an 80.2 passer rating ... The 50 pass attempts by Bortles were the most of his career and the fifth-most in franchise history ... Joins Byron Leftwich (54), Mark Brunell (52, 50) and Chad Henne (51, 51) as the only players in Jaguars history to register 50-plus pass attempts in a single game

• 10/11 at T.B.: Completed 23-of-33 passes (69.7 comp. pct.) for 303 yards, four TDs and one INT ... First time in Bortles' 19-game career that he threw three or more touchdowns ... Bortles joins Mark Brunell (11/29/98), David Gar rard (10/31/10), Quinn Gray (12/30/07) and Chad Henne (11/18/12) as the only Jaguars quarterbacks to throw for four touchdowns in a single game

• 10/18 vs. HOU: Completed 30-of-53 passes for 331 yards, three TDs and three INTs ... His 53 pass attempts were the second-most in franchise history and most since Byron Leftwich recorded 54 on 10/10/04 at San Diego ... Has thrown for 300+ yards in back-to-back games for the first time in his career

• 10/25 vs. BUF: Completed 13-of-29 passes for 182 yards, 2 TDs and one INT ... Threw a 31-yard game-winning touchdown pass to WR Allen Hurns with 2:25

remaining in the fourth quarter

• 11/8 at NYJ: Completed 24 of 40 passes for a career-high 381 yards, two TDs and two INTs ... 381 passing yards were fourth-most in franchise history ... Joins Mark Brunell as the only QBs in franchise history to throw for 375-plus yards in a single game ... Has thrown for two-plus touchdowns in four consecutive games, tying the franchise record for most consecutive games with two-plus passing TDs (Chad Henne in 2013 and David Garrard in 2007)

• 11/19 vs. TEN: Completed 21 of 30 passes for 242 yards, one TD and one INT for a 91.2 passer rating ... His fourth-quarter TD pass to Julius Thomas was his 20th of the season, placing him with David Garrard (23 in 2010) and Mark Brunell (20 in 1998 and 2000) as the only QBs in Jaguars history to throw for 20-

plus TD passes in a season
• 11/29 vs. S.D.: Completed 30-of-49 passes for 329 yards, two TDs and one INT ... The fourth game with at least 300 passing yards and two passing TDs

- in 2015, the most such games ever in Jaguars single-season history
 12/6 at TEN: Completed 24-of-36 passes for 322 yards and a career-high five TDs ... Became the youngest player in NFL history to throw for 320-plus yards, five-plus TDs and zero INTs in a single game ... His five TDs is the most by a Jaguars QB in a single game ... Joins **Dan Marino** (22, 1984) and **Matthew Stafford** (23, 2011) as the only QBs age 23-or-younger in NFL history to throw for 27 or more TDs through the first 12 games of the season ... Tallied a career-high 134.5 passer rating
- 12/13 vs. IND: Completed 16 of 30 passes (58.3 completion pct.) for 250 yards and three TDs for a 114.6 passer rating ... Joins Dan Marino (36, 1984) and Kurt Warner (34, 1999) as the only first- or second-year QBs to throw for 30-plus passing TDs through 13 games in a season ... Bortles (23) and Marino (22) are the only players age 23-or-younger to throw for 30-plus TDs through 13 games in a season ... Bortles' fourth career game with a passer rating of 100-plus and his

fourth career game with three-plus passing TDs ... Has become the first player in Jaguars history to throw for three-plus TDs and zero INTs in back-to-back games • 12/27 at N.O.: Completed 27-of-35 passes (77.1 comp. percentage) for 368 yards, four TDs and two INTs for a passer rating of 124.5, his third highest of the season ... Bortles' 77.1 comp. percentage was the second-highest in his NFL career ... In the second half, completed 18-of-21 passes (85.7 comp. percentage) for 288 yards, three TDs and zero INTs for a perfect 158.3 passer rating

2014 (w/ JAX - 14/13)

Set franchise single-season records for a rookie with 2,908 passing yards and 280 completions while throwing for 11 TDs ... Led all NFL QBs with a 7.48 average per completions while throwing for 11 IDs ... Led all NFL QBs with a 7.48 average per rush, rushing 56 times for 419 yards ... Marked the highest single-season rushing average by a QB in team history and his 419 rushing yards were second-most in team history (480, **Mark Brunell**, 1995) ... Finished with 37 completions of 20-plus yards ... Became 16th QB in Jaguars history to start a game and was one of seven rookie QBs to make their NFL debut in 2014 ... Took over as the team's starting QB in Week 4 and started the final 13 games ... Was 280 of 475 passing for 2,908 yards with 11 TDs/17 INTs and 69.5 rating ... Had 21 completions of 25-plus yards ... Rushed for 419 yards on 56 carries (7.48 avg.), the highest average by a NFL QB and second-most rushing yards by a Jaguars QB in a season on 56 Carries (7.46 avg.), the highest play yards by a Jaguars QB in a season

• 9/7 at PHI: Dressed but did not play in season-opener

9/14 at WAS: Dressed but did not play
9/21 vs. IND: Made his NFL debut after he was inserted into the lineup to start the second half and finished 14 of 24 passing for 223 yards with two TDs/two INTs for an 82.5 passer rating ... Had four completions of 20-plus yards including a 63-yard TD pass to **Allen Hurns** ... Also had 30 rushing yards including 20-yard rush ... Engineered the offense to 289 yards in the second half after the club managed only 55 yards in the first half

• 9/28 at SD: Made first career start and totaled 29 of 37 passing for 254 yards with one TD and two INTs for an 81.7 passer rating ... Completed 78.4 percent of his passes, the highest in NFL history for a rookie quarterback in his first career start with a minimum 30 attempts ... Hooked up with TE Nic Jacobs for a twoyard score in the second quarter ... Had five carries for 24 yards ... His 29 completions set single-game franchise record by a rookie and his completions, attempts and yards were most by a Jaguars rookie QB in first career start

• 10/5 vs. PIT: Started at QB for first time at home and was 22 of 36 passing for

191 yards with two INTs for a 52.0 rating

• 10/12 at TEN: Threw for 336 yards and one TD on 32 of 46 passing (69.6 pct.), tying Byron Leftwich (10/5/03 vs. San Diego) for most passing yards by a rookie in team history ... His 46 attempts and 32 completions were the most in franchise history by a rookie ... Had a 59-yard completion to TE Clay Harbor and hooked up with Harbor for a 20-yard TD pass in the fourth guarter ... Marked first AFC South start ... Led team in rushing with five carries for 38 yards

• 10/19 vs. CLE: Was 17 of 31 passing for 159 yards with one TD and 3 INTs ... Had 31-yard TD pass to WR Allen Robinson in the second quarter ... Added five carries for 37 yards with a long of 18 yards. Had four completions of 20-plus yards
• 10/26 vs. MIA: Threw for 221 yards and one TD on 18 of 34 passing ... Had two
INTs, both returned for scores ... Hooked up with Allen Robinson for a 48-yard TD

in the fourth quarter

11/2 at CIN: Posted a career-best 96.4 rating on 22 of 33 passing (66.7 pct.) with two TDs and one INT ... Had TD passes to Allen Hurns of 40 and 18 yards
11/9 vs. DAL: Completed 22 of 37 passes for 290 yards with one INT for a 73.0

rating ... Had four completions of 20-plus yards including a 53-yard pass to WR **Cecil Shorts**

• 11/23 at IND: Threw for 146 yards on 15 of 27 passing

• 11/30 vs. NYG: Completed 21 of 35 passes for 194 yards with one TD for an 84.7 rating ... Had first career fourth-quarter comeback win, leading team on a 11-play, 70-yard drive that culminated with a Josh Scobee FG ... Had a 30-yard TD pass to Margise Lee in the third quarter and finished with four completions of 20-plus yards ... Added a career-high 68 rushing yards on five carries including a 29-yard rush ... Became only the third starting rookie quarterback to lead his team to a comeback win of 21 or more points since at least 1970

• 12/7 vs. HOU: Was 20 of 39 passing for 205 yards with one TD for a 64.6 rating ... Had a four-yard TD pass to Allen Hurns in the first quarter, his first career TD

pass in the first quarter ... Had three completions of 20-plus yards

• 12/14 at BAL: Had three completions of 20-plus yards and finished 21 of 37 passing for 210 yards with one INT for a 61.8 rating

• 12/18 vs. TEN: Earned first career division win, throwing for 115 yards and one TD ... Had a 34-yard completion to Marqise Lee in the third quarter ... Had five carries for 50 yards with runs of 19, 15 and 13 yards

• 12/28 at HOU: Threw for 117 yards in season-finale on 14 of 33 passing and led team with 61 yards on three carries (20.3 avg.) ... Had a 34-yard rush in the fourth quarter, his longest rush of his career ... Set single-season franchise-record for passing yards by a rookie with 2,908

COLLEGE (at Central Florida, 2011-13)

Played in 37 games with 30 starts
 Declared for the NFL Draft following his junior season

Compiled a 22-5 record as a starter

Career totals included 585 of 891 passing for 7,598 yards with 56 TDs/19 INT

Ranked fourth in school history for passing yards and TDs
As a junior, finished 259 of 382 passing (67.8 pct.) for 3,581 yards with 25

TDs/9 INTs and led team to a 12-1 mark and a Fiesta Bowl win

- Named MVP of the Fiesta Bowl with a win over Baylor, throwing for 301 yards and three TDs
- Majored in Interpersonal/Organizational Communication and minored in Sports and Fitness

PERSONAL

- Attended Oviedo High School where he finished his career by setting Seminole County records with 5,576 yards and 53 TDs
- Captured MVP award at the Central Florida All-Star game following senior year

Also lettered in baseball

- His brother, Colby, plays baseball for the Detroit Tigers
 Son of Suzy and Rob Bortles
 Twitter handle is @BBortles5

REGULAR SEASON CAREER STATISTICS											
PASSING											
YEAR	TEAM	P/S	COMP	ATT	PCT	YDS	AVG	TD	INT	SK	RTG
2014	JAX	14/13	280	475	58.9	2,908	6.1	11	17	55	69.5
2015	JAX	16/16	355	606	58.6	4,428#	7.3	35#	18	51	88.2
2016	JAX	16/16	368#	625#	58.9	3,905	6.2	23	16	34	78.8
2017	JAX	8/8	139	234	59.4	1,657	7.1	10	5	11	86.4
NFL to	tals: 4 yrs.	54/53	1,142	1,940	58.9	12,898	6.6	79	56	151	80.4

single-franchise record

					RUSHIN	16
YEAR	TEAM	W-L*	ATT	YDS	AVG	TD
2014	JAX	3-10	56	419	7.5	0
2015	JAX	5-11	52	310	6.0	2
2016	JAX	3-13	58	359	6.2	3
2017	JAX	5-3	26	157	6.0	0
NFI to	tals• 4 vrs	16-37	192	1 245	65	5

* games started

games started		
	CAREER HIGHS	
	GAME	<u>SEASON</u>
Passing completions:	33 (10/27/16 at TEN)	368 (2016)
Passing attempts:	54 (10/27/16 at TEN)	625 (2016)
Passing percentage:	78.4 (9/28/14 at S.D.)	58.9 (2016)
Passing yards:	381 (11/8/15 at NYJ)	4,428 (2015)
Passing touchdowns:	5 (12/6/15 at TEN)	35 (2015)
Passer rating:	134.5 (12/6/15 at TEN)	88.2 (2015)
Rushing attempts:	6 (three times, last: 12/20/15 vs. ATL)	58 (2016)
Rushing yards:	81 (11/27/16 at BUF)	419 (2014)
Rushing touchdowns:	1 (five times, last: 12/18/16 at HOU)	3 (2016)

(E)	2017 GAME-BY-GAME STATISTICS											
	PASSING											
DATE	OPP	P/S	COMP	ATT	PCT	YDS	AVG	TD	INT	SK	RTG	
09/10	at HOU	1/1	11	21	52.4	125	6.0	1	0	0	86.4	
09/17	vs. TEN	1/1	20	34	58.8	223	6.6	1	2	2	63.7	
09/24	vs. BAL	1/1	20	31	64.5	244	7.9	4	0	0	128.2	
10/01	at NYJ	1/1	15	35	42.9	140	4.0	1	1	1	52.1	
10/08	at PIT	1/1	8	14	57.1	95	6.8	0	1	2	48.0	
10/15	vs. LAR	1/1	23	35	65.7	241	6.9	1	1	5	83.2	
10/22	at IND	1/1	18	26	69.2	330	12.7	1	0	1	124.7	
	BYE WEE											
11/05	vs. CIN	1/1	24	38	63.1	259	6.6	1	0	0	91.9	
11/12	vs. LAC											
11/19	at CLE											
11/26	at AZ											
12/03	vs. IND											
12/10	vs. SEA											
12/17	vs. HOU											
12/24	at SF											
12/31 2017	at TEN	8/8	139	234	59.4	1.657	7.1	10	5	11	86.4	

Additional statistics:

RUSHING											
DATE	OPP	W/L	ATT	YDS	AVG	LG	TD				
09/10	at HOU	Ŵ	3	13	4.3	15	0				
09/17	vs. TEN	L	4	29	7.3	11	0				
09/24	vs. BAL	W	4 3	18	6.0	9	0				
10/01	at NYJ	L	4	38	9.5	27	0				
10/08	at PIT	W	1	9	9.0	9	0				
10/15	vs. LAR	L	2	19	9.5	17	0				
10/22	at IND	W	4	11	2.8	5	0				
	BYE WEE	K									
11/05	vs. CIN	W	5	20	4.0	7	0				
11/12	vs. LAC										
11/19	at CLE										
11/26	at AZ										
12/03	vs. IND										
12/10	vs. SEA										
12/17	vs. HOU										
12/24	at SF										
12/31	at TEN										
2017 1	totals:	5-3	26	157	6.0	27	0				

2016 GAME-BY-GAME STATISTICS											
PASSING											
DATE	OPP	P/S	COMP	ATT	PCT	YDS	AVG	TD	INT	SK	RTG
09/11	vs. G.B.	1/1	24	39	61.5	320	8.2	1	1	3	85.4
09/18	at S.D.	1/1	31	50	62.0	329	6.6	2	2	2	77.8
09/25	vs. BAL	1/1	24	38	63.2	194	5.1	2	3	4	60.6
10/02	vs. IND	1/1	19	33	57.6	207	6.3	2	0	3	96.4
	BYE WEE										
10/16	at CHI	1/1	20	33	60.6	271	8.2	1	1	2	84.3
10/23	vs. OAK	1/1	23	43	53.5	246	5.7	1	2	1	58.9
10/27	at TEN	1/1	33	54	61.1	337	6.2	3	0	2	97.5
11/06	at K.C.	1/1	22	41	53.7	252	6.1	2	1	2	78.5
11/13	vs. HOU		32	49	65.3	265	5.4	2	1	2	84.1
11/20	at DET	1/1	22	35	62.9	202	5.8	2	2	0	73.8
11/27	at BUF	1/1	13	26	50.0	126	4.9	2	0	2	89.6
12/04	vs. DEN	1/1	19	42	45.2	181	4.3	0	2	1	37.9
12/11	vs. MIN	1/1	23	37	62.2	257	6.9	1	0	4	91.8
12/18	at HOU	1/1	12	28	42.9	92	3.3	0	1	2	36.6
12/24	vs. TEN	1/1	26	38	68.4	325	8.6	1	0	2	103.5
01/01	at IND	1/1	25	39	64.1	301	7.7	1	0	2	96.2
2016 t	otals:	16/16	368	625	58.9	3,905	6.2	23	16	34	78.8

Additional statistics: one reception for 20 yards and one TD on 12/24/16 vs. TEN.

				RUSHII	NG		
DATE	OPP	W/L	ATT	YDS	AVG	LG	TD
09/11	vs. G.B.	Ĺ	2	2	1.0	3	0
09/18	at S.D.	L	3	34	11.3	24	0
09/25	vs. BAL	L	3	17	5.7	9	0
10/02	vs. IND	W	7	36	5.1	9	1
	BYE WEE	K					
10/16	at CHI	W	3	1	0.3	3	0
10/23	vs. OAK	L	5	33	6.6	17	0
10/27	at TEN	L	4	22	5.5	12	0
11/06	at K.C.	L	6	54	9.0	26	0
11/13	vs. HOU	L	3	11	3.7	11	0
11/20	at DET	L	1	3	3.0	3	0
11/27	at BUF	L	8	81	10.1	27	0
12/04	vs. DEN	L	2	29	14.5	22	1
12/11	vs. MIN	L	3	13	4.3	6	0
12/18	at HOU	L	2	-5	-2.5	1	1
12/24	vs. TEN	W	3	7	2.3	7	0
01/01	at IND	L	3	21	7.0	16	<u>0</u>
2016 t	otals:	3-13	58	359	6.2	27	3

E	2015 GAME-BY-GAME STATISTICS											
	PASSING											
DATE	OPP	P/S	COMP	ATT	PCT	YDS	AVG	TD	INT	SK	RTG	
09/13	vs. CAR	1/1	22	40	55.0	183	4.6	1	2	5	54.5	
09/20	vs. MIA	1/1	18	33	54.5	273	8.3	2	0	0	102.2	
09/27	at N.E.	1/1	17	33	51.5	242	7.3	2	1	2	83.1	
10/04	at IND	1/1	28	50	56.0	298	6.0	1	0	1	80.2	
10/11	at T.B.	1/1	23	33	69.7	303	9.2	4	1	6	125.4	
10/18	vs. HOU		30	53	56.6	331	6.2	3	3	3	70.6	
10/25	vs. BUF	1/1	13	29	44.8	182	6.3	2	1	2	74.2	
	BYE WE											
11/08	at NYJ	1/1	24	40	60.0	381	9.5	2	2	6	87.6	
11/15	at BAL	1/1	22	45	48.9	188	4.2	2	1	3	65.8	
11/19		1/1	21	30	70.0	242	8.1	1	1	4	91.2	
11/29	vs. S.D.	1/1	30	49	61.2	329	6.7	2	1	2	86.2	
12/06		1/1	24	36	66.7	322	8.9	5*	0	2	134.5	
12/13	vs. IND	1/1	16	30	53.3	250	8.3	3	0	3	114.6	
12/20	vs. ATL	1/1	23	38	60.5	297	7.8	1	1	2	82.9	
12/27	at N.O.	1/1	27	35	77.1	368	10.5	4	2	2	124.5	
01/03	at HOU	1/1	17	32	53.1	239	7.5	0	2	8	51.4	
2015 t	otals:	16/16	355#	606#	58.6	4,428#	7.3	35#	18	51	88.2	

^{*} single-game franchise record # single-season franchise record

					RUSHING	3	
DATE	OPP	W/L	ATT	YDS	AVG	LG	TD
09/13	vs. CAR	Ĺ	4	26	6.5	12	0
09/20	vs. MIA	W	2	27	13.5	28	0
09/27	at N.E.	L	3	7	2.3	3	0
10/04	at IND	L	4	31	7.8	14	0
10/11	at T.B.	L	1	21	21.0	21	0
10/18	vs. HOU	L	4	37	9.3	12	0
10/25	vs. BUF	W	5	-3	-0.6	1	0
	BYE WEE	K					
11/08	at NYJ	L	4	32	8.0	11	0
11/15	at BAL	W	2	25	12.5	14	0
11/19	vs. TEN	W	2	9	4.5	13	0
11/29	vs. S.D.	L	6	33	5.5	10	0
12/06	at TEN	L	2	-1	-0.5	0	0
12/13	vs. IND	W	4	17	4.3	15	1
12/20	vs. ATL	L	6	44	7.3	13	1
12/27	at N.O.	L	3	5	1.7	5	0
01/03	at HOU	L	0	0	0.0	0	<u>0</u>
2015 t	2015 totals:		52	310	6.0	28	2

F	2014 GAME-BY-GAME STATISTICS											
	PASSING											
DATE	OPP	P/S	COMP	ATT	PCT	YDS	AVG	TD	INT	SK	RTG	
09/07	at PHI	0/0				DNP						
09/14	at WAS	0/0				DNP						
09/21	vs. IND	1/0	14	24	58.3	223	9.3	2	2	1	82.5	
09/28	at S.D.	1/1	29	37	78.4	254	6.9	1	2	3	81.8	
10/05	vs. PIT	1/1	22	36	61.1	191	5.3	0	2	1	52.0	
10/12	at TEN	1/1	32	46	69.6	336	7.3	1	1	6	88.6	
10/19	vs. CLE	1/1	17	31	54.8	159	5.1	1	3	2	40.3	
10/26	vs. MIA	1/1	18	34	52.9	221	6.5	1	2	4	58.6	
11/02	at CIN	1/1	22	33	66.8	247	7.5	2	1	1	96.4	
11/09	vs. DAL	1/1	22	37	59.5	290	7.8	0	1	4	73.0	
	BYE WEI	EK										
11/23	at IND	1/1	15	27	55.6	146	5.4	0	1	4	55.5	
11/30	vs. NYG	1/1	21	35	60.0	194	5.5	1	0	7	84.7	
12/07	vs. HOU		20	39	51.3	205	5.3	1	1	4	64.6	
12/14	at BAL	1/1	21	37	56.8	210	5.7	0	1	8	61.8	
12/18	vs. TEN	1/1	13	26	50.0	115	4.4	1	0	4	75.0	
12/28	at HOU	1/1	14	33	42.4	117	3.5	0	0	5	52.2	
2015 t	otals:	14/13	280	475	58.9	2,908	6.1	11	17	55	69.5	

					RUSHINI	G	
DATE	OPP	W/L*	ATT	YDS	AVG		TD
09/07	at PHI	,		DNP			
09/14	at WAS			DNP			
09/21	vs. IND		2	30	15.0	20	0
09/28	at S.D.	L	5	24	4.8	8	0
10/05	vs. PIT	L	4	14	3.5	11	0
10/12	at TEN	L	5	38	7.6	11	0
10/19	vs. CLE	W	5	37	7.4	18	0
10/26	vs. MIA	L	6	48	8.0	32	0
11/02	at CIN	L	4	10	2.5	5	0
11/09	vs. DAL	L	3	3	1.0	1	0
	BYE WEE	EK					
11/23	at IND	L	5	24	4.8	20	0
11/30	vs. NYG	W	5	68	13.6	29	0
12/07	vs. HOU	L	3	10	3.3	7	0
12/14	at BAL	L	1	2	2.0	2	0
12/18	vs. TEN	W	5	50	10.0	19	0
12/28	at HOU	L	3	61	20.3	34	<u>0</u>
2015 t	otals:	3-10*	56	419	7.5	34	0

^{*} games started

A.J. BOUYE

21

A.J. BOUYE

CORNERBACK 6-0 191 LBS. CENTRAL FLORIDA BORN AUGUST 16, 1991 TUCKER, GEORGIA ACQ: UFA (HOUSTON) 2017 **EXP: 5TH YEAR**



Originally signed by Houston as an undrafted free agent on 5/10/13 ... Re-signed by Houston as an restricted free agent on 3/28/16 Signed by Jacksonville as an unrestricted free agent on 3/10/17

PRO (Games played/started - 58/27, 3/2)

• Career totals include 156 tackles (134 solo), 41 passes defensed, eight INTs, 1.0 sack, one forced fumble and one fumble recovery

2017 (w/ JAX - 8/8)

- 9/10 at HOU: Started at RCB and was tied for second on the team with six tackles (five solo) and also recorded one pass defensed
- 9/17 vs. TEN: Started at RCB and was tied for second on the team with six solo tackles and one pass defensed
 • 9/24 vs. BAL: Started at RCB and recorded one INT and one pass defensed
- 10/1 at NYJ: Started at RCB and recorded two solo tackles, one INT and two passes defensed ... Recorded an INT in back-to-back games for the first time in his career
- 10/8 at PIT: Started at RCB and recorded three solo tackles and one pass defensed
- 10/15 vs LAR: Started at RCB and recorded four solo tackles and one pass defensed
- 10/22 at IND: Started at RCB and recorded five solo tackles and two passes defensed
- 11/5 vs. CIN: Started at RCB ... Held CIN QB Andy Dalton to a season-low 163 yards passing

2016 (w/ HOU, 15/11, 2/2)

Led the team and tied for ninth in the NFL with 16 passes defensed ... Set career highs with 11 starts, 62 tackles, 16 passes defensed, two tackles for loss and one QB hit ... Tied with ATL DB Robert Alford for the most passes defensed in the postseason (six)

- 9/11 vs. CHI: Recorded first career sack on CHI QB Jay Cutler, the first sack by a Houston CB since **Demarcus Faggins** vs. Buffalo on 11/19/06
- 9/18 vs. K.C.: Finished with four tackles (three solo) and tied for the team lead with two passes defensed
- 10/2 vs. TEN: Tied a single-game career high with three passes defensed and contributed with two tackles on defense and one on special teams
- 10/24 at DEN: Led the team and set a single-game career high with 11 tackles (nine solo), while adding two passes defensed
- 11/21 at OAK: Recorded his first INT of the season and sixth of his career when he picked off OAK QB Derek Carr on the opening play of the second half
- 11/27 vs. S.D.: Tied for second on the team with seven tackles (five solo), his second-highest single-game total of the year, and added a pass defensed
- 12/24 vs. CIN: Led the team with nine solo tackles and matched a career high with three passes defensed
- ** 1/7 vs. OAK: Set a franchise postseason record with four passes defensed and added his first career playoff INT in AFC wild-card round
- 1/14 at N.E.: Became the first player in Texans history with an INT in back-toback postseason games when he intercepted N.E. QB Tom Brady

- 2015 (w/ HOU 15/2, 1/0)
 10/8 vs. IND: Made his first start of the season and seventh of his career
 - 10/18 at JAX: Finished second on the team with a season-high seven solo tackles, in addition to two passes defensed and one INT
 - 12/20 at IND: Intercepted IND QB Matt Hasselbeck in the fourth guarter to clinch the Houston victory

2014 (w/ HOU - 14/6)

Finished tied for the team lead with three INTs ... Ranked sixth in the NFL with 120 INT return yards

- 9/14 at OAK: Led the team with eight tackles
- 9/21 at NYG: Started his first career game and made three tackles
- 10/9 vs. IND: Made three tackles and two special teams tackles, in addition to two passes defensed
- 11/2 vs. PHI: Returned his first career INT 51 yards for a TD in the fourth quarter ... Finished the game with six tackles, one pass defensed and one special
- 11/16 at CLE: Started and led the team with nine tackles, had a special teams tackle and one pass defensed

- 11/30 vs. TEN: Recorded his second INT of the season at the Houston 3-vard line in the fourth quarter and returned it to the Tennessee 30
- 12/14 at IND: Posted his first career forced fumble and fumble recovery and made three tackles
- 12/21 vs. BAL: Intercepted BAL QB Joe Flacco and added three tackles and a then-career best three passes defensed

2013 (w/ HOU - 6/0)

Played in six games and recorded two special teams tackles before being placed on the Reserve/Injured List with a hamstring injury on Oct. 16

COLLEGE (at Central Florida, 2009-12)

- Started 21 of 43 career games at CB, compiling 110 tackles (78 solo), six INTs, 1.0 sack, two fumble recoveries and one forced fumble
- Returned from injury to start all 14 games as a senior, finishing with 53 tackles, three INTs, two fumble recoveries and one forced fumble en route to All-Conference USA second team honors
- Started seven games as a junior, recording 21 tackles (19 solo) and two INTs before missing the final five games of the season due to injury

- Helped lead Tucker (Georgia) High School to a 14-1 record and a state championship during his senior season
- Named first-team all-county after recording 35 tackles as a senior with six INTs while also scoring three TDs on offense and twice on returns
- Recorded 40 tackles and one INT as a junior

17.4										
	127	MEG	JEHIN C	Helejk	CAMER	STATIST	100			
YEAR	TEAM	GP/GS	TKL	S0L0	ASST	SACKS	FF	FR	PD	INT
2013	HOU	6/0	0	0	0	0.0	0	0	0	0
2014	HOU	14/6	54	47	7	0.0	1	1	10	3
2015	HOU	15/2	14	14	0	0.0	0	0	6	2
2016	HOU	15/11	62	48	14	1.0	0	0	16	1
2017	JAX	8/8	26	25	1	0.0	0	0	9	2
NFL to	tals: 4 yrs	. 58/27	156	134	22	1.0	1	1	41	8

Additional statistics: special teams tackles (9); 2013 - 2, 2014 - 5, 2015 - 2

E		PO	STSE							
YEAR	TEAM	GP/GS	TKL	SOLO	ASST	SACKS	FF	FR	PD	INT
2015	HOU	1/0	1	1	0	0.0	0	0	0	0
2016	HOU	2/2	7	5	2	0.0	1	0	6	2
NEL totals: / vrs		3/2	2	6	2	0.0	1	Λ	6	2

	CAREER HIGHS	
	GAME	SEASON
Tackles:	11 (10/24/16 at DEN)	62 (2016)
Interceptions:	1 (eight times, last: 10/1/17 at NYJ)	3 (2014)
Forced fumbles:	1 (12/14/14 at IND)	1 (2014)
Fumble recoveries:	1 (12/14/14 at IND)	1 (2014)
Passes defensed:	3 (three times, last: 12/24/16 at CIN)	16 (2016)

2017 GAME-BY-GAME STATISTICS										
DATE	OPP	TKL	S0L0	ASST	ST	SACKS	FF	FR	PD	INT
09/10	at Houston	6	5	1	0	0.0	0	0	2	0
09/17	vs. Tennessee	6	6	0	0	0.0	0	0	1	0
09/24		0	0	0	0	0.0	0	0	1	1
10/01	at New York Jets	2	2	0	0	0.0	0	0	2	1
10/08	at Pittsburgh	3	3	0	0	0.0	0	0	1	0
10/15		4	4	0	0	0.0	0	0	1	0
10/22	at Indianapolis BYE WEEK	5	5	0	0	0.0	0	0	2	0
11/19	vs. Cincinnati vs. LA Chargers at Cleveland	0	0	0	0	0.0	0	0	0	0
11/26	at Arizona									
	vs. Indianapolis									
12/10	vs. Seattle									
12/17										
12/24	at San Francisco									
12/31	at Tennessee									
2017 totals:		26	25	1	0	0.0	0	0	10	2

A.J. BOUYE

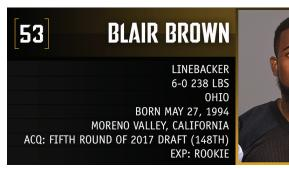
	- V									
4		2016 G	AME-BY	-GAME	STAT	STICS				
DATE	OPP	TKL	SOLO	ASST	ST	SACKS	FF	FR	PD	INT
09/11	vs. Chicago	3	3	0	0	1.0	0	0	1	0
09/18	vs. Kansas City	4	3	1	0	0.0	0	0	2	0
09/22	at New England	1	1	0	0	0.0	0	0	0	0
10/02		2	1	1	0	0.0	0	0	3	0
	at Minnesota	2	2	0	0	0.0	0	0	0	0
	vs. Indianapolis	4	3	1	0	0.0	0	0	0	0
	at Denver	11	9	2	0	0.0	0	0	2	0
10/30	vs. Detroit	5	5	0	0	0.0	0	0	1	0
	BYE WEEK									
11/13	at Jacksonville					ina				
11/21		2	1	1	0	0.0	0	0	1	1
11/27		7	5	2	0	0.0	0	0	1	0
12/04	at Green Bay	4	3	1	0	0.0	0	0	0	0
12/11	at Indianapolis	3	1	2	0	0.0	0	0	1	0
	vs. Jacksonville	2	1	1	0	0.0	0	0	0	0
12/24	vs. Cincinnati	9	9	0	0	0.0	0	0	3	0
	at Tennessee	3	2	1	0	0.0	0	0	1	0 1
2016 1	totals:	62	48	14	0	1.0	0	0	16	1
	vs. Oakland	2	0	2	0	0.0	0	0	4	1
	at New England	5	5	0	0	0.0	1	0	2	<u>1</u>
Postse	ason totals:	7	5	2	0	0.0	1	0	6	2

C	2	015 G	AME-BY	-GAME	STAT	STICS				
DATE	OPP	TKL	SOLO	ASST	ST	SACKS	FF	FR	PD	INT
09/13	vs. Kansas City	1	1	0	0	0.0	0	0	0	0
09/20		0	0	0	0	0.0	0	0	0	0
09/27	vs. Tampa Bay	0	0	0	0	0.0	0	0	0	0
10/04	at Atlanta	1	1	0	0	0.0	0	0	0	0
10/08	vs. Indianapolis	1	1	0	0	0.0	0	0	0	0
	at Jacksonville	7	7	0	0	0.0	0	0	2	1
10/25		1	1	0	0	0.0	0	0	0	0
11/01		0	0	0	0	0.0	0	0	0	0
	BYE WEEK									
11/16		0	0	0	0	0.0	0	0	0	0
11/22		0	0	0	0	0.0	0	0	1	0
11/29						ina				
	at Buffalo	0	0	0	0	0.0	0	0	1	0
	vs. New England	0	0	0	0	0.0	0	0	0	0
	at Indianapolis	0	0	0	0	0.0	0	0	2	1
12/27		2	2	0	0	0.0	0	0	0	0
	vs. Jacksonville	1	11	0	0	0.0	0	0	1	0 2
2015 totals:		14	14	0	0	0.0	0	0	6	2
	vs. Kansas City	1	1	0	0	0.0	0_	0	0_	0
Postseason totals:		1	1	0	0	0.0	0	0	0	0

2014 GAME-BY-GAME STATISTICS										
DATE	OPP	TKL	S0L0	ASST	ST	SACKS	FF	FR	PD	INT
09/07	vs. Washington	3	3	0	0	0.0	0	0	1	0
09/14	at Oakland	8	7	1	0	0.0	0	0	0	0
09/21	at N.Y. Giants	3	1	2	0	0.0	0	0	0	0
09/28	vs. Buffalo					ina				
10/05	at Dallas					ina				
10/09	vs. Indianapolis	3	2	1	0	0.0	0	0	2	0
	at Pittsburgh	1	0	0	0	0.0	0	0	0	0
10/26	at Tennessee	2	1	1	0	0.0	0	0	0	0
11/02	vs. Philadelphia	6	5	1	0	0.0	0	0	1	1
,	BYE WEEK .									
11/16	at Cleveland	9	8	1	0	0.0	0	0	1	0
11/23	vs. Cincinnati	4	4	0	0	0.0	0	0	0	0
11/30	vs. Tennessee	3	3	0	0	0.0	0	0	1	1
12/07	at Jacksonville	3	3	0	0	0.0	0	0	0	0
12/14	at Indianapolis	3	3	0	0	0.0	1	1	0	0
	vs. Baltimore	3	3	0	0	0.0	0	0	3	1
	vs. Jacksonville	3	3	0	0	0.0	0	0	1	0
2014 totals:		54	47	7	0	0.0	1	1	10	3

2013 GAME-BY-GAME STATISTICS										
DATE	OPP	TKL	S0L0	ASST	ST	SACKS	FF	FR	PD	INT
09/09	at San Diego	0	0	0	0	0.0	0	0	0	0
	vs. Tennessee	0	0	0	0	0.0	0	0	0	0
09/22	at Baltimore	0	0	0	0	0.0	0	0	0	0
	vs. Seattle	0	0	0	0	0.0	0	0	0	0
	at San Francisco	0	0	0	0	0.0	0	0	0	0
	vs. St. Louis	0	0	0	0	0.0	0	0	0	0
10/20	at K.C.					IR				
10/27										
	vs. Indianapolis					IR				
	at Arizona					IR				
	vs. Oakland					IR				
	vs. Jacksonville					IR				
	vs. New England					IR				
	at Jacksonville					IR				
	at Indianapolis					IR				
	vs. Denver					IR				
	at Tennessee					IR				
2013 totals:		0	0	0	0	0.0	0	0	0	0

BLAIR BROWN



TRANSACTIONS

Drafted by Jacksonville in the fifth round (148th overall) in the 2017 draft

PRO (Games played/started - 6/0)

- 2017 (w/ JAX 6/0)
 9/10 at HOU: Inactive
 9/17 vs. TEN: Inactive
- 9/24 vs. BAL: Made his NFL debut and recorded one solo tackle
- 10/1 at NYJ: Saw action on special teams
- 10/8 at PIT: Saw action on special teams
- 10/15 vs LAR: Recorded one solo special teams tackle
- 10/22 at IND: Saw action on special teams
- 11/5 vs. CIN: Saw action on special teams and recorded one solo special teams

COLLEGE (at Ohio, 2012-16)

Finished his career with 265 tackles (146 solo), 24.5 tackles for a loss and 5.5 sacks

2016 (Senior)

Brown was named first-team All-Mid-American Conference after leading the team with 128 tackles ... Recorded 59 solo tackles, 15 tackles for a loss, 4.5 sacks and one forced fumble

2015 (Junior)Started in all 11 games, finishing third on the team with 65 tackles (37 solo), 4.5 tackles for a loss

- 9/19 vs. Southeastern Louisiana: Recorded 11 tackles
- 10/17 vs. Western Michigan: Totaled 11 tackles and one quarterback hurry

2014 (Sophomore)

Appeared in 11 games, starting eight games and finished third on the team in tackles with 55 (30 solo)

• 9/6 vs. Kentucky: Recorded 1.0 sack

2013 (Freshman)

Appeared in seven games totaling 17 tackles (nine solo)
 9/21 vs. Austin Peay: Registered eight tackles

- Attended Rancho Verde High School (Moreno Valley, Calif.)
- Received All-League honors
- Helped guide team to a perfect 14-0 record during his senior year

• Son of Valencia and Edward Brown

	REGULA	R SEAS	ON CAR	EER ST	ATISTIC	S			
YEAR TEAM GP/					CKS F			PD	INT
2017 JAX 6/ NFL totals: 1 yr. 6/					0.0 C			0 0	<u>0</u>
	2017	GAME-	BY-GAN	IE STAT	ISTICS				
DATE OPP	TKL	SOLO	ASST	ST	SACKS	FF	FR	PD	TFL
09/10 at Houston 09/17 vs. Tennessee				Inactiv Inactiv					
09/24 vs. Baltimore	1	1	0	0	0.0	0	0	0	0
10/01 at New York Jet		0	0	0	0.0	0	0	0	0
10/08 at Pittsburgh	0	0	0	0	0.0	0	0	0	0
10/15 vs. LA Rams	0	0	0	1 0	0.0	0	0	0	0
10/22 at Indianapolis BYE WEEK	0	U	U	U	0.0	U	U	U	U
11/05 vs. Cincinnati	0	0	0	1	0.0	0	0	0	0
11/12 vs. LA Chargers									
11/19 at Cleveland									
11/26 at Arizona									
12/03 vs. Indianapolis 12/10 vs. Seattle	5								
12/10 vs. Seattle 12/17 vs. Houston									
12/24 at San Francisc	0								
12/31 at Tennessee	•								
2017 totals:	1	1	0	2	0.0	0	0	0	0

CALAIS CAMPBELL

93 CALAIS CAMPBELL **DEFENSIVE LINEMAN** 6-8 300 LBS MIAMI (FLA.) BORN SEPTEMBER 1, 1986 AURORA, COLORADO ACQ: UFA (ARIZONA) 2017 EXP: 10TH YEAR



Originally drafted by Arizona in the second round (50th overall) in the 2008 NFL Draft ... Signed by Jacksonville as an unrestricted free agent on 3/10/17

PRO (Games played/started - 146/128, 9/4)

Two-time Pro Bowl selection (2014, 2015)

- Has registered nine consecutive seasons with at least 5.0 sacks, tied for the longest streak in the NFL among defensive linemen with SEA's Cliff Avril and CAR's Julius **Peppers**
- Recorded at least 6.0 sacks in seven of the last eight seasons (2009-2017)
- One of four defensive lineman to register at least 30 passes defensed since 2011 • His 128 career starts are second-most among all active defensive linemen, trailing
- only CIN's **Domata Peko** (138)
- Since he was drafted in 2008, his 115 tackles for loss are tied for the most in the NFL among active players with BAL's **Terrell Suggs** (115)
- Campbell's 11.0 sacks are currently the most in the NFL this season and just 1.0 shy
- of Tony Brackens' team record of 12.0 sacks in 1999.
 Campbell has now registered 5.0 sacks in his last three games and has registered at least 1.0 sack in three consecutive games.

2017 (w/ JAX - 8/8)

• 9/10 at HOU: Started at DE and was tied for second on the team with six tackles (four solo), two tackles for a loss and set a Jaguars franchise record for most sacks in a single game with four, which also was a career-high ... Campbell's 3.5 sacks in the first half were the most sacks by a single player in a half since 2015 (Khalil Mack, Week 14, 2015, 5.0; Cameron Wake, Week 6, 2015, 4.0)

• 9/17 vs. TEN: Started at DE and recorded four solo tackles

- 9/24 vs. BAL: Started at DE and totaled three tackles (two solo), one forced fumble and a half of a sack
- 10/1 at NYJ: Started at DE and recorded six tackles (three solo), one tackle for a loss and one sack
- 10/8 at PIT: Started at DE and recorded four tackles (one solo) and half of a sack • 10/15 vs LAR: Started at DE and recorded five tackles (four solo), two sacks,
- two tackles for a loss and one pass defensed • 10/22 at IND: Started at DE and recorded four tackles (two solo), two sacks, one tackle for a loss and one forced fumble ... Fourth consecutive game recording at least one sack ... Set a career high with his 10th sack on the season
- 11/5 vs. CIN: Started at DE and recorded two solo tackles, one sack and two tackles for a loss

2016 (w/ ARI, 16/16)
Started 16 games for the second consecutive season and fourth time in his career ... Recorded 53 tackles (34 solo), 8.0 sacks, one INT, two forced fumbles and 12 tackles for a loss ... His 8.0 sacks tied for the second-highest total in his career and his highest total since 2013 (9.0)

- 10/06 at SF: Recorded four tackles (three solo), 2.0 sacks, one INT and two tackles for a loss
 - 10/30 at CAR: Totaled a season-high nine tackles and two QB hits
 - 1/1 at L.A.: Registered three tackles, 1.5 sacks and a tackle for a loss

2015 (w/ ARI, 16/16, 2/2)

Started 16 games for the third time in his career and led the defensive line with 61 tackles ... Tied for the team lead with 16 tackles for loss ... Chosen as a defensive captain for the second consecutive season ... Named to his second consecutive Pro Bowl

• 10/4 vs STL: Tied his career high with a team-leading 11 tackles (10 solo) • 12/27 vs. GB: Recorded six tackles (five solo), a season high 2.5 sacks and three tackles for a loss

2014 (w/ ARI, 14/14, 1/1)

Chosen as a defensive captain for the first time in his career ... Led the defensive line with 58 tackles, was second on the team with 7.0 sacks and led the team with 16 tackles for a loss ... Earned his first Pro Bowl selection

- 9/14 at NYG: Set season high with 10 solo tackles and recorded 1.0 sack and three tackles for a loss
- 10/5 at DEN: Registered two solo tackles, one INT and one tackle for a
- 11/23 at SEA: Set a career high registering 3.0 sacks

2013 (w/ ARI, 16/16)

Started all 16 games and led the defensive line with 58 tackles ... Set a career high with 9.0 sacks, which was second highest on the team ... Tied for the team lead with 14 tackles for a loss ... Named a Pro Bowl alternate

• 10/6 vs. CAR: Recorded four solo tackles, a forced fumble and 2.0 sacks

- 10/17 vs. SEA: Totaled a season-high eight tackles (seven solo), a fumble recovery and one tackle for a loss
- 12/22 at SEA: Registered four tackles (three solo), 2.0 sacks and two tackles for a loss

2012 (w/ ARI, 13/12)

Played in 13 with 12 starts ... Led the defensive line with 63 tackles and finished second on the team with 6.5 sacks

- 9/16 at NE: Recorded a season-high 10 tackles, 2.0 sacks and two tackles for a
- 10/29 vs. SF: Finished with six solo tackles, 1.0 sack and two tackles for a loss

2011 (w/ ARI, 16/16)

Started all 16 games for the first time and posted a career high 72 tackles and team leading 8.0 sacks

- 9/25 at SEA: Recorded 10 tackles (five solo), 2.5 sacks and two tackles for a loss
- 11/6 vs. STL: Registered six solo tackles, 2.0 sacks and three tackles for a loss
- 11/13 at PHI: Recorded his first career interception, picking off a QB Michael Vick pass

2010 (w/ ARI, 15/15)
Totaled 60 tackles and led the team with 6.0 sacks

• 12/19 at CAR: Recorded a season-high 11 tackles (nine solo), 1.0 sack and four tackles for a loss

2009 (w/ ARI, 16/15, 2/1)

Saw action in all 16 games and started 15 ... Recorded 48 tackles, 7.0 sacks and also blocked two field goals

- 9/20 at JAX: Credited with his first career sack with 0.5 sack of QB David Garrard
- 10/18 at SEA: Registered three tackles, 1.5 sacks and had two tackles for a loss
- 11/22 at STL: Recorded two solo tackles and a forced fumble

<u>2008 (w/ ARI, 16/0, 4/0)</u>

Played in all 16 games and all four postseason games, including Super Bowl XLIII, in his rookie season and was a key contributor on special teams, totaling seven special teams tackles

• 9/7 at SF: Recorded first career tackle

COLLEGE (at Miami (Fla.), 2009-12)

- Played in 36 career games, starting 25
- Career totals include 158 tackles, 19.5 sacks and 39 tackles for a loss
- Two-time All-ACC selection

- Attended South (Aurora, Colo.) High School and was a two-time All-State selection
- As a senior, recorded 19.0 sacks, 188 tackles and two interceptions
- Garnered All-State accolades in basketball in his junior year
- Recipient of the 2015 Pop Warner Humanitarian Award, given to an individual who portrays both outstanding athletic achievement and high humanitarian principles while serving as an inspiration to the youth of today
- Twitter handle is @Campbell93

CALAIS CAMPBELL

THE STATE OF THE S		REGU	LAR S	EASON	CARE	ER STATI	STIC	S			
YEAR	TEAM	GP/GS	TKL	SOLO	ASST	SACKS	FF	FR	PD	TFL	INT
2008	ARI	16/0	21	17	4	0.0	1	0	1	2	0
2009	ARI	16/15	46	35	11	7.0	1	0	5	8	0
2010	ARI	15/15	60	46	14	6.0	0	1	2	13	0
2011	ARI	16/16	72	53	19	8.0	2	1	10	13	1
2012	ARI	13/12	63	50	13	6.5	0	0	6	13	0
2013	ARI	16/16	58	45	13	9.0	1	2	6	14	0
2014	ARI	14/14	58	48	10	7.0	1	0	3	16	1
2015	ARI	16/16	61	46	15	5.0	0	1	3	16	0
2016	ARI	16/16	53	34	19	8.0	2	3	6	12	1
2017	JAX	8/8	34	22	12	11.0	2	0	1	8	0
	tals: 10 y	rs. 146/128	526	396	130	67.5	10	8	43	115	3

E		PO	STSEA	SON C	AREER	STATIST	ICS				
YEAR	TEAM	GP/GS	TKL	S0L0	ASST	SACKS	FF	FR	PD	TFL	INT
2008	ARI	4/0	4	3	1	0.0	0	0	1	0	0
2009	ARI	2/1	5	5	0	0.0	0	0	0	0	0
2014	ARI	1/1	4	0	4	0.0	0	0	0	0	0
2015	ARI	2/2	5	1	4	0.0	0	0	1	0	0
NFL to	tals: 4 yrs.	9/4	18	9	9	0.0	0	0	2	0	0

G.	CAREER HIGHS	
	GAME	SEASON
Tackles:	11 (two times; last 10/4/15 vs. STL)	72 (2011)
Sacks:	4.0 (9/10/17 at HOU)	9.0 (2013)
Forced fumbles:	1 (seven times; last: 12/11/16 at MIA)	2 (2011, '16)
Fumble recoveries:	1 (eight times; last: 12/24/16 at L.A.)	3 (2016)
Interceptions:	1 (three times; last: 10/6/16 at S.F.)	1 (2011, '14, '16)

2017 GAME-BY-GAME STATISTICS										
DATE	OPP	TKL	SOLO	ASST	SACKS	FF	FR	PD	TFL	INT
09/10		6	4	2	4.0	0	0	0	2	0
09/17		4	4	0	0.0	0	0	0	0	0
09/24	vs. Baltimore	3	2	1	0.5	1	0	0	0	0
10/01	at New York Jets	6	3	3	1.0	0	0	0	1	0
	at Pittsburgh	4	1	3	0.5	0	0	0	0	0
	vs. LA Rams	5	4	1	2.0	0	0	1	2	0
10/22	at Indianapolis BYE WEEK	4	2	2	2.0	1	0	0	1	0
11/12 11/19 11/26 12/03 12/10 12/17 12/24	vs. Cincinnati vs. LA Chargers at Cleveland at Arizona vs. Indianapolis vs. Seattle vs. Houston at San Francisco at Tennessee	2	2	0	1.0	0	0	0	2	0
2017		34	22	12	11.0	2	0	1	8	0

E	2	2016 E	AME-B	Y-GAMI	STATIST	ICS				
DATE	OPP	TKL	S0L0	ASST	SACKS	FF	FR	PD	TFL	INT
09/11	vs. New England	3	2	1	0.0	0	1	0	0	0
09/18	vs. Tampa Bay	3	2	1	0.0	0	0	1	0	0
09/25	at Buffalo	4	4	0	0.0	0	0	1	1	0
10/02	vs. Los Angeles	1	1	0	0.0	0	0	0	1	0
10/06	at San Francisco	4	3	1	2.0	0	0	1	2	1
10/17	vs. NYJ	1	1	0	0.0	0	0	0	1	0
10/23	vs. Seattle	2	2	0	0.0	0	0	0	1	0
10/30	at Carolina BYE WEEK	9	1	8	0.0	0	0	0	0	0
11/13	vs. San Francisco	3	2	1	1.0	0	0	0	1	0
11/20	at Minnesota	3	1	2	0.0	0	0	2	0	0
11/27	at Atlanta	3	3	0	0.0	0	0	0	1	0
12/04	vs. Washington	3	3	0	1.0	1	0	1	0	0
12/11	at Miami	3	3	0	0.0	1	0	0	0	0
12/18	vs. New Orleans	4	4	0	2.0	0	1	0	2	0
12/24	at Seattle	4	1	3	0.5	0	1	0	1	0
01/01	at Los Angeles	3	1	2	1.5	0	0	0	11	0_
2016	totals:	53	34	19	8.0	2	3	6	12	1

Q 4	2015 GAME-BY-GAME STATISTICS										
DATE	OPP	TKL	S0L0	ASST	SACKS	FF	FR	PD	TFL	INT	
09/13	vs. New Orleans	6	5	1	0.0	0	0	0	1	0	
09/20		6	4	2	0.0	0	0	1	0	0	
09/27		2	1	1	0.0	0	0	0	0	0	
10/04		11	10	1	0.5	0	0	0	3	0	
10/11		2	2	0	0.0	0	0	0	1	0	
10/18		5	3	2	1.0	0	0	0	1	0	
	vs. Baltimore	5	5 2	0	0.0	0	0	0	3	0	
11/01	at Cleveland	3	2	1	0.0	0	0	0	0	0	
	BYE WEEK										
11/15		3	0	3	0.0	0	0	0	0	0	
	vs. Cincinnati	3	1	2	0.0	0	0	0	0	0	
	at San Francisco	3	2	1	0.0	0	0	0	1	0	
	at St. Louis	0	0	0	0.0	0	0	0	0	0	
	vs. Minnesota	4	4	0	1.0	0	1	0	3	0	
	vs. Green Bay	6	5	1	2.5	0	0	0	3	0	
01/03	vs. Seattle	2	2	0	0.0	0	0	0	0	0	
2015	totals:	61	46	15	5.0	0	1	3	16	0	
	vs. Green Bay	2	0	2	0.0	0	0	1	0	0	
	at Carolina	3	1	2	0.0	0	0	0	0	0_	
Postse	ason totals:	5	1	4	0.0	0	0	1	0	0	

2014 GAME-BY-GAME STATISTICS											
DATE	OPP	TKL	S0L0	ASST	SACKS	FF	FR	PD	TFL	INT	
09/08	vs. San Diego	0	0	0	0.0	0	0	0	0	0	
09/14	at N.Y. Giants	10	10	0	1.0	0	0	0	3	0	
09/21	vs. San Francisco BYE WEEK	4	4	0	0.0	0	0	0	1	0	
10/05	at Denver	2	2	0	0.0	0	0	1	1	1	
10/12					ina						
10/19					ina						
10/26		2	1	1	0.0	0	0	0	0	0	
11/02		4	2	2	0.0	0	0	0	1	0	
11/09		6	5	1	2.0	0	0	0	4	0	
11/16	vs. Detroit	4	3	1	0.0	1	0	0	0	0	
11/23		6	4	2	3.0	0	0	0	3	0	
11/30		4	4 3 5	1	0.0	0	0	0	0	0	
12/07	vs. Kansas City	6	5	1	1.0	0	0	1	1	0	
12/11		5	4	1	0.0	0	0	0	0	0	
12/21		0	0	0	0.0	0	0	0	0	0	
12/28	at SanFrancisco	5	5	0	0.0	0	0	1	2	0 1	
2014	totals:	58	48	10	7.0	1	0	3	16	1	
01/03	at Carolina	4	0	4	0.0	0	0	0	0	0	
Postse	ason totals:	4	0	4	0.0	0	0	0	0	0	

	2013 E	BAME-B	Y-GAM	E STATIST	CS				
DATE OPP	TKL	SOLO	ASST	SACKS	FF	FR	PD	TFL	INT
09/08 at St. Louis	3	3	0	0.0	0	0	0	1	0
09/15 vs. Detroit	2	2	0	1.0	0	1	0	1	0
09/22 at New Orleans	3	2	1	0.0	0	0	0	0	0
09/29 at Tampa Bay	2	2	0	0.0	0	0	0	1	0
10/06 vs. Carolina	4	4	0	2.0	1	0	0	2	0
10/13 at San Francisco	3	3	0	0.0	1	0	0	2	0
10/17 vs. Seattle	8	7	1	0.0	0	1	0	1	0
10/27 vs. Atlanta	5	5	0	1.0	0	1	0	1	0
BYE WEEK									
11/10 vs. Houston	4	0	4	0.0	0	0	1	0	0
11/17 at Jacksonville	2	2	0	1.0	0	0	1	1	0
11/24 vs. Indianapolis	4	2	2	0.5	0	0	0	0	0
12/01 at Philadelphia	3	2	1	0.5	0	0	1	0	0
12/08 vs. St. Louis	3	2	1	0.0	0	0	1	0	0
12/15 at Tennessee	3	2	1	0.0	0	0	0	1	0
12/22 at Seattle	4	3	1	2.0	0	0	0	2	0
12/29 vs. San Francisco		4	11	1.0	0	0	0	11	0
2013 totals:	58	45	13	9.0	1	2	6	14	0

CALAIS CAMPBELL

æ	2	012 E	AME-B	Y-GAMI	STATIST	ics				
DATE	OPP	TKL	S0L0	ASST	SACKS	FF	FR	PD	TFL	INT
09/09	vs. Seattle	1	1	0	0.0	0	0	1	0	0
	at New England	10	7	3	2.0	0	0	0	2	0
09/23	at Philadelphia	0	0	0	0.0	0	0	1	0	0
09/30	vs. Miami	5	4	1	0.0	0	0	1	1	0
10/04	at St. Louis	0	0	0	0.0	0	0	1	0	0
10/14	vs. Buffalo	5	5	0	0.0	0	0	0	2	0
10/21	at Minnesota	2	1	1	0.0	0	0	0	0	0
	vs. San Francisco	6	6	0	1.0	0	0	0	2	0
11/04	at Green Bay	8	5	3	0.5	0	0	0	0	0
	BYE WEEK									
11/18	at Atlanta				ina					
11/25	vs. St. Louis				ina					
	at New York Jets				ina					
12/09	at Seattle	8	5	3	0.0	0	0	0	0	0
12/16	vs. Detroit	8	7	1	1.0	0	0	1	4	0
12.23	vs. Chicago	8	7	1	1.0	0	0	1	1	0
	at San Francisco	2	2	0	1.0	0	0	0	1	0_
2012 1	totals:	63	50	13	6.5	0	0	6	13	0

2011 GAME-BY-GAME STATISTICS											
DATE	OPP	TKL	S0L0	ASST	SACKS	FF	FR	PD	TFL	INT	
09/11	vs. Carolina	4	3	1	0.0	0	0	1	1	0	
09/18	at Washington	4	1	3	0.0	0	0	1	0	0	
09/25	at Seattle	10	5	5	2.5	0	0	0	2	0	
	vs. New York Giants	6	6	0	0.0	1	0	0	1	0	
10/09	at Minnesota	5	4	1	0.0	0	0	0	1	0	
	BYE WEEK										
	vs. Pittsburgh	2	2	0	0.0	0	0	0	1	0	
	at Baltimore	7	5	2	0.5	0	0	0	0	0	
	vs. St. Louis	6	6	0	2.0	0	0	0	3	0	
	at Philadelphia	2	2	0	0.0	0	0	2	0	1	
11/20	at San Francisco	4	4	0	0.0	0	0	1	0	0	
	at St. Louis	5	5	0	0.0	0	0	0	1	0	
	vs. Dallas	3	2	1	1.0	0	0	1	1	0	
	vs. San Francisco	2	2	0	1.0	0	0	2	1	0	
12/18	vs. Cleveland	4	1	3	0.0	0	1	0	0	0	
	at Cincinnati	7	4	3	1.0	1	0	2	1	0	
01/01	vs. Seattle	1	1	0	0.0	0	0	0	0	0	
2011 totals 72 53 19 8.0 2 1 10 13 1											

Œ.	2	010 8	AME-B	Y-GAMI	STATIST	ics				
DATE	OPP	TKL	SOLO	ASST	SACKS	FF	FR	PD	TFL	INT
09/12	at St. Louis	2	2	0	1.0	0	0	1	1	0
09/19	at Atlanta	5	5	0	0.0	0	0	0	0	0
09/26	vs. Oakland	5	4	1	0.0	0	0	0	0	0
	at San Diego	4	3	1	0.0	0	0	0	1	0
10/10	vs. New Orleans BYE WEEK	3	3	0	0.0	0	0	0	0	0
10/24	at Seattle	4	4	0	1.0	0	0	0	1	0
10/31		6	3	3	0.0	0	0	0	0	0
11/07	at Minnesota	2	0	2	0.0	0	0	0	0	0
11/14	vs. Seattle	6	3	3	1.0	0	0	0	2	0
11/21		2	2	0	0.0	0	0	0	0	0
	vs. San Francisco				ina					
	vs. St. Louis	2	1	1	1.0	0	0	1	1	0
12/12	vs. Denver	2	2	0	0.0	0	1	0	1	0
12/19		11	9	2	1.0	0	0	0	4	0
12/25	vs. Dallas	2	2	0	1.0	0	0	0	1	0
01/02	at San Francisco	4	3	1	0.0	0	0	0	0	0
2010	totals:	60	46	14	6.0	0	1	2	13	0

2009 GAME-BY-GAME STATISTICS											
DATE	OPP	TKL	S0L0	ASST	SACKS	FF	FR	PD	TFL	INT	
09/13	vs. San Francisco	5	5	0	0.0	0	0	1		1	
09/20	at Jacksonville	1	0	1	0.5	0	0	1	0	0	
	vs. Indianapolis	4	3	1	0.0	0	0	0	0	0	
10/04	BYE WEEK										
10/11	vs. Houston	1	1	0	0.0	0	0	0	0	0	
10/18	at Seattle	3	2	1	1.5	0	0	0	2	0	
	at New York Giants	2	1	1	1.0	0	0	2	1	0	
11/01	vs. Carolina	7	6	1	0.0	0	0	0	0	0	
11/08	at Chicago	3	2	1	0.5	0	0	0	0	0	
	vs. Seattle	1	0	1	0.0	0	0	0	0	0	
	at St. Louis	2	2	0	0.0	1	0	0	0	0	
11/29	at Tennessee	4	2	2	0.5	0	0	1	1	0	
12/06	vs. Minnesota	4		1	1.0	0	0	0	1	0	
12/14	at San Francisco	5	4	1	1.0	0	0	0	1	0	
12/20	at Detroit	1	1	0	0.0	0	0	0	0	0	
12/27	vs. St. Louis	1	1	0	1.0	0	0	0	1	0	
01/03	vs. Green Bay	2	2	0	0.0	0	0	0	0	0_	
2009 1	totals:	48	37	11	7.0	1	0	5	8	0	
01/10	vs. Green Bay	2	2	0	0.0	0	0	0	0	0	
		3	3	0		0	0	0	0	n	
	01/16 at New Orleans 3 3 0 0.0 0 0 0 0 0 Postseason totals: 5 5 0 0.0 0 0 0 0 0										

6 4	2008 GAME-BY-GAME STATISTICS											
DATE	OPP	TKL	SOLO	ASST	SACKS	FF	FR	PD	TFL	INT		
09/07	at San Francisco	1	0	1	0.0	0	0	0	0	0		
09/14	vs. Miami	3	3	0	0.0	0	0	0	0	0		
09/21	at Washington	2	1	1	0.0	0	0	0	0	0		
09/28		0	0	0	0.0	0	0	0	0	0		
10/05		1	1	0	0.0	0	0	0	0	0		
10/12		2	2	0	0.0	1	0	0	0	0		
10/19	BYE WEEK											
10/26	at Carolina	2	1	1	0.0	0	0	0	0	0		
11/02		1	1	0	0.0	0	0	0	0	0		
11/10		0	0	0	0.0	0	0	0	0	0		
11/16	at Seattle	0	0	0	0.0	0	0	0	0	0		
11/23		0	0	0	0.0	0	0	0	0	0		
11/27		1	0	1	0.0	0	0	0	0	0		
12/07	vs. St. Louis	1	1	0	0.0	0	0	0	0	0		
12/14	vs. Minnesota	3	3 3	0	0.0	0	0	0	0	0		
12/21		3		0	0.0	0	0	0	1	0		
	vs. Seattle	1	1	0	0.0	0	0	1	1	<u>0</u>		
2008 1	totals:	28	23	5	0.0	1	0	1	2	0		
01/03	vs. Atlanta	1	0	1	0.0	0	0	0	0	0		
	at Carolina	1	1	0	0.0	0	0	1	0	0		
	vs. Philadelphia	1	1	0	0.0	0	0	0	0	0		
02/01	vs. Pittsburgh	1	1	0	0.0	0	0	0	0	0_		
Postse	ason totals:	4	3	1	0.0	0	0	1	0	0		

60

A.J. CANN

OFFENSIVE LINEMAN 6-3 315 LBS. SOUTH CAROLINA BORN OCTOBER 3, 1991 BAMBERG, SOUTH CAROLINA ACQ: 3RD ROUND OF 2015 DRAFT (67TH) EXP: 3RD YEAR



TRANSACTIONS

Originally drafted by Jacksonville in third round (67th overall) in 2015 draft

PRO (Games played/started - 38/36)

Third-year G emerged as a starter in Week 4 of the 2015 season

• Highest drafted player by the Jaguars from the University of South Carolina

• 9/10 at HOU: Started at RG and helped pave the way for the team to rush for 155 yards ... Did not allow a sack

• 9/17 vs. TEN: Started at RG

- 9/24 vs. BAL: Started at RG and helped the team rush for 166 yards and did not allow a sack
- 10/1 at NYJ: Started at RG ... Briefly left the game with a finger injury, but returned to help the team rush for 175 yards
 • 10/8 at PIT: Started at RG and helped the team rush for 231 yards
- 10/15 vs LAR: Started at RG and helped the team rush for 169 yards
- 10/22 at IND: Started at RG and helped the team rush for 188 yards

• 11/5 vs. CIN: Inactive (triceps)

2016 (w/ JAX - 16/16)
Part of a unit that surrendered 34 sacks, its least amount since 2007

- 9/11 at G.B.: Started the team's season opener at RG
- 9/18 at S.D.: Started at RG
- 9/25 vs. BAL: Started at RG
 10/2 vs. IND: Started at RG and helped the team rush for 136 yards
- 10/16 at CHI: Started at RG 10/23 vs. OAK: Started at RG 10/27 at TEN: Started at RG

- 11/6 at K.C.: Started at RG, helping the team rush for a season-high 205 yards
- 11/13 vs. HOU: Started at RG
- 11/20 at DET: Started at RG in his 25th career game
- 11/27 at BUF: Started at RG
- 12/4 vs. DEN: Started at RG and helped the team rush for 154 yards
- 12/11 vs. MIN: Started at RG
- 12/18 at HOU: Started at RG
- 12/24 vs. TEN: Started at RG
- 1/1 at IND: Started at RG, helping the team rush for 182 yards

2015 (w/ JAX - 15/13)

Rookie offensive lineman started 13 games at RG

- 10/4 at IND: Made his first career start at RG, helping fellow rookie RB T.J. Yeldon rush for 100+ yards
- 10/25 vs. BUF: Started at RG, helping RB T.J. Yeldon rush for a season-high 115 yards
 • 12/13 vs. IND: Started at RG, helping the Jaguars rush for a season-high 154

COLLEGE (at South Carolina, 2010-15)

• Four-year starter, starting in 51 games, the second-most in school history (T.J. Johnson, 53)

• Three-time member of the SEC Fall Academic Honor Roll

• In 2014, named first-team All-America by Sporting News, ESPN.com and CBSSportsline.com, was a second-team All-American by Walter Camp, Associated Press and Sports Illustrated, and a third-team selection by College Sports Madness

• Earned first team All-SEC honors by the coaches and ESPN.com and was a second-team pick by the AP


- In 2013, voted a permanent team captain as a junior
 Majored in African American studies

- Played on both sides of the ball for Head Coach Kevin Crosby at Bamberg-Ehrhardt (S.C.) High School
- Graded out at 96 percent with 60 knockdown blocks as an offensive tackle
- Did not give up a sack
- Given name is Aaron
- Twitter handle is @AJCann50

BARRY CHURCH

BARRY CHURCH

SAFETY 6-2 218 LBS. **TOLEDO** BORN FEBRUARY 11, 1988 PITTSBURGH, PENNSYLVANIA ACQ: UFA (DALLAS) 2017 EXP: 8TH YEAR



TRANSACTIONS

Originally signed with Dallas as an undrafted free agent on 4/30/10 ... Signed a fouryear contract extension with the club on 10/26/12 ... Signed by Jacksonville as an unrestricted free agent on 3/10/17

PRO (Games played/started - 98/71, 3/3)

 Elected as a team captain for the Cowboys in 2014 and 2016
 Career totals include 496 tackles, 19 PDs, six INTs and 1.0 sack in 97 career games (70 starts)

2017 (w/ JAX - 8/8)

- 9/10 at HOU: Started at SS and was tied for second on the team with six tackles (three solo) ... Registered his sixth consecutive game with at least five
- 9/17 vs. TEN: Started at SS and was tied for second on the team with six solo tackles ... Registered his seventh consecutive game with at least five tackles

• 9/24 vs. BAL: Started at SS and recorded two solo tackles

- 10/1 at NYJ: Started at SS and recorded six tackles (five solo), one tackle for a loss and his first career sack
- 10/8 at PIT: Started at SS and recorded four tackles (two solo), one pass defensed and one INT, which he returned 51 yards for a TD
- 10/15 vs LAR: Started at SS and recorded three tackles (two solo) and one pass defensed
- 10/22 at IND: Started at SS and recorded seven tackles (six solo) and one pass defensed
- 11/5 vs. CIN: Led the team with five tackles (three solo) and helped limit CIN QB Andy Dalton to a season-low 163 passing yards

2016 (w/ DAL, 12/12, 1/1)

Started 12 games, but missed four games due to a fractured forearm ... Led the team with two INTs

• 9/18 at WAS: Recorded five tackles, one pass defensed and his fourth career INT

• 12/26 vs. DET: Registered a season-high 12 tackles (seven solo)

• 1/15 vs. G.B.: Notched four tackles and 1.0 sack in third postseason appearance

2015 (w/ DAL, 15/15)

Started 15 games, finishing the season on IR with a broken arm ... Finished second on the team with 113 tackles

- 11/15 at T.B.: Recorded a season-high 11 tackles (nine solo) to finish second on
- 12/19 vs. NYJ: Made his 50th career start and had seven tackles (four solo)

2014 (w/ DAL, 16/16, 2/2)

Elected by his teammates as one of the defensive captains for the season ... Started all 16 games for the second consecutive season ... Led the team in tackles (105) for the second straight year

- 9/14 at TEN: Registered his second career INT and had six tackles (five solo) and one pass defensed
- 11/23 at NYG: Recorded seven solo tackles, including one for a loss, one pass defensed, and returned an INT 45 yards
- 11/27 vs. PHI: Had a season-high 11 tackles (nine solo) and one pass defensed

2013 (w/ DAL, 16/16)

Started all 16 games played for the first time in his career ... Finished with the teambest and career-high 133 tackles (105 solo)

- 9/8 vs. NYG: Recorded eight tackles (seven solo), his first NFL forced fumble and a fumble recovery, which he returned 27 yards for a TD
 11/10 at N.O.: Posted a season-high and team best 14 tackles (nine solo)
- 11/27 vs. OAK: Registered eight tackles (six solo) to surpass the 100-tackle mark for the season, the first time in his career

2012 (w/ DAL, 3/3)
Earned the starting SS position in training camp, but was placed on IR after three games with an Achilles tendon injury

2011 (w/ DAL, 13/1)

Played in 13 games finishing the season on IR due to a shoulder injury

• 9/18 at WAS: Recorded four tackles (three solo), including two for a loss

• 12/11 vs. NYG: Earned his first NFL start and registered two tackles before leaving the game with a shoulder injury

2010 (w/ DAL, 15/0)
Was one of four rookie free agents to make the active roster and played in 15 games seeing time mainly on special teams

• 9/19 vs. CHI: Made his NFL debut on special teams

• 10/31 vs. JAX: Registered four tackles (three solo) as a reserve safety

COLLEGE (at Toledo, 2006-09)
Career totals include 354 tackles, 26 for a loss, nine INTs, 18 passes defensed, six forced fumbles and three blocked kicks

- As a senior, was named first-team All-MAC for the fourth time, becoming the first Rocket and the third MAC player to ever achieve that distinction
 Was one-of-12 semifinalists for the Jim Thorpe Award (top defensive back) and
- selected to play in the East-West Shrine Game

- Attended Penn Hills (Pittsburgh) High School and named to the *Pittsburgh Tri-bune-Review's* "Terrific 25" team and second-team all-state Class AAAA at safety as a senior
- As a senior, had 80 tackles, 9.0 sacks and four INTs, as well as 30 catches for 670 yards and four offensive TDs
- He and his wife, Marcia, were married in June 2015

REGULAR SEASON CAREER STATISTICS											
YEAR	TEAM	GP/GS	TKL	S0L0	ASST	SACKS	FF	FR	PD	INT	TD
2010	DAL	15/0	13	10	3	0.0	1	0	0	0	0
2011	DAL	13/1	20	16	4	0.0	0	0	0	0	0
2012	DAL	3/3	5	3	2	0.0	0	1	0	0	0
2013	DAL	16/16	133	105	28	0.0	3	1	6	1	1
2014	DAL	16/16	93	73	20	0.0	1	1	6	2	0
2015	DAL	15/15	113	75	38	0.0	1	0	0	0	0
2016	DAL	12/12	85	61	24	0.0	1	0	4	2	0
2017	JAX	8/8	39	29	10	1.0	0	0	3	1	_1
NFL to	tals: 7	yrs. 98/70	501	372	129	1.0	7	3	19	6	2

स	POSTSEASON CAREER STATISTICS												
YEAR	TEAM	GP/GS	TKL	S0L0	ASST	SACKS	FF	FR	PD	INT			
2014	DAL	2/2	12	10	2	0.0	1	0	0	0			
2016	DAL	1/1	4	2	2	1.0	0	0	0	0			
Postse	ason tota	ls: 3/3	16	12	4	1.0	1	0	0	0			
PADEED LICUS													

CHAPPE TO THE PROPERTY OF THE	CAREER HIGHS	
	GAME	<u>SEASON</u>
Tackles:	14 (11/10/13 at NO)	133 (2013)
Interceptions:	1 (six times, last: 10/8/17 at PIT)	2 (2014 & 2016)
Forced fumbles:	1 (seven times, last: 10/16/16 at GB)	3 (2012)
Fumble recoveries:	1 (three times, last: 11/9/14 at JAX)	1 (2012-14)
Passes defensed:	3 (9/22/13 vs. STL)	6 (2013 & 2014)

হ	2017 GAME-BY-GAME STATISTICS										
DATE	OPP	TKL	SOLO	ASST	ST	SACKS	FF	FR	PD	INT	
09/10	at Houston	6	3	3	0	0.0	0	0	0	0	
09/17	vs. Tennessee	6	6	0	0	0.0	0	0	0	0	
09/24	vs. Baltimore	2	2 5	0	0	0.0	0	0	0	0	
10/01	at New York Jets	6		1	0	1.0	0	0	0	0	
	at Pittsburgh	4	2	2	0	0.0	0	0	1	1	
	vs. LA Rams	3	2	1	0	0.0	0	0	1	0	
10/22	at Indianapolis BYE WEEK	7	6	1	0	0.0	0	0	1	0	
11/19	vs. Cincinnati vs. LA Chargers at Cleveland	5	3	2	0	0.0	0	0	0	0	
	at Arizona vs. Indianapolis										
12/10	vs. Seattle										
12/17	vs. Houston										
12/24	at San Francisco										
12/31	at Tennessee										_
2017	totals:	39	29	10	0	1.0	0	0	3	1	

BARRY CHURCH

20	116 G	AME-BY	-GAME	STATI	STICS				
DATE OPP	TKL	SOLO	ASST	ST	SACKS	FF	FR	PD	INT
09/11 vs. New York Giants	7	4	3	0	0.0	0	0	0	0
09/18 at Washington 09/25 vs. Chicago	5 9	3 6	2	0	0.0	0	0	1 1	1
09/25 vs. Chicago 10/02 at San Francisco	8	8	0	0	0.0 0.0	0	0	0	0
10/09 vs. Cincinnati	8	7	1	Ö	0.0	Ö	Ö	Ö	Ö
10/16 at Green Bay	5	4	1	0	0.0	1	0	1	1
10/23 BYE WEEK	_			•	0.0			•	•
10/30 vs. Philadelphia 11/06 at Cleveland	3	2	1	0	0.0	0	0	0	0
11/06 at Cleveland 11/13 at Pittsburgh				ina ina					
11/20 vs. Baltimore				ina					
11/24 vs. Washington				ina					
12/01 at Minnesota	9	7	2	0	0.0	0	0	0	0
12/11 at New York Giants 12/18 vs. Tampa Bay	8 6	4 5	4 1	0	0.0 0.0	0	0	1 0	0
12/26 vs. Detroit	12	7	5	0	0.0	0	0	0	0
01/01 at Philadelphia	5	4	1	Ö	0.0	Ö	Ö	Ö	Ö
2016 totals:	85	61	24	0	0.0	1	0	4	2
1/15 vs. Green Bay Postseason totals:	4 4	2 2	2 2	0 0	1.0 1.0	0	0	0 0	0
71	_	- AME-BY		_		Ť			
DATE OPP	TKL	SOLO	ASST	ST	SACKS	FF	FR	PD	INT
09/13 vs. New York Giants		4	4	0	0.0	0	0	0	0
09 [′] /20 at Philadelphia	6	4	2	0	0.0	0	0	0	0
09/27 vs. Atlanta	6	4	2	0	0.0	0	0	0	0
10/04 at New Orleans 10/11 vs. New England	8 8	6 5	2 3	1	0.0	0	0	0	0
10/11 vs. New England 10/18 BYE WEEK	0	5	3	U	0.0	U	U	U	U
10/25 at New York Giants	6	4	2	1	0.0	0	0	0	0
11/01 vs. Seattle	9	5	4	1	0.0	0	0	0	0
11/08 vs. Philadelphia	8	4	4	0	0.0	0	0	0	0
11/15 at Tampa Bay 11/22 at Miami	11 4	9 3	2 1	0	0.0 0.0	0	0	0	0
11/26 vs. Carolina	4	2	2	0	0.0	0	0	0	0
12/07 at Washington	10	7	3	Ö	0.0	Ö	Ö	Ö	Ö
12/13 at Green Bay	11	9	2	0	0.0	0	0	0	0
12/19 vs. New York Jets	7	4	3	0	0.0	0	0	0	0
12/27 at Buffalo	7	5	2	0 IR	0.0	1	0	0	0
01/03 vs. Washington 2015 totals:	113	75	38	3	0.0	1	0	0	0
21)14 G	AME-BY	-GAME	STAT	ISTICS				
DATE OPP	TKL	SOLO	ASST	ST	SACKS	FF	FR	PD	INT
09/07 vs. San Francisco	5	2	3	0	0.0	0	0	1	0
09/14 at Tennessee	6	5	1	0	0.0	0	0	1	1
09/21 at St. Louis 09/28 vs. New Orleans	5 6	4 5	1 1	0	0.0 0.0	0	0	0	0
10/05 vs. Houston	6	6	0	0	0.0	0	0	0	0
10/12 at Seattle	5	2	3	Ö	0.0	Ö	Ö	1	Ö
10/19 vs. New York Giants		6	2	0	0.0	1	0	0	0
10/27 vs. Washington	6	5	1	0	0.0	0	0	0	0
11/02 vs. Arizona 11/09 at Jacksonville	5 2	4 2	1 0	0	0.0	0	0 1	0	0
11/16 BYE WEEK	-	_	J	U	0.0	J	1	J	U
11/23 at New York Giants	7	7	0	1	0.0	0	0	1	1
11/27 vs. Philadelphia	11	9	2	0	0.0	0	0	1	0
	4	4	0	1	0.0	0	0	1	0
12/04 at Chicago	6			2	0.0	0	0	0	0
12/04 at Chicago 12/14 at Philadelphia	6 3	6 1		Ω	0.0	Ω	O	Ω	Ω
12/04 at Chicago 12/14 at Philadelphia 12/21 vs. Indianapolis	6 3 8	6 1 5	2	0	0.0 0.0	0	0	0	0
12/04 at Chicago 12/14 at Philadelphia 12/21 vs. Indianapolis 12/28 vs. Washington	3	1	2						
12/04 at Chicago 12/14 at Philadelphia 12/21 vs. Indianapolis 12/28 vs. Washington 2014 totals: 01/04 vs. Detroit	3 8 93 4	1 5 73	2 3 20	0 4 0	0.0 0.0 0.0	1 1	0 1 0	6	0 2 0
12/04 at Chicago 12/14 at Philadelphia	3 8 93	1 5 73	2 3 20	<u>0</u>	0.0	<u>0</u>	1 1	6	<u>0</u>

20	113 G	AME-BY	-GAME	STATI	STICS				
DATE OPP	TKL	SOLO	ASST	ST	SACKS	FF	FR	PD	INT
09/08 vs. New York Giants 09/15 at Kansas City	8	7 7	1	0	0.0	1	1	0	0
09/22 vs. St. Louis	3 9	3	0	0	0.0	0	0	3	0
09/29 at San Diego 10/06 vs. Denver	11	8 10	1	0	0.0	0	0	0	0
10/13 vs. Washington 10/20 at Philadelphia	9 5	8 4	1 1	0	0.0 0.0	0	0	1 1	0 1
10/27 at Detroit ' 11/03 vs. Minnesota	9 5	7 4	2 1	0	0.0	1	0	0	0
11/10 at New Orleans	14	9	5	0	0.0	0	0	0	0
11/17 BYE WEEK 11/24 at New York Giants	13	8	5	0	0.0	0	0	0	0
11/28 vs. Oakland 12/09 at Chicago	8 7	6 6	2 1	0 1	0.0	0	0	0	0
12/15 vs. Green Bay	11	8	3	0	0.0	0	0	0	0
12/22 at Washington 12/29 vs. Philadelphia	7 7	4 6	3 1	0 1	0.0	0	0 0	0	0 0_
2013 totals:	133	105	28	2	0.0	3	1	6	1
20		AME-BY							
DATE OPP 09/05 at New York Giants	TKL 1	SOLO 0	ASST 1		0.0	FF 0	FR 1	PD 0	<u>INT</u> 0
09/16 at Seattle 09/23 vs. Tampa Bay	1 3	0	1 0	0	0.0	0	0	0	0
10/01 vs. Chicago	,	3	U	IR	0.0	U	U	U	U
10/08 BYE WEEK 10/14 at Baltimore				IR					
10/21 at Carolina 10/28 vs. New York Giants				IR IR					
11/04 at Atlanta				IR					
11/11 at Philadelphia 11/18 vs. Cleveland				IR IR					
11/22 vs. Washington 12/02 vs. Philadelphia				IR IR					
12/09 at Cincinnati				IR					
12/16 vs. Pittsburgh 12/23 vs. New Orleans				IR IR					
12/30 at Washington 2012 totals:	5	3	2	IR 1	0.0	0	1	0	0
20	D11 G	AME-BY	GAME	STATI	STICS				
DATE OPP	TKL	S0L0	ASST	ST	SACKS	FF	FR	PD	INT
2						FF 0 0	FR 0 0	PD 0 0	INT 0 0
DATE OPP 09/11 at New York Jets 09/18 at San Francisco 09/26 vs. Washington	TKL 2 0 0	SOLO 2 0 0	0 0 0	ST 1 0 1	0.0 0.0 0.0	0 0 0	0 0 0	0 0 0	0 0 0
DATE OPP 09/11 at New York Jets 09/18 at San Francisco 09/26 vs. Washington 10/02 vs. Detroit 10/09 BYE WEEK	TKL 2 0 0 5	SOLO 2 0 0 4	0 0 0 1	5T 1 0 1 1	0.0 0.0 0.0 0.0	0 0 0 0	0 0 0 0	0 0 0 0	0 0 0 0
DATE OPP 09/11 at New York Jets 09/18 at San Francisco 09/26 vs. Washington 10/02 vs. Detroit 10/09 BYE WEEK 10/16 at New England 10/23 vs. St. Louis	TKL 2 0 0	SOLO 2 0 0	0 0 0	ST 1 0 1	0.0 0.0 0.0	0 0 0	0 0 0	0 0 0	0 0 0
DATE OPP 09/11 at New York Jets 09/18 at San Francisco 09/26 vs. Washington 10/02 vs. Detroit 10/09 BYE WEEK 10/16 at New England 10/23 vs. St. Louis 10/30 at Philadelphia	TKL 2 0 0 5 1 0 0	\$0L0 2 0 0 4 0 0	0 0 0 1 1 0 0	\$T 1 0 1 1 1 0 0 0	0.0 0.0 0.0 0.0 0.0 0.0	0 0 0 0 0	0 0 0 0	0 0 0 0	0 0 0 0
DATE OPP 09/11 at New York Jets 09/18 at San Francisco 09/26 vs. Washington 10/02 vs. Detroit 10/09 BYE WEEK 10/16 at New England 10/23 vs. St. Louis 10/30 at Philadelphia 11/06 vs. Seattle 11/13 vs. Buffalo	TKL 2 0 0 5 1 0 0 2 4	\$0L0 2 0 0 4 0 0 0 0 2 3	0 0 0 1 1 1 0 0 0	\$T 1 0 1 1 0 0 0 0 0 0	0.0 0.0 0.0 0.0 0.0 0.0 0.0 0.0 0.0	0 0 0 0 0	0 0 0 0 0	0 0 0 0 0	0 0 0 0 0
DATE OPP 09/11 at New York Jets 09/18 at San Francisco 09/26 vs. Washington 10/02 vs. Detroit 10/09 BYE WEEK 10/16 at New England 10/23 vs. St. Louis 10/30 at Philadelphia 11/06 vs. Seattle 11/13 vs. Buffalo 11/20 at Washington 11/24 vs. Miami	TKL 2 0 0 5 1 0 0 2 4 4 0	50L0 2 0 0 4 0 0 0 0 2 3 3 0	0 0 0 1 1 0 0 0 0 1 1	\$T	0.0 0.0 0.0 0.0 0.0 0.0 0.0 0.0	0 0 0 0 0 0 0 0	0 0 0 0 0 0 0 0	0 0 0 0 0	0 0 0 0 0 0 0
DATE OPP 09/11 at New York Jets 09/18 at San Francisco 09/26 vs. Washington 10/02 vs. Detroit 10/09 BYE WEEK 10/16 at New England 10/23 vs. St. Louis 10/30 at Philadelphia 11/06 vs. Seattle 11/13 vs. Buffalo 11/20 at Washington 11/24 vs. Miami 12/04 at Arizona	TKL 2 0 0 5 1 0 0 2 4 4 0 0 0	\$0L0 2 0 0 4 0 0 0 0 2 3 3	0 0 0 1 1 1 0 0 0 1 1	\$T 1 0 1 1 0 0 0 0 0 0 0	0.0 0.0 0.0 0.0 0.0 0.0 0.0 0.0 0.0 0.0	0 0 0 0 0 0 0	0 0 0 0 0 0 0	0 0 0 0 0 0 0	0 0 0 0 0
DATE OPP 09/11 at New York Jets 09/18 at San Francisco 09/26 vs. Washington 10/02 vs. Detroit 10/09 BYE WEEK 10/16 at New England 10/23 vs. St. Louis 10/30 at Philadelphia 11/06 vs. Seattle 11/13 vs. Buffalo 11/20 at Washington 11/24 vs. Miami 12/04 at Arizona 12/11 vs. New York Giants 12/17 at Tampa Bay	TKL 2 0 0 5 1 0 0 2 4 4 0 0 0	\$0L0 2 0 0 4 0 0 0 2 2 3 3 0 0	0 0 0 1 1 0 0 0 0 1 1 1 0 0	\$T 1 0 1 1 0 0 0 0 0 0 1 IR	0.0 0.0 0.0 0.0 0.0 0.0 0.0 0.0 0.0 0.0	0 0 0 0 0 0 0 0	0 0 0 0 0 0 0 0	0 0 0 0 0 0 0 0	0 0 0 0 0 0 0 0
DATE OPP 09/11 at New York Jets 09/18 at San Francisco 09/26 vs. Washington 10/02 vs. Detroit 10/09 BYE WEEK 10/16 at New England 10/23 vs. St. Louis 10/30 at Philadelphia 11/06 vs. Seattle 11/13 vs. Buffalo 11/20 at Washington 11/24 vs. Miami 12/04 at Arizona 12/11 vs. New York Giants 12/17 at Tampa Bay 12/24 vs. Philadelphia 01/01 at New York Giants	TKL 2 0 0 5 1 0 2 4 4 0 0 2 2	\$0L0 2 0 0 4 0 0 0 2 3 3 0 0 0 2 2	0 0 0 1 1 0 0 0 0 1 1 1 0 0 0 0	\$T	SACKS 0.0 0.0 0.0 0.0 0.0 0.0 0.0 0.0 0.0 0.	0 0 0 0 0 0 0 0 0	0 0 0 0 0 0 0 0 0	0 0 0 0 0 0 0 0 0	0 0 0 0 0 0 0 0 0
DATE OPP 09/11 at New York Jets 09/26 vs. Washington 10/02 vs. Detroit 10/09 BYE WEEK 10/16 at New England 10/23 vs. St. Louis 10/30 at Philadelphia 11/06 vs. Seattle 11/13 vs. Buffalo 11/24 vs. Miami 12/04 at Arizona 12/11 vs. New York Giants 12/17 at Tampa Bay 12/24 vs. Philadelphia 01/01 at New York Giants 2011 totals:	TKL 2 0 0 5 1 0 2 4 4 0 0 2 2 4 4 0 0 0 2	\$0L0 2 0 0 4 0 0 0 0 2 3 3 0 0 0 2 2 3	ASST 0 0 0 0 1 1 0 0 0 0 1 1 0 0 0 0 0 0 0	5T 1 0 1 1 1 0 0 0 0 0 0 IR IR IR IR 5	SACKS 0.0 0.0 0.0 0.0 0.0 0.0 0.0 0.0 0.0 0.	0 0 0 0 0 0 0 0	0 0 0 0 0 0 0 0	0 0 0 0 0 0 0 0	0 0 0 0 0 0 0 0
DATE OPP 09/11 at New York Jets 09/26 vs. Washington 10/02 vs. Detroit 10/09 BYE WEEK 10/16 at New England 10/23 vs. St. Louis 10/30 at Philadelphia 11/06 vs. Seattle 11/13 vs. Buffalo 11/20 at Washington 11/24 vs. Miami 12/04 at Arizona 12/11 vs. New York Giants 12/17 at Tampa Bay 12/24 vs. Philadelphia 01/01 at New York Giants 2011 totals:	TKL 2 0 0 0 5 5 1 0 0 0 2 4 4 4 0 0 0 2 2 2 2 2 2 2 2 2 2	SOLO 2 0 0 4 0 0 0 2 3 3 0 0 2 16	0 0 0 1 1 0 0 0 0 1 1 1 0 0 0 0 0 0 4 4 -GAME	\$T 1 0 1 1 1 0 0 0 0 0 0 1 R IR IR IR STATE	SACKS 0.0 0.0 0.0 0.0 0.0 0.0 0.0 0.0 0.0 0.	0 0 0 0 0 0 0 0 0 0	0 0 0 0 0 0 0 0 0 0	0 0 0 0 0 0 0 0 0 0	0 0 0 0 0 0 0 0 0 0
DATE OPP 09/11 at New York Jets 09/18 at San Francisco 09/26 vs. Washington 10/02 vs. Detroit 10/09 BYE WEEK 10/16 at New England 10/23 vs. St. Louis 10/30 at Philadelphia 11/06 vs. Seattle 11/13 vs. Buffalo 11/20 at Washington 11/24 vs. Miami 12/04 at Arizona 12/11 vs. New York Giants 12/17 at Tampa Bay 12/24 vs. Philadelphia 01/01 at New York Giants 2011 totals:	TKL 2 0 0 0 5 5 1 0 0 2 4 4 4 0 0 2 2 2 2 2 2 2 2 2 2 2 2	SOLO 2 0 0 4 0 0 2 3 3 0 0 2 16 AME-BY	0 0 0 1 1 0 0 0 0 1 1 0 0 0 0 0 0 0 0 0	\$T 1 0 0 1 1 1 1 0 0 0 0 0 0 0 0 1 1 0 0 0 IR IR IR IR ST ina	0.0 0.0 0.0 0.0 0.0 0.0 0.0 0.0 0.0 0.0	0 0 0 0 0 0 0 0 0 0 0 0	0 0 0 0 0 0 0 0 0 0 0 0	0 0 0 0 0 0 0 0 0 0 0 0	0 0 0 0 0 0 0 0 0 0 0 0 0 0
DATE OPP 09/11 at New York Jets 09/18 at San Francisco 09/26 vs. Washington 10/02 vs. Detroit 10/09 BYE WEEK 10/16 at New England 10/23 vs. St. Louis 10/30 at Philadelphia 11/06 vs. Seattle 11/13 vs. Buffalo 11/20 at Washington 11/24 vs. Miami 12/04 at Arizona 12/11 vs. New York Giants 12/17 at Tampa Bay 12/24 vs. Philadelphia 01/01 at New York Giants 2011 totals:	TKL 2 0 0 0 5 5 1 0 0 0 2 4 4 4 0 0 0 2 2 2 2 2 2 2 2 2 2	SOLO 2 0 0 4 0 0 0 2 3 3 0 0 2 16	0 0 0 1 1 0 0 0 0 1 1 1 0 0 0 0 0 0 4 4 -GAME	\$T 1 0 1 1 1 0 0 0 0 0 0 1 1 0 0 IR IR IR IR ST	SACKS 0.0 0.0 0.0 0.0 0.0 0.0 0.0 0.0 0.0 0.	0 0 0 0 0 0 0 0 0 0	0 0 0 0 0 0 0 0 0 0	0 0 0 0 0 0 0 0 0 0	0 0 0 0 0 0 0 0 0 0
DATE OPP 09/11 at New York Jets 09/18 at San Francisco 09/26 vs. Washington 10/02 vs. Detroit 10/09 BYE WEEK 10/16 at New England 10/23 vs. St. Louis 10/30 at Philadelphia 11/06 vs. Seattle 11/13 vs. Buffalo 11/20 at Washington 11/24 vs. Miami 12/04 at Arizona 12/11 vs. New York Giants 12/17 at Tampa Bay 12/24 vs. Philadelphia 01/01 at New York Giants 2011 totals: DATE OPP 09/12 at Washington 09/26 at Houston 10/03 BYE WEEK	TKL 2 0 0 5 5 1 0 0 0 2 4 4 4 0 0 0 2 2 TKL 0 1	2 0 0 4 0 0 0 0 2 3 3 3 0 0 2 2 166 AME-BY SOLO 0 1	0 0 0 1 1 0 0 0 0 1 1 1 0 0 0 0 0 0 0 0	\$T 1 0 0 1 1 1 1 0 0 0 0 0 0 0 1 0 0 0 0	0.0 0.0 0.0 0.0 0.0 0.0 0.0 0.0 0.0 0.0	0 0 0 0 0 0 0 0 0 0 0 0	0 0 0 0 0 0 0 0 0 0 0 0 0 0 0 0 0 0 0	0 0 0 0 0 0 0 0 0 0 0 0 0 0	0 0 0 0 0 0 0 0 0 0 0 0 0 0
DATE OPP 09/11 at New York Jets 09/18 at San Francisco 09/26 vs. Washington 10/02 vs. Detroit 10/09 BYE WEEK 10/16 at New England 10/23 vs. St. Louis 10/30 at Philadelphia 11/06 vs. Seattle 11/13 vs. Buffalo 11/20 at Washington 11/24 vs. Miami 12/04 at Arizona 12/11 vs. New York Giants 12/17 at Tampa Bay 12/24 vs. Philadelphia 01/01 at New York Giants 2011 totals: DATE OPP 09/12 at Washington 09/19 vs. Chicago 09/26 at Houston 10/03 BYE WEEK 10/10 vs. Tennessee 10/17 at Minnesota	TKL 2 0 0 0 5 1 0 0 0 2 4 4 4 0 0 0 2 2 TKL 0 1 0 0 0 0 0 0 0 0 0 0 0 0 0 0 0 0 0	\$00.0	ASST 0 0 0 1 1 0 0 0 1 1 0 0 0 4 -GAME ASST 0 0 0	\$\frac{1}{0} & 0 & 0 & 0 & 0 & 0 & 0 & 0 & 0 & 0 &	SACKS 0.0 0.0 0.0 0.0 0.0 0.0 0.0 0.0 0.0 0	0 0 0 0 0 0 0 0 0 0 0 0 0 0	0 0 0 0 0 0 0 0 0 0 0 0 0 0 0 0 0 0	0 0 0 0 0 0 0 0 0 0 0 0 0 0	0 0 0 0 0 0 0 0 0 0 0 0 0 0 0 0 0 0 0
DATE OPP 09/11 at New York Jets 09/26 vs. Washington 10/02 vs. Detroit 10/09 BYE WEEK 10/16 at New England 10/23 vs. St. Louis 10/30 at Philadelphia 11/06 vs. Seattle 11/13 vs. Buffalo 11/24 vs. Miami 12/04 at Arizona 12/11 vs. New York Giants 12/17 at Tampa Bay 12/24 vs. Philadelphia 01/01 at New York Giants 12/17 at Tampa Bay 12/24 vs. Philadelphia 01/01 at New York Giants 2011 totals: DATE OPP 09/12 at Washington 09/19 vs. Chicago 09/26 at Houston 10/03 BYE WEEK 10/10 vs. Tennessee 10/17 at Minnesota 10/25 vs. New York Giants	TKL 2 0 0 0 5 1 0 0 0 2 4 4 4 0 0 0 2 2 TKL 0 1 0 0 0 0 0 0 0 0 0 0 0 0 0 0 0 0 0	\$0.0 2 0 0 4 0 0 0 2 3 3 0 0 2 2 4 4 6 6 7 8 9 9 9 9 9 9 9 9 9 9 9 9 9	ASST 0 0 0 1 1 1 0 0 0 1 1 1 0 0 0 4 -GAME ASST 0 0	\$T 1 0 0 1 1 1 1 0 0 0 0 0 0 0 1 1 0 0 1 1 1 1 5 5 \$\frac{STATI}{\text{ina}}\$ o 0 0 0 0 0 0 0 0 0 0 0 0 0 0 0 0 0 0	SACKS 0.0 0.0 0.0 0.0 0.0 0.0 0.0 0.0 0.0 0.	0 0 0 0 0 0 0 0 0 0 0 0 0 0 0 0 0 0	0 0 0 0 0 0 0 0 0 0 0 0 0 0 0 0 0 0 0	0 0 0 0 0 0 0 0 0 0 0 0 0	0 0 0 0 0 0 0 0 0 0 0 0 0 0 0 0 0 0 0
DATE OPP 09/11 at New York Jets 09/18 at San Francisco 09/26 vs. Washington 10/02 vs. Detroit 10/09 BYE WEEK 10/16 at New England 10/23 vs. St. Louis 10/30 at Philadelphia 11/06 vs. Seattle 11/13 vs. Buffalo 11/20 at Washington 11/24 vs. Miami 12/04 at Arizona 12/11 vs. New York Giants 12/17 at Tampa Bay 12/24 vs. Philadelphia 01/01 at New York Giants 2011 totals: DATE OPP 09/12 at Washington 09/19 vs. Chicago 09/26 at Houston 10/03 BYE WEEK 10/10 vs. Tennessee 10/17 at Minnesota 10/25 vs. New York Giants 10/25 vs. New York Giants 10/25 vs. New York Giants 10/25 vs. New York Giants 10/27 at Green Bay	TKL 2 0 0 5 5 1 0 0 0 2 4 4 4 0 0 0 2 2 4 4 4 0 0 0 1 0 0 0 0 0 0 0 0 0 0 0 0 0	\$0L0 2 0 0 4 0 0 0 2 3 3 0 0 2 16 AME-BY SOLO 0 1 0 0 0 3 2	ASST 0 0 0 1 1 1 0 0 0 1 1 1 0 0 0 4 -GAME ASST 0 0 0 1 1 1 1	ST 1 0 0 1 1 1 1 0 0 0 0 0 0 0 1 1 0 0 0 0 1 1 0	SACKS 0.0 0.	0 0 0 0 0 0 0 0 0 0 0 0 0 0 0 0	0 0 0 0 0 0 0 0 0 0 0 0 0 0 0 0 0 0 0	0 0 0 0 0 0 0 0 0 0 0 0 0 0 0	0 0 0 0 0 0 0 0 0 0 0 0 0 0 0 0 0 0 0
DATE OPP 09/11 at New York Jets 09/26 vs. Washington 10/02 vs. Detroit 10/09 BYE WEEK 10/16 at New England 10/23 vs. St. Louis 10/30 at Philadelphia 11/06 vs. Seattle 11/13 vs. Buffalo 11/20 at Washington 11/24 vs. Miami 12/04 at Arizona 12/11 vs. New York Giants 12/17 at Tampa Bay 12/24 vs. Philadelphia 01/01 at New York Giants 2011 totals: DATE OPP 09/12 at Washington 10/03 BYE WEEK 10/10 vs. Tennessee 10/17 at Minnesota 10/25 vs. New York Giants 10/31 vs. Jacksonville 11/07 at Green Bay 11/14 at New York Giants	TKL 2 0 0 0 5 1 0 0 0 2 4 4 4 0 0 0 2 2 1 1 0 0 0 4 3 2 2 1	\$\frac{2}{0}\$ \begin{array}{cccccccccccccccccccccccccccccccccccc	ASST 0 0 0 1 1 0 0 0 1 1 0 0 0 4 -GAME ASST 0 0 0 1 1 1 0 0 0 0 1 1 1 0 0 0 0 0 0	\$\frac{1}{1} & 0 & 0 & 0 & 0 & 0 & 0 & 0 & 0 & 0 &	SACKS 0.0 0.0 0.0 0.0 0.0 0.0 0.0 0.0 0.0 0	0 0 0 0 0 0 0 0 0 0 0 0 0 0 0 0 0 0 0	0 0 0 0 0 0 0 0 0 0 0 0 0 0 0 0 0 0 0	0 0 0 0 0 0 0 0 0 0 0 0 0 0 0 0 0 0 0	0 0 0 0 0 0 0 0 0 0 0 0 0 0 0 0 0 0 0
DATE OPP 09/11 at New York Jets 09/26 vs. Washington 10/02 vs. Detroit 10/09 BYE WEEK 10/16 at New England 10/23 vs. St. Louis 10/30 at Philadelphia 11/06 vs. Seattle 11/13 vs. Buffalo 11/20 at Washington 11/24 vs. Miami 12/04 at Arizona 12/11 vs. New York Giants 12/17 at Tampa Bay 12/24 vs. Philadelphia 01/01 at New York Giants 12/17 at Tampa Bay 12/24 vs. Philadelphia 01/01 at New York Giants 12/17 at Tampa Bay 12/24 vs. Philadelphia 01/01 at New York Giants 12/17 at Tampa Bay 12/24 vs. Philadelphia 01/01 at New York Giants 12/17 rs. Chicago 09/26 at Houston 10/03 BYE WEEK 10/10 vs. Tennessee 10/17 at Minnesota 10/25 vs. New York Giants 11/21 vs. Jacksonville 11/07 at Green Bay 11/14 at New York Giants 11/21 vs. Detroit 11/25 vs. New Orleans	TKL 2 0 0 0 5 1 0 0 0 2 4 4 4 0 0 0 2 2 1 1 0 E TKL 0 1 1 0 0 0 4 4 3 2 2 1 0 0 0 0 1 1 0 1 0 1 0 1 0 1 1 1 1	\$00.0	ASST 0 0 0 1 1 0 0 0 1 1 0 0 0 4 -GAME ASST 0 0 0 0 1 1 1 1 1	\$\frac{1}{1} & 0 & 0 & 0 & 0 & 0 & 0 & 0 & 0 & 0 &	SACKS 0.0 0.	0 0 0 0 0 0 0 0 0 0 0 0 0 0 0 0 0 0 0	0 0 0 0 0 0 0 0 0 0 0 0 0 0 0 0 0 0 0	0 0 0 0 0 0 0 0 0 0 0 0 0 0 0 0 0 0 0	0 0 0 0 0 0 0 0 0 0 0 0 0 0 0 0 0 0 0
DATE OPP 09/11 at New York Jets 09/18 at San Francisco 09/26 vs. Washington 10/02 vs. Detroit 10/09 BYE WEEK 10/16 at New England 10/23 vs. St. Louis 10/30 at Philadelphia 11/06 vs. Seattle 11/13 vs. Buffalo 11/20 at Washington 11/24 vs. Miami 12/04 at Arizona 12/11 vs. New York Giants 12/17 at Tampa Bay 12/24 vs. Philadelphia 01/01 at New York Giants 2011 totals: DATE OPP 09/12 at Washington 09/19 vs. Chicago 09/26 at Houston 10/03 BYE WEEK 10/10 vs. Tennessee 10/17 at Minnesota 10/25 vs. New York Giants 10/25 vs. New York Giants 10/21 vs. Jacksonville 11/07 at Green Bay 11/14 at New York Giants 11/21 vs. Detroit 11/25 vs. New Orleans 12/12 vs. Philadelphia	TKL 2 0 0 0 5 5 1 0 0 0 2 4 4 4 0 0 0 2 2 1 1 0 0 0 0 4 4 3 2 2 1 0 0 0 0 0 0 0 0 0 0 0 0 0 0 0 0 0	\$0.00	ASST 0 0 0 1 1 1 0 0 0 1 1 1 0 0 0 0 4 -GAME ASST 0 0 0 0 0 0 0 0 0 0 0 0 0 0 0 0 0 0	ST 1 0 0 1 1 1 0 0 0 0 0 0 1 1 0 0 0 0 0	SACKS	0 0 0 0 0 0 0 0 0 0 0 0 0 0 0 0 0 0 0	0 0 0 0 0 0 0 0 0 0 0 0 0 0 0 0 0 0 0	0 0 0 0 0 0 0 0 0 0 0 0 0 0 0 0 0 0 0	0 0 0 0 0 0 0 0 0 0 0 0 0 0 0 0 0 0 0
DATE OPP 09/11 at New York Jets 09/18 at San Francisco 09/26 vs. Washington 10/02 vs. Detroit 10/09 BYE WEEK 10/16 at New England 10/23 vs. St. Louis 10/30 at Philadelphia 11/06 vs. Seattle 11/13 vs. Buffalo 11/20 at Washington 11/24 vs. Miami 12/04 at Arizona 12/11 vs. New York Giants 12/17 at Tampa Bay 12/24 vs. Philadelphia 01/01 at New York Giants 2011 totals: DATE OPP 09/12 at Washington 10/03 BYE WEEK 10/10 vs. Chicago 09/26 at Houston 10/03 BYE WEEK 10/10 vs. Tennessee 10/17 at Minnesota 10/25 vs. New York Giants 10/31 vs. Jacksonville 11/07 at Green Bay 11/14 at New York Giants 11/21 vs. Detroit 11/25 vs. New Orleans 12/12 vs. Philadelphia 12/19 vs. Washington 12/25 at Arizona	TKL 2 0 0 0 5 5 1 0 0 0 2 4 4 4 0 0 0 2 2 1 0 0 0 4 3 2 2 1 0 0 0 0 0 2 0 0 0 0 0 2 0 0 0 0 0	\$\frac{2}{0}\$ \begin{array}{cccccccccccccccccccccccccccccccccccc	ASST 0 0 0 1 1 0 0 0 1 1 1 0 0 0 4 -GAME ASST 0 0 0 0 1 1 1 0 0 0 0 0 0 0 0 0 0 0 0	\$T 1 0 0 1 1 1 0 0 0 0 0 0 0 1 1 1 1 0 0 0 0 0 0 1 1 1 1 0 0 0 0 0 1 1 1 1 0 0 0 0 0 1 1 1 1 0 0 0 0 0 0 1 1 1 1 0	SACKS 0.0 0.0 0.0 0.0 0.0 0.0 0.0 0.0 0.0 0	0 0 0 0 0 0 0 0 0 0 0 0 0 0 0 0 0 0 0	0 0 0 0 0 0 0 0 0 0 0 0 0 0 0 0 0 0 0	0 0 0 0 0 0 0 0 0 0 0 0 0 0 0 0 0 0 0	0 0 0 0 0 0 0 0 0 0 0 0 0 0 0 0 0 0 0
DATE OPP 09/11 at New York Jets 09/26 vs. Washington 10/02 vs. Detroit 10/09 BYE WEEK 10/16 at New England 10/23 vs. St. Louis 10/30 at Philadelphia 11/06 vs. Seattle 11/13 vs. Buffalo 11/20 at Washington 11/24 vs. Miami 12/04 at Arizona 12/11 vs. New York Giants 12/17 at Tampa Bay 12/24 vs. Philadelphia 01/01 at New York Giants 2011 totals: DATE OPP 09/12 at Washington 09/19 vs. Chicago 09/26 at Houston 10/03 BYE WEEK 10/10 vs. Tennessee 10/17 at Green Bay 11/14 at New York Giants 11/07 at Green Bay 11/14 at New York Giants 11/21 vs. Detroit 11/25 vs. New Orleans 12/12 vs. Philadelphia 12/19 vs. Washington	TKL 2 0 0 0 5 1 0 0 0 2 4 4 4 0 0 0 2 2 1 1 0 0 0 0 4 3 2 2 1 1 0 0 0 0 2 2 1 1 0 0 0 0 2 2 1 1 0 0 0 0	\$\frac{1}{2} & \text{3} & \text{4} & \text{5} & \text{6} & \text{7} & \text{7} & \text{6} & \text{7} & 7	ASST 0 0 0 1 1 0 0 0 1 1 1 0 0 0 4 -GAME ASST 0 0 0 0 1 1 1 0 0 0 0 0 0 0 0 0 0 0 0	\$\frac{1}{1} & 0 & 0 & 0 & 0 & 0 & 0 & 0 & 0 & 0 &	SACKS 0.0 0.0 0.0 0.0 0.0 0.0 0.0 0.0 0.0 0	0 0 0 0 0 0 0 0 0 0 0 0 0 0 0 0 0 0 0	0 0 0 0 0 0 0 0 0 0 0 0 0 0 0 0 0 0 0	0 0 0 0 0 0 0 0 0 0 0 0 0 0 0 0 0 0 0	0 0 0 0 0 0 0 0 0 0 0 0 0 0 0 0 0 0 0

KEELAN COLE

84 **KEELAN COLE** WIDE RECEIVER 6-1 194 LBS KENTUCKY WESLEYAN BORN APRIL 20, 1993 LOUISVILLE, KENTUCKY ACQ: FREE AGENT 2017 **EXP: ROOKIE TRANSACTIONS**

Originally signed as an undrafted free agent on 5/10/17

PRO (Games played/started - 8/2)

• Totaled five receptions for 132 yards (26.4 avg.) with one TD and also returned one punt for 31 yards in the 2017 preseason

2017 (w/ JAX - 8/2)
• 9/10 at HOU: Saw action at WR and on special teams

- 9/17 vs. TEN: Recorded his first career reception and finished the game with two receptions for 13 yards
- 9/24 vs. BAL: Made his first career NFL start at WR and recorded one reception for 13 yards
- 10/1 at NYJ: Recorded one reception for 10 yards
- 10/8 at PIT: Recorded one reception for four yards
- 10/15 vs LAR: Recorded one reception for seven yards
- 10/22 at IND: Started at WR and recorded two receptions for 64 yards, including a long reception of 52
- 11/5 vs. CIN: Recorded three receptions for 47 yards, including a long reception of 37 yards

- COLLEGE (at Kentucky Weskeyan, 2013-16)

 Named to the D2football.com All-American First Team, Associated Press Little All-American First Team and the Don Hansen All-American First Team
- Led the nation in kickoffs returned for a TD (two) and ranked second in all-purpose • Named Great Midwest Athletic Conference Offensive and Special Teams Player of the
- Year in 2016
- Led the NCAA in receiving yards (1,577), receiving yards per game (141.5) and receiving TDs (21) as a sophomore in 2014

• Coached by Tyrann Scroggins at Central (Ky.) High School, where he was a four-year letterwinner and two-year starter at DB, WR and QB

REGULAR SEASON CAREER STATISTICS									
YEAR	TEAM	GP/GS	RECs	YDS	AVG.	LG	TD		
2017	JAX	8/2	11	158	14.4	52	0		
NFL tot	als: 1 yr.	8/2	11	158	14.4	52	0		

2017 GAME-BY-GAME STATISTICS										
DATE	OPP	RECs	YDS	AVG.	LG	TD				
09/10	at Houston	0	0	0.0	0	0				
09/17	vs. Tennessee	2	13	6.5	11	0				
09/24	vs. Baltimore	1	13	13.0	13	0				
10/01	at New York Jets	1	10	10.0	10	0				
10/08	at Pittsburgh	1	4	4.0	4	0				
10/15	vs. LA Rams	1	7	7.0	7	0				
10/22	at Indianapolis BYE WEEK	2	64	32.0	52	0				
11/05 11/12 11/19 11/26 12/03 12/10 12/17 12/24 12/31	vs. Cincinnati vs. LA Chargers at Cleveland at Arizona vs. Indianapolis vs. Seattle vs. Houston at San Francisco at Tennessee	3	47	15.7	37	0				
2017 to	tals:	11	158	14.4	52	0				

Additional Statistics: one special teams tackle

AARON COLVIN

22

AARON COLVIN

CORNERBACK 6-0 193 LBS. **OKLAHOMA** BORN OCTOBER 2, 1991 TULSA, OKLAHOMA ACQ: 4TH ROUND OF 2014 DRAFT (114TH) EXP: 4TH YEAR



TRANSACTIONS

Originally drafted by Jacksonville in the fourth round (114th overall) of the 2014 draft ... Placed on injured reserve on 12/23/16

PRO (Games played/started - 40/21)

- Since 2015, his 5.0 sacks are most in the NFL by a CB and tied for the most by a defensive back (K.C.'s Ron Parker)
- Began rookie season on reserve/physically unable to perform list after suffering an ACL injury while playing for the Jaguars coaching staff on the South squad at the Senior Bowl in 2014

- - 9/17 vs. TEN: Recorded three solo tackles
 - 9/24 vs. BAL: Recorded one solo tackle and one pass defensed
 - 10/1 at NYJ: Recorded three tackles (two solo)
 - 10/8 at PIT: Tied for the team lead with 10 tackles (nine solo) and also recorded two tackles for a loss
 - 10/15 vs LAR: Recorded two solo tackles, one tackle for a loss and a fumble recovery
 - 10/22 at IND: Started at CB in the nickel package and recorded two tackles (one solo)
 - 11/5 vs. CIN: Recorded one solo tackle

2016 (w/ JAX - 10/4)

Missed the first four games of the season on the Reserve/Suspended by the Commissioner list

- 10/16 at CHI: Made his season debut, posting five solo tackles, including one tackle for loss
- 10/23 vs. OAK: Tallied three solo tackles at CB
- 10/27 at TEN: Started at LCB and made two tackles (one solo)
- 11/6 at K.C.: Saw action at CB and made seven tackles (five solo)
- 11/13 vs. HOU: Saw action at CB and registered a seven-yard sack
- 11/20 at DET: Started at CB and recorded two solo tackles before exiting the game with a concussion
- 11/27 at BUF: Saw action at CB and on special teams
- 12/4 vs. DEN: Saw action at CB and made one solo tackle
- 12/11 vs. MIN: Started at CB and made one tackle
- 12/18 at HOU: Started at CB before exiting the game with an ankle injury

2015 (w/ JAX - 16/15)

Started in 15 of 16 games at RCB, totaling 73 tackles (60 solo), seven passes defensed, six tackles for loss and 4.0 sacks ... His 4.0 sacks are the most by an NFL DB since Roman Harper's 7.5 sacks in 2011 and the most by a Jaguars DB since Aaron Beasley's 5.0 sacks in 2000 (Colvin's 4.0 sacks are the second-most by a Jaguars DB in franchise history)
• 9/20 vs. MIA: Made six tackles (five solo)

- 10/4 at IND: Started at RCB, recording six tackles (five solo), including two tackles for loss, and his first career sack
- 10/11 at T.B.: Started at RCB, tallying five tackles (five solo) and one sack • 10/25 vs. BUF: Made six tackles (six solo), including a sack-fumble that DE Chris Clemons returned for a TD ... Recorded the game-clinching PBU with 57
- seconds remaining in the game to force a turnover on downs • 11/8 at NYJ: Made a season-high eight tackles (four solo), including one tackle for loss
- 11/19 vs. TEN: Started at RCB, making seven tackles (seven solo), three passes defensed and one sack
- 12/27 at N.O.: Started at RCB and made a season-high nine tackles (five solo)

2014 (w/ JAX - 6/1)

Saw action in six games as a rookie and totaled 25 tackles (21 solo), two passes defensed, two QB hits and one fumble recovery ... Placed on the reserve/physically unable to perform list on Aug. 26 and was activated to 53-man roster on Nov. 11

- 11/23 at IND: Made NFL debut and saw action at CB and on special teams ... Finished with one solo tackle
- 11/30 vs. NYG: Saw extensive action at CB ... Scored a TD on a 41-yard fumble return in the fourth quarter, his first career score ... It marked the fifth-longest fumble recovery for a touchdown in team history and longest since 2007 (77 yards, Daryl Smith, Oct. 14 vs. Houston)
- 12/7 vs. HOU: Registered five tackles (four solo) and added one special teams tackĺe

- 12/18 vs. TEN: Posted a career-high seven solo tackles and one pass defensed COLLEGE (at Oklahoma, 2010-13)
- Four-year letterman
- Appeared in 50 games with 36 starts
- Career totals include 234 tackles (170 solo), 15 tackles for a loss, 3.5 sacks,
- five INTs, one forced fumble, three fumble recoveries and 23 passes defensed
- Started 35 of his last 36 games
- Named a semifinalist for the Thorpe Award as a senior, given to the top defensive back in college football
- Was All-Big 12 first-team selection by coaches, AP and the San Antonio Express-News Majored in communications
- Attended Owasso (Okla.) High School
- Son of Bryant and Lisa Colvin
- Twitter handle is @AColvin_22

	REGULAR SEASON CAREER STATISTICS										
	727										
YEAR	TEAM	GP/GS	TKL	S0L0	ASST	SACKS	FF	FR	PD	INT	
2014	JAX	6/1	25	21	4	0.0	0	1	2	0	
2015	JAX	16/15	73	60	13	4.0	1	0	7	0	
2016	JAX	10/4	22	18	4	1.0	0	0	0	0	
2017	JAX	8/1	23	20	3	0.0	0	1	1	0	
NFL to	als: 3 yrs.	40/21	144	120	24	5.0	1	2	10	0	

	CAREER HIGHS	
	GAME	SEASON
Tackles:	10 (10/8/17 at PIT)	73 (2015)
Sacks:	1.0 (five times, last: 11/13/16 vs. HOU)	4.0 (2016)
Passes defensed:	3 (11/19/15 vs. TEN)	7 (2015)
Forced fumbles:	1 (10/25/15 vs. BUF)	1 (2015)
Fumble recoveries:	1 (twice, last: 10/15/17 vs. LAR)	1 (2014 & 17)

An												
2017 GAME-BY-GAME STATISTICS												
DATE	OPP	TKL	SOLO	ASST	SACKS	FF	FR	PD	INT			
09/10	at Houston	1	1	0	0.0	0	0	0	0			
09/17	vs. Tennessee	3	3	0	0.0	0	0	0	0			
09/24	vs. Baltimore	1	1	0	0.0	0	0	1	0			
10/01	at New York Jets	3	2	1	0.0	0	0	0	0			
10/08	at Pittsburgh	10	9	1	0.0	0	0	0	0			
10/15	vs. LA Rams	3	2	1	0.0	0	1	0	0			
10/22	at Indianapolis BYE WEEK	2	1	1	0.0	0	0	0	0			
11/05	vs. Cincinnati	1	1	0	0.0	0	0	0	0			
11/12	vs. LA Chargers											
11/19	at Cleveland											
11/26	at Arizona											
12/03	vs. Indianapolis											
12/10	vs. Seattle											
12/17	vs. Houston											
12/24	at San Francisco											
12/31	at Tennessee											
2017 to	tals:	23	20	3	0.0	0	1	1	0			

GE .	2016 GAME-BY-GAME STATISTICS											
DATE	OPP	TKL	S0L0	ASST	SACKS	FF	FR	PD	INT			
09/11	vs. Green Bay											
09/18	at San Diego											
09/25	vs. Baltimore											
10/02	vs. Indianapolis											
	BYE WEEK											
10/16	at Chicago	5	5	0	0.0	0	0	0	0			
10/23	vs. Oakland	3	3	0	0.0	0	0	0	0			
10/27	at Tennessee	2	1	1	0.0	0	0	0	0			
11/06	Kansas City	7	5	2	0.0	0	0	0	0			
11/13	vs. Houston	1	1	0	1.0	0	0	0	0			
11/20	at Detroit	2	2	0	0.0	0	0	0	0			
11/27	at Buffalo	0	0	0	0.0	0	0	0	0			
12/04	vs. Denver	1	1	0	0.0	0	0	0	0			
12/11	vs. Minnesota	1	0	1	0.0	0	0	0	0			
12/18	at Houston	0	0	0	0.0	0	0	0	0			
12/24	vs. Tennessee				IR							
01/01	at Indianapolis				IR							
2016 to	2016 totals: 22 18 4 1.0 0 0 0 0											

AARON COLVIN

2015 GAME-BY-GAME STATISTICS												
DATE	OPP	TKL	S0L0	ASST	SACKS	FF	FR	PD	INT			
09/13	vs. Carolina	2	1	1	0.0	0	0	0	0			
09/20	vs. Miami	6	5	1	0.0	0	0	0	0			
09/27	at New England	2	2	0	0.0	0	0	0	0			
10/04	at Indianapolis	6	5 5	1	1.0	0	0	0	0			
10/11	at Tampa Bay	6	5	1	1.0	0	0	0	0			
10/18	vs. Houston	4	4	0	0.0	0	0	0	0			
10/25	vs. Buffalo BYE WEEK	6	6	0	1.0	1	0	1	0			
11/08	at N.Y. Jets	8	4	4	0.0	0	0	0	0			
11/15	at Baltimore	4	3	1	0.0	0	0	0	0			
11/19	vs. Tennessee	7	7	0	1.0	0	0	3	0			
11/29	vs. San Diego	3	3	0	0.0	0	0	1	0			
12/06	at Tennessee	0	0	0	0.0	0	0	1	0			
12/13	vs. Indianapolis	2	2	0	0.0	0	0	0	0			
12/20	vs. Atlanta	3	3	0	0.0	0	0	0	0			
12/27	at New Orleans	9	5	4	0.0	0	0	0	0			
01/03 at Houston 5 4 1 0.0 0 (1	0			
2015 tot		73	60	13	4.0	1	0	7	0			
	001		E DV O		ATIOTICO							

E	2014 GAME-BY-GAME STATISTICS													
DATE	OPP	TKL	SOL0	ASST	SACKS	FF	FR	PD	INT					
09/07	at Philadelphia				PUP									
09/14	at Washington				PUP									
09/21	vs. Indianapolis				PUP									
09/28	at San Diego				PUP									
10/05	vs. Pittsburgh				PUP									
10/12	at Tennessee				PUP									
10/19	vs. Cleveland				PUP									
10/26	vs. Miami				PUP									
11/02	at Cincinnati				PUP									
11/09	vs. Dallas				PUP									
	BYE WEEK													
11/23	at Indianapolis	1	1	0	0.0	0	0	0	0					
11/30	vs. N.Y. Giants	4	3	1	0.0	0	1	1	0					
12/07	vs. Houston	5	4	1	0.0	0	0	0	0					
12/14	at Baltimore	4	4 3	1	0.0	0	0	0	0					
12/18	vs. Tennessee	7	7	0	0.0	0	0	1	0					
12/28	at Houston	4	3	1	0.0	0	0	0	0					
2014 tota	ıls:	25	21	4	0.0	0	1	2	0					

MARCELL DAREUS

MARCELL DAREUS **DEFENSIVE TACKLE** 6-3 331 LBS **ALABAMA** 2014 2015 **BORN MARCH 13, 1990** BIRMINGHAM, ALABAMA ACQ: TRADE (BUFFALO) 2017 EXP: 7TH YEAR



TRANSACTIONS

Originally drafted by Buffalo in the first round (third overall) in the 2011 draft ... Traded to Jacksonville for a 2018 sixth-round draft pick on 10/28/17

PRO (Games played/started - 92/85)

- Earned All-Pro honors in 2014
- Selected to the Pro Bowl in 2014 and 2015
- His 34.5 sacks are the fourth most among defensive lineman in the NFL from 2011-2016

2017 (w/ BUF, JAX - 6/0)

Appeared in five games with Buffalo prior to his trade to Jacksonville and totaled eight tackles (four solo), one sack and two tackles for a loss

• 11/5 vs. CIN: Made his Jaguars debut and recorded three solo tackles

2016 (w/ BUF - 8/7)

Appeared in eight games with seven starts and recorded 39 tackles (24 solo), five tackles for a loss, 3.5 sacks and one pass defensed

Started all 15 games he appeared in and totaled 51 tackles (38 solo), nine tackles for a loss and two sacks

2014 (w/ BUF - 15/15)

Started all 15 games he appeared in under current Jaguars Head Coach Doug Marrone and totaled 49 tackles (36 solo), 12 tackles for a loss, a career high 10 sacks, one pass defensed and one forced fumble

2013 (w/ BUF - 16/14)

Appeared in all 16 games under current Jaguars Head Coach Doug Marrone, starting 14 and recorded a career high 71 tackles (46 solo), eight tackles for a loss, 7.5 sacks, three passes defensed and one forced fumble

2012 (w/ BUF - 16/16)

Started in all 16 games and recorded 39 tackles (26 solo), five tackles for a loss, 5.5 sacks, six passes defensed and one fumble recovery

2011 (w/ BUF - 16/15)

Appeared in all 16 games, starting 15 and totaled 43 tackles (32 solo), nine tackles for a loss, 5.5 sacks, two passes defensed and one fumble recovery

COLLEGE (at Alabama, 2008-10)

- Appeared in 33 career games, totaling 39 tackles (27 solo), 20 tackles for loss and 11 sacks.
- Won the BCS National Championship in 2010 and was named the game's defensive

PERSONAL

- Totaled 117 tackles and 20 sacks as a senior, and also returned a fumble for a touchdown
- Attended Huffman (Ala.) High School
 ASWA All-State honorable mention, listed on the Atlanta Journal-Constitution's Super Southern 100 and the Mobile Press-Register Elite 18.

11.4		RFGI	IIAR S	FASON	CARE	ER STATI	STIC	S			
4	777		7		71111	11.	<u> </u>	_			
YEAR	TEAM	GP/GS	TKL	SOL0	ASST	SACKS	FF	FR	PD	TFL	INT
2011	BUF	16/15	43	32	11	5.5	0	1	2	9	0
2012	BUF	16/16	39	26	13	5.5	0	1	6	5	0
2013	BUF	16/14	71	46	25	7.5	1	0	3	8	0
2014	BUF	15/15	49	36	13	10.0	1	0	1	12	0
2015	BUF	15/15	51	38	13	2.0	0	0	0	5	0
2016	BUF	8/7	39	24	15	3.5	0	0	1	5	0
2017	BUF	5/3	8	4	4	1.0	0	0	0	2	0
2017	JAX	1/0	3	3	0	0.0	0	0	0	0	0
NFL to	tals: 7 yrs.	92/85	303	209	94	35.0	2	2	13	46	0

	CAREER HIGHS	
	GAME	SEASON
Tackles:	8 (two times; last: 11/12/16 vs. JAX)	71 (2013)
Sacks:	3.0 (two times; last: 11/9/14 vs. KC)	10.0 (2014)
Forced fumbles:	1 (two times; last: 10/5/14 at DET)	1 (2013 & 2014)
Fumble recoveries:	1 (two times; last: 10/7/14 at S.F.)	1 (2011 & 2012)

2017 GAME-BY-GAME STATISTICS											
DATE OPP	TKL	SOLO	ASST	SACKS	FF	FR	PD	TFL	INT		
09/10* vs. New York Jets	0	0	0	0.0	0	0	0	0	0		
09/17* at Carolina	1	0	1	0.0	0	0	0	0	0		
09/24* vs. Denver	0	0	0	0.0	0	0	0	0	0		
10/01* at Atlanta	0	0	0	0.0	0	0	0	0	0		
10/08* at Cincinnati BYE WEEK	2	1	1	1.0	0	0	0	1	0		
10/22* vs. Tampa Bay BYE WEEK	5	3	2	0.0	0	0	0	1	0		
11/05 vs. Cincinnati 11/12 vs. LA Chargers 11/19 at Cleveland 11/26 at Arizona 12/03 vs. Indianapolis 12/10 vs. Seattle 12/17 vs. Houston 12/24 at San Francisco 12/31 at Tennessee	3	3	0	0.0	0	0	0	0	0		
2017 totals:	11	7	4	1.0	0	0	0	2	0		

^{*} spent first seven weeks with Buffalo

SHELDON DAY

12/10 vs. Seattle

12/17 vs. Houston


12/31 at Tennessee

12/24 at San Francisco

92

SHELDON DAY

DEFENSIVE TACKLE
6-1 294 LBS.
NOTRE DAME
BORN JULY 1, 1994
INDIANAPOLIS, INDIANA
ACQ: 4TH ROUND OF 2016 DRAFT (103RD)
EXP: 2ND YEAR



TRANSACTIONS

Originally drafted by Jacksonville in the fourth round (103rd overall) of the 2016
 NEI Draft

PRO (Games played/started - 22/0)

Rookie DT who made his rookie debut in the team's season opener in 2016

2017 (w/ JAX - 6/0)

- 9/10 at HOU: Saw action at DT and assisted on one tackle
- 9/17 vs. TEN: Inactive
- 9/24 vs. BAL: Saw action at DT
- 10/1 at NYJ: Assisted on one tackle
- 10/8 at PIT: Saw action at DT and on special teams
- 10/15 vs LAR: Saw action at DT and on special teams
- 10/22 at IND: Recorded one solo tackle, one sack, one tackle for a loss and one pass defensed
- 11/5 vs. CIN: Inactive

2016 (w/ JAX - 16/0)

- 9/11 vs. G.B.: Made his Jaguars debut and played seven snaps at DT and one on special teams
- 9/18 at S.D.: Saw action at DT and made one solo tackle for loss
- 9/25 vs. BAL: Saw action at DT, making his first career tackle, and on special teams
- 10/2 vs. IND: Played 17 snaps at DT and had one tackle for loss
- 10/16 at CHI: Saw action at DT and on special teams
- 10/23 vs. OAK: Saw action at DT and on special teams
- 10/27 at TEN: Saw action at DT and recorded one tackle for loss
- 11/6 at K.C.: Saw action at DT
- 11/13 vs. HOU: Saw action at DT and on special teams
- 11/20 at DET: Saw action at DT and on special teams
- 11/27 at BUF: Saw action at DT and on special teams
- 12/4 vs. DEN: Saw action at DT and on special teams
 12/11 vs. MIN: Saw action at DT and made one tackle
- 12/18 at HOU: Saw action at DT and made one solo tackle
- 12/24 vs. TEN: Saw action at DT and made his first career sack on QB Marcus Mariota
- 1/1 at IND: Saw action at DT and assisted on one tackle

COLLEGE (at Notre Dame, 2012-15)

As a senior, named season-long captain at the end of camp ... Registered 45 tackles (33 solo), 15.5 tackles for loss, 4.0 sacks, four passes defended and two forced fumbles ... His 15.5 tackles for loss were the most by a Notre Dame player since **Derek Landri** in 2006 ... Recorded at least one tackle for loss in 11 of the team's 13 games ... As a junior, registered 40 tackles (24 solo), 7.5 tackles for loss, one sack, nine quarterback hurries, two passes defensed and two fumble recoveries ... Played in all 13 games as a true freshman

PERSONAL

- Son of David Day and Carol Boyd
- Attended Warren Central (Indianapolis) High School
- Second-team selection on SI.com High School All-America team
- Ranked the sixth-best defensive tackle in the country and the 50th-best player in his class by Scout.com
- Runner-up for 2011 Indiana Mr. Football award as chosen by the Indiana Football Coaches Association
- Made 55 tackles, 12 for loss, nine sacks, 12 quarterback pressures and two fumble recoveries as a senior

REGULAR SEASON CAREER STATISTICS												
YEAR	TEAM	GP/GS	TKL	S0L0	ASST	ST	SACKS	FF	FR	PD	TFL	
2016	JAX	16/0	8	6	2	0	1.0	0	0	0	2	
2017	JAX	6/0	3	1	2	0	1.0	0	0	1	1	
NFL to	tals: 2 y	r. 22/0	11	7	4	0	2.0	0	0	1	3	

Æ		2U17	GAME-	RA-PAV	ME SIA					
DATE	OPP	TKL	S0L0	ASST	ST	SACKS	FF	FR	PD	TFL
09/10	at Houston	1	0	1	0	0.0	0	0	0	0
09/17	vs. Tennessee				Inactiv	re				
09/24	vs. Baltimore	0	0	0	0	0.0	0	0	0	0
10/01	at New York Jets	1	0	1	0	0.0	0	0	0	0
10/08	at Pittsburgh	0	0	0	0	0.0	0	0	0	0
10/15	vs. LA Rams	0	0	0	0	0.0	0	0	0	0
10/22	at Indianapolis BYE WEEK	1	1	0	0	1.0	0	0	1	1
11/05	vs. Cincinnati				Inactiv	re				
11/12	vs. LA Chargers									
11/19	at Cleveland									
11/26	at Arizona									
12/03	vs. Indianapolis									

2017 t	otals:	3	1	2	0	0.0	0	0	1	1
E	2	:016 G	AME-BY	-GAME	STAT	ISTICS				
DATE	OPP	TKL	S0L0	ASST	ST	SACKS	FF	FR	PD	TFL
09/11	vs. Green Bay	0	0	0	0	0.0	0	0	0	0
09/18	at San Diego	1	1	0	0	0.0	0	0	0	1
09/25	vs. Baltimore	1	1	0	0	0.0	0	0	0	0
10/02	vs. Indianapolis	1	1	0	0	0.0	0	0	0	1
	BYE WEEK									
10/16	at Chicago	0	0	0	0	0.0	0	0	0	0
10/23	vs. Oakland	0	0	0	0	0.0	0	0	0	0
10/27	at Tennessee	1	1	0	0	0.0	0	0	0	1
11/06	at Kansas City	0	0	0	0	0.0	0	0	0	0
11/13	vs. Houston	0	0	0	0	0.0	0	0	0	0
11/20	at Detroit	0	0	0	0	0.0	0	0	0	0
11/27	at Buffalo	0	0	0	0	0.0	0	0	0	0
12/04	vs. Denver	0	0	0	0	0.0	0	0	0	0
12/11	vs. Minnesota	1	0	1	0	0.0	0	0	0	0
12/18	at Houston	1	1	0	0	0.0	0	0	0	0
12/24	vs. Tennessee	1	1	0	0	1.0	0	0	0	1
01/01	at Indianapolis	1	0	1	0	0.0	0	0	0	0
2016 t	otals:	8	6	2	0	1.0	0	0	0	4

LEONARD FOURNETTE

27 LEONARD FOURNETTE

RUNNING BACK 6-0 228 LBS. LOUISIANA STATE BORN JANUARY 18, 1995 NEW ORLEANS, LOUISIANA ACQ: FIRST ROUND OF 2017 DRAFT (4TH) **EXP: ROOKIE**



TRANSACTIONS

Drafted by Jacksonville in the first round (fourth overall) in the 2017 draft

PRO (Games played/started - 6/6)

- Became the first player in Jaguars history to rush for at least 100 yards in his NFL debut and also became the eighth player in NFL history to register at least 100 rushing yards, one-plus rushing TD and three-plus receptions in their
- First player in franchise history to score a scrimmage TD in each of his first five career games and fifth all-time in NFL history to achieve the feat
- At 22 years and 263 days old, Fournette is the youngest player in NFL history with
- a rushing TD of at least 90 yards (10/8 at PIT)
- Joins New England's Robert Edwards (1998) as the only rookies in NFL history to score a TD in each of their team's first six games of the season.
- · Rushed 130 times for 596 yards, including six rushing TDs, in his first six game,
- which marks the most rushing yards by a Jaguars rookie through six career games

 Became the fifth player in NFL history to rush for at least 550 yards and six rushing TDs through six career games.
- The only non-QB in the NFL responsible for at least one TD to achieve the feat in each of the first six games of this season

- 2017 (w/ JAX 6/6)
 9/10 at HOU: Started at RB and made his NFL debut ... Rushed 26 times for 100 yards and one TD and tied for the team lead with three receptions for 24 yards ... Became the first player in Jaguars history to rush for at least 100 yards in his NFL debut and also became the eighth player in NFL history to register at least 100 rushing yards, one-plus rushing TD and three-plus receptions in their
 - 9/17 vs. TEN: Rushed 14 times for 40 yards and one TD, while adding two receptions for 21 yards
 - 9/24 vs. BAL: Rushed 17 times for 59 yards and one TD and recorded three receptions for 21 yards
 - 10/1 at NYJ: Totaled 145 yards from scrimmage with a team-high 86 yards rushing on 24 carries and led the team with 59 yards receiving on four receptions, including his first career TD reception
 10/8 at PIT: Rushed 28 times for 181 yards and two TDs, including a long TD run of 90 yards, which is the longest regular-season rush in franchise history ...
 - Also recorded one reception for three yards
 - 10/15 vs LAR: Rushed 21 times for 130 yards with one TD, including a long TD run of 75 yards ... Also recorded two receptions for eight yards • 10/22 at IND: Inactive (ankle)

 - 11/5 vs. CIN: Inactive

COLLEGE (at LSU, 2014-16)

- Set or tied 23 school records during his career (eight single-season, five single-game, seven bowl and three career)
- Finished career ranked fourth in LSU history with 3,830 rushing yards in only 32
- Ranks second in school history in all-purpose yards per game (155.7), third in overall TDs (42), fourth in rushing TDs (40) and all-purpose yards (4,981) and seventh in scoring (252)
 • Holds LSU career records for yards per play (6.2), rushing yards per game (119.7),
- 200-yard rushing games (five) and consecutive 100-yard rushing games (nine)
- Cracked the 100-yard mark 19 of his 32 games played and went over 200 yards a school-record five times
- Fastest player in LSU history to reach 2,000 and 3,000 yards
- Only player in school history to rush for 1,000 yards in each of his first two seasons

2016 (Junior)Limited for most of the season due to an ankle injury suffered in training camp ... Rushed for 100 or more yards in the first four games that he played ... Earned Second-Team All-SEC honors from the league's coaches and the Associated Press

- 9/3 vs. Wisconsin: Opened the season with 138 yards
- 9/17 vs. Mississippi State: Tallied 147 rushing yards and two TDs
 10/22 vs. Mississippi: Set the single-season school record with 284 yards and three TDs on 16 carries ... His 17.8 yards per carry mark set a single-game school
- 11/12 at Arkansas: Posted three rushing TDs

Consensus first-team All-American ... Led the SEC and nation in rushing with 162.8 yards per game ... Finished the season with 1,953 rushing yards and 22 TDs - both single-season school records ... Tied the school record with 10 games of at least 100 rushing yards and set LSU mark with four 200-yard games ... Became the fastest player in LSU history to reach 1,000 rushing yards in a season (five games), becoming only the 10th player in FBS history to achieve the feat in the fifth game of the season ... Tallied 834 rushing yards in the first four games, the most in LSU history and the most by an FBS player through four games since at least 2000 ... Led SEC and ranked among the top five in the nation in all-purpose yards (183.8 yards per game) and tied for first in the league in scoring with 11.5 points per contest

• 9/12 at Mississippi State: Posted then-career highs with 28 carries, 159 rushing yards and three rushing TDs

• 9/19 vs. Auburn: Rushed for 228 yards and tied a career high with three TDs on 19 carries

• 9/26 at Syracuse: Set a career high with 244 rushing yards, the most by an LSU player on the road and third-most overall, and registered three TDs

• 10/3 vs. Eastern Michigan: Tallied 233 rushing yards and three TDs, becoming the first player in SEC history to rush for 200-plus yards in three consecutive games
• 10/10 vs. South Carolina: Posted 20 rushes for 158 yards (7.9 avg.), including

an 87-yard TD

• 12/29 vs. Texas Tech: Capped season with an NCAA bowl record-tying five TDs (four rushing, one receiving) to go along with 212 rushing yards

Set a school freshman rushing record with 1,034 yards ... Led the SEC in all-purpose yards per game (137.4) ... Ranked sixth in the SEC in rushing with 79.5 per game and was fourth in kickoff returns with a 26.0 average ... Posted five 100-yard rushing games ... In the six games he started, rushed for 100 yards or more four times and averaged 98.5 yards and one TD in each of those contests

• 10/11 at Florida: Posted 140 rushing yards, the most by an LSU true freshman RB

since 2003, and two TDs

HIGH SCHOOL

A four-year starting running back at St. Augustine (La.)

• Listed as the No. 1 overall prospect by ESPN.com and Scout.com

• Named the USA Today National Offensive Player of the Year and a member of the All-USA First Team

• Selected to the Parade All-America first team

 Awarded the 2013 and 2014 Louisiana Gatorade Player of the Year awards, the first player in the state to win it twice

• Finished his high school career with 7,619 rushing yards and 88 rushing TDs

PERSONAL

2017 totals:

- Parents are Leonard and Lory Fournette
- Brother, Lanard, is a member of the LSU football team
- Has a daughter, Lyric, and one son, Leonard IV

		REC	GUL/	AR SE	ASO	N CAR	EER	STAT	ISTICS						
RUSHING								RECEIVING							
YEAR	TEAM	GP/	'GS	NO	YDS	AVG	LG	TD	NO	YDS	AVG	LG	TD		
2017	JAX	6/	6	130	596	4.6	90t	6	15	136	9.1	28	1		
Carpor	totale: 1 vr	6/	6	120	506	4.6	0 O+	6	15	126	0 1	20	1		

2017 GAME-BY-GAME STATISTICS											
			F	RUSHI	NG			REC	EIVING		
DATE	GAME	NO	YDS	AVG	LG	TD	NO	YDS	AVG	LG	TD
09/10	at Houston	26	100	3.8	17	1	3	24	8.0	12	0
09/17		14	40	2.9	7	1	2	21	10.5	11	0
09/24	vs. Baltimore	17	59	3.5	15	1	3	21	7.0	10	0 1
10/01	at New York Jets	24	86	3.6	11	0	4	59	14.8	28	1
	at Pittsburgh	28	181	6.5	90t	2	1	3	3.0	3	0
10/15	vs. LA Rams	21	130	6.2	75t	1	2	8	4.0	6	0
10/22	at Indianapolis				Ir	active					
	BYE WEEK										
	vs. Cincinnati				Ir	active					
	vs. LA Chargers										
	at Cleveland										
	at Arizona										
	vs. Indianapolis										
	vs. Seattle										
	vs. Houston										
	at San Francisco										
12/31	at Tennessee										

130 596 4.6 90t 6


15 136

9.1 28

DANTE FOWLER JR.

DANTE FOWLER JR.

DEFENSIVE END 6-3 255 LBS **FLORIDA** BORN AUGUST 3, 1994 ST. PETERSBURG, FLORIDA ACQ: 1ST ROUND OF 2015 DRAFT (3RD) EXP: 3RD YEAR



TRANSACTIONS

Originally drafted by Jacksonville in the first round (third overall) of the 2015 draft ... Placed on injured reserve on 8/29/15

PRO (Games played/started - 24/1)
First defensive player selected in the 2015 NFL Draft

· Second-highest defensive player drafted in Jaguars history (LB Kevin Hardy was selected 2nd overall in 1996)

• Joined RB Fred Taylor (9th, 1998), S Reggie Nelson (21st, 2007) and DE Derrick Harvey (8th, 2008) as the only players in franchise history to be drafted out of the University of Florida in the first round

• Joins Harvey as the only DEs selected in the first round in franchise history

• Ninth player selected by the Jaguars from the University of Florida, the most of any college/university in franchise history

Became third Florida DE in last three years to be drafted in first round

- 2017 (w/ JAX 8/0)
 9/10 at HOU: Saw action at DE and recorded three solo tackles, one tackle for a loss, one sack, one forced fumble and returned one fumble 53 yards for a score • 9/17 vs. TEN: Saw action at DE
 - 9/24 vs. BAL: Recorded two solo tackles, one sack and one tackle for a loss

• 10/1 at NYJ: Recorded three solo tackles, one sack, one tackle for a loss and one forced fumble

10/8 at PIT: Recorded one solo tackle, one sack and one tackle for a loss

• 10/15 vs LAR: Saw action at DE

• 10/22 at IND: Recorded four tackles (three solo), 1.5 sacks and one tackle for a

• 11/5 vs. CIN: Saw action at DE and helped limit CIN to 29 yards rushing

2016 (w/ JAX - 16/1) Made his NFL debut in the team's season opener

- 9/11 vs. G.B.: Started at LEO and made three tackles (two solo) and one tackle for loss
- 9/18 at S.D.: Recorded a career-high six tackles (five solo), including 2.0 sacks • 9/25 vs. BAL: Saw action at LEO and made one solo tackle and recorded his first
- career pass defensed • 10/2 vs. IND: Saw action at LEO and made two solo tackles ... Posted two QB hurries, one of which resulted in Yannick Ngakoue's first-quarter INT after he tipped
- QB Andrew Luck's attempt • 10/16 at CHI: Saw action at LEO and made one solo tackle

• 10/23 vs. OAK: Tallied two solo tackles at LEO

• 10/27 at TEN: Saw action at LEO and totaled two tackles

- 11/6 at K.C.: Saw action at LEO, making four tackles (one solo) and was credited with 0.5 sack
- 11/13 vs. HOU: Saw action at LEO and made one solo tackle
- 11/20 at DET: Saw action at LEO and made one solo tackle for loss

• 11/27 at BUF: Saw action at LEO and made one tackle

- 12/4 vs. DEN: Saw action at LEO and made four solo tackles, including one tackle for loss
- 12/11 vs. MIN: Saw action at LEO and made one solo tackle
- 12/18 at HOU: Saw action at LEO before exiting the game with a hip pointer
- 12/24 vs. TEN: Tallied two solo tackles, along with 1.0 sack, two passes defensed
- 1/1 at IND: Saw action at LEO and assisted on one tackle, recorded 0.5 sack, one pass defensed and two QB hits

2015 (w/ JAX - IR)

• Suffered a torn ACL on May 18, 2015 in Jaquars rookie mini-camp and was placed on IR on August 29, 2015

COLLEGE (at Florida, 2012-14)

- Declared for the NFL Draft following his junior season
- Played in 37 games with 25 starts
- Career totals included 140 tackles (73 solo), 34 tackles for loss, 14.5 sacks, five forced fumbles, two fumble recoveries and two passes defensed
- Started the final 24 games of his career
- Served as a team captain his junior season and two games as a sophomore

- Attended Lakewood Senior (St. Petersburg, Fla.) High School, where he played for Head Coach Cory Moore
- A five-star prospect ranked as the No. 3 weakside defensive side and No. 28 recruit overall by Rivals.com
- Ranked in the Rivals100 national list (No. 28), as well as the ESPN 150 national list (No. 71)
- Named an Honorable Mention All-American by Sports Illustrated
- Also competed as a shot putter, recording a top-throw of 14.32 meters
 Son of Lanora and Dante Fowler Sr.
- Has one son, Dante Fowler III, who is three years old
- Has two younger brothers, Donterio and Cam'Ron
- Twitter handle is @DanteFowler

REGULAR SEASON CAREER STATISTICS											
YEAR 2015	TEAM Jax	GP/GS	TKL	SOL0	ASST	ST TR	SACKS	FF	FR	PD	TFL
2016	JAX	16/1	32	23	9	0	4.0	0	0	5	6
2017	JAX	8/0	13	12	1	0	5.5	2	1	0	5
NFL to	NFL totals: 3 vrs. 24/1 45 35 10 0 9.5 2 1 5 11										

	CAREER HIGHS	
	GAME	SEASON
Tackles:	6 (9/18/16 at SD)	32 (2016)
Sacks:	2.0 (9/18/16 at SD)	5.5 (2017)
Forced fumbles:	1 (twice; last: 10/1/17 at NYJ)	2 (2017)
Fumble recoveries:	1 (9/10/17 at HOU)	1 (2017)
	2017 GAME-BY-GAME STATIS	TICS
DATE ORD	TVI COLO ACCT CT	CACKS EE ED DD TEL

	2017 GAME-BY-GAME STATISTICS											
DATE	OPP	TKL	S0L0	ASST	ST	SACKS	FF	FR	PD	TFL		
09/10	at Houston	3	3	0	0	1.0	1	1	0	1		
09/17	vs. Tennessee	0	0	0	0	0.0	0	0	0	0		
09/24	vs. Baltimore	2	2	0	0	1.0	0	0	0	1		
10/01	at New York Jets	2 3 1	3	0	0	1.0	1	0	0	1		
10/08	at Pittsburgh	1	1	0	0	1.0	0	0	0	1		
	vs. LA Rams	0	0	0	0	0.0	0	0	0	0		
10/22	at Indianapolis BYE WEEK	4	3	1	0	1.5	0	0	0	1		
11/12 11/19 11/26	vs. Cincinnati vs. LA Chargers at Cleveland at Arzona	0	0	0	0	0.0	0	0	0	0		
12/10	vs. Indianapolis vs. Seattle vs. Houston at San Francisco at Tennessee											
2017 t	otals:	13	12	1	0	5.5	2	1	0	5		

स	2016 GAME-BY-GAME STATISTICS												
DATE	OPP	TKL	SOLO	ASST	ST	SACKS	FF	FR	PD	TFL			
09/11	vs. Green Bay	3	2	1	0	0.0	0	0	0	1			
09/18	at San Diego	6	5	1	0	2.0	0	0	0	2			
09/25	vs. Baltimore	1	1	0	0	0.0	0	0	1	0			
10/02	vs. Indianapolis BYE WEEK	2	2	0	0	0.0	0	0	1	0			
10/16	at Chicago	1	1	0	0	0.0	0	0	0	0			
10/23	vs. Oakland	2	2	0	0	0.0	0	0	0	0			
10/27	at Tennessee	2	0	2	0	0.0	0	0	0	0			
11/06	at Kansas City	4	1	3	0	0.5	0	0	0	0			
11/13	vs. Houston	1	1	0	0	0.0	0	0	0	0			
11/20	at Detroit	1	1	0	0	0.0	0	0	0	1			
11/27	at Buffalo	1	0	1	0	0.0	0	0	0	0			
12/04	vs. Denver	4	4	0	0	0.0	0	0	0	1			
12/11	vs. Minnesota	1	1	0	0	0.0	0	0	0	0			
12/18	at Houston	0	0	0	0	0.0	0	0	0	0			
12/24	vs. Tennessee	2	2	0	0	1.0	0	0	2	1			
01/01	at Indianapolis	1	0	1	0	0.5	0	0	1	0			
2016 t	otals:	32	23	9	0	4.0	0	0	5	6			

TASHAUN GIPSON



TRANSACTIONS

Originally signed by Cleveland as an undrafted free agent on 5/9/12 ... Signed by Jacksonville as an unrestricted free agent on 3/10/16

- PRO (Games played/started 74/66)
 Earned first career Pro Bowl selection in 2014 after finishing second in NFL with six interceptions
- One of 10 players to register 15 or more INTs since 2012, joining CB Richard Sherman, DB Glover Quin, CB Patrick Peterson, S Reggie Nelson, CB Aqib Talib, CB Brent Grimes, CB Earl Thomas, CB Casey Hayward and CB Trumaine Johnson
- Ranks tied for third in the NFL among safeties with 18 interceptions

2017 (w/ JAX - 8/8)

- 9/10 at HOU: Started at FS and finished tied for second on the team with six tackles (four solo), two passes defensed and one interception, which he returned
- 9/17 vs. TEN: Started at FS and recorded two tackles (one solo)
- 9/24 vs. BAL: Started at FS and recorded three solo tackles
- 10/1 at NYJ: Started at FS and recorded seven solo tackles and one pass
- 10/8 at PIT: Started at FS and recorded six tackles (five solo), two passes defensed and two INTs, which ties a career high
- 10/15 vs LAR: Started at FS and recorded three tackles (two solo) and one
- 10/22 at IND: Started at FS and recorded four tackles (three solo)
- 11/5 vs. CIN: Started at FS and recorded three solo tackles

2016 (w/ JAX - 16/16)

Made his Jaguars debut during the team's season opener
• 9/11 vs. G.B.: Started at FS and made three solo tackles

- 9/18 at S.D.: Started at FS and made three solo tackles
- 9/25 vs. BAL: Registered his first INT with the Jaquars during the fourth quarter ... Also recorded three solo tackles
- 10/2 vs. IND: Started at FS and made one solo tackle
- 10/16 at CHI: Started at FS and made three solo tackles
- 10/23 vs. OAK: Started at FS and made two solo tackles
- 10/27 at TEN: Started at FS and made three tackles (two solo)
- 11/6 at K.C.: Started at FS
- 11/13 vs. HOU: Started at FS and tallied two solo tackles

- 11/13 vs. HUU: Started at FS and nade one solo tackle
 11/20 at DET: Started at FS and made one solo tackle
 11/27 at BUF: Started at FS and made two solo tackles
 12/4 vs. DEN: Started at FS and made two tackles (one solo)
 12/11 vs. MIN: Started at FS and made a season-high four solo tackles
- 12/18 at HOU: Started at FS and and made four tackles (three solo)
- 12/24 vs. TEN: Started at FS and made two solo tackles and one pass defensed
- 1/1 at IND: Started at FS and recorded a season-high six tackles (two solo)

2015 (w/ CLE - 13/13, 0/0)

Started 13 games, marking the third consecutive season in which he made 10-plus starts for the Browns ... Finished with 60 tackles (42 solo), two interceptions and two passes defensed ... Tackle total was his highest since registering 105 stops in 2013 ... Has recorded an interception in all four NFL seasons, including two-plus interceptions

- 9/13 at NYJ: Totaled five tackles (three solo) and his first interception of the season, which came against Jets QB Ryan Fitzpatrick in the second quarter
- 9/20 vs. TEN: Had eight tackles (five solo), his second-highest total in 2015
- 11/1 vs. ARI: Produced one solo (tackle) and intercepted Cardinals QB Carson Palmer in the third quarter
- 12/20 at SEA: Tallied a season-high nine tackles (five solo)

2014 (w/ CLE - 11/11, 0/0)

Selected to first Pro Bowl ... Started all 11 games at free safety and added 52 tackles, eight passes defensed, six interceptions, one forced fumble and one interception-return TD ... Finished second in the NFL with career-high six interceptions, despite missing final five games ... Interception total led the team and were the most by a Browns player since 2010 ... Became the first player to lead the Browns in interceptions in consecutive years since Earl Little from 2002-03 ... Helped Cleveland finish first in the NFL in opponent passer rating (74.1) and passes defensed (99)

- 9/14 vs. N.O.: During 26-24 victory, registered eight tackles and one interception, returning it for a career-long 62-yard TD
- 10/19 at JAX: Earned second career multiple-interception game, picking off Jaguars QB Blake Bortles twice
- 10/26 vs. OAK: After Raiders shifted out of initial FG formation picked off Raiders QB Matt Schaub and returned it 35 yards
- 11/2 vs. T.B.: Picked off Buccaneers QB Mike Glennon in end zone to thwart Tampa Bay scoring threat
- 11/6 at CIN: In 24-3 primetime win, recorded three tackles, one pass defensed and one forced fumble ... Member of Browns defense that limited Bengals to 79 net passing yards, second fewest by an NFL team in 2014
- 11/23 at ATL: Sustained knee injury in fourth quarter and was placed on injured reserve on 12/20

2013 (w/ CLE - 16/15, 0/0)

Started 15 of 16 games at free safety ... Totaled 105 tackles, five interceptions, his first career interception-return TD and 14 passes defensed

- 9/8 vs. MIA: Intercepted Dolphins QB Ryan Tannehill and returned it 29 yards
- 10/13 vs. DET: Intercepted Lions QB Matthew Stafford in end zone, returning it 35 yards ... Added eight tackles
- 10/20 at G.B.: Amassed a career-high 11 tackles and added one pass defensed
- 12/15 vs. CHI: Registered first multiple-interception game (two) and first interception-return TD ... In second quarter, grabbed his second interception of the game, returning it 44 yards

2012 (w/ CLE - 10/3, 0/0)

Appeared in 10 contests, with three starts ... Registered 29 tackles, one interception and one pass defensed ... Also accounted for four stops on special teams

• 12/9 vs. K.C.: Recorded his first career interception

- COLLEGE (at Wyoming, 2008-11)

 Four-year starter at the University of Wyoming and started all 50 career games

- Notched nine career interceptions, which ranked tied for fourth in school history
 As a senior, recorded 95 tackles and three interceptions
 Played 38 games at Wyoming in the same defensive backfield as his brother, Marcell, one of the primary reasons he chose to attend the school
- Graduated with a degree in communications after finishing his course work during the offseason in 2015

PERSONAL

- First name is pronounced tuh-SHAWN
- Has a son, Tashaun Jr., and daughter, Nala
- His father and all three brothers played Division I football, including his brother, Marcell, who was originally signed by the Minnesota Vikings as an undrafted free agent in 2011 ... His father played football at Arizona State
- One of six children
- Attended Kimball High School in Dallas, Texas
- Received all-state honorable mention laurels ... Named the 4A District 14 Dallas City League MVP and earned first-team all-district honors both as a cornerback and as a returner during his senior season
- Also lettered in basketball and track
- · Aspires to start an Alzheimer's awareness charity, as the disease has affected his family ... Works to help youth and provide them gifts during the holiday season
- Twitter handle is @Gipson_duos24

REGULAR SEASON CAREER STATISTICS											
YEAR TEAM	GP/GS	TKL	S0L0	ASST	INT	SACKS	FF	FR	PD		
2012 CLE	10/3	29	23	6	1	0.0	0	0	1		
2013 CLE	16/15	105	82	23	5	0.0	0	0	14		
2014 CLE	11/11	52	28	24	6	0.0	1	0	8		
2015 CLE	13/13	60	42	18	2	0.0	0	0	2		
2016 JAX	16/16	41	34	7	1	0.0	0	0	2		
2017 JAX	8/8	34	28	6	3	0.0	0	0	5_		
NFL totals: 6 yrs.	74/66	317	234	83	18	0.0	1	0	32		

	CAREER HIGHS	
	<u>GAME</u>	<u>SEASON</u>
Tackles:	11 (10/20/13 at G.B.)	95 (2013)
Interceptions:	2 (three times, last: 10/8/17 at PIT)	6 (2014)
Forced fumbles:	1 (11/6/14 at CIN)	1 (2014)
Passes defensed:	4 (9/29/13 vs. CIN)	11 (2013)

TASHAUN GIPSON

2017 GAME-BY-GAME STATISTICS										
DATE	OPP.	TKL	S0L0	ASST	INT	SACKS	FF	FR	PD	
09/10	at Houston	6	4	2	1	0.0	0	0	2	
09/17	vs. Tennessee	2	1	1	0	0.0	0	0	0	
09/24	vs. Baltimore	3	3	0	0	0.0	0	0	0	
10/01	at New York Jets	7	7	0	0	0.0	0	0	1	
10/08	at Pittsburgh	6	5	1	2	0.0	0	0	2	
10/15	vs. LA Rams	3	2	1	0	0.0	0	0	0	
10/22	at Indianapolis BYE WEEK	4	3	1	0	0.0	0	0	0	
11/12 11/19 11/26 12/03 12/10 12/17	vs. Cincinnati vs. LA Chargers at Cleveland at Arizona vs. Indianapolis vs. Seattle vs. Houston	3	3	0	0	0.0	0	0	0	
/	at San Francisco at Tennessee otals:	34	28	6	3	0.0	0	0	5	

2016 GAME-BY-GAME STATISTICS										
DATE	OPP.	TKL	S0L0	ASST	INT	SACKS	FF	FR	PD	
09/11	vs. Green Bay	3	3	0	0	0.0	0	0	0	
09/18	at San Diego	3	3	0	0	0.0	0	0	0	
09/25	vs. Baltimore	3	3	0	1	0.0	0	0	1	
10/02	vs. Indianapolis	1	1	0	0	0.0	0	0	0	
	BYE WEEK									
10/16	at Chicago	3	3	0	0	0.0	0	0	0	
10/23	vs. Oakland	2	2	0	0	0.0	0	0	0	
10/27	at Tennessee	3	2	1	0	0.0	0	0	0	
11/06	at Kansas City	0	0	0	0	0.0	0	0	0	
11/13	vs. Houston	2	2	0	0	0.0	0	0	0	
11/20	at Detroit	1	1	0	0	0.0	0	0	0	
11/27	at Buffalo	2	2	0	0	0.0	0	0	0	
12/04	vs. Denver	2	1	1	0	0.0	0	0	0	
12/11	vs. Minnesota	4	4	0	0	0.0	0	0	0	
12/18	at Houston	4	3	1	0	0.0	0	0	0	
12/24	vs. Tennessee	2	2	0	0	0.0	0	0	1	
01/01	at Indianapolis	6	2	4	0	0.0	0	0	0	
2016 t	2016 totals: 41 34 7 1 0.0 0 0 2									

H	2015 GAME-BY-GAME STATISTICS											
DATE	OPP.	TKL	S0L0	ASST	INT	SACKS	FF	FR	PD			
09/13	at N.Y. Jets	5	2	3	1	0.0	0	0	1			
09/20	vs. Tennessee	8	5	3	0	0.0	0	0	0			
09/27	vs. Oakland	6	3	3	0	0.0	0	0	0			
10/04	at San Diego	4	3	1	0	0.0	0	0	0			
10/11	at Baltimore				ir	na						
10/18	vs. Denver				ir	na						
10/25	at St. Louis				ir	na						
11/01	vs. Arizona	1	1	0	1	0.0	0	0	1			
11/05	at Cincinnati	4	3	1	0	0.0	0	0	0			
11/15	at Pittsburgh	4	3	1	0	0.0	0	0	0			
,	BYE WEEK											
11/30		6	6	0	0	0.0	0	0	0			
12/06	vs. Cincinnati	6	4	2	0	0.0	0	0	0			
12/13) 1	1	0	0	0.0	0	0	0			
12/20	at Seattle	9	5	4	0	0.0	0	0	0			
12/27	at Kansas City	3	3	0	0	0.0	0	0	0			
01/03	vs. Pittsburgȟ	3	3	0	0	0.0	0	0	0			
2015	totals:	60	42	18	2	0.0	0	2	2			

2014 GAME-BY-GAME STATISTICS										
DATE	OPP.	TKL	SOLO	ASST	INT	SACKS	FF	FR	PD	
09/07	at Pittsburgh	2	2	0	0	0.0	0	0	0	
09/14	vs. New Orleans	8	3	5	1	0.0	0	0	1	
09/21	vs. Baltimore BYE WEEK	5	3	2	1	0.0	0	0	1	
10/05	at Tennessee	4	3	1	0	0.0	0	0	1	
10/12	vs. Pittsburgh	9	4	5	0	0.0	0	0	0	
10/19	at Jacksonville	4	3	1	2	0.0	0	0	2	
10/26	vs. Oakland	2	2	0	1	0.0	0	0	1	
11/02	vs. Tampa Bay	5	3	2	1	0.0	0	0	1	
11/06	at Cincinnati	3	1	2	0	0.0	0	0	1	
11/16	vs. Houston	7	2	5	0	0.0	0	0	0	
11/23	at Atlanta	3	2	1	0	0.0	0	0	0	
11/30	at Buffalo				i	na				
12/07	vs. Indianapolis				i	na				
12/14	vs. Cincinnati				i	na				
12/21	at Carolina]	[R				
12/28	at Baltimore]	[R				
2014 t	2014 totals: 52 28 25 6 0.0 1 0 8									

2013 GAME-BY-GAME STATISTICS											
DATE	OPP.	TKL	SOLO	ASST	INT	SACKS	FF	FR	PD		
09/08	vs. Miami	5	3	2	1	0.0	0	0	1		
09/15	at Baltimore	8	6	2	0	0.0	0	0	0		
09/22	at Minnesota	6	4	2	0	0.0	0	0	2		
09/29	vs. Cincinnati	7	5	2	0	0.0	0	0	4		
10/03	vs. Buffalo	6	6	0	0	0.0	0	0	1		
	vs. Detroit	8	7	1	1	0.0	0	0	1		
	at Green Bay	11	8	3	0	0.0	0	0	1		
	at Kansas City	10	9	1	0	0.0	0	0	0		
	vs. Baltimore	1	1	0	0	0.0	0	0	1		
	at Cincinnati	5	5	0	0	0.0	0	0	0		
11/24	vs. Pittsburgh	4	3	1	0	0.0	0	0	0		
12/01	vs. Jacksonville	6	4	2	0	0.0	0	0	0		
12/08	at New England	7	4	3	0	0.0	0	0	0		
12/15	vs. Chicago	8	8	0	2	0.0	0	0	2		
12/22	at N.Y. Jets	7	6	1	0	0.0	0	0	0		
12/29	at Pittsburgh	6	3	3	1	0.0	0	0	1		
2013 t	otals:	105	82	23	5	0.0	0	0	14		
1	2012 GAME-BY-GAME STATISTICS										
DATE	OPP.	TKL	SOLO	ASST	INT	SACKS	FF	FR	PD		
09/09	vs. Philadelphia		0	0	0	0.0	0	0	0		
05/05	vs. Timadetpina	0	3	3	0	0.0	5	3	5		

1	777		AIUIE DI	G/AIMI-	-11-11-0	100				
DATE	OPP.	TKL	S0L0	ASST	INT	SACKS	FF	FR	PD	
09/09	vs. Philadelphia	0	0	0	0	0.0	0	0	0	
09/16	at Cincinnati	0	0	0	0	0.0	0	0	0	
09/23	vs. Buffalo	4	3	1	0	0.0	0	0	0	
09/27	at Baltimore	2	1	1	0	0.0	0	0	0	
10/07	at N.Y. Giants				ir	na				
10/14	vs. Cincinnati					na				
10/21	at Indianapolis				ir	na				
10/28	vs. San Diego		ina							
11/04	vs. Baltimore				ir	na				
	BYE WEEK									
11/18	at Dallas	2	1	1	0	0.0	0	0	0	
11/25	vs. Pittsburgh	2	2	0	0	0.0	0	0	0	
12/02	at Oakland	8	7	1	0	0.0	0	0	0	
12/09	vs. Kansas City	2	1	1	1	0.0	0	0	1	
12/16	vs. Washington	3	3	0	0	0.0	0	0	0	
12/23	at Denver				in	ıa				
12/30	at Pittsburgh	6	5	11	0	0.0	0	0	0	
						0	1			

COREY GRANT

30

COREY GRANT

RUNNING BACK 5-11 203 LBS. **AUBURN** BORN DECEMBER 19, 1991 OPELIKA, ALABAMA ACQ: FREE AGENT 2015 EXP: 3RD YEAR



TRANSACTIONS

Originally signed by Jacksonville as an undrafted rookie free agent on 5/8/15 ... Placed on injured reserve on 10/20/15

PRO (Games played/started - 25/1)

Third-year RB and kick returner

- 2017 (w/ JAX 8/0)
 9/10 at HOU: Saw action on special teams
 - 9/17 vs. TEN: Rushed one time for 13 yards and returned three kickoffs for 74
 - yards (24.7 avg.)
 9/24 vs. BAL: Rushed six times for a team-high 75 yards, including a 58-yard fake punt and also registered one reception for 18 yards
 - 10/1 at NYJ: Rushed twice for nine yards and had one reception for negative five yards and returned one kickoff for 20 yards
 - 10/8 at PIT: Saw action at RB and on special teams and recorded one solo special teams tackle
 - 10/15 vs LAR: Saw action at RB and on special teams
 - 10/22 at IND: Rushed six times for eight yards and caught one pass for 28 yards
 11/5 vs. CIN: Rushed four times for 18 yards and returned one kickoff for 18 yards

- 9/11 vs. G.B.: Posted two kick returns for 51 yards (25.5 avg.), including a long
- 9/18 at S.D.: Posted his first career touchdown, a 15-yard reception in the fourth quarter ... Returned three kicks for 67 yards (22.3 avg.)
 • 9/25 vs. BAL: Returned three kicks for 58 yards (19.3 avg.)
- 10/2 vs. IND: Posted four kick returns for 80 yards (20.0 avg.), including a long of 28
- 10/16 at CHI: Inactive (toe)
- 10/23 vs. OAK: Inactive (toe)
- 10/27 at TEN: Inactive (toe)
- 11/6 at K.C.: Inactive
- 11/13 vs. HOU: Inactive
- 11/20 at DET: Saw action on special teams
- 11/27 at BUF: Saw action on special teams, returning one kick for 12 yards
- 12/4 vs. DEN: Rushed once for two yards and saw action on special teams
- 12/11 vs. MIN: Rushed four times for 13 yards (3.3 avg.)
- 12/18 at HOU: Saw action primarily on special teams and made a team-high three special teams tackles
- 12/24 vs. TEN: Saw action after RBs T.J. Yeldon and Chris Ivory exited the game with injuries ... Tallied nine rushes for 27 yards (3.0 rush avg.) ... Added one reception for five yards
- 1/1 at IND: Started at RB and ran for a career-best 122 yards on 18 carries, including a career-long touchdown run of 57 yards ... Also added two receptions for 15 yards

2015 (w/ JAX - 6/0)

Undrafted RB who had six carries for two yards and two receptions for 13 yards during his rookie campaign ... Returned eight kicks for 220 yards (27.5 avg.) ... Season cut short due to a hip injury that placed him on IR

- 9/13 vs. CAR: Recorded one kickoff return for 40 yards in NFL debut ... Also had one reception for five yards
- 9/20 vs. MIA: Had two kickoff returns for 46 yards (23.0 avg.)
- 9/27 at N.E.: Rushed twice for six yards (3.0 avg.) and returned two kicks for 41 yards (20.5 avg.), with a long of 24
 • 10/11 at T.B.: Returned three kicks for 93 yards (31.0 avg.), and long of 42

COLLEGE (at Alabama, 2010; at Auburn, 2011-14)

- Finished his career with 1,040 rushing yards, becoming the 41st 1,000-yard career rusher in school history
- Scored 11 career TDs
- Ranks seventh in school history with a 24.48-yard kick return avg.
- After transferring to Auburn, sat out the 2011 season to satisfy NCAA rules Redshirted as a freshman at Alabama before deciding to transfer to Auburn
- Majored in physical activity and health education with a minor in sports coaching

- Attended Opelika High School in Opelika, Ala. where he played for Head Coach Brian Blackmon
- Rated a four-star prospect by Rivals.com and Scout.com
- Also starred on the school's track team and was a two-time Alabama 6A State 100-meter champion and winner of the 2009 200-meter championship
- Son of Deborah and Ike Grant
- Twitter handle is @CoreyGranttt

	REGULAR SEASON CAREER STATISTICS												
RUSHING									R	RECEIV	/ING		
YEAR	TEAM	GP/GS	NO	YDS	AVG	LG	TD	1	10	YDS	AVG	LG	TD
2015	JAX	6/0	6	2	0.3	11	0		2	13	6.5	8	0
2016	JAX	11/1	32	164	5.1	57t	1		4	35	8.8	15t	1
2017	JAX	8/0	19	123	6.5	58	0		3	41	13.7	28	0
Career	totals: 3 yrs.	25/1	57	289	5.1	58	1		9	89	9.9	28	1
	-						DETI	IDNIC					

				KICK KETURI	NS	
YEAR	TEAM	NO.	YDS	AVG.	LG	TD
2015	JAX	8	220	27.5	42	0
2016	JAX	13	268	20.7	32	0
2017	JAX	5	123	24.6	29	0
Career	totals: 3 yrs.	26	611	23.5	42	0

	CAREER HIGHS	
	<u>GAME</u>	<u>SEASON</u>
Rushes:	18 (1/1/17 at IND)	32 (2016)
Rushing yards:	122 (1/1/17 at IND)	164 (2016)
Longest rush:	58 (9/24/17 vs. BAL)	58 (2017)
Receptions:	2 (1/1/17 at IND)	4 (2016)
Receiving yards:	15 (two times, last: 1/1/17 at IND)	35 (2016)
Receiving TDs:	1 (9/18/16 at S.D.)	1 (2016)
Longest reception:	15 (9/18/16 at S.D.)	15 (2016)
Kickoff returns:	3 (10/11/15 at T.B.)	8 (2015)
Kickoff return yds.:	93 (10/11/15 at T.B.)	220 (2015)
Longest kick return:	42 (10/11/15 at T.B.)	42 (2015)

		201	7 GAI	ME-B)	/-GA	ME S	SITATE	TIC	S			
	<i>**</i> */		F	RUSHI	NG				REC	EIVING		
DATE	GAME	NO	YDS	AVG	LG	TD	1	0	YDS	AVG	LG	TD
09/10	at Houston	0	0	0.0	0	0		0	0	0.0	0	0
09/17	vs. Tennessee	1	13	13.0	13	0		0	0	0.0	0	0
09/24	vs. Baltimore	6	75	12.5	58	0		1	18	18.0	18	0
10/01		2	9	4.5	5	0		1	-5	-5.0	-5	0
	at Pittsburgh	0	0	0.0	0	0		0	0	0.0	0	0
10/15	vs. LA Rams	0	0	0.0	0	0		0	0	0.0	0	0
10/22	at Indianapolis BYE WEEK	6	8	1.3	7	0		1	28	28.0	28	0
11/05 11/12 11/19 11/26 12/03 12/10 12/17 12/24 12/31	vs. Cincinnati vs. LA Chargers at Cleveland at Arizona vs. Indianapolis	4	18	4.5	11	0		0	0	0.0	0	0
2017 1		19	123	6.5	58	0		3	41	13.7	28	0

			KIC	K RETUI	RNS	
DATE	GAME	NO.	YDS	AVG.	LG	TD
09/10	at Houston	0	0	0.0	0	0
09/17	vs. Tennessee	3	74	24.7	28	0
09/24	vs. Baltimore	1	20	20.0	0	0
10/01	at New York Jets	0	0	0.0	0	0
10/08	at Pittsburgh	0	0	0.0	0	0
10/15	vs. LA Rams	0	0	0.0	0	0
10/22	at Indianapolis	0	0	0.0	0	0
,	BYE WEEK					
11/05	vs. Cincinatti	1	29	29.0	29	0
11/12	vs. LA Chargers					
11/19	at Cleveland					
11/26	at Arizona					
12/03	vs. Indianapolis					
12/10	vs. Seattle					
12/17	vs. Houston					
12/24	at San Francisco					
	at Tennessee					
2017	totals:	5	123	24.6	29	0

Additional Statistics: two special teams tackles

COREY GRANT

2016 GAME-BY-GAME STATISTICS												
			R	USHI	NG				RE	CEIVI	NG	
DATE	GAME	NO	YDS	AVG	LG	TD		N0	YDS	AVG	LG	TD
09/11	vs. Green Bay	0	0	0.0	0	0		0	0	0.0	0	0
09/18	at San Diego	0	0	0.0	0	0		1	15	15.0	15t	1
09/25	vs. Baltimore	0	0	0.0	0	0		0	0	0.0	0	0
10/02	vs. Indianapolis	0	0	0.0	0	0		0	0	0.0	0	0
	BYE WEEK											
10/16	at Chicago						ina					
10/23	vs. Oakland						ina					
10/27	at Tennessee						ina					
11/06	at Kansas City						ina					
11/13	vs. Houston						ina					
11/20	at Detroit	0	0	0.0	0	0		0	0	0.0	0	0
11/27	at Buffalo	0	0	0.0	0	0		0	0	0.0	0	0
12/04	vs. Denver	1	2	2.0	2	0		0	0	0.0	0	0
12/11	vs. Minnesota	4	13	3.3	9	0		0	0	0.0	0	0
12/18	at Houston	0	0	0	0	0		0	0	0.0	0	0
12/24	vs. Tennessee	9	27	3.0	8	0		1	5	5.0	5	0
01/01	at Indianapolis	18	122	6.8	57t	1		2	15	7.5	13	0
2016 t	2016 totals: 32 164 5.1 57t 1 4 35 8.8 15t 1											

				KICK RETU	RNS	
DATE	GAME	NO.	YDS	AVG.	LG	TD
09/11	vs. Green Bay	2	51	25.5	32	0
09/18	at San Diego	3	67	22.3	24	0
09/25	vs. Baltimore	3	58	19.3	25	0
10/02	vs. Indianapolis	4	80	20.0	28	0
	BYE WEEK					
10/16	at Chicago			ina		
10/23	vs. Oakland			ina		
10/27	at Tennessee			ina		
11/06	at Kansas City			ina		
11/13	vs. Houston			ina		
11/20	at Detroit	0	0	0.0	0	0
11/27	at Buffalo	1	12	13.0	13	0
12/04	vs. Denver	0	0	0.0	0	0
12/11	vs. Minnesota	0	0	0.0	0	0
12/18	at Houston	0	0	0.0	0	0
12/24	vs. Tennessee	0	0	0.0	0	0
01/01	at Indianapolis	0	0	0.0	0	0
2016 to	otals:	13	268	20.7	32	0

4.7		2015	GAME	-BY-G <i>i</i>	AME S	ITATE	STICS				
	,,,		RUS	HING					RECEI	VING	i
DATE	GAME	NO	YDS	AVG	LG	TD	NO	YDS	AVG	LG	TD
09/13	vs. Carolina	0	0	0.0	0	0	1	5	5.0	5	0
09/20	vs. Miami	1	1	1.0	1	0	0	0	0.0	0	0
/		_									
09/27	at New England	2	6	3.0	4	0	1	8	8.0	8	0
10/04	at Indianapolis	0	0	0.0	0	0	0	0	0.0	0	0
10/11	at Tampa Bay	2	-6	-3.0	11	0	0	0	0.0	0	0
10/18		1	1	1.0	1	0	0	0	0.0	0	0
10/25	vs. Buffalo					IR					
	BYE WEEK										
11/08	at N.Y. Jets					IR					
11/15						IR					
11/19						IR					
11/29						IR					
12/06						IR					
12/13						IR					
12/20	vs. Atlanta					IR					
12/27	at New Orleans					IR					
01/03	at Houston					IR					
2015 1	otals:	6	2	0.3	11	0	2	13	6.5	8	0

			1	KICK RETUR	NS	
DATE	GAME	NO.	YDS	AVG.	LG	TD
09/13	vs. Carolina	1	40	40.0	40	0
09/20	vs. Miami	2	46	23.0	24	0
09/27	at New England	2	41	20.5	24	0
10/04	at Indianapolis	0	0	0.0	0	0
10/11	at Tampa Bay	3	93	31.0	42	0
10/18	vs. Houston	0	0	0.0	0	0
10/25	vs. Buffalo			IR		
	BYE WEEK					
11/08	at N.Y. Jets			IR		
11/15	at Baltimore			IR		
11/19	vs. Tennessee			IR		
11/29	vs. San Diego			IR		
12/06	at Tennessee			IR		
12/13	vs. Indianapolis			IR		
12/20	vs. Atlanta			IR		
12/27	at New Orleans			IR		
01/03	at Houston			IR		
2015 to	otals:	8	220	27.5	42	0

CHAD HENNE

CHAD HENNE QUARTERBACK 6-3 222 LBS. MICHIGAN **BORN JULY 2, 1985** WYOMISSING, PENNSYLVANIA ACQ: UNRESTRICTED FREE AGENT (MIAMI) 2012 EXP: 10TH YEAR



TRANSACTIONS

Originally drafted by Miami in the second round (57th overall) of the 2008 draft ... Signed by Jacksonville as an unrestricted free agent on 3/15/12

PRO (Games played/started - 66/53)

- 10th-year QB has played in 66 games with 53 starts
 Career totals include 1,159 of 1,954 passing for 12,931 yards with 58 TDs/63 INTs and a 75.5 rating
- Joined the Jaguars in 2012 as an unrestricted free agent and has played in 28 games with 22 starts
- Spent first four seasons in Miami after being selected in the second round of 2008 draft

2017 (w/ JAX - 1/0)

- 9/10 at HOU: Did not play • 9/17 vs. TEN: Did not play
- 9/24 vs. BAL: Took a knee on the final snap of the first half and re-entered the game late in the fourth quarter and was 0-for-2 passing and rushed three times for negative three yards
 • 10/1 at NYJ: Did not play
- 10/8 at PIT: Did not play
- 10/15 vs LAR: Did not play
- 10/22 at IND: Did not play
- 11/5 vs. CIN: Did not play

2016 (w/ JAX - 1/0)

- 9/11 vs. G.B.: Dresssed but did not play

- 9/18 at S.D.: Dressed but did not play
 9/25 vs. BAL: Dressed but did not play
 10/2 vs. IND: Dressed but did not play
- 10/16 at CHI: Dressed but did not play
- 10/23 vs. OAK: Dressed but did not play
- 10/27 at TEN: Dressed but did not play
- 11/6 at K.C.: Dressed but did not play • 11/13 vs. HOU: Dressed but did not play
- 11/20 at DET: Took a knee on the final snap of the first half
- 11/27 at BUF: Dressed but did not play
- 12/4 vs. DEN: Dressed but did not play
- 12/11 vs. MIN: Dressed but did not play
- 12/18 at HOU: Dressed but did not play
- 12/24 vs. TEN: Dressed but did not play
- 1/1 at IND: Dressed but did not play

2015 (w/ JAX - 0/0)

Dressed in all 16 games but did not play

2014 (w/ JAX - 3/3)

Started the first three games and was 42 of 78 passing for 492 yards with three TDs and one INT for an 80.7 rating ... Added four rushes for 25 yards ... Dressed but did not play in final 13 games

• 9/7 at PHI: Opened the season as starting QB and completed 24 of 43 passes for 266 yards with two TDs for an 89.9 passer rating ... Hooked up rookie WR **Allen Hurns** for TDs of 34 and 21 yards in the first quarter

• 9/14 at WAS: Started at QB and was 14 of 28 passing for 193 yards with one TD and one INT for a 69.5 rating ... Had two completions of 50-plus yards, a 63-yard TD pass to TE Marcedes Lewis and a 54-yard completion to WR Allen Robinson
• 9/21 vs. IND: Started at QB and was 4 of 7 passing for 33 yards before he was replaced in the second half by QB Blake Bortles

2013 (w/ JAX - 15/15)

Started 13 of 15 games played, tied for the second-most starts of his career ... Was 305 of 503 passing for 3,241 yards with 13 TDs and 14 INTs for a 76.5 passer rating ... Established career-highs for attempts and completions and had second-most yards ... Started the last 11 games

• 9/8 vs. KC: Inserted into the game during middle of club's final drive as QB Blaine Gabbert suffered a hand injury. Completed 3 of 6 passes for 36 yards with a 24-yard completion to WR Cecil Shorts III

• 9/15 at OAK: Started at QB for injured QB Blaine Gabbert and threw for 241

yards on 25 of 38 passing with one TD for a 92.1 passer rating

• 9/22 at SEA: Started at QB and completed 18 of 38 passes for 235 yards with

two TDs for a 45.4 rating
• 10/6 at STL: Entered the game with 5:14 remaining in the third quarter after QB Blaine Gabbert suffered a hamstring injury ... Finished 7 of 13 passing for 89 yards with one TD for a 101.1 passer rating

• 10/13 at DEN: Started at QB and was 27 of 42 passing for 303 yards with two

INIs for a 65.9 rating
• 10/20 vs. SD: Registered his second straight 300-yard passing game, completing 23 of 36 passes for 318 yards with one INT for an 80.6 rating

• 10/27 vs. SF: Started at QB and threw for 228 yards and one TD for an 84.3 passer

• 11/10 at TEN: Started at QB and was 14 of 23 passing for 180 yards with two

• 11/10 at ten: Stafted at QB and was 14 of 25 passing for 100 yards with two
INTs for a 49.2 rating ... Won second start as a Jaguar
• 11/17 vs. ARI: Led club to TDs on back-to-back drives to open the game ...
Hooked up with TE Danny Noble for a 62-yard TD on the opening drive. Finished 27
of 42 passing for 255 yards with one TD/two INTs and a 69.0 rating
• 11/24 at HOU: Was 23 of 32 passing for 239 yards with a season-high 93.1 rating
• 12/1 at CLE: Completed 22 of 40 passes for 195 yards with 2 TDs/1 INT for a 74.5

rating ... Directed his fourth career game-winning drive, hooking up with WR Cecil Shorts III for a 20-yard TD with 40 seconds remaining in the game
• 12/5 vs. HOU: Threw for 117 yards and two TDs, his 11th career multi-TD game

• 12/15 vs. BUF: Threw for 237 yards and two TDs on 21 of 36 passing
• 12/22 vs. TEN: Registered his fourth straight game with two TD passes, hooking up with TE Marcedes Lewis and WR Mike Brown for scores

• 12/29 at IND: Started in season-finale and registered a season-high 331 yards on 30 of 51 passing with one TD and one INT

Appeared in 10 games with six starts ... Completed 166 of 308 passes for 2,084 yards with 11 TDs and 11 INTs for a 72.2 rating ... Became 15th different starting QB in franchise history

• 9/16 vs. HOU: Made Jaguars debut in fourth quarter when QB Blaine Gabbert departed with an injury and went 2-for-2 passing with 23 yards

• 10/21 at OAK: Entered game in second guarter when QB Blaine Gabbert suffered a left shoulder injury and completed nine of 20 passes for 71 yards

• 11/8 vs. IND: Was inserted into the game in the fourth quarter and completed 10 of 16 passes for 121 yards with a TD and INT

• 11/18 at HOU: Entered game in first quarter on club's second offensive possession after QB Blaine Gabbert left with a right forearm/elbow injury ... Completed 16 of 33 passes for 354 yards and a career-best four TDs ... Became first QB since Hall of Famer **Steve Young** in 1987 to come off bench and throw for four TDs and no INTs

11/25 vs. TEN: Made first start of the season and threw for 261 yards on 17 of 26 passing with two TDs and one INT

• 12/23 vs. NE: Threw for 348 yards on 29 of 51 passing with one TD and three INT.

• 12/30 at TEN: Made sixth consecutive start and completed 25 of 41 passes for 298 yards with two TD and three INT

2011 (w/ MIA - 4/4)

Started the first four games before suffering a season-ending left shoulder injury ... Was placed on injured reserve on Oct. 6 ... Completed 64 of 112 passes (57.1 pct.) for 868 yards with four TDs and four INTs for a 79.0 rating ... Added 15 rushes for

112 yards and one TD
• 9/12 vs. NE: Opened the season as starter and was 30 of 49 for a career-high 416 yards with two TDs and one INT for a 93.6 rating ... Marked highest single-game passing yardage total by any Dolphin QB other than Dan Marino

• 9/25 at CLE: Was 19 of 29 passing for 255 yards with one TD and one INT

• 10/2 at SD: Left the game with a left shoulder injury in the first quarter

2010 (w/ MIA - 15/14)

Started 14 of 15 games and was 6-8 as starter... Was 301 of 490 passing (61.4 pct.) for 3,301 yards with 15 TDs and 19 INTs for a 75.4 rating

• 9/26 vs. NYJ: Threw for two TDs and one INT on 26 of 44 passing for a then career-high 363 yards

• 10/4 vs. NE: Was 28 of 38 passing for 305 yards with two TDs and three INTs. • 10/17 at GB: Threw for two TDs including a 22-yard pass to TE Anthony Fasano that broke a 13-13 tie to give the Dolphins a lead in the fourth guarter leading to

overtime win 11/14 vs. TEN: Saw action in relief of Chad Pennington in the first guarter ... Suffered an injury to his right knee in the third quarter and did not return

• 11/28 at OAK: Returned to lineup and threw for 307 yards on 17 of 30 passing with two TDs and one INT. Connected with Marlon Moore on a 57-yard TD pass

• 12/19 vs. BUF: Completed 73.3 percent of passes (33 of 45) for 276 yards with one TD and one INT

• 12/26 vs. DET: Passed David Woodley to move into fourth place among the Dolphins career passing vardage leaders ... Completed 29 of 44 passes for 278 yards with one TD and two INTs

2009 (w/ MIA - 14/13)
Played in 14 games with 13 starts and posted 7-6 record as starter... Completed 274 of 451 passes (60.7 pct.) for 2,878 yards with 12 TDs and 14 INTs for a passer rating of 75.2

CHAD HENNE

• 9/27 at SD: Saw first action of season in relief of QB Chad Pennington and totaled 10 of 19 passing for 92 yards with one INT

• 10/14 vs. BUF: Made first career start and completed 14 of 22 passes for 115 yards and one TD for a 92.0 rating, hooking up with WR Brian Hartline in third

quarter for first career TD pass

• 10/12 vs. NYJ: Led Dolphins to a 31-27 comeback win on Monday Night Football with first career fourth-quarter comeback ... Connected on 20 of 26 passes for 241 yards and two TDs for a career-high 130.4 passer rating ... Led club to 21 points in fourth quarter and finished the quarter 9 of 12 passing for 121 yards with two

• 11/15 vs. TB: Posted second fourth guarter comeback win as he was 17 of 31 for 175 yards with one TD, leading team to a game-winning FG

11/19 vs. NE: Finished 29 of 52 passing for 335 yards with two TDs and one

INT in a comeback win

- 12/13 at JAX: Completed 21 of 29 passes for 220 yards with one INT and scored first career rushing TD ... Set franchise record for consecutive completions in a single game with 17 straight
- 12/27 vs. HOU: Set season and career marks with 35 completions and 55 attempts for 322 yards with one TD for second consecutive 300-yard passing game • 1/3 vs. PIT: Closed out season with 140 yards on 16 of 20 passing for a

career-best 80.0 completion percentage with one TD and one INT

2008 (w/ MIA - 3/0)

Appeared in three games as a rookie

• 9/14 at ARI: Made NFL debut in the fourth quarter and was 7 of 12 passing for 67 yards, all on an 18-play drive covering 89 yards

COLLEGE (at Michigan, 2004-07)

• Four-year starter who compiled a 33-14 record as starter

• Career totals: 828 of 1,387 (59.7 pct.) for 9,715 yards with 87 TDs, 37 INTs

• Tossed at least one TD pass in 42 of his 47 career games and threw for at least 200 yards in 26 starts

• Finished with school records for career completions, attempts, passing yards and TD passes

• Ranked second to Purdue's **Drew Brees** in Big Ten Conference history for career TD passes

• Became first true freshman QB in Big Ten history to lead his team to a conference title

· Earned degree in general studies

PERSONAL

Married (Brittany)
 Attended Wilson High School in West Lawn, Pa.

• Set Pennsylvania District III all-time passing and TD records with 7,071 yards

• Also competed in track and field and was a two-year starter on basketball team

• Father, Sheldon, worked two full-time jobs as both a welder and a high school and junior high school football coach

E	REGULAR SEASON CAREER STATISTICS											
	PASSING											
YEAR	TEAM	P/S	COMP	ATT	PCT	YDS	AVG	TD	INT	SK	RTG	
2008	MIA	3/0	7	12	58.3	67	5.6	0	0	0	74.0	
2009	MIA	14/13	274	451	60.8	2,878	6.4	12	14	26	75.2	
2010	MIA	15/14	301	490	61.4	3,301	6.7	15	19	30	75.4	
2011	MIA	4/4	64	112	57.1	868	7.8	4	4	11	79.0	
2012	JAX	10/6	166	308	53.9	2,084	6.8	11	11	28	72.2	
2013	JAX	15/13	305	503	60.6	3,241	6.4	13	14	38	76.5	
2014	JAX	3/3	42	78	53.8	492	6.3	3	1	16	80.7	
2015	JAX	0/0	0	0	0.0	0	0.0	0	0	0	0.0	
2016	JAX	1/0	0	0	0.0	0	0.0	0	0	0	0.0	
2017	JAX	1/0	0	2	0.0	0	0.0	0	0	0	39.6	
NFL to	NFL totals: 10 yrs. 66/53 1,159 1,956 59.3 12,931 6.6 58 63 149 75.5											

	CAREER HIGHS	
	GAME	<u>SEASON</u>
Passing completions:	35 (12/27/09 vs. HOU)	305 (2013)
Passing attempts:	55 (12/27/09 vs. HOU)	503 (2013)
Passing percentage:	80.0 (01/03/10 vs. PIT)	61.4 (2010)
Passing yards:	416 (9/12/11 vs. N.E.)	3,301 (2010)
Passing touchdowns:	4 (11/18/12 at HOU)	15 (2010)
Passer rating:	130.4 (10/12/09 vs. NYJ)	80.7 (2014)
Rushing attempts:	7 (9/12/11 vs. N.E.)	27 (2013)
Rushing yards:	59 (9/12/11 vs. N.E.)	112 (2012)
Rushing touchdowns:	1 (three times, last: 12/2/12 vs. BUF)	1 (2012)

(2)	2017 GAME-BY-GAME STATISTICS										
DATE	OPP	P/S	COMP	ATT	PCT	YDS	AVG	TD	INT	SK	RTG
09/10	at HOU					DNP					
09/17 09/24	vs. TEN vs. BAL	1/0	0	2	0.0	DNP 0	0.0	0	0	0	39.6
10/01	at NYJ	1/0	Ü	-	0.0	DNP	0.0	·	Ü	Ü	33.0
10/08	at PIT					DNP					
10/15	vs. LAR					DNP					
10/22	at IND BYE WEEK	,				DNP					
11/05	vs. CIN	•				DNP					
11/12	vs. LAC										
11/19	at CLE										
11/26 12/03	at AZ vs. IND										
12/10	vs. SEA										
12/17	vs. HOU										
12/24	at SF										
12/31 2017 1	at TEN	1/0	0	2	0.0	0	0.0	0	0	0	39.6

E	See .		2016	GAME	-BY-GAI	ME STA1	ISTICS				
DATE	OPP	P/S	COMP	ATT	PCT	YDS	AVG	TD	INT	SK	RTG
09/11	vs. G.B.					DNP					
09/18	at S.D.					DNP					
09/25	vs. BAL					DNP					
10/02	vs. IND					DNP					
-	BYE WEE	K									
10/16	at CHI					DNP					
10/23	vs. OAK					DNP					
10/27	at TEN					DNP					
11/06	at K.C.					DNP					
11/13	vs. HOU					DNP					
11/20	at DET	1/0	0	0	0.0	0	0.0	0	0	0	0
11/27	at BUF					DNP					
12/04	vs. DEN					DNP					
12/11	vs. MIN					DNP					
12/18	at HOU					DNP					
12/24	vs. TEN					DNP					
01/01	at IND					DNP					
2016 t	otals:	1/0	0	0	0.0	0	0.0	0	0	0	0

œ.			2015	GAME	-BY-GAI	ME STAT	ISTICS				
DATE	OPP	P/S	COMP	ATT	PCT	YDS	AVG	TD	INT	SK	RTG
09/13	vs. CAR	-				DNP					
09/20	vs. MIA					DNP					
09/27	at N.E.					DNP					
10/04	at IND					DNP					
10/11	at T.B.					DNP					
10/18	vs. HOU					DNP					
	vs. BUF					DNP					
BYE WE	EK										
11/08	at NYJ					DNP					
	at BAL					DNP					
11/19	vs. TEN					DNP					
11/29	vs. S.D.					DNP					
12/06	at TEN					DNP					
	vs. IND					DNP					
	vs. ATL					DNP					
12/27	at N.O.					DNP					
01/03	at HOU					DNP					
2015 to	otals:	0/0	0	0	0.0	0	0.0	0	0	0	0

CHAD HENNE

2014 GAME-BY-GAME STATISTICS											
DATE	OPP	P/S	COMP	ATT	PCT	YDS	AVG	TD	INT	SK	RTG
09/07	at PHI	1/1	24	43	55.8	266	6.2	2	0	3	89.9
09/14	at WAS	1/1	14	28	50.0	193	6.9	1	1	10	69.5
09/21	vs. IND	1/1	4	7	57.1	33	4.7	0	0	3	69.3
09/28	at S.D.	0/0				DNP					
10/05	vs. PIT	0/0				DNP					
10/12	at TEN	0/0				DNP					
10/19	VS. CLE	0/0				DNP					
10/26	vs. MIA	0/0				DNP					
11/02	at CIN	0/0				DNP					
11/09	vs. DAL	0/0				DNP					
	BYE WEE										
11/23	at IND	0/0				DNP					
11/30	vs. NYG	0/0				DNP					
12/07	vs. HOU	0/0				DNP					
12/14	at BAL	0/0				DNP					
12/18	vs. TEN	0/0				DNP					
12/28	at HOU	0/0				DNP					
2014 t		3/3	42	78	53.8	492	6.3	3	1	16	80.7

2013 GAME-BY-GAME STATISTICS											
DATE	OPP	P/S	COMP	ATT	PCT	YDS	AVG	TD	INT	SK	RTG
09/08	vs. K.C.	1/0	3	6	50.0	36	6.0	0	0	0	68.8
09/15	at OAK	1/1	25	38	65.8	241	6.3	1	0	5	92.1
09/22	at SEA	1/1	18	38	47.4	235	6.2	0	2	3	45.4
09/29	vs. IND	0/0	0	0	0.0	0	0.0	0	0	0	0.0
10/06	at STL	1/0	7	13	53.8	89	6.8	1	0	0	101.1
10/13	at DEN	1/1	27	42	64.3	303	7.2	0	2	2	65.9
10/20	vs. S.D.	1/1	23	36	63.9	318	8.8	0	1	6	80.6
10/27	vs. S.F.	1/1	29	45	64.4	228	5.1	1	0	0	84.3
	BYE WE										
11/10	at TEN	1/1	14	23	60.9	180	7.8	0	2	3	49.2
11/17	vs. ARI	1/1	27	42	64.3	255	6.1	1	2	2	69.0
11/24	at HOU	1/1	23	32	71.9	239	7.5	0	0	4	93.1
12/01	at CLE	1/1	22	40	55.0	195	4.9	2	1	2	74.5
12/05	vs. HOU		12	27	44.4	117	4.3	2	0	1	81.9
12/15	vs. BUF	1/1	21	36	58.3	237	6.6	2	2	5	73.5
12/22	vs. TEN	1/1	24	34	70.6	237	7.0	2	1	2	97.3
12/29	at IND	1/1	30	51	58.8	331	6.5	1	1	3	76.5
2013 t	otals:	15/13	305	503	60.6	3,241	6.4	13	14	38	76.5

2012 GAME-BY-GAME STATISTICS											
DATE	OPP	P/S	СОМР	ATT	PCT	YDS	AVG	TD	INT	SK	RTG
09/09	at MIN					ina					
09/16	vs. HOU	1/0	2	2	100.0	23	11.5	0	0	0	114.6
09/23	at IND					ina					
09/30	vs. CIN					ina					
10/07	vs. CHI					ina					
,	BYE WEE	K									
10/21	at OAK	1/0	9	20	45.0	71	3.6	0	0	3	54.4
10/28	at G.B.					ina					
11/04	vs. DET					ina					
11/08	vs. IND	1/0	10	16	62.5	121	7.6	1	1	1	80.5
11/18	at HOU	1/0	16	33	48.5	354	10.7	4	0	1	126.8
11/25	vs. TEN	1/1	17	26	65.4	261	10.0	2	1	7	108.0
12/02	at BUF	1/1	19	42	45.2	202	4.8	1	1	3	41.3
12/09	vs. NYJ	1/1	21	43	48.8	185	4.3	0	2	3	41.3
12/16	at MIA	1/1	18	34	52.9	221	6.5	0	0	2	73.3
12/23	vs. N.E.	1/1	29	51	56.9	348	6.8	1	3	1	59.9
12/30	at TEN	1/1	25	41	61.0	298	7.3	2	3	7	69.0
2012 t	otals:	10/6	166	308	53.9	2.084	6.8	11	11	28	72.2

2011 GAME-BY-GAME STATISTICS											
DATE	OPP	P/S	COMP	ATT	PCT	YDS	AVG	TD	INT	SK	RTG
09/12	vs. N.E.	1/1	30	49	61.2	416	8.5	2	1	4	93.6
09/18	vs. HOU	1/1	12	30	40.0	170	5.7	1	1	2	56.2
09/25		1/1	19	29	65.5	255	8.8	1	1	5	90.4
10/02		1/1	3	4	75.0	27	6.8	0	1	0	53.1
	BYE WEE	K									
10/17	at NYJ					IR					
10/23	vs. DEN					IR					
10/30	at NYG					IR					
11/06						IR					
11/13	vs. WAS					IR					
11/20	vs. BUF					IR					
11/24	at DAL					IR					
12/04	vs. OAK					IR					
12/11	vs. PHI					IR					
12/18						IR					
12/24	at N.E.					IR					
01/01	vs. NYJ			110		IR					
2011 t		4/4	64	112	57.1	868	7.8	4	4	11	79.0

			2010	GAM	E-BY-GAN	ME STAT	TISTICS				
DATE	OPP	P/S	СОМР	ATT	PCT	YDS	AVG	TD	INT	SK	RTG
09/12	at BUF	1/1	21	34	61.8	182	5.4	0	0	3	75.9
09/19	at MIN	1/1	9	15	60.0	114	7.6	1	0	2	106.0
09/26	vs. NYJ	1/1	26	44	59.1	363	8.3	2	1	2	91.4
10/04	vs. N.E.	1/1	28	38	73.7	305	8.0	2	3	2	81.6
,	BYE WEI	EK ´									
10/17	at G.B.	1/1	23	39	59.0	231	5.9	2	1	0	82.3
10/24	vs. PIT	1/1	23	36	63.9	257	7.1	1	1	1	82.8
10/31	at CIN	1/1	24	37	64.9	217	5.9	0	1	0	69.3
11/07	at BAL	1/1	22	34	64.7	231	6.8	0	3	2	47.5
11/14	vs. TEN	1/0	19	28	67.9	240	8.6	1	1	1	91.4
11/18	vs. CHI	0/0				ina					
11/28	at OAK	1/1	17	30	56.7	307	10.2	2	1	3	100.3
12/05	vs. CLE	1/1	16	32	50.0	174	5.4	1	3	1	37.8
12/12	at NYJ	1/1	5	18	27.8	55	3.1	1	0	5	58.3
12/19	vs. BUF	1/1	33	45	73.3	276	6.1	1	1	3	86.9
12/26	vs. DET	1/1	29	44	65.9	278	6.3	1	2	2	72.0
01/02	at N.E.	1/1	6	16	37.5	71	4.4	0	1	3	25.6
2010 t	otals:	15/14	64	112	57.1	868	7.8	4	4	11	79.0

2009 GAME-BY-GAME STATISTICS												
DATE	OPP	P/S	COMP	ATT	PCT	YDS	AVG	TD	INT	SK	RTG	
09/13	at ATL					ina						
09/21	vs. IND					ina						
09/27	at S.D.	1/0	10	19	52.6	92	4.8	0	1	1	44.2	
10/04	vs. BUF	1/1	14	22	63.6	115	5.2	1	0	6	92.0	
10/12	vs. NYJ	1/1	12	21	57.1	241	9.3	2	0	0	130.4	
	BYE WEE	K										
10/25	vs. N.O.	1/1	18	36	50.0	211	5.9	0	2	2	45.0	
11/01	at NYJ	1/1	12	21	57.1	112	5.3	1	0	5	87.8	
11/08	at N.E.	1/1	19	34	55.9	219	6.4	0	0	2	75.5	
11/15	vs. T.B.	1/1	17	31	54.8	175	5.6	1	1	0	68.6	
11/19	at CAR	1/1	17	29	58.6	172	5.9	1	0	0	87.1	
11/29	at BUF	1/1	17	31	54.8	175	5.6	1	3	1	42.5	
12/06	vs. N.E.	1/1	29	52	55.8	335	6.4	2	1	1	80.2	
12/13	at JAX	1/1	21	29	72.4	220	7.6	0	1	2	79.7	
12/20	at TEN	1/1	29	46	63.0	349	7.6	1	3	1	66.3	
12/27	vs. HOU	1/1	35	55	63.6	322	5.9	1	1	3	78.0	
01/03	vs. PIT	1/1	16	20	80.0	140	7.0	1	1	2	91.7	
2009 t	otals:	14/13	274	451	60.8	2,878	6.4	12	14	26	75.2	

ALLEN HURNS

88

ALLEN HURNS

WIDE RECEIVER 6-3 201 LBS. MIAMI (FLA.) BORN NOVEMBER 12, 1991 MIAMI, FLORIDA ACQ: ROOKIE FREE AGENT 2014 EXP: 4TH YEAR



TRANSACTIONS

Originally signed with Jacksonville as an undrafted rookie on 5/12/14

- PRO (Games played/started 50/41)

 Has franchise-best 14.3 yards per reception avg.

 Caught a pass in 38 consecutive games from 9/7/14 10/27/16, the longest streak by a Jaguars player since TE Marcedes Lewis (32 games) from 9/12/10 9/9/12 and the longest streak for a Jaguars WR since WR Jimmy Smith (76 games) from 9/9/01 - 1/1/06
- Holds the Jaguars record of seven consecutive games with a receiving TD (9/27/15-11/15/15)

2017 (w/ JAX - 8/7)

- 9/10 at HOU: Saw action at WR and tied for the team lead with three receptions and led the team with 42 receiving yards
- 9/17 vs. TEN: Started at WR and recorded six receptions for a team-high 82 yards and one TD
- 9/24 vs. BAL: Started at WR and recorded three receptions for 20 yards and one TD ... Third consecutive year with a TD reception in London
 • 10/1 at NYJ: Started at WR and recorded four receptions for 42 yards
- 10/8 at PIT: Started at WR and recorded two receptions for 21 yards
- 10/15 vs LAR: Started at WR and recorded three receptions for 37 yards
- 10/22 at IND: Led the team with five receptions for a game-high 101 yards (20.2 avg.), including a long reception of 50 yards
- 11/5 vs. CIN: Started at WR and recorded three receptions for 31 yards

2016 (w/ JAX - 11/11)

Started all 11 games played and missed the final five due to a hamstring injury ... Registered 35 receptions for 477 yards, including three TDs

- 9/11 vs. G.B.: Had four receptions for a team-leading 75 yards (18.8 rec. avq.), including a game-long 38-yard catch in the third quarter
- 9/18 at S.D.: Posted five receptions for 64 yards (12.8 rec. avg.)
- 9/25 vs. BAL: Recorded four receptions for 40 yards
- 10/2 vs. IND: Posted two receptions for 47 yards, including a 42-yard TD in the fourth quarter
- 10/16 at CHI: Caught five passes for 74 yards (14.8 rec. avg.)
- 10/23 vs. OAK: Caught four passes for 45 yards (11.3 avg.)
- 10/27 at TEN: Led the team with seven receptions for 98 yards (14.0 rec. avg.) and one TD
- 11/6 at K.C.: Started at WR before exiting the game with a concussion
 11/13 vs. HOU: Started at WR and had two receptions for 13 yards
- 11/20 at DET: Started at WR and posted one reception for nine yards
- 11/27 at BUF: Tallied a 12-yard TD reception for his 150th career catch
 12/4 vs. DEN: Inactive (hamstring)
 12/11 vs. MIN: Inactive (hamstring)

- 12/18 at HOU: Inactive (hamstring)
- 12/24 vs. TEN: Inactive (hamstring) 1/1 at IND: Inactive (hamstring)

2015 (w/ JAX - 15/15)
Finished his second NFL season setting career highs in receptions (64), receiving yards (1,030) and receiving TDs (10) ... Youngest undrafted player since the 1970 NFL merger to record 1,000-plus receiving yards and 10-plus receiving TDs in a single season ... Since 2005, one of only five undrafted NFL players to have recorded 1,000plus receiving yards and 10-plus receiving TDs in a single season ... Became the fourth Jaguars player to post 1,000 receiving yards in a single season (Jimmy Smith, nine times; Kennan McCardell, four times; Allen Robinson, one time) ... Joins WR Allen **Robinson** (1,400) as the first Jaquars duo to each record 1,000-plus receiving yards in the same season since WR Keenan McCardell (1,110) and WR Jimmy Smith (1,373) in 2001 ... The first undrafted player age 24 or younger to post 1,000 receiving yards in a single season since DEN's Steve Watson (1,244) in 1981

9/27 at N.E.: Had two receptions for 70 yards (35.0 avg.), including a 59-yard TD
 10/4 at IND: Recorded a career-high 11 receptions for his third career 100-yard

game (116 yds.) and one TD

• 10/11 at T.B.: Caught five passes for 116 yards (23.2 avg.) and one TD ... Became the third player in franchise history to register back-to-back games with at least 100 receiving yards and a TD ... Joins **Jimmy Smith** as the only players in franchise history to register back-to-back games with at least 100 receiving yards and a TD in two consecutive road games

• 10/25 vs. BUF: Had two catches for 53 yards (26.5 rec. avg.), including the

game-winning 31-yard TD reception with 2:16 remaining

• 11/8 at NYJ: Had five receptions for 122 yards (24.4 rec. avg.) and one TD ... Along with teammate Allen Robinson (121 yards), marked the first time in Jaguars history that two players posted 120-plus receiving yards in a single game

• 11/15 at BAL: Had five receptions for a team-high 62 yards (12.4 rec. avg.) and one TD

- 12/13 vs. IND: Had three receptions for a team-high 105 yards and a career-long 80-yard TD reception in the third quarter, the third-longest reception in franchise
- 12/27 at N.O.: Surpassed 1,000 yards for the first time in his NFL career after registering eight receptions for 107 yards and a career-high-tying two TDs

2014 (w/ JAX - 16/8)

Started eight of 16 games as a rookie and produced a team-high six TDs, the most in franchise history by a rookie ... Registered 51 receptions for 677 yards, the second-most catches and yards by a Jaguars rookie ... Ranked fourth in NFL history among undrafted rookies in receptions, fifth in receiving yards and fourth in receiving TDs ... Ranked second on the club with 51 catches for 677 yards and a team-high six TDs which set a Jaguars rookie record ... Joined Allen Robinson (48-548) to become the first rookie duo in NFL history to register 48 or more receptions in a season

- 9/7 at PHI: Started at WR in NFL debut and registered four catches for 110 yards and two TDs ... Became first player in NFL history to record two receiving TDs in the first quarter in his NFL debut, hooking up with Chad Henne from 34 and 21 yards ... Joined former Detroit WR **Charles Rogers** (Sept. 17, 2003 vs. Arizona) as only players in NFL history to score a TD on each of their first two receptions ... His 110 receiving yards were the most in franchise history by a WR in his first NFL game and fourth-most by a rookie in a game ... His 27.5-yard average per catch ranks fifth-highest in team history ... Finished the first quarter with three catches for 101 yards ... First undrafted rookie in team history to start in season-opener
- 9/28 at SD: Finished with five catches for 68 yards (13.6 avg.), including a 44yard reception in the second guarter that set up a Jaquars TD ... Marked his fourth reception of 30-plus yards
- 11/2 at CIN: Recorded a career-high seven catches for 112 yards and matched his career-high with two TDs ... Had TD receptions of 40 and 18 yards ... Tied for the most receiving TDs by a Jaguars rookie with five through nine games
- 12/7 vs. HOU: Totaled 36 yards on five receptions including a four-yard TD pass from QB Blake Bortles in the first quarter ... Has the most touchdown receptions in team history by a rookie wide receiver

COLLEGE (at Miami, 2010-13)

- Concluded career ranked seventh in school history with 121 receptions and 1,891 yards
- Played in all 13 games as a senior, making 11 starts
 Named the 2013 Jack Harding Team Most Valuable Player, given annually to the school's top performer
- Set single-season school record for receiving yards (1,162), breaking mark previously held by WR Leonard Hankerson
- Set career-high in receptions (nine) and yards (173) in a 41-31 victory at Pittsburgh
- Became fourth Hurricane with 1,000-yard receiving season, joining Eddie Brown (1984), Andre Johnson (2002) and Leonard Hankerson (2010)

- · Attended Carol City (Miami, Fla.) High School where was ranked as a three-star recruit by Rivals.com
- As a senior, caught six passes for 110 yards before getting injured for the year
- Full name is Allen Bernard Hurns
- Twitter handle is @A1Hurns

स		REGULA	R SEASON	CAREER ST	ATISTICS		
YEAR	TEAM	GP/GS	RECs	YDS	AVG.	LG	TD
2014	JAX	16́/8	51	677	13.3	63t	6
2015	JAX	15/15	64	1,031	16.1	80t	10
2016	JAX	11/11	35	477	13.6	42t	3
2017	JAX	8/7	29	376	13.0	50	2
NFL to	tals: 4 yrs.	50/41	179	2,561	14.3	80t	21

	CAREER HIGHS	
	GAME	SEASON
Receptions:	11 (10/4/15 at IND)	64 (2015)
Receiving yards:	122 (11/8/15 at NYJ)	1,031 (2015)
Longest reception:	80t (12/13/15 vs. IND)	80t (2015)
Receiving touchdowns:	2 (three times, last: 12/27/15 at N.O.)	10 (2015)

ALLEN HURNS

2017 GAME-BY-GAME STATISTICS								
DATE	ÖPP	RECs	YDS	AVG.	LG	TD		
09/10	at Houston	3	42	14.0	20	0		
09/17	vs. Tennessee	6	82	13.7	20	1		
09/24	vs. Baltimore	3	20	6.7	9	1		
10/01	at New York Jets	4	42	10.5	15	0		
10/08	at Pittsburgh	2	21	10.5	18	0		
10/15	vs. LA Rams	3	37	12.3	18	0		
10/22	at Indianapolis BYE WEEK	5	101	20.2	50	0		
11/05	vs. Cincinnati	3	31	10.3	13	0		
11/12	vs. LA Chargers							
11/19	at Cleveland							
11/26	at Arizona							
12/03	vs. Indianapolis							
12/10	vs. Seattle							
12/17	vs. Houston							
12/24	at San Francisco							
12/31	at Tennessee							
2017 to	tals:	29	376	13.0	50	2		

	See 201	6 GAME-E	3Y-GAME S	TATISTICS		
DATE	OPP	RECs	YDS	AVG.	LG	TD
09/11	vs. Green Bay	4	75	18.8	38	0
09/18	at San Diego	5	64	12.8	24	0
09/25	vs. Baltimore	4	40	10.0	17	0
10/02	vs. Indianapolis BYE WEEK	2	47	23.5	42t	1
10/16	at Chicago	5	74	14.8	29	0
10/23	vs. Oakland	4	45	11.3	22	0
10/27	at Tennessee	7	98	14.0	31	1
11/06	at Kansas City	0	0	0.0	0	0
11/13	vs. Houston	2	13	6.5	11	0
11/20	at Detroit	1	9	9.0	9	0
11/27	at Buffalo	1	12	12.0	12t	1
12/04	vs. Denver			ina		
12/11	vs. Minnesota			ina		
12/18	at Houston			ina		
12/24	vs. Tennessee			ina		
01/01	at Indianapolis			ina		
2016 to	tals:	35	477	13.6	42t	3

	2019	GAME-BY-	GAME STATI	ISTICS		
DATE	GAME	RECs	YDS	AVG.	LG	TD
09/13	vs. Carolina	5	60	12.0	24	0
09/20	vs. Miami	4	68	17.0	24	0
09/27	at New England	2	70	35.0	59t	1
10/04	at Indianapolis	11	116	10.5	26	1
10/11	at Tampa Bay	5	116	23.2	59	1
10/18	vs. Houston	2	30	15.0	19	1
10/25	vs. Buffalo	2	53	26.5	31t	1
	BYE WEEK					
11/08	at N.Y. Jets	5	122	24.4	30t	1
11/15	at Baltimore	5	62	12.4	21	1
11/19	vs. Tennessee	3	19	6.3	7	0
11/29	vs. San Diego	4	42	10.5	29	0
12/06	at Tennessee			ina		
12/13	vs. Indianapolis	3	105	35.0	80t	1
12/20	vs. Atlanta	2	44	22.0	22	0
12/27	at New Orleans	8	107	13.4	24	2
01/03	at Houston	3	17	5.7	6	0
2015 to	tals:	64	1,031	16.1	80t	10

Œ.	2014	4 GAME-BY-	GAME STAT	ISTICS		
DATE	GAME	RECs	YDS	AVG.	LG	TD
09/07	at Philadelphia	4	110	27.5	46	2
09/14	at Washington	2	13	6.5	10	0
09/21	vs. Indianapolis	1	63	63.0	63t	1
09/28	at San Diego	5	68	13.6	44	0
10/05	vs. Pittsburgh	4	26	6.5	9	0
10/12	at Tennessee	2	18	9.0	10	0
10/19	vs. Cleveland	1	7	7.0	7	0
10/26	vs. Miami	3	49	16.3	20	0
11/02	at Cincinnati	7	112	16.0	40t	2
11/09	vs. Dallas	1	9	9.0	9	0
	BYE WEEK					
11/23	at Indianapolis	1	13	13.0	13	0
11/30	vs. N.Y. Giants	4	42	10.5	14	0
12/07	vs. Houston	5	36	7.2	16	1
12/14	at Baltimore	6	70	11.7	27	0
12/18	vs. Tennessee	3	26	8.7	15	0
12/28	at Houston	2	15	7.5	10	0
2014 to	tals:	51	677	13.3	63t	6

CHRIS IVORY

33

CHRIS IVORY

RUNNING BACK 6-0 223 LBS. TIFFIN UNIVERSITY BORN MARCH 22, 1988 LONGVIEW, TEXAS ACQ: UFA (N.Y. JETS) 2016 EXP: 8TH YEAR



TRANSACTIONS

Originally signed by New Orleans as an undrafted rookie free agent on 5/3/10 ... Acquired by the N.Y. Jets in exchange for a fourth-round 2013 draft choice on 4/26/13 ... Signed by Jacksonville as an undrafted free agent on 3/10/15

PRO (Games played/started - 89/40, 2/0)

• Eighth-year RB has spent time with New Orleans, N.Y. Jets and Jacksonville

2017 (w/ JAX - 8/2)

- 9/10 at HOU: Saw action at RB and recorded nine rushes for 42 yards and one
- 9/17 vs. TEN: Rushed six times for 17 yards and caught three passes for 31 yards 9/24 vs. BAL: Rushed six times for 17 yards and caught two passes for 25 yards
 10/1 at NYJ: Rushed nine times for 42 yards and caught one pass for two yards

• 10/8 at PIT: Rushed eight times for 41 yards

• 10/15 vs LAR: Led the team with nine receptions for 74 yards with one TD and rushed twice for three yards

• 10/22 at IND: Started at RB and rushed for 47 yards on 17 carries and one TD ... First time with a TD in consecutive games since scoring three straight games from Oct. 4, 2015 through Oct. 25, 2015.

• 11/5 vs. CIN: Started at RB and rushed for 70 yards on 20 carries and had three receptions for 34 yards

- 2016 (w/ JAX 11/1)
 9/11 vs. G.B.: Inactive
 9/18 at S.D.: Inactive

 - 9/25 vs. BAL: Made his Jaguars debut, rushing 12 times for 14 yards

• 10/2 vs. IND: Rushed eight times for 29 yards (3.6 avg.)

- 10/16 at CHI: Rushed 11 times for 32 yards (2.9 avg.) and his first TD as a Jaguar 10/23 vs. OAK: Rushed five times for 48 yards (9.6 avg.) including a team- and
- season-long rush of 42 yards and caught two passes for three yards
 10/27 at TEN: Rushed four times for six yards and had one reception for six yards
 11/6 at K.C.: Rushed 18 times for 107 yards (5.9 rush avg.), including a 42-yard run in the first quarter
- 11/13 vs. HOU: Rushed nine times for 31 yards (3.4 rush avg.) and had two receptions for 10 yards

• 11/20 at DET: Rushed 17 times for 39 yards (2.3 rush avg.) and tallied a career-high six receptions for 75 yards (12.5 rec. avg.)

- 11/27 at BUF: Earned his first start as a Jaguar and rushed nine times for 44 yards and one TD before exiting the game with a hamstring injury
- 12/4 vs. DEN: Inactive (hamstring)
- 12/11 vs. MIN: Inactive (hamstring)

• 12/18 at HOU: Rushed 10 times for 44 yards

• 12/24 vs. TEN: Rushed 14 times for 45 yards (3.2 rush avg.), including a 1-yard TD in the second quarter before exiting the game with a hamstring injury ... Added four receptions for 69 yards (17.3 rec. avg.), including a career-long 37-yard catchand-run in the third quarter

• 1/1 at IND: Inactive (hamstring)

2015 (w/ NYJ - 15/14) Started 14 of 15 games played and set career highs in carries (247), rushing yards (1,070), rushing touchdowns (seven), 100-yard rushing performances in a season (three), receptions (39) and receiving yards (217)

• 9/13 vs. CLE: Recorded 20 carries for 91 yards (4.6 rush avg.) and two touchdowns, his fourth career multi-touchdown performance

• 10/4 at MIA: Rushed for a career-high 166 yards and one TD for the

seventh 100-yard game of his career

10/18 vs. WAS: Established a career high in scrimmage yards (196) after registering 146 yards on 20 carries and 50 yards on three receptions ... Recorded back-to-back 100-yard rushing performances for the first time in his career
10/25 at N.E.: Recorded the second receiving touchdown of his career, a nine-

yard pass from QB Ryan Fitzpatrick in the third quarter

• 11/8 vs. JAX: Registered the fifth multi-touchdown game for his career, rushing for a pair of one-yard touchdowns

2014 (w/ NYJ - 16/10)

Registered a team-high 821 rushing yards on 198 carries (4.1 rush avg) and six touchdowns ... Added 18 receptions for 123 yards (6.8 rec. avg.)

• 9/7 vs. OAK: Gained 102 yards on 10 carries (10.2 rush avg.), including a career-long 71-yard touchdown in the fourth quarter

• 12/1 vs. MIA: Ran for 62 yards on 16 carries (3.9 rush avq.) and helped team run for 277 yards, the eighth-highest output in Jets history

• 12/28 at MIA: Registered the first receiving touchdown of his career on an eight-yard pass

2013 (w/ NYJ - 15/6)
Rushed for 833 yards on 182 rushes (4.6 rush avg.) and three touchdowns, and caught two passes for 10 yards (5.0 rec. avg.)

• 10/20 vs. N.E.: Voted FedEx Ground NFL Player of the Week after rushing 34 times for 104 yards
• 11/3 vs. N.O.: Finished with 139 rushing yards on 18 carries (7.7 rush avg.)

• 12/22 vs. CLE: Finished with 20 carries for 109 yards (5.5 rush avg.)

2012 (w/ N.O. - 6/2)

Played in six games with two starts, rushing for 217 yards on 40 attempts (5.4 rush

avg.) and two touchdowns ... Added two receptions for 15 yards (7.5 rec. avg.)
• 11/5 vs. PHI: Gained 48 rushing yards on 10 carries (4.8 rush avg.) and added

a 22-yard touchdown run
• 11/11 vs. ATL: Carried seven times for 72 yards (10.3 rush avg.) and scored on a 56-yard run

2011 (w/ N.O. - 6/2, 2/0)

Spent the first seven weeks of the season on the Physically Unable to Perform list recovering from foot and sports hernia surgeries ... Played in six games and had 79 rushes for 374 yards (4.7 rush avg.) and one touchdown ... Played in both postseason games and rushed 22 times for 70 yards (3.2 rush avg.)

• 1/1 vs. CAR: Ran 19 times for 127 yards and one touchdown

2010 (w/ N.O. - 12/3)

Appeared in 12 games with three starts and led the team in rushing, carrying 137 times for 716 yards (5.2 rush avg.) with five touchdowns ... Ranked fourth in the NFL in yards per carry and second among rookies in rushing yardage ... Named an All-Rookie by The Sporting News and Pro Football Weekly/Pro Football Writers of America

• 10/17 at T.B.: Rushed 15 times for 158 yards (10.5 rush avg.)

• 11/25 at DAL: Registered two touchdowns as he rushed seven times for 38 yards

• 12/5 at CIN: Carried 15 times for 117 yards (7.8 rush avg.) with two touchdowns

COLLEGE (at Washington State, 2006-08; at Tiffin University, 2009-10)

• As a senior, carried 39 times for 223 yards in five games before suffering season-ending knee injury

• Appeared in 22 games over three season at Washington State, rushing for 534 yards on 91 attempts (5.9 rush avg.) and four touchdowns

Personal

• Earned three letters in football for head coach John King and two in track and

field at Longview (Texas) H.S.

Named best fullback by 5ATexasFootball.com and was a unanimous first-team All-District 12 5A selection

• Parents are Kenny and Judy Gilliland

Twitter handle is @ivory33

Q.	REGULAR SEASON CAREER STATISTICS											
				RUS	HING	j				RECEI	VING	
YEAR	TEAM	I GP/GS	NO	YDS	AVG	LG	TD	NO	YDS	AVG	LG	TD
2010	N.O.	12/3	137	716	5.2	55t	5	1	17	17.0	17	0
2011	N.O.	6/2	79	374	4.7	35t	1	0	0	0.0	0	0
2012	N.O.	6/2	40	217	5.4	56t	2	2	15	7.5	13	0
2013	NYJ	15/6	182	833	4.6	69	3	2	10	5.0	12	0
2014	NYJ	16/10	198	821	4.1	71t	6	18	123	6.8	23	1
2015	NYJ	15/14	247	1070	4.3	58	7	30	217	7.2	36	1
2016	JAX	11/1	117	439	3.8	42	3	20	186	9.3	37	0
2017	JAX	8/2	77	279	3.6	19	1	19	177	9.3	29	1
NFL to	tals: 8	vrs. 89/40	1,077	4,749	4.4	71t	28	93	745	8.0	37	3

	POSTSEASON CAREER STATISTICS												
	RUSHING RECEIVING												
YEAR	TEAM	GP/GS	NO	YDS	AVG	LG	TD	N0	YDS	AVG	LG	TD	
2011	N.O.	2/0	22	70	3.2	19	0	0	0	0.0	0	0	
NFL to	tals: 7 yrs.	2/0	22	70	3.2	19	0	0	0	0.0	0	0	

	CAREER HIGHS	
	GAME	<u>SEASON</u>
Rushing attempts:	34 (10/20/13 vs. NE)	247 (2015)
Rushing yards:	166 (10/4/15 at MIA)	1,070 (2015)
Longest rush:	71 (9/7/14 vs. OAK)	71 (2014)
Rushing touchdowns	: 2 (three times, last: 10/26/14 vs. BUF)	7 (2015)
Receptions:	9 (10/15/17 vs. LAR)	30 (2015)
Receiving yards:	75 (11/20/16 at DET)	217 (2015)
Receiving touchdowns	: 1 (three times, last: 10/15/17 vs. LAR)	14 (2015)

CHRIS IVORY

2017 GAME-BY-GAME STATISTICS											
			R	USHI	NG			REC	EIVING		
DATE	GAME	NO	YDS	AVG	LG	TD	NO	YDS	AVG	LG	TD
09/10	at Houston	9	42	4.7	17	0	1	11	11.0	11	0
09/17	vs. Tennessee	6	17	2.8	6	0	3	31	10.3	29	0
09/24	vs. Baltimore	6	17	2.8	9	0	2	25	12.5	14	0
10/01	at New York Jets	9	42	4.7	10	0	1	2	2.0	2	0
10/08	at Pittsburgh	8	41	5.1	19	0	0	0	0.0	0	0 1
10/15		2	3	1.5	2	0	9	74	8.2	22t	1
10/22	at Indianapolis BYE WEEK	17	47	2.8	8	1	0	0	0.0	0	0
11/05 11/12 11/19 11/26 12/03 12/10	at Clevelanď at Arizona	20	70	3.5	14	0	3	34	11.3	29	0
12/10 12/17 12/24 12/31 2017 1	vs. Houston at San Francisco at Tennessee	77	279	3.6	19	1	19	177	9.0	29	

		2016	GAME	-BY-G	AME	STA	TISTICS				
			RUS	HING					RECEI	/ING	
DATE	GAME	NO	YDS	AVG	LG	TD	NO	YDS	AVG	LG	TD
09/11	vs. Green Bay						ina				
09/18	at San Diego						ina				
09/25	vs. Baltimore	12	14	1.2	4	0	1	9	9.0	9	0
10/02	vs. Indianapolis	8	29	3.6	13	0	0	0	0.0	0	0
	BYE WEEK										
10/16	at Chicago	11	32	2.9	9	1	2	3	1.5	2	0
10/23	vs. Oakland	5	48	9.6	42	0	2	3	1.5	3	0
10/27	at Tennessee	4	6	1.5	4	0	1	6	6.0	6	0
11/06	at Kansas City	18	107	5.9	42	0	1	0	0.0	0	0
11/13	vs. Houston	9	31	3.4	13	0	2	10	5.0	8	0
11/20	at Detroit	17	39	2.3	8	0	6	75	12.5	22	0
11/27	at Buffalo	9	44	4.9	14	1	1	11	11.0	1	0
12/04	vs. Denver						ina				
12/11	vs. Minnesota						ina				
12/18	at Houston	10	44	4.4	17	0	0	0	0.0	0	0
12/24	vs. Tennessee	14	45	3.2	13	1	4	69	17.3	37	0
01/01	at Indianapolis						ina				
2016 t	16 totals: 117 439 3.8 42 3 20 186 9.3 37 0										

		2015	GAME-	BY-G	AME	STAT	STICS				
	777		RUS	HING					RECEI	VING	
DATE	GAME	NO	YDS	AVG	LG	TD	NO	YDS	AVG	LG	TD
09/13	vs. Cleveland	20	91	4.6	19	2	1	9	9.0	9	0
09/21	at Indianapolis	14	57	4.1	19	0	2	3	1.5	2	0
09/27	vs. Philadelphia					DI	NP				
10/04	at Miami	29	166	5.7	24	1	0	0	0.0	0	0
	BYE WEEK										
10/18	vs. Washington	20	146	7.3	54	1	3	50	16.7	24	0
10/25		17	41	2.4	7	0	3	24	8.0	9	1
11/01	at Oakland	15	17	1.1	7	0	3	24	8.0	9	0
11/08	vs. Jacksonville	23	26	1.1	9	2	3	22	7.3	16	0
11/12	vs. Buffalo	18	99	5.5	21	0	2	36	18.0	36	0
11/22	at Houston	8	36	4.5	23	0	1	9	9.0	9	0
11/29		21	87	4.1	31	1	2	15	7.5	9	0
12/06	at N.Y. Giants	10	47	4.7	20	0	5	22	4.4	11	0
12/13	vs. Tennessee	22	101	4.6	32	0	1	6	6.0	6	0
12/19		13	37	2.8	8	0	1	5	5.0	5	0
12/27	vs. New England	11	38	3.5	17	0	4	4	1.0	6	0
01/03	at Buffalo	6	81	13.5	58	0	0	0	0.0	0	0
2015 t	2015 totals: 247 1070 4.3 58 7 30 217 7.2 36 1										

		2014	GAME	-BY-G	AME	STA1	TISTICS				
			RUS	HING					RECEIV	/ING	
DATE	GAME	NO	YDS	AVG	LG	TD	NO	YDS	AVG	LG	TD
09/07	vs. Oakland	10	102	10.2	71t	1	0	0	0.0	0	0
09/14		13	44	3.4	9	1	1	3	3.0	3	0
09/22	vs. Chicago	10	44	4.4	17	0	4	52	13.0	23	0
09/28	vs. Detroit	17	84	4.9	17	0	2	16	8.0	8	0
10/05		9	44	4.9	17	0	2	16	8.0	8	0
10/12	vs. Denver	8	7	0.9	5	0	0	0	0.0	0	0
10/16	at New England	21	107	5.1	16	1	4	18	4.5	7	0
10/26		13	43	3.3	9	2	0	0	0.0	0	0
11/02	at Kansas City	8	22	2.8	6	0	0	0	0.0	0	0
11/09		14	51	3.6	12	0	0	0	0.0	0	0
	BYE WEEK										
11/24	at Buffalo	7	31	4.4	17	0	3	7	2.3	6	0
12/01	vs. Miami	16	62	3.9	11	0	0	0	0.0	0	0
12/07		16	73	4.6	15	0	1	4	4.0	4	0
12/14		12	25	2.1	12	1	1	1	1.0	1	0
12/21		11	53	4.8	16	0	0	0	0.0	0	0
12/28	at Miami	13	29	2.2	9	0	1	8	8.0	8t	_ <u>1</u>
2014 t	otals:	198	821	4.1	71t	6	18	123	6.8	23	1

2013 GAME-BY-GAME STATISTICS											
			RUS	SHING	i				RECEIV	/ING	
DATE	GAME	NO	YDS	AVG	LG	TD	NO	YDS	AVG	LG	TD
09/08	vs. Tampa Bay	10	15	1.5	7	0	0	0	0.0	0	0
09/12	at New England	12	52	4.3	11	0	0	0	0.0	0	0
09/22	vs. Buffalo	4	5	1.3	5	0	0	0	0.0	0	0
09/29	at Tennessee					in	a				
10/07	at Atlanta	4	27	6.8	19	0	0	0	0.0	0	0
10/13	vs. Pittsburgh	4	16	4.0	9	0	0	0	0.0	0	0
10/20	vs. New England	34	104	3.1	17	0	1	-2	-2.0	-2	0
10/27	at Cincinnati	6	11	1.8	5	0	0	0	0.0	0	0
11/03	vs. New Orleans	18	139	7.7	52	1	0	0	0.0	0	0
	BYE WEEK										
11/17	at Buffalo	15	98	6.5	69	1	0	0	0.0	0	0
11/24	at Baltimore	9	35	3.9	17	0	0	0	0.0	0	0
12/01	vs. Miami	12	61	5.1	32	0	1	12	12.0	12	0
12/08	vs. Oakland	18	76	4.2	15t	1	0	0	0.0	0	0
12/15	at Carolina	11	66	5.5	28	0	0	0	0.0	0	0
12/22	vs. Cleveland	20	109	5.5	28	0	0	0	0.0	0	0
12/29	at Miami	5	19	3.8	5	0	0	0	0.0	0	0
2013 t	otals:	182	833	4.6	69	3	2	10	5.0	12	0

4	2	2012	GAME	-BY-G	AME	STATIS	TICS				
			RUS	SHING	i				RECEIV	/ING	
DATE	GAME	NO	YDS	AVG	LG	TD	NO	YDS	AVG	LG	TD
09/09	vs. Washington					ina					
09/16	at Carolina					ina					
09/23	vs. Kansas City					ina					
09/30	at Green Bay					ina					
10/07	vs. San Diego					DNP	1				
	BYE WEEK										
10/21	at Tampa Bay					ina					
10/28	at Denver					DNP	1				
11/05	vs. Philadelphia	10	48	4.8	22t	1	1	2	2.0	2	0
11/11	vs. Atlanta	7	72	10.3		1	1	13	13.0	13	0
11/18	at Oakland	8	37	4.6	25	0	0	0	0.0	0	0
11/25	vs. San Francisco	8	34	4.3	7	0	0	0	0.0	0	0
11/29	at Atlanta	3	4	1.3	6	0	0	0	0.0	0	0
12/09	at N.Y. Giants					ina					
12/16	vs. Tampa Bay					ina					
12/23	at Dallas					ina					
12/30	vs. Carolina	4	22	5.5	11	0	0	0	0.0	0	0
2012 1	otals:	40	217	5.4	56t	2	2	15	7.5	13	0

CHRIS IVORY

	2011 GAME-BY-GAME STATISTICS											
			RUS	HING	i				RECEI	VING		
DATE	GAME	NO	YDS	AVG	LG	TD	NO	YDS	AVG	LG	TD	
09/08	at G.B.					PUP						
09/18	vs. Chicago					PUP						
09/25						PUP						
10/02	at Jacksonville					PUP						
10/09						PUP						
10/16	at Tampa Bay					PUP						
10/23						PUP						
10/30		6	18	3.0	6	0	0	0	0.0	0	0	
11/06		15	67	4.5	12	0	0	0	0.0	0	0	
11/13	at Atlanta BYE WEEK					ina						
11/28	vs. N.Y. Giants					ina						
12/04						ina						
	vs. Tennessee	13	53	4.1	25	0	0	0	0.0	0	0	
	vs. Minnesota	18	74	4.1	12	0	0	0	0.0	0	0	
12/26	vs. Atlanta	8	35	4.4	11	0	0	0	0.0	0	0	
01/01	vs. Carolina	19	127	6.7	35t	1	0	0	0.0	0	<u>0</u>	
2011 t	otals:	79	374	4.7	35t	1	0	0	0.0	0	0	
	vs. Detroit	13	47	3.6	19	0	0	0	0.0	0	0	
	at San Francisco	9	23	2.6	7	0	0	0	0.0	0	0	
Postse	Postseason totals: 22 70 3.2 19 0 0 0.0 0 0											
		1010	OAME	DV 0	AVI	OTATIO	TIOO					

2010 GAME-BY-GAME STATISTICS												
			RUS	HING	i				RECEIV	/ING		
DATE	GAME	NO	YDS	AVG	LG	TD	NO	YDS	AVG	LG	TD	
09/09	vs. Minnesota						ina					
09/20	at San Francisco						ina					
09/26	vs. Atlanta	7	13	1.9	9	0	0	0	0.0	0	0	
10/03	vs. Carolina	12	67	5.6	14	0	0	0	0.0	0	0	
10/10	at Arizona	10	39	3.9	14	0	0	0	0.0	0	0	
10/17	at Tampa Bay	15	158	10.5	33	0	1	17	17.0	17	0	
10/24	vs. Cleveland	15	48	3.2	8	0	0	0	0.0	0	0	
10/31	vs. Pittsburgh	7	7	1.0	6	0	0	0	0.0	0	0	
11/07	at Carolina	12	50	4.2	11	0	0	0	0.0	0	0	
	BYE WEEK											
11/21	vs. Seattle	23	99	4.3	24	1	0	0	0.0	0	0	
11/25	at Dallas	7	38	5.4	17	2	0	0	0.0	0	0	
12/05	at Cincinnati	15	117	7.8	55t	2	0	0	0.0	0	0	
12/12	vs. St. Louis	7	47	6.7	18	0	0	0	0.0	0	0	
12/19	at Baltimore						ina					
12/27	at Atlanta						ina					
01/02	vs. Tampa Bay	7	33	4.7	11	0	0	0	0.0	0	0	
2010 t	01/02 vs. Tampa Bay 7 33 4.7 11 0 0 0 0.0 0 0 2010 totals: 137 716 5.2 55t 5 1 17 17.0 17 0									0		

MYLES JACK

MYLES JACK LINEBACKER 6-1 244 LBS **BORN SEPTEMBER 3, 1995** SCOTTSDALE, ARIZONA ACQ: 2ND ROUND OF 2016 DRAFT (36TH) **EXP: 2ND YEAR**



Originally drafted by Jacksonville in the second round (36th overall) of the 2016 draft on choice obtained from Baltimore for Jaguars' second (38th overall)- and fifth (146th overall)-round choices

PRO (Games played/started - 24/18)

Made his NFL and Jaquars debut in the team's season opener in 2016

2017 (w/ JAX - 8/8)

- 9/10 at HOU: Started at SLB and led the team with 14 tackles (eight solo) and also had one tackle for a loss
- 9/17 vs. TEN: Tied for second on the team with six tackles (five solo) and also recorded one sack, one tackle for a loss and a quarterback hit

• 9/24 vs. BAL: Started at SLB and recorded four solo tackles

• 10/1 at NYJ: Second on the team with nine tackles (eight solo) and also recorded one tackle for a loss and one fumble recovery, which he returned 81 yards for his first career touchdown

• 10/8 at PIT: Started at SLB and recorded nine tackles (five solo)

- 10/15 vs LAR: Started at SLB and recorded six tackles (five solo) and one tackle
- 10/22 at IND: Finished second on the team with eight tackles (four solo) and also recorded one sack and one pass defensed
- 11/5 vs. CIN: Started at SLB and recorded one solo tackle

2016 (w/ JAX - 16/10)

Played in all 16 games starting at OTTO in 10 his rookie ... Totaled 22 tackles (16 solo) to rank tied for 12th on the team in tackles

- 9/11 vs. G.B.: Played in 12 snaps on special teams in NFL and team debut
- 9/18 at S.D.: Saw action at LB, making two solo tackles, and on special teams

• 9/25 vs. BAL: Saw action on special teams

• 10/2 vs. IND: Earned his first career start at OTTO and made four tackles (three solo) and one pass defensed

• 10/16 at CHI: Started at OTTO and made one solo tackle

• 10/23 vs. OAK: Started at OTTO and recorded one solo tackle and saw time on special teams

• 10/27 at TEN: Started at OTTO and saw action on special teams

- 11/6 at K.C.: Started at OTTO and made one solo tackle
- 11/13 vs. HOU: Started at OTTO and made two solo tackles, including one special teams tackle
- 11/20 at DET: Saw action at OTTO and posted three tackles (two solo), including one tackle for loss
- 11/27 at BUF: Started at OTTO and made five tackles (two solo), including his first career half-sack
- 12/4 vs. DEN: Started at OTTO and made one solo tackle
- 12/11 vs. MIN: Saw action at OTTO and made one tackle
- 12/18 at HOU: Saw action at OTTO and made one tackle
 12/24 vs. TEN: Saw action at OTTO

• 1/1 at IND: Started at OTTO and recorded one pass defensed

COLLEGE (at UCLA, 2013-15)

As as a junior, started in all three games he played before injuring his knee in practice Registered 15 tackles ... Starter in all 13 games at LB and named second-team all-conference ... Finished second on the team with 88 tackles, 8.0 for loss, and seven passes defensed ... As a freshman, saw action in all 13 games with 12 starts, 11 at LB and one at RB ... Finalist for the Paul Hornung Award as the nation's most versatile player ... Named first-team All-America by Athlon Sports as an all-purpose player and honorable mention All-America by SI.com ... First-team Freshman All-America selection by Sporting News ... Named both offensive and defensive freshman of the year in the Pac-12 by coaches ... Earned second-team All-Pac-12 honors ... His 75 tackles ranked fifth on the team and as the second-most ever by a true freshman ... Led team with 11 passes defensed ... Scored seven rushing touchdowns on the season (second

on the school's freshman list behind DeShaun Foster in 1998) ... Earned a spot on the Athletic Director's Academic Honor Roll in 2013 Fall and 2014 Winter quarters **PERSONAL**

• A four-star recruit from Bellevue (Wash.) High School, according to both scout. com and rivals.com

• Ranked as the nation's No. 4 OLB and No. 1 in the west

- Also played running back in high school for an offense that averaged more than 46 points per game his senior season
- Selected to play in the U.S. Army All-American game, where he posted five tackles
- Earned letters in track (three) and basketball (one)
- Son of H. David Jack and La Śonjia (Fisher) Jack

• Has one brother, Jahlen

• Twitter handle is @MylesJack

्ट्र		REGI	JLAR S	EASON	CAREER	R STATIST	ICS			
YEAR	TEAM	GP/GS	TKL	S0L0	ASST	SACKS	FF	FR	PD	TFL
2016	JAX	16/10	22	16	6	0.5	0	0	2	1
2017	JAX	8/8	57	40	17	2.0	0	1	1	4
NFL to	tals: 2 yr.	24/18	79	56	23	2.5	0	1	3	5

	CAREER HIGHS	
	GAME	<u>SEASON</u>
Tackles:	14 (9/11/17 at HOU)	48 (2017)
Sacks:	1.0 (9/17/17 vs. TEN)	1.0 (2017)
Fumble recoveries:	1 (10/1/17 at NYJ)	1 (2017)
Passes defensed:	1 (twice, last: 1/1/17 at IND)	2 (2016)

2017 GAME-BY-GAME STATISTICS

DATE	OPP	TKL	SOLO	ASST	ST	SACKS	FF	FR	PD	TFL
09/10	at Houston	14	8	6	0	0.0	0	0	0	1
09/17	vs. Tennessee	6	5	1	0	1.0	0	0	0	1
09/24	vs. Baltimore	4	4	0	0	0.0	0	0	0	0
10/01	at New York Jets	9	8	1	0	0.0	0	1	0	1
10/08	at Pittsburgh	9	5	4	0	0.0	0	0	0	0
10/15	vs. LA Rams	6	5	1	0	0.0	0	0	0	1
10/22	at Indianapolis BYE WEEK	8	4	4	0	1.0	0	0	1	0
11/05 11/12 11/19 11/26 12/03 12/10 12/17 12/24 12/31	vs. Cincinnati vs. LA Chargers at Cleveland at Arizona vs. Indianapolis vs. Seattle vs. Houston at San Francisco at Tennessee	1	1	0	0	0.0	0	0	0	0
2017 t	otals:	57	40	17	0	2.0	0	1	1	4


2016 GAME-BY-GAME STATISTICS											
DATE	OPP	TKL	S0L0	ASST	ST	SACKS	FF	FR	PD	TFL	
09/11	vs. Green Bay	0	0	0	0	0.0	0	0	0	0	
09/18	at San Diego	2	2	0	0	0.0	0	0	0	0	
09/25	vs. Baltimore	0	0	0	0	0.0	0	0	0	0	
10/02	vs. Indianapolis	4	3	1	0	0.0	0	0	1	0	
	BYE WEEK										
10/16	at Chicago	1	1	0	0	0.0	0	0	0	0	
10/23	vs. Oakland	1	1	0	0	0.0	0	0	0	0	
10/27	at Tennessee	0	0	0	0	0.0	0	0	0	0	
11/06	at Kansas City	1	1	0	0	0.0	0	0	0	0	
11/13	vs. Houston	2	2	0	0	0.0	0	0	0	0	
11/20	at Detroit	3	2	1	0	0.0	0	0	0	1	
11/27	at Buffalo	5	2	3	0	0.5	0	0	0	0	
12/04	vs. Denver	1	1	0	0	0.0	0	0	0	0	
12/11	vs. Minnesota	1	0	1	0	0.0	0	0	0	0	
12/18	at Houston	1	1	0	0	0.0	0	0	0	0	
12/24	vs. Tennessee	0	0	0	0	0.0	0	0	0	0	
01/01		0	0	0	0	0.0	0	0	1	0	
2016 t	otals:	22	16	6	0	0.5	0	0	2	1	

MALIK JACKSON

97

MALIK JACKSON

DEFENSIVE LINEMAN 6-5 290 LBS. **TENNESSEE** BORN JANUARY 11, 1990 VAN NUYS, CALIFORNIA ACQ: UFA (DENVER) 2016 EXP: 6TH YEAR



TRANSACTIONS

Originally selected by Denver in the fifth round (137th overall) of the 2012 NFL Draft ... Signed by Jacksonville as an unrestricted free agent on 3/10/16

- PRO (Games played/started 86/48, 8/7)

 Sixth-year defensive lineman joined the Jaguars after spending four years in Denver

 Has recorded 21 tackles (16 solo), two passes defensed, two forced fumbles, one sack and one fumble recovery in eight playoff games

2017 (w/ JAX - 8/8)
• 9/10 at HOU: Started at DT and recorded three solo tackles, one sack, one tackle for a loss and one pass defensed

• 9/17 vs. TEN: Started at DT and recorded two solo tackles

- 9/24 vs. BAL: Started at DT and recorded two tackles (one solo) and a half of a sack
- 10/1 at NYJ: Started at DT and recorded one solo tackle and one tackle for a loss

• 10/8 at PIT: Started at DT

- 10/15 vs LAR: Started at DT and recorded three solo tackles
- 10/22 at IND: Started at DT and recorded three tackles (two solo), 1.5 sacks and one forced fumble
- 11/5 vs. CIN: Started at DT and recorded two solo tackles, one sack and one tackle for a loss

2016 (w/ JAX - 16/16)

Started all 16 games at DT ... Led the team in passes defensed (19) and ranked the fifth-most in the NFL among defensive linemen ... Totaled the second-most tackles for loss (11) and sacks (6.5)

• 9/11 vs. G.B.: Started at DT in his Jaguars debut

- 9/18 at S.D.: Started at DT and made two tackles (one solo), including one tackle
- 9/25 vs. BAL: Registered his first sack of the season and first sack as a Jaguar • 10/2 vs. IND: Posted a season-high five solo tackles, including one tackle for loss, and one pass defensed
- 10/16 at CHI: Started at DT and made three tackles, including one tackle for loss
- 10/23 vs. OAK: Started at DT and recorded one guarterback hit

• 10/27 at TEN: Started at DT

11/6 at K.C.: Started at DT, making one tackle and was credited with 0.5 sack
 11/13 vs. HOU: Started at DT and made four solo tackles

- 11/20 at DET: Started at DT and tallied two tackles (one solo) and one sack
- 11/27 at BUF: Started at DT and made five tackles (four solo), including 2.0 sacks
 12/4 vs. DEN: Started at DT and made two solo tackles

• 12/11 vs. MIN: Started at DT and made one solo tackle and one fumble recovery • 12/18 at HOU: Started at DT and recorded three tackles (one solo), one tackle

for a loss and one pass defensed
• 12/24 vs. TEN: Tallied one tackle for loss and one pass defensed

• 1/1 at IND: Started at DT and tallied two solo tackles, tied a career-high with 2.0 sacks and also registered two tackles for a loss

2015 (w/ DEN - 16/16, 3/3)
Started all 16 games for the first time in his career, finishing with a career-high 45 tackles (34 solo), 5.0 sacks and a career-best seven passes defensed ... Started all three of Denver's postseason contests and tallied nine tackles (eight solo) and a fumble recovery for a TD in Super Bowl 50

• 9/17 vs. K.C.: Finished with three tackles, one sack and one pass defensed that led to CB Chris Harris Jr.'s interception at the Broncos' 10-yard line

• 9/27 at DET: Posted three tackles, one fumble recovery and 0.5 sacks

• 10/11 at OAK: Registered six tackles (five solo) and one sack

• 10/18 at CLE: Posted four tackles (three solo), two tackles for loss and one sack

• 12/20 at PIT: Tallied five tackles (four solo) and 1.5 sacks

• 2/7 vs. CAR (Super Bowl 50): Recorded five tackles (five solo) and recovered a fumble in the end zone, marking the seventh fumble recovery for a touchdown in Super Bowl history

2014 (w/ DEN - 16/3, 1/1)

Played all 16 games for the second consecutive season and totaled 42 tackles (33 solo), four passes defensed, three sacks and one forced fumble ... Was part of a rushing defense that allowed just 79.8 rushing yards per game, the lowest single-season figure in team history and the NFL's second-best mark in 2014

• 9/7 vs. IND: Posted two tackles (one solo) and 0.5 sacks in season opener

• 10/5 vs. ARI: Had two tackles (one solo) and 0.5 sacks

- 12/7 vs. BUF: Tallied a season-high six tackles (six solo) and one sack
- 1/11 vs. IND: Posted four tackles (one solo) in AFC Divisional Playoff Game

2013 (w/ DEN - 16/5, 3/3)
Played all 16 regular season games (five starts) and led Denver's defensive line with 42 tackles ... Ranked second on the team with six sacks and led the team with 11 tackles for loss ... Added four passes defensed and one forced fumble ... Started in all three postseason games for the Broncos and made eight tackles (seven solo), one

sack and two passes defensed
 9/23 vs. OAK: Recorded his first career sack, splitting it with LB Wesley Woody-

- 10/13 vs. JAX: Posted a season-high seven tackles (five solo), two sacks and one pass defensed
- 12/1 at K.C.: Made his first NFL start ... Forced his first career fumble while adding two solo tackles
- 1/12 vs. S.D.: Made his first postseason start and registered three tackles and one sack in team's AFC Divisional Playoff Game

2012 (w/ DEN - 14/0, 1/0)

layed 14 games as a rookie and totaled five tackles (three solo)

COLLEGE (at Southern California, 2008-09; at Tennessee, 2010-11)

- Played 46 games (24 starts) at Southern California and Tennessee and made 136 tackles (67 solo), 13 sacks, four forced fumbles and one fumble recovery
- Earned first-team All-SEC as a senior and second-team all-conference as a junior As a senior, led the Volunteers in tackles for loss (11) and sacks (2.5)
- Saw action in 21 games as a reserve defensive lineman at USC and recorded 22 tackles (15 solo), 5.5 sacks and two forced fumbles

PERSONAL

- Made 103 tackles and 14.5 sacks at Birmingham High School in Van Nuys, Calif.
- Helped lead Birmingham to the 2006 Los Angeles City title with 10.5 sacks as a
- Twin brother, Marquis, was all-conference DE for Texas Southern University from 2010-11
- Twitter handle is @TheMalikJackson

REGULAR SEASON CAREER STATISTICS											
YEAR	TEAM	GP/GS	TKL	S0L0	ASST	SACKS	FF	FR	PD		
2012	DEN	14/0	5	3	2	0.0	0	0	0		
2013	DEN	16/5	42	30	12	6.0	1	0	4		
2014	DEN	16/3	42	33	9	3.0	1	0	4		
2015	DEN	16/16	45	34	11	5.0	0	2	7		
2016	JAX	16/16	33	28	5	6.5	0	1	3		
2017	JAX	8/8	16	14	2	4.0	1	0	1		
NFL to	tals: 6 yrs.	86/48	183	142	41	24.5	3	3	19		

=	tats. 0 y.s.	00, 10	100			_ 1.5	_	_	
T		POS1	SEASO	N CAREE	R STATI	STICS			
YEAR	TEAM	GP/GS	TKL	S0L0	ASST	SACKS	FF	FR	PD
2012	DEN	1/0	0	0	0	0.0	0	0	0
2013	DEN	3/3	8	7	1	1.0	0	0	2
2014	DEN	1/1	4	1	3	0.0	0	0	0
2015	DEN	3/3	9	8	1	0.0	0	1	0
NFL to	tals: 4 yrs.	8/7	21	16	5	1.0	0	1	2

	CAREER HIGHS	
	GAME	SEASON
Tackles:	7 (10/13/13 vs. Jacksonville)	45 (2015)
Sacks:	2.0 (three times, last: 1/1/17 at IND)	6.5 (2016)
Forced fumbles:	1 (three times, last: 10/22/17 at IND)	1 (2013, '14, '17)
Fumble recoveries:	1 (three times last: 12/11/16 vs. MIN)	2 (2015)
Passes defensed:	2 (six times, last: 12/13/15 vs. Oakland)	7 (2015)

MALIK JACKSON

2017 GAME-BY-GAME STATISTICS											
DATE	OPP	TKL	S0L0	ASST	SACKS	FF	FR	PD	TFL		
09/10	at Houston	3	3	0	1.0	0	0	1	1		
09/17	vs. Tennessee	2	2	0	0.0	0	0	0	0		
09/24		2	1	1	0.5	0	0	0	0		
10/01		1	1	0	0.0	0	0	0	1		
	at Pittsburgh	0	0	0	0.0	0	0	0	0		
	vs. LA Rams	3	3	0	0.0	0	0	0	0		
10/22	at Indianapolis BYE WEEK	3	2	1	1.5	1	0	0	0		
11/19	at Arizona	2	2	0	1.0	0	0	0	1		
2017 1		16	14	2	4.0	1	0	1	3		

2016 GAME-BY-GAME STATISTICS											
DATE	OPP	TKL	S0L0	ASST	SACKS	FF	FR	PD	TFL		
09/11	vs. Green Bay	0	0	0	0.0	0	0	0	0		
09/18	at San Diego	2	1	1	0.0	0	0	0	1		
09/25	vs. Baltimore	2	2	0	1.0	0	0	0	1		
10/02	vs. Indianapolis	5	5	0	0.0	0	0	1	1		
	BYE WEEK										
10/16	at Chicago	3	3	0	0.0	0	0	0	1		
10/23	vs. Oakland	0	0	0	0.0	0	0	0	0		
10/27	at Tennessee	0	0	0	0.0	0	0	0	0		
11/06	at Kansas City	1	0	1	0.5	0	0	0	0		
11/13	vs. Houston	4	4	0	0.0	0	0	0	0		
11/20	at Detroit	2	1	1	1.0	0	0	0	1		
11/27	at Buffalo	5	4	1	2.0	0	0	0	2		
12/04	vs. Denver	2	2	0	0.0	0	0	0	0		
12/11		1	1	0	0.0	0	1	0	0		
	at Houston	3	2	1	0.0	0	0	1	1		
12/24		1	1	0	0.0	0	0	1	1		
01/01	at Indianapolis	2	2	0	2.0	0	0	0	2		
2016 t		33	28	5	6.5	0	1	3	11		

2015 GAME-BY-GAME STATISTICS											
DATE	OPP.	TKL	S0L0	ASST	SACKS	FF	FR	PD			
09/13	vs. Baltimore	3	0	3	0.0	0	0	0			
09/17	at Kansas City	3	0	3	1.0	0	0	0			
09/27	at Detroit	2	1	1	0.5	0	1	0			
10/04	vs. Minnesota	2	1	1	0.0	0	0	0			
10/11	at Oakland	6	5	1	1.0	0	0	0			
10/18	at Cleveland	4	3	1	1.0	0	0	0			
11/01	vs. Green Bay	2	1	1	0.0	0	0	1			
11/08	at Indianapolis	5	3	2	0.0	0	0	2			
11/15	vs. Kansas City	3	3	0	0.0	0	0	0			
11/22	at Chicago	0	0	0	0.0	0	1	0			
11/29	vs. New England	1	0	1	0.0	0	0	0			
12/06	at San Diego	2	2	0	0.0	0	0	2			
12/13	vs. Oaklanď	2	2	0	0.0	0	0	2			
12/20	at Pittsburgh	5	3	2	1.5	0	0	0			
12/28	vs. Cincinnati	3	2	1	0.0	0	0	0			
01/03	vs. San Diego	2	2	0	0.0	0	0	0			
2015 t	otals:	45	34	11	5.0	0	2	7			
01/17	vs. Pittsburgh	2	1	1	0.0	0	0	٥			
	vs. New England	2	2	0	0.0	0	0	0			
02/07		5	5	0	0.0	0	1	0			
	ason totals:	9	8	1	0.0	0	1	0			

শ্ব	2014 GAME-BY-GAME STATISTICS												
DATE	OPP.	TKL	S0L0	ASST	SACKS	FF	FR	PD					
	vs. Indianapolis	2	1	1	0.5	0	0	0					
	vs. Kansas City	1	1	0	0.0	0	0	0					
09/21	at Seattle BYE WEEK	5	0	5	0.0	0	0	0					
10/05	vs. Arizona	2	1	1	0.5	0	0	0					
10/12	at N.Y. Jets	4	3	1	0.0	0	0	0					
10/19	vs. San Francisco	1	1	0	1.0	0	0	0					
10/23	vs. San Diego	1	1	0	1.0	0	0	0					
	at New England	2	1	1	0.0	0	0	0					
11/09	at Oakland	1	1	0	0.0	1	0	0					
11/16	at St. Louis	5	5	0	0.0	0	0	0					
	vs. Miami	3	3	0	0.0	0	0	0					
	at Kansas City	0	0	0	0.0	0	0	0					
12/07	vs. Buffalo	6	6	0	1.0	0	0	0					
	at San Diego	2	2 5	0	0.0	0	0	2					
12/22	at Cincinnati	5	5	0	0.0	0	0	0					
12/28	vs. Oakland	2	2	0	0.0	0	0	2					
2014	Totals:	42	33	9	3.0	1	0	4					
01/11	vs. Indianapolis	4	1	3	0.0	0	0	0					
Postse	ason totals:	4	1	3	0.0	0	0	0					

MALIK JACKSON

2013 GAME-BY-GAME STATISTICS										
DATE	OPP.	TKL	S0L0	ASST	SACKS	FF	FR	PD		
09/05	vs. Baltimore	1	0	1	0.0	0	0	0		
09/15	at N.Y. Giants	2	2	0	0.0	0	0	0		
09/23	vs. Oakland	1	0	1	0.5	0	0	0		
09/29	vs. Philadelphia	0	0	0	0.0	0	0	0		
10/06	at Dallas	2	1	1	1.0	0	0	0		
10/13	vs. Jacksonville	7	5	2	2.0	0	0	1		
10/20	at Indianapolis	3	1	2	0.0	0	0	1		
10/27	vs. Washington	1	1	0	0.0	0	0	0		
11/10	at San Diego	3	1	2	0.5	0	0	2		
11/17	vs. Kansas City	3	1	2	0.0	0	0	2		
11/24	at New England	1	1	0	0.0	0	0	0		
	at Kansas City	2	2	0	0.0	1	0	0		
12/08	vs. Tennessee	4	4	0	1.0	0	0	0		
	vs. San Diego	3	3	0	0.0	0	0	0		
12/22		5	4	1	0.0	0	0	0		
12/29		4	4	0	1.0	0	0	<u>0</u> 4		
2013 T	otals:	42	30	12	6.0	1	0	4		
01/12	us Can Diago	2	2	0	1.0	0	0	0		
	vs. San Diego	3	3	0	1.0	0	0	1		
	vs. New England	0	0	0	0.0	0	0	1		
	vs. Seattle	5 8	4	1	0.0	0 	0	<u></u>		
rostse	ason totals:	ŏ	/	1	1.0	0	U	2		

2012 GAME-BY-GAME STATISTICS										
DATE	OPP.	TKL	S0L0	ASST	SACKS	FF	FR	PD		
09/09	vs. Pittsburgh				ina					
09/17	at Atlanta	0	0	0	0.0	0	0	0		
09/23	vs. Houston	1	1	0	0.0	0	0	0		
09/30	vs. Oakland	0	0	0	0.0	0	0	0		
10/07	at New England	1	1	0	0.0	0	0	0		
10/15	at San Diego				DNP					
	BYE WEEK									
10/28	vs. San Diego	0	0	0	0.0	0	0	0		
11/04	at Cincinnati	0	0	0	0.0	0	0	0		
11/11	at Carolina	1	1	0	0.0	0	0	0		
11/18	vs. San Diego	0	0	0	0.0	0	0	0		
11/25	at Kansas City	0	0	0	0.0	0	0	0		
12/02		0	0	0	0.0	0	0	0		
12/06		0	0	0	0.0	0	0	0		
	at Baltimore	0	0	0	0.0	0	0	0		
12/23	vs. Cleveland	1	0	1	0.0	0	0	0		
12/30	vs. Kansas City	1	1	0	0.0	0	0	<u>0</u>		
2012 T	otals:	42	30	12	6.0	1	0	4		
01/12	vs. Baltimore	1	0	11	0.0	0	0	0		
Postse	ason totals:	1	0	1	0.0	0	0	0		

ABRY JONES

ABRY JONES 95 **DEFENSIVE TACKLE** 6-4 318 LBS **GEORGIA** BORN SEPTEMBER 8, 1991 WARNER ROBINS, GEORGIA ACQ: FREE AGENT 2013 EXP: 5TH YEAR



TRANSACTIONS

Originally signed by Jacksonville as an undrafted rookie on 4/27/13 ... Placed on injured reserve on 1/1/16

PRO (Games played/started - 62/19)

- Earned roster spot as an undrafted rookie in 2013
- Played in all 16 games in 2014

2017 (w/ JAX - 8/8)
• 9/10 at HOU: Started at NT and assisted on two tackles and recorded a half sack, two quarterback hits and recovered one fumble

• 9/17 vs. TEN: Started at NT

9/24 vs. BAL: Started at NT and recorded two solo tackles
 10/1 at NYJ: Started at NT and recorded three tackles (two solo)

- 10/1 at N13: Started at N1 and recorded three tackles (two solo), half of a sack and a career-high three passes defensed ... Tipped the ball that was intercepted by LB Telvin Smith and returned for a TD
 10/15 vs LAR: Started at NT and and recorded three solo tackles
 10/22 at IND: Started at NT and recorded one solo tackle

- 11/5 vs. CIN: Started at NT and recorded one solo tackle

2016 (w/ JAX - 15/9)

Started nine of 15 games played ... Totaled 32 tackles (26 solo), including four for a loss, and one PD

- 9/11 vs. G.B.: Played five snaps at DT and 17 on special teams
 9/18 at S.D.: Saw action at DT and made one tackle

• 9/25 vs. BAL: Saw action at DT and on special teams

- 10/2 vs. IND: Saw action at DT and made two tackles (one solo)
- 10/16 at CHI: Saw action at DT, making two solo tackles, including one tackle for
- 10/23 vs. OAK: Totaled three solo tackles, including one tackle for a loss
 10/27 at TEN: Started at DT and had three tackles (two solo)
- 11/6 at K.C.: Started at DT and made two solo tackles • 11/13 vs. HOU: Started at DT and made two solo tackles
- 11/20 at DET: Started at DT and made five tackles (four solo), including one tackle for loss and one pass defensed
- 11/27 at BUF: Inactive (ankle)
- 12/4 vs. DEN: Started at DT and made two solo tackles
- 12/11 vs. MIN: Started at DT and made one solo tackle
- 12/18 at HOU: Started at DT and recorded three tackles (two solo) and had one tackle for a loss
- 12/24 vs. TEN: Started at DT and made three tackles (two solo)
- 1/1 at IND: Started at DT and made three solo tackles

2015 (w/ JAX - 15/0)
Played in 15 games before being placed on the team's injured reserve list for the final regular season game ... Totaled 16 tackles (seven solo), 2.0 sacks, one forced fumble and one fumble recovery

- 10/4 at IND: Saw action at DT and special teams, and recorded his first career fumble recovery
- 10/11 at T.B.: Made five tackles (three solo), including two tackles for loss and
- recorded one pass defensed
 10/25 vs. BUF: Made one tackle (one solo), including one sack
- 11/15 at BAL: Made four tackles (one solo), including a sack-fumble that was recovered by DT Tyson Alualu

2014 (w/ JAX - 16/2)
Played in all 16 games for the first time in his career and registered a career-best 39 tackles (23 solo), three sacks, four tackles for loss, three quarterback hits and one

- 10/5 vs. PIT: Registered a career-high two sacks including a sack/forced fumble of QB Ben Roethlisberger early in the fourth quarter ... Also sacked Roethlisberger in the second quarter ... Added one QB pressure and one tackle for loss
- 10/19 vs. CLE: Made three solo tackles, one QB hit and one tackle for loss • 12/7 vs. HOU: Saw action at DT and matched his season-high with four tackles
- •12/18 vs. TEN: Made first career start and totaled a career-high five tackles (three solo) along with one sack ... Sacked QB Charlie Whitehurst for a three-yard loss on the opening possession
- •12/28 at HOU: Started for the second consecutive game and totaled three tackles

<u> 20`13 (w/ JAX - 8/0)</u>

Played in eight games as a rookie after earning a roster spot as an undrafted free agent ... Totaled nine tackles, 0.5 sacks and one QB hit

- 10/6 at STL: Made NFL debut on and saw action on defense
- 10/20 vs. SD: Made first career tackle
- 12/22 vs. TEN: Saw extensive action in DL rotation and posted a career-high four tackles (three solo), one QB hit and split a sack with LB Paul Posluszny in the first
- 12/29 at IND: Totaled two solo tackles in season-finale

COLLEGE (at Georgia, 2009-12)

- Three-year letterman and appeared in 46 games, making 26 starts at DE and DT
 Career totals include 107 tackles (52 solo), 35 QB pressures, 13.5 tackles for a loss, 5.0 sacks and two forced fumbles
- Received the David Jacobs Award as a player who, by example, portray courage, spirit, character and determination
- Majored in communication studies

PERSONAL

- Attended Northside (Ga.) High School
- USA Today All-USA second-team selection
- Twitter handle is @JUSTAB3

REGULAR SEASON CAREER STATISTICS										
YEAR	TEAM	GP/GS	TKL	SOLO	ASST	SACKS	FF	FR	PD	TFL
2013	JAX	8/0	9	8	1	0.5	0	0	0	0
2014	JAX	16/2	39	23	16	3.0	1	0	1	3
2015	JAX	15/0	16	7	9	2.0	1	1	2	3
2016	JAX	15/9	32	26	6	0.0	0	0	1	4
2017	JAX	8/8	17	11	6	1.0	0	1	3	0
7NFI	totals: 5 v	rs. 62/19	113	75	38	6.5	2	2	7	10

	CAREER HIGHS	
	GAME	<u>SEASON</u>
Tackles:	5 (four times, last: 10/8/17 at PIT)	39 (2014)
Sacks:	2.0 (10/5/14 vs. PIT)	3.0 (2014)
Forced fumbles:	1 (twice, last: 11/15/15 at BAL)	1 (2014 & 2015)
Fumble recoveries:	1 (twice, last: 9/10/17 at HOU)	1 (2014)
Passes defensed:	3 (10/8/17 at PIT)	3 (2017)

2017 GAME-BY-GAME STATISTICS										
DATE	OPP	TKL	SOLO	ASST	ST	SACKS	FF	FR	PD	TFL
09/10	at Houston	2	0	2	0	0.5	0	1	0	0
	vs. Tennessee	0	0	0	0	0.0	0	0	0	0
09/24	vs. Baltimore	2	2	0	0	0.0	0	0	0	0
	at New York Jets	3	2	1	0	0.0	0	0	0	0
	at Pittsburgh	5	2	3	0	0.5	0	0	3	0
	vs. LA Rams	3	3	0	0	0.0	0	0	0	0
10/22	at Indianapolis BYE WEEK	1	1	0	0	0.0	0	0	0	0
11/19 11/26 12/03 12/10 12/17	vs. Cincinnati vs. LA Chargers at Cleveland at Arizona vs. Indianapolis vs. Seattle vs. Houston at San Francisco at Tennessee	1	1	0	0	0.0	0	0	0	0
2017 t	2017 totals: 17 11 6 0 1.0 0 1 3 0									

ABRY JONES

2016 GAME-BY-GAME STATISTICS										
DATE	OPP	TKL	S0L0	ASST	ST	SACKS	FF	FR	PD	TFL
09/11	vs. Green Bay	0	0	0	0	0.0	0	0	0	0
09/18	at San Diego	1	0	1	0	0.0	0	0	0	0
09/25	vs. Baltimore	0	0	0	0	0.0	0	0	0	0
10/02 vs. Indianapolis 2 1 1 0 0.0								0	0	0
BYE WEEK										
10/16	at Chicago	2	2	0	0	0.0	0	0	0	1
10/23		3	3	0	0	0.0	0	0	0	1
10/27	at Tennessee	3	2	1	0	0.0	0	0	0	0
11/06	at Kansas City	2	2	0	0	0.0	0	0	0	0
11/13	vs. Houston	2	2	0	0	0.0	0	0	0	0
11/20	at Detroit	5	4	1	0	0.0	0	0	1	1
11/27	at Buffalo					ina				
12/04	vs. Denver	2	2	0	0	0.0	0	0	0	0
		1	1	0	0	0.0	0	0	0	0
	at Houston	3	2	1	0	0.0	0	0	0	1
12/24		3	2	1	0	0.0	0	0	0	0
01/01	at Indianapolis	3	3	0	0	0.0	0	0	0	0
								4		

2015 GAME-BY-GAME STATISTICS										
DATE	GAME	TKL	S0L0	ASST	ST	SACKS	FF	FR	PD	TFL
09/13	vs. Carolina	0	0	0	0	0.0	0	0	0	0
09/20	vs. Miami	0	0	0	0	0.0	0	0	0	0
09/27	at New England	1	0	1	0	0.0	0	0	1	0
10/04	at Indianapolis	0	0	0	0	0.0	0	1	0	0
	at Tampa Bay	5	3	2	0	0.0	0	0	1	2
	vs. Houston	0	0	0	0	0.0	0	0	0	0
10/25	vs. Buffalo	1	1	0	0	1.0	0	0	0	1
11/1	BYE WEEK									
	at N.Y. Jets	3	0	3	0	0.0	0	0	0	0
	at Baltimore	4	1	3	0	1.0	1	0	0	0
	vs. Tennessee	1	1	0	0	0.0	0	0	0	0
11/29	vs. San Diego	0	0	0	0	0.0	0	0	0	0
12/06	at Tennessee	0	0	0	0	0.0	0	0	0	0
	vs. Indianapolis	0	0	0	0	0.0	0	0	0	0
12/20	vs. Atlanta	1	1	0	0	0.0	0	0	0	0
12/27	at New Orleans	0	0	0	0	0.0	0	0	0	0
01/03	at Houston					IR				
2015 1	totals:	16	7	9	0	2.0	1	1	2	3

2014 GAME-BY-GAME STATISTICS										
DATE	GAME	TKL	S0L0	ASST	ST	SACKS	FF	FR	PD	TFL
09/07	at Philadelphia	0	0	0	0	0.0	0	0	0	0
	at Washington	3	2	1	0	0.0	0	0	0	1
	vs. Indianapolis	1	1	0	0	0.0	0	0	0	0
	at San Diego	0	0	0	0	0.0	0	0	0	0
	vs. Pittsburgh	4	4	0	0	2.0	1	0	0	0
	at Tennessee	2	2	0	0	0.0	0	0	0	0
	vs. Cleveland	3	3	0	0	0.0	0	0	0	1
	vs. Miami	1	0	1	0	0.0	0	0	1	0
	at Cincinnati	3	1	2	0	0.0	0	0	0	0
11/09	vs. Dallas	1	1	0	0	0.0	0	0	0	0
	BYE WEEK									
	at Indianapolis	3	1	2	0	0.0	0	0	0	0
	vs. N.Y. Giants	3	1	2	0	0.0	0	0	0	0
	vs. Houston	4	3	1	0	0.0	0	0	0	0
	at Baltimore	3	0	3	0	0.0	0	0	0	0
	vs. Tennessee	5	3	2	0	1.0	0	0	0	1
	at Houston	3	11	2	0	0.0	0	0	0	0
2014 1	totals:	39	23	16	0	3.0	1	0	1	3

2013 GAME-BY-GAME STATISTICS										
DATE	GAME	TKL	S0L0	ASST	ST	SACKS	FF	FR	PD	TFL
09/08	vs. Kansas City					ina				
09/15						ina				
09/22						ina				
	vs. Indianapolis					ina				
	at St. Louis	0	0	0	0	0.0	0	0	0	0
	at Denver	0	0	0	0	0.0	0	0	0	0
	vs. San Diego	1	1	0	0	0.0	0	0	0	0
10/27	vs. San Francisco					ina				
/	BYE WEEK									
11/10						ina				
	vs. Arizona					ina				
	at Houston					ina	•			
	at Cleveland	0	0	0	0	0.0	0	0	0	0
	vs. Houston	1	1	0	0	0.0	0	0	0	0
	vs. Buffalo	1	1	0	0	0.0	0	0	0	0
	vs. Tennessee	4	3	1	0	0.5	0	0	0	0
	at Indianapolis	2	2	0	0_	0.0	0_	0_	0	<u>0</u>
2013 1	totals:	9	8	1	0	0.5	0	0	0	0

BEN KOYACK

83 BEN KOYACK TIGHT END 6-5 258 LBS NOTRE DAME BORN APRIL 9, 1993 OIL CITY, PENNSYLVANIA ACQ: 7TH ROUND OF 2015 DRAFT (229TH) EXP: 2ND YEAR



TRANSACTIONS

Originally drafted by Jacksonville in the seventh round (229th overall) of the 2015 draft ... Signed by Jacksonville to the practices squad on 9/6/15

PRO (Games played/started - 22/8)

• Spent his rookie season in 2015 on the practice squad before starting the 2016 season on the active roster

- 2017 (w/ JAX 8/1)
 9/10 at HOU: Saw action at TE
 - 9/17 vs. TEN: Saw action at TE
 - 9/24 vs. BAL: Saw action at TE
 - 10/1 at NYJ: Saw action at TE and on special teams
 - 10/8 at PIT: Saw action at TE and on special teams
- 10/15 vs LAR: Recorded one reception for 21 yards, which is a career long
- 10/22 at IND: Recorded one reception for seven yards
- 11/5 vs. CIN: Started at TE

- 2016 (w/ JAX 14/7)
 9/11 vs. G.B.: Played eight snaps on special teams and lined up at TE six times
 - 9/18 at S.D.: Saw action at TE and on special teams, and made one special teams tackle
 - 9/25 vs. BAL: Inactive (knee) 10/2 vs. IND: Inactive (knee)

 - 10/16 at CHI: Saw action on special teams and one snap at TE
 10/23 vs. OAK: Saw action at TE and special teams ... Provided key block to 10/23 vs. uak: Jaw action at 12 and special teams
 spring Chris Ivory's 42-yard run
 10/27 at TEN: Posted his first career receptions (five) for 41 yards (8.2 rec. avg.)
 11/6 at K.C.: Saw action at TE and on special teams

 - 11/13 vs. HOU: Earned his first career start at TE and caught three passes for 35
 - yards (11.7 rec. avg.)
 11/20 at DET: Started at TE and made one fumble recovery on special teams
 11/27 at BUF: Started at TE and had two catches for 23 yards

 - 12/4 vs. DEN: Started at TE and made one reception for four yards
 - 12/11 vs. MIN: Posted two receptions for 19 yards
 - 12/18 at HOU: Started at TE and caught one pass for two yards
 - 12/24 vs. TEN: Started at TE and had two catches for 12 yards
 - 1/1 at IND: Started at TE and had three catches for 25 yards, including his first career touchdown reception, a 14-yard pass from QB Blake Bortles

• Participated in the 2015 Senior Bowl

- Named to the Mackey Award Watch List, given annually to the most outstanding Tight End in FBS college football
- As a senior, started at tight end in all 13 games and totaled 30 receptions for 317 yards and two TDs

- Played for coach Matt LaVerde at Oil City (Pa.) High School
- Received first-team Pennsylvania all-state honors from Pennsylvania Sportswriters and Associated Press in 2010
- Rated best tight end in country and 25th-best prospect overall by Scout.com
- Recorded 62 receptions for 1,031 yards and 11 TDs as a senior ... Averaged 16.6 yards per catch
- Besides tight end, played quarterback, wide receiver, defensive end and linebacker
- · Hails from family of musicians and is proficient playing trombone, piano and eu-
- Son of David and Karen
- Twitter handle is @koymonster

	3	REGULAR S	REGULAR SEASON CAREER STATISTICS						
YEAR	TEAM	GP/GS	NO	YDS	AVG	LG	TD		
2015	JAX	,		р	S				
2016	JAX	14/7	19	161 '	8.5	17	1		
2017	JAX	8/1	2	28	14.0	21	0		
NFL tot	als: 2 yr.	22/8	21	189	9.0	21	1		

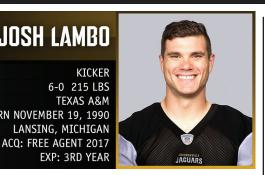
	201	7 GAME-I	BY-GAME S	TATISTICS		
DATE	OPP	RECs	YDS	AVG.	LG	TD
09/10	at Houston	0	0	0.0	0	0
09/17	vs. Tennessee	0	Ô	0.0	Ö	0
09/24	vs. Baltimore	Ö	Ö	0.0	Ö	Ö
10/01	at New York Jets	Ō	Ō	0.0	0	Ö
10/08	at Pittsburgh	0	0	0.0	0	0
10/15	vs. LA Rams	1	21	21.0	21	0
10/22	at Indianapolis	1	7	7.0	7	0
,	BYE WEEK					
11/05	vs. Cincinnati	0	0	0.0	0	0
11/12	vs. LA Chargers					
11/19	at Clevelanď					
11/26	at Arizona					
12/03	vs. Indianapolis					
12/10	vs. Seattle					
12/17	vs. Houston					
12/24	at San Francisco					
12/31	at Tennessee					
2017 to	tals:	2	28	14.0	21	0

CE T	2016	GAME-BY-GA	ME STATIS	STICS							
DATE	OPP	RECs	YDS	AVG.	LG	TD					
09/11	vs. Green Bay	0	0	0.0	0	0					
09/18	at San Diego	0	0	0.0	0	0					
09/25	vs. Baltimore			ina							
10/02	vs. Indianapolis			ina							
	BYE WEEK										
10/16	at Chicago	0	0	0.0	0	0					
10/23	vs. Oakland	0	0	0.0	0	0					
10/27	at Tennessee	5	41	8.2	14	0					
11/06	at Kansas City	0	0	0.0	0	0					
11/13	vs. Houston	3	35	11.7	15	0					
11/20	at Detroit	0	0	0.0	0	0					
11/27	at Buffalo	2	23	11.5	17	0					
12/04	vs. Denver	1	4	4.0	4	0					
12/11	vs. Minnesota	2	19	9.5	15	0					
12/18	at Houston	1	2	2.0	2	0					
12/24	vs. Tennessee	2	12	6.0	6	0					
01/01	at Indianapolis	3	25	8.3	14t	1					
2016 to	tals:	19	161	8.5	17	1					

Additional statistics: one special teams tackle; one fumble recovery on special teams on 11/20 at DET

JOSH LAMBO

JOSH LAMBO 6-0 215 LBS TEXAS A&M BORN NOVEMBER 19, 1990



TRANSACTIONS

Originally signed by San Diego as an undrafted free agent on 5/12/15 ... Waived by San Diego on 9/2/17 ... Signed with Jacksonville on 10/17/17

PRO (Games played/started - 34/0)

- All-Rookie selection in 2016
- Led all rookie kickers with 106 points, second-most in team history

2017 (w/ JAX - 2/0)

Signed with the team prior to its Week 6 game at IND

- 10/22 at IND: Converted on FGs of 33 and 42 yards and made all three of his PATs ... His nine points were the most points by a kicker in their Jaguars debut
- 11/5 vs. CIN: Converted on FGs of 25, 36 and a career-long 56 yards, which was the third longest in franchise history and made both his PATs

2016 (w/ SD - 16/0)
Led the NFL with 67 touchbacks on kickoffs, and made 26 of his 32 field goal attempts ... After two seasons with the team, ranked sixth in franchise annals with 52 career made field goals

2015 (w/ SD - 16/0)
Scored a rookie-leading 106 points, making 26 of 32 field goals (81.3 pct.) and 28 of 32 PATs (87.5 pct.) ... 106 points are tied for second in franchise history by a rookie ... He recorded a team-record 41 touchbacks on 73 kickoffs, second in the NFL, among

- COLLEGE (at Texas A&M, 2012-14)
 Converted 84.0 percent of field goal tries (21 of 25) to become most accurate kicker in school history
- Second-team All-SEC placekicker by the AP in 2014
- As a senior, connected on 97 percent of all his placekicks, going 12-of-14 and 53of-53 on PATs
- Matched the school record of 10 PATs made in a single game by hitting 10-of-10 vs. Lamar in 2014

PERSONAL

- Born in Lansing, Mich.
- Originally attended Middleton (Wis.) High before attending Edison Academic Center (Brandenton, Fla.) to focus on soccer
- At the age of 14, Lambo was one of the United States' top young goalkeeping prospects and was invited to train with the U.S. National Team
- At 15, joined Everton FC of European soccer's Premier League as a trialist where he trained alongside long-time U.S. Soccer star Tim Howard
- In 2008, he was the No. 8 overall pick in Major League Soccer's (MLS) draft by FC
- Twitter handle is @JoshuaLambo2

E		REGULAR S	SEASO	N CAR	EER S	TATISTI	CS		
YEAR	TEAM	GP	PAT	ATT	FG	FGA	PCT	LG	PTS
2015	SD	16	28	32	26	32	81.3	54	106
2016	SD	16	42	46	26	32	81.3	47	120
2017	JAX	2	5	5	5	5	100.0	56	20
NFL to	tals: 2 yrs.	34	75	83	57	69	82.6	56	246
	30.								

E	CAREER HIGHS	
	GAME	<u>SEASON</u>
PATs made:	5 (9/18/16 vs. JAX)	42 (2016)
PAT attempts:	5 (twice, last: 11/6/16 vs. TEN)	46 (2016)
Field goals made:	4 (twice, last: 10/23/16 at ATL)	26 (2015 & 2016)
Field goal attempts:	4 (twice, last: 10/23/16 at ATL)	32 (2015 & 2016)
Longest field goal:	56 (11/5/17 vs. CIN)	56 (2016)
Points:	15 (10/23/16 at ATL)	120 (2016)

		`	, ,		,			`	,
E	20	17 G	AME-B	Y-GAN	IE STA	ATISTICS			
DATE	OPP	GP	PAT	ATT	FG	FGA	PCT	LG	PTS
09/10	at Houston								
	vs. Tennessee								
	vs. Baltimore								
	at New York Jets								
	at Pittsburgh								
	vs. LA Rams								
10/22	at Indianapolis	1	3	3	2	2	100.0	42	9
	BYE WEEK								
	vs. Cincinnati	1	2	2	3	3	100.0	56	11
	vs. LA Chargers								
	at Cleveland								
	at Arizona								
	vs. Indianapolis								
	vs. Seattle								
	vs. Houston								
	at San Francisco								
12/31	at Tennessee								
2017	totals:	2	5	5	5	5	100.0	56	20

MARQISE LEE

11

MARQISE LEE

WIDE RECEIVER 6-0 196 LBS. SOUTHERN CALIFORNIA BORN NOVEMBER 25, 1991 INGLEWOOD, CALIFORNIA ACQ: 2ND ROUND OF 2014 DRAFT (39TH) EXP: 4TH YEAR



TRANSACTIONS

Originally drafted by Jacksonville in the second round (39th overall) of the 2014 draft

PRO (Games played/started - 47/23)

- Was first of two receivers selected by the Jaguars in the second round of 2014 draft • Became 24th WR selected by the Jaguars in franchise history, the fifth-highest in team history
- Marked the seventh USC player drafted by the Jaguars in team history, the second-most among any colleges (Florida, 9)
- Became the seventh player in Jaguars history to return a kickoff for a TD and tied former RB Maurice Jones-Drew for longest kickoff return in team history

- 9/10 at HOU: Started at WR and returned one punt for seven yards
- 9/17 vs. TEN: Started at WR and led the team with seven receptions for 76 yards (10.9 avg.) and also returned one punt for four yards
- 9/24 vs. BAL: Started at WR and recorded four receptions for a team-high 65 yards (16.3 avg.) and returned two punts for two yards
 • 10/1 at NYJ: Started at WR and recorded two receptions for 18 yards
- 10/8 at PIT: Recorded two receptions for a team-high 49 yards, including a long reception of 31 yards
- 10/15 vs LAR: Led the team with 83 receiving yards on five receptions and also
- recorded one rush for 17 yards
 10/22 at IND: Started at WR and recorded four receptions for 72 yards
- (18.0 avg.), including a long reception of 45 yards
 11/5 vs. CIN: Started at WR and led the team with eight receptions for 75 yards and one TD

2016 (w/ JAX - 16/6)
Set career highs with 63 receptions for 851 yards and three TDs ... The first player to record at least one passing TD, one receiving TD and one kickoff return for a TD in a single season since 1978 (BAL's Joe Washington)

- 9/11 vs. G.B.: Made two catches for 22 yards 9/18 at S.D.: Had five receptions for a career-high-tying 75 yards (15.0 rec. avg.)
- 9/25 vs. BAL: Recorded five receptions for 44 yards (8.8 rec. avg.)
 10/2 vs. IND: Had four catches for 28 yards (7.0 rec. avg.)
- 10/16 at CHI: Posted a team-high six receptions for 61 yards (10.2 rec. avg.) ... Returned one kickoff for 26 yards
- 10/23 vs. OAK: Posted a team-high seven receptions for 107 yards with a long reception of 38 yards, all of which were career highs and the first game with 100+ yards ... Returned 4 kickoffs for 93 yards with a long return of 34 yards
- 10/27 at TEN: Had one reception for 21 yards ... Returned two kickoffs for 45
- 11/6 at K.C.: Posted four receptions for a team-high 84 yards (21.0 rec. avg.) ... Returned three kickoffs for 87 yards (29.0 avg.), including a long of 45 • 11/13 vs. HOU: Posted four receptions for 50 yards (12.5 rec. avg.)
- 11/20 at DET: Had four catches for 52 yards (13.0 rec. avg.) and his first TD reception of the season ... Rushed once for six yards and posted a 42-yard kickoff
- 11/27 at BUF: Led the team with four receptions for 37 yards and a 20-yard TD reception ... Returned one kick for 36 yards
- 12/4 vs. DEN: Started at WR and made three catches for 34 yards ... Rushed two times for 10 yards
- 12/11 vs. MIN: Started at WR and posted five receptions for a career-high 113 yards (22.6 avg.) ... Returned three kicks fo 66 yards (22.0 avg.)
- 12/18 at HOU: Started at WR and returned two kickoffs for 133 yards, including a franchise-tying longest kickoff return with a 100-yard kickoff return TD ...

 • 12/24 vs. TEN: Started at WR and recorded three receptions for 37 yards and
- one touchdown ... Threw first career pass in the NFL, a 20-yard touchdown to QB **Blake Bortles** in the fourth guarter
- 1/1 at IND: Started at WR and recorded six receptions for 86 yards (14.3 avg.)

Played in 10 games during his second season with one start, totaling 15 receptions for 191 yards (12.7 rec. avg.) for one TD ... Added five rushes for 38 yards (7.6 rush avg.)

- 9/20 vs. MIA: Had two receptions for 27 yards (13.5 avg.) in season debut ... Also rushed once for 12 yards
- 12/6 at TEN: Had one reception for 17 yards in his first start of the season at

WR ... Also recorded one rush for four yards

- 12/20 vs. ATL: Had two receptions for 46 yards (23.0 avg.), including a season-long 30-yard reception in the fourth quarter
- •12/27 at N.O.: Recorded three receptions for 26 yards (8.7 rec. avg.) and one TD ... Rushed once for nine yards (9.0 rush avg.)

2014 (w/ JAX - 13/8)

Appeared in 13 games as a rookie with eight starts and registered 37 receptions for 422 yards and one TD ... Missed three consecutive games with a hamstring injury

- 9/7 at PHI: Started at WR in NFL debut and tied for the team lead with six catches for 62 yards with a long of 18 ... Joined WR Allen Hurns as first two rookie WRs to start in season-opener in franchise history
- 9/14 at WAS: Started at WR and had two receptions for 11 yards ... Missed next three games with a hamstring injury
- 10/12 at TEN: Returned to action after missing three games and finished with
- two receptions for 26 yards with a long of 16 yards .

 11/23 at IND: Led the team with 52 yards on three receptions (17.3 avg.) with a career-long 37-yard catch in the fourth quarter
- 11/30 vs. NYG: Started at WR and led team with six catches for 75 yards ... Scored on a 30-yard TD pass from QB Blake Bortles in the third quarter, his first career score
- 12/7 vs. HOU: Started at WR and posted five receptions for 67 yards with a long of 31 yards, his third straight game with a 30-plus yard reception
 • 12/18 vs. TEN: Started at WR and led team with four catches for 65 yards
- including a 34-yard grab in the third quarter ... Marked fourth straight game with four or more receptions

- COLLEGE (at Southern California, 2011-13)

 Three-year starter who declared for the NFL Draft following his junior season

 Career totals included 248 receptions for 3,655 yards (14.7 avg.) with 29 TDs

 Owns 24 school records and set five Pac-12 Conference marks

- Won the Biletnikoff Award as a sophomore as the nation's top receiver
- · Ranked first in school history in receiving yards, second in receptions and fourth in receiving TDs
- Was a long jumper and sprinter on USC's track team
- Became the school's first Biletnikoff Award winner as a sophomore as well as unanimous All-American and All-Pac 12 Conference first-team choice
- Majored in sociology

- Attended Serra High School in Gardena, Calif.
- Lettered in football, basketball and track
- Earned Parade All-American as a senior as well as Super Prep All-American, Under Armour All-American, ESPNU 150, Rivals 100 and Prep Star Dream Team
- Finished with 57 receptions for 1,409 yards (24.7 avg.) with 24 TDs in final season along with 45 tackles and three INTs
- Was a sprinter and jumper on the track team, boasting a national prep No. 3 best 24-8 long jump, plus career bests of 44-7 in the triple jump, 6-4 in the high jump,

T.		REGULAR SEASON CAREER STATISTICS					
YEAR	TEAM	GP/GS	NO	YDS	AVG	LG	TD
2014	JAX	13/8	37	422	11.4	37	1
2015	JAX	10/1	15	191	12.7	30	1
2016	JAX	16/6	63	851	13.5	51	3
2017	JAX	8/8	32	438	13.7	45	1
NFL to	tals: 3 yrs.	47/23	147	1,902	13.0	51	6

Additional statistics: 15 rushes for 99 yards (6.6 rush avg.); 1-for-2 passing for 20 yards and one TD; 18 kickoff returns for 350 yards and one TD

	CAREER HIGHS	
	GAME	<u>SEASON</u>
Receptions:	7 (10/23/16 vs. OAK)	63 (2016)
Receiving yards:	113 (12/11/16 vs. BUF)	851 (2016)
Longest reception:	51 (11/6/16 at K.C.)	51 (2016)
Receiving touchdowns:	1 (five times, last: 12/24/16 vs. TEN)	3 (2016)

MARQISE LEE

16.5	201	17 GAME-I	BY-GAME S	TATISTICS					
RECEIVING									
DATE	OPP	RECs	YDS	AVG.	LG	TD			
09/10	at Houston	0	0	0.0	0	0			
09/17	vs. Tennessee	7	76	10.9	19	0			
09/24	vs. Baltimore	4	65	16.3	35	0			
10/01	at New York Jets	2	18	9.0	10	0			
10/08	at Pittsburgh	2 5	49	24.5	31	0			
10/15	vs. LA Rams	5	83	16.6	21	0			
10/22	at Indianapolis BYE WEEK	4	72	18.0	45	0			
11/05 11/12 11/19	vs. Cincinnati vs. LA Chargers at Cleveland	8	75	9.4	19	1			
11/26	at Arizona								
12/03	vs. Indianapolis								
12/10	vs. Seattle								
12/17	vs. Houston								
12/24	at San Francisco								
12/31	at Tennessee								
2017 to	tals:	32	438	13.7	45	1			

Additional Statistics: One rush for 17 yards, 0-for-1 passing

			PUN	T RETURN	IS	
DATE	GAME	NO.	YDS	AVG.	LG	TD
09/10		1	7	7.0	7	0
	vs. Tennessee	1	4	4.0	4	0
	vs. Baltimore	2	2	1.0	1	0
10/01	at New York Jets	1	0	0.0	0	0
10/08	at Pittsburgh	0	0	0.0	0	0
10/15	vs. LA Rams	0	0	0.0	0	0
10/22	at Indianapolis	0	0	0.0	0	0
	BYE WEEK					
11/05	vs. Cincinatti	0	0	0.0	0	0
	vs. LA Chargers					
11/19	at Cleveland					
11/26	at Arizona					
12/03	vs. Indianapolis					
12/10	vs. Seattle					
12/17	vs. Houston					
12/24	at San Francisco					
12/31	at Tennessee					
2017 1	totals:	5	13	2.6	7	0

2016 GAME-BY-GAME STATISTICS								
RECEIVING								
DATE	OPP	RECs	YDS	AVG.	LG	TD		
09/11	vs. Green Bay	2	22	11.0	12	0		
09/18	at San Diego	5	75	15.0	22	0		
09/25	vs. Baltimore	5	44	8.8	20	0		
10/02	vs. Indianapolis	4	28	7.0	13	0		
,	BYE WEEK							
10/16	at Chicago	6	61	10.2	14	0		
10/23	vs. Oakland	7	107	15.3	38	0		
10/27	at Tennessee	1	21	21.0	21	0		
11/06	at Kansas City	4	84	21.0	51	0		
11/13	vs. Houston	4	50	12.5	18	0 1		
11/20	at Detroit	4	52	13.0	29			
11/27	at Buffalo	4	37	9.3	20t	1		
12/04	vs. Denver	3	34	11.3	17	0		
12/11	vs. Minnesota	5	113	22.6	39	0		
12/18	at Houston	0	0	0.0	0	0		
12/24	vs. Tennessee	3	37	12.3	21t	1		
01/01	at Indianapolis	6	86	14.3	22	0		
2016 totals:		63	851	13.5	51	3		

		К	ICK RETUR	RNS		
DATE	GAME	NO.	YDS	AVG.	LG	TD
09/11	vs. Green Bay	0	0	0.0	0	0
09/18	at San Diego	0	0	0.0	0	0
09/25	vs. Baltimore	0	0	0.0	0	0
10/02	vs. Indianapolis BYE WEEK	0	0	0.0	0	0
10/16	at Chicago	1	26	26.0	26	0
10/23	vs. Oakland	4	93	23.3	34	0
10/27	at Tennessee	2	45	22.5	25	0
11/06	at Kansas City	3	87	29.0	45	0
11/13	vs. Houston	1	17	17.0	17	0
11/20	at Detroit	1	42	42.0	42	0
11/27	at Buffalo	1	36	36.0	36	0
12/04	vs. Denver	0	0	0.0	0	0
12/11	vs. Minnesota	3	66	22.0	25	0
12/18	at Houston	2	133	66.5	100t	1
12/24	vs. Tennessee	0	0	0.0	0	0
01/01	at Indianapolis	0	0	0.0	0	0
2016 to	otals:	18	545	30.3	100t	1

Additional statistics: three rushes for 23 yards (7.7 rush avg.); and one completion for 20 yards and one TD (on 12/24 vs. TEN)

2015 GAME-BY-GAME STATISTICS								
DATE	GAME	RECs	YDS	AVG.	LG	TD		
09/13	vs. Carolina			ina				
09/20	vs. Miami	2	27	13.5	18	0		
09/27	at New England	1	13	13.0	13	0		
10/04	at Indianapolis			ina				
10/11	at Tampa Bay			ina				
10/18	vs. Houston			ina				
10/25	vs. Buffalo			ina				
11/01	BYE WEEK							
11/08	at N.Y. Jets			ina				
11/15	at Baltimore	1	8	8.0	8	0		
11/19	vs. Tennessee	0	0	0.0	0 3	0		
11/29	vs. San Diego	1	3	3.0	3	0		
12/06	at Tennessee	1	17	17.0	17	0		
12/13	vs. Indianapolis	1	21	21.0	21	0		
12/20	vs. Atlanta	2	46	23.0	30	0 1		
12/27	at New Orleans	3	26	8.7	18	1		
01/03	at Houston	3	30	10.0	14	0		
2015 to	tals:	15	191	12.7	30	1		

Additional statistics: Five rushes for 38 yards (7.6 avg.)

MARQISE LEE

THE STATE OF THE S	201	4 GAME-BY	CAME OT	ATIOTICO		
	201	4 UAME DI	OAME SI	AIIDIID		
DATE	GAME	RECs	YDS	AVG.	LG	TD
09/07	at Philadelphia	6	62	10.3	18	0
09/14	at Washington	2	11	5.5	8	0
09/21	vs. Indianapolis			ina		
09/28	at San Diego			ina		
10/05	vs. Pittsburgh			ina		
10/12	at Tennessee	2	26	13.0	16	0
10/19	vs. Cleveland	1	20	20.0	20	0
10/26	vs. Miami	1	9	9.0	9	0
11/02	at Cincinnati	0	0	0.0	0	0
11/09	vs. Dallas	1	13	13.0	13	0
,	BYE WEEK					
11/23	at Indianapolis	3	52	17.3	37	0
11/30	vs. N.Y. Giants	6	75	12.5	30	1
12/07	vs. Houston	5	67	13.4	31	0
12/14	at Baltimore	4	14	3.5	13	0
12/18	vs. Tennessee	4	65	16.3	34	0
12/28	at Houston	2	8	4.0	4	
2014 to	tals:	37	422	11.4	37	0 1

Additional statistics: Three rushes for nine yards (3.0 avg.)





TRANSACTIONS

Originally drafted by Jacksonville in the first round (28th overall) of the 2006 draft ... Placed on injured reserve on 11/21/16

PRO (Games played/started - 162/148)

• 12th-year pro has spent his entire career with Jacksonville

• Became Jaguars first Pro Bowl tight end after he earned honors in 2010

• One of three Jaquars to record 4,000+ career receiving yards, joining **Jimmy Smith** (12,287) and Kennan McCardell (6,393)

• Former 2006 first-round pick ranks third in Jaquars history in career receiving yards and receiving TDs and fourth in receptions

• Owns team record for receptions, career TDs, receiving yards and receptions of 25plus yards by a TE

2017 (w/ JAX - 8/8)
Selected as an offensive captain by his teammates for the 2017 season
• 9/10 at HOU: Started at TE

• 9/17 vs. TEN: Started at TE

• 9/24 vs. BAL: Started at TE and recorded four receptions for 62 yards and three TDs, which is a career-high single game performance ... Joins WR Allen Robinson and former WR **Jimmy Smith** as the only players in franchise history to catch at least three TD passes in a single game

• 10/1 at NYJ: Started at TE • 10/8 at PIT: Started at TE and recorded one reception for 14 yards

• 10/15 vs LAR: Started at TE

• 10/22 at IND: Started at TE and recorded two receptions for 29 yards and one TD

• 11/5 vs. CIN: Started at TE and recorded three receptions for 49 yards

2016 (w/ JAX - 10/10)

Began his 11th season with the Jaguars, the second-longest career with the team in franchise history ... Placed on injured reserve on 11/21/16

• 9/11 vs. G.B.: Made two catches for 48 yards, including a 37-yard screen pass 9/18 at S.D.: Posted two receptions for 17 yards, including a 4-yard TD reception
 9/25 vs. BAL: Had three receptions for 20 yards (6.7 rec. avg.)

• 10/2 vs. IND: Exited the game with a hip injury after a 12-yard reception in the second quarter

• 10/16 at CHI: Started at TE

• 10/23 vs. OAK: Played in 150th career game, starting at TE, and recorded one reception for 11 yards

• 10/27 at TEN: Had four receptions for 23 yards (5.8 rec. avg.)

• 11/6 at K.C.: Had two catches for 23 yards (11.5 rec. avg.)

• 11/13 vs. HOU: Posted three catches for -1 yards

• 11/20 at DET: Started at TE and posted two receptions for 16 yards

2015 (w/ JAX - 16/16)
Started and played in all 16 games in his 10th season and totaled 16 receptions for 226 yards (14.1 rec. avg.)
• 10/4 at IND: Had five receptions for 40 yards (8.0 rec. avg.)

10/4 at IND: Had nive receptions for 40 yards (8.0 rec. avg.)
11/29 vs. S.D.: Made one reception for 24 yards (24.0 rec. avg.)
12/6 at TEN: Started at TE, playing in his 140th career game and tallied one reception for seven yards (7.0 rec. avg.)
1/3 at HOU: Had one reception for a season-long 45 yards

2014 (w/ JAX - 8/8)
Played and started in eight games ... Suffered a high ankle sprain in Week 2 and was placed on injured reserve/designated to return on Sept. 16 ... Finished with 18 catches for 206 yards and two TDs

• 9/7 at PHI: Started at TE in season-opener and tied for the team-lead with six receptions for 35 yards

• 9/14 at WAS: Registered a career-long 63-yard TD reception from QB Chad Henne in the second quarter ... Finished with two catches for 71 yards ... Left the game in the third quarter with a high ankle sprain ... Was placed on injured reserve/designated to return on Sept. 16

• 12/7 vs. HOU: Hauled in a 35-yard reception in the fourth quarter and led team with 69 yards on three receptions

• 12/14 at BAL: Had 22 yards on two receptions with a long of 17 yards

• 12/18 vs. TEN: Made a four-yard TD reception in the second quarter

2013 (w/ JAX - 11/11)

Played in 11 games with 11 starts and produced 25 catches for 359 yards and four TDs

Missed five of the first six games with a calf injury suffered in the preseason ... Had a TD reception in four straight games which tied a franchise record ... Was inactive for first three games and made season debut on 9/29 vs. IND but strained his calf on the third play from scrimmage and did not return

• 11/17 vs. ARI: Started his 100th career game at TE and totaled 23 yards on three catches

• 12/1 at CLE: Finished with three catches for 26 yards including an 8-yard TD reception from RB Maurice Jones-Drew in the second quarter

• 12/5 vs. HOU: Scored on a one-yard pass from QB Chad Henne on the opening drive of the game ... Added a season-long 41-yard reception in the first quarter

• 12/15 vs. BUF: Led team with 54 yards on four catches with one TD ... Hooked up with Henne for a 13-yard TD in the fourth quarter, his third straight game with a TD

• 12/22 vs. TEN: Tied a franchise-record with a receiving TD in four straight games, hooking up with Henne for a four-yard score in the first guarter ... Finished with four catches for 50 yards with a long of 30 yards

• 12/29 at IND: Finished season with 70 yards on three catches including a 36-yard reception in the fourth quarter

2012 (w/ JAX - 16/15)
Played in all 16 games for the fourth time in his career ... Ranked third on the club with 52 receptions for 540 yards and four TDs, the second-highest receiving totals of

• 9/9 at MIN: Opened season with five receptions for 52 yards and a TD ... Scored

on a one-yard pass from QB Blaine Gabbert in the second quarter
• 9/30 vs. CIN: Had three catches for 32 yards and scored on a two-yard pass from Gabbert in the second quarter

• 10/28 at GB: Played in his 100th career game and recorded two receptions for 21

yards
• 11/18 at HOU: Had a 13-yard TD pass from QB Chad Henne in the first quarter and a one-yard TD grab in the third quarter ... Finished with 40 yards on three receptions ... Marked his third career game with multiple TD receptions

• 12/2 at BUF: Had a season-high 68 yards on four receptions

• 12/30 at TEN: Concluded season with a career-high 103 yards on seven receptions Joined Kyle Brady and Pete Mitchell as only TEs in franchise history to eclipse 100 receiving yards and it marked the fourth time overall

2011 (w/ JAX - 15/15)

Started 15 games at TE ... Team captain ... Led team with 460 receiving yards on 39 receptions (11.8 avg.) ... One of five tight ends (Jason Witten, Dallas; Owen Daniels, Houston; Jimmy Graham, New Orleans; Dustin Keller, New York Jets) to lead team in receiving yards

• 9/11 vs. TEN: Had two receptions for 28 yards in season-opener and left game

early with a calf injury

• 11/20 at CLE: Established career-high with seven receptions for 64 yards ... Became sixth player in team history with 200 career receptions and only second TE to accomplish the feat (Kyle Brady, 241)

• 12/11 vs. TB: Registered a career-high 77 receiving yards on two receptions ... Had a then-career-long 62-yard reception in the second quarter from QB Blaine

Gabbert

2010 (w/ JAX - 16/16)

Earned first Pro Bowl honors after career-best 58 receptions for 700 yards and 10 TDs ... The 10 TDs tied a single-season frachise record ... Was voted backup for Pro Bowl but became starter after **Antonio Gates** withdrew ... Receptions and yards were second-best ever by a Jaguars TE ... Finished second on team and ninth among NFL TEs in receptions, and his 12.1-yard average and 10 TDs were tops among TEs ... Started all 16 games for second time in career and was only Jaguar to make multiple receptions in every game ... Ranked second on club with 88 passes thrown his way and 37 receptions resulting in first downs ... Named to Peter King's CNNSI.com NFL All-Pro Team ... Blocked for a rushing attack that ranked third in the NFL (149.7)

9/12 vs. DEN: Scored on both catches, from 21 and 10 yards to lead win
 9/19 at SD: Had season-high 70 receiving yards

• 10/3 vs. IND: Caught 15-yard TD pass on

• 10/10 at BUF: Followed with 2 TDs on, breaking team single-season record for TEs with fifth TD

• 10/31 at DAL: Turned in third multiple-TD game of season including season-long 42-yarder ... Nine-yard TD catch was 14th of career, breaking team TE record held by Kyle Brady (13)

• 11/21 vs. CLE: Made five receptions for 66 yards and eighth TD of season

• 1/2 at HOU: Scored 10th TD in finale to tie team single season record for TD receptions held by Reggie Williams

Started 15 games at TE and produced then career-high 518 yards on 32 receptions for two touchdowns ... Led team with 16.2 average per reception, the highest average per reception among NFL tight ends ... Sustained a head injury in week 16 and was inactive for the season-finale

• 9/20 vs. ARI: Posted three receptions for 62 yards with a 25-yard TD reception

• 10/4 vs. TEN: Had four receptions for then career-high 76 yards and became only third TE (Pete Mitchell, Kyle Brady) to surpass 100 career receptions ... Recorded a 33-yard TD pass from QB David Garrard

• 11/15 at NY3: Registered 58 yards on two receptions including a 33-yard reception on the game-winning drive in the fourth quarter

• 12/6 vs. HOU: Hooked up with Garrard for a career-long 47-yard reception in

the first quarter 2008 (w/ JAX - 16/15)

2008 (w/ JAX - 16/15)
Played in all 16 games for the second consecutive season and made 15 starts ...
Finished with 41 receptions for 489 yards and two TDs ... Became first Jaguars TE since Kyle Brady (43, 2002) to have 40-plus receptions in a season and had the most receiving yards by a tight end since 2000 (Brady, 729) ... Had four-plus receptions in five games and finished with a reception of 19-plus yards in eight of the last 12 games ... Selected to USA Today All-Joe Team, which goes to players and coaches who have overachieved and are often overlooked

• 10/5 vs. PIT: Scored first TD of the season on a 24-yard pass from David Garrard

• 10/12 at DEN: Registered second straight game with a TD with 30-yard

reception for the game-winning score

2007 (w/ JAX - 16/16, 2/2)

Started a career-high 16 games and both playoff games ... Finished with 37 receptions for 391 yards and two TDs ... Only player to start all 16 games ... Helped pave the way for the Jaguars to rank second in the NFL with 2,391 rushing yards (149.4 avg.), the second-most in team history

• 9/23 at DEN: Led team with three receptions for 44 yards

• 11/18 vs. SD: Scored first TD of the season on pass from David Garrard

• 12/2 at IND: Had five receptions including a two-yard TD pass

• 1/5 at PIT: Started at TE in AFC Wild Card game and totaled two receptions for 16 yards in first career postseason game

• 1/12 at NE: Led team with 74 receiving yards on four receptions in AFC Divisional game

2006 (w/ JAX - 15/3)

Played in 15 games with three starts ... Totaled 13 receptions for 126 yards and one TD ... Missed final three preseason games after suffering ankle injury in preseason

• 10/8 vs. NYJ: Made first career start

• 11/26 at BUF: Scored first career TD on one-yard pass from QB David Garrard

COLLEGE (at UCLA, 2002-05)

• Winner of 2005 Mackey Award, given to nation's top TE

• Started 32 of 49 games in four seasons

• Set school record for TEs with career totals of 126 receptions for 1,571 yards and 21 TDs

• Unanimous All-America and All-Pac 10 selection as a senior, finishing with 59 receptions for 741 yards and 10 TDs

Majored in history

PERSONAL

• Attended Poly (Long Beach, Calif.) High

• Played QB as a freshman before moving to TE for final three seasons

• Had 44 receptions for 710 yards and seven sacks at DE as a senior • Established the Marcedes Lewis Foundation in 2009 to support youth by awarding scholarships to those that wouldn't be able to participate in sports without financial assistance ... The ultimate goal is to send a child from Long Beach to college on a

full scholarship on an annual basis • Twitter handle is @MarcedesLewis89

REGULAR SEASON CAREER STATISTICS								
YEAR	TEAM	GP/GS	NO	YDS	AVG	LG	TD	
2006	JAX	15/3	13	126	9.7	31	1	
2007	JAX	16/16	37	391	10.6	25	2	
2008	JAX	16/15	41	489	11.9	30t	2	
2009	JAX	15/15	32	518	16.2	47	2	
2010	JAX	16/16	58	700	12.1	42t	10*	
2011	JAX	15/15	39	460*	11.8	62	0	
2012	JAX	16/15	52	540	10.4	26	4	
2013	JAX	11/11	25	359	14.4	41	4	
2014	JAX	8/8	18	206	11.4	63t	2	
2015	JAX	16/16	16	226	14.1	45	0	
2016	JAX	10/10	20	169	8.5	37	1	
2017	JAX	8/8	10	154	15.4	37	4	

* team leader

NFL totals: 12 yrs. 162/148

POSTSEASON CAREER STATISTICS							
YEAR	TEAM	GP/GS	NO	YDS	AVG	LG	TD
2007	JAX	2/2	6	90	15.0	34	0
NFL totals: 11 yrs. 2/2 6 90 15.0 34						0	

4,338

12.0

63t

32

361

	CAREER HIGHS	
	<u>GAME</u>	<u>SEASON</u>
Receptions:	7 (two times, last: 12/30/12 at TEN)	58 (2010)
Receiving yards:	103 (12/30/12 at TEN)	700 (2010)
Longest reception:	63 (9/14/14 at WAS)	63 (2014)
Receiving touchdowns:	3 (9/24/17 vs. BAL)	10 (2010)

2017 GAME-BY-GAME STATISTICS								
DATE	OPP	RECs	YDS	AVG.	LG	TD		
09/10	at Houston	0	0	0.0	0	0		
09/17	vs. Tennessee	0	0	0.0	0	0		
09/24	vs. Baltimore	4	62	15.5	30t	3		
10/01	at New York Jets	0	0	0.0	0	0		
10/08	at Pittsburgh	1	14	14.0	14	0		
10/15	vs. LA Rams	0	0	0.0	0	0		
10/22	at Indianapolis	2	29	14.5	24	1		
	BYE WEEK							
11/05	vs. Cincinnati	3	49	16.3	37	0		
11/12	vs. LA Chargers							
11/19	at Cleveland							
11/26	at Arizona							
12/03	vs. Indianapolis							
12/10	vs. Seattle							
12/17	vs. Houston							
12/24	at San Francisco							
12/31	at Tennessee							
2017 tota	als:	10	154	15.4	37	4		

	S-1-S							
2016 GAME-BY-GAME STATISTICS								
DATE	OPP	RECs	YDS	AVG.	LG	TD		
09/11	vs. Green Bay	2	48	24.0	37	0		
09/18	at San Diego	2	17	8.5	13	1		
09/25	vs. Baltimore	3	20	6.7	7	0		
10/02	vs. Indianapolis BYE WEEK	1	12	12.0	12	0		
10/16	at Chicago	0	0	0.0	0	0		
10/23	vs. Oakland	1	11	11.0	11	0		
10/27	at Tennessee	4	23	5.8	9	0		
11/06	at Kansas City	2	23	11.5	17	0		
11/13	vs. Houston	3	-1	-0.3	3	0		
11/20	at Detroit	2	16	9.0	15	0		
11/27	at Buffalo		IR					
12/04	vs. Denver		IR					
12/11	vs. Minnesota		IR					
12/18	at Houston		IR					
12/24	vs. Tennessee		IR					
01/01	at Indianapolis		IR					
2016 to	tals:	18	153	8.5	37	1		

2015 GAME-BY-GAME STATISTICS									
DATE	GAME	RECs	YDS	AVG.	LG	TD			
09/13	vs. Carolina	0	0	0.0	0	0			
09/20	vs. Miami	0	0	0.0	0	0			
09/27	at New England	0	0	0.0	0	0			
10/04	at Indianapolis	5	40	8.0	13	0			
10/11	at Tampa Bay	0	0	0.0	0	0			
10/18	vs. Houston	1	8	8.0	8	0			
10/25	vs. Buffalo	2	13	6.5	9	0			
11/01	BYE WEEK								
11/08	at N.Y. Jets	1	27	27.0	27	0			
11/15	at Baltimore	1	9	9.0	9	0			
11/19	vs. Tennessee	0	0	0.0	0	0			
11/29	vs. San Diego	1	24	24.0	24	0			
12/06	at Tennessee	1	7	7.0	7	0			
12/13	vs. Indianapolis	1	14	14.0	14	0			
12/20	vs. Atlanta	1	26	26.0	26	0			
12/27	at New Orleans	1	13	13.0	13	0			
01/03	at Houston	1	45	45.0	45	0			
2015 to	tals:	16	226	14.1	45	0			

2014 GAME-BY-GAME STATISTICS							
DATE	GAME	RECs	YDS	AVG.	LG	TD	
09/07	at Philadelphia	6	35	5.8	11	0	
09/14	at Washington	2	71	35.5	63t	1	
09/21	vs. Indianapolis			IR			
09/28	at San Diego			IR			
10/05	vs. Pittsburgh			IR			
10/12	at Tennessee			IR			
10/19	vs. Cleveland			IR			
10/26	vs. Miami			IR			
11/02	at Cincinnati			IR			
11/09	vs. Dallas			IR			
	BYE WEEK						
11/23	at Indianapolis	1	-5	-5.0	-5	0	
11/30	vs. N.Y. Giants	2	8	4.0	5	0	
12/07	vs. Houston	3	69	23.0	35	0	
12/14	at Baltimore	2	22	11.0	17	0	
12/28	vs. Tennessee	2	6	3.0	4t	1	
12/28	at Houston	0	0	0.0	0	<u>0</u>	
2014 to	tals:	18	206	11.4	63t	2	

E	2013	GAME-BY-0	GAME STAT	ISTICS		
DATE	GAME	RECs	YDS	AVG.	LG	TD
09/08	vs. Kansas City			ina		
09/15	at Oakland			ina		
09/22	at Seattle			ina		
09/29	vs. Indianapolis	0	0	0.0	0	0
10/06	at St. Louis			ina		
10/13	at Denver			ina		
10/20	vs. San Diego	1	31	31.0	31	0
10/27	vs. San Francisco	1	6	6.0	6	0
	BYE WEEK					
11/10	at Tennessee	3	39	13.0	27	0
11/17	vs. Arizona	3	23	7.7	9	0
11/24	at Houston	1	18	18.0	18	0
12/01	at Cleveland	3	26	8.7	14	1
12/05	vs. Houston	2	42	21.0	41	1
12/15	vs. Buffalo	4	54	13.5	25	1
12/22	vs. Tennessee	4	50	12.5	30	1
12/29	at Indianapolis	3	70	23.3	36	<u>0</u> 4
2013 to	tals:	25	359	14.4	41	4

2012 GAME-BY-GAME STATISTICS							
DATE	GAME	RECs	YDS	AVG.	LG	TD	
09/09	at Minnesota	5	52	10.4	18	1	
09/16	vs. Houston	0	0	0.0	0	0	
09/23	at Indianapolis	1	8	8.0	8	0	
09/30	vs. Cincinnati	3	32	10.7	23	1	
10/07	vs. Chicago BYE WEEK	5	24	4.8	14	0	
10/21	at Oakland	2	20	6.7	9	0	
10/28	at Green Bay	2	21	10.5	16	0	
11/04	vs. Detroit	4	41	10.3	20	0	
11/08	vs. Indianapolis	3	36	12.0	17	0	
11/18	at Houston	3	40	13.3	26	0 2	
11/25	vs. Tennessee	4	56	14.0	23	0	
12/02	at Buffalo	4	68	17.0	24	0	
12/09	vs. N.Y. Jets	1	4	4.0	4	0	
12/16	at Miami	3	8	2.7	9	0	
12/23	vs. New England	4	27	6.8	9	0	
12/30	at Tennessee	7	103	14.7	25	0 4	
2012 to	tals:	52	540	10.4	26	4	

2011 GAME-BY-GAME STATISTICS							
DATE	GAME	RECs	YDS	AVG.	LG	TD	
09/11	vs. Tennessee	2	28	14.0	20	0	
09/18	at N.Y. Jets			ina			
09/25	at Carolina	2	15	7.5	9	0	
10/02	vs. New Orleans	3	35	12.7	18	0	
10/09	vs. Cincinnati	1	6	6.0	6	0	
10/16	at Pittsburgh	2	29	14.5	21	0	
10/24	vs. Baltimore	1	13	13.0	13	0	
10/30	at Houston	4	45	11.3	21	0	
	BYE WEEK						
11/13	at Indiananpolis	1	-4	-4.0	-4	0	
11/20	at Cleveland	7	64	9.1	18	0	
11/27	vs. Houston	4	47	11.8	25	0	
12/05	vs. San Diego	3	27	9.0	12	0	
12/11	vs. Tampa Bay	2	77	38.5	62	0	
12/15	at Atlanta	3	30	10.0	22	0	
12/24	at Tennessee	1	12	12.0	12	0	
01/01	vs. Indianapolis	3	33	11.0	16	0	
2011 tot	als:	39	460	11.8	62	0	

2010 GAME-BY-GAME STATISTICS							
DATE	GAME	RECs	YDS	AVG.	LG	TD	
09/12	vs. Denver	2	31	15.5	21t	2	
09/19	at San Diego	5	70	14.0	26	0	
09/26	vs. Philadelphia	3	15	5.0	7	0	
10/03	vs. Indianapolis	2	22	11.0	15t	1	
10/10	at Buffalo	4	54	13.5	27t	2	
10/18	vs. Tennessee	4	39	9.8	15	0	
10/24	at Kansas City	3	44	14.7	26	0	
10/31	at Dallas	2	51	25.5	42t	2	
	BYE WEEK						
11/14	vs. Houston	5	53	10.6	18	0	
11/21	vs. Cleveland	5	66	13.2	17	1	
11/28	at N.Y. Giants	3	36	12.0	16	0	
12/05	at Tennessee	3	36	12.0	20	0	
12/12	vs. Oakland	4	57	14.3	20	1	
12/19	at Indianapolis	6	63	10.5	25	0	
12/26	vs. Washington	3	37	12.3	26	0	
01/02	at Houston	4	26	6.5	11	1	
2010 to	tals:	58	700	12.1	42	10	

2009 GAME-BY-GAME STATISTICS													
DATE	GAME	RECs	YDS	AVG.	LG	TD							
09/13	at Indianapolis	3	23	7.7	19	0							
09/20	vs. Arizona	3	62	20.7	25t	1							
09/27	at Houston	1	18	18.0	18	0							
10/04	vs. Tennessee	4	76	19.0	33t	1							
10/11	at Seattle	3	13	4.3	7	0							
10/18	vs. St. Louis BYE WEEK	1	5	5.0	5	0							
11/01	at Tennessee	1	20	20.0	20	0							
11/08	vs. Kansas City	1	3	3.0	3	0							
11/15	at N.Y. Jets	2	58	29.0	33	0							
11/22	vs. Buffalo	3	70	23.3	35	0							
11/29	at San Francisco	3	40	13.3	22	0							
12/06	vs. Houston	1	47	47.0	47	0							
12/13	vs. Miami	2	30	15.0	16	0							
12/17	vs. Indianapolis	4	53	13.3	25	0							
12/27	at New England	0	0	0.0	0	0							
01/03	at Cleveland			ina									
2009 to	2009 totals: 32 518 16.2 47 2												

2008 GAME-BY-GAME STATISTICS													
DATE	GAME	RECs	YDS	AVG.	LG	TD							
09/07	at Tennessee	3	29	9.7	15	0							
09/14	vs. Buffalo	1	13	13.0	13	0							
09/21	at Indianapolis	2	21	10.5	12	0							
09/28	vs. Houston	0	0	0.0	0	0							
10/05	vs. Pittsburgh	1	24	24.0	24t	1							
10/12	at Denver BYE WEEK	3	64	21.3	30t	1							
10/26	vs. Cleveland	3	34	11.3	14	0							
11/02	at Cincinnati	4	38	9.5	21	0							
11/09	at Detroit	4	64	16.0	29	0							
11/16	vs. Tennessee	1	19	19.0	19	0							
11/23	vs. Minnesota	4	41	10.3	21	0							
12/01	at Houston	2	37	18.5	20	0							
12/07	at Chicago	4	43	10.8	27	0							
12/14	vs. Green Bay	2	7	3.5	5	0							
12/28	vs. Indianapolis	6	55	9.2	14	0							
12/28	at Baltimore	1	0	0.0	0	0 2							
2008 to	tals:	41	489	11.9	30	2							

						_
Te le	2007	7 GAME-BY-0	GAME STA	TISTICS		
DATE	GAME	RECs	YDS	AVG.	LG	TD
09/09	vs. Tennessee	4	35	8.8	15	0
09/16	vs. Atlanta	2	39	19.5	25	0
09/23	at Denver	3	44	14.7	18	0
	BYE WEEK					
10/07	at Kansas City	3	13	4.3	6	0
10/14	vs. Houston	2	30	15.0	16	0
10/22	vs. Indianapolis	2	13	6.5	8	0
10/28	at Tampa Bay	0	0	0.0	0	0
11/04	at New Orleans	4	46	11.5	21	0
11/11	at Tennessee	1	8	8.0	8	0
11/18	vs. San Diego	1	1	1.0	1t	1
11/25	vs. Buffalo	5	57	11.4	24	0
12/02	at Indianapolis	5	42	8.4	13	1
12/09	vs. Carolina	3	25	8.3	13	0
12/16	at Pittsburgh	2	38	19.0	20	0
12/23	vs. Oakland	0	0	0.0	0	0
12/30	at Houston	0	0	0.0	0	<u>0</u>
2007 to	tals:	37	391	10.6	25	2

2006 GAME-BY-GAME STATISTICS													
DATE	GAME	RECs	YDS	AVG.	LG	TD							
09/10	vs. Dallas			ina									
09/18	vs. Pittsburgh	0	0	0.0	0	0							
09/24	at Indianapolis	0	0	0.0	0	0							
10/01	at Washington	2	40	20.0	31	0							
10/08	vs. N.Y. Jets	0	0	0.0	0	0							
,	BYE WEEK												
10/22	at Houston	0	0	0.0	0	0							
10/29	at Philadelphia	0	0	0.0	0	0							
11/05	vs. Tennessee	2	11	5.5	6	0							
11/12	vs. Houston	1	6	6.0	6	0							
11/20	vs. N.Y. Giants	1	9	9.0	9	0							
11/26	at Buffalo	1	1	1.0	1t	1							
12/03	at Miami	0	0	0.0	0	0							
12/10	vs. Indianapolis	1	19	19.0	19	0							
12/17	at Tennessee	3	27	9.0	14	0							
12/24	vs. New England	0	0	0.0	0	0							
12/31	at Kansas City	2	13	9.7	31	1							
2006 to	itals:	13	126	9.7	31	1							

BRANDON LINDER

65

BRANDON LINDER

OFFENSIVE LINEMAN 6-6 315 LBS. MIAMI (FLA.) BORN JANUARY 25, 1992 SOUTHWEST RANCHES, FLORIDA ACQ: 3RD ROUND OF 2014 DRAFT (93RD) EXP: 4TH YEAR



TRANSACTIONS

Originally drafted in the third round (93rd overall) of the 2014 draft ... Placed on injured reserve on 10/5/15

- PRO (Games played/started 37/37)

 Switched from RG to C prior to the 2016 season

 First player from the University of Miami ever drafted by the Jaguars in franchise h
- Became 24th offensive lineman drafted by the Jaguars in franchise history

2017 (w/ JAX - 5/5)

Selected as an offensive captain by his teammates for the 2017 season
• 9/10 at HOU: Started at C and helped pave the way for the team to rush for 155 yards ... Did not allow a sack

• 9/17 vs. TEN: Started at C

- 9/24 vs. BAL: Started at C and helped the team rush for 166 yards and did not allow a sack
- 10/1 at NYJ: Started at C and helped the team rush for 175 yards

• 10/8 at PIT: Inactive

• 10/15 vs LAR: Inactive

• 10/22 at IND: Inactive

• 11/5 vs. CIN: Started at RG in place of injured A.J. Cann and helped the team rush for 149 yards ... Part of unit that allowed zero sacks for the third time this

2016 (w/ JAX - 14/14)

Part of an offensive line that allowed its fewest sacks since 2007 (34)

• 9/11 vs. G.B.: Made his first career start at C in team's season opener

• 9/18 at S.D.: Started at C

- 9/25 vs. BAL: Inactive (knee)
- 10/2 vs. IND: Started at C, helping the team rush for 136 yards 10/16 at CHI: Started at C
- 10/23 vs. OAK: Started at C
- 10/27 at TEN: Started at C
- 11/6 at K.C.: Started at C, helping the team rush for a season-high 205 yards

• 11/13 vs. HOU: Started at C

• 11/20 at DET: Started at C and was part of an offensive line that did not allow a

• 11/27 at BUF: Started at C • 12/4 vs. DEN: Started at C and helped the team rush for 154 yards

• 12/11 vs. MIN: Inactive (ankle)

- 12/18 at HOU: Started at C
- 12/24 vs. TEN: Started at C
- 1/1 at IND: Started at C, only to play seven snaps, before leaving the game with a concussion and not returning

2015 (w/ JAX - 3/3)

Placed on season-ending IR because of surgery to repair a labral tear in his left shoulder after injury suffered in Week 3
• 9/13 vs. CAR: Started at RG to kick off his second season with the Jaguars

- 9/20 vs. MIA: Helped the Jaguars rush for 123 yards and did not allow a sack

2014 (w/ JAX - 15/15)

- Earted 15 games at RG as a rookie ...Part of OL that helped club finish sixth in the NFL in average per rush (4.5)
 9/7 at PHI: Started at RG in his NFL debut, one of three Jaguars rookies to start on opening day (WR Marqise Lee, WR Allen Hurns)
 10/19 vs. CLE: Helped pave the way for an offense that rushed for a season-high 185 yards on 35 carries and 176 yards on 10/26 vs. MIA, the first time since 2010 the club eclipsed 150-plus rushing wards in back-to-back games the club eclipsed 150-plus rushing yards in back-to-back games
 • 12/28 at HOU: Started at RG and was part of OL that helped team produce 121

yards on 14 carries (8.6 avg.)

COLLEGE (at Miami (Fla.), 2010-13)

- Four-year starter and started 42 games (37 at RG, 2 at LT, 3 at C)
 Finished career with 35 TD-resulting blocks and 275 key blocks/knockdowns
- As a senior, named team's Most Valuable Player after leading team with 90 percent

grade for blocking consistency, 11 TD-resulting blocks and 84 knockdowns

Majored in health education

• Attended St. Thomas Aquinas High School in Ft. Lauderdale, Fla.

- Named U.S. Army All-American and was rated the third-best center in the country
- Helped team compile a 28-1 record during his final two seasons and captured the Class 5A state title as a junior
- Twitter handle is @BrandonLinder65

LERENTEE MCCRAY

LERENTEE MCCRAY

LINEBACKER 6-3 249 LBS **FLORIDA** BORN AUGUST 26, 1990 OCALA, FLORIDA ACQ: UFA (BUFFALO) 2017 EXP: 5TH YEAR



Originally signed with Denver as an undrafted rookie on 4/27/13 ... Signed with Green Bay as an unrestricted free agent on 4/18/16 ... Traded by Green Bay to Buffalo for a 2018 draft pick on 8/30/16 ... Signed by Jacksonville as an unrestricted free agent on

PRO (Games played/started - 42/0, 4/0)

- Career totals include 31 tackles (16 solo), 1.5 sacks and two forced fumbles in four years with stops in Denver, Green Bay and Buffalo
- Captured a Super Bowl championship in 2015 with Denver

- 2017 (w/ JAX 5/0)
 9/10 at HOU: Saw action at LB and recorded three tackles (one solo), 1.5 sacks and one tackle for a loss
 - 9/17 vs. TEN: Saw action at LB
 - 9/24 vs. BAL: Inactive
 - 10/1 at NYJ: Inactive
 - 10/8 at PIT: Inactive

 - 10/15 vs LAR: Saw action on special teams 10/22 at IND: Saw action at LB and on special teams
 - 11/5 vs. CIN: Recorded a solo special teams tackle and one pass defensed

2016 (w/ BUF, 13/0)

- Totaled 10 tackles (four solo), one forced fumble and five special teams tackles
 - 10/9 at L.A.: Posted one solo tackle and one forced fumble
- 10/30 vs. N.E.: Tallied a season-high four tackles, in addition to one special teams tackle

2015 (w/ DEN, 11/0)

Tallied 13 tackles (seven solo), and saw action in all three postseason games, including Super Bowl 50

• 11/8 at IND: Recorded a season-high four stops (two solo)

2014 (w/ DEN, 16/16, 2/2)

Posted six tackles (four solo), one forced fumble and one pass defensed during his

2013 (w/ DEN - IR)

Spent the season on injured reserve with an ankle injury

COLLEGE (at Florida, 2008-12)

- Appeared in 40 games with 25 starts and totaled 65 (40 solo), including 12.5 tackles for loss and 4.5 sacks
- Helped the Gators to the 2008 SEC Championship

- Attended Dunnellon (Fla.) High School, where he played WR and LB and totaled 118 tackles and 9.0 sacks during his senior season
- Can be found on Twitter on @Liiive_55

W.		REC	JULAI	R SEAS	ON CA	REER	STATIST	rics				
DATE	TEAM	GP/GS	TKL	S0L0	ASST	TFL	SACKS	ST	FF	FR	INT	PD
2013	DEN	•				I	R					
2014	DEN	13/0	6	4	2	0	1.0	0	1	0	0	1
2015	DEN	11/0	13	7	6	1	0.5	2	0	0	0	0
2016	BUF	13/0	10	4	6	0	0.0	5	1	0	0	0
2017	JAX	5/0	3	1	2	1	1.5	1	0	0	0	1
NFL to	tals: 5	yrs. 42/0	32	16	16	2	3.0	8	2	0	0	2

æ	POSTSEASON CAREER STATISTICS											
DATE	TEAM	GP/GS	TKL	S0L0	ASST	TFL	SACKS	ST	FF	FR	INT	PD
2014	DEN	1/0	2	1	1	0	0.0	0	0	0	0	0
2015	DEN	3/0	0	0	0	0	0.0	0	0	0	0	0_
NFL to	otals: 4 yrs.	4/0	2	1	1	0	0.0	0	0	0	0	0

CAREER HIGHS

SEASON

GAME

Tackl	les:		6 (1	.0/11/	15 vs	i. T.B.)			18 (2015)			
Tackl	les for loss:		1 (1	1/15/	15 at	BAL)			1 (2015)		
Passe	es defensed:					11/5/17	vs. C	IN)	1 (2015, '17)			
Spec	ial teams tackles:		`	./3/16		, ,		,	,	2015)	,	
			,				_		`	,		
6 = 7		2017	GAME-I	BY-GA	ME S	TATISTIC	3					
DATE	OPP	TKL	SOLO	ASST	TFL	SACKS	ST	FF	FR	INT	PD	
09/10	at Houston	3	1	2	1	1.5	0	0	0	0	0	
09/17	vs. Tennessee	0	0	0	0	0.0	0	0	0	0	0	
09/24	vs. Baltimore					Inactive						
	at New York Jets					Inactive						
	at Pittsburgh					Inactive						
	vs. LA Rams	0	0	0	0	0.0	0	0	0	0	0	
10/22	at Indianapolis	0	0	0	0	0.0	0	0	0	0	0	
	BYE WEEK											
	vs. Cincinnati	0	0	0	0	0.0	1	0	0	0	1	
	vs. LA Chargers											
	at Cleveland											
	at Arizona											
	vs. Indianapolis											
	vs. Seattle											
	vs. Houston											
	at San Francisco											
12/31		-	4		- 1	1.5	- 1	_	_	_		
201/	totals:	3	1	2	1	1.5	1	0	0	0	1	

2016 GAME-BY-GAME STATISTICS												
DATE	OPP	TKL	S0L0	ASST	TFL	SACKS	ST	FF	FR	INT	PD	
09/11	at Baltimore	2	1	1	0	0.0	0	0	0	0	0	
09/15	vs. New York Jets	0	0	0	0	0.0	1	0	0	0	0	
09/25	vs. Arizona	0	0	0	0	0.0	0	0	0	0	0	
10/02		0	0	0	0	0.0	0	0	0	0	0	
10/09	at Los Angeles	1	1	0	0	0.0	0	1	0	0	0	
10/16		1	0	1	0	0.0	0	0	0	0	0	
10/23		2	1	1	0	0.0	1	0	0	0	0	
10/30		4	1	3	0	0.0	1	0	0	0	0	
11/07	at Seattle	0	0	0	0	0.0	0	0	0	0	0	
11/14												
11/20	at Cincinnati	0	0	0	0	0.0	0	0	0	0	0	
11/27	vs. Jacksonville	0	0	0	0	0.0	0	0	0	0	0	
12/04		0	0	0	0	0.0	1	0	0	0	0	
12/11	vs. Pittsburgh				ina							
12/18	vs. Cleveland				ina							
12/24	vs. Miami				ina							
01/01	at New York Jets	0	0	0	0	0.0	1	0	0	0	0	
2016	totals:	10	4	6	0	0.0	5	1	0	0	0	

LERENTEE MCCRAY

2015 GAME-BY-GAME STATISTICS												
DATE	OPP	TKL	S0L0	ASST	TFL	SACKS	ST	FF	FR	INT	PD	
09/13					ina							
09/17					ina							
09/27		2	1	1	0	0.0	0	0	0	0	0	
	vs. Minnesota				ina							
10/11					ina							
10/18		3	2	1	0	0.5	0	0	0	0	0	
	BYE WEEK											
11/01		3	1	2	1	0.0	0	0	0	0	0	
	at Indianapolis	4	2	2	0	0.0	0	0	0	0	0	
	vs. Kansas City	0	0	0	0	0.0	1	0	0	0	0	
11/22		0	0	0	0	0.0	0	0	0	0	0	
	vs. New England	0	0	0	0	0.0	0	0	0	0	0	
	at San Diego	1	1	0	0	0.0	1	0	0	0	0	
	vs. Oakland	0	0	0	0	0.0	0	0	0	0	0	
	at Pittsburgh				ina							
	vs. Cincinnati	0	0	0	0	0.0	0	0	0	0	0	
	vs. San Diego	0	0	0	0	0.0	0	0	0	0	0	
2015 1	totals:	13	7	6	1	0.5	2	0	0	0	0	
01/17	vs. Pittsburgh	0	0	0	0	0.0	0	0	0	0	0	
	vs. New England	Ö	Ö	Ō	Ō	0.0	0	0	0	0	0	
	vs. Carolina	Ö	Ö	Ö	Õ	0.0	Ö	Ö	Ö	Ö		
	ason totals:	Ö	Ö	Ö	Ö	0.0	Ö	Ö	Ö	Ö	<u>0</u>	

2014 GAME-BY-GAME STATISTICS											
DATE	OPP	TKL	S0L0	ASST	TFL	SACKS	ST	FF	FR	INT	PD
09/07	vs. Indianapolis	1	1	0	0	0.0	0	0	0	0	0
09/14		0	0	0	0	0.0	0	0	0	0	0
09/21					ina						
09/28											
10/05					ina						
10/12					ina		_	_			_
10/19		2	1	1	0	0.0	0	0	0	0	0
	vs. San Diego	0	0	0	0	0.0	0	0	0	0	0
11/02		0	0	0	0	0.0	0	0	0	0	0
11/09		0	0	0	0	0.0	0	0	0	0	0
11/16	at St. Louis	0	0	0	0	0.0	0	0	0	0	0
11/23		0	0	0	0	0.0	0	0	0	0	0
	at Kansas City	0	0	0	0	0.0	0	0	0	0	0
	vs. Buffalo	0	0	0	0	0.0	0	0	0	0	1
12/14		0	0	0	0	0.0	0	0	0	0	0
	at Cincinnati	1	1	0	0	0.0	0	0	0	0	0
	vs. Oakland	2_		1	0_	1.0	0_	1_	0	0	<u>0</u>
2014	totals:	6	4	2	0	1.0	0	1	0	0	0
01/11	vs. Indianapolis	2	1	1	0	0.0	0	0	0	0	0_
	ason totals:	2	1	1	Ö	0.0	Ö	Ö	Ö	Ŏ	0

JAYDON MICKENS

WIDE RECEIVER 5-11 170 LBS WASHINGTON BORN APRIL 21, 1994 LOS ANGELES, CALIFORNIA ACQ: FREE AGENT 2017 EXP: 1ST YEAR



TRANSACTIONS

Originally signed with Oakland as an undrafted free agent on 5/13/16 ... Waived on 9/3/16 ... Signed to the practice squad by Oakland on 9/4/16 ... Waived by Oakland on 9/4/17 ... Signed to the practice squad by Jacksonville on 9/19/17 ... Promoted to the active roster on 10/21/17

PRO (Games played/started -2/0)

Spent the 2016 season on Oakland's practice squad ... Started the 2017 season on Jacksonville's practice squad before being promoted to the active roster prior to Week

- 10/22 at IND: Saw action at WR and on special teams in his NFL debut
- 11/5 vs. CIN: Returned three punts for 82 yards, including a 63-yard return for

COLLEGE (at Washington, 2012-15)

- Appeared in 53 career games (35 starts) and totaled 203 receptions for 2,187 yards and 12 TDs
- Finished career second in school history in receptions and fifth in receiving yards
- For his career, returned 19 kickoffs for 408 yards (21.5 avg.)

PERSONAL

- Attended Dorsey High School (Los Angeles) and earned first-team All-City as a running back in 2011 and helped lead the Dons to an 11-2 overall record and a trip to the semifinals of the CIF Los Angeles Section Division I playoffs
- Named to the Tacoma News-Tribune's "Western 100" listing of the top 100 recruits in the western U.S.
- Also a sprinter and long jumper in high school


REGULAR SEASON CAREER STATISTICS									
YEAR	TEAM	GP/GS	RECs	YDS	AVG.	LG	TD		
2017	JAX	2/0	0	0	0.0	0	0		
NFL to	tals: 1 yr.	2/0	0	0	0.0	0	0		

2017 GAME-BY-GAME STATISTICS												
DATE	OPP	RECs	YDS	AVG.	LG	TD						
09/10	at Houston			ps								
09/17	vs. Tennessee			ps								
09/24	vs. Baltimore			ps								
10/01	at New York Jets			ps								
10/08	at Pittsburgh			ps								
10/15	vs. LA Rams			ps								
10/22	at Indianapolis	0	0	0.0	0	0						
	BYE WEEK											
11/05	vs. Cincinnati	0	0	0.0	0	0						
11/12	vs. LA Chargers											
11/19	at Cleveland											
11/26	at Arizona											
12/03	vs. Indianapolis											
12/10	vs. Seattle											
12/17	vs. Houston											
12/24	at San Francisco											
<u>12/31</u>	at Tennessee											
2017 to	tals:	0	0	0.0	0	0						

			PUN	T RETURN	IS	
DATE	GAME	NO.	YDS	AVG.	LG	TD
09/10	at Houston			ps		
09/17	vs. Tennessee			ps		
09/24	vs. Baltimore			ps		
10/01	at New York Jets			ps		
10/08	at Pittsburgh			ps		
10/15	vs. LA Rams			ps		
10/22	at Indianapolis	0	0	0.0	0	0
	BYE WEEK					
11/05	vs. Cincinatti	3	82	27.3	63t	1
	vs. LA Chargers					
	at Cleveland					
11/26	at Arizona					
12/03	vs. Indianapolis					
12/10	vs. Seattle					
12/17	vs. Houston					
12/24	at San Francisco					
12/31	at Tennessee					
2017 1	totals:	3	82	27.3	63t	1

JALEN MYRICK

31 **JALEN MYRICK** CORNERBACK 5-11 200 LBS **MINNESOTA** BORN FEBRUARY 27, 1995 BLOOMINGDALE, GEORGIA ACQ: SEVENTH ROUND OF 2017 DRAFT (222TH) EXP: ROOKIE



TRANSACTIONS

Drafted by Jacksonville in the seventh round (222nd overall) of the 2017 draft

PRO (Games played/started - 2/0)

2017 (w/ JAX - 2/0)

- 9/10 at HOU: Inactive
- 9/17 vs. TEN: Inactive
- 9/24 vs. BAL: Inactive
- 10/1 at NYJ: Inactive
- 10/8 at PIT: Made his NFL debut and saw action on special teams
- 10/15 vs LAR: Inactive
- 10/22 at IND: Inactive
- 11/5 vs. CIN: Saw action at CB after Jalen Ramsey's dismissal and on special

COLLEGE (at Minnesota, 2013-16)

2016 (Senior)
Started all 13 games and recorded 41 tackles, 11 pass breakups and one INT ... Also

- 9/1 vs. Oregon State: Recorded five tackles, one tackle for loss and one pass breakup ... Also returned three kicks for 84 yards, including 56 yards on the opening kickoff
- 10/1 at Penn State: Registered six tackles
- 10/22 vs. Rutgers: Recorded four tackles and made one INT
- 11/5 vs. Purdue: Tallied three tackles and broke up two passes
- 12/27 vs. Washington State: Tallied three tackles and broke up three passes

2015 (Junior)

Played in 10 games, starting seven ... Missed three games due to injury ... Made 27 tackles (18 solo), including 3.5 behind the line of scrimmage ... Tallied the second-most INTs (three) and returned one for a TD ... Recorded three pass breakups ... Returned 12 kickoffs for 257 yards (21.4 avg.) ... Named All-Big Ten Honorable Mention by the conference coaches

- 9/12 at Colorado State: Registered four tackles, one INT, one pass breakup and returned three kickoffs for 71 yards
- 9/26 vs. Ohio: Totaled six tackles, including 1.0 tackle for loss and one pass
- 10/10 at Purdue: Tallied two INTs, one of which was returned 27 yards for a TD, and added a tackle for loss
- 10/17 vs. Nebraska: Registered five tackles with 1.0 tackle for loss and added two kickoff returns

2014 (Sophomore)

Played in all 13 games, starting once ... Ranked second in the Big Ten with a 28.2-yard ick return average ... Returned 18 kicks for 508 yards ... Recorded 21 tackles, one INT for a TD and one forced fumble

- 9/6 vs. Middle Tennessee State: Made one tackle, broke up one pass and returned an INT for 31 yards for his first career TD
- 9/13 at TCU: Registered eight tackles
- 10/11 vs. Northwestern: Returned a kick 100 yards for a TD ... Named Big Ten Special Teams Player of the Week and National Kick Return of the Week by College Football Performance Award

2013 (Freshman)

Played in the final 11 games of the season, mostly on special teams ... Recorded four tackles

High School

- Attended Savannah Christian Prep
- Led team to an 8-4 record in 2012 after going a perfect 11-0 record as a junior in
- Made 50 tackles and recorded six pass breakups and two INTs as a senior
- Had 25 tackles as a junior with 14 pass breakups and two INTs, returning one for a TD
- Scored 14 offensive TDs as a senior and 16 as a junior
- Earned a two-star ranking from Rivals.com and Scout.com

Son of Glynn and Rhonda Myrick

E		REGL	JLAR	SEASC	ON C/	AREER	l SI	TATISTIC	S			
YEAR	TEAM	GP/GS			0L0	ASS1	Γ :	SACKS	FF	FR	PD	INT
2017	JAX	2/0		0	0	0		0.0	0	0	0	<u>0</u>
NFL to	tals: 1 yr.	2/0		0	0	0		0.0	0	0	0	0
E		20)17 E	AME-I	BY-G	AME S	ATE	TISTICS				
DATE	OPP		TKL	SOLO) A	SST	ST	SACKS	FF	FR	PD	INT
09/10	at Houston				Ina	active						
09/17	vs. Tennesse					active						
	vs. Baltimor					active						
10/01	at New York				Ina	active						
	at Pittsburg		0	0	_	0	0	0.0	0	0	0	0
	vs. LA Rams					active						
10/22	at Indianap	olis			Ina	active						
/ . =	BYE WEEK			_		_			_			_
11/05			0	0		0	0	0.0	0	0	0	0
	vs. LA Charg											
	at Cleveland	1										
	at Arizona	12 .										
	vs. Indianar	oolis										
	vs. Seattle											
	vs. Houston											
	at San Franc											
	at Tennesse	e	_	_		_	_		_	_	_	_
2017 1	otals:		0	0		0	0	0.0	0	0	0	0

YANNICK NGAKOUE

YANNICK NGAKOUE

DEFENSIVE END 6-2 246 LBS. MARYLAND **BORN MARCH 31, 1995** BOWIE, MARYLAND ACQ: 3RD ROUND OF 2016 DRAFT (69TH) EXP: 2ND YEAR



TRANSACTIONS

Originally drafted by Jacksonville in the third round (69th overall) of the 2016 NFL

- PRO (Games played/started 24/23)

 Made his NFL debut in team's season opener in 2016
- Owns the franchise rookie record for sacks in a single season (8.0)
- Of his 14.5 career sacks, seven have been strip-sacks
- His 14.5 sacks in 23 career games are the most by a Jaguars player in franchise

- 2017 (w/ JAX 8/8)
 9/10 at HOU: Started at DE and recorded four tackles (three solo), two stripsacks and one fumble recovery
 - 9/17 vs. TEN: Assisted on one tackle
 - 9/24 vs. BAL: Started at DE and recorded two solo tackles and one tackle for a loss
 - 10/1 at NYJ: Started at DE and recorded two solo tackles, two sacks, one tackle for a loss and one forced fumble
 - 10/8 at PIT: Started at DE and assisted on one tackle
 - 10/15 vs LAR: Started at DE and recorded one solo tackle and two quarterback
 - 10/22 at IND: Started at DE and recorded four tackles (three solo), 2.5 sacks, three tackles for a loss and seven quarterback hits
 - 11/5 vs. CIN: Started at DE and recorded two solo tackles and one tackle for a

2016 (w/ JAX - 16/15)

One of two Jaguars rookies (Jeremy Mincey) to post 8.0-plus sacks, four-plus forced fumbles and at least one INT in a single season ... Finished second in the NFL behind S.D.'s Joey Bosa with 8.0 sacks by a rookie ... Joins K.C.'s Tamba Hali (2006), BAL's Terrell Suggs (2003), CAR's Julius Peppers (2002) and S.F.'s Charles Haley (1986) as the only rookies to post 8.0-plus tackles, four-plus forced fumbles and at least one INT in their rookie season

- 9/11 vs. G.B.: Made two tackles (one solo) in NFL and Jaquars debut
- 9/18 at S.D.: Made his first career start at LEO and made three tackles (two solo), including his first career sack-fumble in the second quarter
- 9/25 vs. BAL: Registered his second consecutive game with a sack-fumble ...
 One of three players to register a sack and a forced fumble in consecutive games this season, joining BUF's Lorenzo Alexander and WAS' Trent Murphy
 10/2 vs. IND: Registered four tackles, including 1.0 sack, as well as his first
- career interception and third career forced fumble ... Only NFL player this season
- 10/16 at CHI: Started at LEO and made 1.0 sack, becoming the first rookie in team history to register a sack in four consecutive games ... Fourth player in Jaguars history to register a sack in four consecutive games (Tony Brackens, Rob Meier and Gary Walker)

 • 10/23 vs. OAK: Started at LEO and totaled two solo tackles
- 10/27 at TEN: Started at LEO and recorded a QB hit
- 11/6 at K.C.: Started at LEO and made one solo tackle and three QB hits
- 11/13 vs. HOU: Started at LEO, making one solo tackle and one pass defensed
- 11/20 at DET: Started at LEO and tallied one solo tackle, a five-yard sack of QB Matthew Stafford
- 11/27 at BUF: Started at LEO and picked up his sixth sack of the season, along with two tackles (one solo)
- 12/4 vs. DEN: Started at LEO and exited the game with an ankle injury
- 12/11 vs. MIN: Started at LEO and made one solo tackle and registered a forced
- 12/18 at HOU: Started at LEO and made one solo tackle
- 12/24 vs. TEN: Started at LEO and registered 1.0 sack, with sevent sack tying team record for a rookie

• 1/1 at IND: Started at LEO and registered two solo tackles, 1.0 sack and one tackle for a loss ... His eighth sack of the season to break rookie record held by Tony Brackens (7 in 1996)

COLLEGE (at Maryland, 2013-15)

- As a senior, selected First Team All-Big Ten by coaches and media
- Set Maryland's single-season sack record (13.5), breaking a record set by Mark Duda (1982) and Bruce Palmer (1978)
- Ranked second nationally in sacks per game
- Appeared in all 13 games as a true freshman

PERSONAL

- Son of Marlene Chantelly
- Honor roll student
- Worked as a volunteer with the homeless and helped mentor children
- Majored in African American studies
- Attended Friendship Collegiate Academy (Washington, D.C.)
- Named a first team Parade All-America and the 2012 D.C. Gatorade Player of the Year
- Rated a four-star recruit by Rivals, No. 11 OLB
 Helped lead the school to the DCSAA title as a senior

REGULAR SEASON CAREER STATISTICS										
YEAR	TEAM	GP/GS	TKL	SOLO	ASST	SACKS	FF	FR	PD	TFL
2016	JAX	16/15	23	20	3	8.0*	4	0	2	6
2017	JAX	8/8	17	13	4	6.5	3	1	0	6
	als: 2 yr. ookie record	24/23	40	33	7	14.5	7	1	2	12

	CAREER HIGHS	
	<u>GAME</u>	<u>SEASON</u>
Tackles:	4 (three times; last 10/22/17 at IND)	23 (2016)
Sacks:	2.5 (10/22/17 at IND)	8.0 (2016)
Forced fumbles:	2 (9/10/17 at HOU)	4 (2016)
Fumble recoveries:	1 (9/10/17 at HOU)	1 (2017)
Tackles for loss:	3 (10/22/17 at IND)	6 (2016)

H	2017 GAME-BY-GAME STATISTICS											
DATE	OPP	TKL	S0L0	ASST	ST	SACKS	FF	FR	PD	TFL		
09/10	at Houston	4	3	1	0	2.0	2	1	0	0		
09/17	vs. Tennessee	1	0	1	0	0.0	0	0	0	0		
09/24	vs. Baltimore	2	2	0	0	0.0	0	0	0	1		
	at New York Jets	2	2	0	0	2.0	1	0	0	1		
	at Pittsburgh	1	0	1	0	0.0	0	0	0	0		
	vs. LA Rams	1	1	0	0	0.0	0	0	0	0 3		
10/22	at Indianapolis BYE WEEK	4	3	1	0	2.5	0	0	0	3		
11/19 11/26	vs. Cincinnati vs. LA Chargers at Cleveland at Arizona vs. Indianapolis vs. Seattle vs. Houston at San Francisco at Tennessee	2	2	0	0	0.0	0	0	0	1		
2017		17	13	4	0	6.5	3	1	0	6		

CH	2016 GAME-BY-GAME STATISTICS											
DATE	OPP	TKL	SOLO	ASST	ST	SACKS	FF	FR	PD	TFL		
09/11	vs. Green Bay	2	1	1	0	0.0	0	0	0	0		
09/18	at San Diego	3	2	1	0	1.0	1	0	0	0		
09/25	vs. Baltimore	1	1	0	0	1.0	1	0	0	0		
10/02	vs. Indianapolis	4	4	0	0	1.0	1	0	1	1		
	BYE WEEK											
10/16	at Chicago	1	1	0	0	1.0	0	0	0	1		
10/23	vs. Oakland	2	2	0	0	0.0	0	0	0	0		
10/27	at Tennessee	0	0	0	0	0.0	0	0	0	0		
11/06	at Kansas City	1	1	0	0	0.0	0	0	0	0		
11/13	vs. Houston	1	1	0	0	0.0	0	0	1	0		
11/20	at Detroit	1	1	0	0	1.0	0	0	0	1		
11/27	at Buffalo	2	1	1	0	1.0	0	0	0	1		
12/04	vs. Denver	0	0	0	0	0.0	0	0	0	0		
12/11	vs. Minnesota	1	1	0	0	0.0	1	0	0	0		
12/18	at Houston	1	1	0	0	0.0	0	0	0	0		
12/24	vs. Tennessee	1	1	0	0	1.0	0	0	0	1		
31/01	at Indianapolis	2	2	0	0	1.0	0	0	0	1		
2016 t	otals:	23	20	3	0	8.0	4	0	2	6		

Additional statistics: One interception on 10/2 vs. IND, seven-yard return

BRAD NORTMAN

BRAD NORTMAN

PUNTER 6-2 214 LBS. WISCONSIN BORN SEPTEMBER 12, 1989 BROOKFIELD, WISCONSIN ACQ: UFA (CAROLINA) 2016 EXP: 6TH YEAR



TRANSACTIONS

Originally selected by Carolina in the sixth round (207th overall) of the 2012 NFL Draft ... Signed as an unrestricted free agent by Jacksonville on 3/10/15

PRO (Games played/started - 88/0, 6/0)

- Sixth-year punter has played in Carolina and Jacksonville
- Played in six postseason games, including Super Bowl 50

- 9/10 at HOU: Punted four times for 187 yards (46.8 avg.) with a net average of 36.5 yards and a long punt of 61 yards
- 9/17 vs. TEN: Punted five times for 246 yards (49.2 avg.) with a long punt of
- 9/24 vs. BAL: Punted three times for 150 yards (50.0 avg.) with a long punt of 60 yards
- 10/1 at NYJ: Punted eight times for 361 yards (45.1 avg.) with a long punt of 61 yards and five punts inside the 20-yard line
- 10/8 at PIT: Punted five times for 190 yards and landed three punts inside the
- 10/15 vs LAR: Punted seven times for 274 yards with two punts landing inside the 20-yard line, a long punt of 53 yards and had one punt blocked
 • 10/22 at IND: Punted two times for 107 yards, including a long punt of 61
- 11/5 vs. CIN: Punted two times for 94 yards, including season-long punt of 62 vards

- 2016 (w/ JAX 16/0)
 9/11 vs. G.B.: Made Jaguars debut and punted twice for 125 yards (62.5 net avg.) and downed both inside the 5-yard line ... His 67-yard punt is the seventh-longest in franchise history
 - 9/18 at S.D.: Punted four times for 179 yards (44.8 avg.), including downing two punts inside the 20
 - 9/25 vs. BAL: Punted six times for 249 yards (41.5 avg.), including two punts downed inside the 20
- 10/2 vs. IND: Punted five times for 269 yards (53.8 avg.), including a career-long 78-yard punt in the fourth quarter, the second-longest punt in Jaguars franchise history (Bryan Barker, 83) and longest in the NFL this season ... Had one punt downed inside the 20
- 10/16 at CHI: Punted five times for 275 yards (55.0 avg.), including a 52.2 net avg. ... Downed two punts inside the 20, including his 100th career punt inside the
- 10/23 vs. OAK: Punted five times for 239 yards (47.8 avg.) including a long punt
- of 56 yards
 10/27 at TEN: Punted six times for 275 yards (45.8 avg.) and downed one punt inside the 20
- 11/6 at K.C.: Punted four times for 167 yards (41.8 avg.) and downed one punt inside the 20 ... Tallied one special teams tackle
- 11/13 vs. HOU: Punted three times for 115 yards
- 11/20 at DET: Punted six times for 245 yards (40.8 avg.) and downed a career-high four punts inside the 20
- 11/27 at BUF: Punted six times for 273 yards (45.5 avg., 31.7 net avg.), including two punts downed insidet the 20 and a long of 61
- 12/4 vs. DEN: Punted eight times for 369 yards (46.1 avg., 41.1 net avg.), including a career-high-tying four downed inside the 20 and long of 65
- 12/11 vs. MIN: Punted four times for 163 yards (40.8 avg., 38.5 net avg.), including one downed inside the 20 • 12/18 at HOU: Punted six times for 315 yards (52.5 avg., 46.2 net avg.) including
- a long punt of 67 yards • 12/24 vs. TEN: Punted three times for 143 yards (47.7 avg., 48.3 net avg.)
- 1/1 at IND: Punted four times for 188 yards (47.0 avg., 42.0 net avg.), landing three inside the 20-yard line

2015 (w/ CAR - 16/0, 3/0)
Played in all 16 games, including three playoff contests ... Season totals include 70 punts for 3,175 yards (45.4 avg.), including a 39.8 net average ... Downed 20 punts inside the 20

- 9/20 vs. HOU: Punted five times for 377 yards for a season-best 53.9 average
 11/15 at TEN: Punted four times for a season-high 47.3 net average
- 02/07 vs. DEN: Punted seven times for 315 yards (45.0 avg.) in Super Bowl 50

2014 (w/ CAR - 16/0, 2/0)

Played in all 16 games, including two postseason games ... Generated a gross average of 44.9 yards and net average of 36.5 yards with a career-high 26 punts inside the 20, five touchbacks, two blocks and a long of 72 yards on 72 punts ... Served as holder on extra points and field goals

- 10/19 at G.B.: Compiled a season-high 53.9-yard gross average, the second
- highest of his career, on a season-high seven punts • 11/16 vs. ATL: Equaled second-longest punt in team history and matched career
- long with a 72-yard boot ... Produced a season-high 48.3-yard net average
 1/3 vs. ARI: Tied team record for the most punts inside the 20 in a postseason game with three

2013 (w/ CAR - 16/0, 1/0)

Played in all 16 games, including one playoff contest ... Set Carolina records with a gross average of 47.8 yards, which ranked second in the NFC and fourth in the NFL, and net average of 41.6 yards, which ranked fourth in the NFC and fifth in the NFL ... Punted 70 times with a career-high 25 inside the 20, five touchbacks and a career

- 11/24 at MIA: Established a Carolina single-game record with a 56.7-yard gross average on seven punts ... Uncorked a career-long 72-yard punt, matching the second-longest punt in team history
- 12/22 vs. N.O.: Generated a season-high net average of 47.0 yards on a season-high eight punts with two inside the 20 ... Pinned the Saints at their 2-yard line and 3-yard line
- Named NFC Special Teams Player of the Month for December, compiling a 48.1 gross average and 44.0-yard net average with eight inside the 20 and had at least one punt longer than 50 yards in all five games

2012 (w/ CAR - 16/0)

Recorded a gross average of 43.0 yards and net average of 36.5 yards with 20 punts inside the 20, seven touchbacks, one block of 63 yards on 76 punts

- 10/7 vs. SEA: Booted a career-long 63-yard punt
- 11/4 at WAS: Landed a season-high three punts inside the 20
- 11/11 vs. DEN: Produced a season-high 50.1-yard gross average on a career-high nine punts
 • 12/23 vs. OAK: Generated a season-high 48.3-yard net average

COLLEGE (at Wisconsin, 2008-11)

- Played in 52 games, taking over the Badgers' punting duties as a freshman
 Generated gross average of 42.1 yards and net average of 36.7 yards with 69 punts inside the 20, 19 touchbacks, four blocks and long of 76 yards on 199 punts, the fourth most in school history
- Gross average ranks as the third highest in UW history
- Thirty five punts traveled more than 50 yards and 53 resulted in fair catches
- Majored in accounting

- Attended Central High School in Brookfield, Wis.
- Ranked as the No. 4 punter in the nation by Rivals.com and No. 8 by Scout.com
- Parents are William and Jane Nortman

Œ			REGUL	AR SEA	SON CAREER	ST	ATISTICS			
YEAR	TEAM	GP	PUNTS	YARDS	GROSS AVG.	FC	NET AVG.	IN 20	LG	BLK
2012	CAR	16	76	3,267	43.0	20	36.5	20	63	1
2013	CAR	16	70	3,344	47.8	13	41.6	25	72	0
2014	CAR	16	72	3,236	44.9	20	36.5	26	72	2
2015	CAR	16	70	3,175	45.4	19	39.8	20	65	0
2016	JAX	16	77	3,589	46.6	19	39.5	27	78	0
2017	JAX	8	36	1,609	44.7	13	39.7	14	62	1
NFL to	tals: 6 y	rs. 87	401	18,220	45.4	102	38.8	132	78	4

3	POST SEASON CAREER STATISTICS										
YEAR	TEAM	GP	PUNTS	YARDS	GROSS AVG.	FC	NET AVG.	IN 20	LG	BLK	
2013	CAR	1	2	84	42.0	2	42.0	1	51	0	
2014	CAR	2	8	306	38.3	5	34.6	4	49	0	
2015	CAR	3	15	622	41.5	8	35.4	3	61	0	
NFL to	tals: 5 yrs.	6	25	1,012	40.5	15	35.7	8	61	0	

	CAREER HIGHS	
	<u>GAME</u>	<u>SEASON</u>
Punts:	9 (11/11/12 vs. Denver)	85 (2015)
Yards:	451 (11/11/12 vs. Denver)	3,797 (2015)
Gross average:	62.5 (9/11/16 vs. Green Bay)	47.8 (2013)
Net average:	62.5 (9/11/16 vs. Green Bay)	41.6 (2013)
Inside the 20:	5 (10/1/17 at NYJ)	30 (2014)
Long:	78 (10/2/16 vs. Indianapolis)	78 (2016)

BRAD NORTMAN

2017 GAME-BY-GAME STATISTICS										
DATE	000	DUNTS	VADDC	GROSS		NET	TN 00		DI 14	
DATE	OPP	PUNTS	YARDS	AVG.	FC	AVG.	IN 20	LG	BLK	
09/10	at Houston	4	187	46.8	1	36.5	0	61	0	
09/17	vs. Tennessee	5	246	49.2	2	38.2	1	59	0	
09/24	vs. Baltimore	3	150	50.0	2	50.0	1	60	0	
10/01	at New York Jets	8	361	45.1	5	44.3	5	61	0	
10/08	at Pittsburgh	8 5	190	38.0	1	38.0	3	42	0	
10/15	vs. LA Rams	7	274	39.1	1	32.1	2	53	1	
10/22	at Indianapolis BYE WEEK	2	107	53.5	1	53.5	1	61	0	
11/05 11/12 11/19 11/26	at Clevelanď at Arizona	2	94	47.0	1	37.0	1	62	0	
12/03 12/10 12/17	vs. Seattle vs. Houston									
12/24										
12/31	at Tennessee									
2017 t	otals:	36	1,609	44.7	14	39.7	14	62	1	

E		2016 GAM	E-BY-GA	ME STA1	ISI	CS			
DATE	OPP	PUNTS	YARDS	GROSS AVG.	FC	NET AVG.	IN 20	LG	BLK
09/11		2	125	62.5	0	62.5	2	67	0
09/18		4	179	44.8	0	39.5	2	56	0
09/25		6	249	41.5	2	38.2	2	49	0
10/02	vs. Indianapolis BYE WEEK	5	269	53.8	1	46.2	1	78	0
10/16		5	275	55.0	1	52.2	2	60	0
10/23	vs. Oakland	5	239	47.8	0	39.6	0	56	0
10/27	at Tennessee	6	275	45.8	1	41.0	1	60	0
11/06	at Kansas City	4	167	41.8	1	25.3	1	47	0
11/13	vs. Houston	3	115	38.3	0	12.7	0	48	0
11/20	at Detroit	6	245	40.8	3	31.7	4	54	0
11/27	at Buffalo	6	273	45.5	1	31.7	2	61	0
12/04	vs. Denver	8	369	46.1	3	41.1	4	65	0
12/11	vs. Minnesota	4	163	40.8	0	38.5	1	54	0
12/18	at Houston	6	315	52.5	2	46.2	1	67	0
12/24	vs. Tennessee	3	143	47.7	1	48.3	1	55	0
01/01		4	188	47.0	3	42.0	3	52	0_
2016 1		77	3,589	46.6	19	39.5	27	78	<u>0</u>

Additional statistics: one special teams tackle on 11/6 at K.C.

स	2015 GAME-BY-GAME STATISTICS											
				GROSS		NET						
DATE	OPP	PUNTS	YARDS	AVG.	FC	AVG.	IN 20	LG	BLK			
09/13	at Jacksonville	4	179	44.8	2	37.5	2	56	0			
	vs. Houston	7	377	29.9	0	42.7	0	65	0			
09/27	vs. New Orleans	4	173	43.3	1	22.8	1	55	0			
10/04	at Tampa Bay	4	154	38.5	1	29.8	2	56	0			
	BYE WEEK											
	at Seattle	5	243	48.6	1	43.0	1	59	0			
	vs. Philadelphia	4	157	39.3	2	38.8	3	45	0			
	vs. Indianapolis	7	293	41.9	2	39.6	1	61	0			
11/08	vs. Green Bay	6	289	48.2	1	45.2	0	60	0			
11/15	at Tennessee	4	189	47.3	2	47.3	2	63	0			
	vs. Washington	4	207	51.8	1	46.0	1	56	0			
	at Dallas	2	80	40.0	1	36.0	1	58	0			
12/06	at New Orleans	3	114	38.0	1	35.7	1	45	0			
12/13	vs. Atlanta	4 7	196	49.0	0	46.5	0	65	0			
	at N.Y. Giants	7	318	45.4	3	40.9	1	59	0			
12/27	at Atlanta	3	130	43.3	1	36.7	2	63	0			
01/03	vs. Tampa Bay	2	76	38.0	1	38.0	2	51	<u>0</u>			
2015 1	totals:	70	3,175	45.4	19	39.8	20	65	0			
01/17	us Coattle	_	100	27.6	3	36.0	2	16	0			
	vs. Seattle	5 3	188	37.6 39.7	3 1	39.0	2 0	46	0			
	vs. Arizona at Denver	3 7	119		_		1	44 61				
		15	315	45.0	<u>4</u> 8	33.4	3	61	<u>0</u>			
rustse	ason totals:	15	622	41.5	o	35.4	3	0.1	U			

	2014 GAME-BY-GAME STATISTICS									
इंड		ZUI4 GAM	E-RJ-PY	ME STA	ЮП	rg.				
				GROSS		NET				
DATE	OPP	PUNTS	YARDS	AVG.	FC	AVG.	IN 20	LG	BLK	
09/07	at Tampa Bay	6	282	47.0	1	37.7	2	54	0	
09/14	vs. Detroit	6	269	44.8	2	36.2	1	57	0	
09/21	vs. Pittsburgh	4	210	52.5	0	43.3	2	65	0	
09/28	at Baltimore	4	194	48.5	2	39.0	0	58	0	
	vs. Chicago	5	241	48.2	1	38.2	2	62	0	
10/12	at Cincinnati	1	38	38.0	0	38.0	0	38	0	
10/29	at Green Bay	7	377	42.7	0	42.7	2	67	0	
10/26	vs. Seattle	2	78	39.0	1	39.0	1	47	0	
10/30	vs. New Orleans	6	253	41.8	4	41.8	3	58	0	
11/10	at Philadelphia	7	333	35.4	2	35.4	1	59	0	
11/16	vs. Atlanta	6	214	35.7	2	35.7	3	42	0	
,	BYE WEEK									
11/30	at Minnesota	4	146	16.8	0	16.8	1	43	2	
12/07	at New Orleans	4	158	22.5	0	22.5	2	49	0	
12/14	vs. Tampa Bay	3	99	33.0	3	33.0	3	37	0	
12/21	vs. Cleveland	4	199	43.8	2	43.8	1	60	0	
12/28	at Atlanta	3	145	48.3	0	48.8	2	72	<u>0</u>	
2014 t	otals:	72	3,236	44.9	20	37.5	26	72	2	
01/03	vs. Arizona	4	149	37.3	2	32.3	3	49	0	
01/10	at Seattle	4	157	39.3	3	37.0	1	48	0	
Postse	ason totals:	8	306	38.2	5	34.6	4	49	0	


2013 GAME-BY-GAME STATISTICS										
DATE OPP	PUNTS	YARDS	GROSS AVG.	FC	NET AVG.	IN 20	LG	BLK		
09/08 vs. Seattle	5	239	47.8	0	38.2	2	57	0		
09/15 at Buffalo	5	257	51.4	2	43.6	3	62	0		
09/22 vs. N.Y. Giants BYE WEEK	2	97	48.5	0	38.5	0	49	0		
10/06 at Arizona	4	195	48.8	0	38.8	1	63	0		
10/13 at Minnesota	3	99	33.0	2	33.0	3	34	0		
10/20 vs. St. Louis	3	154	51.3	0	42.7	1	56	0		
10/24 at Tampa Bay	4	216	43.2	1	42.0	3	59	0		
11/03 vs. Atlanta	3	128	42.7	1	37.3	2	57	0		
11/10 at San Francisco	7	320	45.7	0	37.9	2	65	0		
11/18 vs. New England	2	87	43.5	1	37.0	0	50	0		
11/24 at Miami	7	397	56.7	0	46.6	0	72	0		
12/01 vs. Tampa Bay	3	138	46.0	2	46.0	1	55	0		
12/08 at New Orleans	5	227	45.4	1	42.0	1	57	0		
12/15 vs. N.Y. Jets	2	92	46.0	0	46.0	1	52	0		
12/22 vs. New Orleans	8	406	50.8	1	47.0	2	60	0		
12/29 at Atlanta	6	292	48.7	2	39.7	3	64	0		
2013 totals:	70	3,344	47.8	13	41.6	25	72	0		
01/12 vs. San Francisco	2	84	42.0	2	42.0	1	51	0		
Postseason totals:	2	84	42.0	2	42.0	1	51	0		

स्य		2012 GAM	E-BY-GA	ME STA	igi	CS			
DATE	OPP	PUNTS	YARDS	GROSS AVG.	FC	NET AVG.	IN 20	LG	BLK
09/09	at Tampa Bay	5	199	39.8	3	33.2	2	47	1
09/16	vs. New Orleans	5	229	45.8	1	35.8	2	58	0
09/20	vs. N.Y. Giants	3	125	41.7	1	33.0	1	44	0
09/30	at Atlanta	6	271	45.2	3	42.3	2	49	0
10/07	vs. Seattle BYE WEEK	7	318	45.4	0	39.9	2	63	0
10/21	vs. Dallas	6	248	41.3	2	38.5	2	55	0
10/28	at Chicago	3	77	25.7	0	22.0	0	36	0
11/04		5	161	32.2	0	33.0	3	49	0
11/11	vs. Denver	9	451	50.1	1	36.2	1	59	0
11/18	vs. Tampa Bay	6	274	45.7	1	39.8	1	55	0
11/26	at Philadelphia	5	188	37.6	3	31.2	0	44	0
12/02		4	184	46.0	2	39.5	1	51	0
12/09	vs. Atlanta	2	88	44.0	1	34.0	1	58	0
12/16	at San Diego	4	158	39.5	2	28.8	1	44	0
12/23	vs. Oakland	4	195	48.8	0	48.3	1	55	0
12/30	at New Orleans	2	101	50.5	0	41.0	0	54	0
2012	totals:	76	3,267	43.0	7	37.0	20	63	1

PATRICK OMAMEH

PATRICK OMAMEH

OFFENSIVE LINEMAN 6-4 327 LBS. **MICHIGAN** BORN DECEMBER 29, 1989 COLUMBUS, OHIO ACQ: FREE AGENT 2016 **EXP: 5TH YEAR**



TRANSACTIONS

Originally signed with San Francisco as an undrafted rookie on 5/7/13 ... Signed by Tampa Bay from San Francisco's practice squad on 10/11/13 ... Waived by Tampa Bay on 9/4/15 ... Claimed off waivers by Chicago on 9/6/15 ... Signed with Jacksonville as a free agent on 6/2/16 ... Placed on injured reserve on 11/21/16

PRO (Games played/started - 48/40)

- Fifth-year OG has spent time with Tampa Bay, Chicago and Jacksonville
- Began career as an undrafted free agent with San Francisco in 2013

2017 (w/ JAX - 8/8)

• 9/10 at HOU: Started at LG and helped pave the way for the team to rush for 155 yards ... Did not allow a sack • 9/17 vs. TEN: Started at LG

• 9/24 vs. BAL: Started at LG and helped the team rush for 166 yards and did not allów a sack

• 10/1 at NYJ: Started at LG and helped the team rush for 175 yards

- 10/8 at PIT: Started at LG and helped the team rush for 231 yards
- 10/15 vs LAR: Started at LG and helped the team rush for 169 yards

• 10/22 at IND: Started at LG and helped the team rush for 188 yards

• 11/5 vs. CIN: Started at LG and helped the team rush for 149 yards ... Part of a unit that did not allow a sack for the third time this season

2016 (w/ JAX - 10/7)
Placed on injured reserve on 11/21/16 after starting seven of 10 games plaved

 9/11 vs. G.B.: Played five snaps on special teams in Jaguars debut
 9/18 at S.D.: Saw action at LT after Kelvin Beachum exited the game in the third guarter

• 9/25 vs. BAL: Saw action on special teams

- 10/2 vs. IND: Started as an extra offensive lineman and then played 58 snaps at LG after Luke Joeckel's knee injury
- 10/16 at CHI: Started at LG
- 10/23 vs. OAK: Started at LG • 10/27 at TEN: Started at LG
- 11/6 at K.C.: Started at LG, helping the team rush for a season-high 205 yards

• 11/13 vs. HOU: Started at LG

• 11/20 at DET: Started at LG before exiting the game with a foot injury

2015 (w/ CHI - 14/9)

Appeared in 14 games (9 starts) at RG

2014 (w/ T.B. - 16/16) Started all 16 games at RG

• 9/7 vs. WAS: Made NFL debut and his first career start

• 9/14 vs. STL: Started at right guard helping pave the way for Bobby Rain ey's 144-yard rushing day

• 12/28 vs. NO: Helped pave the way for 183 rushing yards by the Bucca neers, the most the team had recorded since 2013 (11/17/13 vs. Atlanta)

2013 (w/ T.B. - 0/0)

Inactive all 16 games


- COLLEGE (at Michigan 2008-12)
 Started 41-of-45 games at Michigan (2008-12), including ever game his final three seasons
- Earned first-team All-Big Ten honors as a senior
 Named to the 2012 Allstate AFCA Good Works Team

- Attended St. Francis De Sales High School (Columbus, Ohio)
- Earned first-team all-state honors as a senior
- Born Patrick Omameh on December 29, 1989 in Columbus, Ohio

JAMES O'SHAUGHNESSY

80 JAMES O'SHAUGHNESSY TIGHT END

6-4 245 LBS ILLINOIS STATE BORN JANUARY 14, 1992 NAPERVILLE, ILLINOIS ACQ: WAIVERS (NEW ENGLAND) 2017 **EXP: 3RD YEAR**



TRANSACTIONS

Originally drafted by Kansas City in the fifth round (173rd overall) in the 2015 NFL Draft ... Traded to New England with a 2017 sixth-round draft selection (216th overall) in exchange for a 2017 fifth-round draft selection (183rd overall) on 4/29/17 ... Waived by New England on 9/2/17 ... Signed by Jacksonville on 9/3/17

PRO (Games played/started - 31/6, 1/0)

Appeared in 29 games over three seasons, recording 12 receptions for 127 yards

2017 (w/ JAX - 8/0)

- 9/10 at HOU: Saw action at TE and recorded one reception for 18 yards and recorded one special teams tackle
- 9/17 vs. TEN: Saw action at TE and on special teams
- 9/24 vs. BAL: Recorded one reception for 12 yards
- 10/1 at NYJ: Saw action at TE and on special teams
- 10/8 at PIT: Saw action at TE and on special teams and recorded one solo special teams tackle
- 10/15 vs LAR: Recorded two receptions for 11 yards
- 10/22 at IND: Saw action at TE and on special teams
 11/5 vs. CIN: Recorded one reception for six yards

2016 (w/ K.C. - 16/3, 1/0)
Appeared in all 16 games, making three starts and recording two receptions for minus-one yard

2015 (w/ K.C. - 7/3, 1/0)
Appeared in all 7 games, making three starts and recorded six receptions for 87 yards ... Was placed on injured/reserve on 11/17/15

COLLEGE (at Illinois State, 2010-14)

- Played in 49 games with 37 starts, totaling 67 receptions for 1,170 yards and 14 TDs
 Earned All-Missouri Valley Football Conference second-team honors as a senior after totaling 29 receptions for 544 yards and nine TDs

- Attended Naperville North High School
- Three-year letterman

YEAR	TEAM	GP/GS	NO	YDS	AVG	LG	TD
2015	KC	7/3	6	87	14.5	30	0
2016	KC	16/3	2	-1	-0.5	0	0
2017	JAX	8/0	5	47	9.4	18	0
NFL tot	als: 3 yrs.	31/6	13	133	10.2	30	Ō

	2017 GAME-BY-GAME STATISTICS									
DATE	OPP	RECs	YDS	AVG.	LG	TD				
09/10	at Houston	1	18	18.0	18	0				
09/17	vs. Tennessee	0	0	0.0	0	0				
09/24	vs. Baltimore	1	12	12.0	12	0				
10/01	at New York Jets	0	0	0.0	0	0				
10/08	at Pittsburgh	0	0	0.0	0	0				
10/15	vs. LA Rams	2	11	5.5	9	0				
10/22	at Indianapolis BYE WEEK	0	0	0.0	0	0				
11/05	vs. Cincinnati	1	6	6.0	6	0				
11/12	vs. LA Chargers									
11/19	at Cleveland									
11/26	at Arizona									
12/03	vs. Indianapolis									
12/10	vs. Seattle									
12/17	vs. Houston									
12/24	at San Francisco									
12/31	at Tennessee									
2017 to	tals:	5	47	9.4	18	0				

Additional Statistics: two special teams tackles

MATT OVERTON

43

MATT OVERTON

LONG SNAPPER 6-1 243 LBS WESTERN WASHINGTON **BORN JULY 6, 1985** SAN LEANDRO, CALIFORNIA ACQ: FREE AGENT 2017 EXP: 6TH YEAR



TRANSACTIONS

Originally signed by Seattle as an undrafted free agent in 2017 ... Released by the Seahawks prior to the start of the 2007 regular season ... Signed by the Tri-Cities Fever of the AF2 in 2008 ... Signed by the Florida Tuskers of the UFL in 2009 ... Signed by Seattle as a free agent on 2/10/10 ... Released by Seattle prior to the start of the 2010 regular season ... Signed by the Omaha Nighthawks of the United Football League in 2010 ... Signed as a free agent by Indianapolis on 4/2/12 ... Released on 5/1/17 ... Signed by Jacksonville on 8/3/17

PRO (Games played/started - 88/0)

Was selected to the Pro Bowl at the conclusion of the 2013 season ... Has not missed a game in five seasons

2017 (w/ JAX - 8/0)

- 9/10 at HOU: Served as the team's long snapper
- 9/17 vs. TEN: Served as the team's long snapper
- 9/24 vs. BAL: Served as the team's long snapper
- 10/1 at NYJ: Served as the team's long snapper
- 10/8 at PIT: Served as the team's long snapper
- 10/15 vs LAR: Served as the team's long snapper • 10/22 at IND: Served as the team's long snapper
- 11/5 vs. CIN: Served as the team's long snapper

2016 (w/ IND - 16/0)

Participated in all 16 games and snapped of K Adam Vinatieri, who tied for sixth in the NFL in FG percentage (87.1) while totaling 125 points ... Also snapped for P Pat McAfee who registered a 49.3 punting avg., which set a career-high and led the NFL

2015 (w/ IND - 16/0)

Played in all 16 games, assisting Vinatieri record his 18th career 100-point season while becoming the third player in NFL history to convert 500 field goals ... Snapped for McAfee who ranked second in the NFL with a 47.7 avg. and fifth in the league with a 41.7 net avg.

2014 (w/ IND - 16/0, 3/0)

Played in all 16 games and all three postseason contests ... Snapped for McAfee who set franchise single-season records with a 42.8 net punting avg. and 30 punts pinned inside the 20-yard line ... Also snapped for Vinatieri who converted 30-of-31 field goals and all 50 extra points for 140 points on the season ... Both McAfee and Vinatieri were named to the Associated Press NFL All-Pro team as well as being voted to the Pro Bowl

2013 (w/ IND - 16/0)

Competed in all 16 games and served as the long snapper for McAfee, who averaged 46.0 yards per punt and Vinatieri who converted 35-of-40 FGs and all 34 extra point attempts ... Also added five special teams tackles ... Named to the Pro Bowl for the first time in his career

2012 (w/ IND - 16/0)

Appeared in all 16 games and finished third on the tam with nine special teams tackles ... Snapped for McAfee, who set then-franchise records in gross punting average (48.2), net punting average (40.3), punts inside the 20 (26) and 50.0-yard gross average games (five)

2010 (w/ Omaha Nighthawks, UFL)

Was named the United Football League's top 10 players list in 2010, earning the recognition as the league's best long snapper

2009 (w/ Florida Tuskers, UFL)

Was part of a team that recorded a perfect 6-0 records while reaching the UFL Championship Game

2008 (w/ Tri-Cities Fever, IFL)
Was part of a team that won four games and finished fifth in the NC West

Signed as an undrafted free agent, but was released prior to the start of the regular

COLLEGE (at Western Washington, 2005-06; Diablo Valley College, 2003-04)

- Was a team captain and two-year starter at DE and LS for Western Washington • Finished his collegiate career with 5.0 sacks, 7.5 tackles for loss, one INT, one forced fumble and seven passes defensed
- Attended Diablo Valley College from 2003-04 before transferring to Western Washington

PERSONAL


- Attended Tracy (Calif.) High School
 Was an Honorable Mention San Joaquin Athletic Association All-Star as a senior
- Started and lettered two years as an offensive quard while serving as a co-captain
- Also lettered one year in golf and baseball
- Founder/President of Pros 2 Youth, a non-profit organization based in his hometown of Tracy, Calif.
- Co-owner of Led By Pros Youth Football Academy in Omaha, Neb. with Maurice Clarett
- Grandson of Washington State Hall of Fame Football coach **Paul Wallrof** Father, Tom Overton, played college football at Cal-State Hayward. Son of Lisa Blair and has two siblings, Stefan and Nicole Overton

JERMEY PARNELL

78

JERMEY PARNELL

OFFENSIVE LINEMAN 6-6 326 LBS. MISSISSIPPI BORN JULY 20, 1986 BLYTHEVILLE, ARKANSAS ACQ: UFA (DALLAS) 2015 EXP: 7TH YEAR



TRANSACTIONS

Originally signed by New Orleans as an undrafted rookie on 5/4/09 ... Waived on 9/4/09 ... Signed by New Orleans to the practice squad on 9/6/09 ... Waived on 9/4/10 ... Claimed off waivers by Miami on 9/5/10 ... Waived on 9/25/10 ... Signed by New Orleans to the practice squad on 9/28/10 ... Signed by Dallas to the 53-man roster on 10/24/10 ... Signed by Jacksonville as an unrestricted free agent on 2/11/16 3/11/15

PRO (Games played/started - 93/46)

- Seventh-year OT spent time with New Orleans, Miami and Dallas before signing with Jacksonville on 3/11/15
- Blocked for NFL's leading rusher RB **DeMarco Murray** in 2014 and did not allow a sack at RT
- Began career as an undrafted free agent with New Orleans in 2009

2017 (w/ JAX - 8/8)
• 9/10 at HOU: Started at RT and helped pave the way for the team to rush for 155 yards ... Did not allow a sack

• 9/17 vs. TEN: Started at RT

- 9/24 vs. BAL: Started at RT and helped the team rush for 166 yards and did not
- 10/1 at NYJ: Started at RT and helped the team rush for 175 yards
- 10/8 at PIT: Started at RT and helped the team rush for 231 yards
- 10/15 vs LAR: Started at RT and helped the team rush for 169 yards
- 10/22 at IND: Started at RT and helped the team rush for 188 yards
- 11/5 vs. CIN: Started at RT and helped the team rush for 149 yards ... Part of a unit that did not allow a sack for the third time this season

2016 (w/ JAX - 16/16)

Part of a unit that allowed the team's fewest sacks since 2007 (34)

- 9/11 vs. G.B.: Started at RT in his 70th career game
- 9/18 at S.D.: Started at RT
- 9/25 vs. BAL: Started at RT
- 10/2 vs. IND: Started at RT and played in all 72 offensive snaps, helping the team rush for 136 yards
 • 10/16 at CHI: Started at RT
- 10/23 vs. OAK: Started at RT
- 10/27 at TEN: Started at RT
 11/6 at K.C.: Started at RT, helping the team rush for a season-high 205 yards
- 11/13 vs. HOU: Started at RT
- 11/20 at DET: Started at RT and was part of an offensive line that did not allow a sack
- 11/27 at BUF: Started at RT and helped the team rush for 183 yards
- 12/4 vs. DEN: Started at RT and helped the team rush for 154 yards 12/11 vs. MIN: Started at RT
- 12/18 at HOU: Started at RT
- 12/24 vs. TEN: Started at RT 1/1 at IND: Started at RT, helping the team rush for 182 yards

2015 (w/ JAX - 15/15)

Played in 15 games with a career-high 15 starts at RT

- 9/13 vs. CAR: Made his Jaguars debut at RT in team's season opener
- 9/20 vs. MIA: Started at RT, helped the Jaguars rush for 123 yards and did not
- 10/4 at IND: Started at RT, helping RB T.J. Yeldon rush for 100+ yards
- 10/25 vs. BUF: Started at RT, helping RB T.J. Yeldon rush for a season-high 115
- 12/13 vs. IND: Started at RT, helping the Jaguars rush for a season-high 154 yards

2014 (w/ DAL - 16/5)

Appeared in all 16 games with a career-high five starts at RT ... Also saw time on special teams and as extra OL in jumbo packages ... Had only one penalty for five yards ... Did not allow a sack ... Part of OL that ranked ninth in the NFL with 30 sacks allowed ... Blocked for Pro Bowl QB Tony Romo who led NFL in passer rating (113.2), completion percentage (69.9) and yards-per-attempt (8.52) ... Part of OL that blocked for NFL rushing leader RB **DeMarco Murray** who set franchise record with 1,845 rushing yards and NFL-high 2,261 yard from scrimmage ... Cowboys finished season ranked second in rushing yards per game (147.1)

• 10/19 vs. NYG: Made first start of the season in place of OL Doug Free and blocked for DeMarco Murray's seventh consecutive 100-yard game, the first player in NFL history with seven straight 100-yard games to open a season

• 1/4 vs. DET: Made postseason debut with a start at RT

2013 (w/ DAL - 16/1)

Played in all 16 games for the second consecutive season and made one start ... Saw most of his action in jumbo packages and on special teams

2012 (w/ DAL - 16/1)

Saw action in all 16 games for the first time in his career ... Rotated series at RT with Doug Free for the last two months of the season

• 11/22 vs. WAS: Made first career start

2011 (w/ DAL - 6/0)

Saw action in six games, mainly on special teams

2010 (w/ MIA - 0/0; w/ DAL - 0/0)

Spent the preseason with New Orleans before he was waived on final cuts ... claimed off waivers by Miami on Sept. 5 and waived on Sept. 25 ... Signed by New Orleans to practice squad on Sept. 28 before he was signed to Dallas' 53-man roster on Oct. 14 ... Was inactive for all 12 games with the Cowboys

2009 (w/ NO - ps)

Spent the entire regular season on New Orleans' practice squad after signing as a rookie free agent

COLLEGE (at Mississippi, 2006-09)

- Played only one season of collegiate football
- Saw action as a senior for the first time since eighth grade and played in five games as a defensive lineman

• Was a four-year letterman for the Rebels basketball team

- Played in 30 games with seven starts as a senior, averaging 3.7 points and 3.3 rebounds while ranking second on the team with 22 blocked shots
- Majored in art

PERSONAL


- Attended Gosnell High School in Arkansas
- Two-time first-team all-state selection in basketball
- Averaged 21 points, 13 rebounds, five assists and four blocks a game as a senior
- Played summer basketball in China in 2005 and 2006, and also played AAU for the Arkansas Wings

TYLER PATMON

23

TYLER PATMON

CORNERBACK 5-10 188 LBS OKLAHOMA STATE **BORN JANUARY 26, 1991** ROUND ROCK, TEXAS ACQ: FREE AGENT 2017 EXP: 3RD YEAR



TRANSACTIONS

Signed as an undrafted rookie by Dallas on 5/21/14 ... Waived on 12/15/15 ... Signed by Miami to the practice squad on 12/17/15 ... Promoted to the active roster on 12/26/15 ... Waived on 7/31/16 ... Claimed off waivers by Tennessee on 8/1/16 ... Waived on 8/30/16 ... Signed by Kansas City to the practice squad on 10/20/16 ... Waived on 11/2/16 ... Signed by Kansas City to the practice squad on 11/8/16 ... Waived on 11/9/16 ... Signed by Carolina to the practice squad on 11/22/16 ... Promoted to the active roster on 1/2/17 ... Waived by Carolina 5/1/17 ... Signed by Jacksonville as a free agent on 5/22/17

PRO (Games played/started - 29/2)

Third-year CB has played in 29 games with two starts with Dallas and Miami

2017 (w/ JAX - 5/0)

- 9/10 at HOU: Did not play
- 9/17 vs. TEN: Did not play
- 9/24 vs. BAL: Recorded two solo tackles
- 10/1 at NYJ: Saw action on special teams
- 10/8 at PIT: Saw action at CB and on special teams
- 10/15 vs LAR: Saw action on special teams
 10/22 at IND: Saw action at CB
- 11/5 vs. CIN: Inactive

2016 (w/ K.C. & CAR - ps)
Attended training camp with Tennessee and was waived during the preseason ... Had stints on the practice squads in Kansas City and Carolina ... Spent Weeks 7-8 and part was the squads of of Week 10 on the Chiefs' practice squad and Weeks 12-17 on the Panthers' practice squad

2015 (w/ DAL - 11/2; w/ MIA - 2/0)

Played in 13 games with two starts with Dallas and Miami in addition to spending one game on the Dolphins' practice squad ... Totaled 15 tackles and six passes defensed, all with the Cowboys

• 9/20 at PHI: Made his first NFL start

2014 (w/ DAL - 11/0, 2/0)

Played in 11 regular-season contests and was inactive for five games ... Posted six tackles, one INT (returned for TD), one pass defensed and contributed five special teams tackles ... Played in the NFC wild-card game versus Detroit and NFC divisional playoff at Green Bay

- COLLEGE (at Oklahoma State, 2013; Kansas, 2010-12)
 Finished career at Oklahoma State after transferring from Kansas following graduation with one season of eligibility remaining
- Totaled 176 tackles, 15.5 tackles for loss, seven INTs, 2.0 sacks, 31 passes defensed, one forced fumble and two fumble recoveries in 48 games with 33 starts for the Cowboys and Jayhawks
- As a senior at OSU, played in 13 games and produced 30 tackles, four tackles for loss, one INT and tied for the team lead with nine passes defensed along with one forced fumble and one fumble recovery (returned 78 yards for a TD)

Attended Vista Ridge High School in Cedar Park, Texas

		REG	ULAR	SEAS	ON CA	REER	STATIST	TICS				
DATE	TEAM	GP/GS	TKL	SOL0	ASST	TFL	SACKS	ST	FF	FR	INT	PD
2014	DAL	11/0	8	7	1	0	0.0	0	0	0	1	1
2015	DAL	11/2	13	11	2	0	0.0	0	0	0	0	6
2015	DET	2/0	0	0	0	0	0.0	0	0	0	0	0
2016	K.C./CAR					ps						
2017	JAX	5/0	2	2	0	0	0.0	0	0	0	0	0
NFL to	otals: 3 yrs	s. 29/2	23	20	3	0	0.0	0	0	0	1	7

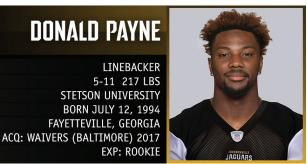
Additional statistics: two kick returns for 26 yards in 2015 with Dallas

	CAREER HIGHS	
	GAME	<u>SEASON</u>
Tackles:	6 (12/29/13 at N.E.)	23 (2014)
Sacks:	1.0 (fives times; last: 9/27/15 at MIA)	3.0 (2014)
Forced fumbles:	1 (two times, last: 9/27/15 at MIA)	1 (2013, '14)
Fumble recoveries:	1 (10/26/14 at NYJ)	1 (2014)

	7	2017 G	AME-BY	-GAME	STAT	ISTICS				
DATE	<i>7</i> "							FD	DD	TNIT
DATE	OPP	TKL	SOLO	ASST	ST	SACKS	FF	FR	PD	INT
09/10	at Houston	DNP								
	vs. Tennessee	_	_	_	DNP		_	_	_	_
	vs. Baltimore	2	2	0	0	0.0	0	0	0	0
	at New York Jets	0	0	0	0	0.0	0	0	0	0
	at Pittsburgh	0	0	0	0	0.0	0	0	0	0
10/15	vs. LA Rams	0	0	0	0	0.0	0	0	0	0
10/22	at Indianapolis	0	0	0	0	0.0	0	0	0	0
,	BYE WEEK									
11/05	vs. Cincinnati			Iı	nacti	ve				
	vs. LA Chargers									
	at Cleveland									
	at Arizona									
	vs. Indianapolis									
	vs. Seattle									
	vs. Houston									
	at San Francisco									
	at Tennessee	2	2	_	_	0.0	_	_	_	_
2017 1	otals:	2	2	0	0	0.0	0	0	0	0

DONALD PAYNE

DONALD PAYNE 52 LINEBACKER 5-11 217 LBS STETSON UNIVERSITY BORN JULY 12, 1994 FAYETTEVILLE, GEORGIA



TRANSACTIONS

Originally signed by Baltimore as an undrafted free agent on 4/29/17 ... Waived by Baltimore on 9/2/17 ... Signed by Jacksonville on 9/3/17

PRO (Games played/started - 6/0)

Spent offseason program and training camp with the Baltimore Ravens before being claimed off waivers by Jacksonville

• Team-leading four special team tackles

- 2017 (w/ JAX 6/0)
 9/10 at HOU: Saw action on special teams and recorded one solo special teams
 - 9/17 vs. TEN: Saw action on special teams
 9/24 vs. BAL: Saw action on special teams

 - 10/1 at NYJ: Did not play
 - 10/8 at PIT: Saw action on special teams
 - 10/15 vs LAR: Inactive
 - 10/22 at IND: Saw action on special teams and recorded two special teams tackles (one solo)
 - 11/5 vs. CIN: Recorded one solo special teams tackle

- COLLEGE (at Stetson University, 2013-16)
 Three-time Defensive Player of the Year in the Pioneer Football League
 Played in 44 career games and totaled 538 tackles (344 solo), nine INTS, 14.0 sacks, 65.5 tackles for a loss, 42 passes defensed, seven forced fumbles, eight fumble recoveries and three blocked kicks
- 2013 Pioneer Football League Defensive Rookie of the Year

• Attended Landmark Christian (Fayetteville, Ga.) where he was first team All-State as a senior and was also named first team All-Region his final three years

स	REGULAR SEASON CAREER STATISTICS										
YEAR					ASST	ST	SACK		FF	FR	PD
2017 NFL to	JAX tals: 1 yr.	6/0 6/0	0	0	0	4 4	0.0 0.0		0 0	0 0	<u>0</u>
THE STATE OF THE S		2017	GAME-	BY-GAI	ME ST	ATISTIC	S				
DATE	OPP	TKL	SOLO	ASST	TFL	SACKS	ST	FF	FR	INT	PD
09/10	at Houston	0	0	0	0	0.0	1	0	0	0	0
09/17	vs. Tennesse	e 0	0	0	0	0.0	0	0	0	0	0
09/24			0	0	0	0.0	0	0	0	0	0
10/01					DNP						
10/08		n 0	0	0	0	0.0	0	0	0	0	0
10/15	vs. LA Rams			I	nactiv						
10/22	at Indianapo BYE WEEK	olis 0	0	0	0	0	2	0	0	0	0
11/05	vs. Cincinnat	i 0	0	0	0	0	1	0	0	0	0
11/12	vs. LA Charge	ers									
11/19	at Cleveland										
11/26											
12/03	vs. Indianapo	olis									
12/10	vs. Seattle										
12/17	vs. Houston										
12/24	at San Franc	isco									
12/31	at Tennessee										
2017 t	otals:	0	0	0	0	0.0	4	0	0	0	0

WILLIAM POEHLS

75

WILLIAM POEHLS

OFFENSIVE LINEMAN 6-8 344 LBS MONTANA BORN NOVEMBER 27, 1991 CHANDLER, ARIZONA ACQ: WAIVERS (CHICAGO) 2017 **EXP: 1ST YEAR**



TRANSACTIONS

Originally signed with Tennessee as an undrafted free agent on 5/16/14 ... Waived on 8/30/14 ... Signed to the practice squad by Tennessee on 9/1/14 ... Waived on 9/5/15 ... Signed to the practice squad by Tennessee on 9/7/15 ... Waived by Tennessee on 9/3/16 ... Signed to the practice squad by Buffalo on 9/19/16 ... Released from practice squad by Buffalo on 10/27/16 ... Signed to the practice by Chicago on 11/2/16 ... Waived by Chicago on 9/2/17 ... Signed by Jacksonville on 9/3/17

PRO (Games played/started - O/O)
Has spent time on Tennessee's, Buffalo's and Chicago's practice squad

- 2017 (w/ JAX 0/0) 9/10 at HOU: Inactive
 - 9/17 vs. TEN: Inactive
 - 9/24 vs. BAL: Inactive
 - 10/1 at NYJ: Inactive
 - 10/8 at PIT: Inactive
 - 10/15 vs LAR: Inactive
 - 10/22 at IND: Inactive
 - 11/5 vs. CIN: Inactive

COLLEGE (at Montana, 2010-13)
Appeared in 45 career games with 27 starts
Named a second-team All-Big Sky Conference selection his senior year

• Earned three letters in both football and wrestling and was a team captain in both sports at Chandler High School

• Named a 5A first-team all-state and all-region selection as a senior and all-region as a junior

PAUL POSLUSZNY LINEBACKER 6-2 232 LBS. PENN STATE BORN OCTOBER 10, 1984 ALIQUIPPA, PENNSYLVANIA ACQ: UFA (BUFFALO) 2011 EXP: 11TH YEAR



TRANSACTIONS

Originally drafted by Buffalo in the second round (34th overall) of the 2007 draft ... Signed by Jacksonville as an unrestricted free agent on 7/29/11

PRO (Games played/started - 137/136)

• 11th-year LB is in his sixth season with the Jaguars

• Has registered 933 tackles as a Jaguar, the second-most in franchise history

Voted to Pro Bowl in 2013

• Owns two of the four highest tackle totals in Jaguars history as he compiled 192 tackles in 2011, the fourth-most for a season

• Selected as a defensive captain by his teammates for the 2017 season

2017 (w/ JAX - 8/7)
• 9/10 at HOU: Started at MLB and recorded two tackles (one solo)

- 9/17 vs. TEN: Recorded five tackles (four solo) and one tackle for a loss
 9/24 vs. BAL: Started at MLB and recorded three solo tackles, a tackle for a loss and a pass defensed
- 10/1 at NY3: Started at MLB and recorded two tackles (one solo)
 10/8 at PIT: Started at MLB and recorded one solo tackle

• 10/15 vs LAR: Started at MLB

- 10/22 at IND: Saw action at LB and on special teams
- 11/5 vs. CIN: Started at MLB and recorded two solo tackles

2016 (w/ JAX - 16/16)

Started and played all 16 games at MLB ... Led the team with 133 tackles (97 solo), the eighth time in the last nine seasons that he's tallied 100-plus tackles

- 9/11 vs. G.B.: Made five tackles (four solo) at MLB in the team's season opener • 9/18 at S.D.: Started at MLB and tallied a team-high 11 tackles (six solo)
- 9/25 vs. BAL: Posted a team-high 12 tackles (10 solo) and his 15th career INT
- 10/2 vs. IND: Started at MLB and recorded seven tackles (five solo) and
- a tackle for a loss ... Posted his second career multi-sack game (1.5 sacks)
- 10/16 at CHI: Led the team with 11 tackles (10 solo), including one tackle for
- 10/23 vs. OAK: Finished second on the team with eight tackles (seven solo), including one tackle for loss

• 10/27 at TEN: Finished third on the team with 10 tackles (six solo)

• 11/6 at K.C.: Led the team with 10 tackles (six solo) and registered one QB hit

• 11/13 vs. HOU: Started at MLB and tallied five tackles (four solo)

- 11/20 at DET: Started at MLB and made six tackles (five solo), including one tackle for loss
- 11/27 at BUF: Started at MLB and tallied six tackles (five solo), including two tackles for loss

• 12/4 vs. DEN: Started at MLB and made six solo tackles

- 12/11 vs. MIN: Started at MLB and made 10 tackles (eight solo), including one
- 12/18 at HOU: Started at MLB and recorded 11 tackles (five solo) ... With his seventh tackle of the game, Posluszny became the second Jaguar in team history to record 900 tackles, joining Daryl Smith (1,089) as the only two players to record at least 900 tackles in a Jaguars uniform

• 12/24 vs. TEN: Started at MLB and recorded a team-high nine tackles (seven

solo) and one pass defensed
• 1/1 at IND: Started at MLB and recorded five tackles (two solo), a tackle for a loss and one pass defensed

2015 (w/ JAX - 14/14)

Started and played in 14 games, missing two games because of ankle and hand injuries ... Led the team with 133 tackles (103 solo), the seventh time in the last eight seasons that he's tallied 100+ tackles ... Tied for the team lead (LB **Telvin Smith**) with 13 tackles for loss, the most by a Jaguars LB since LB **Kevin Hardy**'s 13 tackles for loss in 1999 ... Tied a career-high with three INTs

- 9/13 vs. CAR: In his 100th game and start, made nine tackles (eight solo) and recorded a 19-yard interception return in the second quarter
- 9/20 vs. MIA: Made seven solo tackles and registered one QB hurry
- 9/27 at N.E.: Made a game-high 18 tackles (14 solo)
- 10/18 vs. HOU: Made 10 tackles (nine solo), including two tackles for loss
- 10/25 vs. BUF: Made seven tackles (six solo), including one tackle for loss ... Added his 13th career interception
- 11/8 at NYJ: Made seven tackles (three solo), including one tackle for loss
- 11/15 at BAL: Was second on the team with 10 tackles (six solo) and recorded one pass defensed

• 11/29 vs. S.D.: Led the team with 11 tackles (11 solo), including a season-high three tackles for loss

• 12/6 at TEN: Led the team with 13 tackles (10 solo), including two tackles for loss ... Exited the game in the fourth quater with a hand injury

• 12/20 vs. ATL: Tallied a team-high 10 tackles (nine solo), including two tackles for loss, one interception and one pass defensed

• 12/27 at N.O.: Posted nine tackles (seven solo), and 1.0 sack and one pass defensed

• 1/3 at HOU: Started at MLB and made 10 tackles (four solo)

2014 (w/ JAX - 7/7)
Started the first seven games at MLB before suffering a season-ending torn pectoral muscle on Oct. 19 vs. Cleveland ... Ranked fifth on the club with 69 tackles (47 solo), two sacks, one pass defensed, two tackles for loss, three QB hits and one fumble

• 9/7 at PHI: Started at MLB in season-opener and paced team with 12 tackles (11 solo) ... Left the game in the third quarter with a knee injury but returned to the game

• 9/14 at WAS: Ranked second on the team with seven tackles (four solo)

• 9/21 at IND: Led team with 11 tackles (seven solo)

• 9/28 at S.D.: Registered a game-high 11 tackles (9 solo)

• 10/5 vs. PIT: Totaled a team-high 12 tackles (nine solo) along with one sack, one tackle for loss, one QB hit and a pass defensed

• 10/19 vs. CLE: Registered a game-high 12 tackles (five solo) along with one sack, one tackle for loss, one QB hit and one fumble recovery ... Suffered a torn pectoral muscle in the second half

• 10/21: Placed on injured reserve

2013 (w/ JAX - 15/15)

Replaced injured LB Navarro Bowman on the Pro Bowl roster ... Started 15 games at LB and led the Jaguars for the third consecutive season with 161 tackles (121 solo) and tied for team lead with two INTs ... The 161 tackles ranked second in the NFL ... Added a career-high 3.0 sacks and 10 passes defensed along with six tackles for loss, two forced fumbles, one fumble recovery and seven QB pressures ... Played 1,038 snaps, the second-most on the team

• 9/15 at OAK: Posted nine tackles, one sack, one QB hit and one pass defensed ...

Sacked QB **Terrelle Pryor** in the fourth quarter

• 9/22 at SEA: Registered a game-high 12 tackles (five solo) along with an INT, one tackle for loss and one pass defensed ... Intercepted QB Russell Wilson in the third quarter to set up a Jaquars TD

• 10/13 at DEN: Intercepted QB Peyton Manning with 36 seconds remaining in the first half and returned it 59 yards for his first career TD ... Marked the fourth-longest return in team history and longest by a LB

• 10/20 vs. S.D.: Totaled a season-high 14 tackles (13 solo)
• 10/27 vs. S.F.: Made a team-high 12 tackles (10 solo)
• 11/10 at TEN: Forced a fumble of RB Chris Johnson on the first play from scrimmage and recovered it to set up a Jaguars TD

• 11/17 vs. ARI: Inactive (concussion), marking first missed game as a Jaguar

• 11/24 at HOU: Returned to the lineup and posted a game-high 14 tackles (11 solo) along with two tackles for loss, one QB hit and one pass defensed

• 12/1 at CLE: Paced team with 11 tackles (seven solo), two tackles for loss, a half sack,

one QB hit and one pass defensed. Split a sack with DE Jason Babin in the third

• 12/5 vs. HOU: Posted double-digit tackles for the third straight game, finishing with a team-high 13 stops (10 solo) along with one tackle for loss and one QB hit

• 12/15 vs. BUF: Led team with 13 tackles (nine solo) including a sack of QB E.J. Manuel in the first quarter ... Set single-season career-high for sacks (2.5)

• 12/22 vs. TEN: Tallied a game-high 13 tackles (10 solo), his fifth straight game with double-digit tackles ... Split a sack of QB Ryan Fitzpatrick with DT Abry Jones in the first quarter

2012 (w/ JAX - 16/16)

Started all 16 games for the second consecutive season and third time overall ... Led team with a single-season franchise record 231 tackles, surpassing the previous mark of 230 set by LB Hardy Nickerson in 2001 ... Matched his career-high two sacks and three INTs ... Added two forced fumbles and four passes defensed ... Had double-digit tackles in 15 of 16 games

9/9 at MIN: Registered 16 tackles (10 solo) with one tackle for loss • 9/16 vs. HOU: Logged 17 tackles (10 solo) with one tackle for loss

• 9/23 at IND: Intercepted a QB Andrew Luck pass in the third guarter and re turned it 13 yards before a lateral to S Dawan Landry added nine yards

• 11/4 vs. DET: Led team with 17 tackles (12 solo)

• 11/18 at HOU: Forced an RB Arian Foster fumble in the third guarter, intercepted OB Matt Schaub in the fourth quarter and finished with a team-high 18 tackles

11/25 vs. TEN: Caused a RB Chris Johnson fumble in the fourth quarter

12/2 at BUF: Intercepted QB Ryan Fitzpatrick in the second quarter and made a team-high 13 tackles (five solo) with two QB pressures
12/9 vs. NY3: Totaled a team-high 17 tackles (10 solo)

• 12/16 at MIA: Registered a career-high 21 tackles (15 solo), tied for the fifth-most in franchise history
• 12/23 vs. N.E.: Had 11 tackles (eight solo) with two QB pressures

• 12/30 at TEN: Totaled 13 tackles (nine solo) with a career-high two sacks, two

tackles for loss and one pass defensed

2011 (w/ JAX - 16/16)

Started all 16 games at MLB in his first season with the Jaguars ... Led club with 192 tackles (132 solo) and ranked second with nine tackles for loss ... The 192 tackles ranked as second-most in franchise history and marked his fourth straight season with 100-plus tackles ... Tied for the team-lead with two INTs ... Added seven QB pressures, one forced fumble, two passes defensed and two sacks ... Played major role on defense that ranked sixth in the NFL (313.0-yard average), the highest ranking for the club since 2006 (2nd) ... Recorded double-digit tackles in 11 of 16

• 9/11 vs. TEN: Did not miss a snap and had four tackles and one pass defensed

in his Jaquars debut

• 9/18 at NYJ: Led team with 14 tackles

• 10/2 vs. N.O.: Posted a team-high 16 tackles (13 solo) along with one sack, one tackle for loss and one pass defensed

• 10/9 vs. CIN: Tallied a team-high 15 tackles while not missing a snap

• 10/16 at PIT: Returned to home state and registered a career-high 19 tackles and one tackle for loss

• 10/30 at HOU: Paced team with 15 tackles (eight solo), one tackle for loss and one QB pressure

• 11/13 at IND: Intercepted QB Curtis Painter in the fourth guarter and split a sack with DL John Chick of Painter in the second quarter ... Totaled 11 tackles (eight solo) and one tackle for loss

• 11/20 at CLE: Split a sack with DL Matt Roth in the third quarter and led team with 13 tackles (six solo)
• 11/27 vs. HOU: Forced a fumble by RB Arian Foster in the first quarter that was

scooped up by CB **Ashton Youboty** and returned 38 yards for a TD
• 12/11 vs. T.B.: Intercepted QB **Josh Freeman** in the third quarter and paced team with 12 tackles

• 1/1 vs. IND: Compiled six tackles before leaving game with a shoulder injury

2010 (w/ BUF - 14/14)

Started 13 games at MLB ... Led team with career-high 140 tackles (95 solo) along with a career-high two sacks, five QB pressures and three passes defensed ... Had eight double-digit tackle games

• 9/12 vs. MIA: Opened season with eight tackles, one tackle for loss and second

career sack

• 10/10 vs. JAX: Led team with 13 tackles

• 10/31 at K.C.: Registered a career-high 18 tackles along with one QB hit and one pass defensed

• 12/5 at MIN: Paced team with 15 tackles including two tackles for loss and a

2009 (w/ BUF - 12/12)

Started 12 games at MLB ... Voted team captain ... Totaled 115 tackles (92 solo), one sack, three INTs, four passes defensed and three forced fumbles ... Tied for second among NFL LBs with three INTs and was first Bills LB with three INTs in a season since 2006

• 10/18 at NYJ: Returned from injury and recorded nine tackles, one tackle for loss, one QB hit and an INT ... Intercepted QB Mark Sanchez in overtime which led to the game-winning FG

• 11/1 vs. HOU: Forced a fumble and accumulated nine tackles

• 12/3 vs. NYJ: Recorded first career sack which included a forced fumble

• 12/20 vs. N.E.: Tied for a team-high with nine tackles on and had an INT in the first quarter ... Became first Bills LB to post INTs in consecutive games since LB Bryce Paup in 1995

2008 (w/ BUF - 16/16)

Started all 16 games ... Led team with 129 tackles (90 solo) ... Added four QB pressures, one INT, seven passes defensed, one forced fumble and one fumble recov-• 9/7 vs. SEA: Opened season with seven tackles

• 9/14 vs. OAK: Recovered first career fumble • 9/28 at STL: Led the team in tackles with 12

• 10/26 at MIA: Recorded first career forced fumbe • 12/14 at NYJ: Registered first career INT

Started three games as a rookie before suffering a season-ending forearm injury in week three ... Became first Bills rookie MLB to start the season-opener since Shane Conlan in 1987

• 9/9 vs. DEN: Started first career game and tied for team lead with 11 tackles

• 9/16 at PIT: Led team in tackles with 12

• 9/23 at N.E.: Totaled three tackles before leaving game with an arm injury

COLLEGE (at Penn State, 2003-06)

• Finished career with a school-record 372 tackles

Started 37 of 44 games

- First player ever to record 100-plus tackles three times in a college career
- Two-time winner of the Bednarik Award for best defensive player in the nation, joining Pat Fitzgerald of Northwestern as the only players to win the award twice

Won Dick Butkus Award for nation's top LB as a junior

• Selected as first-team All-America by the Associated Press, Walter Camp, and the

NFL Draft Report

· Graduated in three and a half years with a degree in finance

- Married (Elizabeth Johnson) with two daughters, London Noelle and Scarlett Rue Attended Hopewell High (Pa.) where he lettered in football, basketball and
- Led team to WPIAL and Pennsylvania Class AAA championships as a senior

• Served as team captain

- Totaled 88 tackles and six sacks at LB and set school records with 1,575 rushing yards and 15 TDs as RB
- Named Pittsburgh Post-Gazette, Pittsburgh Tribune-Review and Pittsburgh Athletic Association Player of the Year as senior

· Graduated 17th in his class of 220 with a 3.8 GPA

• Went on a 10-day trip to Iraq to visit military troops in January 2008

• Brother, Stan, played baseball at West Virginia

- Younger brother, David, played football at Notre Dame
 Interned at UBS Financial Services in Pittsburgh during 2010 offseason
- Full name: Paul Michael Posluszny, pronounced puz-LUZ-nee.

7		REGU	LAR SE	ASON C	AREER S	STATIS	STICS				
VEAD	TEAM					ST		ГГ	ED	DD	_
YEAR	TEAM	GP/GS	TKL	SOLO	ASST		SACKS	FF	FR	PD	
2007	BUF	3/3	26	20	6	1	0.0	0	0	0	
2008	BUF	16/16	129	90	39	0	0.0	1	1	7	
2009	BUF	12/12	110	87	23	0	1.0	3	0	4	
2010	BUF	14/14	151	103	48	0	2.0	0	0	3	
2011	JAX	16/16	192*	132*	*60	0	2.0	1	0	2	
2012	JAX	16′/16	231*	152*	79	0	2.0	2	0	4	
2013	JAX	15/15	161*	121*	40	0	3.0	1	1	9	
2014	JAX	7′/7	69	47	22	0	2.0	0	1	1	
2015	JAX	14/14	133*	103*	30	0	1.0	0	0	6	
2016	JAX	16/16	133*	97	36	0	1.5	0	0	3	
2017	JAX	8′/7	15	12	3	0	0.0	0	0	1	
NFL to	tals: 11	vrs. 137/136	1.350	964	386	1	14.5	8	3	40	

* team leader

12/17 vs. Houston

12/31 at Tennessee 2017 totals:

12/24 at San Francisco

15

12

INTERCEPTIONS					
YEAR TEAM	NO	YDS	AVG	LG	TD
2007 BUF	0	0	0.0	0	0
2008 BUF	1	9	9.0	9	0
2009 BUF	3	20	6.7	17	0
2010 BUF	0	0	0.0	0	0
2011 JAX	2	2	1.0	2	0
2012 JAX	3	20	6.7	13	0
2013 JAX	2	69	34.5	59t	1
2014 JAX	0	0	0.0	0	0
2015 JAX	3	25	8.3	19	0
2016 JAX	1	0	0.0	0	0
2017 JAX	0	0	0.0	0	0
NFL totals: 11 yrs	15	145	11.6	59t	1

	CAREER HIGHS	
	GAME	SEASON
Tackles:	21 (12/16/12 vs. MIA)	231 (2012)
Sacks:	2.0 (12/30/12 at TEN)	3.0 (2013)
Forced fumbles:	1 (eight times, last: 11/10/13 at TEN)	3 (2009)
Fumble recoveries:	1 (three times, last: 10/19/14 vs. CLE)	1 (2008, 2013-14)
Passes defensed:	3 (10/6/13 at STL)	9 (2013)
Interceptions:	1 (15 times, last: 9/25/16 vs. BAL)	3 (2009, 12, 15)

2017 GAME-BY-GAME STATISTICS												
DATE	OPP	TKL	S0L0	ASST	TFL	SACKS	ST	FF	FR	INT	PD	
09/10	at Houston	2	1	1	0	0.0	0	0	0	0	0	
09/17	vs. Tennessee	5	4	1	1	0.0	0	0	0	0	0	
09/24	vs. Baltimore	3	3	0	1	0.0	0	0	0	0	1	
10/01	at New York Jets	2	1	1	0	0.0	0	0	0	0	0	
10/08	at Pittsburgh	1	1	0	0	0.0	0	0	0	0	0	
10/15	vs. LA Rams	0	0	0	0	0.0	0	0	0	0	0	
10/22	at Indianapolis BYE WEEK	0	0	0	0	0.0	0	0	0	0	0	
11/05	vs. Cincinnati	2	2	0	0	0.0	0	0	0	0	0	
11/12	vs. LA Chargers											
11/19	at Cleveland											
11/26	at Arizona											
12/03	vs. Indianapolis											
12/10	vs. Seattle											

0.0

0 0 0 0

2016 GAME-BY-GAME STATISTICS												
DATE	OPP	TKL	SOLO	ASST	TFL	SACKS	ST	FF	FR	INT	PD	
09/11	vs. Green Bay	5	4	1	0	0.0	0	0	0	0	0	
	at San Diego	11	6	5	0	0.0	0	0	0	0	0	
	vs. Baltimore	12	10	2	0	0.0	0	0	0	1	1	
10/02	vs. Indianapolis	7	5	2	1	1.5	0	0	0	0	0	
	BYE WEEK											
10/16		11	10	1	1	0.0	0	0	0	0	0	
	vs. Oakland	8	7	1	1	0.0	0	0	0	0	0	
	at Tennessee	10	6	4	0	0.0	0	0	0	0	0	
	at Kansas City	10	6	4	0	0.0	0	0	0	0	0	
	vs. Houston	5	4	1	0	0.0	0	0	0	0	0	
	at Detroit	6	5	1	1	0.0	0	0	0	0	0	
	at Buffalo	6	5	1	2	0.0	0	0	0	0	0	
	vs. Denver	6	6	0	0	0.0	0	0	0	0	0	
	vs. Minnesota	10	8	2	1	0.0	0	0	0	0	0	
	at Houston	11	5	6	0	0.0	0	0	0	0	0	
	vs. Tennessee	9	7	2	0	0.0	0	0	0	0	1	
01/01	at Indianapolis	6	3	3	1	0.0	0	0	0	0	1	
2016 1	totals:	133	97	36	8	1.5	0	0	0	1	3	

स्य	2015 GAME-BY-GAME STATISTICS													
DATE	OPP	TKL	SOLO	ASST	TFL	SACKS	ST	FF	FR	INT	PD			
09/13	vs. Carolina	9	8	1	0	0.0	0	0	0	1	2			
09/20	vs. Miami	7	7	0	0	0.0	0	0	0	0	0			
09/27		18	14	4	0	0.0	0	0	0	0	0			
	at Indianapolis	5	4	1	1	0.0	0	0	0	0	0			
10/11						ina								
	vs. Houston	10	9	1	2	0.0	0	0	0	0	0			
	vs. Buffalo	7	6	1	1	0.0	0	0	0	1	1			
BYE WE														
	at N.Y. Jets	7	3	4	1	0.0	0	0	0	0	0			
11/15		10	6	4	0	0.0	0	0	0	0	1			
11/19		7	7	0	0	0.0	0	0	0	0	0			
	vsSan Diego	11	11	0	3	0.0	0	0	0	0	0			
	at Tennessee	13	10	3	2	0.0	0	0	0	0	0			
	vs. Indianapolis					ina								
	vs. Atlanta	10	9	1	2	0.0	0	0	0	1	1			
12/27	at New Orleans	9	5	4	1	1.0	0	0	0	0	1			
	at Houston	10	4	6	0	0.0	0_	0	0	0	0			
2015 1	2015 totals: 133 103 30 13 1.0 0 0 0 3 6													

-												
3		2014	GAME	·BY-G/	AME S	STATISTI	CS					
DATE	OPP	TKL	SOLO	ASST	TFL	SACKS	ST	FF	FR	INT	PD	
	at Philadelphia	12	11	1	0	0.0	0	0	0	0	0	
	at Washington	7	4	3	0	0.0	0	0	0	0	0	
	vs. Indianapolis	11	7	4	0	0.0	0	0	0	0		
	at San Diego	11	9		0	0.0	0	0	0	0	0 0 1	
10/05	vs. Pittsburgh	12	9	2	1	1.0	0	0	0	0	1	
10/12	at Tennessee	4	9 2 5	2 7	0	0.0	0	0	0	0	0	
10/19	vs. Cleveland	12	5	7	1	1.0	0	0	1	0	0	
10/26	vs. Miami					IR						
11/02	at Cincinnati					IR						
11/09	vs. Dallas					IR						
	BYE WEEK											
	at Indianapolis					IR						
11/30	vs. N.Y. Giants					IR						
12/07	vs. Houston					IR						
12/14	at Baltimore					IR						
12/18	vs. Tennessee					IR						
12/28	at Houston					IR						
2014 totals: 69 47 22 2 2.0 0 0 1 0 1									1			

4		2013	GAME	·BY-G/	AME S	ITRITATE	CS							
DATE	OPP	TKL	SOLO	ASST	TFL	SACKS	ST	FF	FR	INT	PD			
09/08	vs. Kansas City	10	10	0	0	0.0	0	0	0	0	0			
09/15	at Oakland	9	4	5	0	1.0	0	0	0	0	1			
09/22	at Seattle	12	5	7	1	0.0	0	0	0	1	1			
	vs. Indianapolis	9	8	1	0	0.0	0	0	0	0	1			
10/06	at St. Louis	7	6	1	0	0.0	0	0	0	0	3			
10/13	at Denver	7	7	0	0	0.0	0	0	0	1	1			
10/20	vs. San Diego	14	13	1	0	0.0	0	0	0	0	0			
10/27	vs. San Francisco BYE WEEK	12	10	2	0	0.0	0	0	0	0	0			
11/10 11/17	at Tennessee vs. Arizona	8	5	3	0	0.0 ina	0	1	1	0	0			
11/1/	at Houston	14	11	3	2	0.0	0	0	0	0	1			
	at Cleveland	11	7	4	2	0.5	0	0	0	0	1			
	vs. Houston	13	10	3	1	0.0	0	0	0	0	Ō			
	vs. Buffalo	13	9	4	Ō	1.0	0	0	0	0	n			
12/22	vs. Tennessee	13	10	3	0	0.5	0	0	0	0	0			
				3	-		•	-	-	-	-			
	2/29 at Indianapolis 9 6 3 0 0.0 1 1 2 9													

2012 GAME-BY-GAME STATISTICS												
DATE	OPP	TKL	SOLO	ASST	TFL	SACKS	ST	FF	FR	INT	PD	
09/09	at Minnesota	16	10	5	1	0.0	0	0	0	0	1	
09/16	vs. Houston	17	10	7	1	0.0	0	0	0	0	0	
09/23		11	10	1	0	0.0	0	0	0	1	1	
09/30	vs. Cincinnati	15	13	2	0	0.0	0	0	0	0	0	
10/07		14	8	6	0	0.0	0	0	0	0	0	
	BYE WEEK											
10/21		12	8	4	1	0.0	0	0	0	0	1	
	at Green Bay	8	2	6	0	0.0	0	0	0	0	0	
11/04	vs. Detroit	17	12	5	0	0.0	0	0	0	0	0	
11/08	vs. Indianapolis	15	8	7	0	0.0	0	0	0	0	0	
11/18	at Houston	18	15	3	0	0.0	0	1	0	1	0	
11/25	vs. Tennessee	13	9	4	1	0.0	0	1	0	0	0	
12/02	at Buffalo	13	5	8	2	0.0	0	0	0	1	0	
12/09	vs. N.Y. Jets	17	10	7	0	0.0	0	0	0	0	0	
12/16	at Miami	21	15	6	0	0.0	0	0	0	0	0	
12/23	vs. New England	11	8	3	0	0.0	0	0	0	0	0	
12/30	at Tennessee	13	9	4	2	2.0	0	0	0	0	1	
2012	totals:	231	152	79	8	2.0	0	2	0	3	4	

स	2011 GAME-BY-GAME STATISTICS												
DATE	OPP	TKL	SOLO	ASST	TFL	SACKS	ST	FF	FR	INT	PD		
09/11	vs. Tennessee	4	3	1	0	0.0	0	0	0	0	1		
09/18		14	11	3	0	0.0	0	0	0	0	0		
	at Carolina	12	8	4	1	0.0	0	0	0	0	0		
	vs. New Orleans	16	13	3	1	1.0	0	0	0	0	1		
	vs. Cincinnati	15	10	5	0	0.0	0	0	0	0	0		
	at Pittsburgh	19	16	3	1	0.0	0	0	0	0	0		
	vs. Baltimore	5	5	0	1	0.0	0	0	0	0	0		
10/30	at Houston BYE WEEK	15	8	7	1	0.0	0	0	0	0	0		
11/13	at Indianapolis	11	8	3	1	0.5	0	0	0	1	0		
11/20	at Cleveland	13	6	7	1	0.5	0	0	0	0	0		
11/27	vs. Houston	14	8	6	2	0.0	0	1	0	0	0		
12/05	vs. San Diego	14	11	3	0	0.0	0	0	0	0	0		
12/11	vs. Tampa Bay	12	9	3	0	0.0	0	0	0	1	0		
	at Atlanta	15	8	7	0	0.0	0	0	0	0	0		
12/24	at Tennessee	7	5	2	0	0.0	0	0	0	0	0		
01/01	vs. Indianapolis	6	3	3	0	0.0	0	0	0	0	0		
2011 1	totals:	192	132	60	9	2.0	0	1	0	2	<u>0</u>		

स	2010 GAME-BY-GAME STATISTICS												
DATE	OPP	TKL	SOLO	ASST	TFL	SACKS	ST	FF	FR	INT	PD		
09/12	vs. Miami	8	6	2	1	1.0	0	0	0	0	0		
09/19	at Green Bay					ina							
09/26	at New England					ina							
10/03	vs. N.Y. Jets	12	8	4	0	0.0	0	0	0	0	0		
10/10	vs. Jacksonville BYE WEEK	13	8	5	0	0.0	0	0	0	0	0		
10/24	at Baltimore	5	4	1	0	0.0	0	0	0	0	1		
10/31	at Kansas City	17	11	6	0	0.0	0	0	0	0	1		
11/07		10	6	4	0	0.0	0	0	0	0	0		
11/14	vs. Detroit	13	11	2	1	0.0	0	0	0	0	0		
11/21	at Cincinnati	10	6	4	1	0.0	0	0	0	0	1		
11/28		8	6	2	0	0.0	0	0	0	0	0		
12/05		15	11	4	2	1.0	0	0	0	0	0		
12/12	vs. Cleveland	9	6	3	0	0.0	0	0	0	0	0		
12/19	at Miami	6	5	1	0	0.0	0	0	0	0	0		
12/26	vs. New England	13	7	6	0	0.0	0	0	0	0	0		
	at N.Y. Jets	12	8	4	1	0.0	0	0	0	0	<u>0</u>		
2010 1	totals:	151	103	48	6	2.0	0	0	0	0	3		

2009 GAME-BY-GAME STATISTICS													
DATE	OPP	TKL	SOLO	ASST	TFL	SACKS	ST	FF	FR	INT	PD		
09/14		6	6	0	0	0.0	0	0	0	0	0		
	vs. Tampa Bay					ina							
09/27						ina							
	at Miami					ina							
10/11						ina							
	at N.Y. Jets	9	6	3	1	0.0	0	0	0	1	1		
	at Carolina	11	9	2	0	0.0	0	0	0	0	0		
11/01		9	5	4	0	0.0	0	1	0	0	0		
	BYE WEEK												
11/15		12	10	2	1	0.0	0	0	0	0	0		
	at Jacksonville	12	11	1	0	0.0	0	1	0	0	0		
	vs. Miami	10	6	4	0	0.0	0	0	0	0	1		
12/03		5	5	0	0	1.0	0	1	0	0	0		
	at Kansas City	9	8	1	1	0.0	0	0	0	1	1		
	vs. New England	9	7	2	1	0.0	0	0	0	1	1		
12/27		7	6	1	0	0.0	0	0	0	0	0		
	vs. Indianapolis	11	8	3	0	0.0	0	0	0	0	0		
2009 1	totals:	129	90	39	4	1.0	0	3	0	3	4		

स	2008 GAME-BY-GAME STATISTICS													
DATE	OPP	TKL	S0L0	ASST	TFL	SACKS	ST	FF	FR	INT	PD			
09/07	vs. Seattle	7	5	2	0	0.0	0	0	0	0	2			
09/14		9	6	3	0	0.0	0	0	0	0	0			
09/21		7	7	0	0	0.0	0	0	1	0	1			
	at St. Louis	12	9	3	1	0.0	0	0	0	0	1			
10/05	at Arizona	11	7	4	0	0.0	0	0	0	0	0			
	BYE WEEK													
10/19		7	7	0	0	0.0	0	0	0	0	0			
	at Miami	8	7	1	1	0.0	0	1	0	0	0			
11/02		13	9	4	1	0.0	0	0	0	0	0			
	at New England	10	5	5	0	0.0	0	0	0	0	0			
11/17	vs. Cleveland	2	1	1	0	0.0	0	0	0	0	0			
	at Kansas City	8	5	3	0	0.0	0	0	0	0	0			
	vs. San Francisco		3	1	0	0.0	0	0	0	0	0			
12/07	vs. Miami	8	5	3	0	0.0	0	0	0	0	0			
	at N.Y. Jets	7	4	3	0	0.0	0	0	0	1	2			
12/21		8	4	4	0	0.0	0	0	0	0	1			
	vs. New England	8	6	3	0	0.0	0	0	0	0	0			
2008 1	totals:	129	90	39	3	0.0	0	1	1	1	7			

स	2007 GAME-BY-GAME STATISTICS												
DATE	OPP	TKL	SOLO	ASST	TFL	SACKS	ST	FF	FR	INT	PD		
09/09	vs. Denver	11	9	2	0	0.0	0	0	0	0	0		
09/16	at Pittsburgh	12	8	4	0	0.0	0	0	0	0	0		
09/23	at New England	3	3	0	0	0.0	0	0	0	0	0		
09/30	vs. N.Y. Jets					IR							
10/08	vs. Dallas					IR							
	BYE WEEK												
10/21	vs. Baltimore					IR							
10/28	at N.Y. Jets	IR											
11/04	vs. Cincinnati					IR							
11/11	at Miami					IR							
11/18	vs. New England					IR							
	at Jacksonville					IR							
	at Washington					IR							
	vs. Miami					IR							
	at Cleveland					IR							
12/23						IR							
	at Philadelphia					IR							
2007 1	totals:	26	20	6	0	0.0	0	0	0	0	0		

JALEN RAMSEY

12/31 at Tennessee

26

23

3

0.0

0 0 0 2

11

2017 totals:

20

JALEN RAMSEY

CORNERBACK 6-1 208 LBS FLORIDA STATE BORN OCTOBER 24, 1994 SMYRNA, TENNESSEE ACQ: 1ST ROUND OF 2016 DRAFT (5TH) **EXP: 2ND YEAR**



TRANSACTIONS

Originally drafted by Jacksonville in the first round (fifth overall) of the 2016 draft

PRO (Games played/started - 24/24)
• Made NFL and Jaguars debut in Week 1 of the 2016 season

2017 (w/ JAX - 8/8)
• 9/10 at HOU: Started at LCB and recorded three tackles (two solo) and a teamhigh three passes defensed

• 9/17 vs. TEN: Started at LCB and recorded two solo tackles

- 9/24 vs. BAL: Started at LCB and recorded two solo tackles and registered one INT and one pass defensed
- 10/1 at NYJ: Started at LCB and recorded four solo tackles and one pass defensed • 10/8 at PIT: Started at LCB and recorded seven solo tackles, one INT and four

passes defensed

- 10/15 vs LAR: Started at LCB and recorded three tackles (one solo) • 10/22 at IND: Started at LCB and recorded four solo tackles and two passes defensed
- 11/5 vs. CIN: Started at LCB and recorded one solo tackle

2016 (w/ JAX - 16/16)

Led all NFL rookies with 14 passes defensed ... One of four rookies to return an INT for a TD in the NFL this season ... Named AFC Defensive Player of the Week for Week 16 after registering four solo tackles, four passes defensed and a INT-TD against Tennessee ... Joined K.C.'s Marcus Peters as the only rookie CBs over the last eight seasons to tally 50-plus tackles, at least one pick-six and one forced fumble during their rookie year

- 9/11 vs. G.B.: Started at CB and made three tackles (two solo) in NFL debut
- 9/18 at S.D.: Started at CB and made six solo tackles and one tackle for loss

• 9/25 vs. BAL: Started at RCB and made five tackles (four solo) • 10/2 vs. IND: Started at RCB and registered four solo tackles

- 10/16 at CHI: Started at RCB and posted two solo tackles and the game-clinching pass defensed on fourth down with 1:03 remaining in the fourth quarter ... Limited Bears WR Alshon Jeffrey to one catch for three yards on six targets in the second half
- 10/23 vs. OAK: Started at RCB and registered two solo tackles
- 10/27 at TEN: Started at RCB and recorded eight tackles (four solo)
- 11/6 at K.C.: Started at RCB and recorded two tackles (one solo)
- 11/13 vs. HOU: Started at RCB and led the team with six solo tackles
- 11/20 at DET: Started at RCB and posted six tackles (five solo)
- 11/27 at BUF: Started at RCB and made three solo tackles, including one tackle for loss
- 12/4 vs. DEN: Started at RCB and made four tackles (three solo) and a career-high two passes defensed
- 12/11 vs. MIN: Started at RCB and made two tackles (one solo) and one pass defensed
- 12/18 at HOU: Started at RCB and recorded four solo tackles, one interception, which he returned 35 yards, five passes defensed and one forced fumble ... Ramsey's five passes defensed are the second-most in the NFL in 2016 and most by a rookie since 2013 when Dee Milliner (NYJ) also registered five.
- 12/24 vs. TEN: Started at RCB and recorded four solo tackles and four passes defensed ... Also returned an interception of Titans QB Matt Cassel 30 yards for a TD as he became the first rookie in franchise history to record a pick-six ... Also became the first rookie in Jaguars history to record INTs in back-to-back games
- 1/1 at IND: Started at RCB and recorded four solo tackles and one pass defensed

COLLEGE (at Florida State, 2013-15)

- Started all 41 games in three years at Florida State
- Finished career with 180 tackles (119 solo), 15.5 tackles for loss, 5.0 sacks, three forced fumbles, two fumble recoveries, 23 passes defensed and three INTs
- Decided to forgo his final year of eligibility in 2016 and declare for the NFL Draft
- Became Florida State's 36th consensus All-American
- All-ACC First Team, AFCA First Team All-America, Walter Camp First Team All-America,
- ESPN.com First Team All-America as a senior

 Started all 14 games for the Seminoles' third-ranked defense (281.4) and the nation's top pass defense (156.6) as a CB and FS in 2013

 Attended Brentwood Academy (Tenn.), where he was rated a five-star prospect by both Rivals.com and Scout.com and a four-star according to ESPN and 247Sports

			REGULA	R SEAS	ON CA	REER	STATIST	ics				
YEAR	TEAM	GP/PS	TKL	SOLO	ASST	TFL	SACKS	ST	FF	FR	INT	PD
2016	JAX	16/16	65	55	10	2	0.0	0	1	0	2	14
2017	JAX	8/8	26	23	3	0	0.0	0	0	0	2	11
NFL to	tals: 2 yrs	. 24/24	91	78	13	2	0.0	0	1	0	4	25

CAREER HIGHS

Force	es: ceptions: d fumbles: es defensed:	1 (fo 1 (12	_)/27/16	s, last: 5 at HC	: 10/8)U)	/17 at P]	IT)		65 2 (1 (ASON (2016- (2016) (2016) (2016	6) -17))
E		2017	GAME	BY-GA	IME S	TATISTIC	S				
DATE	OPP	TKL	SOLO	ASST	TFL	SACKS	ST	FF	FR	INT	PD
09/10	at Houston	3	2	1	0	0.0	0	0	0	0	3
09/17	vs. Tennessee	2	2	0	0	0.0	0	0	0	0	0
	vs. Baltimore	2		0	0	0.0	0	0	0	1	1
	at New York Jets	4	4	0	0	0.0	0	0	0	0	1
	at Pittsburgh	7	7	0	0	0.0	0	0	0	1	4
	vs. LA Rams	3	1	2	0	0.0	0	0	0	0	0
10/22	at Indianapolis BYE WEEK	4	4	0	0	0.0	0	0	0	0	2
	vs. Cincinnati	1	1	0	0	0.0	0	0	0	0	0
	vs. LA Chargers										
	at Cleveland										
	at Arizona										
	vs. Indianapolis										
	vs. Seattle										
12/17											
12/24	at San Francisco										

स	2016 GAME-BY-GAME STATISTICS											
DATE	OPP	TKL	S0L0	ASST	TFL	SACKS	ST	FF	FR	INT	PD	
09/11	vs. Green Bay	3	2	1	0	0.0	0	0	0	0	0	
09/18	at San Diego	6	6	0	1	0.0	0	0	0	0	0	
09/25	vs. Baltimore	5	4	1	0	0.0	0	0	0	0	0	
10/02	vs. Indianapolis	4	4	0	0	0.0	0	0	0	0	0	
	BYE WEEK											
10/16	at Chicago	2	2	0	0	0.0	0	0	0	0	1	
10/23	vs. Oakland	2	2	0	0	0.0	0	0	0	0	0	
10/27	at Tennessee	8	4	4	0	0.0	0	0	0	0	0	
11/06	at Kansas City	2	1	1	0	0.0	0	0	0	0	0	
11/13	vs. Houston	6	6	0	0	0.0	0	0	0	0	0	
11/20	at Detroit	6	5	1	0	0.0	0	0	0	0	0	
11/27	at Buffalo	3	3	0	1	0.0	0	0	0	0	0	
12/04	vs. Denver	4	3	1	0	0.0	0	0	0	0	2	
12/11	vs. Minnesota	2	1	1	0	0.0	0	0	0	0	1	
12/18	at Houston	4	4	0	0	0.0	0	1	0	1	5	
12/24	vs. Tennessee	4	4	0	0	0.0	0	0	0	1	4	
01/01	at Indianapolis	4	4	0	0	0.0	0	0	0	0	1	
2016 1	otals:	65	55	10	2	0.0	0	1	0	2	14	

CHRIS REED

64

CHRIS REED

OFFENSIVE LINEMAN 6-5 310 LBS MINNESOTA STATE-MANKATO BORN JULY 22, 1992 OMAHA, NEBRASKA ACQ: FREE AGENT 2015 EXP: 2ND YEAR



TRANSACTIONS

Originally signed by Jacksonville as an undrafted rookie on 5/8/15 ... Signed to practice squad on 9/6/15 ... Placed on injured reserve on 12/23/16 ... Waived by Jacksonville on 9/2/17 ... Signed to the practice squad by Jacksonville on 9/3/17 ... Promoted to the active roster on 10/7/17

PRO (Games played/started - 13/4)

Spent his rookie season on the practice squad, before appearing in 10 games and starting four at LG in 2016

2017 (w/ JAX - 3/0)
Signed off the team's practice squad prior to Week 5

- 10/8 at PIT: Saw action at LG
- 10/15 vs LAR: Did not play
- 10/22 at IND: Saw action as an extra offensive lineman and on special teams
- 11/5 vs. CIN: Saw action on special teams

2016 (w/ JAX - 10/4)

Made four starts at LG while playing in 10 games

- 9/11 vs. G.B.: Inactive for the team's season opener
- 9/18 at S.D.: Inactive
- 9/25 vs. BAL: Earned his first career start at LG
 10/2 vs. IND: Inactive
- 10/16 at CHI: Played two snaps at G and saw action on special teams
- 10/23 vs. OAK: Made his second consecutive appearance
- 10/27 at TEN: Saw action on special teams
 11/6 at K.C.: Saw action on special teams

- 11/13 vs. HOU: Saw action on special teams 11/20 at DET: Played 47 snaps at LG after starting LG Patrick Omameh suffered a left foot injury
 • 11/27 at BUF: Started at LG, helping the team rush for 183 yards
- 12/4 vs. DEN: Started at LG and helped the team rush for 154 yards
- 12/11 vs. MIN: Started at LG 12/18 at HOU: Inactive (toe)

2015 (w/ JAX - ps)

Spent season on the team's practice squad

COLLEGE (at Minnesota State, 2010-14)

- Four-year letterman appeared in 48 games in his career
- Started in all 15 games as a senior in 2014
- Helped school rush for 3,625 yards and pass for 3,079 yards, compiling 82 total TDs
- Selected as D2Football.com first-team All-America, first-team NSIC South Division All-Conference and second-team Don Hansen All-Super Region Three
- Also participated on the school's indoor and outdoor track teams and qualified for the 2011 NCAA Division II National Championships in shot put
- Eleven-time NCAA Division II Track & Field All-American
- Two-time NCAA Division II champion in outdoor shot put (2013 and 2014)
- Holds Minnesota State record in indoor shot put (65'010.5") & outdoor shot put
- Holds Minnesota State record in indoor weight throw (67'-7.5") and outdoor hammer throw (215'-11")

- Three-year starter at Omaha Central (Neb.) High School
 Also attended Spirit Lake (Iowa) High School for one year
- Honorable mention All-State selection
- Stand-out athlete in track and field and won the State Title twice for Nebraska
- Named the state's Field Athlete of the Year in 2009
 Son of Chuck Reed and Anne McCormick
- · Majored in psychology with a minor in coaching

CAM ROBINSON

75

CAM ROBINSON

OFFENSIVE LINEMAN 6-6 320 LBS **ALABAMA** BORN OCTOBER 9, 1995 MONROE, LOUISIANA ACQ: SECOND ROUND OF 2017 DRAFT (34TH) EXP: ROOKIE



Drafted by Jacksonville in the second round (34th overall) of the 2017 draft on choice obtained from Seattle for Jaguars' second-round (35th) and sixth-round (187th overall) picks

PRO (Games played/started - 8/8)

2017 (w/ JAX - 8/8)
• 9/10 at HOU: Made his NFL debut and started at LT and helped pave the way for the team to rush for 155 yards ... Did not allow a sack

• 9/17 vs. TEN: Started at LT

• 9/24 vs. BAL: Started at LT and helped the team rush for 166 yards and did not allow a sack

• 10/1 at NYJ: Started at LT and helped the team rush for 175 yards

- 10/8 at PIT: Started at LT and helped the team rush for 231 yards
 10/15 vs LAR: Started at LT and helped the team rush for 169 yards
- 10/22 at IND: Started at LT ... Left game in first quarter with injury (ankle)
 11/5 vs. CIN: Started at LT helped the team rush for 149 yards ... Part of a
- unit that did not allow a sack for the third time this season

- COLLEGE (at Alabama, 2014-16)

 Started all 43 games at LT during his three seasons
- Paved the way for 28 100-yard rushing performances
- Blocked for Jaguars RB T.J. Yeldon during Robinson's freshman season

Selected as one of the Crimson Tide's permanent team captains ... Unanimous All-American ... Outland Trophy winner, given annually to the nation's top interior lineman on offense or defense ... Claimed the SEC Jacobs Blocking Trophy, the Tide's second in as many years ... First-team All-SEC selection by the conference coaches and the Associated Press ... Midseason All-American by Sports Illustrated, CBS, ESPN and Sporting News ... Helped the Tide rank 16th nationally and first in the SEC in scoring offense (38.8 ppg), 12th nationally and second in the league in rushing offense (245.0 ypg) and 34th in the nation in total offense (455.3)

2015 (Sophomore)

Named to the All-SEC first team by both the conference coaches and the Associated Press ... Helped blocking for an offense that rushed for 199.9 yards per game, which ranked 32nd nationally and third in the SEC ... Blocked for 17 100-yard rushing performances

2014 (Freshman)Earned freshman All-American honors by Sporting news and the Football Writers Association of America ... Finished with 32 knockdown blocks while surrendering just three sacks on 861 snaps ... Helped lead a blocking unit that averaged 206.6 yards per game, which ranked seventh in the SEC and 30th nationally ... The offensive line surrendered 16 sacks on the season, the second-fewest in the SEC and 14th nationally (1.14 per game) ... Blocked for 484.5 yards of total offense per game (third in the SEC and 17th nationally)

- Played at West Monroe High School for Head Coach Jerry Arledge
- Parade Magazine All-American
- First-team All-USA selection by the USA Today
- Rated as the No. 2 player in the nation by Scout.com
- ESPN rated him the No. 1 offensive tackle, No. 2 player in the state and No. 2 prospect in the ESPN 300

TYLER SHATLEY

69

TYLER SHATLEY

OFFENSIVE LINEMAN 6-3 310 LBS **CLEMSON** BORN MAY 5, 1991 ICARD, NORTH CAROLINA ACQ: ROOKIE FREE AGENT 2014 EXP: 3RD YEAR



TRANSACTIONS:

Originally signed by Jacksonville as an undrafted rookie on 5/12/14

PRO (Games played/started - 38/8)

- Has played in 30 games in three seasons with the team, primarily on special teams
- Was one of three undrafted rookies to make opening day roster in 2014

2017 (w/ JAX - 8/4)
• 9/10 at HOU: Saw action as an extra offensive lineman and on special teams ... Helped pave the way for the team to rush for 155 yards

• 9/17 vs. TEN: Saw action on special teams

• 9/24 vs. BAL: Saw action as an extra offensive lineman and on special teams

- 10/1 at NYJ: Saw action as all extra orderisive theman and on special team
 10/8 at PIT: Started at C and helped the team rush for 231 yards
 10/15 vs LAR: Started at C and helped the team rush for 169 yards
 10/22 at IND: Started at C and helped the team rush for 188 yards
 11/5 vs. CIN: Started at C helped the team rush for 149 yards ... Part of a

unit that did not allow a sack for the third time this season

2016 (w/ JAX - 16/4)

Made two starts at C and two at LG while seeing action in all 16 games

• 9/11 vs. G.B.: Played 11 snaps on special teams in team's season opener

• 9/18 at S.D.: Saw action on special teams

- 9/25 vs. BAL: Started at center and played in all 66 offensive snaps
- 10/2 vs. IND: Played three snaps at guard and saw time on special teams
- 10/16 at CHI: Saw action on special teams
- 10/23 vs. OAK: Saw action on special team • 10/27 at TEN: Saw action on special teams
- 11/6 at K.C.: Saw action on special teams
- 11/13 vs. HOU: Saw action on special teams
- 11/20 at DET: Saw action on special teams
- 11/27 at BUF: Saw action on special teams
- 12/4 vs. DEN: Saw action on special teams and played six snaps at center when

Brandon Linder left the game with an ankle injury

- 12/11 vs. MIN: Started at C
- 12/18 at HOU: Saw action at LG after injuries to Jeremiah Poutasi (ankle) and Josh Wells (shoulder)

• 12/24 vs. TEN: Started at LG

• 1/1 at IND: Started at LG, helping the team rush for 182 yards

2015 (w/ JAX - 13/0)

• Saw action in 13 games, primarily on special teams

2014 (w/ JAX - 1/0)

• Earned spot on opening day roster after joining club as a rookie free agent

Was inactive for 15 games

• 11/9 vs. DAL: Made NFL debut and played RG for the entire second half

COLLEGE (at Clemson, 2009-13)

• Began his career as a fullback, before moving to the defensive line in 2010 and the offensive line in the spring of 2012

• Played in 51 games with 27 starts

- Started 25 games on offense over his final two seasons and registered 60 knockdowns on 1,776 snaps
- As a senior in 2013, was a team captain and earned third-team All-ACC honors
- As a junior in 2013, named a Strength & Conditioning All-American by the NSCA
- Graduated with a degree in civil engineering

• Attended East Burke (Icard, N.C.) High School where he was the No. 3 rated FB in the nation by Tom Lemming

• Did not play on the offensive line in HS

As a FB, had 2,000 rushing yards and 31 TDs in his junior and senior seasons

• Also served as the team's punter and averaged 40.7 yards per punt

- Full name is Christian Tyler Shatley
- Twitter handle is @tyler_shatley

TELVIN SMITH

50

TELVIN SMITH

LINEBACKER 6-3 215 LBS. FLORIDA STATE **BORN APRIL 11, 1991** VALDOSTA, GEORGIA ACQ: 5TH ROUND OF 2014 DRAFT (144TH) EXP: 4TH YEAR



TRANSACTIONS

Originally drafted by Jacksonville in the fifth round (144th overall) of the 2014 draft

PRO (Games played/started - 54/48)

• Fourth-year LB was drafted in the fifth round from Florida State and has emerged as a starter at WLB

2017 (w/ JAX - 8/8)

Selected as a defensive captain by his teammates for the 2017 season

- 9/10 at HOU: Started at WLB and recorded two tackles (one solo) and added one pass defensed
- 9/17 vs. TEN: Led the team with eight tackles (six solo) and also recorded one ** sylva s. BAL: Started at WLB and led the team with seven solo tackles and also
- registered one fumble recovery that he returned 52 yards to the Baltimore 2-
- yard line
 10/1 at NYJ: Started at WLB and led the team with 13 tackles (11 solo) and
- recorded one tackle for a loss
 10/8 at PIT: Started at WLB and tied for the team lead with 10 tackles (six solo), while also recording two tackles for a loss, one pass defensed
- and one INT he returned 28 yards for a TD
 10/15 vs LAR: Started at WLB and led the team with eight solo tackles and added one sack, two tackles for a loss and a forced fumble
- 10/22 at IND: Led the team with 10 tackles (seven solo) and recorded two tackles for a loss
- 11/5 vs. CIN: Started at WLB and recorded four tackles (two solo), one pass defensed and one tackle for a loss

2016 (w/ JAX - 16/16)

Set career highs and led the team with 14 tackles for loss ... Also set career highs with eight passes defensed and two INTs

- 9/11 vs. G.B.: Made his 25th career start at WLB and tallied eight tackles (six solo), including two tackles for loss
- 9/18 at S.D.: Started at WLB and made nine tackles (seven solo), including two tackles for loss
- 9/25 vs. BAL: Started at WLB and had seven tackles (six solo), including one tackle for a loss and two passes defensed

 • 10/2 vs. IND: Recorded a team-high eight solo tackles and also had a tackle for
- a loss
- 10/16 at CHI: Posted eight solo tackles, including one tackle for loss
- 10/23 vs. OAK: Registered five tackles (four solo), including a season-high three tackles for loss
- 10/27 at TEN: Recorded a team-high 15 tackles (10 solo) starting at WLB
 11/6 at K.C.: Had five solo tackles and one pass defensed
- 11/13 vs. HOU: Tied for the team-lead with six tackles (four solo)
- 11/20 at DET: Started at WLB and led the team with eight tackles (seven solo), including one tackle for loss and one fumble recovery
- 11/27 at BUF: Led the team with nine tackles (seven solo), including two tackles for loss
- 12/4 vs. DEN: Tied for the team lead with six solo tackles, while also registering one sack, his first since recording two at Tennessee last season
 • 12/11 vs. MIN: Tallied two solo tackles, including one tackle for loss
- 12/18 at HOU: Recorded eight tackles (six solo), one interception and one pass defensed
- 12/24 vs. TEN: Started at WLB and recorded five tackles (four solo)
- 1/1 at IND: Started at WLB and recorded a team-high nine tackles (eight solo), one interception and two passes defensed

2015 (w/ JAX - 14/14)

Played and started in 14 games at WLB in his second season with the Jaguars ... Finished second on the team with 128 tackles, the most in the NFL by a player in his first or second season ... Added seven passes defensed, the second-most on the team

- 9/13 vs. CAR: Recorded nine tackles (seven solo) and three tackles for loss • 9/20 vs. MIA: Led the team with nine tackles (six solo) and recorded one pass
- defensed
- 9/27 at N.E.: Recorded 11 tackles (seven solo) in team's road opener
- 10/4 at IND: Made eight tackles (six solo) and 0.5 sacks
- 10/11 at T.B.: Recorded 14 tackles (13 solo) and one tackle for loss

- 10/25 vs. BUF: Made a team-high nine tackles (eight solo), including two tackles for loss and three passes defensed ... Recorded his first career TD, intercepting QB E.J. Manuel and returning it 26 yards for the second-quarter score
- 11/8 at NYJ: Made seven tackles (five solo), including two passes defensed, one forced fumble and a tackle for loss
- 11/15 at BAL: Led the team with 12 tackles (five solo)
- 12/6 at TEN: Registered nine tackles (seven solo), two sacks, including one sack-fumble ... First Jaguars LB with multiple sacks in a single game since Paul Posluszny registered 2.0 sacks in Week 17 of the 2012 season and is just the sixth linebacker in franchise history to accomplish the feat, joining Posluszny, Mike Peterson, Akin Ayodele, Kevin Hardy (two games with multiple sacks) and Brant Boyer (two games with multiple sacks)
- 12/13 vs. IND: Started at WLB and made nine tackles (eight solo), including one tackle for loss ... Added one pass defensed

2014 (w/ JAX - 16/10)

Appeared in all 16 games and made 10 starts at LB ... Ranked second on team with 99 tackles (68 solo) and nine tackles for loss ... Had a team-high two fumble recoveries along with four passes defensed, one QB hit and one forced fumble ... Ranked third among all NFL rookies in tackles

- 9/7 at PHI: Made NFL debut and posted three solo tackles with one stop for loss
- 9/14 at WAS: Produced four tackles (two solo) including his first career sack: QB Kirk Cousins for an 11-yard loss in the fourth quarter
- 10/19 vs. CLE: Named AFC Defensive Player of the Week after producing a sack/ forced fumble, interception and two passes defensed ... Registered a sack/forced fumble of QB **Brian Hoyer** in the third quarter and the ball was recovered by **Paul**
- Posluszny ... With 5:21 remaining in the game, Smith picked off Hoyer and returned it 15 yards to set up a Jaguars TD

 11/23 at IND: Started at LB and paced the team with 12 tackles (nine solo) along with two fumble recoveries and two tackles for loss ... Recovered an Andrew Luck fumble in the first quarter and a Dan Herron fumble in the second quarter
- 11/30 vs. NYG: Started at LB and had double-digit tackles for the second straight game, finishing with 10 stops (eight solo)
- 12/18 vs. TEN: Compiled a then career-high 15 tackles (10 solo) including one for
- 12/28 at HOU: Registered a career-high 16 tackles (11 solo) in the season-finale

COLLEGE (at Florida State, 2010-13)

- Appeared in 54 games with 15 starts
- Totaled 214 tackles (139 solo) with seven sacks, 29 tackles for loss and six QB pressures
- Added four fumble recoveries and two forced fumbles
- Had 10 passes defensed and four INTs, three returned for TDs
- Started all 14 games as a senior and tallied a team-high 90 tackles (61 solo), three INTs, 9.5 tackles for loss, two sacks, two fumble recoveries and four passes defensed • Recorded three INTs and tied the school single-season record with three returned
- First-team All-ACC selection by the league's coaches, ESPN.com and The Sporting News
- · Majored in sports administration

PERSONAL

- Attended Lowndes High School in Georgia
- Received four-star ranking from Rivals.com and a three-star rating from Scout.com
- Super Prep All-State selection
- Registered 109 tackles (84 solo) as a senior with a pair of INTs
- Recorded 97 tackles, 16 tackles for loss and two INTs as a junior, leading team to Class 5A championship
- Played in the Georgia Athletic Coaches Association North/South All-Star Classic
- Twitter handle is @TelvinSmith_22

A. C.	REGULAR SEASON CAREER STATISTICS												
YEAR	TEAM	GP/GS	TKL	S0L0	ASST	TFL	SACKS	ST	FF	FR	PD	INT	
2014	JAX	16/10	99	68	31	9	2.0	4	1	2	4	1	
2015	JAX	14/14	128	99	29	13	2.5	0	2	0	7	1	
2016	JAX	16/16	118	98	20	14	1.0	0	0	1	8	2	
2017	JAX	8/8	62	48	14	9	1.0	0	1	1	4	2	
NFL to	tals: 4 vrs.	54/48	407	313	94	45	6.5	4	4	4	23	6	

	CAREER HIGHS	
	<u>GAME</u>	<u>SEASON</u>
Tackles:	16 (12/28/14 at HOU)	128 (2015)
Tackles for loss:	3 (9/13/15 vs. CAR)	14 (2016)
Sacks:	2.0 (12/6/15 at TEN)	2.5 (2015)
Forced fumbles:	1 (four times; last: 10/15/17 vs. LAR)	2 (2015)
Fumble recoveries:	2 (11/23/14 at IND)	2 (2014)
Passes defensed:	3 (10/25/15 vs. BUF)	8 (2016)
Interceptions:	1 (six times; last: 10/8/17 at PIT)	2 (2016 & 2017)

TELVIN SMITH

1110		2017	GAME	RV-G/	MF S	TATISTIC	2				
DATE	OPP	TKL	SOLO	ASST	TFL	SACKS	ST	FF	FR	INT	PD
09/10	at Houston	2	1	1	0	0.0	0	0	0	0	1
09/17	vs. Tennessee	8	6	2	1	0.0	0	0	0	1	1
09/24	vs. Baltimore	7	7	0	0	0.0	0	0	1	0	0
10/01	at New York Jets	13	11	2	1	0.0	0	0	0	0	0
10/08	at Pittsburgh	10	6	4	2	0.0	0	0	0	1	1
10/15		8	8	0	2	1.0	0	1	0	0	0
10/22	at Indianapolis	10	7	3	2	0.0	0	0	0	0	0
	BYE WEEK										
11/05	vs. Cincinnati	4	2	2	1	0.0	0	0	0	0	1
11/12	vs. LA Chargers										
11/19	at Cleveland										
11/26	at Arizona										
12/03	vs. Indianapolis										
12/10	vs. Seattle										
12/17	vs. Houston										
12/24	at San Francisco										
12/31	at Tennessee										
2017 t	otals:	62	48	14	9	1.0	0	0	1	2	4

		2016	GAME-	BY-GAI	ME ST	ATISTIC	S				
DATE	GAME	TKL	S0L0	ASST	TFL	SACKS	ST	FF	FR	PD	INT
09/11	vs. Green Bay	8	6	2	2	0.0	0	0	0	0	0
09/18	at San Diego	9	7	2	2	0.0	0	0	0	0	0
09/25	vs. Baltimore	7	6	1	1	0.0	0	0	0	2	0
10/02	vs. Indianapolis	8	8	0	1	0.0	0	0	0	0	0
	BYE WEEK										
10/16		8	8	0	1	0.0	0	0	0	1	0
10/23	vs. Oakland	5	4	1	3	0.0	0	0	0	0	0
10/27		15	10	5	0	0.0	0	0	0	1	0
	at Kansas City	5	5	0	0	0.0	0	0	0	1	0
11/13		6	4	2	0	0.0	0	0	0	0	0
11/20	at Detroit	8	7	1	1	0.0	0	0	1	0	0
11/27		9	7	2	2	0.0	0	0	0	0	0
	vs. Denver	6	6	0	0	1.0	0	0	0	0	0
12/11	vs. Minnesota	2	2	0	1	0.0	0	0	0	0	0
12/18	at Houston	8	6	2	0	0.0	0	0	0	1	1
	vs. Tennessee	5	4	1	0	0.0	0	0	0	0	0
	at Indianapolis	9	8	1	0	0.0	0	0	0	2	1
2016	totals:	118	98	20	14	1.0	0	0	1	8	2

E	2015 GAME-BY-GAME STATISTICS											
DATE	GAME	TKL	SOLO	ASST	TFL	SACKS	ST	FF	FR	PD	INT	
09/13		9	7	2	3	0.0	0	0	0	0	0	
09/20	vs. Miami	9	6	3	0	0.0	0	0	0	1	1	
09/27	at New England	11	7	4	0	0.0	0	0	0	0	0	
	at Indianapolis	9	5	4	1	0.5	0	0	0	0	0	
	at Tampa Bay	14	13	1	1	0.0	0	0	0	0	0	
10/18	vs. Houston	7	7	0	1	0.0	0	0	0	0	0	
10/25	vs. Buffalo	9	8	1	2	0.0	0	0	0	3	1	
	BYE WEEK											
	at N.Y. Jets	8	6	2	1	0.0	0	1	0	2	0	
	at Baltimore	12	5	7	0	0.0	0	0	0	0	0	
11/19	vs. Tennessee	9	8	1	1	0.0	0	0	0	0	0	
11/29	vs. San Diego	7	6	1	0	0.0	0	0	0	0	0	
	at Tennessee	9	7	2	1	2.0	0	1	0	0	0	
	vs. Indianapolis	9	8	1	1	0.0	0	0	0	1	0	
	vs. Atlanta	6	6	0	1	0.0	0	0	0	0	0	
	at New Orleans					ina						
01/03	at Houston					ina						
2015	totals:	128	99	29	13	2.5	0	2	0	7	1	

		2014	GAME-	BY-GAI	ME ST	ATISTIC	S				
DATE	GAME	TKL	SOLO	ASST	TFL	SACKS	ST	FF	FR	PD	INT
09/07	at Philadelphia	3	3	0	1	0.0	0	0	0	0	0
09/14	at Washington	4	2	2	1	1.0	0	0	0	0	0
09/21	vs. Indianapolis	3	2	1	0	0.0	0	0	0	0	0
09/28	at San Diego	1	1	0	0	0.0	0	0	0	0	0
10/05	vs. Pittsburgh	4	2	2	0	0.0	0	0	0	0	0
10/12		2	2	0	0	0.0	0	0	0	0	0
10/19	vs. Cleveland	4	3	1	1	1.0	0	1	0	2	1
10/26		5	2	3	0	0.0	0	0	0	1	0
11/02	at Cincinnati	7	5	2	0	0.0	0	0	0	0	0
11/09	vs. Dallas	3	3	0	1	0.0	0	0	0	0	0
-	BYE WEEK										
11/23	at Indianapolis	12	9	3	2	0.0	0	0	2	0	0
11/30	vs. N.Y. Giants	10	9	2	0	0.0	0	0	0	0	0
12/07	vs. Houston	5	4	1	2	0.0	0	0	0	1	0
12/14	at Baltimore	5	1	4	0	0.0	0	0	0	0	0
12/18	vs. Tennessee	15	10	5	1	0.0	0	0	0	0	0
12/28	at Houston	16	11	5	0	0.0	0	0	0	0	0
2014	totals:	99	68	31	9	2.0	0	1	2	4	1

DAWUANE SMOOT

DAWUANE SMOOT 94 **DEFENSIVE END** 6-3 264 LBS **ILLINOIS** BORN MARCH 2, 1995 GROVEPORT, OHIO ACQ: THIRD ROUND OF 2017 DRAFT (68TH) **EXP:** ROOKIE



TRANSACTIONS

Drafted by Jacksonville in the third round (68th overall) in the 2017 draft

PRO (Games played/started - 8/0)

- 2017 (w/ JAX 8/0)
 9/10 at HOU: Made his NFL debut and recorded one solo tackle
 9/17 vs. TEN: Saw action at DE and recorded one special teams tackle
 - 9/24 vs. BAL: Saw action at DE and recorded two solo tackles
 - 10/1 at NYJ: Recorded one quarterback hit
 - 10/8 at PIT: Recorded two tackles (one solo) and one tackle for a loss
 - 10/15 vs LAR: Recorded one solo tackle
 - 10/22 at IND: Assisted on one tackle
 - 11/5 vs. CIN: Saw action at DE and on special teams

COLLEGE (at Illinois, 2013-16)

- Finished his career with 24 straight starts
- Tied for sixth in Illinois history with 38.5 tackles for a loss and eighth with 16.5 career sacks

2016 (Senior)

Named team captain as a senior, starting all 12 games at defensive tackle ... Totaled 56 tackles, 15 for a loss, 5.0 sacks, 10 QB pressures, one pass defensed and two forced 9/11 vs. UNC: Earned a safety on a tackle for a loss
10/22 at Michigan: Posted eight tackles
11/26 at Northwestern: Matched his career high of 2.0 sacks

2015 (Junior)

Started all 12 games on the defensive line to total 40 tackles, 15 for a loss, 8.0 sacks, two passes defensed, three QB pressures, three forced fumbles and two fumble recoveries ... Led the team in tackles for loss (15) and sacks (8.0), including most tackles for loss in a single season by an Illini since Whitney Mercilus' 22.5 in 2011

- 9/26 vs. MTSU: Recorded a career-high and Illini season-best 2.0 sacks and had 3 tackles for loss
- 11/28 vs. Northwestern: Had a season-high six tackles

2014 (Sophomore)

Played in all 13 games, totaling 33 tackles, including 7.5 for a loss, 2.5 sacks, three QB pressures and two passes defensed

• 9/20 vs. Texas State: Posted a career high of 2.0 sacks

Played in seven games, posting eight tackles and 1.0 sack on the season

• 11/30 vs. Northwestern: Registered four tackles and 1.0 sack

- Attended Groveport Madison (Groveport, Ohio) HS
- In his final two seasons, totaled 204 tackles, 24.0 sacks, five forced fumbles, one fumble recovery and four passes defensed
- Earned defensive MVP at Madison his junior and senior years

- Son of Darrell Sr. and Jamecca Smoot
- Goes by "D.J"

	REG	ULAR	SEAS	ON CAI	REER	STATIST	CS				
YEAR TEAM	GP/GS	TK	L SOL	O ASS	TFL	SACKS	ST	FF	FR	PD	INT
2017 JAX	8/0	7	5	2	1	0.0	0	0	0	0	0
NFL totals: 1 yı	. 8/0	7	5	2	1	0.0	0	0	0	0	0
	2	017	GAME-	BY-GA	ME ST	ATISTIC	S				
DATE OPP		TKL	S0L0	ASST	TFL	SACKS	ST	FF	FR	INT	PD
09/10 at Hou		1	1	0	0	0.0	0	0	0	0	0
	nessee	0	0	0	0	0.0	1	0	0	0	0
09/24 vs. Bal		2	2	0	0	0.0	0	0	0	0	0
	York Jets	0	0	0	0	0.0	0	0	0	0	0
10/08 at Pitt		2	1	1	1	0.0	0	0	0	0	0
10/15 vs. LA		1	1	0	0	0.0	0	0	0	0	0
10/22 at Indi BYE WI	anapolis EEK	1	0	1	0	0.0	0	0	0	0	0
	cinnati	0	0	0	0	0.0	0	0	0	0	0
	Chargers										
11/19 at Clev	eland										
11/26 at Ariz	ona										
12/03 vs. Ind	lianapolis										
12/10 vs. Sea	ittle										
12/17 vs. Ho											
12/24 at San	Francisco										
<u>12/31 at Tenr</u>	1essee										
2017 totals:		7	5	2	1	0.0	1	0	0	0	0

JAELEN STRONG

10 **JAELEN STRONG**

WIDE RECEIVER 6-2 220 LBS ARIZONA STATE BORN JANUARY 25, 1994 PHILADELPHIA, PENNSYLVANIA ACQ: WAIVERS (HOUSTON) 2017 EXP: 3RD YEAR



TRANSACTIONS

Originally drafted by Houston in the third round (70th overall) of the 2015 NFL Draft ... Waived by Houston on 9/18/17 ... Signed by Jacksonville on 9/19/17

PRO (Games played/started - 18/3, 1/0)

Appeared in 18 games over two seasons with Houston and totaled 28 receptions for 292 yards and three TDs

2017 (w/ JAX - 0/0)

Signed with the team before their Week 3 game vs. Baltimore

- 9/24 vs. BAL: Inactive
- 10/1 at NYJ: Inactive
- 10/8 at PIT: Inactive
- 10/15 vs LAR: Inactive
- 10/22 at IND: Inactive
- 11/5 vs. CIN: Inactive

2016 (w/ HOU - 8/2)

Appeared in eight games and recorded 14 receptions for 131 yards

2015 (w/ HOU - 10/1, 1/0)

Appeared in 10 games and recorded 14 receptions for 161 yards and three TDs

COLLEGE (at Pierce College, 2012; Arizona State, 2013-14)

- Attended Pierce College in Philadelphia, Pa. for one season
 Saw action in 26 career games at ASU and totaled 157 receptions for 2,287 yards and 17 TDs
- His 157 receptions are fifth-most in school history
 Recorded nine 100-yard receiving games, which is the third-most in school history

• Attended West Catholic High School (Philadelphia, Pa.)

THE STATE OF THE S		REGULAR	SEASON	CAREER ST	ATISTICS		
YEAR	TEAM	GP/GS	NO	YDS	AVG	LG	TD
2015	HOU	10/1	14	161	11.5	42t	3
2016	HOU	8/2	14	131	9.4	36	0
2017	JAX	0/0	0	0	0	0	0
NFL to	tals: 3 yrs.	18/3	28	292	10.4	42t	3

E		POST S	EASON C	AREER STA1	ISTICS		
YEAR	TEAM	GP/GS	NO	YDS	AVG	LG	TD
2015	HOU	1/1	1	17	17.0	17	0
NFL to	tals: 3 yrs.	1/1	1	17	17.0	17	0

	7777		BY-GAME STA			
DATE	OPP	RECs	YDS	AVG.	LG	TD
09/10	at Houston					
09/17	vs. Tennessee					
09/24	vs. Baltimore		Inactive			
10/01	at New York Jets		Inactive			
10/08	at Pittsburgh		Inactive			
10/15	vs. LA Rams		Inactive			
10/22	at Indianapolis		Inactive			
,	BYE WEEK					
11/05	vs. Cincinnati		Inactive			
11/12	vs. LA Chargers					
11/19	at Clevelanď					
11/26	at Arizona					
12/03	vs. Indianapolis					
12/10	vs. Seattle					
	vs. Houston					
12/24	at San Francisco					
12/31	at Tennessee					
	2017 totals:		0	0.0	0	0

PEYTON THOMPSON

25 PEYTON THOMPSON

FREE SAFETY 5-10 184 LBS. SAN JOSE STATE BORN SEPTEMBER 26, 1990 ABILENE, TEXAS ACQ: FREE AGENT 2014 **EXP: 3RD YEAR**



TRANSACTIONS

Originally signed by Atlanta as an undrafted rookie on 4/30/12 ... Waived on 8/31/12 ... Signed by Atlanta to the practice squad on 9/1/12 ... Signed by Atlanta to the 90-man roster on 1/21/13 ... Waived on 8/30/13 ... Signed by Washington to the practice squad on 11/26/13 ... Signed by Washington to the 90-man roster on 13/31/13 ... Waived on 8/9/14 ... Signed by Chicago on 8/18/14 ... Waived on 8/24/14 ... Signed by Jacksonville to the practice squad on 9/1/14 ... Signed to Jacksonville's active roster on 10/25/14 ... Waived on 11/11/14 ... Signed by Jacksonville to the practice squad on 11/12/14 ... Waived on 9/5/15 ... Signed by Jacksonville to the practice squad on 9/6/15 ... Activated to the 53-man active roster on 9/19/15

PRO (Games played/started - 40/0)

- Third-year CB has spent time with Atlanta, Washington, Chicago and Jacksonville
- Entered NFL as an undrafted rookie with the Falcons in 2012

- 2017 (w/ JAX 8/0)
 9/10 at HOU: Saw action on special teams
 - 9/17 vs. TEN: Saw action on special teams
 - 9/24 vs. BAL: Recorded one solo tackle
 - 10/1 at NYJ: Saw action on special teams
 - 10/8 at PIT: Assisted on one tackle
 - 10/15 vs LAR: Recorded one solo special teams tackle
 - 10/22 at IND: Recorded one solo tackle
 - 11/5 vs. CIN: Saw action on special teams

2016 (w/ JAX - 15/0) Saw action in 15 games ... Led the team seven special team tackles

- 9/11 vs. G.B.: Played 18 snaps on special teams in the team's season opener
- 9/18 at S.D.: Saw action on special teams
- 9/25 vs. BAL: Saw action on special teams
- 10/2 vs. IND: Made one stop on special teams
 10/16 at CHI: Saw action on special teams
- 10/23 vs. OAK: Saw action on special teams and assisted on one ST tackle
- 10/27 at TEN: Saw action on special teams
- 11/6 at K.C.: Saw action on special teams
- 11/13 vs. HOU: Saw action on special teams
- 11/20 at DET: Saw action at CB and made two tackles (one solo)
- 11/27 at BUF: Led the team with three special teams tackles
- 12/4 vs. DEN: Saw action on special teams
- 12/11 vs. MIN: Inactive (ankle)
- 12/18 at HOU: Saw action in relief of CB Aaron Colvin (ankle) and recorded three tackles (two solo)
- 12/24 vs. TEN: Saw action on special teams and recorded one special teams tackle
- 1/1 at IND: Saw action on special teams

2015 (w/ JAX - 15/0)

Played in 15 games after promotion from the practice squad after Week 1 ... Totaled eight tackles (six solo), one pass defensed and 0.5 sacks

- 9/20 vs. MIA: Made two solo tackles and recorded one pass defensed in season
- 9/27 at N.E.: Made two solo tackles at CB and FS and saw action on special teams
- 1/3 at HOU: Saw action at CB and on special teams ... Tallied one tackle and 0.5 sacks

2014 (w/ JAX - 2/0)

Saw action in two games
• 11/2 at CIN: Made his NFL debut

2013 (w/ WAS - ps)

Spent the offseason with the Atlanta Falcons before being released on Aug. 30 ... Signed to the Redskins' practice squad in Week 13

2012 (w/ ATL - ps)

Spent the season on the Atlanta's practice squad

COLLEGE (at San Jose State, 2008-11)

• Credited with 186 tackles (125 solo), 10.5 tackles for loss, seven interceptions, one sack, two forced fumbles, two fumble recoveries and 22 passes defensed in his four seasons at San Jose State

- As a senior in 2011, played in all 13 games with 11 starts
- Shared the team lead with 10 pass break-ups and finished second on the team with two interceptions that year
- Also added 82 total tackles, which ranked third for the Spartans
- Graduated with a degree in sociology

- Attended Granite Bay (Calif.) High School, where he was a two-time Sacramento Bee honorable mention All-Metro
- Lettered in football and track
- Set a school record in the 400-yard dash (48.2 seconds)
- Native of Abilene, Texas
- Twitter handle is @tattedNspatted

REGULAR SEASON CAREER STATISTICS										
YEAR	TEAM	GP/GS	TKL	SOLO	ASST	SACKS	FF	FR	PD	INT
2014	JAX	2/0	0	0	0	0.0	0	0	0	0
2015	JAX	15/0	8	6	2	0.5	0	0	1	0
2016	JAX	15/0	5	3	2	0.0	0	0	0	0
2017	JAX	8/0	3	2	1	0.0	0	0	0	0
Career t	otals: 3 yrs	. 40/0	16	11	5	0.5	0	0	1	0

Additional statistics: five special teams tackles in 2015; six in 2016; one in 2017

	CAREER HIGHS	
	<u>GAME</u>	<u>SEASON</u>
Tackles:	3 (12/18/16 at HOU)	8 (2015)
Sacks:	0.5 (1/3/15 at HOU)	0.5 (2015)
Passes defensed:	1 (9/20/15 vs. MIA)	1 (2015)

2017 GAME-BY-GAME STATISTICS

DATE OPP	TKL	S0L0	ASST	TFL	SACKS	ST	FF	FR	INT	PD
09/10 at Houston	0	0	0	0	0.0	0	0	0	0	0
09/17 vs. Tennessee	0	0	0	0	0.0	0	0	0	0	0
09/24 vs. Baltimore	1	1	0	0	0.0	0	0	0	0	0
10/01 at New York Jets	0	0	0	0	0.0	0	0	0	0	0
10/08 at Pittsburgh	1	0	1	0	0.0	0	0	0	0	0
10/15 vs. LA Rams	0	0	0	0	0.0	1	0	0	0	0
10/22 at Indianapolis BYE WEEK	1	1	0	0	0.0	0	0	0	0	0
11/05 vs. Cincinnati 11/12 vs. LA Chargers 11/19 at Cleveland 11/26 at Arizona 12/03 vs. Indianapolis 12/10 vs. Seattle 12/17 vs. Houston 12/24 at San Francisco 12/31 at Tennessee	0	0	0	0	0.0	0	0	0	0	0
2017 totals:	3	2	1	0.0	0	1	0	0	0	0

Additional statistics: one special teams tackle 2017

2010 CAME DV CAME STATISTICS											
2016 GAME-BY-GAME STATISTICS											
DATE	GAME	TKL	S0L0	ASST	SACKS	FF	FR	PD	INT		
09/11	vs. Green Bay	0	0	0	0.0	0	0	0	0		
09/18	at San Diego	0	0	0	0.0	0	0	0	0		
09/25	vs. Baltimore	0	0	0	0.0	0	0	0	0		
10/02	vs. Indianapolis	0	0	0	0.0	0	0	0	0		
	BYE WEEK										
10/16	at Chicago	0	0	0	0.0	0	0	0	0		
10/23	vs. Oakland	0	0	0	0.0	0	0	0	0		
10/27	at Tennessee	0	0	0	0.0	0	0	0	0		
	at Kansas City	0	0	0	0.0	0	0	0	0		
	vs. Houston	0	0	0	0.0	0	0	0	0		
	at Detroit	2	1	1	0.0	0	0	0	0		
	at Buffalo	0	0	0	0.0	0	0	0	0		
12/04	vs. Denver	0	0	0	0.0	0	0	0	0		
12/11	vs. Minnesota				ina						
	at Houston	3	2	1	0.0	0	0	0	0		
	vs. Tennessee	0	0	0	0.0	0	0	0	0		
01/01	at Indianapolis	0	0	0	0.0	0	0	0	0		
2016 to	5	3	2	0.0	0	0	0	0			

Additional statistics: nine special teams tackles (seven solo) in 2016

PEYTON THOMPSON

2015 GAME-BY-GAME STATISTICS										
DATE	GAME	TKL	SOLO	ASST	SACKS	FF	FR	PD	INT	
09/13	vs. Carolina				ps					
09/20	vs. Miami	2	2	0	0.0	0	0	1	0	
09/27	at New England	2	2	0	0.0	0	0	0	0	
10/04	at Indianapolis	1	0	1	0.0	0	0	0	0	
10/11	at Tampa Bay	0	0	0	0.0	0	0	0	0	
10/18	vs. Houston	0	0	0	0.0	0	0	0	0	
10/25	vs. Buffalo	0	0	0	0.0	0	0	0	0	
11/01	BYE WEEK									
11/08	at N.Y. Jets	1	1	0	0.0	0	0	0	0	
11/15	at Baltimore	0	0	0	0.0	0	0	0	0	
11/19	vs. Tennessee	0	0	0	0.0	0	0	0	0	
11/29	vs. San Diego	0	0	0	0.0	0	0	0	0	
12/06	at Tennessee	0	0	0	0.0	0	0	0	0	
12/13	vs. Indianapolis	0	0	0	0.0	0	0	0	0	
	vs. Atlanta	1	1	0	0.0	0	0	0	0	
12/27	at New Orleans	0	0	0	0.0	0	0	0	0	
01/03	at Houston	1	0	11	0.5	0	0	0	0	
2015 totals:		8	6	2	0.5	0	0	1	0	

Additional statistics: five special teams tackles in 2015

JOSH WALKER

73

JOSH WALKER

OFFENSIVE LINEMAN 6-5 330 LBS. MIDDLE TENNESSEE STATE **BORN JUNE 2, 1991** SPRING CITY, TENNESSEE ACQ: FREE AGENT 2017 EXP: 3RD YEAR



TRANSACTIONS

Originally signed by Indianapolis as an undrafted free agent on 5/11/14 ... Waived on 8/30/14 ... Signed by Indianapolis to the practice squad on 9/16/14 ... Signed by Green Bay to the practice squad on 9/23/14 ... Signed by Green Bay on 1/20/15 ... Waived on 9/3/16 ... Signed by Houston to the practice squad on 10/27/16 ... Promoted to the 53-man active roster on 11/8/16

PRO (Games played/started - 15/0)
• Has played in 15 career games with Houston and Green Bay, as well as several stints on the practice squad in Green Bay, Indianapolis and Houston

- 2017 (w/ JAX 0/0) 9/10 at HOU: Inactive
 - 9/17 vs. TEN: Inactive
 - 9/24 vs. BAL: Inactive
 - 10/1 at NYJ: Inactive
 - 10/8 at PIT: Inactive
 - 10/15 vs LAR: Inactive • 10/22 at IND: Inactive
 - 11/5 vs. CIN: Inactive

2016 (w/ HOU - 2/0)

• Spent training camp with Green Bay, before being waived and signed to the Houston practice squad prior to Week 8

Active but DNP in Week 10

• 12/18 vs. JAX: Made his Houston debut as a reserve offensive lineman

2015 (w/ G.B. - 13/0)

- Played in 13 games, seeing action on offense and special teams
 9/13 at CHI: Made his NFL debut, appearing on five snaps on special teams and three on offense
 - 10/11 vs. STL: Played 32 snaps at RG in place of T.J. Lang after he departed with injury

2014 (w/ IND - ps; w/ G.B. - ps)

- Served on Green Bay's practice squad for the final 13 games of the regular season and two playoff games
- Spent the first two weeks of the regular season on Indianapolis' practice squad

COLLEGE (at Middle Tennessee State, 2010-13)

• Played in 49 games with 34 starts, including 25 straight to end his collegiate career, in four seasons with the Blue Raiders

• Never missed a game during his career

• Earned second-team All-Conference USA honors and was voted a team captain in his final season

- Attended Rhea County (Evensville, Tenn.) High School, where he was a three-year starter on the offensive and defensive line for the Golden Eagles
- Named to The Tennessean's 2008 Dream Team and the Best of Preps after recording 41 pancake blocks his senior year in helping lead his team to a 10-3 record
- Also lettered in track and field his senior year, participating in the shot put and discus events

JOSH WELLS

JOSH WELLS

OFFENSIVE LINEMAN 6-6 306 LBS JAMES MADISON BORN FEBRUARY 14, 1991 MECHANICSVILLE, VIRGINIA ACQ: ROOKIE FREE AGENT 2014 EXP: 3RD YEAR



TRANSACTIONS

Originally signed by Jacksonville as an undrafted rookie on 5/14/14 ... Placed on injured reserve on 9/4/16 ... Activated to 53-man roster on 11/21/16

PRO (Games played/started - 25/0)

Third-year OL has contributed on special teams, LT, LG and RT

- 2017 (w/ JAX 8/0)
 9/10 at HOU: Saw action on special teams
 - 9/17 vs. TEN: Saw action on special teams
 - 9/24 vs. BAL: Saw action at LT and on special teams
 - 10/1 at NYJ: Saw action on special teams
 - 10/8 at PIT: Saw action as an extra offensive lineman and on special teams

 - 10/15 vs LAR: Saw action on special teams
 10/22 at IND: Stepped in at LT for Cam Robinson (ankle) in the first quarter and played the remainder of the game and helped the team rush for 188 yards
- 11/5 vs. CIN: Played four snaps at LT for injured Cam Robinson and one snap at RT for injured Jermey Parnell

2016 (w/ JAX - 5/0)

Spent the first 11 weeks on the team's injured reserve list (thumb) before being activated to the 53-man roster prior Week 12

- 11/27 at BUF: Made his 2016 debut on special teams
- 12/4 vs. DEN: Saw action on special teams
- 12/11 vs. MIN: Saw one snap at LT and saw action on special teams
- 12/18 at HOU: Saw action at LG in relief of Jeremiah Poutasi ... Left the game with a shoulder injury and did not return
- 12/24 vs. TEN: Dressed but did not play
- 1/1 at IND: Saw action along the offensive line

2015 (w/ JAX - IR)

Placed on injured reserve on August 28 with a thumb injury

2014 (w/ JAX - 12/0)

One of three undrafted rookies to make opening day roster (Tyler Shatley, Allen Hurns) ... Played in 12 games as a rookie, primarily on special teams

- 9/21 at IND: Made NFL debut on special teams
- 10/26 vs. MIA: Inserted into the game in the first quarter for Luke Joeckel (concussion) at LT and played the remainder of the game
- 11/30 vs. NYG: Inserted into the game in the second quarter for an injured Austin Pasztor at RT and played every snap

COLLEGE (at James Madison, 2009-13)

- Four-year letterman
- Started all 12 games as a senior in 2013 while serving as a team captain
- Two-time second-team All-CAA selection
- · Saw action at TE and DL to fill-in for injury
- Majored in sports management

- Four-year letterman at QB for Hanover (Mechanicsville, Va.) High School, where he threw for more than 4,000 yards and 28 TDs while rushing for 900 yards and five TDs
- First-team All-Capital District selection as a senior
- Two-year team captain
- Full name is Joshua Ryan Wells
- Twitter handle is @J_Wells72

JARROD WILSON

JARROD WILSON 26 **SAFETY** 6-2 210 LBS **MICHIGAN** BORN FEBRUARY 9, 1994 AKRON, OHIO ACQ: FREE AGENT 2016 **EXP: 2ND YEAR**



TRANSACTIONS

Originally signed by Jacksonville as an undrafted rookie on May 1, 2016

PRO (Games played/started - 23/0)

• Made his NFL debut in Week 1 of the 2016 season

- 2017 (w/ JAX 7/0)

 9/10 at HOU: Saw action on special teams
 9/17 vs. TEN: Saw action on special teams

 - 9/24 vs. BAL: Saw action at S and on special teams
 - 10/1 at NYJ: Recorded one solo special teams tackle
 - 10/8 at PIT: Inactive
 - 10/15 vs LAR: Saw action on special teams
 - 10/22 at IND: Recorded one solo tackle
 - 11/5 vs. CIN: Saw action at S and on special teams

2016 (w/ JAX - 16/0)

- 9/11 vs. G.B.: Made his NFL and Jaguars debut and played 12 snaps on special
- 9/18 at S.D.: Played four snaps at SS and four snaps on special teams
- 9/25 vs. BAL: Saw action on special teams
- 10/2 vs. IND: Played one snap at safety and contributed on special teams
- 10/16 at CHI: Saw one snap at SS and contributed on special teams
- 10/23 vs. OAK: Saw action on special teams and on defense and led the team with four ST tackles (three solo)
- 10/27 at TEN: Saw action on special teams and assisted on one special teams
- 11/6 at K.C.: Saw action on special teams
- 11/13 vs. HOU: Saw three snaps at SS and registered one solo tackle ... Also saw action on special teams
- 11/20 at DET: Saw action primarily on special teams
- 11/27 at BUF: Saw action primarily on special teams
 12/4 vs. DEN: Played two snaps at safety and saw action on special teams
- 12/11 vs. MIN: Saw nine snaps at SS and action on special teams, recording one special teams tackles
- 12/18 at HOU: Saw action at FS in goal-line situations and recorded one solo tackle
- 12/24 vs. TEN: Saw action on special teams
- 1/1 at IND: Played two snaps at safety and saw action on special teams

COLLEGE (at Michigan, 2012-15)

- •Four-year letterman
- Appeared in 48 games with 31 starts
- Career totals include 169 tackles, 4 tackles for loss, one forced fumble, one fumble recovery, four INTs and seven passes defensed
- Named a 2015 All-Big Ten honorable mention
- As a senior in 2015, started all 13 games at safety
- As a junior in 2014, started 10 games at safety and totaled 50 tackles and one forced fumble
- Majored in general studies in the College of Literature, Science and the Arts

- Attended Akron (Ohio) Buchtel High School where he played for former Michigan **RB Ricky Powers**
- Registered 71 tackles and three INTs, including one pick-six, as a senior in 2011 en route to first-team All-State honors
- Also lettered in basketball
- His uncle, Dave Young, played at Purdue and for the Baltimore Colts

REGULAR SEASON CAREER STATISTICS										
YEAR	TEAM	GP/GS	TKL	S0L0	ASST	SACKS	FF	FR	PD	INT
2016	JAX	16/0	2	2	0	0.0	0	0	0	0
2017	JAX	7/0	1	1	0	0.0	0	0	0	0
Career	totals: 2 y	rs.23/0	3	3	0	0.0	0	0	0	0

2017 GAME-BY-GAME STATISTICS											
DATE	OPP	TKL	S0L0	ASST	TFL	SACKS	ST	FF	FR	INT	PD
09/10	at Houston	0	0	0	0	0.0	0	0	0	0	0
09/17	vs. Tennessee	0	0	0	0	0.0	0	0	0	0	0
09/24	vs. Baltimore	0	0	0	0	0.0	0	0	0	0	0
10/01	at New York Jets	0	0	0	0	0.0	1	0	0	0	0
	at Pittsburgh					Inactive					
	vs. LA Rams	0	0	0	0	0.0	0	0	0	0	0
10/22	at Indianapolis	1	1	0	0	0.0	0	0	0	0	0
	BYE WEEK										
11/05	vs. Cincinnati	0	0	0	0	0.0	0	0	0	0	0
	vs. LA Chargers										
11/19	at Cleveland										
11/26	at Arizona										
12/03	vs. Indianapolis										
12/10	vs. Seattle										
12/17	vs. Houston										
12/24	at San Francisco										
12/31	at Tennessee										
2017 1	totals:	1	1	0	0.0	0	1	0	0	0	0

Additional statistics: one special teams tackle

2016 GAME-BY-GAME STATISTICS										
DATE	GAME	TKL	S0L0	ASST	SACKS	FF	FR	PD	INT	
09/11	vs. Green Bay	0	0	0	0.0	0	0	0	0	
09/18	at San Diego	0	0	0	0.0	0	0	0	0	
09/25	vs. Baltimore	0	0	0	0.0	0	0	0	0	
10/02	vs. Indianapolis BYE WEEK	0	0	0	0.0	0	0	0	0	
10/16	at Chicago	0	0	0	0.0	0	0	0	0	
10/23	vs. Oakland	0	0	0	0.0	0	0	0	0	
	at Tennessee	0	0	0	0.0	0	0	0	0	
11/06	at Kansas City	0	0	0	0.0	0	0	0	0	
11/13	vs. Houston	1	1	0	0.0	0	0	0	0	
	at Detroit	0	0	0	0.0	0	0	0	0	
	at Buffalo	0	0	0	0.0	0	0	0	0	
	vs. Denver	0	0	0	0.0	0	0	0	0	
12/11	vs. Minnesota	0	0	0	0.0	0	0	0	0	
	at Houston	1	1	0	0.0	0	0	0	0	
	vs. Tennessee	0	0	0	0.0	0	0	0	0	
01/01	at Indianapolis	0	0	0	0.0	0	0	0	0	
2016 to	otals:	2	2	0	0.0	0	0	0	0	

Additional statistics: six special teams tackles in 2016

T.J. YELDON

24 T.J. YELDON **RUNNING BACK** 6-1 223 LBS **ALABAMA** BORN OCTOBER 2, 1993 DAPHNE, ALABAMA ACQ: 2ND ROUND OF 2015 DRAFT (36TH) EXP: 3RD YEAR

TRANSACTIONS

Originally drafted by Jacksonville in the second round (36th overall) of the 2015 Draft ... Placed on injured reserve on 12/26/16

PRO (Games played/started - 29/25)

• Third-year RB has started in 25 of 28 career games he has appeared in

- 2017 (w/ JAX 2/0) 9/10 at HOU: Inactive
- 9/17 vs. TEN: Inactive
- **9/24 vs. BAL:** Inactive
- 10/1 at NYJ: Inactive
- 10/8 at PIT: Inactive
- 10/15 vs LAR: Inactive
- 10/22 at IND: Rushed nine times for 122 yards and one TD, including a career-long touchdown run of 58 yards ... Recorded two receptions for 15 yards

• 11/5 vs. CIN: Rushed 11 times for 41 yards and recorded two receptions for 11

2016 (w/ JAX - 15/13)

Started 13 of 15 games played ... Totaled 130 rushes for 465 yards, including one TD, and had 50 receptions for 312 receiving yards and one TD

• 9/11 vs. G.B.: Started at RB and rushed 21 times for 39 yards and one TD

• 9/18 at S.D.: Rushed seven times for 28 yards (4.0 avg.)

• 9/25 vs. BAL: Rushed six times for 17 yards and also had 2 receptions for 11 yards

• 10/2 vs. IND: Rushed 14 times for 71 yards (5.1 avg.) and recorded four receptions for 46 yards

• 10/16 at CHI: Rushed six times for 21 yards and posted one reception for five

• 10/23 vs. OAK: Rushed six times for 24 yards and caught one pass for four yards ... Matched his longest rush of the season with a 15-yard run

• 10/27 at TEN: Rushed for 20 yards on three carries and also had four receptions for 36 yards

• 11/6 at K.C.: Rushed seven times for 33 yards (4.7 rush avg.) and had five

receptions for 32 yards and one TD

• 11/13 vs. HOU: Rushed nine times for 31 yards (3.4 rush avg.) and had three

receptions for 27 yards (9.0 rec. avg.)
• 11/20 at DET: Rushed four times for 16 yards (4.0 rush avg.) before exiting the game with an ankle injury

• 11/27 at BUF: Rushed six times for 17 yards and posted one reception for three

yards • 12/4 vs. DEN: Rushed 14 times for 55 yards and posted three receptions for 27 yards

• 12/11 vs. MIN: Rushed 17 times for 59 yards (3.5 avg.) and posted a team-high seven receptions for 31 yards (4.4 rec. avg.)

• 12/18 at HOU: Rushed eight times for 28 yards (3.5 avg.) and recorded teamhighs with five receptions for 34 yards

• 12/24 vs. TEN: Rushed twice for five yards and left the game in the first quarter with an ankle injury and did not return

2015 (w/ JAX - 12/12)

Played and started in 12 games during his rookie season ... Totaled 182 rushes for 740 yards (4.1 rush avg.) and two TDs and 36 receptions for 279 yards (7.8 rec. avg.) and one TD ... His 740 rushing yards are the most by a Jaguars rookie in a single season since Maurice Jones-Drew (941 yards) in 2006 ... Ranked fourth among NFL rookies with 1,019 scrimmage yards (740 rushing, 279 receiving)
• 9/13 vs. CAR: Rushed 12 times for 51 yards (4.3 avg.) and had three receptions

for 16 yards (5.3 avg.) in NFL debut

• 9/20 vs. MIA: Rushed 25 times for 70 yards (2.8 avg.) and had three receptions for 13 yards (4.3 avq.)

• 10/4 at IND: Recorded his first 100-yard rushing game of his career, tallying 22 rushes for 105 yards (4.8 avg.), including a career-long 36-yard scamper in OT ... Also had two catches for four yards (2.0 rec. avg.) ... Became first Jaguars rookie RB to rush for 100 yards since Jones-Drew recorded 131 yards on 12/24/06 versus New England

• 10/11 at T.B.: Rushed 11 times for 32 yards (2.9 rush avg.) and had five receptions for 31 yards (6.2 rec. avg.), including his first career NFL touchdown
• 10/25 vs. BUF: Rushed 20 times for a season- and career-high 115 yards and his

• 11/8 at NYJ: Rushed 14 times for 64 yards (4.6 rush avg.), including a career-long 45-yard carry in the fourth quarter

• 12/6 at TEN: Rushed 15 times for 57 yards (3.8 rush avg.) and one TD, and had four receptions for a career-high 79 receiving yards, including a career-long reception of 67 yards

COLLEGE (at Alabama, 2012-14)

 Appeared in 39 games with 21 starts and finished fourth in school history with 3,322 career rushing yards and third with 37 career rushing TDs

• Only player in school history to rush for 1,000-plus yards in his first two seasons • Fifth player in program history to rush for 1,000-plus yards in multiple seasons, joining Johnny Musso (1970-71), Bobby Humphrey (1986-87), Shaun Alexander

(1998-99) and **Kenneth Darby** (2004-05)
• Finished 243 yards behind Alexander's school record of 3,565 yards (1996-99)

• Only player in school history to be named the Dixie Howell Memorial Most Valuable Player of the A-Day Game three times

PERSONAL

• Attended Daphne (Ala.) High School where he played for coach Glenn Vickery

• Named Mr. Football for the state of Alabama by the Alabama Sports Writers Association

First-team All-State selection by the ASWA
 Second-team USA Today High School All-America selection

Five-star recruit according to Rivals.com and 247sports.com

Totaled 6,155 scrimmage yards in four years with 73 TDs
 Won the 2010 Alabama 6A State Championship

Twitter handle is @T_Yeldon

REGULAR SEASON CAREER STATISTICS													
	RUSHING									RECEIVING			
YEAR	TEAM	GP/GS	NO	YDS	AVG	LG	TD	NO	YDS	AVG	LG	TD	
2015	JAX	12/12	182	740	4.1	45	2	36	279	7.8	67	1	
2016	JAX	15/13	130	465	3.6	16	1	50	312	6.2	16	1	
2017	JAX	2/0	20	163	8.1	58t	1	4	26	6.5	8	0	
NFI to	tals: 3 vi	s. 29/25	332	1 368	4.1	58t	4	90	617	6.9	67	2	

	CAREER HIGHS	
	GAME	<u>SEASON</u>
Rushing attempts:	25 (9/20/15 vs. MIA)	182 (2015)
Rushing yards:	115 (10/25/15 vs. BUF)	740 (2015)
Longest rush:	45 (11/8/15 at NYJ)	45 (2015)
Rushing touchdowns:	1 (three times, last: 9/11/16 vs. G.B.)	2 (2014)
Receptions:	8 (9/18/16 at S.D.)	36 (2015)
Receiving yards:	79 (12/6/15 at TEN)	279 (2015)
Longest reception:	67 (12/6/15 at TEN)	67 (2015)
Receiving touchdowns:	1 (twice, last: 11/6/16 at KC)	1 (2015 & 2016)

6.5	2017 GAME-BY-GAME STATISTICS											
			R	USHI	NG			RECE	IVING			
DATE	GAME	NO	YDS	AVG	LG	TD	NO	YDS	AVG	LG	TD	
09/10	at Houston				In	active						
09/17	vs. Tennessee				In	active						
09/24	vs. Baltimore				In	active						
10/01	at New York Jets				In	active						
10/08	at Pittsburgh				In	active						
10/15	vs. LA Rams				In	active						
10/22	at Indianapolis	9	122	13.6	58t	1	2	15	7.5	8	0	
	BYE WEEK											
11/05	vs. Cincinnati	11	41	3.7	15	0	2	11	5.5	6	0	
	vs. LA Chargers											
11/19	at Cleveland											
11/26	at Arizona											
12/03	vs. Indianapolis											
12/10	vs. Seattle											
12/17	vs. Houston											
	at San Francisco											
12/31	at Tennessee											
2017 1	totals:	20	163	8.1	58t	1	4	26	6.5	8	0	

T.J. YELDON

2016 GAME-BY-GAME STATISTICS												
			RUS	HING						RECEI	VING	
DATE	GAME	NO	YDS	AVG	LG	TD		NO	YDS	AVG	LG	TD
09/11	vs. Green Bay	21	39	1.9	7	1		4	30	7.5	11	0
09/18	at San Diego	7	28	4.0	15	0		8	10	1.3	8	0
09/25		6	17	2.8	9	0		2	11	5.5	6	0
10/02	vs. Indianapolis BYE WEEK	14	71	5.1	15	0		4	46	11.5	16	0
10/16	at Chicago	6	21	3.5	13	0		1	5	5.0	5	0
10/23	vs. Oakland	6	24	4.0	15	0		1	4	4.0	4	0
10/27	at Tennessee	3	20	6.7	12	0		4	36	9.0	12	0
11/06		7	33	4.7	16	0		5	32	6.4	13t	1
11/13	vs. Houston	9	32	3.6	7	0		3	27	9.0	17	0
11/20	at Detroit	4	16	4.0	7	0		2	16	8.0	14	0
11/27	at Buffalo	6	17	2.8	6	0		1	3	3.0	3	0
12/04	vs. Denver	14	55	3.9	8	0		3	27	9.0	10	0
12/11	vs. Minnesota	17	59	3.5	12	0		7	31	4.4	10	0
12/18	at Houston	8	28	3.5	12	0		5	34	6.8	10	0
12/24 01/01		2	5	2.5	4	0	IR	0	0	0.0	0	0
2016 totals: 130 465 3.6 16 1 50 312 6.2 16 1												

2015 GAME-BY-GAME STATISTICS											
			RUS	HING	i				RECEI	/ING	
DATE	GAME	NO	YDS	AVG	LG	TD	NO	YDS	AVG	LG	TD
09/13	vs. Carolina	12	51	4.3	14	0	3	16	5.3	7	0
09/20	vs. Miami	25	70	2.8	12	0	3	13	4.3	11	0
09/27	at New England	11	33	3.0	8	0	2	9	4.5	9	0
10/04	at Indianapolis	22	105	4.8	36	0	2	4	2.0	5	0
10/11	at Tampa Bay	11	32	2.9	10	0	5	31	6.2	13	1
10/18	vs. Houston					ina					
10/25	vs. Buffalo	20	115	5.8	28t	1	1	9	9.0	9	0
	BYE WEEK										
11/08	at N.Y. Jets	14	64	4.6	45	0	3	37	12.3	21	0
11/15	at Baltimore	18	61	3.4	16	0	5	6	1.2	7	0
11/19	vs. Tennessee	14	54	3.9	15	0	3	28	9.3	13	0
11/29	vs. San Diego	9	36	4.0	21	0	4	46	11.5	20	0
12/06	at Tennessee	15	57	3.8	9	1	4	79	19.8	67	0
12/13	vs. Indianapolis	11	62	5.6	14	0	1	1	1.0	1	0
12/20	vs. Atlanta					ina					
12/27	at New Orleans					ina					
01/03	at Houston					ina					_
2015 totals: 182 740 4.1 45 2 36 279 7.8 67 1									1		



GAME SUMMARIES REGULAR SEASON WEEK 10 VS. LOS ANGELES CHARGERS



WEEK 1 AT HOUSTON

Sept. 10, 2017 at NRG Stadium

		∠	<u> 3</u>	4	<u>01</u>	rınaı
JACKSONVILLE JAGUARS (1-0) HOUSTON TEXANS (0-1)	3	16	7	3	-	29
HOUSTON TEXANS (0-1)	0	0	7	0	-	7

With the backdrop of hurricane relief efforts in Houston in the aftermath of Harvey, and a raucous crowd on hand, the Jaguars turned in their best Opening Day effort in years with a statement-making 29-7 division win at NRG Stadium. Leading the way was a defense that dominated the game with a franchise-record 10. Osacks, including 4.0 by Calais Campbell, and four takeaways that led to 16 points. On offense rookie Leonard Fournette rushed for 100 yards and a touchdown in his NFL debut, while Chris Ivory added 42 yards on nine carries. Jacksonville scored on its first possession of the new season, marching 51 yards in eight plays to set up Jason Myers' 42-yard field goal. Houston's first six possessions ended with four punts, including three 3-and-outs, followed by back-to-back fumbles on strip-sacks by Yannick Ngakoue. The first fumble led to Fournette's 1-yard scoring run, and the second was scooped up by Dante Fowler Jr. and returned 53 yards for a touchdown to give the Jaguars a 19-0 halftime lead with 49 seconds remaining in the first half. By that time Campbell had 3.5 sacks and Ngakoue had 2.0 with two forced fumbles. Deshaun Watson replaced Tom Savage as the Texans quarterback at halftime, and Houston opened the second half with its best drive of the day, going 75 yards on 14 plays to a 4-yard touchdown pass from Watson to DeAndre Hopkins. But Jacksonville responded quickly with a 10-play, 75-yard series ending with a TD pass from Bortles to Tommy Bohanon to make it 26-7. The Texans' next drive of 11 plays reached the Jacksonville 35-yard line before Fowler's strip sack of Watson was recovered by Ngakoue. Two possessions later Houston put together a 7-play drive, but that was ended by another turnover, this time an interception by Tashaun Gipson that he returned 67 yards to set up Myers' 38-yard field goal to cap the scoring at 29-7 with 3:15 remaining. In the only bad news of the day, Allen Robinson suffered a torn ACL on the third play of the game. The win was the Jaguars' first on Opening Day since 201

Team	Q	Time	Scoring Play	Drive Info
Jax	1	12:08	J. Myers 42 yd. Field Goal	8-51, 2:52
Jax	2		J. Myers 25 yd. Field Goal	10-77, 5:14
Jax	2	2:02	L. Fournette 1 yd. run (kick failed, wr)	9-53, 5:29
Jax	2	0:49	D. Fowler 53 yd. fumble return (Myers kick)	
Hou	3	9:09	D. Hopkins 4 yd. pass from D. Watson (Fairbairn ki	ck) 14-75, 5:51
Jax	3	4:14	T. Bohanon 1 yd. pass from B. Bortles (Myers kie	ck) 10-75, 4:55
Jax	4	3:11	J. Myers 38 yd. Field Goal	4-7, 0:20

Team Statistics

	<u>Jaguars</u>	<u>iexans</u>
First Downs (Run-Pass-Pen)	. 19 (7-8-4)	.23 (4-11-8)
Total Yards-Plays-Avg	. 280-60-4.7	. 203-69-2.9
Rushing Yards-Attempts-Avg	. 155-39-4.0	93-23-4.0
Net Yards Passing (Sacked-Yds)	. 125 (0-0)	110 (10-54)
Att-Comp-Int		
Third Down Conversions (%)	. 3-12 (25%)	.5-12 (42%)
Fourth Down Conversions (%)	. 1-1 (Ì00%)	0-1 (0%)
Punts-Avg.	. 4-46 . 8	5-43.2
Fumbles-Lost	. 0-0	3-3
Penalties-Yards	. 10-89	9-94
Time of Possession	. 30:05	29:55

Individual Statistics

Texans Rushing: L. Miller 17-65, D. Watson 2-16, T. Ervin 3-8, D. Foreman 1-4 Jaguars Rushing: L. Fournette 26-100, C. Ivory 9-42, B. Bortles 3-13

Texans Passing: D. Watson 12-23-102 (TD, INT); T. Savage 7-13-62 Jaguars Passing: B. Bortles 11-21-125 (TD)

Texans Receiving: D. Hopkins 7-55, C. Fierdorowicz 4-46, T. Ervin 4-18, L. Miller 2-31, S. Anderson 2-14

Jaguars Receiving: A. Hurns 3-42, L. Fournette 3-24, J. O'Shaughnessy 1-18, A> Robinson 1-17, A. Benn 1-12, C. Ivory 1-11, T. Bohanon 1-1

Sacks: Texans None

Sacks: Jaguars 10.0 (Campbell 4.0; Ngakoue 2.0; McCray 1.5; Fowler Jr. 1.0; Jackson 1.0; Jones 0.5)

Interceptions: Texans None

Interceptions: Jaguars 1 (T. Gipson)

Paid Attendance: 71,710 Time: 3:06 Temperature: 80 degrees



WEEK 2 VS. TENNESSEE

Sept. 17, 2017 at EverBank Field

	<u>1</u>	<u>2</u>	<u>3</u>	4	<u>01</u>	<u>Final</u>
TENNESSEE TITANS (1-1)	3	3	17	14		37
JACKSONVILLE JAGÙARŚ (1-1)	3	0	0	13		16

Making their regular season home debut, the Jaguars started fast with a threeand-out on defense followed by a Jason Myers 43-yard field goal on their first possession, but Tennessee took over from there on the strength of 179 rushing yards and three takeaways for a 37-16 win. Following the Jaguars' opening drive the offense struggled, with five punts and three turnovers on their next eight possessions including three straight turnovers in the second and third quarters. Tennessee turned both of Blake Bortles' interceptions into points with field goals of 41 and 26 yards for a 9-3 lead early in the second half, then extended its string to six straight scoring drives with touchdowns on each of the next four. Derek Henry blasted through the defense for a 17-yard scoring run before Delanie Walker ran in from a yard out to give Tennessee a 23-3 advantage late in the third quarter. Four touchdowns were scored in the final period, with Tennessee extending the lead to 30-0 on a Marcus Mariota 32-yard pass to Jonnu Smith before Leonard Fournette got the Jaguars' first touchdown of the day on a one-yard run. The Titans' **Jalston Fowler** scored on a three-yard touchdown run for a 37-9 lead before Bortles threw a seven-yard touchdown pass to Allen Hurns with 2:11 remaining. While Tennessee scored in all four quarters, the Jaquars' highlights were limited to Margise Lee's seven receptions and the defense was limited to a Telvin Smith interception and a Myles Jack sack of Mariota.

<u>Team</u>	Q	<u>Time</u>	Scoring Play	Drive Info
Jax	1	7:24	J. Myers 43 yd. Field Goal	12-51, 6:01
Ten	1	2:16	R. Succop 40 yd. Field Goal	11-53, 5:08
Ten	2	0:00	R. Succop 41 yd. Field Goal	10-38, 2:13
Ten	3	9:24	R. Succop 26 yd. Field Goal	10-31, 4:40
Ten	3	6:36	D. Henry 17 yd. run (Succop kick)	2-34, 0:46
Ten	3	2:49	D. Walker 1 yd. run (Succop kick)	3-49, 1:34
Ten	4	9:57	J. Smith 32 yd. pass from M. Mariota (Succop kick	8-86, 5:19
Jax	4	7:12	L. Fournette 1 yd. run (pass failed)	6-75, 2:45
Ten	4	4:14	J. Fowler 3 yd. run (Succop kick)	6-25, 2:58
Jax	4	2:11	A. Hurns 7 yd. pass from B. Bortles (Myers kick	<) 6-77, 2:03

Team Statistics

	<u>Titans</u>	<u>Jaguars</u>
First Downs (Run-Pass-Pen)	. 21 (12-9-0)	20 (6-13-1)
Total Yards-Plays-Avg	. 390-64-6.1	310-61-5.1
Rushing Yards-Attempts-Avg	. 179-36-5.0	99-25-4.0
Net Yards Passing (Sacked-Yds)	. 211 (1-4)	211 (2-12)
Att-Comp-Int	. 27-15-1	34-20-2
Third Down Conversions (%)	. 6-13 (46%)	5-13 (46%)
Fourth Down Conversions (%)	. 0-0 (0%)	0-0 (0%)
Punts-Avg.	. 3-41.7	5-49.2
Fumbles-Lost	. 0-0	3-1
Penalties-Yards	. 7-70	10-99
Time of Possession	. 30:46	29:14

Individual Statistics

Titans Rushing: D. Henry 14-92, D. Murray 9-25, M. Mariota 6-24, D. Fluellen 3-18, T. Taylor 2-16, J. Fowler 1-3, D. Walker 1-1

Jaguars Rushing: L. Fournette 14-40, B. Bortles 4-29, C. Ivory 6-17, C. Grant 1-13

Titans Passing: M. Mariota 15-27-215 (INT, TD)
Jaguars Passing: B. Bortles 20-34-223 (2 INTs, TD)

Titans Receiving: D. Walker 4-61, R. Matthews 3-43, E. Decker 3-32, J. Smith 2-30, T. Taylor 1-42, C. Davis 1-4, D. Murray 1-3 Jaguars Receiving: M. Lee 7-76, A. Hurns 6-82, C. Ivory 3-31, L. Fournette 2-21,

K. Cole 2-13

Sacks: Titans 2.0 (B. Orakpo 1.0; D. Morgan 1.0) Sacks: Jaguars 1.0 (M. Jack)

Interceptions: Titans 2 (D. Searcy, C. Riley) Interceptions: Jaguars 1 (T. Smith)

Paid Attendance: 61,709 Time: 3:02 Temperature: 84 degrees



WEEK 3 vs. BALTIMORE

Sept. 24, 2017 at Wembley Stadium

	<u>1</u>	<u>2</u>	<u>3</u>	<u>4</u>	<u>0T</u>	<u>Final</u>
BALTIMORE RAVENS (2-1) JACKSONVILLE JAGUARS (2-1)	0	0	0	7		7
JACKSONVILLE JAGUARS (2-1)	10	13	14	7		44

Playing in Wembley Stadium for the fifth consecutive year, the Jaguars turned in their most complete performance to date with a dominant 44-7 win against Baltimore led by Marcedes Lewis' career-high 3 touchdown catches. Scoring on three of their first five possessions, Jacksonville built a 23-0 halftime lead before adding three straight second-half touchdowns to go up 44-0 before the Ravens scored on their final possession. The Jaguars defense held Baltimore to 3-andouts on their first four possessions, and overall held the Ravens to seven punts, three turnovers and a failed 4th down. The scoring began when Jason Myers kicked a 23-yard field goal to cap the Jaguars' opening 9-play drive. Their next series covered 80 yards in 7 plays and resulted in **Blake Bortles**' 17-yard touchdown pass to Lewis for a 10-0 lead. Myers added a 45-yard field goal on their next drive, and after the first of just 3 punts on the day the Jaguars scored on back-to-back possessions again. A.J. Bouye's interception and 19-yard return led to Allen Hurns catching a 5-yard Bortles touchdown pass, and Myers tacked on a 29-yard field goal for a 23-0 halftime lead. In the second half the Jacksonville defense got takeaways on consecutive Ravens possessions, with Jalen Ramsey intercepting Joe Flacco at the Baltimore 32 to set up Lewis' second of 3 touchdowns, this time a 30-yarder. Calais Campbell forced a fumble on Baltimore's next series, and Telvin Smith scooped the ball and returned it to the Baltimore 2 to set up Lewis' 4-yard touchdown catch. On the Jaguars' next drive they converted a fake punt on 4th-and-1 at the Jacksonville 35, with **Corey Grant** racing 58 yards to the Baltimore 7. Leonard Fournette then scored on a 3-yard run to make it 44-0 at the start of the fourth quarter when Flacco was replaced by Ryan Mallett.

<u>Team</u>	Q	<u>Time</u>	Scoring Play Drive Info
Jax	1	9:05	J. Myers 23 yd. Field Goal 9-58, 4:27
Jax	1	3:32	M. Lewis 17 yd. pass from B. Bortles (Myers kick) 7-80, 3:53
Jax	2	10:49	J. Myers 45 yd. Field Goal 10-34, 6:16
Jax	2	4:55	A. Hurns 5 yd. pass from B. Bortles (Myers kick) 8-28, 3:11
Jax	2	0:38	J. Myers 29 yd. Field Goal 9-66, 2:15
Jax	3	9:42	M. Lewis 30 yd. pass from B. Bortles (Myers kick) 2-32, :43
Jax	3	7:48	M. Lewis 4 yd. pass from B. Bortles (Myers kick) 2-2, 0:25
Jax	4	14:56	L. Fournette 3 yd. run (Myers kick) 7-85, 3:28
Bal	4	3:24	B. Watson 6 yd. pass from R. Mallett (Tucker kick) 9-76, 5:09

Team Statistics

	Ravens	Jaguars
First Downs (Run-Pass-Pen)	. 12(6-4-2)	24(7-13-4)
Total Yards-Plays-Avg	. 186-54-3 . 4	410-68-6.0
Rushing Yards-Attempts-Avg	134-25-5.4	166-35-4.7
Net Yards Passing (Sacked-Yds)	. 52 (2-12)	244 (0-0)
Att-Comp-Int	. 27-14-2	33-20-0
Third Down Conversions (%)	3-11 (27%)	3-12 (25%)
Fourth Down Conversions (%)	. 0-1 (Ò%)	2-2 (Ì00%)
Punts-Avg.	. 7-44.4	3-50.0
Fumbles-Lost	1-1	0-0
Penalties-Yards	. 10-88	9-70
Time of Possession	25:57	34:03

Individual Statistics

Ravens Rushing: A. Collins 9-82, T. West 6-26, J. Allen 8-15, M. Campanaro 1-7, M. Wallace 1-4

Jaguars Rushing: C. Grant 6-75, L. Fournette 17-59, B.Bortles 3-18, C. Ivory 6-17

Ravens Passing: J. Flacco 8-18-28 (2 INTs), R. Mallett 6-9-36 Jaguars Passing: B. Bortles 20-31-244 (4 TDs), C. Henne 0-2-0

Ravens Receiving: J. Allen 5-13, B. Watson 3-12, N. Boyle 2-14, J. Maclin 1-8, C. Matthews 1-8, M. Wallace 1-6, M. Campanaro 1-3

C. Matthews 1-8, M. Wallace 1-6, M. Campanaro 1-3

Jaguars Receiving: M. Lee 4-65, M. Lewis 4-62, L. Fournette 3-21, A. Hurns 3-20, C. Ivory 2-25, C. Grant 1-18, K. Cole 1-13, J. O'Shaughnessy 1-12, T. Bohanon 1-8

Sacks: Ravens None

Sacks: Jaguars 2.0 (D. Fowler 1.0, C. Campbell 0.5, M. Jackson 0.5)

Interceptions: Ravens None

Interceptions: Jaguars 2 (A. Bouye, J. Ramsey)

Paid Attendance: 84,592 Time: 2:49 Temperature: 70 degrees



WEEK 4 AT NEW YORK JETS

Oct. 1, 2017 at MetLife Stadium

	<u>1</u>	<u>2</u>	<u>3</u>	<u>4</u>	<u>01</u>	<u>Final</u>
JACKSONVILLE JAGUARS (2-2)	7	3	0	10	0	20
NEW YORK JETS (2-2)	7	3	10	0	3	23

Despite several chances to finish with a win, the Jaguars forced overtime before falling to the Jets, 23-20. The Jets rushed for 256 yards, highlighted by 75- and 69-yard touchdown runs by **Bilal Powell** and **Elijah McGuire**. The game began the same as the Jaguars' first three – with the defense forcing a 3-and-out and the offense scoring on its first drive. But right after **Leonard Fournette** opened the scoring with a 10-yard touchdown reception, Powell burst through the Jacksonville defense, fell down apparently untouched, and continued on his 75-yard run to tie the score at 7-7. In the second quarter the teams exchanged field goals for a 20-20 tie that stood at halftime, but the Jets wasted no time taking their first lead with McGuire's 69-yard touchdown run coming on their second play of the second half. Late in the third quarter a Bortles pass was deflected and picked off by **Kony Ealy** at the Jacksonville 16, and he rumbled to the 7 before being brought down by Bortles. The defense held, however, forcing a 26-yard **Chandler Catanzaro** field goal for a 20-10 Jets lead with 34 seconds left in the period. A 52-yard field goal try by **Jason Myers** missed, but on the Jets' ensuing possession **Myles Jack** alertly picked up a lateral pass and raced 81 yards for his first NFL touchdown, getting the Jaguars within three at 20-17. Two possessions later the Jaguars defense again made a play when **A.J. Bouye** intercepted **Josh McCown** at the New York 35. Fournett's 23-yard touchdown catch-and-run was nullified by a holding penalty, but the Jaguars still advanced to the New York 4-yard line before being forced to settle for a 22-yard game-tying field goal with 49 seconds remaining in regulation. In overtime both teams punted on their first two possessions. The Jaguars' third series began at their own 3 after a 70-yard punt and a penalty, and when they were forced to punt the ball back to New York, the Jets got possession at the Jacksonville 25-yard line following another penalty. From there it took just four plays for

Team	Q	Time	Scoring Play	Drive Info
Jax	1	8:02	L. Fournette 10 yd. pass from B. Bortles (Myers kid	:k)10-61, 5:15
NYJ	1	7:49	B. Powell 75 yd. run (Catanzaro kick)	1-75, 0:13
Jax	2	5:10	J. Myers 30 yd. Field Goal	9-42, 3:59
NYJ	2	1:11	C. Catanzaro 45 yd. Field Goal	9-42, 3:59
NYJ	3	10:02	E. McGuire 69 yd. run (Catanzaro kick)	2-82, 0:47
NYJ	3	0:34	C. Catanzaro 29 yd. Field Goal	41, 1:31
Jax	4	10:20	M. Jack 81 yd. fumble return (Myers kick)	
Jax	4	0:46	J. Myers 22 yd. Field Goal	8-31, 2:33
NYJ	5	0:28	C. Catanzaro 41 yd. Field Goal	4-2, 1:10

Team Statistics

	<u>Jaguars</u>	<u>Jets</u>
First Downs (Run-Pass-Pen)	20 (9-8-3)	.18 (6-12-0)
Total Yards-Plays-Avg	311-75-4.1	. 471-69-6.8
Rushing Yards-Attempts-Avg	175-39-4.5	. 256-32-8.0
Net Yards Passing (Sacked-Yds)	136 (1-4)	. 215 (5-40)
Att-Comp-Int		
Third Down Conversions (%)	4-15 (27%)	.6-17 (35%)
Fourth Down Conversions (%)	0-0 (0\%)	.1-1 (Ì00%)
Punts-Avg	8-45.1	6-43.7
Fumbles-Lost	0-0	3-1
Penalties-Yards	6-47	10-70
Time of Possession		

Individual Statistics

Jets Rushing: B. Powell 21-163, E. McGuire 10-93, J. McCown 1-0 Jaguars Rushing: L. Fournette 24-86, C. Ivory 9-42, B. Bortles 4-38, C. Grant 2-9

Jets Passing: J. McCown 22-31-244 (INT) Jaguars Passing: B. Bortles 15-35-140 (TD, INT)

Jets Receiving: J. Kerley 5-7, A. Seferian-Jenkins 4-46, B. Powell 4-27, J. Kearse 4-17, R. Anderson 3-59, E. McGuire 2-38, M. Williams 1-31 Jaguars Receiving: L. Fournette 4-59, A. Hurns 4-42, M Lee 2-18, T. Bohanon 2-14, K. Cole 1-10, C. Ivory 1-2

Sacks: Jets 1.0 (D. Bass)

Sacks: Jaguars 5.0 (Ngakoue 2.0, Campbell 1.0, Church 1.0, Fowler 1.0)

Interceptions: Jets 1 (K. Ealy)
Interceptions: Jaguars 1 (A. Bouye)

Paid Attendance: 77,562 Time: 3:33 Temperature: 64 degrees



WEEK 5 AT PITTSBURGH

Oct.	8,	2017	at Heinz	Field		
			<u>1</u>	<u>2</u>	<u>3</u>	<u>4</u>

	<u>1</u>	<u>2</u>	<u>3</u>	4	<u>0T</u>	<u>Final</u>
JACKSONVILLE JAGUARS (3-2)	0	7	13	10	-	30
PITTSBURGH STEELERS (3-2)	3	3	3	0	-	9

Posting their most impressive win of the short season, the Jaguars rode an opportunistic defense and a strong running game to dominate the Steelers at Heinz Field, 30-9, taking sole possession of first place in the AFC South. Jacksonville's 231 rushing yards, its most since 2010, were led by Leonard Fournette's 181 yards and two touchdowns including a 90-yard game-clincher with 1:47 remaining. Blake Bortles threw just 14 passes on the day including only one in the second half. The halftime score stood at 7-6 with the Jaguars getting a two-yard dive by Fournette while the Steelers settled for two field goals. Pittsburgh took a 9-7 lead on its best drive of the day at the start of the third quarter, marching 73 yards in 14 plays, but was forced to settle for a field goal for the third time in three red zone trips despite a first-and-goal at the Jacksonville five-yard line. From there it was all Jacksonville, as the defense contributed four interceptions of Ben Roethlisberger in the second half with two returned for touchdowns -Telvin Smith for 28 yards and Barry Church for 51 – to give the Jaquars a 20-9 third-quarter lead. In the third quarter alone the Jaguars outscored Pittsburgh 14-3 despite a possession time of just 1:32 and three offensive plays to the Steelers' 31 plays and 13:28 possession time. In the fourth quarter **Jason Myers'** 47-yard field goal extended the lead to 14 points at 23-9 on a 13-play, 67-yard drive in which the Jaguars ran on every play. The Steelers' next two possessions ended on interceptions by **Tashaun Gipson** in Jacksonville territory, giving the unit a team-record five interceptions on the day. Through five games the Jaguars led the NFL in rushing offense, averaging 165.2 yards per game, and turnover margin at +10. The defense ranked first in the league in sacks with 20 and in interceptions with 10.

<u>Team</u>	Q	<u>Time</u>	Scoring Play	Drive Info
Pit	1	10:17	C. Boswell 29 yd. Field Goal	7-61, 3:06
Jax	2	12:19	L. Fournette 2 yd. run (Myers kick)	8-47, 4:05
Pit	2	0:03	C. Boswell 34 yd. Field Goal	6-45, 0:38
Pit	3	8:54	C. Boswell 20 yd. Field Goal	14-73, 6:06
Jax	3	6:38	T. Smith 28 yd. interception return (kick fa	ailed)
Jax	3	3:59	B. Church 51 yd. interception return (Myer	s kick)
Jax	4	6:43	J. Myers 47 yd. Field Goal	13-67, 8:07
Jax	4	1:47	L. Fournette 90 yd. run (Myers kick)	3-98, 1:29

Team Statistics

	<u>Jaquars</u>	Steelers
First Downs (Run-Pass-Pen)	. 15 (10-5-0)	21 (5-16-0)
Total Yards-Plays-Avg	. 313-53-5.9	371-77-4.8
Rushing Yards-Attempts-Avg	. 231-37-6.2	70-20-3.5
Net Yards Passing (Sacked-Yds)	. 82 (2-13)	301 (2-11)
Att-Comp-Int	. 14-8-1	55-33-5
Third Down Conversions (%)	. 6-12 (50%)	7-15 (47%)
Fourth Down Conversions (%)	. 0-0 (Ò%)	0-0 (0%)
Punts-Avg.	. 5-38.0	3-44.7
Fumbles-Lost	. 0-0	1-0
Penalties-Yards	. 4-19	5-37
Time of Possession	. 28:52	31:08

Individual Statistics

Steelers Rushing: L. Bell 15-47, M. Bryant 1-13, J. Conner 3-9, B. Roethlisberger

Jaguars Rushing: L. Fournette 28-181, C. Ivory 8-41, B. Bortles 1-9

Steelers Passing: B. Roethlisberger 33-55-312 (5 INTs) Jaguars Passing: B. Bortles 8-14-95 (INT)

Steelers Receiving: A. Brown 10-157, L. Bell 10-46, M. Bryant 5-21, J. Smith-Schuster 4-58, J. James 3-24, J. Hunter 1-6

Jaguars Receiving: M. Lee 2-49, A. Hurns 2-21, M. Lewis 1-14, M. McCaffery 1-4, K. Cole 1-4

Sacks: Steelers 2.0 (T. Watt 1.0, V. Williams 1.0)

Sacks: Jaguars 2.0 (D. Fowler 1.0, C. Campbell 0.5, A. Jones 0.5)

Interceptions: Steelers 1 (R. Shazier)
Interceptions: Jaguars 5 (A. Bouye, B. Church, T. Gipson (2), J. Ramsey, T. Smith)

Paid Attendance: 66,237 Time: 3:01 Temperature: 73 degrees

WEEK & vs. LOS ANGELES RAMS

Oct. 15, 2017 at EverBank Field

	<u>1</u>	<u>2</u>	<u>3</u>	4	01	<u>Final</u>
LOS ANGELES RAMS (4-2)	17	7	0	0		27
JACKSONVILLE JAGUÄRS (3-3)	14	0	3	0		17

In the first Super Bowl-era NFL game to feature two touchdowns of 75 yards or more in the first 30 seconds, the Rams dominated on special teams to claim a 27-17 win at EverBank Field. The day began with **Pharoh Cooper** returning the opening kickoff 103 yards for a touchdown, and after the ensuing kickoff Leonard Fournette scored on the first scrimmage play of the game with a 75-yard touchdown run to make it 7-7 with just 25 seconds elapsed. On the Jaguars' next possession **Brad Nortman**'s punt traveled just 16 yards, putting the Rams at the Jacksonville 45 to set up **Greg Zuerlein**'s 56-yard field goal. The Jaguars answered on their next series, marching 75 yards again in four plays with an 18-yard completion and 17- and 18-yard runs, before Blake Bortles threw a 22-yard screen pass to Chris Ivory to give Jacksonville a 14-10 lead. But before the first quarter ended the Rams scored again on a short pass from Jared Goff to Gerald Everett, which gave Los Angeles a 17-14 lead that they would not relinquish. The only points in the second quarter came on another special teams miscue when Nort-man's punt was blocked inside the 10 and **Malcolm Brown** recovered and returned The game, finished with 130 rushing yards and his sixth consecutive game with a touchdown, while Ivory added nine receptions for 74 yards. Todd Gurley ranks to touchdown, while Ivory added nine receptions for 74 yards. Todd Gurley ranks to the finished with 130 rushing yards and his sixth consecutive game with a touchdown, while Ivory added nine receptions for 74 yards. Todd Gurley ranks to the finished with 130 rushing yards and his sixth consecutive game with a touchdown, while Ivory added nine receptions for 74 yards. Todd Gurley ranks to the finished with 130 rushing yards and his sixth consecutive game with a touchdown, while Ivory added nine receptions for 74 yards. Todd Gurley ranks to the finished with 130 rushing yards and his sixth consecutive game with a touchdown. for 116 yards for Los Angeles. The Rams sacked Bortles a season-high five times, while **Calais Campbell** got two sacks – his seventh and eighth of the season.

<u>Team</u>	Q	<u>Time</u>	Scoring Play	Drive Info
LAR	1	14:46	P. Cooper 103 yd. kickoff return (Zuerlein kick)	0-0, 0:14
Jax	1	14:35	L. Fournette 75 yd. run (Myers kick)	1-75, 0:11
LAR	1	8:54	G. Zuerlein 56 yd. Field Goal	4-8, 1:29
Jax	1	6:51	C. Ivory 22 yd. pass from B. Bortles (Myers kick) 4-75, 2:03
LAR	1	0:22	G. Everett 4 yd. pass from J. Goff (Zuerlein kick	7-66, 3:16
LAR	2	2:25	M. Brown 8 yd. return of blocked punt (Zuerleir	í kick)
Jax	3	5:16	J. Myers 41 yd. Field Goal	9-29, 5:00
LAR	4	2:32	G. Zuerlein 29 yd. Field Goal	12-57, 5:08

Team Statistics

	<u>Rams</u>	<u>Jaguars</u>
First Downs (Run-Pass-Pen)	. 12 (5-7-0)	19 (5-12-2)
Total Yards-Plays-Avg	. 249-56-4.4	389 ⁻ -66-5.9
Rushing Yards-Attempts-Avg	. 142-32-4.4	169-26-6.5
Net Yards Passing (Sacked-Yds)	. 107 (3-17)	220 (5-21)
Att-Comp-Int		
Third Down Conversions (%)	. 4-13 (31%)	4-15(27%)
Fourth Down Conversions (%)	. 0-0 (Ò%)	1-1 (100%)
Punts-Avg.	. 7-46.0	8-34.3
Fumbles-Lost	. 2-1	2-0
Penalties-Yards	. 7-70	5-40
Time of Possession		

Individual Statistics

Rams Rushing: T. Gurley 23-116, M. Brown 3-17, J. Goff 4-9 Jaguars Rushing: L. Fournette 21-130, B. Bortles 2-19, M. Lee 1-17, C. Ivory 2-3

Rams Passing: J. Goff 11-21-124 (TD) Jaguars Passing: B. Bortles 23-35-241 (TD, INT)

Rams Receiving: R. Woods 5-70, C. Kupp 2-35, S. Watkins 1-11, G. Everett 1-4, T. Gurley 104

Jaguars Receiving: C. Ivory 9-74, M. Lee 5-83, A. Hurns 3-37, J. O'Shaughnessy 2-11, L. Fournette 2-8, B. Koyack 1-21, K. Cole 1-7

Sacks: Rams 5.0 (M. Barron, C. Barwin, M. Brockers, A. Donald, M. Fox) Sacks: Jaguars 3.0 (C. Campbell (2), T. Smith)

Interceptions: Rams 1 (N. Robey) Interceptions: Jaguars None

Paid Attendance: 56,232 Time: 3:06 Temperature: 88 degrees



WEEK 7 AT INDIANAPOLIS

Oct. 22, 2017 at Lucas Oil Stadium

	<u>1</u>	<u>2</u>	<u>3</u>	4	<u>0T</u>	<u>Final</u>
JACKSONVILLE JAGUARS (4-3)	14	6	7	0	-	27
JACKSONVILLE JAGUARS (4-3) INDIANAPOLIS COLTS (2-5)	0	0	0	0	-	0

The Jaguars posted their first shutout since 2006 and tied the franchise record with 10 sacks in a dominant 27-0 win over the Colts at Lucas Oil Stadium. Despite missing offensive starters Leonard Fournette and Brandon Linder due to injury, and losing left tackle Cam Robinson on the second play, the Jaguars rolled up 518 total yards with a 300-yard passer, a 100-yard rusher and a 100-yard receiver. Blake Bortles completed 18 of 26 passes for 330 yards while being sacked just once, with completions of 52, 50 and 45 yards and a TD to Marcedes Lewis, and Allen Hurns caught 5 passes for 101 yards. Active for the first time all season, **T.J. Yeldon** contributed 122 yards on 9 carries including a 58-yarder. For just the fourth time in team history, the Jaguars scored on each of their first four possessions, with drives of 75, 70, 67 and 66 yards to build a 20-0 lead with 1:56 remaining in the first half. The halftime stats showed Jacksonville's domination with 342 total yards to Indianapolis' 72, 282 passing yards to 20, and 16 first downs to 5. Two lost fumbles ended back-to-back Jaguars possessions before Yeldon's 58-yard touchdown run in the third quarter produced a 27-0 lead. Jack-sonville punted just twice on the day while the Colts were forced to punt seven times in addition to three drives ending on a failed fourth down. On defense, seven different players contributed to the 10-sack performance, led by Yannick Ngakoue's 2.5 sacks and Calais Campbell's 2, while Dante Fowler Jr. and Malik Jackson each had 1.5 sacks. The victory marked the Jaguars' sixth shutout in team history, and the 518 total yards were their third-most ever and best since 519 in 1998. The win kept the Jaguars in a tie for the AFC South lead at 4-3 – including a 2-1 division record - entering their bye week.

<u>Team</u>	Q	<u>Time</u>	Scoring Play	Drive Info
Jax	1	9:30	C. Ivory 1 yd. run (Lambo kick)	12-75, 5:30
Jax	1	5:01	M. Lewis 5 yd. pass from B. Bortles (Lam	nbo kick)4-70, 1:54
Jax	2	7:38	J. Lambo 42 yd. Field Goal	12-67, 6:35
Jax	2	1:56	J. Lambo 33 yd. Field Goal	8-66, 3:51
Jax	3	5:%8	T. Yeldon 58 yd. run (Lambo kick)	6-91, 2:42

Team Statistics

	Jaguars	<u>Colts</u>
First Downs (Run-Pass-Pen)	. 23 (6-14-3)	15 (5-10-0)
Total Yards-Plays-Avg	. 518-65-8.0	232-67-3.5
Rushing Yards-Attempts-Avg		
Net Yards Passing (Sacked-Yds)	. 330 (1-0)	. 136 (10-64)
Att-Comp-Int		
Third Down Conversions (%)	. 8-14 (57%)	5-15 (33%)
Fourth Down Conversions (%)	. 0-1 (0 ^{\(\)})	0-3 (0%)
Punts-Avg.	. 2-53.5	7-44.9
Fumbles-Lost	. 3-2	2-0
Penalties-Yards	. 4-24	5-55
Time of Possession		

Individual Statistics

Colts Rushing: F. Gore 9-34, J. Brissett 5-31, M. Mack 5-26, J. Ferguson 1-5 Jaguars Rushing: T. Yeldon 9-122, C. Ivory 17-47, B.Bortles 4-11, C. Grant 6-8

Colts Passing: J. Brissett 22-37-200 Jaguars Passing: B. Bortles 18-26-330 (TD)

Colts Receiving: J. Doyle 6-44, M. Mack 4-40, D. Moncrief 2-30, T. Hilton 2-27, C. Rogers 2-21, Q. Bray 2-17, K. Aiken 2-8, D. Daniels 1-7, B. Williams 1-6 **Jaguars Receiving:** A. Hurns 5-101, M. Lee 4-72, K. Cole 2-64, M. Lewis 2-29, T. Yeldon 2-15, C. Grant 1-28, T. Bohanon 1-14, B. Koyack 1-7

Sacks: Colts 1.0 (H. Anderson)
Sacks: Jaguars 10.0 (Ngakoue 2.5; Campbell 2.0; Fowler Jr. 1.5; Jackson 1.5; S. Day 1.0; M. Jack 1.0; E. Ankou 0.5)

Interceptions: Colts 0 Interceptions: Jaguars 0

Time: 2:55 Temperature: 72 degrees Paid Attendance: 63,104



WEEK 9 vs. CINCINNATI BENGALS

Nov. 5, 2017 at EverBank Field

		∠	<u>3</u>	4	<u>UI</u>	rinat
CINCINNATI BENGALS (3-5)	0	7	0	0		7
CINCINNATI BENGALS (3-5) JACKSONVILLE JAGUARS (5-3)	3	10	3	7		23

The Jaguars played a dominant game at EverBank Field to earn their first home win and first consecutive wins of the season, 23-7 against Cincinnati. Blake Bortles completed 24 of 38 passes for 259 yards and a touchdown to Marqise Lee to lead an offense that converted 12 of 18 third downs and gained 407 yards without a sack or a turnover. **Chris Ivory**, subbing for an inactive **Leonard Fournette**, turned in 104 combined yards with 70 rushing and 34 receiving. The Jacksonville defense was stingy, holding the Bengals to 148 total yards including 37 rushing and limiting **Andy Dalton** to just 10 completions while sacking him twice. The Jaguars started slowly, losing a **T.J. Yeldon** fumble on the first drive before scoring on four straight possessions with field goals by Josh Lambo of 32, 56 and 25 yards in addition to Lee's 3-yard scoring catch in the second quarter which capped a 15-play, 96-yard drive. Cincinnati responded to that score with their only points of the day with **Joe Mixon** scoring on a 7-yard run to cap an 80-yard drive highlighted by Dalton's 59-yard completion to **Tyler Kroft** to the Jacksonville 19. Lambo's 56-yard field goal came with 28 seconds left in the first half to give the Jaguars a 13-7 lead, and on the ensuing play a fight between A.J. Green and Jalen Ramsey resulted in both players being ejected. In the third quarter Lambo hit his 25-yard field goal for a 16-7 lead, but the game was broken open on the second play of the fourth quarter when Jaydon Mickens gathered a Bengals punt at the 37 and raced 63 yards for a touchdown and a 23-7 lead. On their final possession the Jaguars advanced to the Cincinnati 1-yard line before kneeling on fourth down with 33 seconds remaining. The Jaguars posted a possession time of 40:14, while in the second half the Bengals were held to 31 total yards with 5 rushing and 26 passing. **Calais Campbell** and **Malik Jackson** each got a sack, giving Campbell a league-leading 11 through 8 games.

<u>Team</u>	Q	<u>Time</u>	Scoring Play	Drive Info
Jax	1	2:34	J. Lambo 32 yd. Field Goal	9-71, 4:02
Jax	2	6:57	M. Lee 3 yd. pass from B. Bortles (Lambo kic	:k) 15-96, 7:55
Cin	2	4:13	J. Mixon 7 yd. run (Koehn kick)	5-80, 2:44
Jax	2	0:23	J. Lambo 56 yd. Field Goal	11-37, 3:50
Jax	3	6:51	J. Lambo 25 yd. Field Goal	9-79, 4:39
Jax	4	14:35	J. Mickens 63 yd. punt return (Lambo kick)	

Team Statistics

	Bengals	<u>Jaquars</u>
First Downs (Run-Pass-Pen)	. 8 (2-5-1)	26 (7-15-4)
Total Yards-Plays-Avg	. 148-37-4.0	407-78-5.2
Rushing Yards-Attempts-Avg	. 29-17-1.7	148-40-3.7
Net Yards Passing (Sacked-Yds)	. 119 (2-17)	259 (0-0)
Att-Comp-Int	. 18-1Ò-0́	38-24-0´
Third Down Conversions (%)	. 1-8 (13%)	. 12-18 (67%)
Fourth Down Conversions (%)	. 0-0 (0%)	0-1 (Ò%) ´
Punts-Avg.	. 7-48.0	2-47.0
Fumbles-Lost	. 0-0	1-1
Penalties-Yards	. 8-78	5-50
Time of Possession	. 19:46	40:14

Individual Statistics

Bengals Rushing: J. Mixon 13-31, A. Dalton 3--1, G. Bernard 1--1 Jaguars Rushing: C. Ivory 20-69, T. Yeldon 11-41, B. Bortles 5-20, C. Grant 4-18

Bengals Passing: A. Dalton 10-18-136 **Jaguars Passing:** B. Bortles 24-38-259 (TD)

Bengals Receiving: J. Mixon 3015, T. Kroft 2-79, B. LaFell 2-28, J. Malone 1-13, A. Green 1-6, G. Bernard 1--5

Jaguars Receiving: M. Lee 8-75, M. Lewis 3-49, K. Cole 3-47, C. Ivory 3-34, A. Hurns 3-31, T. Yeldon 2-11, J. O'Shaugnessy 1-6, T. Bohanon 1-6

Sacks: Bengals None

Sacks: Jaguars 2.0 (C. Campbell, M. Jackson)

Interceptions: Bengals None Interceptions: Jaguars None

Paid Attendance: 60, 720 Time: 2:57 Temperature: 78 degrees

National Football League Game Summary

NFL Copyright © 2017 by The National Football League. All rights reserved. This summary and play-by-play is for the express purpose of assisting media in their

coverage of the game; any other use of this material is prohibited without the written permission of the National Football League. Updated: 11/6/2017 Start Time: 1:02 PM EST Date: Sunday, 11/5/2017 Cincinnati Bengals at Jacksonville Jaguars at EverBank Field, Jacksonville, FL Game Day Weather -Temp: 78° F (25.6° C) Humidity: 74%, Wind: NNE 12 mph Played Open on Turf: Grass Outdoor Weather: 10% Chance of Rain, Officials Referee: Allen, Brad (122) Umpire: Bryan, Fred (11) Down Judge: Mello, Jim (48) Line Judge: Bolinger, Brian (40) Field Judge: Hill, Tom (97) Side Judge: Walker, Jabir (26) Back Judge: Hochuli, Shawn (83) Replay Official: Jim Lapetina Lineups Cincinnati Bengals **Jacksonville Jaguars** Offense Offense Defense Defense WR 18 A.Green LDE 96 C.Dunlap WR 11 M.Lee 91 Y.Ngakoue 92 P.Sims LOT 70 C.Ogbuehi TE 83 B.Koyack 95 A.Jones 65 C.Boling DT 97 G.Atkins 74 C.Robinson DT 97 M.Jackson 90 M.Johnson RDF 77 P.Omameh DF 93 C.Campbell C 61 R.Bodine RG 66 T.Hopkins SI B 59 N.Vigil 69 T.Shatley WLB 50 T.Smith 55 V.Burfict RG 51 P.Posluszny ROT 74 J.Fisher MLB 65 B.Linder MLB TF 81 T.Kroft WLB 57 V.Rev RT 78 J.Parnell SLB 44 M.Jack 27 D.Kirkpatrick 89 M.Lewis H-B 89 R.Hewitt LCB TF LCB 20 J.Ramsey WR 11 B.LaFell RCB 24 A.Jones WR 88 A.Hurns 39 T.Gipson QB 14 A.Dalton SS 36 S.Williams QB 5 B.Bortles SS 42 B.Church ΗВ 28 J.Mixon FS 43 G.Iloka RB 33 C.Ivory RCB 21 A.Bouye **Substitutions** Substitutions K 3 M.Koehn, P 10 K.Huber, WR 12 A.Erickson, WR 16 C.Core, CB 20 P 3 B.Nortman, K 4 J.Lambo, WR 17 A.Benn, CB 22 A.Colvin, RB 24 T.Yeldon, K.Russell, CB 21 D.Dennard, CB 22 W.Jackson, HB 25 G.Bernard, CB 26 S 25 P.Thompson, S 26 J.Wilson, RB 30 C.Grant, CB 31 J.Myrick, FB 40 J.Shaw, S 42 C.Fejedelem, LS 46 C.Harris, LB 50 J.Evans, LB 56 H.Nickerson, T.Bohanon, LS 43 M.Overton, LB 52 D.Payne, LB 53 B.Brown, DT 54 E.Ankou, LB 58 C.Lawson, C 60 T.Johnson, OT 71 A.Smith, DE 75 J.Willis, WR 80 LB 55 L.McCray, DE 56 D.Fowler, OL 64 C.Reed, OL 72 J.Wells, TE 80 J.Malone, H-B 82 C.Carter, TE 87 C.Uzomah, DE 94 C.Smith, DT 98 R.Glasgow, J.O'Shaughnessy, WR 84 K.Cole, WR 85 J.Mickens, DE 94 D.Smoot, DT 99 DT 99 A.Billings M.Dareus Did Not Play -Did Not Play — QB 5 A.McCarron QB 7 C.Henne Not Active Not Active K 4 R.Bullock, WR 15 J.Ross, HB 32 J.Hill, LB 51 K.Minter, G 62 A.Redmond, G WR 10 J.Strong, CB 23 T.Patmon, RB 27 L.Fournette, OL 60 A.Cann, OL 73 63 C.Westerman, WR 83 T.Boyd J.Walker, OL 75 W.Poehls, DT 92 S.Day _____ Field Goals (made () & missed) _ J.Lambo (32)(56)(25)2 3 OT 1 4 **Total** 0 7 0 0 0 VISITOR: Cincinnati Bengals 7 Jacksonville Jaquars 3 10 3 7 0 23 HOME: Scoring Plays Time Play Description (Extra Point) (Drive Info) Visitor **Team** Otr Home **Jaguars** 1 2:34 J.Lambo 32 yd. Field Goal (9-71, 4:02) n 3 2 6:57 M.Lee 3 yd. pass from B.Bortles (J.Lambo kick) (15-96, 7:55) 0 10 **Jaquars** 7 2 4:13 J.Mixon 7 yd. run (M.Koehn kick) (5-80, 2:44) Bengals 10 **Jaquars** 2 0:23 J.Lambo 56 yd. Field Goal (11-37, 3:50) 7 13 3 7 6:51 J.Lambo 25 yd. Field Goal (9-79, 4:39) **Jaguars** 16 **Jaguars** 14:35 J.Mickens 63 yd. punt return (J.Lambo kick) 23

Time: 2:57

Paid Attendance: 60,720

Cincinnati Bengals vs Jacksonville Jaguars 11/5/2017 at EverBank Field

Final Individual Statistics

	Cinc	innat	i Ben	gals							Jack	sonvi	lle Ja	guars			
RUSHING			ATT	YDS	AVG	LG	TD	RUSH	IING				ATT	YDS	AVG	LG	TD
J.Mixon			13	31	2.4	7	' 1	C.Ivor	у				20	70	3.5	14	0
A.Dalton			3	-1	-0.3	1	. 0	T.Yeld	lon				11	41	3.7	15	0
G.Bernard			1	-1	-1.0	-1	. 0	B.Bort	les				5	20	4.0	7	0
								C.Grai	nt				4	18	4.5	11	0
Total			17	29	1.7	7	1	Total					40	149	3.7	15	0
PASSING	ATT	СМР	YDS	SK/YD	TD L	.G IN	RT	PASS	ING		ATT	СМР	YDS	SK/YD	TD L	.G IN	RT
A.Dalton	18	10	136	2/17	0 5	59 0	79.9	B.Bort	les		38	24	259	0/0	1	37 0	91.9
Total	18	10	136	2/17	0 5	59 0	79.9	Total			38	24	259	0/0	1	37 0	91.9
PASS RECEIVING		TAR	REC	YDS	AVG	LG	TD	PASS	RECE	IVING		TAR	REC	YDS	AVG	LG	TD
J.Mixon		4	3	15	5.0	10	0	M.Lee				12	8	75	9.4	19	1
T.Kroft		2	2	79	39.5	59	0	M.Lev	<i>i</i> is			6	3	49	16.3	37	0
B.LaFell		2	2	28	14.0	19	0	K.Cole	<u> </u>			5	3	47	15.7	28	0
J.Malone		4	1	13	13.0	13	0	C.Ivor	у			4	3	34	11.3	29	0
A.Green		2	1	6	6.0	6	0	A.Hur	ns			4	3	31	10.3	13	0
G.Bernard		1	1	-5	-5.0	-5	0	T.Yeld	lon			4	2	11	5.5	6	0
C.Uzomah		1	0	0	0.0	0	0	J.O'Sh	aughn	essy		1	1	6	6.0	6	0
A.Erickson		1	0	0	0.0	0	0	T.Boh	anon			1	1	6	6.0	6	0
Total		17	10	136	13.6	59	0	Total				37	24	259	10.8	37	1
INTERCEPTIONS			NO	YDS	AVG	LG	TD	INTE	RCEP1	TIONS			NO	YDS	AVG	LG	TD
Total			0	0	0	0	0	Total					0	0	0	0	0
PUNTING	NO	YDS	AVG	NET	ТВ	IN20	LG	PUNT	ING		NO	YDS	AVG	NET	ТВ	IN20	LG
K.Huber	7	336	48.0	35.4	0	3	55	B.Norf	tman		2	94	47.0	37.0	1	1	62
Total	7	336	48.0	35.4	0	3	55	Total			2	94	47.0	37.0	1	1	62
PUNT RETURNS		NO	YDS	AVG	FC	LG	TD	PUNT	RETU	IRNS		NO	YDS	AVG	FC	LG	TD
A.Erickson		0	0	0.0	1	0	0	J.Mick	ens			3	82	27.3	1	63	1
[TOUCHBACK]		1	0	0.0	0	0	0	C.Gra	nt			0	6	0.0	0	6	0
								[DOW	NED]			3	0	0.0	0	0	0
Total		0	0	0.0	1	0	0	Total				3	88	29.3	1	63	1
KICKOFF RETURNS		NO	YDS	AVG	FC	LG	TD	KICK	OFF R	ETURNS		NO	YDS	AVG	FC	LG	TD
A.Erickson		6	123	20.5	0	32	0	C.Gra				1	29	29.0	0	29	0
Total		6	123	20.5	0	32	0	[TOU0	CHBAC	K]		1 1	0 29	0.0 29.0	0	0 29	0
		Ū	123	20.5	U	32	. 0	rotar				•	23	23.0	J	23	U
Cincinnati E FUMBLES	sengais			FUM	LOS	г о	WN-REC	YDS	TD	FORCED	ОРР	-REC	YDS	TD	OUT-	BDS	
C.Smith				0) (0	0	0	1		0	0	0		0	
S.Williams				0)	0		0	0		1	0	0		0	
Total				0		0	0			1		1	0	0		0	
Jacksonville	e Jaguar	s															
FUMBLES				FUM	LOS	г о	WN-REC	YDS	TD	FORCED	OPP	-REC	YDS	TD	OUT-	BDS	
T.Yeldon				1		1	0	0	0	0		0	0	0		0	
Total				1	. :	1	0	0	0	0		0	0	0		0	

Cincinnati Bengals vs Jacksonville Jaguars 11/5/2017 at EverBank Field

Final Team Statistics

	Visitor Bengals	Home Jaguars
TOTAL FIRST DOWNS	8	26
By Rushing	2	7
By Passing	5	15
By Penalty	1	4
THIRD DOWN EFFICIENCY	1-8-13%	12-18-67%
FOURTH DOWN EFFICIENCY	0-0-0%	0-1-0%
TOTAL NET YARDS	148	408
Total Offensive Plays (inc. times thrown passing)	37	78
Average gain per offensive play	4.0	5.2
NET YARDS RUSHING	29	149
Total Rushing Plays	17	40
Average gain per rushing play	1.7	3.7
Tackles for a loss-number and yards	3-8	2-7
NET YARDS PASSING	119	259
Times thrown - yards lost attempting to pass	2-17	0-0
Gross yards passing	136	259
PASS ATTEMPTS-COMPLETIONS-HAD INTERCEPTED	18-10-0	38-24-0
Avg gain per pass play (inc.# thrown passing)	6.0	6.8
KICKOFFS Number-In End Zone-Touchbacks	2-1-1	6-1-0
PUNTS Number and Average	7-48.0	2-47.0
Had Blocked	0	0
FGs - PATs Had Blocked	0-0	0-0
Net Punting Average	35.4	37.0
TOTAL RETURN YARDAGE (Not Including Kickoffs)	0	88
No. and Yards Punt Returns	0-0	3-88
No. and Yards Kickoff Returns	6-123	1-29
No. and Yards Interception Returns	0-0	0-0
PENALTIES Number and Yards	8-77	5-50
FUMBLES Number and Lost	0-0	1-1
TOUCHDOWNS	1	2
Rushing	1	0
Passing	0	1
Punt Returns	0	1
EXTRA POINTS Made-Attempts	1-1	2-2
Kicking Made-Attempts	1-1	2-2
FIELD GOALS Made-Attempts	0-0	3-3
RED ZONE EFFICIENCY	1-1-100%	1-4-25%
GOAL TO GO EFFICIENCY	1-1-100%	1-2-50%
SAFETIES	0	0
FINAL SCORE	7	23
TIME OF POSSESSION	19:46	40:14

Cincinnati Bengals vs Jacksonville Jaguars 11/5/2017 at EverBank Field

Ball Possession And Drive Chart

Cincinnati Bengals

#	Time Recd	Time Lost		How Ball Obtained	Drive Began	# Play	Yds Gain	Yds Pen	Net Yds	1st Down	Last Scrm	How Given Up
1	9:20	6:36		Fumble	CIN 25	4	10	15	25	1	50	Punt
2	2:34	14:52		Kickoff	CIN 27	6	27	0	27	1	JAX 46	Punt
3	6:57	4:13	2:44	Kickoff	CIN 20	5	80	0	80	3	* JAX 7	Touchdown
4	0:23	0:00	0:23	Kickoff	CIN 21	2	0	0	0	0	CIN 22	End of Half
5	15:00	11:30	3:30	Kickoff	CIN 16	6	36	-10	26	2	CIN 42	Punt
6	6:51	4:26		Kickoff	CIN 35	3	-15	0	-15	0	CIN 20	Punt
7	1:06	14:35		Punt	CIN 10	3	6	-5	1	0	CIN 11	Punt
8	14:35	12:25	2:10	Kickoff	CIN 26	4	5	0	5	1	CIN 31	Punt
9	10:10	9:06	1:04	Punt	CIN 15	3	0	0	0	0	CIN 15	Punt
10	0:33	0:00	0:33	Downs	CIN 7	1	-1	0	-1	0	CIN 7	End of Game

(202) Average CIN 20

Jacksonville Jaguars

#	Time Recd	Time Lost		How Ball Obtained	Drive Began	# Play	Yds Gain	Yds Pen	Net Yds	1st Down	Last Scrm	How Given Up
1	15:00	9:20	5:40	Kickoff	JAX 25	10	50	0	50	3	CIN 20	Fumble
2	6:36	2:34	4:02	Punt	JAX 15	9	71	0	71	2	* CIN 14	Field Goal
3	14:52	6:57	7:55	Punt	JAX 4	15	96	0	96	6	* CIN 3	Touchdown
4	4:13	0:23	3:50	Kickoff	JAX 25	11	32	5	37	3	CIN 38	Field Goal
5	11:30	6:51	4:39	Punt	JAX 13	9	52	27	79	5	* CIN 8	Field Goal
6	4:26	1:06	3:20	Punt	JAX 25	6	23	-10	13	1	JAX 38	Punt
7	12:25	10:10	2:15	Punt	JAX 32	6	21	0	21	1	CIN 47	Punt
8	9:06	0:33	8:33	Punt	JAX 30	15	63	0	63	5	* CIN 6	Downs

(169) Average JAX 21

^{*} inside opponent's 20

Time of	Possession by Quarter	1st	2nd	3rd	4th	ОТ	Total
Visitor	Cincinnati Bengals	5:18	3:15	7:01	4:12		19:46
Home	Jacksonville Jaguars	9:42	11:45	7:59	10:48		40:14

Kickoff Drive No.-Start AverageBengals: 6 - CIN 24
Jaguars: 2 - JAX 25

Cincinnati Bengals vs Jacksonville Jaguars 11/5/2017 at EverBank Field

Final Defensive Statistics

Cincinnati Bengals		Regular Defensive Plays											Special Teams					Misc		
	TKL	AST	СОМВ	SK	/ YDS	TFL	Q	IN	PD	FF	FR	TKL	AST	FF	FR	BL	TKL	AST	FF	FR
N.Vigil	6	3	9	0	0	0	1	0	0	0	0	0	0	0	0	0	0	0	0	0
G.Iloka	7	0	7	0	0	0	0	0	0	0	0	0	0	0	0	0	0	0	0	0
V.Burfict	6	0	6	0	0	1	. 1	0	0	0	0	0	0	0	0	0	0	0	0	0
A.Jones	6	0	6	0	0	0	0	0	0	0	0	0	0	0	0	0	0	0	0	0
D.Kirkpatrick	6	0	6	0	0	0	0	0	0	0	0	0	0	0	0	0	0	0	0	0
D.Dennard	5	1	6	0	0	0	0	0	0	0	0	0	0	0	0	0	0	0	0	0
S.Williams	4	0	4	0	0	0	0	0	0	0	1	0	0	0	0	0	0	0	0	0
G.Atkins	3	0	3	0	0	0	1	0	0	0	0	0	0	0	0	0	0	0	0	0
M.Johnson	3	0	3	0	0	0	0	0	0	0	0	0	0	0	0	0	0	0	0	0
V.Rey	2	1	3	0	0	0	0	0	0	0	0	0	0	0	0	0	0	0	0	0
C.Smith	2	0	2	0	0	0	0	0	0	1	0	0	0	0	0	0	0	0	0	0
R.Glasgow	2	0	2	0	0	0	0	0	0	0	0	0	0	0	0	0	0	0	0	0
J.Shaw	2	0	2	0	0	0	0	0	0	0	0	0	0	0	0	0	0	0	0	0
J.Willis	1	1	2	0	0	1	. 0	0	0	0	0	0	0	0	0	0	0	0	0	0
C.Fejedelem	1	0	1	0	0	0	0	0	0	0	0	0	0	0	0	0	0	0	0	0
C.Dunlap	1	0	1	0	0	0	0	0	0	0	0	0	0	0	0	0	0	0	0	0
C.Lawson	0	0	0	0	0	0	1	0	0	0	0	0	0	0	0	0	0	0	0	0
A.Erickson	0	0	0	0	0	0	0	0	0	0	0	2	0	0	0	0	0	0	0	0
M.Koehn	0	0	0	0	0	0	0	0	0	0	0	1	0	0	0	0	0	0	0	0
Total	57	6	63	0	0	2	4	0	0	1	1	3	0	0	0	0	0	0	0	0

TKL = Tackle AST = Assist COMB = Combined QH=QB Hit IN = Interception PD = Pass Defense FF = Forced Fumble FR = Fumble Recovery

Jacksonville Jaguars		Regular Defensive Plays											Special Teams						Misc				
	TKL	AST	СОМВ	SK	/ YDS	TFL	QН	IN	PD	FF	FR	TKL	AST	FF	FR	BL	TKL	AST	FF	FR			
B.Church	3	2	5	0	0	0	0	0	0	0	0	0	0	0	0	0	0	0	0	0			
T.Smith	2	2	4	0	0	1	0	0	1	0	0	0	0	0	0	0	0	0	0	0			
T.Gipson	3	0	3	0	0	0	0	0	0	0	0	0	0	0	0	0	0	0	0	0			
M.Dareus	3	0	3	0	0	0	0	0	0	0	0	0	0	0	0	0	0	0	0	0			
M.Jackson	2	0	2	1	9	1	1	0	0	0	0	0	0	0	0	0	0	0	0	0			
C.Campbell	2	0	2	1	8	2	1	0	0	0	0	0	0	0	0	0	0	0	0	0			
P.Posluszny	2	0	2	0	0	0	0	0	0	0	0	0	0	0	0	0	0	0	0	0			
Y.Ngakoue	2	0	2	0	0	1	0	0	0	0	0	0	0	0	0	0	0	0	0	0			
A.Jones	1	0	1	0	0	0	0	0	0	0	0	0	0	0	0	0	0	0	0	0			
M.Jack	1	0	1	0	0	0	0	0	0	0	0	0	0	0	0	0	0	0	0	0			
J.Ramsey	1	0	1	0	0	0	0	0	0	0	0	0	0	0	0	0	0	0	0	0			
A.Colvin	1	0	1	0	0	0	0	0	0	0	0	0	0	0	0	0	0	0	0	0			
L.McCray	0	0	0	0	0	0	0	0	1	0	0	1	0	0	0	0	0	0	0	0			
J.Mickens	0	0	0	0	0	0	0	0	0	0	0	2	0	0	0	0	0	0	0	0			
A.Benn	0	0	0	0	0	0	0	0	0	0	0	1	0	0	0	0	0	0	0	0			
D.Payne	0	0	0	0	0	0	0	0	0	0	0	1	0	0	0	0	0	0	0	0			
B.Brown	0	0	0	0	0	0	0	0	0	0	0	1	0	0	0	0	0	0	0	0			
T.Shatley	0	0	0	0	0	0	0	0	0	0	0	0	0	0	0	0	1	0	0	0			
Total	23	4	27	2	17	5	2	0	2	0	0	6	0	0	0	0	1	0	0	0			

Cincinnati Bengals vs Jacksonville Jaguars 11/5/2017 at EverBank Field

First Half Summary

PERIOD SCORES

6

Total

5

93 18.6

TIME OF POSSESSION

		——— Scoring Flays —	
		Scoring Plays —	
Jaguars	3 10 = 13	Jaguars	21:27
Bengals	0 7 = 7	Bengals	8:33

Team	Qtr	Time	Play Description (Extra Point) (Drive Info)	Visitor	Home
Jaguars	1	2:34	J.Lambo 32 yd. Field Goal (9-71, 4:02)	0	3
Jaguars	2	6:57	M.Lee 3 yd. pass from B.Bortles (J.Lambo kick) (15-96, 7:55)	0	10
Bengals	2	4:13	J.Mixon 7 yd. run (M.Koehn kick) (5-80, 2:44)	7	10
Jaguars	2	0:23	J.Lambo 56 yd. Field Goal (11-37, 3:50)	7	13

	Cincinnati Bengals	Jacksonville Jaguars
TOTAL FIRST DOWNS	5	14
First Downs Rushing-Passing-by Penalty	1 - 3 - 1	2 - 11 - 1
THIRD DOWN EFFICIENCY	1-3-33%	9-11-82%
TOTAL NET YARDS	117	249
Total Offensive Plays	17	43
NET YARDS RUSHING	24	54
NET YARDS PASSING	93	195
Gross Yards Passing	93	195
Times thrown-yards lost attempting to pass	0-0	0-0
Pass Attempts-Completions-Had Intercepted	7 - 5 - 0	27 - 18 - 0
Punts-Number and Average	2 - 38.5	0 - 0
Penalties-Number and Yards	2 - 20	2 - 25
Fumbles-Number and Lost	0 - 0	1 - 1
Red Zone Efficiency	1-1-100%	1-2-50%
Average Drive Start	CIN 23	JAX 17

	Ci	ncinnat	ti Beng	als		Jacksonville Jaguars											
RUSHING			ATT	ATT YDS AVG LG			TD	RUSHING			ATT	YDS	AV	G	LG	TD	
J.Mixon			8	24	3.	0	7	1	C.Ivory			9	40	4.	4	14	0
A.Dalton			2	0	0.	0	1	0	C.Grant			2	6	3.	0	5	0
									T.Yeldon			4	5	1.	3	5	0
									B.Bortles			1	3	3.	0	3	0
Total			10	24	2.	4	7	1	Total			16	54	3.	4	14	0
PASSING	ATT	СМР	YDS	SK/YD	TD	LG	IN	RT	PASSING	ATT	СМР	YDS	SK/YD	TD	LG	IN	RT
A.Dalton	7	5	93	0/0	0	59	0	113.7	B.Bortles	27	18	195	0/0	1	37	0	100.1
Total	7	5	93	0/0	0	59	0	113.7	Total	27	18	195	0/0	1	37	0	100.1
PASS RECEIVING		TAR	REC	YDS	AV	G	LG	TD	PASS RECEIVING		TAR	REC	YDS	AV	G	LG	TD
J.Mixon		2	2	15	7.	5	10	0	M.Lee		9	5	39	7.	8	19	1
T.Kroft		1	1	59	59.	0	59	0	M.Lewis		5	3	49	16.	3	37	0
J.Malone		1	1	13	13.	0	13	0	K.Cole		4	3	47	15.	7	28	0
A.Green		2	1	6	6.	0	6	0	C.Ivory		3	3	34	11.	3	29	0
									T.Yeldon		3	2	11	5.	5	6	0
									A.Hurns		1	1	9	9.	0	9	0
									J.O'Shaughnessy		1	1	6	6.	0	6	0

Cincinnati Bengals		Regular Defensive Plays										Special Teams							Misc			
	TKL	AST COMB SK / YDS TFL Q IN PD FF									FR	TKL	AST	FF	FR	BL	TKL	AST	FF	FR		
N.Vigil	5	2	7	0	0	0	1	0	0	0	0	0	0	0	0	0	0	0	0	0		
V.Burfict	4	0	4	0	0	1	1	0	0	0	0	0	0	0	0	0	0	0	0	0		
D.Kirkpatrick	4	0	4	0	0	0	0	0	0	0	0	0	0	0	0	0	0	0	0	0		
S.Williams	4	0	4	0	0	0	0	0	0	0	1	0	0	0	0	0	0	0	0	0		
Total	17	2	19	0	0	1	2	0	0	0	1	0	0	0	0	0	0	0	0	0		

0 Total

26

18

195

10.8

37

1

59

Cincinnati Bengals vs Jacksonville Jaguars 11/5/2017 at EverBank Field

First Half Summary

Jacksonville Jaguars			Regular Defensive Plays									Special Teams						Misc			
	TKL	AST	СОМВ	SK	/ YDS	TFL	QН	IN	PD	FF	FR	TKL	AST	FF	FR	BL	TKL	AST	FF	FR	
M.Dareus	2	0	2	0	0	0	0	0	0	0	0	0	0	0	0	0	0	0	0	0	
T.Gipson	2	0	2	0	0	0	0	0	0	0	0	0	0	0	0	0	0	0	0	0	
P.Posluszny	2	0	2	0	0	0	0	0	0	0	0	0	0	0	0	0	0	0	0	0	
B.Church	1	1	2	0	0	0	0	0	0	0	0	0	0	0	0	0	0	0	0	0	
Total	7	1	8	0	0	0	0	0	0	0	0	0	0	0	0	0	0	0	0	0	

First Quarter **Play By Play** 11/5/2017

CIN wins the coin toss and elects to defer. JAX elects to Receive, and CIN elects to defend the south goal.

M.Koehn kicks 65 yards from CIN 35 to end zone, Touchback.

	1-10-JAX 25	(15:00) (Shotgun) C.Ivory up the middle to JAX 28 for 3 yards (G.Iloka).	
	2-7-JAX 28	(14:30) (Shotgun) B.Bortles pass short middle to K.Cole to JAX 40 for 12 yards (V.Burfict).	P1
	<u>1-10-JAX 40</u>	(13:55) (No Huddle, Shotgun) C.Grant up the middle to JAX 45 for 5 yards (M.Johnson).	
	2-5-JAX 45	(13:23) B.Bortles pass short left to M.Lewis to JAX 49 for 4 yards (A.Jones).	
	3-1-JAX 49	(12:41) C.Ivory up the middle to 50 for 1 yard (G.Atkins).	R2
	<u>1-10-50</u>	(12:01) (Shotgun) C.Grant left end pushed ob at CIN 49 for 1 yard (S.Williams).	
	2-9-CIN 49	(11:25) B.Bortles scrambles left end to CIN 46 for 3 yards (S.Williams).	
	3-6-CIN 46	(10:39) (Shotgun) B.Bortles pass short middle to M.Lee ran ob at CIN 27 for 19 yards (S.Williams) [C.Lawson].	P3
	1-10-CIN 27	(10:06) (Shotgun) B.Bortles pass short right to K.Cole to CIN 20 for 7 yards (V.Burfict).	
	2-3-CIN 20	(9:26) (Shotgun) T.Yeldon up the middle to CIN 25 for -5 yards (C.Smith). FUMBLES (C.Smith), RECOVERED by CIN-S.Williams at CIN 25. S.Williams to CIN 25 for no gain (T.Shatley).	
Ci	ncinnati Bengals at	t 9:20	
	1-10-CIN 25	(9:20) J.Mixon up the middle to CIN 28 for 3 yards (T.Smith).	
		PENALTY on JAX-Y.Ngakoue, Unsportsmanlike Conduct, 15 yards, enforced at CIN 28.	X1

	PENALTY on JAX-Y.Ngakoue, Unsportsmanlike Conduct, 15 yards, enforced at CIN 28.	X1
<u>1-10-CIN 43</u>	(8:49) (Shotgun) J.Mixon up the middle to CIN 44 for 1 yard (A.Jones).	
2-9-CIN 44	(8:05) (Shotgun) A.Dalton pass short left to J.Mixon to CIN 49 for 5 yards (T.Gipson).	

3-4-CIN 49 (7:23) (Shotgun) A.Dalton right end to 50 for 1 yard (M.Jack).

(6:43) K.Huber punts 35 yards to JAX 15, Center-C.Harris, fair catch by J.Mickens. 4-3-50

Jacksonville Jaguars at 6:36

1-10-JAX 15	(6:36) C.Ivory right end to JAX 20 for 5 yards (R.Glasgow).	
2-5-JAX 20	(6:00) (Shotgun) B.Bortles pass deep right to M.Lewis ran ob at CIN 43 for 37 yards (D.Dennard).	P4
<u>1-10-CIN 43</u>	(5:26) (Shotgun) C.Ivory right end pushed ob at CIN 43 for no gain (D.Kirkpatrick).	
2-10-CIN 43	(4:55) B.Bortles pass short middle to C.Ivory to CIN 45 for -2 yards (V.Burfict).	
3-12-CIN 45	(4:10) (Shotgun) B.Bortles pass short middle to K.Cole to CIN 17 for 28 yards (J.Shaw).	P5
<u>1-10-CIN 17</u>	(3:22) (Shotgun) T.Yeldon up the middle to CIN 14 for 3 yards (C.Smith).	
2-7-CIN 14	(2:47) B.Bortles pass incomplete short right to M.Lewis [N.Vigil].	
3-7-CIN 14	(2:43) (Shotgun) B.Bortles pass incomplete short middle to K.Cole.	
4-7-CIN 14	(2:34) J.Lambo 32 yard field goal is GOOD, Center-M.Overton, Holder-B.Nortman.	

CIN 0 JAX 3, 9 plays, 71 yards, 4:02 drive, 12:26 elapsed

J.Lambo kicks 58 yards from JAX 35 to CIN 7. A.Erickson to CIN 27 for 20 yards (J.Mickens).

Cincinnati Bengals at 2:34, (1st play from scrimmage 2:28)

1-10-CIN 27	(2:28) J.Mixon right guard to CIN 34 for 7 yards (B.Church; T.Smith).	
2-3-CIN 34	(1:52) A.Dalton pass incomplete short left.	
3-3-CIN 34	(1:45) (Shotgun) A.Dalton pass short middle to J.Malone to CIN 47 for 13 yards (T.Gipson).	P2
<u>1-10-CIN 47</u>	(1:00) (Shotgun) A.Dalton pass incomplete deep right to A.Green.	
2-10-CIN 47	(:53) J.Mixon up the middle to CIN 48 for 1 yard (B.Church).	
3-9-CIN 48	(:11) (Shotgun) A.Dalton pass short right to A.Green pushed ob at JAX 46 for 6 yards (J.Ramsey).	

	Time	First Downs				Efficiencies		
Score	Poss	R	P	X	T	3 Down	4 Down	
0	5:18	0	1	1	2	1/3	0/0	
3	9:42	1	4	0	5	3/4	0/0	
	Score 0 3	Score Poss 0 5:18	Score Poss R 0 5:18 0	Score Poss R P 0 5:18 0 1	Score Poss R P X 0 5:18 0 1 1	Score Poss R P X T 0 5:18 0 1 1 2	Score Poss R P X T 3 Down 0 5:18 0 1 1 2 1/3	

Cincinnati Bengals vs Jacksonville Jaguars at EverBank Field **Second Quarter Play By Play** 11/5/2017 Cincinnati Bengals continued. 4-3-JAX 46 (15:00) K.Huber punts 42 yards to JAX 4, Center-C.Harris, downed by CIN-A.Erickson. Jacksonville Jaguars at 14:52 1-10-JAX 4 (14:52) C.Ivory up the middle to JAX 10 for 6 yards (N.Vigil). 2-4-JAX 10 (14:10) B.Bortles pass incomplete deep left to M.Lee. 3-4-JAX 10 (14:03) (Shotgun) B.Bortles pass short middle to M.Lee to JAX 21 for 11 yards (D.Kirkpatrick) [V.Burfict]. P6 1-10-JAX 21 (13:24) (Shotgun) B.Bortles pass short right to C.Ivory to 50 for 29 yards (N.Vigil). <u>1-10-50</u> (12:36) C.Ivory left end to CIN 46 for 4 yards (N.Vigil; J.Willis). 2-6-CIN 46 (11:59) T.Yeldon up the middle to CIN 44 for 2 yards (V.Burfict). CIN-V.Burfict was injured during the play. 3-4-CIN 44 (11:27) (Shotgun) B.Bortles pass short left to A.Hurns ran ob at CIN 35 for 9 yards. **P8** 1-10-CIN 35 (10:55) B.Bortles pass incomplete deep left to M.Lewis [G.Atkins]. 2-10-CIN 35 (10:47) (Shotgun) C.Ivory up the middle to CIN 21 for 14 yards (D.Dennard; N.Vigil). R9 1-10-CIN 21 (10:01) B.Bortles pass short left to M.Lee to CIN 20 for 1 yard (N.Vigil). 2-9-CIN 20 (9:24) T.Yeldon up the middle to CIN 15 for 5 yards (G.Iloka). Timeout #1 by JAX at 08:36. 3-4-CIN 15 (8:36) (Shotgun) B.Bortles pass short left to M.Lee to CIN 10 for 5 yards (A.Jones). P10 1-10-CIN 10 (7:49) (Shotgun) B.Bortles pass short middle to C.Ivory to CIN 3 for 7 yards (D.Kirkpatrick). 2-3-CIN 3 (7:06) (Shotgun) B.Bortles pass incomplete short left to M.Lee. 3-3-CIN 3 (7:01) (Shotgun) B.Bortles pass short left to M.Lee for 3 yards, TOUCHDOWN. P11 J.Lambo extra point is GOOD, Center-M.Overton, Holder-B.Nortman. CIN 0 JAX 10, 15 plays, 96 yards, 7:55 drive, 8:03 elapsed J.Lambo kicks 61 yards from JAX 35 to CIN 4. A.Erickson to CIN 20 for 16 yards (A.Benn). Cincinnati Bengals at 6:57, (1st play from scrimmage 6:53) 1-10-CIN 20 (6:53) (Shotgun) J.Mixon left end to CIN 22 for 2 yards (M.Dareus). 2-8-CIN 22 (6:13) A.Dalton pass deep middle to T.Kroft to JAX 19 for 59 yards (P.Posluszny). Р3 (5:40) (Shotgun) A.Dalton pass short right to J.Mixon to JAX 9 for 10 yards (P.Posluszny). P4 1-10-JAX 19 1-9-JAX 9 (5:01) (Shotgun) J.Mixon up the middle to JAX 7 for 2 yards (M.Dareus). Timeout #1 by CIN at 04:18. 2-7-JAX 7 (4:18) (Shotgun) J.Mixon right end for 7 yards, TOUCHDOWN. R5 PENALTY on CIN-A.Smith, Unsportsmanlike Conduct, 15 yards, enforced between downs. The Replay Official reviewed the runner broke the plane ruling, and the play was Upheld. The ruling on the field stands. M.Koehn extra point is GOOD, Center-C.Harris, Holder-K.Huber. CIN 7 JAX 10, 5 plays, 80 yards, 2:44 drive, 10:47 elapsed M.Koehn kicks 74 yards from CIN 20 to JAX 6. C.Grant to JAX 43 for 37 yards (M.Koehn). PENALTY on JAX-B.Brown, Offensive Holding, 10 yards, enforced at JAX 35. Jacksonville Jaguars at 4:13, (1st play from scrimmage 4:04) 1-10-JAX 25 (4:04) (Shotgun) C.Ivory up the middle to JAX 30 for 5 yards (S.Williams). 2-5-JAX 30 (3:34) C.Ivory up the middle to JAX 28 for -2 yards (C.Dunlap). PENALTY on CIN-A.Billings, Defensive Holding, 5 yards, enforced at JAX 30 - No Play. X12 (3:16) C.Ivory left end to JAX 37 for 2 yards (G.Atkins). 1-10-JAX 35 2-8-JAX 37 (2:39) (Shotgun) B.Bortles pass incomplete deep right to M.Lee. 3-8-JAX 37 (2:32) (Shotgun) B.Bortles pass short right to M.Lewis to JAX 45 for 8 yards (D.Dennard). P13 Two-Minute Warning 1-10-JAX 45 (2:00) B.Bortles pass incomplete short right. 2-10-JAX 45 (1:53) (Shotgun) B.Bortles pass short right to J.O'Shaughnessy to CIN 49 for 6 yards (D.Kirkpatrick). 3-4-CIN 49 (1:22) (Shotgun) B.Bortles pass short middle to T.Yeldon to CIN 44 for 5 yards (N.Vigil). P14 (:57) (No Huddle, Shotgun) B.Bortles pass incomplete short middle to T.Yeldon. 1-10-CIN 44

2-10-CIN 44

3-10-CIN 44

(:53) (Shotgun) B.Bortles pass incomplete deep middle to M.Lee.

Timeout #2 by CIN at 00:28.

(:47) (Shotgun) B.Bortles pass short middle to T.Yeldon to CIN 38 for 6 yards (N.Vigil).

4-4-CIN 38

(:28) J.Lambo 56 yard field goal is GOOD, Center-M.Overton, Holder-B.Nortman.

CIN 7 JAX 13, 11 plays, 37 yards, 1 penalty, 3:50 drive, 14:37 elapsed

J.Lambo kicks 60 yards from JAX 35 to CIN 5. A.Erickson to CIN 21 for 16 yards (L.McCray).

Cincinnati Bengals at 0:23, (1st play from scrimmage 0:18)

1-10-CIN 21 (:18) J.Mixon up the middle to CIN 22 for 1 yard (M.Jackson).

Penalty on CIN-A.Green, Disqualification, offsetting. Penalty on JAX-J.Ramsey, Disqualification, offsetting.

2-9-CIN 22 (:10) A.Dalton kneels to CIN 21 for -1 yards.

END OF QUARTER		Time			owns		Efficiencies	
	Score	Poss	R	P	\mathbf{X}	T	3 Down	4 Down
Cincinnati Bengals	7	3:15	1	2	0	3	0/0	0/0
Jacksonville Jaguars	13	11:45	1	7	1	9	6/7	0/0

Third Quarter **Play By Play** 11/5/2017

CIN elects to Receive, and JAX elects to defend the North goal.

J.Lambo kicks 67 yards from JAX 35 to CIN -2. A.Erickson to CIN 16 for 18 yards (J.Mickens).

Cincinnati Bengals at 15:00), (1st play from	scrimmage 14:55)

1-10-CIN 16	(14:55) A.Dalton pass short right to B.LaFell pushed ob at CIN 25 for 9 yards (A.Colvin).	
2-1-CIN 25	(14:36) J.Mixon up the middle to CIN 27 for 2 yards (B.Church).	R6
1-10-CIN 27	(13:58) A.Dalton pass short right to T.Kroft to CIN 47 for 20 yards (T.Gipson).	P7
1-10-CIN 47	(13:30) (No Huddle, Shotgun) J.Mixon up the middle to CIN 46 for -1 yards (T.Smith).	

2-11-CIN 46 (12:53) J.Mixon up the middle to JAX 48 for 6 yards (B.Church).

3-5-JAX 48 (12:11) (Shotgun) A.Dalton scrambles left end ran ob at JAX 45 for 3 yards (M.Jack).

PENALTY on CIN-C.Ogbuehi, Offensive Holding, 10 yards, enforced at JAX 48 - No Play.

3-15-CIN 42 (11:50) A.Dalton pass incomplete short middle to J.Malone.

Penalty on CIN-A.Smith, Illegal Use of Hands, declined.

4-15-CIN 42 (11:44) K.Huber punts 45 yards to JAX 13, Center-C.Harris, downed by CIN-C.Core.

Jacksonville Jaguars at 11:30

1-10-JAX 49

1-10-JAX 13	(11:30) B.Bortles pass incomplete short right to M.Lee.	
	PENALTY on CIN-D.Kirkpatrick, Defensive Pass Interference, 12 yards, enforced at JAX 13 - No Play.	X15
1-10-JAX 25	(11:25) C.Ivory up the middle to JAX 27 for 2 yards (D.Kirkpatrick).	

2-8-JAX 27 (10:33) (Shotgun) C.Grant left end to JAX 38 for 11 yards (A.Jones).

R16

1-10-JAX 38 (9:59) (Shotgun) B.Bortles left end pushed ob at JAX 44 for 6 yards (C.Fejedelem).

2-4-JAX 44 (9:28) T. Yeldon up the middle to JAX 49 for 5 yards (V.Rey). R17

> (8:59) B.Bortles pass deep middle to M.Lee to CIN 32 for 19 yards (A.Jones). PENALTY on CIN-A.Jones, Face Mask (15 Yards), 15 yards, enforced at CIN 32.

X19

P18

1-10-CIN 17 (8:26) B.Bortles pass incomplete short middle to C.Ivory.

2-10-CIN 17 (8:21) (Shotgun) C.Ivory up the middle to CIN 9 for 8 yards (G.Iloka).

3-2-CIN 9 (7:40) (Shotgun) T. Yeldon up the middle to CIN 8 for 1 yard (C.Dunlap).

4-1-CIN 8 (6:55) J.Lambo 25 yard field goal is GOOD, Center-M.Overton, Holder-B.Nortman.

CIN 7 JAX 16, 9 plays, 79 yards, 2 penalties, 4:39 drive, 8:09 elapsed

J.Lambo kicks 62 yards from JAX 35 to CIN 3. A.Erickson to CIN 35 for 32 yards (D.Payne).

Cincinnati Bengals at 6:51, (1st play from scrimmage 6:43)

1-10-CIN 35	(6:43) G.Bernard up the middle to CIN 34 for -1 yards (B.Church; T.Smith).
2-11-CIN 34	(6:04) (Shotgun) A.Dalton sacked at CIN 25 for -9 yards (M.Jackson).
3-20-CIN 25	(5:25) (Shotgun) A.Dalton pass short left to G.Bernard to CIN 20 for -5 yards (C.Campbell).
4-25-CIN 20	(4:44) K.Huber punts 53 yards to JAX 27, Center-C.Harris. J.Mickens to JAX 29 for 2 yards. Lateral to C.Grant to 50 for 21 yards (A.Erickson).
	PENALTY on JAX-A.Benn, Illegal Block Above the Waist, 10 yards, enforced at JAX 35.

Jacksonville Jaguars at 4:26

1-10-JAX 25	(4:26) C.Ivory left end to JAX 33 for 8 yards (G.Iloka).	
2-2-JAX 33	(3:48) (Shotgun) C.Grant up the middle to JAX 34 for 1 yard (V.Burfict).	
3-1-JAX 34	(3:07) (Shotgun) B.Bortles pass short right to A.Hurns to JAX 43 for 9 yards (D.Dennard).	P20
<u>1-10-JAX 43</u>	(2:39) T.Yeldon up the middle to JAX 45 for 2 yards (G.Atkins).	
2-8-JAX 45	(2:07) (Shotgun) T.Yeldon up the middle to JAX 48 for 3 yards (V.Rey; N.Vigil).	
3-5-JAX 48	(1:27) (Shotgun) B.Bortles pass incomplete short right to K.Cole.	

4-5-JAX 48 (1:23) B.Nortman punts 45 yards to CIN 7, Center-M.Overton, fair catch by A.Erickson.

Penalty on JAX, Illegal Formation, declined.

PENALTY on JAX-M.Overton, Offensive Holding, 10 yards, enforced at JAX 48 - No Play.

4-15-JAX 38 (1:13) B.Nortman punts 62 yards to end zone, Center-M.Overton, Touchback.

PENALTY on CIN-C.Fejedelem, Offensive Holding, 10 yards, enforced at CIN 20.

Cincinnati Bengals at 1:06

1-10-CIN 10	(1:06) (Shotgun) A.Dalton pass short right to G.Bernard to CIN 13 for 3 yards (P.Posluszny) [M.Dareus].
-------------	---

PENALTY on CIN-R.Bodine, Offensive Holding, 5 yards, enforced at CIN 10 - No Play.

1-15-CIN 5 (:35) A.Dalton pass incomplete short middle to J.Mixon (T.Smith).

2-15-CIN 5 (:29) (Shotgun) J.Mixon up the middle to CIN 11 for 6 yards (M.Dareus). Cincinnati Bengals vs Jacksonville Jaguars at EverBank Field

END OF QUARTER		Time	First Downs				Efficiencies		
	Score	Poss	R	P	\mathbf{X}	T	3 Down	4 Down	
Cincinnati Bengals	7	7:01	1	1	0	2	0/2	0/0	
Jacksonville Jaguars	16	7:59	2	2	2	6	1/3	0/0	

Fourth Quarter Play By Play 11/5/2017

Cincinnati Bengals continued.

3-9-CIN 11 (15:00) (Shotgun) A.Dalton pass incomplete deep left to J.Malone.

4-9-CIN 11 (14:54) K.Huber punts 52 yards to JAX 37, Center-C.Harris. J.Mickens for 63 yards, TOUCHDOWN.

Jacksonville Jaguars at 14:35

J.Lambo extra point is GOOD, Center-M.Overton, Holder-B.Nortman.

CIN 7 J	AX 23, 0 plays, 63 yards, 0:00 drive , 0:25 elapsed

J.Lambo kicks 60 yards from JAX 35 to CIN 5. A.Erickson to CIN 26 for 21 yards (B.Brown).

Cincinnati Bengals at 14:35, (1st play from scrimmage 14:29)

1-	10-CIN 26	(14:29) A.Dalton pass short right to B.LaFell ran ob at CIN 45 for 19 yards.	P8
<u>1-</u>	10-CIN 45	(13:49) (Shotgun) J.Mixon right guard to CIN 39 for -6 yards (Y.Ngakoue).	
2-	16-CIN 39	(13:04) (Shotgun) A.Dalton sacked at CIN 31 for -8 yards (C.Campbell). JAX-Y.Ngakoue was injured during the play.	
3-	24-CIN 31	(12:41) (Shotgun) A.Dalton pass incomplete deep left to J.Malone.	
4-	24-CIN 31	(12:35) K.Huber punts 54 yards to JAX 15, Center-C.Harris. J.Mickens to JAX 32 for 17 yards (A.Erickson).	

Jacksonville Jaguars at 12:25

ou	ckson vine saguars	ttt 1m.mc	
	1-10-JAX 32	(12:25) C.Ivory up the middle to JAX 36 for 4 yards (N.Vigil).	
	2-6-JAX 36	(11:45) B.Bortles pass incomplete short left to M.Lewis.	
	3-6-JAX 36	(11:40) (Shotgun) B.Bortles pass short left to M.Lee to JAX 45 for 9 yards (A.Jones).	P21
	<u>1-10-JAX 45</u>	(11:01) B.Bortles pass incomplete deep right to A.Hurns.	
	2-10-JAX 45	(10:54) (Shotgun) B.Bortles pass short right to M.Lee to CIN 47 for 8 yards (D.Kirkpatrick).	
	3-2-CIN 47	(10:25) (Shotgun) B.Bortles pass incomplete short right to T.Yeldon.	
	4-2-CIN 47	(10:16) B.Nortman punts 32 yards to CIN 15, Center-M.Overton, fair catch by A.Erickson.	

Cincinnati Bengals at 10:10

1-10-CIN 15	(10:10) A.Dalton pass incomplete short left to C.Uzomah (L.McCray).
2-10-CIN 15	(10:07) (Shotgun) A.Dalton pass short middle to J.Mixon to CIN 15 for no gain (Y.Ngakoue).
3-10-CIN 15	(9:22) (Shotgun) A.Dalton pass incomplete deep right to A.Erickson.
4-10-CIN 15	(9:17) K.Huber punts 55 yards to JAX 30, Center-C.Harris, downed by CIN-C.Harris.

(9:06) C.Ivory up the middle to JAX 28 for -2 yards (J.Willis).

(2:32) C.Ivory up the middle to CIN 11 for no gain (R.Glasgow).

Jacksonville Jaguars at 9:06

1-10-JAX 30

2-12-JAX 28	(8:22) (Shotgun) B.Bortles left end to JAX 33 for 5 yards (M.Johnson).	
3-7-JAX 33	(7:44) (Shotgun) B.Bortles pass short right to A.Hurns to JAX 46 for 13 yards (D.Dennard).	P22
<u>1-10-JAX 46</u>	(6:58) B.Bortles pass short right to T.Bohanon to CIN 48 for 6 yards (G.Iloka).	
2-4-CIN 48	(6:17) T.Yeldon left end to CIN 33 for 15 yards (J.Shaw).	R23
<u>1-10-CIN 33</u>	(5:29) (Shotgun) T.Yeldon left guard to CIN 28 for 5 yards (A.Jones).	
2-5-CIN 28	(4:42) B.Bortles left end to CIN 21 for 7 yards.	R24

2-5-CIN 28 (4:42) B.Bortles left end to CIN 21 for 7 yards.

<u>1-10-CIN 21</u>	(3:58) (Shotgun) T.Yeldon up the middle to CIN 16 for 5 yards (G.Iloka).	
2-5-CIN 16	(3:16) (Shotgun) C.Ivory right guard to CIN 11 for 5 yards (D.Dennard).	R25

1-10-CIN 11 Two-Minute Warning

2-10-CIN 11	(2:00) C.Ivory left end to CIN 10 for 1 yard (V.Burfict).	
	PENALTY on CIN-V.Burfict, Face Mask (15 Yards), 5 yards, enforced at CIN 10.	X26

<u>1-5-CIN 5</u>	(1:53) C.Ivory up th	e middle to CIN 4 for 1	yard (G.Iloka).
------------------	----------------------	-------------------------	-----------------

Timeout #1 by CIN at 01:35.

2-4-CIN 4	(1:35) C.Ivory up the middle to CIN 3 for 1 yard (M.Johnson).
-----------	---

3-3-CIN 3 (:55) C.Ivory right guard to CIN 1 for 2 yards (V.Rey).

Timeout #1 by JAX at 00:35.

4-1-CIN 1 (:35) (Run formation) PENALTY on JAX-J.Wells, False Start, 5 yards, enforced at CIN 1 - No Play.

4-6-CIN 6 (:35) B.Bortles kneels to CIN 7 for -1 yards.

Cincinnati Bengals at 0:33

1-10-CIN 7 (:33) A.Dalton kneels to CIN 6 for -1 yards. Cincinnati Bengals vs Jacksonville Jaguars at EverBank Field

END OF QUARTER	Time		First Downs				Efficiencies	
	Score	Poss	R	P	\mathbf{X}	T	3 Down	4 Down
Cincinnati Bengals	7	4:12	0	1	0	1	0/3	0/0
Jacksonville Jaguars	23	10:48	3	2	1	6	2/4	0/1

Miscellaneous Statistics Report

Cincinnati Bengals vs Jacksonville Jaguars 11/5/2017 at EverBank Field

Ten Longest	Dlave	for Cin	cinnati	Rongale
ien Londest	Plavs	tor Lin	cınnatı	Bendais

Yards	Qtr	Play Start	Play Description
59	2	2-8-CIN 22	(6:13) A.Dalton pass deep middle to T.Kroft to JAX 19 for 59 yards (P.Posluszny).
20	3	1-10-CIN 27	(13:58) A.Dalton pass short right to T.Kroft to CIN 47 for 20 yards (T.Gipson).
19	4	1-10-CIN 26	(14:29) A.Dalton pass short right to B.LaFell ran ob at CIN 45 for 19 yards.
18	1	1-10-CIN 25	(9:20) J.Mixon up the middle to CIN 28 for 3 yards (T.Smith). PENALTY on JAX-Y.Ngakoue, Unsportsmanlike Conduct, 15 yards, enforced at CIN 28.
13	1	3-3-CIN 34	(1:45) (Shotgun) A.Dalton pass short middle to J.Malone to CIN 47 for 13 yards (T.Gipson).
10	2	1-10-JAX 19	(5:40) (Shotgun) A.Dalton pass short right to J.Mixon to JAX 9 for 10 yards (P.Posluszny).
9	3	1-10-CIN 16	(14:55) A.Dalton pass short right to B.LaFell pushed ob at CIN 25 for 9 yards (A.Colvin).
7	1	1-10-CIN 27	(2:28) J.Mixon right guard to CIN 34 for 7 yards (B.Church; T.Smith).
7	2	2-7-JAX 7	(4:18) (Shotgun) J.Mixon right end for 7 yards, TOUCHDOWN. PENALTY on CIN-A.Smith, Unsportsmanlike Conduct, 15 yards, enforced between downs. The Replay Official reviewed the runner broke the plane ruling, and the play was Upheld. The ruling on the field stands.
6	1	3-9-CIN 48	(:11) (Shotgun) A.Dalton pass short right to A.Green pushed ob at JAX 46 for 6 yards (J.Ramsey).

Ten Longest Plays for Jacksonville Jaguars

Yards	Qtr	Play Start	Play Description
37	1	2-5-JAX 20	(6:00) (Shotgun) B.Bortles pass deep right to M.Lewis ran ob at CIN 43 for 37 yards (D.Dennard).
34	3	1-10-JAX 49	(8:59) B.Bortles pass deep middle to M.Lee to CIN 32 for 19 yards (A.Jones).
29	2	1-10-JAX 21	(13:24) (Shotgun) B.Bortles pass short right to C.Ivory to 50 for 29 yards (N.Vigil).
28	1	3-12-CIN 45	(4:10) (Shotgun) B.Bortles pass short middle to K.Cole to CIN 17 for 28 yards (J.Shaw).
19	1	3-6-CIN 46	(10:39) (Shotgun) B.Bortles pass short middle to M.Lee ran ob at CIN 27 for 19 yards (S.Williams) [C.Lawson].
15	4	2-4-CIN 48	(6:17) T.Yeldon left end to CIN 33 for 15 yards (J.Shaw).
14	2	2-10-CIN 35	(10:47) (Shotgun) C.Ivory up the middle to CIN 21 for 14 yards (D.Dennard; N.Vigil).
13	4	3-7-JAX 33	(7:44) (Shotgun) B.Bortles pass short right to A.Hurns to JAX 46 for 13 yards (D.Dennard).
12	1	2-7-JAX 28	(14:30) (Shotgun) B.Bortles pass short middle to K.Cole to JAX 40 for 12 yards (V.Burfict).
11	2	3-4-JAX 10	(14:03) (Shotqun) B.Bortles pass short middle to M.Lee to JAX 21 for 11 yards (D.Kirkpatrick) [V.Burfict].

Touchdown Sco	oring Information	Offense	Defense	Special Teams
VISITOR	Cincinnati Bengals	1	0	0
HOME	Jacksonville Jaguars	1	0	1

Player Scoring Information

Club	Player	TD	Rush TD	Rec K TD	O TD	Punt In TD	t TD	Fum TD	Misc TD	FG	ХP	2Pt Rush	2Pt Rec	Sfty	Points
CIN	J.Mixon	0	1	0	0	0	0	0	0	0	0	0	0	0	6
CIN	M.Koehn	0	0	0	0	0	0	0	0	0	1	0	0	0	1
JAX	J.Lambo	0	0	0	0	0	0	0	0	3	2	0	0	0	11
JAX	M.Lee	0	0	1	0	0	0	0	0	0	0	0	0	0	6
JAX	J.Mickens	0	0	0	0	1	0	0	0	0	0	0	0	0	6

Possession Detail	First H	alf	Second I	Half	Game	2
	Visitor	Home	Visitor	Home	Visitor	Home
Largest Lead	0	10	0	16	0	16
Drives Leading	0	2	0	4	0	6
Time of Possession Leading	0:00	11:45	0:00	18:47	0:00	30:32
Largest Deficit	-10	0	-16	0	-16	0
Drives Trailing	3	0	6	0	9	0
Time of Possession Trailing	5:49	0:00	11:13	0:00	17:02	0:00
Times Score Tied Up		0		0		0
Lead Changes		1		0		1

Playtime Percentage

Percent of playtime per player on offense, defense and special teams

	Cin	<i>Perc</i> cinnati Ben		me per play	ver on	offense, defense and s	•		lle Jagı	uars			
		Offense	Defense	Special T	Гeams			Offe	ense	Def	ense	Special	Teams
C Ogbuehi	Т	39 100%		1	4%	P Omameh	G	80	100%			5	21%
T Kroft	TE	39 100%		1	4%	B Linder	С	80	100%			5	21%
T Hopkins	G	39 100%		1	4%	T Shatley	С	80	100%			5	21%
C Boling	G	39 100%		1	4%	B Bortles	QB	80	100%				
R Bodine	С	39 100%				J Parnell	Т	79	99%			5	21%
A Dalton	QB	39 100%				C Robinson	Т	76	95%				
B LaFell	WR	38 97%				A Hurns	WR	71	89%				
J Malone	WR	31 79%				M Lee	WR	66	82%				
A Smith	Т	29 74%		1	4%	M Lewis	TE	62	78%			5	21%
J Mixon	RB	28 72%				K Cole	WR	49	61%				
A Green	WR	15 38%				C Ivory	RB	39	49%				
A Erickson	WR	13 33%		13	54%	B Koyack	TE	37	46%				
C Uzomah	TE	11 28%		8		T Yeldon	RB	35	44%				
G Bernard	RB	11 28%		3	12%	T Bohanon	FB	22	28%			5	21%
J Fisher	T 	10 26%				J Wells	Т	8	10%			5	21%
R Hewitt	TE	6 15%		16	67%	C Grant	RB	6	8%			7	29%
C Core	WR	2 5%		14	58%	J O'Shaughnessy	TE	5	6%			16	67%
C Carter	TE	1 3%	00 1000/	18	75%	J Mickens	WR	3	4%			13	54%
N Vigil	LB		80 100%	11	46%	A Benn	WR	2	2%			16	67%
V Burfict	LB		74 92%	0	220/	B Church	SS			39	100%	6	25%
G Iloka	FS		73 91%	8	33%	A Bouye	СВ			39	100%	3	12%
D Kirkpatrick	CB		65 81%	F	210/	T Smith	LB			39	100%	3	12%
M Johnson G Atkins	DE DT		56 70% 56 70%	5	21%	T Gipson	FS			38	97%	3	12%
C Dunlap	DE		54 68%	5	21%	M Jack	LB			37	95%	3	12%
A Jones	CB		48 60%	3	2170	C Campbell	DE			33	85%	8	33%
A Billings	NT		48 60%			A Colvin	СВ			33	85%	6	25%
D Dennard	СВ		42 52%	6	25%	Y Ngakoue	DE			31	79%	3	12%
R Glasgow	DT		39 49%	6	25%	M Jackson	DT			30	77%		
J Shaw	СВ		38 48%	12	50%	A Jones	NT			20	51%	5	21%
W Jackson	СВ		38 48%	4	17%	P Posluszny	LB			17	44%	5	21%
V Rey	LB		37 46%	19	79%	J Ramsey	СВ			16	41%	1	4%
S Williams	SS		32 40%			D Fowler	DE			14	36%		
C Smith	DE		26 32%	5	21%	J Myrick	СВ			13	33%	5	21%
J Willis	DE		25 31%	8	33%	M Dareus	DT			12	31%		
C Lawson	LB		17 21%	12	50%	E Ankou	NT			7	18%	3	12%
C Fejedelem	FS		16 20%	22	92%	D Smoot	DE			6	15%	14	58%
J Evans	LB		6 8%	18	75%	L McCray	LB			3	8%	16	67%
P Sims	NT		6 8%			J Wilson	SS			1	3%	13	54%
H Nickerson	LB		4 5%	18	75%	P Thompson	FS					16	67%
C Harris	LS			8	33%	D Payne	LB					16	67%
K Huber	Р			8	33%	B Brown	LB					16	67%
K Russell	СВ			8	33%	J Lambo	K					11	46%
M Koehn	K			3	12%		Р					8	33%
T Johnson	С			1	4%	M Overton	LS					8	33%



TEAM GAME-BY-GAME STATISTICS REGULAR SEASON WEEK 10 VS. LOS ANGELES CHARGERS

JACKSONVILLE JAGUARS 1995 OFFENSE GAME-BY-GAME

	T.O.P.	24:16	29:58	27:48	56/09	25/52	32/06	31:10	32:24	28:36	25:57	31:00	30:26	28:43	31:18	23:59	28:08	28:37
	2PT FGs	- 1/2	- 1/1	- 1/1	0/0 -	- 1/1	- 2/2	- 2/4	- 1/1	0/0 -	- 3/3	0/1 1/1	- 2/4	0/1 1/1	- 1/2	- 0/1	1/1 3/3	1/3 20/27
	PAT	0/0	2/2	1/1	2/2	2/2	2/2	3/3	2/3	1/1	3/3	1/1	1/1	2/2	4/4	0/0	1/1	27/28
	s Rt Sfty	0 0	0 0	0 0	0 0	0 0	0 0	0 0	1 0	0 0	0 0	0 0	0 0	2 0	0 0	0 0	0 0	19 3 0
	Rn Ps	0 0	1 1	0 1	0 2	1 1	1 1	0	1 1	0 1	2 1	1 1	0 1	0 1	1 3	0 0	1 1	9 1
Tot.	₽	0	7	1	2	7	7	ĸ	æ	1	3	2	1	3	4	0	7	31
1. Tot.	Pts.	æ	17	10	14	17	20	27	23	7	30	16	13	23	31	0	24	3 275
FUM.	Lost	2-1	1-1	3-2	0-0	2-2	1-0	0-0	2-1	2-1	2-1	1-0	4-1	1-1	1-1	1-1	0-0	70 23-13
PEN.	Yards	6-30	7-59	8-44	8-52	7-58	2-86	8-51	10-64	8-67	9-75	6-42	8-104	10-67	6-55	8-67	7-49	121-970
PUNTS	Avg.	8-43.1	6-41.5	6-46.5	8-45.4	5-46.2	8-48.5	1-55.0	3-37.0	9-41.0	3-46.3	6-41.8	4-46.0	5-43.2	2-42.5	3-45.3	5-38.0	82-43.8
	ᆵ	1	1	1	0	1	0	1	1	0	1	1	1	1	1	4	0	15
	Cmp./	10/	12/	15/	16/	15/	17/	30/	16/	18/	13/	24/	18/	15/	797	13/	17/	275/
(5	Att./	797	30/	33/	767	72/	30/	48/	787	33/	20/	33/	34/	787	39/	787	767	495/
PASSING	Gross	69	179	138	156	174	189	302	164	189	121	273	245	198	312	160	275	3,144
	Sacks	4-24	7-39	6-33	5-31	3-23	4-18	1-14	1-8	7-44	3-16	3-10	4-28	3-7	2-14	3-34	1-7	57-354
	ı,		0	2	2	1	1	8	9	2	2	æ	7	П	∞	9	8	2,790
	. Net	45	140	105	125	151	171	288	156	145	105	263	217	191	298	126	268	2,7
JING	. Avg.	4.6	4.1	4.2	3.3	3.4	3.3	5.3	3.5	4.2	5.8	3.8	3.9	3.3	5.0	5.5	3.9	4.2
RUSHING	Yards Att.	22	29	35	23	20	29	23	45	20	28	23	20	21	25	20	27	5 410
	Yard	101	119	146	9/	89	96	121	159	84	161	87	78	69	126	109	105	1,705
TOT. OFFENSE	s Avg.	2.8	3.9	3.4	3.5	4.4	4.2	5.7	4.3	3.8	5.2	5.9	5.1	5.0	6.4	4.6	6.5	4.7
OT. 0	Yards Plays	52	99	74	22	20	63	72	74	09	51	29	28	52	99	51	57	962
-	Yards	146	259	251	201	219	267	409	315	229	266	350	295	260	424	235	373	4,495
3 RD	DOWN	2/12	7/17	7/17	5/15	1/8	3/14	6/13	12/17	2/14	2/7	5/13	4/12	3/12	7/13	5/11	3/10	74/205
SN	Pen	0	1	æ	1	4	1	ĸ	ж	1	æ	1	1	0	4	7	1	59
FIRST DOWNS	Pass	4	∞	9	10	7	10	16	6	6	9	12	13	11	16	9	11	154
FIRST	Run	9	2	11	7	2	9	7	12	4	10	9	4	7	7	7	9	100
	Tot	10	14	20	13	16	17	56	24	14	19	19	18	13	27	15	18	2 283
		Ξ	三	Ξ	Ξ	_	≥	Ξ	≥	Ξ	Ξ	Ξ	三	Ξ	Ξ	Ξ	⅀	4-12
	Wk. Date Opp	1 9/3 vs HOU	2 9/10 at CIN	3 9/17 at NYJ	4 9/24 vs GB	5 10/1 at HOU	6 10/8 vs PIT	7 10/15 vs CHI	8 10/22 at CLE	9 10/29 at PIT	11 11/12 vs SEA	12 11/19 at TB	13 11/26 vs CIN	14 12/ 3 at DEN	15 12/10 vs IND	16 12/17 at DET	17 12/24 vs CLE	Totals

JACKSONVILLE JAGUARS 1995 DEFENSE GAME-BY-GAME

	.O.P.	5:44	2:02	2:12	3:51	4:08	7:54	8:50	7:36	1:24	4:05	59:00	9:34	1:17	8:42	5:01	1:52	31:23
	FGs T	1/1 3	,	,	,	,	•	•	•	,	,	1/1 2	•	1/1 3	•	,	(1)	27/31 3
	2PT F(- 1/	- 1/	- 2/	- 1/	- 3/	- 3/	- 3/	0/1 3/	- 1/	- 1/	- 1/	- 1/	- 1/	- 2/	- 3/	0 -	0/1 2
	PAT	1/1	3/3	3/3	3/3	1/1	1/1	3/3	0/0	3/3	9/9	2/2	2/2	4/4	2/2	2/2	3/3	45/45
	Rt Sfty	0 (0 0	0 (0 (0 (0 (0 (0 (0 (1	0 0	0 0	0 (0 1	0 (0 (0 1
	Ps		7	3	7			3		7	7	0		4	7	7		28 3
Tot.	TD Rn	1 0	3 1	3 0	3 1	1 0	1 0	3 0	1 0	3 1	6 4	2 2	2 1	4	5 2	5 3	3 2	46 17
Tot:	Pts.	10	54	27	54	16	16	30	15	54	47	17	17	31	41	4	21	404
FUM.	Lost	3-1	2-5	0-0	2-0	3-5	3-1	0-0	2-5	2-1	1-0	0-0	0-0	2-5	0-0	1-1	1-1	22-11
PEN.	Yards	10-69	6-49	5-46	9-70	7-70	5-35	4-46	99-9	6-29	10-129	2-20	14-98	2-10	6-72	3-51	7-70	102-958
PUNTS	Avg.	9-44.4	4-40.3	5-39.0	4-49.0	4-44.8	5-42.0	1-29.0	2-40.5	6-37.2	3-48.0	6-45.5	4-42.8	3-29.0	2-43.0	1-28.0	2-50.5	61-42.0
	/ Int	0	0	П	П	1	0	0	7	0	1	0	33	П	0	0	33	13
	Cmp.	13/	70/	72/	70/	72/	19/	17/	70/	17/	18/	/6	19/	22/	/6	19/	78/	304/
<u>9</u>	Att./	23/	30/	43/	30/	47/	35/	767	34/	25/	31/	70/	39/	34/	16/	78/	45/	209/
PASSING	Gross	80	247	296	202	225	282	245	299	178	244	103	210	286	129	233	325	3,584
	Sacks	0-0	3-19	0-0	2-9	2-19	0-0	0-0	1-1	0-0	5-9	1-2	0-0	0-0	1-1	2-3	3-9	17-72
	Net	80	228	296	193	206	282	245	298	178	235	101	210	286	128	230	316	3,512
_O	Avg.	3.9	3.9	3.0	4.4	3.3	3.0	4.1	3.7	4.2	6.2	4.4	4.2	3.4	2.6	3.8	4.8	4.0
RUSHING	Att.	41	30	56	29	28	23	33	24	33	40	33	27	33	35	41	28	504
~	Yards	160	118	79	129	91	89	135	68	138	246	145	113	111	91	156	134	2,003
NSE	Avg.	3.8	5.5	5.4	5.3	3.9	0.9	6.1	9.9	5.4	9.9	4.6	4.9	5.9	4.2	5.4	5.9	5.4
TOT. OFFENSE	Plays	64	63	69	61	11	28	62	29	28	73	24	99	29	25	71	9/	1,030
2	Yards	240	346	375	322	297	350	380	387	316	481	246	323	397	219	386	450	5,515 1,030
3 RD	DOWN	6/16	6/14	7/15	9/16	11/19	3/13	8/14				2/9	6/13	8/13	8/13	7/14	9/17	107/222
SN	Pen	0	П	7	1	1	က	1	က	7	7	1	7	0	0	4	0	22
FIRST DOWNS	Pass	9	11	18	10	6	6	13	14	6	12	2	12	13	9	13	17	177
FIRST	Run	∞	2	3	2	6	4	6	8	6	12	11	7	7	6	11	6	121
	Ţ	14	17] 23	16	۷] 19	۷] 16] 23	۷] 20] 20] 26	17] 21] 20	15] 28	[w] 26	4-12 320
	۵)U	三 三	ر ا		[w]	<u></u>	=	E [V]	Ξ	A .	<u>~</u>	N N	N.				4
	Date Opp	9/ 3 vs HOL	9/10 at CIN	9/17 at NYJ	9/24 vs GB	.0/ 1 at HOU	.0/ 8 vs PIT	10/15 vs CHI	10/22 at CLE	.0/29 at PIT	11/12 vs SEA	11/19 at TB	11/26 vs CIN	12/ 3 at DEN	12/10 vs IND	12/17 at DET	12/24 vs CLE	
	Wk. Dai	6	9/1	9/1	9/5	10/	10/	10/1	10/2	10/2		12 11/1	13 11/2	14 12/	15 12/1	16 12/1	17 12/2	Totals
	\$	1	2	33	4	2	9	7	∞	6	11	17	H	1	11	ĭ	1.	ľ

JACKSONVILLE JAGUARS 1996 OFFENSE GAME-BY-GAME

	T.O.P.	35:06	31:15	31:41	24:58	34:59	37:19	26:57	41:34	28:24	26:27	33:21	35:25	27:22	30:44	30:35	30:43	***	33:06	32:24	34:43
	2PT FGs	- 1/1	- 2/3	- 1/1		- 1/1		1/1 2/2	0/0 -	0/0 -	1/2 3/3		1/1 2/3		- 3/4	- 2/3	- 4/4	96/06 9/3	- 3/4	- 3/3	- 2/2
	, PAT	3/3	3/3	0/0	2/2	3/3	1/1	1/1	2/2	3/3	1/1	0/0	2/2	1/1	2/2	2/2	1/1	72/72	3/3	3/3	%
	Rt Sfty	0 0	0 0	0 0	0 0	0 0	0 0	0 0	0 0	0 0	0 0	0 0	0 0	1 0	0 0	0 0	0 0	1 0	1 0	0	0
	Rn Ps	. 2	. 2	0	3	1	1	7	0	. 2	1	0	. 2	1	0	, 2	0	13 19		. 2	0
Ţot:	5	3 1	3	0	3	3 2	1 0	2 0	2 2	3 1	3	0	3	2 0	2 2	2 0	1 1	33 1	3	3	0
Tot.	Pts.	24	27	3	25	24	13	21	14	21	30	e	28	30	23	20	19	325	30	30	9
FUM.	Lost	1-0	2-1	1-0	2-1	2-1	3-2	2-0	2-1	2-0	1-1	5-2	1-0	1-0	1-1	2-0	0-0	29-10	0-0	0-0	3-2
PEN.	Yards	4-35	9-55	8-58	17-148	13-118	10-99	15-123	3-15	8-48	8-65	12-84	13-80	5-44	2-10	2-21	1-3	127-1006	6-42	3-18	4-23
PUNTS	Avg.	5-41.4									4-49.3				3-47.3	3-36.7	3-45.0	69-43.7		3-39.7	5-36.4
	'n.	2	2	2	1	1	0	0	2	2	1	2	2	0	0	0	0	20	7	0	7
	Cmp./	707	/27	/81	23/	15/	787	14/	37/	18/	24/	78/	787	21/	/21	/61	18/	323/	18/	/81	/ 02
	Att./	31/ 2	38/ 2	37/ 1	39/ 2	` '	35/ 2	` .	52/ 3	31/ 1	37/ 2	47/ 2	46/ 2	34/ 2	25/ 1	26/ 1	29/ 1	257/ 3	33/ 1	29/ 1	38/ 2
ASSING	Gross	212	302	217	432	14	20	48		215	24		908	26	172	231		4,367	39	245	6
2		•	,	•											` '					-	
	Sacks	4-1	2-4	3-1	2-1	3-1	1-9	5-3	2-1	4-2	6-22	9-2	2-1	1-0	3-7	3-1	3-8	50-257	2-1	2-5	1-2
	Net	194	298	201	413	199	241	217	420	189	332	161	292	356	165	218	214	4,110	225	240	188
NG	Avg.	3.3	3.4	3.3	5.6	4.7	4.1	3.1	3.5	5.3	4.3	4.3	3.0	2.9	3.3	4.3	4.5	3.8	5.3	9.6	3.1
RUSHING	Att.	36	21	21	11	38	34	23	33	28	20	18	27	23	35	31	32	431	32	36	33
	Yards	119	72	69	29	179	141	72	118	149	98	78	82	99	114	133	143	1,650	184	203	101
TOT. OFFENSE	s Avg.	4.4	6.1	4.4	8.5	5.6	5.5	5.7	6.2	5.4	9.9	3.4	2.0	7.3	4.4	5.9	5.6	8 5.5	2.8	9.9	4
JT. OF	Plays	71	61	61	52	89	70	51	87	63	63	71	75	28	63	09	64	1,038	2	29	22
7	Yards	313	370	270	442	378	382	289	538	338	418	239	374	422	279	351	357	5,760	409	443	588
3 RD	DOWN	10/16	1/6	2/13	5/14	8/14	6/15	5/14	11/14	5/13	4/12	3/13	9/16	3/11	6/14	5/12	4/11	87/208	7/17	8/15	5/14
٧s	Pen	33	1	33	0	1	က	1	7	1	7	4	7	0	3	1	0	27	0	7	0
FIRST DOWNS	Pass	12	18	6	11	11	12	7	24	10	17	14	16	16	∞	10	13	208	13	11	17
FIRST	Run	7	7	7	1	10	7	7	10	∞	3	7	2	3	∞	7	∞	06	2	6	9
	Tot	22	56	14	12	22	22	10	36	19	22	20	23	19	19	18	21	325	18	22	18
		\geq	Ξ	三	三	\geq	三	\geq	三	三	\geq	三	\geq	\geq	⅀	\geq	\geq	6-7	⅀	⅀	Ξ
	Wk. Date Opp	1 9/ 1 vs PIT	2 9/ 8 vs HOU	3 9/15 at OAK	4 9/22 at NE ot	5 9/29 vs CAR	6 10/6 at NO	7 10/13 vs NYJ	8 10/20 at STL	9 10/27 at CIN	11 11/10 vs BAL	12 11/17 at PIT	13 11/24 at BAL ot	14 12/ 1 vs CIN	15 12/8 at HOU	16 12/15 vs SEA	17 12/22 vs ATL	Totals	WC 12/28 at BUF	DIV 1/4 at DEN	AFC 1/12 at NE

JACKSONVILLE JAGUARS 1996 DEFENSE GAME-BY-GAME

		ш	IRST D	FIRST DOWNS	m		701.0	TOT. OFFENSE	щ	RUSH	JNG-			PASSING	Ŋġ			PUNTS	PEN.	FUM.	Tot:	Į						
Wk. Date Opp	-	Tot	Run		Ē	DOWN Ya	Yards Pla	Plays Avg	g. Yards	ds Att.	Avg	_		Gross		/ Cmp.	/ Int	Avg.	Yards	Lost	Pts.	₽	쮼	s Rt	t Sfty	PAT	2PT FGs	T.O.P.
1 9/ 1 vs PIT		13	∞	5 0	0 3-1.		7 52	3.6		25	4.0	98		107	23/	12/	1	6-39.5	7-40	2-1	6	0	0	0 (0	0/0	- 3/3	24:54
2 9/8 vs HOU						11 401	1 54				5.8	220		•	22/	14/	0	2-43.5	2-60	2-1	34	4	τ.	0 8	0	4/4		28:45
3 9/15 at OAK											4.5	197		200	777	18/	2	5-42.4	10-90	3-1	17	7	0	1	0	2/2	- 1/1	28:19
4 9/22 at NE ot							3 79				4.0	230			7	72/	1	2-38.0	08-9	1-1	78	7	1	0 1	0	1/2		37:38
											2.7	215			37/	17/	0	7-43.1	7-41	4-2	14	7	0	0	0	1/2		25:01
6 10/ 6 at NO												161			•	15/	1	6-36.7	10-68	0-0	17	7	1	0 1	0	2/2		22:41
7 10/13 vs NYJ											3.0	276				23/	2	4-48.5	3-25	1-0	17	7	0	0	0	2/2	- 1/2	33:03
8 10/20 at STL												121				6	1	5-48.6	7-55	2-0	17	7	0	1	0	2/2		18:26
9 10/27 at CIN																20/	0	6-47.7	5-33	0-0	78	4	7	0	0			31:36
11 11/10 vs BAL																17/	0	5-35.8	82-9	3-3	27	3	0	0 %	0			33:33
12 11/17 at PIT	三	15	6		0 7-15	198	8 59	3.4	108		3.4			109	25/	//	1	6-39.8	95-9	1-0	28	4	7	7	0		- 0/1	26:39
13 11/24 at BAL ot																31/	0	3-42.3	7-109	2-2	25	7	1) 1	0			33:41
14 12/ 1 vs CIN											5.5	313			(1)	23/	7	3-34.3	5-25	0-0	27	m	0	0 %	0			32:38
15 12/ 8 at HOU											3.7	287			,	24/	1	3-44.3	4-45	4-3	17	7	1	0 1	0			29:16
16 12/15 vs SEA						14 306		4.9			5.5	147			,	16/	1	4-41.5	5-33	1-0	13	1	0	0 1	0			29:25
17 12/22 vs ATL		21	10		0 7-1	.2 309	9 58		3 146		4.7				797	17/	0		2-10	0-0	17	2	1 1	0 1	0			29:17
Totals			110	١.		93/211 5,0	2,095				4.0	3,314			-,	, 291/	13		97-800	26-14	332	37	6	24 4	0			
WC 12/28 at BUF		19	r.	14 (5-15	15 308	89 8				3.2	216			36/	777	1	5-43.2	6-39	4-2	27	m	1		0			
DIV 1/4 at DEN	⅀	21	7	13 1	1 6-12	12 351	1 60		9 126	21	9.0	225	1-1		38/	25/	0	5-42.6	8-64	1-0	27	4	7	0	0	1/2	1/2 0/0	27:36
AFC 1/12 at NE		13	9	7	, 2-1	13 234	4 59	4.0			3.0	161		178	33/	70/	1	6-39.7	2-5	2-1	70	7	1	1	0	2/2	- 2/3	25:17

JACKSONVILLE JAGUARS 1997 OFFENSE GAME-BY-GAME

	T.O.P.	31:59	39:39	33:55	24:52	30:37	23:30	56:36	24:20	33:24	23:46	32:53	24:06	35:11	32:29	31:33	28:25	29:40	19:01
	FGs	0/1	4/4	3/5	4/4	0/1	1/1	0/0	1/1	3/3	1/1	1/1	4/4	2/2	0/1	2/2	2/2	31/36	1/1
	2PT	•	٠	•	•	٠	٠	1/1	٠	•	٠	٠	•	•	0/1	•	•	1/2	٠
	PAT	4/4	4/4	3/3	0/0	3/3	2/2	2/2	2/2	3/3	3/3	2/2	2/2	2/2	2/2	2/2	2/2	41/41	2/2
	Rt Sfty	0	0	0	0	0	0	0	0	0	0	0	0	0	0	0	0	3 0	•
	Ps	5	0	1	0	3	0	3	2	1	1	1	1	1	2	0	2	20	0
ند	R	7	4	7	0	0	2	0	0	1	7	1	1	1	0	7	0	20	1
t. Tot.	5	4	4	3	0	3	2	8	7	3	3	7	7	7	3	7	7	4 43	7
A. Tot.	t Pts.	28	40	30	12	21	38	22	17	30	24	17	26	29	20	20	20	11 394	17
ΒŪ	Lost	1-1	1-1	0-0	0-0	1-0	2-1	0-0	3-0	1-1	1-1	2-5	2-2	0-0	2-5	0-0	1-0	.4 17-11	1-1
PEN.	Yards	11-64	9-71	4-35	2-68	5-40	7-35	10-98	11-69	9-65	5-39	4-58	5-41	11-122	9-63	3-35	3-11	110-914	9-54
PUNTS	Avg.	5-45.2	6-51.5	1-38.0	3-46.0	5-50.6	4-48.5	5-53.8	7-36.1	4-51.8	7-42.3	5-45.2	1-56.0	2-41.5	3-38.3	4-38.5	4-36.8	66-44.9	4-29.5
	벌	0	0	0	7	0	0	+	7	1	1	0	1	1	0	1	0	6	1
	Cmp./	23/	23/	25/	16/	14/	15/	21/	15/	17/	/6	757	70/	25/	25/	24/	19/	313/	18/
	Att./	767	35/	43/	31/	72/	70/	31/	31/	31/	21/	30/	33/	40/	42/	32/	78/	504/	32/
ASSING	Gross	317	252	328	153	164	163	242	214	169	199	267	286	317	251	317	283	3922	203
Δ.	Sacks	3-14	1-0	3-25	3-19	3-16	4-6	2-13	4-20	3-14	3-17	2-18	1-6	1-4	4-17	2-20	1-9	40-218	3-16
					_			_	_			_	_		_		_	04	
	. Net	303	252	303	134	148	157	229	194	155	182	249	280	313	234	297	274	3,704	187
BNII	. Avg	3.5	3.2	1.5	3.2	4.8	6.2	2.3	3.2	4.4	5.6	2.9	5.6	2.9	4	2.9	4.6	3.8	3.6
RUSHI	Yards Att.	31	39	26	22	33	24	18	23	31	27	36	24	31	27	31	31	0 454	14
	Yard	108	123	40	20	160	149	42	73	135	150	103	135	91	107	91	143	1,720	20
ENSE	Avg.	6.5	5.0	4.8	3.6	4.9	6.4	5.3	4.6	4.5	6.5	5.2	7.2	9.9	4.7	6.0	7.0	5.4	4.8
TOT. OFFENSE	Yards Plays	63	75	72	99	63	48	51	28	65	51	89	28	72	73	65	09	866	49
	Yards	411	375	343	204	308	306	271	267	290	332	352	415	404	341	388	417	5,424	237
3 ⁷ 0	DOWN	7/14	5/17	9/17	3/13	5/12	7/7	5/11	1/14	5/16	8/0	3/15	3/10	7/16	3/15	4/13	4/11	82/209	3/10
	Pen	0	8	7	0	3	1	1	7	1	0	1	1	2	1	0	0	18	7
FIRST DOWNS	Pass	13	12	16	∞	10	∞	11	11	6	∞	14	12	14	12	15	14	187	6
IRST D	Run	9	7	2	3	∞	12	æ	3	7	∞	9	7	7	10	2	9	103	m
_	Į	19	22	23	11	21	21	15	16	17	16	21	20	23	23	20	50	308	14
		≥	\geq	⅀	三	\geq	\leq	三	Ξ	≥	\geq	\geq	Ξ	\geq	三	⅀	\leq	11-5 308	Ξ
	Date Opp	8/31at BAL	9/ 7 vs NYG	9/22 vs PIT	9/28 at WAS	.0/ 5 vs CIN	.0/12 vs PHI	10/19 at DAL	10/26 at PIT ot	11/ 2 at TEN	11/ 9 vs KC	11/16 vs TEN	11/23 at CIN	11/30 vs BAL	15 12/ 7 vs NE	16 12/14 at BUF	17 12/21 at OAK		WC 12/27 at DEN
	Wk.	1 8	2 9	4	5	6 10	7 10	8 10	9 10	10 11	11 11	12 11	13 11	14 11	15 12	16 12	17 12	Totals	WC 12

JACKSONVILLE JAGUARS 1997 DEFENSE GAME-BY-GAME

	٠.	_	_	.0	~	~	0	_	_	.0	_	_	_	•	_	_	.0	٦	•
	T.0.F								•									(1)	40:59
	T FGs			0/1#	1/2	0/0	0/1		1/1	1/3								6 17/25	0/0
	2PT	•	Ü	'	'	-	'	0/1	'	'			•						
		3/3	1/1	3/3	3/3	1/2#	3/3	2/2	2/2	3/3	1/1	0/0	4/4	3/3	2/2	0/0	0/0	31/32	9/9
	Rt Sfty	0 0	0 0	0 0	0 0	0 0	0 0	0 0	0 0	1 0	1 0	0 0	0 0	1 0	0 0	0 0	0 0	3 0	0
	Ps	n	1	7	က	0	က	7	7	0	0	1	7	7	7	0	1	24	1
Tot:	7 R	0	П	7	0	7	0	П	Т	7	0	0	7	Т	0	Т	0	3 12	2
Tot. T	Pts. T	27 3	13 2	21 3	3	3 2	1 3	9	33	24 3	0 1	1	1 4	7 4	6 2	14 1	9 1	318 39	9 7
FUM.	ost P		` .	1-1 2													1-1	26-15 3	3-2 4
Œ	_																``		
PEN.				6-82														90-800	9-94
UNTS	vg.	-43.7	-45.2	2-39.0	-42.5	-46.4	5-32.0	-44.0	-42.6	-50.0	-46.0	-42.0	-34.8	-43.0	-41.5	-37.8	5-42.0	73-41.9	3-33.0
_	Int.	3	1	1 2	1 2	0	1 #	9	1 5	1 3	2 4	2 6	9 0	9 0	0	1 4	9	14 7	0
	Cmp./	24/	16/	11/	16/	16/	7/	21/	72/	13/	767	/6	797	18/	797	19/	24/	320/	16/
	Att./	41/	32/	16/	24/	72	42/	32/	42/	757	20/	23/	36/	767	32/	41/	37/	235/	747
ASSING	Gross	322	182	155	244	232	325	297	317	211	314	184	211	188	234	210	244	3835	223
4		21	15	2-2	21											18	25	48-331	3-22
	S	ς.	2-	2-	4	5-	4	2-	3-	2-	6	ò	+	4	2-	2-	9	48	κ'n
	Net	301	167	153	223	200	303	238	298	195	265	184	203	163	227	192	192	3,504	201
9 _N	Avg.	4.2	2.4	5.1	2.7	5.1	3.3	3	3.8	4	5.1	4.1	3.4	5.6	2.9	4.3	4.5	3.8	6.3
RUSHING	Att.	17	16	30	42	53	27	33	37	27	53	33	36	22	20	33	24	455	49
	Yards	72	39	153	113	148	06	66	141	107	148	136	124	28	22	143	108	1,734	310
NSE	Avg.	6.1	3.9	6.4	4.8	5.7	5.4	2.0	5.4	5.9	4.9	5.7	4.5	4.0	4.9	4.4	4.5	5.1	6.7
TOT. OFFENSE	Plays	_	~	~	_	_	~	_	~ !	51		.0	~	55	57	.0	_	1,035	
0	Yards Pl	3 61	206 53		9 70										282 5.	5 76	0 67	5,238 1,	1 76
		373	70	306	336	348	393	33	43	302	41	32	32	22	78	33	300		511
3. D	DOWN	7/13	2/12	2/ 9	11/17	5/14	8/16	7/14	9/17	4/11	7/18	3/12	7/15	5/12	4/13	9/17	9/16	102/226	12/16
NS	s Pen	1	7	7	0	1	1	က	1	1	0	7	1	7	1	7	1	21	7
FIRST DOWNS	Pass	16	∞	10	13	9	18	15	17	∞	13	6	13	6	14	10	11	190	∞
FIRST	Run	2	က	7	7	10	4	9	∞	9	6	9	10	9	1	12	7	107	18
	Tot	[W] 22	[W] 13	[W] 19	[L] 20	[W] 17	[W] 23	[L] 24	[1] 26	[W] 15	[W] 22	[W] 17	[L] 24	[W] 17	[L] 16	[W] 24	[W] 19	11-5 318	[1] 28
	۵	_	₉	_	AS	7	=	Ļ	T ot	z	, ,	z	z	7		Ŧ	¥		
	te Opp	8/31at BAL	9/ 7 vs NYG	9/22 vs PIT	9/28 at WAS	0/ 5 vs CIN	0/12 vs PHI	10/19 at DAL	.0/26 at PIT ot	11/ 2 at TEN	.1/ 9 vs KC	.1/16 vs TEN	11/23 at CIN	.1/30 vs BAI	12/ 7 vs NE	12/14 at BUF	12/21 at OAK		7 at D
	k. Date	8/3	. /6	9/5	9/5	10/	10/1	10/1	10/2	٠.	Т	12 11/1	13 11/2	14 11/3	\	16 12/1		Totals	WC 12/27 at DEN
	≥	1	2	4	2	9	7	∞	6	10	11	12	13	14	15	16	17	Ţ	≥

JACKSONVILLE JAGUARS 1998 OFFENSE GAME-BY-GAME

	T.O.P.	29:50	29:44	33:51	32:54	20:54	34:02	26:13	28:04	24:10	31:11	25:16	29:25	35:39	29:51	26:28		28:59	32:00	20:44
	2PT FGs	- 1/1	- 0/2	- 1/2	- 2/2	- 0/1	- 3/3	- 1/2			0/1 3/3			- 3/3		- 1/1	0/0 -	1/2 21/26	0/1 4/4	- 1/1
		3/3	3/3	3/3	3/3	4/4	1/1	3/3	9/9	3/3	2/2	1/1	4/4	4/4	1/1	1/1	3/3	45/45	1/1	3/3
	t Sfty	0	0	0	0	0	0	0	0	0	0	0	0	0	0	0	0	0	0	0
	Ps Rt	2 0	1 1	2 0	2 0	2 0	0 0	3 0	2 2	1 1	0 0	1 0	0	2 0	0 0	1 0	1 0	24 4	1 0	3 0
	R	7	7	Ţ	1	7	7	0	7	1	m	П	0	7	, ,	0	7	19	н	0
Tot.	2	e	e	e	æ	4	1	æ	9	æ	æ	7	4	4	1	1	n	47	7	m
. Tot.	Pts.	24	21	24	27	28	16	24	45	24	29	15	34	37	13	10	21	392	22	54
Ē	Lost	4-1	0-0	1-1	1-1	1-0	1-0	2-1	0-0	1-1	1-0	1-1	0-0	0-0	1-0	3-2	1-0	3 18-8	2-0	1-1
PEN.	Yards	3-56	6-44	8-60	10-72	98-8	8-28	9-26	10-73	9-58	8-28	5-30	7-51	7-45	9-62	7-56	2-60	121-898	25	24
PUNTS	Avg.	5-43.0	4-36.8	8-38.0	3-51.3	7-44.7	5-52.4	4-39.5	3-45.0	5-46.2	5-50.3	5-49.8	5-45.5	2-40.5	5-50.7	8-43.6	7-42.4	85-45.0	6-44.8	3-37.0
	Ħ.	7	0	0	7	Ţ	0	0	П	0	0	m	0	0	Ţ	7	0	12	0	m
	Cmp./	22/	11/	25/	17/	12/	16/	787	15/	/6	777	18/	19/	15/	18/	12/	10/	7697	14/	12/
	Att./	35/	18/	34/	78/	18/	78/	46/	22/	21/	37/	42/	35/	24/	767	7/2	19/	463/	34/	31/
PASSING	Gross	207	126	376	155	213	119	353	258	146	248	212	244	228	178	88	192	3,343	161	156
Ī	Sacks	1-0	2-15	3-11	2-6	2-14	3-15	7-71	2-5	2-11	3-18	1-8	1-1	1-7	2-6	4-19	3-24	39-231	2-13	0-0
	Vet	207	11	55	61	66	4(32	53	35	000	4(13	21	72	•	89	112	148	99
	Avg. N	8 20	0 13	8 36	0 14	1 19	3.9 10	1 28								6			3 1/	3 15
RUSHING		4.	.4	4.	4	∞.	.3	4.	3.5				2.7			4.	3.9	17 4.3	4	4
RUS	Yards Att.	33	38	1 32	3.7	5 23	1 34				1 28				23		33	02 487	37	22
							134										129		160	
TOT. OFFENSE	ys Avg.	5.3	4.5	7.5	4.4		3.7												4.2	4.7
101.0	ds Plays	69	28	69	67	43	65						65				22		73	23
	Yards	367	256	519	297	385	238	348	364	272	374	301	322	426	241	207	297	5,214	308	251
3 RD	DOWN	7/14	6/12	4/14	8/15	2/10	7/16	5/14	5/10	4/13	7/16	9/16	7/17	8/13	4/12	3/13	8/15	94/220	7/18	4/12
Ş	Pen	0	3	7	3	7	0	П	7	0	0	П	П	4	7	8	П	23	7	7
FIRST DOWNS	Pass	11	7	16	10	9	6	18	10	2	10	10	14	∞	6	3	7	153	6	∞
FIRST	Run	10	6	4	9	2	7	2	∞	6	∞	9	1	12	4	6	∞	111	9	2
_	Tot	21	19	21	19	12	16	24	•	14	18	17	16	24	15	15	16	287	17	14
		≥	≥	≥			三				\geq	三	\geq	\geq	三	三	≥	11-5	⅀	Ξ
	Date Opp	9/6 at CHI	9/13 vs KC	9/20 vs BAL	9/27 at TEN	10/12 vs MIA	10/18 at BUF	10/25 at DEN	11/ 1 at BAL	11/8 vs CIN	11/15 vs TB	11/22 at PIT	11/29 at CIN	12/ 6 vs DET	12/13 vs TEN	12/20 at MIN	12/28 vs PIT		1/3 vs NE	1/10 at NYJ
	Wk.	П	7	ĸ	4	9	7	∞		10		17	13	14	15	16	17	Totals	WC	<u>≥</u>

JACKSONVILLE JAGUARS 1998 DEFENSE GAME-BY-GAME

	T.O.P.	30:10	30:16	56:09	27:06	39:06	25:58	33:47	31:56	35:50	28:49	34:44	30:35	24:21	30:08	33:32	33:47	31:01	28:00	39:16
	. FGs	3/4	3/3				1/1												1/1	2/2
	2PT	•	•	•	0/1	•	•	•	0/5	1/1	•	•	•	0/1	•	0/1		1/6		•
		2/2	1/1	1/1	1/1	3/3	2/2	4/4	1/1	0/0	3/3	3/3	2/2	1/1	1/1	2/2	0/0	30/30	1/1	4/4
	Rt Sfty	0 _	0	0	0	0	0	0 0	0 0	0	0	0	0 0	0	0		0 0	4 0	0	0
	Ps	0	0	Т	5	5	7	Т	3	, ,	3	Η.	7	7	, ,		0	73 7	0	7
Tot.	R	1	1	0	0	1	1	က	0	0	0	0	1	0	0	1	0	6	1	m
Tot. To	Pts. TD	23 2	6 1	0 1	22 2	1 3	17 2	7 4	9	1 1	4	30 3	7 2	22 2	16 1	9 09		38 36	10 1	4
FUM. T		•	•		•									` '	•		1 3	25-17 3	4-2	
ద							1-1												4	-5
PEN.	Yards						6-53												6-50	
PUNTS	Avg.	4-45.5	4-43.3	10-49.1	3-50.3	6-41.7	5-39.2	3-41.7	4-32.5	6-41.2	6-45.8	7-36.9	4-49.8	3-39.3	4-48.3	5-48.6	4-41.0	78-43.5	8-47.3	2-34.5
	/ Int.	0	0	1	7	1	0	0	1	1	7	0	7	0	1	0	2	13	1	1
	Cmp./	16/	23/	17/	17/	30/	18/	21/	71/	24/	10/	25/	24/	14/	22/	20/	17/	325/	21/	24/
g	Att./	72/	37/	34/	33/	49/	39/	35/	34/	40/	24/	36/	43/	33/	39/	37/	37/	111	44/	36/
PASSING	Gross	189	263	248	208	323	228	295	243	235	194	208	234	250	232	244	174	3,768	190	284
	Sacks	0-0	2-10	2-16	4-29	2-16	1-1	0-0	2-12	4-35	2-8	0-0	1-10	2-38	5-9	1-7	2-18	30-209	2-19	5-6
	let	89	53	32	.79	107	27	95	31	00	98.	80:	24	12	23	37	.56	3,559	.71	.78
	Avg. n	1.9	.4	.2 2	2.0	2.4 3	.8	4.7 2	5.5 2	.4	.8	.6 2	.5 2	.5	.9	.5 2	.7	.4	.8	.9
RUSHING	Att. /	34 3	5.	5	0.	8	23 4	36 4	23 5	27 4	33 4	34 3	24	22 5	7	33 5	36 5	450 4	19	39
R	Yards A	132 3	11 2	1 2	40 2	57 2	110 2	170 3	126 2	118 2	(,,	121 3	131 2	120 2	131 2	180	205 3	2,000 4		151 3
SE	Avg. Y	.3	.7 1	.1 8	3.8 4	4.7 6	5.3 1	6-5 1	.1	.5	.8	.7 1	.2 1	.5	.2 1	.9	4.8 2	5.3 2	.2	.6
TOT. OFFENSE	Plays A	- 5	1 5	1		Ī			9 (4	9 5	4	. 5) 5	3 5	1		1,057 5		2
TOT .	Yards PI	1 61	4 6	3 6.	9 57	4 79	7 63	5 71	7 59		3 59	9 70	5 68	2 60	4 68	7	1 75	5,559 1,	6 65	7 6
	۲a	321	364	313	219	374	337	465	357	318	343	329	322	332	354	417	361		206	429
3 RD	DOW	5/13	3/11	2/15	5/13	6/14	8/15	6/14	5/10	4/16	4/13	9/18	5/15	6/15	6/15	4/12	3/13	81/222	5/15	10/14
NS	s Pen	⊣	7	0	7	7	3	7	7	7	0	0	7	⊣	0	7	7	23	0	1
FIRST DOWNS	n Pass	9	14	∞	6	16	12	12	14	12	2	13	12	12	13	12	∞	3 178	11	17
FIRST	Run	6	7	3	4	7	7	10	9	2	∞	2	9	æ	7	11	10	9 108	က	11
	₽	۷] 16	۷] 23	v] 11	v] 15	۷] 25] 22] 24	۷] 22	۷] 19	۷] 13	18	۷] 20	۷] 16] 20] 25	۷] 20	11-5 309	V] 14] 29
		≥	≥	≥	≥	[W]	Ξ	N E	[M]	<u></u>	≥	Ξ	<u></u>	[<u>M</u>	N	N	<u></u>	11	<u>S</u>	5 E
	Орр	t CHI	3/13 vs KC	/20 vs BAL	3/27 at TEN	10/12 vs MIA	10/18 at BUF	10/25 at DEN	11/ 1 at BAI	11/8 vs CIN	11/15 vs TB	11/22 at PIT	11/29 at CIN	12/ 6 vs DET	12/13 vs TEN	12/20 at MIN	12/28 vs PIT		/ 3 vs NE	1/10 at NYJ
	Date	9/6 at CHI	9/13	9/20	9/27	10/12	10/18	10/25	11/1	11/8	11/15	11/22	11/29	12/6	$12/1\bar{5}$	12/20	12/28	sl:	1/3	1/10
	Wk.	τi	2	3	4	9	7	∞	6	10	11	12	13	14	15	16	17	Totals	WC	Δ

JACKSONVILLE JAGUARS 1999 OFFENSE GAME-BY-GAME

	٩.	7	6	9	7	3	4	Ţ	4	Ţ	7	2	9	2	4	0	7	7	m	4
	T.0.	35:02																		
	FGs	1/4	3/4	1/1	5/5	3/3	3/3	5/5	3/4	5/3	5/5	0/0	5/5	5/5	1/3	0/0	1/3	31/38	3/3	0
	_	1/1 4		,	- 2	(1)	1/1 3	- 2	(1)	- 2			- 2		,	,	- 1	4/5 3		,
	_									_									~	
	_	3/3	1/1	2/2	1/1	1/1	1/1	5/2	3/3	%	2/2	2/2	2/2	3/3	3/3	2/2	3/3	37/	8/8	7/2
	Rt Sfty	0	0	τ.	- 2	0	0	0	0	0	1 0	0	0	0	0	0	0	m	0	0
	Ps R	1 2	0	1	1 0	0	1 0	2 0	3	0		2 1	1 0	0	1 0	0	1 0	16 6		1 0
	R L	7	7	0	0	\vdash	\vdash	æ	0	0	7	7	⊣	3	7	\vdash	2	20	m	τ-
Tot.	₽	4	7	7	⊣	⊣	7	2	3	0	2	4	7	3	8	7	3	42	∞	7
Tot.	Pts.	41	22	19	17	16	24	41	30	9	41	30	20	27	24	14	24	396	62	14
FUM.	Lost	0-0	1-1	2-1	0-0	2-1	0-0	0-0	1-0	1-0	0-0	1-1	3-1	4-0	1-1	1-0	1-1	18-7	1-1	5-4
- :	ds	7	2	6	7	7	2	9	0	0	0	П	∞	0	7	6	6	755	1	8
PEN.		6-57																8 90-755		
UNTS	Avg.	5-43.4	3-47.7	5-45.8	3-41.5	7-45.9	1-44.0	2-44.5	1-41.8	9-45.6	2-26.0	5-43.2	5-29.6	7-41.1	3-43.0	5-38.5	2-48.0	78-41.8	-39.0	-45.3
_	Int.	0	0	3,	1	0	0		•	0	7	5 (0	0	₩.	3	0	11 7	₽,	7
	Cmp./	757	/07	77	/01	17/	4/	/	/61	/07	17/	//	25/	17/	17/	/7	/87	320/	[7]	/ 6]
	Att./		32/ 2	12/	25/ 1	35/ 2										33/ 1		232/ 3	707	38/
ASSING	Gross /	(,,	4	•	•			•		• •		•		` •	٠.,	٠.,	٠.,	3,716	• •	•••
PAS																				
	Sack	2-18	2-14	0-0	1-5	2-18	0-0	2-20	3-23	6-33	3-17	3-10	2-10	3-11	1-6	4-24	2-12	36-2	2-14	3-10
																		2		
	Net	247	200	232	80	197	222	194	215	82	355	328	298	104	261	172	305	3,49	263	216
9	Avg.	2.9	4.7	4.2	3.5	3.7	3.1	5.4	4.5	1.8	5.1	2.4	4.9	2.0	5.5	3.6	3.8	4.1	2.6	6.3
RUSHIN	Att.	34	46	33	35	34	33	34	34	56	27	25	34	32	33	18	36	514	46	23
æ	Yards	76	214	137	124	125	103	183	152	47	139	09	891	161	181	65	135	2,091	257	144
щ		· ·																		
TOT. OFFENSE	ys Avg.	5.1	5.2	4.9	3.3	4.5	4.9	5.9	5.7	2.2	8.	5.2	9.	4.4	9.9	4.3	5.7	85 5.1	7.6	.5
OT. 0	s Plays	67	80	75	61	71	99	64	71	61	62	75	73	9	67	22	77	5 1,085	89	4
-	Yards	344	414	369	204	322	325	377	367	132	494	388	466	265	442	237	440	2,586	520	360
_	N N	2/13	/16	16	/15	/1/	/14	/11	/19	/19	7	/18	7/15	/13	/14	6 /	8/14	/230	8/16	3/10
3 RD	20 0	0 2	1 7	1 6,	2 3,	7 0	1 7	9 0	0 10	2 6,	4 3,	1 9,	2 7,	3 4,	0 6	3 1,	1 8,	21 92/230	1 8	2
NNS	Pass Pen	11	14	14	2	2	16	13	12	9	17	20	15	9	13	∞	19	194	10	13
FIRST DOWNS	Run Pa	7	12	7	9	11	4	10	∞	⊣	6	3	7	6	7	2	10	116 1	10	2
FIRS		18	27	22	13	16	21	23	20	6	30	24	24	18	20	16	30	331 1	21	20
	Tot	~	<u></u>	<u>.</u>	<u></u>	<u></u>	<u></u>	<u></u>	<u>~</u>	<u></u>	<u></u>			<u>~</u>	<u></u>	_	[w]	14-2 3	⅀	Ξ
		_	_	_		_								_		그 z		1		
	Орр	vs SF	9/19 at CAR	9/26 vs TEN	10/ 3 at PIT	10/11 at NY.	10/17 vs CLE	10/31 at CIN	11/ 7 at ATI	11/14 vs BAI	11/21 vs NO	11/28 at BAI	12/ 2 vs PIT	12/13 vs DEN	12/19 at CLE	12/26 at TEN	1/ 2 vs CIN		1/15 vs MIA	1/23 vs TEN
	Date	9/12 vs SF	9/19	9/56	0/3	0/11	0/17	0/31	1/7	1/14	1/21	1/28	2/2	2/13	2/19	2/26	1/2		1/15	/23 v
	Wk. D				1	1	1	1	1	0 1	1 1	2 1	3 1	4 1	5 1	6 1	7	Totals	Div.	AFC 1,
	>	1	7	3	4	2	9	∞	6	ĭ	ij	ij	H	Ť	H	ĭ	1.	ľ	Δ	۷

JACKSONVILLE JAGUARS 1999 DEFENSE GAME-BY-GAME

	T.O.P.	24:58	21:51	27:54	31:13	27:27	27:36	29:59	25:36	27:09	32:08	27:25	23:54	32:25	28:16	38:30			24:37	31:36
	PT FGs	- 1/1	0/1 0/0	- 2/2	- 1/1	- 2/2	0/0 -	- 1/1	0/0 -	- 1/1	0/1 1/2	- 3/3	- 2/2	- 1/1	0/0 -	- 2/2	- 0/0	0/2 17/18	0/0 -	- 1/1
	.,	0/0	_	2/2	0/0	0/0	1/1	1/1	1/1	0/0	_	2/2	0/0	3/3	2/2	2/2	1/1		1/1	1/4
	Sfty	0	0	0	0	0	0		0	0	0	0	0	0	0	0	0	0	0	0
	꿆	0	0	0	0	0	0	0	0	0	0	0	0	0	0	0	0	0	0	1
	Rn Ps	0 0	3	- 2	0	0	1	_	_	0	0	- 2	0	. 5		2	0	6 18	1	т
Tot.	2	0	3	7	0	0	1	1	1	0	3	7	0	3	2	2	1 1	24 (7	4
Tot:	Pts.	3	20	20	3	9	7	10	7	3	23	23	9	24	14	41	7	217	7	33
FUM.	Lost	3-2	0-0	2-1	4-1	1-0	2-1	1-1	2-1	3-1	2-0	4-2	2-0	4-0	1-1	0-0	0-0	31-11	9-2	2-3
EN.	ards	-10	-37	-82	-65	-15	-55	-24	-34	-29	3-42	-39	92-6	-83	-40	4-33	-64	93-728	88-6	-39
_																				
PUNTS	Int. Avg.	8-46	5-45	6-37	6-44	7-45	7-35	4-39	96-36	9-37	4-43	5-37	6-52.7	6-41	8-45	1 4-4C	5-36.2	19 96-41.4	9-39.6	5-39.8
	Cmp./ II	3	,	,	,	7	0	7	3	0	,	,	0	7	0	0	/ 2	_	7	1
	_		16/	17/	15/	` '	18/		17/				19/	•	•		13/	_		14/
9	s Att./	32/	79/	32/	32/	38/	23/	36/	30/	33/	27/	34/	39/	33/	41/	39/		3 521/		•
PASSING	Gross	141	216	204	126	164	161	228	203	176	251	214	194	275	241	328	141		141	
	Sacks	4-32	4-20	2-13	4-27	4-23	4-31	4-21	6-63	4-22	2-18	3-15	3-22	1-7	6-44	0-0	3-15	57-373	5-31	1-0
	Net	109	196	191	66	141	130	207	140	154	233	199	172	268	197	328	126	2,890	110	112
_O	Avg.	4.7	4.8	2.0	3.8	3.7	4.0	4.0	3.8	3.7	3.7	3.7	4.2	3.3	3.6	4.0	6.1	3.9	1.2	5.2
RUSHING	Att.	50	18	56	31	24	58	23	11	54	59	22	15	27	20	37	18	373	81	4
Z	Yards ,	94	87	51	117	68	113	93	42	88	106		63	06	72	148	110	1,444	21	177
NSE	Avg.	3.4	5.9	4.0	3.2	3.5	4.4	4.8	3.6	4.0	5.8		4.1	5.9	4.0	6.3	5.4	4.6	5.0	2.0
TOT. OFFENSE	Plays	29	48	0	7.	99	55	63	20	61	28	29	22	61	29	9/	44	951	49	28
TOT.	Yards F	203	283 4	242 (216 (230 (243	300 (182 5	242 (339	280	235 5	358 (269	476 7	236 2	4,334		289
3.E	DOWN	1/14	5/6	1/13	5/16	3/16	7/14	3/16	t/13	2/14	5/12	3/12	1/11	7/14	7/16	11/18	1/7	72/215	2/13	3/10
,	Pen	2	. 0	1 4	1	.:	, ,	3 0	0	1 ,	1 (.:,	. 2	.,	, ,	2	2	17 7	4	.;
FIRST DOWNS	Pass	9	11	12	∞	7	10	10	6	∞	12	11	10	13	12	15	2	159	9	7
RST D	Run	'n	2	7	5	9	4	4	₩.	4	∞	æ	æ	4	2	6	9	. 21	0	∞
Ξ	Į	11	16	15	14	13	16	14	10	13	21	14	15	18	19	56	13	248	10	17
		<u></u>	<u></u>	Ξ	<u></u>	<u></u>	<u></u>	<u></u>	≥	≥	<u></u>	<u></u>	≥	<u></u>	<u></u>	Ξ	[w]	14-2	⅀	Ξ
	Date Opp	9/12 vs SF	9/19 at CAR	9/26 vs TEN	.0/ 3 at PIT	10/11 at NYJ	.0/17 vs CLE	.0/31 at CIN	11/ 7 at ATL	.1/14 vs BAL	.1/21 vs NO	.1/28 at BAL	.2/ 2 vs PIT	.2/13 vs DEN	12/19 at CLE	.2/26 at TEN	1/ 2 vs CIN		1/15 vs MIA	1/23 vs TEN
	Wk.	+	2	3	4	5 1	6 1	8	9 1	10 1	11 1	12 1	13 1	14 1	15 1	16 1	17	Totals	Div.	AFC

JACKSONVILLE JAGUARS 2000 OFFENSE GAME-BY-GAME

	T.O.P.	37:10	31:23	31:29	27:38	24:50	31:48	26:53	32:18	33:36	30:48	34:20	29:19	37:11	34:56	37:15	25:39	31:32
	FGs	2/2	2/2	2/3	0/0	2/2	1/2	2/2	3/3	1/2	0/0	2/2	3/3	2/2	3/3	0/1	1/1	29/33
	2PT	•	•	1	1	1	•	•	•	•	•	•	1	1	•	•	1/1	1/1
	PAT	3/3	3/3	1/1	2/2	1/1	1/1	1/1	1/1	2/2	3/3	4/4	1/1	9/9	2/2	2/2	2/2	38/38
	Sfty	0	0	0	0	0	0	0	0	0	0	0	0	0	0	0	0	0
	Ps Rt	0 1	0	0 1	0	0 1	0 0	0 0	0 1	0	0 1	0 1	0 1	0 1	0	0 1	2 0	22 0
	R L	2	0	0	0	0	1	1	0	0	2	3	0	5	2		1 2	18 2
Tot.	6	3	8	1	7	1	1	1	1	8	8	4	1	9	2	7	3	40
Tot.	Pts.	27	36	13	14	13	10	13	16	23	21	34	16	48	4	14	25	367
FUM.	Lost	1-0	4-2	0-0	1-0	1-1	8-3	2-5	3-5	0-0	2-1	1-1	0-0	0-0	0-0	3-1	1-1	27-14
PEN.	Yards	1-5	10-60	92-2	4-40	10-75	6-34	5-40	5-42	8-50	7-55	8-55	4-25	6-26	2-15	6-47	3-25	95-703
UNTS		9.0	3.0	7.3	-										2.0			79-41.9
P	. Avg.	3-39.0	3-38.0	7-42.3	9-43.2	4-50.0	5-38.0	5-44.6	5-48.0	5-43.6	4-42.5	5-42.8	3-53.7	5-39.2	1-55.0	8-28.9	7-42.4	
	./ Int.	0	2	Н	7	Н	æ	0	7	0	0	Н	7	0	0	0	1	15
	Cmp./	24/	28/	20/	21/	23/	767	18/	21/	20/	24/	17/	15/	16/	15/	19/	23/	333/
	Att./	34/	20/	32/	36/	45/	43/	27/	42/	24/	33/	31/	25/	33/	21/	28/	41/	545/
ASSING	Gross	301	386	176	229	225	260	196	271	231	340	190	237	218	255	170	262	3,947
_	Sacks	4-22	4-11	4-19	2-40	7-45	3-7	2-35	6-32	0-0	5-25	3-13	3-14	2-13	0-0	1-8	2-5	54-289
		·																
	Net	279	375	157	189	180	253	161	239	231	315	177	223	205	255	162	257	3,658
Ŋġ	Avg.	3.0	2.2	2.9	4.0	1.6	3.5	5.5	5.6	4.2	4.7	6.7	4.0	5.2	4.8	3.4	3.9	4.2
RUSHING	Att.	40	21	59	24	16	27	56	56	38	56	36	28	47	45	34	18	481
	Yards Att.	119	46	84	26	56	92	143	146	161	122	240	111	244	214	114	70	2,032
TOT. OFFENSE	Avg.	5.1	5.6	3.7	4.4	3.0	8.8	5.2	5.2	6.3	8.9	0.9	0.9	5.5	7.1	4.4	5.4	5.3
T. 0FI	Plays	78	75	65	65	89	73	28	74	62	64	20	26	82	99	63	61	1,080
2	Yards Plays Avg.	398	421	241	286	506	348	304	385	392	437	417	334	449	469	276	327	5,690 1,080 5.3
•	DOWN	10/16	5/14	4/16	/14	/15				7/15					5/12	6/15	5/14	100/235
340		10	2	4	2	2	∞	4	∞	7	9	9	9	10	2	9	5	
NNS	Pass Pen	0	4	2	Η.	0	Η	2	⊣	⊣	Η	0	0	2	Η	0	0	3 16
FIRST DOWNS		19	15	6	12	16	16	7	13	6	15	6	11	11	10	6	12	9 193
FIRS	t Run	6	æ	4	2	⊣	2	4	7	∞	∞	11	2	15	14	∞	2	8 109
	Ţ] 28	22] 15	18	17	22	13	21] 18	24] 20] 16] 28] 25	17	14	318
		≥	Ξ	⅀	Ξ	Ξ	Ξ	Ξ	5 [∑	Ξ	∑	⅀	⅀	≥	Ξ		6-2
	Date Opp	9/ 3 at CLE	9/10 at BAL	9/17 vs CIN	9/25 at IND	10/ 1 vs PIT	10/ 8 vs BAL	10/16 at TEN	10/22 vs WAS	10/29 at DAL	11/12 vs SEA	11/19 at PIT	11/26 vs TEN	12/ 3 vs CLE	12/10 vs ARZ	12/17 at CIN	12/23 at NYG	
	Wk. Da	٥١	٥١	٥١	U)	11	11	11	10	11	1 11	2 11	3 11	4 12	.5 12	16 12	7 12	Totals
	>	1	7	m	4	2	9	7	∞	6	Ţ	1	H	Ĥ	ij	Ä	1	F

JACKSONVILLE JAGUARS 2000 DEFENSE GAME-BY-GAME

	F.O.P.	2:50	28:37	28:31	32:22	35:10	:12	:02	:42	80:	:12	25:40	:41	:49	97	22:45	34:21	28:28
		(4			,	,	•	,	•	,	•	•	,	•	•		,	
	2PT FGs	0/0 -	1/1 1/1	- 0/2	- 2/2	- 1/1	- 5/5	- 2/3	0/0 -	- 1/1	0/0 -	1/2 1/2	- 2-3	0/0 -	- 1/2	- 1/1	- 0/1	2/3 17/24
	y PAT	1/1	4/4	0/0	2/2	3/3	0/0	3/3	2/2	2/2	4/4	1/1	1/1	0/0	1/1	2/2	4/4	98/98
	Rt Sfty	0	0	0	1	0	0	0	0	0	0	0	0	0	0	0	0	1
	Ps R	1 0	5 0	0	4 0	0	0	2 0	3 0	1 0	3 0	1 0	0	0	1 0	0	2 1	23 2
نہ	몺	0	0	0	П	3	0	П	2	Н	Н	2	Н	0	0	Н	1	14
t. Tot	s.	Н	2	0	2	æ	0	3	2	7	4	æ	⊣	0	Т	7	4	7 39
M. Tot.	t Pts	7	39	0	43	24	15	27	35	17	28	24	13	0	10	17	28	18 327
F.	Lost	1-1	1-0	3-2	1-1	2-2	1-1	1-1	1-1	3-2	3-0	3-3	1-0	2-1	0-0	3-3	0-0	26-18
PEN.	Yards	3-25	8-65	6-44	11-90	7-55	5-25	10-89	6-29	7-54	2-50	4-30	4-40	58-6 1	4-53	6-40	1-10	5 96-814
PUNTS	Avg.	5-50.8	7-41.1	7-42.0	5-47.4	3-34.0	9-41.9	3-49.3	6-45.0	3-40.7	6-44.8	4-46.0	5-38.2	12-43.1	5-47.8	5-36.2	5-29.8	90-42.5
	ᆵ	0	2	7	0	⊣	0	0	⊣	1	0	7	0	0	⊣	1	1	12
	Cmp./	19/	23/	18/	23/	10/	17/	13/	16/	17/	22/	13/	13/	//	15/	10/	22/	258/
	Att./	27/	40/	41/	/98	16/	39/	21/	24/	25/	33/	27/	24/	18/	797	22/	39/	458/
PASSING	Gross	160	262	183	440	132	154	234	269	220	231	188	228	33	181	171	321	3,407
	Sacks	1-7	3-20	5-21	0-0	2-9	2-16	0-0	0-0	2-13	1-1	5-33	2-11	6-42	4-32	4-14	3-28	40-247
	Net	153	242	162	440	123	138	234	269	207	230	155	217	6-	149	157	293	3,160
٩	Avg.	0.9	4.9	3.1	3.3	4.8	2.2	4.6	4.3	3.7	3.0	6.1	3.8	3.4	2.1	3.9	2.6	3.9
RUSHING	Att.	16	18	23	28	44	25	38	30	32	32	24	31	18	19	27	31	436
_	Yards Att.	96	89	71	93	209	99	175	130	118	96	147	117	62	40	106	80	1,685
ENSE	Avg.	5.7	5.4	3.4	8.3	5.4	2.9	6.9	7.4	5.5	4.9	5.4	5.9	1.3	3.9	2.0	5.1	5.2
TOT. OFFENSE	Yards Plays	4	61	69	64	62	99	29	24	29	99	26	22	42	49	23	73	934
2	Yards	249	331	233	533	332	194	409	399	325	326	302	334	23	189	263	373	4,845
3 RD	DOWN	3/10	3/13	4/17	5/12	4/11	3/17	6/12	2/9	6/5	8/15	5/12	6/14	0/12	6/13	5/10	9/17	74/203
S		0	2	8	_	4	0	0	Т	7	4	1	T	1	0	7	1	23
FIRST DOWNS	Pass Pen	7	11	7	16	2	6	10	∞	11	12	7	10	0	6	7	15	144
FIRST	Run	2	4	4	4	13	⊣	∞	6	6	9	7	9	⊣	7	9	3	82
_	Tot	6	17	14	21	22	10	18	18	22	22	15	17	2	11	15	19	252
		≥	Ξ	≥	Ξ	Ξ	Ξ	Ξ	Ξ	\geq	三	\geq	⅀	≥	\geq	Ξ	Ξ	7-9
	Date Opp	9/ 3 at CLE	9/10 at BAL	9/17 vs CIN	9/25 at IND	10/ 1 vs PIT	10/ 8 vs BAL	10/16 at TEN	10/22 vs WAS	10/29 at DAL	11/12 vs SEA	11/19 at PIT	11/26 vs TEN	12/ 3 vs CLE	12/10 vs ARZ	12/17 at CIN	12/23 at NYG	s
	Wk.	Т	2	ĸ	4	2	9	7	∞	6	11	12	13	14	15	16	17	Totals

JACKSONVILLE JAGUARS 2001 OFFENSE GAME-BY-GAME

	F.O.P.	28:50	0:13	24:20	26:54	1:26	5:16	2:12	3:08	60:5	5:26):53	90:1	7:13	34:08	7:20	24:47	28:01
		. •	,													2 2		18/28 2
	2PT FGs	- 0/1	- 2/3	- 0/1	0/1 3/4	- 1/1	- 1/1	- 1/1	0/0 -	- 0/1	- 0/1	1/1 2/3	- 0/1	- 3/3	- 4/4	- 1/	- 0/1	1/2 18
	PAT	3/3	1/1	2/2	1	1/1	2/2	3/3	4/4	1/1	3/3	1/1	2/2	0/1	3/3	3/3	1/2	30/32
	Sfty	0	0	0	0	0	0	0	П	0	0	0	0	0	0	1	0	7
	s Rt	0	0	Т	0	0	0	0	0	1	0	Т	0	0	0	0	0	0 3
	Rn Ps	3	1 0) 1) 1) 1) 2	2 1	2 2	0 0	2 1) 1) 2) 1	2 1	2 1) 2	11 20
Tot.	2	m	1	7	7	T	7	e	4	1	m	7	7	1	m	æ	2	34
Tot.	Pts.	21	13	14	15	10	17	24	30	7	21	21	14	15	33	56	13	294
FUM.	Lost	2-20	4-2	2-0	3-2	2-0	1-1	2-0	1-0	4-3	1-0	2-2	1-0	2-1	0-0	2-2	0-0	29-13
	ds	1	0	m	4	2	20	4	7	2	∞	13-111	0	10	4	4	4	710
S PEN.	Yards	7 4-31	3-20	8 8-63	5 4-24	3-35	3 10-70		9 6-32	5 7-35	4 9-58		5 7-40	3 9-85	3-34	8 5-44	3-14	.6 97-710
PUNTS	Avg.	6-45.7	5-48.0	6-47.8	4-44.5	5-45.0	3-43.3	5-44.2	8-44.9	7-46.6	7-40.4	6-40.8	7-39.6	3-44.3	1-53.0	4-42.8	5-35.0	82-43.6
	ᆵ	0	0	2	0	2	0	1	0	0	0	2	1	7	0	1	3	14
	Cmp./	15/	17/	19/	21/	16/	25/	21/	707	17/	23/	797	23/	70/	17/	22/	19/	321/
	Att./	797	77/	37/	39/	797	37/	32/	32/	31/	38/	45/	32/	35/	24/	37/	36/	534/
ASSING	Gross	198	235	170	233	150	306	261	189	225	259	311	242	202	217	283	189	3670
_	Sacks	1-0	3-25	5-9	3-34	4-18	3-22	5-22	3-25	2-39	4-29	5-25	8-49	8-48	1-8	4-34	4-43	63-430
																		0
	Net	198	210	161	199	132	284	239	164	186	230	286	193	154	209	249	146	3,240
Ŋġ	Avg.	3.5	4.0	5.2	2.7	5.5	5.4	4.1	3.9	3.0	3.9	2.7	2.5	3.9	5.8	7.0	5.7	4.3
RUSHI	Yards Att.	29	30	19	21	21	15	17	25	16	19	23	25	33	37	56	16	372
_	ş					2												1,600
	Yar	101	119	98	57	115	81	70	97	48	75	62	62	128	214	182	91	1,
NSE	Avg. Yard	5.3 101	5.5 119	4.5 98	4.1 57	4.8 11	6.6 81	5.7 70	4.4 97	4.5 48	5.0 75	4.8 62	3.9 62	3.7 128	6.8 214	6.4 182	4.2 91	5.0 1,6
r. OFFENSE	Avg.	5.3	5.5	4.5	4.1	4.8	9.9	5.7	4.4	4.5	5.0	4.8	3.9	3.7	6.8	6.4	4.2	5.0
TOT. OFFENSE	Avg.	56 5.3	60 5.5	58 4.5	63 4.1	51 4.8	55 6.6	54 5.7	60 4.4	52 4.5	61 5.0	73 4.8	65 3.9	7.6 3.7	62 6.8	67 6.4	56 4.2	969 5.0
TOT. OFFENSE		5.3	5.5	4.5	4.1	4.8	9.9	5.7	4.4	4.5	5.0	4.8	3.9	3.7	6.8	6.4	4.2	4,840 969 5.0
3 RD TOT. OFFENSE	DOWN Yards Plays Avg.	56 5.3	329 60 5.5	58 4.5	256 63 4.1	247 51 4.8	365 55 6.6	309 54 5.7	261 60 4.4	234 52 4.5	61 5.0	348 73 4.8	65 3.9	7.6 3.7	62 6.8	67 6.4	56 4.2	969 5.0
3.E	Pen DOWN Yards Plays Avg.	299 56 5.3	329 60 5.5	259 58 4.5	256 63 4.1	247 51 4.8	365 55 6.6	309 54 5.7	261 60 4.4	234 52 4.5	305 61 5.0	348 73 4.8	255 65 3.9	282 76 3.7	423 62 6.8	431 67 6.4	237 56 4.2	4,840 969 5.0
3.E	DOWN Yards Plays Avg.	299 56 5.3	329 60 5.5	259 58 4.5	256 63 4.1	247 51 4.8	365 55 6.6	309 54 5.7	261 60 4.4	234 52 4.5	305 61 5.0	348 73 4.8	255 65 3.9	282 76 3.7	423 62 6.8	431 67 6.4	237 56 4.2	70/198 4,840 969 5.0
	Pen DOWN Yards Plays Avg.	1 4/12 299 56 5.3	2 2/12 329 60 5.5	259 58 4.5	1 4/14 256 63 4.1	247 51 4.8	3 3/10 365 55 6.6	2 3/9 309 54 5.7	2 3/11 261 60 4.4	3 3/11 234 52 4.5	1 4/12 305 61 5.0	2 5/15 348 73 4.8	1 8/16 255 65 3.9	1 8/18 282 76 3.7	0 9/14 423 62 6.8	1 3/11 431 67 6.4	1 4/11 237 56 4.2	23 70/198 4,840 969 5.0
3.E	Pass Pen DOWN Yards Plays Avg.	9 1 4/12 299 56 5.3	2 2/12 329 60 5.5	259 58 4.5	1 4/14 256 63 4.1	247 51 4.8	3 3/10 365 55 6.6	2 3/9 309 54 5.7	2 3/11 261 60 4.4	3 3/11 234 52 4.5	1 4/12 305 61 5.0	2 5/15 348 73 4.8	1 8/16 255 65 3.9	1 8/18 282 76 3.7	11 0 9/14 423 62 6.8	1 3/11 431 67 6.4	11 1 4/11 237 56 4.2	289 85 181 23 70/198 4,840 969 5.0
3.E	Run Pass Pen DOWN Yards Plays Avg.	6 9 1 4/12 299 56 5.3	4 10 2 2/12 329 60 5.5	5 8 1 4/12 259 58 4.5	3 14 1 4/14 256 63 4.1	247 51 4.8	3 3/10 365 55 6.6	5 13 2 3/9 309 54 5.7	9 10 2 3/11 261 60 4.4	1 10 3 3/11 234 52 4.5	4 14 1 4/12 305 61 5.0	2 5/15 348 73 4.8	1 8/16 255 65 3.9	8 10 1 8/18 282 76 3.7	12 11 0 9/14 423 62 6.8	9 12 1 3/11 431 67 6.4	5 11 1 4/11 237 56 4.2	85 181 23 70/198 4,840 969 5.0
3.E	Tot Run Pass Pen DOWN Yards Plays Avg.	[W] 16 6 9 1 4/12 299 56 5.3	[W] 16 4 10 2 2/12 329 60 5.5	[L] 14 5 8 1 4/12 259 58 4.5	[L] 18 3 14 1 4/14 256 63 4.1	[L] 14 6 7 1 3/10 247 51 4.8	. [L] 19 4 12 3 3/10 365 55 6.6	[1] 20 5 13 2 3/9 309 54 5.7	[W] 21 9 10 2 3/11 261 60 4.4	[L] 14 1 10 3 3/11 234 52 4.5	. [L] 19 4 14 1 4/12 305 61 5.0	[L] 20 2 16 2 5/15 348 73 4.8	[W] 17 2 14 1 8/16 255 65 3.9	[W] 19 8 10 1 8/18 282 76 3.7	[W] 23 12 11 0 9/14 423 62 6.8	[L] 22 9 12 1 3/11 431 67 6.4	[L] 17 5 11 1 4/11 237 56 4.2	289 85 181 23 70/198 4,840 969 5.0
3.E	Tot Run Pass Pen DOWN Yards Plays Avg.	[W] 16 6 9 1 4/12 299 56 5.3	[W] 16 4 10 2 2/12 329 60 5.5	[L] 14 5 8 1 4/12 259 58 4.5	[L] 18 3 14 1 4/14 256 63 4.1	[L] 14 6 7 1 3/10 247 51 4.8	. [L] 19 4 12 3 3/10 365 55 6.6	[1] 20 5 13 2 3/9 309 54 5.7	[W] 21 9 10 2 3/11 261 60 4.4	[L] 14 1 10 3 3/11 234 52 4.5	. [L] 19 4 14 1 4/12 305 61 5.0	[L] 20 2 16 2 5/15 348 73 4.8	[W] 17 2 14 1 8/16 255 65 3.9	[W] 19 8 10 1 8/18 282 76 3.7	[W] 23 12 11 0 9/14 423 62 6.8	[L] 22 9 12 1 3/11 431 67 6.4	[L] 17 5 11 1 4/11 237 56 4.2	6-10 289 85 181 23 70/198 4,840 969 5.0
3.E	Run Pass Pen DOWN Yards Plays Avg.	16 6 9 1 4/12 299 56 5.3	16 4 10 2 2/12 329 60 5.5	5 8 1 4/12 259 58 4.5	3 14 1 4/14 256 63 4.1	14 6 7 1 3/10 247 51 4.8	19 4 12 3 3/10 365 55 6.6	20 5 13 2 3/9 309 54 5.7	21 9 10 2 3/11 261 60 4.4	14 1 10 3 3/11 234 52 4.5	19 4 14 1 4/12 305 61 5.0	20 2 16 2 5/15 348 73 4.8	17 2 14 1 8/16 255 65 3.9	19 8 10 1 8/18 282 76 3.7	23 12 11 0 9/14 423 62 6.8	22 9 12 1 3/11 431 67 6.4	17 5 11 1 4/11 237 56 4.2	289 85 181 23 70/198 4,840 969 5.0

JACKSONVILLE JAGUARS 2001 DEFENSE GAME-BY-GAME

	T.O.P.	31:10	29:47	35:40	33:06	35:34	33:44	37:48	31:52	34:51	33:34	29:07	28:54	22:47	25:52	32;40	35:13	31:59
	. FGs	1/1	2/3	3/3	1/2	2/4	2/2	0/5	2/2	,	1/2	0/5	1/1	1/1	1/1	3/3	4/4	26/35
	2PT	•	٠	•	•	•	0/5	•	•	•	٠	•	•	•	•	•	٠	0/5
	y PAT	0/0	0/0	2/2	3/3	1/1	0/0	4/4	1/1	2/2	3/3	4/4	1/1	1/1	0/0	3/3	3/3	28/28
	Rt Sfty	0	0	0	0	0	0	0	0	0	0	0	0	0	0	0	0	0
	Ps	0	0	0	1	1	1	5	0	1	1	3	0	0	0	5	1 0	13 2
ند	R	0	0	1	2	0	1	2	1	1	7	1	1	0	0	1	2	15
t. Tot.	5	0	0	7	3	1	7	4	1	2	3	4	1	1	0	3	3	9
۸. Tot.	t Pts.	33	9	23	24	13	18	28	13	20	24	28	10	10	33	30	33	12 286
FUM	Lost	5-2	0-0	2-2	1-1	0-0	2-0	0-0	3-0	0-0	4-1	;2-1	0- 0-	2-1	2-1	4-2	1-1	28-12
PEN.	Yards	4-29	9-65	5-47	2-60	5-31	4-34	8-48	10-107	9-62	6-39	9-81	7-54	5-72	3-33	5-55	3-14	96-834
PUNTS	Avg.	5-35.4	6-47.0	5-38.4	6-39.2	4-37.0	5-32.4	4-57.5	7-46.7	8-45.9	5-37.4	7-46.9	6-35.5	3-27.3	6-35.0	3-40.3	3-32.7	83-40.5
	<u>=</u>	7	0	1	1	0	1	0	1	0	1	0	1	1	1	2	0	12
	Cmp./	21/	21/	24/	15/	23/	23/	72/	787	21/	21/	24/	16/	21/	24/	797	19/	354/
(5	Att./	37/	36/	34/	23/	30/	31/	34/	48/	33/	30/	42/	30/	30/	42/	35/	29/	544/
PASSING	Gross	181	215	249	219	238	222	241	303	266	259	362	147	184	218	294	159	757
	Sacks	3-20	4-38	3-23	2-9	2-19	5-31	4-25	4-24	2-9	2-13	1-10	1-7	3-11	4-32	2-21	1-6	43-298
	Net	161	177	526	210	219	191	216	279	257	246	352	140	173	186	273	153	3,459
(5	4vg.	4.3	4.0	5.6	5.1	8:3	3.6	4.4	3.2	4.3	2.7	1.8	2.2	3.1	5.0	3.0	1.2	3.4
RUSHING	Att.	78	. 22	36	36	32	32	33	23	34	45	21	27	15	14	31	40	469
~	Yards Att.	120		95	185	86	114	146	73	145	115	37	09	47	78	95	169 '	1,611
E.	Avg.	4.1	4.3	4.4	6.5	4.7	4.5	5.1	4.7	5.8	4.9	6.1	3.4	4.6	3.6	5.4	4.6	4.8
TOT. OFFENSE	Plays	~	•		_		~	_		•	_	_		~	_	~		1,056
5	Yards Pl	1 68	4 62	1 73	5 61	7 67	5 68	2 71	2 75	5 69	1 74	9 64	58	0 48	4 60	5 68	2 70	5,070 1,
	Yaı	281	264	321	395	317	305	362	352	402	361	389	200	220	214	365	322	
3 6	DOWN	6/16	1/14	9/16	4/12	6/14	6/13	9/15	9/19	6/15	8/15	3/13	3/13	3/11	4/14	4/11	6/16	87/227
NS	s Pen	1	1	0	1	7	1	1	0	0	1	4	0	0	7	3	1	18
FIRST DOWNS	Pass	6	7	13	11	12	15	16	16	13	17	13	6	∞	11	15	8	193
FIRST	Run	2	2	9	6	2	7	10	2	7	9	8	33	8	8	2	10	88
	Tot	[W] 15	[W] 13	[L] 19	[L] 21	[L] 19	[L] 23	[L] 27	[W] 18	[L] 20	[L] 24	[L] 20	[W] 12	[W] 11	[W] 16	[L] 23	[L] 19	6-10 300
	Date Opp	9/ 9 vs PIT	9/23 vs TEN	9/30 vs CLE	10/ 7 at SEA	10/18 vs BUF	10/28 at BAL	11/ 4 at TEN	11/11 vs CIN	11/18 at PIT	11/25 vs BAL	12/ 3 vs GB	12/ 9 at CIN	12/16 at CLE	12/23 at MIN	12/30 vs KC	1/ 6 at CHI	Totals
	Wk.	1	2	က	4	9	7	∞	6	10	11	12	13	14	15	16	17	

JACKSONVILLE JAGUARS 2002 OFFENSE GAME-BY-GAME

	T.O.P.	32:33	31:44	33:26	25:02	22:17	32:01	33:39	26:56	33:43	28:52	27:52	21:19	25:04	30:01	24:21	29:29	28:39
	2PT FGs	1/1 1/2	0/1 1/2	- 0/1	1/1 2/2	0/0 -	- 1/2	- 1/3	- 1/1	- 4/4	- 1/2	- 1/2	0/1 1/1	- 2/2	1/1 0/0	- 1/1	- 2/2	3/5 19/27
	PAT	2/2	2/2	4/4	2/2	2/2	1/1	2/2	2/2	2/2	3/3	2/2	2/2	2/2	3/3	1/1	1/1	33/33
	Sfty	0	0	0	0	0	0	1	0	0	0	1	0	0	0	0	0	7
	8 R	0	0	0	1	0	0	0	0	0	0	0	0	0	0	0	0	8 1
	Rn Ps	1 2	1 2	0	1 1	2 0	1 0	1 1	0 2	2 0	1 2	1 1	1 2	1 1	1 3	0 1	1 0	19 18
Tot.	2	3	3	4	3	7	П	7	2	7	3	7	3	7	4	τ.	1	88
Tot.	Pts.	25	23	28	28	14	10	19	17	56	24	19	23	20	29	10	13	328
ΘM.	Lost	3-1	1-1	9-0	0-0	0-0	1-0	0-0	1-1	1-0	1-0	2-2	0-0	1-0	0-0	0-0	1-1	9-Dec
PEN.	Yards	5-40	5-45	3-15	4-21	4-22	5-30	2-50	8-63	8-55	7-62	11-79	0-0	5-51	5-54	8-51	6-47	89-682
PUNTS		5.0		5-53.2	5-44.6			4.1	3-36.0		6-43.0			7-46.6	5-42.0			81-44.2
Ð	. Avg.	3-52.0	4-40.5	2-2	5-4	4-49.5	4-38.3	8-44.1	3-3	5-48.2	6-4	6-44.5	6-41.7	7-4	5-4	7-41.4	3-40.7	81-
	./ Int.	Н	0	0	0	2	3	0	0	0	Н	1	0	0	0	Н	0	6 /
	/ Cmp./	22/	25/	10/	13/	//	24/	16/	23/	19/	15/	22/	12/	10/	19/	18/	13/	, 268/
(D	Att./	36/	36/	15/	23/	13/	46/	34/	38/	29/	25/	40/	23/	14/	28/	36/	26/	462/
PASSING	Gross	228	320	173	197	84	231	202	230	194	224	202	146	73	223	157	135	3,019
	Sacks	1-3	0-0	2-13	1-0	3-16	2-7	5-38	2-27	3-27	5-25	2-8	3-22	3-19	3-11	4-18	3-23	42-257
	Net	225	320	160	197	89	224	164	203	167	199	194	124	54	212	139	112	2,762
																	7 1	
HING	: Avg.	3.7	4.5	5.6	2.6	5.0	5.8	3.9	6.3	4.4	4.4	5.1	4.9	5.1	3.6	4.2	4.7	5 4.6
RUSHIN	Yards Att.	32	29	40	27	26	30	32	20	32	28	26	21	31	30	18	33	9 455
		118	130	223	70	130	173	126	126	142	122	132	102	157	109	75	154	2,089
TOT. OFFENSE	s Avg.	5.0	6.9	6.7	5.2	4.7	5.1	4.1	5.5	4.8	5.5	4.8	4.8	4.4	5.3	3.7	4.3	5.1
OT. 0	Yards Plays	69	92	22	51	42	78	71	9	64	28	89	47	48	61	28	62	959
F	Yards	343	450	383	267	198	397	290	329	309	321	326	226	211	321	214	266	4,851
3 RD	DOWN	8-16	7-15	4-10	2-11	4-9	6-16	6-17	5-14	6-15	4-12	5-14	3-11	2-11	3-12	0-11	6-13	71-207
	Pen	0	0	0	2	2	0	2	1	1	0	0	2	2	1	0	1	14
FIRST DOWNS	Pass	11	14	∞	10	4	14	6	6	10	11	14	7	4	13	6	6	156
RST D	Run	∞	2	12	4	7	∞	7	9	7	2	2	4	7	9	4	10	105
ш	Tot	19	19	20	16	13	22	18	16	18	16	19	13	13	20	13	20	275
		Ξ	⅀	⅀	⅀	Ξ	Ξ	Ξ	Ξ	⅀	⅀	Ξ	Ξ	Ξ	⅀	Ξ	[ר]	6-10
	0.	9	C	<u>_</u>	豆	EN -EN	3AL	НОП	٩٨d		100	JAL	PIT	CLE	Z	TEN	ND	
	Date Opp	9/ 8 vs. IND	9/15 at KC	9/29 vs. NYJ	10/6 vs. PHI	10/13 at TEN	10/20 at BAL	10/27 vs. HOU	11/ 3 at NYG	11/10 vs. WAS	11/17 at HOU	11/24 at DAL	12/ 1 vs. PIT	12/ 8 vs. CLE	12/15 at CIN	12/22 vs. TEN	12/29 at IND	SE
	Date	3 /6	9/15	9/28	10/t	10/	10/2	10/2	11/	11/.	11/:	11/2	12/	12/	12/:	12/2	12/2	Totals
	₩.	1	2	4	2	9	7	∞	6	10	11	12	13	14	15	16	17	

JACKSONVILLE JAGUARS 2002 DEFENSE GAME-BY-GAME

	Rt Sfty PAT 2PT FGs T.O.P.	- 0/1	- 3/3		- 1/1	- 1/1 $1/1$ 1/1	- 1/1 1/1 1/1 - 3/4	- 1/1 1/1 1/1 - 3/4 - 1/2	0 0/0 - 1/1 0 2/2 1/1 1/1 0 2/2 - 3/4 0 2/2 - 1/2 0 1/1 1/1 2/3	0 0/0 - 1/1 0 2/2 1/1 1/1 0 2/2 - 3/4 0 2/2 - 1/2 0 1/1 1/1 2/3 0 3/3 - 1/3	0 0/0 - 1/1 0 2/2 1/1 1/1 0 2/2 - 3/4 0 2/2 - 1/2 0 1/1 1/1 2/3 0 3/3 - 1/3 0 1/1 - 0/1	0 0/0 - 1/1 0 2/2 1/1 1/1 0 2/2 - 3/4 0 2/2 - 1/2 0 1/1 1/1 2/3 0 3/3 - 1/3 0 3/3 - 0/1	0 0/0 - 1/1 0 2/2 1/1 1/1 0 2/2 - 3/4 0 2/2 - 1/2 0 1/1 1/1 2/3 0 3/3 - 1/3 0 1/1 - 0/1 0 3/3 - 0/0	0 0/0 - 1/1 0 2/2 1/1 1/1 0 2/2 - 3/4 0 2/2 - 1/2 0 1/1 1/1 2/3 0 3/3 - 1/3 0 1/1 - 0/1 0 3/3 - 0/0 0 3/3 - 0/0 0 3/3 - 6/6	0 0/0 - 1/1 0 2/2 1/1 1/1 0 2/2 - 3/4 0 2/2 - 1/2 0 1/1 1/1 2/3 0 3/3 - 1/3 0 1/1 - 0/1 0 3/3 - 0/0 0 3/3 - 0/0 0 3/3 - 0/0 0 3/3 - 0/0	0 0/0 - 1/1 0 2/2 1/1 1/1 0 2/2 - 3/4 0 2/2 - 1/2 0 1/1 1/1 2/3 0 3/3 - 1/3 0 1/1 - 0/1 0 3/3 - 0/0 0 3/3 - 0/1 0 3/3 - 0/1 0 3/3 - 0/1 0 3/3 - 0/1	0 0/0 - 1/1 0 2/2 1/1 1/1 0 2/2 - 3/4 0 1/1 1/1 2/3 0 1/1 1/1 2/3 0 1/1 - 0/1 0 3/3 - 0/0 0 3/3 - 0/0 0 3/3 - 0/0 0 3/3 - 0/1 0 1/1 - 6/6 0 3/3 - 0/1 0 4/4 - 0/1
	Rn Ps Rt	0 3 1	0 1 0	0 0 0		1 2 0	1 2 0 1 1 0	1 2 0 1 1 0 0 2 0	1 2 0 1 1 0 0 2 0 1 1 0	1 2 0 1 1 0 0 2 0 2 1 0 2 1 0		7 7 7 7 7 7 7	2 1 1 1 1 7 1 7	0 2 11 11 11 7 11 7	7 1 1 1 1 7 1 7 7 7 7 7 9 7 9 9 9 9 9 9	0 0 0 0 1 1 1 1 1 5 1 5	1 0 7 0 7 11 11 11 7 11 7
FUM. Tot. Tot.	Lost Pts. TD	2-2 28 4	0-0 16 1	4-2 3 0		0-0 25 3							25 23 17 21 24 7 7 21	25 23 17 21 24 7 7 21 21	25 23 17 21 24 7 7 21 21 25	25 23 17 24 27 7 7 21 21 25	25 23 17 17 7 7 7 7 21 21 25 25 28
PEN.	Yards L	2-14 2	5-48 0		75	10-75	5-55	10-75 5-55 4-30	10-75 5-55 4-30 9-60	10-75 5-55 4-30 9-60 7-59	10-75 5-55 4-30 9-60 7-59 6-49	5-55 4-30 9-60 7-59 6-49	10-75 5-55 4-30 9-60 7-59 6-49 5-40	10-75 5-55 4-30 9-60 7-59 6-49 5-40 10-75	10-75 5-55 4-30 9-60 7-59 6-49 5-40 10-75 10-68	10-75 5-55 4-30 9-60 7-59 6-49 5-40 10-75 10-68	10-75 5-55 4-30 9-60 7-59 6-49 5-40 10-75 10-68 5-29
PUNTS	Int. Avg.	0 3-47.3	2 4-43.5	2 3-48.3	0 5-39.4		0 1-30.0	0 1-30.0 0 6-35.7	0 1-30.0 0 6-35.7 0 7-37.6	0 1-30.0 0 6-35.7 0 7-37.6 0 3-38.0	0 1-30.0 0 6-35.7 0 7-37.6 0 3-38.0 3 5-31.4						
	Att./ Cmp./	31/ 19/	32/ 16/	39/ 21/	48/ 28/		36/ 26/				26/ 14/ 11/ 20/ 27/	26/ 14/ 11/ 20/ 27/ 22/	26/ 14/ 11/ 20/ 27/ 22/	26/ 14/ 11/ 20/ 27/ 22/ 16/	26/ 14/ 11/ 20/ 27/ 22/ 16/ 17/	26/ 14/ 11/ 20/ 27/ 22/ 16/ 17/ 21/	26/ 14/ 11/ 20/ 22/ 22/ 16/ 17/ 21/
PASSING	Gross	211	199	281	230		226		., .,	., .,	.,	., ., ., ., .,					
	Sacks	1-8	1-3	2-14	5-23		1-8	1-8	1-8 2-9 4-23	1-8 2-9 4-23 3-11	1-8 2-9 4-23 3-11 2-17	1-8 2-9 4-23 3-11 2-17 4-34	1-8 2-9 4-23 3-11 2-17 4-34 3-14	1-8 2-9 4-23 3-11 2-17 4-34 3-14	1-8 2-9 4-23 3-11 2-17 4-34 3-14 3-17 3-20	1-8 2-9 4-23 3-11 2-17 4-34 3-14 3-20 3-20	1-8 2-9 4-23 3-11 2-17 4-34 3-14 3-20 3-20
	g. Net	203	196	267	207												
RUSHING	¥	8 3.7	8 5.0	2 3.5	9.9 0		0 3.8										
RU	Yards Att.	104 28	140 28	78 23	199 30		152 40										
TOT. OFFENSE	ys Avg.	5.1	5.5	5.5	4.9	,	8.4	4 4 8. 2.	8. 4. 4. 8. 5. 9.	4.4 4.5 6.0	8. 4. 4. 6. 0. 4. 4. 4. 4. 4. 4. 4. 4. 4. 4. 4. 4. 4.	8. 4. 4. 6. 6. 6. 6. 6. 6. 6. 6. 6. 6. 6. 6. 6.	8.4 4 4 5 6 0 6 9 6 7 6 9 6 9 9 9 9 9 9 9 9 9 9 9 9 9	8.4.4.4.6.0.6.0.7.7.8.2.8.3.8.3.8.3.8.3.8.3.8.3.8.3.8.3.8.3	8.4 4.4 4.4 4.4 4.4 4.4 4.4 4.4 4.4 4.4	8, 4, 4, 4, 6, 6, 6, 6, 6, 6, 6, 6, 6, 6, 6, 6, 6,	8, 4, 4, 6, 6, 6, 6, 6, 6, 6, 6, 6, 6, 6, 6, 6,
TOT. 0	Yards Plays	307 60	336 61	345 63	406 83	370 77											
3 RD	DOWN	9-14	6-13	5-13	7-17	10-17		6-14									
FIRST DOWNS	Pass Pen	13 0	11 0	15 1	15 1	14 1		9 1	9 1 7 2	9 1 7 2 13 3	1 2 8 4	1 2 8 4 2	1 2 6 4 2 2	1 2 8 4 2 2 0	1 2 8 4 2 2 0 2	1 2 8 4 2 2 0 2 2	1 2 8 4 2 2 0 2 2 1
RST DC	Run	5 1	7 1	2 1	12 1	10 1		5 9	9 2	6 9 3 7 10 1							
Ē	절	[L] 18	[W] 18	[W] 18	[W] 28	[L] 25		[1] 16 ([L] 16 ([L] 12			16 12 26 23 18	16 12 26 23 18 21	16 12 26 23 18 21 23	16 12 26 23 18 21 23	16 12 26 23 18 21 21 21	16 12 26 23 13 21 21 21 20 20
	Date Opp	9/ 8 vs. IND	9/15 at KC	9/29 vs. NYJ	10/6 vs. PHI	10/13 at TEN [10/20 at BAL	10/20 at BAL [10/27 vs. HOU [10/20 at BAL [10/27 vs. HOU [11/3 at NYG [o s -	- S
	Wk.	1	2	4	2	9		7	٧ 8	7 8 6	0	0 1	7 1 0	3 7 1 0	0 1 2 8 4	0 1 7 8 4 9	0 1 7 8 4 5 9

JACKSONVILLE JAGUARS 2003 OFFENSE GAME-BY-GAME

	T.O.P.	33:23	28:50	23:48	24:46	33:13	32:54	20:46	34:53	31:39	30:28	32:30	31:30	35:46	32:41	32:03	28:38	30:09
	2PT FGs	0-1 1-2	- 1-2	- 2-4	- 2-2	- 2-2	- 1-2	- 1-1	- 1-1	0-0 -	- 1-2	- 1-2	- 1-3	- 2-3	- 2-3	- 2-3	- 0-1	0-1 20-33
	PAT	2-2	2-2	1-1	2-2	3-3	1-1	2-2	2-2	4-4	0-0	1-1	2-2	3-3	1-1	2-2	2-2	30-30
	Sfty	0	0	0	0	0	0	0	0	0	0	0	0	0	0	0	0	0
	Ps Rt	2 0	1 0	1 0	1 0	2 0	0 0	2 0	1 1	1 0	0 0	0 0	2 0	1 0	1 0	1 0	1 0	17 1
	æ	Н	Н	0	1	Н	ч	0	0	æ	0	1	0	7	0	П	1	13
Tot	2	3	2	Н	2	3	Н	2	2	4	0	Н	2	3	⊣	7	2	31
. Tot.	Pts.	23	17	13	20	27	10	17	17	28	æ	10	17	27	13	20	14	4 276
FUM.	Lost	1-1	0-0	2-1	3-2	2-1	5-2	1-1	4-2	1-1	1-0	1-1	2-1	1-0	2-0	0-0	1-1	5 27-14
PEN.	Yards	8-82	8-97	7-38	9-48	8-89	7-50	5-45	7-52	7-47	3-15	3-37	5-48	7-70	8-60	2-69	9-48	108-895
PUNTS	Avg.	8-40.9	4-44.3	4-38.8	4-43.5	4-42.0	1-42.0	3-47.0	7-44.1	4-36.0	6-41.3	4-38.3	3-43.3	6-41.0	5-43.2	2-34.5	4-38.5	69-41.3
	발	0	0	0	8	0	æ	7	1	1	7	1	0	0	7	7	0	17
	Cmp./ Int.	23/	797	16/	18/	19/	24/	24/	22/	12/	15/	17/	20/	18/	21/	/6	19/	303/
	Att./	727	40/	787	37/	787	42/	39/	34/	24/	31/	33/	34/	767	40/	17/	32/	515/
PASSING	Gross	272	214	122	263	336	256	244	208	174	151	172	224	194	288	131	167	3,421
Δ.	Sacks	4-16	3-22	2-8	0-0	3-23	4-12	2-5	4-22	0-0	1-6	1-0	0-0	1-12	1-6	1-0	1-4	28-136
				_	•									.	61	_	3	82
	Net	256	192	114	263	313	244	239	186	174	145	172	224	182	282	131	163	3,285
NG	Avg.	2.7	4.3	6.1	3.6	3.3	2.9	4.9	4.1	4.6	4.2	4.3	3.9	5.2	3.6	5.4	5.6	4.3
RUSHING	Att.	28	22	25	22	37	30	11	33	38	30	37	35	40	20	45	28	481
	Yards Att	75	92	152	79	123	88	54	134	174	126	158	135	208	72	243	157	2,073
TOT. OFFENSE	s Avg.	5.6	4.4	4.8	5.8	6.4	4.4	5.6	4.5	5.7	4.4	4.6	5.2	9.5	5.8	5.9	5.2	5,358 1,024 5.2
OT. 0	Yards Plays	29	92	22	29	89	9/	52	71	62	62	71	69	70	61	63	61	8 1,0
-	Yard	331	287	266	342	436	332	293	320	353	271	330	359	390	354	374	320	5,35
Э .	DOWN	4-13	4-14	5-15	2-11	6-14	8-17	5-10	3-14	9-14	2-13	4-14	4-12	7-17	6-14	6-13	5-13	80-216
SI	s Pen	2	Н	Н	2	0	4	0	1	2	0	2	2	4	0	3	0	24
FIRST DOWNS	Pass	11	12	7	6	14	11	12	13	∞	∞	6	11	∞	12	∞	10	163
FIRST	Run	4	7	7	4	7	7	3	9	10	∞	6	∞	11	2	11	11	118
	Ţ	17	20	15	15	21	22	15	20	70	16	20	21	23	17	77	21	1 305
		Ξ	Ξ	Ξ	Ξ	⅀	Ξ	Ξ	Ξ	≥	Ξ	Ξ	\geq	\mathbb{Z}	Ξ	⅀	[1]	5-11
	Date Opp	9/ 7 at CAR	9/14 vs. BUF	9/21 at IND	9/28 at HOU	10/ 5 vs. SD	10/12 vs. MIA	10/26 vs. TEN	11/ 2 at BAL	11/ 9 vs. IND	11/16 at TEN	11/23 at NYJ	11/30 vs. TB	12/ 7 vs. HOU	12/14 at NE	12/21 vs. NO	12/28 at ATL	s
	Ķ.	_	7	3	4	2	9	∞	6	10	11	12	13	14	15	16	17	Totals

JACKSONVILLE JAGUARS 2003 DEFENSE GAME-BY-GAME

	T.O.P.	26:37	31:10	36:12	35:14	26:47	27:06	39:14	25:07	28:21	29:32	27:30	28:30	24:14	27:19	27:57	31:22	7.00
	2PT FGs	0-2 1-1	- 1-1	- 3-3	- 1-2	0-0 -	- 1-1	- 3-3	1-1 3-3	- 3-3	- 1-2	- 2-2	- 1-2	0-0 -	- 2-2	- 2-2	0-0 -	, ,
	y PAT	1-1	2-2	2-2	3-3	3-3	3-3	3-3	1-1	2-2	1-1	1-1	1-1	0-0	3-3	1-2	3-3	, ,
	t Sfty	1	0	0	0	0	0	0	0	0	0	0	0	0	0	0	0	,
	Ps Rt	3 0	2 0	2 0	1 0	3 0	0 2	1 0	1 0	2 0	1 0	1 0	0 0	0 0	1 0	2 0	2 0	,
	R	0	n	0	7	0	Η.	7	~	0	0	0	⊣	0	7	0	1	,
Tot.	2	3	2	7	3	3	3	3	7	7	1	1	Н	0	3	2	3	į
Tot.	Pts.	24	38	23	24	21	24	30	24	23	10	13	10	0	27	19	21	,
FUM.	Lost	4-0	2-0	0-0	4-2	3-2	2-1	0-0	1-1	1-0	2-2	0-0	0-0	3-2	1-1	2-1	1-0	,
PEN.	Yards	9-83	6-55	4-20	4-43	10-01	11-149	8-49	7-40	7-38	2-12	6-45	7-80	10-86	4-55	4-30	4-35	,
PUNTS	Avg.	7-40.7	2-48.5	3-42.0	4-34.8	6-40.3	5-44.2	3-49.7	5-46.8	4-34.8	4-43.5	6-39.0	5-36.6	10-41.9	4-40.3	3-36.0	4-41.5	
	/ Int.	2	0	1	2	0	1	1	1	2	1	1	1	1	0	0	1	;
	Cmp./	16/	20/	21/	23/	24/	14/	21/	10/	78/	13/	25/	21/	11/	22/	22/	12/	,
	Att./	30/	72/	33/	37/	41/	72/	72/	23/	45/	797	39/	38/	23/	34/	38/	22/	
PASSING	Gross	141	328	216	234	296	147	187	156	347	166	236	156	71	228	296	180	
_	Sacks	5-21	0-0	0-0	1-5	4-19	1-4	0-0	0-0	0-0	2-16	2-15	2-12	3-17	2-16	1-7	1-2	
	Net	120	328	216	229	277	143	187	156	347	150	221	144	54	212	289	178	
(D	Avg.	4.7	1.3	2.4	3.0	5.3	3.8	3.5	3.4	2.2	3.0	2.9	4.1	3.0	5.6	2.4	4.3	
RUSHING		, 92	32	30	37	13	24	38	30	21	32	21	19	23	32	25	39	
Z.	Yards Att.				0.													,
щ.) 122	3 43	5 73	5 110	69 (5 91	133	9 103) 47	96 1	5 61	77 7	5 70	1 84	5 61	5 166	
TOT. OFFENSE	iys Avg.	4.0	6.3	4.6	4.5	0.9	4.5	4.9	4.9	0.9	4.1	4.5	3.7	2.5	4.4	5.5	5.5	
701.0	Yards Plays	61	59	63	75	28	52	65	53	99	9	62	29	49	89	64	62	
		242	371	289	339	346	234	320	259	394	246	282	221	124	296	350	344	
3 _E	DOWN	4-14	8-14	7-14	7-16	5-11	4-10	8-14	6-15	6-15	7-15	4-13	2-12	1-12	8-16	6-13	9-14	
NS	Pass Pen	Н	2	0	2	3	⊣	Н	0	2	0	Н	⊣	Н	0	4	П	(
FIRST DOWNS		6	12	11	12	14	6	11	2	16	∞	15	6	4	12	16	6	,
FIRST	Run	7	9	9	7	4	9	11	4	2	2	Н	9	2	9	0	11	į
	Tot	17	70	17	21	21	16	23	6	20	13	17	16	7	18	20	21	,,,
		Ξ	Ξ	Ξ	Ξ	\geq	Ξ	Ξ	Ξ	\geq	Ξ	Ξ	⅀	≥	Ξ	⅀	Ξ	,
	Date Opp	9/ 7 at CAR	9/14 vs. BUF	9/21 at IND	9/28 at HOU	10/5 vs. SD	10/12 vs. MIA	10/26 vs. TEN	11/ 2 at BAL	11/ 9 vs. IND	11/16 at TEN	11/23 at NYJ	11/30 vs. TB	12/ 7 vs. HOU	12/14 at NE	12/21 vs. NO	12/28 at ATL	
	Wk.	Н	2	33	4	2	9	8	6	10	11	12	13	14	15	16	17	

JACKSONVILLE JAGUARS 2004 OFFENSE GAME-BY-GAME

PUNTS	4	PASSING PL	PASSING	PASSING	PASSING	PASSING	RUSHING PASSING	RUSHING PASSING	TOT. OFFENSE RUSHING PASSING	TOT. OFFENSE RUSHING PASSING	3 RD TOT. OFFENSE RUSHING PASSING	3 RD TOT. OFFENSE RUSHING PASSING	TOT. OFFENSE RUSHING PASSING	3 RD TOT. OFFENSE RUSHING PASSING
Int. Avg.		Gross Att./ Cmp./ In	Att./ Cmp./	Net Sacks Gross Att./ Cmp./	. Avg. Net Sacks Gross Att./ Cmp./	Net Sacks Gross Att./ Cmp./	Avg. Yards Att. Avg. Net Sacks Gross Att./ Cmp./	Avg. Yards Att. Avg. Net Sacks Gross Att./ Cmp./	Yards Plays Avg. Yards Att. Avg. Net Sacks Gross Att./ Cmp./	DOWN Yards Plays Avg. Yards Att. Avg. Net Sacks Gross Att./ Cmp./	Pen DOWN Yards Plays Avg. Yards Att. Avg. Net Sacks Gross Att./ Cmp./	Pass Pen DOWN Yards Plays Avg. Yards Att. Avg. Net Sacks Gross Att./ Cmp./	Run Pass Pen DOWN Yards Plays Avg. Yards Att. Avg. Net Sacks Gross Att./ Cmp./	Pass Pen DOWN Yards Plays Avg. Yards Att. Avg. Net Sacks Gross Att./ Cmp./
6-47.0	/ 2	147 36/ 18/ 2	36/	147 36/	2-5 147 36/	142 2-5 147 36/	23 3.6 142 2-5 147 36/	83 23 3.6 142 2-5 147 36/	3.7 83 23 3.6 142 2-5 147 36/	61 3.7 83 23 3.6 142 2-5 147 36/	225 61 3.7 83 23 3.6 142 2-5 147 36/	225 61 3.7 83 23 3.6 142 2-5 147 36/	4 8 2 2-13 225 61 3.7 83 23 3.6 142 2-5 147 36/	2 2-13 225 61 3.7 83 23 3.6 142 2-5 147 36/
9-44.1	0	120 16/ 8/ 0	. 120	120	2-11 120	109 2-11 120	22 3.0 109 2-11 120	67 22 3.0 109 2-11 120	4.4 67 22 3.0 109 2-11 120	40 4.4 67 22 3.0 109 2-11 120	176 40 4.4 67 22 3.0 109 2-11 120	176 40 4.4 67 22 3.0 109 2-11 120	176 40 4.4 67 22 3.0 109 2-11 120	176 40 4.4 67 22 3.0 109 2-11 120
7-39.0	0 /	124 20/ 14/ 0	20/ 1	124 20/ 1	2-7 124 20/ 1	117 2-7 124 20/ 1	29 4.7 117 2-7 124 20/ 1	136 29 4.7 117 2-7 124 20/ 1	5.0 136 29 4.7 117 2-7 124 20/ 1	51 5.0 136 29 4.7 117 2-7 124 20/ 1	253 51 5.0 136 29 4.7 117 2-7 124 20/ 1	253 51 5.0 136 29 4.7 117 2-7 124 20/ 1	253 51 5.0 136 29 4.7 117 2-7 124 20/ 1	253 51 5.0 136 29 4.7 117 2-7 124 20/ 1
1-33.0	0 /	318 41/ 29/ 0	41/	318 41/	1-7 318 41/	311 1-7 318 41/	31 3.1 311 1-7 318 41/	97 31 3.1 311 1-7 318 41/	5.6 97 31 3.1 311 1-7 318 41/	73 5.6 97 31 3.1 311 1-7 318 41/	408 73 5.6 97 31 3.1 311 1-7 318 41/	408 73 5.6 97 31 3.1 311 1-7 318 41/	2 8-15 408 73 5.6 97 31 3.1 311 1-7 318 41/ 3	2 8-15 408 73 5.6 97 31 3.1 311 1-7 318 41/ 3
3-38.7	7 2	357 54/ 36/ 2	24/	357 54/	3-8 357 54/	349 3-8 357 54/	18 4.4 349 3-8 357 54/	80 18 4.4 349 3-8 357 54/	5.7 80 18 4.4 349 3-8 357 54/	75 5.7 80 18 4.4 349 3-8 357 54/	429 75 5.7 80 18 4.4 349 3-8 357 54/	429 75 5.7 80 18 4.4 349 3-8 357 54/	3 7-14 429 75 5.7 80 18 4.4 349 3-8 357 54/	3 7-14 429 75 5.7 80 18 4.4 349 3-8 357 54/
5-46.0	0 /	298 36/ 24/ 0	36/	298 36/	4-21 298 36/	277 4-21 298 36/	23 4.4 277 4-21 298 36/	101 23 4.4 277 4-21 298 36/	6.0 101 23 4.4 277 4-21 298 36/	63 6.0 101 23 4.4 277 4-21 298 36/	378 63 6.0 101 23 4.4 277 4-21 298 36/	378 63 6.0 101 23 4.4 277 4-21 298 36/	378 63 6.0 101 23 4.4 277 4-21 298 36/	378 63 6.0 101 23 4.4 277 4-21 298 36/
1-36.0	, 1	300 30/ 23/ 1	008 1	300 30/	3-14 300 30/	286 3-14 300 30/	27 4.7 286 3-14 300 30/	128 27 4.7 286 3-14 300 30/	6.9 128 27 4.7 286 3-14 300 30/	60 6.9 128 27 4.7 286 3-14 300 30/	0 5-11 414 60 6.9 128 27 4.7 286 3-14 300 30/	414 60 6.9 128 27 4.7 286 3-14 300 30/	0 5-11 414 60 6.9 128 27 4.7 286 3-14 300 30/	0 5-11 414 60 6.9 128 27 4.7 286 3-14 300 30/
2 4-47.0	_	255 42/ 27/	255 42/	255 42/	1-7 255 42/	248 1-7 255 42/	12 3.3 248 1-7 255 42/	39 12 3.3 248 1-7 255 42/	5.2 39 12 3.3 248 1-7 255 42/	55 5.2 39 12 3.3 248 1-7 255 42/	1 4-12 287 55 5.2 39 12 3.3 248 1-7 255 42/	287 55 5.2 39 12 3.3 248 1-7 255 42/	1 4-12 287 55 5.2 39 12 3.3 248 1-7 255 42/	1 4-12 287 55 5.2 39 12 3.3 248 1-7 255 42/
9.68-9	`	198 36/ 19/ 0	198 36/	198 36/	3-22 198 36/	176 3-22 198 36/	50 4.8 176 3-22 198 36/	239 50 4.8 176 3-22 198 36/	4.7 239 50 4.8 176 3-22 198 36/	89 4.7 239 50 4.8 176 3-22 198 36/	415 89 4.7 239 50 4.8 176 3-22 198 36/	415 89 4.7 239 50 4.8 176 3-22 198 36/	1 12-22 415 89 4.7 239 50 4.8 176 3-22 198 36/	1 12-22 415 89 4.7 239 50 4.8 176 3-22 198 36/
1 6-40.8	_	129 27/ 13/	27/	129 27/	2-6 129 27/	123 2-6 129 27/	32 4.7 123 2-6 129 27/	151 32 4.7 123 2-6 129 27/	4.5 151 32 4.7 123 2-6 129 27/	61 4.5 151 32 4.7 123 2-6 129 27/	274 61 4.5 151 32 4.7 123 2-6 129 27/	274 61 4.5 151 32 4.7 123 2-6 129 27/	274 61 4.5 151 32 4.7 123 2-6 129 27/	274 61 4.5 151 32 4.7 123 2-6 129 27/
0 2-54.0	_	235 34/ 19/	235 34/	235 34/	2-10 235 34/	225 2-10 235 34/	27 5.7 225 2-10 235 34/	154 27 5.7 225 2-10 235 34/	6.0 154 27 5.7 225 2-10 235 34/	63 6.0 154 27 5.7 225 2-10 235 34/	1 7-15 379 63 6.0 154 27 5.7 225 2-10 235 34/	379 63 6.0 154 27 5.7 225 2-10 235 34/	1 7-15 379 63 6.0 154 27 5.7 225 2-10 235 34/	1 7-15 379 63 6.0 154 27 5.7 225 2-10 235 34/
0 3-47.7	_	268 27/ 16/	72/	268 27/	259 2-9 268 27/	259 2-9 268 27/	34 2.9 259 2-9 268 27/	100 34 2.9 259 2-9 268 27/	5.7 100 34 2.9 259 2-9 268 27/	63 5.7 100 34 2.9 259 2-9 268 27/	359 63 5.7 100 34 2.9 259 2-9 268 27/	359 63 5.7 100 34 2.9 259 2-9 268 27/	4 6-14 359 63 5.7 100 34 2.9 259 2-9 268 27/	4 6-14 359 63 5.7 100 34 2.9 259 2-9 268 27/
1 8-42.6	_	242 45/ 25/	45/	242 45/	0-0 242 45/	242 0-0 242 45/	28 3.2 242 0-0 242 45/	90 28 3.2 242 0-0 242 45/	4.5 90 28 3.2 242 0-0 242 45/	73 4.5 90 28 3.2 242 0-0 242 45/	332 73 4.5 90 28 3.2 242 0-0 242 45/	332 73 4.5 90 28 3.2 242 0-0 242 45/	4 4-15 332 73 4.5 90 28 3.2 242 0-0 242 45/	4 4-15 332 73 4.5 90 28 3.2 242 0-0 242 45/
0 7-36.6		121 20/ 9/		121	1-6 121	1-6 121	36 5.5 115 1-6 121	197 36 5.5 115 1-6 121	5.5 197 36 5.5 115 1-6 121	57 5.5 197 36 5.5 115 1-6 121	312 57 5.5 197 36 5.5 115 1-6 121	312 57 5.5 197 36 5.5 115 1-6 121	312 57 5.5 197 36 5.5 115 1-6 121	312 57 5.5 197 36 5.5 115 1-6 121
1 7-45.3	_	54 21/ 10/	21/	54 21/	3-23 54 21/	31 3-23 54 21/	20 4.8 31 3-23 54 21/	95 20 4.8 31 3-23 54 21/	2.9 95 20 4.8 31 3-23 54 21/	44 2.9 95 20 4.8 31 3-23 54 21/	126 44 2.9 95 20 4.8 31 3-23 54 21/	126 44 2.9 95 20 4.8 31 3-23 54 21/	126 44 2.9 95 20 4.8 31 3-23 54 21/	126 44 2.9 95 20 4.8 31 3-23 54 21/
1 7-43.6	_	149 28/ 15/	28/	149 28/	1-0 149 28/	1-0 149 28/	34 2.7 149 1-0 149 28/	93 34 2.7 149 1-0 149 28/	3.8 93 34 2.7 149 1-0 149 28/	63 3.8 93 34 2.7 149 1-0 149 28/	242 63 3.8 93 34 2.7 149 1-0 149 28/	242 63 3.8 93 34 2.7 149 1-0 149 28/	1 8-1 242 63 3.8 93 34 2.7 149 1-0 149 28/	8 1 8-1 242 63 3.8 93 34 2.7 149 1-0 149 28/
11 84-42.8	2/	3,315 513/ 305/	32-156 3,315 513/	3,315 513/	4.2 3,159 32-156 3,315 513/	32-156 3,315 513/	446 4.2 3,159 32-156 3,315 513/	991 5.1 1,850 446 4.2 3,159 32-156 3,315 513/	5,009 991 5.1 1,850 446 4.2 3,159 32-156 3,315 513/	80-217 5,009 991 5.1 1,850 446 4.2 3,159 32-156 3,315 513/	30 80-217 5,009 991 5.1 1,850 446 4.2 3,159 32-156 3,315 513/	161 30 80-217 5,009 991 5.1 1,850 446 4.2 3,159 32-156 3,315 513/	88 161 30 80-217 5,009 991 5.1 1,850 446 4.2 3,159 32-156 3,315 513/	161 30 80-217 5,009 991 5.1 1,850 446 4.2 3,159 32-156 3,315 513/

JACKSONVILLE JAGUARS 2004 DEFENSE GAME-BY-GAME

	T.O.P.	33:53	37:08	31:14	24:27	59:58	30:00	25:26	35:06	23:44	28:28	28:43	25:23	24:17	29:18	38:58	29:07	29:32
	FGs	1-2	2-3	2-2	1-1	2-2	1-2	1-1	2-2	1-2	1-1	2-2	1-1	1-2	1-2	0-1	2-2	21-28
	2PT	1	٠	0-1	٠	٠	1	٠	1	1	1-1	1	1	1	1-1	1	-	3 2-3
	y PAT	1-1	0-0	0-0	3-3	4-4	1-2	3-3	2-2	2-5	1-1	3-3	2-2	0-0	2-5	3-3	0-0	27-28
	Rt Sfty	0 0	0 0	0 0	0 0	0 0	0 0	0 0	1 0	2 0	0 0	1 0	0 0	0 0	1 0	1 0	0 0	0 9
	Ps	Н	0	0	2	7	2	3	7	0	Н	7	7	0	2	₽	0	18
FUM. Tot. Tot.	TD Rn	0	0	Н	1	2	0	0	0	0	1	Н	0	0	0	⊣	0	31 7
	Pts. T	10 1	9	12 1	24 3	34 4	16 2	24 3	20 2	17 2	18 2	27 3	17 2	9	25 3	21 3	9	280 3
	Lost	3-5	3-1	5-0	0-0	0-0	3-0	2-5	2-5	0-0	1-0	1-1	5-0	2-1	4-2	5-0	3-1	30-12
PEN. F	Yards L	7-78	7-57	6-56 2	3-26	4-44 C	5-30	12-62 2	8-75 2	8-45 (4-49 1	4-35 1	11-82 2	13-104 2	12-101 4	6-50 2	8-72 3	118-966 3
UNTS P						•												74-44.1
Ŋ	t. Avg.	5-44.6	7-41.4	4-52.3	3-48.0	4-41.5	5-42.4	3-48.0	4-38.8	6-44.2	5-43.2	2-49.0	5-46.4	7-48.3	3-38.0	5-44.2	6-39.7	
PASSING	Cmp./ Int.	0 ,	0 ,	, 1	, 1	0 ,	, 1	0 ,	0	, 1	, 2	, 1	0	, 1	3	, 2	, 3	5/ 16
	_	/ 17/	/ 23/	/ 16/	/ 20/	/ 17/	/ 23/	/ 27/	/ 26/	/ 11/	/ 18/	/ 19/	/ 14/	/ 17/	/ 30/	/ 13/	/ 15/	/908 //
	ss Att./	79/	39/	27/	767	797	33/	40/	32/	33/	30/	77/	17/	33/	44/	19/	39/	4 497/
	Gross	153	250	143	220	211	315	368	276	121	209	235	221	212	367	131	142	3,574
	Sacks	1-6	0-0	3-13	0-0	1-1	6-42	1-9	0-0	2-12	3-17	4-17	3-25	5-33	2-17	4-17	2-8	37-217
	Net	147	250	130	220	210	273	359	276	109	192	218	196	179	350	114	134	3,357
RUSHING	Avg.	5.6	3.0	4.6	4.3	5.0	3.7	4.8	2.9	4.3	3.8	3.7	4.8	2.2	4.5	4.9	5.3	4.1
	Yards Att.	36	35	56	27	35	21	18	32	19	27	30	25	14	21	44	28	1,777 438
	Yards	92	106	119	117	176	11	87	93	81	103	112	120	31	94	219	147	1,777
TOT. OFFENSE	Avg.	3.8	4.8	4.4	0.9	6.2	2.8	9.7	5.5	3.5	4.9	5.4	7.0	4.0	9.9	2.0	4.1	5.3
	Yards Plays Avg.	63	74	26	26	62	09	29	29	24	09	61	45	52	29	29	69	972
	Yards	242	356	249	337	386	350	446	369	190	295	330	316	210	444	333	281	5,134
3 RD	DOWN	7-14	6-17	6-13	3-8	9-15	6-13	6-10	4-13	2-14	4-13	6-10	5-10	2-12	6-11	7-15	5-17	84-205
FIRST DOWNS	Pen	1	3	1	7	0	1	1	8	3	0	8	1	1	3	0	3	56
	Pass	10	13	7	14	10	15	17	15	æ	10	14	6	6	21	∞	9	181
	Run	2	4	2	7	∞	33	2	9	4	4	7	2	0	7	11	7	83
	Ţ	/] 16	/] 20	/] 13	23	18	/] 19	/] 23	24	/] 10	14	27	15	/] 10	/] 26	19	/] 16	7 290
		\geq	\geq	\geq	Ξ	Ξ	⅀	\geq	Ξ	ot [W]	Ξ	Ξ	Ξ	\geq	\geq	三	[w]	9-7
	Date Opp	9/12 at BUF	9/19 vs DEN	9/26 at TEN	10/3 vs IND	10/10 at SD	10/17 vs KC	10/24 at IND	10/31 at HOU	11/14 vs DET ot	11/21 vs TEN	11/28 at MIN	12/5 vs PIT	12/12 vs CH	12/19 at GB	12/26 vs HOU	1/2 at OAK	s
	Wk.	1	2	æ	4	2	9	7	∞	10	11	12	13	14	15	16	17	Totals

JACKSONVILLE JAGUARS 2005 OFFENSE GAME-BY-GAME

	T.O.P.	34:11	31:20	40:31	21:55	29:25	36:09	31:22	29:04	34:29	31:54	31:41	29:43	26:02	35:40	32:18	34:11	31:33	29:34
	2PT FGs	- 4/5	- 1/2	- 2/2	0/0 -	- 3/3	- 1/1	- 0/2	0/0 -	- 3/3	- 1/1	- 1/2	- 2/2	1/1 1/1	- 1/2	- 1/2	- 2/2	1/1 23/30	- 1/2
	PAT 2	2/2	0/0	2/2	1/1	2/2	2/2	3/3	3/3	3/3	4/4	3/3	2/2		1/1	2/2	4/5	38/39 1	0/0
	Sfty	0	0	0	0	0	0	0	0	0	0	0	0	0	0	0	0	0	0
	Ps Rt	0	0	0	0	0	τ.	0	0	τ.	0	1	0	0	0	0	0	21 3	0
	R P	0 2	0 0	1 2	0 1	0 2	1 1	1 2	2 1	1 1	1 3	2 0	0 2	1 1	1 0	4	3 2	18 2	0
Tot.	2	7	0	3	1	2	3	3	3	3	4	3	2	7	1	2	2	45	0
Tot.	Pts.	56	3	56	7	23	23	21	21	30	31	24	20	18	10	38	40	361	m
Ξ M	Lost	1-0	0-9	3-2	3-2	1-1	1-0	-:	1-0	9	-:	0-0	0-0	4-3	0-0	2-0	2-1	27-11	2-1
_	_		9	(1)				-		U	-	U	U	7	U	(1	(7		(4)
PEN.	Yards	6-31	2-60	9-85	15-119	10-98	10-106	4-25	6-45	5-42	3-15	11-81	2-50	7-65	10-84	9-50	7-50	121-1006	8-40
PUNTS	Avg.	4-44.0	7-45.6	6-50.0	6-41.8	5-39.8	9-46.9	3-25.7	6-37.8	5-40.6	6-50.2	4-39.0	4-41.3	5-38.6	8-39.3	2-49.0	3-38.7	83-42.4	5-41.8
	/ Int	0	0	1	7	0	1	1	0	0	0	0	1	0	0	0	0	9	7
	Cmp./	18/	16/	16/	707	10/	19/	18/	19/	16/	22/	14/	11/	797	21/	18/	19/	283/	21/
	Att./	32/	767	24/	34/	24/	35/	31/	25/	30/	38/	78/	707	35/	40/	31/	31/	487/	39/
ASSING	Gross	258	198	177	240	161	177	213	218	211	258	133	116	250	216	292	234	3,352	247
_	Sacks	3-15	6-23	2-8	2-11	0-0	3-24	2-7	2-4	1-6	2-12	0-0	1-1	0-0	2-14	3-16	3-21	32-162	6-42
	Net	243	175	169	229	51	153	506	214)5	246	133	115	250	202	276	213	3,190	2
	_	77	17	16	22	161	15	2		205	77	13	11	25	70	27		w,	22
ING	Avg.	3.8	5.3	3.0	1.1	4.9	2.7	7.9	3.6	3.8	1.6	4.9	3.8	3.2	3.8	5.2	3.5	3.9	5.1
RUS	Yards Att.	31	24	47	11	37	35	28	27	35	30	33	38	23	35	33	35	9 502	17
	Yard	119	128	139	12	181	93	221	86	133	49	162	122	74	134	172	122	1,959	87
TOT. OFFENSE	Yards Plays Avg.	5.5	5.1	4.2	5.1	5.6	3.4	7.0	5.8	5.1	4.2	4.8	4.0	5.6	4.4	6.7	4.9	21 5.0	4.7
OT.0	s Pla	99	29	73	47	61	73	61	54	99	70	61	29	28	77	67	69	9 1,021	62
_	Yard	362	303	308	241	342	246	427	312	338	295	295	237	324	336	448	335	5,149	292
3E	DOWN	4-13	6-15	10-20	3-9	2-11	7-19	6-14	6-12	5-14	10-17	8-15	5-13	3-11	6-17	5-11	7-14	93-225	1-12
S	Pen	Н	Н	П	7	4	7	0	7	7	7	7	7	Н	7	2	2	34	0
FIRST DOWNS	Run Pass	13	7	7	10	7	6	10	12	10	15	6	∞	12	13	14	14	170	14
:IRST I	Run	4	4	∞	1	∞	9	9	4	∞	2	∞	7	2	9	11	9	97	7
_	Tot	18	12	16	13	19	17	16	18	20	22	19	17	18	21	30	25	301	12
		\mathbb{N}	[-]	\mathbb{N}	[-]	\mathbb{N}	\mathbb{N}	Ξ	\mathbb{N}	\mathbb{N}	\mathbb{N}	\mathbb{N}	[<u>w</u>	Ξ	\mathbb{N}	\mathbb{R}	[w]	12-4	Ξ
	Орр	9/11 vs. SEA	9/18 at IND	9/25 at NYJ	10/2 vs. DEN	10/9 vs. CIN	10/16 at PIT	10/30 at STL	11/6 vs. HOU	11/13 vs. BAL	11/20 at TEN	11/27 at AZ	12/4 at CLE	12/11 vs. IND	12/18 vs. SF	12/24 at HOU	1/1 vs. TEN		WC 1/7/05 at NE
	Date	9/11\	9/18	9/25	10/2	10/9	10/16	10/30	11/6	11/13	11/20	11/27	12/4	12/11	12/18	12/24	1/1 vs	s	/7/05
	Μκ	1	7	က	4	2	9	∞	6	10	11	12	13	14	15	16	17	Totals	WC 1

JACKSONVILLE JAGUARS 2005 DEFENSE GAME-BY-GAME

	T.O.P.	25:49	28:40	25:34	38:05	30:35	27:27	28:38	30:56	25:31	58:06	28:19	30:17	33:58	24:20	27:42	25:49	28:27	30:26
	Se	0/0	1/1	2/2	2/4	2/2	1/2	1/1	0/0	1/1	0/0	1/2	0/1	4/4	3/3	2/4	0/0	20/27	0/0
	2PT	'	,	,	,	,		,	'	,	'	,	'	,	1	,	'	'	•
	PAT	2/2	1/1	2/2	2/2	2/2	2/2	3/3	2/2	0/0	4/4	2/2	2/2	2/2	0/0	2/2	1/2	29/30	4/4
	Sfty	0	0	0	0	0	0	0	0	0	0	0	0	0	0	0	0	0	0
	Ps Rt	0	0	1	0	0	1	1	0	0	1	0	0	0	0	0	0	22 4	7
	Rn	0 2	1 0	1 0	0 2	0 2	0 1	0 2	1 1	0	1 2	0	0 2	0 2	0	0 2	0 2	4	е О
Tot.	₽	2	1	2	2	7	2	3	2	0	4	7	2	2	0	2	2	30	4
Tot.	Pts.	14	10	20	20	20	17	24	14	3	28	17	14	56	6	20	13	269	78
FUM.	Lost	3-3	0-0	3-1	0-0	2-1	2-1	0-0	5-1	0-0	0-0	1-1	1-0	0-0	1-0	1-0	2-1	21-9	4-0
PEN.	Yards	5-29	6-45	6-44	5-30	12-94	7-80	9-59	4-30	98-6	11-73	11-105	7-97	5-47	9-26	7-40	18-140	130-1055	4-32
UNTS						5.0						1-40.0	7.7	5.3				88-42.8	
P	. Avg.	5-46.0	7-46.1	7-48.6	4-48.5	6-36.0	6-31.7	5-40.8	5-44.0	7-44.6	8-46.6	4-40	6-37.2	3-46.3	8-41.9	2-32.0	5-48.0		5-39.2
	./ Int.	1	7	2	0	0	3	3	0	33	1	1	0	0	1	1	1	19	0
	Cmp./	21/	13/	11/	19/	22/	11/	13/	22/	19/	20/	29/	13/	24/	/8	19/	21/	285/	15/
	Att./	37/	28/	22/	797	33/	28/	21/	30/	33/	30/	46/	20/	37/	24/	767	39/	482/	/27
ASSING	Gross	246	122	92	136	239	154	200	219	142	208	315	226	324	123	295	179	3,223	201
	Sacks	3-21	0-0	4-16	3-18	2-7	2-9	2-14	6-28	4-32	3-17	3-14	5-21	3-24	2-16	4-32	1-8	47-277	4-12
																		9	
	Net	225	122	79	118	232	145	186	191	110	191	301	205	300	107	263	171	2,946	189
Ŋ	Avg.	5.1	3.8	3.6	4.3	5.1	2.4	6.1	3.8	3.1	3.0	4.2	3.1	2.9	4.4	3.7	4.5	3.9	4.2
RUSHI	Att.	19	38	25	44	56	30	33	23	17	21	16	32	34	25	53	22	434	78
_	Yards	97	146	68	188	132	73	200	88	23	63	29	86	66	110	107	66	1,709	118
ENSE	Avg.	9.6	4.1	3.3	4.2	0.9	3.6	6.9	4.7	3.0	4.7	5.7	5.3	5.4	4.3	0.9	4.4	4.8	5.2
TOT. OFFENSE	Yards Plays	28	99	51	73	61	09	99	29	24	24	65	57	74	51	62	62	963	29
2	Yards	322	268	168	306	364	218	386	279	163	254	368	303	399	217	370	270	4,655	307
	ş																		
3 RD	DOWN	3-9	7-16	3-12	5-15	4-13	1-12	4-12	4-12	4-14	5-13	3-11	4-12	6-14	1-13	7-13	6-14	67-205	7-14
/NS	s Pen	2	1	33	3	7	9	1	0	1	1	2	2	æ	4	1	1	36	н
FIRST DOWNS	n Pass	13	7	2	12	12	7	7	10	2	11	16	6	19	æ	13	6	158	10
FIRST	Run	2	10	4	6	9	3	7	7	7	4	7	4	3	4	4	2	273 79	17 6
	Tot	1 20	18	1 12	24] 20	16	15	17	8	16] 23	15	25	111	18	15		-
		\geq	Ξ	\geq	\exists	\geq	\geq	Ξ	≥	≥	≥	⅀	≥	Ξ	⅀	⅀	[M]	12-4	三三
	Date Opp	9/11 vs. SEA	9/18 at IND	9/25 at NYJ	10/2 vs. DEN	10/9 vs. CIN	10/16 at PIT	10/30 at STL	11/6 vs. HOU	11/13 vs. BAL	11/20 at TEN	11/27 at AZ	12/4 at CLE	12/11 vs. IND	12/18 vs. SF	12/24 at HOU	1/1 vs. TEN	Totals	WC 1/7/05 at NE [L]
	Wk.	1	2	m	4	2	9	∞	6	10	11	12	13	14	15	16	17		

JACKSONVILLE JAGUARS 2006 OFFENSE GAME-BY-GAME

	<u>.</u>	12	52	4	7	75	00	51	11	7	6]	0]	99	37	52	71	77	11
	T.O.P.	34:12	37:2	39:24	25:3	35:(26:3	36:5	30:3	22:3	40:	32:3	36:5	31:3	44:22	22:47	29:22	2 32:11
	FG	1/2	3/3	0/2	3/3	2/2	0/0	2/2	3/3	1/1	4/4	1/2	1/1	3/4	1/1	0/1	1/1	26/32
	2PT	•	•	•	١	•	•	•	١	•	•	•	١	•	•	•	0-1	0-1
	PAT	3/3	0/0	2/2	3/3	2/2	1/1	1/1	4/4	1/1	2/2	3/3	3/3	2/2	2/2	3/3	3/3	41/41
	Sfty	0	0	0	0	0	0	0	0	0	0	0	0	0	0	0	0	0
	Ps Rt	0	0	0	0	0	0	0	1	0	0	0	0	1	0	0	0	17 2
	Rn P	2 1	0 0	1 1	0 3	3 2	1 0	1 0	0 3	1 0	2 0	1 2	1 2	4 0	1 1	2 1	3 1	23 1
Tot.	9	3	0	2	8	2	1	1	4	1	2	3	3	2	2	8	4	42
Tot.	Pts.	24	6	14	30	41	7	13	37	10	56	24	24	44	17	21	30	371
FUM.	Lost	1-0	1-0	0-0	1-1	0-0	2-2	2-1	0-0	1-0	2-1	2-1	1-1	0-0	1-1	2-1	0-0	16-9
PEN.	Yards	2-41	10-86	4-38	4-35	9-62	7-35	5-44	4-20	9-65	9-65	10-108	09-2	3-31	2-25	09-2	5-35	908-26
	-	0.4	8.						-				•			8.8		73-40.0
PUNTS	t. Avg.	6-44.0	6-41.8	4-46.5	5-49.2	4-38.5	7-42	2-36	5-41.0	4-36.5	4-36.8	6-38.7	3-38.3	1-20.0	2-37.5	5-38.8	6-31.8	
	o./ Int.	1	1	2	1	0	0	0	0	4	0	0	0	1	3	0	1	/ 14
	/ Cmp./	23/	26/	16/	20/	6/	14/	10/	12/	15/	19/	16/	16/	/8	22/	17/	23/	/997
(7)	Att./	34/	39/	28/	34/	20/	28/	17/	22/	34/	32/	22/	22/	14/	37/	23/	40/	446/
ASSING	Gross	237	260	107	290	140	125	87	177	214	249	132	229	79	233	195	306	3,060
	Sacks	1-8	1-8	1-1	4-15	1-9	1-7	1-11	2-8	2-10	0-0	3-16	4-26	1-7	4-30	1-0	3-22	30-178
																		7
	Net	229	252	106	275	131	118	9/	169	204	249	116	203	72	203	195	284	2,882
<u>N</u> G	Avg.	2.4	3.7	4.8	2.2	4.6	4.1	4.5	5.8	6.2	3.8	5.9	4.8	8.9	4.7	6.5	5.1	5.0
RUSHIN	Att.	32	30	40	16	39	25	46	30	19	43	35	31	42	41	22	22	513
	Yards Att	78	110	191	32	181	102	209	173	118	165	207	150	375	193	144	113	2,541
TOT. OFFENSE	Avg.	4.6	5.2	4.3	5.7	5.2	4.1	4.5	6.3	5.9	5.5	5.4	6.2	7.8	4.8	7.4	6.1	5.5
T. OFI	Plays	29	20	69	24	09	24	64	24	22	75	09	22	22	82	46	65	686
5	Yards Plays	307	362	297	307	312	220	285	342	322	414	323	353	447	396	339	397	5,423
	DOWN	3	∞	9	m	3	2	4	3	0	∞		2		19	2	4	85-217
3 _R		5-13	6-18	9-16	2-13	6-13	3-12	4-14	5-13	5-10	9-18	1-11	7-12	2-9	10-19	5-12	6-14	
NNS	ss Pen	2	1	1	0	2	2	0	1	1	0	1	0	3	1	1	. 3	7 19
FIRST DOWNS	n Pass	14	13	7	10	6	2	3	∞	6	13	7	10	4	13	∞	14	7 147
FIRS	t Run	9	3	12	2	∞	7	13	∞	9	∞	11	∞	16	6	æ	7	3 127
	Ţ	/] 22	/] 17	20	12	/] 19	14	/] 16	/] 17	16	/] 21	19	/] 18	/] 23	23	12	24	8 293
		⅀	≥	三	Ξ	⅀	Ξ	\geq	⅀	Ξ	⅀	三	\geq	⅀	Ξ	Ξ	[1]	8-8
	d	DAL	PIT	ND	NAS	Γ¥Ν	HOU	H	TEN	. HOU	. NYG	BUF	ΑIA	IND.	TEN	. NE	KC	
	Date Opp	9/10 vs. DAI	9/18 vs. PIT	9/24 at IND	10/1 at WAS	10/8 vs. NYJ	10/22 at HOU	10/29 at PHI	11/5 vs. TEN	11/12 vs. HOU	11/20 vs. NYG	11/26 at BUF	12/3 at MIA	12/10 vs. IND	12/17 at TEN	12/24 vs. NE	12/31 at KC	Totals
	Wk.	6	6 ;	6 .	1	. 1	7 10	3 10		10 1:	1 1	12 1:	13 13	14 1	15 12	16 1	17 13	Ĕ
	_	1	7	(Τ)	4	n)	7	w	6	1	1	1	1	1	1	1	1	

JACKSONVILLE JAGUARS 2006 DEFENSE GAME-BY-GAME

Height He		ج.	∞	35	36	32	88	00	60	61	33	11	09	4	53	88	13	88	61
Handing the parameter of the first control of the parameter of the paramet		O.T	25:4	22:3	20:3	36:3	27:5	33:3	23:(73:	37:3	19:	27:5	29:(28:	15:3	37:	30:	
Holy Holy Holy Holy Holy Holy Holy Holy			1/2	0/0	0/0	3/3	0/0	2/3	2/2	0/0	2/4	1/1	2/2	1/2	1/1	1/2	1/2	0/0	17/2
Date Opp Total Parish 3° Total Parish Avg No. Avg No. Avg No. Avg No. Avg No. Avg No. Avg Avg </th <th></th> <th>2P</th> <th>'</th> <th></th> <th>٠</th>		2P	'	'	'	'	'	'	'	'	'	'	'	'	'	'	'		٠
Date Opp			2/2	0/0	3/3	3/3	0/0	3/3	0/0	1/1	1/1	1/1	3/3	1/1	2/2	3/3	3/3	2/2	31/3
Date Opp Total Control Libration Total Control Libration Annior Control Libration<			0	0	0	0	0	0	0	0	0	0	0	0	0	0	0	0	
Dept. Organization First Down Name First D			1 0	0	1 1	3 0	0	2 0	0	1 0	0	1 0	0	1 0	0	0	1 0	1 1	
Detail of the color Included by the color	ند		1	0	1	1	0	1	0	0	1	0	7	0	7	0	7	3	
Detail of the color FIRST DEWINS 3 ¹⁰ TILST FEWINS 3 ¹⁰ TILST FEWINS Arch Part Arch Part <th></th> <th>٠.</th> <th>. 5</th> <th>0</th> <th>т</th> <th>4</th> <th>0</th> <th>m</th> <th>0</th> <th>1</th> <th>1</th> <th>1</th> <th>m</th> <th>1</th> <th>. 5</th> <th>т</th> <th>ж</th> <th></th> <th></th>		٠.	. 5	0	т	4	0	m	0	1	1	1	m	1	. 5	т	ж		
Detail of the color FIRST DAME 3°D TOT OFFENSE ANG ANG Net Sack Gross Att./ Cmpl. Int. ANG PIN 940 vs. Date 101 Ras 6 1 6/15 8/15 8/15 4/15 ANG			` .	0						7									
Detail of the color Included by the color <	5	ľ	0-0	1-0	0	1-1	1-1	0	0	1-0	1-0	1-1	3-0	0-0	0	1-0	0	2-1	15
Date Opp Tot. Order Opp First Down/S 3 ¹⁰ Tot. Order Opp Fusile Aria (special series) Note Opp Note Opp From Page (special series) Application of the Common Series (special series)	PEN.	Yards	9-93	3-25	4-35	4-40	6-29	3-17	8-50	4-20	6-51	5-35	4-55	1-10	7-71	4-40	7-51	5-32	80-684
Date Opp Tot. Order Opp First Down/S 3 ¹⁰ Tot. Order Opp Fusile Aria (special series) Note Opp Note Opp From Page (special series) Application of the Common Series (special series)	UNTS	è,	-53.2	-44.8	-43.3	-30.8	-40.8	-43.4	-44.0	-46.7	-34.2	-40.2	-44.2	-41.0	-32.3	-43.8	-35.0	-39.5	0-41.4
Date Opp 1st First Down 3 ¹ TOT OFFENSE RIASHING Att. Character of a construction	۵	- 7	3 5	2 8	0 7	1 5	3 6	0 5	0 7	3 7.	0 5	2 6	1 6	2 3	1 6	0 5	0 5	,	
Date Opp Total Line From The Properties From The			/91	/	14/	/81	/01	/5/	/81	/21	/_1	/61	21/	//:	5/	≈	/87	/91	94/
Date Opp 1 FIRST NORMAN 3 ^{RO} FIRST Place Roy Place FIRST Place 3 ^{RO} FIRST Place Roy Place FIRST Place Roy Place Area Place Area		_	•	32/ 1	31/ 1	30/ 1	18/ 1			•		•		•	•	15/8	•		
Date Opp 1 FIRST DOWNS 3 ^{PO} TOT. OFFENSE RUSHING 4-4 Beaks Part Pit. Act	SING																		
Date Opp Total Lange of La	PAS																		
HRAT OWNIA Part Note In Part Note In Part Note Opp Tot Run Pas Pan DOWN Tot Run Pas Pan Pas Pas Aug Tot Run Pas Pan Pas Pas Pas Pas Pas Pas Pas Pas Pas Pas		Sack	2-11	2-14	2-10	0-0	97-9	1-6	4-19	1-9	3-18	1-8	0-0	4-26	2-8	3-28	1-7	3-10	35-2
HRAT OWNIA Part Note In Part Note In Part Note Opp Tot Run Pas Pan DOWN Tot Run Pas Pan Pas Pas Aug Tot Run Pas Pan Pas Pas Pas Pas Pas Pas Pas Pas Pas Pas		ᇥ	35	72	60	67	10	83	15	4	88	22	69	11)2	_	15	25	820
Date Opp Total Gold Name 3PD Total Flats Avg 4VG Avg		_	. •	` '			·										•		
Terret news Te	HING	á	4	ij		ĸ,	ĸ.	κi			κi				ij	2.	æ.	4.	
Date Opp 1ct RANG Pom Yeard Flays Avg. 9/10 vs. DAL [W] 1d 4 9 1 6/15 323 57 57 9/10 vs. DAL [W] 1d 4 9 1 6/15 323 57 57 9/10 vs. DAL [W] 1d 4 9 1 6/15 32 57 57 9/10 vs. DAL [W] 1d 4 1 6 7/14 48 3 4 8 5 5 4 8 5 7 4 8 5 3 4 8 6 6 7 4 8 5 5 1 6 6 7 7 6 9 1 6 7 6 9 1 6 7 7 6 9 1 6 7 7 6 9 1 6 7 7 8 1 <td< th=""><th>RUS</th><th>ds Att</th><th>22</th><th>14</th><th>20</th><th></th><th></th><th></th><th>20</th><th></th><th></th><th>14</th><th>23</th><th>19</th><th>20</th><th>16</th><th></th><th></th><th>30 42</th></td<>	RUS	ds Att	22	14	20				20			14	23	19	20	16			30 42
HIRST DOWNS FIRST DOWNS FIRST DOWNS FIRST DOWNS TOT GRAPS FIRST DOWN TOT DOWN		Yar	88	26	63	152	132	131	82	108	148	25	72	89	34	41	117	170	1,4
HIRT DOWNS Fire Thom No. Date Opp Tot Run Pass Pen DOWN Var 9/10 vs. DAL [W] 14 4 9 1 6/15 323 9/10 vs. DAL [W] 14 4 9 1 6/15 323 9/10 vs. DAL [W] 14 4 10 6/13 273 157 10/1 at WAS [L] 22 11 11 0 7/14 481 177 10/2 at HOU [L] 21 10 10 1/14 481 174 227 11/2 vs. TEN [W] 14 4 9 1 4/14 227 11/2 vs. TEN [W] 14 5 8 1 5/14 349 11/2 vs. TEN [W] 13 3 8 2 4/13 241 11/2 vs. NG [W] 13 3 8 2 4/13 309	FENSE	s Avg.	5.7	3.2	5.1	6.9	3.1	5.1	3.9	3.8	3.8	4.4	4.7	4.8	4.7	2.9	5.1	5.8	4.6
HIRT DOWNS Fire Thom No. Date Opp Tot Run Pass Pen DOWN Var 9/10 vs. DAL [W] 14 4 9 1 6/15 323 9/10 vs. DAL [W] 14 4 9 1 6/15 323 9/10 vs. DAL [W] 14 4 10 6/13 273 157 10/1 at WAS [L] 22 11 11 0 7/14 481 177 10/2 at HOU [L] 21 10 10 1/14 481 174 227 11/2 vs. TEN [W] 14 4 9 1 4/14 227 11/2 vs. TEN [W] 14 5 8 1 5/14 349 11/2 vs. TEN [W] 13 3 8 2 4/13 241 11/2 vs. NG [W] 13 3 8 2 4/13 309	OT. OF	Play	22	48	23	70	28	69	28	69	80	26	51	9	72	34	20	89	
Date Opp Tot Run Pass Pen 9/10 vs. DaL [W] 14 4 9 1 9/12 vs. PIT [W] 14 4 9 1 9/24 at IND [W] 14 4 9 1 10/1 at WAS [L] 14 4 10 1 10/2 at HOD [L] 22 11 11 0 1 10/2 at HOU [L] 21 6 3 2 1 11/5 vs. TEN [W] 14 4 9 1 1 11/5 vs. TEN [W] 14 5 8 1 1 11/5 vs. TEN [W] 13 3 8 2 1 11/2 vs. TEN [W] 13 3 8 2 1 11/2 vs. TEN [W] 13 3 8 2 1 11/2 vs. TEN [W] 13 3 8 2 1	F	Yards	323	153	272	481	177	349	227	262	306	247	241	309	339	86	359	395	4,538
Date Opp Tot Run Pass Pen 9/10 vs. DaL [W] 14 4 9 1 9/12 vs. PIT [W] 14 4 9 1 9/24 at IND [W] 14 4 9 1 10/1 at WAS [L] 14 4 10 1 10/2 at HOD [L] 22 11 11 0 1 10/2 at HOU [L] 21 6 3 2 1 11/5 vs. TEN [W] 14 4 9 1 1 11/5 vs. TEN [W] 14 5 8 1 1 11/5 vs. TEN [W] 13 3 8 2 1 11/2 vs. TEN [W] 13 3 8 2 1 11/2 vs. TEN [W] 13 3 8 2 1 11/2 vs. TEN [W] 13 3 8 2 1	۵	NWC	15	13	13	14	14	14	14	18	19	13	10	14	16	8	16	16	-227
Date Opp Tot Run Pass 9/10 vs. DAL [W] 14 4 9 9/12 vs. PIT [W] 14 4 9 9/24 at IND [V] 14 4 10 10/1 at WAS [V] 14 4 10 10/2 at HOD [V] 11 11 11 10/2 at HOU [V] 21 10 10 10/2 at HOU [V] 21 2 1 11/5 vs. TEN [W] 14 5 8 11/2 vs. TEN [W] 14 5 8 11/2 vs. TEN [W] 13 3 8 11/2 vs. TEN [W] 10 12 11/2 vs. TE	٣'n		/9	3/	/9	//	3/	/2	4	2/	/8	4	3/	/_	/	0	/8	7/	
Date Opp Tot 9/10 vs. DAL [W] 14 9/18 vs. PIT [W] 14 9/24 at IND [L] 14 10/1 at WAS [L] 22 10/22 at HOU [L] 21 10/29 at PHI [W] 14 11/5 vs. TEN [W] 14 11/20 vs. NYG [W] 13 11/20 vs. NYG [W] 23 12/3 at MIA [W] 23 12/10 vs. IND [W] 23 12/12 at TEN [L] 5 12/24 vs. NE [L] 2 12/31 at KC [L] 23 12/31 at KC [L] 23	WNS	ass P	1	2	0 0	1 0	2	0 1	1	1	æ	2	2	2 1	5 2	0	0 2	1 2	
Date Opp Tot 9/10 vs. DAL [W] 14 9/18 vs. PIT [W] 14 9/24 at IND [L] 14 10/1 at WAS [L] 22 10/22 at HOU [L] 21 10/29 at PHI [W] 14 11/5 vs. TEN [W] 14 11/20 vs. NYG [W] 13 11/20 vs. NYG [W] 23 12/3 at MIA [W] 23 12/10 vs. IND [W] 23 12/12 at TEN [L] 5 12/24 vs. NE [L] 2 12/31 at KC [L] 23 12/31 at KC [L] 23	SST DC		5	7		11 1			5	∞	6	∞	∞ ~	7	. 1	8			
Date Opp 9/10 vs. DAL [W] 9/10 vs. DAL [W] 9/24 at IND [L] 10/1 at WAS [L] 10/2 at HOU [L] 10/29 at PHI [W] 11/5 vs. TEN [W] 11/5 vs. TEN [W] 11/20 vs. NYG [W] 11/20 vs. NYG [W] 12/3 at MIA [W] 12/17 at TEN [L] 12/24 vs. NE [L] 12/34 st. NE [L] 12/34 vs. NE [L] 12/31 at KC [L]	E		4	0	4.	.2 1	1.		4	4.	1.	6.	6.	0.	33				
Date Opp 9/10 vs. DAL 9/18 vs. PIT 9/24 at IND 10/1 at WAS 10/22 at HOU 10/29 at PHI 11/12 vs. HOU 11/20 vs. NVG 11/20 vs. NVG 11/21 at BUF 12/10 vs. IND 12/17 at TEN 12/14 vs. NE 12/24 vs. NE		_		<u>∑</u>	•											三		[1]	
						S		_			_					z	ш		
		Орр	vs. DA	vs. PIT	at IND	at WA:	vs. NYJ	2 at HC	3 at PH	vs. TEN	2 vs. Ht	J vs. N	3 at BU	at MIA	J vs. IN	7 at TE	t vs. Ni	1 at KC	s
WK. 1 2 3 3 4 4 10 11 12 13 14 15 16			9/10	9/18	9/24	10/1	10/8	10/22	10/29	11/5	11/15	11/20	11/26	12/3	12/10	12/1;	12/24	12/33	Total
		Š.	1	7	က	4	2	7	∞	6	10	11	12	13	14	15	16	17	

JACKSONVILLE JAGUARS 2007 OFFENSE GAME-BY-GAME

NS NS NS NS NS NS NS NS		FGs T.O.P.					1/2 29:20							1/2 35:45	3/3 38:58	1/1 37:39	0/0 27:12	0/0 31:47	21/24 32:08	1/2 27:01	
Date of the control of the																					
Date ope Total Parish Parish <td></td> <td>_</td> <td>1/1</td> <td>1/1</td> <td>2/2</td> <td>2/2</td> <td>4/5</td> <td>1/1</td> <td>3/3</td> <td>3/3</td> <td>4/4</td> <td>3/3</td> <td>3/3</td> <td>2/2</td> <td>4/4</td> <td>2/3</td> <td>7/7</td> <td></td> <td>-</td> <td>4/4</td> <td></td>		_	1/1	1/1	2/2	2/2	4/5	1/1	3/3	3/3	4/4	3/3	3/3	2/2	4/4	2/3	7/7		-	4/4	
Position Position Position Position Provided Position Position Provided Position Position Provided Pos			0 0	0 0	0 0	0 0	1 0	0 0	1 0	1 0	0 0	0 0	0 0	0 0	1 0	0 0	0 0	0 0	4 0	1	
Option Probability or side of the side			1	1	1	1	7	0	1	7	1	7	1	7	7	æ	4	4		н	
Date Opp Total Plane First Down 3 not First Down Arian Ari	o.		0	0	1	1	2	1	1	0	ω	1	2	1			en				
Date Opp 1 FIRST DOWN 3 ¹⁰ TOT OFFENSE RUSHNG Area Part Area		_	10 1	.3 1	3 2	7 2	37 5	1	34	34 3	8 4	34	36 3	55 3	37 4	9 4	2 61			11 4	
Dybourney 1 FIRST DOWN 3°P TOT OFFENSE Att. Bybourney Att. Bybour				` .	-5	o O	ć,														
Pint Pint <th< td=""><td>Œ</td><td></td><td>Ħ</td><td>Ħ</td><td>5</td><td>Ó</td><td>Ċ</td><td>2</td><td>H</td><td>Ó</td><td>Ħ</td><td>Ó</td><td>Ţ</td><td>Ţ</td><td>2</td><td>Ó</td><td>2</td><td>1</td><td></td><td>Ó</td><td></td></th<>	Œ		Ħ	Ħ	5	Ó	Ċ	2	H	Ó	Ħ	Ó	Ţ	Ţ	2	Ó	2	1		Ó	
Date Opp Tot First Downs 3 ⁸⁰ Tot First Downs 3 ⁸⁰ Tot First Downs 7-16 Rul Ards Mart Arg Net Sacks Gross Att. Cmp. Int. 9/9 vs. TEN 10 13 5 6 2 5-12 272 50 5-4 75 13 4-4 197 3-7 204 30/10 10 9/9 vs. TEN [1] 13 5 6 2 5-12 272 50 5-4 13 4-1 190 3-7 204 30 3-1 4-1 190 3-4 4-1 190 3-4 190 3-4 190 3-4 190 3-4 190 3-4 190 3-4 190 3-4 190 3-4 4-1 4-1 4-1 4-1 4-1 4-1 4-1 4-1 4-1 4-1 4-1 4-1 4-1 4-1 4-1 4-1 4-1 4-1 4-1		Yards					3-28							8-64			_			6-40	
Date Opp Total Control Light Anniol Light Anniol Control Light	PUNTS	Avg.	5-42.2	4-33.5	2-40.0	4-45.0	0-0-0	1-47.0	8-45.5	5-38.6	5-43.0	5-40.6	1-51.0	0.0-0	1-26.0	5-29.0	4-50.3	4-49.8	54-41.(4-50.0	
Date Opp Total Plane First Down Yards Ards Ar		ᆵ	0	0	0	0	0	2	0	3	0		0	1	0	1	1	0	8	7	
Date Opp Tot Instance First Downs First Prince		Cmp./	17/	17/	14/	707	22/	17/	//	20/	13/	15/	23/	24/	21/	17/	16/	25/	7887	/6	
Date Opp Tot FIRST DOWNS 3°D TOT. OFFENSE RUSHING Net Sacks 9/9 vs. TEN [1] 13 5 6 2 5 5-12 5.0 5.4 5.4 5.8 5.8 133 3.4 3.3 251 4.4 197 4.4 197 3.7 9/9 vs. TEN [1] 13 5 6 2 5 5-12 5.12 5.0 5.4 7.8 6. 5.4 133 3. 3.3 251 4.4 197 3.7 9/16 vs. ATL [W] 17 5 12 1 8 1. 8 1. 8 1. 8 1. 8 1. 8 1. 8 1.		Att./	30/	25/	707	72/	34/	36/	16/	33/	23/	24/	37/	767	37/	33/	797	39/	469/	21/	
Date Opp Tot FIRST DOWNN 3 ^{RO} TOT OFFENNE Yards Avg. Avg. Avg. Avg. Avg. Avg. Avg. Avg.	ASSING	Gross	204	272	154	218	221	128	100	354	101	189	296	257	249	197	253	302	3,495	140	
Date Opp Tot FIRST DOWNNS 3 ⁸⁰ Tot: OFFENSE Arch S plays Avg. Yards Att. Avg. Yards Att. Avg. Popp 100 Plays Avg. Yards Att. Avg. Yards Att. Avg. Popp 100 Plays Avg. Yards Att. Avg. Avg. Avg. Avg. Avg. Avg. Avg. Avg. Avg. Pop 100 Plays Avg. A	_	Sacks	3-7	4-21	3-14	4-17	1-8	3-19	2-14	2-10	1-5	0-0	1-4	3-14	0-0	0-0	2-17	2-17	31-167	4-36	
Date Opp Tot Run Pass Pown Yards Plays Aug FUND 9/9 vs. TEN [1] 13 5 6 2 5-12 50 5.4 75 17 9/9 vs. TEN [1] 13 5 6 2 5-12 50 5.4 75 17 9/16 vs. ATL [w] 17 5 12 0 5-14 364 63 5.8 11 34 9/23 at DEN [w] 17 5 12 0 5-14 364 63 5.8 11 4 10/7 at C [w] 21 1 8-16 35 66 5.4 15 4 10/72 vs. IND [w] 25 9 13 5-10 455 66 3.4 15 4 11/14 at NO [w] 18 8 9 1 6-16 66 8 3.9 16 4 16 3.8		Net	197	251	140	201	213	109	98	344	96	189	292	243	249	197	236	285	3,328	104	
Date Opp Tot Run Pass Pown Yards Plays Aug FUND 9/9 vs. TEN [1] 13 5 6 2 5-12 50 5.4 75 17 9/9 vs. TEN [1] 13 5 6 2 5-12 50 5.4 75 17 9/16 vs. ATL [w] 17 5 12 0 5-14 364 63 5.8 11 34 9/23 at DEN [w] 17 5 12 0 5-14 364 63 5.8 11 4 10/7 at C [w] 21 1 8-16 35 66 5.4 15 4 10/72 vs. IND [w] 25 9 13 5-10 455 66 3.4 15 4 11/14 at NO [w] 18 8 9 1 6-16 66 8 3.9 16 4 16 3.8	ניז	٩٧g.	4.4	3.3	4.0	4.5	9.4	4.3	3.0	8.8	8.8	3.3	8.4	5.4	4.7	5.3	7.2	4.2	4.6	4.7	
Date Opp Tot Run Pass Pown Yards Page Yards Yar	JSHIN		, 11	42	, 74	32		, ,							, 88	15			-	, 29	
Date Opp Tot RAT PONNN 3 ^{RO} TOT OFFENSE Aug. PONS PARS Aug. PONS PARS	폾				, 98	99	•	•											_	•	
Date Opp Tot Run Pass Pon 9/9 vs. TEN [1] 13 5 6 2 5-12 9/16 vs. ATL [w] 17 5 12 0 5-14 9/23 at DEN [w] 21 1 8-16 1 8-16 10/12 at C [w] 21 1 8-16 1 8-16 1 1 9-16 8-16 1 8-16 1 1 8-16 1 8-16 1 9-16 1 8-16 1 9-16 1 8-16 1 9-16 1 9-16 1 9-16 1 9-16 1 9-16 1 9-16 1 9-16 1 9-16 1 9-16 1 9-16 1 9-16 1 9-16 1 9-16 1 9-16 1 9-16 1 9-16 1 9-16 1 1 1 9-16 1 9-16 1 1	NSE																				
Date Opp Tot Run Pass Pon 9/9 vs. TEN [1] 13 5 6 2 5-12 9/16 vs. ATL [w] 17 5 12 0 5-14 9/23 at DEN [w] 21 1 8-16 1 8-16 10/12 at C [w] 21 1 8-16 1 8-16 1 1 9-16 8-16 1 8-16 1 1 8-16 1 8-16 1 9-16 1 8-16 1 9-16 1 8-16 1 9-16 1 9-16 1 9-16 1 9-16 1 9-16 1 9-16 1 9-16 1 9-16 1 9-16 1 9-16 1 9-16 1 9-16 1 9-16 1 9-16 1 9-16 1 9-16 1 9-16 1 1 1 9-16 1 9-16 1 1	OFFE	lays /																	770′		
Date Opp Tot Run Pass Pon 9/9 vs. TEN [1] 13 5 6 2 5-12 9/16 vs. ATL [w] 17 5 12 0 5-14 9/23 at DEN [w] 21 1 8-16 1 8-16 10/12 at C [w] 21 1 8-16 1 8-16 1 1 9-16 8-16 1 8-16 1 1 8-16 1 8-16 1 9-16 1 8-16 1 9-16 1 8-16 1 9-16 1 9-16 1 9-16 1 9-16 1 9-16 1 9-16 1 9-16 1 9-16 1 9-16 1 9-16 1 9-16 1 9-16 1 9-16 1 9-16 1 9-16 1 9-16 1 9-16 1 1 1 9-16 1 9-16 1 1	T0T.	ırds P																			
Date Opp Tot Run Pass Pen 9/9 vs. TEN [L] 13 5 6 2 9/16 vs. ATL [W] 17 5 12 0 9/23 at DEN [W] 21 11 9 1 10/12 at C [W] 21 11 9 1 10/12 vs. HOU [W] 25 9 13 3 10/22 vs. HOU [W] 25 9 13 1 11/4 at NO [L] 18 9 8 1 11/14 at NO [L] 18 4 13 1 11/14 at NO [L] 18 8 9 1 11/14 at NO [W] 18 8 1 1 11/14 at NO [W] 18 8 1 1 11/12 vs. BUF [W] 10 1 1 1 11/2 vs. CAR [W] 2 1 1 1 <			27	36	32	35	45	22	21	43	26	31	41	41	42	42	43	38		23	
Date Opp Tot 9/9 vs. TEN [1] 13 9/16 vs. ATL [W] 17 9/23 at DEN [W] 21 10/7 at KC [W] 21 10/14 vs. HOU [W] 25 10/22 vs. IND [L] 18 11/4 at NO [L] 18 11/14 at NO [L] 18 11/14 at NO [L] 18 11/12 vs. BUF [W] 12 12/2 at IND [L] 27 12/2 at IND [L] 27 12/9 vs. CAR [W] 26 12/16 at PIT [W] 26 12/13 at NO [L] 24 12/15 at NO [L] 24 12/15 at NO [L] 24 12/15 at NO [L] 24 12/15 at NO [L] 24 12/30 at HOU [L] 24 12/30 at HOU [L] 24 12/30 at HOU [L] 34 12/5 at PIT [W] 14	3. O.	η DOWN	5-12	5-14	8-16	8-15	5-10	5-13	4-16	6-13	6-16	5-14	9-16	6-10	9-17	5-14	7-11	7-12	100-21	4-11	
Date Opp Tot 9/9 vs. TEN [1] 13 9/16 vs. ATL [W] 17 9/23 at DEN [W] 21 10/7 at KC [W] 21 10/14 vs. HOU [W] 25 10/22 vs. IND [L] 18 11/4 at NO [L] 18 11/14 at NO [L] 18 11/14 at NO [L] 18 11/12 vs. BUF [W] 12 12/2 at IND [L] 27 12/2 at IND [L] 27 12/9 vs. CAR [W] 26 12/16 at PIT [W] 26 12/13 at NO [L] 24 12/15 at NO [L] 24 12/15 at NO [L] 24 12/15 at NO [L] 24 12/15 at NO [L] 24 12/30 at HOU [L] 24 12/30 at HOU [L] 24 12/30 at HOU [L] 34 12/5 at PIT [W] 14	/NS	s Per	7	0	1	1	3	1	0	1	7	1	1	1	7	1	4			7	
Date Opp Tot 9/9 vs. TEN [1] 13 9/16 vs. ATL [W] 17 9/23 at DEN [W] 21 10/7 at KC [W] 21 10/14 vs. HOU [W] 25 10/22 vs. IND [L] 18 11/4 at NO [L] 18 11/14 at NO [L] 18 11/14 at NO [L] 18 11/12 vs. BUF [W] 12 12/2 at IND [L] 27 12/2 at IND [L] 27 12/9 vs. CAR [W] 26 12/16 at PIT [W] 26 12/13 at NO [L] 24 12/15 at NO [L] 24 12/15 at NO [L] 24 12/15 at NO [L] 24 12/15 at NO [L] 24 12/30 at HOU [L] 24 12/30 at HOU [L] 24 12/30 at HOU [L] 34 12/5 at PIT [W] 14	T DOV	n Pas	9	12	6	12	13	∞	9	13	7	6	14		14		13	19		Ŋ	
Date Opp 9/9 vs. TEN 9/16 vs. ATL 9/23 at DEN 10/7 at KC 10/14 vs. HOU 10/22 vs. IND 10/28 at TB 11/14 at NO 11/11 at TEN 11/12 vs. SD 11/25 vs. BUF 12/2 at IND 12/9 vs. CAR 12/16 at PIT 12/23 vs. OAK 12/30 at HOU Totals WC 1/5 at PIT	FIRS		2	2	11	7	6	6	9	4			9	12	∞		6			∞	
Date Opp 9/9 vs. TEN 9/16 vs. ATL 9/23 at DEN 10/7 at KC 10/14 vs. HOU 10/22 vs. IND 10/28 at TB 11/14 at NO 11/11 at TEN 11/12 vs. SD 11/25 vs. BUF 12/2 at IND 12/9 vs. CAR 12/16 at PIT 12/23 vs. OAK 12/30 at HOU Totals WC 1/5 at PIT		Į	13	/] 17	/] 21	/] 20													-5 328	V] 14	
			Ξ			≥	_														
		te Opp	9 vs. TEN	16 vs. ATL	23 at DEN	/7 at KC	1/14 vs. Ht	1/22 vs. IN	1/28 at TB	/ 4 at NO	/11 at TE	/18 vs. SE	/25 vs. Bl	/2 at IND	/9 vs. CAI	/16 at PIT	/23 vs. 0,	/30 at HC	tals	C 1/5 at 1	
		√k. Dε	6	6	6	10	10	10	10					3 12	4 12	5 12			To	≥	

JACKSONVILLE JAGUARS 2007 DEFENSE GAME-BY-GAME

				FIRST	FIRST DOWNS		3 RD	0	TOT. OFFENSE	NSE	RUSHI	SHING			PA	ASSING			Ð	UNTS PE	PEN.	FUM.	Tot:	Tot.						
Ķ.	Date Opp		Į	Run	Run Pass	Pen	DOWN	Yards	Yards Plays Avg.		Yards Att		Avg. N	Net	Sacks	Gross	Att./ 0	Cmp./	Int. Avg.		Yards	Lost	Pts.	₽	Rn Ps	돭	Sfty PAT	r 2PT FGs		F.O.P.
1	9/9 vs. TEN	Ξ	22	15	2	7	6-12	350	69	5.1 2	282 49	9 5.	9 8	89	2-10	28	18/ 1	11/	1 3-3	3-30.0 4-3	4-29	3-1	13	1	1 0	0	1/1	- 2/:	2 36	36:55
7	9/16 vs. ATL	\geq	13	m	6	П	7-14	248	52	4.8	82 25	.3	3 1	991	7-34	700	20/ 1	12/	0 5-3	5-39.2 5-4	5-44	0-0	7	1	1 0	0	1/1	- 0/2		:45
8	9/23 at DEN	\geq	11	7	6	0	4-8	265	42	6.3 4	47 18	3 2.	6 2	218	1-4	222	23/ 1	/91	1 2-6	2-63.0 6-3	98-9	2-2	14	7	1 1	0	2/2	0/0 -		:18
2	10/7 at KC	\geq	14	0	14	0	4-14	271	99	4.8 1	10 10) 1.	0 2	261	3-18	279	43/ 2	/5	1 7-4		3-25	1-0	7	1	0 1	0	1/1	- 0/1		:17
9	10/14 vs. HOU	≥	23	2	18	0	2-10	390	69	5.7 6	61 24	4 2.	5	329	2-12	341	43/3	30/	1 2-4	2-44.5 8-58	28	2-2	17	1	0 1	0	0/0 ر	1/1 3/3		:40
7	10/22 vs. IND	Ξ	24	12	10	7	7-14	384	72	5.3	141 33	3 4.	3 2	243		259	37/ 2	23/	1 3-4	3-40.3 4-2	4-27	1-0	53	ω.	2 1	0	1 3/3	- 2/2		:07
∞	10/28 at TB	≥	18	2	12	Н		385	64	6.0 1	136 21	1 6.5		249		797	41/ 1	19/	3 6-4		7-74	0-0	23	7	1 1	0	7 2/2	•		:55
6	11/ 4 at NO	Ξ	32	9	25	1		538	75	7.2 1	103 25	5 4.1		435		445	49/3	35/		3-44.3 2-7	2-20	2-1	41	2	1 3	1) 5/5	•		:54
10	11/11 at TEN	\geq	17	7	14	7	4-15	292	64	4.6	62 19	9.3.	3 2	230		257	41/ 2	24/	2 5-4		9-26	2-1	13	1	0 1	0	1/1	•		:37
11	11/18 vs. SD	\geq	18	9	11	П		388	09	6.5 7	79 20	.4	0	309	0-0	309	40/ 2	777	2 4-4		4-31	0-0	17	7	1 1	0	0 2/2			27:03
12	11/25 vs. BUF	<u>></u>	1 20	2	14	Т	9-16	297	92	4.6	94 24	4 3.	9 2	203		211 ,	40/ 2	/27	2 4-3		5-29	1-1	14	7	1 1	0	7 2/2	•		:45
13	12/2 at IND	Ξ	19	4	14	П	10-13	342	22	6.2 6	63 25	5 2.	5 2	279		788	29/ 2	707	1 2-3	2-38.0 2-3	2-15	0-0	28	4	0 4	0	4/4	•		:15
14	12/9 vs. CAR	\geq	10	m	9	Т	2-12	149	54	2.8 5	50 15	.3	3	66		105	38/ 1	16/	1 5-4	5-48.4 5-!	2-50	1-1	9	0	0 0	0	0/0 د	•		:02
15	12/16 at PIT	\geq	13	7	9	0	5-13	217	22	3.9	111 17	7 6.	5	106		146	33/ 1	/91	0 7-4	7-40.9 4-3	4-34	2-0	22	3	0 3	0	2/2	1/1 0/0		:21
16	12/23 vs. OAK	\geq	13	7	9	0	3-15	215	92	3.3 1	110 30	3.	7 1	105	4-24	129	31/ 1	13/	3 6-4	6-49.5 11	11-88	3-1	11	1	0 1	0	0/0 ر	1/1 1/1		:48
17	12/30 at HOU	Ξ	19	10	8	1	5-9	290	53	5.5	170 34	4 5.0	`	120	1-8	128	18/ 1	11/	1 2-3	2-36.5 3-3	3-20	0-0	42	9	3 1	2 (9/9 0	0/0 -		28:13
	Totals	11-5	5 286	95	181	13	80-201	5,021	920	5.2 1	1,605 390	90 4.	1 3	3,416	37-244	0	_	319/	20 66-	66-43.5 82	82-636	20-10		32	12 20		1 32/	3/3	18/23 27	:52
	WC 1/5 at PIT			2	17	7	7-14	340	74	4.6	43 26	26 1.	7 2	.61	6-40	337	42/2	/6	3 4-4	4-44.3 5-	2-50	1-1	53	4	2 2	0	2/2			32:59
	DIV 1/12 at NE	Ξ	24	11	12	1	6-10	403	28	6.9	145 29	29 5.	0 2	228	1-4			/9	0 1-3	-9 0.08-1	5-74	0-0	31	4	1 3	0	4/4	71	2 32	:42

JACKSONVILLE JAGUARS 2008 OFFENSE GAME-BY-GAME

	2PT FGs T.O.P.	- 1/2 31:20	- 3/3 28:46	- 3/3 41:35	- 3/3 31:15	- 0/0 26:37	- 1/1 33:35	- 1/2 35:05	0/1 2/2 29:41	- 1/1 30:59	- 0/0 32:27	- 1/3 29:31	- 1/2 33:03	- 1/1 32:03	0/1 0/1 27:57	- 1/1 31:53	- 0/0 27:58	20,000 0,00
	PAT	1/1	1/1	2/2	3/3	3/3	3/3	2/2	1/1 (5/2	2/2	1/1	2/2	1/1	2/2 (3/3	1/1	
	Rn Ps Rt Sfty	0 1 0 0	1 0 0 0	1 0 1 0	2 1 0 0	1 1 1 0	2 1 0 0	0 2 0 0	1 0 1 0	3 2 0 0	2 0 0 0	0 1 0 1	1 1 0 0	0 1 0 0	1 2 0 0	2 1 0 0	0 1 0 0	
FUM. Tot. Tot.	Lost Pts. TD	1-1 10 1	1-0 16 1	0-0 23 2	0-0 30 3	1-0 21 3	3-2 24 3	1-1 17 2	1-0 19 2	0-0 38 5	1-0 14 2	5-3 12 1	2-2 17 2	2-0 10 1	1-0 20 3	1-0 24 3	3-2 7 1	
PEN. FI	Yards Lo	6-50 1-	5-35 1-	5-44 0-	2-27 0-	8-89 1-	6-45 3-	6-40 1-	12-86 1-	5-33 0-	9-61 1-	8-81 5-	8-60 2-	4-21 2-	6-58 1-	7-60 1-	7-28 3-	
PUNTS	Int. Avg.	6-37.0	4-50.5	1-60.0	2-46.5	5-46.6	4-40.0	3-46.7	6-45.0	2-38.5	10-40.9	3-41.0	3-40.3	7-40.1	4-49.5	3-43.0	4-46.5	
	Att./ Cmp./ Ir	35/ 23/ 2	28/ 17/ 1	22/ 16/ 1	32/ 23/ 0	32/ 18/ 0	34/ 25/ 0	42/ 25/ 0	38/ 23/ 1	25/ 18/ 0	30/ 13/ 1	45/ 27/ 2	35/ 25/ 1	38/ 19/ 1	33/ 21/ 0	41/ 28/ 1	25/ 14/ 2	
PASSING	Gross	215	165 2	167 2	236 3	200	276 3	283	229	238 2	135	317 4	287	178	238 3	329 4	127 2	
	Sacks	7-59	2-20	0-0	1-0	3-25	2-15	3-16	3-15	1-11	4-18	4-31	3-25	3-19	2-9	3-25	1-0	
	. Net	156	145	167	236	175	261	267	214	227	117	286	262	159	229	304	127	
RUSHING	Yards Att. Avg.	17 1.9	27 3.6	48 4.9	25 5.6	19 2.0	34 4.6	29 3.9	21 3.2	33 4.8	32 4.4	14 2.5	26 4.8	28 4.3	19 4.9	27 3.9	27 4.4	
SE	Avg. Yare	3.2 33	4.3 98	5.8 236	6.5 139	3.9 38	5.9 155	5.1 113	4.5 68	6.3 157	3.9 140	5.1 35	6.1 126	4.0 119	6.0 94	5.8 105	4.6 118	
TOT. OFFENSE	Yards Plays A	189 59 3.	243 57 4.	403 70 5.	375 58 6.	213 54 3.	416 70 5.	380 74 5.	282 62 4.	384 61 6.	257 66 3.	321 63 5.	388 64 6.	278 69 4.	323 54 6.	409 71 5.	245 53 4.	
3 RD	DOWN	5-14	2-11	8-14	6-12	3-13	5-12	11-20	5-13	5-10	3-15	6-14	4-11	5-17	6-12	7-13	6-12	
FIRST DOWNS	Run Pass Pen	11 1	9 1	13 11 1	14 0	6 3	15 2	16 1	12 0	11 12 1	7 4	13 2	15 0	0 8	8 2	17 2	6 2	
Æ	Tot R	[L] 13 1	[L] 19 9	[W] 25 1:	[W] 21 7	[L] 14 2	[w] 26 9	[L] 23 6	[L] 18 6	[W] 24 1	[L] 17 6	[L] 17 2	[L] 21 6	[L] 14 6	[W] 18 8	[L] 28 9	[L] 14 6	
	Date Opp	9/7 at TEN	9/14 vs. BUF	9/21 at IND	9/28 vs. HOU	10/5 vs. PIT	10/12 at DEN	10/26 vs. CLE	11/ 2 at CIN	11/9 at DET	11/16 vs. TEN	11/23 vs. MIN	12/1 at HOU	12/7 at CHI	12/14 vs. GB	12/18 vs. IND	12/28 at BAL	
	Ķ.	1	7	3	4	2	9	∞	6	10	11	12	13	14	15	16	17	١

JACKSONVILLE JAGUARS 2008 DEFENSE GAME-BY-GAME

	T.O.P.	28:40	31:14	18:25	32:20	33:23	26:25	24:55	30:19	29:01	27:33	30:29	26:57	27:57	32:03	28:07	32:02	28:38
	-GS	1/1	2/2	0/0	2/2	2/2	1/1	3/3	0/0	0/1	1/1	3/3	3/3	3/3	3/3	1/2	2/3	27/30
	2PT	,	'	'	,	0/1	,	'	,	'	,	'	'	'	'	'	- 2	0/1 2
	PAT	2/2	2/2	3/3	3/3	2/2	2/2	2/2	3/3	2/2	3/3	3/3	3/3	2/2	1/1	4/4	3/3	40/40
	Sfty	0	0	0	0	0	0	0	0	0	0	0	0	0	0	0	0	0
	Ps Rt	1 0	1 0	1 0	3 0	3 0	2 0	1 0	2 0	1 0	3 0	0 1	1 0	2 0	1 0	3 1	0 0	25 2
	R	1	1	2	0	0	0	7	1	1	0	7	7	0	0	0	3	14
t. Tot.	5	2	7	3	3	3	7	7	n	2	3	3	3	7	1	4	3	7 41
۸. Tot.	t Pts.	17	20	21	27	26	17	23	21	14	24	30	30	23	16	31	27	4 367
FUM	Lost	1-0	1-1	0-0	2-0	0-0	2-2	1-0	1-1	1-0	0-0	0-0	1-0	3-0	1-0	0-0	1-0	15-4
PEN.	Yards	2-36	4-40	6-37	2-15	10-129	4-52	1-15	5-39	9-46	10-63	5-49	2-30	1-5	3-30	9-20	7-55	80-691
PUNTS	Avg.	7-42.9	3-47.7	3-45.0	2-43.5	4-49.8	4-48.0	5-41.4	7-35.4	4-45.3	8-43.0	3-46.3	3-36.0	6-44.5	2-43.5	2-41.0	4-38.3	67-43.0
	/ Int.	2	0	2	0	1	1	0	П	1	1	П	1	1	П	0	0	13
	Cmp./	14/	707	15/	767	797	21/	14/	21/	11/	13/	12/	14/	707	70/	767	18/	297/
	Att./	24/	25/	767	40/	41/	37/	72/	31/	18/	23/	20/	25/	34/	32/	34/	25/	465/
PASSING	Gross	175	239	216	307	309	192	246	162	198	230	120	200	219	278	364	322	3,777
	Sacks	1-3	3-29	1-5	0-0	3-23	0-0	1-10	2-9	7-45	1-0	3-16	0-0	1-9	3-24	0-0	3-18	29-191
	Net	172	210	211	307	286	192	236	153	153	230	104	200	210	254	364	304	3,586
G	Avg.	4.3	5.9	0.9	3.4	2.0	5.7	3.8	5.5	3.8	3.5	3.6	8.8	3.3	3.0	1.8	3.7	4.0
RUSHING		32	56	19	23	56	23	24	29	27	33	34	56	56	28	18	34	428
~	Yards Att.	137	75	114	62	129	131	91	159	103	114	122	126	98	84	32	127	1,709
щ																		
TOT. OFFENSE	Yards Plays Avg.	5.4	5.3	9.9	6.1	5.9	5.4	6.3	5.0	4.9	0.9	4.0	6.4	4.9	5.4	7.6	7.0	2 5.7
701.0	gla sp.	57	54	49	63	2	9	, 52	. 62	52	1 57	57	51	61	9 63	52	. 62	95 922
	Yar	309	285	325	386	415	323	327	312	256	344	226	326	296	338	396	431	5,295
3 RD	DOWN	3-13	6-11	2-9	9-13	7-15	6-13	3-12	6-13	4-13	1-12	4-13	1-8	5-15	10-16	6-10	5-14	82-200
NS	Pass Pen	1	1	3	1	4	7	0	8	1	1	1	7	1	1	7	1	22
FIRST DOWNS		9	11	7	18	18	10	6	∞	7	∞	2	∞	10	13	17	11	166
FIRST	Run	7	9	6	4	9	7	9	6	2	4	6	∞	2	4	1	8	86
	Tot	14	18] 19] 23	28] 19	15	20] 13	13	15	18	16] 18	20	20	.1 289
		Ξ	Ξ	⅀	⅀	Ξ	≥	Ξ	Ξ	≥	三	三	Ξ	Ξ	⅀	Ξ	[L]	5-11
	Date Opp	9/7 at TEN	9/14 vs. BUF	9/21 at IND	9/28 vs. HOU	10/5 vs. PIT	10/12 at DEN	10/26 vs. CLE	11/ 2 at CIN	11/9 at DET	11/16 vs. TEN	11/23 vs. MIN	12/1 at HOU	12/7 at CHI	12/14 vs. GB	12/18 vs. IND	12/28 at BAL	Totals
	Ķ.	1	7	33	4	2	9	∞	6	10	11	12	13	14	15	16	17	

JACKSONVILLE JAGUARS 2009 OFFENSE GAME-BY-GAME

	.O.P.	6:04	28:39	30:52	34:07	25:16	2:12	0:17	6:13	31:07	6:24	9:16	0:07	4:54	35:26	27:35	27:02	30:08
	FGs T	2/3 2	1/2 2	,1 3	3/4 3	0/0	1/2 4	0/0	1/2 3	1/2 3	1/1 3	1/3 2	3/3 3	,1 2	,2 3	,0 2	1/2 2	18/28 3
	2PT F(0/1 2/	- 1/	- 1/	- 3/	- 0	0/1 1/	- 0	- 1/	- 1/	1/1 1/	- 1/	- 3/	- 1/	- 1/	- 0	- 1/	1/3 18
	PAT	0/c	2/2	4/4	4/4	0/0	2/2	1/2	3/3	3/3	1/1	0/0	2/2	1/1	4/4	1/1	2/2	30/31
	Sfty P	0	0 2	4	4	0 0	0 2	0 1	0 3	0 3	0 1	0 0	1 2	0 1	4	0 1	0 2	1 3
	z	0	0	0	0	0	0	0	0	0	0	0	0	0	0	0	0	0
	Ps ر	0	7	0	3	0	0	0	1	7	1	0	7	0	3	0	2	15
Tot.	R R	1	0	4	1	0	æ	2	2	2	1	0	0	1	1	1	0	t 19
Tot. To	S. TD	1	, 2	4	4	0	3	3 2	6 1	3	3 2	0	3 2	1	4	1	, 2	290 34
	t Pts.	12	17	31	37	0	23	13	24	24	18	æ	23	10	31	7	17	
FUM	Lost	0-0	4-2	1-1	1-1	2-2	1-1	2-0	1-1	2-1	3-1	2-2	2-1	1-0	1-0	1-0	2-0	26-13
PEN.	Yards	3-24	8-50	5-40	4-30	9-73	3-15	2-27	5-31	5-40	9-50	09-9	4-45	2-10	4-22	1-5	3-20	70-542
PUNTS	sio.	5-37.8	4-45.3	3-35.3	3-37.0	8-46.4	4-36.3	7-44.1	4-44.3	4-36.8	5-44.8	4-43.3	3-49.3	7-43.1	3-44.7	1-38.8	4-36.3	72-41.9
2	it. Avg.	5-	4-7	έ,	ж ::	8-7	4-	1-1	4-7	4-	2-7	4-7	3-7	1-1	3-7	4-	4-3	
	p./ Int.	0	1	0	0	0	2	2	0	0	1	0	0	0	1	2	1	/ 10
	, Cmp./	14/	23/	18/	27/	19/	30/	14/	18/	16/	21/	25/	15/	11/	23/	19/	22/	315/
ā	Att./	28/	43/	30/	37/	32/	43/	767	27/	797	30/	/98	28/	797	40/	25/	39/	519/
PASSING	Gross	122	282	214	323	190	335	139	264	221	215	307	238	139	223	185	202	3,599
	Sacks	1-8	4-7	0-0	2-18	5-29	3-9	4-26	1-11	2-13	2-7	9-46	4-22	3-17	2-17	2-8	3-5	44-243
	Net	114	275	214	305	161	326	113	253	208	208	261	216	122	206	177	197	3,356
Ŋ	Avg.	4.4	4.6	2.8	4.6	2.5	4.4	13.6	4.2	4.3	3.0	5.1	3.0	3.8	4.1	3.9	5.5	4.5
RUSHIN	Att.	56	20	32	30	15	38	16	41	32	34	19	36	25	34	25	24	447
œ	Yards Att.	114	92	185	137	38	166	217	173	139	102	96	107	95	139	86	131	2,029
SE	Avg.	4.1	5.5	6.4	6.4	3.8	5.9	6.7	6.2	2.8	4.7	5.9	4.8	4.0	4.5	5.3	5.0	5.3
TOT. OFFENSE											7 99		7 89		7 92		99	1,010
101	Yards Plays	8 55	7 67	9 62	5 69	9 52	2 84	0 49	9 9	2 60		7 61		7 54		5 52		5,385 1
	Υa	228	367	399	442	199	492	330	426	347	310	357	323	217	345	275	328	5,3
3 RD	DOWN	6-15	6-16	5-11	6-13	2-13	11-16	4-12	9-16	7-13	9-15	3-12	8-16	3-14	10-16	4-11	9-17	102-226
	Pen	1	1	3	2	0	4	0	0	1	1	0	1	2	0	0	0	16
FIRST DOWNS	Pass	4	13	10	15	00	15	∞	10	11	11	14	11	3	16	6	12	170
ST D	Run			1	01	01	14		11	9	_	-	_	10	6	_	9	114
Ξ	Τoτ	12 7	18 4	24 1	27 1	10 2	33 1	12 4	21 1	18 6	19 7	18 4	19 7	10 5	25 5	16 7	18 6	300
	_	[]	[<u> </u>	[W]	[W] 2	<u> </u>	[W]	[-]	[W]	[W]	[W]	[-]	[W]	<u> </u>	[1] 2	[]	[L] 1	8-8
				_	_	,	_						2	≰	۵			
	Орр	ř IND	s. ARI	t HOL	10/4 vs. TEN	at SE,	10/18 vs. STI	11/1 at TEN	11/8 vs. KC	11/15 at NYJ	11/22 vs. BUF	at SF	s. HO	vs. M	vs. IN	at NE	CLE	
	Date Opp	9/13 at IND	9/20 vs. ARI	9/27 at HOU	10/4 v	10/11 at SEA	10/18	11/1 a	11/8	11/15	11/22	11/29 at SF	12/6 vs. HOU	12/13 vs. MIA	12/17 vs. IND	12/27 at NE	1/3 at CLE	Totals
	Wk. □	1	2 5	3	4		. 9	∞	9	10 1	11	12 1	13 1	14 1	15 1	16 1	17	-
																	,	

JACKSONVILLE JAGUARS 2009 DEFENSE GAME-BY-GAME

			ш	IRST D	FIRST DOWNS		3 RD	TOT	TOT. OFFENSE	щ	RU	RUSHING			PA	ASSING			PUNTS	S PEN.	FUM	1. Tot.	t. Tot	نہ						
Ķ.	Date Opp		Tot	Run	Pass	Pen DO	DOWN \	Yards Plays	lays Avg.		Yards Att.	tt. Avg.	g. Net		Sacks Gr	Gross At	Att./ Cm	Cmp./ Int.	: Avg.	Yards	Lost	Pts.	5	R	Ps	Rt Sfty	y PAT	2PT FGs		F.O.P.
1	9/13 at IND	Ξ	21	4	15	2 8-	8-14 3	365 7	70 5.2	2 71	1 3	1 2.	3 294		.7 301		38/ 28/	Η.	2-44.0	3-17	1-1	14	7	Н	1	0 0	2/2	/0 -	,	33:56
7	9/20 vs. ARI	Ξ	22	7	15 (0 2-	2-9 3	383 6	60 6.4		118 28	8 4.2	2 265		0 265	,	172 /28	0	3-46.3	3 7-58	5-2	31	4	⊣	2	1 0	4/4	- 1/	(,,	31:21
3	9/27 at HOU	<u>M</u>	23	2	17	1 4-	4-10 3	397 5	59 6.7		111 2	2 5.0	286		14 300	,	35/ 26/	Η.	4-42.8	8 5-60	1-1	24	3	0	3	0 0	3/3	- 1/1		80:
4	10/4 vs. TEN	[<u>W</u>]	19	2	13	1 8-	8-16 3	379 6	67 5.7	7 95	5.1	9 5.0	284		0 284	·	48/ 29/	. 5	5-42.2	89-9 7	1-1	17	7	1	1	0 0	0/0	1/2 1/	•	25:53
2	10/11 at SEA	Ξ	24	∞	13	3 6-	6-14 3	379 7	71 5.3		143 40	0 3.6	5 236		5 241		30/ 18/	0	3-44.3	3 1-10	2-0	41	2	0	4	1 0	2/2	- 2/	,	44
9	10/18 vs. STL	[<u>w</u>	13	1	11	1 4-		262 5	53 4.9	9 55		18 3.1			6 213	,	34/ 22/	Η.	6-41.2	2 6-52	0-0	20	2	0	Η	1 0	2/2	- 2/	•	.48
∞	11/1 at TEN	Ξ	20	12	∞	-8 0		430 6	67 6.4		305 49	49 6.2	2 125		0-0 125		18/ 15/	0	4-48.3	3 4-20	0-0	30	3	7	1	0 0	3/3	- 3/3	,	39:43
6	11/8 vs. KC	[<u>M</u>	14	8	10	1 4-	4-13 3	301 5	56 5.4	4 60		14 4.3	3 241		21 262		39/ 23/	0	7-46.6	5 1-10	1-0	21	2	0	2 (0 0	1/1			47
10	11/15 at NYJ	[<u>W</u>]	19	7	10	2 7-		322 6	60 5.4		110 29	29 3.8	8 212		0 212	,	31/ 16/	. 5	2-50.5	5 4-26	1-1	22	7	1	1	0 0	1/1		•	:53
11	11/22 vs. BUF	[<u>M</u>	14	1	12	1 3-	3-11 3	343 5	51 6.7	7 53		18 2.9	9 290		7 297		31/ 18/	2	4-50.5	5 6-43	2-1	15	1	0	1 (0 0	0/0	0/1 3/		36
12	11/29 at SF	(E)	15	2	6	1 8-	8-16 2	284 6	61 4.7	7 52	2 2	0 2.6	5 232		0 232	Ť	41/ 27/	0	5-50.2	2 1-5	0-0	20	2	0	2 (0 0	2/2	- 2/2	,	44
13	12/6 vs. HOU	[<u>W</u>]	19	7	10	2 5-	5-15 3	305 6	61 5.0	0 72	2 2.	2 3.5	3 233		7 240	,	37/ 22/	33	5-45.0	2 6-37	1-0	18	2	Н	1	0 1	1/1	0/1 1/		:53
14	12/13 vs. MIA	[]	22	∞	14 (-8 0	8-15 3	354 7	71 5.0		146 40	0 3.,	7 208		12 220	•	29/ 21/		5-43.8	8 4-27	5-2	14	7	7	0	0 0	2/2	- 0/1	,	90:
15	12/17 vs. IND	三	18	2	16 (-8 0	8-12 3	369 5	53 7.0	0 61	1 2.	3 2.7	7 308		,	308 30	30/ 23/		3-43.0	0 5-40	0-0	35	2	0	4	1 0	2/2	0/0 -		34
16	12/27 at NE	Ξ	56	12	14 (-9 0	6-10 4	464 6	62 7.5		197 30	6 5.5	5 267	0-0	0 267	•	26/ 23/	0	1-42.0	0 2-10	1-1	35	2	1	4	0 0	2/2	0/0 -	,	:25
17	1/3 at CLE	[1] 1	18	13	4	1 5-	5-13 3	300 6	60 5.0		214 49	9 4.4	4 86	0-0	.0 86	, ,	11/ 7/	1	3-35.7	7 3-15	1-0	23	2	2	0	0 0	2/2	- 3/3		32:58
	Totals	8-8	307	100	191	16 94	94-209 5	5,637	982 5.7		1,863 4	458 4.1		3,774 14	14-79 3,8	3,853 51	510/345/	15 /	62-44.9	.9 64-498	22-10	0 380	0 44	12	28 4	4 1	38/38	2/6 24	24/28 29	29:52

JACKSONVILLE JAGUARS 2010 OFFENSE GAME-BY-GAME

	.O.P.	29:30	30:24	32:53	29:46	34:21	27:15	26:00	32:35	35:23	31:28	35:27	39:54	39:55	30:22	32:54	30:48	31:43
	F.Gs	1/1	:/2	./1	1/1	5/5	1/1	2/2	0/0	1/3	1/1	2/2	1/3	./1	./1	:/2	1/2	22/28
	2PT F	,	- 2	,	-	١.	,	- 2	-	- 1	-	- 2	-	-	,	- 1	- 1	- 2
	PAT	3/3	1/1	0/0	4/4	3/3	0/0	2/2	2/2	4/4	3/3	2/2	2/2	2/2	3/3	2/2	2/2	41/41
	Sfty	0	0	0	0	0	0	0	0	0	0	0	0	0	0	0	0	0
	#	0	0	0	0	0	0	0	0	0	0	0	0	0	1	0	0	5 1
	Rn Ps	0 3	0 1	0 0	2 2	0 3	0 0	0 2	1 4	2 2	1 2	2 0	2 0	2 3	0 2	1 1	1 1	14 26
Tot.	9	8	1	0	4	3	0	2	2	4	3	2	2	2	3	2	2	41
Tot.	Pts.	24	13	3	31	36	3	20	35	31	24	20	17	38	24	17	17	353
FUM.	Lost	0-0	2-2	1-0	0-0	3-2	1-1	2-1	1-1	1-0	2-2	3-1	1-0	0-0	3-1	2-0	1-1	23-12
EN.	Yards	5-47	5-33	22	7-45	5-38	7-55	43	98-9	8-62	2-10	3-20	31	6-52	6-55	99-2	2-15	83-675
_	Ϋ́		ς.) 4-67				3 6-43) 4-31					
PUNTS	. Avg.	4-41.3	0-0.0	8-48.0	4-42.5	0-0.0	3-37.3	3-38.3	5-48.4	3-43.7	2-33.5	3-43.3	2-43.0	5-41.4	4-48.0	7-45.4	4-44.3	57-43.8
	./ Int.	0	4	1	0	1	3	7	0	0	4	1	0	1	1	7	1	21
	Cmp./	16/	797	13/	17/	16/	21/	18/	17/	24/	20/	20/	14/	11/	24/	22/	12/	291/
٦٥	Att./	21/	42/	30/	22/	20/	36/	34/	21/	31/	35/	35/	19/	22/	38/	38/	25/	469/
PASSING	Gross	170	293	105	163	178	189	222	260	342	254	162	126	159	294	299	140	3,356
	Sacks	1-5	2-14	7-53	0-0	2-13	2-16	1-6	3-22	2-16	4-28	4-41	1-7	2-8	1-5	4-41	2-16	38-291
	Net	165	279	52	163	165	173	216	238	326	226	121	119	151	289	258	124	3,065
ŊŖ	Avg.	3.9	3.0	4.3	2.0	5.4	3.0	3.7	4.4	4.6	5.2	6.1	4.9	6.9	3.0	3.4	5.7	4.7
RUSHIN	Att.	34	24	32	35	40	25	23	34	36	28	34	53	34	22	23	35	512
~	Yards Att	134	71	139	174	216	92	84	149	165	145	207	258	234	29	28	198	2,395
SE	Avg.	5.3	τ:	2.8	5.9	6.1	4.0	5.2	6.7	7.1	5.5	4.5	5.2	9.9	5.8	5.2	5.2	5.4
TOT. OFFENSE			. 2															
T 0T.	Yards Plays	9 26	. 68	69 1	7 57	1 62	9 63) 58	7 58	69 1	1 67	3 73	7 73	5 58	5 61	5 65	2 62	5,460 1,019
	Yar	299	350	191	337	381	249	300	387	491	371	328	377	385	356	336	322	
3 RD	DOWN	3-10	6-12	5-17	9-13	4-11	3-13	3-10	6-12	4-11	4-11	10-16	6-15	5-12	5-13	7-17	1-10	81-203
SI	Pen	ж	0	1	1	0	2	33	0	2	2	2	0	1	2	0	2	21
DOWN	Pass	9	14	9	6	11	∞	12	14	15	11	6	7	∞	14	11	9	161
FIRST DOWNS	Run	6	9	6	10	10	7	4	9	12	11	15	16	10	4	4	15	148
_	Tot	18	70	16	70	21	17	19	20	53	24	56	23	19	70	15	23	330
		\geq	Ξ	Ξ	\geq	\geq	Ξ	三	\geq	\geq	\geq	Ξ	\geq	\geq	Ξ	Ξ	[1]	8-8
	dd	DEN	ű	PHI	IND	BUF	. TEN	, KC	DAL	HOU.	. CLE	NYG	N E N	OAK	QNI.	. WAS	nc	
	Date Opp	9/12 vs. DEN	9/19 at SD	9/26 vs. PHI	10/3 vs. IND	10/10 at BUF	10/18 vs. TEN	10/24 at KC	10/31 at DAL	11/14 vs. HOU	11/21 vs. CLE	11/28 at NYG	12/5 at TEN	12/12 vs. OAK	12/19 at IND	12/26 vs. WAS	1/2 at HOU	Totals
	Wk. Da	6	6	6	10	10	10	10	10	10 11	1 11	` .	` .	•	15 12	16 12	7 1/	To
	>	1	7	3	4	2	9	7	∞	ĭ	1	12	13	14	H	Ť	1	

JACKSONVILLE JAGUARS 2010 DEFENSE GAME-BY-GAME

	.0.P.	0:30	9:36	27:07	0:14	5:39	2:45	4:00	7:25	4:37	8:32	4:33	90:0	2:05	9:38	9:53	29:12	28:17
	FGs T	1/1 3	1/1 2	2/0	(,,	•	,	,	•	•	2/4 2	•	•	,	•	2/2 2	•	23/25 2
	2PT F	۱.	T	0	0	0/1 2	- 3	0	1	- 1	- 2	1/1 3	- 2	1	- 2	- 2	- 2	1/2 2
	PAT	2/2	2/2	4/4	4/4	2/2	3/3	9/9	2/2	3/3	2/2	2/2	0/0	4/4	4/4	2/2	4/4	48/48
	t Sfty	0	0	0	0	0	0	0	0	0	0	0	0	0	0	0	0	0
	Ps Rt	1 0	3 0	3 0	2 0	3 0	2 0	2 1	1 0	2 0	1 1	2 0	0	2 0	2 1	1 0	1 0	28 3
	R	Н	2	Н	7	0	Н	3	Н	⊣	0	0	0	7	Н	Н	3	19
 Tot	5	7	2	4	4	3	3	9	7	8	7	7	0	4	4	7	4	9 20
1. Tot.	Pts.	17	38	28	28	26	30	42	17	24	20	24	9	31	34	20	34	419
J.	Lost	1-1	1-1	0-0	2-1	2-0	1-0	0-0	1-0	2-1	1-0	0-0	0-0	1-1	0-0	0-0	0-0	12-5
PEN.	Yards	7-70	•	7-84	3-35	5-35	8-57	7-92	3-20	8-49	5-45	4-25	4-30	4-25	89-9	5-40	5-48	85-748
PUNTS	Avg.	4-43.0	2-17.0	7-45.1	2-55.0	4-48.5	2-49.0	3-45.3	3-44.7	4-37.5	5-44.0	3-49.7	2-36.0	5-42.0	6-39.2	9-40.9	3-38.7	64-42.4
	/ Int.	Н	2	0	Н	0	0	0	4	0	⊣	0	7	Н	0	Н	0	13
	Cmp.	21/	22/	17/	33/	20/	14/	13/	34/	22/	17/	14/	14/	22/	767	19/	18/	329/
9	Att./	33/	767	31/	46/	30/	21/	18/	49/	32/	78/	24/	32/	33/	39/	39/	22/	/905
PASSING	Gross	295	334	291	352	220	171	193	379	314	241	226	169	344	229	182	253	4,193
	Sacks	3-21	1-8	3-24	1-4	3-24	0-0	1-3	2-14	0-0	9-46	0-0	1-6	3-21	1-8	1-10	0-0	26-189
	Net	274	326	267	348	196	171	190	365	314	195	226	163	323	221	172	253	4,004
<u>9</u>	Avg.	3.6	2.0	5.0	3.1	5.2	3.9	9.9	2.3	3.9	3.4	5.2	4.1	6.1	6.5	3.3	9.9	4.7
RUSHING	Att.	25	30	21	19	21	39	42	22	21	56	56	14	25	24	24	37	416
_	Yards	89	151	106	58	110	153	236	20	81	88	135	22	153	155	79	244	1,945
ENSE	Avg.	0.9	8.0	8.9	6.2	5.7	5.4	7.0	5.7	7.5	4.7	7.2	4.7	7.8	5.9	3.9	8.4	6.3
TOT. OFFENSE	Yards Plays	61	09	22	99	24	09	61	73	53	09	20	47	61	64	64	29	948
۲	Yards	363	477	373	406	306	324	426	415	395	283	361	220	476	376	251	497	5,949
3 RD	DOWN	3-10	4-8	5-13	7-10	3-11	8-14	6-11	6-13	4-10	7-16	3-10	2-11	6-13	5-13	4-15	5-11	78-189
	Pen	⊣	7	⊣	0	7	7	7	4	1	1	0	1	7	0	7	1	21
FIRST DOWNS	Pass	14	17	10	23	10	10	10	16	13	10	11	18	16	12	∞	6	197
FIRST	Run	9	7	4	2	2	∞	13	2	9	4	9	ĸ	e	7	2	12	86
	Ţ	21	25	15	28	17	70	25	25	70	15	17	11	21	19	15	22	316
		\geq	Ξ	Ξ	\geq	≥	三	三	≥	≥	≥	三	\geq	≥	三	三	三	8-8
	Date Opp	9/12 vs. DEN	9/19 at SD	9/26 vs. PHI	10/3 vs. IND	10/10 at BUF	10/18 vs. TEN	10/24 at KC	10/31 at DAL	11/14 vs. HOU	11/21 vs. CLE	11/28 at NYG	12/5 at TEN	12/12 vs. OAK	12/19 at IND	12/26 vs. WAS	1/2 at HOU	Totals
	Wk.	1	2	ĸ	4	2	9	7	∞	6	10	11	12	13	14	15	16	

JACKSONVILLE JAGUARS 2011 OFFENSE GAME-BY-GAME

	F.O.P.	39:38	26:37	30:26	22:55	27:27	28:47	36:15	24:41	35:21	30:53	31:39	31:43	32:49	21:29	29:01	30:48	30:02
	Se	3/3	1/1	1/1	1/1	2/5	2/5	4/4	0/0	1/2	1/1	:/3	0/0	0/0	. 0/0	. 1/1	4/4	23/25
	2PT F	'	,	,	,	,	,	7	'	,	,	,	,	0/1	,	,	7 -	0/1
	PAT	1/1	0/0	1/1	1/1	2/2	1/1	0/0	2/2	2/2	1/1	1/1	2/2	2/2	2/2	2/2	1/1	24/24
	Sfty	0	0	0	0	0	0	0	0	0	0	0	0	0	0	0	0	0
	#	0	0	0	0	0	0	0	0	0	0	1	0	7	1	0	0	4
	Rn Ps	1 0	0 0	0 1	0 1	1 1	0 1	0 0	1 1	1 1	1 0	0 0	0 2	2 2	0 1	2 0	0 1	9 12
Tot.	₽	1	0	1	1	2	1	0	2	2	1	1	2	9	2	2	1	52
Tot.	Pts.	16	3	10	10	20	13	12	14	17	10	13	14	41	14	17	19	243
FUM.	Lost	2-1	0-0	2-0	1-0	4-2	0-0	4-1	1-0	0-0	1-0	1-0	2-0	2-0	3-3	0-0	1-1	27-8
ż	rds	63	0	0	5.	5.	7	0	6	55	11	0	9	0	요	<u></u>	0.	77-680
) PEN	Yards	5-39	4-50	8-60	2-15	2-15	4-22	06-9	5-39	5-55	9-81	4-30	3-26	8-80	5-40	6-28	1-10	
PUNTS	Avg.	5-43.6	5-40.6	6-39	4-38.3	7-37.7	7-42.3	7-40.9	8-46.8	6-38.7	5-40.6	9-42.2	5-43.4	7-41.4	7-43.4	9-45.1	2-43.5	99-41.9
	/ Int.	0	4	1	1	0	0	0	2	1	0	1	1	7	1	1	0	15
	Cmp./	17/	11/	12/	16/	15/	12/	/6	10/	14/	22/	20/	19/	19/	12/	21/	11/	240/
٩	Att./	24/	25/	21/	42/	78/	797	70/	32/	21/	41/	40/	33/	33/	22/	42/	19/	469/
PASSING	Gross	175	111	139	196	221	109	93	97	118	210	198	195	217	141	198	92	2,510
	Sacks	2-15	2-20	2-10	3-26	3-21	5-33	4-20	1-7	2-8	1-15	7-48	2-18	1-8	2-50	1-11	3-21	44-331
	Vet	160	91	129	170	200	9/	73	96	110	195	150	177	509	91	187	71	2,179
(5	Avg.	3.5	1.1	8:	5.1	3.6	7.	1.1	3.4	3.4	3.7	4.4	1.2	3.5	5.1	4.0	5.4 7	4.0
RUSHING		47	,	34)	7	30 7	42	25	41	29	24 4	31 ,	33	61	7 87	35	-
R	Yards Att		112 2		1	. 5						•		116 3	116 1	113 2	190 3	1,970 489
		163		128	104	96	133	132	84	141	108	105	129			11		
TOT. OFFENSE	s Avg.	4.4	3.8	4.5	4.4	5.1	3.4	3.1	3.0	3.9	4.3	3.6	4.6	4.9	4.5	4.2	4.6	12 4.1
OT. 0	Yards Plays	73	24	57	62	28	61	99	28	64	71	71	99	29	46	71	57	4,149 1,002
_	Yard	323	203	257	274	296	209	205	174	251	303	255	306	325	207	300	261	4,14
٩	DOWN	9/18	3/12	14	4/15	6/16	15	,16	14	6/15	15	19	9/16	5/15	3/10	5/18	5/13	81/241
3 _E	Pen D	6	3/	3/	4	/9	4	7/	2/	/9	7	2/	6	2/	3/	2/		26 81
WNS	Pass P	1	0	2	4	0	3	7	0	1	4	3	11 0	10 4	0	12 0	2	122 2
FIRST DOWNS	Run P	10 9	9	4	7	7	7	5	∞	∞	10 9	7	1	1	∞		4	103 1
Ħ	Tot		1 5	3 7	5	2 5	9 9	3 6	3 5	8		4	9 /	1 7	2 4	9	5 9	
	ř	[w] 20	[L] 11	[L] 13	[-]	[]	[L] 16	[W] 13	[L] 13	[W] 18	[L] 23	[L] 14	[1] 17	[W] 21	[1] 12	[L] 18	[W] 15	5-11 251
												_				7		
	Орр	9/11 vs. TEN	t NYJ	9/25 at CAR	10/2 vs. NO	10/9 vs. CIN	10/16 at PITT	10/24 vs. BAI	10/30 at HOU	11/13 at IND	11/20 at CLE	11/27 vs. HOU	's. SD	12/11 vs. TB	12/15 at ATI	12/24 at TEN	IND.	
	Date	9/11 \	9/18 at NYJ	9/25 a	10/2 v	10/9 \	10/16	10/24	10/30	11/13	11/20	11/27	12/5 vs. SD	12/11	12/15	12/24	1/1 vs. IND	Totals
	Ķ.	₽	2	3	4	2	9	7	∞	10	11	12	13	14	15	16	17	

JACKSONVILLE JAGUARS 2011 DEFENSE GAME-BY-GAME

0/1
- 2/2 - c/c
,
,
200
7070
×
/7T
5
177
7.0
31
88
3.0
217
2/15 4/10
12 0
o /
[L] 9 [L] 19
11/27 vs. HOU 12/5 vs. SD
13

JACKSONVILLE JAGUARS 2012 OFFENSE GAME-BY-GAME

WK. Date Opp TATE OFFINE 3° TATE OFFINE TATE OFFINE ANNIAL SITE OF		T.O.P.	37:49	16:43	27:36	28:41	24:00	30:02	30:48	24:30	24:14	31:19	29:23	24:51	29:29	24:22	32:35	32:21	00.70
Option Instrtation Annial An		_		0/0 -		- 1/1	- 1/1	- 3/3				- 3/3	- 1/1		- 1/2	- 1/1	- 3/4		00/10 1/0
Date Opp IIII Sale No.				1/1		1/1	0/0	2/2				1/4	3/3		1/1	0/0	1/1		0,70
Pate of pate of			0	0	0	0	0	0	0	0	0	0	0	0	0	0	0		
Pate of pate of			0	0	0	0	0	0	0	0	0	0	0	0	0	0	0	⊣	
Total First First <th< td=""><th></th><td></td><td>0 2</td><td>0 1</td><td>1 1</td><td>0 1</td><td>0 0</td><td>1 1</td><td>0 1</td><td>0 2</td><td>0 1</td><td>0</td><td>1 2</td><td>1 1</td><td>1 0</td><td>0 0</td><td>0 1</td><td>0 2</td><td></td></th<>			0 2	0 1	1 1	0 1	0 0	1 1	0 1	0 2	0 1	0	1 2	1 1	1 0	0 0	0 1	0 2	
Date Opp FINAL FINAL Arial FINAL Arial	Tot.	2	2	Н	7	Н	0	7	Н	7	Н	4	3	2	Н	0	7	8	
Date Opp Tot Indicate Opp	Tot.	Pts.	23	7	22	10	3	23	15	14	10	37	24	18	10	3	16	20	
Date Opp Total Lown Fine Property Fine Property <th>FUM.</th> <td>Lost</td> <td>3-1</td> <td>1-1</td> <td>2-0</td> <td>1-1</td> <td>1-1</td> <td>1-1</td> <td>3-1</td> <td>0-0</td> <td>1-1</td> <td>1-1</td> <td>0-0</td> <td>3-1</td> <td>0-0</td> <td>2-0</td> <td>0-0</td> <td>1-0</td> <td></td>	FUM.	Lost	3-1	1-1	2-0	1-1	1-1	1-1	3-1	0-0	1-1	1-1	0-0	3-1	0-0	2-0	0-0	1-0	
Pare Opp TIRST DOWN First DOWN Variate Plays Wg. Variate Plays RLS HINS Ariate Plays Nat. Ariate Play	PEN.	Yards	4-25	8-71	29-9	3-37	6-49	6-92	7-77	3-40	10-115	6-54	5-30	8-74	7-54	10-88	5-47	7-35	
Designation FINAL And FAST Ausian Ausian </td <th>PUNTS</th> <td>Avg.</td> <td>4-53.5</td> <td>9-51.3</td> <td>6-53.5</td> <td>6-49.2</td> <td>6-48.5</td> <td>9-42.1</td> <td>6-33.8</td> <td>4-50.5</td> <td>5-47.2</td> <td>5-48.4</td> <td>5-47.0</td> <td>5-41.6</td> <td>8-45.4</td> <td>5-47.4</td> <td>4-56.3</td> <td>5-46.4</td> <td></td>	PUNTS	Avg.	4-53.5	9-51.3	6-53.5	6-49.2	6-48.5	9-42.1	6-33.8	4-50.5	5-47.2	5-48.4	5-47.0	5-41.6	8-45.4	5-47.4	4-56.3	5-46.4	
Date Opp Tot FIRST DOWN 3 ^R D TOT-OFFENSE RUSHING NGF Arith Age: Alt.		_	0	0	0	1	7	0	0	7	7	0	1	1	7	0	3	e	
Date Opp Tot FIRST DOWNNS 3 ¹⁰ Tot. OFFENSE Aus. Alt. Aug. Alt. Aug. Aug. Aug. Aug. Aug. Aug. Aug. Aug		Cmp.,	23/	/6	10/	23/	17/	17/	27/	27/	787	18/	17/	19/	21/	18/	767	25/	•
Date Opp Total Loyer Art. Offerense RTST DOWNNS 3 nD	g	Att./	39/	21/	21/	34/	33/	32/	49/	38/	47/	35/	797	42/	43/	34/	51/	41/	,
Date Opp Tot FIRST DOWNS 3 ^{RO} Tot: OPPENIE Avg. Art. Avg.	PASSIN	Gross	260	9/	155	186	142	181	303	220	330	378	261	202	185	221	348	298	
Date Opp Tot FIRST DOWN 3 RD TOT: OFFENSE Avg. bags Akt. Avg. ba		Sacks	2-18	3-24	1-7	6-43	3-13	3-26	2-24	1-5	4-30	5-6	7-40	3-6	3-17	2-8	1-5	7-45	
Date Opp Tot FIRST DOWN 3 RD TOT CFEENSE ANG. Varial Park ALL PARK PARK <t< td=""><th></th><td>Net</td><td>242</td><td>52</td><td>148</td><td>143</td><td>129</td><td>155</td><td>279</td><td>215</td><td>300</td><td>372</td><td>221</td><td>186</td><td>168</td><td>213</td><td>343</td><td>253</td><td></td></t<>		Net	242	52	148	143	129	155	279	215	300	372	221	186	168	213	343	253	
Date Opp Tot Run 3 RD Tot Paral Pa	Ŋġ	Avg.	3.3	4.6	5.8	3.8	3.5	2.1	3.1	3.2	3.1	3.0	3.7	2.8	5.1	4.1	4.0	5.3	
Date Opp Tot Run 3 RD Tot Paral Pa	RUSHI	Att.	34	14	32	18	17	56	20	20	12	29	27	18	24	21	23	23	
Date Opp Tot Run Pass Pen DOWN Yards Plays 9/9 at MIN [1] 22 7 12 3 9/18 355 75 9/16 vs. HOU [1] 22 7 12 3 9/18 355 75 9/16 vs. HOU [1] 19 3 4 2 0/9 117 38 9/30 vs. CIN [1] 17 5 11 1 2/11 21 58 10/2 sat GB [1] 10 3 6 1 1/15 20 61 10/2 sat GB [1] 10 3 6 1 1/15 20 61 10/2 sat GB [1] 10 3 6 1 1/15 20 61 11/4 vs. DET [1] 18 1 1 4 1/10 337 63 11/2 vs. TEN [W] 19 8 9 2 1/10 3<	_	Yards	113	92	185	69	09	54	62	64	37	98	100	20	123	98	93	122	
Date Opp Tot Run Pass Pon Var 9/9 at MIN [1] 22 7 12 3 9/18 355 9/16 vs. HOU [1] 9 3 4 2 0/9 117 9/23 at IND [W] 15 10 3 5 4/13 333 9/30 vs. CIN [I] 17 5 11 1 2/11 212 10/2 at IND [I] 10 3 5 4 12 189 10/2 bat GB [I] 10 3 6 1 1/15 209 10/2 bat GB [I] 18 1 1 1/15 209 11/4 vs. DET [I] 18 1 4 1/10 337 11/2 vs. TEN [W] 19 8 9 2 1/10 328 11/2 svs. TEN [W] 10 1 1 4/14 4/14 4/14 12/2 at BUF<	FENSE	Avg.	4.7	3.1	6.2	3.7	3.6	3.4	4.8	4.7	5.3	6.9	5.4	3.7	4.2	5.2	5.8	5.3	
Date Opp Tot Run Pass Pon Var 9/9 at MIN [1] 22 7 12 3 9/18 355 9/16 vs. HOU [1] 9 3 4 2 0/9 117 9/23 at IND [W] 15 10 3 5 4/13 333 9/30 vs. CIN [I] 17 5 11 1 2/11 212 10/2 at IND [I] 10 3 5 4 12 189 10/2 bat GB [I] 10 3 6 1 1/15 209 10/2 bat GB [I] 18 1 1 1/15 209 11/4 vs. DET [I] 18 1 4 1/10 337 11/2 vs. TEN [W] 19 8 9 2 1/10 328 11/2 svs. TEN [W] 10 1 1 4/14 4/14 4/14 12/2 at BUF<	OT. OF	Plays	75	38	54	28	53	61	71	29	63	99	09	63	70	57	75	71	
Date Opp Tot Run Pass Pen 9/9 at MIN [1] 22 7 12 3 9/16 vs. HOU [1] 9 3 4 2 9/30 vs. CIN [1] 10 3 2 1 10/2 at IND [1] 17 5 1 1 1 10/2 at GB [1] 10 3 5 2 1 1 1 1 1 1 1 1 1 1 1 1 1 1 3 6 1 <th>ĭ</th> <td>Yards</td> <td>355</td> <td>117</td> <td>333</td> <td>212</td> <td>189</td> <td>209</td> <td>341</td> <td>279</td> <td>337</td> <td>458</td> <td>321</td> <td>236</td> <td>291</td> <td>299</td> <td>436</td> <td>375</td> <td></td>	ĭ	Yards	355	117	333	212	189	209	341	279	337	458	321	236	291	299	436	375	
Date Opp Tot Run Pass 9/9 at MIN [1] 22 7 12 9/16 vs. HOU [1] 9 3 4 9/23 at IND [W] 15 10 3 4 9/30 vs. CIN [I] 17 5 11 10 3 5 11 10 3 5 11 10/28 at GB [I] 10 3 6 11 11/48 vs. DET [I] 10 3 6 11 11/48 vs. DET [I] 10 3 6 11 11/48 vs. DET [I] 10 11	3 RD		9/18	6/0	4/13	2/11	5/13	1/15	5/16	6/11	1/10	4/14	7/14	1/10	2/16	6/15	4/15	7/16	
Date Opp Tot 9/9 at MIN [1] 22 9/16 vs. HOU [1] 9 9/23 at IND [W] 15 9/30 vs. CIN [I] 17 10/7 vs. CHI [I] 10 10/23 at GB [I] 18 11/4 vs. DET [I] 19 11/8 vs. IND [I] 20 11/18 at HOU [I] 17 11/25 vs. TEN [W] 19 12/2 at BUF [I] 21 12/9 vs. NYJ [I] 16 12/16 at MIA [I] 13 12/30 vs. NE [I] 22 12/30 at TEN [I] 21	NS	. Pen	3	7	7	Н	7	Н	3	7	4	7	2	7	Н	⊣	2	7	
Date Opp Tot 9/9 at MIN [1] 22 9/16 vs. HOU [1] 9 9/23 at IND [W] 15 9/30 vs. CIN [I] 17 10/7 vs. CHI [I] 10 10/23 at GB [I] 18 11/4 vs. DET [I] 19 11/8 vs. IND [I] 20 11/18 at HOU [I] 17 11/25 vs. TEN [W] 19 12/2 at BUF [I] 21 12/9 vs. NYJ [I] 16 12/16 at MIA [I] 13 12/30 vs. NE [I] 22 12/30 at TEN [I] 21	MOG.	ı Pas	12	4	n	11	2	9	14	11	14	12	6	10	10	6	13	14	
Date Opp 9/9 at MIN [L] 9/16 vs. HOU [L] 9/23 at IND [W] 9/30 vs. CIN [L] 10/21 at OAK [L] 10/28 at GB [L] 11/4 vs. DET [L] 11/8 vs. IND [L] 11/18 at HOU [L] 11/25 vs. TEN [W] 12/2 at BUF [L] 12/3 vs. NYJ [L] 12/30 vs. NY [L] 12/30 at TEN [L]	FIRST		7	8	10	2	3	3	1	9	7	4	∞	4	2	3	7	2	
Date Opp 9/9 at MIN 9/16 vs. HOU 9/23 at IND 9/30 vs. CIN 10/21 at OAK 10/28 at GB 11/4 vs. DET 11/8 vs. IND 11/18 at HOU 11/25 vs. TEN 12/2 at BUF 12/9 vs. NYJ 12/16 at MIA 12/3 vs. NE		Ţ	22	6	` '	17	10	10	18	19	20	17		21	16	13	22	21	
_ 0, 0, 0, 0, 11 11 11 11 11 11 11 11			Ξ	Ξ	\geq	Ξ	Ξ	Ξ	Ξ	Ξ	Ξ	Ξ	\mathbb{N}	Ξ	Ξ	Ξ	Ξ	Ξ	
_ 0, 0, 0, 0, 11 11 11 11 11 11 11 11		Date Opp	1/9 at MIN	1/16 vs. HOU	1/23 at IND	1/30 vs. CIN	.0/7 vs. CHI	.0/21 at OAK	.0/28 at GB	.1/4 vs. DET	1/8 vs. IND	.1/18 at HOU	.1/25 vs. TEN	.2/2 at BUF	.2/9 vs. NYJ	2/16 at MIA	.2/23 vs. NE	.2/30 at TEN	
			1 6	2 5	3	2	5 1	7 1	8	9	10 1	11 1	12 1					17 1	

JACKSONVILLE JAGUARS 2012 DEFENSE GAME-BY-GAME

	T.O.P.	27:45	43:17	32:24	31:19	36:00	32:01	29:12	35:30	35:46	41:40	30:37	35:09	30:31	35:38	27:25	27:39	32:31
	FG	4/4	2/2	1/2	2/2	2/2	4/5	1/2	1/2	2/2	3/2	4/5	2/2	1/1	3/3	3/3	1/1	36/43
	2PT	•	•	•	٠	•	•		•	•		•	•	•	1/1	•		1/1
	, PAT	2/2	3/3	2/2	3/3	2/2	2/2	3/3	4/4	3/3	4/4	1/1	4/4	2/2	1/1	2/2	5/2	46/46
	Rt Sfty	0	0	0	0	0	0	0	0	0	0	0	0	0	0	0	0	0
	Ps R	0 0	0 0	2 0	2 0	2 2	1 0	2 1	0 0	0 1	5 0	1 0	2 0	0 0	2 0	2 0	0 4	21 8
	R	2	ж	0	1	1	1	0	4	7	0	0	7	7	0	0	1	19
Tot	₽	2	3	2	æ	2	7	33	4	33	2	1	4	7	2	7	2	48
Tot.	Pts.	26	27	17	27	41	26	24	31	27	43	19	34	17	24	23	38	444
FUM.	Lost	1-1	1-0	0-0	2-1	0-0	4-2	1-1	0-0	1-1	2-1	1-0	1-1	2-2	1-1	0-0	0-0	17-11
PEN.	Yards	5-47	10-64	11-106	9-50	12-80	9-58	5-33	5-42	6-40	2-20	6-42	9-100	1-15	5-41	4-39	5-43	101-820
PUNTS	Avg.	5-48.5	6-49.8	6-46.7	3-47.7	3-40.7	6-44.0	5-45.0	2-49.5	3-45.0	3-37.0	4-50.3	4-44.5	7-46.6	1-63.0	5-47.8	5-40.8	68-46.0
	ᆵ	0	0	Н	Н	1	1	0	0	1	2	2	1	0	0	2	0	12
	Cmp./	707	/97	757	707	23/	/97	757	757	18/	43/	23/	/6	12/	757	24/	6/	341/
	Att./	: /٢2	35/	46/	31/	39/	797	98/	33/	: /97	25/ 4	40/	/_1	: /61	767	41/	15/	232/
PASSING	Gross ,	270	195	313 ,	244	292	7 867	186	285	227	527	261 ,	112	111	220	797	152	3,960
	Sacks	2-4	0-0	0-0	0-0	1-5	2-16	2-14	1-0	2-6	2-23	1-11	0-0	1-7	1-11	3-21	2-10	20-128
	Net	266	195	313	244	287	282	172	285	221	504	250	112	104	209	246	142	3,832
ניז	Avg.	4.2	4.5	4.3	4.1	6.5	2.7	2.5	4.4	3.7	4.3	3.8	2.0	4.0	2.0	3.8	2.3	4.1
RUSHIN	Att.	6	∞.	6	4	23	56	76	4	22		6	91	. 2	36	7:	34	545
R	Yards /	123 2	216 4	124 2	138	214	69	99	149	138	149 3	110 2	232 4	166 4	180 3	103 2	3	2,256
ISE	Avg.	. 2.9	5.0	5.8	5.9	6.9	4.7 (3.7 (6.4	5.5	7.1	5.1	5.5	4.4	5.9	4.9	4.3	5.5
TOT. OFFENSE		œ	æ	10	10	~		4	œ	10	7	0	~	7	ιo	_	1	
TOT .	Yards Plays	9 58	1 83	7 75	2 65	1 73	1 74	3 64	1 68	9 65	3 92	7	1 63) 62	99 6) 71	l 51	6,088 1,100
	Yaı	389	411	437	382	501	351	238	434	359	653	360	344	270	389	349	221	
3 RD	DOWN	2/10	8/17	10/19	2/11	10/17	6/17	5/13	8/12	3/11	4/11	6/15	5/12	4/13	6/11	4/12	6/14	89/215
NS	s Pen	0	1	2	7	1	33	9	2	33	3	2	1	7	2	2	2	37
FIRST DOWNS	Pass	14	11	15	12	16	6	6	16	10	26	15	2	4	13	15	4	194
FIRST	Run	9	16	9	9	6	∞	2	∞	11	10	3	14	11	∞	9	9	133
	Tot	20	28	23	20	26	20	20	26	24	39	20	20	17	26	23	12	364
		Ξ	Ξ	\geq	Ξ	Ξ	Ξ	Ξ	Ξ	Ξ	Ξ	\geq	Ξ	三	Ξ	Ξ	[ר]	2-14
	. Date Opp	9/9 at MIN	9/16 vs. HOU	9/23 at IND	9/30 vs. CIN	10/7 vs. CHI	10/21 at OAK	10/28 at GB	11/4 vs. DET	11/8 vs. IND	11/18 at HOU	11/25 vs. TEN	12/2 at BUF	12/9 vs. NYJ	12/16 at MIA	12/23 vs. NE	12/30 at TEN	TOTALS
	Wk.	Н	2	3	4	2	7	∞	6	10	11	12	13	14	15	16	17	

JACKSONVILLE JAGUARS 2013 OFFENSE GAME-BY-GAME

	T.O.P.	28:38	28:12	27:25	23:22	24:41	31:15	22:30	31:31	29:24	24:07	33:41	30:36	24:38	27:25	24:21	26:20	27:22
	T FGs	\circ	1 1/1							0 2/2		0 2/3	0 3/3	0 2/2	0 2/2	0 1/1	0 1/1	2 23/25
	2PT	6	0	6	6	0	0	0	6	0/0	0	6	6	6	6	6	0/0	3 0/2
	y PAT	0/0	0/0	2/2	0/0	2/2	1/1	0/0	1/1	3/3	2/2	1/1	3/3	3/3	2/2	1/2	1/1	22/23
	Rt Sfty	0 1	0	0	0 0	0 0	0 1	0 0	0 0	1	0 0	0 0	0 1	0 0	0 0	0	0 0	2 3
	Ps -	0	1	0	0	5 (0	0	1	0	1	0	3	3	5 (7	1 (16
ند	ೱ	0	0	7	0	0	1	0	0	2	1	1	0	0	0	0	0	7
t. Tot	s. TD	0	П	. 5	0	7	- 2	0	1		. 2	1	æ	33	7	2	1	7 25
M. Tot	t Pts	2	6 (1 17	3	1 20) 19	9 (10) 29) 14	13	32	27	20	16	10	6 247
FUM	Lost	0-0	1-(2-1	0	3-,	7-(0	1-1	3-(0-0	1-0	1-0	0-0	3-2	0-0	1-1	18-6
PEN.	Yards	5-30		-		4-45	7-62	6-45	92-9	4-19	6-40	7-63	5-35	8-57	08-9	4-15	5-50	26-797
PUNTS	Avg.	11-50.5	8-43.6	7-42.7	6-48.3	5-48.2	3-45.0	3-50.0	4-44.5	7-43.4	8-47.8	6-43.2	7-43.7	8-42.6	3-45.3	4-45.5	5-46.0	95-45.7
	/ Int.	2	0	7	3	2	2	7	0	2	2	0	7	0	2	П	1	21
	Cmp./	19	25	18	17	16	27	23	53	14	27	23	23	13	21	24	30	349
ā	Att./	41	38	38	32	32	45	36	45	23	45	33	41	28	36	34	51	592
PASSING	Gross	157	241	235	179	270	303	318	228	180	255	239	203	138	237	237	331	3,751
	Sacks	05-9	5-27	3-21	4-14	2-3	2-12	6-43	0-0	3-20	2-13	4-24	2-1	1-6	5-42	2-11	3-23	50-310
	Net	107	214	214	165	267	291	275	228	160	242	215	202	132	195	226	308	3,441
<u>ত</u>	Avg.	3.1	1.8	2.1	2.2	3.8	5.6	4.6	3.6	1.8	5.0	4.2	3.9	5.3	5.1	3.0	2.6	3.3
RUSHIN	Att.	23	19	25	18	25	27	17	25	30	16	28	53	28	31	21	16	378
_	Yards Att.	71	34	51	40	96	71	78	90	24	32	118	112	149	159	63	42	1,260
ENSE	Avg.	2.5	4	4	3.8	6.2	5.1	9	4.5	3.8	4.6	5.1	4.4	4.9	4.9	5.1	2.0	4.6
TOT. OFFENSE	Plays	70	62	99	54	29	71	29	70	99	09	65	72	22	72	22	70	4,701 1,020
٢	Yards Plays	178	248	265	205	363	362	353	318	214	274	333	314	281	354	289	350	4,701
3 RD	DOWN	5-19	7-17	4-14	2-11	3-12	5-14	3-11	4-14	3-12	2-14	7-17	7-16	4-14	8-15	3-11	3-14	70-225
<u>s</u>	Pen	0	0	П	4	0	Н	7	7	Н	2	7	7	7	2	0	0	24
FIRST DOWNS	Pass	6	12	10	10	11	15	12	10	∞	6	11	13	7	11	11	17	176
FIRST	Run	8	8	9	0	2	4	2	∞	4	8	4	7	4	6	4	2	71
	Į	12	15	17	14	16	20	18	20	13	14	16	22	18	22	15	19	271
		Ξ	三	三	三	Ξ	Ξ	三	三	⅀	Ξ	∑	∑	∑	Ξ	三	[1]	4-12
	Date Opp	9/8 vs. KC	9/15 at OAK	9/22 at SEA	9/29 vs. IND	10/6 at STL	10/13 at DEN	10/20 vs. SD	10/27 vs. SF	11/10 at TEN	11/17 vs. ARI	11/24 at HOU	12/1 at CLE	12/5 vs. HOU	12/15 vs. BUF	12/22 vs. TEN	12/29 at IND	TOTALS:
	K.	1	2	ε,	2,	5	. 9	7	∞	10	11	12 1	13	14	15 1	16 1	17 1	

JACKSONVILLE JAGUARS 2013 DEFENSE GAME-BY-GAME

	.O.P.	:30	:48	32:35	:38	:19	:45	:30	:29	:36	:53	:19	:24	:22	:35	35:39	33:40	32:38
																35	33	
	T FGs	0/0 0,		0/0 1/1		/0 2/2			0/0 0/							0 2/2	0/0 3/3	62/92 0,
	2P																0	0/0 ε
	y PAT	4/4	1/1	9/9	4/4	4/4	2/2	3/3	9/9	3/3	3/3	0/0	4/4	2/2	3/3	2/2	3/3	53/53
	Rt Sfty	1 0	0 0	0 0	1 0	1 0	0 0	0 0	1 0	0 0	0 0	0 0	0 0	0 0	0 0	0 0	0 0	4 0
	Ps	7	0	2	7	m	7	7	⊣	5	5	0	3	5	5	7	П	73
÷.	R	П	7	7	1	0	3	7	4	Н	Н	0	1	0	Н	Т	7	3 20
Tot. Tot.	Pts. TD	28 4	19 1	9 2	7 4	4	5	3	2 6	7 3	7 3	0	28 4	20 2	27 3	0 2	0 3	449 53
FUM. T	Lost P			1 45	0 37	0 34	2 35) 24	1 42	3 27	0 27	9 (•) 20	30	27-10 4
₽	Ŝ	1-0	3-1	1-1	1-0	1-0	κ̈́	9	3-1	5-3	1-0	0-0	3-1	1-0	2-1	9	2-0	27
PEN.	Yards	3-20	5-30	4-24	7-58	6-53	4-31	8-61	4-35	6-45	5-42	2-22	9-50	14-177	7-67	1-4	2-10	87-729
PUNTS	Avg.	10-36.3	4-48.0	4-35.0	3-46.0	7-40.9	3-43.0	3-44.7	1-61.0	5-43.8	8-44.8	7-44.9	4-39.5	5-43.8	4-45.0	3-46.7	5-47.4	76-43.0
	/ Int.	0	0	1	1	0	1	0	0	1	0	1	7	7	1	1	0	11
	Cmp./	21	15	21	23	19	28	22	11	56	30	18	24	33	17	17	53	354
ā	Att./	34	24	29	38	34	45	56	17	42	42	34	40	28	24	56	41	551
PASSING	Gross	173	126	331	294	222	295	285	177	288	419	169	370	357	193	181	307	4,187
	Sacks	1-2	3-12	2-8	2-14	2-14	0-0	1-9	0-0	1-9	3-17	2-28	3-28	3-34	4-25	3-17	1-8	31-225
	Net	171	114	323	280	208	295	276	177	279	402	141	342	323	168	164	299	3,962
<u> </u>	Avg.	4.3	9.9	4.3	5.3	4	3.9	4	2.8	3.1	9.0	3.7	3.2	4.4	4.5	4.1	2.9	4.2
RUSHING	Att.	27	34	36	30	36	59	40	38	27	24	21	30	19	44	44	28	202
Œ	Yards	121	226	156	157	143	112	158	221	83	14	77	26	83	198	182	80	2,108
ENSE	Avg.	4.6	9.9	7.1	6.2	4.9	5.7	6.5	7.2	5.2	0.9	3.8	0.9	5.1	5.1	4.7	5.4	9.5
TOT. OFFENSE	Plays	62	61	29	20	72	71	29	55	20	69	22	73	80	72	73	20	1,089
2	Yards Plays	292	340	479	437	351	407	434	398	362	416	218	439	406	998	346	379	6,070
					m	0												
E	n DOWN	5-15	4-14	4-10	6-13	8-19	7-13	7-12	6-9	10-18	5-16	4-15	6-13	8-17	5-13	3-13	8-16	96-226
VNS	ss Pen	0	3	2	7	m	4	3	7	7	0	1	7	1	m	7	7	0 32
FIRST DOWNS	Run Pass	10	9	16	16	12	14	14	6	13	16	2	13	19	10	10	17	1 200
FIRS		7 7	7	3 10	∞	7	8	, 10	14	4	3	- 5	6 1	3	3 12	10	4	3 121
	걸] 17] 16] 28] 26] 22] 26] 27] 25	V] 19] 19	V] 11	V] 2 ⁴	V] 23] 25] 22] 23	4-12 353
		_	_	_	_	Ξ	Ξ	三	Ξ	⅀	Ξ	\mathbb{Z}	\geq	⅀	Ξ	_	Ξ	4-
	Date Opp	9/8 vs. KC	9/15 at OAK	9/22 at SEA	9/29 vs. IND	10/6 at STL	10/13 at DEN	10/20 vs. SD	10/27 vs. SF	11/10 at TEN	11/17 vs. ARI	11/24 at HOU	12/1 at CLE	12/5 vs. HOU	12/15 vs. BUF	12/22 vs. TEN	12/29 at IND	rotals:
	Wk. D	. 6	,6	,6	ا 9/	. 10	; 10	, 10	, 10	.0	1 11	2 11	13 12	14 12	15 12	16 12	7 12	ĭ
	_	1	7	(11)	4	۵)	9	'	æ	1	1	1	1	1	1	1	7	1

JACKSONVILLE JAGUARS 2014 OFFENSE GAME-BY-GAME

	۵.	4	6	7	4	3	7	m	'n	9	_∞	řύ	Ħ	H	7	_®	2	,
	T.O.	29:1	20:5	22:5	30:34	24:4	31:0	31:3	32:2	27:1	28:2	25:5	25:2	27:3	31:4	25:0	20:1	7.7.1
	FGs	1/3	1/1	1/1	0/0	3/3	0/0	1/1	2/3	1/1	0/0	1/1	2/2	2/2	4/5	0/0	1/2	30/00
	2PT	0/0	0/0	0/0	0/0	0/0	0.0	0/0	0/0	0/1	1/1	0/0	0/5	0/0	0/0	0/0	0/0	7
	PAT	2/2	1/1	2/2	2/2	0/0	2/2	3/3	1/1	2/2	2/2	0/0	1/1	1/1	0/0	3/3	2/2	20/00
	Sfty	0	0	0	0	0	0	0	0	0	⊣	0	0	0	0	0	0	,
	꿃	0	0	0	0	0	0	0	0	0	0	0	7	0	0	0	1	,
	Ps				7													
نب	TD R		1 0		2 1			3 2							0			1
t. Tot.					14													
Tot.																		
ш.					1-1													
PEN.	Yards	7-55	6-44	2-15	3-32	4-34	6-35	3-25	6-37	3-35	2-14	6-43	7-49	6-40	2-60	3-25	4-25	1
UNTS	Avg.	8-46.5	8-47.9	5-46.4	2-56.0	5-45.0	6-47.7	8-43.1	4-46.8	7-35.7	6-47.2	7-49.4	7-52.4	4-48.3	6-44.5	7-45.9	6-49.3	1 00 00
_	ī.	0	1	7	7	7	1	3	7	1	1	1	0	1	1	0	0	ç
	Cmp./	24	14	31	29	22	32	17	18	22	22	15	21	20	22	14	15	
g	Att./	43	28	18	37	36	46	31	34	33	37	27	32	40	38	27	34	!
PASSING	Gross	592	193	256	253	191	336	159	221	247	290	146	194	188	229	124	140	717
	Sacks	3-24	10-70	4-17	3-19	1-4	6-39	2-8	4-20	2-14	4-28	4-32	7-54	4-17	8-63	4-13	5-28	014/ 45
	Net	242	123	239	234	187	297	151	201	233	262	114	140	188	166	111	112	,
	Avg.	5.6	2.5	5.3	3.4	3.7	3.6	5.3	5.9	5.3	ĸ	3.5	5.4	3.4	3.6	7.1	8.6	
RUSHING		25	10	20	25	15	23	35	30	25	54	23	22	22	23	25	14	0
Š	Yards Att.		25	105	85	26	82			132			118	74	82	177		,
ĸ	Avg.	4.3	3.1	6.3	4.9	4.7	5.1	4.9	5.5	6.1	5.1	3.6	4	4	3.6	5.1	4.4	,
TOT. OFFENSE	Plays	71	48	55	65	89	75	89	89	09	65	24	64	99	69	26	53	000
T0T.	Yards	306	148	344	319	243	379	336	377	365	333	194	258	262	248	288	233	,
3.6	DOWN	2/14	3/13	4/10	9/14	3/12	8/15	5/16	6/15	4/12	4/14	3/12	3/12	5/15	5/18	5/13	0/11	7,67
	Pen	2	2	7	7	0	2	2	7	₽	4	0	7	3	0	3	4	č
FIRST DOWNS	Pass	14	4	10	12	∞	17	∞	11	14	11	2	10	10	6	7	4	
RST [Run	7	2	9	7	4	∞	10	9	4	2	9	9	4	4	7	2	ò
Œ	Į	18	∞	18	21	12	27	20	19	19	20	11	18	17	13	17	13	ŗ
		Ξ	Ξ	Ξ	Ξ	Ξ	Ξ	\geq	Ξ	Ξ	Ξ	Ξ	\geq	Ξ	Ξ	<u>></u>	Ξ	
	Date Opp	9/7 at PHI	9/14 at WAS	9/21 vs. IND	9/28 at S.D.	10/5 vs. PIT	10/12 at TEN	10/19 vs. CLE	10/26 vs. MIA	11/2 at CIN	11/9 vs. DAL	11/23 at IND	11/30 vs. NYG	12/7 vs. HOU	12/14 at BAL	12/18 vs. TEN	12/28 at HOU	CITY
	Wk. D	1 9/	2 9/	3 9/	4 9/	5 10	6 10	7 10	8 10	9 11	10 11	12 11	13 11	14 12	15 12	16 12	17 12	
	≥		•	***	1		_				П	Т	П	П	П	П	П	

JACKSONVILLE JAGUARS 2014 DEFENSE GAME-BY-GAME

	J.P.	:46	39:01	:03	:26	:17	:53	::27	7:37	:44	:32	:05	1:39	::29	:18	:52	:48	:49
	_																	
) 2/2															31/
	. 2PT		0/0															2 0/0
	PAT	4/4	2/2	2/2	3/3	2/2	1/1	0/0	3/3	4/4	4/4	2/2	3/3	3/3	2-2	1/1	3/3	45/4
	t Sfty		0	0	0	0	0	0	0		0	0	0	0		0	1	7
	Ps Rt	2 1	2 C	4	3	1	0	0	1 2	2 0	3	1	1 0	0	1 1	1	2 C	24
	R	1	æ	0	0	0	1		0	7	1	1	7	æ	0	0	1	12
t. Tot	Pts. TD	34 4	1 5	44 5	3	7 2	6 1	0 9	7 3	3 4	1 4	23 2	4 3	27 3	20 2	13 1	23 3	412 45
Tot	_) 41		33	17												•
FUM.	Los	3-7	0-0	9	1	1-1	17	2-2	9	17	1-1	6-3	3-3	17	1-1	9	1-1	
PEN.	Yards	6-50	11-98	8-46	7-57	7-50	5-48	8-50	7-52	6-40	9-62	6-54	6-40	7-64	9-70	7-47	6-55	115/886
PUNTS	Avg.	6-38.3	4-49.8	5-46.4	3-42.0	5-45.4	5-49.8	7-50.4	5-51.0	5-50.4	5-46.8	3-48.7	5-51.8	5-47.6	4-50.8	5-40.6	6-46.3	75-47.5
_	<u>r</u>	Н	0	0	0	0	0	П	Н	2	0	0	0	0	0	0	Н	9
	Cmp./	27	24	33	59	56	17	16	16	19	21	21	24	13	20	24	25	355
_o	Att./	45	36	43	39	36	28	41	53	31	28	32	34	19	30	32	32	541
PASSING	Gross	322	288	390	377	273	233	215	196	233	254	253	247	135	221	287	250	4,174
_	Sacks	5-47	3-30	2-5														45/275
	Net	275	258	385	365	261	220	197	178	232	248	214	213	131	221	262	235	668'
	Avg.	4.5	4.5	2	2.1	4	2.9	2.3	6.2	9.9	2.0	2.0	3.3	4.1	3.6	3.4	3.2	4.1
RUSHING	Att.	32	42	53	70	28	54	30	24	34	30	32	32	42	56	78	39	499
R	Yards Att.	145	191	144	42	111	20	69	148	191	151	175	116	173	93	92	123	2,033
SE	Avg.	5.1	5.5	7.1	6.7	5.5	5.3	3.6	2.8	6.3	8.9	5.4	4.5	4.8	9.6	5.3	4.6	5.5
TOT. OFFENSE	Plays	82	81	74	61	89	22	74	99	29	29	72	73	63	26	29	77	1,085
T0T.	Yards	420	449	529	407	372	290	592	326	423	399	389	329	304	314	357	358	5,932
3 RD	DOWN	8/19	6/14	8/14	9/16	8/16	3/11	4/17	5/12	6/13	4/13	9/17	7/15	3/14	4/12	7/15	10/18	.01/236
	Pen	3	4	0	7	0	2	0	2	0	0	ж	0	3	ж	0	2	23 1
OWNS	Pass	14	16	22	16	15	6	11	∞	12	10	6	14	7	11	13	13	200
FIRST DOWNS	Run Pass	7	12	2	7	2	æ	7	7	11	9	12	∞	6	ĸ	9	6	107
Ξ	Į	24	32	27	19	20	14	13	17	23	16	24	22	19	17	19	24	330
		Ξ	三	Ξ	Ξ	三	三	\geq	Ξ	三	Ξ	Ξ	\geq	三	Ξ	\geq	三	
	Wk. Date Opp	1 9/7 at PHI	2 9/14 at WAS	3 9/21 vs. IND	4 9/28 at S.D.	5 10/5 vs. PIT	6 10/12 at TEN	7 10/19 vs. CLE	8 10/26 vs. MIA	9 11/2 at CIN	10 11/9 vs. DAL	12 11/23 at IND	13 11/30 vs. NYG	14 12/7 vs. HOU	15 12/14 at BAL	16 12/18 vs. TEN	17 12/28 at HOU	TOTALS:

JACKSONVILLE JAGUARS 2015 OFFENSE GAME-BY-GAME

	T.O.P.	25:54	30:08	25:20	36:10	25:19	29:58	28:38	29:16	30:32	28:25	28:36	26:26	29:12	25:27	22:07	24:23	27:34
	FGs	1/2	3/3	1/1	2/4	1/1	0/0	0/0	3/3	3/4	4/4	4/4	0/0	1/1	1/1	0/0	2/2	08/9
	2PT														0/0			• •
	, TA														2/2 (•
	Sfty P														0			(1)
	Rt S	0	0	0	0	0	0	7	0	0	0	0	0	\vdash	0	0	0	4
	Ps	Т	7	7	П	4	3	7	7	7	П	7	2	3	7	4	0	32
ند	O Rn	0	0	0	0	0	0	1		0			. 1	, 2	1		0	7
t. Tot	S. TO	9	3	7	3	1 4	0 3	4 5		2 2			9 6	1	17 2	7 4		376 44
1. Tot.	t Pts.																	_
J.	Lost														0			25-1(
PEN.	Yards	25	93	114	92	12	64	99	30	30	88	35	21	40	62	22	7-53	105-880
PUNTS	Avg.	46.2	45.3	48.8	38.4	55.3	46.8	44.8	40.6	52.0	48.0	41.3	53.3	45.6	42.3	50.0	5-50.2	80-46.3
	<u>1</u>	2	0	⊣	0	⊣	3	⊣	2	⊣	Н	1	0	0	Н	7	2	18
	Cmp./	22	18	17	28	23	30	13	24	22	21	30	24	16	23	27	17	355
g	Att./	40	33	33	20	33	53	29	40	45	31	49	36	30	38	35	32	607
PASSING	Gross	183	273	242	298	303									297	368	239	4428
	Sacks	2	0	2	Н	9	3	2	9	3	4	2	2	3	2	2	∞	21
	Net	169	273	236	289	270	311	175	338	168	218	318	302	226	285	347	183	4108
	Avg.	4.6	3.7	2.9	5.1	3.2	4.0	3.8	5.2	4.1	3.9	5.4	3.9	5.3	3.6	4.3	2.3	4.16
RUSHING	Att.	21	33	20	28	17	21	32	19	22	23	19	21	29	20	15	14	354 '
RUS	Yards Att.	96	123	27	142	22	83	120	86	90	90	102	81	154	72	92	32	1473
SE	Avg.	4.0	0.9	5.3	5.5	5.8	5.1	4.7	6.7	3.7	5.3	0.9	6.5	6.1	0.9	7.9	4.0	5.5
TOT. OFFENSE	Plays	99	99	22	79	26	77	63	92	70	28	70	29	62	09	52	54	1012
TOT .	Yards	265	396	293	431	325	394	295	436	258	308	420	383	380	357	412	215	5581
3 RD	DOWN	3/12	5/14	6/12	7/18	2/8	5/15	5/14	7/16	4/16	4/13	5/15	10/14	2/9	8/0	6/9	1/12	72/205
	Pen	0	4	1	1	æ	4	7	0	9	7	1	8	æ	1	0	1	53
FIRST DOWNS	Pass	12	11	12	15	15	18	6	16	10	13	15	17	12	14	17	6	215
RST D	Run	9	4	7	2	3	4	9	3	9	3	4	3	6	9	4	1	69
Ξ	Ţ	18	19	15	21	21	56	17	19	22	18	20	20	24	21	21	11	313
		Ξ	\geq	Ξ	Ξ	Ξ	Ξ	\geq	三	\geq	\geq	三	三	\geq	三	Ξ	三	
	Wk. Date Opp	9/13 vs. CAR	9/20 vs. MIA	9/28 at N.E.	10/4 at IND	10/11 at T.B.	10/18 vs. HOU	10/25 vs. BUF	11/8 at NYJ	0 11/15 at BAL	1 11/19 vs. TEN	2 11/29 vs. S.D.	3 12/6 at TEN	4 12/13 vs. IND	5 12/20 vs. ATL	6 12/27 at N.O.	7 1/3 at HOU	TOTALS:
	>	T	2	3	4	2	9	7	6	Ä	11	12	13	14	15	16	Н	

JACKSONVILLE JAGUARS 2015 DEFENSE GAME-BY-GAME

	٩.	9(25	요	4	11	75	75	4	8	35	4	34	∞	33	33	37	97
	0.	34:0	29:5	34:7	34:1	34:7	30:0	31:2	30:7	29:3	31:3	31:24	33:3	30:7	34:3	37:5	35:3	32:3
	FGs	2/4	2/3	3/3	3/3	3/3	1/1	3/3	0/0	0/1	2/3	1/1	0/0	3/3	3/3	1/3	3/4	30/38
	2PT	0/0	0/0	0/0	0/0	1/1	0/0	1/1	0/0	0/1	0/0	0/0	0/0	0/0	0/0	0/0	0/0	2/3
	PAT	2/2	2/2	9/9	1/1	3/3	4/4	2/2	4/4	2/2	1/1	4/4	9/9	1/1	0/0	2/2	3/3	48/48
	Sfty	0	0	0	0	0	0	0	0	0	0	0	0	0	0	0	0	0
	¥	1	0	0	0	1	Т	Т	0	0	0	0	Т	1	0	0	1	7
	Rn Ps	0 1	0 2	4 2	0 1	2 1	0 3	0 2	2 2	0	1 0	0	2 3	0	1 1	2 3	1 1	15 29
Tot.	₽	2	2	9	⊣	4	4			3		4	9	⊣	2	2	æ	21
آن 1	Pts.	20	20	51	16	38	31	31	28	20	13	31	42	16	23	38	30	448
MD:	Lost	0-0	1-0	0-0	3-2	0-0	1-0	4-2	1-0	2-2	1-1	0-0	1-1	1-1	0-0	0-0	1-1	16-9
PEN.	Yards	22	112	30	45	72	69	87	41	121	29	70	38	82	43	40	9-55	114-989
PUNTS	Avg.	44.8	48.2	0.0	47.8	33.7	38.8	49.3	39.0	40.4	45.2	41.2	44.3	47.9	39.8	49.5	4-47.5	72-43.9
	ī,	1	0	0	0	0	0	7	0	7	0	0	Н	Н	Н	0	1	6
	Cmp./	18	30	33	30	13	24	24	21	34	22	29	20	20	22	25	25	390
g	Att./	31	44	42	47	19	36	42	34	45	32	43	53	43	32	36	41	602
PASSING	Gross	175	359	358	282	209	293	298	272	316	231	300	268	260	246	412	249	4528
	Sacks	7	7	7	3	7	1	4	2	1	4	7	4	8	1	1	7	36
	Net	158	344	346	566	186	287	260	261	308	212	290	257	227	245	402	242	4291
	Avg.	3.0	5.6	3.9	2.5	4.6	3.1	4.1	1.0	4.2	4.0	3.0	0.9	4.1	2.5	3.9	5.2	3.7
RUSHING	Att.	35	16	32	24	40	31	28	28	21	56	56	35	23	33	35	31	464
RUS S	Yards Att. Avg	105	42	125	09	183	92	115	53	88	104	79	210	92	83	135	160	1709
SE	Avg.	3.9	6.2	6.2	4.4	0.9	5.6	5.1	4.5	5.9	4.9	5.2	6.9	4.7	4.8	7.5	5.4	5.4
TOT. OFFENSE	Plays	89	62	9/	74	61	89	74	64	29	92	71	89	69	69	72	74	11-2
TOT .	Yards	263	386	471	326	369	382	375	290	397	316	369	467	322	328	537	402	0009
3 RD	DOWN	8/17	5/15	11/14	7/15	5/11	7/14				5/13	6/14	8/13	4/16	7/14	8/13	8/17	105/227
	Pen	1	7	4	2	1	ĸ	ĸ	0	0	2	1	4	1	æ	7	æ	38
FIRST DOWNS	Pass	10	15	19	14	11	15	13	12	15	13	19	13	6	13	18	13	222
RST D	Run	9	0	12	m	∞	9	10	7	7	4	4	6	7	9	6	6	102
☶	Ţot	17	17	35	22	20	24	56	14	22	22	24	56	17	22	59	25	362
		Ξ	\geq	Ξ	Ξ	Ξ	Ξ	\geq	Ξ	\geq	\geq	Ξ	Ξ	\geq	Ξ	Ξ	Ξ	
	Date Opp	9/13 vs. CAR	9/20 vs. MIA	9/28 at N.E.	10/4 at IND	10/11 at T.B.	10/18 vs. HOU	10/25 vs. BUF	11/8 at NYJ	11/15 at BAL	11/19 vs. TEN	11/29 vs. S.D.	12/6 at TEN	12/13 vs. IND	12/20 vs. ATL	12/27 at N.O.	1/3 at HOU	TOTALS:
	Wk.	н	2	3	4	2	9	7	6	10	11	12	13	14	15	16	17	

JACKSONVILLE JAGUARS 2016 OFFENSE GAME-BY-GAME

ш
Lost
9-79 1-0 23
1-1
0-0
2-1
2-1
2-1
3-3
2-1
2-1
2-0
1-1
0-0
0-0
2-2

JACKSONVILLE JAGUARS 2016 DEFENSE GAME-BY-GAME

	.P.	28:37	52	90:	39	47	27	25	21	20	:05	25	56	95	42	53	24	51
	•																	
	FGs	2/2	1/1	4/4	2/2	3/3	4/4	3/3	4/4	1/3	2/2	0/0	2/2	4/4	4/4	2/2	1/2	38/4
	2PT	0/0	0/0	0/0	0/0	0/0	0/0	0/0	0/0	0/0	0/0	1/1	0/0	0/0	0/0	0/0	0/0	1/1
	PAT	3/3	2/2	1/1	3/3	1/1	3/3	3/4	1/1	3/3	2/3	2/3	2/2	1/2	1/1	2/2	3/3	36/40
	Sfty	0	0	0		0	0	0	0	0	0	0	0	0	⊣	0	0	1
	Ps Rt	2 0	4 0	0 0	2 0	0 0	1 0	2 0	1 0	2 1	0 2	1 0	0 1	1 0	0 0	2 0	2 0	4
	R	Ţ	⊣	Н	1	Н	7	7	0	0	⊣	8	⊣	⊣	⊣	0	1	17 2
Tot:	5	3	2	H	8	H	3	4	Н	3	3	4	7	7	Н	7	8	41
Tot.	Pts.	27	38	19	27	16	33	36	19	24	26	28	20	25	21	17	24	400
FUM.	Lost	1-0	1-1	2-1	1-0	1-0	1-0	1-0	0-0	0-0	3-2	0-0	0-0	2-1	3-0	1-0	1-1	18-6
PEN.	Yards	5-24	3-23	8-58	7-78	10-87	11-117	7-54	8-75	4-89	5-32	6-31	4-32	7-93	6-71	6-49	4-35	97-913
PUNTS	Avg.	46	43.3	48.6	49.7	43.5	54.6	38.8	50.4	46	48.5	44	46	42	45.2	44.7	40.6	46
	ᆵ	0	0	7	1	0	0	0	0	0	0	0	0	0	7	1	1	7
	Cmp./	70	17	53	27	30	23	19	20	14	24	12	12	24	53	21	24	345
_o	Att./	34	25	40	45	49	37	23	33	27	33	18	24	34	47	44	41	551
PASSING	Gross	199	220	214	234	302	200	280	187	66	278	166	104	292	308	223	321	3627
	Sacks	1-0	3-13	2-15	6-44	1-5	0-0	0-0	2-18	1-7	3-15	5-15	2-2	0-0	0-0	3-18	4-31	33-183
	Net	199	207	199	190	297	200	280	169	95	263	151	102	292	308	205	290	3444
. .	Avg.	3.8	4.3	3.8	3.8	3.4	4.2	2	2.8	5.5	0.7	5.3	3.7	2.9	2.5	2.9	4.3	3.8
RUSHING		25	35	22	25	27	34	43	22	33	21	59	28	59	31	20	22	446
ß	Yards Att.	92	150	84	94	95	144	214	62	181	14	153	104	82	79	28	94	1703
SE	Avg.	4.9	5.7	4.4	3.9	5.1	4.8	7.5	4.1	4.5	4.9	5.3	3.8	9	2	3.9	5.7	2
TOT. OFFENSE	Plays	09	63	64	73	77	71	99	22	61	22	52	24	63	78	29	29	1030
T0T.	Yards	294	357	283	284	389	344	494	231	273	277	304	506	377	387	263	384	5147
3 ^R D	DOWN	7/14	7/13	5/13	9/17	7/17	8/18	9/15	1/14	7/15	5/14	5/12	1/13	3/11	4/14	5/14	2/10	83/224
	Pen	7	2	4	2	1	æ	7	0	1	1	7	1	4	4	1	7	38
FIRST DOWNS	Pass	10	10	11	11	16	10	12	9	9	12	7	2	13	13	14	18	174
RST	Run	9	10	m	7	2	∞	11	4	6	1	9	4	2	9	4	4	93
Ξ	₽	18	25	18	23	22	21	25	10	16	14	15	10	22	23	17	24	303
		Ξ	Ξ	Ξ	\geq	\geq	Ξ	Ξ	Ξ	Ξ	Ξ	Ξ	Ξ	Ξ	Ξ	\geq	Ξ	3-13
	Date Opp	9/11 vs. G.B.	9/18 at S.D	9/25 vs. BAL	10/2 vs. IND	10/16 at CHI	10/23 vs. OAK	10/27 at TEN	11/6 at K.C.	11/13 vs. HOU	11/20 at DET	11/27 at BUF	12/4 vs. DEN	12/11 vs. MIN	12/18 at HOU	12/24 vs. TEN	1/1 at IND	TOTALS:
	Wk.	1	2	3	4	9	7	∞	6	10	11	12	13	14	15	16	17	

JACKSONVILLE JAGUARS 2017 OFFENSE GAME-BY-GAME

																		ı																			ı	
	T.O.P.	30:05	29:14	34:03	35:08	28:52	31:59	32:47	40:14									32:09			T.O.P.	29:55	30:46	25:57	34:24	31:08	28:01	27:13	19:46									27:51
	FGs	3-4	1-1	3-3	2-3	1-1	1-3	2-2	3-3									16/20			FGs	0-0	3-3	0-0	3-4	3-3	2-2	0-0	0-0									11-12
	2PT	0-0	0-1	0-0	0-0	0-0	0-0	0-0	0-0									0-1			2PT	0-0	0-0	0-0	0-0	0-0	0-0	0-0	0-0									0-0
	PAT	2-3	1-1	2-2	2-2	3-4	2-2	3-3	2-2									20-22			PAT	1-1	4-4	1-1	2-5	0-0	3-3	0-0	1-1									12-12
	Sfty	0	0	0	0	0	0	0	0									0			Sfty	0	0	0	0	0	0	0	0									0
	#	1	0	0	1	7	0	0	1									2			꿆	0	0	0	0	0	7	0	0									7
	Rn Ps	1 1	1 1	1 4	0 1	2 0	1 1	2 1	0 1									8 10			Rn Ps	0 1	3 1	0 1		0 0	0 1	0 0	0 1									6 4
Tot.	단	ж	7	2	7		7		7									23		Tot.	5	H		1			٠ ٣											17
Tot. To	Pts.	53	16	44	70	30	17	27	23									506		Tot. To	Pts. 1	7	37		23		27	0	7									117
FUM.	Lost	1-0	2-1	0-0	0-0	0-0	2-0	3-2	1-1									9-4		FUM.	Lost	3-3	0-0	1-1	3-1	0-0	2-1	2-0	0-0									11-6
PEN.	Yards	10-89	10-99	9-70	6-47	4-19	5-40	4-34	2-50									53-448	ш	PEN.	Yards	9-94	7-70	10-88	10-70	5-37	7-70	2-55	8-78									61-561
PUNTS PE	Avg.	36.5	49.2	20	44.3	38	34.3	53.5	37									43.3	AGUARS 2017 DEFENSE GAME-BY-GAME	PUNTS PE	Avg.	41.8	41.7	41.3	43.7	44.7	46	44.9	35.4									44.3
5	Int.						T		0									7 9	E-BY	2	Int. /	1 4					0											10 4
	Cmp./	11	20	20	15			18	24									139	GAM		Cmp./	19	15	14	23	33	11	22	10									147
(D	Att./ C	21	34	33	35	14	35	27	38									237	ENSE	(D	Att./ C	36	27	27	32	22	21	37	18									253
PASSING	Gross	125	223	244	140	92	241	330	259									1657	7 DEF	PASSING	Gross	164	215	64	255	312	124	200	136									1470
	Sacks	0-0	2-12	0-0	1-4	2-13	5-21	1-0	0-0									11-50	tS 201		Sacks	10-54	1-4	2-12	5-40	2-11	3-17	10-64	2-17									35-219
	Net	125	211	244	136	82	220	330	259									1607	GUAF		Net	110	211	25	215	301	107	136	119									1251
	Avg.	4	4	4.7	4.5	6.2	6.5	5.1	3.7									4.79			wg.	4	2	5.4	∞	3.5	4.4	4.8	1.7									4.87
RUSHING		39	25	32 '	36	37 (76	37	40									278 4	NEL	RUSHING	tt. A	23	36	25	32	70	32 ,	70 ,	17									205 4
RUS	Yards Att.	155	66	166	175	231	169	188	149									1332 2	JACKSONVILLE	RUS	Yards Att. Avg.	93	179	134	256	20	142	96	59									999 2
SE	Avg.	4.7	5.1	9	4.1	5.9	5.9	8.0	4									5.59	JAC	SE	Avg.	2.9	6.1	3.4	8.9	4.8	4.4	3.5	4									4.6
TOT. OFFENSE	Plays	09	61	89	72	23	99	92	78									526		TOT. OFFENSE	Plays	69	64	24	69	11	26	29	37									493
TOT .	Yards	280	310	410	311	313	389	518	408									2939		TOT.	Yards	203	390	186	471	371	249	232	148									2250
3 RD	DOWN	3-12	6-13	3-12	4-15	6-12	4-15	8-14	12-18									46-111		3 RD	DOWN	5-12	6-13	3-11	6-17	7-15	4-13	5-15	1-8									37-104
'n		4	1	4	3	0	2	8	4									21		m		∞	0	2	0	0	0	0	₽									11
WNS	Pass Pen	∞	13	13	∞	2	12	14	15									88		WNS	Pass Pen	11	6	4	12	16	7	10	2									74
FIRST DOWNS	Run P	_	9	_	6	10	2		7											FIRST DOWNS	Run	4	12	9		2	2		٥.									45
FIRS																		6 57		FIRS									7									
	Tot	/ 19	. 20	/ 24	. 20	/ 15	. 19	/ 23	/ 26									3 166			Tot	/ 23	21	/ 12	18	/ 21	12	/ 15	8									3 130
		≯	_	≯	_	≯	_	≯	≯						_			5-3				≥	_	≯	_	≯	_	≥	≯					_	_			5-3
	Орр	9/10 at HOU	9/17 vs. TEN	9/24 vs. BAL	10/1 at NYJ	t PIT	10/15 vs. LAR	10/22 at IND	11/5 vs. CIN	11/12 vs. CIN	11/19 at CLE	11/26 at ARI	12/3 vs. IND	12/10 vs. SEA	12/18 vs HOU	12/24 at S.F.	12/31 at TEN	TOTALS:			Орр	9/10 at HOU	9/17 vs. TEN	9/24 vs. BAL	10/1 at NYJ	t PIT	10/15 vs. LAR	10/22 at IND	11/5 vs. CIN	11/12 vs. CIN	11/19 at CLE	11/26 at ARI	12/3 vs. IND	12/10 vs. SEA	12/18 vs HOU	12/24 at S.F.	12/31 at TEN	TOTALS:
	Date Opp	9/10 a	171⁄6	9/24 ر	10/1 a	10/8 at PIT	10/15	10/22	11/5 \	11/12	11/19	11/26	12/3 \	12/10	12/18	12/24	12/31	7			Date Opp	9/10 a	171/6	9/24 \	10/1 a	10/8 at PIT	10/15	10/22	11/5 \	11/12	11/19	11/26	12/3 \	12/10	12/18	12/24	12/31	۲
	Κ	T	2	3	4	.,			6	10	#	12	13	14	15	16	17	1			Ķ.	τ	2	3					6		11	12	13	14	15		17	





JAGUARS RECORD BOOK REGULAR SEASON WEEK 10 VS. LOS ANGELES CHARGERS

TEAM RECORDS

	SCORING	
MOST POINTS SCORED IN A GAME	MOST POINTS SCORED - THIRD QUARTER	LARGEST MARGIN OF VICTORY
vs. Indianapolis (W, 51-16, 12/13/15)51	vs. Cleveland (W, 48-0, 12/3/00)21	vs. Cleveland (W, 48-0, 12/3/00)
vs. Oakland (W, 49-11, 12/23/07)	vs. Tennessee (W, 37-7, 11/5/06)	vs. N.Y. Jets (W, 41-0, 10/8/06)
vs. Cleveland (W, 48-0, 12/3/00)	at Pittsburgh (W, 34-24, 11/19/00)	vs. San Francisco (W, 41-3, 9/12/99)
at Baltimore (W, 45-19, 11/1/98)	MOST POINTS SCORED - FOURTH QUARTER	vs. Oakland (W, 49-11, 12/23/07)
vs. Arizona (W, 44-10, 12/10/00)	vs. N.Y. Giants (W, 40-13, 9/7/97)	•
vs. Indianapolis (W, 44-17, 12/10/06)	vs. Buffalo (W, 36-14, 11/25/07)	MOST TOUCHDOWNS
MOST POINTS SCORED - FIRST QUARTER	vs. Oakland (W, 49-11, 12/23/07)	vs. Oakland (W, 49-11, 12/23/07)7
vs. Philadelphia (W, 38-21, 10/12/97)	vs. Houston (W, 31-24, 11/14/10)	vs. Indianapolis (W, 51-16, 12/13/15)
vs. Tennessee (W, 40-13, 1/1/06)	vs. Philadelphia (W, 28-25, 10/6/02)	at Baltimore (W, 45-19, 11/1/98)
at Tennessee (W, 30-24, 11/2/97)	VS. MIdIII (W, 26-21, 10/12/98)14	vs. Tampa Bay (W, 41-14, 12/11/11)
at Baltimore (L, 36-39, 9/10/00)	MOST POINTS SCORED - SECOND HALF	at Tennessee (L, 39-42, 12/6/15)6
at New Orleans (L, 24-41, 11/4/07)	vs. Cleveland (W, 48-0, 12/3/00)	DISCOST COMEDACIA VICTORY BY DOINTS TRAILED
MOST POINTS SCORED - SECOND QUARTER	vs. New Orleans (W, 41-23, 11/21/99)24	BIGGEST COMEBACK VICTORY BY POINTS TRAILED
at Baltimore (W, 45-19, 11/1/98)28	at Pittsburgh (W, 30-9, 10/8/17)	vs. New York Giants (25-24, 11/30/14)
vs. Tampa Bay (W, 41-14, 12/11/11)	vs. Oakland (W, 49-11, 12/23/07)	at Baltimore (28-25, 11/24/96)
vs. Buffalo (W, 34-31, 10/25/15)		vs. Tampa Bay (41-14, 12/11/11)
at Detroit (W, 38-14, 11/9/08)	FEWEST POINTS ALLOWED	vs. Denver (27-24, 12/13/99)
vs. Pittsburgii (w, 21-3, 9/9/01)21	vs. Cincinnati (W, 13-0, 9/17/00)0	vs. Indianapolis (28-23, 11/9/03)
MOST POINTS SCORED - FIRST HALF	vs. Cleveland (W, 48-0, 12/3/00)0	at Chicago (17-16, 10/16/16)
at Baltimore (W, 45-19, 11/1/98)42	vs. Houston (W, 27-0, 12/7/03)	at Tennessee (27-22, 9/27/09)
vs. Tampa Bay (W, 41-14, 12/11/11)	vs. New York Jets (W, 41-0, 10/8/06)	
vs. N.Y. Jets (W, 41-0, 10/8/06)	at Indianapolis (W, 27-0, 10/22/17)0	
vs. Oakland (W, 49-11, 12/23/07)		
	OFFENSE & DEFENSE	
Sub-		CHI MA
MOST NET YARDS	MOST FIRST DOWNS	MOST DEFENSIVE TAKEAWAYS
at St. Louis (L, 14-17, 10/20/96)	vs. St. Louis (L, 14-17, 10/20/96)	vs. Tampa Bay (W, 41-14, 12/11/11)
vs. Baltimore (W, 24-10, 9/20/98)519	vs. St. Louis (W, 23-20 OT, 10/18/09)	at Pittsburgh (W, 30-9, 10/8/17)5
vs. Baltimore (W, 24-10, 9/20/98)519 at Indianapolis (W, 27-0, 10/22/17)518	vs. St. Louis (W, 23-20 0T, 10/18/09)	at Pittsburgh (W, 30-9, 10/8/17)
vs. Baltimore (W, 24-10, 9/20/98)519 at Indianapolis (W, 27-0, 10/22/17)518 vs. New Orleans (W, 41-23, 11/21/99)494	vs. St. Louis (W, 23-20 OT, 10/18/09)	at Pittsburgh (W, 30-9, 10/8/17)5
vs. Baltimore (W, 24-10, 9/20/98)519 at Indianapolis (W, 27-0, 10/22/17)518 vs. New Orleans (W, 41-23, 11/21/99)494	vs. St. Louis (W, 23-20 0T, 10/18/09)	at Pittsburgh (W, 30-9, 10/8/17) 5 vs. Kansas City (W, 24-10, 11/9/97) 5 at Baltimore (W, 45-19, 11/1/98) 5 vs. San Francisco (W, 41-3, 9/12/99) 5 at Pittsburgh (W, 34-24, 11/19/00) 5
vs. Baltimore (W, 24-10, 9/20/98)519 at Indianapolis (W, 27-0, 10/22/17)518 vs. New Orleans (W, 41-23, 11/21/99)494	vs. St. Louis (W, 23-20 0T, 10/18/09)	at Pittsburgh (W, 30-9, 10/8/17) 5 vs. Kansas City (W, 24-10, 11/9/97) 5 at Baltimore (W, 45-19, 11/1/98) 5 vs. San Francisco (W, 41-3, 9/12/99) 5 at Pittsburgh (W, 34-24, 11/19/00) 5 at Green Bay (W, 28-25, 12/19/04) 5
vs. Baltimore (W, 24-10, 9/20/98)	vs. St. Louis (W, 23-20 0T, 10/18/09)	at Pittsburgh (W, 30-9, 10/8/17) 5 vs. Kansas City (W, 24-10, 11/9/97) 5 at Baltimore (W, 45-19, 11/1/98) 5 vs. San Francisco (W, 41-3, 9/12/99) 5 at Pittsburgh (W, 34-24, 11/19/00) 5
vs. Baltimore (W, 24-10, 9/20/98)	vs. St. Louis (W, 23-20 0T, 10/18/09)	at Pittsburgh (W, 30-9, 10/8/17) 5 vs. Kansas City (W, 24-10, 11/9/97) 5 at Baltimore (W, 45-19, 11/1/98) 5 vs. San Francisco (W, 41-3, 9/12/99) 5 at Pittsburgh (W, 34-24, 11/19/00) 5 at Green Bay (W, 28-25, 12/19/04) 5
vs. Baltimore (W, 24-10, 9/20/98)	vs. St. Louis (W, 23-20 0T, 10/18/09)	at Pittsburgh (W, 30-9, 10/8/17)
vs. Baltimore (W, 24-10, 9/20/98)	vs. St. Louis (W, 23-20 0T, 10/18/09)	at Pittsburgh (W, 30-9, 10/8/17)
vs. Baltimore (W, 24-10, 9/20/98)	vs. St. Louis (W, 23-20 0T, 10/18/09)	at Pittsburgh (W, 30-9, 10/8/17)
vs. Baltimore (W, 24-10, 9/20/98)	vs. St. Louis (W, 23-20 0T, 10/18/09)	at Pittsburgh (W, 30-9, 10/8/17)
vs. Baltimore (W, 24-10, 9/20/98)	vs. St. Louis (W, 23-20 0T, 10/18/09)	at Pittsburgh (W, 30-9, 10/8/17)
vs. Baltimore (W, 24-10, 9/20/98)	vs. St. Louis (W, 23-20 0T, 10/18/09)	at Pittsburgh (W, 30-9, 10/8/17)
vs. Baltimore (W, 24-10, 9/20/98)	vs. St. Louis (W, 23-20 0T, 10/18/09)	at Pittsburgh (W, 30-9, 10/8/17)
vs. Baltimore (W, 24-10, 9/20/98)	vs. St. Louis (W, 23-20 0T, 10/18/09)	at Pittsburgh (W, 30-9, 10/8/17)
vs. Baltimore (W, 24-10, 9/20/98)	vs. St. Louis (W, 23-20 0T, 10/18/09)	at Pittsburgh (W, 30-9, 10/8/17)
vs. Baltimore (W, 24-10, 9/20/98)	vs. St. Louis (W, 23-20 0T, 10/18/09)	at Pittsburgh (W, 30-9, 10/8/17)
vs. Baltimore (W, 24-10, 9/20/98)	vs. St. Louis (W, 23-20 0T, 10/18/09)	at Pittsburgh (W, 30-9, 10/8/17)
vs. Baltimore (W, 24-10, 9/20/98)	vs. St. Louis (W, 23-20 0T, 10/18/09)	at Pittsburgh (W, 30-9, 10/8/17)
vs. Baltimore (W, 24-10, 9/20/98)	vs. St. Louis (W, 23-20 0T, 10/18/09)	at Pittsburgh (W, 30-9, 10/8/17)
vs. Baltimore (W, 24-10, 9/20/98)	vs. St. Louis (W, 23-20 0T, 10/18/09)	at Pittsburgh (W, 30-9, 10/8/17)
vs. Baltimore (W, 24-10, 9/20/98)	vs. St. Louis (W, 23-20 0T, 10/18/09)	at Pittsburgh (W, 30-9, 10/8/17)
vs. Baltimore (W, 24-10, 9/20/98)	vs. St. Louis (W, 23-20 0T, 10/18/09)	at Pittsburgh (W, 30-9, 10/8/17)
vs. Baltimore (W, 24-10, 9/20/98)	vs. St. Louis (W, 23-20 0T, 10/18/09)	at Pittsburgh (W, 30-9, 10/8/17)
vs. Baltimore (W, 24-10, 9/20/98)	vs. St. Louis (W, 23-20 0T, 10/18/09)	at Pittsburgh (W, 30-9, 10/8/17)
vs. Baltimore (W, 24-10, 9/20/98)	vs. St. Louis (W, 23-20 0T, 10/18/09)	at Pittsburgh (W, 30-9, 10/8/17)
vs. Baltimore (W, 24-10, 9/20/98)	vs. St. Louis (W, 23-20 0T, 10/18/09)	at Pittsburgh (W, 30-9, 10/8/17)
vs. Baltimore (W, 24-10, 9/20/98)	vs. St. Louis (W, 23-20 0T, 10/18/09)	at Pittsburgh (W, 30-9, 10/8/17)

	SERVICE	
SEASONS	GAMES PLAYED	CONSECUTIVE GAMES PLAYED
Brad Meester (2000-13)	Brad Meester (2000-13)209	Joe Zelenka (2001-08)128
MARCEDES LEWIS (2006-17)	Jimmy Smith (1995-2005)171	Josh Scobee (2007-14)119
	Josh Scobee (2004-14)	Tyson Alualu (2010-15)
Josh Scobee (2004-14)		
Fred Taylor (1998-2008) 11	MARCEDES LEWIS (2006-17) 162	Bryan Barker (1995-2000) 96
Jimmy Smith (1995-2005)	Fred Taylor (1998-2008)140	Brad Meester (2000-05) 92
Rashean Mathis (2003-12) 10	Rob Meier (2000-08)138	Brad Meester (2008-13) 89
Rob Meier (2000-08)	Rashean Mathis (2003-12)137	Jimmy Smith (1995-2000) 88
Greg Jones (2004-12)	Joe Zelenka (2001-08)128	Marcus Stroud (2001-06)
	Daryl Smith (2004-12)126	John Henderson (2002-06) 82
Daryl Smith (2004-12)	John Henderson (2002-09)124	Mike Hollis (1995-2000) 82
David Garrard (2002-10)9		- Time Hotels (1993 2000)
Maurice Williams (2001-09)9		
Paul Spicer (2000-08)9	GAMES STARTED	CONSECUTIVE GAMES STARTED
Donovin Darius (1998-2006)9	Prod Moostor (2000 12)	Brad Mooster (Sept. 2, 2000 Dec. (, 2005)
Mark Brunell (1995-2003)9	Brad Meester (2000-13)	Brad Meester (Sept. 3, 2000-Dec. 4, 2005)
Maurice Jones-Drew (2006-13)8	Jimmy Smith (1995-2005)150	Brad Meester (Oct. 26, 2008-Dec. 22, 2013)
Vince Manuwai (2003-10)	MARCEDES LEWIS (2006-17) 148	Rashean Mathis (Sept. 7, 2003-Nov. 25, 2007) 74
	Fred Taylor (1998-2008)136	Vince Manuwai (Nov. 30, 2003-Dec. 23, 2007) 68
John Henderson (2002-09)8	Rashean Mathis (2003-12)129	Marcus Stroud (Sept. 8, 2002-Oct. 1, 2006) 68
Joe Zelenka (2001-08)8	Daryl Smith (2004-12)	Tyson Alualu (Sept. 12, 2011-Dec. 29, 2013) 64
Kyle Brady (1999-2006) 8	John Henderson (2002-09)120	Maurice Williams (Sept. 7, 2003-Dec. 31, 2006) 64
Tony Brackens (1996-2003)8	Mark Brunell (1995-2003)	Chris Naeole (Sept. 8, 2002-Dec. 24, 2005)
Tony Boselli (1995-2001)8	Donovin Darius (1998-2006)	Uche Nwaneri (Oct. 4, 2009-Dec. 23, 2012)
Mike Hollis (1995-2001)		
	Kyle Brady (1999-2006)	Kevin Hardy (Dec. 21, 1997-Nov. 18, 2001) 58
	SCORING	
POINTS	CONSECUTIVE GAMES SCORING	TOUCHDOWNS
7 1 5 1 (222 (44)		
Josh Scobee (2004-14)	Mike Hollis (Dec. 24, 1995-Sept. 10, 2000) 67	Maurice Jones-Drew (2006-13)
Mike Hollis (1995-2001)764	Josh Scobee (Jan. 2, 2005-Oct. 4, 2009) 61	Fred Taylor (1998-2008)
Maurice Jones-Drew (2006-13)486	Josh Scobee (Oct. 18, 2009-Oct. 28, 2012) 50	Jimmy Smith (1995-2005)
Fred Taylor (1998-2008)424	Jason Myers (Sept. 13, 2015-0ct. 15, 2017) 38	James Stewart (1995-99)
Jimmy Smith (1995-2005)418	Josh Scobee (Sept. 15, 2013-Dec. 28, 2014) 31	MARCEDES LEWIS (2006-17)32
Jason Myers (2015-17)268	Mike Hollis (Oct. 16, 2000-Dec. 30, 2001)	Keenan McCardell (1996-2001)
James Stewart (1995-99)228	Seth Marler (Sept. 7, 2003-Dec. 28, 2003)	ALLEN ROBINSON (2014-17)22
MARCEDES LEWIS (2006-17)	Josh Scobee (Sept. 12-Dec. 19, 2004)	ALLEN HURNS (2014-17)21
Keenan McCardell (1996-2001)190	Mike Hollis (Sept. 3-Dec. 10, 1995)	Stacey Mack (1999-2002)
Stacey Mack (1999-2002)120	Several players tied	Reggie Williams (2004-08) 18 David Garrard (2002-10) 17
CONSECUTIVE GAMES SCORING TD	FIELD GOALS MADE	CONSECUTIVE FIELD GOALS MADE
Fred Taylor (Cont. 20 New 22, 1000)	Jack Scalage (2007, 17)	CONSECUTIVE TIELD GOALS MADE
Fred Taylor (Sept. 20-Nov. 22, 1998)8	Josh Scobee (2004-14)235	Josh Scobee (Nov. 27, 2011-Nov. 4, 2012)
MAURICE JONES-DREW (Nov. 12-Dec. 31, 2006)8	Mike Hollis (1995-2001)175	Mike Hollis (Nov. 1, 1998-Sept. 19, 1999)
ALLEN HURNS (Sept. 27-Nov. 15, 2015)7	Jason Myers (2015-17) 64	Jason Myers (Nov. 15, 2015-Sept. 11, 2016)
Fred Taylor (Nov. 12-Dec. 23, 2000)	Seth Marler (2003)	Mike Hollis (Oct. 12-Nov. 30, 1997)
LEONARD FOURNETTE (Sept. 10-Oct. 15, 2017) 6	John Carney (2007)9	, ,
ALLEN ROBINSON (Nov. 29-Dec. 27, 2015)5	Tim Seder (2002)8	Josh Scobee (Sept. 11-Nov. 13, 2011)
Maurice Jones-Drew (Oct. 18-Nov. 22, 2009)	Danny Boyd (2002)5	Josh Scobee (Oct. 1-Nov. 26, 2006)
Maurice Jones-Drew (Nov. 4-Dec. 2, 2007)	Hayden Epstein (2002)5	Josh Scobee (Dec. 23, 2012-Nov. 10, 2013)
MARCEDES LEWIS (Dec. 1-22, 2013)	Steve Lindsey (1999-2000)	Josh Scobee (Sept. 12-Nov. 14, 2010)
		Mike Hollis (Sept. 3-Oct. 29, 2000)
Several players tied	Richie Cunningham (2002)	
CONSECUTIVE GAMES SCORING FG	FIELD GOAL PERCENTAGE (MIN. 25 FGA)	LONGEST FIELD GOALS
Josh Scobee (Nov. 14, 2010-Oct. 24, 2011) 15	Jason Myers (2015-17)81.0	Josh Scobee (Oct. 3, 2010 vs. Ind.)
		Jason Myers (Sept. 20, 2015 vs. Mia.)
Josh Scobee (Oct. 29, 2006-Dec. 16, 2007)	Josh Scobee (2004-14)80.8	Josh Lambo (Nov. 5, 2017 vs. Cin.)56
Mike Hollis (Sept. 12-Nov. 21, 1999)	Mike Hollis (1995-2001)80.6	
Josh Scobee (Nov. 24, 2013-Sept. 21, 2014)9	Seth Marler (2003)60.6	Jason Myers (Dec. 24, 2016 vs. Ten.)
Josh Scobee (Sept. 15-Nov. 10, 2013)8		Josh Scobee (Dec. 15, 2013 vs. Buf.)
Josh Scobee (Jan. 3-Oct. 24, 2010)8	EVERA ROTUES 111 PE	Josh Scobee (Sept. 18, 2011 at NYJ)
Josh Scobee (Nov. 13, 2005-Jan. 1, 2006)	EXTRA POINTS MADE	Jason Myers (Nov. 13, 2016 vs. Hou.)
Seth Marler (Sept. 7-Nov. 2, 2003)	Josh Scobee (2004-14)317	Josh Scobee (Oct. 24, 2011 vs. Bal.) 54
Mike Hollis (Dec. 24, 1995-0ct. 13, 1996)		· · · · · · · · · · · · · · · · · · ·
ייותכ ווטננוס (טכנ. בא, בסס-טנו. בס, בסט)	Mike Hollis (1995-2001)239	CONSECUTIVE EXTRA POINTS MADE
	Jason Myers (2015-17)	CONSECUTAL EVINA LOTALS MADE
EVIDA DOINT DEDCENTACE (MIN OF VDA)	Seth Marler (2003)	Mike Hollis (Oct. 22, 1995-Dec. 9, 2001)220
EXTRA-POINT PERCENTAGE (MIN. 25 XPA)	John Carney (2007)	Josh Scobee (Nov. 8, 2009-Jan. 1, 2012)
Seth Marler (2003)100.0	Hayden Epstein (2002)	Josh Scobee (Sept. 12, 2004-Jan. 1, 2006)
Mike Hollis (1995-2001)98.8	Tim Seder (2002)	Josh Scobee (Dec. 16, 2007-Nov. 1, 2009)
Josh Scobee (2004-14)	Danny Boyd (2002)	
Jason Myers (2015-17)86.4	Steve Lindsey (1999-2000)	Josh Scobee (Sept. 10, 2006-Dec. 16, 2007)
003011 Plycis (2013-17)00.4	Richie Cunningham (2002)	Josh Scobee (Sept. 16, 2012-Dec. 22, 2013)
	Meme cuminghum (2002)	Seth Marler (Sept. 7-Dec. 28, 2003)





LONGEST PASS COMPLETIONS

BLAKE BORTLES (Dec. 27, 2015 at N.O.)	90 [.]
Byron Leftwich (Sept. 28, 2003 at Hou.)	
CHAD HENNE (Nov. 18, 2012 at Hou.)	81
BLAKE BORTLÈS (Dec. 13, 2015 vs. Ind.)	
Blaine Gabbert (Sept. 23, 2012 at Ind.)	80
Quinn Gray (Nov. 4, 2007 at N.O.)	80 ⁻
Mark Brunell (Sept. 15, 2002 at K.C.)	79 ⁻
Mark Brunell (Nov. 1, 1998 at Bal.)	78 ⁻
David Garrard (Nov. 21, 2010 vs. Cle.)	75
Mark Brunell (Nov. 9, 1997 vs. K.C.)	

AVG. GAIN PER ATTEMPT (MIN. 200 ATTEMPTS)

Mark Brunell (1995-2003)	7.1
David Garrard (2002-10)	
Quinn Gray (2005-07)	
Byron Leftwich (2003-06)	
Steve Beuerlein (1995)	
BLAKE BORTLES (2014-17)	
CHAD HENNE (2012-17)	
Jonathan Quinn (1998-2001)	
Blaine Gabbert (2011-13)	

PASSING

PASS ATTEMPTS	
Mark Brunell (1995-2003)	2,281
Byron Leftwich (2003-06)	1,344
Blaine Gabbert (2011-13)	777
Steve Beuerlein (1995)	142
Jay Fiedler (1999)	94

TOUCHDOWN PASSES

INTERCEPTIONS THROWN

Mark Brunell (1995-2003)8	
BLAKE BORTLES (2014-17)5	6
David Garrard (2002-10)5	4
Byron Leftwich (2003-06) 3	6
CHAD HENNE (2012-17)2	
Blaine Gabbert (2011-13)2	
Steve Beuerlein (1995)	
Quinn Gray (2005-07)	5
Luke McCown (2009-11)	4
Jonathan Quinn (1998-2001)	
	_

INTERCEPTION % (MIN. 125 ATTEMPTS)

David Garrard (2002-10)	2.37
Mark Brunell (1995-2003)	
Byron Leftwich (2003-06)	2.68
Quinn Gray (2005-07)	
BLAKE BÖRTLES (2014-17)	
CHAD HENNE (2012-17)	2.92
Blaine Gabbert (2011-13)	
, ,	

LONGEST PASSING TOUCHDOWNS

BLAKE BORTLES (Dec. 27, 2015 at N.O.)	
Byron Leftwich (Sept. 28, 2003 at Hou.)	
CHAD HENNE (Nov. 18, 2012 at Hou.)	81
BLAKE BORTLÈS (Dec. 13, 2015 vs. Ind.)	80
Blaine Gabbert (Sept. 23, 2012 at Ind.)	80
Quinn Gray (Nov. 4, 2007 at N.O.)	80
Mark Brunell (Sept. 15, 2002 at K.C.)	79
Mark Brunell (Nov. 1, 1998 at Bal.)	78
Blaine Gabbert (Oct. 9, 2011 vs. Cin.)	74

300-YARD PASSING GAMES

Mark Brunell (1995-2003)	
BLAKE BORTLES (2014-17)	13
David Garrard (2002-10)	
CHAD HENNE (2012-17)	
Byron Leftwich (2003-06)	
Quinn Gray (2003-07)	

400-YARD PASSING GAMES

Mark Brunell	(1995-2003))
--------------	-------------	---

PASS COMPLETIONS

Mark Brunell (1995-2003)	2,184
David Garrard (2002-10)	
BLAKE BORTLÈS (2014-17)	
Byron Leftwich (2003-06)	
CHAD HENNE (2012-17)	513
Blaine Gabbert (2011-13)	
Quinn Gray (2005-07)	
Steve Beuerlein (1995)	71
Jonathan Quinn (1998-2001)	66
Jay Fiedler (1999)	61

CONSECUTIVE GAMES WITH TD PASS

Blake Bortles (Sept. 13-Dec. 27, 2015)	15
Mark Brunell (Oct. 7, 2001-Sept. 15, 2002)	14
Byron Leftwich (Nov. 30, 2003-Oct. 24, 2004)	12
BLAKE BORTLES (Sept. 11-Nov. 27, 2016)	11
Mark Brunell (Oct. 22-Dec. 23, 2000)	9
David Garrard (Dec. 17, 2006-0ct. 14, 2007)	8
Byron Leftwich (Sept. 25-Nov. 20, 2005)	8
Mark Brunell (Oct. 19-Dec. 7, 1997)	8
Mark Brunell (Sept. 17-Nov. 12, 1995)	8
Two players tied	

CONSECUTIVE GAMES WITH NO INTS

David Garrard (Sept. 9-Nov. 25, 2007)	8
David Garrard (Dec. 11, 2005-Nov. 5, 2006)	6
Mark Brunell (Oct. 11-Nov. 14, 1999)	5
Mark Brunell (Dec. 1, 1996-Sept. 22, 1997)	5
Several players tied	4

CONSECUTIVE PASSES WITH NO INTS

David Garrard (Sept. 9-Nov. 25, 2007)	209
David Garrard (Dec. 4, 2005-Nov. 12, 2006)	175
Mark Brunell (Nov. 24, 1996-Sept. 28, 1997)	172
David Garrard (Nov. 22-Dec. 17, 2009)	155
Mark Brunell (Oct. 3-Nov. 21, 1999)	148

PASSER RATING (MIN. 200 ATTEMPTS)

David Garrard (2002-10)	85.8
Mark Brunell (1995-2003)	85.4
Byron Leftwich (2003-06)	
BLAKE BORTLES (2014-17)	80.4
CHAD HENNE (2012-17)	
Blaine Gabbert (2011-13)	66.4

COMPLETION % (MIN. 125 ATTEMPTS)

David Garrard (2002-10)	61.64
Mark Brunell (1995-2003)	
BLAKE BORTLES (2014-17)	
Byron Leftwich (2003-06)	
CHAD HENNE (2012-17)	57.71
Quinn Gray (2005-07)	
Blaine Gabbert (2011-13)	53.28
Jonathan Quinn (1998-2001)	52.80
Steve Beuerlein (1995)	50.00
• •	








RUSHING



KUSHING YAKUS	
Fred Taylor (1998-2008)	11,271
Maurice Jones-Drew (2006-13)	8,071
James Stewart (1995-99)	
Mark Brunell (1995-2003)	
David Garrard (2002-10)	1,746
Stacey Mack (1999-2002)	1,498
T.J. YELDON (2015-17)	1,368
Natrone Means (1996-97)	1,330
Denard Robinson (2013-16)	
Rashad Jennings (2009-12)	944

CONSECUTIVE GAMES WITH RUSHING TD

Maurica James Draw (New 12 Dec 21 2006)	
Maurice Jones-Drew (Nov. 12-Dec. 31, 2006)	
Maurice Jones-Drew (Oct. 18-Nov. 22, 2009)	. !
Maurice Jones-Drew (Nov. 11-Dec. 2, 2007)	
Fred Taylor (Dec. 3-23, 2000)	. 4
Fred Taylor (Dec. 13, 1999-Jan. 2, 2000)	. 4
James Stewart (Nov. 21-Dec. 13, 1999)	. 4
Fred Taylor (Nov. 1-22, 1998)	
Natrone Means (Nov. 9-30, 1997)	
,	



RUSHING ATTEMPTS

Fred Taylor (1998-2008) Maurice Jones-Drew (2006-13)	
lames Stewart (1995-99)	
Mark Brunell (1995-2003)	
Natrone Means (1996-97)	39
David Garrard (2002-10)	38
Stacey Mack (1999-2002)	37
T.J. YELDON (2015-17)	33
Greg Jones (2004-12)	27
Denard Robinson (2013-16)	26

RUSHING AVERAGE (MIN. 100 ATTEMPTS)

8
17
54
9
7
21
)5
)3
)2

LONGEST RUNS FROM SCRIMMAGE

LEONARD FOURNETTE (Oct. 8, 2017 at Pit.).	90t
Maurice Jones-Drew (Nov. 1, 2009 at Ten.)	80t
Fred Taylor (Dec. 9, 2007 vs. Car.)	80t
Maurice Jones-Drew (Nov. 1, 2009 at Ten.)	79t
Fred Taylor (Oct. 12, 1998 vs. Mia.)	77t
Fred Taylor (Oct. 14, 2007 vs. Hou.)	76
Fred Taylor (Dec. 10, 2006 vs. Ind.)	76
LEONARD FOURNETTE (Oct. 15, 2017 vs. LAR) 75t

LONGEST RUSHING TDs

EONARD FOURNETTE (Oct. 8, 2017 at Pit.)	90
Maurice Jones-Drew (Nov. 1, 2009 at Ten.)	80
red Taylor (Dec. 9, 2007 vs. Car.)	80
Maurice Jones-Drew (Nov. 1, 2009 at Ten.)	79
red Taylor (Oct. 12, 1998 vs. Mia.)	77
EONARD FOURNETTE (Oct. 15, 2017 vs. LAR)	75

RUSHING TOUCHDOWNS

Maurice Jones-Drew (2006-13)	68
Fred Taylor (1998-2008)	62
James Štewart (1995-99)	
Stacey Mack (1999-2002)	
David Garrard (2002-10)	
Mark Brunell (1995-2003)	
Natrone Means (1996-97)	
Greg Jones (2004-12)	
Byron Leftwich (2003-06)	
Several players tied	

200-YARD RUSHING GAMES

Erod	Taylor	(1998-2008)	
rieu	Taytor	(1990-2000)	

100-YARD RUSHING GAMES

Fred Taylor (1998-2008)	47
Maurice Jones-Drew (2006-13)	27
James Stewart (1995-99)	
LEONARD FOURNETTE (2017)	3
T.J. YELDON (2015-17)	3
Stacey Mack (1999-2002)	
Denard Robinson (2013-16)	2
Rashad Jennings (2009-12)	
Greg Jones (2004-12)	

CONSECUTIVE 100-YARD GAMES

Fred Taylor (Oct. 16-Dec. 17, 2000)
Maurice Jones-Drew (Oct. 31-Dec. 12, 2010)
Fred Taylor (Nov. 25-Dec. 23, 2007)
Maurice Jones-Drew (Dec. 15, 2011-Jan. 1, 2012)
Fred Taylor (Nov. 14-28, 2004)
Fred Taylor (Nov. 23-Dec. 7, 2003)
Stacey Mack (Dec. 16-30, 2001)



E PA

RECEIVING

Jimmy Smith (1995-2005) 862 Keenan McCardell (1996-2001) 499 MARCEDES LEWIS (2006-17) 361 Maurice Jones-Drew (2006-13) 335 Fred Taylor (1998-2008) 286 Kyle Brady (1999-2006) 241 ALLEN ROBINSON (2014-17) 202 Pete Mitchell (1995-2002) 191 Reggie Williams (2004-08) 189 ALLEN HURNS (2014-17) 179

RECEPTIONS

CONSECUTIVE GAMES WITH RECEPTION

Jimmy Smith (Oct. 29, 1995-Dec. 17, 2000)	86
Jimmy Smith (Sept. 9, 2001-Jan. 1, 2006)	76
Maurice Jones-Drew (Dec. 10, 2006-Dec. 19, 2010)	65
Keenan McCardell (Dec. 28, 1998-Jan. 6, 2002)	49
Keenan McCardell (Sept. 1, 1996-Dec. 13, 1998)	45
ALLEN ROBINSON (Sept. 7, 2014-Sept. 10, 2017)	43
ALLEN HURNS (Sept. 7, 2014-Oct. 27, 2016)	38
MARCEDES LEWIS (Sept. 12, 2010-Sept. 9, 2012)	. 32
Ernest Wilford (Dec. 26, 2004-Dec. 3, 2006)	30

RECEIVING YARDS

Jimmy Smith (1995-2005)	12,287
Keenan McCardell (1996-2001)	6,393
MARCEDES LEWIS (2006-16)	4,338
Maurice Jones-Drew (2006-13)	2,873
ALLEN ROBINSON (2014-17)	2,848
Kyle Brady (1999-2006)	
Fred Taylor (1998-2008)	2,361
Cecil Shorts III (2011-14)	2,343
Reggie Williams (2004-08)	
Matt Jones (2005-08)	2,153

CONSECUTIVE GAMES WITH REC. TD

ALLEN HURNS (Sept. 27-Nov. 15, 2015)
Julius Thomas (Nov. 19-Dec. 13, 2015)
Cecil Shorts III (Nov. 8-Dec. 2, 2012) 4 Reggie Williams (Dec. 9-30, 2007) 4 Several players tied 3

*An active streak

RECEIVING TOUCHDOWNS

Jimmy Smith (1995-2005)	67
MARCEDES LEWIS (2006-17)	32
Keenan McCardell (1996-2001)	30
ALLEN ROBINSON (2014-17)	22
ALLEN HURNS (2014-17)	
Reggie Williams (2004-08)	
Ernest Wilford (2004-10)	15
Matt Jones (2005-08)	15
Mike Sims-Walker (2008-11)	14
Kyle Brady (1999-2006)	

YARDS PER RECEPTION (MIN. 100 RECEPTIONS)

ALLEN HURNS (2014-17)	14.30
Jimmy Smith (1995-2005)	
ALLEN ROBINSON (2014-17)	14.10
Ernest Wilford (2004-10)	
Mike Sims-Walker (2008-11)	13.49
Cecil Shorts III (2011-14)	13.31
Matt Jones (2005-08)	
Keenan McCardell (1996-2001)	
Willie Jackson (1995-97)	



RECEIVING

200-YARD RECEIVING GAMES





Elec.	Seril.
T	出

Jimmy Smith (1995-2005)	2
100-YARD RECEIVING GAMES	
Dimmy Smith (1995-2005)	19 8 8
Cecil Shorts III (2011-14)	6 6

Several players tied......2 LONGEST RECEPTIONS ALLEN ROBINSON (Dec. 27, 2015 at N.O.) 90t Troy Edwards (Sept. 28, 2003 at Hou.)84t Justin Blackmon (Nov. 18, 2012 at Hou.)81t ALLEN HURNS (Dec. 13, 2015 vs. IND.) 80t Cecil Shorts III (Sept. 23, 2012 at Ind.).....80t Reggie Williams (Nov. 4, 2007 at N.O.)80t Patrick Johnson (Sept. 15, 2002 at K.C.)79t

CONSECUTIVE 100-YARD GAMES	
Jimmy Smith (Oct. 24-Nov. 14, 2004)	3 3 3 3 3
LONGEST DECENTING TO	_

LONGEST RECEIVING TDs		
ALLEN ROBINSON (Dec. 27, 2015 at N.O.)	90	
Troy Edwards (Sept. 28, 2003 at Hou.)	84	
Justin Blackmon (Nov. 18, 2012 at Hou.)	81	
ALLEN HURNS (Dec. 13, 2015 vs. IND.)	80	
Cecil Shorts III (Sept. 23, 2012 at Ind.)	80	
Reggie Williams (Nov. 4, 2007 at N.O.)	80	
Patrick Johnson (Sept. 15, 2002 at K.C.)	79	
Fred Taylor (Nov. 1, 1998 at Bal.)	78	
Jason Hill (Òct. 9, 2011 vs. Cin.)		



YARDAGE

SCRIMMAGE YARDS	
red Taylor (1998-2008)	13,632
limmy Smith (1995-2005)	
Maurice Jones-Drew (2006-13)	10,944
Keenan McCardell (1996-2001)	6,393
MARCEDES LEWIS (2006-17)	4,289
lames Stewart (1995-99)	3,804
ALLEN ROBINSON (2014-17)	2,848
(yle Brady (1999-2006)	2,500
Reggie Williams (2004-08)	2,366
Cecil Shorts III (2011-14)	2,339

ALL-PURPOSE YARDS Maurice Jones-Drew (2006-13)......13,110 James Stewart (1995-99) 3,793 Reggie Barlow (1996-2000) 3,687 Mike Thomas (2009-12) 3,276 ALLEN ROBINSON (2014-17)2,848



PUNTING

PUNTS BRAD NORTMAN (2016-17)113 Nick Harris (2011)......72 Mark Royals (2003)45 Matt Turk (2011)......27 Steve Weatherford (2008)......21

LONGES	ST PUNTS	
	9 at N.Y. Jets)	
BRAD NORTMAN (Oct. 2, 2	2016 vs. INd.) 7	78
Adam Podlesh (Oct. 28, 20	007 at T.B.)	7 (
Chris Hanson (Nov. 20, 200	05 at Ten.)	74
	vs. Det.)	
	4 at Bal.)6	
	004 at Buf.)6	
	s, 2016 at Hou.)6	
BRAD NORTMAN (Sept. 11		
	4 vs. N.Y. Giants)	
	1, 2016 vs. G.B.) 6	
	12 at Ind.)6	
	2 vs. N.E.)	
Bryan Anger (Nov. 25, 201)	2 vs. Ten.)6	5!
Bryan Anger (Oct. 7, 2012	vs. Chi.)	5!
	vs Ton)	

PUNT YARDS

Bryan Barker (1995-2000)	19 849
Chris Hanson (2001-06)	
Bryan Anger (2012-15)	
Adam Podlesh (2007-10)	
BRAD NORTMAN (2016-17)	
Nick Harris (2011)	
Mark Royals (2003)	1,852
Matt Turk (2011)	
Steve Weatherford (2008)	915

INSIDE THE 20 (MIN. 100 PUNTS)

Bryan Barker (1995-2000)	151
Chris Hanson (2001-06)	
,	
Bryan Anger (2011-15)	
Adam Podlesh (2007-10)	75
· · · · · · · · · · · · · · · · · · ·	



GROSS AVERAGE (MIN. 100 PUNTS)

Kyle Brady (1999-2006) 2,567

Bryan Anger (2012-15)	46.8
BRAD NORTMAN (2016-17)	
Bryan Barker (1995-2000)	
Chris Hanson (2001-06)	42.9

NET AVERAGE (MIN. 100 PUNTS)

Bryan Anger (2012-15)	40.5
BRAD NORTMAN (2016-17)39.6
Adam Podlesh (2007-10)	
Bryan Barker (1995-2000)	37.2

CONSECUTIVE PUNTS WITHOUT BLOCK

Bryan Barker (1995-2000)	456
Adam Podlesh (2007-10)	
Chris Hanson (2001-03)	168

FEWEST TOUCHBACKS (MIN. 100 PUNTS)

BRAD NORTMAN (2016-17)	10
Adam Podlesh (2007-10)	
Bryan Anger (2012-15)	
Bryan Barker (1995-2000)	
,	

	KICKOFF RETURN	S
Deji Karim Brian Withe Reggie Barl Jordan Tod Willie Jacks David Allen Derrick Win Elvis Josep	nes-Drew (2006-13)	
	LONGEST KICKOFF RET	TIIRNS
Maurice Jor Alvis Whitte Elvis Josep Maurice Jor	EE (Dec. 18, 2016 at Ho nes-Drew (Nov. 4, 2007 at ed (Dec. 26, 1999 at Ten. h (Nov. 18, 2001 at Pit.). nes-Drew (Dec. 10, 2006 v ow (Dec. 7, 1997 vs. N.E.	: N.O.)100t)98t 85t vs. Ind.)93t
	PUNT RETURN YAR	DS
Alvin Pearn Mike Thoma David Allen RASHAD GI Ace Sander Chris Hudso	low (1996-2000)	



KICKOFF RETURN YARDS

RETURNS

Maurice Jones-Drew (2006-12)	
leji Karim (2010-11) Irian Witherspoon (2008-09)	
ordan Todman (2012-14)	1,76
leggie Barlow (1996-2000)	
Villie Jackson (1995-97)	
Perrick Wimbush (2005-06)	
Pavid Allen (2003-04)	
lvis Joseph (2001-02)	
hyrone Stith (2000)	78!

KICK RETURN AVERAGE (MIN. 50 RETURNS)

Maurice Jones-Drew (2006-13)	26.00
Jordan Todman (2012-14)	25.91
Deji Karim (2010-11)	24.68
Brian Witherspoon (2008-09)	
Reggie Barlow (1996-2000)	
Willie Jackson (1995-97)	
David Allen (2003-04)	

PUNT RETURN AVERAGE (MIN. 25 RETURNS)

Bobby Shaw (2002)	12.40
David Allen (2003-04)	
RASHAD GREENE SR. (2015-17)	11.08
Chris Hudson (1995-98)	10.88
Reggie Barlow (1996-2000)	10.83
Jermaine Lewis (2003-04)	9.71
Alvin Pearman (2005-08)	8.56
Damon Gibson (2001-02)	
Mike Thomas (2009-12)	
Dennis Northcutt (2007-08)	

PUNT RETURN TOUCHDOWNS

Reggie Barlow (1996-2000)	2
JAYDON MICKENS (2017)	
RASHAD GREENE (2015-17)	1
Mike Thomas (2009-12)	
Bobby Shaw (2002)	

KICKOFF RETURN TOUCHDOWNS

Maurice Jones-Drew (2006-11)	2
MARQISE LEE (2014-2017)	1
Derrick Wimbush (2005-06)	
Jimmy Smith (1995-2005)	
Elvis Joseph (2001-02)	1
Alvis Whitted (1998-2001)	
Reggie Barlow (1996-2000)	



PUNT RETURNS

Reggie Barlow (1996-2000)	
Alvin Pearman (2005-08)	. 81
Mike Thomas (2009-12)	. 75
Ace Sanders (2013-14)	. 57
David Allen (2003-04)	. 42
RASHAD GRÈENE SR. (2015-17)	
Damon Gibson (2001-02)	
Chris Hudson (1995-98)	. 32
Dennis Northcutt (2007-08)	. 31
Jermaine Lewis (2003-04)	. 28
Bobby Shaw (2002)	. 2!

LONGEST PUNT RETURNS

Reggie Barlow (Sept. 13, 1998 vs. K.C.)	. 85
Mike Thomas (Dec. 18, 2010 at Ind.)	. 78
Reggie Barlow (Nov. 21, 1999 vs. N.O.)	. 74
RASHAD GREENE SR. (Dec. 13, 2015 vs. Ind.)	.73
Bobby Shaw (Oct. 6, 2002 vs. Phi.)	. 69
JAYDON MICKENS (Nov. 5, 2017 vs. Cin.)	.63
Rashad Greene (Nov. 19, 2015 vs. Ten.)	6



DEFENSE

INTERCEPTIONS

Rashean Mathis (2003-12)	30
Aaron Beasley (1996-2001)	15
Donovin Darius (1998-2006)	14
Derek Cox (2009-12)	12
PAUL POSLUSZNY (2011-17)	11
Mike Peterson (2003-08)	8
Chris Hudson (1995-98)	8
Reggie Nelson`(2007-09)	
Deon Grant (2004-06)	7
Marlon McCrèe (2001-03)	
Jason Craft (1999-2003)	

LONGEST INTERCEPTION RETURNS

Aaron Beasley (Sept. 12, 1999 vs. S.F.)	93
Rashean Mathis (Oct. 5, 2008 vs. Pit.)	72
TASHAUN GIPSON (Sept. 10, 2017 at Hou.) .	67
Rashean Mathis (Sept. 21, 2008 at Ind.)	61
PAUL POSLUSZNY (Oct. 13, 2013 at Den.)	59
Dwayne Gratz (Dec. 28, 2014 at Hou.)	55
Rashean Mathis (Nov. 5, 2006 vs. Ten.)	5
Scott Starks (Nov. 5, 2006 vs. Ten.)	55

CONSECUTIVE GAMES WITH INT

Brian Williams (Oct. 14-Nov. 11, 2007)	
Geno Hayes (Dec. 5-15, 2013)	
Derek Cox (Oct. 7-21, 2012)	
Morgan Trent (Dec. 24, 2011-Jan. 1, 2012)	
Rashean Mathis (Dec. 31, 2006-Sept. 9, 2007)	
Gerald Sensabaugh (Dec. 3-10, 2006)	
Rashean Mathis (Sept. 10-18, 2006)	
Rashean Mathis (Oct. 16-30, 2005)	
Donovin Darius (Nov. 21-28, 2004)	
Mike Peterson (Nov. 23-30, 2003)	
Marlon McCree (Dec. 1-8, 2002)	
Marlon McCree (Nov. 10-17, 2002)	2
Donovin Darius (Oct. 31-Nov. 7, 1999)	
Chris Hudson (Sept. 20-27, 1998)	
Chris Hudson (Nov. 2-9, 1997)	
James Williams (Nov. 26-Dec. 3, 1995)	

INTs RETURNED FOR TOUCHDOWN

Rashean Mathis (2003-12)	3
	2
	.) 2
Several players tied	1



DEFENSE

TACKLES




SACKS	
Tony Brackens (1996-2003)	55.0
Joel Smeenge (1995-2000)	
John Henderson (2002-09)	29.0
Paul Spicer (2001-08)	28.5
Kevin Hardy (1996-2001)	
Gary Walker (1999-2001)	22.5
Marcus Stroud (2001-07)	22.0
CONSECUTIVE GAMES WITH SAC	:K
Tony Brackens (Nov. 11-Dec. 30, 2001)	8
YANNICK NGAKOUE (Sept. 18-Oct. 16, 201	
Gary Walker (Oct. 18-Nov. 11, 2001)	4

Daryl Smith (2004-12)	1,089
PAUL POSLUSZNY (2011-17)	
Donovin Darius (1998-2006)	858
Mike Peterson (2003-08)	83
Kevin Hardy (1996-2001)	
John Henderson (2002-09)	563
Rashean Mathis (2003-12)	554
Akin Ayodele (2002-05)	489



TAKEAWAYS

Rashean Mathis (2003-12)	35
Oonovin Darius (1998-2006)	
Tony Brackens (1996-2003)	18
Aaron Beasley (1996-2001)	18



FUMBLES





FUMBLES	
Mark Brunell (1995-2003)	51
David Garrard (2002-10)	
BLAKE BORTLÈS (2014-17)	33
Fred Taylor (1998-2008)	25
Byron Leftwich (2003-06)	
Maurice Jones-Drew (2006-13)	22
Blaine Gabbert (2011-13)	
	—

Naron Beasley (Nov. 8, 1998 vs. Cin.)	90t
Oonovin Darius (Nov. 1, 1998 at Bal.)	
Daryl Smith (Oct. 14, 2007 vs. Hou.)	
linsley Battles (Dec. 3, 2001 vs. G.B.)	
DANTE FOWLER JR. (Sept. 10, 2017 at Hou.)	

FORCED FUMBLES

Tony Brackens (1996-2003)
Daryl Smith (2004-12)
Joel Smeenge (1995-2000)
Aaron Beasley (1996-2001)
Kevin Hardy (1996-2001)
Marcus Stroud (2001-07)
Donovin Darius (1998-2006)
Akin Ayodele (2002-05)

OPPONENT FUMBLE RECOVERIES

Tony Brackens (1996-2003)	13
Donovin Darius (1998-2006)	
Fernando Bryant (1999-2003)	6
Kevin Hardy (1996-2001)	
Bryan Schwartz (1995-99)	
Travis Davis (1995-98)	6



BLOCKS



BLOCKED FIELD GOALS

Marcus Stroud (2001-07)	2
Clyde Simmons (1996-97)	2
Tyson Alualu (2010-16)	
Chris Clemons (2014-15)	
Rashean Mathis (2003-10)	1
John Henderson (2002-09)	1

BLOCKED PUNTS

Donovin Darius (1998-2006)	2
Dave Thomas (1995-99)	2
	_

BLOCKED FIELD GOAL RETURNS

ınrıs H	udson	(Sept.	22,	199	/ V	s.	P1t.,)	• • • • •		• • • •	••••	1
4ickey	Washir	ngton	(Dec.	. 1,	19	96	VS.	Cin.	.)	••••	• • • •	••••	1

BLOCKED EXTRA POINTS

Sen'Derrick Marks (Nov. 20, 2016 at Det.)	. 1
Tony Brackens (Oct. 5, 1997 vs. Cin.)	
Clyde Simmons (Sent 22 1996 at N.F.)	

BLOCKED PUNT RETURNS

Mike Harris (Dec. 30, 2012 at Ten.)	. 1
Zach Potter (Dec. 15, 2011 at Atl.)	
Alvis Whitted (Nov. 1, 1998 at Bal.)	
Jimmy Smith (Dec. 3, 1995 at Den.)	. 1

		SCORING			
POINTS		TOUCHDOWNS		FIELD GOALS	
Mike Hollis (1997)	134	Fred Taylor (1998)	17	Mike Hollis (1999)	3
Mike Hollis (1999)		Maurice Jones-Drew (2009)		Mike Hollis (1997)	
Josh Scobee (2006)		Maurice Jones-Drew (2006)		Mike Hollis (1996)	
Mike Hollis (1996)		ALLEN ROBINSON (2015)		JASON MYERS (2016)	
Jason Myers (2016)		Maurice Jones-Drew (2008)		JASON MYERS (2015)	
Jason Myers (2015)		Fred Taylor (2000)		Josh Scobee (2006)	
Mike Hollis (1998)		James Štewart (1999)		Josh Scobee (2012)	2
Josh Scobee (2010)		Maurice Jones-Drew (2011)	11	Josh Scobee (2000)	
Josh Scobee (2005)	107	Several players tied	10	Mike Hollis (2000)	2
FIELD GOAL % (MIN. 25	ATTEMPTS)			EXTRA POINTS	
Mike Hollis (2000)	92.3	95 10	1200	Mike Hollis (1998)	4
Josh Scobee (2013)		TOPE STORE		Josh Scobee (2010)	
Josh Scobee (2011)		EE OF	COD TO	Josh Scobee (2006)	
Josh Scobee (2012)				Mike Hollis (1997)	4
JASON MYERS (2015)				Josh Scobee (2005)	3
Mike Hollis (1997)			T	Mike Hollis (1999)	
Mike Hollis (1996)	83.3			Josh Scobee (2008)	
Mike Hollis (1999)	81.6	a l		Mike Hollis (2000)	
Josh Scobee (2006)				JASON MYERS (2015)	
Mike Hollis (1998)	80.8			Several players tied	3
		PASSING			
PASSING YARDS		PASS ATTEMPTS		PASS COMPLETION	15
BLAKE BORTLES (2015)		BLAKE BORTLES (2016)	625	BLAKE BORTLES (2016)	36
Mark Brunell (1996) *Led NFL*		BLAKE BORTLES (2015)	606	BLAKE BORTLES (2015)	35
BLAKE BORTLES (2016)		Mark Brunell (1996)		Mark Brunell (1996)	
Mark Brunell (2000)		David Garrard (2008)		David Garrard (2008)	33
David Garrard (2008)		David Garrard (2009)		David Garrard (2009)	
David Garrard (2009)		Mark Brunell (2000)		Mark Brunell (2000)	
Mark Brunell (2001)		Chad Henne (2013)		Chad Henne (2013)	
Mark Brunell (1997)		BLAKE BORTLES (2014)		Mark Brunell (2001)	
Chad Henne (2013) Mark Brunell (1999)		Mark Brunell (2001) Mark Brunell (1999)		BLAKE BORTLES (2014) Byron Leftwich (2004)	
TOUCHDOWN PASS		INTERCEPTIONS		INTERCEPTION % (MIN. 30	•
BLAKE BORTLES (2015)		Mark Brunell (1996)		David Garrard (2007)	
BLAKE BORTLES (2016)		BLAKE BORTLES (2015)		Mark Brunell (1997)	
David Garrard (2010)		BLAKE BORTLES (2014)		Byron Leftwich (2005) Mark Brunell (2002)	
Mark Brunell (2000) Mark Brunell (1998)		BLAKE BORTLES (2016)		David Garrard (2009)	
Mark Brunell (2001)		David Garrard (2010)		Mark Brunell (1995)	
Mark Brunell (1996)		Chad Henne (2013)		Mark Brunell (1999)	2.0
David Garrard (2007)		Mark Brunell (2000)		Byron Leftwich (2004)	
Mark Brunell (1997)		David Garrard (2008)		David Garrard (2008)	
Mark Brunell (2002)		Mark Brunell (2001)		Mark Brunell (1998)	
COMPLETION % (MIN. 300	ATTEMPTS\	PASSER RATING (MIN. 300 A	TTEMPTS\	AVG. GAIN PER ATTEMPT (MI	N 300 ATTEMPTS)
	•				
David Garrard (2010)		David Garrard (2007)		Mark Brunell (1996) *Led NFL*	
David Garrard (2007)		Mark Brunell (1997)		David Garrard (2007)	
Mark Brunell (1996)		David Garrard (2010)		Mark Brunell (1997)	
David Garrard (2008)		Mark Brunell (1998)		David Garrard (2010)	
Mark Brunell (2001) David Garrard (2009)		Byron Leftwich (2005)BLAKE BORTLES (2015)		Mark Brunell (1998) BLAKE BORTLES (2015)	
Mark Brunell (2000)		Mark Brunell (2002)		Mark Brunell (2000)	
Mark Brunell (1997)		Mark Brunell (2001)		Byron Leftwich (2005)	
Chad Henne (2013)		Mark Brunell (2001)		Mark Brunell (2001)	
Byron Leftwich (2004)		Mark Brunell (1996)		David Garrard (2009)	
		mark Dianett (1330)	04.0	Pavia Janaia (CUU7)	0.97
400-YARD PASSING G	AMEC	300-YARD PASSING GA	MEC		

 Blake Bortles (2015)
 6

 Mark Brunell (1996)
 6

 BLAKE BORTLES (2016)
 5

 Several players tied
 3

Mark Brunell (1996)2

06 72 99 91 24 14 23 02 46
67 39 96 79 71 68 63 60 58

RUSHING



RUSHING ATTEMPTS	
Fred Taylor (2003)	
Maurice Jones-Drew (2009)	312
Maurice Jones-Drew (2010)	
Fred Taylor (2002)	287
Fred Taylor (2004)	260
James Stewart (1999)	

KOZHING IOOCHDOWNZ	
Maurice Jones-Drew (2009)	
Fred Taylor (1998)	
Maurice Jones-Drew (2006)	1
James Stewart (1999)	
Maurice Jones-Drew (2008)	
Fred Taylor (2000)	
Maurice Jones-Drew (2007)	
Stacey Mack (2002)	
Stacey Mack (2001)	
Natrone Means (1997)	

150 ATTEMPTS)	
5.67	
5.39	
4.96	
4.79	
4.71	
4.68	
4.63	
4.60	
4.60	
4.58	
-	

1	

200-YARD RUSHING GAMES

Fred Taylor (2000).....1

100-YARD RUSHING GAMES Fred Taylor (2000).....9 Maurice Jones-Drew (2010)7 Fred Taylor (2003)......7 Maurice Jones-Drew (2011)6 Fred Taylor (2007).....5 Fred Taylor (2004).....5 Fred Taylor (2002).....5 Fred Taylor (2006).....4



RECEIVING



116 112 94 93 91 85 85 85 83
112 94 93 91 85 85 83
94 93 85 85 83
91 85 85 83
85 85 83 82
85 83 82
85 83 82
83 82
82
80
14
10
10
10
8
8
8

200-YARD RECEIVING GAMES Justin Blackmon (2012).....1 Jimmy Smith (1999)...... Keenan McCardell (1996).....1

RECEIVING YARDS

Jimmy Smith (1999)ALLEN ROBINSON (2015)	
Jimmy Smith (2001)	
Jimmy Smith (1997)	
Jimmy Smith (1996)	
Jimmy Smith (2000)	
Keenan McCardell (2000)	
Jimmy Smith (1998)	
Jimmy Smith (2004)	
Keenan McCardell (1997)	1,164
Keenan McCardell (1996)	
Keenan McCardell (2001)	1,110
ALLEN HURNS (2015)	1,031
Jimmy Smith (2002)	1,027
Jimmy Smith (2005)	1,023

YARDS PER RECEPTION (MIN. 50 RECEPTIONS)

Cecil Shorts III (2012)	17.80
ALLEN ROBINSON (2015)	17.50
Jimmy Smith (1997)	
ALLEN HURNS (2015)	16.11
Jimmy Smith (2004)	
Jimmy Smith (1998)	15.15
Jimmy Smith (1996)	14.99



100-YARD RECEIVING GAMES

Jimmy Smith (1999)	9
ALLEN ROBINSON (2015)	6
Jimmy Smith (2001)	6
Jimmy Smith (1997)	6
Keenan McCardell (2000)	5
Jimmy Smith (2000)	
Jimmy Smith (1998)	

YARDAGE

SCRIMMAGE YARDS Maurice Jones-Drew (2010)1,641 Jimmy Smith (1999)......1,636 ALLEN ROBINSON (2015)1,400

ALL-PURPOSE YARDS

Maurice Jones-Drew (2006)	2,250
Maurice Jones-Drew (2007)	2,014
Maurice Jones-Drew (2011)	1,964
Fred Taylor (2003)	1,942
Maurice Jones-Drew (2009)	1,881
Maurice Jones-Drew (2008)	1,739
Fred Taylor (2002)	1,722
Fred Taylor (1998)	1,653
Maurice Jones-Drew (2010)	1,641
Fred Taylor (2000)	1,638





PUNTING



LOMIS		
Bryan Anger (2013) Bryan Anger (2014) Bryan Anger (2012) Bryan Barker (1998) Chris Hanson (2004) Chris Hanson (2005) Chris Hanson (2001) Bryan Barker (1995) Chris Hanson (2002) Bryan Anger (2015)	94 91 85 84 82 82 82 81	
THE PART OF THE PA		
INSIDE THE 20 (MIN. 50 PUNTS)		
Chris Hanson (2005)	32 31 31 29 28	
TOUCHBACKS (MIN. 50 PUNTS)		
TOUCHDACKS (MIN. 50 FUNIS)		
Adam Podlesh (2007) Bryan Anger (2015) Several players tied	4	

The state of the s
JAGUARA

GROSS AVERAGE (MIN. 50 PUNTS)		
	Bryan Anger (2012) *NFL rookie record*	47.8
	Bryan Anger (2014)	
	BRAD NORTMAN (2016)	46.6
	Bryan Anger (2015)	46.3
	Bryan Anger (2013)	
	Bryan Barker (1998)	45.0
	Bryan Barker (1997)	44.9

NET AVERAGE (MIN. 50 PUNTS)		
Bryan Anger (2012) *NFL rookie record*	40.	
Bryan Anger (2013)	40.	
Bryan Anger (2014)	39.	
BRAD NORTMAN (2016)	39.	
Bryan Anger (2015)		
Adam Podlesh (2010)	39.	
Bryan Barker (1997)	38.	

RETURNS

KICKOFF RETURNS	
Brian Witherspoon (2008)	52
Deji Karim (2010)	50
David Allen (2003)	41
Derrick Wimbush (2005)	39
Jordan Todman (2014)	38
Shyrone Stith (2000)	
Willie Jackson (1997)	32
Maurice Jones-Drew (2007)	31
Maurice Jones-Drew (2006)	31
Reggie Barlow (1998)	30

KICKOFF RETURN YARDS		
Brian Witherspoon (2008)	1,250	
Deji Karim (2010)	1,248	
Jordan Todman (2014)	972	
Derrick Wimbush (2005)	95	
Maurice Jones-Drew (2006)	860	
David Allen (2003)	83	
Maurice Jones-Drew (2007)	81	
Shyrone Stith (2000)	78	
Reggie Barlow (1998)	747	
Jordan Todman (2013)		

KICKOFF RETURN TOUCHDOWNS	
MARQISE LEE (2016)	. :
Maurice Jones-Drew (2007)	
Several players tied	. :

KICKOFF RETURN AVERAGE (MIN. 25 RETURNS)	
Maurice Jones-Drew (2006)	27.74
Jordan Todman (2013)	27.38
Maurice Jones-Drew (2007)	26.16
Jordan Todman (2014)	
Deji Karim (2010)	24.96
Reggie Barlow (1998)	24.90
Mike Thomas (2009)	24.77
Derrick Wimbush (2005)	24.49

PUNT RETURNS	
Alvin Pearman (2005) Reggie Barlow (1998) Damon Gibson (2001) Reggie Barlow (1999) Reggie Barlow (1997) Mike Thomas (2010) Ace Sanders (2014) Chris Hudson (2006) Chris Hudson (1996) Reggie Barlow (2000)	43 38 36 34 32 32

PUNT RETURN YAR	DS
Reggie Barlow (1998)	555
Reggie Barlow (1999)	
Reggie Barlow (1997)	
Alvin Pearman (2005)	
Mike Thomas (2010)	
Chris Hudson (1996)	348
Damon Gibson (2001)	
David Allen (2003)	
Bobby Shaw (2002)	310
Rashad Greene (2015)	301

Chris Hudson (2006) Chris Hudson (1996) Reggie Barlow (2000)	3
PUNT RETURN AVERAGE (MIN. 15 F	RETURNS)
RASHAD GREENE SR. (2015)	•
Reggie Barlow (1998)	12.9
Bobby Shaw (2002)	
David Allen (2003)	
Reggie Barlow (1997)	
Brian Witherspoon (2008)	
Reggie Barlow (1999)	
Chris Hudson (1996)	
Mike Thomas (2010)	
Desmond Howard (1995)	

PUNT RETURN TOUCHDOWNS
JAYDON MICKENS (2017)
RASHAD GREENE SR. (2015)
Mike Thomas (2010)
Bobby Shaw (2002)
Reggie Barlow (1999)
Reggie Barlow (1998)
· ,



DEFENSE



INTERCEPTIONS	
Rashean Mathis (2006) Marlon McCree (2002) Aaron Beasley (1999) Reggie Nelson (2007) Rashean Mathis (2005) Donovin Darius (2004) Deon Figures (1997) Several players tied	6 5 5 5 5
, 3	

INTs RETURNED FOR TOUCHDOV	VN	
Rashean Mathis (2008)	2	
SACKS		
Tony Brackens (1999)	12.0	
Tony Brackens (2001)		
Kevin Hardy (1999)		
Calais Campbell (2017)		
Bobby McCray (2006)	10.0	
Gary Walker (1999)	10.0	

IACKLES		
PAUL POSLUSZNY (2012)	231	
Hardy Nickerson (2001)		
Russell Allen (2012)	201	
PAUL POSLUSZNY (2011)		
Mike Peterson (2005)		
Wali Rainer (2002)	188	
Kevin Hardy (1998)	186	
Mike Peterson (2004)		



DEFENSE & FUMBLES



IAKEAWAYS	
Donovin Darius (2004)	8 6
FORCED FUMBLES	
Tony Brackens (1999) Tony Brackens (1997) Tony Brackens (2001) Tony Brackens (1996)	6

FUMBLES	
BLAKE BORTLES (2015)	14
Blaine Gabbert (2011)	
David Garrard (2009)	
Mark Brunell (1996)	13
David Garrard (2010)	
Byron Leftwich (2003)	

OPPONENT FUMBLE RECOVERIES Donovin Darius (2004).....4 Bryan Schwartz (1998)4

FUMBLES LOST	
David Garrard (2009)	8
Blake Bortles (2016)	6
Byron Leftwich (2003)	6
Blake Bortles (2015)	
Blaine Gabbert (2011)	5
David Garrard (2010)	
Several players tied	

SINGLE-GAME RECORDS



SCORING



POINTS	
James Stewart (Oct. 12, 1997 vs. Phi.)	3
Maurice Jones-Drew (Dec. 11, 2011 vs. T.B.)	

30 24 Fred Taylor (Nov. 19, 2000 at Pit.).....24

FIELD GUALS	
Josh Scobee (Oct. 10, 2010 at Buf.)	5
Josh Scobee (Nov. 25, 2007 vs. Buf.)	
Mike Hollis (Sept. 10, 2000 at Bal.)	5
Mike Hollis (Nov. 30, 1997 vs. Bal.)	5
Mike Hollis (Dec. 1, 1996 vs. Cin.)	5
Jason Myers (Dec. 24, 2016 vs. Ten.)	4
Several players tied	

TOUCHDOWNS

James Stewart (Oct. 12, 1997 vs. Phi.)	.5
Maurice Jones-Drew (Dec. 11, 2011 vs. T.B.)	. 4
Fred Taylor (Nov. 19, 2000 at Pit.)	. 4
Several players tied	. 3

EXTRA POINTS

Josh Scobee (Dec. 23, 2007 vs. 0ak.)	7
Mike Hollis (Dec. 3, 2000 vs. Cle.)	
Mike Hollis (Nov. 1, 1998 at Bal.)	6
Several players tied	5





PASSING

PASSING YARDS

Mark Brunell (Sept. 22, 1996 at N.E.)	
Mark Brunell (Oct. 20, 1996 at STL)	
Mark Brunell (Sept. 10, 2000 at Bal.)	386
BLAKE BORTLES (Nov. 8, 2015 at NYJ)	
Mark Brunell (Sept. 20, 1998 vs. Bal.)	376
BLAKE BORTLES (Dec. 27, 2015 at N.O.)	368
Byron Leftwich (Oct. 10, 2004 at S.D.)	357
Mark Brunell (Dec. 1, 1996 vs. Cin.)	356
Chad Henne (Nov. 18, 2012 at Hou.)	354
Quinn Gray (Nov. 4, 2007 at N.O.)	354
Mark Brunell (Nov. 10, 1996 vs. Bal.)	

PASSING TDs

BLAKE BORTLES (Dec. 6, 2015 at Ten.)
BLAKE BORTLES (Oct. 11, 2015 at T.B.)
CHAD HENNE (Nov. 18, 2012 at Hou.)
David Garrard (Oct. 31, 2010 at Dal.)
Quinn Gray (Dec. 30, 2007 at Hou.)
Mark Brunell (Nov. 29, 1998 at Cin.)
Several players tied

PASS ATTEMPTS

BLAKE BORTLES (Oct. 27, 2016 vs. Ten.)	54
Byron Leftwich (Oct. 10, 2004 at S.D.)	54
BLAKE BORTLES (Oct. 18, 2015 vs. Hou.)	53
Mark Brunell (Oct. 20, 1996 at STL)	52
CHAD HENNE (Dec. 29, 2013 at Ind.)	51
CHAD HENNE (Dec. 23, 2012 vs. N.E.)	51
BLAKE BORTLÈS (Oct. 4, 2015 at Ind.)	
Mark Brunell (Sept. 10, 2000 at Bal.)	
BLAKE BORTLES (Nov. 29, 2015 vs. S.D.)	49
Blaine Gabbert (Oct. 28, 2012 at G.B.)	
Mark Brunell (Oct. 15, 1995 vs. Chi.)	

INTERCEPTIONS

Mark Brunell (Oct. 20, 1996 at STL)	5
Luke McCown (Sept. 18, 2011 at NYJ)	
David Garrard (Sept. 19, 2010 at S.D.)	
David Garrard (Nov. 12, 2006 vs. Hou.)	
Several players tied	

AVG. GAIN PER ATTEMPT (MIN. 20 ATTEMPTS)

David Garrard (Oct. 21, 2010 at Dal.)	12.38
Rob Johnson (Aug. 31, 1997 at Bal.)	12.2
Byron Leftwich (Oct. 5, 2003 vs. S.D.)	12.00
Mark Brunell (Nov. 1, 1998 at Bal.)	
Mark Brunell (Nov. 21, 1999 vs. N.O.)	11.70
Mark Brunell (Sept. 22, 1996 at N.E.)	
, , , , , , , , , , , , , , , , , , , ,	

PASS COMPLETIONS

Mark Brunell (Oct. 20, 1996 at STL) Byron Leftwich (Oct. 10, 2004 at S.D.)	. 36
BLAKE BORTLES (Oct. 27, 2016 at Ten.)	.33
BLAKE BORTLES (Oct. 12, 2014 at Ten.)	
BLAKE BORTLES (Nov. 13, 2016 vs. Hou.)	
BLAKE BORTLES (Nov. 29, 2015 vs. S.D.)	
BLAKE BORTLES (Oct. 18 vs. Hou.)	.30
CHAD HENNE (Dec. 29, 2013 at Ind.)	.30
David Garrard (Oct. 18, 2009 vs. STL)	. 30
Mark Brunell (Oct. 15, 1995 vs. Chi.)	. 30

COMPLETION % (MIN. 20 ATTEMPTS)

Mark Brunell (Sept. 7, 2003 at Car.)	85.2
Mark Brunell (Oct. 29, 2000 at Dal.)	83.3
Rob Johnson (Aug. 31, 1997 at Bal.)	83.3
David Garrard (Dec. 2, 2007 at Ind.)	82.8
David Garrard (Oct. 31, 2010 at Dal.)	81.0
David Garrard (Oct. 10, 2010 at Buf.)	80.0
Mark Brunell (Oct. 6, 1996 at N.O.)	80.0

SINGLE-GAME RECORDS



RUSHING

 RUSHING ATTEMPTS

 Fred Taylor (Dec. 21, 2003 vs. N.O.)
 34

 Maurice Jones-Drew (Oct. 18, 2009 vs. STL)
 33

 Fred Taylor (Nov. 23, 2003 at NYJ)
 32



RUSHING YARDS	
Fred Taylor (Nov. 19, 2000 at Pit.)	234
Fred Taylor (Dec. 21, 2003 vs. N.O.)	
Maurice Jones-Drew (Dec. 5, 2010 at Ten.)	186
Fred Taylor (Dec. 6, 1998 vs. Det.)	183
LEONARD FOURNETTE (Oct. 8, 2017 at Pit.)	181
Fred Taylor (Dec. 3, 2000 vs. Cle.)	
Maurice Jones-Drew (Sept. 23, 2012 at Ind.)	177
Maurice Jones-Drew (Nov. 1, 2009 at Ten.)	177
Maurice Jones-Drew (Jan. 1, 2012 vs. Ind.)	169
Maurice Jones-Drew (Dec. 10, 2006 vs. Ind.)	166

Fred Taylor (Dec. 17, 2000 at Cin.) 32 Fred Taylor (Dec. 6, 1998 vs. Det.) 32 Maurice Jones-Drew (Dec. 5, 2010 at Ten.) 31 Fred Taylor (Oct. 29, 2000 at Dal.) 31 Several players tied 30



RUSHING TOUCHDOWNS

James Stewart (Oct. 12, 1997 vs. Phi.)	
Maurice Jones-Drew (Oct. 18, 2009 vs. STL)	
Maurice Jones-Drew (Sept. 27, 2009 at Hou.0	
Fred Taylor (Dec. 3, 2000 vs. Cle.)	
Fred Taylor (Nov. 19, 2000 at Pit.)	
Fred Taylor (Nov. 15, 1998 vs. T.B.)	
Several players tied	

RUSHING AVERAGE (MIN. 10 ATTEMPTS)

Maurice Jones-Drew (Dec. 10, 2006 vs. Ind.)	11.0
Maurice Jones-Drew (Oct. 14, 2007 vs. Hou.).	10.47
Fred Taylor (Oct. 31, 1999 at Cin.)	8.53
Maurice Jones-Drew (Sept. 24, 2006 at Ind.)	7.92
Stacey Mack (Dec. 30, 2001 vs. K.C.)	7.82
Fred Taylor (Nov. 19, 2000 at Pit.)	7.80
Fred Taylor (Oct. 30, 2005 at STL)	
Fred Taylor (Dec. 19, 2004 at G.B.)	



RECEIVING & YARDAGE



RECEPTIONS

Keenan McCardell (Oct. 20, 1996 at STL)	10
Jimmy Smith (Sept. 10, 2000 at Bal.)	15
Justin Blackmon (Oct. 13, 2013 at Den.)	14
Jimmy Smith (Jan. 2, 2000 vs. Cin.)	14
ALLEN HURNS (Oct. 4, 2015 at Ind.)	11
Keenan McCardell (Dec. 23, 2000 at NYG)	13
Keenan McCardell (Oct. 1, 2000 vs. Pit.)	13
Keenan McCardell (Dec. 7, 1997 vs. N.E.)	13
Several players tied	

RECEIVING YARDS

Jimmy Smith (Sept. 10, 2000 at Bal.)	29
Justin Blackmon (Nov. 18, 2012 at Hou.)	
Keenan McCardell (Oct. 20, 1996 at STL	
Jimmy Smith (Nov. 21, 1999 vs. N.O.)	220
Justin Blackmon (Oct. 13, 2013 at Den.)	190
Jimmy Smith (Jan. 2, 2000 vs. Cin.)	16
Jimmy Smith (Sept. 22, 1997 vs. Pit.)	164
Jimmy Smith (Dec. 1, 1996 vs. Cin.)	16
Pete Mitchell (Nov. 19, 1995 at T.B.)	16
Jimmy Smith (Nov. 16, 1997 vs. Ten.)	158



RECEIVING TDs

MARCEDES LEWIS (Sept. 24 vs. Bal.)	3
ALLEN ROBINSON (Dec. 6, 2015 at Ten.)	3
Jimmy Smith (Sept. 10, 2000 at Bal.)	
Several players tied	
YARDS PER RECEPTION (MIN. 4 RECEPTIONS)	

 Justin Blackmon (Nov. 18, 2012 at Hou.)
 33.7

 Ernest Wilford (Dec. 24, 2005 a tHou.)
 29.5

 Andre Rison (Sept. 22, 1996 at N.E.)
 28.8

 Jimmy Smith (Nov. 9, 1997 vs. K.C.)
 28.0

SCRIMMAGE YARDS

Jimmy Smith (Sept. 10, 2000 at Bal.)	291
Fred Taylor (Nov. 19, 2000 at Pit.)	248
Fred Taylor (Sept. 29, 2002 vs. NÝJ)	237
Justin Blackmon (Nov. 18, 2012 at Hou.)	236
Keenan McCardell (Oct. 20, 1996 at STL)	232
Fred Taylor (Dec. 21, 2003 at N.O.)	225
Maurice Jones-Drew (Nov. 21, 2010 vs. Cle.)	220
Jimmy Smith (Nov. 21, 1999 vs. N.O.)	220
Fred Taylor (Sept. 20, 1998 vs. Bal.)	213
Fred Taylor (Dec. 6, 1998 vs. Det.)	206

ALL-PURPOSE YARDS

Maurice Jones-Drew (Dec. 10, 2006 vs. Ind.)	30
Jimmy Smith (Sept. 10, 2000 at Bal.)	29
Maurice Jones-Drew (Oct. 14, 2007 vs. Hou.)	26
Fred Taylor (Nov. 19, 2000 at Pit.)	24
Maurice Jones-Drew (Sept. 24, 2006 at Ind.)	24
Fred Taylor (Sept. 29, 2002 vs. NYJ)	23
Justin Blackmon (Nov. 18, 2012 at Hou.)	23
Keenan McCardell (Oct. 20, 1996 at STL)	23
Fred Taylor (Dec. 21, 2003 vs. N.O.)	22
Several players tied	22



PUNTING





PUNTS

Bryan Anger (Sept. 8, 2013 vs. K.C.)	
Bryan Anger (Oct. 21, 2012 at Oak.)	
Bryan Anger (Sept. 16, 2012 vs. Hou.)	
Nick Harris (Dec. 24, 2011 at Ten.)	9
Nick Harris (Nov. 27, 2011 vs. hou.)	9
Chris Hanson (Oct. 16, 2005 at Pit.)	
Chris Hanson (Sept. 19, 2004 vs. Den.)	9
Bryan Barker (Sept. 25, 2000 at Ind.)	9
Bryan Barker (Nov. 14, 1999 vs Bal.)	9
Bryan Barker (Oct. 29, 1995 at Pit.)	9

PUNTS INSIDE 20

Brvan	Barker (Nov. 14, 1999 vs. Bal.)	8
	Anger (Nov. 17, 2013 vs. Ari.)	
	Barker (Oct. 3, 1999 vs. Pit.)	

GROSS AVERAGE (MIN. 4 PUNTS)

Bryan	Anger (Dec. 23, 2012 vs. N.E.)	56.3
Bryan	Anger (Oct. 11, 2015 at T.B.)	55.3
BŘAD	NORTMAN (Oct. 16, 2016 at Chi.)	55.0
Bryan	Barker (Oct. 19, 1997 at Dal.)	53.8
BŘAD	NORTMAN (Oct. 2, 2016 vs. Ind.)	53.6
	NORTMAN (Oct. 2, 2016 vs. Ind.) Anger (Sept. 9, 2012 at Min.)	
Bryan		53.5

NET AVERAGE (MIN. 4 PUNTS)

BRAD NORTMAN (Oct. 16, 2016 at Chi.) 52.;
Bryan Anger (Nov. 4, 2012 vs. Det.)	
Adam Podlesh (Dec. 23, 2007 vs. Oak.)	
Chris Hanson (Nov. 10, 2002 vs. Was.)	
Bryan Anger (Dec. 26, 2012 at Mia.)	
Digan ringer (Dec. 10, Lott at Ma.)	•••••

SINGLE-GAME RECORDS



RETURNS



KICKOFF RETURNS

Deji Karim (Oct. 18, 2010 vs. Ten.)	. 7
Jermaine Lewis (Oct. 10, 2004 at S.D.)	. 7
Curtis Marsh (Nov. 12, 1995 vs. Sea.)	. 7
Several players tied	.6

KICKOFF RETURN AVERAGE (MIN. 3 RETURNS)

Maurice Jones-Drew (Nov. 4, 2007 at N.O.)	47.33
Derrick Wimbush (Nov. 27, 2005 at Ari.)	46.00
Brian Witherspoon (Sept. 7, 2008 at Ten.)	41.33
Randy Jordan (Oct. 13, 1996 vs. NYJ)	39.67
Tiquan Underwood (Sept. 12, 2010 vs. Den.))38.33



KICKOFF RETURN YARDS

Reggie Barlow (Oct. 25, 1998 at Den.)	206
Jordan Todman (Sept. 28, 2014 at S.D.)	174
Jordan Todman (Nov. 2, 2014 at Cin.)	173
Curtis Marsh (Nov. 12, 1995 vs. Sea.)	169
Deji Karim (Oct. 18, 2010 vs. Ten.)	168
Reggie Barlow (Dec. 7, 1997 vs. N.E.)	157
Rashad Jennings (Nov. 18, 2012 at Hou.)	149
David Allen (Dec. 14, 2003 at N.E.)	147
Alvis Whitted (Dec. 26, 1999 at Ten.)	147
Mike Thomas (Nov. 1, 2009 at Ten.)	146

PUNT RETURNS

Alvin Pearman (Dec. 18, 2005 vs. S.F.)	7
Ace Sanders (Nov. 17, 2013 vs. Ari.)	
David Allen (Dec. 7, 2003 vs. Hou.)	
Reggie Barlow (Dec. 3, 2000 vs. Cle.)	
R. Jay Soward (Oct. 8, 2000 vs. Bal.)	
Reggie Barlow (Sept. 20, 1998 vs. Bal.)	
Several players tied	

PUNT RETURN TDs

RASHAD GREENE (Dec. 13, 2015 vs. Ind.)
Mike Thomas (Dec. 19, 2010 at Ind.)
Bobby Shaw (Oct. 6, 2002 vs. Phi.)
Reggie Barlow (Nov. 21, 1999 vs. N.O.)
Reggie Barlow (Sept. 13, 1998 vs. K.C.)

KICKOFF RETURN TDs

MARQISE LEE (Dec. 18, 2016 at Hou.)	1
Maurice Jones-Drew (Nov. 4, 2007 at N.O.)	
Maurice Jones-Drew (Dec. 10, 2006 vs. Ind.)	
Derrick Wimbush (Nov. 27, 2005 at Ari.)	
Elvis Joseph (Nov. 18, 2001 at Pit.)	
Alvis Whitted (Dec. 26, 1999 at Ten.)	1
Reggie Barlow (Dec. 7, 1997 vs. N.E.)	1
,	

PUNT RETURN YARDS

Reggie Barlow (Sept. 13, 1998 vs. K.C.)	13
Mike Thomas (Dec. 19, 2010 at Ind.)	
Desmond Howard (Sept. 24, 1995 vs. G.B.)	8
Reggie Barlow (Sept. 20, 1998 vs. Bal.)	8
Reggie Barlow (Nov. 21, 1999 vs. N.O.)	8
Reggie Barlow (Nov. 23, 1997 at Cin.)	7
Jermaine Lewis (Sept. 19, 2004 vs. Den.)	7
RASHAD GREENE SR. (Nov. 19, 2015 vs. Ten.)	7
Reggie Barlow (Nov. 2, 1997 at Ten.)	7
Several players tied	7

PUNT RETURN YARD AVG.

Reggie Barlow (Sept. 13, 1998 vs. K.C.)	44.6
Reggie Barlow (Nov. 23, 1997 at Cin.)	26.3
Reggie Barlow (Nov. 2, 1997 at Ten.)	25.3
Mike Thomas (Dec. 19, 2010 at Ind.)	24.7
Reggie Barlow (Nov. 29, 1998 at Cin.)	23.0
Brian Witherspoon (Nov. 29, 2009 at S.F.)	21.0
Desmond Howard (Sept. 24, 1995 vs. G.B.)	20.5
Dennis Northcutt (Dec. 9, 2007 vs. Car.)	20.0



DEFENSE, FUMBLES & BLOCKS

INTs RETURNED FOR TOUCHDOWN

TASHAUN GIPSON (Oct. 8, 2017 at Pit.)	
Davon House (Nov. 15, 2015 at Bal.)	
Derek Cox (Oct. 31, 2010 at Dal.)	2
Rashean Mathis (Nov. 5, 2006 vs. Ten.)	2
Rashean Mathis (Sept. 18, 2006 vs. Pit.)	2
Terry Cousin (Nov. 13, 2005 vs. Bal.)	2
Rashean Mathis (Oct. 30, 2005 at STL)	2
Donovin Darius (Jan. 2, 2005 at Oak.)	2
Rashean Mathis (Dec. 19, 2004 at G.B.)	2
Marlon McCree (Sept. 15, 2002 at K.C.)	2
Rayna Stewart (Sept. 10, 2000 at Bal.)	2
Aaron Beasley (Sept. 12, 1999 vs. S.F.)	2
Deon Figures (Àug. 31, 1997 at Bal.)	
Several players tied	
, ,	

TAKEAWAYS

FORCED FUMBLES

Tony Brackens	(Oct. 3	3, 1999	vs. Pit	i.)	 3
Several players	tied				 2

OPPONENT FUMBLE RECOVERIES

Telvin Smith (Nov. 23, 2014 at Ind.)
Tony Brackens (Sept. 29, 1996 vs. Car.)
Darren Carrington (Oct. 1, 1995 at Hou.)

BARRY CHURCH (Oct. 8, 2017 at Pit.) TELVIN SMITH (Oct. 8, 2017 at Pit.)	
JALEN RAMSEY (Dec. 24, 2016 vs. Ten.)	
TELVIN SMITH (Oct. 25, 2015 vs. Buf.)	
Dwayne Gratz (Dec. 28, 2014 at Hou.)	
PAUL POSLUSZNY (Oct. 13, 2013 at Den.)	
Rashean Mathis (Sept. 21, 2008 at Ind.)	1
Rashean Mathis (Oct. 5, 2008 vs. Pit.)	1
Clint Ingram (Dec. 9, 2007 vs. Car.)	1
Aaron Glenn (Oct. 28, 2007 at T.B.)	
Scott Starks (Nov. 5, 2006 vs. Ten.)	1
Mike Peterson (Nov. 13, 2005 vs. Bal.)	1
Rashean Mathis (Oct. 16, 2005 at Pit.)	
Tony Brackens (Nov. 28, 1999 at Bal.)	
Aaron Beasley (Sept. 26, 1999 vs. Ten.)	
Aaron Beasley (Sept. 12, 1999 vs. S.F.)	
Mickey Washington (Oct. 22, 1995 at Cle.)	

BLOCKED PUNTS

Dan Skuta (Jan. 1, 2017 at IND)	. 1
J.T. Thomas (Sept. 8, 2013 vs. K.C.)	
Mike Harris (Dec. 30, 2012 at Ten.)	. 1
Kassim Osgood (Dec. 15, 2011 at Atl.)	
Rashad Jennings (Sept. 19, 2010 at S.D.)	
Jorge Cordova (Dec. 10, 2006 vs. Ind.)	
Gerald Sensabaugh (Oct. 8, 2006 vs. NYJ)	
Derrick Wimbush (Oct. 9, 2005 vs. Cin.)	
Eric Westmoreland (Oct. 27, 2002 vs. Hou.)	
Donovin Darius (Sept. 10, 2001 vs. Pit.)	
Donovin Darius (Oct. 1, 2000 vs. Pit.)	
Dave Thomas (Nov. 14, 1999 vs. Bal.)	
Alvis Whitted (Nov. 1, 1998 at Bal.)	
Dave Thomas (Oct. 12, 1997 vs. Phi.)	
Dave 111011145 (Oct. 12, 1537 V3. 1111.)	

Mike Dumas (Dec. 3, 1995 at Den.).....1

LALAIS CAMPBELL (Sept. 10, 2017 at Hou.)	4 . 0
Chris Clemons (Nov. 23, 2014 at Ind.)	3.0
Paul Spicer (Sept. 25, 2005 at NYJ)	3.0
John Henderson (Oct. 6, 2002 vs. Phi.)	
Kelvin Prichett (Oct. 5, 1997 vs. Cin.)	
TACVIEC	

Hardy Nickerson (Nov. 25, 2001 vs. Bal.)	23
Russell Allen (Sept. 16, 2012 vs. Hou.)	
Wali Rainer (Oct. 13, 2002 at Ten.)	22
T.J. Slaughter (Nov. 25, 2001 vs. Bal.)	22
PAUL POSLUSZNY (Dec. 19, 2012 at Mia.)	21
Bryan Schwartz (Dec. 17, 1995 at Det.)	21
Russell Allen (Nov. 18, 2012 at Hou.)	20
Daryl Smith (Dec. 18, 2010 at Ind.)	20
Kovin Hardy (Nov. 1, 1008 at Ral.)	20

BLOCKED FIELD GOALS


Tyson Alualu (Dec. 27, 2015 at N.O.)	. :
Chris Clemons (Sept. 13, 2015 vs. Car.)	
Rashean Mathis (Oct. 2, 2005 vs. Den.)	
John Henderson (Dec. 8, 2002 vs. Cle.)	
Marcus Stroud (Sept. 8, 2002 vs. Ind.)	
Marcus Stroud (Dec. 3, 2001 vs. G.B.)	
Clyde Simmons (Sept. 22, 1997 vs. Pit.)	
Clyde Simmons (Dec. 1, 1996 vs. Cin.)	
ctyde 51111110113 (Dec. 1, 1990 v3. CIII.)	•

ROOKIE RECORDS

SCORING & PASSING

POINTS (SEASON) Fred Taylor (1998)	red Taylor (1998)	
Maurice Jones-Drew (2006) Josh Scobee (2004). Seth Marler (2003). LEONARD FOURNETTE (2017). ALLEN HURNS (2014) Justin Blackmon (2012). Willie Jackson (1995). Matt Jones (2005). Hayden Epstein (2002). PASSING YARDS (GAME) BLAKE BORTLES (Oct. 12, 2014 at Ten.). Byron Leftwich (0ct. 5, 2003 vs. S.D.). BLAKE BORTLES (Nov. 9, 2014 vs. Dal.). Byron Leftwich (Dec. 14, 2003). Byron Leftwich (Oct. 12, 2003). BLAKE BORTLES (Sept. 28, 2014 at S.D.). BLAKE BORTLES (Nov. 2, 2014 at Cin.). Byron Leftwich (Sept. 28, 2003 at Hou.). Byron Leftwich (Nov. 30, 2003 vs. T.B.). BLAKE BORTLES (Sept. 21, 2014 vs. Ind.). PASS COMPLETIONS (SEASON) Blake Bortles (2014). Byron Leftwich (2003). Blaine Gabbert (2011). Jonathan Quinn (1998). David Garrard (2002). Rob Johnson (1995). Matt Jones (2005). LaBrandon Toefield (2003) Ace Sanders (2013).	red Taylor (1998)	OINTS (SEASON)
BLAKE BORTLES (Oct. 12, 2014 at Ten.) Byron Leftwich (Oct. 5, 2003 vs. S.D.) BLAKE BORTLES (Nov. 9, 2014 vs. Dal.) Byron Leftwich (Dec. 14, 2003) Byron Leftwich (Oct. 12, 2003) BLAKE BORTLES (Sept. 28, 2014 at S.D.) BLAKE BORTLES (Nov. 2, 2014 at Cin.) Byron Leftwich (Sept. 28, 2003 at Hou.) Byron Leftwich (Nov. 30, 2003 vs. T.B.) BLAKE BORTLES (Sept. 21, 2014 vs. Ind.) PASS COMPLETIONS (SEASON) Blake Bortles (2014) Byron Leftwich (2003) Blaine Gabbert (2011) Jonathan Quinn (1998) David Garrard (2002) Rob Johnson (1995) Matt Jones (2005) LaBrandon Toefield (2003). Ace Sanders (2013)	losh Scobee (2004) Jeth Marler (2003) JEONARD FOURNET JELEN HURNS (20) JUSTIN Blackmon (2 Villie Jackson (199 Matt Jones (2005)	π (2006)
BLAKE BORTLES (Oct. 12, 2014 at Ten.) Byron Leftwich (Oct. 5, 2003 vs. S.D.) BLAKE BORTLES (Nov. 9, 2014 vs. Dal.) Byron Leftwich (Dec. 14, 2003) Byron Leftwich (Oct. 12, 2003) BLAKE BORTLES (Sept. 28, 2014 at S.D.) BLAKE BORTLES (Nov. 2, 2014 at Cin.) Byron Leftwich (Sept. 28, 2003 at Hou.) Byron Leftwich (Nov. 30, 2003 vs. T.B.) BLAKE BORTLES (Sept. 21, 2014 vs. Ind.) PASS COMPLETIONS (SEASON) Blake Bortles (2014) Byron Leftwich (2003) Blaine Gabbert (2011) Jonathan Quinn (1998) David Garrard (2002) Rob Johnson (1995) Matt Jones (2005) LaBrandon Toefield (2003). Ace Sanders (2013)	PASS	ING YARDS (GAME)
Byron Leftwich (Oct. 5, 2003 vs. S.D.) BLAKE BORTLES (Nov. 9, 2014 vs. Dal.) Byron Leftwich (Dec. 14, 2003) Byron Leftwich (Oct. 12, 2003) BLAKE BORTLES (Sept. 28, 2014 at S.D.) BLAKE BORTLES (Nov. 2, 2014 at Cin.) Byron Leftwich (Sept. 28, 2003 at Hou.) Byron Leftwich (Nov. 30, 2003 vs. T.B.) BLAKE BORTLES (Sept. 21, 2014 vs. Ind.) PASS COMPLETIONS (SEASON) Blake Bortles (2014) Byron Leftwich (2003) Blaine Gabbert (2011) Jonathan Quinn (1998) David Garrard (2002) Rob Johnson (1995) Matt Jones (2005) LaBrandon Toefield (2003). Ace Sanders (2013)		• • •
Blake Bortles (2014) 2 Byron Leftwich (2003) 3 Blaine Gabbert (2011) 4 Jonathan Quinn (1998) 4 David Garrard (2002) 4 Rob Johnson (1995) 4 Matt Jones (2005) 4 LaBrandon Toefield (2003) 4 Ace Sanders (2013) 4	BLAKE BORTLES (N Byron Leftwich (De Byron Leftwich (Oct BLAKE BORTLES (S BLAKE BORTLES (N Byron Leftwich (Se Byron Leftwich (No	Nov. 9, 2014 vs. Dal.) 2 c. 14, 2003) 2 t. 12, 2003) 2 sept. 28, 2014 at S.D.) 2 Nov. 2, 2014 at Cin.) 2 pt. 28, 2003 at Hou.) 2 v. 30, 2003 vs. T.B.) 2
Byron Leftwich (2003)	PASS CO	OMPLETIONS (SEASON)
PASSING The (SEASON)	Byron Leftwich (2008 Blaine Gabbert (2003 Ionathan Quinn (1903) David Garrard (2003) Mob Johnson (1995) Matt Jones (2005) BaBrandon Toefield	03)
		STING TOE (SEASON)
Byron Leftwich (2003)	DACC	· · ·
Blaine Gabbert (2011) BLAKE BORTLES (2014) Jonathan Quinn (1998) David Garrard (2002) Ace Sanders (2013)		U3)
INTEDCEDTIONS (SEASON)	Byron Leftwich (200 Blaine Gabbert (200 B LAKE BORTLES (2 Ionathan Quinn (190 David Garrard (2002	11)
	Byron Leftwich (200 Blaine Gabbert (200 BLAKE BORTLES (2 Ionathan Quinn (15 David Garrard (2002 Ace Sanders (2013)	11)
BLAKE BORTLES (2014)	Byron Leftwich (200 Blaine Gabbert (200 BLAKE BORTLES (2 Ionathan Quinn (15 David Garrard (2002 Ace Sanders (2013)	11)

TOUCHDOWNS (SEASON)
Fred Taylor (1998)
PASS ATTEMPTS (SEASON)
BLAKE BORTLES (2014) 475 Byron Leftwich (2003) 418 Blaine Gabbert (2011) 413 Jonathan Quinn (1998) 62 David Garrard (2002) 46 Rob Johnson (1995) 7 Matt Jones (2005) 3 LaBrandon Toefield (2003) 2 Ace Sanders (2013) 1
PASS COMPLETIONS (GAME)
BLAKE BORTLES (Oct. 12, 2014 at Ten.) 32 BLAKE BORTLES (Sept. 28, 2014 at S.D.) 29 Byron Leftwich (Oct. 12, 2003 vs. Mia.) 24 BLAKE BORTLES (Nov. 9, 2014 vs. Dal.) 22 BLAKE BORTLES (Nov. 2, 2014 at Cin.) 22 BLAKE BORTLES (Oct. 5, 2014 vs. Pit.) 22 Blaine Gabbert (Nov. 20, 2011 at Cle.) 22 Byron Leftwich (Nov. 2, 2003 at Bal.) 22 Several players tied 21
PASSING TDs (GAME)
BLAKE BORTLES (Nov. 2, 2014 at Cin.) 2 BLAKE BORTLES (Sept. 21, 2014 vs. Ind.) 2 Blaine Gabbert (Dec. 11, 2011 vs. T.B.) 2 Blaine Gabbert (Dec. 5, 2011 vs. S.D.) 2 Byron Leftwich (Oct. 5, 2003 vs. S.D.) 2 Byron Leftwich (Nov. 30, 2003 vs. T.B.) 2 Several players tied 1
INTERCEPTIONS (GAME)
BLAKE BORTLES (Oct. 19, 2014 vs. Cle.) 3 Byron Leftwich (Oct. 12, 2003 vs. Mia.) 3 Byron Leftwich (Sept. 28, 2003 at Hou.) 3 Several players tied 2



CE THE



RUSHING YARDS (SEASON) Maurice Jones-Drew (2006)941 T.J. YELDON (2015) 740 **LEONARD FOURNETTE (2017).......596**James Stewart (1995).........525 BLAKE BORTLES (2014)......419 Elvis Joseph (2001)......294 LaBrandon Toefield (2003).....212 Rashad Jennings (2009)......202 Greg Jones (2004)......162

Deji Karim (2010)160

Blaine Gabbert (2011) 11 Rob Johnson (1995)...... 1

RUSHING

RUSHING YARDS (GAME)	
Fred Taylor (Dec. 6, 1998 vs. Det.) LEONARD FOURNETTE (Oct. 8, 2017 at Pit.)	
Maurice Jones-Drew (Dec. 10, 2006 vs. Ind.)	166
Maurice Jones-Drew (Dec. 24, 2006 vs. N.E.)	131
LEONARD FOURNETTE (Oct. 15, 2017 vs. LAR)	. 130
Fred Taylor (Nov. 15, 1998 vs. T.B.)	128
Fred Taylor (Sept. 20, 1998 vs. Bal.)	128
Fred Taylor (Nov. 8, 1998 vs. Cin.)	
Fred Taylor (Sept. 27, 1998 at Ten.)	
T.J. YELDON (Oct. 25, 2015 vs. Buf.)	

			ΞM_{e}
PHICHING	ATTEMPTS	(SEASON)	

KOSHING ALIEMFIS (SEASON))
Fred Taylor (2003)	264
T.J. YELDON (2015)	
Maurice Jones-Drew (2006)	
James Stewart (1995)	137
LEONARD FOURNETTE (2017)	130
Elvis Joseph (2001)	
Greg Jones (2004)	62
BLAKE BORTLES (2014)	56
LaBrandon Toefield (2003)	
Blaine Gabbert (2011)	

ROOKIE RECORDS



RUSHING



RUSHING ATTEMPTS (GAME)	
Fred Taylor (Dec. 6, 1998 vs. Det.)	32
LEONARD FOURNETTE (Oct. 8, 2017 at Pit.)	28
Fred Taylor (Nov. 8, 1998 vs. Cin.)	27
LEONARD FOURNETTE (Sept. 10, 2017 at Hou.)	
Maurice Jones-Drew (Dec. 17, 2006 at Ten.)	25
Fred Taylor (Sept. 27, 1998 at Ten.)	25
T.J. Yeldon (Sept. 20, 2015 vs. Mia.)	
LEONARD FOURNETTE (Oct. 1, 2017 at NYJ)	24
Fred Taylor (Dec. 20, 1998 at Min.)	
Fred Taylor (Sept. 20, 1998 vs. Bal.)	
T.J. Yeldon (Oct. 4, 2015 at Ind.)	22
Fred Taylor (Nov. 1, 1998 at Bal.)	22

KOSHING IDS (SEASON)	
Fred Taylor (1998)	14
Maurice Jones-Drew (2006)	13
LEONARD FOURNETTE (2017)	6
Greg Jones (2004)	
T.J. Yeldon (2015)	2
Storm Johnson (2014)	
Byron Leftwich (2003)	2
LaBrandon Toefield (2003)	2
David Garrard (2002)	2
James Stewart (1995)	2

KOSIIINO IDS (GAML)	
Fred Taylor (Nov. 15, 1998 vs. T.B.)	3
LEONARD FOURNETTE (Oct. 8, 2017)	2
Maurice Jones-Drew (Dec. 24, 2006 vs. N.E.)	
Maurice Jones-Drew (Dec. 10, 2006 vs. Ind.)	2
Maurice Jones-Drew (Oct. 8, 2006 vs. NYJ)	2
David Garrard (Oct. 13, 2002 at Ten.)	2
Fred Taylor (Oct. 12, 1998 vs. Mia.)	2
Fred Taylor (Dec. 6, 1998 vs. Det.)	2
Several players tied	1



RECEIVING & YARDAGE



RECEPTIONS (SEASON)	
ustin Blackmon (2012)Villie Jackson (1995)	
ALLEN HURNS (2014)	51
ce Sanders (2013)	
LLEN ROBINSON (2014)	48
Nike Thomas (2009)	
Maurice Jones-Drew (2006)red Taylor (1998)	46 44
Pete Mitchell (1995)	41
MARQISE LEE (2014)	37

RECEIVING TDs (SEASON)

(LLLI 110K113 (LUIT)	۰
Justin Blackmon (2012)	ı
Matt Jones (2005)	
Willie Jackson (1995)	
Fred Taylor (1998)	
Several players tied	
several players treatments	•

SCRIMMAGE YARDS (SEASON)

11ca 1ayto: (1330)	1,0 1
Maurice Jones-Drew (2006)	1,377
T.J. YELDON (2015)`	1,019
Justin Blackmon (2012)	888
James Stewart (1995)	
ALLEN HURNS`(2014)	
Willie Jackson (1995)	589
ALLEN ROBINSON (2014)	

RECEPTIONS (GAME)

Pete Mitchell (Nov. 19, 1995 at T.B.)	
Fred Taylor (Sept. 20, 1998 vs. Bal.)	
ALLEN ROBINSON (Oct. 12, 2014 at Ten.)	ö
Ace Sanders (Dec. 1, 2013 at Cle.)	8
Ace Sanders (Nov. 17, 2013 vs. Ari.)	8
Zach Miller (Jan. 3, 2010 at Cle.)	8
Several players tied	7

YARDS/REC. (SEASON) (MIN. 25 RECEPTIONS)

Justin Blackmon (2012)	13.52
ALLEN HURNS (2014)	13.27
Pete Mitchell (1995)	
Matt Jones (2005)	12.00
ALLEN ROBÌNSOŃ (2014)	
Marqise Lee (2014)	
Willie Jackson (1995)	
Reggie Williams (2004)	
Fred Taylor (1998)	
Ace Sanders (2013)	
, ,	

ALL-PURPOSE YARDS (SEASON)

Maurice Jones-Drew (2006)	2,25
red Taylor (1998)	
Brian Witherspoon (2008)	
Deji Karim (2010)	
Nike Thomas (2009)	
Oavid Allen (2003)	
.J. Yeldon (2015)	1,01

RECEIVING YARDS (SEASON)

Justin Blackmon (2012)	86
ALLEN HURNS (2014)	67
Willie Jackson (1995)	
ALLEN ROBINSON (2014)	
Pete Mitchell (1995)	
Ace Sanders (2013)	48
Mike Thomas (2009)	45
Maurice Jones-Drew (2006)	43
Matt Jones (2005)	43
Margise Lee (2014)	42

YARDS/REC. (GAME) (MIN. 4 RECEPTIONS)

Justin Blackmon (Nov. 18, 2012 at Hou.)	. 33.71
ALLEN HURNS (Sept. 7, 2014 at Phi.)	.27.50
Matt Jones (Nov. 13, 2005 vs. Bal.)	. 23.40
Willie Jackson (Dec. 24, 1995 vs. Cle.)	. 20.25
T.J. YELDON (Dec. 6, 2015 at Ten.)	.19.75
Willie Jackson (Dec. 10, 1995 vs. Ind.)	. 18.83
ALLEN ROBINSON (Sept. 14, 2014 at Was.)	.18.75
Mike Sims-Walker (Oct. 5, 2008 vs. Pit.)	

100-YARD RECEIVING GAMES (SEASON)

ALLEN HURNS (2014)	•••••
Justin Blackmon (2012)	•••••
Matt Jones (2005)	
Pete Mitchell (1995)	



DEFENSE





SACKS (SEASON)

YANNICK NGAKOUE (2016)	8.0
Tony Brackens (1996)	
John Henderson (2002)	6.5
Kevin Hardy (1996)	
Tyson Alualu (2010)	3.5
Derrick Harvey (2008)	3.5
Bobby McCray (2004)	3.5
Chris Smith (2014)	3.0
Akin Ayodele (2002)	3.0
Larry Smith (1999)	
INTERCEPTIONS (SEASON)	

INTERCEPTIONS (SEASON)

Reggie Nelson (2007)	5
Derek Cox (2009)	4
Several players tied	2

TACKLES (SEASON)

ryan Schwartz (1995)	161
evin Hardy (1996)	130
lint Ingram (2006)	117
kin Ayodele (2002)	108
J. Slaughter (2000)	108

TACKLES (GAME)

Bryan	Schwartz	(Dec.	17,	1995	at	Det.)	21
Bryan	Schwartz	(Dec.	24,	1995	vs.	Cle.)	19
Bryan	Schwartz	(Dec.	10,	1995	۷S.	Ind.	.)	17

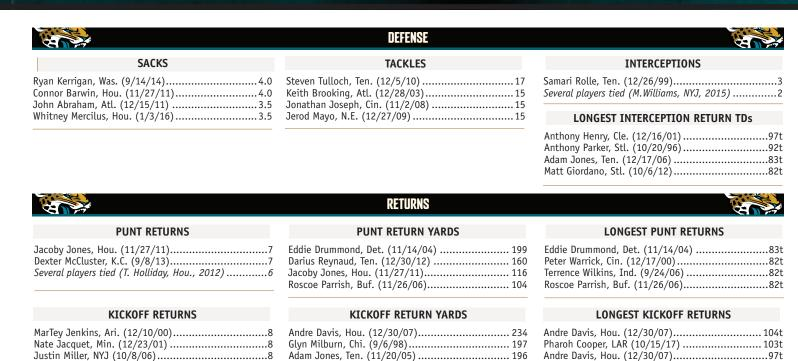
TAKEAWAYS (SEASON)

Derek Cox (2009)	5
Reggie Nelson (2007)	
Fernando Bryant (1999)	
emando biyant (1999)	-

OPPONENT RECORDS



OPPONENT RECORDS





LEAGUE STATISTICS REGULAR SEASON WEEK 10 VS. LOS ANGELES CHARGERS

WEEK 9 / THROUGH MONDAY, NOVEMBER 6, 2017

WILL 5 / TIMOUGH	HONDAI,	110 V EFIDEI	. 0, 201	<u>-</u>				
OFFENSE GAMES (Won-Lost)	Sea. 5-3	Ariz. 4-4	N.O. 6-2	Buff. 5-3	G.B. 4-4	Chi. 3-5	Clev.	Det. 4-4
FIRST DOWNS	163	157	166	142	165	133	154	153
Rushing	41	28	52	48	47	51	42	30
Passing	108	107	106	83	99	65	86	111
Penalty YDS GAINED (tot)	14 3029	22 2700	8 3140	11 2430	19 2481	17 2301	26 2410	12 2687
Avg per Game	378.6	337.5	392.5	303.8	310.1	287.6	301.3	335.9
RUSHING (net)	831	611	982	935	789	1041	761	639
Avg per Game	103.9	76.4	122.8	116.9	98.6	130.1	95.1	79.9
Rushes	215	190	228	250	174	243	187	198
Yards per Rush PASSING (net)	3.9 2198	3.2 2089	4.3 2158	3.7 1495	4.5 1692	4.3 1260	4.1 1649	3.2 2048
Avg per Game	274.8	261.1	269.8	186.9	211.5	157.5	206.1	256.0
Passes Att.	304	311	275	236	290	222	307	303
Completed	188	184	197	154	185	133	167	189
Pct Completed Yards Gained	61.8 2305	59.2 2245	71.6 2214	65.3 1628	63.8 1874	59.9 1404	54.4 1782	62.4 2212
Sacked	18	243	8	26	27	19	23	26
Yards Lost	107	156	56	133	182	144	133	164
Had intercepted	7	9	4	2	7	7	17	4
Yards Opp Ret	102	193 1	2 1	62 0	123 1	102 1	283	120 3
Opp TDs on Int PUNTS	0 44	42	27	41	35	$\overset{\perp}{44}$	1 42	3 35
Avg Yards	44.0	46.5	48.1	46.1	45.7	48.2	48.1	43.7
PUNT RETURNS	20	15	15	14	9	19	22	16
Avg Return	7.0	3.6	5.6	9.5	9.2	7.4	6.0	18.8
Returned for TD KICKOFF RETURNS	0 13	0 14	0 18	0 9	0 13	0 20	0 11	2 10
Avg Return	21.2	20.9	19.4	22.7	21.2	22.1	25.7	17.3
Returned for TD	0	0	0	0	0	0	0	0
PENALTIES	82	54	51	60	53	52	63	47
Yards Penalized FUMBLES BY	672 9	438 9	445 12	518 9	432 7	404 16	554 10	440 11
Fumbles Lost	2	4	5	4	2	8	4	6
Opp Fumbles	11	6	11	18	12	8	9	10
Opp Fum Lost	6	1	3	6	8	7	4	6
POSS. TIME (avg) TOUCHDOWNS	30:44	29:32 15	31:30 25	29:02 18	28:10 23	29:07 16	28:12 14	31:22 22
Rushing	2	3	8	6	8	5	6	3
Passing	17	11	13	10	14	8	7	14
Returns	3	1	4	2	1	3	1	5
EXTRA-PT KICKS 2-PT CONVERSIONS	17/18 1/4	13/13 0/1	23/25 0/0	18/18 0/0	19/21 0/2	13/13 1/2	12/13 1/1	18/18 1/4
FIELD GOALS/FGA	12/16	12/18	16/20	16/18	8/10	7/11	7/11	18/21
POINTS SCORED	189	139	221	174	181	134	119	206
DEFENSE	Sea.	Ariz.	N.O.	Buff.	G.B.	Chi.	Clev.	Dot
POINTS ALLOWED	149	201	155	149	191	171	202	Det. 186
OPP FIRST DOWNS	150	157	146	165	171	148	155	152
Rushing	38	43	48	47	51	45	37	41
Passing	87	101	80	99	107	87	99	97
Penalty OPP YARDS GAINED	25 2580	13 2798	18 2613	19 2757	13 2859	16 2496	19 2508	14 2734
Avg per Game	322.5	349.8	326.6	344.6	357.4	312.0	313.5	341.8
OPP RUSHING(net)	875	804	929	755	944	835	674	719
Avg per Game	109.4	100.5	116.1	94.4	118.0	104.4	84.3	89.9
Rushes Yards per Rush	203 4.3	219 3.7	197 4.7	202 3.7	241 3.9	215 3.9	232 2.9	197 3.6
OPP PASSING(net)	1705	1994	1684	2002	1915	1661	1834	2015
Avg per Game	213.1	249.3	210.5	250.3	239.4	207.6	229.3	251.9
Passes Att.	277	305	269	302	260	262	260	277
Completed Pct Completed	160 57.8	180 59.0	162 60.2	193 63.9	177 68.1	170 64.9	179 68.8	178 64.3
Sacked	23	18	23	14	13	23	16	16
Yards Lost	158	115	155	79	107	144	101	108
INTERCEPTED BY	8	8	9	11	6	4	5	10
Yards Returned Returned for TD	181 2	177 1	100 2	129 0	49 1	226 2	97 1	192 3
OPP PUNT RETURNS	19	26	12	20	14	21	26	3 12
Avg return	6.6	12.1	11.4	5.6	3.9	13.0	9.5	6.8
OPP KICKOFF RET	19	15	12	18	13	13	7	20
Avg return OPP TOUCHDOWNS	19.1 16	19.9 23	27.1 17	22.2 15	23.6 21	26.8 18	13.9 23	20.6 22
Rushing	7	43 7	1 / 5	8	8	18 7	⊿3 5	8
Passing	9	14	10	7	11	8	16	10
Returns	0	2	2	0	2	3	2	4

OFFENSE	Pitt.	Ind.	LA-C	Jax	NY-J	T.B.	Cin.	Tenn.
GAMES (Won-Lost)	6-2	3-6	3-5	5-3	4-5	2-6	3-5	5-3
FIRST DOWNS	161	154	154	166	151	166	126	141
Rushing	51	51	33	57	41	35	34	43
Passing Penalty	93 17	89 14	101 20	88 21	92 18	117 14	78 14	82 16
YDS GAINED (tot)	2910	2741	2662	2939	2794	2836	2158	2542
Avg per Game	363.8	304.6	332.8	367.4	310.4	354.5	269.8	317.8
RUSHING (net)	871	888	711	1332	960	655	578	943
Avg per Game	108.9	98.7	88.9	166.5	106.7	81.9	72.3	117.9
Rushes	237 3.7	244 3.6	179 4.0	278 4.8	233 4.1	178 3.7	188 3.1	218 4.3
Yards per Rush PASSING (net)	2039	1853	1951	1607	1834	2181	1580	4.3 1599
Avg per Game	254.9	205.9	243.9	200.9	203.8	272.6	197.5	199.9
Passes Att.	276	288	286	237	275	307	236	246
Completed	169	174	173	139	194	189	148	154
Pct Completed	61.2	60.4	60.5	58.6	70.5	61.6	62.7	62.6
Yards Gained Sacked	2106 10	2078 36	2028 11	1657 11	2011 26	2278 17	1739 24	1681 16
Yards Lost	67	225	77	50	177	97	159	82
Had intercepted	9	6	6	5	7	8	8	7
Yards Opp Ret	149	156	44	50	22	104	95	95
Opp TDs on Int	2	4	0	0	0	0	0	2
PUNTS Avg Yards	34 42.4	51 44.5	41 49.6	37 43.5	47 47.0	36 42.3	42 47.7	38 51.5
PUNT RETURNS	13	17.3	16	9	22	11	28	18
Avg Return	5.2	4.8	9.8	11.2	6.0	8.6	9.6	10.3
Returned for TD	0	0	1	1	0	0	0	0
KICKOFF RETURNS	10	20	14	8	17	7	19	13
Avg Return Returned for TD	15.0 0	23.3	18.5	20.4	20.1	20.7	21.3	18.8 0
PENALTIES	54	58	61	53	73	51	55	46
Yards Penalized	451	501	473	448	662	369	501	448
FUMBLES BY	6	16	7	9	17	14	13	4
Fumbles Lost	3	5	2	4	7	5	7	4
Opp Fumbles	13 4	15 6	12 4	11 6	14 7	13 7	4 1	11 3
Opp Fum Lost POSS. TIME (avg)	32:06	29:45	27:18	32:09	30:27	28:20	27:50	29:40
TOUCHDOWNS	16	16	19	23	21	19	15	17
Rushing	5	8	5	8	8	3	2	10
Passing	10	7	13	10	13	14	11	7
Returns EXTRA-PT KICKS	1 15/15	1 13/15	1 18/18	5 20/22	0 20/20	2 12/14	2 15/15	0 16/17
2-PT CONVERSIONS	0/1	0/1	0/1	0/1	0/1	1/5	0/0	0/0
FIELD GOALS/FGA	18/20	17/18	6/11	16/20	15/19	10/16	8/10	21/23
POINTS SCORED	167	162	150	206	191	158	129	181
	n:LL	T 3		T	T		a !	m
DEFENSE POINTS ALLOWED	Pitt. 131	Ind. 260	LA-C 152	Jax 117	NY-J 207	T.B. 198	Cin. 158	Tenn. 193
OPP FIRST DOWNS	129	190	157	130	189	172	152	172
Rushing	42	50	56	45	50	50	46	39
Passing	77	120	87	74	107	110	83	122
Penalty	10	20	14	11	32	12	23	11
OPP YARDS GAINED Avg per Game	2293 286.6	3542 393.6	2696 337.0	2250 281.3	3198 355.3	3112 389.0	2473 309.1	2647 330.9
OPP RUSHING(net)	853	1025	1081	999	1089	933	932	774
Avg per Game	106.6	113.9	135.1	124.9	121.0	116.6	116.5	96.8
Rushes	189	247	233	205	260	235	246	216
Yards per Rush	4.5	4.1	4.6	4.9	4.2	4.0	3.8	3.6
OPP PASSING(net) Avg per Game	1440 180.0	2517 279.7	1615 201.9	1251 156.4	2109 234.3	2179 272.4	1541 192.6	1873 234.1
Passes Att.	262	317	262	253	316	281	264	305
Completed	157	190	173	147	196	194	157	186
Pct Completed	59.9	59.9	66.0	58.1	62.0	69.0	59.5	61.0
Sacked	26	18	26	35	18	8	22	13
Yards Lost INTERCEPTED BY	189 7	121 7	167 5	219 10	108 9	50 5	127 5	84 9
Yards Returned	38	127	39	192	145	110	110	124
Returned for TD	0	1	0	2	0	1	2	0
OPP PUNT RETURNS	12	13	26	9	23	12	21	20
Avg return	10.4	5.3	8.9	11.1	7.5	6.5	12.8	6.4
OPP KICKOFF RET Avg return	17 21.9	13 18.0	21 27.1	17 24.4	12 22.3	12 22.0	12 20.8	15 28.3
OPP TOUCHDOWNS	14	29	15	12	26	23	14	21
Rushing	6	10	5	6	6	8	3	3
Passing	6	13	10	4	19	14	10	15
Returns	2	6	0	2	1	1	1	3

WEEK 9 / THROUGH MONDAY, NOVEMBER 6, 2017

OFFENSE	Minn.	Wash.	Hou.	LA-R	Dal.	Atl.	NY-G	S.F.	
GAMES (Won-Lost)	6-2	4-4	3-5	6-2	5-3	4-4	1-7	0-9	
FIRST DOWNS	161	146	175	164	170	163	133	167	
Rushing	43	32	51	53	67	50	28	46	
Passing	97	104	100	95	92	103	92	107	
Penalty YDS GAINED (tot)	21 2868	10 2744	24 2860	16 3057	11 2964	10 2976	13 2394	14 2785	
Avg per Game	358.5		357.5	382.1		372.0	2394		
RUSHING (net)	960	789	1062	1055	1185	916	694	829	
Avg per Game	120.0	98.6	132.8	131.9	148.1	114.5	86.8	92.1	
Rushes	239	205	243	251	246	198	175	199	
Yards per Rush	4.0	3.8	4.4	4.2	4.8	4.6	4.0	4.2	
PASSING (net)	1908	1955	1798	2002	1779	2060	1700	1956	
Avg per Game	238.5	244.4 268	224.8 261	250.3 246	222.4 261	257.5 270	212.5 298	217.3 366	
Passes Att. Completed	277 181	182	152	149	164	270 177	296 187	201	
Pct Completed	65.3		58.2	60.6	62.8	65.6	62.8	54.9	
Yards Gained	1992	2147	1980	2070	1820	2157	1820	2186	
Sacked	10	22	28	10	10	14	19	32	
Yards Lost	84	192	182	68	41	97	120	230	
Had intercepted	3	4	8	4	4	7	6	8	
Yards Opp Ret	55	50	279	73	151 2	181	33	119 1	
Opp TDs on Int PUNTS	0 34	1 37	2 45	0 27	31	1 26	0 46	52	
Avg Yards	41.1	44.2	50.2	47.1	43.6	44.8	44.3	44.8	
PUNT RETURNS	16	15	19	22	13	12	10	19	
Avg Return	10.8	5.0	10.4	7.3	6.2	8.3	6.8	8.8	
Returned for TD	0	0	0	0	0	0	0	0	
KICKOFF RETURNS	15	11	15	17	8	17	14	21	
Avg Return	25.0	18.9	21.5	29.8	21.1	19.9	21.2	18.3	
Returned for TD PENALTIES	0 48	0 4 5	0 57	1 52	0 51	0 52	0 50	0 72	
Yards Penalized	483	353	505	433	500	471	466	569	
FUMBLES BY	9	20	9	16	5	9	9	10	
Fumbles Lost	5	10	5	8	4	3	4	6	
Opp Fumbles	11	11	11	13	13	11	10	13	
Opp Fum Lost	3	4	4	5	7	4	4	5	
POSS. TIME (avg) TOUCHDOWNS	31:27 17	30:34 20	30:43 28	30:35 27	30:46 28	28:45 18	27:49 15	26:16 13	
Rushing	7	6	4	10	11	6	2	7	
Passing	10	13	20	13	16	11	12	6	
Returns	0	1	4	4	1	1	1	0	
EXTRA-PT KICKS	12/16	18/20	22/24	27/27	25/26	17/17	13/13	11/12	
2-PT CONVERSIONS FIELD GOALS/FGA		0/0 13/16	2/4 11/12	0/0 24/25	0/2 11/12	0/1 15/18	0/2 8/12	0/1 18/20	
POINTS SCORED	179	177	229	263	226	170	129	143	
DEFENSE	Minn.	Wash.	Hou.	LA-R	Dal.	Atl.	NY-G	S.F.	
POINTS ALLOWED OPP FIRST DOWNS	135 142	194 153	208 144	155 139	178 166	172 160	207 165	239 208	
Rushing	30	43	37	40	49	50	56	206 72	
Passing	96	92	89	88	99	92	96	112	
Penalty	16	18	18	11	18	18	13	24	
OPP YARDS GAINED	2257	2695	2713	2616	2597	2574	3129	3424	
Avg per Game	282.1		339.1	327.0		321.8	391.1		
OPP RUSHING(net)	651	884	768	973	810	916	1007	1221	
Avg per Game Rushes	81.4 188	110.5 210	96.0 208	121.6 212	101.3 184	114.5 216	125.9 241	135.7 314	
Yards per Rush	3.5		3.7	4.6	4.4	4.2	4.2	3.9	
OPP PASSING(net)		1811	1945	1643	1787	1658	2122	2203	
Avg per Game	200.8	226.4	243.1	205.4	223.4	207.3	265.3	244.8	
Passes Att.	279	271	256	264	294	274	288	303	
Completed	175	165	161	154	193	175	175	189	
Pct Completed Sacked	62.7 24	60.9 22	62.9 20	58.3 25	65.6 27	63.9 18	60.8 13	62.4 17	
Yards Lost	171	141	123	146	226	138	73	107	
INTERCEPTED BY	7	8	8	10	4	2	3	6	
Yards Returned	84	39	135	236	49	1	64	85	
Returned for TD	0	1	2	2	1	0	1	0	
OPP PUNT RETURNS	10	17	26	11	12	11	21	21	
Avg return	4.3	9.0	12.3	3.7	4.5	6.4	13.0	2.6	
OPP KICKOFF RET Avg return	23 22.7	11 18.0	13 22.8	12 21.7	20 22.6	12 20.6	14 23.1	6 25.3	
OPP TOUCHDOWNS	12	21	23	18	20	17	23.1	26	
Rushing	3	6	3	8	4	4	4	9	
Passing	9	12	16	10	14	11	18	16	
Returns	0	3	4	0	2	2	1	1	

WEEK 9 / THROUGH MONDAY, NOVEMBER 6, 2017

OFFENSE	N.E.	Denv.	Miami	Car.	Balt.	K.C.	Oak.	Phil.
GAMES (Won-Lost)	6-2	3-5	4-4	6-3	4-5	6-3	4-5	8-1
FIRST DOWNS	197	154	141	178	165	180	166	197
Rushing	49	46	31	70	58	47	38	65
Passing	124	93	89	94	92	118	111	110
	24	93 15	21	14	15	15	17	22
Penalty			2162				2921	
YDS GAINED (tot)	3289	2618		2818	2579	3346		3393
Avg per Game	411.1	327.3	270.3	313.1	286.6	371.8	324.6	377.0
RUSHING (net)	872	899	621	982	1088	1050	788	1231
Avg per Game	109.0	112.4	77.6	109.1	120.9	116.7	87.6	136.8
Rushes	221	216	186	269	261	220	193	283
Yards per Rush	3.9	4.2	3.3	3.7	4.2	4.8	4.1	4.3
PASSING (net)	2417	1719	1541	1836	1491	2296	2133	2162
Avg per Game	302.1	214.9	192.6	204.0	165.7	255.1	237.0	240.2
Passes Att.	309	289	290	294	308	294	313	292
Completed	206	173	185	181	197	204	200	177
Pct Completed	66.7	59.9	63.8	61.6	64.0	69.4	63.9	60.6
Yards Gained	2541	1895	1670	1995	1623	2444	2219	2297
Sacked	21	28	17	23	19	24	14	24
Yards Lost	124	176	129	159	132	148	86	135
Had intercepted	2	12	9	11	10	2	8	5
Yards Opp Ret	2	191	176	164	216	3	46	40
Opp TDs on Int	0	1	2	1	1	0	0	1
PUNTS	31	36	46	38	48	38	37	34
Avg Yards	43.2	45.4	45.2	47.4	46.1	44.6	50.3	46.6
PUNT RETURNS	15.2	25	22	25	19	20	16	18
Avg Return	10.5	9.9	6.4	6.5	11.8	8.2	5.4	11.2
Returned for TD	0	0	0.4	0.5	1	1	0	0
					16			
KICKOFF RETURNS	12 23.5	20 24.9	15 21.9	14 21.1	28.0	24 23.3	20 23.5	9 21.2
Avg Return								
Returned for TD	0	0	0	0	1	0	0	0
PENALTIES	59	63	60	39	57	72	59	63
Yards Penalized	543	514	455	334	441	657	554	578
FUMBLES BY	8	15	7	12	13	10	16	11
Fumbles Lost	3	7	2	5	4	2	5	5
Opp Fumbles	11	3	14	9	9	11	11	9
Opp Fum Lost	3	2	5	4	5	5	б	5
POSS. TIME (avg)		31:34	29:35	33:29	30:02	30:44	27:51	33:12
TOUCHDOWNS	22	16	13	16	20	27	23	32
Rushing	_							
Rusiiiiig	6	4	0	6	4	6	9	7
Passing	6 16	4 10	0 12	6 10	10	18	9 14	7 23
2								
Passing	16	10	12	10	10	18	14	23
Passing Returns	16 0	10 2	12 1	10 0	10 6	18 3	14 0	23 2
Passing Returns EXTRA-PT KICKS	16 0 20/21	10 2 15/15	12 1 9/12	10 0 15/16	10 6 17/17	18 3 25/25	14 0 22/23	23 2 25/29
Passing Returns EXTRA-PT KICKS 2-PT CONVERSIONS	16 0 20/21 1/1	10 2 15/15 0/1	12 1 9/12 1/1	10 0 15/16 0/0	10 6 17/17 1/3	18 3 25/25 0/2	14 0 22/23 0/0	23 2 25/29 3/3
Passing Returns EXTRA-PT KICKS 2-PT CONVERSIONS FIELD GOALS/FGA	16 0 20/21 1/1 20/23	10 2 15/15 0/1 13/18	12 1 9/12 1/1 9/10	10 0 15/16 0/0 19/20	10 6 17/17 1/3 17/20	18 3 25/25 0/2 22/23	14 0 22/23 0/0 12/14	23 2 25/29 3/3 20/23
Passing Returns EXTRA-PT KICKS 2-PT CONVERSIONS FIELD GOALS/FGA	16 0 20/21 1/1 20/23	10 2 15/15 0/1 13/18	12 1 9/12 1/1 9/10	10 0 15/16 0/0 19/20	10 6 17/17 1/3 17/20	18 3 25/25 0/2 22/23	14 0 22/23 0/0 12/14	23 2 25/29 3/3 20/23
Passing Returns EXTRA-PT KICKS 2-PT CONVERSIONS FIELD GOALS/FGA POINTS SCORED	16 0 20/21 1/1 20/23 216	10 2 15/15 0/1 13/18 150	12 1 9/12 1/1 9/10 116	10 0 15/16 0/0 19/20 168	10 6 17/17 1/3 17/20 190	18 3 25/25 0/2 22/23 253	14 0 22/23 0/0 12/14 196	23 2 25/29 3/3 20/23 283
Passing Returns EXTRA-PT KICKS 2-PT CONVERSIONS FIELD GOALS/FGA POINTS SCORED DEFENSE	16 0 20/21 1/1 20/23 216	10 2 15/15 0/1 13/18 150	12 1 9/12 1/1 9/10 116 Miami	10 0 15/16 0/0 19/20 168	10 6 17/17 1/3 17/20 190 Balt.	18 3 25/25 0/2 22/23 253 K.C.	14 0 22/23 0/0 12/14 196	23 2 25/29 3/3 20/23 283 Phil.
Passing Returns EXTRA-PT KICKS 2-PT CONVERSIONS FIELD GOALS/FGA POINTS SCORED DEFENSE POINTS ALLOWED OPP FIRST DOWNS	16 0 20/21 1/1 20/23 216 N.E. 179	10 2 15/15 0/1 13/18 150 Denv. 198	12 1 9/12 1/1 9/10 116 Miami 179	10 0 15/16 0/0 19/20 168 Car. 159	10 6 17/17 1/3 17/20 190 Balt. 171	18 3 25/25 0/2 22/23 253 K.C. 208	14 0 22/23 0/0 12/14 196 Oak. 214	23 2 25/29 3/3 20/23 283 Phil. 179 157
Passing Returns EXTRA-PT KICKS 2-PT CONVERSIONS FIELD GOALS/FGA POINTS SCORED DEFENSE POINTS ALLOWED OPP FIRST DOWNS Rushing	16 0 20/21 1/1 20/23 216 N.E. 179 183 51	10 2 15/15 0/1 13/18 150 Denv. 198 127 29	12 1 9/12 1/1 9/10 116 Miami 179 150 36	10 0 15/16 0/0 19/20 168 Car. 159 140	10 6 17/17 1/3 17/20 190 Balt. 171 157 54	18 3 25/25 0/2 22/23 253 K.C. 208 213 65	14 0 22/23 0/0 12/14 196 Oak. 214 170 51	23 2 25/29 3/3 20/23 283 Phil. 179 157 29
Passing Returns EXTRA-PT KICKS 2-PT CONVERSIONS FIELD GOALS/FGA POINTS SCORED DEFENSE POINTS ALLOWED OPP FIRST DOWNS Rushing Passing	16 0 20/21 1/1 20/23 216 N.E. 179 183 51 118	10 2 15/15 0/1 13/18 150 Denv. 198 127 29 83	12 1 9/12 1/1 9/10 116 Miami 179 150	10 0 15/16 0/0 19/20 168 Car. 159 140 38 94	10 6 17/17 1/3 17/20 190 Balt. 171 157	18 3 25/25 0/2 22/23 253 K.C. 208 213 65 124	14 0 22/23 0/0 12/14 196 Oak. 214 170	23 2 25/29 3/3 20/23 283 Phil. 179 157 29 113
Passing Returns EXTRA-PT KICKS 2-PT CONVERSIONS FIELD GOALS/FGA POINTS SCORED DEFENSE POINTS ALLOWED OPP FIRST DOWNS Rushing Passing Penalty	16 0 20/21 1/1 20/23 216 N.E. 179 183 51 118	10 2 15/15 0/1 13/18 150 Denv. 198 127 29 83 15	12 1 9/12 1/1 9/10 116 Miami 179 150 36 97 17	10 0 15/16 0/0 19/20 168 Car. 159 140 38 94 8	10 6 17/17 1/3 17/20 190 Balt. 171 157 54 86 17	18 3 25/25 0/2 22/23 253 K.C. 208 213 65 124 24	14 0 22/23 0/0 12/14 196 Oak. 214 170 51 110	23 2 25/29 3/3 20/23 283 Phil. 179 157 29 113 15
Passing Returns EXTRA-PT KICKS 2-PT CONVERSIONS FIELD GOALS/FGA POINTS SCORED DEFENSE POINTS ALLOWED OPP FIRST DOWNS Rushing Passing Penalty OPP YARDS GAINED	16 0 20/21 1/1 20/23 216 N.E. 179 183 51 118 14	10 2 15/15 0/1 13/18 150 Denv. 198 127 29 83 15 2246	12 1 9/12 1/1 9/10 116 Miami 179 150 36 97 17 2523	10 0 15/16 0/0 19/20 168 Car. 159 140 38 94 8 2467	10 6 17/17 1/3 17/20 190 Balt. 171 157 54 86 17 2795	18 3 25/25 0/2 22/23 253 K.C. 208 213 65 124 24 3513	14 0 22/23 0/0 12/14 196 Oak. 214 170 51 110 9	23 2 25/29 3/3 20/23 283 Phil. 179 157 29 113 15 2843
Passing Returns EXTRA-PT KICKS 2-PT CONVERSIONS FIELD GOALS/FGA POINTS SCORED DEFENSE POINTS ALLOWED OPP FIRST DOWNS Rushing Passing Penalty OPP YARDS GAINED Avg per Game	16 0 20/21 1/1 20/23 216 N.E. 179 183 51 118 14 3336 417.0	10 2 15/15 0/1 13/18 150 Denv. 198 127 29 83 15 2246 280.8	12 1 9/12 1/1 9/10 116 Miami 179 150 36 97 17 2523 315.4	10 0 15/16 0/0 19/20 168 Car. 159 140 38 94 8 2467 274.1	10 6 17/17 1/3 17/20 190 Balt. 171 157 54 86 17 2795 310.6	18 3 25/25 0/2 22/23 253 K.C. 208 213 65 124 24 3513 390.3	14 0 22/23 0/0 12/14 196 Oak. 214 170 51 110 9 3250 361.1	23 2 25/29 3/3 20/23 283 Phil. 179 157 29 113 15 2843 315.9
Passing Returns EXTRA-PT KICKS 2-PT CONVERSIONS FIELD GOALS/FGA POINTS SCORED DEFENSE POINTS ALLOWED OPP FIRST DOWNS Rushing Passing Penalty OPP YARDS GAINED Avg per Game OPP RUSHING(net)	16 0 20/21 1/1 20/23 216 N.E. 179 183 51 118 14 3336 417.0 972	10 2 15/15 0/1 13/18 150 Denv. 198 127 29 83 15 2246 280.8 707	12 1 9/12 1/1 9/10 116 Miami 179 150 36 97 17 2523 315.4 752	10 0 15/16 0/0 19/20 168 Car. 159 140 38 94 8 2467 274.1	10 6 17/17 1/3 17/20 190 Balt. 171 157 54 86 17 2795 310.6 1133	18 3 25/25 0/2 22/23 253 K.C. 208 213 65 124 24 3513 390.3 1180	14 0 22/23 0/0 12/14 196 Oak. 214 170 51 110 9 3250 361.1 1049	23 2 25/29 3/3 20/23 283 Phil. 179 157 29 113 15 2843 315.9 598
Passing Returns EXTRA-PT KICKS 2-PT CONVERSIONS FIELD GOALS/FGA POINTS SCORED DEFENSE POINTS ALLOWED OPP FIRST DOWNS Rushing Passing Penalty OPP YARDS GAINED Avg per Game OPP RUSHING(net) Avg per Game	16 0 20/21 1/1 20/23 216 N.E. 179 183 51 118 14 3336 417.0 972 121.5	10 2 15/15 0/1 13/18 150 Denv. 198 127 29 83 15 2246 280.8 707 88.4	12 1 9/12 1/1 9/10 116 Miami 179 150 36 97 17 2523 315.4 752 94.0	10 0 15/16 0/0 19/20 168 Car. 159 140 38 94 8 2467 274.1 706 78.4	10 6 17/17 1/3 17/20 190 Balt. 171 157 54 86 17 2795 310.6 1133 125.9	18 3 25/25 0/2 22/23 253 K.C. 208 213 65 124 24 3513 390.3 1180 131.1	14 0 22/23 0/0 12/14 196 Oak. 214 170 51 110 9 3250 361.1 1049 116.6	23 2 25/29 3/3 20/23 283 Phil. 179 157 29 113 15 2843 315.9 598 66.4
Passing Returns EXTRA-PT KICKS 2-PT CONVERSIONS FIELD GOALS/FGA POINTS SCORED DEFENSE POINTS ALLOWED OPP FIRST DOWNS Rushing Passing Penalty OPP YARDS GAINED AVG PER Game OPP RUSHING(net) Avg per Game Rushes	16 0 20/21 1/1 20/23 216 N.E. 179 183 51 118 14 3336 417.0 972 121.5 192	10 2 15/15 0/1 13/18 150 Denv. 198 127 29 83 15 2246 280.8 707 88.4 205	12 1 9/12 1/1 9/10 116 Miami 179 150 36 97 17 2523 315.4 752 94.0 204	10 0 15/16 0/0 19/20 168 Car. 159 140 38 94 8 2467 274.1 706 78.4 192	10 6 17/17 1/3 17/20 190 Balt. 171 157 54 86 17 2795 310.6 1133 125.9 272	18 3 25/25 0/2 22/23 253 K.C. 208 213 65 124 24 3513 390.3 1180 131.1 247	14 0 22/23 0/0 12/14 196 Oak. 214 170 51 110 9 3250 361.1 1049 116.6 257	23 2 25/29 3/3 20/23 283 Phil. 179 157 29 113 15 2843 315.9 598 66.4 166
Passing Returns EXTRA-PT KICKS 2-PT CONVERSIONS FIELD GOALS/FGA POINTS SCORED DEFENSE POINTS ALLOWED OPP FIRST DOWNS Rushing Passing Penalty OPP YARDS GAINED AVG PER Game OPP RUSHING(net) Avg per Game Rushes Yards per Rush	16 0 20/21 1/1 20/23 216 N.E. 179 183 51 118 14 3336 417.0 972 121.5 192 5.1	10 2 15/15 0/1 13/18 150 Denv. 198 127 29 83 15 2246 280.8 707 88.4 205 3.4	12 1 9/12 1/1 9/10 116 Miami 179 150 36 97 17 2523 315.4 752 94.0 204 3.7	10 0 15/16 0/0 19/20 168 Car. 159 140 38 94 8 2467 274.1 706 78.4 192 3.7	10 6 17/17 1/3 17/20 190 Balt. 171 157 54 86 17 2795 310.6 1133 125.9 272 4.2	18 3 25/25 0/2 22/23 253 K.C. 208 213 65 124 24 3513 390.3 1180 131.1 247 4.8	14 0 22/23 0/0 12/14 196 Oak. 214 170 51 110 9 3250 361.1 1049 116.6 257 4.1	23 2 25/29 3/3 20/23 283 Phil. 179 157 29 113 15 2843 315.9 598 66.4 166 3.6
Passing Returns EXTRA-PT KICKS 2-PT CONVERSIONS FIELD GOALS/FGA POINTS SCORED DEFENSE POINTS ALLOWED OPP FIRST DOWNS Rushing Passing Penalty OPP YARDS GAINED AVG PER Game OPP RUSHING(net) Avg per Game Rushes Yards per Rush OPP PASSING(net)	16 0 20/21 1/1 20/23 216 N.E. 179 183 51 118 14 3336 417.0 972 121.5 192 5.1	10 2 15/15 0/1 13/18 150 Denv. 198 127 29 83 15 2246 280.8 707 88.4 205 3.4 1539	12 1 9/12 1/1 9/10 116 Miami 179 150 36 97 17 2523 315.4 752 94.0 204 3.7 1771	10 0 15/16 0/0 19/20 168 Car. 159 140 38 94 8 2467 274.1 706 78.4 192 3.7	10 6 17/17 1/3 17/20 190 Balt. 171 157 54 86 17 2795 310.6 1133 125.9 272 4.2	18 3 25/25 0/2 22/23 253 K.C. 208 213 65 124 24 3513 390.3 1180 131.1 247 4.8 2333	14 0 22/23 0/0 12/14 196 Oak. 214 170 51 110 9 3250 361.1 1049 116.6 257 4.1 2201	23 2 25/29 3/3 20/23 283 Phil. 179 157 29 113 15 2843 315.9 598 66.4 166 3.6 2245
Passing Returns EXTRA-PT KICKS 2-PT CONVERSIONS FIELD GOALS/FGA POINTS SCORED DEFENSE POINTS ALLOWED OPP FIRST DOWNS Rushing Passing Penalty OPP YARDS GAINED Avg per Game OPP RUSHING(net) Avg per Game Rushes Yards per Rush OPP PASSING(net) Avg per Game	16 0 20/21 1/1 20/23 216 N.E. 179 183 51 118 14 3336 417.0 972 121.5 192 5.1 2364 295.5	10 2 15/15 0/1 13/18 150 Denv. 198 127 29 83 15 2246 280.8 707 88.4 205 3.4 1539 192.4	12 1 9/12 1/1 9/10 116 Miami 179 150 36 97 17 2523 315.4 752 94.0 204 3.7 1771 221.4	10 0 15/16 0/0 19/20 168 Car. 159 140 38 94 8 2467 274.1 706 78.4 192 3.7 1761 195.7	10 6 17/17 1/3 17/20 190 Balt. 171 157 54 86 17 2795 310.6 1133 125.9 272 4.2 1662 184.7	18 3 25/25 0/2 22/23 253 K.C. 208 213 65 124 24 3513 390.3 1180 131.1 247 4.8 2333 259.2	14 0 22/23 0/0 12/14 196 Oak. 214 170 51 110 9 3250 361.1 1049 116.6 257 4.1 2201 244.6	23 2 25/29 3/3 20/23 283 Phil. 179 157 29 113 15 2843 315.9 598 66.4 166 3.6 2245 249.4
Passing Returns EXTRA-PT KICKS 2-PT CONVERSIONS FIELD GOALS/FGA POINTS SCORED DEFENSE POINTS ALLOWED OPP FIRST DOWNS Rushing Passing Penalty OPP YARDS GAINED Avg per Game OPP RUSHING(net) Avg per Game Rushes Yards per Rush OPP PASSING(net) Avg per Game Passes Att.	16 0 20/21 1/1 20/23 216 N.E. 179 183 51 118 14 3336 417.0 972 121.5 192 5.1 2364 295.5 298	10 2 15/15 0/1 13/18 150 Denv. 198 127 29 83 15 2246 280.8 707 88.4 205 3.4 1539 192.4 249	12 1 9/12 1/1 9/10 116 Miami 179 150 36 97 17 2523 315.4 752 94.0 204 3.7 1771 221.4 249	10 0 15/16 0/0 19/20 168 Car. 159 140 38 94 8 2467 274.1 706 78.4 192 3.7 1761 195.7 282	10 6 17/17 1/3 17/20 190 Balt. 171 157 54 86 17 2795 310.6 1133 125.9 272 4.2 1662 184.7 282	18 3 25/25 0/2 22/23 253 K.C. 208 213 65 124 24 3513 390.3 1180 131.1 247 4.8 2333 259.2 323	14 0 22/23 0/0 12/14 196 Oak. 214 170 51 110 9 3250 361.1 1049 116.6 257 4.1 2201 244.6 288	23 2 25/29 3/3 20/23 283 Phil. 179 157 29 113 15 2843 315.9 598 66.4 166 3.6 2245 249.4 363
Passing Returns EXTRA-PT KICKS 2-PT CONVERSIONS FIELD GOALS/FGA POINTS SCORED DEFENSE POINTS ALLOWED OPP FIRST DOWNS Rushing Passing Penalty OPP YARDS GAINED Avg per Game OPP RUSHING(net) Avg per Game Rushes Yards per Rush OPP PASSING(net) Avg per Game Passes Att. Completed	16 0 20/21 1/1 20/23 216 N.E. 179 183 51 118 14 3336 417.0 972 121.5 192 5.1 2364 295.5 298 196	10 2 15/15 0/1 13/18 150 Denv. 198 127 29 83 15 2246 280.8 707 88.4 205 3.4 1539 192.4 249	12 1 9/12 1/1 9/10 116 Miami 179 150 36 97 17 2523 315.4 752 94.0 204 3.7 1771 221.4 249 174	10 0 15/16 0/0 19/20 168 Car. 159 140 38 94 8 2467 274.1 706 78.4 192 3.7 1761 195.7 282 183	10 6 17/17 1/3 17/20 190 Balt. 171 157 54 86 17 2795 310.6 1133 125.9 272 4.2 1662 184.7 282 160	18 3 25/25 0/2 22/23 253 K.C. 208 213 65 124 24 3513 390.3 1180 131.1 247 4.8 2333 259.2 323 177	14 0 22/23 0/0 12/14 196 Oak. 214 170 51 110 9 3250 361.1 1049 116.6 257 4.1 2201 244.6 288 205	23 2 25/29 3/3 20/23 283 Phil. 179 157 29 113 15 2843 315.9 598 66.4 166 3.6 2245 249.4 363 223
Passing Returns EXTRA-PT KICKS 2-PT CONVERSIONS FIELD GOALS/FGA POINTS SCORED DEFENSE POINTS ALLOWED OPP FIRST DOWNS Rushing Passing Penalty OPP YARDS GAINED Avg per Game OPP RUSHING(net) Avg per Game Rushes Yards per Rush OPP PASSING(net) Avg per Game Passes Att. Completed Pct Completed	16 0 20/21 1/1 20/23 216 N.E. 179 183 51 118 14 3336 417.0 972 121.5 192 5.1 2364 295.5 298 196 65.8	10 2 15/15 0/1 13/18 150 Denv. 198 127 29 83 15 2246 280.8 707 88.4 205 3.4 1539 192.4 249 149 59.8	12 1 9/12 1/1 9/10 116 Miami 179 150 36 97 17 2523 315.4 752 94.0 204 3.7 1771 221.4 249 174 69.9	10 0 15/16 0/0 19/20 168 Car. 159 140 38 94 8 2467 274.1 706 78.4 192 3.7 1761 195.7 282 183 64.9	10 6 17/17 1/3 17/20 190 Balt. 171 157 54 86 17 2795 310.6 1133 125.9 272 4.2 1662 184.7 282 160 56.7	18 3 25/25 0/2 22/23 253 K.C. 208 213 65 124 24 3513 390.3 1180 131.1 247 4.8 2333 259.2 323 177 54.8	14 0 22/23 0/0 12/14 196 Oak. 214 170 51 110 9 3250 361.1 1049 116.6 257 4.1 2201 244.6 288 205 71.2	23 2 25/29 3/3 20/23 283 Phil. 179 157 29 113 15 2843 315.9 598 66.4 166 3.6 2245 249.4 363 223 61.4
Passing Returns EXTRA-PT KICKS 2-PT CONVERSIONS FIELD GOALS/FGA POINTS SCORED DEFENSE POINTS ALLOWED OPP FIRST DOWNS Rushing Passing Penalty OPP YARDS GAINED Avg per Game OPP RUSHING(net) Avg per Game Rushes Yards per Rush OPP PASSING(net) Avg per Game Passes Att. Completed Pct Completed Sacked	16 0 20/21 1/1 20/23 216 N.E. 179 183 51 118 14 3336 417.0 972 121.5 192 5.1 2364 295.5 298 196 65.8 16	10 2 15/15 0/1 13/18 150 Denv. 198 127 29 83 15 2246 280.8 707 88.4 205 3.4 1539 192.4 249 149 59.8	12 1 9/12 1/1 9/10 116 Miami 179 150 36 97 17 2523 315.4 752 94.0 204 3.7 1771 221.4 249 174 69.9 16	10 0 15/16 0/0 19/20 168 Car. 159 140 38 94 8 2467 274.1 706 78.4 192 3.7 1761 195.7 282 183 64.9 29	10 6 17/17 1/3 17/20 190 Balt. 171 157 54 86 17 2795 310.6 1133 125.9 272 4.2 1662 184.7 282 160 56.7	18 3 25/25 0/2 22/23 253 K.C. 208 213 65 124 24 3513 390.3 1180 131.1 247 4.8 2333 259.2 323 177 54.8 19	14 0 22/23 0/0 12/14 196 Oak. 214 170 51 110 9 3250 361.1 1049 116.6 257 4.1 2201 244.6 288 205 71.2	23 2 25/29 3/3 20/23 283 Phil. 179 157 29 113 15 2843 315.9 598 66.4 166 3.6 2245 249.4 363 223 61.4 25
Passing Returns EXTRA-PT KICKS 2-PT CONVERSIONS FIELD GOALS/FGA POINTS SCORED DEFENSE POINTS ALLOWED OPP FIRST DOWNS Rushing Passing Penalty OPP YARDS GAINED Avg per Game OPP RUSHING(net) Avg per Game Rushes Yards per Rush OPP PASSING(net) Avg per Game Passes Att. Completed Pct Completed Sacked Yards Lost	16 0 20/21 1/1 20/23 216 N.E. 179 183 51 118 14 3336 417.0 972 121.5 192 5.1 2364 295.5 298 196 65.8 16	10 2 15/15 0/1 13/18 150 Denv. 198 127 29 83 15 2246 280.8 707 88.4 205 3.4 1539 192.4 249 149 59.8 19	12 1 9/12 1/1 9/10 116 Miami 179 150 36 97 17 2523 315.4 752 94.0 204 3.7 1771 221.4 249 174 69.9 16 96	10 0 15/16 0/0 19/20 168 Car. 159 140 38 94 8 2467 274.1 706 78.4 192 3.7 1761 195.7 282 183 64.9 29 165	10 6 17/17 1/3 17/20 190 Balt. 171 157 54 86 17 2795 310.6 1133 125.9 272 4.2 1662 184.7 282 160 56.7 22 143	18 3 25/25 0/2 22/23 253 K.C. 208 213 65 124 24 3513 390.3 1180 131.1 247 4.8 2333 259.2 323 177 54.8 19 101	14 0 22/23 0/0 12/14 196 Oak. 214 170 51 110 9 3250 361.1 1049 116.6 257 4.1 2201 244.6 288 205 71.2 13 73	23 2 25/29 3/3 20/23 283 Phil. 179 157 29 113 15 2843 315.9 598 66.4 166 3.6 2245 249.4 363 223 61.4 25 167
Passing Returns EXTRA-PT KICKS 2-PT CONVERSIONS FIELD GOALS/FGA POINTS SCORED DEFENSE POINTS ALLOWED OPP FIRST DOWNS Rushing Passing Penalty OPP YARDS GAINED Avg per Game OPP RUSHING(net) Avg per Game Rushes Yards per Rush OPP PASSING(net) Avg per Game Passes Att. Completed Pct Completed Sacked Yards Lost INTERCEPTED BY	16 0 20/21 1/1 20/23 216 N.E. 179 183 51 118 14 3336 417.0 972 121.5 192 5.1 2364 295.5 298 196 65.8 16 110 6	10 2 15/15 0/1 13/18 150 Denv. 198 127 29 83 15 2246 280.8 707 88.4 205 3.4 1539 192.4 249 149 59.8 19	12 1 9/12 1/1 9/10 116 Miami 179 150 36 97 17 2523 315.4 752 94.0 204 3.7 1771 221.4 249 174 69.9 16 96 3	10 0 15/16 0/0 19/20 168 Car. 159 140 38 94 8 2467 274.1 706 78.4 192 3.7 1761 195.7 282 183 64.9 29 165 4	10 6 17/17 1/3 17/20 190 Balt. 171 157 54 86 17 2795 310.6 1133 125.9 272 4.2 1662 184.7 282 160 56.7 22 143 13	18 3 25/25 0/2 22/23 253 K.C. 208 213 65 124 24 3513 390.3 1180 131.1 247 4.8 2333 259.2 323 177 54.8 19 101 8	14 0 22/23 0/0 12/14 196 Oak. 214 170 51 110 9 3250 361.1 1049 116.6 257 4.1 2201 244.6 288 205 71.2 13 73 0	23 2 25/29 3/3 20/23 283 Phil. 179 157 29 113 15 2843 315.9 598 66.4 166 3.6 2245 249.4 363 223 61.4 25 167 11
Passing Returns EXTRA-PT KICKS 2-PT CONVERSIONS FIELD GOALS/FGA POINTS SCORED DEFENSE POINTS ALLOWED OPP FIRST DOWNS Rushing Passing Penalty OPP YARDS GAINED Avg per Game OPP RUSHING(net) Avg per Game Rushes Yards per Rush OPP PASSING(net) Avg per Game Passes Att. Completed Pct Completed Sacked Yards Lost INTERCEPTED BY Yards Returned	16 0 20/21 1/1 20/23 216 N.E. 179 183 51 118 14 3336 417.0 972 121.5 192 5.1 2364 295.5 298 196 65.8 16 110 6 56	10 2 15/15 0/1 13/18 150 Denv. 198 127 29 83 15 2246 280.8 707 88.4 205 3.4 1539 192.4 249 149 59.8 19	12 1 9/12 1/1 9/10 116 Miami 179 150 36 97 17 2523 315.4 752 94.0 204 3.7 1771 221.4 249 174 69.9 16 96 3 21	10 0 15/16 0/0 19/20 168 Car. 159 140 38 94 8 2467 274.1 706 78.4 192 3.7 1761 195.7 282 183 64.9 29 165 4 65	10 6 17/17 1/3 17/20 190 Balt. 171 157 54 86 17 2795 310.6 1133 125.9 272 4.2 1662 184.7 282 160 56.7 22 143 13 270	18 3 25/25 0/2 22/23 253 K.C. 208 213 65 124 24 3513 390.3 1180 131.1 247 4.8 2333 259.2 323 177 54.8 19 101 8 69	14 0 22/23 0/0 12/14 196 Oak. 214 170 51 110 9 3250 361.1 1049 116.6 257 4.1 2201 244.6 288 205 71.2 13 73 0 0	23 2 25/29 3/3 20/23 283 Phil. 179 157 29 113 15 2843 315.9 598 66.4 166 3.6 2245 249.4 363 223 61.4 25 167 11 145
Passing Returns EXTRA-PT KICKS 2-PT CONVERSIONS FIELD GOALS/FGA POINTS SCORED DEFENSE POINTS ALLOWED OPP FIRST DOWNS Rushing Passing Penalty OPP YARDS GAINED Avg per Game OPP RUSHING(net) Avg per Game Rushes Yards per Rush OPP PASSING(net) Avg per Game Passes Att. Completed Pct Completed Sacked Yards Lost INTERCEPTED BY Yards Returned Returned for TD	16 0 20/21 1/1 20/23 216 N.E. 179 183 51 118 14 3336 417.0 972 121.5 192 5.1 2364 295.5 298 196 65.8 16 110 6 56 0	10 2 15/15 0/1 13/18 150 Denv. 198 127 29 83 15 2246 280.8 707 88.4 205 3.4 1539 192.4 249 149 59.8 19	12 1 9/12 1/1 9/10 116 Miami 179 150 36 97 17 2523 315.4 752 94.0 204 3.7 1771 221.4 249 174 69.9 16 96 3 21 0	10 0 15/16 0/0 19/20 168 Car. 159 140 38 94 8 2467 274.1 706 78.4 192 3.7 1761 195.7 282 183 64.9 29 165 4 65 0	10 6 17/17 1/3 17/20 190 Balt. 171 157 54 86 17 2795 310.6 1133 125.9 272 4.2 1662 184.7 282 160 56.7 22 143 13 270 2	18 3 25/25 0/2 22/23 253 K.C. 208 213 65 124 24 3513 390.3 1180 131.1 247 4.8 2333 259.2 323 177 54.8 19 101 8 69 0	14 0 22/23 0/0 12/14 196 Oak. 214 170 51 110 9 3250 361.1 1049 116.6 257 4.1 2201 244.6 288 205 71.2 13 73 0 0	23 2 25/29 3/3 20/23 283 Phil. 179 157 29 113 15 2843 315.9 598 66.4 166 3.6 2245 249.4 363 223 61.4 25 167 11 145 1
Passing Returns EXTRA-PT KICKS 2-PT CONVERSIONS FIELD GOALS/FGA POINTS SCORED DEFENSE POINTS ALLOWED OPP FIRST DOWNS Rushing Passing Penalty OPP YARDS GAINED Avg per Game OPP RUSHING(net) Avg per Game Rushes Yards per Rush OPP PASSING(net) Avg per Game Passes Att. Completed Pct Completed Sacked Yards Lost INTERCEPTED BY Yards Returned Returned for TD OPP PUNT RETURNS	16 0 20/21 1/1 20/23 216 N.E. 179 183 51 118 14 3336 417.0 972 121.5 192 5.1 2364 295.5 298 196 65.8 16 110 6 56 0 16	10 2 15/15 0/1 13/18 150 Denv. 198 127 29 83 15 2246 280.8 707 88.4 205 3.4 1539 192.4 249 149 59.8 19 100 5	12 1 9/12 1/1 9/10 116 Miami 179 150 36 97 17 2523 315.4 752 94.0 204 3.7 1771 221.4 249 174 69.9 16 96 3 21 0 19	10 0 15/16 0/0 19/20 168 Car. 159 140 38 94 8 2467 274.1 706 78.4 192 3.7 1761 195.7 282 183 64.9 29 165 4 65 0 13	10 6 17/17 1/3 17/20 190 Balt. 171 157 54 86 17 2795 310.6 1133 125.9 272 4.2 1662 184.7 282 160 56.7 22 143 13 270 20	18 3 25/25 0/2 22/23 253 K.C. 208 213 65 124 24 3513 390.3 1180 131.1 247 4.8 2333 259.2 323 177 54.8 19 101 8 69 0 14	14 0 22/23 0/0 12/14 196 Oak. 214 170 51 110 9 3250 361.1 1049 116.6 257 4.1 2201 244.6 288 205 71.2 13 73 0 0 0 21	23 2 25/29 3/3 20/23 283 Phil. 179 157 29 113 15 2843 315.9 598 66.4 166 3.6 2245 249.4 363 223 61.4 25 167 11 145 16
Passing Returns EXTRA-PT KICKS 2-PT CONVERSIONS FIELD GOALS/FGA POINTS SCORED DEFENSE POINTS ALLOWED OPP FIRST DOWNS Rushing Passing Penalty OPP YARDS GAINED Avg per Game OPP RUSHING(net) Avg per Game Rushes Yards per Rush OPP PASSING(net) Avg per Game Passes Att. Completed Pct Completed Sacked Yards Lost INTERCEPTED BY Yards Returned Returned for TD OPP PUNT RETURNS Avg return	16 0 20/21 1/1 20/23 216 N.E. 179 183 51 118 14 3336 417.0 972 121.5 192 5.1 2364 295.5 298 196 65.8 110 6 56 0 16 5.6	10 2 15/15 0/1 13/18 150 Denv. 198 127 29 83 15 2246 280.8 707 88.4 205 3.4 1539 192.4 249 149 59.8 19 100 5 126 1 16	12 1 9/12 1/1 9/10 116 Miami 179 150 36 97 17 2523 315.4 752 94.0 204 3.7 1771 221.4 249 174 69.9 16 96 3 21 0 19 7.8	10 0 15/16 0/0 19/20 168 Car. 159 140 38 94 8 2467 274.1 706 78.4 192 3.7 1761 195.7 282 183 64.9 29 165 4 65 0 13 5.9	10 6 17/17 1/3 17/20 190 Balt. 171 157 54 86 17 2795 310.6 1133 125.9 272 4.2 1662 184.7 282 160 56.7 22 143 13 270 20 9.6	18 3 25/25 0/2 22/23 253 K.C. 208 213 65 124 24 3513 390.3 1180 131.1 247 4.8 2333 259.2 323 177 54.8 19 101 8 69 0 14 5.9	14 0 22/23 0/0 12/14 196 Oak. 214 170 51 110 9 3250 361.1 1049 116.6 257 4.1 2201 244.6 288 205 71.2 13 73 0 0	23 2 25/29 3/3 20/23 283 Phil. 179 157 29 113 15 2843 315.9 598 66.4 166 3.6 2245 249.4 363 223 61.4 25 167 11 145 16 8.3
Passing Returns EXTRA-PT KICKS 2-PT CONVERSIONS FIELD GOALS/FGA POINTS SCORED DEFENSE POINTS ALLOWED OPP FIRST DOWNS Rushing Passing Penalty OPP YARDS GAINED AVG per Game OPP RUSHING(net) Avg per Game Rushes Yards per Rush OPP PASSING(net) Avg per Game Passes Att. Completed Pct Completed Sacked Yards Lost INTERCEPTED BY Yards Returned Returned for TD OPP PUNT RETURNS Avg return OPP KICKOFF RET	16 0 20/21 1/1 20/23 216 N.E. 179 183 51 118 14 3336 417.0 972 121.5 192 5.1 2364 295.5 298 196 65.8 110 6 56 0 16 5.6 29	10 2 15/15 0/1 13/18 150 Denv. 198 127 29 83 15 2246 280.8 707 88.4 205 3.4 1539 192.4 249 149 59.8 19 100 5 126 10.9	12 1 9/12 1/1 9/10 116 Miami 179 150 36 97 17 2523 315.4 752 94.0 204 3.7 1771 221.4 249 174 69.9 16 96 3 21 0 19 7.8 14	10 0 15/16 0/0 19/20 168 Car. 159 140 38 94 8 2467 274.1 706 78.4 192 3.7 1761 195.7 282 183 64.9 29 165 4 65 0 13 5.9 3	10 6 17/17 1/3 17/20 190 Balt. 171 157 54 86 17 2795 310.6 1133 125.9 272 4.2 1662 184.7 282 160 56.7 22 143 13 270 20 9.6	18 3 25/25 0/2 22/23 253 K.C. 208 213 65 124 24 3513 390.3 1180 131.1 247 4.8 2333 259.2 323 177 54.8 19 101 8 69 0 14 5.9 16	14 0 22/23 0/0 12/14 196 Oak. 214 170 51 110 9 3250 361.1 1049 116.6 257 4.1 2201 244.6 288 205 71.2 13 73 0 0	23 2 25/29 3/3 20/23 283 Phil. 179 157 29 113 15 2843 315.9 598 66.4 166 3.6 2245 249.4 363 223 61.4 25 167 11 145 166 8.3 22
Passing Returns EXTRA-PT KICKS 2-PT CONVERSIONS FIELD GOALS/FGA POINTS SCORED DEFENSE POINTS ALLOWED OPP FIRST DOWNS Rushing Passing Penalty OPP YARDS GAINED AVG per Game OPP RUSHING(net) Avg per Game Rushes Yards per Rush OPP PASSING(net) Avg per Game Passes Att. Completed Pct Completed Sacked Yards Lost INTERCEPTED BY Yards Returned Returned for TD OPP PUNT RETURNS Avg return OPP KICKOFF RET Avg return	16 0 20/21 1/1 20/23 216 N.E. 179 183 51 118 14 3336 417.0 972 121.5 192 5.1 2364 295.5 298 196 65.8 110 6 56 0 16 5.6 29 19.2	10 2 15/15 0/1 13/18 150 Denv. 198 127 29 83 15 2246 280.8 707 88.4 205 3.4 1539 192.4 249 149 59.8 19 100 5 126 10.9 10.9	12 1 9/12 1/1 9/10 116 Miami 179 150 36 97 17 2523 315.4 752 94.0 204 3.7 1771 221.4 249 174 69.9 16 96 3 21 0 19 7.8 14 19 19	10 0 15/16 0/0 19/20 168 Car. 159 140 38 94 8 2467 274.1 706 78.4 192 3.7 1761 195.7 282 183 64.9 29 165 4 65 0 13 5.9 3	10 6 17/17 1/3 17/20 190 Balt. 171 157 54 86 17 2795 310.6 1133 125.9 272 4.2 1662 184.7 282 160 56.7 22 143 13 270 20 9.6 14 18.0	18 3 25/25 0/2 22/23 253 K.C. 208 213 65 124 24 3513 390.3 1180 131.1 247 4.8 2333 259.2 323 177 54.8 19 101 8 69 0 14 5.9 16 19.9	14 0 22/23 0/0 12/14 196 Oak. 214 170 51 110 9 3250 361.1 1049 116.6 257 4.1 2201 244.6 288 205 71.2 13 73 0 0 0 0 21 6.5 9	23 2 25/29 3/3 20/23 283 Phil. 179 157 29 113 15 2843 315.9 598 66.4 166 3.6 2245 249.4 363 223 61.4 25 167 11 145 16 8.3 22 21.4
Passing Returns EXTRA-PT KICKS 2-PT CONVERSIONS FIELD GOALS/FGA POINTS SCORED DEFENSE POINTS ALLOWED OPP FIRST DOWNS Rushing Passing Penalty OPP YARDS GAINED Avg per Game OPP RUSHING(net) Avg per Game Rushes Yards per Rush OPP PASSING(net) Avg per Game Passes Att. Completed Pct Completed Sacked Yards Lost INTERCEPTED BY Yards Returned Returned for TD OPP PUNT RETURNS Avg return OPP KICKOFF RET Avg return	16 0 20/21 1/1 20/23 216 N.E. 179 183 51 118 14 3336 417.0 972 121.5 192 5.1 2364 295.5 298 196 65.8 16 110 6 56 0 16 5.6 29 19.2 22	10 2 15/15 0/1 13/18 150 Denv. 198 127 29 83 15 2246 280.8 707 88.4 205 3.4 1539 192.4 249 149 59.8 19 100 5 126 10.9 10.9	12 1 9/12 1/1 9/10 116 Miami 179 150 36 97 17 2523 315.4 752 94.0 204 3.7 1771 221.4 249 174 69.9 16 96 3 21 0 19 7.8 14 19.9 21	10 0 15/16 0/0 19/20 168 Car. 159 140 38 94 8 2467 274.1 706 78.4 192 3.7 1761 195.7 282 183 64.9 29 165 4 65 0 13 5.9 3	10 6 17/17 1/3 17/20 190 Balt. 171 157 54 86 17 2795 310.6 1133 125.9 272 4.2 1662 184.7 282 160 56.7 22 143 13 270 20 9.6 14 18.0 18	18 3 25/25 0/2 22/23 253 K.C. 208 213 65 124 24 3513 390.3 1180 131.1 247 4.8 2333 259.2 323 177 54.8 19 101 8 69 0 14 5.9 16 19.9 25	14 0 22/23 0/0 12/14 196 Oak. 214 170 51 110 9 3250 361.1 1049 116.6 257 4.1 2201 244.6 288 205 71.2 13 73 0 0 0 21 6.5 9 22.0 22	23 25/29 3/3 20/23 283 Phil. 179 157 29 113 15 2843 315.9 598 66.4 166 2245 249.4 363 223 61.4 25 167 11 145 1 16 8.3 22 21.4 20
Passing Returns EXTRA-PT KICKS 2-PT CONVERSIONS FIELD GOALS/FGA POINTS SCORED DEFENSE POINTS ALLOWED OPP FIRST DOWNS Rushing Passing Penalty OPP YARDS GAINED Avg per Game OPP RUSHING(net) Avg per Game Rushes Yards per Rush OPP PASSING(net) Avg per Game Passes Att. Completed Pct Completed Sacked Yards Lost INTERCEPTED BY Yards Returned Returned for TD OPP PUNT RETURNS Avg return OPP KICKOFF RET Avg return OPP TOUCHDOWNS Rushing	16 0 20/21 1/1 20/23 216 N.E. 179 183 51 118 14 3336 417.0 972 121.5 192 5.1 2364 295.5 298 196 65.8 110 65.6 29 19.2 22 5	10 2 15/15 0/1 13/18 150 Denv. 198 127 29 83 15 2246 280.8 707 88.4 205 3.4 1539 192.4 249 149 59.8 19 100 5 126 10.9 10.9	12 1/1 9/12 1/1 9/10 116 Miami 179 150 36 97 17 2523 315.4 752 94.0 204 3.7 1771 221.4 249 174 69.9 16 96 3 21 0 19 7.8 14 19.9 21 6	10 0 15/16 0/0 19/20 168 Car. 159 140 38 94 8 2467 274.1 706 78.4 192 3.7 1761 195.7 282 183 64.9 29 165 4 65 0 13 5.9 3	10 6 17/17 1/3 17/20 190 Balt. 171 157 54 86 17 2795 310.6 1133 125.9 272 4.2 1662 184.7 282 160 56.7 22 143 13 270 20 9.6 14 18.0 18	18 3 25/25 0/2 22/23 253 K.C. 208 213 65 124 24 3513 390.3 1180 131.1 247 4.8 2333 259.2 323 177 54.8 19 101 8 69 0 14 5.9 16 19.9 25 9	14 0 22/23 0/0 12/14 196 Oak. 214 170 51 110 9 3250 361.1 1049 116.6 257 4.1 2201 244.6 288 205 71.2 13 73 0 0 0 0 21 6.5 9	23 25/29 3/3 20/23 283 Phil. 179 157 29 113 15 2843 315.9 598 66.4 166 2245 249.4 363 223 61.4 25 167 11 145 1 16 8.3 22 21.4 20 4
Passing Returns EXTRA-PT KICKS 2-PT CONVERSIONS FIELD GOALS/FGA POINTS SCORED DEFENSE POINTS ALLOWED OPP FIRST DOWNS Rushing Passing Penalty OPP YARDS GAINED Avg per Game OPP RUSHING(net) Avg per Game Rushes Yards per Rush OPP PASSING(net) Avg per Game Passes Att. Completed Pct Completed Sacked Yards Lost INTERCEPTED BY Yards Returned Returned for TD OPP PUNT RETURNS Avg return OPP KICKOFF RET Avg return	16 0 20/21 1/1 20/23 216 N.E. 179 183 51 118 14 3336 417.0 972 121.5 192 5.1 2364 295.5 298 196 65.8 16 110 6 56 0 16 5.6 29 19.2 22	10 2 15/15 0/1 13/18 150 Denv. 198 127 29 83 15 2246 280.8 707 88.4 205 3.4 1539 192.4 249 149 59.8 19 100 5 126 10.9 10.9	12 1 9/12 1/1 9/10 116 Miami 179 150 36 97 17 2523 315.4 752 94.0 204 3.7 1771 221.4 249 174 69.9 16 96 3 21 0 19 7.8 14 19.9 21 6 12	10 0 15/16 0/0 19/20 168 Car. 159 140 38 94 8 2467 274.1 706 78.4 192 3.7 1761 195.7 282 183 64.9 29 165 4 65 0 13 5.9 3 19.3 17 3	10 6 17/17 1/3 17/20 190 Balt. 171 157 54 86 17 2795 310.6 1133 125.9 272 4.2 1662 184.7 282 160 56.7 22 143 13 270 20 9.6 14 18.0 18	18 3 25/25 0/2 22/23 253 K.C. 208 213 65 124 24 3513 390.3 1180 131.1 247 4.8 2333 259.2 323 177 54.8 19 101 8 69 0 14 5.9 16 19.9 25	14 0 22/23 0/0 12/14 196 Oak. 214 170 51 110 9 3250 361.1 1049 116.6 257 4.1 2201 244.6 288 205 71.2 13 73 0 0 0 0 21 6.5 9 22.0 22 6 14	23 25/29 3/3 20/23 283 Phil. 179 157 29 113 15 2843 315.9 598 66.4 166 2245 249.4 363 223 61.4 25 167 11 145 1 16 8.3 22 21.4 20 4 14
Passing Returns EXTRA-PT KICKS 2-PT CONVERSIONS FIELD GOALS/FGA POINTS SCORED DEFENSE POINTS ALLOWED OPP FIRST DOWNS Rushing Passing Penalty OPP YARDS GAINED Avg per Game OPP RUSHING(net) Avg per Game Rushes Yards per Rush OPP PASSING(net) Avg per Game Passes Att. Completed Pct Completed Sacked Yards Lost INTERCEPTED BY Yards Returned Returned for TD OPP PUNT RETURNS Avg return OPP KICKOFF RET Avg return OPP TOUCHDOWNS Rushing	16 0 20/21 1/1 20/23 216 N.E. 179 183 51 118 14 3336 417.0 972 121.5 192 5.1 2364 295.5 298 196 65.8 110 65.6 29 19.2 22 5	10 2 15/15 0/1 13/18 150 Denv. 198 127 29 83 15 2246 280.8 707 88.4 205 3.4 1539 192.4 249 149 59.8 19 100 5 126 10.9 10.9	12 1/1 9/12 1/1 9/10 116 Miami 179 150 36 97 17 2523 315.4 752 94.0 204 3.7 1771 221.4 249 174 69.9 16 96 3 21 0 19 7.8 14 19.9 21 6	10 0 15/16 0/0 19/20 168 Car. 159 140 38 94 8 2467 274.1 706 78.4 192 3.7 1761 195.7 282 183 64.9 29 165 4 65 0 13 5.9 3	10 6 17/17 1/3 17/20 190 Balt. 171 157 54 86 17 2795 310.6 1133 125.9 272 4.2 1662 184.7 282 160 56.7 22 143 13 270 20 9.6 14 18.0 18	18 3 25/25 0/2 22/23 253 K.C. 208 213 65 124 24 3513 390.3 1180 131.1 247 4.8 2333 259.2 323 177 54.8 19 101 8 69 0 14 5.9 16 19.9 25 9	14 0 22/23 0/0 12/14 196 Oak. 214 170 51 110 9 3250 361.1 1049 116.6 257 4.1 2201 244.6 288 205 71.2 13 73 0 0 0 0 21 6.5 9 22.0 22 6	23 25/29 3/3 20/23 283 Phil. 179 157 29 113 15 2843 315.9 598 66.4 166 2245 249.4 363 223 61.4 25 167 11 145 1 16 8.3 22 21.4 20 4

WEEK 9 / IHROUGH	MONDAI, NO
OFFENSE	NFL/Avg
GAMES (Won-Lost)	
FIRST DOWNS	159.7
Rushing	45.6
Passing	97.7
Penalty	16.4
YDS GAINED (tot)	
Avg per Game	335.4
RUSHING (net)	892.1 108.1
Avg per Game Rushes	220.2
Yards per Rush	4.1
PASSING (net)	1874.6
Avg per Game	227.2
Passes Att.	282.3
Completed	176.7
Pct Completed	62.6
Yards Gained	2003.1
Sacked	19.9
Yards Lost	128.5
Had intercepted	
Yards Opp Ret	108.8
Opp TDs on Int PUNTS	0.9
	38.8 45.9
Avg Yards	17.2
PUNT RETURNS Avg Return	8.3
Returned for TD	0.2
KICKOFF RETURNS	14.5
Avg Return	21.9
Returned for TD	0.1
PENALTIES	56.6
Yards Penalized	487.9
FUMBLES BY	10.9
Fumbles Lost	4.7
Opp Fumbles	10.9
Opp Fum Lost	4.7
POSS. TIME (avg)	30:00
TOUCHDOWNS Rushing	19.9
Passing	5.8 12.3
Returns	1.8
EXTRA POINTS(tot)	
Kicks Made/2Pt	30%
FIELD GOALS/FGA	14/17
POINTS SCORED	181.1
DEFENSE	NFL/Avg
POINTS ALLOWED	181.1
OPP FIRST DOWNS	159.7
Rushing Passing	45.6 97.7
Penalty	16.4
OPP YARDS GAINED	
Avg per Game	335.4
OPP RUSHING(net)	892.1
Avg per Game	108.1
Rushes	220.2
Yards per Rush	4.1
OPP PASSING(net)	1874.6
Avg per Game	227.2
Passes Att.	282.3
Completed	176.7
Pct Completed Sacked	62.6
Yards Lost	19.9 128.5
INTERCEPTED BY	6.8
Yards Returned	108.8
Returned for TD	0.9
OPP PUNT RETURNS	17.2
Avg return	8.3
OPP KICKOFF RET	
	14.5
Avg return	21.9
Avg return OPP TOUCHDOWNS	21.9 19.9
Avg return OPP TOUCHDOWNS Rushing	21.9 19.9 5.8
Avg return OPP TOUCHDOWNS Rushing Passing	21.9 19.9 5.8 12.3
Avg return OPP TOUCHDOWNS Rushing	21.9 19.9 5.8

WEEK 9 / THROUGH MONDAY, NOVEMBER 6, 2017

MERIC 2	/ 1111	COOGII	MONDA	AI, NO	تجاطيني ۵		
		TEA	M RANI	KINGS			
Am	erica	n Foot	tball	Confe	rence		
	Off	Eense		De	Defense		
	Total	Rush	Pass	Total	Rush	Pass	
Balt.	14	3	16	5	14	3	
Buff.	12	5	15	11	4	13	
Cin.	16	16	13	4	9	5	
Cleve.	13	12	8	6	1	8	
Denver	7	7	7	1	2	4	
Hou.	5	2	6	10	5	11	
Ind.	11	11	9	15	8	15	
Jax	3	*1	11	2	13	*1	
K.C.	2	6	2	14	15	14	
L.AC	6	13	4	9	16	6	
Miami	15	15	14	7	3	7	
N.E.	*1	8	*1	16	12	16	
Jets	10	10	10	12	11	10	
Oak.	8	14	5	13	10	12	
Pitt.	4	9	3	3	7	2	
	_			_	_		

Tenn. 9 4 12 8 6 9 National Football Conference Offense Defense Total Rush Pass Total Rush Pass

	Total	Rush	Pass	Total	Rush	Pass	
Ariz.	10	16	4	12	5	12	
Atl.	5	7	5	5	10	4	
Car.	12	8	15	*1	2	1	
Chi.	16	4	16	3	7	5	
Dallas	6	1	11	7	6	8	
Det.	11	15	6	11	4	14	
G.B.	13	10T	14	13	13	10	
Rams	2	3	7	9	14	3	
Minn.	7	6	10	2	3	2	
N.O.	1	5	3	8	11	6	
Giants	: 15	13	13	16	15	15	
Phil.	4	2	9	4	*1	13	
S.F.	14	12	12	14	16	11	
Sea.	3	9	1	6	8	7	
T.B.	8	14	2	15	12	16	
Wash.	9	10T	8	10	9	9	
Na	tional	L Foot	ball	League	9		
	Off	ense	Defense				
	m - L - 1	D1-	m - L - 1	D1-	D		

	Of:	fense			fense	
1	Total	Rush	Pass	Total	Rush	Pass
Ariz.	15	31	5	23	11	24
Atl.	6	13	6	12	18	10
Balt.	30	8	31	7	29	3
Buff.	26	11	30	22	8	26
Car.	21	15	24	*1	2	6
Chi.	29	6	32	8	13	11
Cin.	32	32	28	6	20	5
Cleve.	27	23	22	9	4	17
Dallas	8	2	17	14	12	15
Denver	18	14	19	2	5	4
Det.	16	29	7	21	6	27
G.B.	23	21T	21	25	23	20
Hou.	12	4	16	20	9	21
Ind.	25	20	23	31	17	31
Jax	9	*1	26	3	27	*1
K.C.	7	12	8	29	30	28
L.AC	17	25	12	19	31	8
Rams	3	5	10	16	26	9
Miami	31	30	29	10	7	14
Minn.	11	9	14	4	3	7
N.E.	*1	16	*1	32	25	32
N.O.	2	7	4	15	19	12
Giants	28	27	20	30	28	29
Jets	22	18	25	24	24	19
Oak.	19	26	15	26	21	22
Phil.	5	3	13	11	*1	25
Pitt.	10	17	9	5	14	2
S.F.	24	24	18	27	32	23
Sea.	4	19	2	13	15	13
T.B.	13	28	3	28	22	30
Tenn.	20	10	27	17	10	18
Wash.	14	21T	11	18	16	16
T		ed for	_	ition		
	_ T ~	T		_		

^{* =} League Leader

AFC / TEAM/OFFENSE RANK

(A) (B) (C) (D) (E) (F) (G) (H) (I) (J) (K) (L) (M) (N) (O) (P) (Q) Tm BAL 14 BUF 12 CTN 16 11t CLE 13 бt 12t 11t 14 DEN 7 6t HOU 3t. 4 IND 11 15t 16 1t 2 12 14 JAC 11t KC 2. 2. 15t 10 6t 7t 7 LAC 11t MTA 15 13 11 12t 15 5t NE3t 3 4t 15 NYJ 10 1t 12t 13 10 14 OAK 4t 11 15 PIT 16 16 5t TEN 9 12t 13 7t 5 14

AFC / OPPONENT/DEFENSE RANK

 $(\texttt{F}) \ (\texttt{G}) \ (\texttt{H}) \ (\texttt{I}) \ (\texttt{J}) \ (\texttt{K}) \ (\texttt{L}) \ (\texttt{M}) \ (\texttt{N}) \ (\texttt{O}) \ (\texttt{P}) \ (\texttt{Q}) \ (\texttt{R}) \ (\texttt{S})$ Tm (A) (B) (C) (D) (E) BAL 5 5 14 9 11 2t 8 4t 11 7 BUF 11 2. 2. 15t CIN б 14 12 CLE DEN 7t 13 HOU 10 IND 15 2t 13 JAC 2 1 13 5t 2t 14 KC 14 LAC 9 12t 4 2. 2t. 10 4 t 6t. 8 MIA 7 7t 8 7t 3 14 NE 16 7t NYJ 12 2t OAK 13 12t 11 11 6t 11 PIT 3 TEN 8 2t 16 14 5t 15 16 16 15t

- (A) Total Yards per Game
- (B) Yards per Play
- (C) Rushing Yards per Game
- (D) Rushing Yards per Attempt
- (E) Passing Net Yards per Game
- (F) Passing Net Yards per Play
- (G) Passing, Percent Had Intercepted
- (H) Sacks per Pass Play
- (I) First Downs per Game
- (J) Third Down Efficiency
- (K) Fourth Down Efficiency
- (L) Punt Return Average
- (M) Kickoff Return Average
- (N) Gross Punting Average
- (O) Net Punting Average
- (P) Points per Game
- (Q) Field Goal Percentage
- (R) Points per Game Differential
- (S) Net Yards per Game Differential

NFC / TEAM/OFFENSE RANK

(A) (B) (C) (D) (E) (F) (G) (H) (I) (J) (K) (L) (M) (N) (O) (P) (Q) Tm ARI 10 11 11 13t 7t 11t 12 CAR 12 CHI 16 15t 6t DAL 6 DET 11 15t GB 13 10t 1t 10t 11t LAR MIN 7 15t 3 2. 3t NO 10t NYG 15 1.0 15t 15 13t PHI 4 1t 2 SF 14 7t SEA 3 1.0 6 14 7 13 3t 13 11 15 13 11 TB WAS 9 8 10t 12 14 12 6t 15

NFC / OPPONENT/DEFENSE RANK

(F) (G) (H) (I) (J) (K) (L) (M) (N) (O) (P) (Q) (R) (S) Tm (A) (B) (C) (D) (E) ARI 12 8t 14 3 14 14 16 14 ATL 5 CAR 4t 10t 11t 15 14 12 CHI DAL 8t DET 11 4t 10 GB 13 13 13 LAR 9 4t MIN 11t 1t 13 NO 4 t NYG 16 3 16 7 15 4 15 PHI 4 10t SF 14 11t 1 15 16 8 12 SEA 6 TB 15 1t 8 WAS 10 11t 12

- (A) Total Yards per Game
- (B) Yards per Play
- (C) Rushing Yards per Game
- (D) Rushing Yards per Attempt
- (E) Passing Net Yards per Game
- (F) Passing Net Yards per Play
- (G) Passing, Percent Had Intercepted
- (H) Sacks per Pass Play
- (I) First Downs per Game
- (J) Third Down Efficiency
- (K) Fourth Down Efficiency
- (L) Punt Return Average
- (M) Kickoff Return Average
- (N) Gross Punting Average
- (O) Net Punting Average
- (P) Points per Game
- (Q) Field Goal Percentage
- (R) Points per Game Differential
- (S) Net Yards per Game Differential

NFL / TEAM/OFFENSE RANK

(A) (B) (C) (D) (E) (F) (G) (H) (I) (J) (K) (L) (M) (N) (O) (P) (Q) Tm BAL 30 2. BUF 26 18t 11 CIN 32 2.8 2.1 2.0 28t 20t CLE 27 17t 32 25t 29t **DEN** 18 17t 19 27t 9 22t 26 6t 7 28 нои 12 бt IND 25 29t 31 JAC 9 5t 10 3t 3t 23 8t 20t KC 29t 17 2.1 LAC 17 17t 24 12t 10 22t 32 2.5 26t. 31 26 23 MIA 31 9t NE6t 6 6t 29 13t NYJ 22 3t 25t 24 11 OAK 19 6t 2 15t PIT 10 б 12t 18 21t 29 9t TEN 20 26t 28 12t 8 11t 16 32 ARI 15 27t 10t 14 25 16 ATL 6 25 19 CAR 21 2.7 2.4 2.2 3.0 21t 22 2.4 CHI 29 30t 23 12t 18 29t 20 27 DAL 8 4 4 9 24 бt 29t 1 DET 16 3.0 2.4 8t. 15t. 2.0 GB 23 21t 1t 13 11t 20t LAR 3 5 11 21t 19 1 10 MIN 11 12t 6 29t 5 32 24 13 5t 13 3t 27 20t NO NYG 28 30t 25 27t 21 28t 27t PHI 5 1t 3t 16 13t SF 24 2.4 17 14 2.0 9t 6t 20 15 SEA 4 2.2 2. 10t. 7 2.2 1.0 TB 13 28 25 5t 22 18t 15 22 WAS 14 14 21t 23 21 24 21 12t 30 27

- (A) Total Yards per Game
- (B) Yards per Play
- (C) Rushing Yards per Game
- (D) Rushing Yards per Attempt
- (E) Passing Net Yards per $\operatorname{\mathsf{Game}}$
- (F) Passing Net Yards per Play
- (G) Passing, Percent Had Intercepted
- (H) Sacks per Pass Play
- (I) First Downs per Game
- (J) Third Down Efficiency
- (K) Fourth Down Efficiency
- (L) Punt Return Average
- (M) Kickoff Return Average
- (N) Gross Punting Average
- (O) Net Punting Average
- (P) Points per Game(Q) Field Goal Percentage

NFL / OPPONENT/DEFENSE RANK

 $\label{eq:thm_eq} \text{Tm} \quad \text{(A) (B) (C) (D) (E) (F) (G) (H) (I) (J) (K) (L) (M) (N) (O) (P) (Q) (R) (S) }$ BAL 6t 6 16 2t 16 7t 22t 14 2.1 BUF 22 22t 19t 17t 5t 30t 11 2.0 2.4 15t 21 9t 30 2.8 2.3 CIN 6 CLE 1t 22 18t 30 17t 25t 21 DEN 12t 25 26t 29 HOU 20 2t 27 IND 31 9t 4t 26 JAC KC 29 21t 10 7t 2.0 LAC 19 3t 19t 25 7t 13t 16t 12t 11t 12t 18 MTA 10 2.1 16t 3t. 28 2.8 2.8 NE 6 17 16t 15t NYJ 24 4t 17 18t 11 OAK 26 29t 14 21t 14 18t 21 13t 21 4 7 24 9t 25 11 3t 16t 10 PIT TEN 17 28t 30t 19 17t 28 ARI 23 19t 30 30t 27 17t 31 12 11 29 ATL 12 21 15 24 16t 8 18t 15 CAR 1 CHI 8 9t 9 2.7 2.4 2. 2. 2.8 CHI 26t 31 DAL 14 17t DET 21 2.7 2.4 2.2 15t 11t 9t 16 2.0 6 13 15t GB 13t 18 LAR 16 9t 3t 1 MIN 4 26t 4 22t 6 NO 15 1t 27 9t NYG 30 29t 22t 23 6 32 PHI 11 6t 15 19 6 12 18t 2 SF 2.3 26t 1 18t 31 29 31 SEA 13 5 13 5t 16t 7t 2.4 12t 8 12t 15 2.5 TB 28 28t 32 1t 13 18t 26 25t 10 25 WAS 18 17 19t 26t 21 2t 12 24 24 5 22

- (A) Total Yards per Game
- (B) Yards per Play
- (C) Rushing Yards per Game
- (D) Rushing Yards per Attempt
- (E) Passing Net Yards per $\operatorname{\mathsf{Game}}$
- (F) Passing Net Yards per Play
- (G) Passing, Percent Had Intercepted
- (H) Sacks per Pass Play
- (I) First Downs per Game
- (J) Third Down Efficiency
- (K) Fourth Down Efficiency
- (L) Punt Return Average
- (M) Kickoff Return Average
- (N) Gross Punting Average
- (0) Net Punting Average
- (P) Points per Game
- (Q) Field Goal Percentage
- (R) Points per Game Differential
- (S) Net Yards per Game Differential

AFC / TOTAL OFFENSE

Rank	Team	Total	Rushing	Passing	Total	Rushing	Passing
1)	New England	3289	872	2417	411.1	109.0	302.1
2)	Kansas City	3346	1050	2296	371.8	116.7	255.1
3)	Jacksonville	2939	1332	1607	367.4	166.5	200.9
4)	Pittsburgh	2910	871	2039	363.8	108.9	254.9
5)	Houston	2860	1062	1798	357.5	132.8	224.8
6)	Los Angeles Chargers	2662	711	1951	332.8	88.9	243.9
7)	Denver	2618	899	1719	327.3	112.4	214.9
8)	Oakland	2921	788	2133	324.6	87.6	237.0
9)	Tennessee	2542	943	1599	317.8	117.9	199.9
10)	New York Jets	2794	960	1834	310.4	106.7	203.8
11)	Indianapolis	2741	888	1853	304.6	98.7	205.9
12)	Buffalo	2430	935	1495	303.8	116.9	186.9
13)	Cleveland	2410	761	1649	301.3	95.1	206.1
14)	Baltimore	2579	1088	1491	286.6	120.9	165.7
15)	Miami	2162	621	1541	270.3	77.6	192.6
16)	Cincinnati	2158	578	1580	269.8	72.3	197.5

AFC / TOTAL DEFENSE

Rank	Team	Total	Rushing	Passing	Total	Rushing	Passing
1)	Denver	2246	707	1539	280.8	88.4	192.4
2)	Jacksonville	2250	999	1251	281.3	124.9	156.4
3)	Pittsburgh	2293	853	1440	286.6	106.6	180.0
4)	Cincinnati	2473	932	1541	309.1	116.5	192.6
5)	Baltimore	2795	1133	1662	310.6	125.9	184.7
6)	Cleveland	2508	674	1834	313.5	84.3	229.3
7)	Miami	2523	752	1771	315.4	94.0	221.4
8)	Tennessee	2647	774	1873	330.9	96.8	234.1
9)	Los Angeles Chargers	2696	1081	1615	337.0	135.1	201.9
10)	Houston	2713	768	1945	339.1	96.0	243.1
11)	Buffalo	2757	755	2002	344.6	94.4	250.3
12)	New York Jets	3198	1089	2109	355.3	121.0	234.3
13)	Oakland	3250	1049	2201	361.1	116.6	244.6
14)	Kansas City	3513	1180	2333	390.3	131.1	259.2
15)	Indianapolis	3542	1025	2517	393.6	113.9	279.7
16)	New England	3336	972	2364	417.0	121.5	295.5

NFC / TOTAL OFFENSE

Rank Team		Total	Rushing	Passing	Total	Rushing	Passing
1)	New Orleans	3140	982	2158	392.5	122.8	269.8
2)	Los Angeles Rams	3057	1055	2002	382.1	131.9	250.3
3)	Seattle	3029	831	2198	378.6	103.9	274.8
4)	Philadelphia	3393	1231	2162	377.0	136.8	240.2
5)	Atlanta	2976	916	2060	372.0	114.5	257.5
6)	Dallas	2964	1185	1779	370.5	148.1	222.4
7)	Minnesota	2868	960	1908	358.5	120.0	238.5
8)	Tampa Bay	2836	655	2181	354.5	81.9	272.6
9)	Washington	2744	789	1955	343.0	98.6	244.4
10)	Arizona	2700	611	2089	337.5	76.4	261.1
11)	Detroit	2687	639	2048	335.9	79.9	256.0
12)	Carolina	2818	982	1836	313.1	109.1	204.0
13)	Green Bay	2481	789	1692	310.1	98.6	211.5
14)	San Francisco	2785	829	1956	309.4	92.1	217.3
15)	New York Giants	2394	694	1700	299.3	86.8	212.5
16)	Chicago	2301	1041	1260	287.6	130.1	157.5

NFC / TOTAL DEFENSE

Rank	Team	Total	Rushing	Passing	Total	Rushing	Passing
1)	Carolina	2467	706	1761	274.1	78.4	195.7
2)	Minnesota	2257	651	1606	282.1	81.4	200.8
3)	Chicago	2496	835	1661	312.0	104.4	207.6
4)	Philadelphia	2843	598	2245	315.9	66.4	249.4
5)	Atlanta	2574	916	1658	321.8	114.5	207.3
6)	Seattle	2580	875	1705	322.5	109.4	213.1
7)	Dallas	2597	810	1787	324.6	101.3	223.4
,							
8)	New Orleans	2613	929	1684	326.6	116.1	210.5
9)	Los Angeles Rams	2616	973	1643	327.0	121.6	205.4
10)	Washington	2695	884	1811	336.9	110.5	226.4
11)	Detroit	2734	719	2015	341.8	89.9	251.9
12)	Arizona	2798	804	1994	349.8	100.5	249.3
13)	Green Bay	2859	944	1915	357.4	118.0	239.4
14)	San Francisco	3424	1221	2203	380.4	135.7	244.8
15)	Tampa Bay	3112	933	2179	389.0	116.6	272.4
16)	New York Giants	3129	1007	2122	391.1	125.9	265.3

NFL / TOTAL OFFENSE

Rank	Toam	Total	Rushing	Dagging	Total	Rushing	Dagging
1)	New England	3289	872	2417	411.1	109.0	302.1
2)	New Orleans	3140	982	2158	392.5	122.8	269.8
3)		3057		2002	382.1	131.9	250.3
3) 4)	Los Angeles Rams Seattle	3029	1055 831	2198	378.6	103.9	274.8
							240.2
5)	Philadelphia Atlanta	3393 2976	1231	2162	377.0 372.0	136.8	
6)			916	2060		114.5	257.5
7)	Kansas City	3346	1050	2296	371.8	116.7	255.1
8)	Dallas	2964	1185	1779	370.5	148.1	222.4
9)	Jacksonville	2939	1332	1607	367.4	166.5	200.9
10)	Pittsburgh	2910	871	2039	363.8	108.9	254.9
11)	Minnesota	2868	960	1908	358.5	120.0	238.5
12)	Houston	2860	1062	1798	357.5	132.8	224.8
13)	Tampa Bay	2836	655	2181	354.5	81.9	272.6
14)	Washington	2744	789	1955	343.0	98.6	244.4
15)	Arizona	2700	611	2089	337.5	76.4	261.1
16)	Detroit	2687	639	2048	335.9	79.9	256.0
17)	Los Angeles Chargers		711	1951	332.8	88.9	243.9
18)	Denver	2618	899	1719	327.3	112.4	214.9
19)	Oakland	2921	788	2133	324.6	87.6	237.0
20)	Tennessee	2542	943	1599	317.8	117.9	199.9
21)	Carolina	2818	982	1836	313.1	109.1	204.0
22)	New York Jets	2794	960	1834	310.4	106.7	203.8
23)	Green Bay	2481	789	1692	310.1	98.6	211.5
24)	San Francisco	2785	829	1956	309.4	92.1	217.3
25)	Indianapolis	2741	888	1853	304.6	98.7	205.9
26)	Buffalo	2430	935	1495	303.8	116.9	186.9
27)	Cleveland	2410	761	1649	301.3	95.1	206.1
28)	New York Giants	2394	694	1700	299.3	86.8	212.5
29)	Chicago	2301	1041	1260	287.6	130.1	157.5
30)	Baltimore	2579	1088	1491	286.6	120.9	165.7
31)	Miami	2162	621	1541	270.3	77.6	192.6
32)	Cincinnati	2158	578	1580	269.8	72.3	197.5
•							

NFL / TOTAL DEFENSE

- I	_		D 1. '	.	m . 1	D 1. 1	.
	Team		Rushing			Rushing	_
1)	Carolina	2467	706	1761	274.1	78.4	195.7
2)	Denver	2246	707	1539	280.8	88.4	192.4
3)	Jacksonville	2250	999	1251	281.3	124.9	156.4
4)	Minnesota	2257	651	1606	282.1	81.4	200.8
5)	Pittsburgh	2293	853	1440	286.6	106.6	180.0
6)	Cincinnati	2473	932	1541	309.1	116.5	192.6
7)	Baltimore	2795	1133	1662	310.6	125.9	184.7
8)	Chicago	2496	835	1661	312.0	104.4	207.6
9)	Cleveland	2508	674	1834	313.5	84.3	229.3
10)	Miami	2523	752	1771	315.4	94.0	221.4
11)	Philadelphia	2843	598	2245	315.9	66.4	249.4
12)	Atlanta	2574	916	1658	321.8	114.5	207.3
13)	Seattle	2580	875	1705	322.5	109.4	213.1
14)	Dallas	2597	810	1787	324.6	101.3	223.4
15)	New Orleans	2613	929	1684	326.6	116.1	210.5
16)	Los Angeles Rams	2616	973	1643	327.0	121.6	205.4
17)	Tennessee	2647	774	1873	330.9	96.8	234.1
18)	Washington	2695	884	1811	336.9	110.5	226.4
19)	Los Angeles Chargers	2696	1081	1615	337.0	135.1	201.9
20)	Houston	2713	768	1945	339.1	96.0	243.1
21)	Detroit	2734	719	2015	341.8	89.9	251.9
22)	Buffalo	2757	755	2002	344.6	94.4	250.3
23)	Arizona	2798	804	1994	349.8	100.5	249.3
24)	New York Jets	3198	1089	2109	355.3	121.0	234.3
25)	Green Bay	2859	944	1915	357.4	118.0	239.4
26)	Oakland	3250	1049	2201	361.1	116.6	244.6
27)	San Francisco	3424	1221	2203	380.4	135.7	244.8
28)	Tampa Bay	3112	933	2179	389.0	116.6	272.4
29)	Kansas City	3513	1180	2333	390.3	131.1	259.2
30)	New York Giants	3129	1007	2122	391.1	125.9	265.3
31)	Indianapolis	3542	1025	2517	393.6	113.9	279.7
32)	New England	3336	972	2364	417.0	121.5	295.5
J &)	New Eligrand	3330	J 1 Z	2304	41/.0	121.5	475.5

AFC / TAKEAWAYS, GIVEAWAYS

		TAKEAWAYS			G:	IVEAV	N	iet	
Rank	Team	Int	Fum	Total	. Int	Fum	Total	D	iff
1)	Buffalo	11	6	17	2	4	6	=	+11
2)	Kansas City	8	5	13	2	2	4	=	+9
3)	Jacksonville	10	6	16	5	4	9	=	+7
4t)	Baltimore	13	5	18	10	4	14	=	+4
4t)	New England	6	3	9	2	3	5	=	+4
6t)	Indianapolis	7	6	13	6	5	11	=	+2
6t)	New York Jets	9	7	16	7	7	14	=	+2
8t)	Los Angeles Charger	s 5	4	: 9	6	2	8	=	+1
8t)	Tennessee	9	3	12	7	4	11	=	+1
10t)	Houston	8	4	12	8	5	13	=	-1
10t)	Pittsburgh	7	4	: 11	9	3	12	=	-1
12)	Miami	3	5	8	9	2	11	=	-3
13)	Oakland	0	6	6	8	5	13	=	-7
14)	Cincinnati	5	1	. 6	8	7	15	=	-9
15t)	Cleveland	5	4	: 9	17	4	21	=	-12
15t)	Denver	5	2	: 7	12	7	19	=	-12
	Totals	111	71	. 182	118	68	186	=	-4

NFC / TAKEAWAYS, GIVEAWAYS

		TAKEAWAYS			G:	CVEAV	N	et	
Rank	Team	Int F	um '	Total	Int	Fum	Total	D	iff
1t)	Detroit	10	6	16	4	6	10	=	+6
1t)	Philadelphia	11	5	16	5	5	10	=	+6
3t)	Green Bay	6	8	14	7	2	9	=	+5
3t)	Seattle	8	6	14	7	2	9	=	+5
5t)	Dallas	4	7	11	4	4	8	=	+3
5t)	Los Angeles Rams	10	5	15	4	8	12	=	+3
5t)	New Orleans	9	3	12	4	5	9	=	+3
8)	Minnesota	7	3	10	3	5	8	=	+2
9)	Tampa Bay	5	7	12	8	5	13	=	-1
10)	Washington	8	4	12	4	10	14	=	-2
11t)	New York Giants	3	4	7	6	4	10	=	-3
11t)	San Francisco	6	5	11	8	6	14	=	-3
13t)	Arizona	8	1	9	9	4	13	=	-4
13t)	Atlanta	2	4	6	7	3	10	=	-4
13t)	Chicago	4	7	11	7	8	15	=	-4
16)	Carolina	4	4	8	11	5	16	=	-8
	Totals	105	79	184	98	82	180	=	+4

NFL ,	/ TAKEAWAYS, GIVEAWA	YS							
			CEAW			[VEAV		_	īet
		_		rotal	_		Total	_	iff
1)	Buffalo	11	6	17	2	4	6	=	+11
2)	Kansas City	8	5	13	2	2	4	=	+9
3)	Jacksonville	10	6	16	5	4	9	=	+7
4t)	Detroit	10	6	16	4	6	10	=	+6
4t)	Philadelphia	11	5	16	5	5	10	=	+6
6t)	Green Bay	6	8	14	7	2	9	=	+5
6t)	Seattle	8	6	14	7	2	9	=	+5
8t)	Baltimore	13	5	18	10	4	14	=	+4
8t)	New England	6	3	9	2	3	5	=	+4
10t)		4	7	11	4	4	8	=	+3
10t)	3	10	5	15	4	8	12	=	+3
10t)		9	3	12	4	5	9	=	+3
13t)	Indianapolis	7	6	13	6	5	11	=	+2
13t)	New York Jets	9	7	16	7	7	14	=	+2
13t)	Minnesota	7	3	10	3	5	8	=	+2
16t)	Los Angeles Charger		4	9	6	2	8	=	+1
16t)	Tennessee	9	3	12	7	4	11	=	+1
18t)	Houston	8	4	12	8	5	13	=	-1
18t)	_	7	4	11	9	3	12	=	-1
18t)	Tampa Bay	5	7	12	8	5	13	=	-1
21)	Washington	8	4	12	4	10	14	=	-2
22t)	Miami	3	5	8	9	2	11	=	-3
22t)	New York Giants	3	4	7	6	4	10	=	-3
22t)	San Francisco	6	5	11	8	6	14	=	-3
25t)	Arizona	8	1	9	9	4	13	=	-4
25t)	Atlanta	2	4	6	7	3	10	=	-4
25t)	Chicago	4	7	11	7	8	15	=	-4
28)	Oakland	0	6	6	8	5	13	=	-7
29)	Carolina	4	4	8	11	5	16	=	-8
30)	Cincinnati	5	1	6	8	7	15	=	-9
31t)	Cleveland	5	4	9	17	4	21	=	-12
31t)	Denver	5	2	7	12	7	19	=	-12
	Totals	216	150	366	216	150	366	=	0

AFC / TEAM/OFFENSE INSIDE THE 20

Rank	Team	Poss	Pts	TD	TD%	FG	Score	Score%
1)	Miami	15	80	10	66.7	4	14	93.3
2)	Oakland	19	102	12	63.2	6	18	94.7
3)	New York Jets	18	91	11	61.1	5	16	88.9
4)	Houston	25	123	15	60.0	6	21	84.0
5)	Buffalo	22	112	13	59.1	7	20	90.9
6)	Los Angeles Chargers	20	92	11	55.0	5	16	80.0
7)	Jacksonville	24	116	13	54.2	9	22	91.7
8)	Baltimore	25	117	13	52.0	9	22	88.0
9t)	Kansas City	26	123	13	50.0	11	24	92.3
9t)	New England	34	160	17	50.0	14	31	91.2
9t)	Tennessee	20	96	10	50.0	9	19	95.0
12)	Cincinnati	21	88	10	47.6	6	16	76.2
13)	Cleveland	20	73	9	45.0	3	12	60.0
14)	Denver	27	113	12	44.4	10	22	81.5
15)	Indianapolis	24	101	10	41.7	11	21	87.5
16)	Pittsburgh	29	128	12	41.4	15	27	93.1

AFC / OPPONENTS/DEFENSE INSIDE THE 20

Rank	Team	Poss	Pts	TD	$\mathtt{TD}\%$	FG	Score	Score%
1)	Cincinnati	28	111	9	32.1	16	25	89.3
2)	Los Angeles Chargers	3 20	76	7	35.0	9	16	80.0
3)	Jacksonville	16	67	7	43.8	6	13	81.3
4)	Baltimore	24	102	11	45.8	9	20	83.3
5)	Oakland	28	130	13	46.4	13	26	92.9
6)	Pittsburgh	21	89	10	47.6	7	17	81.0
7t)	Buffalo	24	113	12	50.0	10	22	91.7
7t)	Indianapolis	28	122	14	50.0	8	22	78.6
9)	New England	25	105	13	52.0	5	18	72.0
10)	Houston	23	109	12	52.2	9	21	91.3
11)	Denver	19	88	11	57.9	4	15	78.9
12)	New York Jets	29	141	17	58.6	8	25	86.2
13)	Kansas City	32	162	19	59.4	10	29	90.6
14)	Tennessee	28	137	17	60.7	7	24	85.7
15)	Miami	18	100	13	72.2	3	16	88.9
16)	Cleveland	23	135	17	73.9	5	22	95.7

NFC / TEAM/OFFENSE INSIDE THE 20

Rank	Team	Poss	Pts	TD	TD%	FG	Score	Score%
1)	Green Bay	26	149	19	73.1	6	25	96.2
2)	Philadelphia	29	162	21	72.4	6	27	93.1
3)	Dallas	33	173	22	66.7	7	29	87.9
4)	New Orleans	25	129	15	60.0	8	23	92.0
5)	New York Giants	17	84	10	58.8	5	15	88.2
6)	Tampa Bay	23	102	13	56.5	5	18	78.3
7)	Chicago	16	73	9	56.3	4	13	81.3
8)	Washington	25	120	14	56.0	8	22	88.0
9)	Los Angeles Rams	36	172	19	52.8	13	32	88.9
10)	Atlanta	27	121	14	51.9	8	22	81.5
11)	Seattle	24	103	12	50.0	7	19	79.2
12)	San Francisco	23	99	11	47.8	8	19	82.6
13t)	Carolina	28	126	13	46.4	12	25	89.3
13t)	Minnesota	28	128	13	46.4	13	26	92.9
15)	Detroit	24	102	11	45.8	9	20	83.3
16)	Arizona	27	102	11	40.7	9	20	74.1

NFC / OPPONENTS/DEFENSE INSIDE THE 20

Rank	Team	Poss	Pts	\mathtt{TD}	$\mathtt{TD}\%$	FG	Score	Score%
1t)	Minnesota	20	87	8	40.0	10	18	90.0
1t)	Seattle	20	82	8	40.0	9	17	85.0
3)	Chicago	27	121	13	48.1	10	23	85.2
4)	New Orleans	22	95	11	50.0	7	18	81.8
5t)	Atlanta	23	105	12	52.2	7	19	82.6
5t)	Philadelphia	23	105	12	52.2	7	19	82.6
7)	San Francisco	38	169	20	52.6	12	32	84.2
8)	New York Giants	29	138	16	55.2	9	25	86.2
9)	Dallas	25	116	14	56.0	7	21	84.0
10t)	Detroit	24	118	14	58.3	7	21	87.5
10t)	Washington	24	123	14	58.3	9	23	95.8
12)	Tampa Bay	29	145	17	58.6	9	26	89.7
13)	Arizona	27	133	16	59.3	9	25	92.6
14)	Los Angeles Rams	23	113	14	60.9	6	20	87.0
15)	Carolina	17	90	11	64.7	4	15	88.2
16)	Green Bay	23	133	16	69.6	7	23	100.0

NFL / TEAM/OFFENSE INSIDE THE 20

Rank	Team	Poss	Pts	TD	TD%	FG	Score	Score%
1)	Green Bay	26	149	19	73.1	6	25	96.2
2)	Philadelphia	29	162	21	72.4	6	27	93.1
3t)	Dallas	33	173	22	66.7	7	29	87.9
3t)	Miami	15	80	10	66.7	4	14	93.3
5)	Oakland	19	102	12	63.2	6	18	94.7
6)	New York Jets	18	91	11	61.1	5	16	88.9
7t)	Houston	25	123	15	60.0	6	21	84.0
7t)	New Orleans	25	129	15	60.0	8	23	92.0
9)	Buffalo	22	112	13	59.1	7	20	90.9
10)	New York Giants	17	84	10	58.8	5	15	88.2
11)	Tampa Bay	23	102	13	56.5	5	18	78.3
12)	Chicago	16	73	9	56.3	4	13	81.3
13)	Washington	25	120	14	56.0	8	22	88.0
14)	Los Angeles Chargers	3 20	92	11	55.0	5	16	80.0
15)	Jacksonville	24	116	13	54.2	9	22	91.7
16)	Los Angeles Rams	36	172	19	52.8	13	32	88.9
17)	Baltimore	25	117	13	52.0	9	22	88.0
18)	Atlanta	27	121	14	51.9	8	22	81.5
	Kansas City	26	123	13	50.0	11	24	92.3
19t)	New England	34	160	17	50.0	14	31	91.2
19t)	Seattle	24	103	12	50.0	7	19	79.2
19t)	Tennessee	20	96	10	50.0	9	19	95.0
23)	San Francisco	23	99	11	47.8	8	19	82.6
24)	Cincinnati	21	88	10	47.6	6	16	76.2
25t)	Carolina	28	126	13	46.4	12	25	89.3
25t)	Minnesota	28	128	13	46.4	13	26	92.9
27)	Detroit	24	102	11	45.8	9	20	83.3
28)	Cleveland	20	73	9	45.0	3	12	60.0
29)	Denver	27	113	12	44.4	10	22	81.5
30)	Indianapolis	24	101	10	41.7	11	21	87.5
31)	Pittsburgh	29	128	12	41.4	15	27	93.1
32)	Arizona	27	102	11	40.7	9	20	74.1

NFL / OPPONENTS/DEFENSE INSIDE THE 20

Rank	Team	Poss	Pts	TD	TD%	FG	Score	Score%
1)	Cincinnati	28	111	9	32.1	16	25	89.3
2)	Los Angeles Chargers	3 20	76	7	35.0	9	16	80.0
3t)	Minnesota	20	87	8	40.0	10	18	90.0
3t)	Seattle	20	82	8	40.0	9	17	85.0
5)	Jacksonville	16	67	7	43.8	6	13	81.3
6)	Baltimore	24	102	11	45.8	9	20	83.3
7)	Oakland	28	130	13	46.4	13	26	92.9
8)	Pittsburgh	21	89	10	47.6	7	17	81.0
9)	Chicago	27	121	13	48.1	10	23	85.2
10t)	Buffalo	24	113	12	50.0	10	22	91.7
10t)	Indianapolis	28	122	14	50.0	8	22	78.6
10t)	New Orleans	22	95	11	50.0	7	18	81.8
13)	New England	25	105	13	52.0	5	18	72.0
14t)	Atlanta	23	105	12	52.2	7	19	82.6
14t)	Houston	23	109	12	52.2	9	21	91.3
14t)	Philadelphia	23	105	12	52.2	7	19	82.6
17)	San Francisco	38	169	20	52.6	12	32	84.2
18)	New York Giants	29	138	16	55.2	9	25	86.2
19)	Dallas	25	116	14	56.0	7	21	84.0
20)	Denver	19	88	11	57.9	4	15	78.9
21t)	Detroit	24	118	14	58.3	7	21	87.5
21t)	Washington	24	123	14	58.3	9	23	95.8
23t)	New York Jets	29	141	17	58.6	8	25	86.2
23t)	Tampa Bay	29	145	17	58.6	9	26	89.7
25)	Arizona	27	133	16	59.3	9	25	92.6
26)	Kansas City	32	162	19	59.4	10	29	90.6
27)	Tennessee	28	137	17	60.7	7	24	85.7
28)	Los Angeles Rams	23	113	14	60.9	6	20	87.0
29)	Carolina	17	90	11	64.7	4	15	88.2
30)	Green Bay	23	133	16	69.6	7	23	100.0
31)	Miami	18	100	13	72.2	3	16	88.9
32)	Cleveland	23	135	17	73.9	5	22	95.7

AFC / OFFENSE/TEAMS: FIRST DOWNS, THIRD DOWNS, FOURTH DOWNS

		F	IRST I	DOWNS		TH	IRD DO	WNS	FOU	RTH D	OWNS
Rank	Team	Total	Rush	Pass	Pen	Made	Att	Pct	Made	Att	Pct
1)	New England	197	49	124	24	51	111	45.9	3	5	60.0
2)	Houston	175	51	100	24	35	100	35.0	3	5	60.0
3)	Jacksonville	166	57	88	21	46	111	41.4	4	6	66.7
4)	Pittsburgh	161	51	93	17	39	103	37.9	1	3	33.3
5)	Kansas City	180	47	118	15	47	113	41.6	0	4	0.0
6t)	Cleveland	154	42	86	26	31	107	29.0	6	11	54.5
6t)	Denver	154	46	93	15	44	117	37.6	1	8	12.5
6t)	Los Angeles Chargers	154	33	101	20	35	97	36.1	3	6	50.0
9)	Oakland	166	38	111	17	44	109	40.4	4	11	36.4
10)	Baltimore	165	58	92	15	43	126	34.1	5	9	55.6
11)	Buffalo	142	48	83	11	52	124	41.9	1	4	25.0
12t)	Miami	141	31	89	21	31	100	31.0	2	11	18.2
12t)	Tennessee	141	43	82	16	35	103	34.0	1	2	50.0
14)	Indianapolis	154	51	89	14	49	129	38.0	0	6	0.0
15)	New York Jets	151	41	92	18	49	125	39.2	4	6	66.7
16)	Cincinnati	126	34	78	14	32	96	33.3	2	5	40.0
	Totals	2527	720	1519	288	663	1771	37.4	40	102	39.2

AFC / DEFENSE/OPPONENTS: FIRST DOWNS, THIRD DOWNS, FOURTH DOWNS

		FIRST DOWNS				TH	IRD DO	WNS	FOURTH DOWNS		
Rank	Team	Total	Rush	Pass	Pen	Made	Att	Pct	Made	Att	Pct
1)	Denver	127	29	83	15	28	105	26.7	5	15	33.3
2)	Pittsburgh	129	42	77	10	31	98	31.6	3	13	23.1
3)	Jacksonville	130	45	74	11	37	104	35.6	1	6	16.7
4)	Baltimore	157	54	86	17	41	122	33.6	3	8	37.5
5)	Houston	144	37	89	18	36	104	34.6	2	3	66.7
6)	Miami	150	36	97	17	35	97	36.1	1	3	33.3
7)	Oakland	170	51	110	9	58	127	45.7	2	4	50.0
8)	Cincinnati	152	46	83	23	50	123	40.7	2	7	28.6
9)	Cleveland	155	37	99	19	43	110	39.1	0	1	0.0
10)	Los Angeles Chargers	157	56	87	14	49	116	42.2	2	8	25.0
11)	Buffalo	165	47	99	19	43	107	40.2	3	7	42.9
12)	New York Jets	189	50	107	32	50	126	39.7	1	6	16.7
13)	Indianapolis	190	50	120	20	52	123	42.3	4	7	57.1
14)	Tennessee	172	39	122	11	37	104	35.6	7	11	63.6
15)	New England	183	51	118	14	38	95	40.0	4	9	44.4
16)	Kansas City	213	65	124	24	47	113	41.6	3	6	50.0
	Totals	2583	735	1575	273	675	1774	38.0	43	114	37.7

NFC / OFFENSE/TEAMS: FIRST DOWNS, THIRD DOWNS, FOURTH DOWNS

		FIRST DOWNS			TH	IRD DO	WNS	FOURTH DOWNS			
Rank	Team	Total	Rush	Pass	Pen	Made	Att	Pct	Made	Att	Pct
1)	Philadelphia	197	65	110	22	59	126	46.8	7	10	70.0
2)	Dallas	170	67	92	11	46	101	45.5	7	12	58.3
3t)	New Orleans	166	52	106	8	39	97	40.2	4	6	66.7
3t)	Tampa Bay	166	35	117	14	35	95	36.8	2	5	40.0
5)	Green Bay	165	47	99	19	41	101	40.6	7	10	70.0
6)	Los Angeles Rams	164	53	95	16	54	110	49.1	1	3	33.3
7t)	Atlanta	163	50	103	10	36	90	40.0	2	9	22.2
7t)	Seattle	163	41	108	14	49	116	42.2	3	5	60.0
9)	Minnesota	161	43	97	21	47	110	42.7	0	5	0.0
10)	Carolina	178	70	94	14	56	129	43.4	2	6	33.3
11)	Arizona	157	28	107	22	43	115	37.4	4	9	44.4
12)	Detroit	153	30	111	12	45	113	39.8	0	6	0.0
13)	San Francisco	167	46	107	14	43	136	31.6	7	16	43.8
14)	Washington	146	32	104	10	38	102	37.3	2	4	50.0
15t)	Chicago	133	51	65	17	39	108	36.1	4	8	50.0
15t)	New York Giants	133	28	92	13	38	108	35.2	1	8	12.5
	Totals	2582	738	1607	237	708	1757	40.3	53	122	43.4

NFC / DEFENSE/OPPONENTS: FIRST DOWNS, THIRD DOWNS, FOURTH DOWNS

		FIRST DOWNS			TH	IRD DO	WNS	FOURTH DOWNS			
Rank	Team	Total	Rush	Pass	Pen	Made	Att	Pct	Made	Att	Pct
1)	Carolina	140	38	94	8	37	112	33.0	4	14	28.6
2)	Los Angeles Rams	139	40	88	11	44	115	38.3	5	9	55.6
3)	Philadelphia	157	29	113	15	34	113	30.1	4	11	36.4
4)	Minnesota	142	30	96	16	28	101	27.7	4	6	66.7
5)	New Orleans	146	48	80	18	48	107	44.9	0	3	0.0
6)	Chicago	148	45	87	16	41	108	38.0	2	3	66.7
7)	Seattle	150	38	87	25	37	106	34.9	1	3	33.3
8)	Detroit	152	41	97	14	35	97	36.1	2	7	28.6
9)	Washington	153	43	92	18	43	107	40.2	4	6	66.7
10)	Arizona	157	43	101	13	58	126	46.0	3	7	42.9
11)	Atlanta	160	50	92	18	40	104	38.5	8	11	72.7
12)	New York Giants	165	56	96	13	48	115	41.7	2	9	22.2
13)	Dallas	166	49	99	18	43	102	42.2	3	7	42.9
14)	Green Bay	171	51	107	13	44	99	44.4	6	7	85.7
15)	Tampa Bay	172	50	110	12	55	111	49.5	0	4	0.0
16)	San Francisco	208	72	112	24	61	131	46.6	2	3	66.7
	Totals	2526	723	1551	252	696	1754	39.7	50	110	45.5

 ${\tt NFL}$ / ${\tt OFFENSE/TEAMS:}$ FIRST DOWNS, THIRD DOWNS, FOURTH DOWNS

		FIRST DOWNS			TH	WNS	FOURTH DOWNS				
Rank	Team	Total	Rush	Pass	Pen	Made	Att	Pct	Made	Att	Pct
1)	New England	197	49	124	24	51	111	45.9	3	5	60.0
2)	Philadelphia	197	65	110	22	59	126	46.8	7	10	70.0
3)	Houston	175	51	100	24	35	100	35.0	3	5	60.0
4)	Dallas	170	67	92	11	46	101	45.5	7	12	58.3
5t)	Jacksonville	166	57	88	21	46	111	41.4	4	6	66.7
5t)	New Orleans	166	52	106	8	39	97	40.2	4	6	66.7
5t)	Tampa Bay	166	35	117	14	35	95	36.8	2	5	40.0
8)	Green Bay	165	47	99	19	41	101	40.6	7	10	70.0
9)	Los Angeles Rams	164	53	95	16	54	110	49.1	1	3	33.3
10t)	Atlanta	163	50	103	10	36	90	40.0	2	9	22.2
10t)	Seattle	163	41	108	14	49	116	42.2	3	5	60.0
12t)	Pittsburgh	161	51	93	17	39	103	37.9	1	3	33.3
12t)	Minnesota	161	43	97	21	47	110	42.7	0	5	0.0
14)	Kansas City	180	47	118	15	47	113	41.6	0	4	0.0
15)	Carolina	178	70	94	14	56	129	43.4	2	6	33.3
16)	Arizona	157	28	107	22	43	115	37.4	4	9	44.4
17t)	Cleveland	154	42	86	26	31	107	29.0	6	11	54.5
17t)	Denver	154	46	93	15	44	117	37.6	1	8	12.5
17t)	Los Angeles Chargers	154	33	101	20	35	97	36.1	3	6	50.0
20)	Detroit	153	30	111	12	45	113	39.8	0	6	0.0
21)	San Francisco	167	46	107	14	43	136	31.6	7	16	43.8
22)	Oakland	166	38	111	17	44	109	40.4	4	11	36.4
23)	Baltimore	165	58	92	15	43	126	34.1	5	9	55.6
24)	Washington	146	32	104	10	38	102	37.3	2	4	50.0
25)	Buffalo	142	48	83	11	52	124	41.9	1	4	25.0
26t)	Miami	141	31	89	21	31	100	31.0	2	11	18.2
26t)	Tennessee	141	43	82	16	35	103	34.0	1	2	50.0
28)	Indianapolis	154	51	89	14	49	129	38.0	0	6	0.0
29)	New York Jets	151	41	92	18	49	125	39.2	4	6	66.7
30t)	Chicago	133	51	65	17	39	108	36.1	4	8	50.0
30t)	New York Giants	133	28	92	13	38	108	35.2	1	8	12.5
32)	Cincinnati	126	34	78	14	32	96	33.3	2	5	40.0
	Totals	5109	1458	3126	525	1371	3528	38.9	93	224	41.5

NFL / DEFENSE/OPPONENTS: FIRST DOWNS, THIRD DOWNS, FOURTH DOWNS

		FIRST DOWNS			TH	IRD DO	WNS	FOURTH DOWNS			
Rank	Team	Total	Rush	Pass	Pen	Made	Att	Pct	Made	Att	Pct
1)	Carolina	140	38	94	8	37	112	33.0	4	14	28.6
2)	Denver	127	29	83	15	28	105	26.7	5	15	33.3
3)	Pittsburgh	129	42	77	10	31	98	31.6	3	13	23.1
4)	Jacksonville	130	45	74	11	37	104	35.6	1	6	16.7
5)	Los Angeles Rams	139	40	88	11	44	115	38.3	5	9	55.6
6t)	Baltimore	157	54	86	17	41	122	33.6	3	8	37.5
6t)	Philadelphia	157	29	113	15	34	113	30.1	4	11	36.4
8)	Minnesota	142	30	96	16	28	101	27.7	4	6	66.7
9)	Houston	144	37	89	18	36	104	34.6	2	3	66.7
10)	New Orleans	146	48	80	18	48	107	44.9	0	3	0.0
11)	Chicago	148	45	87	16	41	108	38.0	2	3	66.7
12t)	Miami	150	36	97	17	35	97	36.1	1	3	33.3
12t)	Seattle	150	38	87	25	37	106	34.9	1	3	33.3
14)	Oakland	170	51	110	9	58	127	45.7	2	4	50.0
15t)	Cincinnati	152	46	83	23	50	123	40.7	2	7	28.6
15t)	Detroit	152	41	97	14	35	97	36.1	2	7	28.6
17)	Washington	153	43	92	18	43	107	40.2	4	6	66.7
18)	Cleveland	155	37	99	19	43	110	39.1	0	1	0.0
19t)	Los Angeles Chargers	157	56	87	14	49	116	42.2	2	8	25.0
19t)	Arizona	157	43	101	13	58	126	46.0	3	7	42.9
21)	Atlanta	160	50	92	18	40	104	38.5	8	11	72.7
22t)	Buffalo	165	47	99	19	43	107	40.2	3	7	42.9
22t)	New York Giants	165	56	96	13	48	115	41.7	2	9	22.2
24)	Dallas	166	49	99	18	43	102	42.2	3	7	42.9
25)	New York Jets	189	50	107	32	50	126	39.7	1	6	16.7
26)	Indianapolis	190	50	120	20	52	123	42.3	4	7	57.1
27)	Green Bay	171	51	107	13	44	99	44.4	6	7	85.7
28t)	Tennessee	172	39	122	11	37	104	35.6	7	11	63.6
28t)	Tampa Bay	172	50	110	12	55	111	49.5	0	4	0.0
30)	New England	183	51	118	14	38	95	40.0	4	9	44.4
31)	San Francisco	208	72	112	24	61	131	46.6	2	3	66.7
32)	Kansas City	213	65	124	24	47	113	41.6	3	6	50.0
	Totals	5109	1458	3126	525	1371	3528	38.9	93	224	41.5

AFC / FIRST-DOWN PLAYS BY TEAMS

Rank	Team	Yds/Play	Plays	Yards
1)	Kansas City	6.72	247	1661
2)	New England	6.27	253	1587
3)	Oakland	5.98	231	1381
4)	Tennessee	5.83	217	1266
5)	Cincinnati	5.81	201	1167
6)	Jacksonville	5.55	233	1292
7)	New York Jets	5.23	229	1198
8)	Pittsburgh	5.18	236	1223
9)	Los Angeles Chargers	4.95	214	1059
10)	Houston	4.88	240	1172
11)	Indianapolis	4.76	245	1167
12)	Denver	4.76	233	1108
13)	Buffalo	4.55	212	965
14)	Miami	4.54	218	989
15)	Cleveland	4.48	227	1016
16)	Baltimore	4.29	251	1078
	TOTAL	5.24	3687	19329

AFC / FIRST-DOWN PLAYS BY OPPONENTS

Team	Yds/Play	Plays	Yards
Baltimore	4.18	249	1040
Pittsburgh	4.21	202	850
Cleveland	4.30	226	971
Cincinnati	4.40	220	967
Tennessee	5.21	243	1267
Jacksonville	5.33	213	1135
Los Angeles Chargers	5.33	225	1200
Oakland	5.38	239	1287
Miami	5.44	211	1147
New York Jets	5.45	265	1443
Buffalo	5.57	235	1308
Denver	5.62	204	1147
Kansas City	5.97	279	1665
Houston	5.98	219	1309
Indianapolis	6.44	261	1680
New England	7.44	240	1785
TOTAL	5.41	3731	20201
	Pittsburgh Cleveland Cincinnati Tennessee Jacksonville Los Angeles Chargers Oakland Miami New York Jets Buffalo Denver Kansas City Houston Indianapolis New England	Baltimore 4.18 Pittsburgh 4.21 Cleveland 4.30 Cincinnati 4.40 Tennessee 5.21 Jacksonville 5.33 Los Angeles Chargers 5.33 Oakland 5.38 Miami 5.44 New York Jets 5.45 Buffalo 5.57 Denver 5.62 Kansas City 5.97 Houston 5.98 Indianapolis 6.44 New England 7.44	Baltimore 4.18 249 Pittsburgh 4.21 202 Cleveland 4.30 226 Cincinnati 4.40 220 Tennessee 5.21 243 Jacksonville 5.33 213 Los Angeles Chargers 5.33 225 Oakland 5.38 239 Miami 5.44 211 New York Jets 5.45 265 Buffalo 5.57 235 Denver 5.62 204 Kansas City 5.97 279 Houston 5.98 219 Indianapolis 6.44 261 New England 7.44 240

NFC / FIRST-DOWN PLAYS BY TEAMS

Rank	Team	Yds/Play	Plays	Yards
1)	Atlanta	6.83	228	1558
2)	Los Angeles Rams	6.16	227	1399
3)	Tampa Bay	6.14	234	1437
4)	New Orleans	6.14	229	1406
5)	Dallas	5.92	229	1356
6)	San Francisco	5.81	258	1498
7)	Philadelphia	5.60	271	1517
8)	Green Bay	5.46	218	1190
9)	Arizona	5.39	236	1273
10)	Seattle	5.30	240	1272
11)	New York Giants	4.73	213	1008
12)	Carolina	4.71	258	1215
13)	Chicago	4.67	206	963
14)	Washington	4.62	217	1003
15)	Minnesota	4.54	226	1027
16)	Detroit	3.85	227	875
	TOTAL	5.38	3717	19997

NFC / FIRST-DOWN PLAYS BY OPPONENTS

Rank	Team	Yds/Play	Plays	Yards
1)	Philadelphia	4.35	241	1049
2)	Seattle	4.56	223	1016
3)	Dallas	4.58	223	1022
4)	Chicago	4.70	221	1038
5)	Atlanta	4.81	222	1068
6)	New Orleans	5.04	213	1074
7)	Arizona	5.13	235	1205
8)	Green Bay	5.16	228	1177
9)	Detroit	5.34	227	1212
10)	New York Giants	5.37	232	1246
11)	Washington	5.40	228	1232
12)	San Francisco	5.61	293	1645
13)	Los Angeles Rams	5.63	216	1216
14)	Minnesota	5.65	218	1232
15)	Carolina	5.74	219	1257
16)	Tampa Bay	6.14	234	1436
	TOTAL	5.21	3673	19125

NFL / FIRST-DOWN PLAYS BY TEAMS

Rank	Team	Yds/Play	Plays	Yards
1)	Atlanta	6.83	228	1558
2)	Kansas City	6.72	247	1661
3)	New England	6.27	253	1587
4)	Los Angeles Rams	6.16	227	1399
5)	Tampa Bay	6.14	234	1437
6)	New Orleans	6.14	229	1406
7)	Oakland	5.98	231	1381
8)	Dallas	5.92	229	1356
9)	Tennessee	5.83	217	1266
10)	San Francisco	5.81	258	1498
11)	Cincinnati	5.81	201	1167
12)	Philadelphia	5.60	271	1517
13)	Jacksonville	5.55	233	1292
14)	Green Bay	5.46	218	1190
15)	Arizona	5.39	236	1273
16)	Seattle	5.30	240	1272
17)	New York Jets	5.23	229	1198
18)	Pittsburgh	5.18	236	1223
19)	Los Angeles Chargers	4.95	214	1059
20)	Houston	4.88	240	1172
21)	Indianapolis	4.76	245	1167
22)	Denver	4.76	233	1108
23)	New York Giants	4.73	213	1008
24)	Carolina	4.71	258	1215
25)	Chicago	4.67	206	963
26)	Washington	4.62	217	1003
27)	Buffalo	4.55	212	965
28)	Minnesota	4.54	226	1027
29)	Miami	4.54	218	989
30)	Cleveland	4.48	227	1016
31)	Baltimore	4.29	251	1078
32)	Detroit	3.85	227	875
	TOTAL	5.31	7404	39326

NFL / FIRST-DOWN PLAYS BY OPPONENTS

Rank	Team	Yds/Play	Plays	Yards
1)	Baltimore	4.18	249	1040
2)	Pittsburgh	4.21	202	850
3)	Cleveland	4.30	226	971
4)	Philadelphia	4.35	241	1049
5)	Cincinnati	4.40	220	967
6)	Seattle	4.56	223	1016
7)	Dallas	4.58	223	1022
8)	Chicago	4.70	221	1038
9)	Atlanta	4.81	222	1068
10)	New Orleans	5.04	213	1074
11)	Arizona	5.13	235	1205
12)	Green Bay	5.16	228	1177
13)	Tennessee	5.21	243	1267
14)	Jacksonville	5.33	213	1135
15)	Los Angeles Chargers	5.33	225	1200
16)	Detroit	5.34	227	1212
17)	New York Giants	5.37	232	1246
18)	Oakland	5.38	239	1287
19)	Washington	5.40	228	1232
20)	Miami	5.44	211	1147
21)	New York Jets	5.45	265	1443
22)	Buffalo	5.57	235	1308
23)	San Francisco	5.61	293	1645
24)	Denver	5.62	204	1147
25)	Los Angeles Rams	5.63	216	1216
26)	Minnesota	5.65	218	1232
27)	Carolina	5.74	219	1257
28)	Kansas City	5.97	279	1665
29)	Houston	5.98	219	1309
30)	Tampa Bay	6.14	234	1436
31)	Indianapolis	6.44	261	1680
32)	New England	7.44	240	1785
	TOTAL	5.31	7404	39326

AFC / KICKOFFS (Receiving Team)

Rank	Team	TotKO	AdjKO	TB	TB%	ΕZ	EZ%	ОВ	120	Avg.Start
1)	Baltimore	42	42	25	59.5	33	78.6	1	2	27.1
2)	Oakland	50	46	26	56.5	37	74.0	0	7	26.2
3)	New England	39	36	24	66.7	28	71.8	0	4	25.9
4)	Buffalo	38	38	28	73.7	33	86.8	0	0	25.1
5)	Kansas City	42	39	16	41.0	31	73.8	0	8	25.0
6)	Cleveland	42	41	30	73.2	36	85.7	0	4	24.9
7)	Denver	45	44	24	54.5	36	80.0	0	7	24.5
8)	Indianapolis	58	56	36	64.3	50	86.2	0	7	24.4
9)	Pittsburgh	33	32	22	68.8	25	75.8	0	3	24.3
10)	Tennessee	45	42	30	71.4	37	82.2	0	5	24.3
11)	New York Jets	42	39	22	56.4	29	69.0	0	5	24.3
12)	Houston	48	46	32	69.6	41	85.4	0	5	24.2
13)	Cincinnati	40	40	21	52.5	27	67.5	0	6	24.0
14)	Jacksonville	30	29	22	75.9	26	86.7	0	4	23.9
15)	Miami	38	38	23	60.5	33	86.8	0	7	23.0
16)	Los Angeles Char	37	37	23	62.2	30	81.1	0	6	21.8
	Totals	669	645	404	62.6	532	82.5	1	80	24.6

AFC / KICKOFFS (Kicking Team)

Rank	Team	TotKO	AdjKO	TB	TB%	ΕZ	EZ%	OB	I20	Avg.Start
1)	Miami	29	27	13	48.1	21	72.4	0	6	21.9
2)	New England	48	48	19	39.6	32	66.7	0	11	23.0
3)	New York Jets	44	43	31	72.1	39	88.6	0	6	23.8
4)	Kansas City	57	56	40	71.4	48	84.2	0	6	23.8
5)	Baltimore	46	44	30	68.2	33	71.7	0	7	23.9
6)	Indianapolis	41	41	28	68.3	33	80.5	0	7	23.9
7)	Cincinnati	31	30	18	60.0	22	71.0	1	3	23.9
8)	Cleveland	30	26	19	73.1	21	70.0	0	3	24.3
9)	Pittsburgh	42	41	25	61.0	34	81.0	0	6	24.3
10)	Houston	46	45	33	73.3	40	87.0	0	5	24.4
11)	Oakland	40	40	31	77.5	36	90.0	0	4	24.5
12)	Tennessee	44	43	28	65.1	39	88.6	0	3	25.6
13)	Buffalo	42	39	21	53.8	30	71.4	0	5	25.7
14)	Denver	37	34	23	67.6	27	73.0	0	1	25.8
15)	Jacksonville	47	46	29	63.0	35	74.5	1	4	26.5
16)	Los Angeles Char	32	31	11	35.5	22	68.8	0	4	29.2
	Totals	656	634	399	62.9	512	80.8	2	81	24.6

Note: Average team drive start DOES NOT include onside kicks or kickoffs at the end of a half unless either kickoff is returned for a touchdown. All other kickoffs (returned kickoffs, fair catches, touchback and kickoffs out of bounds) are included. Kickoffs resulting in the kicking team retaining possession are not included.

NFC / KICKOFFS (Receiving Team)

Rank	Team	TotKO	AdjKO	TB	TB%	ΕZ	EZ%	ОВ	120	Avg.Start
1)	Los Angeles Rams	37	35	18	51.4	27	73.0	1	4	28.5
2)	Chicago	43	43	23	53.5	30	69.8	0	4	25.5
3)	Philadelphia	41	39	30	76.9	34	82.9	0	2	25.2
4)	Carolina	37	37	23	62.2	26	70.3	0	3	25.1
5)	Detroit	39	38	26	68.4	32	82.1	3	6	24.8
6)	Tampa Bay	44	44	37	84.1	39	88.6	0	3	24.7
7)	New Orleans	37	35	18	51.4	26	70.3	0	5	24.5
8)	New York Giants	46	44	31	70.5	38	82.6	0	5	24.4
9)	Washington	42	40	30	75.0	35	83.3	0	4	24.4
10)	Green Bay	43	43	29	67.4	35	81.4	1	6	24.2
11)	Seattle	36	36	23	63.9	30	83.3	0	6	24.0
12)	Dallas	40	40	31	77.5	35	87.5	0	4	24.0
13)	San Francisco	54	54	32	59.3	39	72.2	1	8	23.7
14)	Atlanta	43	43	26	60.5	33	76.7	0	10	23.6
15)	Minnesota	35	34	19	55.9	31	88.6	0	8	23.6
16)	Arizona	44	42	28	66.7	38	86.4	0	5	23.3
	Totals	661	647	424	65.5	528	81.6	6	83	24.5

NFC / KICKOFFS (Kicking Team)

Rank	Team	TotKO	AdjKO	TB	TB%	ΕZ	EZ%	OB	I20	Avg.Start
1)	Arizona	35	34	19	55.9	28	80.0	1	6	22.7
2)	Tampa Bay	35	32	20	62.5	28	80.0	0	4	23.7
3)	Washington	42	41	30	73.2	35	83.3	0	5	23.8
4)	Philadelphia	59	58	36	62.1	47	79.7	0	9	23.8
5)	Atlanta	40	39	27	69.2	32	80.0	0	3	24.1
6)	Seattle	41	40	20	50.0	28	68.3	1	6	24.1
7)	Detroit	47	46	26	56.5	34	72.3	0	6	24.3
8)	San Francisco	40	37	31	83.8	37	92.5	0	2	24.4
9)	Dallas	47	46	27	58.7	39	83.0	0	8	24.5
10)	New York Giants	31	31	16	51.6	23	74.2	1	6	24.7
11)	Carolina	42	42	39	92.9	40	95.2	0	1	24.9
12)	Green Bay	37	37	24	64.9	29	78.4	0	3	24.9
13)	Los Angeles Rams	57	57	44	77.2	51	89.5	1	5	24.9
14)	New Orleans	47	45	32	71.1	41	87.2	1	6	25.3
15)	Minnesota	46	45	23	51.1	33	71.7	0	7	25.5
16)	Chicago	28	28	15	53.6	23	82.1	0	5	26.5
	Totals	674	658	429	65.2	548	83.3	5	82	24.5

Note: Average team drive start DOES NOT include onside kicks or kickoffs at the end of a half unless either kickoff is returned for a touchdown. All other kickoffs (returned kickoffs, fair catches, touchback and kickoffs out of bounds) are included. Kickoffs resulting in the kicking team retaining possession are not included.

NFL / KICKOFFS (Receiving Team)

Rank	Team	TotKO	AdjKO	TB	TB%	ΕZ	EZ%	ОВ	120	Avg.Start
1)	Los Angeles Rams	37	35	18	51.4	27	73.0	1	4	28.5
2)	Baltimore	42	42	25	59.5	33	78.6	1	2	27.1
3)	Oakland	50	46	26	56.5	37	74.0	0	7	26.2
4)	New England	39	36	24	66.7	28	71.8	0	4	25.9
5)	Chicago	43	43	23	53.5	30	69.8	0	4	25.5
6)	Philadelphia	41	39	30	76.9	34	82.9	0	2	25.2
7)	Carolina	37	37	23	62.2	26	70.3	0	3	25.1
8)	Buffalo	38	38	28	73.7	33	86.8	0	0	25.1
9)	Kansas City	42	39	16	41.0	31	73.8	0	8	25.0
10)	Cleveland	42	41	30	73.2	36	85.7	0	4	24.9
11)	Detroit	39	38	26	68.4	32	82.1	3	6	24.8
12)	Tampa Bay	44	44	37	84.1	39	88.6	0	3	24.7
13)	New Orleans	37	35	18	51.4	26	70.3	0	5	24.5
14)	Denver	45	44	24	54.5	36	80.0	0	7	24.5
15)	New York Giants	46	44	31	70.5	38	82.6	0	5	24.4
16)	Indianapolis	58	56	36	64.3	50	86.2	0	7	24.4
17)	Washington	42	40	30	75.0	35	83.3	0	4	24.4
18)	Pittsburgh	33	32	22	68.8	25	75.8	0	3	24.3
19)	Tennessee	45	42	30	71.4	37	82.2	0	5	24.3
20)	New York Jets	42	39	22	56.4	29	69.0	0	5	24.3
21)	Green Bay	43	43	29	67.4	35	81.4	1	6	24.2
22)	Houston	48	46	32	69.6	41	85.4	0	5	24.2
23)	Cincinnati	40	40	21	52.5	27	67.5	0	6	24.0
23t)	Seattle	36	36	23	63.9	30	83.3	0	6	24.0
25)	Dallas	40	40	31	77.5	35	87.5	0	4	24.0
26)	Jacksonville	30	29	22	75.9	26	86.7	0	4	23.9
27)	San Francisco	54	54	32	59.3	39	72.2	1	8	23.7
28)	Atlanta	43	43	26	60.5	33	76.7	0	10	23.6
29)	Minnesota	35	34	19	55.9	31	88.6	0	8	23.6
30)	Arizona	44	42	28	66.7	38	86.4	0	5	23.3
31)	Miami	38	38	23	60.5	33	86.8	0	7	23.0
32)	Los Angeles Char	37	37	23	62.2	30	81.1	0	6	21.8
	Totals	1330	1292	828	64.11	060	82.0	7	163	24.6

Note: Average opponent drive start DOES NOT include onside kicks or kickoffs at the end of a half unless either kickoff is returned for a touchdown. All other kickoffs (returned kickoffs, fair catches, touchback and kickoffs out of bounds) are included. Kickoffs resulting in the kicking team retaining possession are not included.

NFL / KICKOFFS (Kicking Team)

Rank	Team	TotKO	AdjKO	TB	TB%	EZ	EZ%	ОВ	120	Avg.Start
1)	Miami	29	27	13	48.1	21	72.4	0	6	21.9
2)	Arizona	35	34	19	55.9	28	80.0	1	6	22.7
3)	New England	48	48	19	39.6	32	66.7	0	11	23.0
4)	Tampa Bay	35	32	20	62.5	28	80.0	0	4	23.7
5)	New York Jets	44	43	31	72.1	39	88.6	0	6	23.8
6)	Washington	42	41	30	73.2	35	83.3	0	5	23.8
7)	Kansas City	57	56	40	71.4	48	84.2	0	6	23.8
8)	Philadelphia	59	58	36	62.1	47	79.7	0	9	23.8
9)	Baltimore	46	44	30	68.2	33	71.7	0	7	23.9
10)	Indianapolis	41	41	28	68.3	33	80.5	0	7	23.9
11)	Cincinnati	31	30	18	60.0	22	71.0	1	3	23.9
12)	Atlanta	40	39	27	69.2	32	80.0	0	3	24.1
13)	Seattle	41	40	20	50.0	28	68.3	1	6	24.1
14)	Cleveland	30	26	19	73.1	21	70.0	0	3	24.3
15)	Pittsburgh	42	41	25	61.0	34	81.0	0	6	24.3
16)	Detroit	47	46	26	56.5	34	72.3	0	6	24.3
17)	Houston	46	45	33	73.3	40	87.0	0	5	24.4
18)	San Francisco	40	37	31	83.8	37	92.5	0	2	24.4
19)	Oakland	40	40	31	77.5	36	90.0	0	4	24.5
20)	Dallas	47	46	27	58.7	39	83.0	0	8	24.5
21)	New York Giants	31	31	16	51.6	23	74.2	1	6	24.7
22)	Carolina	42	42	39	92.9	40	95.2	0	1	24.9
23)	Green Bay	37	37	24	64.9	29	78.4	0	3	24.9
24)	Los Angeles Rams	57	57	44	77.2	51	89.5	1	5	24.9
25)	New Orleans	47	45	32	71.1	41	87.2	1	6	25.3
26)	Minnesota	46	45	23	51.1	33	71.7	0	7	25.5
27)	Tennessee	44	43	28	65.1	39	88.6	0	3	25.6
28)	Buffalo	42	39	21	53.8	30	71.4	0	5	25.7
29)	Denver	37	34	23	67.6	27	73.0	0	1	25.8
30)	Chicago	28	28	15	53.6	23	82.1	0	5	26.5
31)	Jacksonville	47	46	29	63.0	35	74.5	1	4	26.5
32)	Los Angeles Char	32	31	11	35.5	22	68.8	0	4	29.2
	Totals	1330	1292	828	64.11	060	82.0	7	163	24.6

Note: Average team drive start DOES NOT include onside kicks or kickoffs at the end of a half unless either kickoff is returned for a touchdown. All other kickoffs (returned kickoffs, fair catches, touchback and kickoffs out of bounds) are included. Kickoffs resulting in the kicking team retaining possession are not included.

AFC / SINGLE-GAME HIGHS / PLAYERS

```
Most Points-- 18, (7 times in Non-Overtime Games)
Passing Yards-- 447, Brady, N.E. at N.O., 9/17, (30-39, 447, 3 td, 0 int)
Longest Pass -- 97, Roethlisberger, Pitt. at Det., 10/29, (to Smith-Schuster, JuJu, td)
Passing Touchdowns-- 5, Brady, N.E. vs. Hou., 9/24, (25-35, 378, 5 td, 0 int)
Passing Touchdowns-- 5, Watson, Hou. vs. K.C., 10/8, (16-31, 261, 5 td, 0 int)
Rushing Yards-- 181, Fournette, Jax at Pitt., 10/8, (28-181, 2 td)
Rushing Attempts-- 35, Bell, Pitt. at Balt., 10/1, (35-144, 2 td) Rushing Attempts-- 35, Bell, Pitt. vs. Cin., 10/22, (35-134, 0 td)
Longest Rush-- 90, Fournette, Jax at Pitt., 10/8, td
Receptions-- 13, Landry, Miami at LA-C, 9/17, (13-78, 0 td)
Receiving Yards-- 224, Hopkins, Hou. at Sea., 10/29, (8-224, 1 td)

Kickoff Return Yards-- 191, Rainey, Balt. vs. Chi., 10/15 (OT), (5-191, 1 td)
Kickoff Return Yards-- 157, Bray, Ind. at Tenn., 10/16, (5-157, 0 td)
Kickoff Returns-- 6, Erickson, Cin. at Jax , 11/5, (6-123, 0 td)
Longest Kickoff Return-- 96, Rainey, Balt. vs. Chi., 10/15 (OT), td
Longest Kickoff Return-- 71, Dayes, Clev. vs. Minn., 10/29
Longest Kickoff Return-- 71, D. Lewis, N.E. vs. LA-C, 10/29
Punt Return Yards-- 132, Campanaro, Balt. vs. Chi., 10/15 (OT), (5-132, 1 fc, 1 td)
Punt Return Yards-- 88, Benjamin, LA-C vs. Denv., 10/22, (3-88, 5 fc, 1 td)
Punt Returns-- 6, Peppers, Clev. at Hou., 10/15, (6-43, 0 fc, 0 td)
Longest Punt Return-- 82, Hill, K.C. at Hou., 10/8, td
Interceptions-- 3, Byard, Tenn. at Clev., 10/22 (OT), (3-60, 0 td)
Interceptions-- 2, (8 times in Non-Overtime Games)
Longest Interception Return-- 103, Talib, Denv. vs. Dal., 9/17, td
Sacks-- 4.0, Campbell, Jax at Hou., 9/10
Scrimmage Yards-- 246, K. Hunt, K.C. at N.E., 9/7, (Rush 17-148, Rec 5-98)
Longest Punt -- 71, Kern, Tenn. at Miami, 10/8
Punts-- 10, Kern, Tenn. at Miami, 10/8, (10-549, 54.9)
Field Goals Made-- 5, (4 times in Non-Overtime Games)
Longest Field Goal-- 58, Gostkowski, N.E. vs. Car., 10/1
```

NFC / SINGLE-GAME HIGHS / PLAYERS

```
Most Points-- 23, Zuerlein, LA-R at Dal., 10/1, (0 td, 7 fg, 2 xp, 0 2pt)
Passing Yards-- 452, Wilson, Sea. vs. Hou., 10/29, (26-41, 452, 4 td, 1 int)
Longest Pass -- 88, Ryan, Atl. at Chi., 9/10, (to Hooper, Austin, td)
Passing Touchdowns-- 4, (8 times in Non-Overtime Games)
Rushing Yards-- 167, Howard, Chi. at Balt., 10/15 (OT), (36-167, 0 td)
Rushing Yards-- 159, A. Peterson, Ariz. at S.F., 11/5, (37-159, 0 td)
Rushing Attempts-- 37, A. Peterson, Ariz. at S.F., 11/5, (37-159, 0 td)
Longest Rush-- 70, Morris, Dal. vs. LA-R, 10/1
Receptions -- 13, Fitzgerald, Ariz. vs. Dal., 9/25, (13-149, 1 td)
Receiving Yards-- 175, Dickson, Car. at Det., 10/8, (5-175, 0 td)
Kickoff Return Yards-- 140, Davis, G.B. vs. Det., 11/6, (7-140, 0 td)
Kickoff Returns-- 7, Davis, G.B. vs. Det., 11/6, (7-140, 0 td)
Longest Kickoff Return-- 103, Cooper, LA-R at Jax , 10/15, td
Punt Return Yards-- 110, Barner, Phil. vs. Ariz., 10/8, (3-110, 1 fc, 0 td)
Punt Returns-- 5, Davis, G.B. vs. Cin., 9/24 (OT), (5-70, 1 fc, 0 td)
Punt Returns-- 5, (3 times in Non-Overtime Games)
Longest Punt Return-- 88, Agnew, Det. at NY-G, 9/18, td
Interceptions-- 2, Slay, Det. vs. Atl., 9/24, (2-52, 0 td)
Interceptions-- 2, Sherman, Sea. vs. Hou., 10/29, (2-20, 0 td)
Longest Interception Return-- 90, Amos, Chi. at Balt., 10/15 (OT), td
Longest Interception Return-- 82, Bethel, Ariz. at Det., 9/10, td
Sacks-- 3.0, (3 times in Non-Overtime Games)
Scrimmage Yards-- 219, E. Elliott, Dal. at S.F., 10/22, (Rush 26-147, Rec 1-72)
Longest Punt-- 69, O'Donnell, Chi. vs. Atl., 9/10
Punts-- 9, O'Donnell, Chi. at Balt., 10/15 (OT), (9-420, 46.7)
Punts-- 8, (5 times in Non-Overtime Games)
Field Goals Made-- 7, Zuerlein, LA-R at Dal., 10/1, (7-7, 49 lg)
Longest Field Goal-- 61, Elliott, Phil. vs. NY-G, 9/24
```

NFL / SINGLE-GAME HIGHS / PLAYERS

```
Most Points-- 23, Zuerlein, LA-R at Dal., 10/1, (0 td, 7 fg, 2 xp, 0 2pt)
Passing Yards-- 452, Wilson, Sea. vs. Hou., 10/29, (26-41, 452, 4 td, 1 int)
Longest Pass -- 97, Roethlisberger, Pitt. at Det., 10/29, (to Smith-Schuster, JuJu, td)
Passing Touchdowns-- 5, Brady, N.E. vs. Hou., 9/24, (25-35, 378, 5 td, 0 int)
Passing Touchdowns-- 5, Watson, Hou. vs. K.C., 10/8, (16-31, 261, 5 td, 0 int)
Rushing Yards-- 181, Fournette, Jax at Pitt., 10/8, (28-181, 2 td)
Rushing Attempts-- 37, A. Peterson, Ariz. at S.F., 11/5, (37-159, 0 td)
Longest Rush-- 90, Fournette, Jax at Pitt., 10/8, td
Receptions-- 13, Landry, Miami at LA-C, 9/17, (13-78, 0 td)
Receptions -- 13, Fitzgerald, Ariz. vs. Dal., 9/25, (13-149, 1 td)
Receiving Yards-- 224, Hopkins, Hou. at Sea., 10/29, (8-224, 1 td)

Kickoff Return Yards-- 191, Rainey, Balt. vs. Chi., 10/15 (OT), (5-191, 1 td)
Kickoff Return Yards-- 157, Bray, Ind. at Tenn., 10/16, (5-157, 0 td)
Kickoff Returns-- 7, Davis, G.B. vs. Det., 11/6, (7-140, 0 td)
Longest Kickoff Return-- 103, Cooper, LA-R at Jax , 10/15, td
Punt Return Yards-- 132, Campanaro, Balt. vs. Chi., 10/15 (OT), (5-132, 1 fc, 1 td)
Punt Return Yards-- 110, Barner, Phil. vs. Ariz., 10/8, (3-110, 1 fc, 0 td)
Punt Returns-- 6, Peppers, Clev. at Hou., 10/15, (6-43, 0 fc, 0 td)
Longest Punt Return-- 88, Agnew, Det. at NY-G, 9/18, td
Interceptions-- 3, Byard, Tenn. at Clev., 10/22 (OT), (3-60, 0 td)
Interceptions-- 2, (10 times in Non-Overtime Games)
Longest Interception Return-- 103, Talib, Denv. vs. Dal., 9/17, td
Sacks-- 4.0, Campbell, Jax at Hou., 9/10
Scrimmage Yards-- 246, K. Hunt, K.C. at N.E., 9/7, (Rush 17-148, Rec 5-98)
Longest Punt -- 71, Kern, Tenn. at Miami, 10/8
Punts-- 10, Kern, Tenn. at Miami, 10/8, (10-549, 54.9)
Field Goals Made-- 7, Zuerlein, LA-R at Dal., 10/1, (7-7, 49 lg)
Longest Field Goal-- 61, Elliott, Phil. vs. NY-G, 9/24
```

300-Yard Passing Games

```
452, Wilson, SEA vs. HOU 10/29 (26-41, 4 TD)
447, Brady, NE at NO 09/17 (30-39, 3 TD)
423, Stafford, DET vs. PIT 10/29 (27-45, 0 TD)
417, Carr, OAK vs. KC 10/19 (29-52, 3 TD)
402, Watson, HOU at SEA 10/29 (19-30, 4 TD)
384, Winston, TB at BUF 10/22 (32-44, 3 TD)
378, Brady, NE vs. HOU 09/24 (25-35, 5 TD)
376, Siemian, DEN vs. NYG 10/15 (29-50, 1 TD)
373, Wilson, SEA at TEN 09/24 (29-49, 4 TD)
369, Keenum, MIN vs. TB 09/24 (25-33, 3 TD)
368, A. Smith, KC at NE 09/07 (28-35, 4 TD)
366, Manning, NYG at PHI 09/24 (35-47, 3 TD)
365, Cousins, WAS vs. OAK 09/24 (25-30, 3 TD)
361, Stafford, DET at GB 11/06 (26-33, 2 TD)
357, Palmer, ARI vs. SF 10/01 (ot) (33-51, 1 TD)
356, Brees, NO vs. NE 09/17 (27-45, 2 TD)
355, Newton, CAR at DET 10/08 (26-33, 3 TD)
354, McCown, NYJ vs. NE 10/15 (31-47, 2 TD)
353, Hoyer, SF at IND 10/08 (ot) (29-46, 2 TD)
347, Rivers, LAC vs. PHI 10/01 (22-38, 2 TD)
346, Bradford, MIN vs. NO 09/11 (27-32, 3 TD)
343, A. Rodgers, GB at ATL 09/17 (33-50, 2 TD)
342, A. Smith, KC at OAK 10/19 (25-36, 3 TD)
334, Wilson, SEA at NYG 10/22 (27-39, 3 TD)
334, Winston, TB vs. NE 10/05 (26-46, 1 TD)
333, Wentz, PHI at KC 09/17 (25-46, 2 TD)
333, Brady, NE vs. LAC 10/29 (32-47, 1 TD)
332, Palmer, ARI at IND 09/17 (ot) (19-36, 1 TD)
332, Winston, TB vs. NYG 10/01 (22-38, 3 TD)
332, Hoyer, SF vs. LAR 09/21 (23-37, 2 TD) 331, Brees, NO at GB 10/22 (27-38, 1 TD) ^{\circ}
331, Rivers, LAC vs. MIA 09/17 (31-39, 1 TD)
330, Cousins, WAS vs. SF 10/15 (25-37, 2 TD) 330, Bortles, JAX at IND 10/22 (18-26, 1 TD)
328, Dalton, CIN vs. BUF 10/08 (22-36, 1 TD)
328, Winston, TB at MIN 09/24 (28-40, 2 TD)
325, Palmer, ARI vs. DAL 09/25 (29-48, 2 TD)
324, A. Smith, KC at HOU 10/08 (29-37, 3 TD)
321, Ryan, ATL at CHI 09/10 (21-30, 1 TD)
317, Roethlisberger, PIT at DET 10/29 (17-31, 1 TD)
316, Newton, CAR at NE 10/01 (22-29, 3 TD)
314, Brissett, IND vs. SF 10/08 (ot) (22-34, 0 TD)
313, Carr, OAK at BUF 10/29 (31-49, 1 TD)
313, A. Rodgers, GB vs. CIN 09/24 (ot) (28-42, 3 TD)
313, Ryan, ATL at CAR 11/05 (24-38, 2 TD)
312, Roethlisberger, PIT vs. JAX 10/08 (33-55, 0 TD)
312, Stafford, DET at NO 10/15 (25-52, 3 TD)
311, Cutler, MIA vs. OAK 11/05 (34-42, 3 TD)
311, Goff, LAR at NYG 11/05 (14-22, 4 TD)
311, A. Rodgers, GB vs. SEA 09/10 (28-42, 1 TD)
308, Brissett, IND at HOU 11/05 (20-30, 2 TD)
307, Brady, NE vs. CAR 10/01 (32-45, 2 TD)
307, Wentz, PHI at WAS 09/10 (26-39, 2 TD)
306, Goff, LAR vs. IND 09/10 (21-29, 1 TD)
306, Mariota, TEN vs. IND 10/16 (23-32, 1 TD)
304, Wentz, PHI vs. ARI 10/08 (21-30, 4 TD)
303, Brady, NE at TB 10/05 (30-40, 1 TD)
303, Cousins, WAS at PHI 10/23 (30-40, 3 TD)
301, Watson, HOU at NE 09/24 (22-33, 2 TD)
```

301, Glennon, CHI at TB 09/17 (31-45, 1 TD) 300, Carr, OAK at MIA 11/05 (21-30, 1 TD)

100-Yard Receiving Games

```
224, Hopkins, HOU at SEA 10/29 (8 rec., 1 TD)
210, Cooper, OAK vs. KC 10/19 (11 rec., 2 TD)
193, Smith-Schuster, PIT at DET 10/29 (7 rec., 1 TD) 189, Green, CIN vs. BUF 10/08 (7 rec., 1 TD)
182, Brown, PIT at CLE 09/10 (11 rec., 0 TD)
177, Hilton, IND vs. SF 10/08 (ot) (7 rec., 0 TD)
175, Dickson, CAR at DET 10/08 (5 rec., 0 TD)
175, Hilton, IND at HOU 11/05 (5 rec., 2 TD)
173, Diggs, MIN vs. TB 09/24 (8 rec., 2 TD)
157, Brown, PIT vs. JAX 10/08 (10 rec., 0 TD)
157, Thielen, MIN vs. NO 09/11 (9 rec., 0 TD) 155, Brown, PIT at KC 10/15 (8 rec., 1 TD) \,
153, Hilton, IND vs. CLE 09/24 (7 rec., 1 TD)
150, Thompson, WAS vs. OAK 09/24 (6 rec., 1 TD)
149, Fitzgerald, ARI vs. DAL 09/25 (13 rec., 1 TD)
142, Garcon, SF vs. LAR 09/21 (7 rec., 0 TD)
141, Ginn, NO at GB 10/22 (7 rec., 0 TD)
141, Te. Williams, DAL vs. KC 11/05 (9 rec., 0 TD)
138, Fitzgerald, ARI vs. TB 10/15 (10 rec., 1 TD)
138, Allen, LAC vs. PHI 10/01 (5 rec., 0 TD)
133, Shepard, NYG at PHI 09/24 (7 rec., 1 TD)
133, Wallace, BAL at OAK 10/08 (3 rec., 0 TD)
133, De. Thomas, DEN vs. NYG 10/15 (10 rec., 0 TD)
133, Kelce, KC vs. DEN 10/30 (7 rec., 1 TD)
133, Hill, KC at NE 09/07 (7 rec., 1 TD)
131, Cooks, NE vs. HOU 09/24 (5 rec., 2 TD)
128, Hooper, ATL at CHI 09/10 (2 rec., 1 TD)
128, M. Jones, DET vs. PIT 10/29 (6 rec., 0 TD)
126, J. Cook, OAK at MIA 11/05 (8 rec., 0 TD)
125, W. Fuller, HOU at SEA 10/29 (5 rec., 2 TD)
125, Hill, KC at OAK 10/19 (6 rec., 1 TD)
123, Crowder, WAS vs. DAL 10/29 (9 rec., 0 TD)
122, Allison, GB vs. CIN 09/24 (ot) (6 rec., 0 TD)
121, Doyle, IND at CIN 10/29 (12 rec., 1 TD)
121, Lockett, SEA vs. HOU 10/29 (6 rec., 0 TD)
120, Nelson, ARI at IND 09/17 (ot) (5 rec., 1 TD)
118, Ju. Jones, ATL at CAR 11/05 (6 rec., 0 TD)
116, Gronkowski, NE at NO 09/17 (6 rec., 1 TD)
116, Goodwin, SF at IND 10/08 (ot) (5 rec., 0 TD)
115, Ty. Williams, LAC vs. PHI 10/01 (5 rec., 1 TD)
113, Tate, DET at GB 11/06 (7 rec., 0 TD)
112, C. Clay, BUF at ATL 10/01 (5 rec., 0 TD)
111, Kelce, KC vs. WAS 10/02 (7 rec., 1 TD)
111, Green, CIN at GB 09/24 (ot) (10 rec., 1 TD)
110, Brown, PIT at CHI 09/24 (ot) (10 rec., 1 TD)
108, Woods, LAR at SF 09/21 (6 rec., 0 TD)
108, Baldwin, SEA vs. WAS 11/05 (7 rec., 1 TD)
108, Ju. Jones, ATL vs. GB 09/17 (5 rec., 0 TD)
107, Tate, DET vs. ARI 09/10 (10 rec., 0 TD) 107, Thompson, BUF vs. TB 10/22 (4 rec., 0 TD)
107, M. Jones, DET at GB 11/06 (7 rec., 2 TD)
107, J. Cook, OAK vs. KC 10/19 (6 rec., 0 TD)
107, Hopkins, HOU vs. TEN 10/01 (10 rec., 1 TD)
106, Jackson, TB vs. NE 10/05 (5 rec., 0 TD)
106, Watkins, LAR at SF 09/21 (6 rec., 2 TD)
105, Ja. Brown, ARI vs. SF 10/01 (ot) (8 rec., 0 TD)
105, Thompson, WAS vs. SF 10/15 (4 rec., 0 TD)
105, Baldwin, SEA at TEN 09/24 (10 rec., 1 TD)
105, Benjamin, LAC vs. KC 09/24 (5 rec., 0 TD)
105, P. Richardson, SEA vs. HOU 10/29 (6 rec., 2 TD)
104, Anderson, NYJ vs. ATL 10/29 (6 rec., 1 TD)
104, Benjamin, CAR at NE 10/01 (4 rec., 0 TD) 103, Kelce, KC vs. PHI 09/17 (8 rec., 1 TD) \,
101, Hurns, JAX at IND 10/22 (5 rec., 0 TD)
101, McCaffrey, CAR vs. NO 09/24 (9 rec., 0 TD) 100, Allen, LAC vs. MIA 09/17 (9 rec., 0 TD)
```

100, Amendola, NE vs. KC 09/07 (6 rec., 0 TD)

- 100-Yard Rushing Games 181, Fournette, JAX at PIT 10/08 (28 att., 2 TD) 179, Bell, PIT at KC 10/15 (32 att., 1 TD) 172, K. Hunt, KC at LAC 09/24 (17 att., 1 TD) 167, Howard, CHI at BAL 10/15 (ot) (36 att., 0 TD) 163, Powell, NYJ vs. JAX 10/01 (ot) (21 att., 1 TD) 159, A. Peterson, ARI at SF 11/05 (37 att., 0 TD) 151, McCoy, BUF vs. OAK 10/29 (27 att., 1 TD) 150, E. Elliott, DAL at WAS 10/29 (33 att., 2 TD) 148, K. Hunt, KC at NE 09/07 (17 att., 1 TD) 147, E. Elliott, DAL at SF 10/22 (26 att., 2 TD) 144, Bell, PIT at BAL 10/01 (35 att., 2 TD) 140, Howard, CHI vs. PIT 09/24 (ot) (23 att., 2 TD) 136, Blount, PHI at LAC 10/01 (16 att., 0 TD) 134, Bell, PIT vs. CIN 10/22 (35 att., 0 TD) 134, A. Peterson, ARI vs. TB 10/15 (26 att., 2 TD) 132, Gordon, LAC at NE 10/29 (14 att., 1 TD) 131, Henry, TEN vs. IND 10/16 (19 att., 1 TD) 131, A. Jones, GB vs. NO 10/22 (17 att., 1 TD) 130, Ajayi, MIA at ATL 10/15 (26 att., 0 TD) 130, Fournette, JAX vs. LAR 10/15 (21 att., 1 TD) 127, Cook, MIN vs. NO 09/11 (22 att., 0 TD) 125, A. Jones, GB at DAL 10/08 (19 att., 1 TD) 124, Hyde, SF at SEA 09/17 (15 att., 0 TD) 122, Ajayi, MIA at LAC 09/17 (28 att., 0 TD) 122, Yeldon, JAX at IND 10/22 (9 att., 1 TD) 121, Gurley, LAR at DAL 10/01 (23 att., 0 TD) 118, C. Anderson, DEN vs. DAL 09/17 (25 att., 1 TD) 117, Darkwa, NYG at DEN 10/15 (21 att., 0 TD) 116, E. Elliott, DAL vs. GB 10/08 (29 att., 0 TD) 116, Gurley, LAR at JAX 10/15 (23 att., 0 TD) 115, Murray, TEN vs. SEA 09/24 (14 att., 1 TD)
- 114, Ingram, NO vs. DET 10/15 (25 att., 2 TD)
- 113, Murray, MIN vs. BAL 10/22 (18 att., 1 TD)
- 113, Gurley, LAR at SF 09/21 (28 att., 2 TD)
- 113, Collins, BAL vs. MIA 10/26 (18 att., 0 TD)
- 110, McCoy, BUF vs. NYJ 09/10 (22 att., 0 TD)
- 107, K. Hunt, KC at HOU 10/08 (29 att., 0 TD)
- 106, Freeman, ATL at DET 09/24 (21 att., 1 TD)
- 106, Gurley, LAR vs. ARI 10/22 (22 att., 1 TD) 105, Ingram, NO at GB 10/22 (22 att., 1 TD)
- 105, Gordon, LAC at NYG 10/08 (20 att., 0 TD)
- 104, E. Elliott, DAL vs. NYG 09/10 (24 att., 0 TD)
- 102, Howard, CHI at NO 10/29 (23 att., 0 TD)
- 101, K. Hunt, KC vs. WAS 10/02 (21 att., 0 TD)
- 100, Fournette, JAX at HOU 09/10 (26 att., 1 TD)

AFC / LEADING PASSERS

AFC / LEADING PASSERS										
			Pct		Avg		Pct		Pct	Rating
Player, Team	Att	Comp	Comp	Yds	Gain T	D	TD Long	Int	Int	Points
A. Smith, K.C.	293	204	69.6	2444	8.34 1	8	6.1 78t	1	0.3	113.9
Brady, N.E.	309	206	66.7	2541	8.22 1	6	5.2 54	2	0.6	106.5
*Watson, Hou.	204	126	61.8	1699	8.33 1	9	9.3 72t	8	3.9	103.0
McCown, NY-J	274	193	70.4	1980	7.23 1	3	4.7 69t	7	2.6	96.1
Taylor, Buf.	236	154	65.3	1628	6.90 1	0	4.2 47	2	0.8	95.8
Carr, Oak.	270	176	65.2	1954	7.24 1	3	4.8 64t	7	2.6	91.8
Rivers, LA-C	286	173	60.5	2028	7.09 1	3	4.5 75t	6	2.1	88.4
Cutler, Mia.	222	147	66.2	1306	5.88 1	0	4.5 36	5	2.3	87.4
Dalton, Cin.	236	148	62.7	1739	7.37 1	1	4.7 77t	8	3.4	86.5
Bortles, Jac.	234	139	59.4	1657	7.08 1	0	4.3 52	5	2.1	86.4
Brissett, Ind.	270	165	61.1	1950	7.22	7	2.6 80t	4	1.5	85.6
Mariota, Ten.	204	129	63.2	1519	7.45	6	2.9 55t	5	2.5	85.4
Roethlisberger, Pit.	275	168	61.1	2062	7.50 1	0	3.6 97t	9	3.3	82.7
Siemian, Den.	247	152	61.5	1669	6.76	9	3.6 44	10	4.0	76.8
Hoyer, S.FN.E.	205	119	58.0	1245	6.07	4	2.0 59	4	2.0	74.1
Flacco, Bal.	291	187	64.3	1551	5.33	8	2.7 54	10	3.4	72.7
*Kizer, Cle.	213	111	52.1	1144	5.37	3	1.4 38	11	5.2	51.1

AFC / LEADING PASSERS, RANKS

			Pct		Avg	Ī	Pct		Pct	Rating
Player, Team	Att	Comp	Comp	Yds	Gain	TD	TD	Long Int	Int	Points
A. Smith, K.C.	2	2	2	2	1	2	2	1	1	1
Brady, N.E.	1	1	3	1	3	3	3	2t	2	2
*Watson, Hou.	16t	15	10	9	2	1	1	12t	15	3
McCown, NY-J	6	3	1	5	8	4t	5	10t	10	4
Taylor, Buf.	10t	9	5	12	12	8t	10	2t	3	5
Carr, Oak.	7t	5	6	6	7	4t	4	10t	11	6
Rivers, LA-C	4	6	14	4	10	4t	7	9	6	7
Cutler, Mia.	13	12	4	15	15	8t	8	6t	8	8
Dalton, Cin.	10t	11	9	8	6	7	6	12t	13	9
Bortles, Jac.	12	13	15	11	11	8t	9	6t	7	10
Brissett, Ind.	7t	8	12	7	9	14	15	4t	4	11
Mariota, Ten.	16t	14	8	14	5	15	13	6t	9	12
Roethlisberger, Pit.	5	7	13	3	4	8t	12	14	12	13
Siemian, Den.	9	10	11	10	13	12	11	15t	16	14
Hoyer, S.FN.E.	15	16	16	16	14	16t	16	4t	5	15
Flacco, Bal.	3	4	7	13	17	13	14	15t	14	16
*Kizer, Cle.	14	17	17	17	16	18	17	17	17	17

3 EC	/ FOURTH-QUARTER PASSIN	C TE	Y DEDG								
	Player, Team			Comp%	Varde	YPA	תיח	שרודי	Int	Tn+2	Rating
1)	Hogan, Cle.	26	18	69.2	202	7.77	2	7.7	0		117.8
2)	Rivers, LA-C	96	60	62.5	674	7.02	7	7.7	1		103.4
3)	A. Smith, K.C.	79	49	62.0	653	8.27	4	5.1	1	1.3	99.8
4)	Brady, N.E.	68	46	67.6	513	7.54	2	2.9	0	0.0	99.7
5)	Mariota, Ten.	45	27	60.0	367	8.16	3	6.7	1	2.2	99.0
6)	*Watson, Hou.	58	33	56.9		10.14	6	10.3	4	6.9	97.5
7)	Hoyer, S.FN.E.	57	31	54.4	330	5.79	4	7.0	0	0.0	94.9
8)	Taylor, Buf.	56	41	73.2	400	7.14	1	1.8	1	1.8	91.4
9)	Cutler, Mia.	73	47	64.4	471	6.45	3	4.1	1	1.4	90.6
10)	Bortles, Jac.	39	26	66.7	297	7.62	1	2.6	1	2.6	87.2
11)	Carr, Oak.	88	55	62.5	556	6.32	4	4.5	2	2.3	86.2
12)	Flacco, Bal.	87	55	63.2	450	5.17	3	3.4	3	3.4	73.4
13)	Brissett, Ind.	69	41	59.4	450	6.52	0	0.0	1	1.4	72.7
14)	Moore, Mia.	29	17	58.6	184	6.34	2	6.9	2	6.9	71.6
15)	Siemian, Den.	65	42	64.6	471	7.25	2	3.1	4	6.2	70.7
16)	McCown, NY-J	71	46	64.8	472	6.65	2	2.8	4	5.6	69.7
17)	Roethlisberger, Pit.	58	35	60.3	405	6.98	1	1.7	3	5.2	65.7
18)	Dalton, Cin.	49	26	53.1	249	5.08	0	0.0	1	2.0	59.0
19)	*Kizer, Cle.	71	33	46.5	357	5.03	2	2.8	3	4.2	53.6
20)	Manuel, Oak.	23	12	52.2	123	5.35	0	0.0	1	4.3	49.7
AFC			_								
	Player, Team		_	Comp%		YPA			Int		Rating
1)	Brady, N.E.	83	54		712	8.58	5	6.0	0		112.1
2)	McCown, NY-J	85	63	74.1	711	8.36	5	5.9	3		103.6
3)	A. Smith, K.C.	77	49	63.6	549	7.13	4	5.2	0		102.1
4)	Taylor, Buf.	78	53	67.9	551	7.06	5	6.4	2	2.6	98.8
5)	Cutler, Mia.	56	36	64.3	336	6.00	2	3.6	0	0.0	92.6
6)	Brissett, Ind.	84	46	54.8	615	7.32	4	4.8	1	1.2	89.1
7)	Flacco, Bal.	74	45	60.8	415	5.61	4	5.4	1	1.4	88.5
8)	*Watson, Hou.	43	25	58.1	227	5.28	3	7.0	1	2.3	86.1
9)	Carr, Oak.	72	47	65.3	476	6.61	2	2.8	3	4.2	75.9
10)	Dalton, Cin.	64	35	54.7	416	6.50	5	7.8	4	6.3	74.7
11)	Hoyer, S.FN.E.	60	35	58.3	283	4.72	2	3.3	1	1.7	74.5
12)	Siemian, Den.	72	42	58.3	490	6.81	4	5.6	4	5.6	74.4
13)	Roethlisberger, Pit.	80	44	55.0	584	7.30	5	6.3	5	6.3	73.1
14)	Bortles, Jac.	78	43	55.1	475	6.09	2	2.6	2	2.6	71.3
15)	Rivers, LA-C	82	49	59.8	621	7.57	2	2.4	4	4.9	71.2
16) 17)	Mariota, Ten. *Kizer, Cle.	67 57	32 26	47.8 45.6	356 324	5.31 5.68	1	1.5	2 4	3.0 7.0	56.6 34.5
1 /)	Kizer, Cie.	5/	∠0	45.0	324	5.08	U	0.0	4	7.0	34.3

AFC	/ LEADING RUSHERS					
Rank	Player, Team	Att	Yards	Avg	Long	TD
	*K. Hunt, K.C.	155	800	5.2	69t	4
2)	Bell, Pit.	194	760			5
3)	*Fournette, Jac.	130	596	4.6	90t	6
4)	McCoy, Buf.	149	546	3.7		3
5)	Gordon, LA-C	131	526	4.0		4
6)	Collins, Bal.	93	521	5.6	50	0
7)	L. Miller, Hou.	129	483	3.7	19	2
8)	C. Anderson, Den.	116	482	4.2	40	1
9)	Gore, Ind.	127	455	3.6	21	2
10)	Murray, Ten.	95	391	4.1	75t	2
11)	Powell, NY-J	83	390	4.7	75t	2
	Allen, Bal.	106	377	3.6	37	1
	Henry, Ten.	83	357	4.3	72t	3
14)	Gillislee, N.E.	98	355	4.3 3.6	16	4
15)	Crowell, Cle.	102	351	3.4	26t	1
16)	Lynch, Oak.	86	323	3.8	22t	4
	*Mixon, Cin.	98	284	2.9	25	2
18)	Ivory, Jac.	77	279	3.6	19	1
19)	D. Lewis, N.E.	58	271	4.7	31	2
20)	*Watson, Hou. (QB)	36				2
21)	*Foreman, Hou.	61		4.0		0
22)	Forte, NY-J	57	241	4.2	20	2
23)	*McGuire, NY-J	61	237	3.9	69t	1
24)	Charles, Den.	54	236	4.4		1
	*Mack, Ind.	52		4.1		
	Taylor, Buf. (QB)	50		4.2		
27)	Richard, Oak.	45	193	4.3	52t	1
28)		48		3.8		1
29)	D. Johnson, Cle.	34		5.2		2
30)	A. Smith, K.C. (QB)	37		4.7		1
31)	Yeldon, Jac.	20	163	8.2	58t	1
	Bortles, Jac. (QB)	26	157	6.0	27	
33)	Brissett, Ind. (QB)	34	147	4.3	25	3
	*Kizer, Cle. (QB)	33		4.4		3
	West, Bal.	39		3.5		
	Mariota, Ten. (QB)		130	5.0		
	Patterson, Oak. (WR)	10		12.4		
38)	C. Grant, Jac.	19		6.5		0
39)	White, N.E.	28	120		10	0
40)	Hill, Cin.	37	116		13	0
41)	Bernard, Cin.	26	103		25	0
42)	Washington, Oak.	33	95	2.9	11	1
43)	Drake, Mia.	19	94	4.9	42	0
44t)		18	89	4.9	23	0
44t)		23	89	3.9	14	1
46)	Booker, Den.	18	83	4.6	26	1
47)	*Ekeler, LA-C	15	82	5.5	35t	1
48)	Hogan, Cle. (QB)	10	71	7.1	11	0
49)	McCown, NY-J (QB)	26	70	2.7	22	3
50)	Burkhead, N.E.	15	64	4.3	14	0
•						

AFC / THIRD-AND-ONE RUSHING LEADERS Rank Player, Team Att FD Pct

Rank	Player, Team	Att	FD	Pct
1t)	Turbin, Ind.	7	7	100.0
1t)	Allen, Bal.	5	5	100.0
1t)	*K. Hunt, K.C.	5	5	100.0
1t)	Brady, N.E.	3	3	100.0
1t)	D. Johnson, Cle.	3	3	100.0
1t)	*Kizer, Cle.	3	3	100.0
1t)	Watson, Pit.	3	3	100.0
1t)	*Watson, Hou.	2	2	100.0
9t)	Henry, Ten.	6	5	83.3
9t)	Ivory, Jac.	6	5	83.3
11)	A. Smith, K.C.	5	4	80.0
12t)	Gore, Ind.	4	3	75.0
12t)	McCoy, Buf.	4	3	75.0
14t)	Charles, Den.	3	2	66.7
14t)	Dalton, Cin.	3	2	66.7
16t)	Gillislee, N.E.	6	3	50.0
16t)	*Foreman, Hou.	4	2	50.0
16t)	Gordon, LA-C	4	2	50.0

AFC / LEADERS IN RECEPTIONS

	/ LEADERS IN RECEPTIONS					
	Player, Team		Yards			
1)	Brown, Pit.	57	835	14.6	51t	3
2)	Landry, Mia.	56	430	7.7	29	4
3t)	Hopkins, Hou.	51	692	13.6	72t	8
	Kelce, K.C. (TE)	51	629	12.3	44	5
5)	Doyle, Ind. (TE)	50	441	8.8	21	2
6t)	De. Thomas, Den.	43	525	12.2	40	1
6t)	White, N.E. (RB)	43	365	8.5	27	1
	Hill, K.C.	40				4
	Allen, LA-C	40			50	
	Green, Cin.	39				
	J. Cook, Oak. (TE)	39	499	12.8	77t 35	1
	Allen, Bal. (RB)	39	189	4.8	14	2
	Cooper, Oak.	38	462	12.2	45t	
	Watson, Bal. (TE)	38		6.9		2
	McCoy, Buf. (RB)	38		6.4		
	Walker, Ten. (TE)		395			
	Crabtree, Oak.	36			41t	
	D. Johnson, Cle. (RB)	36	3.3.4 4.3.T		41t	
	Bell, Pit. (RB)	36 35	210	6.3		
	Hilton, Ind.	34			42 80t	
	Gronkowski, N.E. (TE)		70Z	15.0		
		34	563	15.0	53t	
	Cooks, N.E.					
	Hogan, N.E.		438			
	Seferian-Jenkins, NY-J (
	Benjamin, CarBuf.		475			
	Lee, Jac.	32	438			
	*K. Hunt, K.C. (RB)	32	331		78t	
	Anderson, NY-J	31			69t	
	Matthews, Ten.	31			55t	
	Kearse, NY-J	31		12.3		
	Amendola, N.E.	31		10.9		
	Gordon, LA-C (RB)	30				
	Hurns, Jac.	29		13.0		
	Forte, NY-J (RB)	29			34	
	Stills, Mia.	28	341	12.2		
	Maclin, Bal.	27	310		48t	
	Sanders, Den.	26	296	11.4	33	
	Decker, Ten.	26	247	9.5	27	1
	Kroft, Cin. (TE)	25		11.5	59	3
	LaFell, Cin.	25	208	8.3	19	1
41t)	*Smith-Schuster, Pit.	24	424	17.7	97t	4
41t)	Parker, Mia.	24	312	13.0	31	1
43t)	Thompson, ChiBuf.	23	318	13.8	44	2
43t)	Henry, LA-C (TE)	23	312	13.6	34	2
	Louis, Cle.	23	292	12.7	37	0
43t)	J. Thomas, Mia. (TE)	23	252	11.0	27	1
	Washington, Oak. (RB)	23	134	5.8	14	1
48t)	Ty. Williams, LA-C	22	322	14.6	75t	1
48t)	Kerley, NY-J	22	217	9.9	31t	1
50t)	Matthews, Buf.	21	239	11.4	47	1
50t)	L. Miller, Hou. (RB)	21	228	10.9	32	2

AFC / RECEIVING YARDAGE LEADERS

AFC	/ RECEIVING YARDAGE LEADERS					
	Player, Team	Yards	Rec	Avg	Long	TD
1)	Brown, Pit.	835			51t	
2)	Hilton, Ind.	702	34	20.6	80t	3
3)	Hopkins, Hou.	692	51	13.6	72t	8
4)	Kelce, K.C. (TE)	629	51	12.3	44	5
5)	Hill, K.C.	617	40	15.4	75t	4
6)	Green, Cin.	578	39	14.8	77t	4
7)	Cooks, N.E.			17.1	54	3
8)		548	40	13.7	50	1
9)					40	
10)	Gronkowski, N.E. (TE)			15.0		
11)		499		12.8		
	Anderson, NY-J	483	31	15.6	69t	4
	Benjamin, CarBuf.	475	32		43	
	Matthews, Ten.	463			55t	2
	Cooper, Oak.	462	38		45t	
	Crabtree, Oak.	451			41t	
17)		441		8.8		
	Hogan, N.E.				47t	
	Lee, Jac.			13.7		
	Landry, Mia.	430		7.7		
	*Smith-Schuster, Pit.			17.7		4
	Walker, Ten. (TE)	395	37	10.7	25	0
	Kearse, NY-J	380	31	12.3		4
	Hurns, Jac.	376	29	13.0		2
	White, N.E. (RB)				27	
26)		341		12.2		
	Amendola, N.E.	338			27	
	*K. Hunt, K.C. (RB)	331			78t	
29)		324		9.0		1
30)	Ty. Williams, LA-C	322		14.6		1
	Thompson, ChiBuf.	318		13.8		2
	Henry, LA-C (TE)	312		13.6		2
	Parker, Mia.	312		13.0		1
34)		311		20 7	59t	
	Maclin, Bal.				48t	
	Benjamin, LA-C				44	
	Sanders, Den.			11.4		
38)	Louis, Cle.	292		12.7	37	0
39)	Kroft, Cin. (TE)	287		11.5	59	3
40)	Moncrief, Ind.	278		14.6	50	1
41)	Wallace, Bal.	267		13.4	54	2
42)	Watson, Bal. (TE)	261		6.9	23	2
43)	C. Clay, Buf. (TE)	258		12.9	44	2
44)	J. Thomas, Mia. (TE)	252		11.0		1
		247	26		27 27	
45) 46)	Decker, Ten.	247		6.4	21	1
•	McCoy, Buf. (RB) Matthews, Buf.			11.4	47	0
47) 48)	Gordon, LA-C (RB)	239			22	1
48)		235		7.8 13.0		4
49)	Bryant, Pit. L. Miller, Hou. (RB)	234			51	1
50)	n. Miller, nou. (KB)	228	Z 1	10.9	32	2

AFC / THIRD-DOWN RECEIVING LEADERS

AFC /	/ THIRD-DOWN RECEIVING LE	EADERS				
	Player, Team		Yards	_	_	ľD
1)	Allen, LA-C	20	316	15.8		0
2)	Landry, Mia.	17	119	7.0		1
3)	Brown, Pit.	16	229	14.3	51t	1
4)	McCoy, Buf. (RB)	14	99	7.1	18	0
5t)	Hilton, Ind.		287			2
5t)	Gronkowski, N.E. (TE)	13	218	16.8	53t	3
5t)	Hurns, Jac.	13	187	14.4	50	1
5t)	Kelce, K.C. (TE)	13		11.9		
5t)	White, N.E. (RB)	13		10.0		0
	J. Cook, Oak. (TE)	12	162	13.5		0
10t)	Lee, Jac.	12	143			1
10t)	Hogan, N.E.	12	133			2
	De. Thomas, Den.	11	183			1
	Amendola, N.E.	11		13.2	27	0
13t)	D. Johnson, Cle. (RB)	11	133	12.1	34	0
13t)	Seferian-Jenkins, NY-J (TE) 11	67	6.1	18	2
17t)	*Smith-Schuster, Pit.	10		20.3		2
17t)	Anderson, NY-J	10		15.2	41	1
17t)	Hill, K.C.	10	121	12.1	38	0
17t)	Thompson, ChiBuf.	10	120	12.0	27	1
17t)	Kerley, NY-J	10	117	11.7		0
17t)	Crabtree, Oak.	10		11.2		2
17t)	Cooper, Oak.	10	89	8.9	23	0
24t)	Benjamin, CarBuf.	9	169	18.8	43	1
24t)	Green, Cin.	9	149	16.6	47	3
24t)	Forte, NY-J (RB)	9	107	11.9	34	0
24t)	Hopkins, Hou.	9				2
24t)	Matthews, Buf.	9	104	11.6	28	0
24t)	Doyle, Ind. (TE)	9	93	10.3	14	1
30t)	Kearse, NY-J	8	120	15.0	34t	2
	Matthews, Ten.	8	114			0
	Holmes, Buf.	8	98			1
	Fowler, Den.	8		9.8		2
	Walker, Ten. (TE)	8		9.4		
	Watson, Bal. (TE)	8				
30t)	Bell, Pit. (RB)	8				
	Powell, NY-J (RB)		48			
	Maclin, Bal.	7			48t	2
	J. Thomas, Mia. (TE)	7	86		27	0
	Kroft, Cin. (TE)	7	74	10.6	21	0
	Decker, Ten.	7	72	10.3		1
	Richard, Oak. (RB)	7	70	10.0	20	0
-	DeValve, Cle. (TE)	7			20	0
	West, K.C. (RB)	7	48		11	1
	Murray, Ten. (RB)	7		6.6	18	0
	Allen, Bal. (RB)	7		2.1	6	1
	A. Wilson, K.C.	6				1
	O'Leary, Buf. (TE)	6		15.2		0
	Stills, Mia.	6	90	15.0	28t	2
	Derby, Den. (TE)	6	73	12.2	23	0
	Ty. Williams, LA-C	6	72	12.0		0
	Roberts, Oak.	6	65		29	0
	Moncrief, Ind.	6	59		22	0
	C. Anderson, Den. (RB)	6			16t	1
	Boyle, Bal. (TE)	6			12	0
	Williams, Mia. (RB)	6			13	0
	Ivory, Jac. (RB)	6			14	0
	Patterson, Oak.	6	31		9	0
47t)	Turbin, Ind. (RB)	6	31	5.2	11	0

	/ LEADING SCORERS, NONKICKERS	_	Durch	D	Dob	w 0	D+ ~
Rank 1t)	Player, Team	8 T.D	Rush 4	Rec 4	Ret 0	X2 0	Pts 48
1t)	Gordon, LA-C (RB) Hopkins, Hou. (WR)	8	0	8	0	0	48
•	*Fournette, Jac. (RB)	7	6	1	0	0	42
3t)	W. Fuller, Hou. (WR)	7	0	7	0	0	42
5t)	Crabtree, Oak. (WR)	6	0	6	0	0	36
	*K. Hunt, K.C. (RB)	6	4	2	0	0	36
7t)	Bell, Pit. (RB)	5	5	0	0	0	30
7t)	Gronkowski, N.E. (TE)	5	0	5	0	0	30
,	Hill, K.C. (WR)	5	0	4	1	0	30
7t) 7t)	Hogan, N.E. (WR) Kelce, K.C. (TE)	5 5	0	5 5	0 0	0	30 30
•	Anderson, NY-J (WR)	4	0	4	0	0	24
	Benjamin, LA-C (WR)	4	0	3	1	0	24
	Gillislee, N.E. (RB)	4	4	0	0	0	24
	Green, Cin. (WR)	4	0	4	0	0	24
	Kearse, NY-J (WR)	4	0	4	0	0	24
	Landry, Mia. (WR)	4	0	4	0	0	24
	Lewis, Jac. (TE)	4	0	4	0	0	24
	Lynch, Oak. (RB) L. Miller, Hou. (RB)	4	4 2	0 2	0 0	0	24 24
	*Smith-Schuster, Pit. (WR)	4	0	4	0	0	24
	Stills, Mia. (WR)	4	0	4	0	0	24
23)		3	0	3	0	1	20
24t)	Allen, Bal. (RB)	3	1	2	0	0	18
	Brissett, Ind. (QB)	3	3	0	0	0	18
	Brown, Pit. (WR)	3	0	3	0	0	18
	Cooper, Oak. (WR)	3	0	3	0	0	18
	Henry, Ten. (RB) Hilton, Ind. (WR)	3	3 0	0 3	0 0	0	18 18
	Holmes, Buf. (WR)	3	0	3	0	0	18
	D. Johnson, Cle. (RB)	3	2	1	0	0	18
	*Kizer, Cle. (QB)	3	3	0	0	0	18
	Kroft, Cin. (TE)	3	0	3	0	0	18
	*Mack, Ind. (RB)	3	2	1	0	0	18
	Maclin, Bal. (WR)	3	0	3	0	0	18
	Mariota, Ten. (QB)	3	3	0	0	0	18
	McCown, NY-J (QB) McCoy, Buf. (RB)	3	3	0	0 0	0	18 18
	*Njoku, Cle. (TE)	3	0	3	0	0	18
	Seferian-Jenkins, NY-J (TE)	3	0	3	0	0	18
24t)	West, K.C. (RB)	3	1	2	0	0	18
42)	· · · · · · · · · · · · · · · · · · ·	2	2	0	0	1	14
	C. Anderson, Den. (RB)	2	1	1	0	0	12
	Benjamin, CarBuf. (WR)	2	0	2 2	0	0	12
	Bernard, Cin. (RB) C. Clay, Buf. (TE)	2	0	2	0 0	0	12 12
	Derby, Den. (TE)	2	0	2	0	0	12
	Doyle, Ind. (TE)	2	0	2	0	0	12
	*Ekeler, LA-C (RB)	2	1	1	0	0	12
	Forte, NY-J (RB)	2	2	0	0	0	12
	Fowler, Den. (WR)	2	0	2	0	0	12
	Gore, Ind. (RB)	2	2	0	0	0	12
	Henry, LA-C (TE) Holton, Oak. (WR)	2 2	0 0	2 2	0 0	0	12 12
	Hurns, Jac. (WR)	2	0	2	0	0	12
	Ivory, Jac. (RB)	2	1	1	0	0	12
	James, Pit. (TE)	2	0	2	0	0	12
	D. Lewis, N.E. (RB)	2	2	0	0	0	12
	Matthews, Ten. (WR)	2	0	2	0	0	12
	*Mixon, Cin. (RB)	2	2	0	0	0	12
	C. Moore, Bal. (WR)	2 2	0 2	1	1	0	12
	Murray, Ten. (RB) Patterson, Oak. (WR)	2	2	0 0	0 0	0	12 12
	Powell, NY-J (RB)	2	2	0	0	0	12
	Sanders, Den. (WR)	2	0	2	0	0	12
	J. Smith, Bal. (DB)	2	0	0	2	0	12
	*J. Smith, Ten. (TE)	2	0	2	0	0	12
	Taylor, Buf. (QB)	2	2	0	0	0	12
	Thomas, K.C. (WR)	2	0	2	0	0	12
	Thompson, ChiBuf. (WR) Wallace, Bal. (WR)	2 2	0 0	2 2	0 0	0	12 12
	Washington, Oak. (RB)	2		1	0	0	12
	Watson, Bal. (TE)	2	0	2	0	0	12
	West, Bal. (RB)	2	2	0	0	0	12
	A. Wilson, K.C. (WR)	2	0	2	0	0	12

AFC / LEADING SCORERS, KICKERS	AFC	/	LEADING	SCORERS,	KICKERS
--------------------------------	-----	---	---------	----------	---------

Rank	Player, Team	PAT	FG	Pct	Long	Pts
1)	Gostkowski, N.E.	20/21	20/23	.870	58	80
2)	Succop, Ten.	16/17	21/23	.913	52	79
3)	*Butker, CarK.C.	13/13	19/20	.950	53	70
4)	Boswell, Pit.	15/15	18/20	.900	49	69
5)	Tucker, Bal.	17/17	17/20	.850	57	68
6)	Hauschka, Buf.	18/18	16/18	.889	56	66
7)	Catanzaro, NY-J	20/20	15/19	.789	57	65
8)	Vinatieri, Ind.	13/15	17/18	.944	53	64
9)	Tavecchio, Oak.	22/23	12/14	.857	53	58
10)	Fairbairn, Hou.	22/24	11/12	.917	50	55
11)	McManus, Den.	15/15	13/18	.722	53	54
12)	Myers, Jac.	15/17	11/15	.733	47	48
13)	Bullock, Cin.	14/14	8/10	.800	46	38
14)	Parkey, Mia.	9/12	9/10	.900	54	36
15)	*Gonzalez, Cle.	12/13	7/11	.636	54	33
16)	Santos, K.C.	12/12	3/ 3	1.000	39	21
17)	Lambo, Jac.	5/5	5/5	1.000	56	20
18t)	*Koo, LA-C	9/9	3/6	.500	41	18
18t)	Novak, LA-C	9/9	3/5	.600	32	18
20)	*Koehn, Cin.	1/ 1	0/0			1

AFC / TOUCHBACKS ON KICKOFFS

Rank	Player, Team	TB
1)	Fairbairn, Hou.	33
2t)	Catanzaro, NY-J	31
2t)	Tavecchio, Oak.	31
4t)	*Butker, CarK.C.	30
4t)	Tucker, Bal.	30
6t)	*Sanchez, Ind.	28
6t)	Succop, Ten.	28
8)	Myers, Jac.	26
9)	Boswell, Pit.	25
10)	McManus, Den.	23
11)	Hauschka, Buf.	21
12t)	*Gonzalez, Cle.	19
12t)	Gostkowski, N.E.	19
14)	Bullock, Cin.	17
15)	Parkey, Mia.	13
16)	Santos, K.C.	10
17)	*Koo, LA-C	8
18t)	Lambo, Jac.	3
18t)	Novak, LA-C	3
20)	*Koehn, Cin.	1

AFC / MOST YARDS FROM SCRIMMAGE

AFC / MOST YARDS FROM SCRIMMAGE								
		Total			shing			eiving
Rank Player, Team	Yards	Att+Rec	Avg	Yards	Att	Avg	Yards	Rec Avg
1) *K. Hunt, K.C. (RB)	1131	187	6.0	800	155	5.2	331	32 10.3
2) Bell, Pit. (RB)	979	229	4.3	760	194	3.9	219	35 6.3
3) Brown, Pit. (WR)	835	57	14.6	0	0		835	57 14.6
4) McCoy, Buf. (RB)	788	187	4.2	546	149	3.7	242	38 6.4
5) Gordon, LA-C (RB)	761	161	4.7	526	131	4.0	235	30 7.8
6) *Fournette, Jac. (RB)	732	145	5.0		130	4.6	136	15 9.1
7) L. Miller, Hou. (RB)	711	150	4.7		129	3.7	228	21 10.9
8) Hilton, Ind. (WR)	702		20.6	0	0		702	34 20.6
9) Hopkins, Hou. (WR)	692		13.6	0	0		692	51 13.6
10) Hill, K.C. (WR)	648		12.2	31	13	2.4	617	40 15.4
11) Kelce, K.C. (TE)	636		12.0	7	2	3.5	629	51 12.3
12) Gore, Ind. (RB)	600	144	4.2		127	3.6	145	17 8.5
13) Green, Cin. (WR)	578		14.8	0	0		578	39 14.8
14t) C. Anderson, Den. (RB)	573	128	4.5		116	4.2	91	12 7.6
14t) Cooks, N.E. (WR)	573		15.9	10	3	3.3	563	33 17.1
	566	145	3.9		106	3.6	189	39 4.8
	554	96		521	93	5.6		
17) Collins, Bal. (RB)			5.8				33	3 11.0
18) Allen, LA-C (WR)	548		13.7	200	0	4 7	548	40 13.7
19) Powell, NY-J (RB)	530	101	5.2	390	83	4.7	140	18 7.8
20) De. Thomas, Den. (WR)	525		12.2	0	0		525	43 12.2
21) Murray, Ten. (RB)	516	114		391	95	4.1	125	19 6.6
22) Crowell, Cle. (RB)	513	119	4.3		102	3.4	162	17 9.5
23) Gronkowski, N.E. (TE)	509		15.0	0	0		509	34 15.0
24) D. Johnson, Cle. (RB)	500	70	7.1	176	34	5.2	324	36 9.0
25) J. Cook, Oak. (TE)	499		12.8	0	0		499	39 12.8
26) *Mixon, Cin. (RB)	488	118	4.1	284	98	2.9	204	20 10.2
27) White, N.E. (RB)	485	71	6.8	120	28	4.3	365	43 8.5
28) Anderson, NY-J (WR)	484		15.1	1	1	1.0	483	31 15.6
29) Benjamin, CarBuf. (WR)	475		14.8	0	0		475	32 14.8
30) Cooper, Oak. (WR)	466		11.9	4	1	4.0	462	38 12.2
31) Forte, NY-J (RB)	463	86	5.4	241	57	4.2	222	29 7.7
32) Matthews, Ten. (WR)	460		14.4	-3		-3.0	463	31 14.9
33) Ivory, Jac. (RB)	456	96	4.8	279	77	3.6	177	19 9.3
34t) Hogan, N.E. (WR)	455		12.6	17	3	5.7	438	33 13.3
34t) Lee, Jac. (WR)	455		13.8	17		17.0	438	32 13.7
36) Crabtree, Oak. (WR)	451		12.5	0	0		451	36 12.5
37) Doyle, Ind. (TE)	441	50	8.8	0	0		441	50 8.8
38) *Smith-Schuster, Pit. (WR)	424		17.7	0			424	24 17.7
39) Landry, Mia. (WR)	423	57	7.4	-7		-7.0	430	56 7.7
40) Henry, Ten. (RB)	402	89	4.5	357	83	4.3	45	6 7.5
41) Walker, Ten. (TE)	393	39	10.1	-2	2	-1.0	395	37 10.7
42) Richard, Oak. (RB)	381	62	6.1	193	45	4.3	188	17 11.1
43) Kearse, NY-J (WR)	380		12.3	0	0		380	31 12.3
44) Hurns, Jac. (WR)	376	29	13.0	0	0		376	29 13.0
45) Lynch, Oak. (RB)	367	92	4.0	323	86	3.8	44	6 7.3
46) Gillislee, N.E. (RB)	355	98	3.6	355	98	3.6	0	0
47) Benjamin, LA-C (WR)	345	24	14.4	41	5	8.2	304	19 16.0
48) Stills, Mia. (WR)	341	28	12.2	0	0		341	28 12.2
49) Amendola, N.E. (WR)	338	31	10.9	0	0		338	31 10.9
50) D. Lewis, N.E. (RB)	329	68	4.8	271	58	4.7	58	10 5.8

AFC / I	LEADERS	IN	FIRST	DOWNS
---------	---------	----	-------	-------

AFC /	/ LEADERS IN FIRST DOWNS			
	Player, Team	Rush	Rec	Tot
1)	Bell, Pit. (RB)	45	10	55
2)	*K. Hunt, K.C. (RB)	31	14	45
3)	Gordon, LA-C (RB)	26	13	39
	Hopkins, Hou. (WR)		38	
4t)	Kelce, K.C. (TE)	2	36	38
	McCoy, Buf. (RB)	26	12	38
7)	L. Miller, Hou. (RB)	25	12	37
8t)	Allen, Bal. (RB)	23	13	36
8t)	Brown, Pit. (WR)	0	36	36
10)	Allen, LA-C (WR)	0		
11)	Landry, Mia. (WR)	0		
	*Fournette, Jac. (RB)		5	
13)	De. Thomas, Den. (WR)	0	28	28
14t)	J. Cook, Oak. (TE)	0	26	26
14t)	Gore, Ind. (RB)	20	6	26
14t)	Gronkowski, N.E. (TE)	0	26	26
14t)	Hill, K.C. (WR)	1	25	26
	Crabtree, Oak. (WR)	0		
18t)	Crowell, Cle. (RB)	16	9	25
18t)	Green, Cin. (WR)	0	25	25
18t)	D. Johnson, Cle. (RB)	10	15	25
18t)	Lee, Jac. (WR)	1	24	25
18t)	*Mixon, Cin. (RB)		7	
24t)	C. Anderson, Den. (RB)	22	2	24
	Cooks, N.E. (WR)	1	23	24
	Hilton, Ind. (WR)	0	24	
	Cooper, Oak. (WR)	1	22	
	Gillislee, N.E. (RB)	2.3	()	23
27t)	Hogan, N.E. (WR)	1	22	23
27t)	Walker, Ten. (TE)	1		23
	White, N.E. (RB)	4	19	23
	Hurns, Jac. (WR)		22	
	Ivory, Jac. (RB)		8	
	Matthews, Ten. (WR)		22	
	Benjamin, CarBuf. (WR)	0		
	Collins, Bal. (RB)		1	
	Amendola, N.E. (WR)	0		
	Forte, NY-J (RB)	9	11	
37t)	Henry, Ten. (RB)	18	2	20
	Powell, NY-J (RB)	13	7	20
41)		0	19	19
	Anderson, NY-J (WR)	0	18	18
	Doyle, Ind. (TE)	0	18	18
	Lynch, Oak. (RB)	17	1	18
	Murray, Ten. (RB)	12	6	18
	Watson, Bal. (TE)	0	18	18
	Kearse, NY-J (WR)	0	17	17
	Maclin, Bal. (WR)	0	17	17
	Moncrief, Ind. (WR)	0	17	17
	Richard, Oak. (RB)	7	10	17
- /	, , ,			

AFC / LEADING PUNTERS

										Opp	Ret	In	Net
Rank	Player, Team	No	Yards	Lg	Avg	TB	Blk	Dwn	OB	Ret	Yds	20	Avg
1)	Kern, Ten.	38	1957	71	51.5	3	0	2	8	20	127	15	46.6
2)	King, Oak.	37	1861	65	50.3	2	0	4	4	21	137	17	45.5
3)	Lechler, Hou.	45	2257	68	50.2	1	0	5	4	26	321	18	42.6
4)	Kaser, LA-C	41	2035	69	49.6	5	0	4	4	26	231	14	41.6
5)	Colquitt, Cle.	41	2021	67	49.3	0	1	6	1	26	248	13	42.2
6)	Huber, Cin.	42	2003	61	47.7	2	0	8	3	21	268	18	40.4
7)	Edwards, NY-J	47	2207	70	47.0	3	0	5	4	23	173	19	42.0
8)	Koch, Bal.	48	2214	67	46.1	2	0	9	11	20	191	19	41.3
9)	Schmidt, Buf.	41	1889	60	46.1	4	0	3	2	20	112	15	41.4
10)	*Sanchez, Ind.	50	2272	61	45.4	1	1	7	12	13	69	18	42.8
11)	Dixon, Den.	36	1635	55	45.4	1	0	6	2	16	174	9	40.0
12)	*Haack, Mia.	46	2081	64	45.2	3	0	8	4	19	148	13	40.7
13)	Nortman, Jac.	36	1609	62	44.7	2	1	2	9	9	100	14	39.7
14)	Colquitt, K.C.	38	1696	63	44.6	4	0	5	2	14	83	18	40.3
15)	R. Allen, N.E.	31	1338	60	43.2	2	0	6	3	16	90	11	39.0
16)	Berry, Pit.	34	1440	62	42.4	2	0	3	6	12	125	12	37.5

AFC / LEADING PUNTERS, NET AVERAGE

										Opp	Ret	In	Net
Rank	Player, Team	No	Yards	Lg	Avg	TB	Blk	Dwn	OB	Ret	Yds	20	Avg
1)	Kern, Ten.	38	1957	71	51.5	3	0	2	8	20	127	15	46.6
2)	King, Oak.	37	1861	65	50.3	2	0	4	4	21	137	17	45.5
3)	*Sanchez, Ind.	50	2272	61	45.4	1	1	7	12	13	69	18	42.8
4)	Lechler, Hou.	45	2257	68	50.2	1	0	5	4	26	321	18	42.6
5)	Colquitt, Cle.	41	2021	67	49.3	0	1	6	1	26	248	13	42.2
6)	Edwards, NY-J	47	2207	70	47.0	3	0	5	4	23	173	19	42.0
7)	Kaser, LA-C	41	2035	69	49.6	5	0	4	4	26	231	14	41.6
8)	Schmidt, Buf.	41	1889	60	46.1	4	0	3	2	20	112	15	41.4
9)	Koch, Bal.	48	2214	67	46.1	2	0	9	11	20	191	19	41.3
10)	*Haack, Mia.	46	2081	64	45.2	3	0	8	4	19	148	13	40.7
11)	Huber, Cin.	42	2003	61	47.7	2	0	8	3	21	268	18	40.4
12)	Colquitt, K.C.	38	1696	63	44.6	4	0	5	2	14	83	18	40.3
13)	Dixon, Den.	36	1635	55	45.4	1	0	6	2	16	174	9	40.0
14)	Nortman, Jac.	36	1609	62	44.7	2	1	2	9	9	100	14	39.7
15)	R. Allen, N.E.	31	1338	60	43.2	2	0	6	3	16	90	11	39.0
16)	Berry, Pit.	34	1440	62	42.4	2	0	3	6	12	125	12	37.5

AFC / PUNT RETURN LEADERS

Rank	Player, Team	Ret	FC	Yards	Avg	Long	TD
1)	Campanaro, Bal.	14	7	193	13.8	77t	1
2)	Tate, Buf.	10	0	113	11.3	40	0
3)	Amendola, N.E.	14	7	157	11.2	40	0
4)	*Jackson, Ten.	16	4	170	10.6	46	0
5)	Hill, K.C.	15	6	152	10.1	82t	1
6)	*McKenzie, Den.	19	4	186	9.8	44	0
7)	Benjamin, LA-C	16	13	156	9.8	65t	1
8)	Erickson, Cin.	24	8	187	7.8	29	0
9)	*Peppers, Cle.	17	7	109	6.4	25	0
10)	Grant, Mia.	14	6	84	6.0	14	0
11)	Richard, Oak.	16	6	87	5.4	13	0
12)	Kerley, NY-J	16	9	85	5.3	15	0
13)	Bray, Ind.	17	8	90	5.3	20	0

AFC / KICKOFF RETURN LEADERS

Rank	Player, Team	Ret	Yards	Avg	Long	TD
1)	Patterson, Oak.	13	401	30.8	49	0
2)	A. Hunt, K.C.	13	341	26.2	42	0
3)	D. Lewis, N.E.	11	266	24.2	71	0
4)	Bray, Ind.	18	430	23.9	60	0
5)	Erickson, Cin.	18	398	22.1	41	0
6)	Thompson, ChiBuf.	11	229	20.8	29	0
7)	*Jackson, Ten.	10	204	20.4	48	0

AFC / LEADERS IN INTERCEPTIONS

Rank	Player, Team	Int	Yards	Avg	Long	TD
1)	Byard, Ten.	6	100	16.7	33	0
2)	Hyde, Buf.	5	64	12.8	37	0
3t)	Gipson, Jac.	3	76	25.3	67	0
3t)	*Hooker, Ind.	3	73	24.3	32	0
3t)	Peters, K.C.	3	63	21.0	38	0
3t)	McCourty, Cle.	3	59	19.7	56t	1
3t)	Carr, Bal.	3	57	19.0	33	0
3t)	Weddle, Bal.	3	24	8.0	22	0
9t)	Mosley, Bal.	2	94	47.0	63t	1
9t)	Joseph, Hou.	2	85	42.5	82t	1
9t)	J. Smith, Bal.	2	58	29.0	50t	1
9t)	*Maye, NY-J	2	44	22.0	32	0
9t)	Smith, Jac.	2	30	15.0	28t	1
9t)	*Cole, Hou.	2	28	14.0	25t	1
9t)	Melvin, Ind.	2	28	14.0	21	0
9t)	Bouye, Jac.	2	19	9.5	19	0
9t)	Ramsey, Jac.	2	16	8.0	15	0
9t)	Jones, Mia.	2	15	7.5	15	0
9t)	Brooks, NY-J	2	13	6.5	13	0
9t)	Poyer, Buf.	2	13	6.5	13	0
9t)	Webb, Bal.	2	10	5.0	10	0
9t)	Hal, Hou.	2	3	1.5	3	0
9t)	Shazier, Pit.	2	2	1.0	2	0
9t)	Mitchell, K.C.	2	0	0.0	0	0
9t)	M. Butler, N.E.	2	-1	-0.5	1	0

	•	-
AFC	/ LEADERS IN SACKS	
	Player, Team	Sacks
1)	Campbell, Jac. (DE)	11.0
2t)	Bosa, LA-C (DE)	8.5
2t)	Ingram, LA-C (LB)	8.5
4)	Miller, Den. (LB)	8.0
5)		7.5 6.5
6) 7)	Ngakoue, Jac. (DE) Wake, Mia. (DE)	6.0
	Fowler, Jac. (DE)	5.5
	Suggs, Bal. (LB)	5.5
	Atkins, Cin. (DT)	5.0
10t)	Clowney, Hou. (LB)	5.0
10t)	Heyward, Pit. (DE)	5.0
10t)	McCain, LA-C (DE)	5.0
	Morgan, Ten. (LB)	5.0
	*Lawson, Cin. (DE)	4.5
	Mack, Oak. (DE)	4.5
	Sheard, Ind. (LB)	4.5
	*Garrett, Cle. (DE) Jackson, Jac. (DT)	4.0 4.0
	*Watt, Pit. (LB)	4.0
	Williams, Pit. (LB)	4.0
	Davis, NY-J (LB)	3.5
	Edwards, Oak. (DE)	3.5
	T. Flowers, N.E. (DE)	3.5
	Jones, K.C. (DE)	3.5
22t)	Suh, Mia. (DT)	3.5
22t)	Van Noy, N.E. (LB)	3.5
	Barrett, Den. (LB)	3.0
	Branch, Mia. (DE) Casey, Ten. (DE)	3.0 3.0
	Chickillo, Pit. (LB)	3.0
	Dupree, Pit. (LB)	3.0
	Hughes, Buf. (DE)	3.0
28t)	M. Johnson, Cin. (DE)	
	Judon, Bal. (LB)	3.0
28t)	Philon, LA-C (DE)	3.0
28t)	Simon, Ind. (LB)	3.0
28L)	*Wise, N.E. (DT) Irvin, Oak. (LB)	3.0 2.5
	*Adams, NY-J (DB)	2.0
	Alexander, Buf. (LB)	2.0
	Alualu, Pit. (DE)	2.0
40t)	Anderson, Ind. (DE)	2.0
	Bailey, K.C. (DE)	2.0
	Bass, SeaNY-J (LB)	2.0
40t)	*Bowser, Bal. (LB) Burgess, Cle. (LB)	2.0
40t) 40t)		2.0 2.0
	Dunlap, Cin. (DE)	2.0
40t)		2.0
	*Hairston, Ind. (DB)	2.0
40t)	Hargrave, Pit. (NT)	2.0
	S. Harris, Den. (DE)	2.0
40t)	Hightower, N.E. (LB)	2.0
40t)	Jack, Jac. (LB) Jefferson, Bal. (DB)	2.0
40t)	Jefferson, Bal. (DB)	2.0
40L) 40+)	Jenkins, NY-J (LB) Kamalu, Hou. (LB)	2.0 2.0
	Lawson, Buf. (DE)	2.0
	Lee, NY-J (LB)	2.0
	Levine, Bal. (DB)	2.0
40t)		2.0
	McKinney, Hou. (LB)	2.0
	Nassib, Cle. (DE)	2.0
	Ogbah, Cle. (DE)	2.0
	Pleasant, Hou. (DB) Poyer, Buf. (DB)	2.0
	Webb, Bal. (DB)	2.0 2.0
	Wilkerson, NY-J (DE)	2.0
	Woodyard, Ten. (LB)	2.0
-		

AFC	/	FUMBLE	RECOVERIES
-----	---	--------	------------

Rank	Player, Team	TotRec	OffRec	DefRec
1)	McCown, NY-J	5	5	0
2t)	Brissett, Ind.	4	4	0
2t)	Flacco, Bal.	4	4	0
4)	A. Smith, K.C.	3	3	0
5t)	*Adams, NY-J	2	0	2
5t)	Andrews, N.E.	2	2	0
5t)	Benjamin, LA-C	2	2	0
5t)	Burns, Pit.	2	0	2
5t)	Campanaro, Bal.	2	2	0
5t)	Clowney, Hou.	2	0	2
5t)	Cowser, Oak.	2	0	2
5t)	Erickson, Cin.	2	2	0
5t)	Hill, K.C.	2	2	0
5t)	Jones, Mia.	2	0	2
5t)	*McKenzie, Den.	2	2	0
5t)	Mingo, Ind.	2	0	2
5t)	C. Moore, Bal.	2	2	0
5t)	Pierce, Bal.	2	0	2
5t)	Richard, Oak.	2	2	0
5t)	*White, Buf.	2	0	2

AFC / OFFENSIVE FUMBLE RECOVERIES

Rank	Player, Team	Ret	Yards	Ava	Long	TD
1)	McCown, NY-J	5	0	0.0	0	0
•	Brissett, Ind.	4	0	0.0	0	0
	Flacco, Bal.	4	0	0.0	0	0
4)	A. Smith, K.C.	3	0	0.0	0	0
5t)	Andrews, N.E.	2	0	0.0	0	0
5t)	Benjamin, LA-C	2	0	0.0	0	0
5t)	Campanaro, Bal.	2	0	0.0	0	0
5t)	Erickson, Cin.	2	0	0.0	0	0
5t)	Hill, K.C.	2	0	0.0	0	0
5t)	*McKenzie, Den.	2	0	0.0	0	0
5t)	C. Moore, Bal.	2	0	0.0	0t	1
5 t.)	Richard, Oak.	2.	0	0.0	0	Ο

AFC / DEFENSIVE FUMBLE RECOVERIES

Rank	Player, Team	Ret	Yards	Avg	Long	TD
1t)	Clowney, Hou.	2	71	35.5	49	1
1t)	*White, Buf.	2	52	26.0	52t	1
1t)	Jones, Mia.	2	38	19.0	38t	1
1t)	*Adams, NY-J	2	0	0.0	0	0
1t)	Burns, Pit.	2	0	0.0	0	0
1t)	Cowser, Oak.	2	0	0.0	0	0
1t)	Mingo, Ind.	2	0	0.0	0	0
1t)	Pierce, Bal.	2	0	0.0	0	0

NFC / LEADING PASSERS

			Pct		Avg	Pct	Pct	Rating
Player, Team	Att	Comp	Comp	Yds	Gain TD	TD Long Int	Int	Points
Brees, N.O.	275	197	71.6	2214	8.05 13	4.7 54 4	1.5	105.0
Wentz, Phi.	291	176	60.5	2262	7.77 23	7.9 72t 5	1.7	104.1
A. Rodgers, G.B.	193	128	66.3	1385	7.18 13	6.7 72 3	1.6	103.2
Cousins, Was.	268	182	67.9	2147	8.01 13	4.9 74 4	1.5	102.0
Prescott, Dal.	259	163	62.9	1818	7.02 16	6.2 72t 4	1.5	97.9
Goff, LA-R	244	147	60.2	2030	8.32 13	5.3 69 4	1.6	97.9
Wilson, Sea.	303	188	62.0	2305	7.61 17	5.6 66 6	2.0	95.9
Stafford, Det.	303	189	62.4	2212	7.30 14	4.6 63 4	1.3	94.4
Ryan, Atl.	270	177	65.6	2157	7.99 11	4.1 88t 7	2.6	92.8
Keenum, Min.	233	149	63.9	1610	6.91 7	3.0 59t 3	1.3	88.8
Winston, T.B.	259	159	61.4	1920	7.41 10	3.9 58t 6	2.3	87.3
Manning, NY-G	296	187	63.2	1820	6.15 12	4.1 77t 6	2.0	85.4
Palmer, Ariz	267	164	61.4	1978	7.41 9	3.4 46 7	2.6	84.4
Newton, Car.	287	179	62.4	1978	6.89 10	3.5 64 11	3.8	78.4
Glennon, Chi.	140	93	66.4	833	5.95 4	2.9 29 5	3.6	76.9
*Beathard, S.F.	161	82	50.9	941	5.84 2	1.2 55 4	2.5	62.7

NFC / LEADING PASSERS, RANKS

			Pct		Avg		Pct		Pct	Rating
Player, Team	Att	Comp	Comp	Yds	Gain	TD	TD	Long Int	Int	Points
Brees, N.O.	6	1	1	3	2	5t	7	3t	3	1
Wentz, Phi.	4	8	14	2	5	1	1	9t	8	2
A. Rodgers, G.B.	14	14	4	14	10	5t	2	1t	6	3
Cousins, Was.	8	5	2	6	3	5t	6	3t	4	4
Prescott, Dal.	10t	10	8	12	11	3	3	3t	5	5
Goff, LA-R	12	13	15	7	1	5t	5	3t	7	6
Wilson, Sea.	1t	3	11	1	6	2	4	11t	9	7
Stafford, Det.	1t	2	9	4	9	4	8	3t	2	8
Ryan, Atl.	7	7	5	5	4	10	9	14t	13	9
Keenum, Min.	13	12	6	13	12	14	14	1t	1	10
Winston, T.B.	10t	11	13	10	7 3	11t	11	11t	11	11
Manning, NY-G	3	4	7	11	14	9	10	11t	10	12
Palmer, Ariz	9	9	12	8t	8 3	13	13	14t	14	13
Newton, Car.	5	6	10	8t	13	11t	12	16	16	14
Glennon, Chi.	16	15	3	16	15	15t	15	9t	15	15
*Beathard, S.F.	15	16	16	15	16	18t	16	3t	12	16

NFC	NFC / FOURTH-QUARTER PASSING LEADERS									
	Player, Team			Comp%	Yards	YPA T	D TD%	Int	Int% Rating	
1)	Wilson, Sea.	83	57	68.7	778	9.37 1	1 13.3	1	1.2 132.9	
2)	A. Rodgers, G.B.	54	34	63.0	359	6.65	6 11.1	0	0.0 119.3	
3)	Fitzpatrick, T.B.	21	15	71.4	181	8.62	3 14.3	1	4.8 117.3	
4)	Brees, N.O.	69	54	78.3	547	7.93	3 4.3	1	1.4 108.2	
5)	Manning, NY-G	83	54	65.1	639	7.70	6 7.2	2	2.4 102.4	
6)	Ryan, Atl.	83	52	62.7	675	8.13	6 7.2	3	3.6 97.2	
7)	Winston, T.B.	75	51	68.0	678	9.04	4 5.3	4	5.3 92.0	
8)	Stafford, Det.	78	43	55.1	618	7.92	5 6.4	2	2.6 91.7	
9)	Wentz, Phi.	61	37	60.7	380	6.23	3 4.9	1	1.6 88.1	
10)	Prescott, Dal.	69	40	58.0	489	7.09	5 7.2	3	4.3 86.0	
11)	Cousins, Was.	76	51	67.1	568	7.47	3 3.9	3	3.9 85.9	
12)	Glennon, Chi.	69	45	65.2	410	5.94	2 2.9	1	1.4 84.8	
13)	Palmer, Ariz	80	46	57.5	573	7.16	2 2.5	1	1.3 83.0	
14)	Keenum, Min.	53	30	56.6	290	5.47	1 1.9	0	0.0 78.3	
15)	Goff, LA-R	46	23	50.0	381	8.28	2 4.3	2	4.3 74.6	
16)	*Beathard, S.F.	57	28	49.1	287	5.04	1 1.8	2	3.5 55.2	
17)	Newton, Car.	64	34	53.1	320	5.00	2 3.1	4	6.3 51.6	
18)	Hundley, G.B.	42	25	59.5	253	6.02	0.0	3	7.1 47.0	
19)	*Trubisky, Chi.	22	10	45.5	72	3.27	1 4.5	2	9.1 30.9	
	NFC / THIRD-DOWN PASSING LEADERS									
	Player, Team		_	_	Yards	YPA T		Int	Int% Rating	
1)	Wentz, Phi.	82		65.9		9.28 1		2	2.4 125.1	
2)	Goff, LA-R	78	49	62.8			7 9.0	1	1.3 113.6	
3)	Stafford, Det.	84		58.3			6 7.1		0.0 106.0	
4)	A. Rodgers, G.B.	44	24	54.5		7.91	4 9.1		2.3 101.3	
5)	Brees, N.O.	73	49	67.1	557	7.63	3 4.1	1	1.4 97.8	
6)	Manning, NY-G	80		65.0	519	0.25	4 5.0	1	1.3 94.7	
7)	Ryan, Atl.	63	37	58.7			3 4.8	1	1.6 91.5	
8)	Prescott, Dal.	72	46	63.9		5.86	3 4.2	1	1.4 87.8	
9)	Glennon, Chi.	41	29	70.7	291	7.10	2 4.9	2	4.9 86.5	
10)	Cousins, Was.	82	49	59.8	557	6.79	4 4.9	3	3.7 81.2	
11)	Palmer, Ariz	75	44	58.7		7.36	2 2.7	2	2.7 79.4	
12)	Keenum, Min.	73	43	58.9	470	6.44	1 1.4	1	1.4 76.9	
13)	Wilson, Sea.	86	49	57.0	502	5.84	2 2.3	2	2.3 71.9	
14)	Winston, T.B.	62	32	51.6	400	6.45	1 1.6	2	3.2 63.9	
15)	Newton, Car.	86	46	53.5	586	6.81	3 3.5	9	10.5 47.1	

NFC	/ LEADING RUSHERS					
Rank	Player, Team	Att	Yards	Avg	Long	TD
1)	E. Elliott, Dal.	191	783	4.1	30	7
2)	Gurley, LA-R	161	686	4.3	36	7
3)	Howard, Chi.	162	662	4.1	53	4
4)	Ajayi, MiaPhi.	146	542	3.7	46t	1
5)	Ingram, N.O.	123		4.4	51	4
6)	Freeman, Atl.	114	512	4.5	44	5
7)	Blount, Phi.		504			2
8)	Hyde, S.F.	124	494	4.0	61	4
	Abdullah, Det.	122	417	3.4	34	2
	A. Peterson, N.OAriz		395			2
	*A. Jones, G.B.	67		5.3		
	*Cook, Min.	74		4.8		2
13)		121		2.9		1
	Darkwa, NY-G	67		5.1		1
	Newton, Car. (QB)	69		4.9		
	T. Coleman, Atl.	63		5.0		
	*Kamara, N.O.	52				
	McKinnon, Min.	69				
	Wilson, Sea. (QB)	46		5.9		
	Martin, T.B.	73		3.5		
21)	Thompson, Was.	51		4.9		2
22)	Murray, Min.	78				
	*Cohen, Chi.	54		4.2		1
24)	Montgomery, G.B.	65		3.4		2
25)	Wentz, Phi. (QB)	44		4.8		0
26)	*Carson, Sea.	49		4.2		
27)	Prescott, Dal. (QB)	26		7.5		4
28)		58		3.2		3
29)	-	64		2.9		1
	*Clement, Phi.	48	182			3
	*Gallman, NY-G	45		4.0		0
	*Perine, Was.	57				0
	Rodgers, T.B.	48	171	3.6		1
	Austin, LA-R (WR)	31		5.5		
	Smallwood, Phi.	43		3.9		
	*Breida, S.F.		164			
37)		37		3.7		1
38)	Lacy, Sea.	48	128		19	0
39)	Cousins, Was. (QB)	26	125		18	1
40)	Morris, Dal.	14	116		70	0
41)	C. Johnson, Ariz	45	114		11	0
42)	*Trubisky, Chi. (QB)	15	110			0
43)	*Beathard, S.F. (QB)	15	100		16	2
44)		39	98		11	0
	Barber, T.B.	23	83	3.6	14	0
		18	83		18	0
45C) 47)	A. Rodgers, G.B. (QB) Ryan, Atl. (QB)	16	63 79	4.6 4.9	16	0
47) 48)	Vereen, NY-G	20	79 73	3.7	8	0
48) 49)	Riddick, Det.	20 27	73 71	2.6	8 14	0
	Hundley, G.B. (QB)	8	71 69	8.6		2
	R. Smith, Dal.	10	69	6.9	45	0
500)	R. Billell, Dal.	10	0 9	0.9	43	U

NFC / THIRD-AND-ONE RUSHING LEADERS

Rank	Player, Team	Att	FD	Pct
1t)	Freeman, Atl.	7	7	100.0
1t)	Palmer, Ariz	4	4	100.0
1t)	Stewart, Car.	3	3	100.0
1t)	Murray, Min.	2	2	100.0
1t)	Prescott, Dal.	2	2	100.0
1t)	Rodgers, T.B.	2	2	100.0
7)	E. Elliott, Dal.	7	6	85.7
8t)	Ajayi, MiaPhi.	5	4	80.0
8t)	Newton, Car.	5	4	80.0
10)	*Beathard, S.F.	4	3	75.0
11t)	Ingram, N.O.	3	2	66.7
11t)	*A. Jones, G.B.	3	2	66.7
11t)	Montgomery, G.B.	3	2	66.7
11t)	Rawls, Sea.	3	2	66.7
15)	Howard, Chi.	8	5	62.5
16)	Blount, Phi.	5	3	60.0
17t)	Gurley, LA-R	10	5	50.0
17t)	Darkwa, NY-G	4	2	50.0
19)	T. Coleman, Atl.	5	2	40.0

NFC / LEADERS IN RECEPTIONS

NFC /	LEADERS IN RECEPTIONS					
Rank	Player, Team	Rec	Yards	Avg	Long	TD
1)	*McCaffrey, Car. (RB)	54	406	7.5	37	2
2t)	Fitzgerald, Ariz	50	564	11.3	37	3
2t)	Tate, Det.	50	562	11.2	45t	2
2t)	Thomas, N.O.	50	545	10.9	33	2
5)	Baldwin, Sea.	49		11.0	36	3
	Thielen, Min.	48			45	
	Ju. Jones, Atl.	43			53	
	Ertz, Phi. (TE)	43		12.3		6
	M. Evans, T.B.	40		13.3		4
	Garcon, S.F.	40		12.5		0
	Hyde, S.F. (RB)	40		6.7		0
	Funchess, Car.	38	443	11.7		3
	Bryant, Dal.	38	439	11.6		4
	D. Adams, G.B.	37		10.9		
	*Kamara, N.O. (RB)	37		9.2		2
	Thompson, Was. (RB)	35		12.9		3
		35		9.1		3
	Witten, Dal. (TE)					5
	Jeffery, Phi.	34	410	14.7		
	*Engram, NY-G (TE)	34 33	412	12.1		4
	M. Jones, Det.	33	212	15.6		5
	Graham, Sea. (TE)	33		9.9		
	Cobb, G.B.	33		9.7		
	Brate, T.B. (TE)	32		12.9		
-	Rudolph, Min. (TE)	32			27	
	Woods, LA-R	31			52t	
	Sanu, Atl.	31	325	10.5		3
	Humphries, T.B.	31	311	10.0		0
	Ingram, N.O. (RB)	3 L	192	6.2		0
	Te. Williams, Dal.	30		11.9		0
	Nelson, G.B.	30		11.3		6
	Ellington, Ariz (RB)	30		9.0		0
32t)	Agholor, Phi.	29		14.8		
32t)	Gurley, LA-R (RB)	29		11.7		
32t)	Riddick, Det. (RB)	29		9.2		
35t)	Ginn, N.O.	28	480	17.1		
35t)	Lockett, Sea.	28	355	12.7	54	0
35t)	Crowder, Was.	28	272	9.7		0
35t)	*Cohen, Chi. (RB)	28	234	8.4	70	1
35t)	McKinnon, Min. (RB)	28	203	7.3	27t	1
40t)	Diggs, Min.	27	422	15.6	59t	4
	Jackson, T.B.	27	422	15.6	41	2
40t)	Shepard, NY-G	27	333	12.3	77t	1
	*Kittle, S.F. (TE)	27	277	10.3	31	1
	Reed, Was. (TE)	27		7.8	20	2
	*Kupp, LA-R	26		14.2	35	3
	P. Richardson, Sea.	25		16.6		5
	Hooper, Atl. (TE)	25		13.2	88t	2
	Beckham, NY-G	25		12.1		3
	Vereen, NY-G (RB)	25		6.0		0
	Grant, Was.	24		10.6		2
	Bennett, G.B. (TE)	24		9.7		0
	*Taylor, S.F.	24			18	1
500)	idyioi, b.r.	24	204	0.5	±0	

NFC / RECEIVING YARDAGE LEADERS

NFC ,	/ RECEIVING YARDAGE LEADERS					
Rank	Player, Team	Yards	Rec	Avg	Long	TD
1)	Ju. Jones, Atl.			15.3		1
2)	Thielen, Min.	627	48	13.1	45	1
3)	Fitzgerald, Ariz	564		11.3	37	3
4)	Tate, Det.	562	50	11.2	45t	2
5)	Thomas, N.O.	545	50	10.9	33	2
6)	Baldwin, Sea.	538	49	11.0	36	3
7)	M. Evans, T.B.	532	40	13.3	41	4
8)	Ertz, Phi. (TE)	528	43	12.3	53	6
	M. Jones, Det.	515	33	15.6		5
10t)	Garcon, S.F.	500		12.5	59	0
10t)	Jeffery, Phi.	500	34		53t	5
	Ginn, N.O.	480	28	17.1	53	
13)	Thompson, Was. (RB)	453	35	12.9	74	
	Woods, LA-R	451			52t	2
	Funchess, Car.	443		11.7		
	Bryant, Dal.	439		11.6		
	Agholor, Phi.	428			72t	
	Diggs, Min.	422		15.6		4
	Jackson, T.B.	422		15.6		2
	Goodwin, S.F.	417	22	19.0	55	0
	P. Richardson, Sea.	415	25	16.6	48	5
	Brate, T.B. (TE)	414		12.9	35	4
	*Engram, NY-G (TE)			12.1		
	*McCaffrey, Car. (RB)			7.5		
	D. Adams, G.B.			10.9		
	V. Davis, Was. (TE)	384		16.7		
	*Kupp, LA-R	370		14.2		
28)	Te. Williams, Dal.	357		11.9		0
29)	Lockett, Sea.	355		12.7		0
30)	Dickson, Car. (TE)	349		15.9		0
	*Kamara, N.O. (RB)	341		9.2		2
	Gurley, LA-R (RB)	338			53t	
	Nelson, G.B.	338			58	
	Shepard, NY-G	333			77t	1
	Hooper, Atl. (TE)	331		13.2		2
	Nelson, Ariz	331		16.6		
	Watkins, LA-R	331	19	17.4		
38)		331 328	33	9.9		4
39)	Sanu, Atl.	325		10.5	24	3
40t)		319	33	9.7	46	1
40t)		319	35		28t	3
42)	Ja. Brown, Ariz	314		15.0	32	2
43)	Humphries, T.B.	311	31		38	0
44)	Beckham, NY-G	302	25	12.1	48t	3
45)	T. Jones, Det.	290	19		34	0
46)	*Kittle, S.F. (TE)	277	27		31	1
47)	Crowder, Was.	272	28	9.7	41	0
48t)		271	30		24	0
	Rudolph, Min. (TE)	271	32		27	3
50)	Hyde, S.F. (RB)	268	40		18	0
/	<u>, ,</u> ,,				-	-

NFC / THIRD-DOWN RECEIVING LEADERS

NFC /	/ THIRD-DOWN	RECEIVING	LEADERS				
Rank	Player, Tear	n	Rec	Yards	Avg L	ong I	'D
	Tate, Det.		17				1
	Thielen, Mir	n	16				
	Fitzgerald,		15	198			0
			15	180			1
	Brate, T.B.		15	145			
	*Engram, NY-		14	145	10.4	26	1
	Baldwin, Sea		14	137	9.8		1
	Jeffery, Phi		13				1
	*Taylor, S.H		13		8.2		
9t)	Thomas, N.O.	•	12		11.8	23	
9t)	Ertz, Phi.	(TE)	12	124	10.3	23	3
9t)	Funchess, Ca	ar.	12	112	9.3	20	1
12t)	Agholor, Phi	i.	11	247	22.5	72t	2
	Woods, LA-R		11	164			1
	Lockett, Sea	ā.	11	145			0
	*McCaffrey,						0
	Hyde, S.F.		11	69	6.3	12	0
	*Kamara, N.		11	47	4.3	14	1
	McKinnon, Mi			40			
	M. Jones, De		10				
	Thompson, Wa	as. (RB)	10				1
	*Kupp, LA-R		10	160			2
	Ja. Brown, A		10	153			2
	Diggs, Min.		10		12.8		2
	Hooper, Atl.		9				1
24t)	Rudolph, Mir	ı. (TE)	9		12.3		1
24t)	Ellington, A	Ariz (RB)	9	85	9.4	22	0
24t)	Sanu, Atl.		9	85	9.4	16	1
24t)	Crowder, Was	5.	9	74	8.2	21	0
29t)	M. Evans, T.	.B.	8	112	14.0	31	1
	Watkins, LA-		8	95			2
	Wright, Chi.		8				1
	E. Elliott,		8				1
	Grant, Was.	(,	8	87			1
	D. Adams, G.	R	8	81			1
	Reed, Was.		8	80			0
	Bryant, Dal.		8	72			
	Graham, Sea.			54			
	*Kittle, S.I		8		6.8		0
	Witten, Dal.		8	49		9	0
	Beasley, Dal		8	48	6.0	12	0
	Nelson, G.B.		7	104		32t	3
	Shepard, NY-	-G	7	99	14.1	37	0
	Cobb, G.B.		7	97	13.9	29	1
41t)	Gurley, LA-F	R (RB)	7	92	13.1	28	1
41t)	V. Davis, Wa	as. (TE)	7	91	13.0	26	1
41t)	Ju. Jones, A	Atl.	7	80	11.4	16	0
41t)	*Cohen, Chi.	. (RB)	7	67	9.6	14	0
41t)	Te. Williams	s, Dal.	7	64	9.1	23	0
	Sims, T.B.		7	43	6.1	10	0
	Dickson, Car		6	101		57	0
	Ginn, N.O.	/	6	98	16.3	27	1
	Beckham, NY-	-G	6	62	10.3	16	0
	Garcon, S.F.		6	62			0
	Howard, Chi.		6	42		12	0
			6	40		$\frac{12}{14}$	0
JUL)	Ingram, N.O.	· (VD)	0	40	0./	T.#	U

		•		•			
_	/ LEADING SCORERS, NONKICKE		Dugh	Dog	Do+	х2	D+ a
1)	Player, Team Gurley, LA-R (RB)	10	Rush 7	Rec 3	Ret 0	0	Pts 60
2)	E. Elliott, Dal. (RB)	9	7	2	0	0	54
3t)	Ertz, Phi. (TE)	6	0	6	0	0	36
3t)	Nelson, G.B. (WR)	6	0	6	0	0	36
5)	Jeffery, Phi. (WR)	5	0	5	0	2	34
6t)	D. Adams, G.B. (WR)	5	0	5	0	0	30
6t)	Agholor, Phi. (WR)	5	0	5	0	0	30
	*Clement, Phi. (RB)	5	3	2	0	0	30
6t)	Freeman, Atl. (RB)	5 5	5	0	0	0	30
6t) 6t)	M. Jones, Det. (WR) *Kamara, N.O. (RB)	5	0 3	5 2	0 0	0	30 30
6t)	P. Richardson, Sea. (WR)	5	0	5	0	0	30
6t)	Thompson, Was. (RB)	5	2	3	0	0	30
14)	McKinnon, Min. (RB)	4	3	1	0	1	26
15t)	Beasley, Dal. (WR)	4	0	4	0	0	24
	Brate, T.B. (TE)	4	0	4	0	0	24
	Bryant, Dal. (WR)	4	0	4	0	0	24
	Diggs, Min. (WR)	4 4	0	4 4	0	0	24 24
	*Engram, NY-G (TE) M. Evans, T.B. (WR)	4	0	4	0 0	0	24 24
	Graham, Sea. (TE)	4	0	4	0	0	24
	Howard, Chi. (RB)	4	4	0	0	0	24
	Hyde, S.F. (RB)	4	4	0	0	0	24
15t)	Ingram, N.O. (RB)	4	4	0	0	0	24
	Newton, Car. (QB)	4	4	0	0	0	24
	Prescott, Dal. (QB)	4	4	0	0	0	24
	Baldwin, Sea. (WR)	3	0 2	3 1	0	1 1	20 20
	Blount, Phi. (RB) Beckham, NY-G (WR)	3	0	3	0 0	0	18
	Coleman, N.O. (WR)	3	0	3	0	0	18
	T. Coleman, Atl. (RB)	3	1	2	0	0	18
	Doctson, Was. (WR)	3	0	3	0	0	18
29t)	Fells, Det. (TE)	3	0	3	0	0	18
	Fitzgerald, Ariz (WR)	3	0	3	0	0	18
	Funchess, Car. (WR)	3	0	3	0	0	18
	Ginn, N.O. (WR) *Howard, T.B. (TE)	3	0 0	3	0 0	0	18 18
	*A. Jones, G.B. (RB)	3	3	0	0	0	18
	Kelley, Was. (RB)	3	3	0	0	0	18
	*Kupp, LA-R (WR)	3	0	3	0	0	18
29t)	*McCaffrey, Car. (RB)	3	1	2	0	0	18
	Montgomery, G.B. (RB)	3	2	1	0	0	18
	Rudolph, Min. (TE)	3	0	3	0	0	18
	Sanu, Atl. (WR) Watkins, LA-R (WR)	3	0 0	3	0 0	0 0	18 18
	Willson, Sea. (TE)	3	0	3	0	0	18
	Witten, Dal. (TE)	3	0	3	0	0	18
48)		2	2	0	0	1	14
	Abdullah, Det. (RB)	2	2	0	0	0	12
	*Agnew, Det. (DB)	2	0	0	2	0	12
	*Beathard, S.F. (QB)	2	2	0	0	0	12
	Ja. Brown, Ariz (WR) Jo. Brown, Ariz (WR)	2 2	0 0	2 2	0 0	0	12 12
	M. Brown, LA-R (RB)	2	1	0	1	0	12
	Burton, Phi. (TE)	2	0	2	0	0	12
	Butler, Dal. (WR)	2	0	2	0	0	12
49t)	*Cohen, Chi. (RB)	2	1	1	0	0	12
	*Cook, Min. (RB)	2	2	0	0	0	12
	Fleener, N.O. (TE)	2	0	2	0	0	12
	*Golladay, Det. (WR)	2	0	2	0	0	12
	Grant, Was. (WR) Hooper, Atl. (TE)	2 2	0 0	2 2	0 0	0	12 12
	Hundley, G.B. (QB)	2	2	0	0	0	12
	Jackson, T.B. (WR)	2	0	2	0	0	12
	*Jackson, Chi. (DB)	2	0	0	2	0	12
49t)	McKissic, Sea. (RB)	2	1	1	0	0	12
	Miller, Chi. (TE)	2	0	2	0	0	12
	Nelson, Ariz (WR)	2	0	2	0	0	12
	A. Peterson, N.OAriz (RE		2	0	0	0	12
	Reed, Was. (TE) Stewart, Car. (RB)	2	0 1	2 1	0 0	0 0	12 12
	Tate, Det. (WR)	2	0	2	0	0	12
	Thomas, N.O. (WR)	2	0	2	0	0	12
	Woods, LA-R (WR)	2	0	2	0	0	12

NFC / LEADING SCORERS,

Rank	Player, Team	PAT	FG	Pct	Long	Pts
1)	Zuerlein, LA-R	27/27	24/25	.960	56	99
2t)	*Elliott, CinPhi.	24/27	17/20	.850	61	75
2t)	Forbath, Min.	12/16	21/22	.955	53	75
4t)	Gano, Car.	15/16	19/20	.950	48	72
4t)	Prater, Det.	18/18	18/21	.857	58	72
6)	Lutz, N.O.	23/25	16/20	.800	50	71
7)	Gould, S.F.	11/12	18/20	.900	52	65
8)	Bryant, Atl.	17/17	15/18	.833	53	62
9)	Walsh, Sea.	17/18	12/16	.750	49	53
10)	Dawson, Ariz	13/13	12/18	.667	50	49
11)	Crosby, G.B.	19/21	8/10	.800	46	43
12)	Hopkins, Was.	12/13	9/11	.818	48	39
13t)	Bailey, Dal.	16/16	7/ 7	1.000	56	37
13t)	Rosas, NY-G	13/13	8/12	.667	51	37
15)	Barth, Chi.	13/13	7/11	.636	54	34
16)	Folk, T.B.	7/9	6/11	.545	50	25
17)	Nugent, Dal.	7/ 7	4/5	.800	48	19
18)	*Rose, Was.	6/ 7	4/5	.800	42	18
19)	P. Murray, T.B.	5/5	4/5	.800	50	17
20)	Sturgis, Phi.	1/ 2	3/ 3	1.000	50	10
21)	Heath, Dal.	2/ 3	0/0			2

NFC / TOUCHBACKS ON KICKOFFS

INIC /	TOUCHBACKS ON RICKOTTS	
Rank	Player, Team	TB
1)	Zuerlein, LA-R	44
2)	Gano, Car.	39
3)	*Elliott, CinPhi.	34
4t)	Lutz, N.O.	31
4t)	Pinion, S.F.	31
6)	Bosher, Atl.	27
7)	Crosby, G.B.	24
8)	Forbath, Min.	23
9t)	Hopkins, Was.	20
9t)	Walsh, Sea.	20
11)	Dawson, Ariz	19
12)	Bailey, Dal.	18
13t)	Locke, Det.	16
13t)	Rosas, NY-G	16
15)	Barth, Chi.	15
16)	Folk, T.B.	13
17)	*Rose, Was.	10
18t)	P. Murray, T.B.	7
18t)	Nugent, Dal.	7
20)	Martin, Det.	6
21)	Prater, Det.	4
22t)	Heath, Dal.	2
22t)	Sturgis, Phi.	2
24)	Morstead, N.O.	1

NFC / MOST YARDS FROM SCRIMMAGE

			Total		Rus	shing	a	Rece	eivir	nq
Rank	Player, Team	Yards	Att+Rec	Avq	Yards	_	_	Yards	Rec	Avq
1)	Gurley, LA-R (RB)	1024	190			161		338		11.7
2)	E. Elliott, Dal. (RB)	993	210	4.7	783	191		210		11.1
3)	Hyde, S.F. (RB)	762	164			124		268	40	6.7
4)	Howard, Chi. (RB)	740	176			162	4.1	78	14	5.6
5)	Ingram, N.O. (RB)	733	154			123		192	31	6.2
6)	Thompson, Was. (RB)	704	86		251	51	4.9	453		12.9
7)	Ju. Jones, Atl. (WR)	658		15.3	0	0		658		15.3
8)	*Kamara, N.O. (RB)	652	89	7.3	311	52	6.0	341	37	9.2
9)	Freeman, Atl. (RB)	649	133	4.9		114	4.5	137	19	7.2
10)	Thielen, Min. (WR)	638		13.0	11		11.0	627		13.1
11)	Ajayi, MiaPhi. (RB)	609	160	3.8		146	3.7	67	14	4.8
12)	*McCaffrey, Car. (RB)	589	118		183	64		406	54	7.5
13)	Tate, Det. (WR)	571		10.8	9	3	3.0	562		11.2
14)	Fitzgerald, Ariz (WR)	564		11.3	0	0		564		11.3
15)	Thomas, N.O. (WR)	545		10.9	0	0		545		10.9
16)	Baldwin, Sea. (WR)	535		10.7	-3			538		11.0
17)	M. Evans, T.B. (WR)	532		13.3	0	0		532		13.3
18)	Blount, Phi. (RB)	529	113	4.7		109		25	4	6.3
19)	Ertz, Phi. (TE)	528		12.3	0	0		528		12.3
20)	M. Jones, Det. (WR)	515		15.6	0	0		515		15.6
21)	T. Coleman, Atl. (RB)	514	79	6.5	316	63		198		12.4
22)	Ginn, N.O. (WR)	512		16.0	32	4		480		17.1
23)	Abdullah, Det. (RB)	505	136	3.7		122	3.4	88	14	6.3
	Garcon, S.F. (WR)	500		12.5	0	0		500		12.5
24t)		500		14.7	0	0		500		14.7
26)	McKinnon, Min. (RB)	490	97	5.1	287	69	4.2	203	28	7.3
		463		14.0	12	2	6.0			14.5
27)	Woods, LA-R (WR)							451		
28)	*Cohen, Chi. (RB)	462	82	5.6	228	54	4.2	234	28	8.4
29)	*Cook, Min. (RB)	444	85	5.2	354	74	4.8	90	11	8.2
30)	Funchess, Car. (WR)	443		11.7	0	0		443		11.7
31)	Bryant, Dal. (WR)	439		11.6	0	0		439		11.6
32)	Jackson, T.B. (WR)	430		15.4	8	1	8.0	422		15.6
33)	Agholor, Phi. (WR)	428		14.8	0	0		428		14.8
34)	Goodwin, S.F. (WR)	423		18.4	6	1	6.0	417		19.0
	Diggs, Min. (WR)	419		14.0	-3		-1.0	422		15.6
	A. Peterson, N.OAriz (RB		106	4.0		101	3.9	24	5	4.8
37)	P. Richardson, Sea. (WR)	415		16.6	0	0		415		16.6
38)		414		12.9		_		414		12.9
39)	*Engram, NY-G (TE)	412		12.1	0	0		412		12.1
40)	D. Adams, G.B. (WR)	404		10.9	0	0		404		10.9
41)	Lockett, Sea. (WR)	399		11.4	44	7	6.3	355		12.7
42)	Darkwa, NY-G (RB)	395	77	5.1	345	67	5.1	50	10	5.0
43)	Stewart, Car. (RB)	394	127	3.1	350	121	2.9	44	6	7.3
44)	V. Davis, Was. (TE)	384		16.7	0	0		384		16.7
45)	Montgomery, G.B. (RB)	378	86	4.4	219	65	3.4	159	21	7.6
46)	*A. Jones, G.B. (RB)	374	74	5.1	358	67	5.3	16	7	2.3
47)	*Kupp, LA-R (WR)	370		14.2	0	0		370		14.2
48)	Nelson, Ariz (WR)	361		16.4	30	2	15.0	331	20	16.6
49)	Te. Williams, Dal. (WR)	357		11.9	0	0		357		11.9
50)	Dickson, Car. (TE)	349	22	15.9	0	0		349	22	15.9

NFC	/ LEADERS IN FIRST DOWNS			
	Player, Team	Rush	Rec	Tot
	E. Elliott, Dal. (RB)	45		
	Gurley, LA-R (RB)	36	13	
3)	Freeman, Atl. (RB)	32	8	
4)	Howard, Chi. (RB)		2	38
5)	Hyde, S.F. (RB)	23		
	Ingram, N.O. (RB)	23		
	*Kamara, N.O. (RB)	17	16	33
7t)	*McCaffrey, Car. (RB)	11	22	33
9t)	M. Evans, T.B. (WR)	0	31	31
9t)	Fitzgerald, Ariz (WR)	0		
	Ju. Jones, Atl. (WR)	0	31	31
	Thomas, N.O. (WR)	0		
13t)	Ajayi, MiaPhi. (RB)	28		
13t)	Thielen, Min. (WR)	1	29	30
15)	Ertz, Phi. (TE)	0	29	29
16)	Newton, Car. (QB)	28	0	28
17t)	Bryant, Dal. (WR)	0	27	27
17t)	Thompson, Was. (RB)	8	19	27
19t)	Baldwin, Sea. (WR)	0	25	25
	Garcon, S.F. (WR)	0	25	25
	Jeffery, Phi. (WR)	0		
	Nelson, G.B. (WR)	0		
	Stewart, Car. (RB)		2	
	Tate, Det. (WR)		25	
	Abdullah, Det. (RB)		6	
	D. Adams, G.B. (WR)	0		
	Blount, Phi. (RB)		2	
	Brate, T.B. (TE)	0		
	*Engram, NY-G (TE)	0	23	
	Funchess, Car. (WR)	0		
	McKinnon, Min. (RB)	12		
	M. Jones, Det. (WR)	0	22	
	Woods, LA-R (WR)	0		
-	Ginn, N.O. (WR)	1		
	Jackson, T.B. (WR)		21	
34t) 37t)	Sanu, Atl. (WR)	1	20 20	
-		0		20
	*Kupp, LA-R (WR) P. Richardson, Sea. (WR)	0	20 20	20 20
	Agholor, Phi. (WR)	0	19	19
	T. Coleman, Atl. (RB)	11	8	19
	*A. Jones, G.B. (RB)	18	1	19
	Lockett, Sea. (WR)	3	16	
	Montgomery, G.B. (RB)	12	7	19
	*Cook, Min. (RB)	15		18
	Goodwin, S.F. (WR)	0		18
	Graham, Sea. (TE)	0	18	18
	Te. Williams, Dal. (WR)	0	18	18
	*Breida, S.F. (RB)	11	6	17
49t)		0	17	
	T. Jones, Det. (WR)	0		
	Martin, T.B. (RB)	14		
49t)	Shepard, NY-G (WR)	1	16	17

NFC / LEADING PUNTERS

MFC	/ DEADING PUNIERS												
										Opp	Ret	In	Net
Rank	Player, Team	No	Yards	Lg	Avg	TB	Blk	Dwn	OB	Ret	Yds	20	Avg
1)	O'Donnell, Chi.	44	2119	69	48.2	5	0	3	5	21	273	16	39.7
2)	Morstead, N.O.	27	1300	68	48.1	2	0	4	2	12	137	13	41.6
3)	Palardy, Car.	38	1803	60	47.4	3	0	5	5	13	77	14	43.8
4)	Hekker, LA-R	27	1273	67	47.1	1	0	5	5	11	41	15	44.9
5)	D. Jones, Phi.	34	1586	59	46.6	3	0	5	4	16	133	9	41.0
6)	Lee, Ariz	42	1953	60	46.5	2	0	6	3	26	315	10	38.0
7)	*Vogel, G.B.	35	1598	62	45.7	0	0	5	4	14	55	12	44.1
8)	Locke, Det.	27	1222	54	45.3	0	0	2	3	11	82	11	42.2
9)	Wing, NY-G	45	2036	66	45.2	5	1	7	4	21	274	8	36.1
10)	Bosher, Atl.	26	1166	62	44.8	0	0	2	3	11	70	11	42.2
11)	Pinion, S.F.	52	2328	59	44.8	1	0	8	6	21	54	22	43.3
12)	Way, Was.	37	1636	62	44.2	3	0	3	2	17	153	14	38.5
13)	Ryan, Sea.	44	1934	64	44.0	2	0	9	5	19	125	17	40.2
14)	C. Jones, Dal.	31	1352	62	43.6	1	0	3	5	12	54	18	41.2
15)	Anger, T.B.	35	1523	62	43.5	2	1	5	3	12	78	15	39.0
16)	Quigley, Min.	34	1399	55	41.1	0	0	1	6	10	43	14	39.9

NFC / LEADING PUNTERS, NET AVERAGE

										Opp	Ret	In	Net
Rank	Player, Team	No	Yards	Lg	Avg	TB	Blk	Dwn	OB	Ret	Yds	20	Avg
1)	Hekker, LA-R	27	1273	67	47.1	1	0	5	5	11	41	15	44.9
2)	*Vogel, G.B.	35	1598	62	45.7	0	0	5	4	14	55	12	44.1
3)	Palardy, Car.	38	1803	60	47.4	3	0	5	5	13	77	14	43.8
4)	Pinion, S.F.	52	2328	59	44.8	1	0	8	6	21	54	22	43.3
5)	Locke, Det.	27	1222	54	45.3	0	0	2	3	11	82	11	42.2
6)	Bosher, Atl.	26	1166	62	44.8	0	0	2	3	11	70	11	42.2
7)	Morstead, N.O.	27	1300	68	48.1	2	0	4	2	12	137	13	41.6
8)	C. Jones, Dal.	31	1352	62	43.6	1	0	3	5	12	54	18	41.2
9)	D. Jones, Phi.	34	1586	59	46.6	3	0	5	4	16	133	9	41.0
10)	Ryan, Sea.	44	1934	64	44.0	2	0	9	5	19	125	17	40.2
11)	Quigley, Min.	34	1399	55	41.1	0	0	1	6	10	43	14	39.9
12)	O'Donnell, Chi.	44	2119	69	48.2	5	0	3	5	21	273	16	39.7
13)	Anger, T.B.	35	1523	62	43.5	2	1	5	3	12	78	15	39.0
14)	Way, Was.	37	1636	62	44.2	3	0	3	2	17	153	14	38.5
15)	Lee, Ariz	42	1953	60	46.5	2	0	6	3	26	315	10	38.0
16)	Wing, NY-G	45	2036	66	45.2	5	1	7	4	21	274	8	36.1

NFC / PUNT RETURN LEADERS

Rank	Player, Team	Ret	FC	Yards	Avg	Long	TD
1)	*Agnew, Det.	15	8	291	19.4	88t	2
2)	Barner, Phi.	16	6	183	11.4	76	0
3)	Sherels, Min.	16	13	173	10.8	46	0
4)	*Taylor, S.F.	17	10	167	9.8	39	0
5)	Reedy, T.B.	11	7	95	8.6	17	0
6)	Roberts, Atl.	12	8	99	8.3	27	0
7)	*Cohen, Chi.	17	7	135	7.9	21	0
8)	*McCaffrey, Car.	18	8	130	7.2	25	0
9)	Lockett, Sea.	20	11	139	7.0	21	0
10)	*Switzer, Dal.	13	6	81	6.2	21	0
11)	Ginn, N.O.	14	12	84	6.0	17	0
12)	Crowder, Was.	13	9	68	5.2	18	0
13)	Austin, LA-R	12	1	53	4.4	12	0
14)	K. Williams, Ariz	11	15	47	4.3	9	0

NFC / KICKOFF RETURN LEADERS

Rank	Player, Team	Ret	Yards	Avg	Long	TD
1)	Cooper, LA-R	16	494	30.9	103t	1
2)	McKinnon, Min.	12	312	26.0	39	0
3)	Davis, G.B.	11	247	22.5	29	0
4)	Lockett, Sea.	12	263	21.9	43	0
5)	K. Williams, Ariz	14	292	20.9	28	0
6)	*Bolden, S.F.	15	301	20.1	34	0
7)	Roberts, Atl.	17	339	19.9	61	0

NFC / LEADERS IN INTERCEPTIONS

Rank	Player, Team	Int	Yards	Avg	Long	TD
	Quin, Det.	3	62	20.7	37t	1
1t)	Mills, Phi.	3	53	17.7	37t	1
1t)	Slay, Det.	3	52	17.3	37	0
1t)	Vaccaro, N.O.	3	41	13.7	30	0
1t)	Bethea, Ariz	3	37	12.3	21	0
1t)	Randall, G.B.	3	35	11.7	21t	1
1t)	Smith, Min.	3	25	8.3	19	0
1t)	Robinson, Phi.	3		5.7	17	0
1t)	Fuller, Was.	3	3	1.0	3	0
10t)	Thomas, Sea.	2			78t	
10t)	Joyner, LA-R			29.0	29t	1
-	Robey-Coleman, LA-R	2	56	28.0	31	0
10t)	McLeod, Phi.	2	54	27.0	50	0
-	*Lattimore, N.O.	_			27t	
10t)	Adams, Car.				40	
10t)	T. Johnson, LA-R				39t	
	Armstrong, S.F.	2			29	
	Kuechly, Car.	2		11.5	23	0
10t)	Waynes, Min.	_		10.5		
10t)	Sherman, Sea.			10.0	19	0
10t)	Barron, LA-R				10	
10t)	*Douglas, Phi.	2	7	3.5	7	0

NEC	/ IEADEDS IN SACVS	
	<u>/ LEADERS IN SACKS</u> Player, Team	Sacks
	Lawrence, Dal. (DE)	10.5
2)	Griffen, Min. (DE)	10.0
3)	Jones, Ariz (LB)	9.0
	Peppers, Car. (DE)	7.5
	Hicks, Chi. (DE)	7.0
5t)	Jordan, N.O. (DE)	7.0
7t)	Addison, Car. (DE)	6.5
7t)	Bennett, Sea. (DE)	6.5
9t)	Irving, Dal. (DT)	6.0
9t)	Kerrigan, Was. (LB) Floyd, Chi. (LB)	6.0
11t)	Floyd, Chi. (LB)	5.0
	B. Graham, Phi. (DE)	5.0
	Zettel, Det. (DE)	5.0
	Clark, Sea. (DE)	4.5
	Cox, Phi. (DT)	4.5
	Pierre-Paul, NY-G (DE)	4.5
14t)	Smith, Was. (LB)	4.5
	Ansah, Det. (DE)	4.0
	Barwin, LA-R (LB)	4.0
	Beasley, Atl. (LB) Crawford, Dal. (DE)	4.0
	Donald, LA-R (DE)	4.0 4.0
	Longacre, LA-R (LB)	4.0
	McPhee, Chi. (LB)	4.0
	Perry, G.B. (LB)	4.0
	Short, Car. (DT)	4.0
	Dumervil, S.F. (DE)	3.5
	Ioannidis, Was. (DT)	3.5
	Okafor, N.O. (DE)	3.5
	Curry, Phi. (DE)	3.0
	Freeney, Sea. (DE)	3.0
30t)	Hunter, Min. (DE)	3.0
30t)	Kikaha, N.O. (LB)	3.0
	Long, Phi. (DE)	3.0
	Reed, Atl. (DE)	3.0
	*Barnett, Phi. (DE)	2.5
	Z. Brown, Was. (LB)	2.5
	M. Collins, Dal. (DT)	2.5
	Fox, LA-R (DE)	2.5
	Joseph, Min. (DT)	2.5
	Matthews, G.B. (LB)	2.5
	Quinn, LA-R (LB) Ayers, T.B. (DE)	2.5
	Brockers, LA-R (NT)	2.0
436)	Campbell, Atl. (LB)	2.0
43+)	Clayborn, Atl. (DE)	2.0
	Davis, Car. (LB)	2.0
	Douzable, S.F. (DE)	2.0
	Green-Thompson, Car. (LB)	
	*Hendrickson, N.O. (DE)	2.0
43t)	Horton, Car. (DE)	2.0
	T. Johnson, Min. (DT)	2.0
43t)	*J. Jones, G.B. (DB)	2.0
	Kendricks, Phi. (LB)	2.0
43t)	McClain, Was. (DT)	2.0
	McCoy, T.B. (DT)	2.0
	McDonald, T.B. (DT)	2.0
	*McKinley, Atl. (DE)	2.0
43t)		2.0
	Ngata, Det. (DT)	2.0
	Ogletree, LA-R (LB)	2.0
	*Thomas, S.F. (DE)	2.0
	Trevathan, Chi. (LB)	2.0
	Vernon, NY-G (DE) Westbrooks, LA-R (DE)	2.0
43L) 42+1	Young, Chi. (LB)	2.0
130)	100119, 0111. (110)	۷.0

NFC	/	FUMBLE	RECOVERIES
11T. C	,		MECOARKIED

Rank	Player, Team	TotRec	OffRec	DefRec
1)	Winston, T.B.	5	5	0
2)	Wilson, Sea.	4	4	0
3t)	Brees, N.O.	3	3	0
3t)	Cousins, Was.	3	3	0
3t)	David, T.B.	3	0	3
3t)	Glennon, Chi.	3	3	0
3t)	Manning, NY-G	3	3	0
3t)	Wentz, Phi.	3	3	0
9t)	Apple, NY-G	2	0	2
9t)	Ginn, N.O.	2	2	0
9t)	Havenstein, LA-R	2	2	0
9t)	Lawrence, Dal.	2	0	2
9t)	Newton, Car.	2	2	0
9t)	Palmer, Ariz	2	2	0
9t)	Raymond, NY-J-NY-G	2	2	0
9t)	Reed, Was.	2	2	0
9t)	Roberts, Atl.	2	2	0
9t)	Rollins, G.B.	2	0	2
9t)	*Trubisky, Chi.	2	2	0
9t)	Trufant, Atl.	2	0	2
9t)	Whitehead, Det.	2	0	2

NFC / OFFENSIVE FUMBLE RECOVERIES

Rank	Player, Team	Ret	Yards	Avg	Long	TD
1)	Winston, T.B.	5	0	0.0	0	0
2)	Wilson, Sea.	4	0	0.0	0	0
3t)	Brees, N.O.	3	0	0.0	0	0
3t)	Cousins, Was.	3	0	0.0	0	0
3t)	Glennon, Chi.	3	0	0.0	0	0
3t)	Manning, NY-G	3	0	0.0	0	0
3t)	Wentz, Phi.	3	0	0.0	0	0
8t)	Ginn, N.O.	2	0	0.0	0	0
8t)	Havenstein, LA-R	2	0	0.0	0	0
8t)	Newton, Car.	2	0	0.0	0	0
8t)	Palmer, Ariz	2	0	0.0	0	0
8t)	Raymond, NY-J-NY-G	2	0	0.0	0	0
8t)	Roberts, Atl.	2	0	0.0	0	0
8t)	*Trubisky, Chi.	2	0	0.0	0	0
8t)	Reed, Was.	2	-2	-1.0	0	0

NFC / DEFENSIVE FUMBLE RECOVERIES

Rank	Player, Team	Ret	Yards	Avg	Long	TD
1)	David, T.B.	3	21	7.0	21t	1
2t)	Trufant, Atl.	2	15	7.5	15t	1
2t)	Whitehead, Det.	2	5	2.5	5	0
2t)	Apple, NY-G	2	0	0.0	0	0
2t)	Lawrence, Dal.	2	0	0.0	0	0
2t)	Rollins, G.B.	2	0	0.0	0	0

NFL / LEADING PASSERS

NFL / LEADING PASSERS											
			Pct		Avg		Pct			Pct	Rating
Player, Team	Att	Comp	Comp	Yds	Gain	TD	TD I	Long	Int	Int	Points
A. Smith, K.C.	293	204	69.6	2444	8.34	18	6.1	78t	1	0.3	113.9
Brady, N.E.	309	206	66.7	2541	8.22	16	5.2	54	2	0.6	106.5
Brees, N.O.	275	197	71.6	2214	8.05	13	4.7	54	4	1.5	105.0
Wentz, Phi.	291	176	60.5	2262	7.77	23	7.9	72t	5		104.1
A. Rodgers, G.B.	193	128	66.3	1385	7.18	13	6.7	72	3	1.6	103.2
*Watson, Hou.	204	126	61.8	1699	8.33	19	9.3	72t	8	3.9	103.0
Cousins, Was.	268	182	67.9	2147	8.01	13	4.9	74	4	1.5	102.0
Prescott, Dal.	259	163	62.9	1818	7.02	16	6.2	72t	4	1.5	97.9
Goff, LA-R	244	147	60.2	2030	8.32	13	5.3	69	4	1.6	97.9
McCown, NY-J	274	193	70.4	1980	7.23	13	4.7	69t	7	2.6	96.1
Wilson, Sea.	303	188	62.0	2305	7.61	17	5.6	66	6	2.0	95.9
Taylor, Buf.	236	154	65.3	1628	6.90	10	4.2	47	2	0.8	95.8
Stafford, Det.	303	189	62.4	2212	7.30	14	4.6	63	4	1.3	94.4
Ryan, Atl.	270	177	65.6	2157	7.99	11	4.1	88t	7	2.6	92.8
Carr, Oak.	270	176	65.2	1954	7.24	13	4.8	64t	7	2.6	91.8
Keenum, Min.	233	149	63.9	1610	6.91	7	3.0	59t	3	1.3	88.8
Rivers, LA-C	286	173	60.5	2028	7.09	13	4.5	75t	6	2.1	88.4
Cutler, Mia.	222	147	66.2	1306	5.88	10	4.5	36	5	2.3	87.4
Winston, T.B.	259	159	61.4	1920	7.41	10	3.9	58t	6	2.3	87.3
Dalton, Cin.	236	148	62.7	1739	7.37	11	4.7	77t	8	3.4	86.5
Bortles, Jac.	234	139	59.4	1657	7.08	10	4.3	52	5	2.1	86.4
Brissett, Ind.	270	165	61.1	1950	7.22	7	2.6	80t	4	1.5	85.6
Manning, NY-G	296	187	63.2	1820	6.15	12	4.1	77t	6	2.0	85.4
Mariota, Ten.	204	129	63.2	1519	7.45	6	2.9	55t	5	2.5	85.4
Palmer, Ariz	267	164	61.4	1978	7.41	9	3.4	46	7	2.6	84.4
Roethlisberger, Pit.	275	168	61.1	2062	7.50	10	3.6	97t	9	3.3	82.7
Newton, Car.	287	179	62.4	1978	6.89	10	3.5	64	11	3.8	78.4
Glennon, Chi.	140	93	66.4	833	5.95	4	2.9	29	5	3.6	76.9
Siemian, Den.	247	152	61.5	1669	6.76	9	3.6	44	10	4.0	76.8
Hoyer, S.FN.E.	205	119	58.0	1245	6.07	4	2.0	59	4	2.0	74.1
Flacco, Bal.	291	187	64.3	1551	5.33	8	2.7	54	10	3.4	72.7
*Beathard, S.F.	161	82	50.9	941	5.84	2	1.2	55	4	2.5	62.7
*Kizer, Cle.	213	111	52.1	1144	5.37	3	1.4	38	11	5.2	51.1

NFL / LEADING PASSERS, RANKS

NFL / LEADING PASSERS,	RANKS								
			Pct		Avg	Pct		Pct	Rating
Player, Team	Att	Comp	Comp	Yds	Gain TD	TD 1	Long Int	Int	Points
A. Smith, K.C.	5	2	3	2	1 3	5	1	1	1
Brady, N.E.	1	1	5	1	4 5t	8	2t	2	2
Brees, N.O.	10t	3	1	5	5 8t	12	6t	6	3
Wentz, Phi.	6t	12t	28	4	8 1	2	14t	12	4
A. Rodgers, G.B.	31	28	7	28	19 8t	3	4t	10	5
*Watson, Hou.	29t	29	21	21	2 2	1	27t	31	6
Cousins, Was.	16	9	4	8	6 8t	9	6t	8	7
Prescott, Dal.	18t	18	16	19	22 5t	4	6t	9	8
Goff, LA-R	21	24t	29	10	3 8t	7	6t	11	9
McCown, NY-J	12	4	2	12	17 8t	11	23t	22	10
Wilson, Sea.	2t	6	20	3	9 4	6	19t	14	11
Taylor, Buf.	22t	20	10	24	24 18t	18	2t	3	12
Stafford, Det.	2t	5	18	6	15 7	14	6t	5	13
Ryan, Atl.	13t	11	9	7	7 16t	19	23t	23t	14
Carr, Oak.	13t	12t	11	15	16 8t	10	23t	23t	15
Keenum, Min.	25	22	13	25	23 27t	26	4t	4	16
Rivers, LA-C	9	14	27	11	20 8t	15	19t	16	17
Cutler, Mia.	26	24t	8	29	30 18t	16	14t	18	18
Winston, T.B.	18t	19	24	17	12 18t	21	19t	19	19
Dalton, Cin.	22t	23	17	20	14 16t	13	27t	27	20
Bortles, Jac.	24	26	30	23	21 18t	17	14t	17	21
Brissett, Ind.	13t	16	25	16	18 27t	30	6t	7	22
Manning, NY-G	4	7t	15	18	27 15	20	19t	15	23
Mariota, Ten.	29t	27	14	27	11 29	27	14t	20	24
Palmer, Ariz	17	17	23	13t	13 24t	25	23t	25	25
Roethlisberger, Pit.	10t	15	26	9	10 18t	23	29	26	26
Newton, Car.	8	10	19	13t	25 18t		32t	30	27
Glennon, Chi.	33	32	6	33	29 30t	28	14t	29	28
Siemian, Den.	20	21	22	22	26 24t	22	30t	32	29
Hoyer, S.FN.E.	28	30	31	30	28 30t	31	6t	13	30
Flacco, Bal.	6t	7t	12	26	33 26	29	30t	28	31
*Beathard, S.F.	32	33	33	32	31 36t	33	6t	21	32
*Kizer, Cle.	27	31	32	31	32 34t	32	32t	33	33

		TC T 177	שחת							
Rank	<pre>/ FOURTH-QUARTER PASSIN Player, Team</pre>			Comp%	Yards	YPA	TD	TD%	Int	Int% Rating
1)	Wilson, Sea.	83	57	68.7	778	9.37		13.3	1	1.2 132.9
2)	A. Rodgers, G.B.	54	34	63.0	359	6.65	6	11.1	0	0.0 119.3
3)	Hogan, Cle.	26	18	69.2	202	7.77		7.7	0	0.0 117.8
4)	Fitzpatrick, T.B.	21	15	71.4	181	8.62	3	14.3	1	4.8 117.3
5)	Brees, N.O.	69	54	78.3	547	7.93		4.3	1	1.4 108.2
6) 7\	Rivers, LA-C	96	60 54	62.5	674	7.02	7 6	7.3 7.2	1 2	1.0 103.4
7) 8)	Manning, NY-G A. Smith, K.C.	83 79	54 49	65.1 62.0	639 653	7.70 8.27	4	5.1	1	2.4 102.4 1.3 99.8
9)	Brady, N.E.	68	46	67.6	513	7.54		2.9	0	0.0 99.7
10)	Mariota, Ten.	45	27	60.0	367	8.16	3	6.7	1	2.2 99.0
11)	*Watson, Hou.	58	33	56.9	588			10.3	4	6.9 97.5
12)	Ryan, Atl.	83	52	62.7	675	8.13	6	7.2	3	3.6 97.2
13)	Hoyer, S.FN.E.	57	31	54.4	330	5.79	4	7.0	0	0.0 94.9
14)	Winston, T.B.	75	51	68.0	678	9.04		5.3	4	5.3 92.0
15)	Stafford, Det.	78	43	55.1	618	7.92	5	6.4	2	2.6 91.7
16)	Taylor, Buf.	56 73	41 47	73.2	400	7.14 6.45	1	1.8	1 1	1.8 91.4 1.4 90.6
17) 18)	Cutler, Mia. Wentz, Phi.	61	37	64.4 60.7	471 380	6.23	3	4.1 4.9	1	1.4 90.6 1.6 88.1
19)	Bortles, Jac.	39	26	66.7	297	7.62		2.6	1	2.6 87.2
20)	Carr, Oak.	88	55	62.5	556	6.32	4	4.5	2	2.3 86.2
21)	Prescott, Dal.	69	40	58.0	489	7.09	5	7.2	3	4.3 86.0
22)	Cousins, Was.	76	51	67.1	568	7.47	3	3.9	3	3.9 85.9
23)	Glennon, Chi.	69	45	65.2	410	5.94	2	2.9	1	1.4 84.8
24)	Palmer, Ariz	80	46	57.5	573	7.16	2	2.5	1	1.3 83.0
25)	Keenum, Min.	53	30	56.6	290	5.47	1	1.9	0	0.0 78.3
26)	Goff, LA-R	46 87	23 55	50.0	381	8.28	2	4.3	2	4.3 74.6
27) 28)	Flacco, Bal. Brissett, Ind.	69	41	63.2 59.4	450 450	5.17 6.52	0	3.4	3 1	3.4 73.4 1.4 72.7
29)	Moore, Mia.	29	17	58.6	184	6.34	2	6.9	2	6.9 71.6
30)	Siemian, Den.	65	42	64.6	471	7.25	2	3.1	4	6.2 70.7
31)	McCown, NY-J	71	46	64.8	472	6.65	2	2.8	4	5.6 69.7
32)	Roethlisberger, Pit.	58	35	60.3	405	6.98	1	1.7	3	5.2 65.7
33)	Dalton, Cin.	49	26	53.1	249	5.08	0	0.0	1	2.0 59.0
34)	*Beathard, S.F.	57	28	49.1	287	5.04	1	1.8	2	3.5 55.2
35)	*Kizer, Cle.	71	33	46.5	357	5.03	2	2.8	3	4.2 53.6
36) 37)	Newton, Car.	64 23	34 12	53.1 52.2	320 123	5.00 5.35	2	3.1	4 1	6.3 51.6 4.3 49.7
38)	Manuel, Oak. Hundley, G.B.	42	25	59.5	253	6.02	0	0.0	3	7.1 47.0
39)	*Trubisky, Chi.	22	10	45.5	72	3.27		4.5		9.1 30.9
NFL										
Dank	/ THIRD-DOWN PASSING LE	EADERS	3							
Kalik	Player, Team	Att		Comp%	Yards	YPA			Int	Int% Rating
1)	Player, Team Wentz, Phi.	Att 82	Comp 54	65.9	761	9.28	10	12.2	2	2.4 125.1
1) 2)	Player, Team Wentz, Phi. Goff, LA-R	Att 82 78	Comp 54 49	65.9 62.8	761 647	9.28 8.29	10 7	12.2 9.0	2 1	2.4 125.1 1.3 113.6
1) 2) 3)	Player, Team Wentz, Phi. Goff, LA-R Brady, N.E.	Att 82 78 83	Comp 54 49 54	65.9 62.8 65.1	761 647 712	9.28 8.29 8.58	10 7 5	12.2 9.0 6.0	2 1 0	2.4 125.1 1.3 113.6 0.0 112.1
1) 2) 3) 4)	Player, Team Wentz, Phi. Goff, LA-R Brady, N.E. Stafford, Det.	Att 82 78 83 84	Comp 54 49 54 49	65.9 62.8 65.1 58.3	761 647 712 634	9.28 8.29 8.58 7.55	10 7 5 6	12.2 9.0 6.0 7.1	2 1 0 0	2.4 125.1 1.3 113.6 0.0 112.1 0.0 106.0
1) 2) 3) 4) 5)	Player, Team Wentz, Phi. Goff, LA-R Brady, N.E. Stafford, Det. McCown, NY-J	Att 82 78 83 84 85	Comp 54 49 54 49 63	65.9 62.8 65.1 58.3 74.1	761 647 712 634 711	9.28 8.29 8.58 7.55 8.36	10 7 5 6 5	12.2 9.0 6.0 7.1 5.9	2 1 0 0 3	2.4 125.1 1.3 113.6 0.0 112.1 0.0 106.0 3.5 103.6
1) 2) 3) 4) 5)	Player, Team Wentz, Phi. Goff, LA-R Brady, N.E. Stafford, Det. McCown, NY-J A. Smith, K.C.	Att 82 78 83 84 85 77	Comp 54 49 54 49 63 49	65.9 62.8 65.1 58.3 74.1 63.6	761 647 712 634 711 549	9.28 8.29 8.58 7.55 8.36 7.13	10 7 5 6 5 4	12.2 9.0 6.0 7.1 5.9 5.2	2 1 0 0 3 0	2.4 125.1 1.3 113.6 0.0 112.1 0.0 106.0 3.5 103.6 0.0 102.1
1) 2) 3) 4) 5)	Player, Team Wentz, Phi. Goff, LA-R Brady, N.E. Stafford, Det. McCown, NY-J	Att 82 78 83 84 85	Comp 54 49 54 49 63	65.9 62.8 65.1 58.3 74.1	761 647 712 634 711	9.28 8.29 8.58 7.55 8.36	10 7 5 6 5	12.2 9.0 6.0 7.1 5.9	2 1 0 0 3	2.4 125.1 1.3 113.6 0.0 112.1 0.0 106.0 3.5 103.6
1) 2) 3) 4) 5) 6)	Player, Team Wentz, Phi. Goff, LA-R Brady, N.E. Stafford, Det. McCown, NY-J A. Smith, K.C. A. Rodgers, G.B.	Att 82 78 83 84 85 77 44	Comp 54 49 54 49 63 49 24	65.9 62.8 65.1 58.3 74.1 63.6 54.5	761 647 712 634 711 549 348	9.28 8.29 8.58 7.55 8.36 7.13 7.91	10 7 5 6 5 4 4	12.2 9.0 6.0 7.1 5.9 5.2 9.1	2 1 0 0 3 0 1	2.4 125.1 1.3 113.6 0.0 112.1 0.0 106.0 3.5 103.6 0.0 102.1 2.3 101.3
1) 2) 3) 4) 5) 6) 7) 8) 9) 10)	Player, Team Wentz, Phi. Goff, LA-R Brady, N.E. Stafford, Det. McCown, NY-J A. Smith, K.C. A. Rodgers, G.B. Taylor, Buf. Brees, N.O. Manning, NY-G	82 78 83 84 85 77 44 78 73	Comp 54 49 54 49 63 49 24 53 49 52	65.9 62.8 65.1 58.3 74.1 63.6 54.5 67.9	761 647 712 634 711 549 348 551 557 519	9.28 8.29 8.58 7.55 8.36 7.13 7.06 7.63 6.49	10 7 5 6 5 4 4 5 3 4	12.2 9.0 6.0 7.1 5.9 5.2 9.1 6.4 4.1 5.0	2 1 0 0 3 0 1 2	2.4 125.1 1.3 113.6 0.0 112.1 0.0 106.0 3.5 103.6 0.0 102.1 2.3 101.3 2.6 98.8 1.4 97.8 1.3 94.7
1) 2) 3) 4) 5) 6) 7) 8) 9) 10) 11)	Player, Team Wentz, Phi. Goff, LA-R Brady, N.E. Stafford, Det. McCown, NY-J A. Smith, K.C. A. Rodgers, G.B. Taylor, Buf. Brees, N.O. Manning, NY-G Cutler, Mia.	Att 82 78 83 84 85 77 44 78 73 80 56	Comp 54 49 54 49 63 49 24 53 49 52 36	65.9 62.8 65.1 58.3 74.1 63.6 54.5 67.9 67.1 65.0 64.3	761 647 712 634 711 549 348 551 557 519 336	9.28 8.29 8.58 7.55 8.36 7.13 7.06 7.63 6.49 6.00	10 7 5 6 5 4 4 5 3 4 2	12.2 9.0 6.0 7.1 5.9 5.2 9.1 6.4 4.1 5.0 3.6	2 1 0 0 3 0 1 2 1 1 0	2.4 125.1 1.3 113.6 0.0 112.1 0.0 106.0 3.5 103.6 0.0 102.1 2.3 101.3 2.6 98.8 1.4 97.8 1.3 94.7 0.0 92.6
1) 2) 3) 4) 5) 6) 7) 8) 9) 10) 11) 12)	Player, Team Wentz, Phi. Goff, LA-R Brady, N.E. Stafford, Det. McCown, NY-J A. Smith, K.C. A. Rodgers, G.B. Taylor, Buf. Brees, N.O. Manning, NY-G Cutler, Mia. Ryan, Atl.	Att 82 78 83 84 85 77 44 78 73 80 56	Comp 54 49 54 49 63 49 24 53 49 52 36 37	65.9 62.8 65.1 58.3 74.1 63.6 54.5 67.9 67.1 65.0 64.3 58.7	761 647 712 634 711 549 348 551 557 519 336 472	9.28 8.29 8.58 7.55 8.36 7.13 7.91 7.06 7.63 6.49 6.00 7.49	10 7 5 6 5 4 4 5 3 4 2 3	12.2 9.0 6.0 7.1 5.9 5.2 9.1 6.4 4.1 5.0 3.6 4.8	2 1 0 0 3 0 1 2 1 1 0	2.4 125.1 1.3 113.6 0.0 112.1 0.0 106.0 3.5 103.6 0.0 102.1 2.3 101.3 2.6 98.8 1.4 97.8 1.3 94.7 0.0 92.6 1.6 91.5
1) 2) 3) 4) 5) 6) 7) 8) 9) 10) 11) 12) 13)	Player, Team Wentz, Phi. Goff, LA-R Brady, N.E. Stafford, Det. McCown, NY-J A. Smith, K.C. A. Rodgers, G.B. Taylor, Buf. Brees, N.O. Manning, NY-G Cutler, Mia. Ryan, Atl. Brissett, Ind.	Att 82 78 83 84 85 77 44 78 73 80 56 63 84	Comp 54 49 54 49 63 49 24 53 49 52 36 37 46	65.9 62.8 65.1 58.3 74.1 63.6 54.5 67.9 67.1 65.0 64.3 58.7 54.8	761 647 712 634 711 549 348 551 557 519 336 472 615	9.28 8.29 8.58 7.55 8.36 7.13 7.91 7.06 7.63 6.49 6.00 7.49 7.32	10 7 5 6 5 4 4 5 3 4 2 3 4	12.2 9.0 6.0 7.1 5.9 5.2 9.1 6.4 4.1 5.0 3.6 4.8 4.8	2 1 0 0 3 0 1 2 1 1 0	2.4 125.1 1.3 113.6 0.0 112.1 0.0 106.0 3.5 103.6 0.0 102.1 2.3 101.3 2.6 98.8 1.4 97.8 1.3 94.7 0.0 92.6 1.6 91.5 1.2 89.1
1) 2) 3) 4) 5) 6) 7) 8) 9) 10) 11) 12) 13) 14)	Player, Team Wentz, Phi. Goff, LA-R Brady, N.E. Stafford, Det. McCown, NY-J A. Smith, K.C. A. Rodgers, G.B. Taylor, Buf. Brees, N.O. Manning, NY-G Cutler, Mia. Ryan, Atl. Brissett, Ind. Flacco, Bal.	Att 82 78 83 84 85 77 44 78 73 80 56 63 84 74	Comp 54 49 54 49 63 49 24 53 49 52 36 37 46 45	65.9 62.8 65.1 58.3 74.1 63.6 54.5 67.9 67.1 65.0 64.3 58.7 54.8 60.8	761 647 712 634 711 549 348 551 557 519 336 472 615 415	9.28 8.29 8.58 7.55 8.36 7.13 7.91 7.06 7.63 6.49 6.00 7.49 7.32 5.61	10 7 5 6 5 4 4 5 3 4 2 3 4	12.2 9.0 6.0 7.1 5.9 5.2 9.1 6.4 4.1 5.0 3.6 4.8 4.8 5.4	2 1 0 0 3 0 1 2 1 1 0 0 1 1	2.4 125.1 1.3 113.6 0.0 112.1 0.0 106.0 3.5 103.6 0.0 102.1 2.3 101.3 2.6 98.8 1.4 97.8 1.3 94.7 0.0 92.6 1.6 91.5 1.2 89.1 1.4 88.5
1) 2) 3) 4) 5) 6) 7) 8) 9) 10) 11) 12) 13) 14) 15)	Player, Team Wentz, Phi. Goff, LA-R Brady, N.E. Stafford, Det. McCown, NY-J A. Smith, K.C. A. Rodgers, G.B. Taylor, Buf. Brees, N.O. Manning, NY-G Cutler, Mia. Ryan, Atl. Brissett, Ind. Flacco, Bal. Prescott, Dal.	Att 82 78 83 84 85 77 44 78 73 80 56 63 84 74	Comp 54 49 54 49 63 49 24 53 49 52 36 37 46 45 46	65.9 62.8 65.1 58.3 74.1 63.6 54.5 67.9 67.1 65.0 64.3 58.7 54.8 60.8 63.9	761 647 712 634 711 549 348 551 557 519 336 472 615 415	9.28 8.29 8.58 7.55 8.36 7.13 7.91 7.06 7.63 6.49 6.00 7.49 7.32 5.61 5.86	10 7 5 6 5 4 4 5 3 4 2 3 4 4 3	12.2 9.0 6.0 7.1 5.9 5.2 9.1 6.4 4.1 5.0 3.6 4.8 4.8 5.4	2 1 0 0 3 0 1 2 1 1 0 1 1 1	2.4 125.1 1.3 113.6 0.0 112.1 0.0 106.0 3.5 103.6 0.0 102.1 2.3 101.3 2.6 98.8 1.4 97.8 1.3 94.7 0.0 92.6 1.6 91.5 1.2 89.1 1.4 88.5 1.4 87.8
1) 2) 3) 4) 5) 6) 7) 8) 9) 10) 11) 12) 13) 14) 15) 16)	Player, Team Wentz, Phi. Goff, LA-R Brady, N.E. Stafford, Det. McCown, NY-J A. Smith, K.C. A. Rodgers, G.B. Taylor, Buf. Brees, N.O. Manning, NY-G Cutler, Mia. Ryan, Atl. Brissett, Ind. Flacco, Bal. Prescott, Dal. Glennon, Chi.	Att 82 78 83 84 85 77 44 78 73 80 56 63 84 72 41	Comp 54 49 54 49 63 49 24 53 49 52 36 37 46 45 46 29	65.9 62.8 65.1 58.3 74.1 63.6 54.5 67.9 67.1 65.0 64.3 58.7 54.8 60.8 63.9 70.7	761 647 712 634 711 549 348 551 557 519 336 472 615 415 422 291	9.28 8.29 8.58 7.55 8.36 7.13 7.91 7.06 7.63 6.49 6.00 7.49 7.32 5.61 5.86 7.10	10 7 5 6 5 4 4 5 3 4 4 3 2	12.2 9.0 6.0 7.1 5.9 5.2 9.1 6.4 4.1 5.0 3.6 4.8 4.8 5.4 4.2 4.9	2 1 0 0 3 0 1 2 1 1 0 1 1 1 2	2.4 125.1 1.3 113.6 0.0 112.1 0.0 106.0 3.5 103.6 0.0 102.1 2.3 101.3 2.6 98.8 1.4 97.8 1.3 94.7 0.0 92.6 1.6 91.5 1.2 89.1 1.4 88.5 1.4 87.8 4.9 86.5
1) 2) 3) 4) 5) 6) 7) 8) 9) 10) 11) 12) 13) 14) 15) 16) 17)	Player, Team Wentz, Phi. Goff, LA-R Brady, N.E. Stafford, Det. McCown, NY-J A. Smith, K.C. A. Rodgers, G.B. Taylor, Buf. Brees, N.O. Manning, NY-G Cutler, Mia. Ryan, Atl. Brissett, Ind. Flacco, Bal. Prescott, Dal. Glennon, Chi. *Watson, Hou.	Att 82 78 83 84 85 77 44 78 73 80 56 63 84 72 41 43	Comp 54 49 54 49 63 49 24 53 49 52 36 37 46 45 46 29 25	65.9 62.8 65.1 58.3 74.1 63.6 54.5 67.9 67.1 65.0 64.3 58.7 54.8 60.8 63.9 70.7 58.1	761 647 712 634 711 549 348 551 557 519 336 472 615 415 422 291 227	9.28 8.29 8.58 7.55 8.36 7.13 7.91 7.06 7.63 6.49 6.00 7.49 7.32 5.61 5.86 7.10 5.28	10 7 5 6 5 4 4 5 3 4 2 3 4 4 3	12.2 9.0 6.0 7.1 5.9 5.2 9.1 6.4 4.1 5.0 3.6 4.8 4.8 5.4 4.2 4.9 7.0	2 1 0 0 3 0 1 2 1 1 0 1 1 1	2.4 125.1 1.3 113.6 0.0 112.1 0.0 106.0 3.5 103.6 0.0 102.1 2.3 101.3 2.6 98.8 1.4 97.8 1.3 94.7 0.0 92.6 1.6 91.5 1.2 89.1 1.4 88.5 1.4 87.8 4.9 86.5 2.3 86.1
1) 2) 3) 4) 5) 6) 7) 8) 9) 10) 11) 12) 13) 14) 15) 16)	Player, Team Wentz, Phi. Goff, LA-R Brady, N.E. Stafford, Det. McCown, NY-J A. Smith, K.C. A. Rodgers, G.B. Taylor, Buf. Brees, N.O. Manning, NY-G Cutler, Mia. Ryan, Atl. Brissett, Ind. Flacco, Bal. Prescott, Dal. Glennon, Chi.	Att 82 78 83 84 85 77 44 78 73 80 56 63 84 72 41	Comp 54 49 54 49 63 49 24 53 49 52 36 37 46 45 46 29	65.9 62.8 65.1 58.3 74.1 63.6 54.5 67.9 67.1 65.0 64.3 58.7 54.8 60.8 63.9 70.7 58.1 59.8	761 647 712 634 711 549 348 551 557 519 336 472 615 415 422 291	9.28 8.29 8.58 7.55 8.36 7.13 7.91 7.06 7.63 6.49 6.00 7.49 7.32 5.61 5.86 7.10	10 7 5 6 5 4 4 5 3 4 2 3 4 4 3 2 3	12.2 9.0 6.0 7.1 5.9 5.2 9.1 6.4 4.1 5.0 3.6 4.8 4.8 5.4 4.2 4.9	2 1 0 0 3 0 1 2 1 1 0 1 1 1 2 1	2.4 125.1 1.3 113.6 0.0 112.1 0.0 106.0 3.5 103.6 0.0 102.1 2.3 101.3 2.6 98.8 1.4 97.8 1.3 94.7 0.0 92.6 1.6 91.5 1.2 89.1 1.4 88.5 1.4 87.8 4.9 86.5
1) 2) 3) 4) 5) 6) 7) 8) 9) 10) 11) 12) 13) 14) 15) 16) 17) 18) 19) 20)	Player, Team Wentz, Phi. Goff, LA-R Brady, N.E. Stafford, Det. McCown, NY-J A. Smith, K.C. A. Rodgers, G.B. Taylor, Buf. Brees, N.O. Manning, NY-G Cutler, Mia. Ryan, Atl. Brissett, Ind. Flacco, Bal. Prescott, Dal. Glennon, Chi. *Watson, Hou. Cousins, Was.	Att 82 78 83 84 85 77 44 78 73 80 56 63 84 74 41 43 82 75	Comp 54 49 54 49 63 49 24 53 49 52 36 45 46 29 25 49 44	65.9 62.8 65.1 58.3 74.1 63.6 54.5 67.9 67.1 65.0 64.3 58.7 54.8 60.8 63.9 70.7 58.1 59.8 58.7 58.9	761 647 712 634 711 549 348 551 557 519 336 472 615 422 291 227 557 552 470	9.28 8.29 8.58 7.55 8.36 7.13 7.06 7.63 6.49 6.00 7.49 7.32 5.61 5.28 6.79 7.36 6.44	10 7 5 6 5 4 4 5 3 4 2 3 4 4 2 3 4 2 1	12.2 9.0 6.0 7.1 5.9 5.2 9.1 6.4 4.1 5.0 3.6 4.8 4.8 5.4 4.9 7.0 4.9 2.7	2 1 0 0 3 0 1 2 1 1 0 1 1 1 1 2 1 3 2 1	2.4 125.1 1.3 113.6 0.0 112.1 0.0 106.0 3.5 103.6 0.0 102.1 2.3 101.3 2.6 98.8 1.4 97.8 1.3 94.7 0.0 92.6 1.6 91.5 1.2 89.1 1.4 88.5 1.4 87.8 4.9 86.5 2.3 86.1 3.7 81.2 2.7 79.4 1.4 76.9
1) 2) 3) 4) 5) 6) 7) 8) 9) 10) 11) 12) 13) 14) 15) 16) 17) 18) 19) 20) 21)	Player, Team Wentz, Phi. Goff, LA-R Brady, N.E. Stafford, Det. McCown, NY-J A. Smith, K.C. A. Rodgers, G.B. Taylor, Buf. Brees, N.O. Manning, NY-G Cutler, Mia. Ryan, Atl. Brissett, Ind. Flacco, Bal. Prescott, Dal. Glennon, Chi. *Watson, Hou. Cousins, Was. Palmer, Ariz Keenum, Min. Carr, Oak.	Att 82 78 83 84 85 77 44 78 73 80 56 63 84 74 41 43 82 75 73	Comp 54 49 54 49 63 49 24 53 49 52 36 45 46 29 25 49 44 43 47	65.9 62.8 65.1 58.3 74.1 63.6 54.5 67.9 67.1 65.0 64.3 58.7 54.8 63.9 70.7 58.1 59.8 58.7 58.9 65.3	761 647 712 634 711 549 348 551 557 519 336 472 415 422 291 227 557 552 470 476	9.28 8.29 8.58 7.55 8.36 7.13 7.06 7.63 6.49 6.00 7.49 7.32 5.61 5.28 6.79 7.36 6.44 6.61	10 7 5 6 5 4 4 5 3 4 4 2 3 4 4 2 3 4 2 1 2	12.2 9.0 6.0 7.1 5.9 5.2 9.1 6.4 4.1 5.0 3.6 4.8 4.8 5.4 4.9 7.0 4.9 2.7 1.4 2.8	2 1 0 0 3 0 1 2 1 1 1 1 1 1 2 1 3 2 2 1 3 2 1 3 2 1 3 2 1 3 2 1 3 2 1 3 2 1 3 2 1 3 2 1 3 2 1 3 2 1 3 2 1 3 2 2 1 3 2 1 3 2 2 1 3 2 2 1 3 2 2 1 3 2 2 1 3 2 2 1 3 2 2 1 3 2 2 2 2	2.4 125.1 1.3 113.6 0.0 112.1 0.0 106.0 3.5 103.6 0.0 102.1 2.3 101.3 2.6 98.8 1.4 97.8 1.3 94.7 0.0 92.6 1.6 91.5 1.2 89.1 1.4 88.5 1.4 87.8 4.9 86.5 2.3 86.1 3.7 81.2 2.7 79.4 1.4 76.9 4.2 75.9
1) 2) 3) 4) 5) 6) 7) 8) 9) 10) 11) 12) 13) 14) 15) 16) 17) 18) 20) 21) 22)	Player, Team Wentz, Phi. Goff, LA-R Brady, N.E. Stafford, Det. McCown, NY-J A. Smith, K.C. A. Rodgers, G.B. Taylor, Buf. Brees, N.O. Manning, NY-G Cutler, Mia. Ryan, Atl. Brissett, Ind. Flacco, Bal. Prescott, Dal. Glennon, Chi. *Watson, Hou. Cousins, Was. Palmer, Ariz Keenum, Min. Carr, Oak. Dalton, Cin.	Att 82 78 83 84 85 77 44 78 73 80 56 63 84 74 41 43 82 75 73 72 64	Comp 54 49 54 49 63 49 24 53 49 52 36 45 46 45 49 25 49 44 43 47 35	65.9 62.8 65.1 58.3 74.1 63.6 54.5 67.9 67.1 65.0 64.3 58.7 54.8 60.8 63.9 70.7 58.1 59.8 58.7 58.9 65.3 54.7	761 647 712 634 711 549 348 551 557 519 336 472 415 422 291 227 557 552 470 476 416	9.28 8.29 8.58 7.55 8.36 7.13 7.91 7.06 7.63 6.49 6.00 7.49 7.32 5.61 5.28 6.79 7.36 6.44 6.61 6.50	10 7 5 6 5 4 4 5 3 4 2 3 4 2 3 4 2 5 5 5	12.2 9.0 6.0 7.1 5.9 5.2 9.1 6.4 4.1 5.0 3.6 4.8 4.8 5.4 4.9 7.0 4.9 7.1 4.9 7.0	2 1 0 0 3 0 1 2 1 1 1 1 2 1 1 2 1 3 2 1 3 4 4 1 1 3 2 1 3 4 4 1 3 4 4 1 3 2 1 3 4 4 1 3 4 4 4 1 3 4 4 4 4 1 3 4 4 4 4	2.4 125.1 1.3 113.6 0.0 112.1 0.0 106.0 3.5 103.6 0.0 102.1 2.3 101.3 2.6 98.8 1.4 97.8 1.3 94.7 0.0 92.6 1.6 91.5 1.2 89.1 1.4 88.5 1.4 87.8 4.9 86.5 2.3 86.1 3.7 81.2 2.7 79.4 1.4 76.9 4.2 75.9 6.3 74.7
1) 2) 3) 4) 5) 6) 7) 8) 9) 10) 11) 12) 13) 14) 15) 16) 17) 18) 20) 21) 22) 23)	Player, Team Wentz, Phi. Goff, LA-R Brady, N.E. Stafford, Det. McCown, NY-J A. Smith, K.C. A. Rodgers, G.B. Taylor, Buf. Brees, N.O. Manning, NY-G Cutler, Mia. Ryan, Atl. Brissett, Ind. Flacco, Bal. Prescott, Dal. Glennon, Chi. *Watson, Hou. Cousins, Was. Palmer, Ariz Keenum, Min. Carr, Oak. Dalton, Cin. Hoyer, S.FN.E.	Att 82 78 83 84 85 77 44 78 73 80 63 84 74 43 82 75 73 64 60	Comp 54 49 54 49 63 49 24 53 49 52 36 45 46 45 49 25 49 44 43 47 35 35	65.9 62.8 65.1 58.3 74.1 63.6 54.5 67.9 67.1 65.0 64.3 58.7 54.8 60.8 63.9 70.7 58.1 59.8 58.7 58.3	761 647 712 634 711 549 348 551 557 519 336 472 615 422 291 227 557 552 470 476 416 283	9.28 8.29 8.58 7.55 8.36 7.13 7.91 7.06 7.63 6.49 7.32 5.61 5.28 6.79 7.36 6.44 6.61 6.50 4.72	10 7 5 6 5 4 4 5 3 4 4 3 2 3 4 4 2 5 2 5 2 2 5 2 2 5 2 2 5 2 2 5 2 2 5 2 2 5 2 2 5 2 2 5 2 5 2 2 5 2 5 2 5 2 5 2 5 2 5 2 5 2 5 2 5 2 5 2 5 2 5 2 5 2 5 2 5 2 2 5 5 2 5 2 5 5 2 2 2 5 2	12.2 9.0 6.0 7.1 5.9 5.2 9.1 6.4 4.1 5.0 3.6 4.8 5.4 4.9 7.0 4.9 7.1 4.9 7.8 3.3	2 1 0 0 3 0 1 2 1 1 1 1 2 1 3 2 1 3 4 1	2.4 125.1 1.3 113.6 0.0 112.1 0.0 106.0 3.5 103.6 0.0 102.1 2.3 101.3 2.6 98.8 1.4 97.8 1.3 94.7 0.0 92.6 1.6 91.5 1.2 89.1 1.4 88.5 1.4 87.8 4.9 86.5 2.3 86.1 3.7 81.2 2.7 79.4 1.4 76.9 4.2 75.9 6.3 74.7 1.7 74.5
1) 2) 3) 4) 5) 6) 7) 8) 9) 10) 11) 12) 13) 14) 15) 16) 17) 18) 20) 21) 22) 23) 24)	Player, Team Wentz, Phi. Goff, LA-R Brady, N.E. Stafford, Det. McCown, NY-J A. Smith, K.C. A. Rodgers, G.B. Taylor, Buf. Brees, N.O. Manning, NY-G Cutler, Mia. Ryan, Atl. Brissett, Ind. Flacco, Bal. Prescott, Dal. Glennon, Chi. *Watson, Hou. Cousins, Was. Palmer, Ariz Keenum, Min. Carr, Oak. Dalton, Cin. Hoyer, S.FN.E. Siemian, Den.	Att 82 78 83 84 85 77 44 78 73 80 56 63 84 74 41 43 82 75 73 64 60 72	Comp 54 49 54 49 63 49 24 53 49 52 36 45 46 45 49 25 49 44 43 47 35 42	65.9 62.8 65.1 58.3 74.1 63.6 54.5 67.9 67.1 65.0 64.3 58.7 54.8 60.8 63.9 70.7 58.1 59.8 58.7 58.3 58.3	761 647 712 634 711 549 348 551 557 519 336 472 615 422 291 227 557 552 470 476 416 283 490	9.28 8.29 8.55 8.36 7.55 8.36 7.06 7.63 6.49 7.32 5.61 5.28 6.79 7.36 6.44 6.61 6.50 4.72 6.81	10 7 5 6 5 4 4 5 3 4 4 2 3 4 4 2 5 2 4 2 5 4 4 2 4 2 4 4 4 4 2 5 4 4 4 4	12.2 9.0 6.0 7.1 5.9 5.2 9.1 4.1 5.6 4.8 4.8 5.4 4.9 7.0 4.9 7.4 2.8 7.8 3.6	2 1 0 0 3 0 1 2 1 1 1 2 1 3 2 1 3 4 1	2.4 125.1 1.3 113.6 0.0 112.1 0.0 106.0 3.5 103.6 0.0 102.1 2.3 101.3 2.6 98.8 1.4 97.8 1.3 94.7 0.0 92.6 1.6 91.5 1.2 89.1 1.4 88.5 1.4 87.8 4.9 86.5 2.3 86.1 3.7 81.2 2.7 79.4 1.4 76.9 4.2 75.9 6.3 74.7 1.7 74.5 5.6 74.4
1) 2) 3) 4) 5) 6) 7) 8) 9) 10) 11) 12) 13) 14) 15) 16) 17) 18) 20) 21) 22) 23) 24) 25)	Player, Team Wentz, Phi. Goff, LA-R Brady, N.E. Stafford, Det. McCown, NY-J A. Smith, K.C. A. Rodgers, G.B. Taylor, Buf. Brees, N.O. Manning, NY-G Cutler, Mia. Ryan, Atl. Brissett, Ind. Flacco, Bal. Prescott, Dal. Glennon, Chi. *Watson, Hou. Cousins, Was. Palmer, Ariz Keenum, Min. Carr, Oak. Dalton, Cin. Hoyer, S.FN.E. Siemian, Den. Roethlisberger, Pit.	Att 82 78 83 84 85 77 44 78 73 80 56 63 84 74 41 43 82 75 73 72 64 60 72 80	Comp 54 49 54 49 63 49 24 53 49 52 36 45 46 49 25 49 44 43 47 35 35 42 44	65.9 62.8 65.1 58.3 74.1 63.6 54.5 67.9 67.1 65.0 64.3 58.7 54.8 60.8 63.9 70.7 58.1 59.8 58.7 58.3 58.3 55.0	761 647 712 634 711 549 348 551 557 519 336 472 615 422 291 227 557 552 470 476 416 283 490 584	9.28 8.29 8.58 7.55 8.36 7.13 7.91 7.06 7.63 6.49 6.00 7.49 7.32 5.61 5.28 6.79 7.36 6.44 6.50 4.72 6.81 7.30	10 7 5 6 5 4 4 5 3 4 4 2 3 4 4 2 5 2 4 5 2 5 2 4 5 5 2 5 2 5 2 5 2	12.2 9.0 6.0 7.1 5.9 5.2 9.1 6.4 4.1 5.0 3.6 4.8 5.4 4.2 4.9 7.0 4.9 7.1 2.8 7.3 5.3 6.3	2 1 0 0 3 0 1 2 1 1 1 2 1 3 2 1 3 4 1 4 5	2.4 125.1 1.3 113.6 0.0 112.1 0.0 106.0 3.5 103.6 0.0 102.1 2.3 101.3 2.6 98.8 1.4 97.8 1.3 94.7 0.0 92.6 1.6 91.5 1.2 89.1 1.4 88.5 1.4 87.8 4.9 86.5 2.3 86.1 3.7 81.2 2.7 79.4 1.4 76.9 4.2 75.9 6.3 74.7 1.7 74.5 5.6 74.4 6.3 73.1
1) 2) 3) 4) 5) 6) 7) 8) 9) 10) 11) 12) 13) 14) 15) 16) 17) 18) 20) 21) 22) 23) 24) 25) 26)	Player, Team Wentz, Phi. Goff, LA-R Brady, N.E. Stafford, Det. McCown, NY-J A. Smith, K.C. A. Rodgers, G.B. Taylor, Buf. Brees, N.O. Manning, NY-G Cutler, Mia. Ryan, Atl. Brissett, Ind. Flacco, Bal. Prescott, Dal. Glennon, Chi. *Watson, Hou. Cousins, Was. Palmer, Ariz Keenum, Min. Carr, Oak. Dalton, Cin. Hoyer, S.FN.E. Siemian, Den. Roethlisberger, Pit. Wilson, Sea.	Att 82 78 83 84 85 77 44 78 73 80 56 63 84 74 41 43 82 75 73 72 64 60 72 80 86	Comp 54 49 54 49 63 49 52 36 45 46 45 49 44 43 47 35 42 44 49	65.9 62.8 65.1 58.3 74.1 63.6 54.5 67.9 67.1 65.0 64.3 58.7 54.8 60.8 63.9 70.7 58.1 59.8 58.7 58.3 54.7 58.3 58.3	761 647 712 634 711 549 348 551 557 519 336 472 615 422 291 227 557 552 470 476 416 283 490 584 502	9.28 8.29 8.58 7.55 8.36 7.13 7.06 7.63 6.49 6.00 7.49 7.32 5.61 5.86 7.10 5.28 6.79 7.36 6.44 6.50 4.72 6.81 7.30 5.84	$\begin{array}{cccccccccccccccccccccccccccccccccccc$	12.2 9.0 6.0 7.1 5.9 5.2 9.1 4.1 5.0 3.6 4.8 4.2 4.9 7.0 4.9 7.4 2.8 7.3 5.3	2 1 0 0 3 0 1 2 1 1 1 2 1 3 2 1 3 4 1 4 5 2	2.4 125.1 1.3 113.6 0.0 112.1 0.0 106.0 3.5 103.6 0.0 102.1 2.3 101.3 2.6 98.8 1.4 97.8 1.3 94.7 0.0 92.6 1.6 91.5 1.2 89.1 1.4 88.5 1.4 87.8 4.9 86.5 2.3 86.1 3.7 81.2 2.7 79.4 1.4 76.9 4.2 75.9 6.3 74.7 1.7 74.5 5.6 74.4 6.3 73.1 2.3 71.9
1) 2) 3) 4) 5) 6) 7) 8) 9) 10) 11) 12) 13) 14) 15) 16) 17) 18) 20) 21) 22) 23) 24) 25) 26) 27)	Player, Team Wentz, Phi. Goff, LA-R Brady, N.E. Stafford, Det. McCown, NY-J A. Smith, K.C. A. Rodgers, G.B. Taylor, Buf. Brees, N.O. Manning, NY-G Cutler, Mia. Ryan, Atl. Brissett, Ind. Flacco, Bal. Prescott, Dal. Glennon, Chi. *Watson, Hou. Cousins, Was. Palmer, Ariz Keenum, Min. Carr, Oak. Dalton, Cin. Hoyer, S.FN.E. Siemian, Den. Roethlisberger, Pit. Wilson, Sea. Bortles, Jac.	Att 82 78 83 84 85 77 44 78 73 80 56 63 84 74 41 43 82 75 73 72 64 60 72 80	Comp 54 49 54 49 63 49 24 53 49 52 36 45 46 49 25 49 44 43 47 35 35 42 44	65.9 62.8 65.1 58.3 74.1 63.6 54.5 67.9 67.1 65.0 64.3 58.7 54.8 60.8 63.9 70.7 58.1 59.8 58.7 58.3 54.7 58.3 55.0 57.0 55.1	761 647 712 634 711 549 348 551 557 519 336 472 615 422 291 227 557 552 476 416 283 490 584 502 475	9.28 8.29 8.58 7.55 8.36 7.13 7.91 7.06 7.63 6.49 6.00 7.49 7.32 5.61 5.28 6.79 7.36 6.44 6.50 4.72 6.81 7.30	$\begin{matrix} 10 & 7 & 5 & 6 & 5 & 4 & 4 & 5 & 5 & 4 & 4 & 5 & 5 & 2 & 4 & 5 & 5 & 2 & 2 & 4 & 5 & 2 & 2 & 2 & 2 & 2 & 2 & 2 & 2 & 2$	12.2 9.0 6.0 7.1 5.2 9.1 4.1 5.6 4.8 4.9 7.0 4.9 7.4 2.8 7.3 5.3 6.3 2.6	2 1 0 0 3 0 1 2 1 1 1 2 1 3 2 1 3 4 1 4 5	2.4 125.1 1.3 113.6 0.0 112.1 0.0 106.0 3.5 103.6 0.0 102.1 2.3 101.3 2.6 98.8 1.4 97.8 1.3 94.7 0.0 92.6 1.6 91.5 1.2 89.1 1.4 88.5 1.4 87.8 4.9 86.5 2.3 86.1 3.7 81.2 2.7 79.4 1.4 76.9 4.2 75.9 6.3 74.7 1.7 74.5 5.6 74.4 6.3 73.1 2.3 71.9 2.6 71.3
1) 2) 3) 4) 5) 6) 7) 8) 9) 10) 11) 12) 13) 14) 15) 16) 17) 18) 20) 21) 22) 23) 24) 25) 26)	Player, Team Wentz, Phi. Goff, LA-R Brady, N.E. Stafford, Det. McCown, NY-J A. Smith, K.C. A. Rodgers, G.B. Taylor, Buf. Brees, N.O. Manning, NY-G Cutler, Mia. Ryan, Atl. Brissett, Ind. Flacco, Bal. Prescott, Dal. Glennon, Chi. *Watson, Hou. Cousins, Was. Palmer, Ariz Keenum, Min. Carr, Oak. Dalton, Cin. Hoyer, S.FN.E. Siemian, Den. Roethlisberger, Pit. Wilson, Sea.	Att 82 78 83 84 85 77 44 78 73 80 56 63 84 74 41 43 82 75 73 72 64 60 72 80 86 78	Comp 54 49 54 49 63 49 52 36 45 46 29 25 49 44 43 47 35 42 44 49 43	65.9 62.8 65.1 58.3 74.1 63.6 54.5 67.9 67.1 65.0 64.3 58.7 54.8 60.8 63.9 70.7 58.1 59.8 58.7 58.3 54.7 58.3 58.3	761 647 712 634 711 549 348 551 557 519 336 472 615 422 291 227 557 552 470 476 416 283 490 584 502	9.28 8.29 8.55 8.36 7.55 8.36 7.13 7.06 7.63 6.49 6.00 7.49 7.32 5.61 5.86 7.10 5.28 6.79 7.36 6.44 6.50 4.72 6.81 7.30 5.84 6.09	$\begin{array}{cccccccccccccccccccccccccccccccccccc$	12.2 9.0 6.0 7.1 5.9 5.2 9.1 4.1 5.0 3.6 4.8 4.2 4.9 7.0 4.9 7.4 2.8 7.3 5.3	2 1 0 0 3 0 1 2 1 1 1 2 1 3 2 1 3 4 1 4 5 2 2 2 2 2 2 2 2 2 2 2 2 2 2 2 2 2 2	2.4 125.1 1.3 113.6 0.0 112.1 0.0 106.0 3.5 103.6 0.0 102.1 2.3 101.3 2.6 98.8 1.4 97.8 1.3 94.7 0.0 92.6 1.6 91.5 1.2 89.1 1.4 88.5 1.4 87.8 4.9 86.5 2.3 86.1 3.7 81.2 2.7 79.4 1.4 76.9 4.2 75.9 6.3 74.7 1.7 74.5 5.6 74.4 6.3 73.1 2.3 71.9
1) 2) 3) 4) 5) 6) 7) 8) 9) 10) 11) 12) 13) 14) 15) 16) 17) 18) 19) 20) 21) 22) 23) 24) 25) 26) 27) 28) 29) 30)	Player, Team Wentz, Phi. Goff, LA-R Brady, N.E. Stafford, Det. McCown, NY-J A. Smith, K.C. A. Rodgers, G.B. Taylor, Buf. Brees, N.O. Manning, NY-G Cutler, Mia. Ryan, Atl. Brissett, Ind. Flacco, Bal. Prescott, Dal. Glennon, Chi. *Watson, Hou. Cousins, Was. Palmer, Ariz Keenum, Min. Carr, Oak. Dalton, Cin. Hoyer, S.FN.E. Siemian, Den. Roethlisberger, Pit. Wilson, Sea. Bortles, Jac. Rivers, LA-C	Att 82 78 83 84 85 77 44 78 73 80 56 63 84 74 41 43 82 75 73 72 64 60 72 80 86 78 82	Comp 54 49 54 49 63 49 52 36 45 46 29 25 49 44 43 47 35 35 42 44 49 43 49	65.9 62.8 65.1 58.3 74.1 63.6 54.5 67.9 67.1 65.0 64.3 58.7 54.8 60.8 63.9 70.7 58.1 59.8 58.7 58.3 58.3 55.0 57.0 57.0 58.3	761 647 712 634 711 549 348 551 557 519 336 472 615 422 291 227 557 476 416 283 490 584 502 475 621	9.28 8.29 8.55 8.36 7.55 8.36 7.13 7.06 7.63 6.49 7.32 5.61 5.86 7.10 5.28 6.79 7.36 6.44 6.50 4.72 6.81 7.30 5.84 6.09 7.57	$\begin{array}{cccccccccccccccccccccccccccccccccccc$	12.2 9.0 6.0 7.1 5.2 9.1 4.1 5.6 4.8 4.9 7.0 9.7 4.9 7.4 2.7 4.8 7.8 3.6 6.3 3.6 4.8 4.1 5.6 4.8 4.1 5.6 6.6 6.6 6.6 6.6 6.6 6.6 6.6 6.6 6.6	2 1 0 0 3 0 1 2 1 1 1 1 2 1 3 2 1 3 4 1 4 5 2 2 4 4 5 2 4 4 5 2 4 4 5 2 4 4 5 2 4 4 5 2 4 4 5 2 4 4 5 2 4 4 5 2 4 4 5 2 4 4 5 2 4 4 5 2 4 4 5 2 4 4 5 2 4 4 5 2 4 4 5 2 4 4 5 2 4 4 5 2 4 4 5 2 4 4 5 2 2 4 4 5 2 4 4 5 2 4 5 2 4 4 5 2 2 4 4 5 2 2 4 4 5 2 2 4 5 2 2 4 4 5 2 2 2 4 4 5 2 2 2 4 4 5 2 2 2 4 4 5 2 2 2 4 4 5 2 2 2 4 4 5 2 2 2 4 4 5 2 2 2 2	2.4 125.1 1.3 113.6 0.0 112.1 0.0 106.0 3.5 103.6 0.0 102.1 2.3 101.3 2.6 98.8 1.4 97.8 1.3 94.7 0.0 92.6 1.6 91.5 1.2 89.1 1.4 88.5 1.4 87.8 4.9 86.5 2.3 86.1 3.7 81.2 2.7 79.4 1.4 76.9 4.2 75.9 6.3 74.7 1.7 74.5 5.6 74.4 6.3 73.1 2.3 71.9 2.6 71.3 4.9 71.2 3.2 63.9 3.0 56.6
1) 2) 3) 4) 5) 6) 7) 8) 9) 10) 11) 12) 13) 14) 15) 16) 17) 18) 19) 20) 21) 22) 23) 24) 25) 26) 27) 28) 30) 31)	Player, Team Wentz, Phi. Goff, LA-R Brady, N.E. Stafford, Det. McCown, NY-J A. Smith, K.C. A. Rodgers, G.B. Taylor, Buf. Brees, N.O. Manning, NY-G Cutler, Mia. Ryan, Atl. Brissett, Ind. Flacco, Bal. Prescott, Dal. Glennon, Chi. *Watson, Hou. Cousins, Was. Palmer, Ariz Keenum, Min. Carr, Oak. Dalton, Cin. Hoyer, S.FN.E. Siemian, Den. Roethlisberger, Pit. Wilson, Sea. Bortles, Jac. Rivers, LA-C Winston, T.B. Mariota, Ten. Newton, Car.	Att 82 78 83 84 85 77 44 78 80 56 63 84 74 43 82 75 73 64 60 72 80 62 67 86	Comp 54 49 54 49 63 49 52 36 45 49 44 43 47 35 35 42 44 49 32 32 46	65.9 62.8 65.1 58.3 74.1 63.6 54.5 67.9 67.1 65.0 64.3 58.7 54.8 60.8 63.9 70.7 58.1 59.8 58.3 54.7 58.3 55.0 57.0 55.1 59.6 57.0 57.0 57.0 57.0 57.0 57.0 57.0 57.0	761 647 712 634 711 549 348 557 519 336 472 615 422 291 227 557 552 476 416 283 490 584 502 475 400 356 586	9.28 8.29 8.55 8.36 7.55 8.36 7.13 7.06 7.63 6.49 7.32 5.61 5.28 6.79 7.36 6.44 6.50 4.72 6.45 7.57 6.45 6.09 7.57 6.45 6.31 6.45 6.31 6.49 7.57 6.45 6.45 6.65 6.65 6.65 6.65 6.65 6.65	10 7 5 6 5 4 4 5 3 4 4 2 3 4 2 2 5 2 2 2 2 2 2 2 2 2 2 2 2 2 2 2 2	12.2 9.0 6.0 7.1 5.2 9.1 4.1 5.6 4.8 4.9 7.9 2.7 4.9 7.4 2.8 3.6 3.6 2.6 4.1 5.3 5.3 5.3 5.3 5.3 5.3 5.3 5.3 5.3 5.3	2 1 0 0 3 0 1 2 1 1 1 1 2 1 3 2 1 3 4 1 4 5 2 2 4 2 2 2 2 4 2 2 2 2 2 2 2 2 2 2	2.4 125.1 1.3 113.6 0.0 112.1 0.0 106.0 3.5 103.6 0.0 102.1 2.3 101.3 2.6 98.8 1.4 97.8 1.3 94.7 0.0 92.6 1.6 91.5 1.2 89.1 1.4 88.5 1.4 87.8 4.9 86.5 2.3 86.1 3.7 81.2 2.7 79.4 1.4 76.9 4.2 75.9 6.3 74.7 1.7 74.5 5.6 74.4 6.3 73.1 2.3 71.9 2.6 71.3 4.9 71.2 3.2 63.9 3.0 56.6 10.5 47.1
1) 2) 3) 4) 5) 6) 7) 8) 9) 10) 11) 12) 13) 14) 15) 16) 17) 18) 19) 20) 21) 22) 23) 24) 25) 26) 27) 28) 29) 30)	Player, Team Wentz, Phi. Goff, LA-R Brady, N.E. Stafford, Det. McCown, NY-J A. Smith, K.C. A. Rodgers, G.B. Taylor, Buf. Brees, N.O. Manning, NY-G Cutler, Mia. Ryan, Atl. Brissett, Ind. Flacco, Bal. Prescott, Dal. Glennon, Chi. *Watson, Hou. Cousins, Was. Palmer, Ariz Keenum, Min. Carr, Oak. Dalton, Cin. Hoyer, S.FN.E. Siemian, Den. Roethlisberger, Pit. Wilson, Sea. Bortles, Jac. Rivers, LA-C Winston, T.B. Mariota, Ten.	Att 82 78 83 84 85 77 44 78 73 80 56 63 84 74 43 82 75 73 64 60 72 80 86 78 82 62 67	Comp 54 49 54 49 63 49 52 36 45 49 44 43 47 35 35 42 44 49 32 32	65.9 62.8 65.1 58.3 74.1 63.6 54.5 67.9 67.1 65.0 64.3 58.7 54.8 60.8 63.9 70.7 58.1 59.8 58.7 58.3 58.3 55.0 57.0 57.0 58.3	761 647 712 634 711 549 348 551 557 519 336 472 615 422 291 227 557 552 476 416 283 490 584 502 475 621 400 356	9.28 8.29 8.55 8.36 7.55 8.36 7.13 7.06 7.63 6.49 7.32 5.86 7.10 5.28 6.79 7.36 6.44 6.50 4.72 6.45 6.09 7.57 6.45 5.31	10 7 5 6 5 4 4 5 3 4 4 2 3 4 4 2 5 2 2 2 2 2 1 2 1 2 2 2 2 2 2 2 2 2 2	12.2 9.0 6.0 7.1 5.2 9.1 4.1 5.6 4.8 4.9 7.0 9.7 4.9 7.4 2.7 4.8 7.8 3.6 6.3 3.6 4.8 4.1 5.6 4.8 4.1 5.6 6.6 6.6 6.6 6.6 6.6 6.6 6.6 6.6 6.6	2 1 0 0 3 0 1 2 1 1 1 1 2 1 3 2 1 3 4 1 4 5 2 2 4 2 2 4 2 2 4 2 2 2 4 2 2 2 4 2 2 4 2 2 2 2 2 4 2 2 2 2 2 4 2	2.4 125.1 1.3 113.6 0.0 112.1 0.0 106.0 3.5 103.6 0.0 102.1 2.3 101.3 2.6 98.8 1.4 97.8 1.3 94.7 0.0 92.6 1.6 91.5 1.2 89.1 1.4 88.5 1.4 87.8 4.9 86.5 2.3 86.1 3.7 81.2 2.7 79.4 1.4 76.9 4.2 75.9 6.3 74.7 1.7 74.5 5.6 74.4 6.3 73.1 2.3 71.9 2.6 71.3 4.9 71.2 3.2 63.9 3.0 56.6

NFL	/ LEADING RUSHERS					
Rank	Player, Team	Att	Yards	Avg	Long	TD
1)	*K. Hunt, K.C.	155	800	5.2	69t	4
2)	E. Elliott, Dal.	191	783	4.1	30	7
3)	Bell, Pit.	194				5
4)	Gurley, LA-R	161	686	4.3	36	7
5)	Howard, Chi.	162	662	4.1	53	4
6)	*Fournette, Jac.	130	596	4.6	90t	6
7)	McCoy, Buf.		546			
8)	Ajayi, MiaPhi.		542			
9)			541			
	Gordon, LA-C		526			
	Collins, Bal.	93		5.6		0
	Freeman, Atl.	114		4.5		
	Blount, Phi.	109		4.6		2
14)		124				4
	L. Miller, Hou.		483			2
16)			482			
	Gore, Ind.		455			
	Abdullah, Det.		417			
19)			395			
20)	· · · · · · · · · · · · · · · · · · ·	95		4.1		2
21)		83		4.7		2
22)		106				
23)	*A. Jones, G.B.	67	358	5.3	46t	3
24)	Henry, Ten.	83		4.3		
25)		98		3.6		4
26)		74	354	4.8	33	2
27)	Crowell, Cle.	102	351	3.4	26t	1
28)	Stewart, Car.	121	350	2.9	17	1
29)	Darkwa, NY-G	67	345	5.1	47	1
30)	Newton, Car. (QB)	69		4.9	34	4
31)	Lynch, Oak.	86				4
32)	T. Coleman, Atl.	63		5.0		1
33)	*Kamara, N.O.	52		6.0		
34)	McKinnon, Min.	69	287	4.2	58t	3
35)	*Mixon, Cin.	98	284	2.9	25	2
36)	Ivory, Jac.	77	279	3.6	19	1
	D. Lewis, N.E.	58		4.7		2
37t)	Wilson, Sea. (QB)	46	271	5.9	29	1
39)	*Watson, Hou. (QB)	36	269	7.5		2
40)	Martin, T.B.	73	254	3.5		2
41)	Thompson, Was.	51	251	4.9	61t	2
42)	Murray, Min.	78	249	3.2	35	1
43)	*Foreman, Hou.	61	244	4.0	39	0
44)	Forte, NY-J	57	241	4.2	20	2
45)	*McGuire, NY-J	61	237	3.9	69t	1
46)	Charles, Den.	54	236	4.4	19	1
47)	*Cohen, Chi.	54	228		46	1
48)	Montgomery, G.B.	65	219		11	2
49)	*Mack, Ind.	52	212	4.1	35	2
50)	Wentz, Phi. (QB)	44	211	4.8	24	0

NFL / THIRD-AND-ONE RUSHING	LEADERS		
Rank Player, Team	Att	FD Pct	
1t) Freeman, Atl.	7	7 100.0	
1t) Turbin, Ind.	7	7 100.0	
1t) Allen, Bal.	5	5 100.0	
1t) *K. Hunt, K.C.	5	5 100.0	
1t) Palmer, Ariz	4	4 100.0	
<pre>1t) Brady, N.E.</pre>	3	3 100.0	
1t) D. Johnson, Cle.	3	3 100.0	
<pre>1t) *Kizer, Cle.</pre>	3	3 100.0	
<pre>1t) Stewart, Car.</pre>	3	3 100.0	
1t) Watson, Pit.	3	3 100.0	
<pre>1t) Murray, Min.</pre>	2	2 100.0	
1t) Prescott, Dal.	2	2 100.0	
1t) Rodgers, T.B.	2	2 100.0	
1t) *Watson, Hou.	2	2 100.0	
15) E. Elliott, Dal.	7	6 85.7	
16t) Henry, Ten.	6	5 83.3	
16t) Ivory, Jac.	6	5 83.3	
18t) Ajayi, MiaPhi.	5	4 80.0	
18t) Newton, Car.	5	4 80.0	
18t) A. Smith, K.C.	5	4 80.0	
21t) *Beathard, S.F.	4	3 75.0	
21t) Gore, Ind.	4	3 75.0	
21t) McCoy, Buf.	4	3 75.0	
24t) Charles, Den.	3	2 66.7	
24t) Dalton, Cin.	3	2 66.7	
24t) Ingram, N.O.	3	2 66.7	
24t) *A. Jones, G.B.	3	2 66.7	
24t) Montgomery, G.B.	3	2 66.7	
24t) Rawls, Sea.	3	2 66.7	
30) Howard, Chi.	8	5 62.5	
31) Blount, Phi.	5	3 60.0	
32t) Gurley, LA-R	10	5 50.0	
32t) Gillislee, N.E.	6	3 50.0	
32t) Darkwa, NY-G	4	2 50.0	
32t) *Foreman, Hou.	4	2 50.0	
32t) Gordon, LA-C	4	2 50.0	
37) T. Coleman, Atl.	5	2 40.0	

NFL / LEADERS IN RECEPTIONS

NF.L	/ LEADERS IN RECEPTIONS					
	Player, Team		Yards			
1)	Brown, Pit.	57	835	14.6	51t	3
2)	Landry, Mia.	56	430	7.7	29	4
3)	*McCaffrey, Car. (RB)	54	406	7.5	37	2
	Hopkins, Hou.		692			
4t)	Kelce, K.C. (TE)	51	629	12.3	44	5
6t)	Fitzgerald, Ariz	50	564	11.3	37	3
6t)	Tate, Det.	50	562	11.2	45t	2
6t)	Thomas, N.O.	50	545	10.9	33	2
	Doyle, Ind. (TE)	50	441	8.8	21	2
10)	Baldwin, Sea.	49		11.0		3
11)	Thielen, Min.	48		13.1	45	
	Ju. Jones, Atl.	43	658	15.3	53	1
	Ertz, Phi. (TE)		528		53	6
	De. Thomas, Den.		525			
	White, N.E. (RB)	43			27	
	Hill, K.C.		617			
	Allen, LA-C		548			
	M. Evans, T.B.		532			
	Garcon, S.F.	40		12.5		0
-	Hyde, S.F. (RB)	40		6.7	18	
	Green, Cin.	39	57Q		77t	
	J. Cook, Oak. (TE)		499			
	Allen, Bal. (RB)	39			14	
-	Cooper, Oak.		462			
	Funchess, Car.		443			
	Bryant, Dal.		439		36	4
	Watson, Bal. (TE)	38		6.9		2
	McCoy, Buf. (RB)	38		6.4	21	0
	D. Adams, G.B.	37	404	10.9	41	5
	Walker, Ten. (TE)		395			
	*Kamara, N.O. (RB)		341			
	Crabtree, Oak.		451			
	D. Johnson, Cle. (RB)		324			
	Thompson, Was. (RB)		453			
	Witten, Dal. (TE)		319			
	Bell, Pit. (RB)	35	219	6.3	42	
	Hilton, Ind.	34	702 509	20.6	80t	3
	Gronkowski, N.E. (TE)					
	Jeffery, Phi.	34		14.7		5
	*Engram, NY-G (TE)	34		12.1		4
41t)	Cooks, N.E.	33		17.1	54	3
	M. Jones, Det.	33		15.6	43	5
41t)	Hogan, N.E.	33	438	13.3	47t	5
41t)	Graham, Sea. (TE)	33	328	9.9	33	4
	Cobb, G.B.	33		9.7	46	1
41t)	Seferian-Jenkins, NY-J (TE		221	6.7	27	3
47t)	Benjamin, CarBuf.	32	475	14.8	43	2
47t)	Lee, Jac.	32	438	13.7	45	1
47t)	Brate, T.B. (TE)	32	414	12.9	35	4
47t)	*K. Hunt, K.C. (RB)	32	331	10.3	78t	2
	Rudolph, Min. (TE)	32	271	8.5		3

NFL / RECEIVING YARDAGE LEADERS

	/ RECEIVING YARDAGE LEADERS					
	Player, Team	Yards				
1)	Brown, Pit.				51t	
2)	Hilton, Ind.			20.6	80t	3
3)	Hopkins, Hou.	692			72t	
4)	Ju. Jones, Atl.				53	
	Kelce, K.C. (TE)				44	
	Thielen, Min.				45	
	Hill, K.C.				75t	
	Green, Cin.	578		14.8		4
	Fitzgerald, Ariz	564		11.3		3
	Cooks, N.E.	563		17.1		3
	Tate, Det.	562			45t	2
	Allen, LA-C	548	40	13.7	50	1
L3)	Thomas, N.O.	545			33	2
L4)	Baldwin, Sea.	538	49	11.0	36	3
15)	M. Evans, T.B.	532			41	4
L6)	Ertz, Phi. (TE)	528		12.3		6
L7)	De. Thomas, Den.	525	43	12.2	40	1
18)	M. Jones, Det.	515	33	15.6	43	5
	Gronkowski, N.E. (TE)	509			53t	5
20t)	Garcon, S.F.	500		12.5		0
20t)	Jeffery, Phi.	500			53t	5
22)	J. Cook, Oak. (TE)	499	39	12.8	35	1
23)	Anderson, NY-J	483	31	15.6	69t	4
24)	Ginn, N.O.	480	28	17.1	53	3
25)	Benjamin, CarBuf.	475	32	14.8	43	2
26)	Matthews, Ten.	463	31	14.9	55t	2
	Cooper, Oak.	462	38	12.2	45t	3
	Thompson, Was. (RB)	453		12.9	74	3
29t)	Crabtree, Oak.	451	36	12.5	41t	6
	Woods, LA-R	451	31	14.5	52t	2
	Funchess, Car.	443		11.7	33	3
	Doyle, Ind. (TE)	441		8.8		2
	Bryant, Dal.	439	38	11.6	36	4
	Hogan, N.E.	438			47t	5
	Lee, Jac.	438	32	13.7	45	1
	Landry, Mia.	430			29	
	Agholor, Phi.	428			72t	
	*Smith-Schuster, Pit.	424	24	17.7	97t	4
	Diggs, Min.	422		15.6	59t	4
	Jackson, T.B.	422		15.6	41	2
	Goodwin, S.F.	417		19.0	55	0
42)		415		16.6	48	5
43)	Brate, T.B. (TE)	414		12.9	35	4
44)	*Engram, NY-G (TE)	412		12.1	31	4
45)	*McCaffrey, Car. (RB)	406		7.5	37	2
46)	D. Adams, G.B.	404		10.9	41	5
47)	Walker, Ten. (TE)	395		10.7	25	0
48)	V. Davis, Was. (TE)	384		16.7	69	1
49)	Kearse, NY-J	380		12.3	44	4
50)	Hurns, Jac.	376		13.0	50	2
J J ,		3,0			- 0	_

NFL / THIRD-DOWN RECEIVING LEADERS

NFL ,	/ THIRD-DOWN RECEIVING	LEADERS				
Rank	Player, Team	Rec	Yards	Avg L	ong 1	ΓD
1)	Allen, LA-C	20	316	15.8	50	0
2t)	Tate, Det.	17	248	14.6	45t	1
2t)	Landry, Mia.	17	119	7.0	17	1
	Brown, Pit.	16	229	14.3	51t	1
4t)	Thielen, Min.	16	218	13.6	27	0
6t)	Fitzgerald, Ariz	15	198	13.2	33	0
	Brate, T.B. (TE)	15	180	12.0	26	1
8t)	*Engram, NY-G (TE)	14	145	10.4	26	1
8t)	Baldwin, Sea.	14	137	9.8	27	1
8t)	McCoy, Buf. (RB)	14		7.1		0
11t)	Hilton, Ind.	13	287	22.1	80t	2
11t)	Gronkowski, N.E. (TE)	13	218	16.8	53t	3
11t)	Hurns, Jac.	13	187	14.4	50	1
11t)	Kelce, K.C. (TE)	13		11.9	32	1
11t)	Jeffery, Phi.	13	148	11.4	16	1
	White, N.E. (RB)	13	130	10.0	27	0
11t)	*Taylor, S.F.	13	106	8.2	18	1
	J. Cook, Oak. (TE)	12				0
	Lee, Jac.	12	143			1
	Thomas, N.O.	12			23	0
-	Hogan, N.E.	12				2
	Ertz, Phi. (TE)	12	124			3
	Funchess, Car.	12	112	9.3		1
	Agholor, Phi.	11		22.5		2
	De. Thomas, Den.	11				
	Woods, LA-R	11				
	Amendola, N.E.	11				
	Lockett, Sea.	11	145			0
	D. Johnson, Cle. (RB)	11	133			0
	*McCaffrey, Car. (RB)	11 11	128	11.6	20	0
	Hyde, S.F. (RB)	11	69	6.3	12	0
	Seferian-Jenkins, NY-J				18	2
	*Kamara, N.O. (RB)			4.3		1
	McKinnon, Min. (RB)	11	40	3.6		0
	*Smith-Schuster, Pit.		203	20.3	97t	2
	M. Jones, Det.	10				2
	Thompson, Was. (RB)		163			1
	*Kupp, LA-R	10	160	16.0	28	2
35t)	Ja. Brown, Ariz	10	153	15.3	30	2
35t)	Anderson, NY-J	10	152	15.2	41	1
35t)	Diggs, Min.	10	128	12.8	59t	2
35t)	Hill, K.C.	10	121	12.1	38	0
	Thompson, ChiBuf.	10	120	12.0	27	1
	Kerley, NY-J	10	117	11.7	30	0
35t)	Crabtree, Oak.	10	112	11.2	26t	2
35t)	Cooper, Oak.	10	89	8.9	23	0
	Hooper, Atl. (TE)	9	200	22.2	88t	1
47t)	Benjamin, CarBuf.	9	169	18.8	43	1
	Green, Cin.	9	149	16.6	47	3
	Rudolph, Min. (TE)	9	111	12.3	27	1
	Forte, NY-J (RB)	9	107	11.9	34	0
	Hopkins, Hou.	9	104	11.6	34t	2
	Matthews, Buf.	9	104	11.6	28	0
	Doyle, Ind. (TE)	9	93	10.3	14	1
	Ellington, Ariz (RB)	9	85	9.4	22	0
	Sanu, Atl.	9	85	9.4	16	1
	Crowder, Was.	9	74	8.2	21	0
-,				- / =	•	-

NFL / LE	ADING	SCORERS,	NONKICKERS
----------	-------	----------	------------

MET '	/ LEADING SCORERS, NONKICKER	2					
Rank	Player, Team	TD	Rush	Rec	Ret	X2	Pts
1)	Gurley, LA-R (RB)	10	7	3	0	0	60
2)	E. Elliott, Dal. (RB)	9	7	2	0	0	54
3t)	Gordon, LA-C (RB)	8	4	4	0	0	48
3t)	Hopkins, Hou. (WR)	8	0	8	0	0	48
5t)	*Fournette, Jac. (RB)	7	6	1	0	0	42
5t)	W. Fuller, Hou. (WR)	7	0	7	0	0	42
7t)	Crabtree, Oak. (WR)	6	0	6	0	0	36
	Ertz, Phi. (TE)	6	0	6	0	0	36
	*K. Hunt, K.C. (RB)	6	4	2	0	0	36
7t)	Nelson, G.B. (WR)	6	0	6	0	0	36
11)	Jeffery, Phi. (WR)	5	0	5	0	2	34
	D. Adams, G.B. (WR)	5	0	5	0	0	30
	Agholor, Phi. (WR)	5	0	5	0	0	30
		5					
	Bell, Pit. (RB)		5	0	0	0	30
	*Clement, Phi. (RB)	5	3	2	0	0	30
	Freeman, Atl. (RB)	5	5	0	0	0	30
	Gronkowski, N.E. (TE)	5	0	5	0	0	30
	Hill, K.C. (WR)	5	0	4	1	0	30
	Hogan, N.E. (WR)	5	0	5	0	0	30
	M. Jones, Det. (WR)	5	0	5	0	0	30
12t)	*Kamara, N.O. (RB)	5	3	2	0	0	30
	Kelce, K.C. (TE)	5	0	5	0	0	30
12t)	P. Richardson, Sea. (WR)	5	0	5	0	0	30
12t)	Thompson, Was. (RB)	5	2	3	0	0	30
25)	McKinnon, Min. (RB)	4	3	1	0	1	26
26t)	Anderson, NY-J (WR)	4	0	4	0	0	24
26t)	Beasley, Dal. (WR)	4	0	4	0	0	24
	Benjamin, LA-C (WR)	4	0	3	1	0	24
	Brate, T.B. (TE)	4	0	4	0	0	24
	Bryant, Dal. (WR)	4	0	4	0	0	24
	Diggs, Min. (WR)	4	0	4	0	0	24
	*Engram, NY-G (TE)	4	0	4	0	0	24
	M. Evans, T.B. (WR)	4	0	4	0	0	24
	Gillislee, N.E. (RB)	4	4	0	0	0	24
	Graham, Sea. (TE)	4	0	4	0	0	24
	Green, Cin. (WR)	4	0	4	0	0	24
	Howard, Chi. (RB)	4	4	0	0	0	
	Hyde, S.F. (RB)	4	4	0	0	0	24
	-						24
26t)	Ingram, N.O. (RB)	4	4	0	0	0	24
	Kearse, NY-J (WR)	4	0	4	0	0	24
	Landry, Mia. (WR)	4	0	4	0	0	24
	Lewis, Jac. (TE)	4	0	4	0	0	24
	Lynch, Oak. (RB)	4	4	0	0	0	24
	L. Miller, Hou. (RB)	4	2	2	0	0	24
	Newton, Car. (QB)	4	4	0	0	0	24
	Prescott, Dal. (QB)	4	4	0	0	0	24
	*Smith-Schuster, Pit. (WR)	4	0	4	0	0	24
26t)	Stills, Mia. (WR)	4	0	4	0	0	24
49t)	Baldwin, Sea. (WR)	3	0	3	0	1	20
49t)	Blount, Phi. (RB)	3	2	1	0	1	20
49t)	Cooks, N.E. (WR)	3	0	3	0	1	20

WEEK 9 / THROUGH MONDAY, NOVEMBER 6, 2017

Rank	Player, Team	PAT	FG	Pct	Long	Pts
1)	Zuerlein, LA-R	27/27	24/25	.960	56	99
2)	Gostkowski, N.E.	20/21	20/23	.870	58	80
3)	Succop, Ten.	16/17	21/23	.913		79
4t)	*Elliott, CinPhi.	24/27	17/20	.850	61	75
4t)	Forbath, Min.		21/22			75
6t)	Gano, Car.	15/16	19/20	.950	48	72
6t)	Prater, Det.	18/18	18/21	.857	58	72
8)	Lutz, N.O.		16/20		50	71
9)	*Butker, CarK.C.	13/13	19/20			70
10)		•	18/20			
11)			17/20			68
	Hauschka, Buf.		16/18		56	66
	Catanzaro, NY-J		15/19			65
	Gould, S.F.	11/12	18/20	.900	52	65
15)		13/15	17/18	.944		
16)	Bryant, Atl.		15/18			62
17)	Tavecchio, Oak.		12/14			58
18)	Fairbairn, Hou.		11/12	.917	50	55
19)	McManus, Den.		13/18			54
20)	•		12/16			53
21)	Dawson, Ariz		12/18			
22)	Myers, Jac.		11/15			48
23)			8/10			
24)	Hopkins, Was.	12/13	9/11	.818	48	39
25)			8/10			38
	Bailey, Dal.		7/ 7			
	Rosas, NY-G		8/12			
28)	- ·		9/10			
29)			7/11			
30)	·		7/11			
31)	Folk, T.B.	7/ 9		.545		
32)		12/12		1.000		
33)		5/5		1.000		20
34)	Nugent, Dal.	7/ 7		.800	48	19
	*Koo, LA-C	9/9		.500		
	Novak, LA-C	9/9		.600		18
	*Rose, Was.	6/ 7		.800		
38)	4 ,		4/ 5			
39)	2 .	1/ 2		1.000		
40)		2/ 3				_
41)	*Koehn, Cin.	1/ 1	0/0			1

Rank	Player, Team	TB
1)	Zuerlein, LA-R	44
2)	Gano, Car.	39
3)	*Elliott, CinPhi.	34
4)	Fairbairn, Hou.	33
5t)	Catanzaro, NY-J	31
5t)	Lutz, N.O.	31
5t)	Pinion, S.F.	31
5t)	Tavecchio, Oak.	31
9t)	*Butker, CarK.C.	30
9t)	Tucker, Bal.	30

NFL / TOUCHBACKS ON KICKOFFS

11t) *Sanchez, Ind. 28 11t) Succop, Ten. 28 13) Bosher, Atl. 27 14) Myers, Jac.15) Boswell, Pit. 26 25

16) Crosby, G.B. 24 17t) Forbath, Min. 17t) McManus, Den. 23 23 19) Hauschka, Buf. 21

20 20 20t) Hopkins, Was. 20t) Walsh, Sea. 22t) Dawson, Ariz 19 19 18 22t) *Gonzalez, Cle. 22t) Gostkowski, N.E.

25) Bailey, Dal. 26) Bullock, Cin. 27t) Locke, Det. 17 16 27t) Rosas, NY-G 16 15

29) Barth, Chi. 30t) Folk, T.B. 13 13 30t) Parkey, Mia. 32t) *Rose, Was. 10 10 32t) Santos, K.C. 8

34) *Koo, LA-C 35t) P. Murray, T.B. 7 35t) Nugent, Dal. 37) Martin, Det. 38) Prater, Det. 7

39t) Lambo, Jac. 39t) Novak, LA-C 3 3 41t) Heath, Dal.

41t) Sturgis, Phi.

43t) *Koehn, Cin.

43t) Morstead, N.O.

NFL / MOST YARDS FROM SCRIMMAGE

			Total		Rus	shine	त	Rece	eivir	ng
Rank	Player, Team	Yards	Att+Rec	Avg	Yards	Att	Avg	Yards	Rec	Avg
1)	*K. Hunt, K.C. (RB)	1131	187	6.0	800	155	5.2	331		10.3
2)	Gurley, LA-R (RB)	1024	190	5.4	686	161	4.3	338	29	11.7
3)	E. Elliott, Dal. (RB)	993	210	4.7	783	191	4.1	210	19	11.1
4)	Bell, Pit. (RB)	979	229	4.3	760	194	3.9	219	35	6.3
5)	Brown, Pit. (WR)	835	57	14.6	0	0		835	57	14.6
6)	McCoy, Buf. (RB)	788	187	4.2	546	149	3.7	242	38	6.4
7)	Hyde, S.F. (RB)	762		4.6		124	4.0	268	40	6.7
8)	Gordon, LA-C (RB)	761	161	4.7		131	4.0	235	30	7.8
9)	Howard, Chi. (RB)	740	176	4.2	662	162	4.1	78	14	5.6
10)	Ingram, N.O. (RB)	733	154	4.8	541	123	4.4	192	31	6.2
11)	*Fournette, Jac. (RB)	732	145	5.0		130	4.6	136	15	9.1
12)	L. Miller, Hou. (RB)	711	150	4.7		129	3.7	228	21	10.9
13)	Thompson, Was. (RB)	704	86	8.2	251	51	4.9	453	35	12.9
14)	Hilton, Ind. (WR)	702	34	20.6	0	0		702		20.6
15)	Hopkins, Hou. (WR)	692		13.6	0	0		692		13.6
16)	Ju. Jones, Atl. (WR)	658		15.3	0	0		658		15.3
17)	*Kamara, N.O. (RB)	652	89	7.3	311	52	6.0	341	37	9.2
18)	Freeman, Atl. (RB)	649	133	4.9	512	114	4.5	137	19	7.2
19)	Hill, K.C. (WR)	648	53	12.2	31	13	2.4	617	40	15.4
20)	Thielen, Min. (WR)	638		13.0	11	1	11.0	627		13.1
21)	Kelce, K.C. (TE)	636		12.0	7	2	3.5	629		12.3
22)	Ajayi, MiaPhi. (RB)	609	160	3.8	542	146	3.7	67	14	4.8
23)	Gore, Ind. (RB)	600	144			127		145	17	8.5
24)	*McCaffrey, Car. (RB)	589	118	5.0	183	64	2.9	406	54	7.5
25)	Green, Cin. (WR)	578		14.8	0	0		578	39	14.8
	C. Anderson, Den. (RB)	573	128	4.5	482	116	4.2	91	12	7.6
	Cooks, N.E. (WR)	573		15.9	10	3	3.3	563	33	17.1
28)	Tate, Det. (WR)	571		10.8	9	3	3.0	562	50	11.2
29)	Allen, Bal. (RB)	566	145	3.9		106	3.6	189	39	4.8
30)	Fitzgerald, Ariz (WR)	564		11.3	0	0		564	50	11.3
31)	Collins, Bal. (RB)	554		5.8	521	93	5.6	33		11.0
32)	Allen, LA-C (WR)	548	40	13.7	0	0		548	40	13.7
33)	Thomas, N.O. (WR)	545	50	10.9	0	0		545		10.9
34)	Baldwin, Sea. (WR)	535	50	10.7	-3	1	-3.0	538	49	11.0
35)	M. Evans, T.B. (WR)	532		13.3	0	0		532		13.3
36)	Powell, NY-J (RB)	530	101	5.2	390	83	4.7	140	18	7.8
37)	Blount, Phi. (RB)	529	113	4.7	504	109	4.6	25	4	6.3
38)	Ertz, Phi. (TE)	528	43	12.3	0	0		528	43	12.3
39)	De. Thomas, Den. (WR)	525		12.2	0	0		525		12.2
40)	Murray, Ten. (RB)	516	114	4.5	391	95	4.1	125	19	6.6
41)	M. Jones, Det. (WR)	515	33	15.6	0	0		515	33	15.6
42)	T. Coleman, Atl. (RB)	514	79	6.5	316	63	5.0	198		12.4
43)	Crowell, Cle. (RB)	513	119	4.3		102	3.4	162	17	9.5
44)	Ginn, N.O. (WR)	512		16.0	32	4	8.0	480	28	17.1
45)	Gronkowski, N.E. (TE)	509		15.0	0	0		509		15.0
46)	Abdullah, Det. (RB)	505	136	3.7	417	122	3.4	88	14	6.3
	Garcon, S.F. (WR)	500		12.5	0	0		500		12.5
	Jeffery, Phi. (WR)	500		14.7	0	0		500		14.7
	D. Johnson, Cle. (RB)	500	70	7.1	176	34	5.2	324	36	9.0
50)	J. Cook, Oak. (TE)	499	39	12.8	0	0		499	39	12.8

NFL	/	LEADERS	ΙN	FIRST	DOWNS

NF.L	/ LEADERS IN FIRST DOWNS			
Rank	Player, Team	Rush	Rec	Tot
1)	Bell, Pit. (RB)	45	10	55
2t)	E. Elliott, Dal. (RB)	45	4	49
2t)	Gurley, LA-R (RB)			49
4)	*K. Hunt, K.C. (RB)	31	14	45
5)	Freeman, Atl. (RB)	32	8	40
6)	Gordon, LA-C (RB)	26	13	39
7t)	Hopkins, Hou. (WR)	0	38	38
7t)	Howard, Chi. (RB)	36	2	38
	Kelce, K.C. (TE)	2	36	38
7t)	McCoy, Buf. (RB)	26		
11)	L. Miller, Hou. (RB)	25	12	37
	Allen, Bal. (RB)	23	13	36
	Brown, Pit. (WR)	0		36
	Hyde, S.F. (RB)	23		35
	Ingram, N.O. (RB)			34
	*Kamara, N.O. (RB)			33
	*McCaffrey, Car. (RB)			33
	Allen, LA-C (WR)	0		31
	M. Evans, T.B. (WR)	0	31	31
	Fitzgerald, Ariz (WR)	0	31 31	31
	Ju. Jones, Atl. (WR)	0	31	31
	Thomas, N.O. (WR)	0	31	31
	Ajayi, MiaPhi. (RB)			30
	Landry, Mia. (WR)			30
	Thielen, Min. (WR)	1	29	30
	Ertz, Phi. (TE)	0	29	29
	*Fournette, Jac. (RB)		5	
	Newton, Car. (QB)	28	0	28
28t)	De. Thomas, Den. (WR)	0	28	28
30t)	Bryant, Dal. (WR)	0	27	27
30t)	Thompson, Was. (RB)	8	19	27
32t)	J. Cook, Oak. (TE)	0	26	26
32t)	Gore, Ind. (RB)	20	6	26
32t)	Gronkowski, N.E. (TE)	0	26	26
32t)	Hill, K.C. (WR)	1	25	26
36t)	Baldwin, Sea. (WR)	0	25	25
36t)	Crabtree, Oak. (WR)		25	25
	Crowell, Cle. (RB)	16	9	25
36t)	Garcon, S.F. (WR)	0	25	25
	Green, Cin. (WR)	0	25	25
36t)	Jeffery, Phi. (WR)	0	25	25
36t)	D. Johnson, Cle. (RB)	10	15	25
36t)	Lee, Jac. (WR)	1	24	25
36t)	*Mixon, Cin. (RB)	18	7	25
36t)	Nelson, G.B. (WR)	0	25	25
36t)	Stewart, Car. (RB)	23	2	25
36t)	Tate, Det. (WR)	0	25	25
48t)	Abdullah, Det. (RB)	18		24
48t)	C. Anderson, Den. (RB)	22	2	24
	Cooks, N.E. (WR)	1	23	24
48t)	Hilton, Ind. (WR)	0	24	24

NFL / LEADING PUNTERS

NF.L	/ LEADING PUNTERS												
										Opp	Ret	In	Net
Rank	Player, Team		Yards	_	_	TB	Blk	Dwn		Ret			Avg
1)	Kern, Ten.	38			51.5	3	0	2	8				46.6
2)	King, Oak.	37			50.3	2	0	4	4				45.5
3)	Lechler, Hou.	45			50.2	1	0	5	4				42.6
4)	Kaser, LA-C	41	2035		49.6	5	0	4	4				41.6
5)	Colquitt, Cle.	41	2021	67	49.3	0	1	6	1	26	248	13	42.2
6)	O'Donnell, Chi.	44	2119	69	48.2	5	0	3	5	21	273	16	39.7
7)	Morstead, N.O.	27	1300	68	48.1	2	0	4	2	12	137	13	41.6
8)	Huber, Cin.	42	2003	61	47.7	2	0	8	3	21	268	18	40.4
9)	Palardy, Car.	38	1803	60	47.4	3	0	5	5	13	77	14	43.8
10)	Hekker, LA-R	27	1273	67	47.1	1	0	5	5	11	41	15	44.9
11)	Edwards, NY-J	47	2207	70	47.0	3	0	5	4	23	173	19	42.0
12)	D. Jones, Phi.	34	1586	59	46.6	3	0	5	4	16	133	9	41.0
13)	Lee, Ariz	42	1953	60	46.5	2	0	6	3	26	315	10	38.0
14)	Koch, Bal.	48	2214	67	46.1	2	0	9	11	20	191	19	41.3
15)	Schmidt, Buf.	41	1889	60	46.1	4	0	3	2	20	112	15	41.4
16)	*Vogel, G.B.	35	1598	62	45.7	0	0	5	4	14	55	12	44.1
17)	*Sanchez, Ind.	50	2272	61	45.4	1	1	7	12	13	69	18	42.8
18)	Dixon, Den.	36	1635	55	45.4	1	0	6	2	16	174	9	40.0
19)	Locke, Det.	27	1222	54	45.3	0	0	2	3	11	82	11	42.2
20)	Wing, NY-G	45	2036	66	45.2	5	1	7	4	21	274	8	36.1
21)	*Haack, Mia.	46	2081	64	45.2	3	0	8	4	19	148	13	40.7
22)	Bosher, Atl.	26	1166	62	44.8	0	0	2	3	11	70	11	42.2
23)	Pinion, S.F.	52	2328	59	44.8	1	0	8	6	21	54	22	43.3
24)	Nortman, Jac.	36	1609	62	44.7	2	1	2	9	9	100	14	39.7
25)	Colquitt, K.C.	38	1696	63	44.6	4	0	5	2	14	83	18	40.3
26)	Way, Was.	37	1636	62	44.2	3	0	3	2	17	153	14	38.5
27)	Ryan, Sea.	44	1934	64	44.0	2	0	9	5	19	125	17	40.2
28)	C. Jones, Dal.	31	1352	62	43.6	1	0	3	5	12	54	18	41.2
29)	Anger, T.B.	35	1523	62	43.5	2	1	5	3	12	78	15	39.0
30)	R. Allen, N.E.	31	1338	60	43.2	2	0	6	3	16	90	11	39.0
31)	Berry, Pit.	34			42.4	2	0	3	6	12			37.5
32)	Quigley, Min.	34	1399	55	41.1	0	0	1	6	10	43	14	39.9
	_												

NFL / LEADING PUNTERS, NET AVERAGE

NF.L	/ LEADING PUNTERS, N	ET	AVER	AGE										
				<u></u>							Opp	Ret	In	Net
Rank	Player, Team		No	Yards	Lg	Avg	TB	Blk	Dwn	OB	Ret	Yds	20	Avg
1)	Kern, Ten.		38	1957	71	51.5	3	0	2	8	20	127	15	46.6
2)	King, Oak.		37	1861	65	50.3	2	0	4	4	21			45.5
3)	Hekker, LA-R		27	1273	67	47.1	1	0	5	5	11	41	15	44.9
4)	*Vogel, G.B.		35	1598	62	45.7	0	0	5	4	14	55	12	44.1
5)	Palardy, Car.		38	1803	60	47.4	3	0	5	5	13	77	14	43.8
6)	Pinion, S.F.		52	2328	59	44.8	1	0	8	6	21	54	22	43.3
7)	*Sanchez, Ind.		50			45.4	1	1	7	12	13	69	18	42.8
8)	Lechler, Hou.		45	2257	68	50.2	1	0	5	4	26	321	18	42.6
9)	Locke, Det.		27	1222	54	45.3	0	0	2	3	11	82	11	42.2
10)	Colquitt, Cle.		41	2021	67	49.3	0	1	6	1	26	248	13	42.2
11)	Bosher, Atl.		26	1166	62	44.8	0	0	2	3	11	70	11	42.2
12)	Edwards, NY-J		47	2207	70	47.0	3	0	5	4	23	173	19	42.0
13)	Morstead, N.O.		27	1300	68	48.1	2	0	4	2	12	137	13	41.6
14)	Kaser, LA-C		41	2035	69	49.6	5	0	4	4	26	231	14	41.6
15)	Schmidt, Buf.		41	1889	60	46.1	4	0	3	2	20	112	15	41.4
16)	Koch, Bal.		48	2214	67	46.1	2	0	9	11	20	191	19	41.3
17)	C. Jones, Dal.		31	1352	62	43.6	1	0	3	5	12	54	18	41.2
18)	D. Jones, Phi.		34	1586	59	46.6	3	0	5	4	16	133	9	41.0
19)	*Haack, Mia.		46	2081	64	45.2	3	0	8	4	19	148	13	40.7
20)	Huber, Cin.		42	2003	61	47.7	2	0	8	3	21	268	18	40.4
21)	Colquitt, K.C.		38	1696	63	44.6	4	0	5	2	14	83	18	40.3
22)	Ryan, Sea.		44	1934	64	44.0	2	0	9	5	19	125	17	40.2
23)	Dixon, Den.		36	1635	55	45.4	1	0	6	2	16	174	9	40.0
24)	Quigley, Min.		34	1399	55	41.1	0	0	1	6	10	43	14	39.9
25)	Nortman, Jac.		36	1609	62	44.7	2	1	2	9	9	100	14	39.7
26)	O'Donnell, Chi.		44	2119	69	48.2	5	0	3	5	21	273	16	39.7
27)	Anger, T.B.		35	1523	62	43.5	2	1	5	3	12	78	15	39.0
28)	R. Allen, N.E.		31	1338	60	43.2	2	0	6	3	16	90	11	39.0
29)	Way, Was.		37	1636	62	44.2	3	0	3	2	17	153	14	38.5
30)	Lee, Ariz		42	1953	60	46.5	2	0	6	3	26	315	10	38.0
31)	Berry, Pit.		34	1440	62	42.4	2	0	3	6	12	125	12	37.5
32)	Wing, NY-G		45	2036	66	45.2	5	1	7	4	21	274	8	36.1

	NFL	/	PUNT	RETURN	LEADERS
--	-----	---	------	--------	---------

1) *Agnew, Det. 15 8 291 19.4 88t 2 2) Campanaro, Bal. 14 7 193 13.8 77t 1 3) Barner, Phi. 16 6 183 11.4 76 0 4) Tate, Buf. 10 0 113 11.3 40 0 5) Amendola, N.E. 14 7 157 11.2 40 0 6) Sherels, Min. 16 13 173 10.8 46 0 7) *Jackson, Ten. 16 4 170 10.6 46 0 8) Hill, K.C. 15 6 152 10.1 82t 1 9) *Taylor, S.F. 17 10 167 9.8 39 0 10) *McKenzie, Den. 19 4 186 9.8 44 0 11) Benjamin, LA-C 16 13 156 9.8 65t 1 12) Reedy, T.B. 11 7 95 8.6 17 0
3) Barner, Phi. 16 6 183 11.4 76 0 4) Tate, Buf. 10 0 113 11.3 40 0 5) Amendola, N.E. 14 7 157 11.2 40 0 6) Sherels, Min. 16 13 173 10.8 46 0 7) *Jackson, Ten. 16 4 170 10.6 46 0 8) Hill, K.C. 15 6 152 10.1 82t 1 9) *Taylor, S.F. 17 10 167 9.8 39 0 10) *McKenzie, Den. 19 4 186 9.8 44 0 11) Benjamin, LA-C 16 13 156 9.8 65t 1
4) Tate, Buf. 10 0 113 11.3 40 0 5) Amendola, N.E. 14 7 157 11.2 40 0 6) Sherels, Min. 16 13 173 10.8 46 0 7) *Jackson, Ten. 16 4 170 10.6 46 0 8) Hill, K.C. 15 6 152 10.1 82t 1 9) *Taylor, S.F. 17 10 167 9.8 39 0 10) *McKenzie, Den. 19 4 186 9.8 44 0 11) Benjamin, LA-C 16 13 156 9.8 65t 1
5) Amendola, N.E. 14 7 157 11.2 40 0 6) Sherels, Min. 16 13 173 10.8 46 0 7) *Jackson, Ten. 16 4 170 10.6 46 0 8) Hill, K.C. 15 6 152 10.1 82t 1 9) *Taylor, S.F. 17 10 167 9.8 39 0 10) *McKenzie, Den. 19 4 186 9.8 44 0 11) Benjamin, LA-C 16 13 156 9.8 65t 1
6) Sherels, Min. 16 13 173 10.8 46 0 7) *Jackson, Ten. 16 4 170 10.6 46 0 8) Hill, K.C. 15 6 152 10.1 82t 1 9) *Taylor, S.F. 17 10 167 9.8 39 0 10) *McKenzie, Den. 19 4 186 9.8 44 0 11) Benjamin, LA-C 16 13 156 9.8 65t 1
7) *Jackson, Ten. 16 4 170 10.6 46 0 8) Hill, K.C. 15 6 152 10.1 82t 1 9) *Taylor, S.F. 17 10 167 9.8 39 0 10) *McKenzie, Den. 19 4 186 9.8 44 0 11) Benjamin, LA-C 16 13 156 9.8 65t 1
8) Hill, K.C. 15 6 152 10.1 82t 1 9) *Taylor, S.F. 17 10 167 9.8 39 0 10) *McKenzie, Den. 19 4 186 9.8 44 0 11) Benjamin, LA-C 16 13 156 9.8 65t 1
9) *Taylor, S.F. 17 10 167 9.8 39 0 10) *McKenzie, Den. 19 4 186 9.8 44 0 11) Benjamin, LA-C 16 13 156 9.8 65t 1
10) *McKenzie, Den. 19 4 186 9.8 44 0 11) Benjamin, LA-C 16 13 156 9.8 65t 1
11) Benjamin, LA-C 16 13 156 9.8 65t 1
12) Doody TD 11 7 05 0 6 17 0
12) Reedy, T.B. 11 7 95 8.6 17 0
13) Roberts, Atl. 12 8 99 8.3 27 0
14) *Cohen, Chi. 17 7 135 7.9 21 0
15) Erickson, Cin. 24 8 187 7.8 29 0
16) *McCaffrey, Car. 18 8 130 7.2 25 0
17) Lockett, Sea. 20 11 139 7.0 21 0
18) *Peppers, Cle. 17 7 109 6.4 25 0
19) *Switzer, Dal. 13 6 81 6.2 21 0
20t) Ginn, N.O. 14 12 84 6.0 17 0
20t) Grant, Mia. 14 6 84 6.0 14 0
22) Richard, Oak. 16 6 87 5.4 13 0
23) Kerley, NY-J 16 9 85 5.3 15 0
24) Bray, Ind. 17 8 90 5.3 20 0
25) Crowder, Was. 13 9 68 5.2 18 0
26) Austin, LA-R 12 1 53 4.4 12 0
27) K. Williams, Ariz 11 15 47 4.3 9 0

NFL / KICKOFF RETURN LEADERS

Rank	Player, Team	Ret	Yards	Avg	Long	TD
1)	Cooper, LA-R	16	494	30.9	103t	1
2)	Patterson, Oak.	13	401	30.8	49	0
3)	A. Hunt, K.C.	13	341	26.2	42	0
4)	McKinnon, Min.	12	312	26.0	39	0
5)	D. Lewis, N.E.	11	266	24.2	71	0
6)	Bray, Ind.	18	430	23.9	60	0
7)	Davis, G.B.	11	247	22.5	29	0
8)	Erickson, Cin.	18	398	22.1	41	0
9)	Lockett, Sea.	12	263	21.9	43	0
10)	K. Williams, Ariz	14	292	20.9	28	0
11)	Thompson, ChiBuf.	11	229	20.8	29	0
12)	*Jackson, Ten.	10	204	20.4	48	0
13)	*Bolden, S.F.	15	301	20.1	34	0
14)	Roberts, Atl.	17	339	19.9	61	0

NFL / LEADERS IN INTERCEPTIONS

NFL /	/ LEADERS IN INTERCEPTIONS					
Rank	Player, Team	Int	Yards	Avg	Long	TD
1)	Byard, Ten.	6	100	16.7	33	0
2)	Hyde, Buf.	5	64	12.8	37	0
3t)	Gipson, Jac.	3	76	25.3	67	0
	*Hooker, Ind.	3	73	24.3	32	0
	Peters, K.C.	3		21.0		0
	Quin, Det.	3		20.7		1
	McCourty, Cle.	3		19.7		1
	Carr, Bal.	3		19.0		0
	Mills, Phi.	3		17.7		1
	Slay, Det.	3		17.3		
	Vaccaro, N.O.	3		13.7		
	Bethea, Ariz	3		12.3		
	Randall, G.B.	3		11.7		
	Smith, Min.	3		8.3		
	Weddle, Bal.	3		8.0		
	Robinson, Phi.	3		5.7	17	0
3+1	Fuller, Was.	3	3	1.0	3	0
	Thomas, Sea.	2		48.5		
	Mosley, Bal.	2		47.0		
	Joseph, Hou.	2		42.5		
	Joyner, LA-R	2		29.0		
	J. Smith, Bal.	2		29.0		1
	Robey-Coleman, LA-R	2		28.0		0
	McLeod, Phi.	2		27.0		0
	*Lattimore, N.O.	2		26.0		1
	*Maye, NY-J	2		22.0		0
	Adams, Car.	2		21.0		0
	T. Johnson, LA-R	2		19.5		
	Smith, Jac.	2		15.0		
		2		14.5		
	Armstrong, S.F.	2				
	*Cole, Hou.			14.0		1
	Melvin, Ind.	2		14.0		0
	Kuechly, Car.	2		11.5		
	Waynes, Min.	2		10.5		0
	Sherman, Sea.	2		10.0		0
	Bouye, Jac.	2		9.5		
	Ramsey, Jac.	2		8.0		
	Jones, Mia.	2			15	
	Barron, LA-R	2	14		10	0
	Brooks, NY-J	2	13		13	0
	Poyer, Buf.	2	13	6.5	13	0
	Webb, Bal.	2	10	5.0	10	0
	*Douglas, Phi.	2	7	3.5	7	0
	Hal, Hou.	2	3	1.5	3	0
	Shazier, Pit.	2	2	1.0	2	0
	Mitchell, K.C.	2	0	0.0	0	0
18t)	M. Butler, N.E.	2	-1	-0.5	1	0

	/ LEADERS IN SACKS	
	Player, Team	Sacks
1)	Campbell, Jac. (DE)	11.0
2)	Lawrence, Dal. (DE)	10.5
3)	Griffen, Min. (DE)	10.0
4)	Jones, Ariz (LB)	9.0
5t)	Bosa, LA-C (DE)	8.5
5t)	Ingram, LA-C (LB)	8.5
7)	Miller, Den. (LB)	8.0
8t)	Houston, K.C. (LB)	7.5
8t)	Peppers, Car. (DE)	7.5
10t)	Hicks, Chi. (DE)	7.0
	Jordan, N.O. (DE)	7.0
12t)	Addison, Car. (DE)	6.5
	Bennett, Sea. (DE)	6.5
12t)	Ngakoue, Jac. (DE)	6.5
15t)	Irving, Dal. (DT)	6.0
15t)	Kerrigan, Was. (LB)	6.0
15t)	Wake, Mia. (DE)	6.0
	Fowler, Jac. (DE)	5.5
18t)	Suggs, Bal. (LB)	5.5
	Atkins, Cin. (DT)	5.0
	Clowney, Hou. (LB)	5.0
	Floyd, Chi. (LB)	5.0
20t)	B. Graham, Phi. (DE)	5.0
20t)	Heyward, Pit. (DE)	5.0
20t)	McCain, LA-C (DE)	5.0
	Morgan, Ten. (LB)	5.0
	Zettel, Det. (DE)	5.0
	Clark, Sea. (DE)	4.5
	Cox, Phi. (DT)	4.5
	*Lawson, Cin. (DE)	4.5
	Mack, Oak. (DE)	4.5
	Pierre-Paul, NY-G (DE)	
-	Sheard, Ind. (LB)	4.5
	Smith, Was. (LB)	4.5
	Ansah, Det. (DE)	4.0
	Barwin, LA-R (LB)	4.0
	Beasley, Atl. (LB)	4.0
	Crawford, Dal. (DE)	4.0
	Donald, LA-R (DE)	4.0
	*Garrett, Cle. (DE)	4.0
	Jackson, Jac. (DT)	4.0
	Longacre, LA-R (LB)	4.0
	McPhee, Chi. (LB)	4.0
	Perry, G.B. (LB)	4.0
	Short, Car. (DT)	4.0
	*Watt, Pit. (LB)	4.0
	Williams, Pit. (LB)	4.0
	Davis, NY-J (LB)	3.5
	Dumervil, S.F. (DE) Edwards, Oak. (DE)	3.5
	T. Flowers, N.E. (DE)	3.5 3.5
	I. Flowers, N.E. (DE) Ioannidis, Was. (DT)	3.5
	Jones, K.C. (DE)	3.5
	Okafor, N.O. (DE)	3.5
	Suh, Mia. (DT)	3.5
	Van Noy, N.E. (LB)	3.5
100)		3.3

WEEK 9 / THROUGH MONDAY, NOVEMBER 6, 2017

NFL	/ FUMBLE RECOVERIES			
Rank	Player, Team	TotRec	OffRec	DefRec
1t)	McCown, NY-J	5	5	0
1t)		5	5	0
3t)	Brissett, Ind.	4	4	0
3t)	Flacco, Bal.	4	4	0
3t)	Wilson, Sea.	4	4	0
6t)	Brees, N.O.	3	3	0
6t)	Cousins, Was.	3	3	0
6t)	David, T.B.	3	0	3
6t)	Glennon, Chi.	3	3	0
6t)	Manning, NY-G	3	3	0
6t)	A. Smith, K.C.	3	3	0
6t)	Wentz, Phi.	3	3	0
	*Adams, NY-J	2	0	2
13t)	Andrews, N.E.	2	2	0
13t)	Apple, NY-G	2	0	2
	Benjamin, LA-C	2	2	0
	Burns, Pit.	2	0	2
	Campanaro, Bal.	2	2	0
13t)	Clowney, Hou.	2	0	2
	Cowser, Oak.	2	0	2
	Erickson, Cin.	2	2	0
	Ginn, N.O.	2	2	0
13t)	Havenstein, LA-R	2	2	0
13t)	Hill, K.C.	2	2	0
13t)	Jones, Mia.	2	0	2
	Lawrence, Dal.	2	0	2
13t)	*McKenzie, Den.	2	2	0
13t)	Mingo, Ind.	2	0	2
13t)	C. Moore, Bal.	2	2	0
13t)	Newton, Car.	2	2	0
13t)	Palmer, Ariz	2	2	0
13t)	Pierce, Bal.	2	0	2
13t)	Raymond, NY-J-NY-G	2	2	0
13t)	Reed, Was.	2	2	0
13t)	Richard, Oak.	2	2	0
13t)	Roberts, Atl.	2	2	0
13t)	Rollins, G.B.	2	0	2
	*Trubisky, Chi.	2	2	0
	Trufant, Atl.	2	0	2
	*White, Buf.	2	0	2
	Whitehead, Det.	2	0	2

Rank	Player, Team	Ret	Yards	Avg	Long	TD
1t)	McCown, NY-J	5	0	0.0	0	0
1t)	Winston, T.B.	5	0	0.0	0	0
3t)	Brissett, Ind.	4	0	0.0	0	0
3t)	Flacco, Bal.	4	0	0.0	0	0
3t)	Wilson, Sea.	4	0	0.0	0	0
6t)	Brees, N.O.	3	0	0.0	0	0
6t)	Cousins, Was.	3	0	0.0	0	0
6t)	Glennon, Chi.	3	0	0.0	0	0
6t)	Manning, NY-G	3	0	0.0	0	0
6t)	A. Smith, K.C.	3	0	0.0	0	0
6t)	Wentz, Phi.	3	0	0.0	0	0
12t)	Andrews, N.E.	2	0	0.0	0	0
12t)	Benjamin, LA-C	2	0	0.0	0	0
12t)	Campanaro, Bal.	2	0	0.0	0	0
12t)	Erickson, Cin.	2	0	0.0	0	0
12t)	Ginn, N.O.	2	0	0.0	0	0
12t)	Havenstein, LA-R	2	0	0.0	0	0
12t)	Hill, K.C.	2	0	0.0	0	0
12t)	*McKenzie, Den.	2	0	0.0	0	0
12t)	C. Moore, Bal.	2	0	0.0	0t	1
12t)	Newton, Car.	2	0	0.0	0	0
12t)	Palmer, Ariz	2	0	0.0	0	0
12t)	Raymond, NY-J-NY-G	2	0	0.0	0	0
12t)	Richard, Oak.	2	0	0.0	0	0
12t)	Roberts, Atl.	2	0	0.0	0	0
12t)	*Trubisky, Chi.	2	0	0.0	0	0
12t)	Reed, Was.	2	-2	-1.0	0	0

NFL / DEFENSIVE FUMBLE RECOVERIES

Rank	Player, Team	Ret	Yards	Avg	Long	TD
1)	David, T.B.	3	21	7.0	21t	1
2t)	Clowney, Hou.	2	71	35.5	49	1
2t)	*White, Buf.	2	52	26.0	52t	1
2t)	Jones, Mia.	2	38	19.0	38t	1
2t)	Trufant, Atl.	2	15	7.5	15t	1
2t)	Whitehead, Det.	2	5	2.5	5	0
2t)	*Adams, NY-J	2	0	0.0	0	0
2t)	Apple, NY-G	2	0	0.0	0	0
2t)	Burns, Pit.	2	0	0.0	0	0
2t)	Cowser, Oak.	2	0	0.0	0	0
2t)	Lawrence, Dal.	2	0	0.0	0	0
2t)	Mingo, Ind.	2	0	0.0	0	0
2t)	Pierce, Bal.	2	0	0.0	0	0
2t)	Rollins, G.B.	2	0	0.0	0	0

Team/Offense Rank (Within League)

															29		
															27		
															22		25
															9		94
															18		
															32		
															12		
															24		
															3		
_															4		
															15		
															17		
CHI	29	27	9	10	32	28	26	23	30t	23	12t	18	11	2	26	27	29t
CAR	21	26	15	27	24	22	30	19	15	2	21t	22	19	σ	2	24	4
ATL	9	7	13	4	9	4	20	σ	10t	14	25	16	25	19	10	17	18
ARI	15	19	31	31	2	16	23	18	16	20	16	32	21	13	30	26	27t
	s/G	TYds/P	g/g	Avg	i/G	Avg	Int	/PP	뛾	Eff	Eff	Avg	Avg	LA V	LAV	Å∰,	%
	ř	ř	ñ	'7	ŭ	ΤÑ	$\overline{}$	۲)	~			-		Ċ	ᇋ	m	ť'n
5			RYds/G												NpntAv		
L TEN	20	17	10	∞	27	19	22	15	26t	28	12t	∞	28	П	1	11t	∞
PIT	10 20	13 17	17 10	26 8	9 27	6 19	28 22	3 15	12t 26t	18 28	21t 12t	29 8	32 28	30 1	31 1	20 11t	9t 8
OAK PIT	19 10 20	10 13 17	26 17 10	16 26 8	15 9 27	14 6 19	19 28 22	7 3 15	22 12t 26t	12 18 28	20 21t 12t	28 29 8	6t 32 28	2 30 1	2 31 1	15 20 11t	15t 9t 8
NYJ OAK PIT	22 19 10 20	18 10 13 17	18 26 17 10	15 16 26 8	25 15 9 27	20 14 6 19	18 19 28 22	27 7 3 15	29 22 12t 26t	16 12 18 28	3t 20 21t 12t	25t 28 29 8	24 6t 32 28	11 2 30 1	11 2 31 1	18 15 20 11t	24 15t 9t 8
NE NYJ OAK PIT	1 22 19 10 20	5 18 10 13 17	16 18 26 17 10	21 15 16 26 8	1 25 15 9 27	3 20 14 6 19	1 18 19 28 22	16 27 7 3 15	1 29 22 12t 26t	3 16 12 18 28	6t 3t 20 21t 12t	6 25t 28 29 8	6t 24 6t 32 28	29 11 2 30 1	28 11 2 31 1	7 18 15 20 11t	13t 24 15t 9t 8
MIA NE NYJ OAK PIT	31 1 22 19 10 20	32 5 18 10 13 17	30 16 18 26 17 10	29 21 15 16 26 8	29 1 25 15 9 27	29 3 20 14 6 19	25 1 18 19 28 22	11 16 27 7 3 15	26t 1 29 22 12t 26t	31 3 16 12 18 28	26 6t 3t 20 21t 12t	23 6 25t 28 29 8	12 6t 24 6t 32 28	18 29 11 2 30 1	19 28 11 2 31 1	32 7 18 15 20 11t	9t 13t 24 15t 9t 8
LAC MIA NE NYJ OAK PIT	17 31 1 22 19 10 20	11 32 5 18 10 13 17	25 30 16 18 26 17 10	19 29 21 15 16 26 8	12 29 1 25 15 9 27	12 29 3 20 14 6 19	13 25 1 18 19 28 22	5 11 16 27 7 3 15	17t 26t 1 29 22 12t 26t	24 31 3 16 12 18 28	12t 26 6t 3t 20 21t 12t	10 23 6 25t 28 29 8	29 12 6t 24 6t 32 28	4 18 29 11 2 30 1	13 19 28 11 2 31 1	22t 32 7 18 15 20 11t	32 9t 13t 24 15t 9t 8
KC LAC MIA NE NYJ OAK PIT	7 17 31 1 22 19 10 20	1 11 32 5 18 10 13 17	12 25 30 16 18 26 17 10	3 19 29 21 15 16 26 8	8 12 29 1 25 15 9 27	5 12 29 3 20 14 6 19	2 13 25 1 18 19 28 22	20 5 11 16 27 7 3 15	14 17t 26t 1 29 22 12t 26t	9 24 31 3 16 12 18 28	29t 12t 26 6t 3t 20 21t 12t	17 10 23 6 25t 28 29 8	8 29 12 6t 24 6t 32 28	21 4 18 29 11 2 30 1	21 13 19 28 11 2 31 1	5 22t 32 7 18 15 20 11t	2 32 9t 13t 24 15t 9t 8
JAX KC LAC MIA NE NYJ OAK PIT	9 7 17 31 1 22 19 10 20	12 1 11 32 5 18 10 13 17	1 12 25 30 16 18 26 17 10	2 3 19 29 21 15 16 26 8	26 8 12 29 1 25 15 9 27	15 5 12 29 3 20 14 6 19	14 2 13 25 1 18 19 28 22	8 20 5 11 16 27 7 3 15	5t 14 17t 26t 1 29 22 12t 26t	10 9 24 31 3 16 12 18 28	3t 29t 12t 26 6t 3t 20 21t 12t	3t 17 10 23 6 25t 28 29 8	23 8 29 12 6t 24 6t 32 28	28 21 4 18 29 11 2 30 1	25 21 13 19 28 11 2 31 1	8t 5 22t 32 7 18 15 20 11t	20t 2 32 9t 13t 24 15t 9t 8
IND JAX KC LAC MIA NE NYJ OAK PIT	25 9 7 17 31 1 22 19 10 20	24 12 1 11 32 5 18 10 13 17	20 1 12 25 30 16 18 26 17 10	28 2 3 19 29 21 15 16 26 8	23 26 8 12 29 1 25 15 9 27	23 15 5 12 29 3 20 14 6 19	12 14 2 13 25 1 18 19 28 22	32 8 20 5 11 16 27 7 3 15	28 5t 14 17t 26t 1 29 22 12t 26t	17 10 9 24 31 3 16 12 18 28	29t 3t 29t 12t 26 6t 3t 20 21t 12t	31 3t 17 10 23 6 25t 28 29 8	9 23 8 29 12 6t 24 6t 32 28	22 28 21 4 18 29 11 2 30 1	7 25 21 13 19 28 11 2 31 1	25 8t 5 22t 32 7 18 15 20 11t	5 20t 2 32 9t 13t 24 15t 9t 8
HOU IND JAX KC LAC MIA NE NYJ OAK PIT	12 25 9 7 17 31 1 22 19 10 20	16 24 12 1 11 32 5 18 10 13 17	4 20 1 12 25 30 16 18 26 17 10	6 28 2 3 19 29 21 15 16 26 8	16 23 26 8 12 29 1 25 15 9 27	18 23 15 5 12 29 3 20 14 6 19	24 12 14 2 13 25 1 18 19 28 22	30 32 8 20 5 11 16 27 7 3 15	3 28 5t 14 17t 26t 1 29 22 12t 26t	26 17 10 9 24 31 3 16 12 18 28	6t 29t 3t 29t 12t 26 6t 3t 20 21t 12t	7 31 3t 17 10 23 6 25t 28 29 8	13 9 23 8 29 12 6t 24 6t 32 28	3 22 28 21 4 18 29 11 2 30 1	8 7 25 21 13 19 28 11 2 31 1	3 25 8t 5 22t 32 7 18 15 20 11t	6t 5 20t 2 32 9t 13t 24 15t 9t 8
DEN HOU IND JAX KC LAC MIA NE NYJ OAK PIT	18 12 25 9 7 17 31 1 22 19 10 20	22 16 24 12 1 11 32 5 18 10 13 17	14 4 20 1 12 25 30 16 18 26 17 10	14 6 28 2 3 19 29 21 15 16 26 8	19 16 23 26 8 12 29 1 25 15 9 27	25 18 23 15 5 12 29 3 20 14 6 19	31 24 12 14 2 13 25 1 18 19 28 22	28 30 32 8 20 5 11 16 27 7 3 15	17t 3 28 5t 14 17t 26t 1 29 22 12t 26t	19 26 17 10 9 24 31 3 16 12 18 28	27t 6t 29t 3t 29t 12t 26 6t 3t 20 21t 12t	9 7 31 3t 17 10 23 6 25t 28 29 8	5 13 9 23 8 29 12 6t 24 6t 32 28	17 3 22 28 21 4 18 29 11 2 30 1	23 8 7 25 21 13 19 28 11 2 31 1	22t 3 25 8t 5 22t 32 7 18 15 20 11t	26 6t 5 20t 2 32 9t 13t 24 15t 9t 8
CLE DEN HOU IND JAX KC LAC MIA NE NYJ OAK PIT	27 18 12 25 9 7 17 31 1 22 19 10 20	30 22 16 24 12 1 11 32 5 18 10 13 17	23 14 4 20 1 12 25 30 16 18 26 17 10	17 14 6 28 2 3 19 29 21 15 16 26 8	22 19 16 23 26 8 12 29 1 25 15 9 27	30 25 18 23 15 5 12 29 3 20 14 6 19	32 31 24 12 14 2 13 25 1 18 19 28 22	17 28 30 32 8 20 5 11 16 27 7 3 15	17t 17t 3 28 5t 14 17t 26t 1 29 22 12t 26t	32 19 26 17 10 9 24 31 3 16 12 18 28	11 27t 6t 29t 3t 29t 12t 26 6t 3t 20 21t 12t	25t 9 7 31 3t 17 10 23 6 25t 28 29 8	3 5 13 9 23 8 29 12 6t 24 6t 32 28	7 17 3 22 28 21 4 18 29 11 2 30 1	9 23 8 7 25 21 13 19 28 11 2 31 1	31 22t 3 25 8t 5 22t 32 7 18 15 20 11t	29t 26 6t 5 20t 2 32 9t 13t 24 15t 9t 8
CIN CLE DEN HOU IND JAX KC LAC MIA NE NYJ OAK PIT	27 18 12 25 9 7 17 31 1 22 19 10 20	30 22 16 24 12 1 11 32 5 18 10 13 17	23 14 4 20 1 12 25 30 16 18 26 17 10	17 14 6 28 2 3 19 29 21 15 16 26 8	22 19 16 23 26 8 12 29 1 25 15 9 27	30 25 18 23 15 5 12 29 3 20 14 6 19	32 31 24 12 14 2 13 25 1 18 19 28 22	17 28 30 32 8 20 5 11 16 27 7 3 15	17t 17t 3 28 5t 14 17t 26t 1 29 22 12t 26t	32 19 26 17 10 9 24 31 3 16 12 18 28	11 27t 6t 29t 3t 29t 12t 26 6t 3t 20 21t 12t	25t 9 7 31 3t 17 10 23 6 25t 28 29 8	3 5 13 9 23 8 29 12 6t 24 6t 32 28	7 17 3 22 28 21 4 18 29 11 2 30 1	23 8 7 25 21 13 19 28 11 2 31 1	31 22t 3 25 8t 5 22t 32 7 18 15 20 11t	29t 26 6t 5 20t 2 32 9t 13t 24 15t 9t 8
BUF CIN CLE DEN HOU IND JAX KC LAC MIA NE NYJ OAK PIT	26 32 27 18 12 25 9 7 17 31 1 22 19 10 20	28 25 30 22 16 24 12 1 11 32 5 18 10 13 17	11 32 23 14 4 20 1 12 25 30 16 18 26 17 10	24 32 17 14 6 28 2 3 19 29 21 15 16 26 8	30 28 22 19 16 23 26 8 12 29 1 25 15 9 27	24 21 30 25 18 23 15 5 12 29 3 20 14 6 19	3 29 32 31 24 12 14 2 13 25 1 18 19 28 22	31 29 17 28 30 32 8 20 5 11 16 27 7 3 15	25 32 17t 17t 3 28 5t 14 17t 26t 1 29 22 12t 26t	8 29 32 19 26 17 10 9 24 31 3 16 12 18 28	24 18t 11 27t 6t 29t 3t 29t 12t 26 6t 3t 20 21t 12t	12 11 25t 9 7 31 3t 17 10 23 6 25t 28 29 8	10 14 3 5 13 9 23 8 29 12 6t 24 6t 32 28	15 8 7 17 3 22 28 21 4 18 29 11 2 30 1	9 23 8 7 25 21 13 19 28 11 2 31 1	16 28t 31 22t 3 25 8t 5 22t 32 7 18 15 20 11t	12 20t 29t 26 6t 5 20t 2 32 9t 13t 24 15t 9t 8

Opponent/Defense Rank (Within League)

WAS	18	20	16	22	16	18	σ	12	17	19t	26t	21	2t	12	24	24	2
ΙB	28	29	22	16	30	32	25	32	28t	32	1	13	18t	26	26	25t	10
											12t						16t
											26t						29
											15						18t
											9						7
٠.											14						∞
_											26t						
_											23						
gg	25	24	23	15	20	26	17	27	27	27	32	3	26	7	12	22	13t
DET	21	25	9	9	27	24	Ŋ	22	15t	11t	9 t	16	12	19	П	20	9
DAL	14	14	12	25	15	9	28	9	24	24	17t	വ	22	18	22	15	12
CHI	∞	10	13	13	11	15	26	7	11	13	26t	31	29	31	31	13	26
											9t				28	4	18t
ATL	12	11	18	23	10	σ	31	17	21	15	31	12	11	29	20	14	24
ARI	23	15	11	7	24	17	14	20	19t	30	17t	28	10	9	27	27	30t
	g/G	3/P	g/G	Avg	i/G	PasAvg	Int	/PP	뙲	댎	ΕÉÉ	Avg	Avg	tAv	tAv	₽,	%
	$\mathbf{r}^{\mathbf{r}}$	TYds,	RYds/G	RshAvg	PsYd/G	Pas	Hq:	Sac/PP	10/0	30	4D	PR.		Gpnt	Npnt	Pts,	Ë
TEN	17 TYd	٠.	-	_	_				1D/	3Д	4D	PR	쫎	Gbn	Npn	23 Pts,	30t FG
•		<u>ი</u>	10	4	18	16	10	31	28t 1D/	9t 3D	25 4D	11 PR	32 KR	32 Gpn	30 Npn		16t 30t FG
PIT	Ŋ	5	14 10 1	26 4 1	2 18	2 16	13 10	3t 31	3 28t 1D/	4 9t 3D	7 25 4D	24 11 PR	17 32 KR	4 32 Gpn	17 30 Npn	7	
OAK PIT	26 5	28 5 9	21 14 10 I	17 26 4 1	22 2 18 1	29 2 16	32 13 10	29t 3t 31	14 3 28t 1D/	29 4 9t 3D	25 4D	14 24 11 PR	18t 17 32 KR	11 4 32 Gpn	18t 17 30 Npn	21 2	13t
NYJ OAK PIT	24 26 5	22 28 5 9 3	24 21 14 10 I	21 17 26 4 1	19 22 2 18 1	19 29 2 16	12 32 13 10	23 29t 3t 31	25 14 3 28t 1D/	17 29 4 9t 3D	21t 7 25 4D	17 14 24 11 PR	21 18t 17 32 KR	15 11 4 32 Gpn	21 18t 17 30 Npn	18 21 2	2 13t
NE NYJ OAK PIT	32 24 26 5	32 22 28 5 9	25 24 21 14 10 I	32 21 17 26 4 1	32 19 22 2 18 1	31 19 29 2 16	19 12 32 13 10	26 23 29t 3t 31	30 25 14 3 28t 1D/	18 17 29 4 9t 3D	4t 21t 7 25 4D	8 17 14 24 11 PR	6 21 18t 17 32 KR	17 15 11 4 32 Gpn	10 21 18t 17 30 Npn	16t 18 21 2	1 2 13t
MIA NE NYJ OAK PIT	10 32 24 26 5	21 32 22 28 5 9 7	7 25 24 21 14 10 1	9 32 21 17 26 4 1	14 32 19 22 2 18 1	22 31 19 29 2 16	29 19 12 32 13 10	18 26 23 29t 3t 31	12t 30 25 14 3 28t 1D/	11t 18 17 29 4 9t 3D	20 4t 21t 7 25 4D	18 8 17 14 24 11 PR	9 6 21 18t 17 32 KR	28 17 15 11 4 32 Gpn	32 10 21 18t 17 30 Npn	16t 16t 18 21 2	3t 1 2 13t
LAC MIA NE NYJ OAK PIT	19 10 32 24 26 5	16 21 32 22 28 5 9 7	31 7 25 24 21 14 10 1	28 9 32 21 17 26 4 1	8 14 32 19 22 2 18 1	7 22 31 19 29 2 16	23 29 19 12 32 13 10	3t 18 26 23 29t 3t 31	19t 12t 30 25 14 3 28t 1D/	25 11t 18 17 29 4 9t 3D	12t 20 4t 21t 7 25 4D	20 18 8 17 14 24 11 PR	31 9 6 21 18t 17 32 KR	21 28 17 15 11 4 32 Gpn	11 32 10 21 18t 17 30 Npn	7t 16t 16t 18 21 2	13t 3t 1 2 13t
KC LAC MIA NE NYJ OAK PIT	29 19 10 32 24 26 5	30 16 21 32 22 28 5 9 7	30 31 7 25 24 21 14 10 1	30 28 9 32 21 17 26 4 1	28 8 14 32 19 22 2 18 1	23 7 22 31 19 29 2 16	16 23 29 19 12 32 13 10	21 3t 18 26 23 29t 3t 31 8	32 19t 12t 30 25 14 3 28t 1D/	22 25 11t 18 17 29 4 9t 3D	8 12t 20 4t 21t 7 25 4D	10 20 18 8 17 14 24 11 PR	8 31 9 6 21 18t 17 32 KR	3 21 28 17 15 11 4 32 Gpn	2 11 32 10 21 18t 17 30 Npn	19 7t 16t 16t 18 21 2	9 13t 3t 1 2 13t
JAX KC LAC MIA NE NYJ OAK PIT	3 29 19 10 32 24 26 5	1 30 16 21 32 22 28 5 9 7	27 30 31 7 25 24 21 14 10 1	31 30 28 9 32 21 17 26 4 1	1 28 8 14 32 19 22 2 18 1	1 23 7 22 31 19 29 2 16	2 16 23 29 19 12 32 13 10	1 21 3t 18 26 23 29t 3t 31	4 32 19t 12t 30 25 14 3 28t 1D/	9t 22 25 11t 18 17 29 4 9t 3D	21t 8 12t 20 4t 21t 7 25 4D	26 10 20 18 8 17 14 24 11 PR	27 8 31 9 6 21 18t 17 32 KR	9 3 21 28 17 15 11 4 32 Gpn	14 2 11 32 10 21 18t 17 30 Npn	1 19 7t 16t 16t 18 21 2	25 9 13t 3t 1 2 13t
IND JAX KC LAC MIA NE NYJ OAK PIT	31 3 29 19 10 32 24 26 5	31 1 30 16 21 32 22 28 5 9 3	17 27 30 31 7 25 24 21 14 10 1	18 31 30 28 9 32 21 17 26 4 1	31 1 28 8 14 32 19 22 2 18 1	30 1 23 7 22 31 19 29 2 16	18 2 16 23 29 19 12 32 13 10	24 1 21 3t 18 26 23 29t 3t 31 ;	26 4 32 19t 12t 30 25 14 3 28t 1D/	26 9t 22 25 11t 18 17 29 4 9t 3D	4t 21t 8 12t 20 4t 21t 7 25 4D	6 26 10 20 18 8 17 14 24 11 PR	2t 27 8 31 9 6 21 18t 17 32 KR	27 9 3 21 28 17 15 11 4 32 Gpn	29 14 2 11 32 10 21 18t 17 30 Npn	32 1 19 7t 16t 16t 18 21 2	25 9 13t 3t 1 2 13t
HOU IND JAX KC LAC MIA NE NYJ OAK PIT	20 31 3 29 19 10 32 24 26 5	26 31 1 30 16 21 32 22 28 5 9 3	9 17 27 30 31 7 25 24 21 14 10 1	10 18 31 30 28 9 32 21 17 26 4 1	21 31 1 28 8 14 32 19 22 2 18 1	27 30 1 23 7 22 31 19 29 2 16	7 18 2 16 23 29 19 12 32 13 10	13 24 1 21 3t 18 26 23 29t 3t 31	9 26 4 32 19t 12t 30 25 14 3 28t 1D/	7 26 9t 22 25 11t 18 17 29 4 9t 3D	24 4t 21t 8 12t 20 4t 21t 7 25 4D	29 6 26 10 20 18 8 17 14 24 11 PR	24 2t 27 8 31 9 6 21 18t 17 32 KR	23 27 9 3 21 28 17 15 11 4 32 Gpn	13 29 14 2 11 32 10 21 18t 17 30 Npn	30 32 1 19 7t 16t 16t 18 21 2	27 11 25 9 13t 3t 1 2 13t
DEN HOU IND JAX KC LAC MIA NE NYJ OAK PIT	2 20 31 3 29 19 10 32 24 26 5	4 26 31 1 30 16 21 32 22 28 5 9 3	5 9 17 27 30 31 7 25 24 21 14 10 1	2 10 18 31 30 28 9 32 21 17 26 4 1	4 21 31 1 28 8 14 32 19 22 2 18 1	12 27 30 1 23 7 22 31 19 29 2 16	20 7 18 2 16 23 29 19 12 32 13 10	15 13 24 1 21 3t 18 26 23 29t 3t 31 3	2 9 26 4 32 19t 12t 30 25 14 3 28t 1D/	1 7 26 9t 22 25 11t 18 17 29 4 9t 3D	26t 24 4t 21t 8 12t 20 4t 21t 7 25 4D	25 29 6 26 10 20 18 8 17 14 24 11 PR	14 24 2t 27 8 31 9 6 21 18t 17 32 KR	30 23 27 9 3 21 28 17 15 11 4 32 Gpn	16 13 29 14 2 11 32 10 21 18t 17 30 Npn	25t 30 32 1 19 7t 16t 16t 18 21 2	21 27 11 25 9 13t 3t 1 2 13t
CLE DEN HOU IND JAX KC LAC MIA NE NYJ OAK PIT '	9 2 20 31 3 29 19 10 32 24 26 5	8 4 26 31 1 30 16 21 32 22 28 5 9 7	4 5 9 17 27 30 31 7 25 24 21 14 10 1	1 2 10 18 31 30 28 9 32 21 17 26 4 1	17 4 21 31 1 28 8 14 32 19 22 2 18 1	21 12 27 30 1 23 7 22 31 19 29 2 16	22 20 7 18 2 16 23 29 19 12 32 13 10	19 15 13 24 1 21 3t 18 26 23 29t 3t 31 ;	18 2 9 26 4 32 19t 12t 30 25 14 3 28t 1D/	16 1 7 26 9t 22 25 11t 18 17 29 4 9t 3D	12t 26t 24 4t 21t 8 12t 20 4t 21t 7 25 4D	22 25 29 6 26 10 20 18 8 17 14 24 11 PR	1 14 24 2t 27 8 31 9 6 21 18t 17 32 KR	22 30 23 27 9 3 21 28 17 15 11 4 32 Gpn	23 16 13 29 14 2 11 32 10 21 18t 17 30 Npn	28 25t 30 32 1 19 7t 16t 16t 18 21 2	21 27 11 25 9 13t 3t 1 2 13t
CIN CLE DEN HOU IND JAX KC LAC MIA NE NYJ OAK PIT	6 9 2 20 31 3 29 19 10 32 24 26 5	3 8 4 26 31 1 30 16 21 32 22 28 5 9 3	20 4 5 9 17 27 30 31 7 25 24 21 14 10 1	12 1 2 10 18 31 30 28 9 32 21 17 26 4 1	5 17 4 21 31 1 28 8 14 32 19 22 2 18 1	4 21 12 27 30 1 23 7 22 31 19 29 2 16	24 22 20 7 18 2 16 23 29 19 12 32 13 10	10 19 15 13 24 1 21 3t 18 26 23 29t 3t 31 a	15t 18 2 9 26 4 32 19t 12t 30 25 14 3 28t 1D/	21 16 1 7 26 9t 22 25 11t 18 17 29 4 9t 3D	1t 12t 26t 24 4t 21t 8 12t 20 4t 21t 7 25 4D	30 22 25 29 6 26 10 20 18 8 17 14 24 11 PR	13 1 14 24 2t 27 8 31 9 6 21 18t 17 32 KR	14 22 30 23 27 9 3 21 28 17 15 11 4 32 Gpn	5 23 16 13 29 14 2 11 32 10 21 18t 17 30 Npn	11 28 25t 30 32 1 19 7t 16t 16t 18 21 2	28 18t 21 27 11 25 9 13t 3t 1 2 13t
BUF CIN CLE DEN HOU IND JAX KC LAC MIA NE NYJ OAK PIT	22 6 9 2 20 31 3 29 19 10 32 24 26 5	18 3 8 4 26 31 1 30 16 21 32 22 28 5 9 7	8 20 4 5 9 17 27 30 31 7 25 24 21 14 10 1	11 12 1 2 10 18 31 30 28 9 32 21 17 26 4 1	26 5 17 4 21 31 1 28 8 14 32 19 22 2 18 1	20 4 21 12 27 30 1 23 7 22 31 19 29 2 16	4 24 22 20 7 18 2 16 23 29 19 12 32 13 10	28 10 19 15 13 24 1 21 3t 18 26 23 29t 3t 31 3	22t 15t 18 2 9 26 4 32 19t 12t 30 25 14 3 28t 1D/	19t 21 16 1 7 26 9t 22 25 11t 18 17 29 4 9t 3D	9t 1t 12t 26t 24 4t 21t 8 12t 20 4t 21t 7 25 4D	7 30 22 25 29 6 26 10 20 18 8 17 14 24 11 PR	20 13 1 14 24 2t 27 8 31 9 6 21 18t 17 32 KR	1 14 22 30 23 27 9 3 21 28 17 15 11 4 32 Gpn	3 5 23 16 13 29 14 2 11 32 10 21 18t 17 30 Npn	5t 11 28 25t 30 32 1 19 7t 16t 16t 18 21 2	30t 28 18t 21 27 11 25 9 13t 3t 1 2 13t