

Sunday, October 29, 2017 | 1:00 p.m. | FOX | MetLife Stadium

ATLANTA FALCONS






Contents | Schedule



TABLE OF CONTENTS

	_
Contents Schedule	
Game Notes	
Probable Starters	4
Game Preview	5
Matchup History	6
Connections	7
Quote Database	9
By The Numbers	13
Team Notes	14
Todd Bowles	18
Coaching Capsules	20
Building the Jets	25
Roster Breakdown	
Hometown Breakdown	27
Personnel Moves	28
Offensive Statistics	31
Defensive Statistics	32
The Last Time	33
Supplemental Statistics	36
Player Participation	
Roster Experience	
Roster Position	
Roster Depth Chart	48
Roster Alphabetical	
Roster Numerical	



PRES	EASO	N SCHEDULE	2-2
1 08 12	Saturday	Tennessee Titans	W , 7-3
2 08 19	Saturday	Detroit Lions	L, 6-16
3 08 26	Saturday	New York Giants	L, 31-32
4 08 31	Thursday	Philadelphia Eagles	W , 16-10
SEAS	ION SC	HEDULE	3-4
09 10	Sunday	Buffalo Bills	L, 12-21
2 09 17	Sunday	Oakland Raiders	L, 20-45
3 09 24	Sunday	Miami Dolphins	W , 20-6
4 10 01	Sunday	Jacksonville Jaguars	W , 23-20 (OT)
5 10 08	Sunday	Cleveland Browns	W, 17-14
3 10 15	Sunday	New England Patriots	L , 17-24
7 10 22	Sunday	Miami Dolphins	L, 28-31
3 10 29	Sunday	Atlanta Falcons	1:00 p.m. FOX
9 11 02	Thursday	Buffalo Bills	8:25 p.m. NFLN
0 11 12	Sunday	Tampa Bay Buccaneers	1:00 p.m. CBS
11			BYE WEEK
2 11 26	Sunday	Carolina Panthers	1:00 p.m. FOX
13 12 03	Sunday	Kansas City Chiefs	1:00 p.m. CBS
14 12 10	Sunday	Denver Broncos	4:05 p.m. CBS
15 12 17	Sunday	New Orleans Saints	1:00 p.m. CBS
16 12 24	Sunday	Los Angeles Chargers	1:00 p.m. CBS
17 12 31	Sunday	New England Patriots	1:00 p.m. CBS
	HOME	ROA	\D



JETS

HEADLINES

RUSHING DEFENSE: Since Week Three, the Jets rushing defense has limited opposing running backs to just 3.42 yards per carry, the sixth-lowest average in the NFL during that span. Additionally, the Jets are the only team in the league to only allow one carry over 11 yards in that span - a 16-yard run by Isaiah Crowell at CLV (10/8).

Rushing Defense against Running Backs (Since Week Three)

Team	Games	Att/Gm	Yds/Gm	Avg.
PHI	5	14.0	35.8	2.56
CLV	5	25.6	66.4	2.59
DEN	4	23.5	77.8	3.31
MIN	5	19.8	65.8	3.32
TEN	5	23.8	79.6	3.34
NYJ	5	24.0	82.0	3.42

JOSH McCOWN: After seven games, QB **Josh McCown** has completed 69.2% of his passes (153-of-221), which ranks second-best in franchise history among all quarterbacks with at least 100 attempts during the first seven games of a season.

New York Jote Completion Det Jeedere (First Cover Comes)

New York Jets Completion Pct. Leaders (First Seven Games)					
Player	Year	Att.	Cmp.	Pct.	
Chad Pennington	2002	131	91	69.5	
Josh McCown	2017	221	153	69.2	
Ken O'Brien	1987	117	76	65.0	
Boomer Esiason	1993	209	134	64.1	
Ken O'Brien	1986	181	116	64.1	

DEMARIO DAVIS: Since returning to the Jets in the offseason, LB **Demario Davis** leads the team in both tackles (76) and sacks (2.5) and ranks third on the team with four tackles for loss.

2017 New York Jets Defensive Players			
Player	Tackles	Sacks	TFL
Demario Davis	76	2.5	4
Darron Lee	56	1.0	5
Jamal Adams	34	2.0	3
David Bass	19	2.0	3
Josh Martin	15	1.5	5

COMMUNICATIONS CONTACTS

Department Social Med	ia on Twitter Instagram:@NYJetsPR
Department Email:	. <u>newyorkjets-mediarelations@jets.nfl.com</u>
Eric Gelfand	. <u>egelfand@jets.nfl.com</u> [973] 549-4577
Bruce Speight	. <u>bspeight@jets.nfl.com</u> [973] 549-4690
Jared Winley	. jwinley@jets.nfl.com[973] 549-4683
Meghan Gilmore	. mgilmore@jets.nfl.com[973] 549-4684
Nikolaos Filis	. <u>nfilis@jets.nfl.com</u> [973] 549-4857
Danielle Bonnett	. <u>dbonnett@jets.nfl.com</u> [973] 549-4685
Andrew Devlin	. <u>adevlin@jets.nfl.com</u> [973] 549-4685
Pat Eichner	. <u>peichner@jets.nfl.com</u> [973] 549-4685
Ben Kessler	. <u>bkessler@jets.nfl.com</u> [973] 549-4685

JETS

LUPUS RESEARCH ALLIANCE

The New York Jets and Lupus Research Alliance will host Lupus Awareness Day this Sunday, October 29th. The organization is deeply committed to supporting the Lupus Research Alliance, a national voluntary health organization.

The Lupus Research Alliance's mission is to find better treatments and ultimately prevent and cure systemic lupus erythematosus (SLE, or lupus), a debilitating autoimmune disease, by supporting the most promising and innovative lupus biomedical research. Collectively to date, the organization has committed over \$173 million to lupus research projects at the most prestigious universities, medical schools and hospitals throughout the world. Born from the merger of three organizations with a common belief in the potential for science to overcome lupus, the Lupus Research Alliance is at the forefront of driving innovative research that can make a difference for people living with the prototypical autoimmune disease.

With that shared conviction, the Board of Directors promises to cover all administrative and operating costs of the organization, ensuring that 100% of all donations go directly to funding research programs in order to realize our vision of a world free of lupus. Since 2001, the New York Jets have increased awareness of lupus and helped raise much needed funding for research through the Walk with Us to Cure Lupus program, proceeds from the annual New York Jets Kickoff Luncheon and other events in the tri-state area.

GAME AT A GLANCE

All-Time Record vs. ATL:5-6All-Time Record vs. ATL (Home):2-3				
Last Time vs. ATL: W, 30-28 at ATL (10/				
HC Experience	Overall W/L	Postseason		
3rd Season	18-21	0-0		
3rd Season	22-16	2-1		
BRC	ADCAST C	OVERAGE		
	cord vs. ATL (Hor s. ATL: HC Experience 3rd Season 3rd Season	cord vs. ATL (Home): 5. ATL: W, 30-28 at HC Experience Overall W/L 3rd Season 18-21		

Television: FOX	
Play-by-play: Sam Rosen	Analyst: Ronde Barber
Sideline: Kristina Pink	
Producer: Barry Landis	Director: Scott Katz
Jets Radio: 98.7 FM WEPN (ESPN	Radio)
Play-by-play: Bob Wischusen	Analyst: Marty Lyons
Producer: Joe Loughran	
Pre- and Post-Game: Greg Buttle an	d Don La Greca
Pre-Game: Erik Coleman	
Jets En Español Radio: ESPN De	eportes Nueva York 1050 AM
Play-by-play: Clemson Smith-Muñiz	Analyst: Oscar Benitez

National Radio: Westwood One Play-by-play: John Sadak Producer: Howard Deneroff

Jets Radio Network: WCHR - 105.7FM - Ocean, NJ; WHTK - 107.3FM/1280AM - Rochester, NY; WTMM - 104.5FM - Albany, NY

Analyst: Ross Tucker

MetLife Stadium

Jers

Jers



METLIFE STADIUM AT A GLANCE

Venue Size:	2.1 million square feet
Capacity:	82,500, capability for 90,000 for non-football major events
Surface:	Synthetic Turf; UBU Sports, Speed SM-5
Suites:	222; on four separate levels
Suite Capacity:	16-24 seats
Club Seating Capacity:	10,000 seats
Clubs:	EY Coaches Club, Commissioner's Club, MetLife 50 Club, Toyota Club, Touchdown Club
Suite Designer:	David Rockwell Group
Parking:	More than 28,000 spaces
Transportation:	MetLife Stadium is easily accessible by NJ TRANSIT train on game days. Fans throughout the tri-state area connect through Secaucus and arrive at the Meadowlands Rail Station, located steps away from the Stadium entrance.
Architects:	360 Architects, Ewing Cole, David Rockwell and Bruce Mau Designs
Food Service/ Merchandise Partner:	Delaware North (Sportservice)

AWARDS & ACCOLADES

- Named "Venue of the Year 2017" at The StadiumBusiness Awards in Dublin, Ireland.
- Must-play for many acts and has played host to multiple Top Worldwide tours including Bruce Springsteen and the E Street Band (2016), Taylor Swift (2015), One Direction (2014), Bon Jovi (2010, 2013) and U2 (2011) Pollstar.
- Recipient of the 2011 and 2014 Facility of Merit for Safety and Security Award (nominated by the NFL) by the National Center for Spectator Sports Safety and Security (NCS4) at The University of Southern Mississippi. Also received the 2014 Venue Excellence Award from the International Association of Venue Managers (IAVM).
- First NFL stadium to receive SAFETY Act certification by the US Department of Homeland Security (December 2013)
- Ranked No. 1 in 2011 for safety by Security magazine's "Security 500" in the Arenas/Stadiums/Leagues/Entertainment division.
- Awarded Super Bowl XLVIII by the NFL in May 2010, marking the first time the Game has been awarded to an outdoor, coldweather stadium.
- "Outstanding Achievement in Recycling" New Jersey Department of Environmental Protection (2010).
- Named "Greenest Stadium" in the NFL (2009) by The EPA (U.S. Environmental Protection Agency).
- Earned FIFA's highest ratings during technical inspection.





OFFENSI	DEFENSE
WR 11 Robby Anderson 2nd Seaso	n DL 92 Leonard Williams 3rd Seasor
Started all seven games this season, recording 21 receptions for a team-leading 33 yards. Has tallied 13 receptions over 25 yards since 2016, tied for 12th in the NF including a career-long 69-yard touchdown reception in the victory vs. MIA (9/24).	L, lead of nine quarterback hits. Last season (2016), selected to the Pro Bowl and name Curtis Martin Team MVP after totaling career marks in both tackles and sacks.
LT 68 Kelvin Beachum 6th Seaso	
n his first season with the Jets (2017), has started all seven games, helping block for DB Josh McCown, who ranks second in the NFL in completion percentage (69.2).	17 contests (13 starts) as part of a run defense that has held their opponent to unde
LG 77 James Carpenter 7th Seaso Has not missed a snap this season, playing 2,533 of a possible 2,586 offensive snap	
ince joining the Jets in 2015 as an unrestricted FA. This season, is part of a unit th	
locked for an offense that totaled 256 rushing yards vs. JAX (10/1), the Jets most sine 77 vs. MIA (12/01/14).	
C 76 Wesley Johnson 4th Seaso	
las started in all seven games this season after starting eight of the last nine contes ast season. Helped block for a passing offense that threw for 354 yards vs. NE (10/15 G 67 Brian Winters 5th Seaso	5). Four (10/1) and Five (10/8) due to injury. Has recorded a team-high 5.0 tackles for loss
Former third-round selection by the Jets (2013) who has started in six-of-seven game	
his season as part of a unit blocking for a pass offense that is tied for fourth in the NF with 15 passing plays over 25 yards. RT 72 Brandon Shell 2nd Seaso	L Has started in all seven games this season, totaling 56 tackles (5.0 for loss), which is second on the team, and tied or led the team in tackles in each of the last two weeks
Second-year tackle who was selected by the Jets in the fifth round (2016). Started six of the first seven games this season, missing the JAX game (10/1) due to an injur	in games. Registered his first-career full sack in Week One at BUF (9/10).
E 88 Austin Seferian-Jenkins 4th Seasc	n Former third-round draft pick (2012) who re-joined the Jets via trade with CLV (6/1)
Returned from suspension in Week Three vs. MIA (9/24) and has tallied career high vith 26 receptions for 173 yards with three touchdowns. Has hauled in a touchdow	n the first seven games, reaching the double-digit plateau in six.
reception in each of the past three games, including the go-ahead touchdown in th <i>r</i> ictory at CLV (10/8). <i>NR</i> 10 Jermaine Kearse 6th Seasc	Second-year linebacker who has started six-of-seven games this season, totaling 2
Has started in all seven games this season after being acquired via trade with SE	
9/1). Leads the team in receptions (27) and touchdowns (four) on the team, with a jour touchdowns coming on the road, tied for the most in the NFL. QB 15 Josh McCown 15th Seaso	Started in all seven games this season, totaling 32 tackles. Recorded a forced fumbl at OAK (9/17), a sack in the victory vs. MIA (9/24), led the Jets secondary in tackles vs.
15-year NFL veteran who has started all seven games of the 2017 season. Ranks se and in the NFL in completion percentage (69.2) and owns the best completion percen	_{C-} interception.
nge on third down (75.4) in the NFL. RB 22 Matt Forté 10th Seasc	Has started in all seven games, registering 29 tackles and six passes defensed. Shifte
las played in five-of-seven contests (two starts). Since returning from injury in We	up the Jets go-ahead touchdown.
Six (10/15), has recorded over 80 scrimmage yards in consecutive games, ranking six n the NFL and second among running backs with 13 receptions over that span. His catches are the most in a two game stretch of his career since 2014 when he totaled catches in the final two weeks of the season.	The Jets first-round pick in the 2017 NFL Draft (sixth overall). Has started in all seve
RB 29 Bilal Powell 7th Seaso	, , , , , , , , , , , , , , , , , , , ,
Started in four-of-six games he has appeared in, missing Week Six with an injury. S a career high with 163 rushing yards vs. JAX (10/1) in a game that included the longe	et Drafted by the Jets in the second round of the 2017 NFL Draft. Has started in all seven st games of the 2017 season thus far. Tied for the team lead with two interceptions and
run of his career: a 75-yard touchdown. KEY RESERVES	leads the secondary with 36 tackles.
NR 14 Jeremy Kerley 7th Seasc Originally drafted by the Jets in the fifth round (2011), before re-joining the team price Week One. Has accumulated 21 receptions on 24 targets this season (an 87.5 m ception per target percentage), the best among wide receivers in the NFL. Tallied fir	^{or} Signed as a free agent (9/21) after spending time with SEA and TEN. Recorded a sacl ^e in each of his first two games with the Jets before earning starts at CLV (10/8) and MIA
touchdown reception of the season on a 31-yard pass vs. NE (10/15).	S 23 Terrence Brooks 4th Seasor
RB 25 Elijah McGuire Rook	Joined the Jets via trade with PHI (8/27). In the victory vs. MIA (9/24), registered a ca
Drafted by the Jets in the sixth-round of the 2017 NFL Draft. Has seen action in all se en games, earning first start vs. NE (10/15), tallying 205 yards on 47 carries, includir he longest run by a rookie in Jets history on his first-career touchdown, a 69-yard	^{1g} DL 94 Kony Ealy 4th Season
vs. JAX (10/1). TE 83 Eric Tomlinson 2nd Seasc	the first six contests (three starts), missing the Week Five game at CLV (10/8) with ar injury. Leads the team in passes defensed (eight), which includes the most in a single
Since being acquired by the Jets, has appeared in 12 games (nine starts) over tv seasons, recording three receptions over 25 yards, including a career-long 34-ya grab at CLV (10/8).	rd CB 27 Darryl Roberts 3rd Seasor
KICKEI	Has appeared in six of the first seven games this season (two starts), missing the CL ¹ game (10/8) with an injury. Registered a single-game career-best seven tackles and one pass defensed vs. MIA (9/24).
K 7 Chandler Catanzaro 4th Seaso	
Owns a career mark of 84.8% on field goals with a long of 60 yards. Kicked the fif game-winning field goal of his career with a 41-yarder vs. JAX (10/1) and the longe	et
field goal in Jets history with a 57-yarder at CLV (10/8). One of five kickers with at lea	ct Lacinal Luwards Zild Season
eight field goals of 40+ yards this season.	³⁴ Has placed 14 punts inside the 20-yard line this season, tied for third best in the NFL while accumulating a 42.0 net punting average. Set the NFL record for longest over- time punt of 70 yards in Week Four vs. JAX (10/1).

Game Preview



MATCHUP

NEW YORK JETS	ATLANTA FALCONS
Total Offense	Total Defense
312.0 21st	14th 327.5
Passing Offense	Passing Defense
208.7 22nd	13th 215.5
Rushing Offense	Rushing Defense
103.3 19th	16th 112.0
Scoring Offense	Scoring Defense
19.6 t-20th	15th 22.0
Sacks Allowed	Sacks
22.0 t-25th	t-20th 14.0
Third Down Offense	Third Down Defense
39.6% 15th	t-19th 40.8%
Red Zone Offense	Red Zone Defense
57.1% t-9th	14th 52.6%
Total Defense	Total Offense
357.9 25th	7th 372.5
Passing Defense	Passing Offense
231.3 20th	7th 252.0
Rushing Defense	Rushing Offense
126.6 28th	11th 372.5
Scoring Defense	Scoring Offense
23.0 t-19th	16th 21.3
Sacks	Sacks Allowed
10.0 31st	t-8th 11.0
Third Down Defense	Third Down Offense
40.6% 18th	11th 42.2%
Red Zone Defense	Red Zone Offense
61.9% 25th	18th 52.6%
Takeaways	Takeaways
11 8th	32nd 3
Giveaways	Giveaways
13 t-28th	t-6th 7

STATISTICAL LEADERS

Category	JETS	No.	Category	FALCONS	No.
Completion Percentage	J. McCown	69.2%	Completion Percentage	M. Ryan	66.5%
Passing Yards	J. McCown	1,593	Passing Yards	M. Ryan	1,590
Passer Rating	J. McCown	91.5	Passer Rating	M. Ryan	89.3
Rushing Yards	B. Powell	283	Rushing Yards	D. Freeman	425
Rushing Touchdowns	Two Tied	2	Rushing Touchdowns	D. Freeman	5
Receptions	J. Kearse	27	Receptions	J. Jones	34
Receiving Yards	R. Anderson	331	Receiving Yards	J. Jones	466
Receiving Touchdowns	J. Kearse	4	Receiving Touchdowns	Seven Tied	1
Yards from Scrimmage	B. Powell	395	Yards from Scrimmage	D. Freeman	524
First Downs	B. Powell	15	First Downs	D. Freeman	34
Tackles	D. Davis	76	Tackles	D. Jones	49
Sacks	D. Davis	2.5	Sacks	Two Tied	3.0
Interceptions	Two Tied	2	Interceptions	Two Tied	1
Forced Fumbles	Two Tied	2	Forced Fumbles	D. Kazee	3
Special Teams Tackles	J. Stanford	9	Special Teams Tackles	D. Coleman	8
Punt Return Average	J. Kerley	5.8	Punt Return Average	A. Roberts	10.4
Kick Return Average	A. Stewart	18.4	Kick Return Average	A. Roberts	19.8
Scoring Non-Kicking	J. Kearse	24	Scoring Non-Kicking	D. Freeman	30
Scoring	C. Catanzaro	47	Scoring	M. Bryant	44



Matchup History

OVERALL:				HOME:				AWAY:			
5-6				2-3				3-3			
11/25/73	ATLANTA	L	20-28	11/26/89	ATLANTA	W	27-7	10/24/05	at Atlanta	L	14-27
10/12/80	at Atlanta	W	14-7	09/06/92	at Atlanta	L	17-20	12/20/09	ATLANTA	L	7-10
10/23/83	ATLANTA	L	21-27	09/24/95	at Atlanta	L	3-13	10/07/13	at Atlanta	W	30-28
11/09/86	at Atlanta	W	28-14	10/25/98	ATLANTA	W	28-3				

SINGLE-GAME **RECORDS**:

וכ	NOLE-GAME RE			
		P	PASSING	YARDS
	Player	Cmp/Att	Yds	Date
	Browning Nagle	12/37	366	09/06/92
	Ken O'Brien	26/33	322	11/09/86
		PASSING	TOUCHD	OWNS
	Player		TDs	Date
t.	Ken O'Brien		3	11/09/86
	Geno Smith		3	10/07/13
		R	<u>USHING `</u>	YARDS
	Player	Att	Yds	Date
	Curtis Martin	25	101	10/25/98
2.	Kevin Long	25	100	10/12/80
		RUSHING	TOUCHD	OWNS
	Player		TDs	Date
	Johnny Hector		2	11/26/89
t.	Nine Tied, Most Recently		4	10/0//05
	Curtis Martin		1	10/24/05 10/24/05
	Vinny Testaverde		· ·	
			RECEP	
	Player		Rec	Date
•	Laveranues Coles		9	10/24/05
	Al Toon	DE		11/26/89
		REG	CEIVING	YARDS
	Player		Yds	Date
•	Rob Carpenter		109	09/06/92
2.	Rob Moore		99	09/06/92
	R	ECEIVING	IOUCHD	OWNS
	Player		TDs	Date
•	Wesley Walker		2	11/09/86
t.	12 Tied, Most Recently		4	40/00/40
	Jeff Cumberland		1	10/07/13
	Jeremy Kerley Kellen Winslow		1 1	10/07/13 10/07/13
	Retten winstow	MOS		GOALS
	Disusa		FGs	
	Player Nick Folk		3/3	Date 10/07/13
2t.	Bobby Howfield		2/2	11/25/73
	Pat Leahy		2/2	11/26/89
	, at Learny		<i>L</i> / <i>L</i>	11/20/07

LONGEST **PLAYS:**

	-		
	LONGES	T PASSING	FPLAY
Player 1. Mark Sanchez 2. Ken O'Brien to	to Braylon Edwards Al Toon	Yds 65t 59t	Date 12/20/09 11/09/86
	LONGES	FRUSHIN	9 PLAY
Player 1. Bruce Harper 2. Mike Goodson		Yds 78t 26	Date 10/23/83 10/07/13
THE LAST 1		0-YARD P	ACCED
By JETS: By OPP:	366 (21-37 2 TD 0 IN		le, 09/06/9
	100+ QUART	ERBACK R	ATING
By JETS: By OPP:	147.7 (16-20 3 TD 111.0 (36-45 2 TI		,
	10	0-YARD RI	JSHER
By JETS: By OPP:		1 TD), Curtis Mart 0 TD), Warrick Du	
	100-	YARD REC	EIVER
By JETS: By OPP:	112 (6 rec. 0	D), Braylon Edwar) TD), Charlie Brov :. 1 TD), Arthur C	vn, 11/09/8
	MULTI-TOUCHDO	VN PERFOR	MANCE
By JETS: By OPP:		TDs), Johnny Hect s), Jacquizz Rodge	
SF	PECIAL TEAMS RET	URN TOUCI	HDOWN
By JETS: By OPP:	71-yard punt r	eturn, Billy Johns	Neve on, 10/23/8

Connections





(2010 - 13)

FORMER JETS

Dan Quinn (Head Coach)

Served as the defensive line coach for the Jets from 2007-08.

Jerome Henderson (Passing Game Coordinator) Spent time with the Jets from 2006-08, first in player development and then as a secondary coach.

Raheem Morris (Asst. Head Coach) Began his NFL coaching career as a defensive coaching intern with the Jets in 2001.

COLLEGE CONNECTIONS

G James Carpenter (2009-10) & DL Ed Stinson (2009-13)



DT Courtney Upshaw (2008-11) LB Vic Beasley (2010-13) & DT Grady Jarrett (2011-14)

WR Julio Jones (2008-10) &

S Keanu Neal (2013-15) & CB Brian Poole (2012-15)

RB Devonta Freeman (2011 - 13)

LB Deion Jones (2012-15) &

LB Duke Riley (2013-16)

G Sean Harlow (2013-16) & RB Terron Ward (2011-14)

WR Marvin Hall (2012-14), CB Desmond Trufant (2009-12) & DL Taniela Tupou (2012-14)





• NEWYORKJETS.com | @NYJETS | @NYJETSPR 2017 NEW YORK JETS MEDIA INFORMATION

Connections



AREA CONNECTIONS





TODD BOWLES

"Todd and I have a very good working relationship. We work very closely together. We communicate constantly. We both have the same vision for what we want to achieve here and that includes ownership too in terms of Woody (Johnson). We are all working towards that common goal. ... I think the world of Todd and I think I really like what he has done with this offseason, not only with the team and working with the players with some of the coaches he has brought in."

• General Manager MIKE MACCAGNAN [07|31|17]

(On how he feels about the Jets culture right now...) "I think we're in a great place just because (Head) Coach (Todd) Bowles laid out an environment where we come in and compete, we work hard. Really it started way back in the offseason, but (he) just did things to help shape and cast a vision for us of what we want to become and then challenge us to hold that standard, and really and truly watch the vets on this team come together and establish that. Whether it was Leo (Leonard Williams), or Steve (McLendon), or Mo (Muhammad Wilkerson), or Brian (Winters) – just these guys coming together, have been here a while and saying, "This is how we want it to be, and then let's hold everybody to those things," and so that's been really good. I think it's a good environment right now for us."

• QB JOSH McCOWN [08|15|17]

KEVIN GREENE

33

"Kevin is a ball of fun every day and his energy is infectious. Kevin has a famous saying, "You have to have a hunter's heart." To sit in the room with him every day, you feel his energy and those guys feed off of him. He's laid a really high expectation for them. He wants the group to look like him in how they play should look and it's really contagious. He's tremendous."

• Defensive Coordinator KACY RODGERS [08|15|17]

JOHN MORTON

"I think the thing that Johnny Mo (Morton) does a good job of is that he's been exposed to a lot of football and so take in, I think a lot of people have, but sometimes I think you forget some of the exposure that you have – you might go to this group and you forget how you ran the play – he's able to pull from different places he has been and he remembers the plays and says, "This will work about against this group, this will work against that group." I think that's a strength for him and for us it's as we get a game plan, he really knows how he wants to attack somebody, so yeah I would say very creative in that regard because he has a wide range of knowledge because of all of the places he's been and the different guys he has been able to work with."

• QB JOSH McCOWN [09|27|17]

"I think John has done a great job considering the pieces that he has to add – it seems like we're adding a guy every other week. Just blending those guys together and figuring out what they can do and still trying to get his offense off the ground. Some things we have to come along (from a) continuity standpoint, but from a management standpoint and calling plays and getting those guys to gel, he's been outstanding."

• Head Coach TODD BOWLES [10|11|17]

JAMAL ADAMS

"We've talked about these two young safeties for a while now. I think they're gifted young players, special players. Not just physically, but their approach and how they carry themselves."

• QB JOSH McCOWN [08|05|17]

"He had some good plays. He's an exciting player. He did a lot of things the right way. He brings a lot of emotion with him. He got the team behind him, and got them into it."

• Head Coach TODD BOWLES [09|24|17]

(On why Adams graded well in his first NFL game..) "It wasn't so much just the plays. His eyes were good. His reads were good. Everything he did, he did it the right way. He made tackles when opportunities presented themselves. He made the plays he was supposed to make. He had a good ball game."

• Head Coach TODD BOWLES [09|11|17]



11

ROBBY ANDERSON

4

42

10

"He's playing at a high level. We've said it all along, Robby has tremendous speed and because of that he's always going to be able to impact the play whether the ball is going to him or not because you have to account for him. He continues to do things that impress us, and you realize there's other things that he can do and you utilize him more doing this route or that route, and so his talent is obviously allowing Coach (John) Morton and the guys to come up with things that will help our team, and that's a good thing for us."

• QB JOSH McCOWN [08|15|17]

32

JUSTON BURRIS

"JB has really taken some big strides. We watch him and we're sitting there like, this guy is physical, and he's fast. Athletically, he can do everything we ask him, and the other night he didn't disappoint, so right now he's battling every day and so far we're pleased with where he's at."

- Defensive Coordinator KACY RODGERS [08|15|17]
- 56

DEMARIO DAVIS

"Mentally, he's sharper. He's in a different place mentally. He got to play MIKE in Cleveland, and he's played MO here before so (in) combining the two experiences, he's a lot smarter understanding the defense and knowing when he can cheat and disguise as things and when he can't so, mentally, he's a lot sharper. But that comes with experience."

• Head Coach TODD BOWLES [08|03|17]

(On the difference in Davis this year versus his first stint with the Jets...) "He's night and day from a mental standpoint, the way he's reshaped his body, his dedication, his study habits. Everything that he's doing now, probably he didn't have to do it two years ago because David ran the show, but now that he's running the show – and I think his time in Cleveland has helped him develop into a great football player."

• Head Coach TODD BOWLES [10|12|17]

LACHLAN EDWARDS

"I think that I told you guys early in the spring that I thought he would be one of the biggest improvements on this team that I've noticed. He really worked hard in the offseason and I'm sticking with that prediction. He became a pro over the offseason, learned how to prepare himself and take care of his body, and it takes some time. Is he a finished product? No, he's not. But at some point you're going to have a hell of a punter here, and I think you're starting to see the very early signs of the progression of what you're going to have here, and he's going to be a very, very good player here."

• Special Teams Coordinator BRANT BOYER [09|28|17]

THOMAS HENNESSY

"He's done a heck of a job, just last week alone. His snaps have been really solid. His velocity has been really good. His blocking has been really good, but last week alone in coverage, he had two tackles and a forced fumble as a long snapper and that is damn good. I don't know if I've seen very many snappers in my whole career that is like that as a coach or a player, that has covered like that. He's done that nice of a job. He's done a heck of a job since he's been here."

• Special Teams Coordinator BRANT BOYER [10|12|17]

JERMAINE KEARSE

"He obviously makes plays, he catches the ball, makes tough catches in traffic, strong hands, and so those things, obviously you see it on tape, those are the things that as a quarterback, those down and distances when you have to have it and the throw is going to be tight and they're going to be contested, you want the guy that you can rely on, the guy that you know you can throw it around and they're going to put themselves in the best position to catch the ball and to make the conversion. He has shown that last week in Buffalo and yesterday."

• QB JOSH McCOWN [09|18|17]

"Guys who are as smart and tough and understand the game, he's got a Super Bowl ring. He's helped out, not only us as a team, but the receiver room. He's got a good presence about him, just like Josh McCown as a quarterback, the veteran leadership. When you have a guy like that, he's very poised when he plays. The game slows down for him. It's great to have him right now doing the things that he's doing."

• Offensive Coordinator JOHN MORTON [09|21|17]



JOSH MARTIN

14

58

JEREMY KERLEY

"That he can catch. He can catch the ball and he's reliable. You like that as a play caller and as a quarterback. He's been really reliable. He can catch. Anything that is thrown at him, he's catching it."

• Offensive Coordinator JOHN MORTON [10|12|17]

(On if he is surprised at how great the chemistry between him and Jeremy Kerley has been ...) "I don't think so. He's been around a little while. I've been around a little bit longer, but for me, I guess throughout my career, developing chemistry as quickly as possible was part of the job, getting the quy in there and do it. He's been great just because he's a pro and the way he approaches the game and his understanding. We did something new today, he and I will pull over on the side and work through it, let's talk about it. He sees the game the right way and we're on the same page. Some of it is just that he makes a good play on the scramble on the sideline there on the first drive that is just him being a good football player and going out and making plays and being competitive. It takes that and it takes football awareness, and he's got that too. I think that is really what has been the key to us being able to connect so much."

• QB JOSH McCOWN [10|18|17]

DARRON LEE

"I'm really pleased with the way he came back from OTA's to here...he worked his butt off over the summer. Then you see him right now in practice taking the step forward from his rookie year. It seems like the game is slowing down for him a little bit and we're expecting a lot of D. Lee this year."

• Defensive Coordinator KACY RODGERS [08|15|17]

(On how good Lee can be once he grasps the mental aspect...) "Well, he's got the tools to be a good linebacker. You just want to take it day-by-day. As long as he gets better every day, I think he'll become a good football player."

• Head Coach TODD BOWLES [07|31|17]

55

26

15

(On what makes Josh Martin so good on special teams...) "He cares. I think that he's one of those guys that – Josh Martin is a man, now – and he is big, and he's strong, and he's hard as hell to block. He's a guy that, when I was playing, those kind of guys are hard as hell to block because they can beat you with speed, they can beat you with pass rush moves, they can beat you with strength and power. He is a hell of a player and he's great in the locker room, takes a leadership role, him and Rontez Miles and those guys do a great job of taking a leadership role. They always know their stuff. They don't make mental errors. They play their ass off every week, and that's exactly what you want as a coach. If you have 11 of those guys playing for you, you'll win a hell of a lot of games."

• Special Teams Coordinator **BRANT BOYER** [09|21|17]

MARCUS MAYE

(On his thinking behind starting two rookies, Jamal Adams and Marcus Maye, at safety...) "They can play. It's rare that these type of things happen, but those two guys showed so much in the spring in what we brought them along with, they can only get better. Their maturity level, as far as learning the plays, exceeded what we wanted for our expectations as a rookie, so we think those guys are ready to play."

• Head Coach TODD BOWLES [07|30|17]

"We've talked about these two young safeties for a while now. I think they're gifted young players, special players. Not just physically, but their approach and how they carry themselves."

• QB JOSH McCOWN [08|05|17]

JOSH MCCOWN

"Like I said, he's a veteran guy. He's seen a lot of football. The game is easy for him. Things that break down – he figures it out. You saw he did a good job scrambling. He made some big plays scrambling. That was key in the game and he's doing a heck of a job. He's spinning the ball, he's finding the right guys – making good decisions. He took care of the ball last week, besides the one fumble, but I love what he's doing right now."

• Offensive Coordinator JOHN MORTON [09|21|17]



RONTEZ MILES

"Rontez is a spark, to say the least. I think he's a guy that, just like I said about Josh Martin last week, he's a guy that enjoys ball and really enjoys playing, and guys gravitate to people around a team like that. I know one thing, that I loved to play with guys like him and Josh Martin and the core group of guys that we have here like that - the Julian Stanfords and the Bruce Carters, and guys like that. Any guys that love ball like that and have that kind of magnetic personalities, you love to play with guys like that, so Tez (Miles) will definitely help us if he's out there. Really looking forward to having him back if he is, and he definitely helps us big time."

• Special Teams Coordinator BRANT BOYER [09|28|17]

AUSTIN SEFERIAN-JENKINS

"Because he is in a different spot mentally, you see a different player, and I think that goes on and off the field. We see a lot of things in him. He wants to be the best, and he wants to help the organization and show that he can be the best, and obviously when you get somebody like that that turns their life around, they listen to everything you're trying to tell them and they try to apply it, and that's what he's doing."

Head Coach TODD BOWLES [10]18[17]

(On how much of a difference he sees in Seferian-Jenkins between his rookie year in Tampa Bay and now...) "It's huge. It's a complete 180 from where he was. The biggest thing is just his attitude, his overall approach when it comes to work, and his consistency. That was the thing. There would be days, kind of like how he is now. He would have some of those days but then there would be some days where there would be lulls where he would be a different guy. Now, Austin comes to work every day and he's the same guy. He works hard, he's positive and he's trying to make himself better. Just from a personal standpoint to see it, you know what he's gone through, to accomplish what he has and then also on the field to see him flourishing, it makes you proud. For me, just to see him as a rookie to now, I think the sky's the limit for him and he's doing really good."

• QB JOSH McCOWN [10|18|17]

(On what ArDarius Stewart brings to the return game...) "He's got some toughness. He really has some really good run skill, and he knows how to set up his blockers. He has stretch and cut ability that I think is really, really good. He's done a nice iob."

• Special Teams Coordinator BRANT BOYER [10|12|17]

56

52

18

MUHAMMAD WILKERSON

"In dealing with Mo, we're kind of looking at him and the things he's done in the offseason, and the thing that's really stood out is his leadership. He's the guy that's calling the team up. He's the guy that's encouraging people to come together and do this. But the stuff he's doing on the field, I'm really pleased with where he is right now."

Defensive Coordinator KACY RODGERS [08|15|17]

LEONARD WILLIAMS

(On what he expects from Williams this season)... "Nothing less than what he showed you last year. A lot of talent. People say the sky's the limit, well the only limit is him. He doesn't have a limit. He can grow as long as he wants to go. It's not the sky. Because what if he reaches all his goals, I feel like he has more to reach then. He can reach all his goals in one year. If he reaches them, that means he hits the sky. That means there's no limit for him."

• DL STEVE McLENDON [07|28|17]

ArDARIUS STEWART

By The Numbers





The Jets have recorded three red zone takeaways this season, tied with BLT for most in the league.



Following a two INT performance in the Week Three victory over MIA (9/24), S Terrence Brooks became just the fifth Jets safety to win AFC Defensive Player of the Week.



After throwing for 354 yards vs. NE (10/15) (his first 300-yard passing game with the Jets), QB Josh McCown has now tallied a 300-yard passing game for six different franchises.



The Jets defense held MIA (9/24) to a combined total of 1-of-15 on third and fourth down conversions, the lowest mark by a Jets opponent since they held MIA to 0% in London (10/04/15).



With a team-high eight passes defensed, DL Kony Ealy is the only defensive lineman since 1994 to lead the Jets in passes defensed after seven weeks of the season.



In Week Four (10/1), the Jets reached 200 yards on just 13 carries after Elijah McGuire's 69-yard touchdown run, marking the fewest rushing attempts in team history to produce 200 yards.



P Lachlan Edwards has placed 14 punts inside the opponents 20-yard line this season, the third most in the NFL.



Since returning to the team in Week Three, TE Austin Seferian-Jenkins is tied for the NFL lead among tight ends with 26 receptions.



K Chandler Catanzaro is one of only five kickers in the NFL to succesfully convert eight field goal attempts of 40+ yards in 2017.



In Week Five (10/8), K Chandler Catanzaro connected on a 57-yard field goal, the longest in franchise history, breaking the previous record of 56 vards.



In Week Three (9/24), WR **Robby Anderson** scored on a career-long 69-yard reception, marking the Jets longest touchdown reception since Quincy Enunwa's 69-yard catch vs. BLT (10/23/16).



In Week Four (10/1), P Lachlan Edwards recorded a 70-yard punt in overtime, the longest overtime punt in NFL history.



In Week Four (10/1), RB Bilal Powell registered a career-long 75-yard touchdown run, which is tied for the league's second-longest run of the season.



QB Josh McCown's 75.4% completion rate on third down this season leads the NFL, while his 557 third-down yards ranks fourth.



season, the most on the team and the most through seven games in his career. Davis has tallied double digit tackles in five-of-seven games.



Rushing yards per game allowed at home since the start of the 2016 season, the fifth-best average in the league.



In the two games against MIA this season, the Jets have held the Dolphins rushing offense to a combined 83 yards, the fourth-lowest rushing total the Jets have held a divisional opponent to over a season in franchise history.



WR Jeremy Kerley has caught 21-of-24 (87.5%) throws in which he was the target this season, the best rate in the NFL among wide receivers.



In Week Five (10/8), the offense went 97 yards down the field in 4:26 to extend the lead to 10 points in the fourth quarter. The 97-yard drive was the longest on the road since the Jets went 98 yards at BUF (11/24/96).



Over the past two weeks, the Jets have accumulated 163 yards on their opening drives, scoring touchdowns in both games. The offense went 88 yards down the field vs. NE (10/15) and 75 yards at MIA (10/22).



Led by the duo of Bilal Powell and Elijah McGuire, the Jets rushing offense totaled 256 yards in Week Four, the most since a 277-yard outburst vs. MIA (12/01/14).



RB **Matt Forté** is only 375 rushing yards away from totaling 10,000 in his career. Forté would become the 30th player in NFL history to achieve this mark.



Since joining the Jets in 2015, G James Carpenter has been on the field for 2,533 of a possible 2,586 offensive plays, the most by a Jet during that time span.



The Jets donated \$219,986.38 to the Lupus Research Alliance this offseason to increase awareness of lupus and help raise funding for research through the Walk with Us to Cure Lupus program.

Team Notes



33

JAMAL ADAMS

Week Three vs. MIA (9/24), first-round pick S **Jamal Adams** recorded his first career sack, bringing down Jay Cutler for a loss of 10 yards. **Adams** sacked Cutler again in Week Seven at MIA (10/22), bringing his season total to 2.0 sacks, tying him for the most in the NFL by a secondary player this season. **Adams** also batted a a Jay Cutler pass at the line of scrimmage, leading to an interception by teammate DL **Muhammad Wilkerson. Adams'** 34 tackles this season rank fourth on the team and second among rookie secondary players behind teammate S **Marcus Maye**.

Rookie Secondary Tackle Leaders

Player	Team	Pos.	Tackles
Marcus Maye	ΝΥЈ	S	36
Jamal Adams	NYJ	S	34
Shaquill Griffin	SEA	СВ	28
Eddie Jackson	CHI	DB	27
Adoree' Jackson	TEN	CB	27

11 ROBBY ANDERSON

Since entering the league as an undrafted free agent in 2016, WR **Robby Anderson** ranks among the NFL's best with 13 receptions of 25 yards or more. Additionally, of the 34 wide receivers with at least 10 receptions of 25 yards or more since 2016, **Anderson** has the fifth fewest targets with just 124.

NFL Big Plays Receiving Since 2016

Team	Rec. of 25+	Tgt.
LAC	11	100
NE	13	105
MIA	12	114
NO	11	122
ΝΥЈ	13	124
KC	12	132
	LAC NE MIA NO NYJ	LAC 11 NE 13 MIA 12 NO 11 NYJ 13

In the second quarter of the Jets Week Three home opener against MIA (9/24), **Anderson** logged the longest play of his career when he connected with QB **Josh McCown** on a 69-yard touchdown reception.

Week Four vs. JAX (10/1), **Anderson** logged a 41-yard reception on a third-and-seven in the fourth quarter, marking his second consecutive week with a reception of longer than 40 yards.

Week Six vs. NE (10/15), **Anderson** hauled in four receptions for 76 yards, an average of 19.0 yards per reception. Among wide receivers with at least 14 receptions, **Anderson** ranks tenth in the league in yards per catch (15.8).

Week Seven vs. MIA (10/22), **Anderson** scored his second touchdown of the season on an 18-yard pass from **McCown**. **Anderson** leads the Jets with 331 receiving yards this season. Hiss 331 yards rank third among second-year players.

Second-Year Receiving Leaders							
Player	Team	Drafted	Rec.	Yds.	Avg.		
Tyreek Hill	KC	5th	36	515	14.3		
Michael Thoma	s NO	2nd	35	403	11.5		
Robby Anderso	n NYJ	UdFA	21	331	15.8		
Hunter Henry	LAC	2nd	21	301	14.3		
Sterling Shepa	d NYG	2nd	22	263	12.0		

47

DAVID BASS

After beginning the season with SEA, fifth-year LB **David Bass** joined the Jets as a free agent just three days prior to the Week Three matchup vs. MIA (9/24). On his first play as a Jet, **Bass** recorded a tackle for loss, stopping MIA RB Damien Williams in the backfield for a loss of three yards. **Bass** later recorded his first sack as a Jet when he took down Jay Cutler for a loss of three yards on a second-and-10 in the fourth quarter. In Week Four vs. JAX (10/1), **Bass** sacked Blake Bortles for a loss of four yards, marking his second consecutive game with a sack. For **Bass**, the sack increased his career total to 7.5, including six against quarterbacks selected in the first round.

23

7

TERRENCE BROOKS

After joining the Jets via trade (08/27/17), S **Terrence Brooks** has contributed to both the Jets secondary and special teams units. **Brooks** started in his Jets debut Week One at BUF (9/10), recording two tackles. In the Week Three victory vs. MIA (9/24), **Brooks** recorded his first career multi-interception game. With the Jets leading 17-0 in the third quarter, MIA attempted a fake punt on fourth-and-seven that was intercepted by **Brooks**, helping set up a Jets drive that resulted in a field goal. In the fourth quarter, **Brooks** picked off Jay Cutler for his second interception of the game, becoming the first Jet to log two interceptions in a game since CB Marcus Williams recorded two vs. JAX (11/08/15).

For his efforts, **Brooks** was named AFC Defensive Player of the Week, marking the first time a Jet has won the award since CB Darrelle Revis in Week Two of the 2015 season. Since the award's inception in 1984, **Brooks** is just the fifth Jets safety to receive AFC Defensive Player of the Week honors.

CHANDLER CATANZARO

Since entering the league in 2014, K **Chandler Catanzaro** is one of 10 active kickers with at least 100 field goal attempts. **Catanzaro**, who is 89-for-105 on field goal attempts, owns an 84.8% career percentage mark.

Player	FGM	FGA	FG %
Justin Tucker	113	128	88.3
Graham Gano	105	126	83.3
Stephen Gostkowski	111	122	91.0
Stephen Hauschka	107	121	88.4
Chandler Catanzaro	89	105	84.8
Greg Zuerlein	84	104	80.8
Adam Vinatieri	94	102	92.2
Blair Walsh	82	101	81.2
Matt Bryant	87	100	87.0
Dan Bailey	89	100	89.0

Following a two-for-two performance in Week One (9/10), **Catanzaro** converted on field goal attempts of 46 and 40 yards in Week Two at OAK (9/17), becoming the first Jet since Nick Folk in 2014 to make his first four attempts of the season. In Week Five at CLV (10/8), **Catanzaro** converted a 57-yard field goal as time expired in the first half, setting a Jets franchise record for longest field goal made. The kick also brought his season total of field goals over 40 yards to eight, making him one of only five kickers with at least eight field goals of 40+ yards.

Team Notes



CHANDLER CATANZARO (cont.)

Kickers with Eight-or-More 40-Yard FGs (Through Week 8)

Player	FGs of 40+ Yards
Jake Elliott (PHI)	11
Ryan Succop (TEN)	11
Robbie Gould (SF)	10
Greg Zuerlein (LAR)	10
Chandler Catanzaro (NYJ)	8

In Week Four vs. JAX (10/1), with the game tied at 20 and 32 seconds remaining in overtime, **Catanzaro** converted a 41-yard game-winning field goal. Since entering the league in 2014, he has kicked five game-winning field goals.

Catanzaro's Career Game-Winning Field Goals

				-	
Date	Opp.	Dist.	Qtr.	Time Left	Final
11/22/15	vs. CIN	32	4th	0:02	34-31
12/10/15	vs. MIN	47	4th	1:23	23-20
11/13/16	vs. SF	34	4th	0:00	23-20
12/24/16	at SEA	43	4th	0:00	34-31
10/01/17	vs. JAX	41	ОТ	0:32	23-20

56

DEMARIO DAVIS

After spending the 2016 season in CLV, LB **Demario Davis** returned to the Jets following an offseason trade. In his first game back (9/10 at BUF), **Davis** led the team in tackles with 14, marking the second-best total of his six-year career. **Davis** also added a half-sack, split with fellow LB **Josh Martin.**

In Week Five at CLV (10/8), **Davis** led the Jets for the fifth straight week with nine tackles. **Davis** added a team-high four quarterback hits, one of which was a hit on QB Kevin Hogan, leading to an interception by teammate CB **Morris Claiborne**.

Week Seven at MIA (10/22), **Davis** tied teammate LB **Darron Lee** for the team lead in tackles with 11. **Davis** added a nine-yard sack in the fourth quarter, bringing his season total to a team-high 2.5 sacks.

Demario Davis 2017 Stats (Through Week 8)

Game	Total Tackles
Week One, at BUF (9/10)	14*
Week Two, at OAK (9/17)	11*
Week Three, vs. MIA (9/24)	12*
Week Four, vs. JAX (10/1)	12*
Week Five, at CLV (10/8)	9
Week Six, vs. NE (10/15)	7
Week Seven, at MIA (10/22)	11*
	*Lad or tigd for toom load in tackles

*Led or tied for team lead in tackles

94

4



In Week Four vs. JAX (10/1), DL **Kony Ealy** batted and intercepted a pass intended for WR Allen Hurns, becoming the first Jet defensive lineman since **Muhammad Wilkerson** at CIN (10/27/13) to record an interception. **Ealy** returned the ball nine yards to the JAX seven yard line, setting up a **Chandler Catanzaro** field goal.

Ealy established a career-high with four passes defensed vs. JAX (10/1), setting the franchise record for most passes defensed by a Jets defensive lineman. His eight passes defensed this season are the most of any front seven defender in the NFL according to StatsPass. Since 1994, **Ealy** is the only defensive lineman to lead the Jets in passes defensed after seven weeks of the season.

Passes Defensed Leaders Among Front Seven Defenders

Player	Team	Pos.	PD
Kony Ealy	ΝΥЈ	DL	8
Ryan Shazier	PIT	ILB	6
Anthony Barr	MIN	OLB	4
De'Vondre Campbell	ATL	LB	4
Willie Henry	BLT	DT	4
Cameron Jordan	NO	DE	4
Bobby Wagner	SEA	ILB	4

LACHLAN EDWARDS

In Week Four vs. JAX (10/1), **Edwards** set an NFL record for the longest punt in overtime, booting the ball 70 yards to pin JAX down at their own three yard line. Through the first seven weeks of the season, **Edwards** ranks fifth in the AFC in net punting average with a career-best mark of 42.2, and has the third-most punts downed inside the opponents' 20-yard line.

Most Punts Inside the Opponents' 20-Yard Line (AFC)

Player	Punt	Avg.	Net Avg.	In. 20	Lg
Marquette King (OAK)	30	52.3	47.1	14	65
Brett Kern (TEN)	33	51.5	46.5	12	71
Rigoberto Sanchez (IND)	40	46.0	44.6	17	61
Kevin Huber (CIN)	31	47.4	42.3	15	61
Lachlan Edwards (NYJ)	37	46.9	42.0	14	70
Britton Colquitt (CLV)	35	49.8	41.9	10	67
Drew Kaser (LAC)	36	50.3	41.8	13	69

Team Notes



MATT FORTÉ

Since returning from injury in Week Six, RB Matt Forté has recorded over 80 yards from scrimmage in consecutive games. He ranks sixth in the NFL and second among running backs with 13 receptions over the last two weeks. Among running backs with at least five receptions since Week Six, Forté is the only back to catch 100% of his targets. His 13 catches are the most in a two game stretch of his career since 2014 when he totaled 14 catches in the final two weeks of the season.

Running Back Receiving Leaders (Since Week Six)

•	•			
Player	Team	Rec.	Tgt.	Pct.
Christian McCaffrey	CAR	17	23	73.9
Matt Forté	NYJ	13	13	100.0
Javorius Allen	BLT	11	15	73.3
Melvin Gordon	LAC	10	16	62.5

10

JERMAINE KEARSE

Week Two at OAK (9/17), WR Jermaine Kearse logged four receptions for 64 yards, leading the team in both categories for the second consecutive week, and also registered his first touchdown as a Jet after connecting with QB Josh McCown on a 35-yard strike in the second quarter. Kearse later added an 11-yard touchdown reception in the fourth guarter, marking his third career multi-touchdown performance.

Week Seven at MIA (10/22), Kearse capped off the Jets 75-yard opening drive on a 29-yard pass from McCown. The touchdown reception was Kearse's fourth of the year on the road, tying him for the most receiving touchdowns in the NFL in away games this season. Kearse's four touchdown receptions lead the team and rank tied for fifth in the AFC this season, despite having the second fewest targets per game among the AFC touchdown leaders.

AFC Receiving Touchdown Leaders						
Player	Team	Tgt./G	TD			
Michael Crabtree	OAK	6.8	6			
DeAndre Hopkins	HST	10.8	6			
Will Fuller IV	HST	4.7	5			
Chris Hogan	NE	6.7	5			
Jermaine Kearse	NYJ	5.1	4			
Kenny Stills	MIA	5.5	4			

AEC Bessiving Touchdown Londors

Since entering the NFL in 2012, Kearse is tied with former SEA teammate Doug Baldwin and NE's Rob Gronkowski for first in the NFL in postseason receiving touchdowns, as they have all logged six touchdown catches in the playoffs during that span. In addition, since 2012 Kearse is tied for first among wide receivers in postseason games played (12) and ranks ninth in postseason receiving yards (493).

Postseason Receiving Leaders Since 2012					
Player	GP	Rec.	Yds.	TDs	
Doug Baldwin	12	55	702	6	
Jermaine Kearse	12	31	493	6	
Rob Gronkowski	6	31	431	6	
Anquad Boldin	8	40	631	5	
Randall Cobb	10	44	558	5	
Julio Jones	5	36	575	5	
Demaryius Thomas	8	43	462	5	

14

58

To begin the season, WR Jeremy Kerley hauled in a reception on 19 consecutive targets before failing to connect with QB Josh McCown on the Jets' final offensive play Week Six vs. NE (10/15). Kerley leads gualified wide receivers in reception percentage, hauling in 87.5% of his targets. Joined by teammate Jermaine Kearse, the Jets are the only team with two wide receivers hauling in over 75% of their targets.

Highest Receptions per Target Pct. among WRs					
Player	Team	G	Tgt.	Rec.	Pct.
Jeremy Kerley	NYJ	6	24	21	87.5
Tedd Ginn	NO	6	27	22	81.5
Albert Wilson	KC	6	21	17	81.0
Danny Amendola	NE	6	36	29	80.6
Kendall Wright	CHI	7	26	20	76.9
Golden Tate	DET	6	47	36	76.6
Sterling Shepard	NYG	5	29	22	75.9
Jermaine Kearse	NYJ	7	36	27	75.0

DARRON LEE

Week Six vs. NE (10/15), LB Darron Lee led the team with eight tackles and forced his first career fumble, jarring the ball loose from RB Mike Gilleslie. The fumble was recovered by teammate CB Buster Skrine, leading to a Jets touchdown.

For the second consecutive game in Week Seven at MIA (10/22), Lee again forced a fumble and led the team with 11 tackles. According to press box stats, Lee became the first Jet to lead the team in tackles and force a fumble in consecutive weeks since Kerry Rhodes in 2006 (Weeks Two and Three).

95	JOSH MARTIN

Last season (2016), LB Josh Martin led the Jets with 14 special teams tackles and 342 special teams plays. After re-signing Martin in the offseason, he ranks second on the Jets special teams unit through the first seven weeks of the 2017, logging eight tackles, and has led the Jets in special teams tackles since the start of 2016.

Jets Special Teams Tackles Since 2016					
Player	2016	2017	Total		
Josh Martin	14	8	22		
Rontez Miles	8	8	16		
Julian Stanford	3	9	12		
Bruce Carter	5	6	11		

In the Jets 2017 Week One matchup at BUF (9/10), Martin notched a team-best 4.0 tackles for loss. Additionally, Martin posted a half-sack, a QB hit and a QB pressure.

Week Six vs. NE (10/15), Martin returned to the lineup after missing the previous two weeks, and led the team with three special teams tackles.

Week Seven at MIA (10/22), Martin recorded a sack of QB Jay Cutler, his second of the season. Martin also added a tackle for loss, bringing his season total to a team-high five.

JEREMY KERLEY



4

26

15

MARCUS MAYE

Week Five at CLV (10/8), second-round pick S **Marcus Maye** recorded his first career interception, stepping in front of a DeShone Kizer pass in the red zone.

Week Seven at MIA (10/22), **Maye** picked off Matt Moore and returned the ball 32 yards to the MIA 45-yard line, setting up a Jets touchdown.

According to press box stats, **Maye's** 36 tackles lead all rookie secondary players and his two interceptions this season rank second in the NFL among all rookies.

NFL Rookie Interception Leaders						
Player	Team	Pos	INT			
Malik Hooker	IND	S	3			
Marcus Maye	NYJ	S	2			
Rasul Douglas	PHI	СВ	2			
Dylan Cole	HST	LB	2			

Rookie Secondary Tackle Leaders

Player	Team	Pos.	Tackles
Marcus Maye	ΝΥЈ	S	36
Jamal Adams	ΝΥЈ	S	34
Shaquill Griffin	SEA	СВ	28
Eddie Jackson	CHI	DB	27
Adoree' Jackson	TEN	CB	27

JOSH McCOWN

After rushing for his first touchdown of the season in Week One at BUF (9/10), QB **Josh McCown** threw his first touchdown as a Jet Week Two at OAK (9/17) on a 35-yard strike to WR **Jermaine Kearse** in the second quarter. **McCown** finished the first half with a 124.1 passer rating after completing eight-of-11 passes for 82 yards and a touchdown, marking the second consecutive week **McCown** completed over 70% of passes in the first half (completed 12-of-15 passes for 85 yards in the first half of Week One). On a third-and-18 in the third quarter, **McCown** picked up a first down with a 22-yard rush, his longest since a 28-yard scamper at MIN (01/01/12). **McCown** finished the Week Two contest 17-of-25 for 166 yards and two touchdowns, good for a passer rating of 113.1.

Week Three vs. MIA (9/24), **McCown** completed over 70% of his passes in the first half for the third consecutive week, finishing 11-of-14 for 198 yards with a touchdown and a 142.6 passer rating. Overall, **McCown** posted the third-best completion percentage in Week Three (78.3) after completing 18-of-23 passes for 249 yards, a touchdown and a 126.3 rating, which ranked eighth-best in Week Three.

For the first four weeks of the season, **McCown** completed over 70% of his passes in the first half, completing 10-of-11 passes for 95 yards and a 102.7 passer rating vs. JAX (10/1). His 90.9% completion rate in the first half marked the highest by a Jet since Ray Lucas also completed 10-of-11 passes vs. BUF (11/21/99).

Week Five at CLV (10/8), **McCown** completed 23-of-30 passes for 194 yards and two touchdowns. His passer rating of 101.2 marked his third game of the season with a passer rating over 100, making him one of ten quaterbacks in the NFL with at least three such games.

Week Six vs. NE (10/15), **McCown** recorded his first 300-yard game as a Jet, completing 31-of-47 passes for 354 yards, two touchdowns and two interceptions. The 354 yards marked the sixth-highest passing

yardage of his career and the sixth different franchise he has recorded a 300+ yard passing game with.

Week Seven at MIA (10/23), **McCown** finished the first half with a 142.5 passer rating on 10-of-15 passing for 163 yards and two touchdowns. In the second half, **McCown** added both a passing and rushing touchdown, becoming the first Jet to record three passing touchdowns and one rushing touchdown in a game since Al Dorrow in 1960. **McCown** finished the game with a passer rating of 108.4, his fourth game with a rating over 100, making him one of four quarterbacks to do so this season.

Quarterbacks with Four+ 100+ Passer Ratings Games				
Player	Team	100+ Gms.		
Alex Smith	KC	6		
Josh McCown	NYJ	4		
Tom Brady	NE	4		
Kirk Cousins	WAS	4		

.....

Philip Rivers

Through seven games, **McCown** is 77-for-105 for 875 yards and six touchdowns in the first half. His 73.3% completion rate in the first half of games this season ranks third in the NFL. Overall, **McCown** is 153-for-221 on the season, completing 69.2% of his passes (good for second-best in the NFL).

I AC

2017 NFL Completion Percentage Leaders					
Player	GP	Att.	Cmp.	Pct.	
Alex Smith (KC)	7	228	165	72.4	
Josh McCown (NYJ)	7	221	153	69.2	
Drew Brees (NO)	6	220	152	69.1	
Kirk Cousins (WAS)	6	198	135	68.2	
Matt Ryan (ATL)	6	203	135	66.5	

McCown's 69.2 completion rate also marks the second highest rate through the first seven weeks of a season in Jets history.

Jets Completion Percentage Leaders through Seven Games

sets comptetion .	ereentage		eugn eeren	• anno •
Player	Year	Att.	Cmp.	Pct.
Chad Pennington	2002	131	91	69.5
Josh McCown	2017	221	153	69.2
Ken O'Brien	1987	117	76	65.0
Boomer Esiason	1993	209	134	64.1
Ken O'Brien	1986	181	116	64.1

On the season, **McCown** leads the NFL in completion percentage on third down, completing 49-of-65 attempts while ranking third in yards per attempt. From Weeks Three to Four, **McCown** completed 16 consecutive passes on third downs.

2017 NFL Third-Down Completion Percentage Leaders

Player	Att.	Cmp.	Pct.	Yds/Att
Josh McCown (NYJ)	65	49	75.4	8.6
Mike Glennon (CHI)	41	29	70.7	7.1
Alex Smith (KC)	59	41	69.5	8.4
Tyrod Taylor (BUF)	57	39	68.4	7.0
Derek Carr (OAK)	52	35	67.3	6.4





ELIJAH McGUIRE

Week Four vs. JAX (10/1), 2017 sixth-round draft pick RB McGuire ran the ball 10 times for 93 yards (9.3 avg.) and one touchdown. His 69yard touchdown run marked the first of his career and the longest run by a Jets rookie in franchise history, breaking the previous record by LaMont Jordan vs. OAK (01/06/02).

99

STEVE McLENDON

Since joining the Jets in 2016, DL Steve McLendon has ranked among the top defensive linemen in terms of defending the run. This season, McLendon is tied for first in the AFC in stuffs (according to StatsPass) with four. Additionally, McLendon ranks second among all AFC defensive linemen in stuffs/tackle percentage, with 23.5 % of his tackles resulting in a stuff.

AFC Stuff Leaders (according to StatsPass)

		-		
Player	Team	Tackles	Stuffs	Pct.
Tenny Palepoi	LAC	9	3.0	33.3
Steve McLendon	NYJ	17	4.0	23.5
Danny Shelton	CLV	14	3.0	21.4
Jerry Hughes	BUF	22	4.0	18.2
Jadeveon Clowney	HST	19	3.9	15.8

걸목 **BILAL POWELL**

Week Four vs. JAX (10/1), RB Bilal Powell led a Jets rushing attack that combined for 256 yards on the ground, carrying the ball 21 times for 163 yards and one touchdown. On the Jets' second drive of the game, Powell scored on a career-long 75-yard touchdown run, marking the longest touchdown run by a Jet since Bruce Harper scored on a 78yard run vs ATL (10/23/83). Additionally, Powell became the first Jet running back to hit the 100-yard mark in the first half since Thomas Jones rushed for 154 yards in the first half vs. BUF (10/18/09).

Since the start of the 2016 season, Powell has registered the fifthmost games with at least 150 scrimmage yards despite ranking 23rd in the NFL in touches over that time span with over 100 less touches than the next player on the list.

Games with 150+ Yards from Scrimmage Since 2016

Player	No. of 150+ Gms	Touches	Touch Rank
Le'Veon Bell (PIT)	8	538	1st
Ezekiel Elliott (DAL)	7	503	2nd
David Johnson (ARZ)	5	390	10th
Melvin Gordon (SD L	AC) 4	441	5th
Jordan Howard (CHI)	4	431	6th
Le'Sean McCoy (BUF	·) 4	426	7th
Bilal Powell (NYJ)	3	264	23rd
Jay Ajayi (MIA)	3	422	8th
Devonta Freeman (A	TL) 3	386	12th
Mark Ingram (NO)	3	364	15th

Among qualified running backs, Powell ranks ninth in the NFL, averaging 4.72 yards per carry this season. Since 2016, Powell ranks third among running backs with at least 100 rush attempts in yards per carry.

NFL Yards Per Carry Leaders Since 2016

Player	Att	Yds	Avg	Lg
Kareem Hunt (KC)	124	717	5.78	75t
Jalen Richard (OAK)	118	649	5.50	75t
Bilal Powell (NYJ)	191	1,005	5.26	75t
Chris Thompson (WAS)	111	569	5.13	61t
Duke Johnson (CLV)	101	501	4.96	22

41

AUSTIN SEFERIAN-JENKINS

Week Five at CLV (10/8), TE Austin Seferian-Jenkins recorded his first touchdown of the season on a two-yard pass from QB Josh McCown. Seferian-Jenkins scored a touchdown for the second consecutive game Week Six vs. NE (10/15), becoming the first Jets tight end to do so since Jeff Cumberland in 2014. Seferian-Jenkins scored a touchdown for the third straight game Week Seven at MIA (10/23) on a 10-yard pass from McCown.

Since returning to the Jets in Week Three, Seferian-Jenkins is tied for the most receptions among tight ends and ranks third receiving touchdowns with three.

Tight End Receiving Leaders (Since Week Three)
--

Player	Team	Tgt.	Rec.	Catch Pct.	TDs
Austin Seferian-Jenkins	NYJ	34	26	76.5	3
Zach Ertz	PHI	40	26	60.8	5
Cameron Brate	TB	36	25	69.4	4
Travis Kelce	KC	32	24	75.0	2
Evan Engram	NYG	41	22	53.7	2
Delanie Walker	TEN	36	21	58.3	0
Rob Gronkowski	NE	32	21	65.6	3
Benjamin Watson	BLT	26	21	80.8	1

BUSTER SKRINE

Week Six vs. NE (10/15). CB Buster Skrine recovered his first fumble of the season on a ball forced out by LB Darron Lee. Later in the half, Skrine recorded his first interception of the season on a Tom Brady pass. With both his fumble recovery and interception, Skrine became the first Jet with two takeaways in the first half since S Jaiguawn Jarrett vs. PIT (11/09/14).

Skrine joined Telvin Smith (JAX) as the only two players in the NFL this season to record a sack, forced fumble, fumble recovery and interception.



44

SE

LAWRENCE THOMAS

While receiving playing time at fullback, **Lawrence Thomas**, who started the 2016 season opener on the defensive line, recorded a 15yard reception on a third-and-one during the Jets Week Three matchup vs. MIA (9/24). The play took the Jets into the red zone, leading to a one-yard touchdown run by RB **Bilal Powell**. **Thomas** became the first defensive player on the Jets to record a reception since Antonio Cromartie hauled in a pass at JAX (12/09/12). Additionally, **Thomas** became the first Jet ever to catch a pass in a regular season game while wearing No. 90 or above. **Thomas'** versatility extends to special teams, where he has recorded two tackles for the Jets thus far in 2017.

In Week Four vs. JAX (10/1), **Thomas** played on all three units, seeing time at fullback, defensive lineman and on special teams, becoming the first Jet since Sheldon Richardson in 2014 to do so.

DEFENSIVE LINE

Week Three vs. MIA (9/24), the Jets defense held MIA to 49 total yards in the first half, marking the fewest yards recorded in a first half by an opponent since vs. KC (12/11/11), when they held them to just four yards. Overall, the Jets defensive line of **Kony Ealy, Steve McLendon**, **Mike Pennel, Muhammad Wilkerson** and **Leonard Williams** helped limit MIA to 30 rushing yards in the game, the lowest mark since 10/23/16 when they limited BLT to just 11 rushing yards.

Week Seven at MIA (10/22), the Jets defense limited MIA to 53 rushing yards on 25 attempts (2.1 average), marking the second time this season the Jets held MIA to under 70 rushing yards. Since **Todd Bowles** became the head coach in 2015, the Jets have held an opponent to less than 70 rushing yards on 15 occasions, the second-highest total in the NFL during that span.

PASS DEFENSE

In the 2017 Week One matchup at BUF (9/10), the Jets secondary featured four new players in S Jamal Adams, S Terrence Brooks, CB Morris Claiborne and S Marcus Maye. Along with CB Juston Burris and CB Buster Skrine, the Jets secondary limited BUF's wide receiving corps to just four receptions for 83 yards. Additionally, Burris recorded his second-career interception on a tipped pass in the endzone, returning it 48 yards to the Jets 42-yard line.

Prior to MIA's final drive in the Jets Week Three victory (9/24), the Jets secondary limited the MIA wide receiving corps to just 13 catches on 25 targets. When targeting his top three WRs of Jarvis Landry, DeVante Parker and Kenny Stills, QB Jay Cutler was held to a 46.8 passer rating and was intercepted once by **Brooks**.

Week Four vs. JAX (10/1), the Jets secondary limited Blake Bortles to 140 passing yards and a 52.1 passer rating. The secondary only allowed three wide receivers to catch a pass, holding Jaguars receivers to seven receptions for 70 yards.

Week Five at CLV (10/8), the Jets secondary held CLV receiving corps to 13 catches for 106 yards on 23 targets. When targeting wide receivers, QBs Kevin Hogan and DeShone Kizer combined for a 50.3 passer rating and one interception by CB **Morris Claiborne**.

MUHAMMAD WILKERSON

Week Seven at MIA (10/22), DL **Muhammad Wilkerson** logged his second career interception on a pass tipped at the line of scrimmage by S **Jamal Adams**. The interception was **Wilkerson's** second of his career (his first since 10/27/13 at CIN), and set up the Jets at the one-yard line, leading to a rushing touchdown by QB **Josh McCown**. **Wilkerson** 's interception makes him one of just seven defensive lineman to record an interception this season.

Defensive Linemen to Record an Interception this Season

Player	Team
A'Shawn Robinson	DET
Chris Jones	KC
Cameron Jordan	NO
Kony Ealy	NYJ
Muhammad Wilkerson	NYJ
Nazair Jones	SEA
Sheldon Richardson	SEA

Todd Bowles



NFL COACHING HISTORY

After a decorated eight-year playing career (1986-93), one that included stops at WAS and SF and culminated in a Super Bowl win in 1987, Bowles found success working for seven different teams, in varying capacities, both as a secondary coach and as

Hometown: Elizabeth, NJ	a defensive coordinator.
NFL Experience: 20	2015-PRESENT
	HEAD COACH
	2013-14
	DEFENSIVE
	COORDINATOR
UNDER TODD BOWLES	
odd Bowles, the 16th full-time head coach in franchise	SECONDARY/INTERIM HEAD COACH
history, returns for his third season with the Jets follow-	
ing a 5-11 campaign in 2016. Despite tying an NFL record with 75 players used in the regular season - including 49 differ-	2011
ent starters - Bowles oversaw a Jets defense in 2016 that con-	3 INTERIM HEAD COACH
tinued to display his defensive prowress in limiting the oppo- nent's rushing attack, allowing just 3.69 yards per carry while	2008-11
holding nine different opposing lead ball carriers to under 3.5	ASST. HEAD COACH/
yards per rush.	SECONDARY
AREAS OF FOCUS	2005-07
For Bowles , the key to having a successful team comes from	DEFENSIVE BACKS
executing in four key areas: running the ball, third down, red zone efficiency and turnovers. Through his first two seasons,	
Bowles has seen his defensive unit rank in the top five in the	2004
first categories, while finishing in the top half of the league in	SECONDARY
takeaways. Rankings from 2015-16	2001-03
-	DEFENSIVE
Rushing Defense (Yds/Gm) 3rd in NFL (91.1)	NICKEL PACKAGE
NFL Avg. (108.9)	2000
Third Down Defense (%)	DEFENSIVE BACKS
4th in NFL (36.4)	
NFL Avg. (39.3)	PRO BOWL(ES)
Rushing Offense (Yds/Gm) 8th in NFL (114.7)	Over Bowles ' time in Arizona and New York,
NFL Avg. (108.9)	eight different players at six different positions
Big Plays Rushing (Rushes of 10+ Yds)	have been awarded Pro Bowl honors, including five in his first season as Head Coach: LB John
	international and the season as read obtain. ED John

DL Calais Campbell, DL Muhammad Wilkerson, DL Leonard Williams, CB Patrick Peterson and CB Darrelle Revis.

PROBOWL Abraham, RB Chris Ivory, WR Brandon Marshall,

4th in NFL (106)

NFL Avg. (92.1)

TODD

College: Temple



HISTORICAL CONTAINMENT

Opposing rushing attacks have been limited in contests against the Jets under **Bowles**. Since becoming the Head Coach of the Jets, **Bowles'** defense has set the franchise record for an oppenent's rushing yards on three separate occasions, including the current record of 11 yards in a game against BLT (10/23/16).

New York Jets Record for Opposing Rushing Yards		
Opponent	Yards Allowed	Date
BLT	11	10/23/16
MIA	12	11/29/15
NE	16	10/25/15



AWARD TOUR

Despite key injuries in 2014, including losses to four starters, **Bowles**' defense in Arizona succeeded in allowing the fifth-fewest points in the NFL (18.7) and producing the seventh-most interceptions by season's end. **Bowles**' efforts earned him the distinction of the *Associated Press* Assistant Coach of the Year and the *Pro Football Writers Association* Assistant Coach of the Year, respectively.

CONTROLLING THE GROUND

During **Bowles**' tenure, the Jets have ranked near the top of the NFL in numerous offensive and defensive rushing categories. Over the 2015-16 seasons, the Jets ranked fourth in big plays rushing, logging 106 rushes of 10+ yards (nearly 14 plays more than the league average). Additionally, since 2015 the Jets defense ranks fourth with 97.5 rushing yards/game and fourth in rushing average with 3.78 yards/carry.

Top Rushing Defenses (Since 2015)						
Team	Yds/G	Rk	Avg	Rk	TDs	Rk
CAR	88.4	1st	3.87	6th	25	t-8th
SEA	91.4	2nd	3.66	1st	30	17th
ARZ	95.4	3rd	3.72	2nd	31	t-18th
NYJ	97.5	4th	3.78	4th	20	3rd
NE	97.7	5th	4.07	14th	18	2nd



Games of 70-or-Less Rush Yards Allowed (Since 2015)		
Team	No. of Games	
CAR	19	
ГЛИ	15	
SEA	14	

Since becoming head coach in 2015, the Jets have maintained a home-field advantage at MetLife Stadium, where they've held opponents to only 81.4 rushing yards per game. Of the 15 games that the Jets have kept opponents under 70 yards on the ground, nine of them have come at home, including Week Three this season when the Jets held MIA to 30 yards rushing (9/24).



MIKE CALDWELL



ASSISTANT HEAD COACH | INSIDE LINEBACKERS

Mike Caldwell returns for his third season as the team's assistant head coach | inside linebackers coach after joining Head Coach **Todd Bowles'** staff from the outset in 2015, guiding a group that last year saw 2016 first-round draft choice **Darron Lee** post 40 of his 76 tackles as a starter over the season's final six games. His charges were part of a defense that allowed just 3.69 yards per carry to opposing ball carriers, the fourth lowest average in the league, as the Jets were one of just five teams to surrender 91 or fewer rushing yards in a game 10 times, despite facing six of the top-10 running backs in rushing yards.

In his first season with the Jets (2015), **Caldwell's** unit was part of a defense that helped to set a franchise record with just 83.4 rushing yards per game allowed, as two of his linebackers, David Harris and **Demario Davis**, finished first and second on the team in total tackles with 128 and 118, respectively.

Prior to joining the Jets, **Caldwell** oversaw an ARZ linebacker group that contributed to a defense (coordinated by **Bowles**) that ranked fifth in points allowed per game in 2015 (18.7) despite the key losses of inside linebackers Karlos Dansby (free agency) and Daryl Washington (injury).

BRANT BOYER



SPECIAL TEAMS COORDINATOR

Brant Boyer returns for his second season as the special teams coordinator after initially joining Head Coach **Todd Bowles'** staff in 2016.

In his first season, kicker Nick Folk connected on 87.1% of his field goal attempts, tied for the sixth best in the league last season and the fourth highest mark in team history. Additionally, seventh-round rookie punter **Lachlan Edwards** matched a team rookie record with 75 punts.

Boyer joined the Jets after a four-year tenure in IND (2012-15), where he aided a special teams unit that ranked in the top 10 league-wide during that span in net punting average (third), kickoff return average (fourth), kickoff touchbacks (fourth) and field goal percentage (seventh), despite using three different players as primary punt returners and four different kick returners in his four seasons.

JOHN MORTON



OFFENSIVE COORDINATOR

John Morton was named the Jets offensive coordinator on January 31st, joining the team after 15 seasons in the NFL, the last two with NO as the team's wide receivers coach.

Over the last two seasons, NO wide receivers led the NFL with 507 receptions and 6,682 yards. Of that total, all but 49 receptions and 444 yards came from wide receivers with three or fewer years of experience. Under **Morton**, wide receivers Brandin Cooks and Michael Thomas each produced 1,100-yard seasons, while Cooks, Thomas, Willie Snead IV and Brandon Coleman all produced multiple touch-downs in each of their seasons under **Morton** despite all having three-or-fewer years of NFL experience.

Before his return to NO, **Morton** worked in SF coaching wide receivers (2011-14) for a team that reached the Super Bowl XLVII (2012) and the playoffs in three out his of four years. During that span, both wide receivers Anquan Boldin (2013-14) and Michael Crabtree (2012) produced 1,000-yard seasons. In addition to Boldin and Crabtree, three other players produced multiple touchdown seasons under him.

KACY RODGERS DEFENSIVE COORDINATOR

Kacy Rodgers returns for his third season as the Jets defensive coordinator after leading a 2016 defense that saw the rushing defense allow just 3.69 yards per carry, the fourth lowest average in the league, continuing the group's success against the run. Over his two seasons as defensive coordinator, **Rodgers'** group has held opposing runners to just 91.1 yards per game, the third fewest in the league during that span. Opposing ball carriers have gained just 3.64 yards per carry, the second best in the league.

In his first season as defensive coordinator (2015), **Rodgers'** unit registered 30 takeaways, increasing the team's total by 17 from the previous season, tying for the third most in the league and the most since the team recorded 31 in 2011. As a whole, the defense ranked in the top 10 in five major defensive categories, including points (No. 9), total defense (No. 4), rushing defense (No. 2), third downs (No. 3) and red zone (No. 1).

Prior to joining the Jets, **Rodgers** spent seven seasons coaching the defensive line in MIA. During his tenure, the MIA defense totaled 287 sacks, third most in the league during that span, and ranked in the top 10 in opponents' rushing average (4.02 yards per carry) and rushing touchdowns allowed (80). In 2014, the MIA defensive line produced 30.5 of the team's 39.0 sacks, the third consecutive season that it accounted for over 70% of the team's total.



TIM ATKINS



DEFENSIVE QUALITY CONTROL

Tim Atkins returns for his second season as the team's defensive quality control coach after initially joining Head Coach **Todd Bowles'** staff in 2016.

Prior to joining the Jets, **Atkins** worked with CLV charting games for two seasons (2014-15) and as a defensive assistant with BUF for two seasons (2011-12). Before joining BUF, he spent time in a variety of roles, including defensive quality control for the Florida Tuskers of the UFL, graduate assistant at Florida Atlantic University, defensive assistant for MIA and wide receivers coach (2005) and safeties coach (2004) at Whittier College after breaking in as an assistant defensive backs coach with Hamilton (AZ) HS.

JEREMY BATES



QUARTERBACKS

Jeremy Bates was named quarterbacks coach on February 8th, 2017, marking his return to the Jets, whom he coached for in 2005. For **Bates**, the position marks his first in the NFL since 2012 when he coached quarterbacks with CHI.

Prior to his time in CHI, **Bates** spent one season as the offensive coordinator for SEA, overseeing an offense that averaged 31.5 points in the postseason.

Between NFL positions, **Bates** spent one season at the University of Southern California, where he worked with Jets Offensive Coordinator **John Morton** (then the USC offensive coordinator/wide receivers coach) as the school's assistant head coach/quarterbacks coach.



Robby Brown returns for his third season with the Jets and his first as a defensive assistant, making the move to the other side of the ball after two years as the team's offensive quality control coach.

Prior to joining the Jets, **Brown** coached in the collegiate ranks for 10 seasons, working at South Alabama, Northwestern State, Valdosta State, Henderson State, Southwest Baptist and Troy. As offensive coordinator for Valdosta State in 2012, **Brown** helped the team capture the NCAA Division II National Championship, while averaging 469 yards and scoring 40 points per game.

DAVID DIAZ-INFANTE

ASSISTANT OFFENSIVE LINE

David Diaz-Infante returns for his second season with the Jets, and his third straight year with the club after he spent time as a training camp intern (2015).

Last season, **Diaz-Infante** coached an offensive line that saw nine different starters, including multiple starters at four of the five positions as four projected starters finished the year on injured reserve. Despite the turnover, the line helped blocked for an offense that finished in the top half of the league in both rushing yards (12th) and sacks allowed (t-16th).

Prior to his time with the Jets, **Diaz-Infante** served as an offensive assistant with ARZ for two seasons (2013-14), working on the same coaching staff as **Bowles**, who was the defensive coordinator at the time.



Karl Dorrell returns for his third season as the Jets wide receivers coach, marking his 28th season coaching at either the collegiate and professional level.

Last season, following an injury to Eric Decker, **Dorrell** would get increased contributions from **Quincy Enunwa**, who established career bests in every category and led the team in receiving yards and receiving touchdowns. Undrafted rookie wide receiver **Robby Anderson** finished with the sixth most receiving yards among rookie wide receivers in 2016 and finished seventh in franchise history for most receiving yards by a rookie, becoming the first Jets receiver with multiple touchdown receptions of 40+ yards since 2010.

In his first season with the Jets (2015), **Dorrell** oversaw a record-setting receiving group led by Brandon Marshall, who earned Pro Bowl recognition after posting franchise marks with 109 receptions (fourth in the league), 1,502 yards (fourth) and 14 receiving touchdowns (tied for first). Additionally, Decker and Marshall would combine for the most receptions and receiving touchdowns of any wide receiver duo in Jets history while finishing second in team annals in total receiving yards. The pair also logged touchdowns in the same game nine times, besting the previous NFL record established in 1998.



LA'ROI GLOVER



ASSISTANT DEFENSIVE LINE

La'Roi Glover was named assistant defensive line coach this offseason after seven years of experience working in the NFL and a 13-year playing career that saw him selected to multiple Pro Bowls.

Prior to joining the Jets, **Glover** spent seven seasons working as the Director of Player Programs for SL | LA. In that role he was responsible for assisting players with their transition into professional football and the development of programs to address off-the-field matters.

Glover spent 13 seasons as a defensive tackle in the league, playing in 193 games, that included 191 consecutive to finish his career, for OAK (1996), NO (1997-2001), DAL (2002-05) and SL (2006-08). He amassed 83.5 sacks during his career and was selected to six consecutive Pro Bowl teams, while also receiving All-Pro recognition four times. He was a first-team selection for the 2000s All-Decade team. During the 2000 season, **Glover** led the league with 17.0 sacks, the second most in league history among defensive tackles, and was named NFL Alumni Defensive Lineman of the Year as well as NFC Defensive Player of the Year.

KEVIN GREENE



OUTSIDE LINEBACKERS

Kevin Greene joined the New York Jets staff as the team's outside linebackers coach on January 28th, 2017, his second coaching position in the NFL following a 15-season, Hall-of-Fame playing career.

Prior to joining the Jets, **Greene** spent five seasons with GB as their outside linebackers coach. In those five seasons, GB produced 203.0 sacks, the fourth most in the league, while linebacker Clay Matthews produced 50.0 total sacks, the third most of any player and the most among any outside linebackers. Additionally, nine different outside linebackers produced multi-sack seasons for GB under **Greene**, including five rookies.

As a 3-4 outside linebacker during his playing career, **Greene** played for four different teams – LAN, PIT, CAR and SF – and notched 160.0 career sacks, the third most in league history and the most by a linebacker. A five-time Pro Bowl selection and three-time All-Pro selection, **Greene** registered 10 double-digit sack seasons and led his team in sacks 11 times while leading the league twice. He played in six conference championship games and one Super Bowl (XXX) and was inducted into the Pro Football Hall of Fame in 2016.

JEFF HAMMERSCHMIDT



ASSISTANT SPECIAL TEAMS

Jeff Hammerschmidt returns for his second season as the assistant special teams coach. He initially joined the staff with Special Teams Coordinator **Brant Boyer** in 2016, his first season in the NFL after a 24-year career coaching in the collegiate ranks.

In **Hammerschmidt's** first season, kicker Nick Folk connected on 87.1% of his field goal attempts, tied for the sixth best in the league last season and the fourth-highest mark in team history. Additionally, seventh-round rookie punter **Lachlan Edwards** matched a team-rook-ie record with 75 punts.

Prior to joining the Jets, **Hammerschmidt** served as a special teams coordinator for his alma mater Arizona (2008-11) before working in the same capacity at Colorado State (2012-15). In his time with the Rams, both the punter and kicker received honorable mention all-conference honors. Throughout his career, **Hammerschmidt** has coached every level of the defense (secondary, linebackers and defensive line) while also serving as a defensive coordinator for Southern Utah (1996-97), Saint Mary's (2000-02) and Montana (2003-04). He began his coaching career in 1992 as a graduate assistant at Arizona and has since worked with a handful of current and former NFL players, including Kris Dielman, Adewale Ogunleye, Antwaan Randle El and Brooks Reed.

JIMMIE JOHNSON

	60	
	Ĩ	6
1	No.e	

TIGHT ENDS

Jimmie Johnson returns for his third season as the Jets tight ends coach, originally joining the staff in 2015. In two seasons under Johnson, the tight ends have helped block for a rushing attack that has produced 114.7 yards per game, the eighth best average in the league.

Last season (2016), in-season waiver claim **Austin Seferian-Jenkins** posted eight of his 10 catches with the Jets over his final five contests.

Prior to joining the Jets, **Johnson** spent eight seasons as the MIN tight ends coach, utilizing a variety of different players in his time there. During his time in MIN, four different tight ends led the group in receptions, including Jermaine Wiggins (2006), Visanthe Shiancoe (2007-11), Kyle Rudolph (2012) and John Carlson (2013). Under **Johnson**, Shiancoe posted 208 catches for 2,424 yards and 24 touchdowns in five seasons, despite amassing just 35 catches for 253 yards and three touchdowns in the four seasons prior to joining MIN. In his final two seasons with **Johnson**, Rudolph, a former second-round selection, posted 12 touchdowns. Although he missed eight games in those two seasons, Rudolph's 12 touchdowns tied for the fifth-most among tight ends in the NFL. In their time under **Johnson**, MIN tight ends also excelled in the red zone, producing 36 touchdowns on just 75 targets, or almost half a touchdown per target, the best in the league.



MICK LOMBARDI



OFFENSIVE ASSISTANT | ASSISTANT QUARTERBACKS

Mick Lombardi was named as an offensive assistant | assistant quarterbacks coach on Head Coach **Todd Bowles**' staff on February 7th, 2017. Lombardi joins the Jets after spending the last four years working with SF in a variety of roles.

This season marks **Lombardi's** seventh season in the NFL after previously working with both SF and NE. With SF, **Lombardi** worked on both sides of the ball as an offensive quality control coach (2016) and offensive assistant (2014) and as a defensive assistant (2015) working with the defensive backs. He joined SF in 2013 as an assistant to Head Coach Jim Harbaugh.

Prior to his time with SF, **Lombardi** spent two seasons with NE, first as a scouting assistant (2011) and then as a scouting and coaching assistant (2012), working with the offense.

STEVE MARSHALL



OFFENSIVE LINE

Steve Marshall returns for his third season as the Jets offensive line coach, his 37th season coaching football and 10th in the NFL. Last season, **Marshall** coached an offensive line that saw nine different starters, including multiple starters at four of the five positions as four projected starters finished the year on injured reserve. Despite the turnover, the line helped blocked for an offense that finished in the top half of the league in both rushing yards (12th) and sacks allowed (t-16th).

In his first season (2015), **Marshall's** offensive line ranked in the top 10 in the league in sacks allowed, helping quarterback Ryan Fitzpatrick and running back Chris Ivory both establish career-best seasons as Fitzpatrick set a franchise record for most passing touchdowns (31) and Ivory earned Pro Bowl honors after gaining an AFC-leading 1,070 yards rushing.

Prior to the Jets, **Marshall's** lines helped two quarterbacks, Derek Anderson (CLV, 2007) and Aaron Rodgers (GB, 2014) earn Pro Bowl appearances. In CLV, he helped rookie first-round draft choice offensive tackle Joe Thomas earn Pro Bowl honors in his first two seasons, adding All-Pro recognition in his second, while his lines paved the way for running back Jamal Lewis to gain over 1,000 yards each year.

DAYLON McCUTCHEON

ASSISTANT DEFENSIVE BACKS

Daylon McCutcheon returns for his third season as the Jets assistant defensive backs coach after making his NFL coaching debut in 2015.

Since 2015, the Jets secondary has ranked in the top 10 in both passing defense and completion percentage allowed. Last season, the Jets improved from the league's lowest-ranked passing defense, allowing 302.1 yards per contest over the first eight weeks, to the league's second-ranked passing defense, allowing just 207.5 yards per game.

In his first full season with the Jets (2015), the defensive backs produced all 18 of the team's interceptions (fifth-most in the NFL), and held opposing quarterbacks to the lowest completion percentage in the league (57.1 percent) and the sixth-lowest quarterback ranking (79.0).

McCutcheon returned to the Jets after spending the 2013 training camp as a minority coaching intern, working with the defense. Prior to returning to the Jets, he assisted ARZ in the same capacity during the 2014 training camp, working with **Todd Bowles**, **Mike Caldwell** and the ARZ defense.

STUMP MITCHELL	
RUNNING BACKS	

Lyvonia "Stump" Mitchell joined the staff as the team's running backs coach on February 1st, 2017, marking his 16th season coaching running backs in the NFL.

Prior to joining the Jets, **Mitchell** spent nine seasons in SEA (1999-2007), two seasons in WAS (1998-99) and the last four seasons in ARZ (2013-16), turning an ARZ rushing attack that ranked 24th or worse each season from 2005-2012, including 32nd four times, to a top 10 rushing offense over the last two seasons.

Under **Mitchell**, four different backs — Ricky Watters (1999-00), Shaun Alexander (2001-05), Clinton Portis (2008) and David Johnson (2016) — have gained 1,000 yards rushing in a season, while Andre Ellington produced 1,000 scrimmage yards in each of his first two NFL seasons (2013-14). Additionally, Alexander (five times) and Johnson (each of the last two seasons) have produced 10 or more scrimmage touchdowns in a season, including Alexander's then-NFL record 28 in 2005 and Johnson's league-leading 20 last season. He has helped produce five Pro Bowl players: Alexander, Johnson, Portis, as well as fullbacks Mack Strong and Mike Sellers.



DEFENSIVE LINE

ROBERT NUNN



Robert Nunn was named the defensive line coach for the Jets on January 31st, 2017, his 18th season as a coach in the NFL and his 30th season coaching football.

Prior to the Jets, **Nunn** worked with CLV (2016), NYG (2010-15), TB (2009), GB (2005-08), MIA (2001-02, 04) and WAS (2003). He has been part of six top-10 defenses for three different teams, while 19 different players have produced at least 5.0 sacks in a season under him. Of those 19, 11 matched or established their single-season career bests while coached by him. Among the players coached by **Nunn** in the NFL are Hall of Famers Bruce Smith, who broke the NFL career sacks record under him in 2003, and Jason Taylor, who established a single-season best 18.5 sacks in 2002, as well as Jason Pierre-Paul and Justin Tuck, both of whom registered multiple 10+ sack seasons with him.

Before entering the coaching ranks in the NFL, **Nunn** spent 12 years coaching at the collegiate level, including eight seasons as the head coach (1992-99) at Georgia Military College in Milledgeville, GA after spending his first season at the school (1991) as the defensive coordinator. Among his other stops were coaching defensive ends at Tennessee, where he coached current Jets defensive coordinator **Kacy Rodgers**, and one season as the defensive line coach at Northeastern Oklahoma A&M College (1988).

JASON VRABLE



OFFENSIVE ASSISTANT

Jason Vrable was named to the staff as an offensive assistant on February 7th, 2017. Vrable joins the Jets after spending the previous four seasons with BUF.

In BUF, **Vrable** spent the first three seasons as offensive quality control coach before being promoted to assistant quarterbacks coach. He assumed the role of interim running backs coach following Anthony Lynn's promotion to offensive coordinator in Week Three. Since Week Three, BUF running backs Mike Gillislee (5.71) and LeSean McCoy (5.67) led all qualifying NFL runners in rushing average as the pair also accounted for 23 total touchdowns as part of a BUF offense that finished first in the league in rushing yards per game.

Prior to entering the NFL coaching ranks, **Vrable** spent two seasons at Syracuse, first working as an assistant to the wide receivers coach and then as an assistant to the quarterbacks coach. Following his time with the Orange, **Vrable** spent two seasons at the Univeristy of Charleston as the school's offensive coordinator and quarterbacks coach, as the school led its conference in total offense and rushing offense.

DENNARD WILSON



DEFENSIVE BACKS

Dennard Wilson joined the Jets staff as the team's defensive backs coach on January 18th, 2017 after five seasons with SL|LA.

With the Rams, **Wilson** held the defensive backs coaching position for the last two seasons, overseeing a passing defense that improved from 23rd in 2015 to ninth overall in 2016. Since 2015, cornerback Trumaine Johnson has picked off eight passes, tied for the fifth most in the league and third most among corners. Before spending the last two seasons as the defensive backs coach, **Wilson** worked as the SL defensive quality control coach after joining the team in 2012.

Wilson entered the NFL coaching ranks with SL after four years as a pro scout with CHI, evaluating pro players and scouting opponents.

Building the Jets

1	1	1		ľ	1	1	1	
1		1	7	į	1	į	1	

FREE AGENTS

21	DRAFT S	ELECTIONS	
Year	Player	Draft Round	Y
2011	Muhammad Wilkerson	1	2
	Bilal Powell	4	
	Jeremy Kerley ¹	5	
2012	Demario Davis ²	3	
2013	Brian Winters	3	2
2014	Dakota Dozier	4c	
2015	Leonard Williams	1	
	Bryce Petty	4	
2016	Darron Lee	1	2
	Christian Hackenberg	2	
	Jordan Jenkins	3	
	Juston Burris	4	
	Brandon Shell	5	
	Lachlan Edwards	7a	
2017	Jamal Adams	1	
	Marcus Maye	2	
	ArDarius Stewart	3	
	Chad Hansen	4	
	Jordan Leggett	5a	
	Elijah McGuire	6a	П
	Derrick Jones	6c	L
¹ Re-sianed	in 2017 ² Re-acquired via trade in	n 2017	Ρ

¹Re-signed in 2017 | ²Re-acquired via trade in 2017

UNDRAFTED FREE AGENTS

Year	Player
2013	Rontez Miles
2014	Brent Qvale
2016	Robby Anderson
	Lawrence Thomas
2017	Xavier Coleman

TRADE | WAIVER CLAIMS

Year	Player	Previous Team
2013	Ben Ijalana	(W-IND)
2014	Wesley Johnson	(W-PIT)
2016	Mike Pennel	(W-GB)
	Darryl Roberts	(W-NE)
	Austin Seferian-Jenkins	(W-TB)
2017	Terrence Brooks	(T-PHI)
	Kony Ealy	(W-NE)
	Thomas Hennessy	(T-IND)
	Jermaine Kearse	(T-SEA)

_			THEE MOENTE
nd	Year	Player	How Acquired
1	2015	James Carpenter	(UFA-SEA)
4		Josh Martin	(FA)
5		Buster Skrine	(UFA-CLV)
3		Julian Stanford	(FA)
3	2016	Bruce Carter	(FA)
4c		Matt Forté	(UFA-CHI)
1		Steve McLendon	(UFA-PIT)
4		Eric Tomlinson	(FA)
1	2017	David Bass	(FA)
2		Kelvin Beachum	(UFA-JAX)
3		Freddie Bishop	(FA)
4		Travaris Cadet	(FA)
5		Chandler Catanzaro	(FA)
7a		Morris Claiborne	(UFA-DAL)
1		Obum Gwacham	(FA)
2		Jonotthan Harrison	(UFA-IND)
3		Josh McCown	(FA)
4		Ed Stinson	(FA)
50			

10 **RESERVE | INJURED** Player **How Acquired** Year Dylan Donahue Drafted (5th) 2017 Quincy Enunwa Drafted (6th) 2014 **Brisly Estime** Undrafted Free Agent 2017 Chris Gragg Free Agent 2017 Bryson Keeton Undrafted Free Agent 2016 Lorenzo Mauldin Drafted (3rd) 2015 Undrafted Free Agent 2016 Doug Middleton Charone Peake Drafted (7b) 2016 Edmond Robinson Claimed (MIN) 2017 Devin Smith Drafted (2nd) 2015

RESERVE | NON-FOOTBALL INJURY

Player Jeremy Clark

1

18

How Acquired Drafted (6th)



5

9



	ROSTER COMPARISON		
	2017	2016	
Rookies and First-Year Players	12	14	
Players with Three-Years-or-Less of NFL Experience	30	27	
Players Ages 30-or-Older	3	12	
Players Drafted by the Jets	22	21	
Average Age of Roster	25.7	26.2	
Average Years of NFL Experience on Roster	3.7	4.4	
(JETS)	ROS	TER NOTABLES	



No. of First-Round Draft Picks (Drafted By): 6

Jamal Adams (NYJ), James Carpenter (SEA), Morris Claiborne (DAL), Darron Lee (NYJ), Muhammad Wilkerson (NYJ), Leonard Williams (NYJ)

No. of Second-Round Draft Picks (Drafted By): 7

Bruce Carter (DAL), Kony Ealy (CAR), Matt Forté (CHI), Christian Hackenberg (NYJ), Ben Ijalana (IND), Marcus Maye (NYJ), Austin Seferian-Jenkins (TB)

No. of Third-Round Draft Picks (Drafted By): 6

Terrence Brooks (BLT), Demario Davis (NYJ), Jordan Jenkins (NYJ), Josh McCown (ARZ), ArDarius Stewart (NYJ), Brian Winters (NYJ)

No. of Fourth-Seventh-Round Draft Picks (Drafted By): 18

David Bass (OAK), Kelvin Beachum (PIT), Juston Burris (NYJ), Dakota Dozier (NYJ), Lachlan Edwards (NYJ), Obum Gwacham (SEA), Chad Hansen (NYJ), Wesley Johnson (PIT), Derrick Jones (NYJ), Jeremy Kerley (NYJ), Jordan Leggett (NYJ), Elijah McGuire (NYJ), Bryce Petty (NYJ), Bilal Powell (NYJ), Darryl Roberts (NE), Brandon Shell (NYJ), Buster Skrine (CLV), Ed Stinson (ARZ)

No. of Undrafted Players (Original Team): 16

Robby Anderson (NYJ), Freddie Bishop (DET), Travaris Cadet (NO), Chandler Catanzaro (ARZ), Xavier Coleman (NYJ), Jonotthan Harrison (IND), Thomas Hennessy (IND), Jermaine Kearse (SEA), Josh Martin (KC), Steve McLendon (PIT), Rontez Miles (NYJ), Mike Pennel (GB), Brent Qvale (NYJ), Julian Stanford (JAX), Lawrence Thomas (NYJ), Eric Tomlinson (PHI)

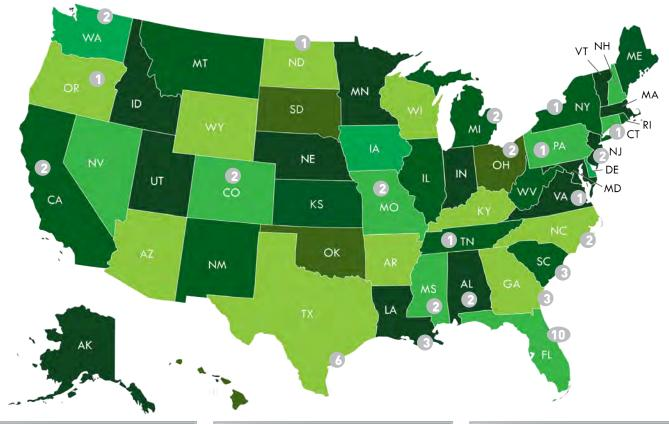
		ROSTER SUPERLATIVES
Longest Tenured Jet	7	Bilal Powell, Muhammad Wilkerson
Youngest Player		Jamal Adams
Oldest Player		Josh McCown
Most Experience		Josh McCown
Tallest Player	6-7	Brent Qvale
Shortest Player	5-9	Buster Skrine, Jeremy Kerley
Furthest Away From Home (in miles)	10,333	Lachlan Edwards (Melbourne, Australia)

NOTABLE NUMBERS

States represented on roster		
State with most players on roster School with most players on roster		
Players from New Jersey on the roster		
Players from New York on the roster		•
Coaches who played in the NFL	12	Todd Bowles, Brant Boyer, Mike Caldwell, Karl Dorrell, La'Roi Glover, Kevin Greene, Jeff Hammerschmidt, Jimmie Johnson, Daylon McCutcheon, Steve Mitchell, John Morton, Dennard Wilson
National Champions on the roster	6	Terrence Brooks, James Carpenter, Darron Lee, Jordan Leggett, ArDarius Stewart, Ed Stinson

Hometown Breakdown





10	FLORIDA
Robby Anderson	Fort Lauderdale
Terrence Brooks	Dunnellon
Travaris Cadet	Miami
Jonotthan Harrison	Groveland
Jordan Leggett	Navarre
Marcus Maye	Melbourne
Bilal Powell	Lakeland
Darryl Roberts	Lakeland
Ed Stinson	Homestead
Leonard Williams	Daytona Beach
5	TEXAS
Jamal Adams	Lewisville
Kelvin Beachum	Mexia
Jeremy Kerley	Austin
Josh McCown	Jacksonville
Bryce Petty	Midlothian
Eric Tomlinson	Klein
3	GEORGIA
James Carpenter	Augusta
Jordan Jenkins	Hamilton
Buster Skrine	Woodstock
3	LOUISIANA
Morris Claiborne	Shreveport
Matt Forté	Lake Charles
Elijah McGuire	Houma
3	SOUTH CAROLINA
Chandler Catanzaro	Greenville
Dakota Dozier	West Columbia
Brandon Shell	Goose Creek

2	ALABAMA
Steve McLendon	Ozark
ArDarius Stewart	Fultondale
2	CALIFORNIA
Obum Gwacham	Chino Hills
Chad Hansen	Fillmore
2	COLORADO
Josh Martin	Aurora
Mike Pennel	Denver
5	MICHIGAN
Freddie Bishop	Inkster
Lawrence Thomas	Detroit
2	MISSISSIPPI
Demario Davis	Collins
Derrick Jones	Europa
2	MISSOURI
David Bass	St. Louis
Kony Ealy	St. Louis
2	NEW JERSEY
Ben Ijalana	North Brunswick
Muhammad Wilkerson	Linden
2	NORTH CAROLINA
Juston Burris	Raleigh
Bruce Carter	Havelock

2	OHIO
Darron Lee Brian Winters	New Albany Hudsor
2	WASHINGTON
Jermaine Kearse Austin Seferian-Jenkins	Lakewood Fox Island
1	CONNECTICUT
Julian Stanford	Bloomfield
1	NEW YORK
Thomas Hennessy	Bardonia
<u>1</u>	NORTH DAKOTA
Brent Qvale	Willistor
1	OREGON
Xavier Coleman	Portland
1	PENNSYLVANIA
Rontez Miles	Braddocl
1	TENNESSEE
Wesley Johnson	Nashville
1	VIRGINIA
Christian Hackenberg	Palmyra
1	INTERNATIONAL
Lachlan Edwards	Hastings, Australia

Personnel Moves



			JANUARY	
	Pos	Player Coach	Transaction	
	DL	Kenny Anunike	Signed, Reserve Future	
	WR	Darius Jennings	Signed, Reserve Future	
	FB	Chris Swain	Signed, Reserve Future	
	DL	Claude Pelon	Signed, Reserve Future	
	ΤE	Jason Vander Laan	Signed, Reserve Future	
		Chan Gailey	Retired	
		Mark Collins	Informed he will not return	
		Joe Danna	Informed he will not return	
		Pepper Johnson Kevin Patullo	Informed he will not return	
		Marcel Shipp	Informed he will not return Informed he will not return	
	К	Ross Martin	Signed, Reserve Future	
	LS	Zach Triner	Signed, Reserve Future	
1	WR	Myles White	Signed, Reserve Future	
	FB	Julian Howsare	Signed, Reserve/Future	
	WR	Deshon Foxx	Signed, Reserve/Future	
, t	LB	Frank Beltre	Signed, Reserve Future	
5	DL	Mike Pennel	Claimed (GB)	
7	G	Brian Winters	Signed, Contract Extension	
	LB	Jeff Luc	Signed, Reserve Future	
3	WR	Frankie Hammond	Signed, Reserve Future	
			FEBRUARY	
	Pos	Player Coach	Transaction	
	LS	Josh Latham	Signed, Free Agent	
	Т	Jeff Adams	Signed, Free Agent	
	Κ	Nick Folk	Released	
	Т	Breno Giacomini	Released	
	С	Nick Mangold	Released	
			MARCH	
ľ	Pos	Player Coach	Transaction	
	WR	Brandon Marshall	Released	
	LB	Corey Lemioner Re-Si	gned, Unrestricted Free Agent	
	LB		gned, Unrestricted Free Agent	
	СВ	Darrelle Revis	Released	
	RB	Khiry Robinson	Released	
	Т	Kelvin Beachum Sign	ed, Unrestricted Free Agent (JAX)	
	Κ	Chandler Catanzaro	Signed, Free Agent	
	LS		gned, Unrestricted Free Agent	
	СВ	•	ed, Unrestricted Free Agent (DAL)	
	QB	Josh McCown	Signed, Free Agent	
	DL	Mike Pennel	Re-Signed, Free Agent	
	WR	_	, Unrestricted Free Agent (SF)	
		Populialana Do Cignod Uprosticted Free Agent		

24 Т Ben Ijalana Re-Signed, Unresticted Free Agent 28 С

Jonotthan Harrison Signed, Free Agent

APRIL

Transaction

Player | Coach Pos

NULADY

	ΤE	Brian Parker	Signed, Free Agent
	СВ	John Ojo	Signed, Free Agent
3	С	Wesley Johnson	Re-Signed, Restricted Free Agent
4	LB	Julian Stanford	Released
7	LB	Julian Stanford	Re-Signed, Free Agent
	СВ	Marcus Williams	Re-Signed, Restricted Free Agent
6	RB	Brandon Burks	Waived
	WR	Darius Jennings	Waived
	LS	Josh Latham	Waived
	LB	Jeff Luc	Waived
	DL	Julien Obioha	Waived
7	S	Jamal Adams	Selected in the NFL Draft (1st)
	DL	Kenny Anunike	Waived
8	S	Marcus Maye	Selected in the NFL Draft (2)
	WR	ArDarius Stewart	Selected in the NFL Draft (3)
9	WR	Chad Hansen	Selected in the NFL Draft (4)
	ΤE	Jordan Leggett	Selected in the NFL Draft (5a)
	LB	Dylan Donahue	Selected in the NFL Draft (5b)
	RB	Elijah McGuire	Selected in the NFL Draft (6a)
	СВ	Jeremy Clark	Selected in the NFL Draft (6b)
	СВ	Derrick Jones	Selected in the NFL Draft (6c)

MAY

Transaction

Claimed (SF)

Released

Waived

Waived

Waived

Waived

Waived

Player Coach Pos 0L Alex Balducci LB **Bruce Carter** Re-Signed, Unrestricted Free Agent S Marcus Gilchrist СВ Nick Marshall FB Chris Swain LB Austin Calitro Signed, Undrafted Free Agent СВ Xavier Coleman Signed, Undrafted Free Agent WR **Brisly Estime** Signed, Undrafted Free Agent Signed, Undrafted Free Agent FB Anthony Firkser DL Patrick Gamble Signed, Undrafted Free Agent LB **Connor Harris** Signed, Undrafted Free Agent Signed, Undrafted Free Agent Javarius Leamon 0L Signed, Undrafted Free Agent Chris Bordelon Ben Braden 0L Signed, Undrafted Free Agent 0L **Donald Hawkins**

Gabe Marks Signed, Undrafted Free Agent John Ojo Zach Triner

Т

WR

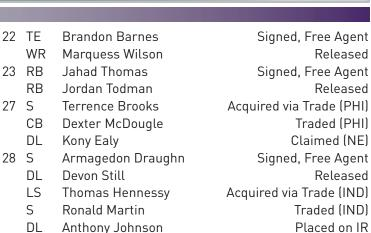
CB

LS

WR **KD** Cannon Claimed (SF) WR Deshon Foxx Waived 15 LB Austin Calitro Waived Signed, Undrafted Free Agent LΒ Jevaris Jones 22 WR Deshon Foxx Signed, Free Agent

Personnel Moves

			MAY (cont.)
	Pos	Player Coach	Transaction
23	WR	Devin Smith	Placed on IR
30	TE	Braedon Bowman	Waived
-	DB	Corey White	Signed, Free Agent
			JUNE
	Pos	Player Coach	Transaction
1	LB	Demario Davis	Acquired via Trade (CLV)
2	S LB	Calvin Pryor	Traded (CLV)
Ζ	ld S	Jevaris Jones Shamarko Thomas	Waived Signed, Free Agent
5	WR	Quinton Patton	Placed on IR
J	WR	Devin Street	Signed, Free Agent
6	LB	David Harris	Released
8	WR	Quinton Patton	Released
9	LB	Spencer Paysinger	Signed, Free Agent
12	LB	Randell Johnson	Waived
13	RB	Jordan Todman	Signed, Free Agent
20	WR WR	Eric Decker	Released
20	VVIC	Marquess Wilson	Signed, Free Agent
			JULY
<u> </u>	Pos	Player Coach	Transaction
26	WR	Lucky Whitehead	Claimed (DAL)
27	WR RB	Devin Street Marcus Murphy	Waived Claimed (NO)
27	RB	Brandon Wilds	Waived
29	ΤE	Chris Gragg	Signed, Free Agent
	WR	KD Cannon	Waived
30	СВ	Bryson Keeton	Placed on IR
_	СВ	David Rivers	Signed, Free Agent
			AUGUST
	Pos	Player Coach	Transaction
4	DL	Brandin Bryant	Placed on IR
	WR	Bruce Ellington	Claimed (SF)
	DL TE	Jeremy Faulk Brian Parker	Signed, Undrafted Free Agent Placed on IR
	DL	Devon Still	Signed, Free Agent
	DB	Corey White	Placed on IR
6	FB	Algernon Brown	Signed, Free Agent
	WR	Bruce Ellington	Waived, Failed Physical
13	S	Robenson Therezie	Claimed (NO)
1/	FB	Algernon Brown	Waived
14	WR WR	Dan Williams Deshon Foxx	Signed, Undrafted Free Agent Waived
16	WR	Kenbrell Thompkins	Signed, Free Agent
10	DB	Doug Middleton	Placed on IR
		5	



Anthony Johnson

1

2

SEPTEMBER

Pos	Player Coach	Transaction
WR	Jermaine Kearse	Acquired via Trade (SEA)
DL	Sheldon Richardson	Traded (SEA)
WR	Quincy Enunwa	Placed on IR
ΤE	Chris Gragg	Placed on IR
LB	Corey Lemonier	Placed on IR
СВ	Jeremy Clark	Placed on Reserve/NFI
Т	Jeff Adams	Waived
ΤE	Brandon Barnes	Waived
CB	Armagedon Draughn	Waived
DL	Jeremy Faulk	Waived
WR	Chris Harper	Waived
K	Ross Martin	Waived
LB	Spencer Paysinger	Released
CB	David Rivers	Waived
OL	Craig Watts	Waived
WR	Myles White	Waived
WR	Kalif Raymond	Claimed (DEN)
LB	Edmond Robinson	Claimed (MIN)
WR	Damore'ea Stringfellow	Claimed (MIA)
ΤE	Will Tye	Claimed (NYG)
LB	Frank Beltre	Signed, Practice Squad
OL	Ben Braden	Signed, Practice Squad
CB	Xavier Coleman	Signed, Practice Squad
DL	Deon Simon	Signed, Practice Squad
OL	Alex Balducci	Waived
LB	Frank Beltre	Waived
LB	Freddie Bishop	Waived
OL	Chris Bordelon	Waived
OL	Ben Braden	Waived
СВ	Xavier Coleman	Waived
FB	Anthony Firkser	Waived
DL	Patrick Gamble	Waived
WR	Frankie Hammond	Waived
LB	Connor Harris	Waived
Т	Javarius Leamon	Waived
WR	Gabe Marks	Waived

Personnel Moves



Pos

2

3

5

6

7

14 16

18

19 21

26

Player Coach

RB	Romar Morris	Waived
RB	Marcus Murphy	Waived
LS	Tanner Purdum	Released
DL	Deon Simon	Waived
S	Robenson Therezie	Waived
RB	Jahad Thomas	Waived
S	Shamarko Thomas	Released
DL	Lawrence Thomas	Waived
WR	Kenbrell Thompkins	Released
ΤE	Jason Vander Laan	Waived
WR	Dan Williams	Waived
WR	Jalin Marshall	Reserve/Suspended
ΤE	Austin Seferian-Jenkins	Reserve/Suspended
LB	Bruce Carter	Signed, Free Agent
LB	Lorenzo Mauldin	Placed on IR
LB	Freddie Bishop	Signed, Practice Squad
DL	Patrick Gamble	Signed, Practice Squad
G	Geoff Gray	Signed, Practice Squad
RB	Marcus Murphy	Signed, Practice Squad
WR	JoJo Natson	Signed, Practice Squad
СВ	Terrell Sinkfield	Signed, Practice Squad
WR	Jeremy Kerley	Signed, Free Agent
FB	Julian Howsare	Waived
DL	Lawrence Thomas	Signed, Practice Squad
DL	Patrick Gamble Terr	ninated from Practice Squad
ΤE	Neal Sterling	Signed , Free Agent
WR	Damore'ea Stringfellow	
WR	Damore'ea Stringfellow	• ·
LB	Frank Beltre	Released, Practice Squad
DL	Claube Pelon	Waived
LB	Freddie Bishop	Signed from Practice Squad
DL	Lawrence Thomas	Signed from Practice Squad
DL	Claude Pelon	Signed, Practice Squad
ΤE		Reinstated from Suspension
LB	Edmond Robinson	Placed on IR
WR	Kalif Raymond	Waived
LB	David Bass	Signed, Free Agent
LB	Freddie Bishop	Waived
WR	Kalif Raymond	Signed, Practice Squad
СВ	Robert Nelson	Signed, Practice Squad
WR	Kalif Raymond	Released, Practice Squad
RB	Travaris Cadet	Signed, Free Agent

27 Charone Peake Placed on IR WR

OCTOBER

Transaction

Placed on IR

Waived

Waived

Waived

Waived

SEPTEMBER (cont.) Transaction Pos Player Coach 2 WR Jalin Marshall Reinstated from Suspension 3 ΤE Will Tye RB Marcus Murphy Terminated from Practice Squad 4 LB **Obum Gwacham** Signed, Free Agent DL Ed Stinson Signed, Free Agent LB Dylan Donahue Signed, Practice Squad LB Freddie Bishop 5 TE Neal Sterling LB Freddie Bishop Signed from Practice Squad 6 СВ 9 Marcus Williams RB Jahad Thomas Signed, Practice Squad 10 WR Jalin Marshall 14 СВ Xavier Coleman Signed from Practice Squad 17 WR Jalin Marshall Signed, Practice Squad 18 S Harold Jones-Quartey Signed, Practice Squad RB Jahad Thomas Released, Practice Squad

2017 NEW YORK JETS MEDIA INFORMATION @ NEWYORKJETS.com | @NYJETS | @NYJETSPR

Offensive Statistics



Won 3, Lost 4									Rushing			No.	Yds	Avg	Long	ј 1
Date	W	//L		Scor	re		C)pponent	B.Powell			60	283	4.7	75t	t
/10/2017		L		12-2	21		at Buf	falo Bills	E.McGuire			47	205	4.4	69t	t
2/17/2017		L		20- 4	45	at (Dakland	d Raiders	M.Forté			39	157	4.0	16	5
2/24/2017		w		20-		ut .		Dolphins	J.McCown			20	57	2.9	22	2
10/1/2017		W		23-2		lack		Jaquars	A.Stewart			3	18	6.0	11	l i
								5	T.Cadet			1	3	3.0	3	}
10/8/2017		W		17-1				d Browns	Team			170	723	4.3	75t	Ł
10/15/2017		L		17-2				l Patriots	Opponents			206	886	4.3	52t	Ł
10/22/2017		L		28-3	31	at	Miami	Dolphins	Receiving			No.	Yds	Avg	Long	a 1
			N	ew York	Jets		0	oponent	J.Kearse			27	328	12.1	44	-
Fotal First Downs					115			150	A.Seferian-Jenk	ins		26	173	6.7	2	
Rushing					29			43	R.Anderson			21	331	15.8	69	
Passing					75			82	J.Kerley			21	210	10.0	31	t
Penalty					11			25	M.Forté			19	158	8.3	34	4
Brd Down: Made/Att					38/96			39/96	B.Powell			15	112	7.5	3	1
Brd Down Pct.				3	39.6%			40.6%	E.McGuire			5	55	11.0	22	2
4th Down: Made/Att					3/5			1/5	E.Tomlinson			4	85	21.3	34	4
ith Down Pct.				6	0.0%			20.0%	W.Tye ^{NWT}			4	38	9.5	2	1
Possession Avg.				2	29:51			30:09	A.Stewart			4	36	9.0	24	
Fotal Net Yards					2184			2505	T.Cadet			3	26	8.7	13	
Avg. Per Game				:	312.0			357.9	L.Thomas			2	20	10.0	1	
Total Plays					414			463	M.Williams ^{NWT}			1	31	31.0	3	1
Avg. Per Play					5.3			5.4	N.Sterling ^{NWT}			1	8	8.0		8
Net Yards Rushing					723			886	C.Peake ^{IR}			1	3	3.0		3
Avg. Per Game					103.3			126.6	Team			154	1614	10.5	69	
Total Rushes					170			206	Opponents			149	1678	11.3	4	
Net Yards Passing					1461			1619				147	1070	11.5		
Avg. Per Game				:	208.7			231.3	Interceptions			No.	Yds	Avg	Long	-
Sacked/Yards Lost				22	2/153			10/59	M.Maye			2	44	22.0	32	
Gross Yards					1614			1678	T.Brooks			2	13	6.5	1:	3
Attempts/Completior	IS			222	2/154			247/149	J.Burris			1	48	48.0	48	
Completion Pct.				6	9.4%			60.3%	M.Claiborne			1	28	28.0	28	
Had Intercepted					7			9	K.Ealy			1	9	9.0		9
Punts/Average				37	/46.9			36/46.0	M.Wilkerson			1	3	3.0		3
Net Punting Avg.					42.0			41.8	B.Skrine			1	0	0.0		0
Penalties/Yards				57	7/546			50/408	Team			9	145	16.1	4	
Fumbles/Ball Lost					14/6			6/2	Opponents			7	22	3.1	1:	2
Touchdowns					15			21	Punting	No	Yds	Avg	Net	ТВ	In	Lg
Rushing					5			5	L.Edwards	37	1737	46.9	42.0	2		70
Passing					10			15	Team	37	1737	46.9	42.0	2		70
Returns					0			1	Opponents	36	1657	46.0	41.8	2		65
Score by Quarter	Q1		Q2	Q3		Q4	ОТ	Pts	Punt Returns		Ret	FC	Yds	Ave	Long	1
Team	28		46	43		17	3	137	J.Kerley		13	г с 8	76	Avg 5.8	Long 15	
Opponents	21		45	28		67	0	161	K.Raymond ^{NWT}		5	3	38	7.6		
									Team		18	11	114	6.3	25 25	
Scoring TD	Ru	Pa	Rt	PAT	FG	2pt	Sfty	Pts	Opponents		18	9	142	8.3 7.9	25 19	
C.Catanzaro 0	0	0	0		11/13	0	0	47			10	,	142	7.7	17	
J.Kearse 4	0	4	0	0/0	0/0	0	0	24	Kickoff Return	15		No.	Yds	Avg	Long	٦
A.Seferian-Jenkins 3	0	3	0	0/0	0/0	0	0	18	A.Stewart			7	129	18.4	32	
R.Anderson 2	0	2	0	0/0	0/0	0	0	12	K.Raymond ^{NWT}			3	85	28.3	40	
	2	0	0	0/0	0/0	0	0	12	D.Bass			1	10	10.0	10	
	2	0	0	0/0	0/0	0	0	12	J.Jenkins			1	7	7.0	7	
3.Powell 2	0	1	0	0/0	0/0	0	0	6	Team			12	231	19.3	40	
B.Powell 2 .Kerley 1		0	0	0/0	0/0	0	0	6	Opponents			9	201	22.3	31	
B.Powell 2 .Kerley 1 McGuire 1	1				1/10	0	0	137								E (
B. Powell2.Kerley1.McGuire1Team15	1 5	10		14/14 1					Field Goale		1	_19	20-20	20-30	<u>////0</u>	
B. Powell2I. Kerley1E. McGuire1Team15	1		0 1		5/10	0	0	161	Field Goals				20-29	30-39	40-49	50
3. Powell 2 1. Kerley 1 E. McGuire 1 Team 15 Opponents 21	1 5 5	10 15	1	20/21	5/10				C.Catanzaro			0/0	3/3	0/0	6/8	2/
B.Powell2J.Kerley1E.McGuire1Team15	1 5 5 • Team	10 15 n: 0/1	1 , Opp	20/21 ponents: (5/10 D/O	0	0	161								

Fumbles Lost: J.McCown 2, J.Kerley 1, A.Seferian-Jenkins 1, K.Raymond 1, E.McGuire 1 **Total: 6**

Reserve/Injured | NWT Not With Team Opponent Fumble Recoveries: B.Skrine 1, F.Bishop 1 Total: 2

Passing Cmp TD Yds Cmp% Yds/Att TD% Int% Rating Att Int Long Sack Lost J.McCown 221 153 1583 69.2% 7.2 10 4.5% 7 3.2% 69t 22 153 91.5 31 100.0% 31.0 0 0.0% 0 0.0% 31 0 0 118.8 L.Edwards 1 1 222 154 1614 69.4% 7.3 10 4.5% 7 3.2% 69t 22 153 92.1 Team Opponents 247 149 1678 60.3% 6.8 15 6.1% 9 3.6% 47 10 59 85.7



Defensive Statistics

Player	Totals	Tackles	Assists	TFL	Sacks	Yards	QH	INT Y	Yards	PD	FF	FR Y	ards
Demario Davis	76	47	29	4	2.5	12.0	5	-	-	1	-	-	-
Darron Lee	56	40	16	5	1.0	0.0	1	-	-	1	2	-	-
Marcus Maye	36	25	11	-	-	-	1	2	44	2	-	-	-
Jamal Adams	34	26	8	3	2.0	18.0	2	-	-	4	-	-	-
Buster Skrine	32	28	4	1	1.0	12.0	2	1	0	3	1	1	0
Leonard Williams	30	15	15	1	-	-	9	-	-	-	-	-	-
Morris Claiborne	29	25	4	2	-	-	-	1	28	6	-	-	-
Muhammad Wilkerson	28	15	13	-	-	-	4	1	3	2	-	-	-
Jordan Jenkins	21	11	10	2	-	-	9	-	-	-	-	-	-
David Bass	19	12	7	3	2.0	3.0	6	-	-	-	-	-	-
Steve McLendon	18	13	5	3	-	-	1	-	-	-	-	-	-
Mike Pennel	14	9	5	-	-	-	-	-	-	-	-	-	-
Darryl Roberts	15	14	1	1	-	-	-	-	-	3	-	-	-
Josh Martin	15	8	7	5	1.5	3.0	3	-	-	-	-	-	-
Kony Ealy	9	6	3	1	-	-	3	1	-	8	-	-	-
Julian Stanford	7	4	3	-	-	-	-	-	-	-	-	-	-
Freddie Bishop	6	3	3	-	-	-	-	-	-	-	-	1	0
Juston Burris	6	5	1	-	-	-	-	1	48	1	-	-	-
Terrence Brooks	4	3	1	-	-	-	3	2	13	3	-	-	-
Dylan Donahue ^{IR}	4	2	2	-	-	-	4	-	-	-	-	-	-
Claude Pelon ^{PS}	4	2	2	-	-	-	-	-	-	-	-	-	-
Ed Stinson	3	1	2	-	-	-	-	-	-	-	-	-	-
Rontez Miles	-	-	-	-	-	-	1	-	-	-	-	-	-
Totals	466	314	152	31	10.0	48.0	54	9	136	34	3	2	0

JETS

JETS

SPECIAL TEAMS TACKLES

Player	Totals	Tackles	Assists
Julian Stanford	9	4	5
Josh Martin	8	5	3
Rontez Miles	8	4	4
Bruce Carter	6	2	4
Jordan Jenkins	4	2	2
David Bass	2	1	1
Thomas Hennessy	2	2	0
Darryl Roberts	2	1	1
ArDarius Stewart	2	1	1
Lawrence Thomas	2	1	1
Marcus Williams ^{NWT}	2	1	1
Jamal Adams	1	0	1
Terrence Brooks	1	0	1
Juston Burris	1	0	1
Dylan Donahue ^{IR}	1	0	1
Charone Peake ^{IR}	1	1	0
Edmond Robinson ^{IR}	1	1	0
Eric Tomlinson	1	1	0
Totals	54	27	27

SPECIAL TEAMS STATISTICS

Touchdowns:	0	
Blocked Punts:	0	
Blocked Punt Returns:	0	
Blocked Field Goals:	0	
Blocked FG Returns:	0	
Blocked Extra Point:	0	
Forced Fumbles:	1	Thomas Hennessy (at CLV, 10/8)
Fumble Recoveries:	0	

Key: TFL = Tackles for Loss, QH = Quarterback Hits; INT = Interception; FF = Forced Fumbles, FR = Fumble Recovery, PD = Pass Defensed

^{IR}Injured Reserve | ^{NWT}Not With Team | ^{PS}Practice Squad

The Last Time...

PASSING

09/03/95

09/09/12

09/17/17

01/01/17

Won in Overtime

won in	Uvertime	
JETS: OPP:	23-20 vs. JAX (41-yd FG by Chandler Catanzaro) 30-24, at MIN (87-yd TD by Jarius Wright)	10/01/17 12/07/14
Won in	Last 2:00 of Regulation	
JETS:	19-16 (Randy Bullock 40-yd FG; 0:36 in 4Q) at DAL	12/19/15
OPP:	31-28 (Cody Parkey 39-yd FG; 0:22 in 4Q), at MIA	10/22/17
Tied Ga	me in Last 2:00	
JETS:	17-17 (Nick Folk 50-yd FG; 1:57 in 4Q) at SF	12/11/16
OPP:	20-20 (Jason Myers 22-yd FG), vs. JAX	10/01/17
Shutou		
JETS:	37-0 vs. CIN	01/13/10
OPP:	31-0, at SD	10/05/14
	Three-or-Less Points	10,00,14
JETS:	17-14 at CLV	10/08/17
OPP:	31-28 at MIA	10/22/17
	Eight-or-Less Points	10,22,17
JETS:	17-14 at CLV	10/08/17
OPP:	31-28 at MIA	10/22/17
	20+ Points	10/22/17
JETS:	30-10 vs. BUF	01/01/17
OPP:	45-20, at OAK	09/17/17
	er Trailing by 20+ Points	• . , ,
JETS:	40-37 (Trailed 30-7 with 00:12 in 3Q) vs. MIA	10/23/00
OPP:	31-27 (Trailed 21-0 with 5:53 in 2Q), vs. NE	11/10/96
	er Trailing by 10+ Points	11,10,70
JETS:	23-17 (Trailed 17-3 with 1:43 in 2Q) at SF	12/11/16
OPP:	31-28 (Trailed 28-14 with 11:22 in 4Q), at MIA	10/22/17
		10/22/17
JETS:	er Trailing in the Fourth Quarter 23-17 (Trailed 17-14 until 8:23) at SF	10/11/1/
OPP:	31-28 (Trailed 28-21 until 6:20), at MIA	12/11/16 10/22/17
		10/22/17
	er Trailing at Halftime	10/11/1/
JETS: OPP:	23-17 (Trailed 17-3 at Half) at SF 31-28 (Trailed 21-14 at Half), at MIA	12/11/16 10/22/17
UPP:	51-20 (11 dileu 21-14 di Adii), di MiA	10/22/17
	OEE	ENSE
	UFF	ERSE
500+ To	tal Net Yards (Team)	
JETS:	513 (182 rush, 331 pass) vs. BUF	09/22/13
OPP:	511 (125 rush, 386 pass), at NE	11/13/08
	tal Net Yards (Team)	
JETS:	408 (74 rush, 334 pass) vs. NE	10/15/17
OPP:	419 (140 rush, 279 pass), at CLV	10/08/17
	nts Scored (Team)	,, .,
JETS:	56 vs. ARZ	09/28/08
JL1J.		07/20/00

100+ Pa JETS: 0PP:	sser Rating (Individual) Josh McCown (108.4), at MIA Jay Cutler (114.1) & Matt Moore (10)	10/22/17 2.9), at MIA 10/22/17
400+ Ne JETS: OPP:	et Passing Yards (Team) 473 (69 att) at BLT 426 (57 att), vs. ARZ	12/24/00 09/28/08
300+ Ne JETS: OPP:	et Passing Yards (Team) 334 (47 att) vs. NE 326 (37 att), at MIA	10/15/17 10/22/17
400+ Pa JETS: 0PP:	ssing Yards (Individual) Vinny Testaverde (481) at BLT Matt Cassel (400), at NE	12/24/00 11/13/08
300+ Pa JETS: OPP:	ssing Yards (Individual) Josh McCown (354 yds) vs. NE Josh McCown (341 yds), at CLV	10/15/17 10/30/16
50+ Pas JETS: 0PP:	sing Attempts (Individual) Ryan Fitzpatrick (50 att.) at NYG Tom Brady (50 att.), vs. NE	12/06/15 11/27/16
	sing Attempts (Individual) Josh McCown (47 att.), vs. NE Jay Cutler (44 cmp.), vs. MIA	10/15/17 09/24/17
	s Completions (Individual) Josh McCown (31 cmp.) vs. NE Tom Brady (30 cmp.), vs. NE	10/15/17 11/27/16
	s Completions (Individual) Josh McCown (31 cmp.) vs. NE Jay Cutler (26 cmp.), vs. MIA	10/15/17 09/24/17
••••	Jachdown Passes (Individual) Brett Favre (6*) vs. ARZ Dan Marino (6), vs. MIA	09/28/08 09/21/86
	puchdown Passes (Individual) Brett Favre (6*) vs. ARZ	*Tied Franchise Record 09/28/08
OPP:	Andy Dalton (5), at CIN	10/27/13 *Tied Franchise Record
Four+ To JETS: OPP:	ouchdown Passes (Individual) Ryan Fitzpatrick (4) vs. MIA Matt Moore (4), vs. MIA	11/29/15 12/17/16
		RUSHING
JETS: 0PP:	ishing Yards (Team) 316 (54 att.) at OAK 328 (47 att.), at NE	10/25/09 09/18/83
200+ Ru JETS: OPP:	ishing Yards (Team) 256 (32 att.) vs. JAX 248 (27 att.), at SF	10/01/17 12/11/16
200+ Ru JETS: OPP:	shing Yards (Individual) Thomas Jones (210 yds*) vs. BUF Thurman Thomas (214 yds), vs. BUF	10/18/09 09/24/90 *Franchise Record

OPP:

OPP:

OPP:

OPP:

No Turnovers JETS: vs. BUF

No Sacks Allowed

JETS: at KC

52, at MIA 40+ Points Scored (Team) JETS: 48 vs. BUF

45, at OAK

at OAK

vs. NE



RUSHING (continued)

Consecutive 100-Yard Rushing Performances (Individual)

JETS:	Chris Ivory (166 yds) at MIA (London)	10/04/15
	Chris Ivory (146 yds) vs. WAS	10/18/15
OPP:	Branden Oliver (114 yds), at SD	10/05/14
	Ronnie Hillman (100 yds), vs. DEN	10/12/14
50+ Rus	shing Attempts (Team)	
JETS:	52 (177 yds) vs. NE	10/20/13
OPP:	50 (151 yds), vs. NE	12/26/05
40+ Rus	shing Attempts (Team)	
JETS:	40 (188 yds) at SF	12/11/16
OPP:	42 (190 yds), at BUF	09/10/17
30+ Rus	shing Attempts (Individual)	
JETS:	Matt Forté (30) vs. BLT	10/23/16
OPP:	Clinton Portis (36), vs. WAS	11/04/07
Three+	Rushing Touchdowns (Individual)	
JETS:	Matt Forté (3) at BUF	09/15/16
OPP:	David Johnson (3), at ARZ	10/17/16
Two Ru	shing Touchdowns (Individual)	
JETS:	Bilal Powell (2) at SF	12/11/16
OPP:	LeGarrette Blount (2), at NE	12/24/16
Rush of	70 Yards or More (Individual)	
JETS:	Bilal Powell (75t) vs. JAX	10/01/17
OPP:	Lamar Miller (97t), at MIA	12/28/14
Rush of	40 Yards or More (Individual)	
JETS:	Bilal Powell (75t) vs. JAX	10/01/17
	Elijah McGuire (69t) vs. JAX	10/01/17
OPP:	Cordarrelle Patterson (43t)	09/17/17
	Jalen Richard (52t)	09/17/17

RECEIVING

OPP:

10+ Red	ceptions (Individual)	
JETS:		12/17/16
OPP:	Mike Wallace (10 rec.), vs. BLT	10/23/16
200+ Re	eceiving Yards (Individual)	
JETS:	Eric Decker (221 yds) at MIA	12/28/14
OPP:	Jordy Nelson (209 yds), at GB	09/14/14
100+ Re	eceiving Yards (Individual)	
JETS:	Quincy Enunwa (109 yds) vs. NE	11/27/16
OPP:	TY Hilton (146 yds), vs. IND	12/05/16
Consec	utive 100-Yard Receiving Games (Individual)	
JETS:	Brandon Marshall (115 yds) vs. NE	12/27/15
	Brandon Marshall (126 yds) at BUF	01/03/16
OPP:	Mike Wallace (120 yds), vs. BLT	10/23/16
	Terrelle Pryor (101 yds), at CLV	10/30/16
Two 10	0-Yard Receivers in Same Game	
JETS:	Brandon Marshall (101 yds) at BUF	09/15/16
	Eric Decker (126 yds) at BUF	
OPP:	Allen Hurns (122 yds), vs. JAX	11/08/15
	Allen Robinson (121 yds), vs. JAX	
Three+	Receiving Touchdowns (Individual)	
JETS:	Plaxico Burress (3) vs. SD	10/23/11
OPP:	Michael Crabtree (3), at OAK	09/17/17
Two Re	ceiving Touchdowns (Individual)	
JETS:	Jermaine Kearse (2), at OAK	09/17/17
OPP:	Kenny Stills (2), at MIA	10/22/17

Multipl	e Receivers with Multiple Receiving TDs	
JETS:	Laveranues Coles (3) vs. ARZ	09/28/08
	Jerricho Cotchery (2)	
OPP:	Andre Reed (2), at BUF	11/24/96
	Steve Tasker (2)	
Pass Re	eception of 70 Yards or More	
JETS:	Eric Decker (74t yds) at MIA	12/28/14
OPP:	Sammie Coates (72t yds), at PIT	10/09/16
Pass Reception of 40 Yards or More		
JETS:	Jermaine Kearse (44 yds) vs. NE	10/15/17

Jer mame Real Se (44 yus) vs. NE	10/15/17
Brandin Cooks (42 yds), vs. NE	10/15/17

DEFENSE

Shutou	t				
JETS:	37-0 vs. CIN	01/03/10			
OPP:	31-0, at SD	10/05/14			
	Game without Allowing an Offensive Touchdown (Team)				
JETS:	6-9 vs. LA	11/13/16			
OPP:	41-3, at NE	12/24/16			
	200 Total Yards Allowed (Team)	00/00/4/			
JETS: 0PP:	158 vs. OAK 151, at SD	09/07/14 10/05/14			
		10/03/14			
JETS:	100 Net Passing Yards Allowed (Team) 56 vs. ARZ	12/02/12			
OPP:	49, vs. MIA	12/02/12			
- · · ·	tion Percentage under 50.0% (Team)	12/01/14			
JETS:	42.9% (B. Bortles: 15/35) vs. JAX	10/01/17			
OPP:	43.2% (R. Fitzpatrick & B. Petty: 16/37), vs. IND	12/05/16			
Passer	Rating under 50 (Team)	,,			
JETS:	42.7 (M. Cassel & K. Moore) at DAL	12/19/15			
OPP:	13.9 (R. Fitzpatrick & B. Petty), at NE	12/24/16			
Under 5	50 Rushing Yards Allowed (Team)				
JETS:	30 (15 att.) vs. MIA	09/24/17			
OPP:	34 (18 att.), at CLV	10/08/17			
	akeaways (Team)				
JETS:	5 (3 INTs, 2 FRs) at IND	09/21/15			
OPP:	8 (6 INTs, 2 FRs), at KC	09/25/16			
	akeaways (Team)				
JETS:	4 (4 INTs) at DAL	12/19/15			
OPP:	4 (3 INTs, 1 FR), at NE	12/24/16			
-	Individual)	10/07/1/			
JETS: 0PP:	Sheldon Richardson Sack (T. Bridgewater) at MIN Geno Smith Intentional Grounding, at TEN	12/07/14 12/14/14			
	0	12/14/14			
JETS:	cks (Team) 7 vs. CIN	09/12/16			
OPP:	6, at SF	12/11/16			
	Sacks (Individual)	12/11/10			
JETS:	Muhammad Wilkerson (3.0) vs. TEN	12/13/15			
OPP:	Olivier Vernon (3.0), vs. MIA	12/01/13			
Two+ S	acks (Individual)				
JETS:	Leonard Williams (2.5) vs. CIN	09/11/16			
	Steve McLendon (2.0) vs. CIN	09/11/16			
OPP:	Cameron Wake (2.5), at MIA	10/22/17			
Three+	Interceptions (Team)				
JETS:	4 at DAL	12/19/15			
OPP:	3, vs. MIA	12/17/16			

The Last Time...



12/27/09

12/23/07

DEFENSE (continued)

Two+ In	terceptions (Individual)	
JETS:	Terrence Brooks (2) vs. MIA	09/24/17
OPP:	Malcolm Buler (2), at NE	12/24/16
Intercep	otion Returned for a Touchdown (Individual)	
JETS:	Antonio Allen (T. Brady) 23 yds vs. NE	10/20/13
OPP:	Derrick Johnson (R. Fitzpatrick), 55 yds, at KC	09/25/16
Three+	Fumble Recoveries (Team)	
JETS:	4 vs. CLV	09/13/15
OPP:	4, vs. NE	11/22/12
Two+ Fo	orced Fumbles (Individual)	
JETS:	LaRon Landry (2) at SL	11/18/12
OPP:	Kyle Fuller (2), vs. CHI	11/22/14
Two+ Fu	Imble Recoveries (Individual)	
JETS:	Darrelle Revis (2) at IND	09/21/15
OPP:	Bashaud Breeland (2), vs. WAS	10/18/15
Fumble	Recovery Returned for a Touchdown (Individual)	
JETS:	Charone Peake (42 yds) own recovery, vs. SEA	10/02/16
OPP:	Myles Jack (81 yds), vs. JAX	10/01/17
	SPECIAL T	
	SPECIAL T	
Blocked	SPECIAL T	
Blocked JETS:	Punt (Individual)	
		EAMS
JETS: OPP:	Punt (Individual) Antonio Allen (M. King) vs. OAK	EAMS
JETS: OPP:	Punt (Individual) Antonio Allen (M. King) vs. OAK Walt Aikens (L. Edwards), vs. MIA Punt Returned for a Touchdown (Individual)	EAMS
JETS: OPP: Blocked	Punt (Individual) Antonio Allen (M. King) vs. OAK Walt Aikens (L. Edwards), vs. MIA	EAMS 12/08/13 12/17/16
JETS: OPP: Blocked JETS: OPP:	Punt (Individual) Antonio Allen (M. King) vs. OAK Walt Aikens (L. Edwards), vs. MIA Punt Returned for a Touchdown (Individual) Antonio Allen (Ot yds; M. King) vs. OAK	EAMS 12/08/13 12/17/16 12/08/13
JETS: OPP: Blocked JETS: OPP:	Punt (Individual) Antonio Allen (M. King) vs. OAK Walt Aikens (L. Edwards), vs. MIA Punt Returned for a Touchdown (Individual) Antonio Allen (Ot yds; M. King) vs. OAK Walt Aikens (11t yds; L. Edwards), vs. MIA Field Goal (Individual)	EAMS 12/08/13 12/17/16 12/08/13
JETS: OPP: Blocked JETS: OPP: Blocked	Punt (Individual) Antonio Allen (M. King) vs. OAK Walt Aikens (L. Edwards), vs. MIA Punt Returned for a Touchdown (Individual) Antonio Allen (Ot yds; M. King) vs. OAK Walt Aikens (11t yds; L. Edwards), vs. MIA Field Goal (Individual) Muhammad Wilkerson (46 yds; R. Bironas) at TEN	EAMS 12/08/13 12/17/16 12/08/13 12/17/16
JETS: OPP: Blocked JETS: OPP: Blocked JETS: OPP:	Punt (Individual) Antonio Allen (M. King) vs. OAK Walt Aikens (L. Edwards), vs. MIA Punt Returned for a Touchdown (Individual) Antonio Allen (Ot yds; M. King) vs. OAK Walt Aikens (11t yds; L. Edwards), vs. MIA Field Goal (Individual)	EAMS 12/08/13 12/17/16 12/08/13 12/17/16 12/17/12
JETS: OPP: Blocked JETS: OPP: Blocked JETS: OPP:	Punt (Individual) Antonio Allen (M. King) vs. OAK Walt Aikens (L. Edwards), vs. MIA Punt Returned for a Touchdown (Individual) Antonio Allen (Ot yds; M. King) vs. OAK Walt Aikens (11t yds; L. Edwards), vs. MIA Field Goal (Individual) Muhammad Wilkerson (46 yds; R. Bironas) at TEN Alan Branch (54 yds; N. Folk) vs. NE Field Goal Returned for a Touchdown (Individual)	EAMS 12/08/13 12/17/16 12/08/13 12/17/16 12/17/12
JETS: OPP: Blocked JETS: OPP: Blocked JETS: OPP: Blocked	Punt (Individual) Antonio Allen (M. King) vs. OAK Walt Aikens (L. Edwards), vs. MIA Punt Returned for a Touchdown (Individual) Antonio Allen (Ot yds; M. King) vs. OAK Walt Aikens (11t yds; L. Edwards), vs. MIA Field Goal (Individual) Muhammad Wilkerson (46 yds; R. Bironas) at TEN Alan Branch (54 yds; N. Folk) vs. NE	EAMS 12/08/13 12/17/16 12/08/13 12/17/16 12/17/12 11/27/16
JETS: OPP: Blocked JETS: OPP: Blocked JETS: OPP: Blocked JETS: OPP:	Punt (Individual) Antonio Allen (M. King) vs. OAK Walt Aikens (L. Edwards), vs. MIA Punt Returned for a Touchdown (Individual) Antonio Allen (Ot yds; M. King) vs. OAK Walt Aikens (11t yds; L. Edwards), vs. MIA Field Goal (Individual) Muhammad Wilkerson (46 yds; R. Bironas) at TEN Alan Branch (54 yds; N. Folk) vs. NE Field Goal Returned for a Touchdown (Individual) Ray Mickens (72t yds; C. Ford) vs. OAK	EAMS 12/08/13 12/17/16 12/08/13 12/17/16 12/17/12 11/27/16 09/21/97
JETS: OPP: Blocked JETS: OPP: Blocked JETS: OPP: Blocked JETS: OPP:	Punt (Individual) Antonio Allen (M. King) vs. OAK Walt Aikens (L. Edwards), vs. MIA Punt Returned for a Touchdown (Individual) Antonio Allen (0t yds; M. King) vs. OAK Walt Aikens (11t yds; L. Edwards), vs. MIA Field Goal (Individual) Muhammad Wilkerson (46 yds; R. Bironas) at TEN Alan Branch (54 yds; N. Folk) vs. NE Field Goal Returned for a Touchdown (Individual) Ray Mickens (72t yds; C. Ford) vs. OAK Mike Haynes (65t yds; P. Leahy), vs. NE	EAMS 12/08/13 12/17/16 12/08/13 12/17/16 12/17/12 11/27/16 09/21/97

(Vanderjagt 63-yard FG attempt)

JETS: Nick Folk vs. LA 11/13/16 OPP: Cody Parkey, vs. MIA 09/24/17 Kickoff Return for a Touchdown (Individual) JETS: Joe McKnight (100t yds) vs. HST 10/08/12 Kenyan Drake (96t yds), at MIA OPP: 11/06/16 Kickoff Return of 40+ Yards JETS: Kalif Raymond (40 yds), at OAK 09/17/17 OPP: Kenyan Drake (96t yds), at MIA 11/06/16 Punt Return for a Touchdown (Individual) JETS: Jeremy Kerley (68t yds) vs. BUF 09/09/12 OPP: Dwayne Harris (80t yds), at NYG 12/06/15 Punt Return of 20+ Yards (Individual) JETS: Kalif Raymond (25 yds) at BUF 09/10/17 OPP: 12/05/16 Chester Rogers (30 yds), vs. IND Game-Winning Field Goal (Last 2:00 of 4Q or 0T) Chandler Catanzaro (41 yds; 0:28, OT) vs. JAX 10/01/17 JETS: OPP: Cody Parkey (39 yd; 0:22 in 4Q), at MIA 10/22/17 **Five+ Field Goals Attempted** JETS: Nick Folk (5/5) at MIN 12/07/14 OPP: Shaun Suisham (5/5), at WAS 11/04/07 Four+ Field Goals Made JETS: Nick Folk (5/5) at MIN 12/07/14 OPP: Justin Tucker (4/4), at BLT 11/24/13

Successful Onsides Kick

Blocked Extra Point (Individual)

Missed Extra Point (Individual)

Bryan Thomas (A. Vinatieri) at IND

Antwan Odom (M. Nugent), at TEN

JETS:

OPP:

JETS:	Nick Folk (B. Marshall recovered) at NE	10/25/15
OPP:	Andrew Franks (J. Landry recovered), vs. MIA	11/29/15
Failed (Onsides Kick	
JETS:	Nick Folk (J. Graham recovered) vs. SEA	10/02/16

OPP: Zane Gonzalez (J. Stanford recovered), at CLV 10/08/17

BOLD = Happened during 2017 Season

OPP:

Never



Overall Record 3-4 Home 2-1 Away 1-3

When:

Jets win coin toss	1 0
Jets lose coin toss	
Scoring first	
Opponent scores first	
Leading at halftime	
Tied at halftime	
Trailing at halftime	0-2
Leading after three quarters	3-1
Tied after three quarters	
Trailing after three quarters	
Overtime	
Scoring on first possession	0-2
Scoring touchdown on first possession	
Scoring field goal on first possession	0-0
Scoring 10 or more points	3-4
Scoring 20 or more points	2-2
Scoring 30 or more points	0-0
Allowing 10 or fewer points	1-0
Allowing 20 or fewer points	3-0
Outcomes of 8 points or less	
Outcomes of 3 points or less	
Rushing 20 or more times	
Rushing 30 or more times	
Rushing 40 or more times	
Time of possession 30:00 or more	
Individual Jets 100-yard rusher	
Individual Jets 100-yard receiver	
Individual Jets 300-yard passer	
Jets out-gain opposition	
Jets out-rush opposition	
Jets out-pass opposition	
Opponent individual 100-yard rusher	
Opponent individual 100-yard receiver	
Opponent individual 300-yard passer	
opponent mutuluat 500-yai'u passei	0-0

Surfaces:

On Grass	1-2
On Artificial Turf	2-2
Outdoors	3-4
Indoors	0-0

By Month:

September	
October	 2-2

Against:

AFC Opponents	3-4
AFC East	
AFC North	1-0
AFC South	1-0
AFC West	0-1
NFC Opponents	0-0
NFC West	

Jersey Color:

Green Jerseys	2
White Jerseys1-2	
Alternate Jerseys0-0)

Time Of Game:

Day .		-4
Nigh	t0·	-0

Turnover Differential:

Positive	2-0
+1	1-0
+2	
+3 or more	
Even	0-1
Negative	1-3
-1	
-2	0-1
-3 or more	

HIGH

SINGLE-GAME TEAM HIGHS & LOWS: YARDS/FIRST DOWNS

			LOTT	
Total Net Yards	471	vs. JAX 10/1	212	at CLV 10/8
Total Plays	75	vs. NE 10/15	51	at CLV 10/8
First Downs	23	vs. NE 10/15	11	at BUF 9/10
RUSHING				
	HIGH		LOW	
Rushing Yards	256	vs. JAX 10/1	34	at CLV 10/8
Rushing Attempts	34	vs. MIA 9/24	15	at BUF 9/10
Average Gain/Rush	8.0	vs. JAX 10/1	1.9	at CLV 10/8
PASSING				
	HIGH		LOW	
Net Passing Yards	334	vs. NE 10/15	145	at OAK 9/17
Pass Attempts	47	vs. NE 10/15	23	vs. MIA 9/24
Pass Completions	31	vs. NE 10/15	16	at OAK 9/17
Average Gain/Pass	9.3	vs. MIA 9/24	4.4	at BUF 9/10
Interceptions Thrown	2 2x,	last vs. NE 10/15	0 2x, la	ast vs. MIA 9/24
Sacks Allowed	5.0	vs. JAX 10/1	1.0	at BUF 9/10
	HIGH		LOW	
Fumbles Lost	2	at OAK 9/17	0 2x,	last at CLV 10/8
PENALTIES				
	HIGH		LOW	
Penalties	12	at MIA 10/22	5 2x, l	ast at OAK 9/17
Yards Penalized	124	at MIA 10/22	47	at OAK 9/17
POINTS TIME OF POSSESSI	ON			
-	HIGH		LOW	
Points	28	at MIA 10/22	12	at BUF 9/10
Touchdowns	4	at MIA 10/22	1	at BUF 9/10
Time of Possession	36:08	vs. MIA 9/24	25:34	at CLV 10/8

INDIVIDUAL SINGLE-GAME BEST: DUCUING

KU.	5H	IN	5		
Yar	ds	Ru	s١	hin	

PASSING:

Yards Passing (gross)

Passes Attempted

Passes Completed

Yards Rushing	163 Bilal Powell, vs. JAX 10/1
Rushing Attempts	21 Bilal Powell, vs. JAX 10/1
Longest Run	75 Bilal Powell, vs. JAX 10/1
Longest TD Run	75 Bilal Powell, vs. JAX 10/1

354	Josh McCown, vs. NE 10/15
47	Josh McCown, vs. NE 10/15
31	Josh McCown, vs. NE 10/15
3	Josh McCown, at MIA 10/22

TD Passes	
RECEIVING:	

Yards Receiving	95Rc	bby Anderson, vs. MIA 9/24
Receptions	8	Two Tied, vs. NE 10/15
Longest Reception	69tRc	bby Anderson, vs. MIA 9/24
Longest TD Pass	69J. McCown t	o R. Anderson, vs. MIA 9/24

SPECIAL TEAMS/DEFENSE:

Longest Kick Return	40Kalif Raymond, at OAK 9/17
Longest Punt	70Lachlan Edwards, vs. JAX 10/1
Longest Punt Return	25 Kalif Raymond, at BUF 9/10
Longest Field Goal	57 Chandler Catanzaro, at CLV 10/8
Longest FG Att.	57 Chandler Catanzaro, at CLV 10/8
Most Tackles	14 Demario Davis, at BUF 9/10
QB Sacks	1.07x, last Demario Davis, at MIA 10/22
Pass Intercepted	2Terrence Brooks, vs. MIA 9/24

			OPPONENTS
HIGH		LOW	
419	at CLV 10/8	225	vs. MIA 9/24
75	vs. JAX 10/1	55	at 0AK 9/17
25	at MIA 10/22	16	vs. MIA 9/24
HIGH		LOW	
190	at BUF 9/10	30	vs. MIA 9/24
42	at BUF 9/10	15	vs. MIA 9/24
6.7	at OAK 9/17	2.0	vs. MIA 9/24
HIGH		LOW	
304	at MIA 10/22	136	vs. JAX 10/1
45	vs. MIA 9/24	28 2	x, last at OAK 9/17
26	vs. MIA 9/24	15	vs. JAX 10/1
8.2	at OAK 9/17	3.8	vs. JAX 10/1
2 3x,	last at MIA 10/22	0	at OAK 9/17
3.0 2x,	last at MIA 10/22	0.0 2	x, last vs. NE 10/15
HIGH		LOW	
1 2x,	last vs. NE 10/15	0 5x,	last at MIA 10/22
HIGH		LOW	
9 2x, I	ast at MIA 10/22	6 4x,	last vs. NE 10/15
79	at 0AK 9/17	45	vs. NE 10/15
HIGH		LOW	
45	at OAK 9/17	6	vs. MIA 9/24
6	at OAK 9/17	1	vs. MIA 9/24

NEW YORK JETS

NEW YORK JETS

LOW

110LeSean McCoy, at BUF 9/1024Leonard Fournette, vs. JAX 10/152t52tJalen Richard, at OAK 9/1752Jalen Richard, at OAK 9/17	
257 Tom Brady, vs. NE 10/15 45Jay Cutler, vs. MIA 9/24 26Jay Cutler, vs. MIA 9/24 3Derek Carr, at OAK 9/17	
932x, Jarvis Landry, at MIA 10/22 8DeVante Parker, vs. MIA 9/24 47Jordan Matthews, at BUF 9/10 41K. Hogan to D. Johnson, at CLV 10/8	
31	

23:52

vs. MIA 9/24

OPPONENTS

OPPONENTS

35:08

vs. JAX 10/1



TAKEAWAY-GIVEAWAY

TAKEAWAYS: 11 resulting in 4 TD, 2 FG, 0 MFG, 4 Punt, 0 Blk Punt, 0 INT, 0 Fumbles, 0 Half, 0 Game, 0 Downs = **34 Points** GIVEAWAYS: 13 resulting in 5 TD, 2 FG, 0 MFG, 2 Punt, 0 Blk Punt, 2 INT, 0 Fumbles, 0 Half, 1 Game, 0 Downs = **41 Points**

GAME-BY-GAME TAKEAWAYS/GIVEAWAYS

			TA	KEAWAYS		G	IVEAWAYS		
DATE	OPP.	INT	Fumbles	Total	INT	Fumbles	Total	Differential	W/L
09/10	at BUF	1	0	1	2	0	2	-1	L
09/17	at OAK	0	0	0	0	2	2	-2	L
09/24	vs. MIA	2	0	2	0	1	1	+1	W
10/1	vs. JAX	1	0	1	1	1	2	-1	W
10/8	at CLV	2	1	3	1	0	1	+2	W
10/16	vs. NE	1	1	2	2	1	3	-1	L
10/22	at MIA	2	0	2	1	1	2	0	L
TOTAL		9	2	11	7	6	13	-2	3-4

BIG RUSHING PLAYS (Runs of 10 or more yards)

	N N	EW YORK JETS (16)	OPPONENTS (23)
at BUF (9/10)	11		10LeSean McCoy
			10Tyrod Taylor
			14Tyrod Taylor
			14 Mike Tolbert
			16 Mike Tolbert
			20LeSean McCoy
			23LeSean McCoy
			27LeSean McCoy
at OAK (9/17)	11	Elijah McGuire	10 DeAndre Washington
	16	Matt Forté	13 Marshawn Lynch
	22	Josh McCown	43 Cordarrelle Patterson
			52Jalen Richard
vs. MIA (9/24)	10	Elijah McGuire	
	12		
vs. JAX (10/1)	75		11Leonard Fournette
	33		10 Chris Ivory
	13		27 Blake Bortles
	69		10 Chris Ivory
	12		
at CLV (10/8)	11	ArDarius Stewart	18 DeShone Kizer
			10 Isaiah Crowell
			16 Isaiah Crowell
			11 Kevin Hogan
			10Isaiah Crowell
vs. NE (10/15)	12		11Dion Lewis
	16		
at MIA (10/22)	25		11Јау Ајауі
	15	Matt Forté	
Bold indicates TD			

BIG PASSING PLAYS (Plays of 20 or more yards)

9/10 at BUF		NEW YORK JETS (23) Will Tye Eric Tomlinson
9/17 at OAK	•	Jermaine Kearse Matt Forté

OPPONENTS (25)

21	Zay Jones
21	LeSean McCoy
22	Nick O'Leary
35	Charles Clay
47	Jordan Matthews
21	Michael Crabtree
26	Michael Crabtree
26	Michael Crabtree
39	Jalen Richard



TIME

TIME

7:50, at OAK 9/17 5:52, vs NE 10/15

8:17, at OAK 9/17 5:59, at OAK 9/17

22Anthony Fasano

9/24 vs. MIA	20Robby Anderson	26DeVante Parker
	24ArDarius Stewart	
0/4	69Robby Anderson	
0/1 vs. JAX	22Elijah McGuire	28 Leonard Fournette
	27Austin Seferian-Jenkins	
	31 Marcus Williams	
	41Robby Anderson	
	22 Jermaine Kearse	
0/8 at CLV	34Eric Tomlinson	21 Ricardo Loui
	24 Jermaine Kearse	29 Kasen William
		21 David Njok
		20 Ricardo Loui
		41 Duke Johnso
0/15 vs. NE	23Robby Anderson	25 Rob Gronkowsl
	30Jeremy Kerley	
	30Jeremy Kerley 31Jeremy Kerley	42Brandin Cook 33Rob Gronkowsk
	44 Jermaine Kearse	
	32Robby Anderson	
0/22 at MIA	31	25Julius Thoma
	29 Jermaine Kearse	36 Kenny Still
	26Eric Tomlinson	21 Leonte Carro
	21 Matt Forté	20 Julius Thoma
		29 Jarvis Landr

OFFENSIVE DRIVE ENGINEERING

LONGEST DRIVES

	Drives	TDs	FGs	MFGs	Blk FGs	Punt	Blk Punt	Fumb	INTs	Downs	Sfty	Half	Game	End Reg	Points
Jets	76	15	11	2	0	43	0	5	7	1	0	5	2	1	137
Орр.	73	20	5	5	0	42	0	2	9	3	0	1	3	0	154
GOAL	TO-GO S	SITUATI	ONS												

	Drives	TDs	FGs	MFGs	Blk FGs	Punt Blk	Punt	Fumb	INTs	Downs	Sfty	Half	Game	End Reg	Points
Jets	10	7	2	0	0	0	0	1	0	0	0	0	0	0	55
Орр.	17	13	2	0	0	0	0	1	1	0	0	0	0	0	97

NEW YORK JETS	PLAYS	YARDS	TIME
	13, 2x, last vs. NE 10/15 (TD)	97, at CLV 10/8 (TD)	7:50, at OAK 9/17 (FG)
OPPONENT	PLAYS	YARDS	TIME
	13, 3x, last at CLV 10/8 (FUM)	86, at CLV 10/8 (TD)	8:17, at OAK 9/17 (FG)
LONGEST SCORI	IG DRIVES		

NEW YORK JETS	PLAYS	YARDS
(FG)	13, vs. MIA 9/24	62, at OAK 9/17
(TD)	13, vs. NE 10/15	97, at CLV 10/8

OPPONENT	PLAYS	YARDS	
(FG)	13, vs. JAX 10/1	70, vs. JAX 10/1	
(TD)	12, at BUF 9/10	86, at CLV 10/8	



JETS DRIVES THAT PENETRATED THE OPPONENTS' 20-YARD LINE

Opp.	Drives	Scores	Score%	TD	TD%	FG	INT	FUM	Blk FG Mis	ss FG	DWN	Half	Game	Points
9/10 at BUF	1	1	100%	1	100%	0	0	0	0	0	0	0	0	7
9/17 at OAK	2	2	100%	1	50%	1	0	0	0	0	0	0	0	10
9/24 vs. MIA	2	2	100%	2	100%	0	0	0	0	0	0	0	0	14
10/1 vs. JAX	2	1	50%	0	0%	1	0	1	0	0	0	0	0	3
10/8 at CLV	1	1	100%	1	100%	0	0	0	0	0	0	0	0	7
10/15 vs NE	3	2	66%	1	33%	1	0	1	0	0	0	0	0	10
10/22 at MIA	3	3	100%	3	100%	0	0	0	0	0	0	0	0	21
Totals	14	12	85.7%	9	64.2%	3	0	2	0	0	0	0	0	72

OPPONENTS' DRIVES THAT PENETRATED THE JETS' 20-YARD LINE

Opp.	Drives	Scores	Score%	TD	TD%	FG	INT	FUM	Blk FG Mi	ss FG	DWN	Half	Game	Points
9/10 at BUF	4	3	75%	3	75%	0	1	0	0	0	0	0	0	21
9/17 at OAK	4	4	100%	3	75%	1	0	0	0	0	0	0	0	24
9/24 vs. MIA	1	1	100%	1	100%	0	0	0	0	0	0	0	0	6
10/1 vs. JAX	3	3	100%	1	100%	2	0	0	0	0	0	0	0	13
10/8 at CLV	3	0	0%	0	0%	0	1	1	0	0	1	0	0	0
10/15 vs. NE	3	3	100%	2	66%	0	0	0	0	0	0	0	0	0
10/22 at MIA	3	3	100%	3	100%	0	0	0	0	0	0	0	0	21
Totals	21	17	80.9 %	13	61.9%	3	2	1	0	0	1	0	0	85

SCORIN	IG BY QUA	RTER		NEW YORK JETS						OPPONENTS						
Date	Opp.	W/L	1st	2nd	3rd	4th	ОТ	Total	1st	2nd	3rd	4th	ОТ	Total		
9/10	at BUF	L	0	6	6	0	0	12	0	7	7	7	0	21		
9/17	at OAK	L	0	10	3	7	0	20	7	14	7	17	0	45		
9/24	vs. MIA	W	0	10	10	0	0	20	0	0	0	6	0	6		
10/1	vs. JAX	W	7	3	10	0	3	23	7	3	0	10	0	20		
10/8	at CLV	W	0	3	7	7	0	17	0	0	7	7	0	14		
10/15	vs. NE	L	7	7	0	3	0	17	0	14	7	3	0	24		
10/22	at MIA	L	14	7	7	0	0	28	7	7	0	17	0	31		
Totals		3-4	28	46	43	17	3	137	21	45	28	67	0	161		

2017 BALL POSSESSION AND DRIVE CHART

				N	EW YORK J	ETS 12 at BL	JFFALO BILLS	21 (09	10 17)				
NEW YORK .	JETS	Poss	session:	26:56	Average	Start: NYJ 30	BUFFALO BIL	LS	Pos	session:	33:04	Average St	art: BUF 25
Begin	Time	Plays	Yards	Pen	Net Las	t Result	Begin	Time	Plays	Yards	Pen	Net Last	Result
NYJ 27	1:51	3	6	0	6 NYJ 3	3 Punt	BUF 25	6:12	13	74	-7	67 *NYJ 8	INT
NYJ 16	2:24	3	10	-10	0 NYJ 1	6 Punt	BUF 20	2:36	4	29	-5	24 BUF 44	Punt
NYJ 25	4:52	9	45	0	45 BUF 3	FG	BUF 23	5:31	12	77	0	77 *NYJ 1	TD
NYJ 36	2:15	8	25	5	30 BUF 3	4 FG	BUF 25	2:35	6	57	-10	47 NYJ 28	Missed FG
NYJ 20	0:30	1	-1	0	-1 NYJ 2	0 End of Half	BUF 25	1:14	5	-1	24	23 BUF 48	Punt
NYJ 25	3:00	6	14	0	14 NYJ 3	9 Punt	BUF 32	1:19	3	4	0	4 BUF 36	Punt
NYJ 21	1:36	3	4	0	4 NYJ 2	5 Punt	BUF 36	2:13	6	64	0	64 *NYJ 1	TD
NYJ 25	4:52	11	75	0	75 *BUF	1 TD							
NYJ 17	3:22	6	22	0	22 NYJ 3	9 Punt	BUF 20	4:13	9	80	0	80 *NYJ 1	TD
BUF 39	0:58	3	2	0	2BUF3	7 INT	BUF 4	1:54	3	5	0	5 BUF 9	Punt
NYJ 42	1:07	3	12	-10	2 NYJ 4	4 Punt	BUF 23	1:35	3	2	0	2 BUF 25	Punt
NYJ 41	0:09	1	0	0	0 NYJ 4	1 INT	BUF 17	2:07	6	20	-10	10 BUF 27	Punt
							NYJ 47	1:35	3	-3	0	-3 NYJ 49E	End of Game



				NEV	V YORK JETS	20 at OAK	LAND RAIDER	S 45 (C)9 17 1	7)			
NEW YORK	JETS	Poss	session:	28:58	Average Sta	art: NYJ 27	OAKLAND RA	IDERS	Pos	session:	31:02	Average Star	t: OAK 36
Begin	Time	Plays	Yards	Pen	Net Last	Result	Begin	Time	Plays	Yards	Pen	Net Last	Result
NYJ 40	1:55	3	2	0	2 NYJ 42	Punt	0AK 16	2:12	3	12	-7	50AK 21	Punt
NYJ 38	2:21	4	19	0	190AK 43	Punt	0AK 19	5:59	11	76	5	81 *NYJ 2	TD
NYJ 25	3:47	7	60	 15	750AK 34	TD	OAK 15	4:38	8	92	7	85 NYJ 26	TD
NYJ 10	4:40	11	47	15	620AK 28	FG	0AK 15	1:22	4	29	0	29 OAK 44	Punt
NYJ 25	0:21	1	-1	0	-1 NYJ 25 E	End of Half	0AK 25	1:16	3	6	0	60AK 31	Punt
							NYJ 4	1:29	3	4	0	4 *NYJ 2	TD
NYJ 33	7:50	12	55	-10	45*0AK 22	FG	0AK 16	3:39	7	69	15	84 NYJ 43	TD
NYJ 25	3:42	6	10	5	15 NYJ 40	Punt	OAK 21	2:00	4		0	790AK 48	 TD
NYJ 25	0:12	1	-7	0	-7 NYJ 25	Fumble	NYJ 18	0:10	1	1	17	18 *NYJ 1	TD
NYJ 25	3:45	10	75	0	75*0AK 11	TD	NYJ 48	8:17	12	42	-5	37 *NYJ 1	FG
NYJ 25	0:25	1	11	0	11 NYJ 25Er	nd of Game							

*Redzone Possession | Bold = Scoring Drive

				MI	AMI D	OLPHII	NS 6 at NE	W YORK JETS	20 (09	24 17)				
MIAMI DOLF	PHINS	Poss	session:	23:52	Ave	erage Sta	art: MIA 24	NEW YORK J	ETS	Pos	session:	36:08	Average S	tart: NYJ 31
Begin	Time	Plays	Yards	Pen	Net	Last	Result	Begin	Time	Plays	Yards	Pen	Net Last	Result
MIA 33	1:52	4	19	0	19	NYJ 48	Punt	NYJ 25	2:12	3	-6	0	-6 NYJ 19	Punt
MIA 35	2:00	3	1	-10	-9	MIA 26	Punt	NYJ 10	5:55	10	59	5	64 MIA 26	Missed FG
								NYJ 43	2:04	4	13	0	13 MIA 44	Punt
MIA 9	2:58	6	20		 . 15	 MIA 24	Punt	NYJ 37	5:42	9	71	30	41 MIA 22	FG
MIA 25	1:00	3	-2	0	-2	MIA 23	Punt	NYJ 24	2:11	3	4	0	4 NYJ 28	Punt
MIA 15	1:44	3	-8	0	-8	MIA 7	Punt	NYJ 29	0:40	3	81	-10	71 NYJ 31	TD
MIA 17	1:23	5	19	0	19	MIA 36	Punt	NYJ 20	0:19	1	-1	0	-1 NYJ 20	End of Half
MIA 25	1:06	3	-5	0	-5	MIA 20	Punt	MIA 49	4:06	7	49	0	49 *MIA 1	TD
MIA 25	1:15	4	3	0	3	MIA 28	INT	MIA 49	6:58	13	40	5	45 *MIA 4	FG
MIA 25	3:09	11	54	0	 54	NYJ 21	Downs	NYJ 21	2:54	4	15	11	26 NYJ 47	Punt
MIA 10	2:57	6	37	15	52	NYJ 42	Downs	NYJ 38	0:55	2	5	0	5 NYJ 37	Fumble
MIA 45	2:13	7	11	15	26	NYJ 29	INT	NYJ 28	2:12	3	5	0	5 NYJ 33	Punt
MIA 20	2:15	8	76	4	80	*NYJ 3	TD							



			JA	CKSON	IVILLE JAGU	ARS 20 at N	IEW YORK JE	TS 23 (OT) (10	01117)			
JACKSONVI	LLE JA	GUAR	S Posse	ssion: 3	5:08 Average S	itart: JAX 27	NEW YORK J	ETS	Pos	session:	34:24	Average S	tart: NYJ 30
Begin	Time	Plays	Yards	Pen	Net Last	Result	Begin	Time	Plays	Yards	Pen	Net Last	Result
JAX 39	5:15	10	61	0	61*NYJ 10	TD	NYJ 25	1:43	3	4	0	4 NYJ 29	Punt
JAX 15	3:05	3	26	5	31 JAX 46	Punt	NYJ 25	0:13	1	75	0	75 NYJ 25	TD
JAX 13	7:15	6	70	5	75*NYJ 12	FG	NYJ 13	7:19	10	52	-10	42 JAX 45	Punt
JAX 25	0:20	3	0	0	0 JAX 25	Punt	NYJ 31	3:59	9	42	0	42 JAX 27	FG
JAX 35	0:08	3	-1	0	-1 JAX 35	End of Half	NYJ 31	0:43	6	47	-5	42 JAX 27	Missed FG
JAX 25	4:11	6	23	0	23 JAX 48	Punt	NYJ 18	0:47	2	82	0	82 NYJ 31	TD
JAX 25	1:53	4	16	-10	6 JAX 31	Punt	NYJ 8	4:03	7	32	0	32 NYJ 40	Punt
JAX 13	2:01	5	18	0	18 JAX 31	INT	JAX 7	1:31	4	-1	0	-1 *JAX 8	FG
JAX 25	2:32	6	36	5	41 NYJ 34	Missed FG	NYJ 42	2:42	4	44	-5	39*JAX 14	Fumble
JAX 35	2:02	3	9	0	9 JAX 29	Punt	NYJ 25	3:24	7	34	0	34 JAX 41	Punt
NYJ 35	2:33	8	41	-10	31 *NYJ 4	FG	NYJ 20	1:35	5	14	0	14 NYJ 34	INT
							NYJ 25	0:46	3	6	0	6 NYJ 39	End of Half
JAX 25	1:49	5	6	15	21 JAX 46	Punt	NYJ 3	1:23	3	7	0	7 NYJ 10	Punt
50	1:36	3	7	0	7 NYJ 43	Punt	NYJ 9	3:06	5	26	-10	16 NYJ 25	Punt
JAX 3	0:28	3	-1	0	-1 JAX 2	Punt	JAX 25	1:10	4	2	0	2*JAX 23	FG

*Redzone Possession | Bold = Scoring Drive

NEW YORK JETS 17 at CLEVELAND BROWNS 14 (10|08|17)

			.,,	(101001	110 14		/ dt oll i							
Average Start: CLV 30	Ave	34:26	session:	NS Pos	BROW	CLEVELAND	art: NYJ 29	erage St	Ave	25:34	session:	Poss	JETS	NEW YORK
et Last Result	Net	Pen	Yards	Plays	Time	Begin	Result	Last	Net	Pen	Yards	Plays	Time	Begin
-3 CLV 29 Punt	-3 C	0	-3	3	2:01	CLV 32	Punt	NYJ 23	-3	0	-3	3	2:05	NYJ 26
5 *NYJ 4 Fumble	45 *	-15	60	13	6:44	CLV 43	Punt	NYJ 11	-13	-20	7	3	2:54	NYJ 24
5 NYJ 34 Missed FG	45 N	- 	60	7	3:27	CLV 21	Punt	NYJ 49	42	 15	27	9	2:49	 NYJ 7
5 *NYJ 4 INT	45 *	10	35	10	5:24	NYJ 49	INT	NYJ 48	6	0	6	3	1:23	NYJ 42
84 NYJ 21 Missed FG	34 N	15	19	7	1:11	CLV 45	Punt	NYJ 12	-2	0	-2	3	1:31	NYJ 14
							FG	CLV 39	32	9	32	6	0:31	NYJ 29
75 NYJ 21 TD	75 N	5	70	10	5:37	CLV 25	Punt	NYJ 40	23	0	23	6	3:33	NYJ 17
1 CLV 21 INT	1 C	0	1	2	0:52	CLV 20	TD	*CLV 2	13	0	13	2	0:41	CLV 13
2 *NYJ 4 Downs	72 *	-10	82	12	6:21	CLV 25	 TD	CLV 24	- <u>-</u> 97	0	97	8	4:26	NYJ 3
5 CLV 20 Punt	5 C	-10	5	3	1:15	CLV 25	Punt	NYJ 30	15	0	15	6	3:52	NYJ 15
36 NYJ 41 TD	86 N	0	86	5	1:34	CLV 14	nd of Game	CLV 47E	-3	0	-3	3	1:49	CLV 45



					NEW E	NGLAND PAT	RIOTS 24 a	t NEW YORK .	JETS 1	7 (10 1	5 17)			
NEW	ENGLA	AND PA	TRIOT	S Posse	ssion: 2	5:20 Average S	tart: NE 29 N	NEW YORK JE	TS	Pos	session:	33:40	Average S	tart: NYJ 24
	Begin	Time	Plays	Yards	Pen	Net Last	Result	Begin	Time	Plays	Yards	Pen	Net Last	Result
	NE 25	3:37	8	34	0	34 NYJ 41	Punt	NYJ 12	5:52	13	88	0	88 *NE 1	TD
	NE 47	3:04	6	31	0	31 NYJ 27	Fumble	NYJ 4	1:36	3	7	0	7 NYJ 11	Punt
	NE 25	1:03	3	2	0	2 NE 27	Punt	NYJ 22	3:33	7	78	0	78 NE 31	TD
	NE 7	4:24	9	69	24	93 *NYJ 1	TD	NYJ 38	1:32	3	7	0	7 NYJ 45	Punt
	NE 21	0:15	2	0	0	0 NE 21	INT	NYJ 27	2:02	3	8	0	8 NYJ 35	Punt
	NE 43	0:31	5	13	15	28 NYJ 29	Missed FG	NYJ 22	1:24	3	2	0	2 NYJ 24	Punt
	NE 37	0:26	6	63	0	63 *NYJ 2	TD	NYJ 37	0:32	5	24	-10	14 NE 49	INT
								NYJ 25	0:09	1	-1	0	-1 NYJ 25	End of Half
	NE 25	3:38	8	85	-10	75 NYJ 33	TD	NYJ 14	6:41	12	52	0	52 NE 34	INT
	NE 28	5:31	11	63	0	63 *NYJ 9	FG	NYJ 25	5:46	12	64	10	74 *NE 4	Fumble
	NE 20	1:52	3	13	-10	3 NE 23	Punt	NYJ 35	2:52	6	55	0	55 *NE 10	FG
	NE 17	1:47	3	3	-5	-2 NE 15	Punt	NYJ 27	1:41	8	24	0	24 NE 49	Downs
	NE 49	0:12	1	-1	0	-1 NE 49	End of Game							

*Redzone Possession | Bold = Scoring Drive

				NE	W YORK JET	S 28 at MIA	MI DOLPHINS	5 31 (10) 22 17)			
NEW YORK .	JETS	Poss	session:	28:02	Average St	tart: NYJ 29	MIAMI DOLPI	HINS	Pos	session:	31:58	Average Star	rt: MIA 31
Begin	Time	Plays	Yards	Pen	Net Last	Result	Begin	Time	Plays	Yards	Pen	Net Last	Result
NYJ 25	2:05	5	75	0	75 MIA 29	TD	MIA 25	2:11	5	75	0	75 *NYJ 4	TD
NYJ 20	1:31	3	1	0	1 NYJ 21	Punt	MIA 28	2:52	3	-1	-10	-11 MIA 17	Punt
NYJ 25	4:54	8	70	5	75*MIA 18	TD							
NYJ 21	1:41	3	4	0	4 NYJ 25	Punt	MIA 28	3:21	5	18	 - 5	23 NYJ 49	Punt
NYJ 25	3:30	5	41	-10	31 MIA 44	Punt	MIA 30	5:11	10	37	33	70 *NYJ 4	TD
MIA 1	0:41	2	1	0	1 *MIA 1	TD	MIA 5	0:12	2	2	0	2 MIA 7	INT
NYJ 22	0:28	1	-1	0	-1 NYJ 22	End of Half	MIA 25	1:23	5	7	0	7 MIA 32	Punt
NYJ 20	2:47	5	51	-25	26 NYJ 46	Punt	MIA 22	4:09	6	27	-5	22 MIA 44	Punt
MIA 45	4:05	7	34	11	45*MIA 10	TD	MIA 15	2:18	5	44	0	44 NYJ 41	INT
NYJ 17	1:57	3		5	-6 NYJ 11	Punt	MIA 25	1:56	4	19	0	19 MIA 44	Punt
NYJ 25	1:37	3	-5	-5	-10 NYJ 15	Punt	NYJ 42	1:27	4	42	0	42 NYJ 28	TD
NYJ 25	2:16	4	6	0	6 NYJ 31	Punt	MIA 46	3:25	6	56	-2	54 *NYJ 2	TD
NYJ 15	0:08	1	0	0	0 NYJ 15	INT	MIA 25	3:16	7	25	0	25 50	Punt
NYJ 16	0:22	2	-4	-8	-12 NYJ 8	Fumble	NYJ 27	0:17	4	6	0	6 NYJ 21	FG

GAME-BY-	GAME THIRD DOWN	IS:	NEW	YORK JETS			OPPONENTS
DATE	OPPONENT	MADE	ATT	PCT	MADE	ATT	PCT
9/10	at BUF	4	14	29%	8	17	47%
9/17	at OAK	7	12	58%	8	12	67%
9/24	vs. MIA	4	13	31%	1	12	8%
10/1	vs. JAX	6	17	35%	4	15	27%
10/8	at CLV	4	12	33%	6	14	43%
10/15	vs. NE	9	17	53%	7	13	54%
10/22	at MIA	4	11	36%	5	13	38%
TOTAL		38	96	39.5%	39	96	40.6%



GAME-BY-GAME FOURTH DOWNS: NEW YORK JETS OPPONENTS DATE OPPONENT MADE ATT PCT MADE ATT PPONENTS DATE OPPONENT MADE ATT PCT MADE ATT PPONENTS DATE OPPONENT MADE ATT PCT MADE ATT PCT 9/10 at BUF 1 1 100% 0 0 0% 10/1 vs. JAX 1 1 100% 0 0 0% 10/15 vs. NE 1 1 100% 0 0 0% 10/22 at MIA 0 0 0% 0 0 0% TOTAL 3 3 100% 1 5 20% GAME-BY-GAME OFFENSIVE STARTERS Fortis Stewart IMR Tominson CH Seferian-Jenkins Anderson Kearse Beachum Carpenter Johnson Winters Shell vs. MA (19/10 McCown Powell
9/10 at BUF 1 1 100% 0 0 0% 9/10 at OAK 0 0 0% 0 0 0% 9/124 vs. MIA 0 0 0% 0 3 0% 10/1 vs. JAX 1 1 100% 0 0 0% 10/15 vs. NE 1 1 100% 0 0 0% 10/22 at MIA 0 0 0% 0 0 0% 10/22 at MIA 0 0 0% 0 0 0% GAME-BY-GAME OFFENSIVE STARTERS Game 0 0 0% 0 0 0% 0 0 0% Addresson Kearse Beachum Carpenter Johnson Winters Shell at BUF (9/10) McCown Powelt Tomlinson ITES defrain-Jenkins Anderson Kearse Beachum Carpenter Johnson Winters Shell McCown Powelt Tom
9/24 vs. MIA 0 0 0% 0 3 0% 10/1 vs. JAX 1 1 100% 0 0 0% 10/1 vs. JAX 1 1 100% 0 0 0% 10/15 vs. NE 1 1 100% 0 0 0% 10/22 at MIA 0 0 0% 0 0 0% GAME-BY-GAME OFFENSIVE STARTERS Game 0 8 RB RB TE WR WR LT LG C RG RT at BUF [9/10] McCown Forté Stevart (WR) Torkinson Anderson Kearse Beachum Carpenter Johnson Winters Shelt vs. MA [10/1] McCown Powelt Torkinson (FESeferian-Jenkins Anderson Kearse Beachum Carpenter Johnson Winters Shelt vs. MA [10/1] McCown Powelt Torkinson (FESeferian
10/1 vs. JAX 1 1 100% 0 0 0% 10/8 at CLV 0 0 0% 1 2 50% 10/15 vs. NE 1 1 100% 0 0% 10/22 at MIA 0 0 0% 0 0% TOTAL 3 3 100% 1 5 20% GAME-BY-GAME OFFENSIVE STARTERS Game 0B RB RB TE WR WR LT LG C RG RT at BUF (9/10) McCown Forté <stewart td="" wr<=""> Tomlinson Anderson Kearse Beachum Carpenter Johnson Winters Shell vs. JAX (10/1 McCown Powelt Owale Timison Anderson Kearse Beachum Carpenter Johnson Winters Shell vs. JAX (10/1 McCown Powelt Tomlinson Anderson Kearse Beachum Carpenter</stewart>
10/8at CLV0000%1250%10/15vs. NE11100%000%10/22at MIA000%00%TOTAL33100%1520%GAME-BY-GAME OFFENSIVE STARTERSGame0BRBRBREWRWRLTLGCRGRTat BUF [9/10]McCownFortéStewart (WR)TomlinsonAndersonKearseBeachumCarpenterJohnsonWintersShellvs. MIA (9/17)McCownFortéStewart (WR) Stefran-JenkinsAndersonKearseBeachumCarpenterJohnsonWintersShellvs. MA (9/17)McCownFortéKerley (WR) Stefran-JenkinsAndersonKearseBeachumCarpenterJohnsonWintersShellvs. NA (10/11McCownPowellTomlinson (TE) Steferian-JenkinsAndersonKearseBeachumCarpenterJohnsonWintersShellAMA (10/22)McCownPowellDLDLOLBNCLendonKerley (WR) Steferian-JenkinsAndersonKearseBeachumCarpenterJohnsonWintersShellAddersonMcCownPowellDLDLOLBDLDLStefersStefersStefersStefersStefersStefersStefersStefersStefersStefersStefersStefers
10/8at CLV0000%1250%10/15vs. NE11100%000%10/22at MIA000%00%TOTAL33100%1520%GAME-BY-GAME OFFENSIVE STARTERSGame0BRBRBREWRWRLTLGCRGRTat BUF [9/10]McCownFortéStewart (WR)TomlinsonAndersonKearseBeachumCarpenterJohnsonWintersShellvs. MIA (9/17)McCownFortéStewart (WR) Stefran-JenkinsAndersonKearseBeachumCarpenterJohnsonWintersShellvs. MA (9/17)McCownFortéKerley (WR) Stefran-JenkinsAndersonKearseBeachumCarpenterJohnsonWintersShellvs. NA (10/11McCownPowellTomlinson (TE) Steferian-JenkinsAndersonKearseBeachumCarpenterJohnsonWintersShellAMA (10/22)McCownPowellDLDLOLBNCLendonKerley (WR) Steferian-JenkinsAndersonKearseBeachumCarpenterJohnsonWintersShellAddersonMcCownPowellDLDLOLBDLDLStefersStefersStefersStefersStefersStefersStefersStefersStefersStefersStefersStefers
10/15vs. NE11100%000%10/22at MIA000%00%00%TOTAL33100%1520%GAME-BY-GAME OFFENSIVE STARTERSGame0BRBRBTEWRWRLTLGCRGRTat BUF [9/10]McCownFortéSteurt (WR)TomlinsonAndersonAdersonKearseBeachumCarpenterJohnsonWintersShellvs. MA [4/24]McCownPoweltTomlinson (TE] Seferian-JenkinsAndersonAdersonKearseBeachumCarpenterJohnsonWintersShellvs. NA [10/1]McCownPoweltTomlinson (TE] Seferian-JenkinsAndersonKearseBeachumCarpenterJohnsonWintersShellvs. NE [10/16]McCownPoweltLonLBILBOLBCBCBShelldat MIA [10/22]McCownPoweltKerley [WR] Seferian-JenkinsAndersonKearseBeachumCarpenterJohnsonWintersShelldat MIA [10/22]DLDLDLDLDLDLNdersonKearseBeachumCarpenterJohnsonWintersShelldat MIA [10/22]McLendonLWILliamsJantinDavisLeeBroks (DB)ClaiborneSkrineAdamsMayeoth McLendonLWILliamsJantinD
10/22at MIA000%000%0%TOTAL33100%1520%CAME- OFFENSIVE STARTERSSame0BRBRBTEWRWRLTLGCRGRTat BUF (9/10)McCownPowellStewart (WR)TomlinsonAndersonKearseBeachumCarpenterJohnsonWintersShellvs. MIA (9/24)McCownPowellVale (TE)TypeAndersonKearseBeachumCarpenterJohnsonWintersShellvs. MIA (9/24)McCownPowellTomlinson (TE) Seferian-JenkinsAndersonKearseBeachumCarpenterJohnsonWintersShellvs. NE (10/16)McCownPowellTomlinson (TE) Seferian-JenkinsAndersonKearseBeachumCarpenterJohnsonWintersShellvs. NE (10/16)McCownPowellTomlinson (TE) Seferian-JenkinsAndersonKearseBeachumCarpenterJohnsonWintersShellvs. NE (10/16)McCownPowellTomlinson (TE) Seferian-JenkinsAndersonKearseBeachumCarpenterJohnsonWintersShellvs. NE (10/16)McCownPowellNotenterMcLendonL. WilliamsBallILBILBClaiborneSkrineAdamsMayeat BUF (9/10)WilkersonMcLendonL. WilliamsBalkinDavisLeeBrokis (DB) <td< th=""></td<>
TOTAL33100%1520%CAME-DFFENSUESTARTERSSameOBRBRBRBVRWRLTLGCRGRTat BUF [9/10]McCownFortéStewart (WR)TomlinsonAndersonKearseBeachumCarpenterJohnsonWintersShellvs. MA [10/12]McCownFortéKerley (WR) Seferian-JenkinsAndersonKearseBeachumCarpenterJohnsonWintersShellvs. MA [10/22]McCownPoweltTomlinson (TE) Seferian-JenkinsAndersonKearseBeachumCarpenterJohnsonWintersShellvs. NE [10/16]McCownPoweltTomlinson (TE) Seferian-JenkinsAndersonKearseBeachumCarpenterJohnsonWintersShellvs. NE [10/12]McCownPoweltTomlinson (TE) Seferian-JenkinsAndersonKearseBeachumCarpenterJohnsonWintersShellat M1 (10/22)McCownPoweltKerley (WR) Seferian-JenkinsAndersonKearseBeachumCarpenterJohnsonWintersShellat BUF [9/10]McCownPoweltBerly Stepferian-JenkinsDavisLeeBroks (DB)ClaiborneSkrineAdamsMayevs. NE [10/12]NitkersonMcLendonL. WilliamsShellDavisLeeBroks (DB)ClaiborneSkrineAdamsMayevs. NA (10/13)NitkersonMcLendonL. Williams </th
GameQBRBRBRBTEWRWRLTLGCRGRTat BUF [9/10]McCownFortéStewart (WR)TomlinsonAndersonKearseBeachumCarpenterJohnsonWintersShellat OAK [9/74]McCownPowellOvale [TE]TyeAndersonKearseBeachumCarpenterJohnsonWintersShellvs. MA [9/24]McCownPowellFortéKerley [WR] Seferian-JenkinsAndersonKearseBeachumCarpenterJohnsonWintersOvalevs. JAX (10/1)McCownPowellTomlinson [TE] Seferian-JenkinsAndersonKearseBeachumCarpenterJohnsonWintersOvalevs. NE (10/16)McCownPowellTomlinson [TE] Seferian-JenkinsAndersonKearseBeachumCarpenterJohnsonWintersShellvs. NE (10/16)McCownPowellTomlinson [TE] Seferian-JenkinsAndersonKearseBeachumCarpenterJohnsonWintersShelldtA (10/22)McCownPowellDLOLOLMcLendonKearseBeachumCarpenterJohnsonWintersShellvs. NA (10/12)McLendonL.URI Seferian-JenkinsAndersonKearseBeachumCarpenterJohnsonWintersShellvs. NA (9/24)McLendonL.URI Seferian-JenkinsAndersonKearseBeachumCarpenterJohnsonWintersShell
GameQBRBRBRBTEWRWRLTLGCRGRTat BUF [9/10]McCownFortéStewart (WR)TomlinsonAndersonKearseBeachumCarpenterJohnsonWintersShellat OAK [9/74]McCownPowellOvale [TE]TyeAndersonKearseBeachumCarpenterJohnsonWintersShellvs. MA [9/24]McCownPowellFortéKerley [WR] Seferian-JenkinsAndersonKearseBeachumCarpenterJohnsonWintersOvalevs. JAX (10/1)McCownPowellTomlinson [TE] Seferian-JenkinsAndersonKearseBeachumCarpenterJohnsonWintersOvalevs. NE (10/16)McCownPowellTomlinson [TE] Seferian-JenkinsAndersonKearseBeachumCarpenterJohnsonWintersShellvs. NE (10/16)McCownPowellTomlinson [TE] Seferian-JenkinsAndersonKearseBeachumCarpenterJohnsonWintersShelldtA (10/22)McCownPowellDLOLOLMcLendonKearseBeachumCarpenterJohnsonWintersShellvs. NA (10/12)McLendonL.URI Seferian-JenkinsAndersonKearseBeachumCarpenterJohnsonWintersShellvs. NA (9/24)McLendonL.URI Seferian-JenkinsAndersonKearseBeachumCarpenterJohnsonWintersShell
at OAK (9/17)McCown vs. MIA (9/24)Powell McCown PowellQvale (TE) FortéTye Kerley (WR) Seferian-Jenkins Anderson Anderson Anderson Anderson Anderson Anderson KearseKearse Beachum Kea
vs. MIA (9/24)McCown vs. JAX (10/1)Forté McCown PowellForté PowellKerley (WR) Seferian-Jenkins Seferian-Jenkins Anderson Anderson Anderson AndersonKearse Kearse Beachum Kearse Beachum Kearse Beachum Kearse Beachum Carpenter Carpenter Carpenter Johnson Carpenter Johnson Winters Johnson WintersDozier Miters Moderson WintersdcLV (10/8) ws. NE (10/16) at MIA (10/22)McCown McCownPowell Tomlinson (TE) Seferian-Jenkins McGuire DewellAnderson Anderson AndersonKearse Kearse Beachum Anderson AndersonCarpenter Carpenter CarpenterJohnson Johnson WintersShell Qvale Shell DinsonGAME-BY-GAME DEFENSIVE STARTERS Game at 0AK (9/17)DLDL0LBILBILBOLBCBCBSSFSat BUF (9/10) ws. Na(10/11)Wilkerson ws. Na(10/24)McLendon Wclerdon L. WilliamsL. Williams Davis DavisLee Davis LeeBroks (DB) Lee Davis Lee DensinClaiborne ClaiborneSkrine Adams Maye Maye Adams Maye Maye to illiamsAnderson Andersonvs. Na(10/11) ws. Na(10/14)Wilkerson Wilkerson McLendonL. Williams Ealy L. Williams DasisDavis Davis LeeLee JohninsClaiborne ClaiborneSkrine Adams Maye Maye ClaiborneSkrine Adams Maye Mayevs. Na(10/14) ws. Na(10/24)Wilkerson McLendonL. Williams Ealy ClaiborneBass Davis LeeDavis LeeLee Johnins
vs. JAX [10/1] at CLV [10/8]McCown McCownPowell PowellTomlinson [TE] Seferian-Jenkins Tomlinson [TE] Seferian-Jenkins AndersonAnderson AndersonKearse Rearse AndersonBeachum Beachum Kearse BeachumCarpenter Carpenter CarpenterJohnson JohnsonWinters WintersQvale ShellGAME-BY-GAME DEFENSIVE STARTERSGameDLDLDLOLBILBILBOLBCBCBCBSFSat BUF [9/10]Wilkerson vs. NA (10/1)Wilkerson Wilkerson WilkersonMcLendon L. WilliamsL. Williams BassJohnsis DavisLeeBroks (DB) Davis LeeClaiborne LeeSkrine Adams MageAdams Magevs. NE (10/16)Wilkerson Wilkerson ws. MA (10/2)NCLendon Wilkerson McLendonL. Williams Ealy [DL]Davis Davis LeeLeeBroks (DB) Davis LeeClaiborne DerneSkrine Adams Adams Magevs. NE (10/16)Wilkerson Wilkerson ws. NE (10/16)McLendon Wilkerson McLendonL. Williams Ealy Roberts (CB)Davis Davis LeeLeeJenkins ClaiborneSkrine Adams MageAdams Magevs. NE (10/16)Wilkerson McLendon L. WilliamsBass BassDavis DavisLeeJenkins DavisClaiborne LeeSkrine ClaiborneAdams SkrineMageGAME-BY-GAME INACTIVESat BUF [9/10]DozierJonesKerleyLeggettMilesPettySterling
at CLV (10/8) vs. NE (10/16) at MIA (10/22)McCown McCownPowell McGuire PowellTomlinson (TE) Seferian-Jenkins Seferian-Jenkins Kerley (WR) Seferian-Jenkins MelersonAnderson Anderson AndersonKearse KearseBeachum BeachumCarpenter CarpenterJohnson JohnsonWinters WintersShell ShellGAME-BY-GAME DEFENSIVE STARTERS Game at BUF [9/10]DL Nulkerson Kerley (WR) Seferian-JenkinsOLB BLILB DL DLILB DL DLCB BeachumCB CB CBCB CB CBSS SFSat BUF [9/10]Wilkerson vs. MIA [9/24)McLendon Wilkerson vs. MIA [9/24)McLendon Wilkerson McLendon Ealy L. WilliamsL. Williams J.Martin L. WilliamsILB Davis Davis Lee Davis Lee Lee Davis Lee Lee JenkinsClaiborne Claiborne Skrine Claiborne Skrine Adams Adams Maye Adams Maye Adams Maye Adams Maye L. Williams Pennel (DL) Davis Lee L. Williams Bass Davis Lee Davis Lee Lee JenkinsClaiborne Claiborne Skrine Claiborne Skrine Adams Adams Maye Adams Maye Adams Maye Adams Maye Adams Maye Adams Maye Adams Maye AdamsKerley Lee Jenkins Lee Jenkins Lee Jenkins Lee JenkinsClaiborne Claiborne Skrine Claiborne Skrine Adams Maye Adams Maye Maye AdamsKerley McLendon McLendon L. Williams Bass Davis Lee JenkinsClaiborne Skrine Claiborne Skrine Claiborne Skrine Adams Maye AdamsSt
vs. NE (10/16) McCown McGuire Tomlinson (TE) Seferian-Jenkins Anderson Anderson Anderson Anderson Anderson McEarse Beachum Carpenter Johnson Winters Shell Shell GAME-BY-GAME DEFENSIVE STARTERS at BUF (9/10) Wilkerson ACLendon Callor McLendon
at MIA (10/22)McCownPowellKerley (WR) Seferian-JenkinsAndersonKearseBeachumCarpenterJohnsonWintersShellGAME-BY-GAME DEFENSIVE STARTERSGameDLDLDLOLBILBILBOLBCBCBSSFSat BUF (9/10)WilkersonMcLendonL. WilliamsEaly (DL)DavisLeeBrooks (DB)ClaiborneSkrineAdamsMayeat OAK (9/17)WilkersonMcLendonL. WilliamsJ.MartinDavisLeeJohnsonSkrineAdamsMayevs. MIA (9/24)WilkersonMcLendonL. WilliamsJenkinsDavisLeeJohnsonSkrineAdamsMayevs. JAX (10/1)WilkersonMcLendonL. WilliamsPenel (DL)DavisLeeJenkinsClaiborneSkrineAdamsMayevs. NE (10/16)WilkersonMcLendonEalyRoberts (CB)DavisLeeJenkinsClaiborneSkrineAdamsMayevs. NE (10/16)WilkersonMcLendonEalyRoberts (CB)DavisLeeJenkinsClaiborneSkrineAdamsMayevs. NE (10/16)WilkersonMcLendonEalyRoberts (CB)DavisLeeJenkinsClaiborneSkrineAdamsMayevs. 10/10/16)WilkersonMcLendonEalyRoberts (CB)DavisLeeJenkinsClaiborneSkrineAdamsMayeat MIA (
GameDLDLDLOLBILBILBOLBCBCBCBSSFSat BUF (9/10)WilkersonMcLendonL. WilliamsEaly (DL)DavisLeeBrooks (DB)ClaiborneSkrineAdamsMayevs. MIA (9/24)WilkersonMcLendonL. WilliamsJ.MartinDavisLeeRoberts (CB)ClaiborneSkrineAdamsMayevs. JAX (10/1)WilkersonMcLendonL. WilliamsJenkinsDavisLeeJenkinsClaiborneSkrineAdamsMayevs. JAX (10/1)WilkersonMcLendonL. WilliamsPennel (DL)DavisLeeJenkinsClaiborneSkrineAdamsMayevs. JAX (10/16)WilkersonMcLendonL. WilliamsPennel (DL)DavisLeeJenkinsClaiborneSkrineAdamsMayevs. NE (10/16)WilkersonMcLendonL. WilliamsBassDavisLeeJenkinsClaiborneSkrineAdamsMayeat MIA (10/22)WilkersonMcLendonL. WilliamsBassDavisLeeJenkinsClaiborneSkrineAdamsMayeat BUF (9/10)DozierJonesKerleyLeggettMilesPettySterling
at BUF (9/10) at OAK (9/17)Wilkerson Wilkerson vs. MIA (9/24)McLendon L. WilliamsL. WilliamsEaly (DL) J.MartinDavis DavisLeeBrooks (DB)
at OAK (9/17)WilkersonMcLendonL. WilliamsJ.MartinDavisLeeJenkinsClaiborneSkrineAdamsMayevs. MIA (9/24)WilkersonEalyL. WilliamsJenkinsDavisLeeRoberts (CB)ClaiborneSkrineAdamsMayevs. JAX (10/1)WilkersonMcLendonL. WilliamsPennel (DL)DavisLeeJenkinsClaiborneSkrineAdamsMayeat CLV (10/8)WilkersonMcLendonL. WilliamsBassDavisLeeJenkinsClaiborneSkrineAdamsMayevs. NE (10/16)WilkersonMcLendonL. WilliamsBassDavisLeeJenkinsClaiborneSkrineAdamsMayeat MIA (10/22)WilkersonMcLendonL. WilliamsBassDavisLeeJenkinsClaiborneSkrineAdamsMayeGAME-BY-GAME INACTIVESAt BUF (9/10)DozierJonesKerleyLeggettMilesPettySterling
vs. MIA (9/24)WilkersonEaly McLendonL. WilliamsJenkins JenkinsDavis DavisLee Roberts (CB)ClaiborneSkrine ClaiborneAdams SkrineMaye Adamsvs. JAX (10/1)Wilkerson at CLV (10/8)McLendon McLendonL. WilliamsPennel (DL) L. WilliamsDavis DavisLee JenkinsJenkins ClaiborneSkrine SkrineAdams Mayevs. NE (10/16)Wilkerson McLendonMcLendon McLendonMcLendon L. WilliamsBass BassDavis DavisLee JenkinsClaiborne ClaiborneSkrine SkrineAdams Mayeat MIA (10/22)Wilkerson McLendonMcLendonL. WilliamsBass BassDavis DavisLee JenkinsClaiborne ClaiborneSkrine SkrineAdamsMayeGAME-BY-GAME INACTIVES at BUF (9/10)DozierJonesKerleyLeggettMilesPettySterling
vs. JAX (10/1) Wilkerson at CLV (10/8) Wilkerson vs. NE (10/16) Wilkerson at MIA (10/22) Wilkerson at BUF (9/10) Dozier Jones Kerley Leggett Miles Petty Sterling
at CLV (10/8) vs. NE (10/16)Wilkerson McLendonMcLendon Ealy Ne (10/22)L. Williams BassBass BassDavis DavisLee LeeJenkins LeeClaiborne ClaiborneSkrine SkrineAdams AdamsMaye
vs. NE (10/16) Wilkerson McLendon Ealy Roberts (CB) Davis Lee Jenkins Claiborne Skrine Adams Maye at MIA (10/22) Wilkerson McLendon L. Williams Bass Davis Lee Jenkins Claiborne Skrine Adams Maye GAME-BY-GAME INACTIVES at BUF (9/10) Dozier Jones Kerley Leggett Miles Petty Sterling
GAME-BY-GAME INACTIVES at BUF (9/10) Dozier Jones Kerley Leggett Miles Petty Sterling
at BUF (9/10) Dozier Jones Kerley Leggett Miles Petty Sterling
, 55 , 5
at OAK (9/17) Carter Hackenberg Harrison Jones Leggett Miles Tomlinson
vs. MIA (9/24) Hackenberg Hansen Jones Leggett Miles Tomlinson Winters vs. JAX (10/1) Forté Hackenberg Jones Leggett Martin Shell Tye
vs. JAX (10/1) Forté Hackenberg Jones Leggett Martin Shell Tye at CLV (10/8) Burris Ealy Forté Gwacham Hackenberg Martin Roberts
vs. NE (10/15) Bishop Gwacham Hackenberg Harrison Jones Leggett Powell
at MIA (10/22) Bishop Cadet Gwacham Hackenberg Harrison Jones Leggett
GAME-BY-GAME STATISTICS: NEW YORK JETS OFFENSE
FIRST DOWNS TOT. OFFENSE NET PASSING RUSHING PENALTIES FUMBLES
Game Tot Run Pass Pen Play Yds Avg Att Cmp Yds TD INT Sk Att Yds Avg TD No. Yds No. Lost T.O.P.
9/10 at BUF 11 2 8 1 55 214 3.9 39 26 176 0 2 1 15 38 2.5 1 5 62 2 0 26:56
9/17 at OAK 17 6 9 2 53 271 5.1 24 16 145 2 0 4 25 126 5.0 0 5 47 2 2 28:58 9/24 vs. MIA 16 4 9 3 59 336 5.7 23 18 233 1 0 2 34 103 3.0 1 10 94 3 1 36:08
9/24 vs. MIA 16 4 9 3 59 336 5.7 23 18 233 1 0 2 34 103 3.0 1 10 94 3 1 36:08 10/1 vs. JAX 18 6 12 0 69 471 6.8 32 23 215 0 1 5 32 256 8.0 2 10 70 3 1 34:24
10/1 v3. SAX 10 0 12 0 07 471 0.0 32 23 213 0 1 3 02 230 0.0 2 10 70 3 1 34.24 10/8 at CLV 14 1 12 1 51 212 4.2 30 23 178 2 1 3 18 34 1.9 0 9 80 1 0 25:34
10/15 vs.NE 23 6 15 2 75 408 5.4 47 31 334 2 2 4 24 74 3.1 0 6 69 1 1 33:40
10/22 at MIA 16 4 10 2 52 272 5.2 27 17 209 3 1 3 22 92 4.2 1 12 124 1 1 28:02
Total 115 29 75 11 414 2,912 5.20 196 137 1,281 7 6 19 148 631 4.3 4 45 422 12 5 30:31
GAME-BY-GAME STATISTICS: OPPONENT OFFENSE
FIRST DOWNS TOT. OFFENSE NET PASSING RUSHING PENALTIES FUMBLES
Game Tot Run Pass Pen Play Yds Avg Att Cmp Yds TD INT Sk Att Yds Avg TD No. Yds No. Lost T.O.P.
9/10 at BUF 23 10 11 2 72 408 5.7 28 16 218 2 1 2 42 190 4.5 1 6 50 0 0 33:04 9/17 at OAK 21 6 13 2 55 410 7.5 28 23 230 3 0 0 27 180 6.7 3 9 79 1 0 31:02
9/17 at OAK 21 6 13 2 55 410 7.5 28 23 230 3 0 0 27 180 6.7 3 9 79 1 0 31:02 9/24 vs. MIA 16 0 12 4 63 225 3.6 45 26 195 1 2 3 15 30 2.0 0 8 51 1 0 23:52
10/1 vs. JAX 20 9 8 3 75 311 4.1 35 15 136 1 1 1 39 175 4.5 0 6 47 0 0 35:08
10/8 at CLV 22 9 9 4 70 419 6.0 36 24 279 2 2 1 33 140 4.2 0 6 60 2 1 34:26
10/15 vs. NE 23 6 13 4 63 375 6.0 38 20 257 2 1 0 25 118 4.7 1 6 45 1 1 26:20
10/22 at MIA 25 3 16 6 65 357 5.5 37 25 326 4 2 3 25 53 2.1 0 9 76 1 0 31:58
Total 150 43 82 25 463 2,505 5.4 247 149 1,505 15 9 10 206 886 4.3 5 50 408 6 2 31:07

Player Participation



							14	1	K	/4					ß	15	(1	*				
													42			70						
No.	Pos.	Name		02	03	04	05	06	07	80	09	10	12	13	14	15	16	17	GP	GS	DNP	IA
<u>33</u> 11	S WR	Adams, Jamal Anderson, Robby	SS WR	SS WR	SS WR	SS WR	SS WR	SS WR	SS WR										7 7	7 7	0	<u>0</u> 0
47	LB	Bass, David		NWT	Х	Х	OLB	Х	OLB										5	2	0	0
<u>68</u> 50	 LB	Beachum, Kelvin Bishop, Freddie	LT PS	LT X	LT NWT	LT	LT X	LT IA	LT IA										7	70	0	0
23	S	Brooks, Terrence	DB	X	X	X	X	X	X										7	1	0	0
32	CB	Burris, Juston	X	X	X	X	IA	X	X										6	0	0	1
<u>39</u> 77	<u>RB</u> G	Cadet, Travaris Carpenter, James	<u>NWT</u>	LG	NWT LG	X LG	X LG	X LG	LG										3	0	0	<u>1</u> 0
54	LB	Carter, Bruce	X	IA	X	X	X	X	X										6	0	0	1
7	<u>K</u>	Catanzaro, Chandler	<u>X</u>	X	X CB	<u>X</u>	X	<u>X</u>	X CB										 7	0	0	0
<u>21</u> 34	CB CB	<u>Claiborne, Morris</u> Clark, Jeremy	CB R/NFI F	<u>CB</u> R/NFI		CB R/NFI	CB R/NFI	CB R/NFI											70	<u>7</u> 0	0	0
38	СВ	Coleman, Xavier	PS	PS	PS	PS	PS	Х	Х										2	0	0	0
56	LB	Davis, Demario		ILB	ILB X	ILB	ILB	ILB	ILB										 7	7	0	0
<u>49</u> 70	<u>LB</u> G	Donahue, Dylan Dozier, Dakota	X IA	<u>Х</u> Х	RG	<u>Х</u> Х	IR X	IR X	IR X										6	1	0	<u>0</u> 1
94	DL	Ealy, Kony	DL	Х	DL	Х	IA	DL	Х										6	3	0	1
4	P	Edwards, Lachlan	X	X	X	<u>X</u>	X	X	X										7	0	0	0
<u>81</u> 3	WR WR	Enunwa, Quincy Estime, Brisly	IR IR	IR IR	IR IR	IR IR	IR IR	IR IR	IR IR										 0	0	0	<u>0</u> 0
22	RB	Forté, Matt	RB	Х	RB	IA	IA	Х	Х										5	2	0	2
87	TE	Gragg, Chris			IR		IR	IR	IR										0	0	0	0
<u>57</u> 5	<u>LB</u> QB	<u>Gwacham, Obum</u> Hackenberg, Christian	<u>NWT I</u> DNP	NWT IA	NWT IA	IA NWT	IA IA	IA IA	IA IA										0	0	1	3
16	WR	Hansen, Chad	X	Х	IA	Х	Х	X	Х										6	0	0	1
78		Harrison, Jonotthan	<u>X</u>	IA	X	X	X	IA	IA										4	0	0	3
<u>42</u> 71	LS T	Hennessy, Thomas Ijalana, Ben	X X	X	<u>Х</u> Х	X X	<u>Х</u> Х	X X	X X										 7	0	0	0
48	LB	Jenkins, Jordan		OLB	OLB	OLB	OLB	OLB	OLB										7	6	0	0
75	DL	Johnson, Anthony	IR	IR	IR	IR	IR	IR	NWT										0	0	0	0
<u>76</u> 31	C CB	Johnson, Wesley Jones, Derrick	C IA	C IA	C IA	C IA	C X	C IA	C IA										 71	70	0	0
10	WR	Kearse, Jermaine		WR	WR	WR	WR	WR	WR										7	7	0	0
37	CB	Keeton, Bryson	IR	IR	IR	IR	IR X	IR X	IR WR										 0	0	0	<u>0</u> 1
<u>14</u> 58	 LB	Kerley, Jeremy Lee, Darron	IA OLB	X ILB	WR ILB	X ILB	ILB	ILB	ILB										6 7	<u> </u>	0	0
86	TE	Leggett, Jordan	IA	IA	IA	IA	DNP	IA	IA										0	0	1	6
89	WR	Marshall, Jalin	R/SUS F					NWT	PS										0 5	0	0	0
<u>95</u> 55	<u>LB</u> LB	Martin, Josh Mauldin, Lorenzo	X IR	<u>olb</u> IR	X IR	IA IR	IA IR	X IR	X IR										<u> </u>	0	0	<u>2</u> 0
26	S	Maye, Marcus	FS	FS	FS	FS	FS	FS	FS										7	7	0	0
15	QB	McCown, Josh		QB	QB	QB	QB	QB	QB										 7	7	0	0
<u>25</u> 99	<u>RB</u> DL	McGuire, Elijah McLendon, Steve	X DL	X DL	<u>Х</u> Х	X DL	X DL	<u>RB</u> X	X DL										 7	5	0	<u>0</u> 0
36	S	Middleton, Doug	IR	IR	IR	IR	IR	IR	IR										0	0	0	0
45	S WR	Miles, Rontez	AI X	IA X	AI X	X IR	X IR	<u>X</u>	X IR										 4 3	0	0	<u>3</u> 0
<u>17</u> 91	DL	Peake, Charone Pelon, Claude		NWT	PS	PS	PS	IR PS	PS										<u> </u>	0	0	0
98	DL	Pennel, Mike	Х	Х	Х	DL	Х	Х	Х										7	1	0	0
9	<u>QB</u>	Petty, Bryce Powell, Bilal					DNP	DNP											0	<u>0</u> 4	6	<u>1</u>
<u>29</u> 79	RB OL	Qvale, Brent	X X	RB TE	X	RB RT	RB X	AI X	RB X										6 7	2	0	0
84	WR	Raymond, Kalif	Х	Х	PS	NWT	NWT	NWT	NWT										2	0	0	0
<u>27</u>		Roberts, Darryl	X	X NWT		<u>X</u>	IA		X IR										6	2	0	<u>1</u> 0
<u>53</u> 88	<u>LB</u> TE	Robinson, Edmond Seferian-Jenkins, Austin	X I R/SUS F		NWT TE	IR TE	IR TE	IR TE	TE										1 5	5	0	0
72	Т	Shell, Brandon	RT	RT	RT	IA	RT	RT	RT										6	6	0	1
41		Skrine, Buster		CB	CB	CB	CB	CB	CB										7	7	0	0
<u>19</u> 51	 LB	Smith, Devin Stanford, Julian	IR X	IR X	IR X	IR X	IR X	IR X	IR X										 0 7	0	0	<u>0</u> 0
85	TE	Sterling, Neal	IA	Х	Х	Х	NWT	NWT	NWT										3	0	0	1
18	WR	Stewart, ArDarius	WR	X	X	X	X	X	X										 7	1	0	0
<u>97</u> 44	DL FB	Stinson, Ed Thomas, Lawrence	<u>NWT I</u> PS	X	NWT X	X	X	<u>Х</u> Х	X X										 3	0	0	<u>0</u> 0
83	TE	Tomlinson, Eric	TE	IA	IA	ΤE	ΤE	ΤE	Х										5	4	0	2
82	TE	Tye, Will		TE	X	IA		NWT											3	1	0	1
<u>96</u> 92	DL DL	Wilkerson, Muhammad Williams, Leonard		DL DL	DL DL	DL DL	DL DL	DL DL	DL DL										 7	<u>7</u> 7	0	<u>0</u> 0
20	СВ	Williams, Marcus	Х	Х	Х	Х	Х	NWT	NWT										5	0	0	0
67	G	Winters, Brian	RG	RG	IA	RG	RG	RG	RG										6	6	0	1



Roster | Experience

	NAME	POS	НТ	WT	AGE	EXP	COLLEGE	HOMETOWN	HOW ACQ.
15th 15	SEASON (1) McCown, Josh	QB	6-4	218	38	15	Sam Houston State	Jacksonville, TX	FA-17
10th 22	SEASON (1) Forté, Matt	RB	6-2	218	31	10	Tulane	Lake Charles, LA	UFA-16 (CHI)
	ITH SEASON (1)						_		
99 SEV I	McLendon, Steve ENTH SEASON (7)	DL	6-3	310	31	8	Тгоу	Ozark, AL	UFA-16 (PIT)
77	Carpenter, James	G	6-5	321	28	7	Alabama	Augusta, GA	UFA-15 (SEA)
54	Carter, Bruce	LB	6-2	240	29	7	North Carolina	Havelock, NC	FA-16
71	Ijalana, Ben	Т	6-4	322	28	7	Villanova	North Brunswick, NJ	W-13 (IND)
14	Kerley, Jeremy	WR	5-9	188	28	7	TCU	Austin, TX	FA-17
29	Powell, Bilal	RB	5-10	204	28	7	Louisville	Lakeland, FL	D4-11
41 96	Skrine, Buster Wilkerson, Muhammad	CB DL	5-9 6-4	185 315	28 27	7 7	Tennessee-Chattanooga Temple	Woodstock, GA Linden, NJ	UFA-15 (CLV) D1-11
	H SEASON (5)	52		010			ionipio	2	2
68	Beachum, Kelvin	Т	6-3	308	28	6	SMU	Mexia, TX	UFA-17 (JAX)
39	Cadet, Travaris	RB	6-1	210	28	6	Appalachian State	Miami, FL	FA-17
21	Claiborne, Morris	СВ	5-11	192	27	6	LSU	Shreveport, LA	UFA-17 (DAL)
56	Davis, Demario	LB	6-2	248	28	6	Arkansas State	Collins, MS	T-17 (CLV)
10	Kearse, Jermaine	WR	6-1	209	27	6	Washington	Lakewood, WA	T-17 (SEA)
	H SEASON (3)			0/7	07	F	Missey i Masterry Chate	Chilaria MO	EA 17
47 95	Bass, David	LB LB	6-4 6-3	267 245	27 25	5 5	Missouri Western State Columbia	St. Louis, MO	FA-17 FA-15
95 67	Martin, Josh Winters, Brian	G	6-3 6-4	245 320	25 26	5 5	Kent State	Aurora, CO Hudson, OH	D3-13
	RTH SEASON (10)	Ū		020	20	Ū			2010
23	Brooks, Terrence	S	5-11	200	25	4	Florida State	Dunnellon, FL	T-17 (PHI)
7	Catanzaro, Chandler	K	6-3	200	26	4	Clemson	Greenville, SC	FA-17
70	Dozier, Dakota	G	6-4	313	26	4	Furman	West Columbia, SC	D4c-14
94	Ealy, Kony	DL	6-4	275	25	4	Missouri	St. Louis, MO	W-17 (NE)
78	Harrison, Jonotthan	OL	6-4	300	26	4	Florida	Groveland, FL	FA-17
76	Johnson, Wesley	С	6-5	297	26	4	Vanderbilt	Nashville, TN	W-14 (PIT)
98	Pennel, Mike	DL	6-4	332	26	4	Colorado State-Pueblo	Denver, CO	W-16 (GB)
88 51	Seferian-Jenkins, Austin Stanford, Julian	TE LB	6-5 6-1	262 230	24 26	4 4	Washington Wagner	Fox Island, WA Bloomfield, CT	W-16 (TB) FA-15
97	Stinson, Ed	DL	6-4	287	27	4	Alabama	Homestead, FL	FA-17
THIF	RD SEASON (6)								
57	Gwacham, Obum	LB	6-5	246	26	3	Oregon State	Chino Hills, CA	FA-17
45	Miles, Rontez	S	6-0	203	28	3	California (PA)	Braddock, PA	FA-13
9	Petty, Bryce	QB	6-3	230	26	3	Baylor	Midlothian, TX	D4-15
79	Qvale, Brent	OL	6-7	315	26	3	Nebraska	Williston, ND	FA-14
27 92	Roberts, Darryl Williams, Leonard	CB DL	6-0 6-5	182 302	26 23	3 3	Marshall Southern California	Lakeland, FL Daytona Beach, FL	W-16 (NE) D1-15
	OND SEASON (10)	52		002	20	0			2
11	Anderson, Robby	WR	6-3	190	24	2	Temple	Ft. Lauderdale, FL	FA-16
50	Bishop, Freddie	LB	6-3	255	27	2	Western Michigan	Inkster, MI	FA-16
32	Burris, Juston	СВ	6-0	212	24	2	North Carolina State	Raleigh, NC	D4-16
4	Edwards, Lachlan	Р	6-4	209	25	2	Sam Houston State	Hastings, Australia	D7a-16
5	Hackenberg, Christian	QB	6-4	228	22	2	Penn State	Palmyra, VA	D2-16
48	Jenkins, Jordan	LB	6-3	259	23	2	Georgia	Hamilton, GA	D3-16
58 72	Lee, Darron Shell, Brandon	LB T	6-1 6-5	232 324	22 25	2 2	Ohio State South Carolina	New Albany, OH Goose Creek, SC	D1-16 D5-16
44	Thomas, Lawrence	DL	6-3	286	23	2	Michigan State	Detroit, MI	FA-16
83	Tomlinson, Eric	TE	6-6	263	25	2	UTEP	Klein, TX	FA-16
R00	KIE FIRST SEASON (9)							
33	Adams, Jamal	S	6-1	213	21	R	LSU	Lewisville, TX	D1-17
38	Coleman, Xavier	СВ	5-11	190	22	R	Portland State	Portland, OR	FA-17
16	Hansen, Chad	WR	6-2	202	22	R	California	Fillmore, CA	D4-17
42	Hennessy, Thomas	LS	6-2	246	23	R	Duke	Bardonia, NY	T-17
31	Jones, Derrick	CB	6-2	188	22	R	Mississippi	Eupora, MS	D6c-17
86 26	Leggett, Jordan Maye, Marcus	TE S	6-5 6-0	258 207	22 24	R R	Clemson Florida	Navarre, FL Melbourne, FL	D5a-17 D2-17
26 25	Maye, Marcus McGuire, Elijah	S RB	6-0 5-10	207	24 23	R	Louisiana-Lafayette	Houma, LA	D2-17 D6a-17
18	Stewart, ArDarius	WR	5-11	204	23	R	Alabama	Fultondale, AL	D0a-17 D3-17

Roster | Position

3



QUARTERBACKS

10.	NAME	POS	COLLEGE	Jeremy Bates (quarterbacks); Mick Lombardi (offensive assistant/assistant quarterback NOTE
0.	Christian Hackenberg	QB	Penn State	Second-year player that completed 42-of-74 passes for 372 yards, two touchdowns and two interception in the preseason.
5	Josh McCown	QB	Sam Houston State	Has completed 153-of-221 passes for 1,583 yards, 10 touchdowns and seven interceptions while addit two rushing touchdowns this season. His 69.2% completion rate currently ranks second in the NFL.
	Bryce Petty	QB	Baylor	Did not play as the backup quarterback each of the last six weeks. Completed 32-of-48 passes for 4. yards, three touchdowns and one interception in the preseason.
5				RUNNING BACKS
0	NAME	DOC		Stump Mitchell (running back
1 0. 9	NAME Travaris Cadet	POS RB	COLLEGE Appalachian State	More Made his Jets debut in Week Four vs. JAX (10/1). Week Six vs. NE (10/15), caught three passes for 26 yard
2	Matt Forté	RB	Tulane	Has totaled 157 rushing yards and 158 receiving yards this season. Since returning from injury in We Six (10/15 vs. NE), ranks sixth in the NFL and second among running backs with 13 receptions, marking the most in a two-game stretch of his career since the final two weeks of the 2014 season.
5	Elijah McGuire	RB	Louisiana-Lafayette	Has rushed the ball 47 times for 205 yards this season. In the Week Four victory vs. JAX (10/1), broke 69-yard run for his first-career touchdown (the longest touchdown run by a rookie in franchise history
9	Bilal Powell	RB	Louisville	Leads the Jets with 283 rushing yards, adding two touchdown run and finished the game with a career-long 75-yard touchdown run and finished the game with a career-ligh 1 rushing yards on 21 attempts (7.8 avg).
4	Lawrence Thomas	FB	Michigan State	Second-year player who transitioned to fullback this season after beginning his NFL career as a defe sive lineman. Has registered two receptions for 20 yards.
5	5			WIDE RECEIVERS
				Karl Dorrell (wide receiver
1 0. 1	NAME Robby Anderson	POS WR	COLLEGE Temple	NOTE Leads team in receiving yards (331) while adding two touchdowns. His 69-yard touchdown reception the Week Three win vs. MIA (9/24) was his career long. Has posted 13 catches of 25+ yards in his caree
6	Chad Hansen	WR	California	The 2017 fourth-round pick made his NFL debut Week One (9/10).
0	Jermaine Kearse	WR	Washington	Leads the Jets in receptions (27) and receiving touchdowns (four). Ranks second on team in receivi yards (328). Logged his third multi-touchdown performance of his career Week Two at OAK (9/17). four of his touchdown receptions this season have come on the road (two at OAK, one at CLV, one at Mi
4	Jeremy Kerley	WR	TCU	Recorded his 10th touchdown as a Jet (and first since 10/25/15 at NE) on a season-long 31-yard recepti in Week Six (10/15 vs. NE). The 31-yard touchdown marked his longest as a Jet.
8	ArDarius Stewart	WR	Alabama	The third-round draft choice started Week One (9/10) in a three wide receiver set. Has recorded fo receptions for 36 yards and three rushes for 18 yards while also contributing as a kickoff returner.
3				TIGHT ENDS
10.	NAME	POS	COLLEGE	Jimmie Johnson (tight end
6	Jordan Leggett	TE	Clemson	Selected by the Jets in the fifth round (150th overall) of the 2017 NFL Draft. Hauled in five receptions f
0	Jordan Leggett	I L	Clemson	68 yards this preseason. Inactive Weeks One-Four and Weeks Six-Seven.
В	Austin Seferian-Jenkins	ΤE	Washington	Since his 2017 debut in Week Three (9/24), tied for first among tight ends in receptions (26) and has t third-most receiving touchdowns among tight ends (three) during that span.
3	Eric Tomlinson	TE	UTEP	Tallied his first-career reception for 25 yards in Week One (9/10). In Week Four (10/1 vs. JAX), help block for an RB tandum that compiled 256 yards rushing. Established a new career-long 34-yard rece tion during Week Five at CLV (10/8).
9				OFFENSIVE LINE
10.	NAME	POS	COLLEGE	Steve Marshall (offensive line); David Diaz-Infante (assistant offensive lin NOTE
8	Kelvin Beachum	T	SMU	Started all seven games at left tackle this season after starting 15 games last year for JAX.
7	James Carpenter	G	Alabama	Started at left guard in all seven games this season and has appeared in 39 straight contests as a Jet.
0	Dakota Dozier	G	Furman	Made his first start of 2017 vs. MIA (9/24), filling in for Brian Winters.
8	Jonotthan Harrison	OL	Florida	Appeared in four-of-seven games this season after starting four games last year for IND.
1	Ben Ijalana	Т	Villanova	Appeared in all seven games in 2017 after being one of only two Jet offensive linemen to appear in all games last season.
6	Wesley Johnson	С	Vanderbilt	Started all seven games at center this season after starting eight games in 2016.
9	Brent Qvale	OL	Nebraska	Appeared in all seven games this season, including starting at OAK (9/17) as an extra tight end and at vs. JAX (10/1) for Brandon Shell .
2	Brandon Shell	Т	South Carolina	Has made starts at right tackle in six games this season, missing Week Four vs. JAX (10/1).



6

Roster | Position

DEFENSIVE LINE

Robert Nunn (defensive line); La'Roi Glover (assistant defensive line)

NO.	NAME	POS	COLLEGE	NOTE
94	Kony Ealy	DL	Missouri	Recorded his first interception as a Jet in the Week Four victory vs. JAX (10/1). Has registered eight pass- es defensed on the season, including a career-high four in Week Four vs. JAX. His eight passes defensed currently rank first among all front seven defenders.
99	Steve McLendon	DL	Troy	Started six-of-seven games this season and was part of a Jets defensive line that limited MIA to 30 rush- ing yards in Week Three (9/24) and 53 yards rushing in Week Seven (10/22).
98	Mike Pennel	DL	Colorado State-Pueblo	Appeared in all seven games this season. Was part of a Jets defensive line that held MIA in Week Three (9/24) to the least rushing yards by a Jets opponent since 10/23/16.
97	Ed Stinson	DL	Alabama	Made his Jets debut Week Five (10/8). Has appeared in three games, totaling three tackles.
96	Muhammad Wilkerson	DL	Temple	A starter in all seven games of 2017, ranks second among Jets defensive linemen with 28 tackles. Logged second career interception in Week Seven (10/22 at MIA) while adding seven tackles and three QB hits.
92	Leonard Williams	DL	Southern California	Has started all seven games in 2017 and is currently tied for the team lead with nine quarterback hits. Ranks first among Jets defensive linemen with 30 tackles.
ļ	3			LINEBACKERS

LINEBACKERS

				Mike Caldwell (assistant head coach/inside linebackers); Kevin Greene (outside linebackers)
NO.	NAME	POS	COLLEGE	NOTE
47	David Bass	LB	Missouri Western State	Acquired prior to Week Three (9/24). Currently tied for second on the team with 2.0 sacks.
50	Freddie Bishop	LB	Western Michigan	Returned to the Jets for Week Five (10/8), registering six tackles and one fumble recovery.
54	Bruce Carter	LB	North Carolina	Ranked fourth on the team last season (2016) with five special teams tackles. Has recorded six special teams tackles in 2017.
56	Demario Davis	LB	Arkansas State	In the first seven weeks, has totaled 76 tackles, the most through the first seven games of a season in his career. Leads the team in tackles (76) and sacks (2.5) while adding five quarterback hits.
57	Obum Gwacham	LB	Oregon State	Acquired prior to Week Five (10/4), has registered four tackles and 2.5 sacks in his three-year career.
48	Jordan Jenkins	LB	Georgia	Started six-of-seven games this season, registering 21 tackles. Tied for team lead with nine QB hits.
58	Darron Lee	LB	Ohio State	Started all seven games at inside linebacker. During Weeks Six & Seven, became the first Jet to lead the team in tackles and force a fumble in consecutive weeks since Kerry Rhodes in 2006 (Weeks Two & Three).
95	Josh Martin	LB	Columbia	Recorded a team-high 4.0 tackles for loss in Week One, as well as 0.5 sacks. Currently tied for team lead with 5.0 tackles for loss and is tied for second on the team with eight special teams tackles.
51	Julian Stanford	LB	Wagner	Appeared in all seven games this season and leads the team with nine special teams tackles.
1	0			DEFENSIVE BACKS

				Dennard Wilson (defensive backs); Daylon McCutcheon (assistant defensive backs)
NO.	NAME	POS	COLLEGE	NOTE
33	Jamal Adams	S	LSU	Started all seven games this season. Recorded his first-career sack vs. MIA in Week Three (9/24) and his second-career sack at MIA in Week Seven (10/22) while also contributing to a Muhammad Wilkerson INT.
23	Terrence Brooks	S	Florida State	Tallied two interceptions Week Three vs. MIA (9/24), one on a fake punt attempt and one on a Jay Cutler pass in the fourth quarter, earning him AFC Defensive Player of the Week honors.
32	Juston Burris	СВ	North Carolina State	Has appeared in six-of-seven games this season. Recorded one interception, returning the ball 48 yards against BUF in Week One (9/10).
21	Morris Claiborne	СВ	LSU	Started all seven games, recording six passes defensed (which leads the secondary), one interception and 29 tackles, including 2.0 for loss.
38	Xavier Coleman	СВ	Portland State	Made his NFL debut in Week Six vs. NE (10/15), appearing on both special teams and defense.
31	Derrick Jones	СВ	Mississippi	Made his NFL debut in Week Five at CLV (10/8), appearing on special teams.
26	Marcus Maye	S	Florida	The second-round pick has tallied 36 tackles, two passes defensed, one quarterback hit and two inter- ceptions this season.
45	Rontez Miles	S	California (PA)	Made his 2017 debut Week Four in the win vs. JAX (10/1). Tied for second with eight special teams tackles.
27	Darryl Roberts	СВ	Marshall	Started in the Week Three win vs. MIA (9/24), recording a career-high seven tackles.
41	Buster Skrine	СВ	Tennessee-Chattanooga	Has started all seven games at cornerback, recording a 12-yard sack vs. MIA (9/24). Has tallied 32 tackles, an interception, one forced fumble, one fumble recovery, two quarterback hits and a sack this season.

3

Brant Boyer (special teams coordinator); Jeff Hammerschimdt (assistant special teams)

NO.	NAME	POS	COLLEGE	NOTE
7	Chandler Catanzaro	K	Clemson	Converted 11-of-13 field goal attempts over the first seven weeks of the season. One of only five kickers in the NFL to convert at least eight field goals of 40+ yards this season. In Week Five at CLV (10/8), converted on a 57-yard field goal, marking the longest in franchise history.
4	Lachlan Edwards	Ρ	Sam Houston State	Registered three consecutive games this season recording a punt of at least 60 yards. His 70-yard punt in overtime of the Week Four victory vs. JAX (10/1) was the longest ever in an overtime period in NFL history.
42	Thomas Hennessy	LS	Duke	Made his NFL debut against BUF (9/10), contributing to Catanzaro's two made field goals. Snapped for K Chandler Catanzaro's game-winning field goal and P Lachlan Edwards' overtime record 70-yard punt in the Week Four victory. Also forced a fumble in the Week Five victory at CLV (10/8).

SPECIALISTS

Roster | Depth Chart

Depth Chart was compiled by the New York Jets Communications Staff

OFFENSE

			OFFENSE
WR	11 Robby Anderson	18 ArDarius Stewart	
LT	68 Kelvin Beachum	71 Ben Ijalana	
LG	77 James Carpenter	70 Dakota Dozier	
С	76 Wesley Johnson	78 Jonotthan Harrison	
RG	67 Brian Winters	70 Dakota Dozier	
RT	72 Brandon Shell	79 Brent Qvale	
TE	88 Austin Seferian-Jenkins	83 Eric Tomlinson	<u>86 Jordan Leggett</u>
WR	10 Jermaine Kearse	14 Jeremy Kerley	<u>16 Chad Hansen</u>
QB	15 Josh McCown	9 Bryce Petty	5 Christian Hackenberg
RB	22 Matt Forté	<u>25 Elijah McGuire</u>	
RB	29 Bilal Powell	39 Travaris Cadet	44 Lawrence Thomas (FB)
			DEFENSE
DL	92 Leonard Williams	94 Kony Ealy	
DL	99 Steve McLendon	98 Mike Pennel	
DL	96 Muhammad Wilkerson	97 Ed Stinson	
OLB	95 Josh Martin	57 Obum Gwacham	50 Freddie Bishop
ILB	58 Darron Lee	51 Julian Stanford	
ILB	56 Demario Davis	54 Bruce Carter	
OLB	48 Jordan Jenkins	47 David Bass	
СВ	41 Buster Skrine	32 Juston Burris	<u>38 Xavier Coleman</u>
СВ	21 Morris Claiborne	27 Darryl Roberts	<u>31 Derrick Jones</u>
SS	<u>33 Jamal Adams</u>	23 Terrence Brooks	
FS	<u>26 Marcus Maye</u>	45 Rontez Miles	
			SPECIAL TEAMS
К	7 Chandler Catanzaro		
Р	4 Lachlan Edwards		
Н	4 Lachlan Edwards		
PR	14 Jeremy Kerley	<u>25 Elijah McGuire</u>	
KR	18 ArDarius Stewart	39 Travaris Cadet	
LS	<u>42 Thomas Hennessy</u>		
			KEV. POOKIE

KEY: ROOKIE

JUSTON Burris.....Justin LACHLAN Edwards.....DOCK-lan Mike PENNEL...puh-NELL TRAVARIS Cadettruh-VARR-iss DBUM GWACHAMoh-BOOM GWAH-chum BILAL Powellbuh-LAHL Chandler CATANZAROcat-un-ZAIR-oh DOUGH-jer DOUGH-jer DARRON LeeDarrin



Roster | Alphabetical

NO.	NAME	POS	HT	WT	AGE	EXP	COLLEGE	HOMETOWN	HOW ACQ.
33	Adams, Jamal	S	6-1	213	AGE 22	R	LSU	Lewisville, TX	D1-17
11	Anderson, Robby	WR	6-3	190	24	2	Temple	Ft. Lauderdale, FL	FA-16
47	Bass, David	LB	6-4	267	27	5	Missouri Western State	St. Louis, MO	FA-17
68	Beachum, Kelvin	Т	6-3	308	28	6	SMU	Mexia, TX	UFA-17 (JAX)
50	Bishop, Freddie	LB	6-3	255	27	2	Western Michigan	Inkster, MI	FA-16
23	Brooks, Terrence	S	5-11	200	25	4	Florida State	Dunnellon, FL	T-17 (PHI)
32	Burris, Juston	CB	6-0	212	24	2	North Carolina State	Raleigh, NC	D4-16
39 77	Cadet, Travaris	RB G	6-1 6-5	210 321	28 28	6 7	Appalachian State Alabama	Miami, FL	FA-17 UFA-15 (SEA)
54	Carpenter, James Carter, Bruce	LB	6-3	240	20 29	7 7	North Carolina	Augusta, GA Havelock, NC	FA-16
54 7	Catanzaro, Chandler	K	6-3	200	26	4	Clemson	Greenville, SC	FA-17
21	Claiborne, Morris	СВ	5-11	192	27	6	LSU	Shreveport, LA	UFA-17 (DAL)
38	Coleman, Xavier	CB	5-11	190	22	R	Portland State	Portland, OR	FA-17
56	Davis, Demario	LB	6-2	248	28	6	Arkansas State	Collins, MS	T-17 (CLV)
70	Dozier, Dakota	G	6-4	313	26	4	Furman	West Columbia, SC	D4c-14
94	Ealy, Kony	DL	6-4	275	25	4	Missouri	St. Louis, MO	W-17 (NE)
4	Edwards, Lachlan	P	6-4	209	25	2	Sam Houston State	Hastings, Australia	D7a-16
22	Forté, Matt	RB	6-2	218	31	10	Tulane	Lake Charles, LA	UFA-16 (CHI)
57	Gwacham, Obum	LB	6-5	246	26	3	Oregon State	Chino Hills, CA	FA-17
5 16	Hackenberg, Christian Hansen, Chad	QB WR	6-4 6-2	228 202	22 22	2 R	Penn State California	Palmyra, VA Fillmore, CA	D2-16 D4-17
78	Harrison, Jonotthan	OL	0-2 6-4	300	26	к 4	Florida	Groveland, FL	FA-17
42	Hennessy, Thomas	LS	6-2	246	23	R	Duke	Bardonia, NY	T-17 (IND)
71	Ijalana, Ben	T	6-4	322	28	7	Villanova	North Brunswick, NJ	W-13 (IND)
48	Jenkins, Jordan	LB	6-3	259	23	2	Georgia	Hamilton, GA	D3-16
76	Johnson, Wesley	C	6-5	297	26	4	Vanderbilt	Nashville, TN	W-14 (PIT)
31	Jones, Derrick	CB	6-2	188	22	R	Mississippi	Eupora, MS	D6c-17
10	Kearse, Jermaine	WR	6-1	209	27	6	Washington	Lakewood, WA	T-17 (SEA)
14	Kerley, Jeremy	WR	5-9	188	28	7	TCU	Austin, TX	FA-17
58	Lee, Darron	LB	6-1	232	23	2	Ohio State	New Albany, OH	D1-16
86	Leggett, Jordan	TE	6-5	258	22	R	Clemson	Navarre, FL	D5a-17
95	Martin, Josh	LB	6-3	245	25	5	Columbia	Aurora, CO	FA-15
26	Maye, Marcus	S	6-0	207	24	R	Florida	Melbourne, FL	D2-17
15 25	McCown, Josh	QB RB	6-4 5-10	218 214	38 23	15 R	Sam Houston State	Jacksonville, TX	FA-17 D6a-17
25 99	McGuire, Elijah McLendon, Steve	DL	6-3	310	23 31	8	Louisiana-Lafayette Troy	Houma, LA Ozark, AL	UFA-16 (PIT)
45	Miles, Rontez	S	6-0	203	28	3	California (PA)	Braddock, PA	FA-13
43 98	Pennel, Mike	DL	6-4	332	26	4	Colorado State-Pueblo	Denver, CO	W-16 (GB)
9	Petty, Bryce	QB	6-3	230	26	3	Baylor	Midlothian, TX	D4-15
29	Powell, Bilal	RB	5-10	204	28	7	Louisville	Lakeland, FL	D4-11
79	Qvale, Brent	OL	6-7	315	26	3	Nebraska	Williston, ND	FA-14
27	Roberts, Darryl	CB	6-0	182	26	3	Marshall	Lakeland, FL	W-16 (NE)
88	Seferian-Jenkins, Austin	TE	6-5	262	25	4	Washington	Fox Island, WA	W-16 (TB)
72	Shell, Brandon	Т	6-5	324	25	2	South Carolina	Goose Creek, SC	D5-16
41	Skrine, Buster	CB	5-9	185	28	7	Tennessee-Chattanooga	Woodstock, GA	UFA-15 (CLV)
51 18	Stanford, Julian Stewart, ArDarius	LB WR	6-1 5-11	230 204	27 23	4 R	Wagner Alabama	Bloomfield, CT	FA-15 D3-17
97	Stewart, Arbanus Stinson, Ed	DL	6-4	204	23	4	Alabama	Fultondale, AL Homestead, FL	FA-17
44	Thomas, Lawrence	FB	6-3	286	24	2	Michigan State	Detroit, MI	FA-16
83	Tomlinson, Eric	TE	6-6	263	25	2	UTEP	Klein, TX	FA-16
96	Wilkerson, Muhammad	DL	6-4	315	28	7	Temple	Linden, NJ	D1-11
92	Williams, Leonard	DL	6-5	302	23	3	Southern California	Daytona Beach, FL	D1-15
67	Winters, Brian	G	6-4	320	26	5	Kent State	Hudson, OH	D3-13
PRA	CTICE SQUAD								
69	Braden, Ben	OL	6-6	329	23	R	Michigan	Rockford, MI	FA-17
63	Gray, Geoff	OL	6-5	315	22	R	Manitoba	Winnipeg, Canada	FA-17
43	Jones-Quartey, Harold	S	5-11	210	24	3	Findlay	Accra, Ghana	FA-17
89	Marshall, Jalin	WR	5-10	200	22	2	Ohio State	Middletown, OH	FA-16
87	Natson, JoJo	WR	5-7	153	23	R	Akron	Lauderdale Lakes, FL	FA-17
30	Nelson, Robert	CB	5-9	175	27	4	Arizona State	Lakeland, FL	FA-17
91	Pelon, Claude	DL	6-4	300	24	1	Southern California	Miami, FL	FA-16
93	Simon, Deon	DL	6-4	332	27	2	Northwestern State (LA)	Baton Rouge, LA	D7-15
35 1	Sinkfield, Terrell Stringfellow, Damore'ea	CB WR	6-1 6-2	195 222	26 23	1 R	Northern Iowa Mississippi	Minnetonka, MN Perris, CA	FA-17 W-17 (MIA)
	5		0-2	222	23	R	Mississippi	Ferris, CA	W-17 (MIA)
RESI 34	ERVE/NON-FOOTBALL INJ Clark, Jeremy	CB	6-3	220	23	R	Michigan	Madisonville, KY	D6b-17
	ERVE/INJURED						-		
49	Donahue, Dylan	LB	6-3	248	25	R	West Georgia	Billings, MT	D5b-17
81	Enunwa, Quincy	WR	6-2	225	25	3	Nebraska	Moreno Valley, CA	D6b-14
3	Estime, Brisly	WR	5-9	186	24	R	Syracuse	Delray Beach, FL	FA-17
87	Gragg, Chris	TE	6-3	244	27	5	Arkansas	Pine Bluff, AR	FA-17
37	Keeton, Bryson	СВ	6-2	190	24	1	Montana State	Bakersfield, CA	FA-16
55	Mauldin, Lorenzo	LB	6-4	259	25	3	Louisville	Sacramento, CA	D3-15
36	Middleton, Doug	S	6-0	210	24	1	Appalachian State	Winston-Salem, NC	FA-16
17	Peake, Charone	WR	6-2	209	25	2	Clemson	Moore, SC	D7b-16
53 19	Robinson, Edmond Smith, Devin	LB WR	6-3 6-1	245 199	25 25	3 3	Newberry Ohio State	St. John's Island, SC	W-17 (MIN)
17	Smith, Devili	VVIC	0-1	177	20	3	UTITO STATE	Massillon, OH	D2-15

Roster | Numerical

								1	1.1
NO.	NAME	POS	HT	WT	AGE	EXP	COLLEGE	HOMETOWN	GP GS DNP IA
4	Lachlan Edwards	P	6-4	209	25	2	Sam Houston State	Hastings, Australia	7/0/0/0
5 7	Christian Hackenberg	QB	6-4 6-3	228	22 26	2 4	Penn State	Palmyra, VA	0/0/1/6 7/0/0/0
7 9	Chandler Catanzaro Bryce Petty	K QB	6-3 6-3	200 230	26 26	4 3	Clemson Baylor	Greenville, SC Midlothian, TX	0/0/6/1
, 10	Jermaine Kearse	WR	6-1	209	20	6	Washington	Lakewood, WA	7/7/0/0
11	Robby Anderson	WR	6-3	190	24	2	Temple	Ft. Lauderdale, FL	7/7/0/0
14	Jeremy Kerley	WR	5-9	188	28	7	тсц	Austin, TX	6/2/0/1
15	Josh McCown	QB	6-4	218	38	15	Sam Houston State	Jacksonville, TX	7/7/0/0
16	Chad Hansen	WR	6-2	202	22	R	California	Fillmore, CA	6/0/0/1
18	ArDarius Stewart	WR	5-11	204	23	R	Alabama	Fultondale, AL	7/1/0/0
21	Morris Claiborne	CB	5-11	192	27	6	LSU	Shreveport, LA	7/7/0/0
22 23	Matt Forté Terrence Brooks	RB S	6-2 5-11	218 200	31 25	10 4	Tulane Florida State	Lake Charles, LA Dunnellon, FL	5/2/0/2 7/1/0/0
25 25	Elijah McGuire	RB	5-10	200	23	4 R	Louisiana-Lafayette	Houma, LA	7/1/0/0
26	Marcus Maye	S	6-0	207	24	R	Florida	Melbourne, FL	7/7/0/0
27	Darryl Roberts	CB	6-0	182	26	3	Marshall	Lakeland, FL	6/2/0/1
29	Bilal Powell	RB	5-10	204	28	7	Louisville	Lakeland, FL	6/4/0/1
31	Derrick Jones	CB	6-2	188	22	R	Mississippi	Eupora, MS	1/0/0/6
32	Juston Burris	CB	6-0	212	24	2	North Carolina State	Raleigh, NC	6/0/0/1
33	Jamal Adams	S	6-1	213	22	R	LSU	Lewisville, TX	7/7/0/0
38	Xavier Coleman	CB	5-11	190	22	R	Portland State	Portland, OR	2/0/0/0
39	Travaris Cadet	RB	6-1 5-9	210	28	6 7	Appalachian State	Miami, FL	3/0/0/1
41 42	Buster Skrine Thomas Hennessy	CB LS	5-9 6-2	185 246	28 23	/ R	Tennessee-Chattanooga Duke	Woodstock, GA Bardonia, NY	7/7/0/0 7/0/0/0
42 44	Lawrence Thomas	FB	6-3	246	23	2	Michigan State	Detroit, MI	6/0/0/0
45	Rontez Miles	S	6-0	203	28	3	California (PA)	Braddock, PA	4/0/0/3
47	David Bass	LB	6-4	267	27	5	Missouri Western State	St. Louis, MO	5/2/0/0
48	Jordan Jenkins	LB	6-3	259	23	2	Georgia	Hamilton, GA	7/6/0/0
50	Freddie Bishop	LB	6-3	255	27	2	Western Michigan	Inkster, MI	2/0/0/2
51	Julian Stanford	LB	6-1	230	27	4	Wagner	Bloomfield, CT	7/0/0/0
54	Bruce Carter	LB	6-2	240	29	7	North Carolina	Havelock, NC	6/0/0/1
56	Demario Davis	LB	6-2	248	28	6	Arkansas State	Collins, MS	7/7/0/0
57	Obum Gwacham	LB LB	6-5 6-1	246 232	26 23	3 2	Oregon State Ohio State	Chino Hills, CA	0/0/0/3 7/7/0/0
58 67	Darron Lee Brian Winters	G	6-4	320	23	2 5	Kent State	New Albany, OH Hudson, OH	6/6/0/1
68	Kelvin Beachum	T	6-3	308	28	6	SMU	Mexia, TX	7/7/0/0
70	Dakota Dozier	G	6-4	313	26	4	Furman	West Columbia, SC	6/1/0/1
71	Ben Ijalana	T	6-4	322	28	7	Villanova	North Brunswick, NJ	7/0/0/0
72	Brandon Shell	Т	6-5	324	25	2	South Carolina	Goose Creek, SC	6/6/0/1
76	Wesley Johnson	С	6-5	297	26	4	Vanderbilt	Nashville, TN	7/7/0/0
77	James Carpenter	G	6-5	321	28	7	Alabama	Augusta, GA	7/7/0/0
78	Jonotthan Harrison	OL	6-4	300	26	4	Florida	Groveland, FL	4/0/0/3
79 83	Brent Qvale Eric Tomlinson	OL TE	6-7 6-6	315 263	26 25	3 2	Nebraska UTEP	Williston, ND Klein, TX	7/2/0/0 5/4/0/2
86	Jordan Leggett	TE	6-5	258	22	R	Clemson	Navarre, FL	0/0/1/6
88	Austin Seferian-Jenkins	TE	6-5	262	25	4	Washington	Fox Island, WA	5/5/0/0
92	Leonard Williams	DL	6-5	302	23	3	Southern California	Daytona Beach, FL	7/7/0/0
94	Kony Ealy	DL	6-4	275	25	4	Missouri	St. Louis, MO	6/3/0/1
95	Josh Martin	LB	6-3	245	25	5	Columbia	Aurora, CO	5/1/0/2
96	Muhammad Wilkerson	DL	6-4	315	28	7	Temple	Linden, NJ	7/7/0/0
97	Ed Stinson	DL	6-4	287	27	4	Alabama	Homestead, FL	3/0/0/0
98	Mike Pennel	DL	6-4	332	26	4 8	Colorado State-Pueblo	Denver, CO	7/1/0/0
99	Steve McLendon	DL	6-3	310	31	8	Troy	Ozark, AL	7/5/0/0
	CTICE SQUAD								
1	Damore'ea Stringfellow	WR	6-2	222	23	R	Mississippi	Perris, CA	0/0/0/0
30	Robert Nelson	CB	5-9	175	27	4	Arizona State	Lakeland, FL	0/0/0/0
35	Terrell Sinkfield	CB	6-1	195	26	1	Northern Iowa	Minnetonka, MN	0/0/0/0
43 63	Harold Jones-Quartey Geoff Grav	S OL	5-11 6-5	210 315	24 22	3 R	Findlay Manitoba	Accra, Ghana Winnipeg, Canada	0/0/0/0 0/0/0/0
63 69	Ben Braden	OL	6-6	315	23	R	Mantoba Michigan	Rockford, MI	0/0/0/0
87	JoJo Natson	WR	5-7	153	23	R	Akron	Lauderdale Lakes, FL	0/0/0/0
89	Jalin Marshall	WR	5-10	200	22	2	Ohio State	Middletown, OH	0/0/0/0
91	Claude Pelon	DL	6-4	300	24	1	Southern California	Miami, FL	1/0/0/0
93	Deon Simon	DL	6-4	332	27	2	Northwestern State (LA)	Baton Rouge, LA	0/0/0/0
	ERVE/NON-FOOTBALL IN	IJURY CB	6-3	220	23	R	Michigan	Madisonville, KY	0/0/0/0
34 RESI	Jeremy Clark ERVE/INJURED	UD	0-3	ZZU	23	П	Michigan	Mausonville, KT	0/0/0/0
3	Brisly Estime	WR	5-9	186	24	R	Syracuse	Delray Beach, FL	0/0/0/0
17	Charone Peake	WR	6-2	209	25	2	Clemson	Moore, SC	3/0/0/0
19	Devin Smith	WR	6-1	199	25	2 3	Ohio State	Massillon, OH	0/0/0/0
36	Doug Middleton	S	6-0	210	24	1	Appalachian State	Winston-Salem, NC	0/0/0/0
37 49	Bryson Keeton Dylan Donahue	CB LB	6-2 6-3	190 248	24 25	1 R	Montana State West Georgia	Bakersfield, CA Billings, MT	0/0/0/0 4/0/0/0
49 53	Edmond Robinson	LB	6-3 6-3	248 245	25	3	Newberry	St. John's Island, SC	1/0/0/0
55	Lorenzo Mauldin	LB	6-4	259	25	3 3	Louisville	Sacramento, CA	0/0/0/0
81	Quincy Enunwa	WR	6-2	225	25 27	3 5	Nebraska	Moreno Valley, CA	0/0/0/0
87	Chris Gragg	TE	6-3	244	27	C	Arkansas	Pine Bluff, AR	0/0/0/0