



GAME RELEASE

CHARGERS.COM

@CHARGERS

JOSH.RUPPRECHT@CHARGERS.NFL.COM | SKIP.POWERS@CHARGERS.NFL.COM | JENNIFER.ROJAS@CHARGERS.NFL.COM | JAMAAL.LAFRANCE@CHARGERS.NFL.COM BROCK.ANDERSON@CHARGERS.NFL.COM | VERNON.DENNIS@CHARGERS.NFL.COM



CHARGERS (1-4) at RAIDERS (2-3)

The Los Angeles Chargers head north to face the AFC West foe Oakland Raiders at the Oakland-Alameda County Coliseum on Sunday, Oct. 15. Kickoff is scheduled for 1:25 p.m. PT with Kevin Harlan and Rich Gannon on the call for CBS.

The Chargers earned their first win of the 2017 campaign when they downed the New York Giants, 27-22, on Sunday at MetLife Stadium. Philip Rivers tossed three touchdowns, two of which were hauled in by Melvin Gordon, while Joey Bosa and Melvin Ingram tallied two sacks each to hand first-year head coach Anthony Lynn his first victory.

The Raiders enter the weekend on a three-game slide after winning the first two contests of the season. Oakland leads the series over the Chargers, 63-50-2 and is 31-25-1 against the Chargers at home. The Raiders hold a four-game winning streak against the Chargers, with the last win coming in 2014 by the score of 13-6.

Offensively Philip Rivers enters the game fifth in the NFL in passing yards with 1,365. He is fifth in attempts (194) and seventh in completions (116). Keenan Allen enters the divisional matchup fourth in the NFL with 401 receiving yards. His 235 yards receiving on third downs leads the league. Melvin Gordon is coming off his first 100-yard rushing performance as he totaled 163 yards from scrimmage in the win at New York. He hauled in two receiving touchdowns on six catches and ran for 105 yards on 20 carries.

Defensively the Chargers sport the most prolific sack duo in the NFL. Melvin Ingram and Joey Bosa both added two sacks this past week to total a leaguebest 12 combined sacks through the first five games. Ingram is second in the NFL with 7.5 sacks while Bosa is eighth with 4.5. Jatavis Brown still ranks second in the NFL with 46 total tackles and is seventh with 32 solo stops. Casey Hayward enters the weekend sixth in the league with six passes defensed.

The Chargers will return home next weekend for their second straight divisional matchup as they will host the Denver Broncos on Sunday, Oct. 22. The Chargers will then head to the East Coast for their next two games as they face the New England Patriots on Oct. 29 in Foxborough and the Jacksonville Jaguars on Nov. 12 at Everbank Field.

	GAI	ME RE	ELEASE IND	EX	
PAGE	CONTENT	PAGE	CONTENT	PAGE	CONTENT
2	Schedule Breakdown	12	Philip Rivers	34	Transactions
3	New to the Roster	15	Antonio Gates	35	Depth Chart
4	Connections	17	Player Capsules	36	Last Time
5	The Matchup	28	Anthony Lynn	39	Statistics
8	Week 5 Notes	29	Tom Telesco	41	Game Recaps
9	Milestones	30	Rosters	46	Supp. Bios
11	2017 Notes	33	Pronunciations	49	Records



CHARGERS ON THE AI

TELEVISION: CBS

Play-by-play: Kevin Harlan Analyst: Rich Gannon

NATIONAL RADIO: COMPASS MEDIA

Play-by-play: Greg Papa **Analyst:** Tom Flores Sideline: Lincoln Kennedy

LOCAL RADIO: KFI-AM 640

Play-by-play: Matt "Money" Smith Analyst: Nick Hardwick

Sideline: Shannon Farren

SPANISH RADIO: KFWB-AM 980

Play-by-play: Jorge Villanueva Analyst: Tony Alvarez





SERIES BREAKDOWN

BREAKING DOWN THE 2017 SCHEDULE



NOTES

The Chargers enter the season against opponents that racked up a record of **112-95-1** in 2016. Six of the teams on the 2017 slate made the postseason in 2016, including Super Bowl Champion New England. The Chargers will be making **four trips to the East Coast** in 2017, with two treks to New York, one to New England and one to Jacksonville.

2017 RECORD

The second	ALL-TIME: 50-65-1 HOME: 33-24-0 AWAY: 17-41-1 LAST: L, 24-21 - 2017 at Broncos	OVERALL: 3-1-0 HOME: 3-0 AWAY: 0-1 POSTSEASON: N/A	The Broncos and Bolts split the season series last year with the Chargers winning, 21-13 at home in primetime and falling on the road, 27-19. Von Miller (12.5 sacks) and Joey Bosa (10.5), two of the top pass rushers in the NFL, will square off twice, including on ESPN's Monday Night Football in week one.
5/1	ALL-TIME: 15-18-0 HOME: 11-8-0 AWAY: 4-10-0 LAST: L, 19-17 - 2017 at Chargers	OVERALL: 2-2-0 HOME: 1-1-0 AWAY: 1-1-0 POSTSEASON: N/A	The Dolphins are one of six 2016 playoff teams the Chargers will face. The two teams are familiar with one another as it will be the fifth straight season they've squared off. Tyrell Williams had one of his best games against Miami, catching five passes for 125 yards and a 51-yard TD.
	ALL-TIME: 55-59-1 HOME: 32-25-1 AWAY: 23-34-0 LAST: L, 24-10 - 2017 at Chargers	OVERALL: 4-0-0 HOME: 2-0-0 AWAY: 2-0-0 POSTSEASON: N/A	Kansas City captured the AFC West title after beating the Chargers 31-21 to close out the 2016 regular season. Both teams feature shutdown corners as Casey Hayward led the NFL with seven interceptions this past season, followed by Marcus Peters with six.
	ALL-TIME: 7-5-0 HOME: 5-2-0 AWAY: 2-3-0 LAST: L, 26-24 - 2017 at Chargers	OVERALL: 4-1-1 HOME: 2-0-0 AWAY: 2-1-0 POSTSEASON: N/A	Last year's second overall pick Carson Wentz leads Philly on a rare visit to face the Chargers. In fact, it'll be only the third time they've played the Bolts in the Golden State since 1989. It will also mark a reunion with former Chargers running backs Ryan Mathews and Darren Sproles.
NU	ALL-TIME: 7-5-0 HOME: 3-2-0 AWAY: 4-3-0 LAST: W, 27-22 - 2017 at Giants	OVERALL: 0-5-0 HOME: 0-2-0 AWAY: 0-3-0 POSTSEASON: N/A	Philip Rivers and Eli Manning will always be linked together as they were traded for one another on draft day. This marks only the fourth time they have played each other with Rivers holding a 2-0 mark against Manning. Rivers helped pull out a last-minute, 21-20 win over the Giants on the road in 2009.
RAIDERS	ALL-TIME: 50-63-2 HOME: 25-32-1 AWAY: 25-31-1 LAST: L, 19-16 - 2016 at Chargers	OVERALL: 2-3-0 HOME: 1-1-0 AWAY: 1-2-0 POSTSEASON: N/A	The Chargers and Raiders played up to the hype of their long-standing bitter rivalry with a pair of thrillers in 2016 that came down to the final snaps. Each team boasts a pair of dynamic receivers in Keenan Allen and Tyrell Williams for the Bolts and Amari Cooper and Michael Crabtree for the Raiders.
	ALL-TIME: 15-23-2 HOME: 7-11-1 AWAY: 8-12-1 LAST: L, 23-14 - 2014 at Chargers	OVERALL: 3-2-0 HOME: 1-2-0 AWAY: 2-0-0 POSTSEASON: N/A	In addition to visiting the NFC regular season champion Dallas Cowboys, the Bolts will also travel cross country to take on the AFC's top seed. The game features two of the top QBs in NFL history, Philip Rivers and Tom Brady, so you can expect some fireworks on offense.
	ALL-TIME: 7-2-0 HOME: 4-0-0 AWAY: 3-2-0 LAST: W, 38-14 - 2016 at Chargers	OVERALL: 3-2-0 HOME: 1-1-0 AWAY: 2-1-0 POSTSEASON: N/A	This will mark the fifth straight season the Chargers and Jaguars face off, with Los Angeles winning the last four meetings. Former Jaguars head coach Gus Bradley begins his first year as the Bolts' defensive coordinator. The Chargers have scored 30-plus points in four of the last five games against the Jags.
	ALL-TIME: 23-12-2 HOME: 13-6-1 AWAY: 10-6-1 LAST: W, 22-10 - 2014 at Bills	OVERALL: 3-2-0 HOME: 2-0-0 AWAY: 1-2-0 POSTSEASON: N/A	Head Coach Anthony Lynn's former team pays him a visit as the Bills head west in 2017. Buffalo boasted the number one rushing offense the past two seasons under Lynn, and will again be led by superstar running back LeSean McCoy. The Bolts have won four of the last five games against the Bills.
	ALL-TIME: 4-6-0 HOME: 2-4-0 AWAY: 2-2-0 LAST: W, 30-21 - 2013 at Chargers	OVERALL: 2-3-0 HOME: 1-2-0 AWAY: 1-1-0 POSTSEASON: N/A	Four of the most prolific rookies from the 2016 season will take the field. The Chargers boast Joey Bosa and Hunter Henry while Dak Prescott and Ezekiel Elliott lead the Cowboys. Winners of three of the last four in the series, the Chargers head to AT&T Stadium for the first time since 2009.
	ALL-TIME: 15-9-1 HOME: 7-4-0 AWAY: 8-5-1 LAST: L, 20-17 - 2016 at Browns	OVERALL: 0-5-0 HOME: 0-3-0 AWAY: 0-2-0 POSTSEASON: N/A	This will be the third meeting in as many years between the two teams. The Browns downed the Chargers for their lone win of 2016. Cleveland will enter Los Angeles with No. 1 pick Myles Garrett. The last time the Chargers fell at home to the Browns was in 1991.
	ALL-TIME: 3-7-0 HOME: 2-2-0 AWAY: 1-5-0 LAST: L, 30-24 - 2013 at Redskins	OVERALL: 2-2-0 HOME: 1-1-0 AWAY: 1-1-0 POSTSEASON: N/A	Another team that rarely heads west, it's been eight years since the Chargers last hosted the Redskins. The Bolts won a 23-20 thriller in the 2010 season, but fell in overtime, 30-24, the last time they played each other in 2013 at FedEx Field.
JEJS	ALL-TIME: 21-14-1 HOME: 13-8-0 AWAY: 8-6-1 LAST: W, 31-0 - 2014 at Chargers	OVERALL: 3-2-0 HOME: 2-0-0 AWAY: 1-2-0 POSTSEASON: N/A	After shutting out the Jets 31-0 the last time these teams met in 2014, the Bolts head to New York for the first time since 2012. It was a day to remember as the Chargers recorded a franchise record 11 sacks on their way to a 21-17 victory in the Big Apple.

THE HEAD COACHES



Anthony Lynn enters his first season as a head coach in the National Football League after serving as Buffalo's interim in Week 17 of the 2016 season. Lynn comes in with 83 games of playing experience under his belt, as well as two world championships on his résumé as a running back for the back-to-back Super

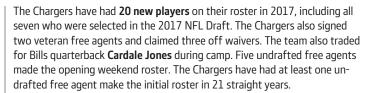
Bowl champion Denver Broncos (XXXII and XXXIII). Lynn has always had a passion for teaching the game. Immediately following his last season in 1999, Lynn assumed the role of offensive assistant and assistant to special teams in Denver in 2000. Lynn spent 12 years as a running backs coach for the Jaguars, Cowboys, Browns, Jets and Bills. He then landed his first assistant head coaching position in New York with the Jets, while also coaching the running backs, and assumed the same position the following two seasons in Buffalo. The two seasons Lynn spent in Buffalo, the Bills led the NFL in both rushing yards (2,630 in 2016, and 2,432 in 2015) and rushing touchdowns (29 in 2016, and 19, tie in 2015). During his last two coaching stops (New York and Buffalo), Lynn's offenses combined for a total 18,218 rushing yards during that span (2009-2016), the most combined yards in the NFL over that period. Third-year running back Melvin Gordon will be Lynn's next weapon in the backfield, after coming off a campaign in which he racked up 1,416 yards from scrimmage and 12 touchdowns in 2016.



Jack Del Rio was named the 19th head coach in the history of the Oakland Raiders franchise on Jan. 15, 2015. The appointment marked a homecoming for Del Rio, who was raised in nearby Hayward, Calif. Now entering his 32nd year in the NFL and his 21st season in coaching, Del Rio has played for, coached with, and learned from some of the best

coaches in all of football. He was recruited to play at USC by John Robinson, and in the NFL he played under Bum Phillips, Jim Mora, Jimmy Johnson and Dennis Green. As a coach, he honed his skills on the staffs of Pro Football Hall of Famer Mike Ditka, Super Bowl winner Brian Billick and Super Bowl participant John Fox. Last season, Del Rio guided the Raiders to a 12-4 record, marking the franchise's first 12-win season since 2000. The Raiders earned a postseason berth for the first time since 2002 and landed an NFL-high seven players on the AFC Pro Bowl squad. Two Raiders earned spots on the Associated Press All-Pro First Team and DE Khalil Mack was named Defensive Player of the Year. Del Rio was selected as the recipient of the Maxwell Club's Greasy Neale Professional Coach of the Year Award, becoming the sixth Raiders coach to earn NFL Coach of the Year honors. In addition, he was named the AFC Coach of the Year by Kansas City's Committee of 101.

WHO IS NEW ON THE ROSTER



The veteran free agents the team acquired includes safety **Tre Boston** from Carolina and tackle **Russell Okung** from Denver. The waiver acquisitions were **Hayes Pullard** from Jacksonville and **Michael Schofield** from Denver. **Tyler Marz** was signed off the Tennessee practice squad.

Here's a closer look at the new veterans on the roster:

- **Boston** has logged 93 career-regular season tackles, three interceptions, eight passes defensed, eight forced fumbles and he's returned one of those interceptions for a touchdown. Last season was Boston's most productive by making 10 starts at safety, racking up 50 tackles and two interceptions. He contributed to a defense that ranked second in the NFL with 47 sacks and tied for fourth with 17 interceptions. He appeared at safety in Super Bowl 50 against the Denver Broncos.
- Okung originally was the sixth overall pick of the Seattle Seahawks in 2010. He spent six years with the Seahawks before joining the Denver offensive line in 2016. He held down the right side of an offensive line that reached the Super Bowl in back-to-back seasons (2013-2014), including a win in Super Bowl XLVIII over the Denver Broncos. Okung has started every regular season and post season game in his career (88, 12). His Pro Bowl season came after contributing to a rushing attack that ranked third in the league in rushing (161.2 ypg), while only surrendering two sacks.

2017 DRAFT PICKS

Draft Picks	Position	Selection
Mike Williams	WR	1st round (7th overall)
Forrest Lamp	OG	2nd round (38th overall)
Dan Feeney	OT	3rd round (71st overall)
Rayshawn Jenkins	S	4th round (113th overall)
Desmond King	CB	5th round (151st overall)
Sam Tevi	OT	6th round (191st overall)
Isaac Rochell	DE	7th round (225th overall)

2017 ROOKIE FREE AGENTS/FIRST YEAR

Name	Position	College
Sean Culkin	TE	Missouri
Michael Davis	CB	BYU
Austin Ekeler	RB	Western St. (Colo.)
Nigel Harris	OLB	South Florida
Younghoe Koo	K	Georgia Southern
James Onwualu	OLB	Notre Dame

2017 VETERAN ADDITIONS

Name	Position	Years	College
Tre Boston	S	4	North Carolina
Cardale Jones	QB	2	Ohio State
Russell Okung	OT	8	Oklahoma State
Tyler Marz	OT	1	Wisconsin
Nick Novak	K	10	Maryland
Hayes Pullard	LB	3	USC
Michael Schofield	OG	4	Michigan

RAIDERS - CHARGERS CONNECTIONS



PRO CONNECTIONS

Los Angeles **Head Coach Anthony Lynn** and Raiders **Head Coach Jack Del Rio** coached together in Jacksonville (2003-04).

Chargers **Running Backs Coach Alfredo Roberts** coached in Kansas City (1988) and in Dallas (1991) when **Del Rio** played linebacker for the Chiefs and Cowboys.

Los Angeles **Assistant Head Coach/Special Teams Coordinator George Stewart** was the wide receivers coach in Minnesota when Oakland **WR Cordarrelle Patterson** played for the Vikings (2013-16).

Chargers **Defensive Backs Coach Ron Milus** (2012) coached with Raiders **Offensive Coordinator Todd Downing** while in St. Louis (2006-08).

Chargers **Assistant Defensive Backs Coach Chris Harris** played for Oakland **Tight End Coach Bobby Johnson** in Jacksonville (2012).

Milus coached with Del Rio in Denver (2012).

Chargers **Defensive Coordinator Gus Bradley** coached in Tampa Bay with Raiders **Defensive Line Coach Jethro Franklin** during the 2006 season.

A. Lynn coached in Tampa Bay when Oakland **Assitant Offensive Line Coach Tim Holt** was playing for the Buccaneers (2009-11).

Chargers ILB Korey Toomer (2012-13), NT Brandon Mebane (2010-14) and OT Russell Okung (2010-14) were teammates in Seattle when Raiders **Defensive Coordinator Ken Norton** was the assistant head coach for the Seahawks.

Del Rio was the defensive coordinator in Denver when Chargers **OL Michael Schofield** was on the roster (2014).

Bradley (2012) was the defensive coordinator in Seattle when Raiders **LB Bruce Irvin** and **RB Marshawn Lynch** were Seahawks teammates with Chargers **ILB Korey Toomer** (2012-13), **OT Russell Okung** (2012-15), **NT Brandon Mebane** (2012-15) and **TE Sean McGrath** (2012).

Chargers Offensive Line Coach Pat Meyer, Defensive Assistant D'Anton Lynn and A. Lynn coached in Buffalo when Oakland QB EJ Manuel (2015-16) and Chargers QB Cardale Jones (2015) were on the roster.

A. Lynn coached for the Cowboys in 2005 when Raiders **LS Jon Condo** was on the roster in Dallas.

Chargers **Defensive Line Coach Giff Smith** coached for the Bills when Raiders **RB Marshawn Lynch** (2010) and **TE Lee Smith** (2011-12) played in Buffalo.

Chargers **Tight End Coach John McNulty** (2013), **Roberts** (2009-11) and **Bradley** (2006-08) coached in Tampa Bay when Raiders **T Donald Penn** was on the roster.

Chargers **T Joe Barksdale** (2013-14) and **QB Kellen Clemens** (2013) played in St. Louis with Raiders **TE Jared Cook**.

Los Angeles **CB Casey Hayward** played with Oakland **OL Marshall Newhouse** in Green Bay from 2012-13.

Los Angeles **DE Chris McCain** was on the Saints roster with Oakland **S Erik Harris** in 2016.

Chargers **NT Damion Square** (2014) and **McGrath** (2013) played in Kansas City with Raiders **CB Sean Smith**.

COLLEGE CONNECTIONS

Oakland **Head Coach Jack Del Rio** went to USC (1993-94) and is from Castro Valley, Calif

Chargers **Linebackers Coach Richard Smith** went to Fresno State (1977-78) and is from Fresno, Calif.

Oakland **Defensive Line Coach Jethro Franklin** is from San Jose, Calif. and went to Fresno State from 1986-89.

Oakland **Defensive Assistant Sam Anno** went to USC (1983-86) and is from Santa Monica Calif

Oakland **Defensive Coordinator Ken Norton Jr.** went to UCLA (1984-87) and is from Westchester. Calif.

Raiders **Outside Linebackers Coach Travis Smith** went to Cal Poly San Louis Obispo and is from Walnut Creek, Calif.

Raiders **Safeties Coach Brent Vieselmeyer** played linebacker at the University of Redlands.

Los Angeles **G Kenny Wiggins** and Raiders **QB Derek Carr** played together at Fresno State (2009-10).

Chargers **WR Keenan Allen** (2010-11), **DE Chris McCain** (2011) and Raiders **K Giorgio Tavecchio** played together at Cal.

Los Angeles **NT Damion Square** played for Oakland **Linebackers Coach Sal Sunseri** at Alabama (2009-11).

Chargers **WR Travis Benjamin** (2010-11) was teammates at Miami with Oakland **OL Jon Feliciano** and **TE Clive Walford**.

Raiders LS Jon Condo snapped to Chargers K Nick Novak when they played together at Maryland (2000-03).

Chargers **DE Joey Bosa** and **QB Cardale Jones** played at Ohio State with Raiders **CB Gareon Conley** (2014-15).

Benjamin (2011) and Los Angeles **S Rayshawn Jenkins** (2012-14) played at Miami when Raiders **Defensive Line Coach Jethro Franklin** was the defenive line coach for the Hurricanes.

Square played with Raiders WR Amari Cooper at Alabama (2012).

Los Angeles **DE Melvin Ingram** played with Oakland **TE Jared Cook** at South Carolina during the 2007 season.

Los Angeles **RB Branden Oliver** played at Buffalo with Raiders **RB Marshawn Lynch** from 2010-13.

Jenkins (2012-14) was teammates with Feliciano and Walford at Miami.

Chargers **T Sam Tevi** played with Raiders **DB Keith McGill II** (2013) at Utah.

FORMER CHARGERS

Raiders **Defensive Assistant Sam Anno** spent the 1992-93 seasons as the Chargers' long snapper.

Raiders **Assistant Head Coach John Pagano** spent 15 seasons with the Chargers from 2002-16, including spending the last five years as the Chargers defensive coordinator.

FORMER RAIDERS

Chargers **tackle Joe Barksdale** spent his rookie season (2011) in Oakland after being selected by the Raiders that year in the third round out of LSU.

Inside linebacker Korey Toomer played in 10 games for the Raiders in 2015 and spent time on their practice squad prior to signing with the Chargers.

Chargers **Director of Player Personnel JoJo Wooden's** older brother, Terry, spent one season as a linebacker with the Raiders.

HOMETOWNS

- Chargers **G Kenny Wiggins** is from Elk Grove, Calif.
- Chargers **Quarterback Coach Shane Steichen** is from Sacramento, Calif.
- Raiders **QB Derek Carr** is from Bakersfield, Calif.
- Raiders CB T.J. Carrie is from Antioch, Calif.
- Raiders RB Marshawn Lynch is from Oakland, Calif.
- Raiders **DB Keith McGill II** is from La Mirada, Calif.
- Raiders **FB Jamize Olawale** is from San Francisco, Calif.
- Raiders T Donald Penn is from Los Angeles, Calif.
- Raiders **CB Sean Smith** is from Pasadena, Calif.
- Raiders DT Eddie Vanderdoes is from Auburn, Calif.
- **Former Raiders **owner and general manager Al Davis** and Chargers **owner Alex Spanos** were close friends. Before owning the Raiders, **Davis** was an offensive end coach for the Chargers from 1960-62. The friendship between **Spanos** and **Davis** played an integral role in developing the strong rivalry between the Chargers and Raiders.



ALL-TIME SERIES (RAIDERS LEAD, 63-50-2)

SERIES ON THE ROAD (RAIDERS LEAD, 31-25-1)



K.Emanuel Total

THE LAST TIME (DEC. 18, 2016)



Oakland Raiders vs San Diego Chargers 12/18/2016 at Qualcomm Stadium Final Individual Statistics

	0-1		Raid		IIai	IIIu	iiviu	uai	34	ausuc		D:	- CL-				
RUSHING	Uai	kiana	ATT	YDS	AVG	LG	TD	RUSH	ITNIC		San	Diego	ATT	rgers YDS	AVG	LG	TD
			13	81	6.2	33	- 10	K.Farr					15	39	2.6	6	0
L.Murray J.Richard			13	36	6.0	23	0	R.Hilln					7	34	4.9	17	0
D.Washington			5	23	4.6	12	0	K.FIIII	IIdii				,	34	4.9	17	U
D.Wasnington D.Carr			5	5	1.0	8	0										
Total			29	145	5.0	33	0	Total					22	73	3.3	17	0
PASSING	ATT	СМР	YDS	SK/YD	TD L	G IN	RT	PASS	TNG		ATT	СМР	YDS	SK/YD	TD I	LG IN	RT
D Carr	30	19	213	2/13		8 1	81.7	P Rive			30	17	206	3/16		47 1	86.3
Total	30	19	213	2/13		28 I	81.7	Total	irs		30	17	206	3/16		47 1 47 1	86.3
	50										50						
PASS RECEIVING		TAR	REC	YDS	AVG	LG	TD	_		IVING		TAR	REC	YDS	AVG	LG	TD
M.Crabtree		8	6	60	10.0	19	1	D.Inm				8	5	68	13.6	26	0
J.Richard		5	4	13	3.3	10	0	Ty.Wil				9	4	20	5.0	11	0
S.Roberts		3	2	27	13.5	22	0	H.Hen				4	3	37	12.3	20	1
A.Cooper		3	1	28	28.0	28	0	T.Benj				3	2	56	28.0	47	1
A.Holmes		1	1	23	23.0	23	0	K.Farr				3	2	14	7.0	8	0
M.Rivera		2	1	15	15.0	15	0	A.Gate	es			2	1	11	11.0	11	0
C.Walford		3	1	13	13.0	13	0										
J.Olawale		1	1	12	12.0	12	0										
D.Washington		3	1	11 11	11.0 11.0	11 11	0										
L.Murray Total		30	19	213	11.0	28	1	Total				29	17	206	12.1	47	2
INTERCEPTIONS			NO	YDS	AVG	LG	TD		DCED.	TIONS			NO	YDS	AVG	LG	TD
						15	- 10		_	110N3			1	3		3	0
R.Nelson Total			1	15 15	15.0 15.0	15	0	T.Ree	a				1	3	3.0	3	0
PUNTING		VDC						PUNT	****			VDC					
M.King	NO 3	YDS 153	AVG 51.0	NET 43.3	TB	IN20	64	D.Kase			NO	YDS 274	AVG 54.8	NET 48.6	TB	IN20	LG
Total	3	153	51.0	43.3	1	1	64	Total	CI .		5	274	54.8	48.6	1	1	69
PUNT RETURNS		NO 2	YDS	AVG	FC	LG 8	TD	_	RETU	JRNS		NO 1	YDS 3	AVG	FC	LG 3	TD
J.Richard [OUT OF BOUNDS]		1	11 0	5.5	1	0	0	1.Burs	e CHBAC	w1		1	0	3.0 0.0	1	0	0
[TOUCHBACK]		1	0	0.0	0	0	0	[1000	JIIDAG	.KJ				0.0			
Total		2	11	5.5	1	8	0	Total				1	3	3.0	1	3	0
						-	-									_	_
D.Washington		NO 1	YDS	AVG	FC 0	20	TD	I.Burs	_	ETURNS		NO 2	YDS 38	AVG	FC 0	LG 21	TD
[OUT OF BOUNDS]		1	0	0.0	0	0	0	H.Hen				1	10	10.0	0	10	0
[TOUCHBACK]		2	0	0.0	0	0	0	G.Dav				1	9	9.0	0	9	0
[TOUCHBACK]		-		0.0		0	0		CHBAC	v1		2	0	0.0	0	0	0
Total		1	20	20.0	0	20	0	Total	J. 12/10	,		4	57	14.3	0	21	0
Oakland Rai	ders																
FUMBLES				FUM	LOST	r o v	WN-REC	YDS	TD	FORCED	OPP	-REC	YDS	TD	OUT-	BDS	
L.Murray				2	2 1		0	0	0	0		0	0	0		1	
B.Irvin				0			0	0	0	1		0	0	0		0	
P.Riley				0) ()	0	0	0	1		0	0	0		0	
M.Smith				0) ()	0	0	0	0		1	1	0		0	
Total				2	2 1		0	0	0	2		1	1	0		1	
San Diego C	hargers																
FUMBLES				FUM	LOST	r 0 \	WN-REC	YDS	TD	FORCED	OPP	-REC	YDS	TD	OUT-	BDS	
K.Farrow				2	2 1	ı	0	0	0	0		0	0	0		1	
) (0	0	0	2		0	0	0		0	



LAST AWAY GAME (OCT 9 2016)



San Diego Chargers vs Oakland Raiders 10/9/2016 at Oakland-Alameda County Coliseum

Final Individual Statistics

	San I	Diego	Char	gers						Oa	kland	Raid	ers			
RUSHING			ATT	YDS	AVG		LG	TD	RUSHING			ATT	YDS	AVG	i L	G 1
M.Gordon			16	69	4.3		24	0	J.Richard			8	31	3.9)	7
D.Watt			1	2	2.0		2	0	D.Washington			9	23	2.6	,	8
D.McCluster			1	1	1.0		1	0	J.Olawale			6	22	3.7	1	7
D.Kaser			1	0	0.0		0	0	D.Carr			2	13	6.5	i	7
Total			19	72	3.8		24	0	Total			25	89	3.6	1	7
PASSING	ATT	СМР	YDS	SK/YD	TD	LG :	IN	RT	PASSING	ATT	СМР	YDS	SK/YD	TD	LG IN	
P.Rivers	30	21	359	2/8	4	59	2	122.1	D.Carr	40	25	317	3/17	2	64	93
Total	30	21	359	2/8	4	59	2	122.1	Total	40	25	317	3/17	2	64	9:
PASS RECEIVING		TAR	REC	YDS	AVG		LG	TD	PASS RECEIVING		TAR	REC	YDS	AVG	L	
T.Benjamin		11	7	117	16.7		54	0	A.Cooper		12	6	138	23.0	6	4
Ty.Williams		6	5	117	23.4		50	1	J.Richard		7	6	66	11.0) 2	2
A.Gates		5	4	30	7.5		9	1	D.Washington		6	5	29	5.8	1	Ď
H.Henry		4	3	74	24.7		59	1	M.Crabtree		7	3	47	15.7	2	L
M.Gordon		1	1	18	18.0		18	1	S.Roberts		3	2	22	11.0) 1	6
D.Inman		3	1	3	3.0		3	0	A.Holmes		3	2	13	6.5		В
									J.Olawale		1	1	2	2.0)	2
Total		30	21	359	17.1		59	4	Total		39	25	317	12.7	6	4
INTERCEPTIONS			NO	YDS	AVG		LG	TD	INTERCEPTIONS			NO	YDS	AVG	L	3
B.Mebane			- 1	5	5.0		5	0	S.Smith			- 1	27	27.0) 2	7
									K.Joseph			1	21	21.0) 2	1
Total			1	5	5.0		5	0	Total			2	48	24.0) 2	7
PUNTING	NO	YDS	AVG	NET	ТВ	IN	120	LG	PUNTING	NO	YDS	AVG	NET	TE	IN2	0
D.Kaser	1	16	16.0	16.0	0		0	16	M.King	3	139	46.3	41.3	()	D
Total	1	16	16.0	16.0	0		0	16	Total	3	139	46.3	41.3	()	D
PUNT RETURNS		NO	YDS	AVG	FC		LG	TD	PUNT RETURNS		NO	YDS	AVG	FC		3
D.McCluster		2	15	7.5	0		9	0	[OUT OF BOUNDS]		1	0	0.0	()	0
[OUT OF BOUNDS]		1	0	0.0	0		0	0								
Total		2	15	7.5	0		9	0	Total		0	0	0.0	()	D
KICKOFF RETURNS		NO	YDS	AVG	FC		LG	TD	KICKOFF RETURNS		NO	YDS	AVG	FC	: L	3
D.McCluster		4	75	18.8	0		20	0	[TOUCHBACK]		6	0	0.0	()	D
[TOUCHBACK]		3	0	0.0	0		0	0								
Total		4	75	18.8	0		20	0	Total		0	0	0.0	()	D

San Diego Chargers										
FUMBLES	FUM	LOST	OWN-REC	YDS	TD	FORCED	OPP-REC	YDS	TD	OUT-BDS
T.Benjamin	1	0	0	0	0	0	0	0	0	1
A.Gates	1	1	0	0	0	0	0	0	0	0
M.Gordon	1	1	0	0	0	0	0	0	0	0
P.Rivers	1	0	0	0	0	0	0	0	0	0
D.Kaser	1	0	0	-17	0	0	0	0	0	0
C.Hairston	0	0	1	0	0	0	0	0	0	0
S.McGrath	0	0	1	0	0	0	0	0	0	0
Total	5	2	2	-17	0	0	0	0	0	1
Oakland Raiders										
FUMBLES	FUM	LOST	OWN-REC	YDS	TD	FORCED	OPP-REC	YDS	TD	OUT-BDS
S.McGee	0	0	0	0	0	2	0	0	0	0

			SCORING	P	S. S
Team	Qtr	Time	Play Description (Extra Point) (Drive Info)	Visitor	Home
Chargers	1	10:32	T.Benjamin 47 yd. pass from P.Rivers (J.Lambo kick) (8-91, 4:28)	0	7
Raiders	1	4:53	S.Janikowski 45 yd. Field Goal (11-44, 5:39)	3	7
Chargers	2	1:29	J.Lambo 35 yd. Field Goal (14-63, 3:58)	3	10
Raiders	2	0:22	M.Crabtree 13 yd. pass from D.Carr (S.Janikowski kick) (6-75, 1:07)	10	10
Raiders	3	10:48	S.Janikowski 33 yd. Field Goal (8-45, 4:12)	13	10
Chargers	3	6:14	H.Henry 7 yd. pass from P.Rivers (kick blocked) (7-77, 4:34)	13	16
Raiders	4	8:38	S.Janikowski 21 yd. Field Goal (6-11, 2:57)	16	16
Raiders	4	2:40	S.Janikowski 44 yd. Field Goal (9-54, 3:47)	19	16
Paid Attenda	ince: 68,35	52		Tir	me: 3:11

0 0 0 0 0 0



Current Streak: Raiders won last four

Chargers' record at home vs. the Raiders: 25-32-1 Chargers' record on the road vs. the Raiders: 25-31-1 Longest Chargers winning streak: 13 games (2003-09) Longest Raiders winning streak: 10 games (1972-77) Last time in Oakland: Oakland 34, Chargers 31 (10/9/16) First Meeting: at Chargers 52, Raiders 28 (11/27/60)

Anthony Lynn vs. Oakland: 0-0



SERIES HISTORY

CHARGERS-RAIDERS SERIES AT A GLANCE Oakland 63. Chargers 50. 2 Ties (.443)

	Oakland 63	k, Charge	rs 50, 2	! Ties (.443)	
1960	at Los Angeles W	52-28	1988	at Los Angeles L	13-24
	at Oakland (S.F.) W	41-17		at San Diego L	3-13
1961	at San DiegoW	44-0	1989	at Los Angeles L	14-40
	at Oakland (S.F.) W	41-10	1303	at San DiegoW	14-12
1962	at OaklandW	42-33	1990	at San DiegoL	9-24
1302			1990		
1063	at San DiegoW	31-21		at Los Angeles L	12-17
1963	at San Diego L	33-34	1991	at Los Angeles W	
	at OaklandL	27-41		at San DiegoL	
1964	at OaklandW	31-17	1992	at San DiegoW	27-3
	at San Diego L	20-21		at Los Angeles W	. 36-14
1965	at OaklandW	17-6	1993	at Los Angeles W	
	at San DiegoW	24-14		at San DiegoL	
1966	at OaklandW	29-20	1994	at Los Angeles W	
	at San Diego L	19-41	1331	at San DiegoL	
1967	at OaklandL	10-51	1995	at OaklandL	
1307		21-41	1995		
1000	at San DiegoL		1006	at San DiegoW	
1968	at OaklandW	23-14	1996	at OaklandW	
	at San Diego L	27-34		at San DiegoL	
1969	at San DiegoL	12-14	1997	at OaklandW	
	at OaklandL	16-21		at San DiegoL	. 13-38
1970	at San Diego T	27-27	1998	at OaklandL	6-7
	at OaklandL	17-20		at San DiegoL	. 10-17
1971	at San DiegoL	0-34	1999	at OaklandL	
	at OaklandL	33-34		at San DiegoW	
1972	at OaklandT	17-17	2000	at OaklandL	
	at San Diego L	19-21	2000	at San DiegoL	
1973	at San Diego L	17-27	2001	at OaklandL	
13/3	at OaklandL	3-31	2001		
107/			2002	at San DiegoL	
1974	at San DiegoL	10-14	2002	at OaklandW27	
1075	at OaklandL	10-17	2002	at San DiegoL	
1975	at San Diego L	0-6	2003	at OaklandL31	
	at OaklandL	0-25		at San DiegoW	
1976	at San DiegoL	17-27	2004	at San DiegoW	42-14
	at OaklandL	0-24		at OaklandW	
1977	at OaklandL	0-24	2005	at OaklandW	27-14
	at San DiegoW	12-7		at San DiegoW	. 34-10
1978	at San DiegoL	20-21	2006	at OaklandW	
	at OaklandW	27-23		at San DiegoW	
1979	at San DiegoW	30-10	2007	at San DiegoW	
	at OaklandL	22-45	2007	at OaklandW	
1980	at San DiegoW30		2008	at OaklandW	
1300			2006		
	at OaklandL	24-38	2000	at San DiegoW	
1001	at San Diego*** L	27-34	2009	at OaklandW	
1981	at OaklandW	55-21		at San DiegoW	
	at San DiegoW	23-10	2010	at OaklandL	
1982	at Los Angeles L	24-28		at San DiegoL	
	at San DiegoL	34-41	2011	at San DiegoL	17-24
1983	at San Diego L	10-42		at OaklandW	
	at Los Angeles L	14-30	2012	at OaklandW	. 22-14
1984	at Los Angeles L	30-33		at San DiegoW	
	at San Diego L	37-44	2013	at OaklandL	
1985	at Los Angeles L	21-34	_015	at San DiegoW	
1000	at San DiegoW40		2014	at OaklandW	
1986	at Los Angeles L	13-17	2014		
TOOC			2015	at San DiegoW	
1007	at San Diego L31		2015	at San DiegoL	
1987	at Los Angeles W	23-17	2016	at OaklandL20	
	at San DiegoW	16-14	2016	at OaklandL	
				at San DiegoL	16-19

NOTABLE PERFORMANCES

- On Oct. 22, 1961, the Chargers held Oakland to 58 total yards. It's still the best defensive performance in franchise history. Earlier that same year on Sept. 17, the Bolts held the Raiders to 106 yards, which is the fourth-best defensive performance in franchise history.
- On Sept. 17, 1961, the Chargers posted a 44-0 win over the Raiders. It is the second-greatest margin of victory in a game in team history.
- Jahleel Addae had a 12-yard sack when the Chargers met the Raiders in Oakland on Dec. 24, 2015. In that same game, Jerry Attaochu had a teamhigh three tackles for loss, while Denzel Perryman led the team with 15 tackles, including a nine-yard sack.
- In 2012, **Antonio Gates** caught the 83rd touchdown pass of his career during a Dec. 30 game vs. Oakland, tying **Lance Alworth** for the second-most touchdowns in team history.
- In 2011 at Oakland, Gates had a season-long 38-yard TD on 3rd-and-9 play. He also ignited another scoring drive with a 37-yard catch, and he contributed to a third-quarter touchdown drive with nine-yard catch on a 3rd-and-4, followed by a 16-yarder that put him at a season-high 106 yards for game.
- In 2010, Gates had a 19-yard touchdown catch at Oakland to tie Alworth's team record for consecutive games with a touchdown.
- In 27 career games vs. the Raiders, Gates has 103 catches for 1,325 yards and 13 touchdowns. It's the second-most receptions, yards and touchdown catches against any single opponent (KC) in his career.
- In 2012, **Melvin Ingram** made his NFL debut at Oakland. That day, he ended the Raiders' first series with a forced fumble and later he played a key role in an aborted play that resulted in a 25-yard loss, leading to a punt and a touchdown on the Chargers' ensuing possession for a 10-3 lead. Late in the fourth quarter, his onside kick recovery sealed the Bolts' 22-14 victory. Ingram then had a team and season-high four special teams tackles in the 2012 season finale vs. Oakland.
- Playing for Kansas City in 2013, Sean McGrath caught his second-career NFL touchdown pass (six yards) for a 49-31 lead in a 56-31 win at Oakland.
- On Oct. 25, 2015, **Philip Rivers** passed for 336 yards against Oakland to tie a team record with his fourth straight 300-yard game.
- On Oct. 12, 2014, Rivers passed for 313 yards and three touchdowns in a 31-28 win at Oakland.
- In 2013, Philip Rivers passed for 411 yards at Oakland to become the first quarterback in team history with back-to-back 400-yard games. It was his team-record third 400-yard game of the season and the sixth of his career, tying Dan Fouts for most in team history. Rivers threw the 201st and 202nd touchdown passes of his career that same day to pass John Hadl (201) for second in team history. In the team's second meeting of the season at home, Rivers threw a TD pass in his 19th-straight game, tying Hadl (1966-67) for the third-longest streak in team history.
- In 2012, **Rivers** posted a season-high 142.0 passer rating vs. the Raiders.
- In 2010, **Rivers** passed for 431 yards at Oakland, which at the time was ninth in team history. It included a career-high 290 in the first half.
- In 2009, **Rivers** led the game-winning touchdown drive of 89 yards in nine plays over the final 2:30 at Oakland. He went 6-of-7 for 79 yards on the game-winning drive.
- In 2006, Rivers made his first-career start at Oakland on ESPN's Monday Night Football and he led the Chargers to a 27-0 win.
- In 22 career games vs. Oakland, **Rivers** has completed 447 of 710 (63.0 pct.) for 5,400 yards with 37 touchdowns and 18 interceptions for a 93.0 career rating vs. Oakland. The Chargers are 14-8 in those 22 games.
- Rivers has led the Chargers to four fourth-quarter comeback wins over the Raiders, including 11/26/06 (trailed 14-7 and won 21-14), 9/28/08 (trailed 15-3 and won 28-18), 9/14/09 (trailed 20-17 and won 24-20) and 10/12/14 (trailed 21-28 and won 31-28).
- **Joey Bosa** made his NFL debut against the Raiders on Oct. 9, 2016. The first-round pick recorded two sacks and had three TFLs in his inaugural pro game.
- **Drew Kaser** averaged 54.8 yards per punt on five punts on Dec. 18, 2016, including a 69-yarder that was the 10th longest in franchise history.
- Brandon Mebane recorded his first career interception in the Oct. 9, 2016



AREER STATS VERSUS OAKLAND RAIDERS (NOTABLE PLAYERS)



KEENAN ALLEN

						Sco	re													
<u>Date</u>	Wk	Oppon	ent	GS	Pts	Орр	Diff	<u>OT</u>	Target	Rec	Yds	Avq	Lq	TD	1st	1st%	25+	YAC	Y@C	YAC/R
10/06/2013	5	@Oak	L	WR	17	27	-10		9	6	115	19.2	30	1	5	83.3	2	33	13.7	5.5
12/22/2013	16	Oak	w	WR	26	13	13		7	3	26	8.7	18	1	2	66.7	0	19	2.3	6.3
10/12/2014	6	@Oak	w	WR	31	28	3		6	3	27	9.0	19	0	1	33.3	0	8	6.3	2.7
11/16/2014	11	Oak	W	WR	13	6	7		13	8	63	7.9	13	0	3	37.5	0	39	3.0	4.9
10/25/2015	7	Oak	L	WR	29	37	-8		13	9	89	9.9	18	0	2	22.2	0	22	7.4	2.4
		Rec	orc	1	Pts	Opp	Diff	ОТ	Target	Rec	Yds	Avg	Lg	TD	1st	1st%	25+	YAC	Y@C	YAC/R
Totale		3-2 (5 G	P)	116	111	5		48	29	320	11.0	30	2	13	44.8	2	121	6.9	4.2

TRAVIS BENJAMIN

						Sco	re														
Date	Wk	Oppon	ent	GS	Pts	Opp	Diff	OT	Target	Rec	Yds	Avg	Lq	TD	1st	1st%	25+	YAC	Y@C	YAC/R	
12/02/2012	13	@Oak	W		20	17	3		1	1	6	6.0	6	0	0	0.0	0	0	6.0	0.0	
10/26/2014	8	Oak	w		23	13	10		2	0	0	-	-	0	0	-	0	0	-	-	
09/27/2015	3	Oak	L		20	27	-7		10	4	45	11.3	17	1	3	75.0	0	13	8.0	3.3	
10/09/2016	5	@Oak	L		31	34	-3		11	7	117	16.7	54	0	4	57.1	1	46	10.1	6.6	
12/18/2016	15	Oak	L	WR	16	19	-3		3	2	56	28.0	47t	1	2	100.0	1	11	22.5	5.5	
		Rec	ord		Pts	Opp	Diff	ОТ	Target	Rec	Yds	Avg	Lg	TD	1st	1st%	25+	YAC	Y@C	YAC/R	
Totals		2-3 (5 GI	P)	110	110	0	-	27	14	224	16.0	54	2	9	64.3	2	70	11.0	5.0	

ANTONIO GATES

						Sco	re													
<u>Date</u>	Wk	Oppone	ent	GS	Pts	Opp	Diff	<u> </u>	Target	Rec	Yds	Avq	Lq	TD	1st	1st%	<u>25+</u>	YAC	Y@C	YAC/R
09/28/2003	4	@Oak	L		31	34	-3	ОТ	2	2	30	15.0	17	0	2	100.0	0	6	12.0	3.0
12/28/2003	17	Oak	w	TE	21	14	7		3	2	36	18.0	28	0	1	50.0	1	18	9.0	9.0
10/31/2004	8	Oak		TE	42	14	28		5	5	63	12.6	29	2	5	100.0	1	19	8.8	3.8
11/21/2004	11	@Oak	W		23	17	6		9	8	101	12.6	28	1	5	62.5	1	44	7.1	5.5
10/16/2005	6	@Oak		TE	27	14	13		4	2	17	8.5	16	0	1	50.0	0	8	4.5	4.0
12/04/2005	13	Oak		TE	34	10	24		7	4	51	12.8	19	1	3	75.0	0	11	10.0	2.8
09/11/2006	1	@Oak		TE	27	0	27		2	2	26	13.0	22	1	2	100.0	0	3	11.5	1.5
11/26/2006	12	Oak		TE	21	14	7		12	6	81	13.5	27	1	4	66.7	1	13	11.3	2.2
10/14/2007	6	Oak		TE	28	14	14		4	3	58	19.3	28	0	3	100.0	1	32	8.7	10.7
12/30/2007	17	@Oak		TE	30	17	13		11	6	62	10.3	21	0	3	50.0	0	7	9.2	1.2
09/28/2008	4	@Oak		TE	28	18	10		7	5	58	11.6	20	1	3	60.0	0	14	8.8	2.8
12/04/2008	14	Oak		TE	34	7	27		2	0	0	-	-	0	0	-	0	0	-	-
09/14/2009	1	@Oak		TE	24	20	4		9	5	83	16.6	25	0	5	100.0	1	24	11.8	4.8
11/01/2009	8	Oak		TE	24	16	8		6	3	49	16.3	30	0	2	66.7	1	32	5.7	10.7
10/10/2010	5_	@Oak		TE	27	35	-8		7	5	92	18.4	28	1	5	100.0	1	27	13.0	5.4
12/05/2010	13	Oak		TE	13	28	-15		6	6	73	12.2	24	1	4	66.7	0	22	8.5	3.7
11/10/2011	10	Oak		TE	17	24	-7		6	5	54	10.8	22	0	1	20.0	0	32	4.4	6.4
01/01/2012	17	@Oak		TE	38	26	12		5	5	106		38t	1	4	80.0	2	46	12.0	9.2
09/10/2012	1	@Oak		TE	22	14	8		8	4	43	10.8	17	0	3	75.0	0	16	6.8	4.0
12/30/2012 10/06/2013	17	Oak @Oak		TE TF	24 17	21 27	-10		2 10	2	15 74	10.6	11t 20	0	2	100.0	0	1 34	7.0 5.7	0.5 4.9
	16	@Oak	l L	IE	26	13	-10 13		10	3	42	14.0	16	0	3	71.4 100.0	0	28	4.7	
12/22/2013	6			TE	31	28			8	3	27	9.0	16	1	2	66.7	0	13		9.3
10/12/2014 11/16/2014	11	@Oak Oak		TE	13	28 6	3 7		8	3	32	10.7	15	Q	2	66.7	0	11	4.7 7.0	4.3 3.7
12/24/2015	16	@Oak	۱۳I	16	20	23	-3	ОТ	3	اد	11	5.5	12	0	6	0.0	0	4	3.5	2.0
10/09/2016	5	@Oak		TE	31	34	-3	UI	4	4	30	7.5	9	1	2	50.0	0	10	5.0	2.5
12/18/2016	15	Oak		TE	16	19	-3 -3		2	7	11	11.0	11	ô	- 4	100.0	0	10	11.0	0.0
12/10/2016	112	Rec		10	Pts	Opp	Diff	ОТ	Target	Rec	Yds	Avg	Lg	TD	1st	1st%	25+	YAC	Y@C	YAC/R
Totals		19-8 ('D)	689	507	182	01	1arget	103	1325				73	70.9	10		8.3	4.6

MELVIN GORDON

					Sco	re											
<u>Date</u>	Wk	Oppone	nt GS	Pts	Opp	Diff	OT	Att	Yds	Avg	Lg	TD	1st	1st%	Stuff	Lost	10+
10/25/2015	7	Oak	L	29	37	-8		7	29	4.1	11	0	4	57.1	0	0	1
10/09/2016	5	@Oak	L RB	31	34	-3		16	69	4.3	24	0	2	12.5	2	2	1
		Reco	ord	Pts	Opp	Diff	ОТ	Att	Yds	Avg	Lg	TD	1st	1st%	Stuff	Lost	10+
Totals		0-2 (2	GP)	60	71	-11	-	23	98	4.3	24	0	6	26.1	2	2	- 2

HUNTER HENRY

						Sco	re													
<u>Date</u>	Wk	Oppone	nt	GS	Pts	Opp	Diff	ОТ	Target	Rec	Yds	Avq	Lq	TD	1st	1st%	25+	YAC	Y@C	YAC/R
10/09/2016	5	@Oak	L	TE	31	34	-3		4	3	74	24.7	59	1	3	100.0	1	49	8.3	16.3
12/18/2016	15	Oak	L		16	19	-3		4	3	37	12.3	20	1	3	100.0	0	20	5.7	6.7
		Reco	ord		Pts	Opp	Diff	ОТ	Target	Rec	Yds	Avg	Lg	TD	1st	1st%	25+	YAC	Y@C	YAC/R
Totals		Record 0-2 (2 GP)			47	53	-6	-	8	6	111	18.5	59	2	6	100.0	1	69	7.0	11.5

DONTRELLE INMAN

						Sco	re													
<u>Date</u>	Wk	Oppon	ent	GS	Pts	Opp	Diff	<u>OT</u>	Target	Rec	Yds	Avq	Lq	TD	1st	1st%	25+	YAC	Y@C	YAC/R
10/12/2014	6	@Oak	W		31	28	3		0	0	0	-	-	0	0	-	0	0	-	-
10/25/2015	7	Oak	L		29	37	-8		2	2	26	13.0	17	0	1	50.0	0	3	11.5	1.5
12/24/2015	16	@Oak	L	WR	20	23	-3	OT	13	8	82	10.3	20	1	4	50.0	0	30	6.5	3.8
10/09/2016	5	@Oak	L	WR	31	34	-3		3	1	3	3.0	3	0	0	0.0	0	1	2.0	1.0
12/18/2016	15	Oak	L	WR	16	19	-3		8	5	68	13.6	26	0	4	80.0	1	25	8.6	5.0
		Rec	ord	1	Pts	Opp	Diff	ОТ	Target	Rec	Yds	Avg	Lg	TD	1st	1st%	25+	YAC	Y@C	YAC/R
Totals		1-4 (5 GI	P)	127	141	-14	-	26	16	179	11.2	26	1	9	56.3	1	59	7.5	3.7

SEAN MCGRATH

						Sco	re													
<u>Date</u>	Wk	Oppone	ent	GS	Pts	Opp	Diff	OT	Target	Rec	Yds	Avq	Lq	TD	1st	1st%	25 +	YAC	Y@C	YAC/R
10/13/2013	6	Oak	W	TE	24	7	17		3	0	0	-	-	0	0	-	0	0	-	-
12/15/2013	15	@Oak	w	TE	56	31	25		2	2	14	7.0	8	1	1	50.0	0	10	2.0	5.0
10/09/2016	5	@Oak	L	TE	31	34	-3		0	0	0	-	-	0	0	-	0	0	-	-
12/18/2016	15	Oak	L		16	19	-3		0	0	0	-	-	0	0	-	0	0	-	-
		Rec	ord	1	Pts	Opp	Diff	ОТ	Target	Rec	Yds	Avg	Lg	TD	1st	1st%	25+	YAC	Y@C	YAC/R
Totals		2-2 (4	4 GI	P)	127	91	36	-	5	2	14	7.0	8	1	1	50.0	0	10	2.0	5.0

PHILIP RIVERS

						Sco	re																		
Date	Wk	Oppor	nent	GS	Pts	Орр	Diff	οт	Att	Cmp	Pct	Yds	Y/A	TD	TD%	Int	Int%	Lg	<u>Sk</u>	Lst	Rate	1st	1st%	25+	YAC
09/11/2006	1	@Oak	W	QB	27	0	27		11	8 7	72.7	108	9.82	1	9.1	0	0.0	38	0	0	133.9	5	45.5	1	43
11/26/2006	12	Oak	w	QB	21	14	7		31	14 4	15.2	133	4.29	0	0.0	1	3.2	27	1	2	44.2	7	22.6	1	36
10/14/2007	6	Oak	w	QB	28	14	14		21	14 6	6.7	156	7.43	0	0.0	1	4.8	28	0	0	68.8	8	38.1	1	99
12/30/2007		@Oak		QB	30	17	13		23		6.5		5.87	2	8.7	0	0.0		1	7	102.6		34.8	0	34
09/28/2008		@Oak		QB	28	18	10		25		6.0		7.20	1	4.0	2	8.0		4	26	58.8	9	36.0	1	65
12/04/2008		Oak		QB	34	7	27		22	10 4			9.73	3	13.6	0		59t		0	120.1		45.5	2	100
09/14/2009		@Oak		QB	24	20	4		36	24 6			7.00	1	2.8	1	2.8		3	12	84.5		38.9	1	
11/01/2009		Oak		QB	24	16	8		25		54.0			1	4.0	1	4.0			3	93.6		44.0	2	74
10/10/2010		@Oak		QB	27	35	-8		42	27 €			10.26	2	4.8	0	0.0		3		114.3		45.2	5	136
12/05/2010		Oak		QB	13	28	-15		39	23 5			7.18	1	2.6	1	2.6		4	15	79.0		33,3	1	123
11/10/2011		Oak		QB	17	24	-7		47	23 4			5.83	2	4.3	1		30t		35	72.5		27.7	1	139
01/01/2012		@Oak		QB	38	26	12		26		73.1			3	11.5	1		43t			135.1		57.7	3	127
09/10/2012		@Oak		QB	22	14	8		33	24 7			7.00	1	3.0	0	0.0				102.0		33.3	2	118
12/30/2012		Oak		QB	24	21	3		17		6.5		8.88	2	11.8	0		34t	2	11	142.0		52.9	2	79
10/06/2013		@Oak		QB	17	27	-10		48	35 7			8.56	2	4.2	3	6.3		2	20	86.4		43.8	3	194
12/22/2013		Oak		QB	26	13	13		29	19 €			6.93	1	3.4	1	3.4		1	5	82.7	11	37.9	0	154
10/12/2014		@Oak		QB	31	28	3		34	22 €			9.21	3	8.8	0	0.0		1	6	123.8		44.1	3	111
11/16/2014		Oak		QB	13	6	7		34	22 6			5.68	1	2.9	0	0.0			13	89.5		32.4	0	
10/25/2015		Oak		QB	29	37	-8		58	38 €			5.79	3	5.2	2		31t		9	83.7		25.9	1 1	210
12/24/2015		@Oak		QB	20	23	-3	OT	49	31 6			5.65	1	2.0	0	0.0			6	85.2		26.5	0	163
10/09/2016		@Oak		QB	31	34	-3		30	21 7			11.97	4	13.3	- 2	6.7	59	2	8	122.1	13	43.3	5	138
12/18/2016	15	Oak		QB	16	19	-3		30	17 5			6.87	2	6.7	1	3.3			16	86.3	12	40.0	2	95
			cord		Pts	Opp		ОТ		Cmp					TD%		Int%								YAC
Totals		14-8	(22 (3P)	540	441	99	-	710	447 F	53.0	5400	7.61	37	5.2	18	2.5	59t	39	215	93.0	263	37.0	37	2458

TYRELL WILLIAMS

						Sco	re													
Date	Wk	Oppone	ent	GS	Pts	Opp	Diff	OT	Target	Rec	Yds	Avg	La	TD	1st	1st%	25±	YAC	Y@C	YAC/R
12/24/2015	16	@Oak	TL		20	23	-3	ОТ	0	0	0	-	_	0	0	-	0	0	-	-
10/09/2016	5	@Oak	ļι		31	34	-3		6	5	117	23.4	50	1	3	60.0	3	11	21.2	2.2
12/18/2016	15	Oak	L	WR	16	19	-3		9	4	20	5.0	11	0	2	50.0	0	19	0.3	4.8
		Rec	orc	1	Pts	Opp	Diff	ОТ	Target	Rec	Yds	Avg	Lg	TD	1st	1st%	25+	YAC	Y@C	YAC/R
Totals		0-3 (3 G	P)	67	76	-9	-	15	9	137	15.2	50	1	5	55.6	3	30	11.9	3.3

JAHLEEL ADDAE

						Sco	re																				
Date	Wk	Oppone	ent	GS	Pts	Орр	Diff	<u> </u>	Tot	Tack	Asst	Sacks	Yds	Stuff	Yds	Int	Yds	TD	QBH	TFL	FE	FR	PD	StTck	StAst	MiscTk	MiscA
10/06/2013	5	@Oak	L		17	27	-10		2	2	0	0	0	0	0	0	0	0	0	0	0	0	0	2	0	0	0
12/22/2013	16	Oak	w		26	13	13		2	2	0	0	0	0	0	0	0	0	0	0	0	0	0	2	1	0	0
10/12/2014		@Oak	W		31	28	3		2	1	1	0	0	0	0	0	0	0	0	0	0	0	0	1	0	0	0
10/25/2015		Oak	L	SS	29	37	-8		6	5	1	0	0	0	0	0	0	0	0	0	0	0	0	0	0	0	0
12/24/2015	16	@Oak	L	SS	20	23	-3	OT	4	4	0	1	12	0	0	0	0	0	1	1	0	0	0	0	0	0	0
12/18/2016	15	Oak	L	SS	16	19	-3		8	8	0	0	0	0	0	0	0	0	0	0	0	0	0	0	0	0	0
		Rec	ord	1	Pts	Opp	Diff	ОТ	Tot	Tack	Asst	Sacks	Yds	Stuff	Yds	Int	Yds	TD	QBH	TFL	FF	FR	PD	StTck	StAst	MiscTk	MiscA
Totals		2-4 (6	G	2)	139	147	-8	-	24	22	2	1	12	0	0	0	0	0	1	1	0	0	0	5	1	0	0

JOEY BOSA

					Sco	re																				
Date	Wk	Opponent	GS	Pts	Орр	Diff	ОТ	Tot	Tack	Asst	Sacks	Yds	Stuff	Yds	Int	Yds	TD	QBH	TFL	FE	FR	PD	StTck	StAst	MiscTk	MiscA
10/09/2016	5	@Oak L		31	34	-3		5	4	1	2	16	1	2	0	0	0	2	3	0	0	0	0	0	0	0
12/18/2016	15	Oak L	DE	16	19	-3		4	3	1	1	6	0	0	0	0	0	1	1	0	0	0	0	0	0	0
		Record		Pts	Opp	Diff	ОТ	Tot	Tack	Asst	Sacks	Yds	Stuff	Yds	Int	Yds	TD	QBH	TFL	FF	FR	PD	StTck	StAst	MiscTk	MiscA
Totals		0-2 (2 GI	2)	47	53	-6	-	9	7	2	3	22	1	2	0	0	0	3	4	0	0	0	0	0	0	0

TRE BOSTON

						Sco	re																				
Date	Wk	Oppon	ent	GS	Pts	Орр	Diff	ОТ	Tot	Tack	Asst	Sacks	Yds	Stuff	Yds	Int	Yds	TD	QBH	TFL	FF	FR	PD	StTck	StAst	MiscTk	Misc/
11/27/2016	12	@Oak	L	FS	32	35	-3		7	5	2	0	0	0	0	0	0	0	1	0	0	0	0) C	
		Rec	ord		Pts	Opp	Diff	ОТ	Tot	Tack	Asst	Sacks	Yds	Stuff	Yds	Int	Yds	TD	QBH	TFL	FF	FR	PD	StTck	StAst	MiscTk	Misc
Totale		0-1 (1 60	2)	22	25	-2	-	7	C	2		0	0	- 0	0	0	0	- 1	0	0	0	0				

JATAVIS BROWN

					Sco	re																				
Date	Wk	Opponent	GS	Pts	Орр	Diff	<u> </u>	Tot	Tack	Asst	Sacks	Yds	Stuff	Yds	Int	Yds	TD	QBH	TFL	FF	FR	PD	StTck	StAst	MiscTk	MiscA
10/09/2016	5	@Oak L	MLB	31	34	-3		6	5	1	1	1	0	0	0	0	0	1	1	0	0	0	0	0	0	0
12/18/2016	15	Oak L		16	19	-3		6	5	1	0	0	1	1	0	0	0	0	1	0	0	1	0	0	0	0
		Record	i	Pts	Opp	Diff	ОТ	Tot	Tack	Asst	Sacks	Yds	Stuff	Yds	Int	Yds	TD	QBH	TFL	FF	FR	PD	StTck	StAst	MiscTk	MiscA
Totals		0-2 (2 G	P)	47	53	-6	-	12	10	2	1	1	1	1	0	0	0	1	2	0	0	1	0	0	0	0

CASEY HAYWARD

						Sco	ore																				
Date	Wk	Oppone	ent	GS	Pts	Орр	Diff	<u> </u>	Tot	Tack	Asst	Sacks	Yds	Stuff	Yds	Int	Yds	TD	QBH	TFL	FE	FR	PD	StTck	StAst	MiscTk	MiscA
12/20/2015	15	@Oak	W	CB	30	20	10		4	4	0	0	0	0	0	0	0	0	0	0	0	0	1	0	0	0	0
10/09/2016	5	@Oak	L	LCB	31	34	-3		8	8	0	0	0	0	0	0	0	0	0	0	0	0	0	0	0	0	0
12/18/2016	15	Oak	L	RCB	16	19	-3		1	1	0	0	0	0	0	0	0	0	0	0	0	0	1	0	0	0	0
		Rec	orc	1	Pts	Opp	Diff	ОТ	Tot	Tack	Asst	Sacks	Yds	Stuff	Yds	Int	Yds	TD	QBH	TFL	FF	FR	PD	StTck	StAst	MiscTk	MiscA

MELVIN INGRAM

						Sco	re																				
Date 1	Wk	Oppone	ent	GS	Pts	Opp	Diff	<u> </u>	Tot	Tack	Asst	Sacks	Yds	Stuff	Yds	Int	Yds	TD	QBH	TFL	FF.	FR	PD	StTck	StAst	MiscTk	MiscA
09/10/2012 1		@Oak	W		22	14	8		1	1	0	0	0	0	0	0	0	0	1	0	1	0	0	0	0	0	0
12/30/2012 1	17	Oak	w		24	21	3		0	0	0	0	0	0	0	0	0	0	0	0	0	0	0	3	1	0	0
12/22/2013 1	16	Oak	W	LB	26	13	13		3	3	0	1	0	0	0	0	0	0	0	0	1	0	0	0	0	0	0
11/16/2014 1			W		13	6	7		4	2	2	0	0	0	0	0	0	0	0	0	0	0	0	0	0	0	0
10/25/2015 7		Oak		LB	29	37	-8		4	3	1	0	0	0	0	0	0	0	0	0	0	0	0	0	0	0	0
12/24/2015 1		@Oak	L	LB	20	23	-3	OT	6	6	0	1	8	0	0	0	0	0	1	1	0	0	1	0	0	0	0
10/09/2016 5		@Oak	L	LB	31	34	-3		2	2	0	0	0	0	0	0	0	0	1	0	0	0	1	0	0	0	0
12/18/2016 1	15	0ak	L	LB	16	19	-3		- 6	5	1	1	7	1	4	0	0	0	2	1	2	0	1	0	0	0	0
		Rec	ord		Pts	Opp	Diff	ОТ	Tot	Tack	Asst	Sacks	Yds	Stuff	Yds	Int	Yds	TD	QBH	TFL	FF	FR	PD	StTck	StAst	MiscTk	MiscA
Totals		4-4 (1	8 GF	')	181	167	14	-	26	22	4	3	15	1	4	0	0	0	5	2	4	0	3	3	1	0	0

COREY LIUGET

						Sco	re																				
Date	Wk	Oppone	ent	GS	Pts	Орр	Diff	<u>ot</u>	Tot	Tack	Asst	Sacks	Yds	Stuff	Yds	Int	Yds	TD	QBH	TFL	FE !	R	PD	StTck	StAst	MiscTk	MiscA
11/10/2011		Oak	L	DE	17	24	-7		1	0	1	0	0	0	0	0	0	0	0	0	0	1	0	0	0	0	(
01/01/2012		@Oak		RDE		26	12		1	1	0	0	0	0	0	0	0	0	0	0	0	0	1	0	0	0	(
09/10/2012		@Oak		RDE		14	8		3	3	0	0	0	0	0	0	0	0	0	0	0	0	0	0	0	0	(
12/30/2012		Oak		RDE		21	3		3	2	1	0	0	1	4	0	0	0	0	1	0	0	0	0	0	0	
10/06/2013		@Oak		RDE		27	-10		4	3	1	0	0	0	0	0	0	0	0	0	0	0	0	0	0	0	
12/22/2013		Oak		RDE		13	13		2	2	0	0	0	0	0	0	0	0	0	0	0	0	0	0	0	0	
10/12/2014		@Oak	w		31	28	3		2	2	0	0	0	0	0	0	0	0	0	0	0	0	0	0	0	0	
11/16/2014		Oak	W		13	6	7		1	1	0	0	0	0	0	0	0	0	0	0	0	0	0	0	0	0	
10/25/2015		Oak		DT	29	37	-8		6	6	0	0	0	0	0	0	0	0	0	0	0	0	0	0	0	0	
10/09/2016		@Oak		DT	31	34	-3		2	2	0	0	0	1	1	0	0	0	0	1	0	0	0	0	0	0	(
12/18/2016	15	Oak	L	DT	16	19	-3		0	0	0	- 0	0	0	0	0	0	0	0	0	0	0	0	0	0	0	
		Rec	ord		Pts	Opp	Diff	ОТ	Tot	Tack	Asst	Sacks	Yds	Stuff	Yds	Int	Yds	TD	QBH	TFL	FF	FR	PD	StTck	StAst	MiscTk	MiscA
Totals		6-5 (1	16	P)	264	249	15	-	25	22	3	0	0	2	5	0	0	0	0	2	0	1	1	0	0	0	

BRANDON MEBANE

					Sco	ore																				
Date Wk	Oppon	ent	GS	Pts	Opp	Diff	<u> </u>	Tot	Tack	Asst	Sacks	Yds	Stuff	Yds	Int	Yds	TD	QBH	TFL	FE	FR	PD	StTck	StAst	MiscTk	MiscA
11/02/2014 9	Oak	W	RDT			6		1	1	0	0	0	0	0	0	0	0	0	0	0	0	0	0	0	0	0
10/09/2016 5	@Oak	L	NT	31	34	-3		2	2	0	0	0	0	0	1	5	0	0	0	0	0	1	0	0	0	0
	Rec	ore	1	Pts	Орр	Diff	ОТ	Tot	Tack	Asst	Sacks	Yds	Stuff	Yds	Int	Yds	TD	QBH	TFL	FF	FR	PD	StTck	StAst	MiscTk	MiscA
Totals	1-1 (2 G	P)	61	58	3	-	3	3	0	0	0	0	0	- 1	5	0	0	0	0	0	- 1	0	0	0	0

DAMION SQUARE

				Sco	re																				
Date Wk	Opponent	GS	Pts	Opp	Diff	<u>ot</u>	Tot	Tack	Asst	Sacks	Yds	Stuff	Yds	<u>Int</u>	Yds	TD	QBH	TFL	EE	FR	PD	StTck	StAst	MiscTk	MiscA
11/03/2013 9	@Oak W		49	20	29		1	1	0	0	0	0	0	0	0	0	0	1	0	0	1	0	0	0	0
12/24/2015 16	@Oak L		20	23	-3	OT	1	0	1	0	0	0	0	0	0	0	0	0	0	0	0	0	0	0	0
12/18/2016 15	Oak L	NT	16	19	-3		3	2	1	0	0	0	0	0	0	0	0	0	0	0	0	0	0	0	. 0
	Record		Pts	Орр	Diff	ОТ	Tot	Tack	Asst	Sacks	Yds	Stuff	Yds	Int	Yds	TD	QBH	TFL	FF	FR	PD	StTck	StAst	MiscTk	MiscA
Totals	1-2 (3 G	P)	85	62	23	-	5	3	2	0	0	0	0	0	0	0	0	1	0	0	1	0	0	0	0

KOREY TOOMER

			Т	So	ore																				
Date Wk	Oppone	nt G	P	s Opp	Diff	OT	Tot	Tack	Asst	Sacks	Yds	Stuff	Yds	Int	Yds	TD	QBH	TFL	FE	FR	PD	StTck	StAst	MiscTk	MiscA
11/30/2014 13	Oak	w	- 5	2 0	52		0	0	0	0	0	0	0	0	0	0	0	0	0	0	0	1	0	0	0
	@Oak	L MI	B 3	1 34	-3		4	4	0	0	0	1	4	0	0	0	0	1	0	0	0	0	0	0	0
12/18/2016 15	Oak	L ML	B 1	6 19	-3		2	2	- 0	0	0	0	0	0	0	0	0	0	0	0	0	1	0	0	0
	Reco	rd	P	s Opp	Diff	ОТ	Tot	Tack	Asst	Sacks	Yds	Stuff	Yds	Int	Yds	TD	QBH	TFL	FF	FR	PD	StTck	StAst	MiscTk	MiscA
Totals	1-2 (3	GP)	9	9 53	46	-	6	6	0	0	0	1	4	0	0	0	0	1	0	0	0	2	0	0	0

TREVOR WILLIAMS

					Sco	ore																	
Date	Wk	Opponen	t GS	Pts	Opp	Diff	<u>ot</u>	Tot	Tack	Asst	Sacks	Yds	Stuff	Yds	Int	Yds	TD	<u>OBH</u>	TFL	<u>FF</u>	FR	PD	StTcl
10/09/2016	5	@Oak	-	31	34	-3		0	0	0	0	0	0	0	0	0	0	0	0	0	0	0	
12/18/2016	15	Oak	_ LCB	16	19	-3		5	5	0	0	0	0	0	0	0	0	0	0	0	0	1	
		Recor	d	Pts	Opp	Diff	ОТ	Tot	Tack	Asst	Sacks	Yds	Stuff	Yds	Int	Yds	TD	QBH	TFL	FF	FR	PD	StTcl
Totals		0-2 (2 (GP)	47	53	-6	_	5	5	0	0	0	0	0	0	0	0	0	0	0	0	1	





OFFENSE

(based on 2017 regular-season statistics) ChargersRaiders ..Total First DownsBy Rushing. By Passing. 50 15 By Penalty 23/61 21/59 3rd Down: Made/Att. 37 7% 3rd Down Pct. .4th Down: Made/Att. .. 1/2.. 50.0% .4th Down Pct. .. 26:53 Possession Avg. 1,728. .Total Net Yards 345.6. Avg. Yards/Game. 304 Total Plays.. .Avg. Yards/Play . 5.7 .. 394 Net Yards Rushing.. 788 . Avg. Yards/Game. 104. . Total Rushes... 1,334 .Net Yards Passing 188.6 266.8. ... Avg. Yards/Game.. 6/31. Sacks Allowed/Yards 12/75 1,365 ... Gross Yards.. .Attempts/Completions 59.8%... ... Completion Pct. 64.5% . Had Intercepted 24/48.9.. 23/52.0 .Punts/Gross Avg. ... Net Punting Avg. ... 40 1 38/283Penalties/Yards Fumbles/Lost... Touchdowns .By Rushing ... Bv Passing 8

.By Returns

DEFENSE

(based on	2017	regular-seas	son statistics)

	Category	Raiders
103	Total First Downs	91
	By Rushing	
	By Passing	
	By Penalty	
	3rd Down: Made/Att	
	3rd Down Pct	
1/4	4th Down: Made/Att	0/0
	4th Down Pct	
33:07	Possession Avg	32:25
	Total Net Yards	
351.4	Avg. Yards/Game	351.2
327	Total Plays	308
5.4	Avg. Yards/Play	5.7
	Net Yards Rushing	
	Avg. Yards/Game	
160	Total Rushes	151
951	Net Yards Passing	1,133
190.2	Avg. Yards/Game	226.6
17/120	Sacks For/Yards	10/55
1,071	Gross Yards	1,188
150/95	Attempts/Completions	147/101
63.3%	Completion Pct	68.7%
2	Interceptions	0
21/46.2	Punts/Gross Avg	21/43.6
41.0	Net Punting Avg	40.9
40/332	Penalties/Ÿards	27/218
6/2	Fumbles/Lost	7/4
12	Touchdowns Allowed	10
4	By Rushing	3
8	By Passing	6
0	By Returns	1

POST GAME NOTES (Week 5



TEAM NOTES

The team captains for the Chargers were quarterback #17 Philip Rivers. defensive end #54 Melvin Ingram, quard #68 Matt Slauson, tackle #76 Russell Okung, tight end #85 Antonio Gates and nose tackle #92 Brandon Mebane.

PLAYER NOTES

Philip Rivers passed Fran Tarkenton for 10th all-time on the career passing yards list. Rivers now has 47,198 career yards through the air.

Rivers recorded his 50th career game with three or more passing touchdowns.

Hunter Henry caught his 10th career touchdown. He ranks second among tight ends since the start of the 2016 season.

Joey Bosa recorded two sacks on the day, giving him 4.5 for the season. That is his fifth multi-sack game, equaling his single-game career high.

Melvin Ingram tallied two sacks on Sunday. He now has 7.5 sacks on the season. He has recorded three multi-sack games this season.

Melvin Gordon put together a season-high 105 yards on the ground and 163 yards from scrimmage. The 100-yard game was his first since he ran for 196 yards on Nov. 6, 2016, against Tennessee.

Drew Kaser boomed a 68-yard punt. That is his second longest punt of his career. Kaser equaled his career high with six punts. He averaged 55.5 yards per punt.

Darius Philon recorded a sack for the second straight game. The consecutive sack game was a career first for Philon.

Tre Boston sealed the game with an interception late in the fourth quarter. The interception was his first of the season and the fourth of his career.

Nick Novak passed 760 points in his career on a 31-yard field goal in the fourth quarter. It marked the 175th career made field goal in his career. Earlier he made the 60th field goal in his career from less than 30 yards. Novak punched through an extra point in the second quarter to reach 240 successful PATs.

Keenan Allen surpassed 3,000 career receiving yards after recording 67 yards on Sunday.

Brandon Mebane posted the 140th start of his career.

WHAT TO LOOK FOR (PLAYER MILESTONES



Jahleel Addae

- Set career high with 11 tackles vs. Philadelphia (Oct. 1, 2017)
- Played in 50th game vs. Miami (Sept. 17, 2017)
- Started 30th game vs. Kansas City (Sept. 24, 2017)

Keenan Allen

- Service
- o Career (43 GP/42 GS)
 - Played in his 40th game vs. Miami (Sept. 17, 2017)
- Needs to appear in two more games to reach 45 for his career
 Started the 40th game of his career vs. Kansas City (Sept. 24, 2017)
- Needs to start three more games to reach 45 for his career
- o Season (5 GP/GS)
- Receptions
- o Career (249)
 - Needs one catch to reach 250 for his career
- o Season (28)

Needs two catches to reach 30 for the season, which would be his fourth season with 30-plus receptions

- Needs seven catches to reach 35 for the season
- Receiving Yards
- o Career (3,018)
 - Surpassed the 3,000-yard mark at New York Giants (Oct. 8, 2017)
- Ranks No. 16 in franchise annals, trailing John Jefferson (3,431) for 15th
- Is one of six receivers to post 3,000-plus receiving yards since he entered the league in 2013 with less than 50 games played Needs 82 yards to reach 3,100 for his career
- o Season (401)

Surpassed the 400-yard mark at New York Giants (Oct. 8, 2017) Needs 99 to reach 500 on the season

- Receiving TDs
- o Career (17)

Needs three TD catches to reach 20 for his career, which would tie Jacque MacKinnon for 15th in team history

o Season (1)

Needs three TD catches to reach four, which would tie with 2014 and 2015 as the second-most in a single season for his career Needs seven TD catches to tie eight for his career high that was set as a rookie in 2013

Joe Barksdale

- Service
- o Career (89 GP/66 GS)
- With one more game played, will reach 90 for his career
- Is 11 games played away from 100 for his career
 Started his 65th game vs. Philadelphia (Oct. 1, 2017)
- Is four starts away from reaching 70 for his career

Travis Benjamin

- Service
- o Career (73 GP/29 GS)
 - Played in his 70th game vs. Miami (Sept. 17, 2017)
- Needs to appear in two more games to reach 75 for his career
- Needs to start one more game to reach 30 for his career
- o Season (5 GP/0 GS)
- Receptions
- o Career (169)

Reached 160 career receptions vs. Miami (Sept. 17, 2017)

Needs one catch to reach 170 for his career Has 23 career receptions of 25-plus yards

- Needs two more to reach 25 for his career
- o Season (13)

Needs two receptions to reach 15 catches for the season Need seven receptions to reach 20 for the season Has three receptions of 25-plus yards

- Needs two more to reach five
- Receiving Yards
- o Career (2.558)

Reached 2,500 career receiving yards vs. Kansas City (Sept. 24, 2017)

Needs 42 yards to reach 2,600 for his career

- o Season (198)
 - Needs two yards to reach 200 on the season

OAKLAND RAIDERS WEEK 6

- Receiving TDs
- o Career (15)

Reached 15 career TDs at Denver (Sept. 11, 2017)

Needs five TD catches to reach 20 for his career

- o Season (1)
- Punt Returns

o Career (87 returns for 986 yards and three TDs)

Made his 80th career punt return vs. Kansas City (Sept. 24, 2017)

- Needs three more to reach 90 for his career
- Needs 14 more yards to reach 1,000 for his career
- Needs two TDs to reach five for his career

Joey Bosa

Started 15th game of his career vs. Philadelphia (Oct. 1, 2017)

Tre Boston

- Is four games away from 50 games played in his career
- Started the 20th game of his career vs. Philadelphia (Oct. 1, 2017)

Jatavis Brown

- Played in his 16th game of his career vs. Philadelphia (Oct. 1, 2017)
- Registered his 10th career start vs. Kansas City (Sept. 24)
- Reached 100 tackles for his career vs. Kansas City (Sept. 24)
- Set a career high with 15 tackles at Denver (Sept. 11)

Austin Ekeler

O

- Service
- Career (5 GP/0 GS)

Next start will be first of his career

- Carries
- o Career (five)

Needs five to reach 10 for his career

- Rushing Yards
- o Career (35)

Needs 15 to reach 50 for his career

- Rushina TDs
- o Career (one)

Posted 35-yard TD on the first carry of his career vs. Philadelphia (Oct. 1, 2017)

- Receptions
- o Career (eight)

Needs two to reach 10 for his career

- Receiving Yards
- o Career (75)

Needs 25 to reach 100 for his career

Kyle Emanuel

Started the 16th career game vs. Philadelphia (Oct. 1, 2017)

Dan Feeney

- Service
- o Career (4 GP/0 GS)

Played in his fourth NFL game at New York Giants (Oct. 8, 2017)

- With one more game played, will reach five for his career
- Next start will be first of his career

Melvin Gordon

- Reached 1,800 career rushing yards vs. Philadelphia (Oct. 1, 2017)
- Passed 700 career receiving yards vs. Miami (Sept. 17, 2017)
- Played in career game No. 30 vs. Kansas City (Sept. 24, 2017)
- ls two starts away from 30 career starts

Casey Hayward

- Set a career high with five passes defensed vs. Philadelphia (Oct. 1, 2017)
- Appeared in his 70th career game vs. Kansas City (Sept. 24, 2017)
- Is two starts away from reaching 40 for his career

Hunter Henry

- Reached 45 career receptions vs. Philadelphia (Oct. 1, 2017)
- Needs two starts to reach 15 for his career

Melvin Ingram

- Posted 3.0 sacks vs. Kansas City (Sept. 24, 2017), a career high
- Appeared in his 65th career game vs. Philadelphia (Oct. 1, 2017)
- On the final sack vs. Kansas City (Sept. 24, 2017), became the ninth player in team annals to reach 30 sacks in a Chargers uniform
- Is two starts away from No. 50

Dontrelle Inman

- Service
- o Career (41 GP/23 GS)

Played in his 40th NFL game vs. Philadelphia (Oct. 1, 2017)

GAME RELEASE

- Needs to appear in four more games to reach 45 for his career
 Needs to start two more games to reach 25 for his career
- |g

WHAT TO LOOK FOR (PLAYER MILESTONES



- o Season (4 GP/0 GS)
- Receptions
- o Career (107)
 - Needs three catches to reach 110 for his career
- o Season (2)
 - Needs three receptions to reach five catches for the season
- Receiving Yards
- o Career (1,463)
 - Needs 37 yards to reach 1,500 for his career
- o Season (nine)
- Receiving TDs
- o Career (7)
 - Needs three TD catches to reach 10 for his career
- o Season (0)

Corey Liuget

Needs eight more starts to reach 100 in his career

Drew Kaser

Appeared in the 20th game of his career vs. Philadelphia (Oct. 1, 2017)

Chris McCain

Notched the fifth sack of his career vs. Kansas City (Sept. 24, 2017)

Sean McGrath

- Started the 16th game of his career vs. Philadelphia (Oct. 1, 2017)
- Needs three games played to reach 40 for his career

Brandon Mebane

- Appeared in game No. 145 vs. Philadelphia (Oct. 1, 2017)
- Reached 400 career tackles vs. Philadelphia (Oct. 1, 2017)

Russell Okung

- Service
- o Career (93 GP/GS)
 - Played in and started the 90th game of his career vs. Miami (Sept. 17, 2017)
- With two more games played, will reach 95 for his career
- With two more games started, will reach 95 for his career
- o Season (5 GP/GS)
- Has appeared on all 325 offensive snaps this season
- Is one of three Chargers to do so (Pulley, Rivers)

Branden Oliver

- Is two starts away from 10 for his career
- Is four games played from 30 in his career
- Will reach 55 career receptions with one more

Tenny Palepoi

Appeared in his 30th career game vs. Miami (Sept. 17, 2017)

Adrian Phillips

- Played in his 30th NFL game vs. Philadelphia (Oct. 1, 2017)
- Needs two starts to reach 10 for his career

Darius Philon

- Posted the first sack of his career vs. Philadelphia (Oct. 1, 2017)
- Can reach 30 career games played by appearing in four more this season

Hayes Pullard

- Is three games played away from 30 for his career
- Needs two starts to reach five in his career

Spencer Pulley

- Service
- o Career (21 GP/5 GS)
 - Played in his 20th NFL game vs. Philadelphia (Oct. 1, 2017)
- With four more games played, will reach 25 for his career
 Started his fifth NFL game at New York Giants (Oct. 8, 2017)
- With five more games started, will reach 10 for his career
- o Season (5 GP/GS)
 - Has appeared on all 325 offensive snaps this season
- Is one of three Chargers to do so (Okung, Rivers)

Michael Schofield

- Started the 30th game of his career vs. Kansas City (Sept. 24, 2017)
- Appeared in the 30th game of his career vs. Miami (Sept. 17, 2017)

Matt Slauson

- Service
- o Career (109 GP/106 GS)
- Started the 105th game of his career vs. Philadelphia (Oct. 1, 2017)
- With one more game played, will reach 110 for his career
- With four more games started, will reach 110 for his career
- o Season (5 GP/GS)
 - Has appeared on 321 of 325 offensive snaps this season

Damion Square

Appeared in the 30th game of his career vs. Kansas City (Sept. 24, 2017)

Korey Toomer

- Started the 10th game of his career vs. Philadelphia (Oct. 1, 2017)
- Played the 35th game of his career vs. Philadelphia (Oct. 1, 2017)

Derek Watt

Played in his 20th NFL game vs. Philadelphia (Oct. 1, 2017)

Kenny Wiggins

- Service
- o Career (34 GP/14 GS)
 - Played in his 30th NFL game at Denver (Sept. 11, 2017)
- With one more game played, will reach 35 for his career
- Started the 10th game of his career at Denver (Sept. 11, 2017)
 With one more games started, will reach 15 for his career
- o Season (5 GP/GS)
 - Has appeared on 316 of 325 offensive snaps this season

Trevor Williams

- Played in his 16th career game vs. Philadelphia (Oct. 1, 2017)
- Needs two starts to reach 10 for his career
- Made the 30th solo tackle in his career vs. Kansas City (Sept. 24, 2017)

Tyrell Williams

- Service
- o Career (28 GP/17 GS)
 - Played in his 25th game vs. Miami (Sept. 17, 2017)
- Needs to appear in two more games to reach 30 for his career
 Started the 15th game of his career vs. Kansas City (Sept. 24, 2017)
- Needs to start three more games to reach 20 for his career
- o Season (5 GP/GS)
- Receptions
- o Career (88)
 - Needs 12 catches to reach 100 for his career
- o Season (17)
 - Needs three catches to reach 20 for the season
 - Needs eight catches to reach 25 for the season
- Receiving Yards
- o Career (1,409)
 - Surpassed the 1,400-yard mark at New York Giants (Oct. 8, 2017)
- Needs 81 yards to reach 1,500 for his career
- o Season (260)
 - Surpassed the 250-yard mark at New York Giants (Oct. 8, 2017)
 - Needs 40 to reach 300 on the season
- Receiving TDs
- o Career (nine)
 - Needs one TD catch to reach 10 for his career, which make him the 35th player in team annals to post 10 receiving TDs
- o Season (1)
 - Needs six TD catches to reach seven, which would tie with 2016 as his single-season career high

Mike Windt

Appeared in his 105th game vs. Philadelphia (Oct. 1, 2017)





DYNAMIC SACK DUO

Melvin Ingram and Joey Bosa enter the Raiders matchup with 12 combined sacks. That total leads the NFL. Ingram sports 7.5 sacks which ranks second in the NFL and is the most in team history through five games. Bosa has tallied 15 sacks in his first 17 career games.

Rank	Team	Player 1 (Sacks)	Player 2 (Sacks)	Combined
1.	LAC	Melvin Ingram (7.5)	Joey Bosa (4.5)	12.0
2.	DAL	Demarcus Lawrence (8.5)	Maliek Collins (2.5)	11.0
3.	JAX	Calais Campbell (6.0)	Dante Fowler Jr. (4.0)	10.0
4.	K.C.	Justin Houston (5.5)	Chris Jones (3.5)	9.0

INGRAM NAMED PLAYER OF THE MONTH

Melvin Ingram earned Defensive Player of the Month honors for the month of September. The sixth-year pro out of South Carolina recorded a single game career-best three sacks against the Chiefs to move his season total to an AFC-best 5.5 in just three games. The 2012 first-round pick has tallied at least a sack in each of the first three games. Ingram opened the 2017 campaign with 1.5 sacks at Denver, then followed that up with a sack in the home opener against the Dolphins, before the three-sack performance against the Chiefs.



EKELER SCORES ON FIRST CARRY



Austin Ekeler scored a touchdown on his first career NFL carry. The undrafted rookie out of Western State went 35 yards for the score against the Eagles on Oct. 1. He became the first NFL player to score on his first career carry since **Jalen Richard** went 75 yards for the Raiders on Sept. 11, 2016.

Here is a look at the length of first career rushing touchdowns of notable Chargers since 2000.

NAME	TOUCHDOWN	DATE
Melvin Gordon	1 yard	9/11/16
Ryan Mathews	15 yards	10/3/10
Mike Tolbert	8 yards	11/22/09
Darren Sproles	1 yard	12/16/07
Michael Turner	8 yards	11/20/05
LaDainian Tomlinson	3 vards	9/9/01



2017 SCHEDULE



The Chargers (.568) have the third-toughest schedule in 2017 when looking at opponent's 2016 winning percentage, trailing Denver (.578) and Kansas City (.576). Along with the Broncos and Chiefs, the Bolts will play eight games against teams that finished with at least eight wins in 2016. The Chargers' 11 games against 2016 playoff teams is also tied for a league-high with Cincinnati, Kansas City and Oakland.



CHARGER HEAD COACHES IN THEIR FIRST YEAR

Anthony Lynn begins his first season at the helm of the Chargers. Here is a look at how the head coaches in Chargers history fared in their first season on the sideline. *Interim not included

Year	Name	Record
1960	Sid Gillman	10-4-0
1970	Charlie Waller	5-6-3
1972	Harland Svare	4-9-1
1974	Tommy Prothro	5-9-0
1979	Don Coryell	12-4-0
1987	Al Saunders	8-7-0
1989	Dan Henning	6-10-0
1992	Bobby Ross	11-5-0
1997	Kevin Gilbride	4-12-0
1999	Mike Riley	8-8-0
2002	Marty Schottenheimer	8-8-0
2007	Norv Turner	11-5-0
2013	Mike McCoy	9-7-0
2017	Anthony Lynn	1-4-0

Eight of the coaches in their first season posted a .500 or better record. Chargers head coaches have gone a combined 101-95-4 in their first season.

Head Coach **Anthony Lynn** and Special Teams Coordinator-Assistant Head Coach **George Stewart** are both graduates of the Bill Walsh NFL Diversity Coaching Fellowship. They are two of 35 current head coaches, assistant head coaches and coordinators to be graduates of the Fellowship.

-Lynn is one of four active head coaches to be a graduate (Hue Jackson, Marvin Lewis and Mike Tomlin)



THE COORDINATORS



As Seattle's defensive coordinator, **Gus Bradley** inherited the 30th-ranked defense and turned it around to be the No. 4 overall defense and top-ranked scoring defense in 2012.

GUS BRADLEY AS A DEFENSIVE COORDINATOR

Year	Team	Total (rank)	Rush (rank)	Pass (rank)	Scoring (rank)
2009	Sea.	356.4 (24)	111.0 (15)	245.4 (30)	24.4 (T-25)
2010	Sea.	368.6 (27)	118.9 (21)	249.6 (27)	25.4 (25)
2011	Sea.	332.2 (9)	112.3 (15)	219.9 (11)	19.7 (7)
2012	Sea.	306.2 (4)	103.1 (10)	203.1 (6)	15.3 (1)
2017	LAC	351.4 (24)	161.2 (32)	190.2 (4)	23.0 (20)

As Pittsburgh's offensive coordinator, **Ken Whisenhunt** improved the Steelers' offense to a Super Bowl-winning and top-10 unit.

KEN WHISENHUNT AS AN OFFENSIVE COORDINATOR

<u>Year</u>	Team	Total (rank)	Rush (rank)	Pass (rank)	Scoring (rank)
2004	Pit.	324.0 (16)	154.0 (2)	170.0 (28)	23.3 (11)
2005	Pit.	321.8 (T-15)	138.9 (5)	182.9 (24)	24.3 (8)
2006	Pit.	357.8 (7)	124.5 (10)	233.3 (9)	22.1 (T-12)
2013	S.D.	393.3 (5)	122.8 (13)	270.5 (4)	24.8 (12)
2016	S.D.	356.8 (14)	94.4 (26)	262.4 (8)	25.6 (9)
2017	LAC	345.6 (11)	78.8 (29)	266.8 (6)	19.8 (T-19)

THE PHILIP RIVERS FILE





Philip Rivers is the Chargers' franchise record-holder and he ranks 10th alltime for career passing yards with 47,198. He Ben Roethlisberger is currently ninth while Warren Moon ranks eighth with 49,325 yards.

NFL ALL-TIME PASSING YARDS

1.	Peyton Manning	71,940
2.	Brett Favre	71,838
3.	Drew Brees	67,246
4.	Tom Brady	63,284
5.	Dan Marino	61,361
6.	John Elway	51,475
7.	Eli Manning	49,552
8.	Warren Moon	49,325
9.	Ben Roethlisberger	48,083
10.	Philip Rivers	47,198
11.	Fran Tarkenton	47,003
12.	Vinny Testaverde	46,233

- **Rivers** also owns the highest career completion (3,927) and attempts (6,111) totals in franchise history.
- **Rivers** finished the 2016 season with 4,386 passing yards, the seventh-most in a season in franchise history. Rivers holds seven of the Top 10 single-season passing yardage marks in franchise history.

SINGLE-SEASON PASSING YARDS

1.	Dan Fouts, 1981	4,802
2.	Philip Rivers, 2015	4,792
3.	Dan Fouts, 1980	4,715
4.	Philip Rivers, 2010	4,710
5.	Philip Rivers, 2011	4,624
6.	Philip Rivers, 2013	4,478
7	Philip Rivers, 2016	4,386
8.	Philip Rivers, 2014	4,286
9.	Philip Rivers, 2009	4,254
10.	Dan Fouts, 1979	4,082

• **Rivers** increased his career tally of 4,000-yard seasons to eight in 2016, a total that is tied for third in NFL history.

MOST NFL 4,000-YARD SEASONS (PASSING)

1.	Peyton Manning	14
2.	Drew Brees*	11
3.	Philip Rivers*, Tom Brady	8
	*includes 2016	

• Rivers also posted his 11th-consecutive 3,000-yard season, which ties **Ben Roethlisberger** for fifth in NFL history.

MOST CONSECUTIVE 3,000-YARD SEASONS (PASSING)

Brett Favre (1992-09)	18
Drew Brees (2004-16)	13
Peyton Manning (1998-10)	13
Eli Manning (2005-16)	12
Ben Roethlisberger (2006-16)	
	Drew Brees (2004-16) Peyton Manning (1998-10) Eli Manning (2005-16) Philip Rivers (2006-16)

• **Rivers** threw 33 touchdown passes last season, for a ninth-straight 25-plus TD season. It is the third-longest streak in NFL history.

MOST CONSECUTIVE 25-TOUCHDOWN SEASONS (PASSING)

3.	Philip Rivers (2008-16)	
2.	Drew Brees (2006-16)11	L
1.	Peyton Manning (1998-2010) 13	3



• **Rivers'** 33 touchdown passes in the 2016 season give him five-career 30-TD seasons, sixth in NFL history.

MOST NFL 30-TOUCHDOWN SEASONS (PASSING)

6.	Philip Rivers5	
4.	Tom Brady, Aaron Rodgers*6	
1.	Drew Brees, Brett Favre, Peyton Manning9	

• **Rivers** attempted 578 passes in 2016, fifth in franchise history for a season, and completed 349 (seventh). He now owns seven of the 10 highest pass completion and pass attempt seasons in franchise history.

CHARGERS SINGLE-SEASON PASS COMPLETIONS

	CHARGERS SHIGEE SEASON	I I ADD CC
1.	Philip Rivers, 2015	437
2.	Philip Rivers, 2014	379
3.	Philip Rivers, 2013	378
4.	Philip Rivers, 2011	366
5.	Dan Fouts, 1981	360
6.	Philip Rivers, 2010	357
7.	Philip Rivers, 2016	349
8.	Dan Fouts, 1980	348
9.	Philip Rivers, 2012	338
10.	Dan Fouts, 1979	332

CHARGERS SINGLE-SEASON PASS ATTEMPTS

1.	Philip Rivers, 2015	661
2.	Dan Fouts, 1981	609
3.	Dan Fouts, 1980	589
4.	Philip Rivers, 2011	582
5.	Philip Rivers, 2016	578
6.	Philip Rivers, 2014	570
7.	Philip Rivers, 2013	544
8.	Philip Rivers, 2010	541
9.	Dan Fouts, 1979	530
10.	Philip Rivers, 2012	527

• **Rivers** is the franchise's all-time leader for touchdown passes (323) and he ranks eighth on the NFL's all-time touchdowns list.

MOST NFL TOUCHDOWN PASSES (CAREER)

1.	Peyton Manning	539
2.	Brett Favre	508
3.	Drew Brees	473
4.	Tom Brady	467
5.	Dan Marino	420
6.	Fran Tarkenton	342
7.	Eli Manning	328
8.	Philip Rivers	323

• **Rivers** finished 2016 with 33 touchdown passes, tied for second-most in a season in franchise history. He now owns eight of the Top 10 touchdown passing seasons in franchise history.

CHARGERS SINGLE-SEASON TOUCHDOWN PASSES

	CIDINGENS SINGLE SENSON	
1.	Philip Rivers, 2008	34
2.	Philip Rivers, 2016	33
	Dan Fouts, 1981	33
4.	Philip Rivers, 2013	32
5.	Philip Rivers, 2014	31
6.	Philip Rivers, 2010	30
	Dan Fouts, 1980	30
8.	Philip Rivers, 2015	29
9.	Philip Rivers, 2009	28
10.	Philip Rivers, 2011	27
	Drew Brees, 2004	27
	Dan Fouts, 1985	27
	John Hadl, 1968	27

• On Sept. 17, 2017, against Miami, **Rivers** recorded the 52nd 300-yard passing game of his career to break a tie with **Dan Fouts** for the franchise record. He has since added to that as he went for over 300 against the Eagles.

CHARGERS CAREER 300-YARD PASSING GAMES

1.	Philip Rivers	53
2.	Dan Fouts	51

• **Rivers** is the Chargers' all-time leader with eight career 400-yard passing games and he's tied for sixth in NFL annals.

NFL CAREER 400-YARD PASSING GAMES

1.	Drew Brees	15
2.	Peyton Manning	14
3.	Dan Marino	13
4.	Tom Brady	10
5.	Ben Roethlisberger	9
6.	Philip Rivers. Carson Palmer	

MOST WINS AS A STARTER

	Player	Team	No.
1.	Tom Brady	N.E.	186
2.	Drew Brees	S.D./N.O.	133
3.	Ben Roethlisberger	Pit.	126
4.	Eli Manning	NYG	108
5.	Philip Rivers	S.D./LAC	98

RIVERS DOES IT AGAIN

On Oct. 8, 2017 at New York, Philip Rivers led the Chargers to a 27-22 come-from-behind victory. The Chargers trailed the Giants 22-17 early in the final quarter. The win marked the 23rd fourth-quarter come-from-behind victory of Rivers' illustrious career. Below is a look at all 23 of Rivers' fourth-quarter come-from-behind wins.

Date	Орр.	Deficit	Final Score	
10/8/17	at New York Giants	22-17	Won, 27-22	
10/23/16	at Atlanta*	20-27	Won, 33-30	
09/13/15	Detroit	20-21	Won, 33-28	
12/20/14	at San Francisco*	21-35	Won, 38-35	
11/30/14	at Baltimore	13-23	Won, 34-33	
10/12/14	at Oakland	21-28	Won, 31-28	
12/29/13	Kansas City*	14-24	Won, 27-24	
11/24/13	at Kansas City	24-28	Won, 41-38	
09/29/13	Dallas	20-21	Won, 30-21	
09/15/13	at Philadelphia	27-23	Won, 33-30	
09/11/11	Minnesota	17-14	Won, 24-17	
11/07/10	at Houston	21-23	Won, 29-23	
11/08/09	at N.Y. Giants	20-14	Won, 21-20	
09/14/09	at Oakland	20-17	Won, 24-20	
01/03/09	Indianapolis^*	17-14	Won, 23-17	
12/21/08	at Tampa Bay	24-20	Won, 41-24	
12/14/08	at Kansas City	21-10	Won, 22-21	
09/28/08	at Oakland	15-3	Won, 28-18	
12/09/07	at Tennessee*	17-3	Won, 23-17	
12/24/06	at Seattle	14-13	Won, 20-17	
11/26/06	vs. Oakland	14-7	Won, 21-14	
11/19/06	at Denver	27-21	Won, 35-27	
11/12/06	at Cincinnati	38-28	Won, 49-41	
^AFC Wild Card Playoffs				

^{*}Overtime game

MORE ON PHILIP RIVERS

- Rivers has started a franchise-record 181 consecutive regular-season games.
 It's the NFL's second-longest active streak behind Eli Manning's 204.
- Rivers has posted a 98-83 (.541) regular-season record, needing just two wins to become the fifth active quarterback to reach 100 regular-season wins. Including postseason, Rivers' 102 wins overall also ranks No. 5 among active quarterbacks.
- Rivers has posted a passer rating of 120 or higher 41 times during his career.
 The Chargers are 36-5 (.878) in those games. He has also posted a rating of 130.0 or higher 22 times and the Chargers are 22-0 in those games.
- Rivers is 37-31 (.544) as a starter in regular-season AFC West games. In 68 division games as a starter, he's completed 1,376 of 2,207 (62.3 pct.) for 16,654 yards with 107 touchdowns and 67 interceptions for a 89.0 passer rating.
- Rivers is one of the NFL's top late-season quarterbacks. Since taking over as the Bolts' starting quarterback in 2006, he has guided the Chargers to a record of 35-18 (.660) in regular-season games played in December and January.
- Rivers is not only great in December and January, but in the second half of the season overall. Throughout his career, Rivers is 58-38 (.604) as a starter in games played after Nov. 1 and his 92.8 career passer rating in Games 9-16 of the regular season ranks 11th all-time.
- Rivers is a seven-time AFC Offensive Player of the Week. His seven AFC POW awards rank second in team history to LaDainian Tomlinson's 10.
- Rivers is an 11-time FedEx Air NFL Player of the Week during his career.
- Since 2012, Rivers has posted the fourth most offensive plays (5,634) in the NFL.

REGULAR-SEASON RANKINGS

NS THROWN TO BY RIVERS

		All-Time	Active Players
Completions	3,927	9	4
Yards	48,083	11	5
Percentatge	64.3	10	5
Touchdowns	323	8	4
QB Rating	94.5	8	5

		All-Tille	ACLIVE Flay
ompletions	3,927	9	4
ards	48,083	11	5
ercentatge	64.3	10	5
ouchdowns	323	8	4
B Rating	94.5	8	5

POSTSEASON RANKINGS

85.2

		All-Time	Active Players
Completions	164	27	9
Yards	2,165	27	9
Percentatge	60.3	24	9
Touchdowns	11	33t	10

COMBINED (REGULAR AND POSTSEASON) RANKINGS

21

11

		All-Time	Active Players
Completions	4,091	10	5
Yards	49,363	10	5
Percentage	64.1	9	5
TDs	334	10	6
QB Rating	94.1	9	5

Regular Season, All-Time:

QB Rating

62 completions away from passing Warren Moon (3,988) for eighth all-time

20 touchdowns away from passing Fran Tarkenton (342) for sixth all-time (also trails current NY Giants quarterback Eli Manning (328) for seventh in NFL history)

Most Consecutive Games Played

181	Philip Rivers, 2004-17
179	David Binn, 1994-10
178	Russ Washington, 1968-80

TOUCHD	own
Antonio Gates	85
Vincent Jackson	37
Malcom Floyd	34
Eddie Royal	16
Keenan Allen	16
Danny Woodhead	13
Darren Sproles	11
Chris Chambers	10
Hunter Henry	10
Tyrell Williams	9
Dontrelle Inman	8
Danario Alexander	7
Ladarius Green	7
LaDainian Tomlinson	7
Melvin Gordon	5
Brandon Manumaleuna	5
Mike Tolbert	5
Travis Benjamin	5
Seyi Ajirotutu	5 5 5 3 3 3 3 2 2 2 2 2
Vincent Brown	3
Jacob Hester	3
Stevie Johnson	3
Legedu Naanee	3
Dante Rosario	3
Patrick Crayton	2
Buster Davis	2
Randy McMichael	2
Robert Meachem	2
John Phillips	2
Jackie Battle	1
Ryan Mathews	1
Lorenzo Neal	1
Brandon Oliver	1
Kelley Washington	1
Kris Wilson	1
Total	323

THE ANTONIO GATES FILE





Antonio Gates surpassed Tony Gonzalez's mark for the most touchdown catches in NFL history by a tight end when he snagged his 112th during the Chargers' 2017 home opener against Miami. Gates also moved into sixth all-time in touchdown catches among all players. Gates is the Chargers' all-time leader in receptions (908), receiving yards (11,291) and touchdown catches (112). All-time among tight ends, Gates, ranks third in catches and yards. Gates' 112 touchdown catches since he came into the NFL in 2003 are the most in the NFL over that span (2003-current).

NFL ALL-TIME RECEIVING TOUCHDOWNS (TIGHT ENDS)

1.	Antonio Gates	112
2.	Tony Gonzalez	111

NFL ALL-TIME RECEPTIONS (TIGHT ENDS)

3.	Antonio Gates	908
2.	Jason Witten	1,116
L.	lony Gonzalez	1,325

NFL ALL-TIME RECEIVING YARDS (TIGHT ENDS)

Antonio Gatos	11 269
Jason Witten	12,117
Tony Gonzalez	15,127
	Jason Witten

NFL ALL-TIME RECEIVING TOUCHDOWNS (ALL PLAYERS)

1.	Jerry Rice	197
2.	Randy Moss	156
3.	Terrelll Owens	153
4.	Cris Carter	130
	Marvin Harrison	
6.	Antonio Gates	112
7.	Tony Gonzalez	111

Philip Rivers and Gates have connected on 85 touchdowns during their careers, most in NFL history for a quarterback-tight end tandem. Gates has actually caught 87 touchdown passes since Rivers became the team's starting quarterback in 2006, but two of the touchdown passes were thrown by LaDainian Tomlinson on halfback-option plays (Nov. 26, 2006 vs. Oakland and Sept. 9, 2007 vs. Chicago).

ALL-TIME TOUCHDOWNS BY QB-TE DUO

1.	Philip Rivers to Antonio Gates	85
2.	Tom Brady to Rob Gronkowski	67
3.	Drew Brees to Jimmy Graham	51

 Rivers and Gates' 85 touchdowns are also tied for the second-most all-time between a quarterback and receiver. The only combinations that are equal or better are Steve Young and Jerry Rice (85) and Peyton Manning and Marvin Harrison (112). Rivers and Gates just need one more to pass Young and Rice.

ALL-TIME TOUCHDOWNS BY QB-RECEIVER DUO

1.	Peyton Manning to Marvin Harrison112	
2.	Steve Young to Jerry Rice85	
	Philip Rivers to Antonio Gates85	

 Gates has 21-career multi-touchdown games, most by a tight end in NFL history.

MOST MULTI-TOUCHDOWN GAMES (TIGHT ENDS)

1.	Antonio Gates	21
	Tony Gonzalez	
2	Pob Gronkowski	1/

Gates caught his first touchdown pass of the 2017 season in Week 2 vs. Miami. When he did, he surpassed Andre Johnson and Anquan Boldin for the longest active season streak with at least one touchdown (15 seasons). It's the second-longest streak among tight ends all time. Tony Gonzalez (17 seasons) holds the all-time record.

GATES PASSES 900 CATCHES

 Antonio Gates added two catches against the Giants to move his career total to 908. He needs 13 more catches to pass Torry Holt and break into the top-20.

NFL CAREER RECEPTION LEADERS

	THE CARLETT RECEIVE	IN LEADENS
19.	Art Monk	940
20.	Torry Holt	920
21.	Antonio Gates	908
77	Was Walker	903

Chargers TE **Antonio Gates** ranks No. 1 all-time among tight ends with 112 career touchdown receptions. Gates' 112 touchdowns rank No. 1 among active players and No. 6 all-time. The Chargers have posted a 51-37 record when Gates finds the end zone.

ATES TOUCHDOWNS

					AN	TONIO GAT
Data	0	10//1	0	T:	Lamath	P
<u>Date</u> Nov. 9. 2003	vs. Minnesota	W/L W	Quarter 2	0:25	Length 4	Passer Doug Flutie
Nov. 30, 2003	vs. Kansas City	L	4	0:00	18	Doug Flutie
Oct. 3, 2004	vs. Tennessee	W	2	5:16	11	Drew Brees
Oct. 10, 2004	vs. Jacksonville	W	1 2	10:14 9:23	1 11	Drew Brees Drew Brees
Oct. 31, 2004	vs. Oakland	W	3	12:05	5	Drew Brees
			3	3:08	1	Drew Brees
Nov. 7, 2004	vs. New Orleans	W	1	9:50	12	Drew Brees
			3	3:15 2:04	7 2	Drew Brees Drew Brees
Nov. 21, 2004	at Oakland	W	1	9:05	11	Drew Brees
Nov. 28, 2004	at Kansas City	W	4	10:13	18	Drew Brees
B 10 200/	. 6		4	6:22	11	Drew Brees
Dec. 19, 2004 Dec. 26, 2004	at Cleveland at Indianapolis	W L	2 3	2:11 9:24	72 4	Drew Brees Drew Brees
Sept. 25, 2005	vs. New York Giants	W	3	2:59	14	Drew Brees
Oct. 10, 2005	vs. Pittsburgh	L	2	0:34	11	Drew Brees
Oct. 23, 2005	at Philadelphia	L	4	13:48	8	Drew Brees
Oct. 30, 2005	vs. Kansas City	W	1 2	4:30 0:27	19 20	Drew Brees Drew Brees
			4	9:10	35	Drew Brees
Nov. 20, 2005	vs. Buffalo	W	1	0:32	27	Drew Brees
Dec. 4, 2005	vs. Oakland	W	2	11:14	6	Drew Brees
Dec. 11, 2005 Dec. 24, 2005	vs. Miami at Kansas City	L L	4 1	0:15 4:06	8 18	Drew Brees Drew Brees
Sept. 11, 2006	at Oakland	W	4	9:56	4	Philip Rivers
Oct. 8, 2006	vs. Pittsburgh	W	3	5:21	22	Philip Rivers
Oct. 15, 2006	at San Francisco	W	1	12:00	57	Philip Rivers
Oct. 22, 2006 Nov. 26, 2006	at Kansas City vs. Oakland	L W	3 4	9:29 9:46	1	Philip Rivers
Dec. 3, 2006	at Buffalo	W	2	0:24	19 11	LaDainian Tomlinson Philip Rivers
Dec. 10, 2006	vs. Denver	W	1	4:40	12	Philip Rivers
			2	0:23	7	Philip Rivers
Dec. 31, 2006	vs. Arizona	W	2	10:25	33	Philip Rivers
Sept. 9, 2007 Sept. 16, 2007	vs. Chicago at New England	W L	3 4	0:45 14:48	17 12	LaDainian Tomlinson Philip Rivers
Oct. 7, 2007	at Denver	W	3	9:20	9	Philip Rivers
Oct. 28, 2007	vs. Houston	W	1	5:49	49	Philip Rivers
Nov. 10, 2007	at Jacksonville	L	2 4	12:00 5:06	31 24	Philip Rivers
Nov. 18, 2007 Nov. 25, 2007	vs. Baltimore	W	2	7:16	35	Philip Rivers Philip Rivers
. 101. 23, 2007	vs. bartimore	••	3	11:30	25	Philip Rivers
Dec. 9, 2007	at Tennessee	W	4	0:09	2	Philip Rivers
Sept. 7, 2008	vs. Carolina vs. New York Jets	L W	4 2	6:45 3:17	24 6	Philip Rivers Philip Rivers
Sept. 22, 2008 Sept. 28, 2008	at Oakland	W	4	14:12	9	Philip Rivers
Oct. 12, 2008	vs. New England	W	3	7:07	1	Philip Rivers
Oct. 26, 2008	at New Orleans	L	2	1:08	12	Philip Rivers
Nov. 9, 2008 Dec. 21, 2008	vs. Kansas City at Tampa Bay	W	4 2	6:55 13:26	8 15	Philip Rivers Philip Rivers
Dec. 21, 2000	ат таптра вау	vv	4	14:53	5	Philip Rivers
Oct. 4, 2009	at Pittsburgh	L	3	1:33	3	Philip Rivers
			4	5:48	5	Philip Rivers
Nov. 29, 2009	vs. Kansas City	W	1 2	4:13 2:52	19 15	Philip Rivers Philip Rivers
Dec. 13, 2009	at Dallas	W	4	10:56	14	Philip Rivers
Dec. 20, 2009	vs. Cincinnati	W	1	10:06	3	Philip Rivers
Dec. 25, 2009	at Tennessee	W	2	8:46	36	Philip Rivers
Jan. 3, 2010 Sept. 13, 2010	vs. Washington at Kansas City	W L	1 1	6:36 1:52	12 3	Philip Rivers Philip Rivers
Sept. 19, 2010	vs. Jacksonville	W	2	11:32	9	Philip Rivers
			2	0:10	4	Philip Rivers
Sept. 26, 2010	at Seattle	L	4	6:39	12	Philip Rivers
Oct. 3, 2010	vs. Arizona	W	1 2	4:45 3:30	33 26	Philip Rivers Philip Rivers
Oct. 10, 2010	at Oakland	L	2	10:07	19	Philip Rivers
Oct. 24, 2010	vs. New England	L	4	7:21	4	Philip Rivers
Oct. 31, 2010	vs. Tennessee vs. Oakland	W	3 4	4:20	48 4	Philip Rivers
Dec. 5, 2010 Oct. 23, 2011	at New York Jets	L L	2	9:59 12:11	2	Philip Rivers Philip Rivers
Nov. 6, 2011	vs. Green Bay	L	3	1:58	11	Philip Rivers
Nov. 20, 2011	at Chicago	L	2	2:04	8	Philip Rivers
Nov. 27, 2011 Dec. 11, 2011	vs. Denver vs. Buffalo	L W	2 1	7:58	6 9	Philip Rivers Philip Rivers
Dec. 11, 2011	VS. DUTTAIU	vv	3	7:52 4:11	2	Philip Rivers
Jan. 1, 2012	at Oakland	W	1	1:02	38	Philip Rivers
Oct. 15, 2012	vs. Denver	L	1	8:16	15	Philip Rivers
Nov 1 2012	vs. Kansas City	W	2 1	0:24 10:24	11 14	Philip Rivers Philip Rivers
Nov. 1, 2012 Nov. 11, 2012	at Tampa Bay	L L	1	4:19	13	Philip Rivers Philip Rivers
Dec. 16, 2012	vs. Carolina	Ĺ	4	14:02	9	Philip Rivers
Dec. 23, 2012	at New York Jets	W	3	1:34	34	Philip Rivers
Dec. 30, 2012 Sept. 22, 2013	vs. Oakland at Tennessee	W L	2 1	2:48 9:34	11 7	Philip Rivers Philip Rivers
Sept. 29, 2013	vs. Dallas	W	4	6:54	7 56	Philip Rivers
Nov. 17, 2013	at Miami	Ĺ	1	0:18	5	Philip Rivers
Dec. 29, 2013	vs. Kansas City	W	2	14:56	4	Philip Rivers
Sept. 14, 2014	vs. Seattle	W	2 2	12:05 1:04	8 8	Philip Rivers Philip Rivers
			3	3:01	21	Philip Rivers
						•

Date	Opponent	W/L	Quarter	Time	Length	Passer
Oct. 5, 2014	vs. New York Jets	W	1	7:31	8	Philip Rivers
			2	10:15	12	Philip Rivers
Oct. 12, 2014	at Oakland	W	3	2:52	1	Philip Rivers
Oct. 19, 2014	vs. Kansas City	L	2	0:14	27	Philip Rivers
Oct. 23, 2014	at Denver	L	3	2:39	4	Philip Rivers
			4	9:31	10	Philip Rivers
Dec. 14, 2014	vs. Denver	L	4	10:13	5	Philip Rivers
Dec. 20, 2014	at San Francisco	W	3	5:49	1	Philip Rivers
			4	5:15	21	Philip Rivers
Oct. 12, 2015	vs. Pittsburgh	L	1	9:50	12	Philip Rivers
			4	8:02	11	Philip Rivers
Nov. 29, 2015	at Jacksonville	W	2	1:50	9	Philip Rivers
			2	0:45	12	Philip Rivers
Jan. 3, 2015	at Denver	L	3	8:18	13	Philip Rivers
Sept. 18, 2016	vs. Jacksonville	W	2	9:54	2	Philip Rivers
Oct. 9, 2016	at Oakland	L	4	6:21	4	Philip Rivers
Oct. 30, 2016	at Denver	L	1	7:24	7	Philip Rivers
Nov. 6, 2016	vs. Tennessee	W	1	10:02	13	Philip Rivers
Nov. 13, 2016	vs. Miami	L	2	7:37	11	Philip Rivers
Dec. 24, 2016	at Cleveland	L	1	10:49	1	Philip Rivers
Jan. 1, 2017	vs. Kansas City	L	2	14:49	2	Philip Rivers
Sept. 17, 2017	vs. Miami	L	3	8:18	7	Philip Rivers

ANTONIO GATES TDS BY PASSER

Philip Rivers	85
Drew Brees	23
Doug Flutie	2
LaDainian Tomlinson	2

Gates became the **22nd player** in NFL history to haul in 900 passes. His 906 receptions rank No. 21 all-time and No. 3 among tight ends, putting him 15 receptions away from passing WR Torry Holt (920) for 20th all-time. Gates has posted 10-plus receptions in four games, one of 11 tight ends in NFL history with at least four 10-catch games.

10 CATCH GAMES

Date	Wk	Opponent	Result	Rec	Yds	Avg	Lq	TD
10/30/2005	8	KC	W	10	145	14.5	35t	3
12/11/2005	14	Mia	L	13	123	9.5	25	1
9/23/2007	3	@GB	L	11	113	10.3	26	0
9/29/2013	4	Dal	W	10	136	136	56t	1

With 11,291 receiving yards in his career, Gates ranks 33rd all-time and No. 3 among tight ends. With 83 receiving yards, he will pass WR Keenan McCardell (11,373) for No. 32 all-time and can pass WR Rod Smith (11,389) for 31st in NFL history with 99 yards. Gates has posted 100-plus receiving yards in 21 games throughout his career, one of just seven tight ends in league annals with 20-plus games of at least 100 yards receiving. His 21 games rank tied for fifth with Cowboys TE Jason Witten and former Eagles TE Pete Retzlaff.

100-YARD RECEIVING GAMES

Date	Wk	Opponent	Result	Rec	Yds	Avg	Lg	TD
12/14/2003	15	GB	L	5	117	23.4	48	0
9/12/2004	1	@Hou	W	8	123	15.4	29	0
11/21/2004	11	@Oak	W	8	101	12.6	28	1
10/2/2005	4	@NE	W	6	108	18	38	0
10/30/2005	8	KC	W	10	145	14.5	35t	3
11/6/2005	9	@NYJ	W	8	132	16.5	29	0
12/11/2005	14	Mia	L	13	123	9.5	25	1
12/10/2006	14	Den	W	7	104	14.9	26	2
9/9/2007	1	Chi	W	9	107	11.9	19	1
9/23/2007	3	@GB	L	11	113	10.3	26	0
10/7/2007	5	@Den	W	7	113	16.1	34	1
11/25/2007	12	Bal	W	6	105	17.5	35t	2
10/4/2009	4	@Pit	L	9	124	13.8	30t	2
11/29/2009	12	KC	W	7	118	16.9	22	2
12/6/2009	13	@Cle	W	8	167	20.9	56	0
9/26/2010	3	@Sea	L	7	109	15.6	28	1
10/3/2010	4	Ari	W	7	144	20.6	33t	2
10/31/2010	8	Ten	W	5	123	24.6	48t	1
1/1/2012	17	@Oak	W	5	106	21.2	38t	1
9/15/2013	2	@Phi	W	8	124	15.5	24	0
9/29/2013	4	Dal	W	10	136	13.6	56t	1





#37 JAHLEEL ADDAE

2017: Has started all five games at SS, appearing on all but two defensive plays...Totaled 35 tackles (24 solo), two tackles for a loss and a pass defensed...Along with Pittsburgh, part of one of only two secondaries to not allow more than 245 gross passing yards in a single game...at Denver (Sept. 11): Started at SS, playing all 69 defensive plays, joining fellow S Tre Boston as the only Chargers defenders to do so...Appeared on six special teams plays...Posted two tackles (one solo), including a tackle for a loss. The game marked his third-straight start in the season opener...vs. Miami (Sept. 17): Appeared on 66 of 68 defensive plays after starting at SS, totaling seven tackles (all solo)...The seven tackles tied for the most on the team and were a team-high for solo stops...Marked the 50th game played of his career...Chipped in with five plays on special teams...vs. Kansas City (Sept. 24): Started the 30th game of his career at SS, playing all 53 defensive snaps and adding five on special teams...Was one of five Los Angeles defenders to play 100 percent of the defensive plays...Posted seven tackles (five solo), the most among Chargers defensive backs...vs. Philadelphia (Oct. 1): Led the defense with a career-high 11 tackles (seven solo) after registering his fourth start of the season at SS...Was on the field for 79 defensive snaps, which tied for the team high with Boston... at New York Giants (Oct. 8): Started at SS and appeared on all 70 defensive plays, joining fellow S Tre Boston, CB Casey Hayward and CB Trevor Williams as the only Los Angeles defenders to do so... Registered eight tackles (four solo), a tackle for a loss and a pass defensed.

	1					20	01	7	G	41	IE-	BY	-G	AN	ЛE					0	9	()	
Score																_							_
Date	Wk	Oppone	ent	GS	Pts		_	от	Tot	Tack	Asst	Sacks	Yds	Stuff	Yds	Int	Yds	TD	QBH	TFL	FF	FR	PD
09/11/2017		@Den		SS	21	24	-3	_	2		1	0			2	0	0	0			0	0	
09/17/2017	2	Mia	lι	ss	17	19	-2		7	6	1	0	0	1	1	o	0	0	0	2	ol	ol	1
09/24/2017	3	кс	L	ss	10	24	-14		7	2	5	0	0		0	0	0	0	0		ol	0	0
10/01/2017	4	Phi	L	ss	24	26	-2		11	7	4	0	0	0	0	0	0	0	0		0	0	1
10/08/2017	5	@NYG	W	SS	27	22	5		8	4	4	0	0	0	0	0	0	0	0	1	0	0	1
Record I			Pts	Орр	Diff	ОТ	Tot	Tack	Asst	Sacks	Yds	Stuff	Yds	Int	Yds	TD	QBH	TFL	FF	FR	PD		
Totals		1-4 (5.6	D١	99	115	-16		35	20	15	0	0	2	3	0	0	0	0	4	0	0	3

CAREER STATS																	
Year	Team	Lg	G	GS	Tack	Asst	Sacks	Yds	Int	Yds	Long	TD	PD	QBH	TFL	FF	FR
2013	SD	NFL	16	2	26	3	1.0	10.0	0	0	0	0	3	1	2	0	0
2014	SD	NFL	11	5	32	12	1.0	6.0	0	0	0	0	0	1	1	2	1
2015	SD	NFL	13	12	54	10	1.0	12.0	0	0	0	0	4	1	2	0	1
2016	SD	NFL	8	8	41	7	0.0	0.0	1	90	90t	1	4	0	3	0	0
2017	LAC	NFL	5	5	20	15	0.0	0.0	0	0	0	0	3	0	4	0	0
Totals G				GS	Tack	Asst	Sacks	Yds	Int	Yds	Long	TD	PD	QBH	TFL	FF	FR
Career			53	32	173	47	3.0	28.0	1	90	90t	1	14	3	12	2	2
† = inc	ludes own	and op	poner	nt reco	veries												

#99 JOEY BOSA

2017: Has started all five contests at DE...Posted 36 tackles (21 solo), including 6.5 tackles for a loss and 4.5 sacks...Reached 15 career sacks against the Giants, while also registering his first forced fumble of the season...Part of a pass rush unit that is tied for third in the NFL with 17 sacks...at Denver (Sept. 11): Started at DE and posted six tackles (three solo), registering tackles for a loss on 1.5 sacks...The 1.5 sacks tied with DE Melvin Ingram for the most among all players... It marked his seventh consecutive game with at least a half-sack...Brought down QB Trevor Siemian in the first quarter for his first sack of the season after powering past T Menelik Watson... In the fourth quarter, split a sack of Siemian with Ingram to force third-and-13...Appeared on 57 defensive plays...vs. Miami (Sept. 17): Appeared on 51 defensive snaps after opening the game at DE...Registered six tackles (five solo) and a tackle for a loss...Saw his streak of games with at least a half-sack come to an end...vs. Kansas City (Sept. 24): Posted a season-high nine tackles (four solo), including a six-yard sack of QB Alex Smith on third-and-seven...Got past G Laurent Duvernay-Tardif with a swim move to get to Smith, who was forced up in the pocket by OLB Nigel Harris...Started at DE, playing 43 snaps on defense...vs. Philadelphia (Oct. 1): Made the 15th start of his career...Saw action on 63 defensive plays and one on special teams...Registered seven tackles (three solo)...at New York Giants (Oct. 8): Posted a season-high two sacks, including a strip-sack of QB Eli Manning for his first forced fumble of the season...Pushed back T Bobby Hart and G John Jerry to collapse the pocket before swatting the football out of Manning's hand to force the fumble...Totaled eight tackles (six solo) two sacks, three tackles for a loss and the forced fumble while appearing on 59

						20	01	7	G	AN	IE-	BY	-G	AI	ΛE					Ø	5	()	1
						Sco	re																
Date	Wk	Oppone	ent	GS	Pts	Opp	Diff	ОТ	Tot	Tack	Asst	Sacks	Yds	Stuff	Yds	Int	Yds	TD	OBH	TFL	EE	FR	PD
09/11/2017	1	@Den	L	DE	21	24	-3		6	3	3	1.5	12	0	0	0	0	0	2	1	0	0	0
09/17/2017	2	Mia	L	DE	17	19	-2		5	5	0	0	0	1	3	0	0	0	0	1	0	0	0
09/24/2017	3	KC	L	DE	10				6	4	2	1	6	0	0	0	0	0	1	1	0	0	C
10/01/2017	4	Phi	lι	DE	24	26	-2		6	5	1	l o	0	0.5	2.5	0	0	0	1	0	ol	0	0
10/08/2017	5	@NYG	w	DE	27	22	5		6	2	4	2	6	0.5	1	0	0	0	3	1	1	0	0
		Rec	ord	i	Pts	Opp	Diff	от	Tot	Tack	Asst	Sacks	Yds	Stuff	Yds	Int	Yds	TD	QBH	TFL	FF	FR	PD
Totals		1-4 (5 G	P)	99	115	-16	-	29	19	10	4.5	24	2	6.5	0	0	0	7	4	1	0	0

F						C	ARE	ER S	STA	ATS					V	(N
Year	Team	Lg	G	GS	Tack	Asst	Sacks	Yds	Int	Yds	Long	TD	PD	QBH	TFL	FF	FR
2016	SD	NFL	12	11	29	12	10.5	71.5	0	0	0	0	0	21	17	1	0
2017	LAC	NFL	5	5	19	10	4.5	24.0	0	0	0	0	0	7	4	1	0
Totals			G	GS	Tack	Asst	Sacks	Yds	Int	Yds	Long	TD	PD	QBH	TFL	FF	FR
Career			17	16	48	22	15.0	95.5	0	0	-	0	0	28	21	2	0

 $[\]dagger$ = includes own and opponent recoveries

defensive snaps.

#33 TRE BOSTON

2017: Has started all five contests and is the lone Los Angeles player to play all 339 defensive snaps on the season...Registered 25 tackles (21 solo), an INT and two passes defensed...Along with Pittsburgh, part of one of only two secondaries to not allow more than 245 gross passing yards in a single game...at Denver (Sept. 11): Started at FS, playing all 69 defensive plays and adding nine on defense...Joined fellow S Jahleel Addae as the only Los Angeles defenders to play all defensive snaps...Led all players with 78 snaps played...Recorded three tackles (all solo)...Broke up a thirddown pass from QB Trevor Siemian intended for WR Demaryius Thomas early in the second quarter to force a Denver punt...vs. Miami (Sept. 17): Opened the game at FS, posting seven tackles (six solo) while playing all 68 defensive snaps...Participated on nine special teams plays...vs. Kansas City (Sept. 24): Played 100 percent of defensive snaps (53 plays) for the third straight game...Registered three tackles (two solo)...Saw time on six special teams snaps...vs. Philadelphia (Oct. 1): Started the 20th game of his career, seeing time on all 79 defensive snaps and 10 on special teams, leading all players with 89 total plays...Tied a season high with seven tackles (six solo)...at New York Giants (Oct. 8): Started at FS and appeared on all 70 defensive plays, joining fellow S Jahleel Addae, CB Casey Hayward and CB Trevor Williams as the only Los Angeles defenders to do so...Registered five tackles (four solo) an INT and a pass defensed...Sealed the game with the pick of QB Eli Manning, stopping New York's last-minute drive near midfield.

						21	01	7	G	AN	IE-	BY	-G	AN	ΛE					/	6	7	1
,	1			. 92		Sco	**									_				, v			
Date	Wk	Oppon	ent	GS	Pts		_	ОТ	Tot	Tack	Asst	Sacks	Yds	Stuff	Yds	Int	Yds	ΤD	ОВН	TEL.	EE	ER	P
09/11/2017	1	@Den	L	FS	21	24	-3		3	3	0	0	0	0	0	0	0	0	0	0	0	0	Т
09/17/2017	2	Mia	L	FS	17	19	-2		9	6	3	0	0	0	0	o	0	0	0	0	0	0	
09/24/2017	3	KC	L	FS	10	24	-14		2	2	0	0	0	0	0	o	0	0	0	0	0	0	
10/01/2017	4	Phi	L	FS	24	26	-2		7	3	4	0	0	0	0	0	0	0	0	0	0	0	
10/08/2017	5	@NYG	w	FS	27	22	5		5	4	1	0	0	0	0	1	15	0	0	0	0	0	
		Rec	orc		Pts	Орр	Diff	ОТ	Tot	Tack	Asst	Sacks	Yds	Stuff	Yds	Int	Yds	TD	QBH	TFL	FF	FR	Ī
Totals		1-4 (5 G	P)	99	115	-16	_	26	18	8	0	0	0	0	1	15	0	0	0	0	0	ī

F						C	AREE	ER S	5T <i>I</i>	ATS	;				V		
Year	Team	Lg	G	GS	Tack	Asst	Sacks	Yds	Int	Yds	Long	TD	PD	QBH	TFL	FF	FR
2014	Car	NFL	11	5	15	8	0.0	0.0	1	84	84t	1	3	0	0	0	0
2015	Car	NFL	16	1	15	6	0.0	0.0	ō	0	0	ō	ō	öl	i	ō	öl
2016	Car	NFL	15	10	38	14	2.0	19.0	2	29	22	0	7	4	5	0	0
2017	LAC	NFL	5	5	18	8	0.0	0.0	1	15	15	0	2	0	0	0	0
Totals			G	GS	Tack	Asst	Sacks	Yds	Int	Yds	Long	TD	PD	QBH	TFL	FF	FR
Career			47	21	86	36	2.0	19.0	4	128	84t	1	12	4	6	0	0
t = inc	ludes own	and op	pone	nt reco	veries												_

2017: Has started all five games, posting a team-high 44 tackles (32 solo) and a tackle for a loss... at Denver (Sept. 11): Made the first season-opening start of his career as the WILL linebacker... Led all players with a career-high 15 tackles (13 solo)...Appeared on 66 of 69 defensive plays...vs. Miami (Sept. 17): Opened the game at WILL linebacker, totaling 10 tackles (six solo)...Played all 68 defensive snaps, one of four Los Angeles defenders to do so...vs. Kansas City (Sept. 24): Started as the WILL linebacker for the third straight game and 10th game of his career...Was one of five Chargers defenders to play all 53 defensive snaps...Registered eight tackles (four solo), including a third-down tackle of WR Tyreek Hill in the third quarter to force a Kansas City punt...Surpassed 100 career tackles...vs. Philadelphia (Oct. 1): Appeared in the 16th game of his career, starting as the WILL linebacker and playing 68 defensive snaps...Totaled five tackles (four solo) and a tackle for a loss...at New York Giants (Oct. 8): Saw action on 35 defensive snaps, totaling six tackles (five solo).

#57 JATAVIS BROWN

	1					20	1	7 (G <i>P</i>	M	E-	BY-	·G	AM	ΙE					V	7	1	1
						Sco	re																
<u>Date</u>	Wk	Oppon	ent	GS	Pts	Opp	Diff	ОТ	Tot	Tack	Asst	Sacks	Yds	Stuff	Yds	Int	Yds	TD	ОВН	TFL	EE	FR	PC
09/11/2017	1	@Den	ĪΕ	WLB	21	24	-3		14	11	3	0	0	0	0	0	0	0	1	0	0	0	
09/17/2017	2	Mia	L	WLB	17	19	-2		12			0	0	0.5	1	0	o	0	0	1	0	0	
09/24/2017	3	KC	L	WLB	10	24	-14		10	6	4	0	0	0	0	0	0	0	0	0	0	0	
10/01/2017	4	Phi	lι	WLB	24	26	-2		5	4	1	0	0	0.5	2.5	0	0	0	1	1	0	0	- 1
10/08/2017	5	@NYG	w	WLB	27	22	5		5	5	0	0	0	0	0	0	0	0	0	0	0	0	- (
		Red	corc	i	Pts	Opp	Diff	ОТ	Tot	Tack	Asst	Sacks	Yds	Stuff	Yds	Int	Yds	TD	QBH	TFL	FF	FR	PI
Totals		1-4 (5.0	D)	99	115	-16	_	46	32	14	0	0	- 1	3.5	0	0	0	2	2	0	0	_

						C	ARE	ER S	5T <i>/</i>	ATS	5				(1
Year	Team	Lg	G	GS	Tack	Asst	Sacks	Yds	Int	Yds	Long	TD	PD	QBH	TFL	FF	FR
2016	SD	NFL	12	7	63	13	3.5	24.0	0	0	0	0	6	3	8	2	- 1
2017	LAC	NFL	5	5	32	14	0.0	0.0	o	0	0	0	0	2	2	0	0
Totals	;		G	GS	Tack	Asst	Sacks	Yds	Int	Yds	Long	TD	PD	QBH	TFL	FF	FR
Career			17	12	95	27	3.5	24.0	0	0	-	0	6	5	10	2	1
t = inc	ludoc own	and on	nono	at roce	avariac												

† = includes own and opponent recoverie





#51 KYLE EMANUEL

2017: Started three of five games played as the OTTO linebacker...Has totaled 15 tackles (six solo) and a pass defensed...Contributed on 55 special teams plays, registering a tackle on punt coverage...at Denver (Sept. 11): Started as the OTTO linebacker, playing 30 snaps on defense and 10 on special teams...Made five tackles (three solo)...vs. Miami (Sept. 17): Appeared on 12 defensive snaps as a reserve, as well as nine on special teams...Registered three tackles (one solo) and a pass defensed...Broke up a pass early in the third quarter from QB Jay Cutler intended for WR Davante Parker...vs. Kansas City (Sept. 24): Played 20 defensive snaps, posting a solo tackle...Added 10 snaps on special teams and a special teams tackle on punt coverage that pinned the Chiefs inside their own 20...vs. Philadelphia (Oct. 1): Started the 16th game of his career as the OTTO linebacker, his second of the season...Posted three assisted tackles on 17 defensive snaps...Contributed on 10 special teams plays...at New York Giants (Oct. 8): Started as the OTTO linebacker, registering three tackles (one solo).

	1					20	01	7	G	41	IE-	BY	- G	AN	ΛE					i	5	17	1
					Г	Sco	re									_						_	
Date	Wk	Oppone	ent	GS	Pts	Opp	Diff	ОТ	Tot	Tack	Asst	Sacks	Yds	Stuff	Yds	Int	Yds	TD	QBH	TFL	FE	FR	PD
09/11/2017	1	@Den	L	LB	21	24	-3		3	3	0	0	0	0	0	0	0	0	0	0	0	0	0
09/17/2017	2	Mia	L		17	19			3	1	2	0	0	1	2	0	0	0	0	0	0	0	1
09/24/2017	3	KC	L		10	24			1	1	0	0	0	0	0	0	0	0		0	0	0	0
10/01/2017	4	Phi	L	LB	24				2	0	2	0	0	0.5	1.5	0	0	0	0	0	0	0	0
10/08/2017	5	@NYG	w	LB	27	22	5		3	1	2	0	0	0	0	0	0	0	0	0	0	0	0
		Rec	ord	ı -	Pts	Opp	Diff	ОТ	Tot	Tack	Asst	Sacks	Yds	Stuff	Yds	Int	Yds	TD	QBH	TFL	FF	FR	PD
Totals		1-4 (5 G	P)	99	115	-16	-	12	6	6	0	0	1.5	3.5	0	0	0	0	0	0	0	1

F						C	ARE	ER S	STA	475					((M
Year	Team	Lg	G	GS	Tack	Asst	Sacks	Yds	Int	Yds	Long	TD	PD	QBH	TFL	FF	FR
2015	SD	NFL	15	3	10	7	1.0	13.0	1	0	0	0	1	2	3	0	0
2016	SD	NFL	16	11	34	21	0.5	2.0	0	0	0	0	1	4	3	1	1
2017	LAC	NFL	5	3	6	6	0.0	0.0	0	0	0	0	1	0	0	0	0
Totals	;		G	GS	Tack	Asst	Sacks	Yds	Int	Yds	Long	TD	PD	QBH	TFL	FF	FR
Career			36	17	50	34	1.5	15.0	1	0	0	0	3	6	6	1	1
† = inc	ludes own	and op	poner	nt reco	veries												

#58 NIGEL HARRIS

2017: Has appeared in all five games, posting eight tackles (three solo)...Added three tackles on special teams with two of them coming on kickoff coverage and the other on punt coverage...at Denver (Sept. 11): Made his NFL debut, appearing on five defensive snaps and 17 special teams plays...Registered the first special teams tackle of his career on punt coverage...vs. Miami (Sept. 17): Appeared on 11 defensive plays...Played 17 snaps on special teams...vs. Kansas City (Sept. 24): Made the first start of his career, playing five defensive snaps and registering an assisted tackle... Contributed on 19 plays on special teams...vs. Philadelphia (Oct. 1): Posted a career-high four tackles (all assisted) on eight defensive plays...Appeared on 17 plays on special teams...at New York Giants (Oct. 8): Saw action on 25 snaps on special teams, posting two special teams tackles on kickoff coverage.

	N						20)1;		G/	M	E-	BY.	-G	AN	IE					V		1
				_			Sco	re									-						
Date	- 1	Wk	Oppon	ent	GS	Pts	Opp	Diff	ОΤ	Tot	Tack	Asst	Sacks	Yds	Stuff	Yds	Int	Yds	TD !	ОВН	TEL	EE EI	R P
0 <mark>9/17/</mark> 09/24/ 10/01/	2017 2017 2017 2017 2017	2 3 4	@Den Mia KC Phi @NYG	LLLW	MLB	21 17 10 24 27	24 19 24 26 22	-3 -2 -14 -2		0 3 1 4	0 2 1 3	0 1 0 1	0 0 0	0 0	0 0 0	0 0	0 0 0	0 0 0	0 0 0	0 0	0 0 0	0 0 0	0
,,	2027	_	Rec					Diff	οт	Tot	Tack	Asst	Sacks	Yds	Stuff	Yds	Int	Yds	TD	овн	TFL	FF FI	R F
Fota s			1-4 (5 G	P)	99			-	8	6	2	0		0	0	0	0	0	0			0
			1 1 1 1 1 1 1 1	1510		100	01318			4												_	
													ST/								V		1
	Tea	m	Lg	G	GS	Т	ack	Ass	st		cks	Yds	Int	Yds	Lo		TD	PD	Q	вн	TFL	FF	1
2017	LAC	m	Lg NFL	5	1		6	Ass	st 2	Sa	cks	Yds 0.0	Int 0	Yds 0	Lo	0	0	0		0	0	0	
Year 2017 Fotals	LAC	m			GS 1 GS				st 2	Sa	cks	Yds	Int	Yds	Lo	0				_		0 FF	1

#26 CASEY HAYWARD

2017: Has started all five games, totaling 16 tackles (12 solo), including a tackle for a loss, seven passes defensed and an 11-yard fumble recovery...Ranks third among Chargers defenders with 333 defensive snaps played...Along with Pittsburgh, part of one of only two secondaries to not allow more than 245 gross passing yards in a single game...at Denver (Sept. 11): Started at LCB, playing 65 of 69 possible defensive snaps and appearing on one special teams play...Registered four tackles (three solo), a pass defensed and a fumble recovery...Returned the recovery 11 yards after the ball was stripped from RB Jamaal Charles from ILB Korey Toomer...The return set up a 38-yard TD from QB Philip Rivers to WR Travis Benjamin on the following play... vs. Miami (Sept. 17): Was one of four Los Angeles defenders to appear on all 68 defensive plays after opening the game at LCB... Posted five tackles (three solo)...vs. Kansas City (Sept. 24): Appeared in his 70th career game, starting at LCB...Played all 53 snaps on defense, one of five Chargers to do so...Registered three tackles (two solo), including a tackle for a loss...vs. Philadelphia (Oct. 1): Registered a solo tackle and a career-high five passes defensed...Saw action on 77 defensive snaps after opening the game at LCB...Broke up two deep passes on a drive in the second quarter to help force a Philadelphia field goal...at New York Giants (Oct. 8): Started at LCB and appeared on all 70 defensive plays, joining fellow CB Trevor Williams, S Jahleel Addae and S Tre Boston as the only Los Angeles defenders to do so...Posted three solo tackles and a pass defensed.

F						20)1	7	G/	AN	IE-	BY	-G	ΑN	1E					Ü	5	(1)	1
						Sco	re																_
Date	W	Oppon	ent	GS	Pts	Opp	Diff	<u>OT</u>	Tot	Tack	Asst	Sacks	Yds	Stuff	Yds	Int	Yds	TD	OBH	TFL	EE	FR	P
09/11/20		@Den		LCB	21	24	-3		4	3	1	0	0	0	0	0	0	0	0	0	0	1	Ī
09/17/20		Mia		LCB	17	19	-2		5	3	2	0	0	0	0	0	0	0	0	0	0	0	
09/24/20		KC		LCB	10	24			3	2	1	0	0	1	2	0	0	0	0	1	0	0	
10/01/20		Phi		LCB	24	26	-2		1	1	0	0	0	0	0	0	0	0	0	0	0	0	
10/08/20	17 5	@NYG	W	LCB	27	22	5		3	3	0	0	0	0	0	0	0	0	0	0	0	0	
		Re	corc	i	Pts	Opp	Diff	ОТ	Tot	Tack	Asst	Sacks	Yds	Stuff	Yds	Int	Yds	TD	QBH	TFL	FF	FR	ı
Totals		1-4	(5 G	P)	99	115	-16	-	16	12	4	0	0	1	2	0	0	0	0	1	0	1	
F								C,	4R	EE	R.	STA	N T	5						Ü	F	()	
Year	Team	Lg	G	GS	5	Tack	A	sst	S	acks	Yds	Int	Yds	Lo	ng	TD	PD	-	QВН	TFL	. F	F	
	GB	NFL	16		7	35		13		0.0	0.0		8:	1	24	0	20		1	- 1	1	1	
	GB	NFL	3		1	5		3		0.0	0.0		(0	0	0		0	(기	0	
2014	GB	NFL	16	1	1	28	1	8		0.0	0.0	3	113	3	82t	1	7	1	1	- 2	2	0	

2012	GB	NFL	16	7	35	13	0.0	0.0	6	81	24	0	20	1	1	1	0
2013	GB	NFL	3	1	5	3	0.0	0.0	0	0	0	0	0	0	0	0	0
2014	GB	NFL	16	1	28	8	0.0	0.0	3	113	82t	1	7	1	2	0	2
2015	GB	NFL	16	11	55	8	0.0	0.0	0	0	0	0	7	1	3	0	0
2016	SD	NFL	16	14	50	7	0.0	0.0	7	102	31	1	20	0	1	0	0
2017	LAC	NFL	5	5	12	4	0.0	0.0	0	0	0	0	7	0	1	0	1
Totals			G	GS	Tack	Asst	Sacks	Yds	Int	Yds	Long	TD	PD	QBH	TFL	FF	FR
Career			72	39	185	43	0.0	0.0	16	296	82t	2	61	3	8	1	3
t = incl	udes owr	n and op	poner	nt reco	veries												

#54 MELVIN INGRAM

2017: Was named the AFC Defensive Player of the Month for his efforts in September: A conference-leading 5.5 sacks and 16 tackles (13 solo) in three games in the season's opening month...Has started all five contests, posting 30 tackles (23 solo), 7.5 sacks, 9.5 tackles for a loss, a forced fumble and a recovery...His 7.5 sacks are tops in the AFC, rank second in the NFL this season and are the most through five games in Chargers history...Has registered the most defensive snaps among Los Angeles pass rushers with 282...Part of a pass rush unit that is tied for third in the NFL with 17 sacks...at Denver (Sept. 11): Started at DE, playing 60 plays on defense...Posted four tackles (three solo) and 1.5 sacks...Registered the 1.5 sacks on back-to-back plays in the fourth quarter...Split the first with DE Joey Bosa, collapsing the pocket from both ends to bring down QB Trevor Siemian to force third-and-13...Followed up with a sack of Siemian on the next play, forcing a Denver field goal attempt that was missed by K Brandon McManus...vs. Miami (Sept. 17): Posted six tackles (four solo) and a sack after opening the game at DE...Appeared on 50 defensive plays and five on special teams...vs. Kansas City (Sept. 24): Became the ninth player to reach 30 sacks in a Chargers uniform after posting six solo tackles, including a career-high three sacks...Began his career day by beating T Mitchell Schwartz with a bull rush to get to QB Alex Smith for a two-yard loss in the second guarter...On the final play of the third guarter, lined just inside of Bosa, running a stunt with Bosa to slip around the offensive line as he brought down Smith for an 11-yard loss...Midway through the fourth quarter, sped past two offensive linemen to post a five-yard sack of Smith...vs. Philadelphia (Oct. 1): Appeared in his 65th career game, starting at DE and contributing on 67 plays on defense and six on special teams...Registered six tackles (four solo) and a tackle for a loss for the third consecutive game...at New York Giants (Oct. 8): Continued to harass opposing quarterbacks, sacking QB Eli Manning twice, including a strip-sack that he recovered to set up the game-winning TD pass from QB Philip Rivers to RB Melvin Gordon...On the play, slipped through two blockers to spin Manning to the ground, causing the ball to spin free...Dove into a pile of players to corral the loose ball for his first recovery of the season...Finished with a stat line of eight tackles (six solo), two sacks, three tackles for a loss, a forced fumble and the recovery...Saw action on 60 defensive snaps and two on special teams.

						20)1	7	G/	M	E-	BY-	-G	AN	1E						-	1
						Sco	re									-						
Date	Wk	Oppone	ent	GS	Pts	Opp	Diff	ОΤ	Tot	Tack	Asst	Sacks	Yds	Stuff	Yds	Int	Yds	TD	OBH	TEL	EE	FR
09/11/2017	1	@Den	L	RDE	21	24	-3		4	3	1	1.5	16	0	0	0	0	0	4	1	0	0
9/17/2017	2	Mia	L	RDE	17	19	-2		4	4	0	1	5	0	0	0	0	0	2	1	0	0
9/24/2017	3	KC	L	RDE	10	24	-14		6	6	0	3	18	0	0	0	0	0	3	3	0	0
10/01/2017	4	Phi	L	RDE	24	26	-2		4	3	1	0	0	0.5	0.5	0	0	0	1	1	0	0
10/08/2017	5	@NYG	w	RDE	27	22	5		6	4	2	2	25	1	2	0	0	0	2	2	1	1
		Rec	orc	1	Pts	Орр	Diff	ОТ	Tot	Tack	Asst	Sacks	Yds	Stuff	Yds	Int	Yds	TD	QBH	TFL	FF	FR
Fotals		1-4 (5 G	P١	99	115	-16	_	24	20	4	7.5	64	1.5	2.5	0	0	0	12	8	1	1

						C	ARE	ER S	T/	ATS					V		
Year	Team	Lg	G	GS	Tack	Asst	Sacks	Yds	Int	Yds	Long	TD	PD	QBH	TFL	FF	FR
2012	SD	NFL	16	2	16	13	1.0	6.0	0	0	0	0	5	3	4	1	C
2013	SD	NFL	4	1	4	4	1.0	0.0	0	0	0	0	0	1	1	1	C
2014	SD	NFL	9	9	21	8	4.0	31.0	0	0	0	0	1	7	5	2	1
2015	SD	NFL	16	16	52	13	10.5	73.5	0	0	0	0	6	20	14	3	1
2016	SD	NFL	16	16	46	14	8.0	62.0	0	0	0	0	5	19	10	4	C
2017	LAC	NFL	5	5	20	4	7.5	64.0	0	0	0	0	0	12	8	1	1
Totals	;		G	GS	Tack	Asst	Sacks	Yds	Int	Yds	Long	TD	PD	QBH	TFL	FF	FR
Career			66	49	159	56	32.0	236.5	0	0	-	0	17	62	42	12	3
t = inc	ludes own	and or	none	nt rec	overies												

PLAYER CAPSULES (DEFENSE





#20 DESMOND KING

2017: Has appeared in all five games this season, starting two of them as the third CB...Registered 13 tackles (11 solo), including two tackles for a loss...Broke up two passes, including one that resulted in an interception by S Adrian Phillips...at Denver (Sept. 11): Made his NFL debut, appearing on three defensive snaps and nine special teams plays...Posted a pass defensed by helping break up a pass from QB Trevor Siemian intended for WR Bennie Fowler III that ended up being break up by S Adrian Phillips...vs. Miami (Sept. 17): Started the first game of his career as the nickel CB, playing 56 defensive snaps, as well as 13 on special teams...Registered five tackles (four solo), including a tackle for a loss...Dropped WR Jarvis Landry for a seven-yard loss on an end-around run in the first quarter...vs. Kansas City (Sept. 24): Started as the nickel CB, seeing action on 33 defensive snaps...Posted three solo tackles and a tackle for a loss...Contributed on seven special teams plays, registering one special teams tackle on kickoff coverage...vs. Philadelphia (Oct. 1): Registered three solo tackles and a pass defensed...Appeared on 62 defensive plays and one on special teams...at New York Giants (Oct. 8): Saw action on 48 defensive snaps and 12 on special teams...Totaled two tackles (one solo).

						20	01	7	G/	4N	IE-	BY	-G	AN	ΛE					0	-	()	1
<u>Date</u>	Wk	Oppone	ent	GS	Pts	Opp	_	от	Tot	Tack	Asst	Sacks	Yds	Stuff	Yds	Int	Yds	TD	овн	TFL	FF I	FRI	PD
09/11/2017 09/17/2017 09/24/2017	1 2 3	@Den Mia KC	L L	CB CB	21 17 10	24 19 24	-3 -2 -14		0 5 3	0 4 3	0 1 0	0 0 0	0	0 1 0.5	0 7 0.5	0 0 0	0 0 0	0	0	0 1 1	0 0 0	0	1 0 0
10/01/2017 10/08/2017		Phi @NYG Rec	W Ord	_	24 27 Pts	22	5	от	3 2 Tot	3 1 Tack	0 1 Asst	0 0 Sacks	0 0 Yds	0 0 Stuff	0 0 Yds	0 0	0 0 Yds	0 0 TD	0 0 OBH		0	0 0 FR	1 0 PD
Totals		1-4 (G G	P)	99					11	2	0					0	0	0		0	0	2

	M					C	AREI	ER :	ST	AT?	5				V		
Year	Team	Lg	G	GS	Tack	Asst	Sacks	Yds	Int	Yds	Long	TD	PD	QВН	TFL	FF	FR
2017	LAC	NFL	5	2	11	2	0.0	0.0	0	0	0	0	2	0	2	0	0
Totals			G	GS	Tack	Asst	Sacks	Yds	Int	Yds	Long	TD	PD	QBH	TFL	FF	FR
Career			5	2	11	2	0.0	0.0	0	0	-	0	2	0	2	0	0

^{† =} includes own and opponent recoveries

#94 COREY LIUGET

2017: Has started all five games this season, posting 14 tackles (nine solo), including a tackle for a loss...Posted three passes defensed and forced fumble...at Denver (Sept. 11): Opened the game at DT, registering three tackles (one solo) on 48 snaps on defense and five on special teams...vs. Miami (Sept. 17): Made his 90th straight regular-season start...Appeared on 32 plays on defense, posting a solo tackle and a pass defensed...Contributed on five special teams plays...vs. Kansas City (Sept. 24): Played 20 defensive snaps after starting at DT...Added five plays on special teams...Made three tackles (two solo)...Forced a fumble of RB Charcandrick West early in the fourth quarter on third down that forced a Kansas City punt...vs. Philadelphia (Oct. 1): Registered a season-high four tackles (three solo)...Opened the game at DT...Contributed on 50 defensive plays and five on special teams....at New York Giants (Oct. 8): Started at DT, seeing action on 45 plays on defense and two on special teams...Posted three tackles (two solo) and two passes defensed...Tipped a pass at the line of scrimmage late in the fourth quarter that ended up in the hands of S Tre Boston for an INT, sealing the victory.

						20	01	7	G	4 <i>N</i>	IE-	BY	- G	A٨	ΛE					ı	F	7	
						Sco	re									-							_
Date	Wk	Oppone	ent	GS	Pts	Opp	Diff	от	Tot	Tack	Asst	Sacks	Yds	Stuff	Yds	Int	Yds	TD	ОВН	TEL	EE	ΕR	PD
09/11/2017	ı	@Den	L	DT	21	24	-3		0	0	0	0	0	0			0	0			0	0	0
09/17/2017		Mia		DT	17	19	-2		2	1	1	0	0	0			0	0				0	0
09/24/2017	3	KC	L	DT	10		-14		2	2	0	0	0	0		0	0	0	0	0	1	0	0
10/01/2017	1	Phi	L	DT	24	26			3	3	0	0	0	0	0	0	0	0	1	0	0	0	0
10/08/2017	5	@NYG	w	DT	27	22	5		2	1	1	0	0	0	0	0	0	0	0	0	0	0	2
		Rec	ord	1	Pts	Opp	Diff	ОТ	Tot	Tack	Asst	Sacks	Yds	Stuff	Yds	Int	Yds	TD	QBH	TFL	FF	FR	PD
Totals		1-4 (5 G	P)	99	115	-16	-	9	7	2	0	0	0	0	0	0	0	1	0	1	0	2

F						C	AREI	ER S	T/	\TS					V		N
Year	Team	Lg	G	GS	Tack	Asst	Sacks	Yds	Int	Yds	Long	TD	PD	QBH	TFL	FF	FR
2011	SD	NFL	15	13	14	5	1.0	3.0	0	0	0	0	2	1	3	1	1
2012	SD	NFL	16	16	36	15	7.0	56.0	0	0	0	0	9	10	11	1	1
2013	SD	NFL	16	16	32	10	5.5	36.5	0	0	0	0	2	13	7	1	0
2014	SD	NFL	16	16	45	12	4.5	29.5	0	0	0	0	2	9	13	2	2
2015	SD	NFL	11	11	28	6	3.0	14.0	0	0	0	0	0	4	5	0	0
2016	SD	NFL	16	16	28	8	0.0	0.0	0	0	0	0	3	7	10	0	1
2017	LAC	NFL	5	5	7	2	0.0	0.0	0	0	0	0	2	1	0	1	0
Totals			G	GS	Tack	Asst	Sacks	Yds	Int	Yds	Long	TD	PD	QBH	TFL	FF	FR
Career			95	93	190	58	21.0	139.0	0	0	-	0	20	45	49	6	5
† = inc	ludes owr	and op	pone	nt rec	overies												

^{#40} CHRIS MCCAIN

19

2017: Has played in all five games, posting 10 tackles (eight solo), including four tackles for a loss... With three sacks, has already more than doubled his career total coming into the season...Part of a pass rush unit that is tied for third in the NFL with 17 sacks...at Denver (Sept. 11): Posted his first sack of the season, appearing on 20 defensive plays and four on special teams...Totaled two solo tackles...Registered his 10-yard sack on one of the final plays of the first half, speeding past T Menelik Watson to take down QB Trevor Siemian...vs. Miami (Sept. 17): Registered his second sack in as many weeks, a zero-yard takedown of QB Jay Cutler on third down in the fourth quarter to force a Miami field goal...Beat T Laremy Tunsil to flush Cutler to his right before chasing down the quarterback along the sideline...Totaled two tackles (one solo) on 18 defensive plays...vs. Kansas City (Sept. 24): For the third time in as many games, registered a sack...Powered through the heart of the Kansas City offensive line to drop OB Alex Smith in the second guarter on third down for a

nine-yard loss...It marked the fifth sack of his career...Posted two solo tackles and two tackles for a loss...Saw action on 15 plays on defense and seven on special teams...vs. Philadelphia (Oct. 1): Posted his fourth tackle for a loss on the season, tying a career high...Totaled three tackles (two solo) while playing on 20 defensive snaps and two on special teams...at New York Giants (Oct. 8): Registered a solo tackle on 11 defensive snaps and eight on special teams.

2017 GAME-BY-GAME

						Sco	re																
Date	Wk	Oppon	ent	GS	Pts	Opp	Diff	OT	Tot	Tack	Asst	Sacks	Yds	Stuff	Yds	Int	Yds	TD	ОВН	TFL	EE .	ER	PD
09/11/20	17 1	@Den	L		21	24	-3		2	2	0	1	10	0	0	0	0	0	1	1	0	0	- (
09/17/20	17 2	Mia	L		17	19	-2		2	1	1	1	0	0	0	0	0	0	1	0	0	0	(
09/24/20	17 3	KC	L		10	24	-14		2	2	0	1	9	1	4	0	0	0	1	2	0	0	(
10/01/20	174	Phi	L		24	26	-2		2	2	0	0	0	0.5	1.5	0	0	0	0	1	0	0	-
10/08/20	17 5	@NYG	w		27	22	5		1	1	0	0	0	0	0	0	0	0	0	0	0	0	(
		Re	cord		Pts	Opp	Diff	ΟТ	Tot	Tack	Asst	Sacks	Yds	Stuff	Yds	Int	Yds	TD	QBH	TFL	FF	FR	PI
Totals				22	99	115	16		9	8	- 1	3	19	1.5	5.5	0	0	0	3	4	0	0	-
I ULA S	Record Is 1-4 (5 GP		-)	99	113	-10		9	_ 0	1		19	1.5	3.3	- 0	- 01	- 0		-41	- 01	- 01	_	
								C	AF	REE		STA	A T	'5						į	5	()	
Year		Lg	G	G	s	Tack		C/	AF	Eacks	Yds	ST/	Yd:	'5	ong	TD	PD		QВН	TFL	<i>F</i>	FF	
Year 2014	Mia	Lg NFL	G	G	S			C	AF	acks	Yds 9.0	ST/	Yd:	'5						TFL		()	
Year 2014 2015	Mia Mia	Lg NFL NFL	G	G	s 0 0			C/	AF	1.0 1.0	Yds 9.0 7.0	ST/	Yd:	'5	ong	TD	PD			TFL	<i>F</i>	FF	
Year 2014 12015 12016	Mia	Lg NFL	G	G	S			C/	AF	acks	Yds 9.0	ST/	Yd:	'5	ong	TD	PD			TFL		FF	

^{† =} includes own and opponent recoveries

#92 BRANDON MEBANE

2017: Has started all five contests...Totaled 23 tackles (13 solo)...Surpassed 400 career tackles and 145 career games played in the first quarter of the season...at Denver (Sept. 11): Started at NT, appearing on 46 defensive plays and five on special teams...Registered six tackles (four solo)... vs. Miami (Sept. 17): Posted an assisted tackle and played 35 snaps on defense after opening the game at NT...vs. Kansas City (Sept. 24): Started at NT, totaling five tackles (three solo) on 35 defensive snaps...vs. Philadelphia (Oct. 1): Posted six tackles (three solo), reaching 400 career tackles...Started at NT, seeing action on 48 defensive plays...lt marked his 145th career game played... at New York Giants (Oct. 8): Participated on 35 defensive snaps after starting at NT...Totaled five tackles (three solo) and a tackle for a loss.

	1					20	01	7	G	AN	IE-	BY	-G	AN	ΛE					6	1	()	1
<u> </u>	٧					Sco	re									-							
Date	Wk	Oppone	ent	GS	Pts		_	от	Tot	Tack	Asst	Sacks	Yds	Stuff	Yds	Int	Yds	TD	QBH	TFL	FE	FR	P
09/11/2017	1	@Den	L	NT	21	24	-3		5	3	2	0	0	0	0	0	0	0	0	0	0	0	٦
09/17/2017		Mia	lι	NT	17	19	-2		0	0	0	0	0	0	0	o	0	0	0	0	o	0	ı
09/24/2017	3	KC	L	NT	10		-14		1	0	1	0	0	0	0	0	0	0	0	0	0	0	l
10/01/2017	4	Phi	L	NT	24	26	-2		4	2	2	0	0	0.5	0.5	0	0	0	1	0	0	0	ı
10/08/2017	5	@NYG	w	NT	27	22	5		3	2	1	0	0	0.5	1	0	0	0	0	1	0	0	ı
		Rec	ord		Pts	Орр	Diff	от	Tot	Tack	Asst	Sacks	Yds	Stuff	Yds	Int	Yds	TD	QBH	TFL	FF	FR	Ī
Totals		1-4 (s GI	D١	99	115	-16	_	13	7	6	0	0	1	1.5	0	0	0	1	1	0	0	Г

F						CA	REE	R S	TA	TS					P		
Year	Team	Lg	G	GS	Tack	Asst	Sacks	Yds	Int	Yds	Long	TD	PD	QBH	TFL	FF	FR
2007	Sea	NFL	16	10	23	6	2.0	11.0	0	0	0	0	0	2	-	0	2
2008	Sea	NFL	16	16	29	10	5.5	24.0	0	0	0	0	1	18	9	2	0
2009	Sea	NFL	15	15	41	8	1.5	9.5	0	0	0	0	0	6	8	0	0
2010	Sea	NFL	12	12	19	12	1.0	7.0	0	0	0	0	2	1	7	0	o
2011	Sea	NFL	16	16	40	16	0.0	0.0	0	0	0	0	1	4	7	0	o
2012	Sea	NFL	16	16	31	25	3.0	22.0	0	0	0	0	3	5	4	0	1
2013	Sea	NFL	16	16	21	24	0.0	0.0	0	0	0	0	1	6	6	0	1
2014	Sea	NFL	9	9	11	9	1.0	9.0	o	0	0	0	ol	2	5	0	ol
2015	Sea	NFL	15	15	14	10	1.5	12.5	0	0	0	0	0	5	2	0	o
2016	SD	NFL	10	10	17	4	1.0	10.0	1	5	5	0	1	3	4	0	ol
2017	LAC	NFL	5	5	7	6	0.0	0.0	0	0	0	0	0	1	1	0	0
Totals	5		G	GS	Tack	Asst	Sacks	Yds	Int	Yds	Long	TD	PD	QBH	TFL	FF	FR
Career			146	140	253	130	16.5	105.0	1	5	5	0	9	53	53*	2	4

^{* =} totals incomplete

† = includes own and opponent recoveries

#95 TENNY PALEPOI

2017: Has appeared in four games after missing the first due to a suspension...Registered 10 tackles (eight solo), including three tackles for a loss...vs. Miami (Sept. 17): Made his season debut, posting three solo tackles and a tackle for a loss on 25 defensive snaps...lt marked his 30th career game played...Contributed on 13 special teams plays...vs. Kansas City (Sept. 24): Appeared on 10 plays on defense and 12 on special teams...vs. Philadelphia (Oct. 1): Tied a career high with five tackles (four solo), including two tackles for a loss...Contributed on 17 defensive snaps and 13 on special teams...at New York Giants (Oct. 8): Saw action on 11 defensive plays and seven on special teams, posting two tackles (one solo).

						20	01	7	G	41/	IE-	BY	-G	A٨	ΛE					0	5	7	1
						Sco	re									-							
Date	Wk	Oppone	ent	GS	Pts	Opp	Diff	OT	Tot	Tack	Asst	Sacks	Yds	Stuff	Yds	Int	Yds	TD	OBH	TFL.	EE.	FR	PD
09/17/2017 09/24/2017 10/01/2017 10/08/2017	3 4	Mia KC Phi @NYG	LLW		17 10 24 27	19 24 26 22	-2 -14 -2 5		3 0 4 0	3 0 4 0	0 0 0	0 0 0	0	1 0 1	1 0 4	0 0 0	0 0	0	0 0 0	1 0 2 0	0 0	0 0 0	0 0
		Rec	ord		Pts	Opp	Diff	от	Tot	Tack	Asst	Sacks	Yds	Stuff	Yds	Int	Yds	TD	овн	TFL	FF	FR	PD
Totals		1-3 (4	1 GI	?)	78				7	7	0	0	0									0	
	1							C	Al	REI	ER	ST	A 7	5							6	1	1

the Kansas City offensive line to drop QB Alex Smith in the second quarter on third down for a

OAKLAND RAIDERS WEEK 6

GAME RELEASE 19

#31 ADRIAN PHILLIPS

2017: Has played in all five contests...Participated on a team-high 110 special teams plays, registering three special teams tackles...Intercepted a pass and has posted 10 tackles (nine solo) on defense...at Denver (Sept. 11): Saw action as a reserve on eight defensive snaps and a team-high 22 on special teams...Intercepted QB Trevor Siemian with a four-yard return in the fourth quarter that bounced off of CB Desmond King and WR Bennie Fowler III...Added a special teams tackle on punt coverage...vs. Miami (Sept. 17): Played on six snaps on defense, posting a solo tackle...Contributed on 22 plays on special teams, tied for the most on Los Angeles with fellow S Dexter McCoil...vs. Kansas City (Sept. 24): Posted a solo tackle as a reserve, seeing time on eight defensive snaps along with a team-high 24 snaps on special teams...vs. Philadelphia (Oct. 1): Appeared in the 30th game of his career...Registered a special teams tackle on punt coverage, his second of the season... Played 14 snaps on defense and a team-high 23 on special teams...at New York Giants (Oct. 8): Tied a career high with eight tackles (seven solo) on 53 defensive snaps...Contributed on 19 plays on special teams, registering his third special teams tackle of the season on punt coverage.

						20	01	7	G	41	IE-	BY	-G	AN	ЛE					O	5	1)	1
						Sco	re									_							
Date	Wk	Oppone	ent	GS	Pts	Орр	Diff	от	Tot	Tack	Asst	Sacks	Yds	Stuff	Yds	Int	Yds	TD	QBH	TFL	FF	FR	PD
09/11/2017	1	@Den	L		21	24	-3		0	0	0	0	0	0	0	1	4	0	0	0	0	0	1
09/17/2017	2	Mia	lι		17	19	-2		1	1	l o	0	0	0	0	0	0	0	0	0	l ol	o	0
09/24/2017	3	KC	L		10	24	-14		2	2	0	0	0	0	0	0	0	0	0	0	lol	0	0
10/01/2017	4	Phi	lι		24	26	-2		0	0	l o	0	0	0	0	0	0	0	1	0	0	ol	0
10/08/2017	5	@NYG	w		27		5		7	7	Ιò	l o	Ó	Ó	Ó	Ó	Ó	Ó	0	Ó	Ö	ol	Ó
		Rec	ord		Pts	Орр	Diff	ΟТ	Tot	Tack	Asst	Sacks	Yds	Stuff	Yds	Int	Yds	TD	QBH	TFL	FF	FR	PD
Totals		1-4 (5 GI	P)	99	115	-16		10	10	0	0	0	0	0	1	4	0	1	0	0	0	1

						C	ARE	ER S	5T <i>I</i>	ATS					V		
Year	Team	Lg	G	GS	Tack	Asst	Sacks	Yds	Int	Yds	Long	TD	PD	QBH	TFL	FF	FR
2014	SD	NFL	3	0	0	1	0.0	0.0	0	0	0	0	0	0	0	0	0
2015	SD	NFL	9	2	9	7	0.0	0.0	1	39	39	0	1	0	1	0	0
2016	SD	NFL	14	6	24	11	0.0	0.0	1	22	22	0	3	1	1	0	0
2017	LAC	NFL	5	0	10	0	0.0	0.0	1	4	4	0	1	1	0	0	0
Totals			G	GS	Tack	Asst	Sacks	Yds	Int	Yds	Long	TD	PD	QBH	TFL	FF	FR
Career			31	8	43	19	0.0	0.0	3	65	39	0	5	2	2	0	0
† = inc	ludes own	and op	poner	nt reco	veries												

#93 DARIUS PHILON

2017: Has played in all five games this season, posting 14 tackles (11 solo), two sacks and four tackles for a loss...at Denver (Sept. 11): Registered an assisted tackle on 13 defensive plays... Appeared on 10 special teams snaps...vs. Miami (Sept. 17): Saw action as a reserve on 36 plays on defense and 11 on special teams...Posted three solo tackles and a tackle for a loss...vs. Kansas City (Sept. 24): Appeared on 33 defensive plays, totaling four tackles (two solo)...Contributed on five special teams plays...**vs. Philadelphia (Oct. 1):** Posted the first sack of his career, taking down QB Carson Wentz for a two-vard loss...Chased Wentz down as he rolled right after DE Chris McCain forced him to step up in the pocket...Participated on 29 defensive snaps and six on special teams... at New York Giants (Oct. 8): Registered a sack in his second consecutive game, dropping QB Eli Manning for an 11-yard loss on third down to force a New York punt midway through the fourth quarter...Finished with a career-high five solo tackles, the sack and two tackles for a loss.

	1					20	01	7	G	AN	IE-	BY	-G	AN	ΛE					0	5	17	
						Sco	re						de contrato			_					OM/ORES		
Date	Wk	Oppone	ent	GS	Pts	Opp	Diff	ΟТ	Tot	Tack	Asst	Sacks	Yds	Stuff	Yds	Int	Yds	TD	ОВН	TEL.	EE	FR	Р
09/11/2017	1	@Den	L		21	24	-3		1	0	1	0	0	0	0	0	0	0	1	0	0	0	_
09/17/2017	2	Mia	L		17	19	-2		3	3	0	0	0	0.5	1	0	0	0	0	1	0	o	
09/24/2017	3	KC	L		10	24	-14		2	1	1	0	0	0	0	0	0	0	0	0	0	0	
10/01/2017	4	Phi	L		24	26	-2		1	1	0	1	2	0	0	0	0	0	1	1	0	0	
10/08/2017	5	@NYG	w		27	22	5		5	3	2	1	11	0	0	0	0	0	1	2	0	0	
		Rec	ord	1	Pts	Орр	Diff	ΟТ	Tot	Tack	Asst	Sacks	Yds	Stuff	Yds	Int	Yds	TD	QBH	TFL	FF	FR	P
Totals		1-4 (5 GI	P)	99	115	-16	-	12	8	4	2	13	0.5	1	0	0	0	3	4	0	0	

						C	ARE	ER S	STA	ATS	5				V		1
Year	Team	Lg	G	GS	Tack	Asst	Sacks	Yds	Int	Yds	Long	TD	PD	QBH	TFL	FF	FR
2015	SD	NFL	8	0	4	1	0.0	0.0	0	0	0	0	1	2	2	0	0
2016	SD	NFL	14	2	7	4	1.0	0.0	0	0	0	0	0	2	0	0	0
2017	LAC	NFL	5	0	8	4	2.0	13.0	0	0	0	0	0	3	4	0	0
Totals	;		G	GS	Tack	Asst	Sacks	Yds	Int	Yds	Long	TD	PD	QBH	TFL	FF	FR
Career			27	2	19	9	3.0	13.0	0	0	-	0	1	7	6	0	0

#50 HAYES PULLARD

2017: Was claimed off waivers from Jacksonville on Sept. 4...Has already set a career high with 29 tackles (21 solo)...Appeared in four games with two starts, missing one due to injury...at Denver (Sept. 11): Posted seven tackles (four solo) on 32 defensive snaps in his Chargers debut...vs. Miami (Sept. 17): Made his first start in a Chargers uniform, and third of his career, as the MIKE linebacker...Registered eight tackles (five solo) on 42 defensive snaps, the most among Chargers linebackers...Contributed on 11 special teams plays with two special teams tackles, including one that pinned Miami inside its own 20...vs. Kansas City (Sept. 24): Inactive (knee)...vs. Philadelphia (Oct. 1): Returned from injury to appear on 49 defensive plays and seven on special teams...Posted five solo tackles...at New York Giants (Oct. 8): Started as the MIKE linebacker, seeing action on 51 defensive snaps...Led the team with a career-high nine tackles (seven solo).

2017 GAME-BY-GA Wk Opponent GS 24 19 26 22 MLB w MLB Pts Opp Diff OT Tot Tack

F						C	AREE	R S	ST/	ATS					(1
Year	Team	Lg	G	GS	Tack	Asst	Sacks	Yds	Int	Yds	Long	TD	PD	QВН	TFL	FF	FR
2015	Jax	NFL	8	2	13	6	0.0	0.0	0	0	0	0	0	1	1	0	0
2016	Jax	NFL	16	0	3	2	0.0	0.0	0	0	0	0	0	0	0	0	0
2017	LAC	NFL	4	2	20	9	0.0	0.0	0	0	0	0	0	0	1	0	0
Totals			G	GS	Tack	Asst	Sacks	Yds	Int	Yds	Long	TD	PD	QBH	TFL	FF	FR
Career			28	4	36	17	0.0	0.0	0	0	-	0	0	1	2	0	0
† = incl	udes own	and op	pone	nt reco	veries												

#71 DAMION SQUARE

2017: Has appeared in all five games...Totaled 13 tackles (five solo) and a pass defensed...at Denver (Sept. 11): Registered an assisted tackle on 23 defensive snaps while contributing on five special teams plays...vs. Miami (Sept. 17): Saw action as a reserve on 23 defensive snaps, posting two assisted tackles...Appeared on five plays on special teams...vs. Kansas City (Sept. 24): Played on 14 defensive plays and five on special teams in the 30th game of his career...Posted two tackles (one solo)...Batted down a pass from OB Alex Smith at the line of scrimmage intended for WR Albert Wilson for a pass defensed...vs. Philadelphia (Oct. 1): Set a season high with four tackles (two solo)...Appeared on 29 plays on defense and six on special teams...at New York Giants (Oct. 8): Posted his second straight game with four tackles (two solo)...Saw action on 24 defensive snaps and two on special teams.

					Sco	re	Т							_					
Date	Wk	Oppone	nt GS	Pts		_	от т	ot Tack	Asst	Sacks	Yds	Stuff	Yds	Int	Yds T	D QBH	TFL I	F FR	F
09/11/201	7 1	@Den	L	21	24	-3		0 0	0	0	0	0	0	0	0	0 0	0	0 0	
09/17/2013	7 2	Mia	L CB	17	19	-2		5 4	1	0	0	1	7	0	0	0 0	1	0 0)
09/24/2013	7 3	KC	L CB	10	24	-14		3 3	0	0	0	0.5	0.5	0	0	0 0	1	0 0	
10/01/201		Phi	L	24	26	-2		3 3	0	0	0	0	0	0	0	0 0	0	0 0)
10/08/2017	7 5	@NYG	w	27	22	5		2 1	1	0	0	0	0	0	0	0 0	0	0 0	ıL
		Reco	rd	Pts	Opp	Diff	от т	ot Tack	Asst	Sacks	Yds	Stuff	Yds	Int	Yds T	D QBH	TFL	FF FR	t
Totals		1-4 (5	GP)	99	115	-16	-1	13 11	2	0	0	1.5	7.5	0	0	0 0	2	0 0	ol I
							CA	REE	ER.	ST	AT	S					1	-	11
~	V																V		
	am	Lg		is	Tack		sst	Sacks	Yds	Int	Yd		ng	TD	PD	QВН	TFL	FF	
2013 Ph	i	NFL	10	i s	Tack 4			Sacks 0.0	Yds 0.0	Int 0	Yd		ng 0	TD	PD 1	QBH	TFL 1	FF 0	
2013 Ph 2015 SE	i)	NFL NFL	10 6	_	Tack 4 5			Sacks 0.0 0.0	Yds 0.0 0.0	Int 0 0	Yd	s Lo	-	TD 0 0	PD 1 0	QBH 0 2	TFL 1	FF 0 0	
2013 Ph	i)	NFL	10	_	Tack 4 5 8			Sacks 0.0	Yds 0.0	Int 0 0	Yd	s Lo	-	TD 0 0 0	PD 1 0 0	QBH 0 2 4	1 0 4	FF 0 0 0	

#56 KOREY TOOMER

2017: Has appeared in four games, starting two as the MIKE linebacker...Forced a fumble and posted two passes defensed...Registered 18 tackles (seven solo)...at Denver (Sept. 11): Started as the MIKE linebacker, appearing on 27 defensive snaps and eight on special teams...Totaled seven tackles (four solo), a pass defensed and forced a fumble...Knocked the ball free from RB Jamaal Charles in the fourth quarter, which was recovered by CB Casey Hayward...vs. Miami (Sept. 17): Saw action on 12 plays on defense as a reserve, posting three assisted tackles...vs. Kansas City (Sept. 24): Posted eight tackles (three solo) on 42 defensive plays...Registered his second pass defensed of the season by knocking a pass from QB Alex Smith away from WR Tyreek Hill...vs. Philadelphia (Oct. 1): Registered the 35th game played and 10th start of his career, opening the game as the MIKE linebacker...Saw action on 16 defensive plays and eight on special teams...at New York Giants (Oct. 8): Inactive (healthy scratch).



PLAYER CAPSULES (DEFENSE



#24 TREVOR WILLIAMS

2017: Has appeared in all five games, starting four...Totaled 21 tackles (16 solo), including a tackle for a loss...Has registered three passes defensed as well as two tackles on special teams...Along with Pittsburgh, part of one of only two secondaries to not allow more than 245 gross passing yards in a single game...at Denver (Sept. 11): As a reserve, appeared on 40 snaps on defense and 20 on special teams...Posted two tackles (one solo)...**vs. Miami (Sept. 17):** Made his first start of the season at RCB in place of an injured CB Jason Verrett, registering five tackles (three solo), including a tackle for a loss...Appeared on all 68 defensive plays, one of four Los Angeles defenders to do so...Broke up a pair of passes from QB Jay Cutler...Posted the first pass defensed on a deep ball down the left sideline intended for WR DeVante Parker...Broke up his second pass by knocking away a first-and-goal pass to Parker in the end zone, helping force an eventual Miami field goal... Contributed on 18 plays on special teams and posted a special teams tackle on kickoff coverage, forcing the Dolphins to start from inside their own 20...vs. Kansas City (Sept. 24): Started his second consecutive game at RCB, playing all 53 defensive plays and 12 on special teams...Registered four tackles (two solo)...vs. Philadelphia (Oct. 1): Started at RCB, totaling seven solo tackles and a pass defensed...Broke up a third down pass intended for WR Torrey Smith in the end zone, forcing a Philadelphia field goal...Appeared on 77 plays on defense and 10 on special teams...at New York Giants (Oct. 8): Started at RCB and appeared on all 70 defensive plays, joining fellow CB Casey Hayward, S Jahleel Addae and S Tre Boston as the only Los Angeles defenders to do so...Registered three solo tackles.

	N						20)1	7	G/	M	E-	BY	-G	AN	1E							N
							Sco	re									-						
Date	,	Wk	Oppon	ent	GS	Pts	Орр	Diff	ОТ	Tot	Tack	Asst	Sacks	Yds	Stuff	Yds	Int	Yds	TD	QBH	TFL	EE E	R P
09/11/ 09/17/ 09/24/	2017 2017	2	@Den Mia KC	L	RCB RCB RCB	21 17 10	24 19 24 26	-3 -2 -14 -2		2 5 4 7	1 3 2	1 2 2	0 0 0	0 0	0 0 0	0 0	0 0	0 0 0	0 0 0	0 0 0	0 1 0	0 0 0	0 0 0
10/01/ 10/08/			Phi @NYG Red		RCB	24 27 Pts	26 22 Opp	5	ОТ	3	7 Tack	ō	Sacks	ō	ō	ō	ō	ō	ō	0 QBH	ō	0	0
Totals			1-4 (5 G	P)	99			-	21	16				0			0	0	0	1	0	0
Year	Tea		Lg	G	GS		Tack		C/		EE	R	ST/	Yds		na	TD	PD		овн	Į,	FI	N
7 ear 2016	SD		NFL	12		_	25	A:	5	58	0.0	0.0	0	T CIS		0	0	5	Η,	О	2		0
2016	LAC		NFL	5			16		5		0.0	0.0				0	0	3		0	1		ő
Totals	,		,	G	GS		Tack	A:	sst	Sa	icks	Yds	Int	Yds	Lo	ng	TD	PD		двн	TFL	FI	F I
				17	_	9	41		10		0.0	0.0	0	- (a i	-	0	8		- 0	3		0



#13 KEENAN ALLEN

2017: Has started all five games since returning from a knee injury that kept him out of the last 15 games of the 2016 season...With 28 receptions for 401 yards (14.3 avg.) and a TD, is one of six players to post 3,000-plus receiving yards in less than 50 games played since he entered the league in 2013...Posted two 100-yard games...According to STATS, his 163 yards after catch ranks sixth in the NFL this season and No. 1 among non-running backs...at Denver (Sept. 11): Returned from a knee injury that kept him out of 15 games in 2016 to start at WR and play 53 offensive snaps.. Hauled in five passes for 35 yards (7.0 avg.) and a TD, the 17th of his career...Caught a five-yard TD in the middle of the end zone with just over eight minutes to play...vs. Miami (Sept. 17): Posted 100 yards on a team-high nine receptions (11.1 avg.), his first 100-yard game of the season and the 12th of his career...Started at WR, appearing on 49 offensive plays and contributing one on defense at the end of the first half...vs. Kansas City (Sept. 24): Started the 40th game of his career at WR and appeared in 61 plays on offense, posting 61 yards on five catches (12.2 avg.)...vs. Philadelphia (Oct. 1): Started at WR and played 49 snaps...Totaled a season-high 138 yards on five receptions (27.6 avg.), including a career-long 50-yard catch midway through the fourth quarter... It was the third-most receiving yards in a single game in his career, and the first time he registered more than 115 yards on less than eight receptions...It was the 13th 100-yard game of his career and the first to come on less than six receptions...Marked the fifth game of his career with 130plus yards...Made his career-long 50-yard grab on third down on a deep in-route, hauling a 15-yard pass and adding an extra 35 yards to put the Chargers on the Philadelphia 11 yard line...at New York Giants (Oct. 8): Started at WR, hauling in a team-high 67 receiving yards on four receptions (16.8 avg.)...Appeared on 71 offensive snaps...Surpassed 3,000 career receiving yards, becoming the 16th Charger pass catcher to reach that threshold...Marked the 22nd game of his career with 60-plus receiving yards.

F						2	201	1.7	G	AM	E-l	BY	'- G	A	M	E				P	
				_			Sco	re						_	_						
Date		Wk	Oppone	ent	GS	Pts	Opp	Diff	ОТ	Target	Rec	Yds	Ava	La	TD	1st	1st%	25+	YAC	Y@C	YAC/R
09/11/2	017	1	@Den		WR	21	24	-3		10	5	35	7.0	9	1	3	60.0	0	-1	7.2	-0.2
09/17/2	2017		Mia		WR	17	19	-2		10	9	100	11.1	24	0	6	66.7	0	46	6.0	5.1
09/24/2			KC	L	WR WR	10	24	-14		9 11	5 5	61	12.2 27.6	17 50	0	5	100.0	0 2	22	7.8	4.4
10/01/2			Phi @NYG		WR	24	26 22	-2 5		12	5	138 67	16.8	18	0	4	100.0	2	96 9	8.4 14.5	19.2 2.3
10/00/2	.017		Rec			Pts	Opp	Diff				Yds	Avg		TD	1st	1st%	25+	YAC	Y@C	YAC/R
				.010											10						
Totals			1-4 (5 GI	P)	99	115	-16		52	28	401	14.3	50	1	23	82.1	2	172	8.2	6.1
Totals			1-4 (5 GI	P)	99	115	1000		REE	1075				1	23	82.1		1/2	8.2	6.1
Totals	Team	1	1-4 (5 GI		99 6 S	Att	1000	ΑF	REE	R S				Yds		82.1	Lg	1/2	P	
Year 2013	SD	1	Lg	G		SS	Att 0	C,	A F	REE Avg	R S	TD	AT Rec	'5	1046		Avg	Lg		P	ScrimYds 1046
Year 2013 2014	SD SD	1	Lg NFL NFL	G 15 14		SS 14 14	Att 0 0	C.	A F	Avg	R S	TD 0 0	Rec 71	'5	1046 783		Avg 14.7	Lg 43t 35	TD	P	ScrimYds 1046 783
Year 2013 2014 2015	SD SD SD	1	Lg NFL NFL NFL	G		SS	Att 0 0 0 0 0	C,	A F	Avg	R S	TD 0 0 0 0 0	Rec 71 77 67	'S	1046 783 725		Avg 14.7 10.2 10.8	Lg 43t 35 38	TD	P	ScrimYds 1046 783 725
Year 2013 2014 2015 2016	SD SD SD SD	1	Lg NFL NFL NFL NFL	15 14 8		35 14 14 8 1	Att 0 0 0 0 0 0 0	Yds	S 0 0 0 0 0	Avg	R S	TD 0 0 0 0 0 0	Rec 71 77 67	5	783 725 63		Avg 14.7 10.2 10.8 10.5	Lg 43t 35 38 15	TD	P	ScrimYds 1046 783 725 63
Year 2013 2014 2015	SD SD SD	1	Lg NFL NFL NFL	G 15 14		SS 14 14	Att 0 0 0 0 0	Yds	S 0 0 0 0 0 0 0 0 0 0 0 0 0 0 0 0 0 0 0	Avg	Lg 0 0 0 0 0 0	TD 0 0 0 0 0	Rec 71 77 67	5	1046 783 725		Avg 14.7 10.2 10.8	Lg 43t 35 38	TD	S	6.1 6.1 6.1 1046 783 725 63 401 6crimYds

#72 JOE BARKSDALE

2017: Has started all four games at RT that he has played in, missing one due to a foot injury... Bookends a line that has kept QB Philip Rivers upright to throw for 1,365 yards and nine TDs with five INTs on 116-of-194 passing (86.0 rating)...Part of a unit that allowed Rivers time to post two games with a passer rating above 105...Provided time for Rivers to pass Hall of Fame QB Frank Tarkenton for 10th for all-time passing yards...Has helped block for RB Melvin Gordon to rush for 273 yards and two TDs on 74 attempts (3.7 avg.)...at Denver (Sept. 11): Started at RT, playing on all 59 offensive snaps and four on special teams...Part of a line that allowed one sack against a Denver defense that posted a league-high 94 sacks over the past two seasons (2015-16)...Allowed time for Rivers to throw for three TDs, the 49th game of his career with three-plus TD passes...vs. Miami (Sept. 17): Opened the game at RT, appearing on 41 plays on offense and three on special teams before departing with a foot injury...Protected Rivers as he threw for 331 yards and a TD on 31-of-39 passing (110.6 rating)...Rivers' 79.5 completion percentage was his highest since completing 82.9 vs. Detroit to open the 2015 season (Sept. 13, 2015)...vs. Kansas City (Sept. 24): Inactive (foot)...vs. Philadelphia (Oct. 1): Returned to the starting lineup at RT after missing a game due to injury...It marked the 65th start of his career...Played 56 snaps on offense and four on special teams...Provided protection for Rivers to complete 22-of-38 pass attempts for 347 yards and two TDs (105.9 rating), his second 300-yard performance of the season and 53rd of his career...at New York Giants (Oct. 8): Started at RT, appearing in 69 offensive plays and four on special teams.. Helped block for Gordon to post 105 rushing yards on 20 attempts (5.3 avg.), and register 58 receiving yards and two TDs on a game-high six catches (9.7 avg.)...Part of a unit that did not allow a sack on the day, allowing Rivers time to throw for 258 yards and three TDs, marking his second three-TD performance of the season and 50th of his career...Protected Rivers to surpass 47.000 career yards and move ahead of Tarkenton to rank 10th for the most passing yards in league annals.

					20)17	' G	Al	ME	-BY-	GAME		P	M
						Sco	re							
Date	Wk	Oppon	ent	GS	Pts	Орр	Diff	ОТ	Pen	PenYds	False Start	Holding	Sacks Allwd	SackYo
09/11/2017	1	@Den	L	ROT	21	24	-3		-	-	-	-	-	
09/17/2017	2	Mia	L	ROT	17	19	-2		-	-	-	-	-	
10/01/2017	4	Phi	L	ROT	24	26	-2		1	5	1	0	0	
10/08/2017							5		-	-	-	-	-	
		Re	cor	d	Pts	Opp	Diff	ОТ	Pen	PenYds	False Start	Holding	Sacks Allwd	SackY
Totals		1-3	4 0	iP)	89	91	-2	-	1	5	1	0	0	

F						CAR	EER STA	TS		
Year	Team	Lg	G	GS	Pen	PenYds	False Start	Holding	Sacks Allwd	SackYds
2011	Oak	NFL	16	0	0	0	0	0	0	
2012	StL	NFL	6	2	1	5	1	0	2.00	26.0
2013	StL	NFL	16	13	1	5	1	o	4.00	31.0
2014	StL	NFL	16	16	6	30	6	0	8.50	52.0
2015	SD	NFL	16	16	8	40	7	o	7.00	42.50
2016	SD	NFL	15	15	8	39	7	0	10.50	52.00
2017	LAC	NFL	4	4	1	5	1	o	0.00	0.0
Totals			G	GS	Pen	PenYds	False Start	Holding	Sacks Allwd	SackYds
Career			89	66	25	124	23	0	32.00	203.50

#12 TRAVIS BENJAMIN

2017: Has appeared in all five games at wide receiver and punt returner...Caught 13 passes for 198 yards (15.2 avg.) and a TD...Has two carries for 23 yards (11.5 avg.) and 10 punt returns for 70 yards (7.0 avg.), including one that went for 23 yards...at Denver (Sept. 11): Saw action at wide receiver on 39 offensive snaps and three on special teams...Registered three catches for 43 yards (14.3 avg.) and a TD...Hauled in a 38-yard TD in the fourth quarter on the play after the defense forced a Denver turnover...Sped past S Darian Stewart to get behind the Denver secondary and caught the pass in the end zone along the left sideline...vs. Miami (Sept. 17): Appeared in his 70th NFL game, seeing action on 39 plays on offense and three on special teams...Made an 11-yard reception and returned a punt for 23 yards...vs. Kansas City (Sept. 24): Registered the sixth 100-yard receiving game of his career, posting 105 yards on five catches (21.0 avg.) on 44 offensive plays...Added a nine-yard rush in the first quarter...Totaled three punt returns for 12 yards (4.0 avg.) on seven special teams plays...Hauled in a 44-yard reception in the first quarter to set up an 11-yard TD run by RB Melvin Gordon on the next play...Ran a flag-route and out-jumped CB Terrance Mitchell for a catch at the Kansas City 26 yard line...Added a 26-yard reception against Mitchell in the fourth quarter to get the Chargers to the Kansas City 22...vs. Philadelphia (Oct. 1): Appeared on 37 plays on offense and two on special teams...Hauled in two receptions for 21 yards (10.5 avg.) and returned two punts for three yards (1.5 avg.)...at New York Giants (Oct. 8): Appeared on 46 offensive plays, hauling in two catches for 18 yards (9.0 avg.) and registering a 14-yard rush...On the second offensive play in the third quarter, started in the slot on the left side of the formation and took an end-around handoff down the right sideline for a first down...Contributed on eight special teams plays, returning three punts for 35 yards (11.7 avg.).

					2	201	17	G	AM	E -	BY	'-G	A	M	IE				P	M
						Sco	re				-									
Date	Wk	Oppon	ent	GS	Pts	Орр	Diff	ОТ	Target	Rec	Yds	Avq	Lq	TD	1st	1st%	25+	YAC	Y@C	YAC/R
09/11/2017	1	@Den	L		21	24	-3		4	3	43	14.3	38t	1	1	33.3	1	12	10.3	4.0
09/17/2017	2	Mia	L		17	19	-2		3	1	11	11.0	11	0	1	100.0	0	3	8.0	3.0
09/24/2017	3	KC	L		10	24	-14		8	5	105	21.0	44	0	4	80.0	2	0	21.0	0.0
10/01/2017	4	Phi	L		24	26	-2		5	2	21	10.5	19	0	1	50.0	0	19	1.0	9.5
10/08/2017	5	@NYG	w		27	22	5		3	2	18	9.0	12	0	0	0.0	0	13	2.5	6.5
		Rec	ord		Pts	Орр	Diff	ОТ	Target	Rec	Yds	Avg	Lg	TD	1st	1st%	25+	YAC	Y@C	YAC/R
Totals		1-4 (5 GI	>)	99	115	-16	-	23	13	198	15.2	44	1	7	53.8	3	47	11.6	3.6

F						CA	RE	ER	ST	AT!	5				
Year	Team	Lg	G	GS	Att	Yds	Avg	Lg	TD	Rec	Yds	Avg	Lg	TD	ScrimYds
2012	Cle	NFL	14	3	6	66	11.0	35	0	18	298	16.6	69t	2	364
2013	Cle	NFL	8	3	1	45	45.0	45	0	5	105	21.0	39	0	150
2014	Cle	NFL	16	0	3	11	3.7	10	0	18	314	17.4	43	3	325
2015	Cle	NFL	16	15	4	12	3.0	10	0	68	966	14.2	61	5	978
2016	SD	NFL	14	8	2	-3	-1.5	-1	0	47	677	14.4	54	4	674
2017	LAC	NFL	5	0	2	23	11.5	14	0	13	198	15.2	44	1	221
Totals			G	GS	Att	Yds	Avg	Lg	TD	Rec	Yds	Avg	Lg	TD	ScrimYds
Career			73	29	18	154	8.6	45	0	169	2558	15.1	69t	15	2712

#30 AUSTIN EKELER

2017: Has appeared at kick returner in all five games this season and at running back in four... Scored a 35-yard TD on the first carry of his career... Has five carries for 35 yards (7.0 avg.) and a TD, eight receptions for 75 yards (9.4 avg.) and three kickoff returns for 49 yards (16.3 avg.)...Is tied with OLB James Onwualu for the team lead with five special teams tackles...at Denver (Sept. 11): Made his NFL debut in his home state of Colorado...Posted two receptions for 18 yards (9.0 avg.) while seeing action on three offensive plays and 17 on special teams...Registered a special teams tackle on punt coverage pinning Denver inside its own 20...vs. Miami (Sept. 17): Returned three kickoffs for 49 yards (16.3 avg.) with a long of 22 yards on 17 plays on special teams...Added a special teams tackle on punt coverage...vs. Kansas City (Sept. 24): Registered a six-yard reception... Saw action at running back on six offensive snaps and 19 on special teams...vs. Philadelphia (Oct. 1): Recorded a TD on the first carry of his career, a 35-yard score in the fourth quarter...Forced a missed tackle by OLB Mychal Kendricks on second down before running away from defenders for the score...Added two receptions for 23 yards (11.5 avg.)...Contributed with two special teams tackles on punt coverage that pinned the Eagles inside the 20...at New York Giants (Oct. 8): Saw the most extensive action of his career on offense, participating on 13 offensive snaps and sixteen on special teams...Posted a career-high four carries...Also registered career highs in receptions (three) and receiving yards (28) for a 9.3 avg. ... Contributed with a tackle pinning the Giants inside their own 20 on kickoff coverage to bring his season total to five special teams tackles.



						CA	REI	ER	ST.	ATS					
Year	Team	Lg	G	GS	Att	Yds	Avg	Lg	TD	Rec	Yds	Avg	Lg	TD	ScrimYds
2017	LAC	NFL	5	0	5	35	7.0	35t	1	8	75	9.4	14	0	110
Totals			G	GS	Att	Yds	Avg	Lg	TD	Rec	Yds	Avg	Lg	TD	ScrimYds
Career			5	0	5	35	7.0	35t	1	8	75	9.4	14	0	110

					Care	er Retur	ning	Stats						
Year	Team	Lg	PR	FC	Yds	Avg	Lg	TD	KR	FC	Yds	Avg	Lg	TD
2017	LAC	NFL	0	0	0	-	-	0	3	0	49	16.3	22	- 0
Totals			PR	FC	Yds	Avg	Lg	TD	KR	FC	Yds	Avg	Lg	TD
Career			0	0	0	-	-	0	3	0	49	16.3	22	- 0

#85 ANTONIO GATES

2017: Has played in all five games, starting the season opener...Posted 11 receptions for 99 yards (9.0 avg.) and a TD...Opened his 15th season tied with Hall of Fame TE Tony Gonzalez for the most receiving TDs by a tight end in NFL history with 111 before hauling in a pass from QB Philip Rivers in the home opener to move into first by himself...It marked 85 TD receptions from Rivers, the most by a quarterback-tight end duo in NFL history and ranks tied with Hall of Famers Steve Young and Jerry Rice for No. 2 among any quarterback and receiver combination in league annals... Became the 22nd player in NFL history with 900-plus receptions and passed WR Wes Welker (903) to rank No. 21 with 906...at Denver (Sept. 11): Made the 185th start of his career at TE and saw time on 39 offensive plays...Hauled in a pair of passes for 17 yards (8.5 avg.)...vs. Miami (Sept. 17): Played on 32 snaps on offense at tight end, posting two catches for 11 yards (5.5 avg.) and a TD... The score marked his 112th TD reception of his career, breaking a tie with Gonzalez for the most receiving TDs by a tight end in NFL history...Ran a seam route and settled in the end zone between two defenders before jumping over S Nate Allen to high-point the football for the score...It marked his 85th TD catch from Rivers, which ranks as the most all-time by a quarterback-tight end combination and ranks tied with Hall of Famers Steve Young and Jerry Rice for No. 2 between any quarterback and receiver combination...The 112 ranked him at No. 6 in career TD receptions among all players in league annals...The first reception marked the 900th of his career, becoming just the 22nd player in NFL history with 900-plus receptions...vs. Kansas City (Sept. 24): Appeared on 40 offensive plays, catching two passes for 30 yards (15.0 avg.), moving into a tie with Welker for No. 21 for all-time receptions with 903...vs. Philadelphia (Oct. 1): Posted 18 yards on three receptions (6.0 avg.), moving his career total receptions to 906 to pass Welker for 21st all-time...at New York Giants (Oct. 8): Hauled in two catches for 23 yards (11.5 avg.), appearing on 41 offensive snaps.

					2	01	7	G	AM	E-I	BY	-G	A	M	E				F	No.
						Sco	re													
Date	Wk	Oppone	ent	GS	Pts	Орр	Diff	ОТ	Target	Rec	Yds	Avq	Lq	TD	1st	1st%	25+	YAC	Y@C	YAC/F
09/11/2017	1	@Den	L	TE	21	24	-3		3	2	17	8.5	11	0	1	50.0	0	7	5.0	3.
09/17/2017	2	Mia	L		17	19	-2		4	2	11	5.5	7t	1	1	50.0	0	-6	8.5	-3.
09/24/2017	3	KC	L		10	24	-14		5	2	30	15.0	16	0	2	100.0	0	15	7.5	7.
10/01/2017	4	Phi	L		24	26	-2		5	3	18	6.0	9	0	1	33.3	0	6	4.0	2.
10/08/2017	5	@NYG	w		27	22	5		3	2	23	11.5	12	0	1	50.0	0	8	7.5	4.
		Rec	ord	ı .	Pts	Орр	Diff	ОТ	Target	Rec	Yds	Avg	Lg	TD	1st	1st%	25+	YAC	Y@C	YAC/
Totals		1-4 (5 G	P)	99	115	-16	-	20	11	99	9.0	16	- 1	6	54.5	0	30	6.3	2.

F						CA	REI	ER	ST	AT	'5				
Year	Team	Lg	G	GS	Att	Yds	Avg	Lg	TD	Rec	Yds	Avg	Lg	TD	ScrimYds
2003	SD	NFL	15	11	0	0	0	0	0	24	389	16.2	48	2	389
2004	SD	NFL	15	15	0	0	0	0	0	81	964	11.9	72t	13	964
2005	SD	NFL	15	15	0	0	0	0	0	89	1101	12.4	38	10	1101
2006	SD	NFL	16	16	0	0	0	0	0	71	924	13.0	57t	9	924
2007	SD	NFL	16	16	0	0	0	0	0	75	984	13.1	49t	9	984
2008	SD	NFL	16	16	0	0	0	0	0	60	704	11.7	34	8	704
2009	SD	NFL	16	16	0	0	0	0	0	79	1157	14.6	56	8	1157
2010	SD	NFL	10	10	0	0	0	0	0	50	782	15.6	48t	10	782
2011	SD	NFL	13	13	0	0	0	0	0	64	778	12.2	38t	7	778
2012	SD	NFL	15	15	0	0	0	0	0	49	538	11.0	34t	7	538
2013	SD	NFL	16	15	0	0	0	0	0	77	872	11.3	56t	4	872
2014	SD	NFL	16	13	0	0	0	0	0	69	821	11.9	34	12	821
2015	SD	NFL	11	4	0	0	0	0	0	56	630	11.3	40	5	630
2016	SD	NFL	14	9	0	0	0	0	0	53	548	10.3	27	7	548
2017	LAC	NFL	5	1	0	0	0	0	0	11	99	9.0	16	1	99
Totals			G	GS	Att	Yds	Avg	Lg	TD	Rec	Yds	Avg	Lg	TD	ScrimYds
Career			209	185	0	0	-	-	0	908	11291	12.4	72t	112	11291

#28 MELVIN GORDON

2017: Has started all five contests, posting 74 carries for 273 yards (3.7 avg.) and two TDs...Caught 19 passes for 155 yards (7.5 avg.) and three TDs...Opened the season with a TD in three consecutive games...Became the 15th player in team annals to surpass the 1,800-yard career rushing mark...Has one 100-yard rushing performance...His three receiving TDs are a career high for a single season...at Denver (Sept. 11): Started at RB and played 45 snaps on offense...Posted 54 rushing yards on 18 carries (3.0 avg.), and is the only player to rush for more than 50 yards against Denver this season...Added 25 receiving yards and a TD on five catches (5.0 avg.), the third receiving TD of his career...Ran an angle route out of the backfield to beat the coverage of LB Todd Davis to haul in the pass from QB Philip Rivers, and then leapt over S Justin Simmons at the three yard line to reach the end zone...Surpassed 700 career receiving yards...vs. Miami (Sept. 17): Opened the game at RB, totaling 13 rushing yards and a TD on nine carries (1.4 avg.)...Posted seven catches for 65 yards (9.3 avg.) while playing on 48 offensive snaps...vs. Kansas City (Sept. 24): Played 33 offensive snaps after starting at RB...Ran for a season-high 79 yards and a TD on 17 attempts (4.6 avg.)...It marked the 30th game of his career...vs. Philadelphia (Oct. 1): Opened the game at RB and appeared on 42 offensive plays, registering a seven-yard reception and 22 rushing yards on 10 carries (2.2 avg.)... Surpassed 1,800 career yards on a 12-yard run on second down in the first quarter...at New York Giants (Oct. 8): Hauled in two TD passes from QB Philip Rivers in the right flat inside the red zone, including the game-winning score with just under three minutes remaining...Totaled six catches for 58 yards (9.7 avg.) and the two TDs...Exploded for 105 rushing yards on 20 carries (5.3 avg.) in his first 100-yard performance of the season...His 163 yards from scrimmage rank No. 2 in his career, trailing only a 261-yard performance vs. Tennessee (Nov. 6, 2016), which was also the last time he rushed for 100 yards...Appeared on 65 offensive plays.

					20	17	G/	11	1E-	-BY	'-G	Al	М	E			F	N
						Sco	re				_							
Date	Wk	Oppon	ent	GS	Pts	Орр	Diff	ОТ	Att	Yds	Avg	Lq	TD	1st	1st%	Stuff	Lost	10+
09/11/2017	1	@Den	ĪΕ	RB	21	24	-3		18	54	3.0	21	0	3	16.7	2	4	2
09/17/2017	2	Mia	l L	RB	17	19	-2		9	13	1.4	11	1	2	22.2	4	8	1
09/24/2017	3	КC	lι	RB	10	24	-14		17	79	4.6	14	1	4	23.5	3	6	5
10/01/2017	4	Phi	l L	RB	24	26	-2		10	22	2.2	12	0	2	20.0	3	8	2
10/08/2017	15	@NYG	lw	RB	27	22	5		20	105	5.3	16	o	6	30.0	1	1	4
		Re	cor	d	Pts	Орр	Diff	ОТ	Att	Yds	Avg	Lg	TD	1st	1st%	Stuff	Lost	10+
Totals		1-4	'5 G	P)	99	115	-16	-	74	273	3.7	21	2	17	23.0	13	27	14

F						CA	REE	R:	STA	ATS	;				
Year	Team	Lg	G	GS	Att	Yds	Avg	Lg	TD	Rec	Yds	Avg	Lg	TD	ScrimYds
2015	SD	NFL	14	13	184	641	3.5	27	0	33	192	5.8	18	0	833
2016	SD	NFL	13	11	254	997	3.9	48	10	41	419	10.2	35	2	1416
2017	LAC	NFL	5	5	74	273	3.7	21	2	19	155	8.2	22	3	428
Totals			G	GS	Att	Yds	Avg	Lg	TD	Rec	Yds	Avg	Lg	TD	ScrimYds
Career			32	29	512	1911	3.7	48	12	93	766	8.2	35	5	2677

#86 HUNTER HENRY

2017: Has started four of five contests, posting 12 receptions for 138 yards (11.5 avg.) and two TDs...Registered a TD reception in the first game of October for the second consecutive season... Ranks second among tight ends in TD receptions since the start of 2016...Surpassed 600 career receiving yards...at Denver (Sept. 11): Saw time on 23 offensive snaps at tight end and four on special teams, but did not register any statistics...vs. Miami (Sept. 17): Opened the game at TE, playing 33 snaps on offense...Hauled in a career-high seven receptions for 80 yards (11.4 avg.)...Five of the receptions went for 10-plus yards and the 80 yards were the second-highest total of his career.. vs. Kansas City (Sept. 24): Made his second consecutive start at TE, appearing on 41 offensive snaps and two on special teams...Had a key down-field block on an 11-yard TD run by RB Melvin Gordon in the first quarter...vs. Philadelphia (Oct. 1): Started at TE and played 35 offensive plays and four on special teams...Reached 45 career receptions, posting two catches for 16 yards (8.0 avg.) and a TD...Was initially ruled out of bounds on the TD, but was overturned after a Los Angeles challenge...Beat S Malcolm Jenkins on a seam-route and got both feet down in-bounds in the back of the end zone on the one-handed catch...It marked the ninth TD catch of his career and his first of the season...Had a key block of Jenkins on a fourth-quarter TD run by RB Austin Ekeler...at New York Giants (Oct. 8): Hauled in three catches for 42 yards (14.0 avg.) and a TD, seeing action on 59 offensive snaps and five on special teams...The 25-yard score gave the Chargers a one-point lead late in the third quarter...On the play, lined up outside of the right tackle and ran a post-pattern, getting behind three New York defenders before corralling the catch for a score.

					2	201	17	G	AM	E-I	BY	'-G	A	M	E				6	N
<u>Date</u>	Wk	Oppone	ent	GS	Pts			ОТ	Target	Rec	Yds	Avq	Lq	TD	1st	1st%	25+	YAC	Y@C	YAC/
09/11/2017	1	@Den	ĪΕ		21	24	-3	_	0	0	0	_	_	0	0		0	0		
09/17/2017	2	Mia	L	TE	17	19	-2		7	7	80	11.4	17	0	4	57.1	0	8	10.3	1
09/24/2017	3	кc	lι	TE	10	24	-14		0	l ol	0	_	-	ol	o	-	0	0	-	
10/01/2017	4	Phi	L	TE	24	26	-2		3	2	16	8.0	12	1	2	100.0	0	-3	9.5	-1
10/08/2017	15	@NYG	lw	TE	27	22	5		8	3	42	14.0	25t	1	2	66.7	1	-1	14.3	-C
		Rec	orc	1	Pts	Орр	Diff	ОТ	Target	Rec	Yds	Avg	Lg	TD	1st	1st%	25+	YAC	Y@C	YAC
Totals		1-4 (5 G	P١	99	115	-16	-	18	12	138	11.5	25t	2	8	66.7	1	4	11.2	-

F						CA	REE	R	ST	ATS	5				
Year	Team	Lg	G	GS	Att	Yds	Avg	Lg	TD	Rec	Yds	Avg	Lg	TD	ScrimYds
2016 2017	SD LAC	NFL NFL	15	10 4	0	0	0	0	0	36 12	478 138	13.3 11.5	59 25t	8 2	478 138
Totals			G	GS	Att	Yds	Avg	Lg	TD	Rec	Yds	Avg	Lg	TD	ScrimYds
Career			20	14	0	0	-	-	0	48	616	12.8	59	10	616





#15 DONTRELLE INMAN

2017: Has appeared in four games this season after being inactive for the season opener with a groin injury...Registered two receptions for nine yards (4.5 avg.)...at Denver (Sept. 11): Inactive (groin)...vs. Miami (Sept. 17): Played on 13 snaps on offense, but did not register any statistics...vs. Kansas City (Sept. 24): Appeared on 14 offensive plays, posting a two-yard catch...vs. Philadelphia (Oct. 1): Contributed a seven-yard reception on nine offensive plays in his 40th NFL game...Appeared on two snaps on special teams...at New York Giants (Oct. 8): Did not register any statistics while seeing action on three offensive snaps and four on special teams.

					2	201	1.7	G	AM	E-	BY	'-G	A	M	IE				P	
						Sco	re				_	-	-							
<u>Date</u>	Wk	Oppone	ent	GS	Pts	Орр	Diff	от	Target	Rec	Yds	Avg	Lg	TD	1st	1st%	25+	YAC	Y@C	YAC/R
09/17/2017	2	Mia	L		17	19	-2		2	0	0	-	-	0	0	-	0	0	-	-
09/24/2017	3	KC	L		10	24	-14		1	1	2	2.0	2	0	0	0.0	0	1	1.0	1.0
10/01/2017	4	Phi	L		24	26	-2		1	1	7	7.0	7	0	1	100.0	0	3	4.0	3.0
10/08/2017	5	@NYG	w		27	22	5		0	0	0	-	-	0	0	-	0	0	-	#
	Reco					Opp	Diff	ОТ	Target	Rec	Yds	Avg	Lg	TD	1st	1st%	25+	YAC	Y@C	YAC/R
Totals		1-3 (4 GI	P)	78	91	-13	-	4	2	9	4.5	7	0	1	50.0	0	4	2.5	2.0
# Updated for	most	recent w	eek	on \	Vedn	esdays	5													

F						CA	REI	ER	ST	AT:	5				
Year	Team	Lg	G	GS	Att	Yds	Avg	Lg	TD	Rec	Yds	Avg	Lg	TD	ScrimYds
2014	SD	NFL	7	0	0	0	0	0	0	12	158	13.2	28	0	158
2015	SD	NFL	14	7	0	0	0	0	0	35	486	13.9	68	3	486
2016	SD	NFL	16	16	0	0	0	0	0	58	810	14.0	57t	4	810
2017	LAC	NFL	4	0	0	0	0	0	0	2	9	4.5	7	0	9
Totals			G	GS	Att	Yds	Avg	Lg	TD	Rec	Yds	Avg	Lg	TD	ScrimYds
Career			41	23	0	0	-	-	0	107	1463	13.7	68	7	1463

#84 SEAN MCGRATH

2017: Has appeared in four games with three starts after being inactive for the season opener with a knee injury...Hauled in a 10-yard catch...at Denver (Sept. 11): Inactive (knee)...vs. Miami (Sept. 17): Played on five offensive snaps, catching one pass for 10 yards...vs. Kansas City (Sept. 24): Started as the second TE, seeing action on 10 plays on offense and eight on special teams...vs. Philadelphia (Oct. 1): Started the 16th game of his career as the second TE for the second consecutive week...Appeared on six offensive snaps and 11 on special teams...at New York Giants (Oct. 8): Started as the second TE, appearing on a season-high 20 offensive plays and nine on special teams.

					2	201	.7	G	AM	E-I	BY			M	E				P	M
						Sco	re													
Date	Wk	Oppone	ent	GS	Pts	Орр	Diff	ОТ	Target	Rec	Yds	Avg	Lg	TD	1st	1st%	25+	YAC	Y@C	YAC/R
09/17/2017		Mia	L		17	19	-2		1	1	10	10.0	10	0	1	100.0	0	7	3.0	7.0
09/24/2017	3	кc	lι	TE	10	24	-14		0	0	0	-	-	0	0	-	0	o	- 4	-
10/01/2017	4	Phi	lι	TE	24	26	-2		Ó	o	o	-	-	o	o	-	o	o		_
10/08/2017	5	@NYG	w	TE	27	22	5		0	0	0	-	-	0	0	-	0	0	-	#
		Rec	ord	í	Pts	Орр	Diff	ОТ	Target	Rec	Yds	Avg	Lg	TD	1st	1st%	25+	YAC	Y@C	YAC/R
Totals		1-3 (4	4 GI	P)	78	91	-13	-	1	1	10	10.0	10	0	1	100.0	0	7	3.0	7.0
Updated for	most	recent w	eek	on \	Nedn	esdays	;													

F						CA	REI	ER	ST	ATS					
Year	Team	Lg	G	GS	Att	Yds	Avg	Lg	TD	Rec	Yds	Avg	Lg	TD	ScrimYds
2012	Sea	NFL	2	0	0	0	0	0	0	0	0	0	0	0	0
2013	кc	NFL	16	9	0	ol	ol	ol	ol	26	302	11.6	25	2	302
2016	SD	NFL	16	5	0	0	o	0	0	2	25	12.5	13	0	25
2017	LAC	NFL	4	3	0	0	0	0	0	1	10	10.0	10	0	10
Totals			G	GS	Att	Yds	Avg	Lg	TD	Rec	Yds	Avg	Lg	TD	ScrimYds
Career			38	17	0	0	-1	-1	0	29	337	11.6	25	2	337

#76 RUSSELL OKUNG

2017: Has started all five games at LT...Bookends a line that has kept QB Philip Rivers upright to throw for 1,365 yards and nine TDs with five INTs on 116-of-194 passing (86.0 rating)...Part of a unit that allowed Rivers time to post two games with a passer rating above 105...Provided time for Rivers to pass Hall of Fame QB Frank Tarkenton for 10th for all-time passing yards...Has helped block for RB Melvin Gordon to rush for 273 yards and two TDs on 74 attempts (3.7 avg.)... Has appeared on all 325 offensive snaps this season along with C/G Spencer Pulley and QB Philip Rivers... at Denver (Sept. 11): Opened the game at LT, playing all 59 offensive snaps and four on special teams...Marked the seventh consecutive season that he started the season opener at left tackle... Part of a line that allowed one sack against a Denver defense that posted a league-high 94 sacks over the past two seasons (2015-16)...Allowed time for Rivers to throw for three TDs, the 49th game of his career with three-plus TD passes...vs. Miami (Sept. 17): Started the 90th game of his career at LT, seeing action on 58 plays on offense and five on special teams...Protected Rivers as he threw for 331 yards and a TD on 31-of-39 passing (110.6 rating)...Rivers' 79.5 completion percentage was his highest since completing 82.9 vs. Detroit to open the 2015 season (Sept. 13, 2015)... Had a key block on LB Kiko Alonso that allowed RB Branden Oliver to break free for a 26-yard rush in the second quarter...vs. Kansas City (Sept. 24): Appeared on 73 offensive snaps and two on special teams after opening the game at LT...Blocked DE Alvin Baily to spring RB Melvin Gordon free on a 14-yard run in the first quarter...vs. Philadelphia (Oct. 1): Started at LT and played on 57 offensive snaps and four on special teams...Provided protection for Rivers to complete 22-of-38 pass attempts for 347 yards and two TDs (105.9 rating), his second 300-yard performance of the season and 53rd of his career...at New York Giants (Oct. 8): Started at LT, appearing on all 78 offensive snaps and five on special teams...Helped block for Gordon to post 105 rushing yards on 20 attempts (5.3 avg.), and register 58 receiving yards and two TDs on a game-high six catches (9.7 avg.)...Part of a unit that did not allow a sack on the day, allowing Rivers time to throw for 258 yards and three TDs, marking his second three-TD performance of the season and 50th of his career...Protected Rivers to surpass 47,000 career yards and move ahead of Tarkenton to rank 10th for the most passing yards in league annals.

					71	115	7 G	Λ	ME	LRV.	GAME	•	6	-
					41	111		A	VIL	יו ש		•	V	1
						Sco	re							
<u>Date</u>	Wk	Oppone	ent	GS	Pts	Орр	Diff	ОТ	Pen	PenYds	False Start	Holding	Sacks Allwd	Sack
09/11/2017	1	@Den	L	LOT	21	24	-3		0	0	0	0	1	
09/17/2017	2	Mia	L	LOT	17	19	-2		-	-	-	-	-	
09/24/2017	3	KC	L	LOT	10		-14		-	-	-	-	-	
10/01/2017	4	Phi	L	LOT	24	26	-2		-	-	-	-	-	
10/08/2017	5	@NYG	w	LOT	27	22	5		1	5	1	0	0	
		Red	cor	d	Pts	Орр	Diff	ОТ	Pen	PenYds	False Start	Holding	Sacks Allwd	Sack
Totals		1-4 (99	115	-16		-	5	- 1	0	-	

F						CARE	ER STA	TS		
Year	Team	Lg	G	GS	Pen	PenYds	False Start	Holding	Sacks Allwd	SackYds
2010	Sea	NFL	10	10	3	14	3	0	4.00	30.0
2011	Sea	NFL	12	12	7	45	6	0	5.00	51.0
2012	Sea	NFL	15	15	9	55	7	2	2.00	10.0
2013	Sea	NFL	8	8	6	55	1	4	1.50	7.5
2014	Sea	NFL	14	14	9	49	6	3	3.50	30.5
2015	Sea	NFL	13	13	6	35	4	2	4.00	21.00
2016	Den	NFL	16	16	9	65	3	6	4.00	32.00
2017	LAC	NFL	5	5	1	5	1	0	1.00	7.00
Totals			G	GS	Pen	PenYds	False Start	Holding	Sacks Allwd	SackYd
Career			93	93	50	323	31	17	25.00	189.0

#32 BRANDEN OLIVER

2017: Has appeared in four games at running back, totaling 58 rushing yards on 17 carries (3.4 avg)...Hauled in five catches for 20 yards (4.0 avg.)...Missed one game with a hamstring injury...at Denver (Sept. 11): Saw action as a running back on 11 offensive plays and seven on special teams... Posted four rushing attempts for 10 yards (2.5 avg.)...vs. Miami (Sept. 17): Saw action at running back on seven offensive plays, totaling a team-high 31 rushing yards on three attempts (10.3 avg.)...Posted a season-long 26-yard run after taking handoff in the shotgun from QB Philip Rivers, breaking toward the left sideline after a block by T Russell Okung on LB Kiko Alonso...vs. Kansas City (Sept. 24): Saw action on a season-high 33 snaps on offense, carrying the ball eight times for 16 yards (2.0 avg.)...Added four receptions for 18 yards (4.5 avg.)...vs. Philadelphia (Oct. 1): Posted a two-yard reception and two carries for one yard (0.5 avg.), seeing time on 12 offensive snaps and six on special teams...at New York Giants (Oct. 8): Inactive (hamstring).

				20	17	G/	11	1E	-BY	′- G	A	МІ	E			F	N
					Sco	re											
<u>Date</u>	Wk	Oppon	ent GS	Pts	Орр	Diff	ОТ	Att	Yds	Avg	Lg	TD	1st	1st%	Stuff	Lost	10-
09/11/2017	1	@Den	L	21	24	-3		4	10	2.5	6	0	0	0.0	0	0	
09/17/2017	2	Mia	Ē	17	19	-2		3	31	10.3	26	ōl	1	33.3	ōl	ō	
09/24/2017	13	кc	L	10	24	-14		8	16	2.0	6	0	1	12.5	2	3	
10/01/2017	4	Phi	līl .	24	26	-2		2	1	0.5	6	ō	ō	0.0	1	5	
		Re	cord	Pts	Орр	Diff	ОТ	Att	Yds	Avg	Lg	TD	1st	1st%	Stuff	Lost	10
Totals		0-4/	(4 GP)	72	93	-21	-	17	58	3.4	26	0	2	11.8	3	8	

F						CA	REE	ER	ST	ATS	5				
Year	Team	Lg	G	GS	Att	Yds	Avg	Lg	TD	Rec	Yds	Avg	Lg	TD	ScrimYds
2014	SD	NFL	14	7	160	582	3.6	52	3	36	271	7.5	50	1	853
2015	SD	NFL	8	1	31	108	3.5	15	0	13	112	8.6	17	0	220
2017	LAC	NFL	4	0	17	58	3.4	26	0	5	20	4.0	11	0	78
Totals			G	GS	Att	Yds	Avg	Lg	TD	Rec	Yds	Avg	Lg	TD	ScrimYds
Career			26	8	208	748	3.6	52	3	54	403	7.5	50	1	1151

#73 SPENCER PULLEY

2017: Has started all five games at C, marking the first five starts of his career...Part of line that has kept QB Philip Rivers upright to throw for 1,365 yards and nine TDs with five INTs on 116-of-194 passing (86.0 rating)...Part of a unit that allowed Rivers time to post two games with a passer rating above 105...Provided time for Rivers to pass Hall of Fame QB Frank Tarkenton for 10th for all-time passing yards...Has helped block for RB Melvin Gordon to rush for 273 yards and two TDs on 74 attempts (3.7 avg.)...Has appeared on all 325 offensive snaps this season along with T Russell Okung and QB Philip Rivers...at Denver (Sept. 11): Opened the game at C for the first start of his career, playing all 59 offensive snaps...Part of a line that allowed one sack against a Denver defense that posted a league-high 94 sacks over the past two seasons (2015-16)...Allowed time for Rivers to throw for three TDs, the 49th game of his career with three-plus TD passes...vs. Miami (Sept. 17): Started at C, seeing action on 58 plays on offense... Protected Rivers as he threw for 331 yards and a TD on 31-of-39 passing (110.6 rating)...Rivers' 79.5 completion percentage was his highest since completing 82.9 vs. Detroit to open the 2015 season (Sept. 13, 2015)...vs. Kansas City (Sept. 24): Appeared on 73 offensive snaps after opening the game at C...vs. Philadelphia (Oct. 1): Played in the 20th game of his career, starting at C and played on 57 offensive snaps and four on special teams...Provided protection for Rivers to complete 22-of-38 pass attempts for 347 yards and two TDs (105.9 rating), his second 300-yard performance of the season and 53rd of his career...at New York Giants (Oct. 8): Started at C, appearing on all 78 offensive snaps...Helped block for Gordon to post 105 rushing yards on 20 attempts (5.3 avg.), and register 58 receiving yards and two TDs on a game-high six catches (9.7 avg.)...Part of a unit that did not allow a sack on the day, allowing Rivers time to throw for 258 yards and three TDs, marking his second three-TD performance of the season and 50th of his career...Protected Rivers to surpass 47,000 career yards and move ahead of Tarkenton to rank 10th for the most passing yards in league annals.



| Score | Scor

						CARI	EER STA	TS		
Year	Team	Lg	G	GS	Pen	PenYds	False Start	Holding	Sacks Allwd	SackYds
2016 2017	SD LAC	NFL NFL	16 5	0 5	2 1	10 5	2 1	0	2.00 0.00	
Totals			G	GS	Pen	PenYds	False Start	Holding	Sacks Allwd	SackYds
Career			21	5	3	15	3	0	2.00	9.00

#17 PHILIP RIVERS

2017: Has started all five games at QB, bringing his career total and consecutive games started streak to 181...His streak ranks second among active players, trailing New York Giants QB Eli Manning...Threw for 1,365 yards and nine TDs with five INTs on 116-of-194 passing (59.8 pct.) for an 86.0 passer rating...Completed 20-plus passes in all five games...Has thrown four 300-plus yards twice, bringing his career total to 53 games...Posted two games with three passing TDs, putting him at 50 games with three-plus TD passes for his career...In two games, posted passer ratings greater than 105...Threw a TD to TE Antonio Gates that marked the 85th thrown to Gates, the most by a quarterback-tight end duo in history and ranks tied with Hall of Famers Steve Young and Jerry Rice for No. 2 among any guarterback and receiver combination in league annals...Passed Hall of Fame QB Fran Tarkenton (47,003) for 10th in all-time passing yards, bringing his career total to 47,198 against the Giants...Was the 10th player in NFL history to surpass 47,000 passing yards...ls still the only player in history to currently have more than 46,000 career passing yards while playing in less than 190 games...Has appeared on all 325 offensive snaps this season along with T Russell Okung and C/G Spencer Pulley...at Denver (Sept. 11): Started his 12th consecutive season opener... Posted 22 completions on 33 passing attempts (66.7 pct.) for 192 yards and three TDs with an INT (99.6 passer rating)...Completed passes to six different receivers...It marked the 49th game with three-plus TD passes in his career and the third time in the season-opening contest...On the first TD, took a shotgun snap at the Denver 11 yard line stepped up in the pocket to hit RB Melvin Gordon on an angle-route in stride before Gordon leapt over S Justin Simmons to reach the end zone...After an interception by S Adrian Phillips, led the Chargers on a drive that culminated a fiveyard TD pass to WR Keenan Allen in the middle of the end zone on a seam route that beat CB Chris Harris Jr. ...Threw his third TD one play after LB Korey Toomer forced a fumble that was recovered by CB Casey Hayward...Took the snap from the Denver 38 yard line and threw a deep pass to WR Travis Benjamin in the end zone along the left sideline after Benjamin sped past S Darian Stewart... vs. Miami (Sept. 17): Posted a 110.6 passer rating, connecting on 31 of 39 passes (79.5 pct.) for 331 yards and TD...Completed passes to seven different receivers...Marked the 52nd game of his career and first of the season to throw for 300-plus passing yards...His 79.5 completion percentage ranks No. 9 in his career and was only his fourth game with a completion percentage above 79.0 when throwing 30-plus pass attempts...Hit Gates in the third quarter on a seven-yard seam route for Gates' 112th career TD reception, breaking a tie with Hall of Fame TE Tony Gonzalez for the most receiving TDs by a tight end in NFL history...The score marked the 85th thrown to Gates, which ranks as the most all-time by a quarterback-tight end combination and ranks tied with Hall of Famers Steve Young and Jerry Rice for No. 2 between any guarterback and receiver combination... Earlier in the game, completed a four-yard pass to Gates for career reception No. 900...vs. Kansas City (Sept. 24): Completed 20-of-40 attempts (50.0 pct.) with three INTs (37.2 passer rating)...Tied a then-season high by completing passes to seven different receivers...vs. Philadelphia (Oct. 1): Registered his 180th start (all consecutive), the most in team annals...Posted a 105.9 passer rating, the second of 105-plus on the season, on 22-of-38 passing (57.9 pct.) for 347 yards and two TDs... Completed passes to a season-high nine different receivers...The 347 passing yards were good for his 53rd career game with 300-plus yards...Opened the scoring for Los Angeles on the first play of the team's fourth drive by hitting WR Tyrell Williams in stride on a deep post pattern for a 75-yard TD...It marked the fourth-longest pass of his career, with each of them going for scores...Tossed his second TD to bring the Chargers within two in the fourth guarter, hitting TE Hunter Henry on a four-yard score in the back of the end zone...The score was the 320th TD pass of his career...It marked his 106th game played with multiple TD passes...at New York Giants (Oct. 8): Posted his 50th game with three-plus TD passes, throwing three TDs and 258 yards on 21-of-44 passing (47.7 pct.) with an INT (79.5 rating)...With an 11-yard pass to Gates, surpassed 47,000 career yards, the 10th player in league annals to do so...The play also moved him into 10th in career passing yards, passing Hall of Fame QB Fran Tarkenton (47,003), ending the game with 47,198...Hit Gordon for two passing TDs and Henry for another...Found Gordon early in the second quarter in the right flat for a six-yard score on second-and-goal...With less than a minute in the third quarter, threw a 25-yard strike to Henry in the left corner of the end zone over the top of three Giants defenders to give the Chargers the lead...Trailing by two with just over three minutes remaining to play, motioned Gordon next to him in the shotgun, hitting the running back in the right flat again for a 10-yard score on third-and-nine to take the lead for good...It was his 23rd fourth-quarter comeback victory of his career and the first since an overtime victory over Atlanta (Oct. 23, 2016)...It also marked his first come-from-behind victory with three-plus TD passes since an overtime win against San Francisco (Dec. 20, 2014).

	1						20	1	7	G/	IN	1E	-B	Y	-G	AI	ИE						6	1	
V	V					Sco	re								_								· ·		,
Date	Wk	Oppone	ent	GS	Pts		_	от	Att	Cmp	Pct	Yds	Y/A	TD	TD%	Int	Int%	Lg	Sk	Lst	Rate	1st	1st%	25+	YAC
09/11/2017		@Den		QB	21				33		66.7	192	5.82	3	9.1	1	3.0	38t	1	7	99.6	12	36.4	1	82
09/17/2017		Mia	ī	QВ	17				39		79.5		8.49		2.6	ō	0.0			8	110.6		48.7	ō	
09/24/2017	3	KC		QВ	10	24	-14		40	20	50.0	237	5.93	0	0.0	3	7.5	44	2	11	37.2	13	32.5	2	72
10/01/2017	4	Phi	L	QB	24	26	-2		38	22	57.9	347	9.13	2	5.3	0	0.0	75t	2	5	105.9	12	31.6	3	219
10/08/2017	5	@NYG	w	QB	27	22	5		44	21	47.7	258	5.86	3	6.8	1	2.3	25t	0	0	79.5	12	27.3	1	128
		Rec	orc	1	Pts	Орр	Diff	ОТ	Att	Cmp	Pct	Yds	Y/A	TD	TD%	Int	Int%	Lg	Sk	Lst	Rate	1st	1st%	25+	YAC
Totals		1-4 (5	G	P)	99	115	-16	-	194	116	59.8	1365	7.04	9	4.6	5	2.6	75t	6	31	86.0	68	35.1	7	657

F						C	AR	EER	51	A	rs					F	N
Year	Team	Lg	G	GS	Att	Cmp	Pct	Yds	Y/A	TD	TD%	Int	Int%	Lg	Sk	Lst	Rate
2004	SD	NFL	2	0	8	5	62.5	33	4.1	1	12.5	0	0.0	13t	1	10	110.9
2005	SD	NFL	2	0	22	12	54.5	115	5.2	0	0.0	1	4.5	22	3	16	50.4
2006	SD	NFL	16	16	460	284	61.7	3388	7.4	22	4.8	9	2.0	57t	27	144	92.0
2007	SD	NFL	16	16	460	277	60.2	3152	6.9	21	4.6	15	3.3	49t	22	163	82.4
2008	SD	NFL	16	16	478	312	65.3	4009	8.4	34	7.1	11	2.3	67	25	151	105.5
2009	SD	NFL	16	16	486	317	65.2	4254	8.8	28	5.8	9	1.9	81t	25	167	104.4
2010	SD	NFL	16	16	541	357	66.0	4710	8.7	30	5.5	13	2.4	59t	38	227	101.8
2011	SD	NFL	16	16	582	366	62.9	4624	7.9	27	4.6	20	3.4	58	30	198	88.7
2012	SD	NFL	16	16	527	338	64.1	3606	6.8	26	4.9	15	2.8	80t	49	311	88.6
2013	SD	NFL	16	16	544	378	69.5	4478	8.2	32	5.9	11	2.0	60t	30	150	105.5
2014	SD	NFL	16	16	570	379	66.5	4286	7.5	31	5.4	18	3.2	59	36	189	93.8
2015	SD	NFL	16	16	661	437	66.1	4792	7.2	29	4.4	13	2.0	80t	40	264	93.8
2016	SD	NFL	16	16	578	349	60.4	4386	7.6	33	5.7	21	3.6	59	36	188	87.9
2017	LAC	NFL	5	5	194	116	59.8	1365	7.0	9	4.6	5	2.6	75t	6	31	86.0
Totals	•		G	GS	Att	Cmp	Pct	Yds	Y/A	TD	TD%	Int	Int%	Lg	Sk	Lst	Rate
Career			185	181	6111	3927	64.3	47198	7.7	323	5.3	161	2.6	81t	368	2209	94.5

#78 MICHAEL SCHOFIELD

2017: Was acquired off waivers from Denver on Sept. 3...Started the 30th game of his career and appeared in three others...Was active for one game, but did not participate...at Denver (Sept. 11): Dressed, but did not see any action...vs. Miami (Sept. 17): Made his Chargers debut, appearing on five special teams plays...vs. Kansas City (Sept. 24): Saw the first action on offense in a Chargers uniform, registering the 30th start of his career...Opened the game at RT, his 30th career start, in place of injured T Joe Barksdale, playing all 73 snaps on offense...Added two snaps on special teams...vs. Philadelphia (Oct. 1): Appeared on one offensive snap and four on special teams...at New York Giants (Oct. 8): Saw action on nine offensive plays and five on special teams...

					20)17	G G	A	ME	-BY-	GAME		P	M
						Sco	re							
Date	Wk	Oppone	ent	GS	Pts	Орр	Diff	ОТ	Pen	PenYds	False Start	Holding	Sacks Allwd	SackYo
09/17/2017 09/24/2017 10/01/2017 10/08/2017	2 3 4 5	Mia KC Phi @NYG	LLLW	ROT	17 10 24 27	19 24 26 22	-2 -14 -2 5		1	10	- - 0	- - - 1	- - - 0	
		Red	cor	d	Pts	Opp	Diff	ОТ	Pen	PenYds	False Start	Holding	Sacks Allwd	SackY
Totals		1-3 (4 G	iP)	78	91	-13	-	1	10	0	1	0	

						CAR	EER STA	T5		
Year	Team	Lg	G	GS	Pen	PenYds	False Start	Holding	Sacks Allwd	SackYds
2015	Den	NFL	13	13	3	30	0	1	10.00	63.00
2016	Den	NFL	16	16	5	45	1	3	0.50	3.00
2017	LAC	NFL	4	1	1	10	0	1	0.00	0.00
Totals			G	GS	Pen	PenYds	False Start	Holding	Sacks Allwd	SackYds
Career			33	30	9	85	1	5	10.50	66.00

#68 MATT SLAUSON

2017: Has started all five games at LG...Returned to left guard after starting at center for each game in 2016...Part of line that has kept QB Philip Rivers upright to throw for 1,365 yards and nine TDs with five INTs on 116-of-194 passing (86.0 rating)...Part of a unit that allowed Rivers time to post two games with a passer rating above 105...Provided time for Rivers to pass Hall of Fame QB Frank Tarkenton for 10th for all-time passing yards...Has helped block for RB Melvin Gordon to rush for 273 yards and two TDs on 74 attempts (3.7 avg.)...Has appeared on 321 of 325 offensive snaps this season...at Denver (Sept. 11): Opened the game at LG, playing all 59 offensive snaps and four on special teams...Part of a line that allowed one sack against a Denver defense that posted a league-high 94 sacks over the past two seasons (2015-16)...Allowed time for Rivers to throw for three TDs, the 49th game of his career with three-plus TD passes...vs. Miami (Sept. 17): Started at LG, seeing action on 58 plays on offense and five on special teams...Protected Rivers as he threw for 331 yards and a TD on 31-of-39 passing (110.6 rating)...Rivers' 79.5 completion percentage was his highest since completing 82.9 vs. Detroit to open the 2015 season (Sept. 13, 2015)...vs. Kansas City (Sept. 24): Appeared on 73 offensive snaps and two on special teams after opening the game at LG...vs. Philadelphia (Oct. 1): Started the 105th game of his career, his 85th game started at LG...Provided protection for Rivers to complete 22-of-38 pass attempts for 347 yards and two TDs (105.9 rating), his second 300-yard performance of the season and 53rd of his career...Exited late in the fourth quarter due to a triceps injury, missing the final four offensive snaps...at New York Giants (Oct. 8): Started at LG, appearing on all 78 offensive snaps and five on special teams...Helped block for Gordon to post 105 rushing yards on 20 attempts (5.3 avg.), and register 58 receiving yards and two TDs on a game-high six catches (9.7 avg.)...Part of a unit that did not allow a sack on the day, allowing Rivers time to throw for 258 yards and three TDs, marking his second three-TD performance of the season and 50th of his career...Protected Rivers to surpass 47,000 career yards and move ahead of Tarkenton to rank 10th for the most passing yards in league annals.



F						CARE	ER STA	TS		
Year	Team	Lg	G	GS	Pen	PenYds	False Start	Holding	Sacks Allwd	SackYds
2009	NYJ	NFL	3	0	0	0	0	0	0	0
2010	NYJ	NFL	16	16	7	56	3	4	5.50	35.00
2011	NYJ	NFL	16	16	4	25	3	1	2.50	14.00
2012	NYJ	NFL	16	16	2	10	2	0	0.00	0.00
2013	Chi	NFL	16	16	2	15	0	1	2.50	12.50
2014	Chi	NFL	5	5	1	5	1	0	0.50	3.00
2015	Chi	NFL	16	16	5	40	2	2	2.00	13.00
2016	SD	NFL	16	16	1	15	0	0	1.00	8.00
2017	LAC	NFL	5	5	2	15	1	0	0.00	0.00
Totals			G	GS	Pen	PenYds	False Start	Holding	Sacks Allwd	SackYds
Career			109	106	24	181	12	8	14.00	85.50

#34 DEREK WATT

2017: Has appeared in all five games with two starts at FB, the first back-to-back starts of his career...Registered a zero-yard carry and three tackles on special teams...at Denver (Sept. 11): Started at FB, seeing action on eight offensive plays and 19 on special teams...vs. Miami (Sept. 17): Opened the game at FB, marking his first start in two consecutive games...Had a rushing attempt that gained zero yards and a special teams tackle on punt coverage that pinned the Dolphins inside their own 20...Played eight snaps on offense and 18 on special teams...vs. Kansas City (Sept. 24): Appeared on a season-high 12 offensive plays while contributing on 17 special teams snaps... vs. Philadelphia (Oct. 1): Played the 20th game of his career...Contributed on six offensive snaps and 17 on special teams...at New York Giants (Oct. 8): Saw time at fullback and on special teams, contributing on six offensive plays and 17 on special teams...Posted a pair of special teams tackles on kickoff coverage, including one that forced the Giants to begin the drive inside their own 20.

F						20	17	GA	N	IE-	BY	-G	41	ИΕ				F	M
							Sco	re				_							
Date		Wk	Oppor	nent	GS	Pts	Opp	Diff	ОТ	Att	Yds	Avg	Lq	TD	1st	1st%	Stuff	Lost	10+
09/11/2 09/17/2 09/24/2 10/01/2 10/08/2	017 2017 2017	1 2 3 4 5	@Den Mia KC Phi @NYG		FB FB	21 17 10 24 27	24 19 24 26 22 Opp	-3 -2 -14 -2 5	ОТ	0 1 0 0 0	0 0 0 0 0 7 ds	0.0 -	0 - - - Lg	0 0 0 0	0 0 0 0 0	0.0	0 0 0 0 0 Stuff	0 0 0 0 0	0 0 0 0 0
Totals			1-4	(5 G	P)	99	115	-16	-	1	0	0.0	0	0	0	0.0	0	0	0
									EE		STA							F	M
Year	Team		Lg	G	GS	Att	Yd	ls /	٩vg	Lg	TD	Rec	Y	ds	Avg	Lg	TD	Scri	nYds
2016 2017	SD LAC		NFL NFL	16 5	2 2	2 1		4	2.0	2	0	4 0		83	20.8 0	53 0	0		87 0
Totals				G	GS	Att	Yd	ls /	٩vg	Lg	TD	Rec	Υ	ds	Avg	Lg	TD	Scri	nYds
Career				21	4	3		4	1.3	2	0	4		83	20.8	53	0		87

#79 KENNY WIGGINS

2017: Has started all five games at RG...Part of line that has kept QB Philip Rivers upright to throw for 1,365 yards and nine TDs with five INTs on 116-of-194 passing (86.0 rating)...Part of a unit that allowed Rivers time to post two games with a passer rating above 105...Provided time for Rivers to pass Hall of Fame QB Frank Tarkenton for 10th for all-time passing yards...Has helped block for RB Melvin Gordon to rush for 273 yards and two TDs on 74 attempts (3.7 avg.)...Has appeared on 316 of 325 offensive snaps this season...at Denver (Sept. 11): Opened the game at RG, playing all 59 offensive snaps and four on special teams...Marked the 10th start of his career...Part of a line that allowed one sack against a Denver defense that posted a league-high 94 sacks over the past two seasons (2015-16)...Allowed time for Rivers to throw for three TDs, the 49th game of his career with three-plus TD passes...vs. Miami (Sept. 17): Started at RG, seeing action on 58 plays on offense...Protected Rivers as he threw for 331 yards and a TD on 31-of-39 passing (110.6 rating)... Rivers' 79.5 completion percentage was his highest since completing 82.9 vs. Detroit to open the 2015 season (Sept. 13, 2015)...vs. Kansas City (Sept. 24): Appeared on 73 offensive snaps and two on special teams after opening the game at RG...vs. Philadelphia (Oct. 1): Started at RG and played on 57 offensive snaps and four on special teams...Provided protection for Rivers to complete 22of-38 pass attempts for 347 yards and two TDs (105.9 rating), his second 300-yard performance of the season and 53rd of his career...at New York Giants (Oct. 8): Started at RG, appearing on 69 offensive snaps and five on special teams...Helped block for Gordon to post 105 rushing yards on 20 attempts (5.3 avg.), and register 58 receiving yards and two TDs on a game-high six catches (9.7 avg.)...Part of a unit that did not allow a sack on the day, allowing Rivers time to throw for 258 yards and three TDs, marking his second three-TD performance of the season and 50th of his career...Protected Rivers to surpass 47,000 career yards and move ahead of Tarkenton to rank 10th for the most passing yards in league annals.

F						20	17	7 G	A	М	E-BY	-GAM	E	i	
				. 0).		1/// -03	Sco	**				_			
Date		Wk	Oppon	ent	GS	Pts	Opp		ОТ	Pen	PenYds	False Start	Holding	Sacks Allwd	SackYd
09/11/	2017	1	@Den	L	ROG	21	24	-3		7		-		-	
09/17/	2017	2	Mia	L	ROG	17	19	-2		-	-	-	-	-	
09/24/		3	KC		ROG	10	19 24 26 22	-14		1	5	1	0	1	
10/01/	2017	4	Phi	L	ROG	24	26	-2		-	-	-	-	-	
10/08/	2017	5	@NYG	w	ROG	27	22	5		1	8	0	1	0	
			Re	cor	d	Pts	Opp	Diff	ОТ	Pen	PenYds	False Start	Holding	Sacks Allwd	SackY
Totals			1-4	(5 0	GP)	99	115	-16	-1	2	13	1	1	1	
Year	Tean			G	GS	Pe		CAL		EEI	False Star		_	Sacks Allwd	SackY
			Lg				_	Peny			raise Star	t Holdin	9		эаск
2014	SD		NFL	.1	0		0		.0			9	0	0	
2015	SD		NFL	15	8		5		45			1	4	2.00	11
2016	SD		NFL	13	1		2		15			1	1	0.00	. 0
2017	LAC	- 1	NFL	5	5	_	4		13			1	1	1.00	11
Totals				G	GS	Pe	_	PenY			False Star	t Holdin		Sacks Allwd	SackY
Career				34	14		9		73				6	3.00	22

#16 TYRELL WILLIAMS

2017: Has started all five games at WR, posting 17 receptions for 260 yards (15.3 avg.) and a TD... Became the first player in team annals to have multiple receiving TDs of 75-plus yards...at Denver (Sept. 11): Started at WR, his first in a season opener, appearing on 55 snaps on offense...Hauled in five catches for 54 yards (10.8 avg.)...His five receptions tied for the team high...vs. Miami (Sept. 17): Opened the game at WR, seeing action on 52 offensive plays, which was tops among Chargers wide receivers...Posted 54 receiving yards on four catches (13.5 avg.)...vs. Kansas City (Sept. 24): Posted two receptions for 15 yards (7.5 avg.) after starting his third game of the season and playing on a season-high 71 offensive snaps...vs. Philadelphia (Oct. 1): Posted his first 100-yard game of the season and fourth of his career, hauling 115 yards and a TD on five receptions (23.0 avg.)... The 75-yard TD came in the second quarter after getting behind the Philadelphia coverage to haul in the pass from QB Philip Rivers...It marked the ninth-longest reception in franchise history and ranks No. 8 in length among receiving touchdowns in team annals...It was the second-longest of his career (80-yard TD at Denver, Jan. 3, 2016)...Coupled with his 80-yard score during the 2015 season, became the first Charger in history to have multiple receiving TDs of 75-plus yards...It tied Chiefs WR Tyreek Hill for the fourth-longest TD catch of 2017... Appeared on 50 snaps on offense after opening the game at WR, registering the 16th start of his career...at New York Giants (Oct. 8): Made an important 22-yard, first-quarter catch that, coupled with a New York unsportsmanlike conduct penalty, put the Chargers in to Giants territory en route to a TD reception by RB Melvin Gordon...Appeared on 66 offensive plays and his first special teams play of the season.

											Y MEN AND				- 100000						
							Sco	re													
<u>Date</u>		Wk	Oppone	nt	GS	Pts	Opp	Diff	<u> </u>	Target	Rec	Yds	Avq	Lq	TD	1st	1st%	<u>25+</u>	YAC	Y@C	YAC/R
09/11/20	017	1	@Den	L	WR	21	24	-3		7	5	54	10.8	14	0	4	80.0	0	21	6.6	4.2
09/17/20	017		Mia	L	WR	17	19	-2		4	4	54	13.5	23	0	3	75.0	0	21	8.3	5.3
09/24/20			KC		WR	10	24	-14		7	2		7.5	14	0	1	50.0	0	1	7.0	0.5
10/01/20			Phi	L	WR	24	26	-2		6	5	115	23.0	75t	1	2	40.0	1	62	10.6	12.4
10/08/20	017	5	@NYG	W	WR	27	22	5		2	1	. 22	22.0	22	0	1	100.0	0	22	0.0	22.0
			Rec	ord		Pts	Opp	Diff	ОТ	Target	Rec	Yds	Avg	Lg	TD	1st	1st%	25+	YAC	Y@C	YAC/R
Totals			1-4 (5	G	٥)	99	115	-16	-	26	17	260	15.3	75t	1	11	64.7	1	127	7.8	7.5
F								C	AI	REE	R.	ST	ΑT	5						P	
Year	Team	1	Lg	G		GS	Att	Υd	s	Avg	Lg	TD	Rec	:	Yds		lvg	Lg	TD	:	ScrimYd
2015	SD		NFL		7	0	0		0	0	0	0	2		90	4	5.0	80t	1		9
2016	SD		NFL	16		12	0		0	0	0	0	69		1059			51t	7		105
2017	LAC		NFL		5	5	0		0	0	0	0	17	<u>ا</u>	260	1	5.3	75t	1		26
Totals				G	(SS	Att	Υd	s	Avg	Lg	TD	Rec	:	Yds		۱vg	Lg	TD		ScrimYd
				28					ol												

PLAYER CAPSULES (SPECIALISTS





#8 DREW KASER

2017: Has appeared in all five games, punting 24 times for 1,174 yards (48.9 gross avg.) and a net average of 40.1 yards...His gross average ranks No. 5 in the NFL...Has pinned opponents inside their own 20 yard line 10 times, which is tied for sixth in the league this season...Has one special teams tackle...at Denver (Sept. 11): Punted five times for 230 yards (46.0 gross avg.), pinning Denver inside its 20 twice...Registered a tackle on special teams...vs. Miami (Sept. 17): Forced Miami to start inside their own 20 on three of four punts...Punted for 170 yards (42.5 gross avg.)...vs. Kansas City (Sept. 24): Punted five times for 250 yards (50.0 gross avg.), including a then-season-long 66-yard punt...vs. Philadelphia (Oct. 1): Pinned Philadelphia inside its own 20 twice on four punts for 191 yards (47.8 gross avg.)...at New York Giants (Oct. 8): Posted season highs in punts (six), yards (333), gross average (55.5) and net average (45.8)...Booted a season-long 68-yard punt.

					20)17	7 (AI	ИΕ	-В	Y- (G/	١٨	ΛE			P	M
					Sco	re					-	-						
Date	Wk	Oppone	ent	Pts	Орр		ОТ	Punt	Blk	Yds	Avq	Lq	тв	120	Ret	RetYds	NetYds	NetAv
09/11/2017	1	@Den	L	21	24	-3		5	0	230	46.0	62	0	2	3	48	182	36.
09/17/2017	2	Mia	L	17	19	-2		4	Ó	170	42.5	58	Ó	3	3	21	149	37.
09/24/2017	3	KC	L	10	24	-14		5	0	250	50.0	66	2	2	2	10	200	40.
10/01/2017	4	Phi	L	24	26	-2		4	0	191	47.8	53	1	2	3	15	156	39.
10/08/2017	5	@NYG	w	27	22	5		6	0	333	55.5	68	1	1	3	38	275	45.
		Recor	ď	Pts	Opp	Diff	ОТ	Punt	Blk	Yds	Avg	Lg	тв	120	Ret	RetYds	NetYds	NetAv
Totals		1-4 (5 (3P)	99	115	-16	-	24	0	1174	48.9	68	4	10	14	132	962	40.

F						CAI	REE	R:	ST	AT:	5			
Year	Team	Lg	G	Punt	Blk	Yds	Avg	Lg	ТВ	120	Ret	RetYds	NetYds	NetAvg
2016 2017	SD LAC	NFL NFL	16 5	59 24	0	2731 1174	46.3 48.9	69 68	5 4	18 10	33 14	282 132	2349 962	39.8 40.1
Totals			G	Punt	Bik	Yds	Avg	Lg	тв	120	Ret	RetYds	NetYds	NetAvg
Career			21	83	0	3905	47.0	69	9	28	47	414	3311	39.9

#9 NICK NOVAK

2017: Began the season with Houston before being released during final roster reductions...Signed on Oct. 5...Kicked two successful field goals, bringing his career total to 175 successful attempts... Passed 760 career points in his first game of the season...With a made field goal inside of 30 yards, has successfully converted on all 60 career attempts from 29 yards or closer...at New York Giants (Oct. 8): Successfully converted on two field goals (20, 31 yards), bringing his career total to 175... Made three extra point attempts...The first marked the 240th successful PAT of his career...Surpassed 760 points for his career.



		1						C	AF	REI	ER	ST	A	rs						P	7	1
					0-19			20-2	9		30-3	9		40-4	9		50+			G Ov	erall	_
Year	Team	Lg	G	FGM	FGA	Pct	FGM	FGA	Pct	FGM	FGA	Pct	FGM	FGA	Pct	FGM	FGA	Pct	FGM	FGA	Pct	Lg
2005	TOTAL	NFL	10	1	1	100.0	1	1	100.0	5	7	71.4	1	1	100.0	0	0	-	8	10	80.0	40
2006		NFL	6	0	0	-	1	1	100.0	1	3	33.3	3	6		0	0	-	5	10	50.0	
2008		NFL	6	0	0	-	3	3	100.0	1	3	33.3	2	3	66.7	0	1	0.0	6		60.0	
2011	SD	NFL	15	0	0	-	11	11	100.0	4	5	80.0	8	11	72.7	4	7	57.1	27	34	79.4	53
2012	SD	NFL	13	1	1	100.0	5	5	100.0	6	6	100.0	4	4	100.0	2	4	50.0	18	20	90.0	5:
2013	SD	NFL	16	1	1	100.0	9	9	100.0	13	16	81.3	9	9	100.0	2	2	100.0	34	37	91.9	50
2014	SD	NFL	16	1	1	100.0	6	6	100.0	8	9	88.9	4	6	66.7	3	4	75.0	22	26	84.6	52
2015	Hou	NFL	13	0	0	-	6	6	100.0	6	6	100.0	4	4	100.0	2	5	40.0	18	21	85.7	51
2016	Hou	NFL	16	1	1	100.0	12	12	100.0	11	11	100.0	8	11	72.7	3	6	50.0	35	41	85.4	53
2017	LAC	NFL	1	0	0	-	1	1	100.0	1	1	100.0	0	0	-	0	0	-	2	2	100.0	31
					0-19			20-29			30-39		40-49		50+		FG Overall					
Total	s		G	FGM	FGA	Pct	FGM	FGA	Pct	FGM	FGA	Pct	FGM	FGA	Pct	FGM	FGA	Pct	FGM	FGA	Pct	Lg
2005	Was	NFL	5	0	0	-	1	1	100.0	3	5	60.0	1	1	100.0	0	0	-	5	7	71.4	40
		NFL	5	ĭ		100.0	ō	ō	-	2		100.0	ō			ŏ	ő	_	3		100.0	
0-19				20-29			30-39		40-49		50+			FG Overall								
Total	s		G	FGM	FGA	Pct	FGM	FGA	Pct	FGM	FGA	Pct	FGM	FGA	Pct	FGM	FGA	Pct	FGM	FGA	Pct	Lg
Caree	r		112	5	5	100.0	55	55	100.0	56	67	83.6	43	55	78.2	16	29	55.2	175	211	82.9	53



HEAD COACH ANTHONY LYNN



On Jan. 13, 2017, the Los Angeles Chargers made their first official transaction, naming Anthony Lynn the 16th head coach in franchise history and the first African-American head coach in team annals. The 48-year-old Lynn joined the Chargers after spending the last two seasons (2015-16) as the assistant head coach and running backs coach for the Buffalo Bills.

A native of Celina, Texas, some 40 miles north of Dallas, Lynn was an All-Southwest Conference running back as a collegian at Texas Tech, where he rushed for 1,911 yards and 17 touchdowns on 481 carries. That helped him earn a ticket to the NFL where he signed with the New York Giants as an undrafted free agent in 1992. After being released by the Giants, Lynn signed with Denver in 1993 and appeared in 13 games for the Broncos. In 1994, he suffered a broken leg and spent the year on injured reserve. Lynn moved on to the Bay Area in 1995, spending two seasons with the San Francisco 49ers (1995-96) before concluding his career in Denver (1997-99) where he won back-to-back Super Bowl championships (XXXIII and XXXIII) with the Broncos. Lynn hung up his cleats after the '99 season, having played in 83 career games.

Lynn jumped right into the coaching ranks in 2000, spending three seasons (2000-02) with the Broncos as an offensive assistant and assistant to special teams. In 2003, he landed his first full-time position gig as the running backs coach for the Jacksonville Jaguars (2003-04). That was followed by similar positions with the Dallas Cowboys (2005-06), Cleveland Browns (2007-08), New York Jets (2009-14) and Bills (2015-16). Lynn carried the additional title of assistant head coach in New York in 2014 and with the Bills for his two seasons there.

Lynn spent the last two seasons (2015-16) with the Bills, including the final 14 games of the 2016 season as their offensive coordinator and the final game of the year as their interim head coach. The Bills led the NFL in both of Lynn's seasons in both rushing yards (2,630 in 2016 and 2,432 in 2015) and rushing touchdowns (29 in 2016 and 19, tie in 2015). The Bills also led the League in average yards per carry (5.3 in 2016 and 4.8, tie in 2015) in each of his two seasons in Upstate New York. More impressively, at his last two coaching stops (New York and Buffalo), his teams combined to rush for 18,218 yards during that span (2009-16), the most combined yards in the NFL over that time period. In Los Angeles, Lynn will take over a team with a workhorse running back in Melvin

Gordon, who broke out with 1,416 yards from scrimmage and 12 touchdowns in 2016.

The fact that Lynn is coaching today is a miracle in and of itself. Back in 2005, early in Lynn's first season with the Cowboys, he was hit by a drunk driver while crossing a street. The impact was so violent that it's a miracle he survived. The accident happened as Lynn was leaving a restaurant following dinner with several Cowboys coaches. The impact threw him an estimated 40-50 feet and he landed on top of a parked Volkswagen. The force of the impact totaled the car. Pittsburgh Steelers Offensive Coordinator Todd Haley was with Lynn at the time. He narrowly avoided being hit himself and was the first to render aid to Lynn. The damage tally was extensive – two collapsed lungs, three broken ribs, major facial and shoulder damage that required four surgeries and temporary paralysis – yet despite it all, Lynn walked out of the hospital in less than two weeks.

Lynn was raised in Texas by a single mom, Betty Jackson, a former all-state basketball player who had coaching aspirations herself. Lynn's maternal grandfather, Tommy Lynn, a farmer and former baseball catcher, helped raise Anthony. Mother and grandfather helped instill a tireless work ethic in Lynn at an early age. By 13, he was working 40-60 hour weeks doing construction in the summertime. He worked his way up the construction ladder and had become a foreman by the time he was in high school. One of his responsibilities was driving his crew to job sites for a company that built shopping malls and custom homes. It spurned an interest in interior design and Lynn initially studied interior fashion design in college.

Lynn has since reconnected with his father, Donald Wilson, a Los Angeles native who once tried out for the Dodgers as a left-handed pitcher. Wilson now resides in Corona.

Lynn is married to Stacey Bell Lynn. He has two children, son, D'Anton, and daughter, Danielle. Stacey is a news anchor at WNBC in New York City. D'Anton played football collegiately at Penn State and professionally with the New York Jets and the Canadian Football League's Hamilton Tiger-Cats. Danielle studied at the University of Oklahoma and is currently in graduate school at the University of North Texas.

Anthony Lynn's Coaching Experience

2000-02 — Offensive Asst./Asst. to Spec. Tms., Broncos

2003-04 — Running Backs, Jacksonville Jaguars 2005-06 — Running Backs, Dallas Cowboys

2007-08 — Running Backs, Cleveland Browns

Anthony Lynn's Coaching Experience

2009-13 — Running Backs, New York Jets

2014 — Running Backs/Asst. Head Coach, New York Jets 2015-16 — Running Backs/Asst. Head Coach, Buffalo Bills

017 — Head Coach, Los Angeles Chargers







With a keen eye for acquiring talented players, Tom Telesco serves his fifth season as General Manager of the Chargers in 2017.

Telesco has infused the Chargers' roster with young players, building primarily through the draft. As the calendar turned to 2016, Telesco brought some of the NFL's top veteran free agents to the Chargers. They included wide receiver and kick returner Travis Benjamin, nose tackle Brandon Mebane, safety Dwight Lowery and cornerback Casey Hayward. Telesco added even more star power to the roster in April with another heralded draft class headlined by two-time Big Ten Defensive Player of the Year Joey Bosa from Ohio State.

Hayward went on to earn his first Pro Bowl selection after leading the league in interceptions while Bosa garnered numerous accolades, including Defensive Rookie of the Year, after leading all NFL rookies with 10.5 sacks. 2015 Mackey Award winner Hunter Henry also put together a stellar rookie campaign by leading the Chargers in touchdowns with eight - tied for the most in the NFL by a tight end. With the selection of Melvin Gordon to the 2016 Pro Bowl, Telesco's last three first round draft picks have either made the Pro Bowl or earned league honors.

In 2015, all five of the Chargers draft picks made the team's opening-day roster and contributed throughout the season. First-round draft choice Melvin Gordon became the team's leading rusher and second-round pick Denzel Perryman came within five tackles of the first 100-tackle season by a rookie in team history.

Telesco also uncovered several gems in rookie free agency, including Nick Dzubnar, who became the team's leading special teams tackler, and Josh Lambo, who was the NFL's top rookie kicker.

Telesco was hired by the Chargers in January 2013. Forty-years-old at the time of his hiring, he became the youngest general manager in team history. Immediately following his hire, Telesco was part of the search committee responsible for hiring Mike McCoy as the team's head coach. Telesco then helped the Chargers return to the playoffs in 2013 with a roster that featured 25 players who joined the team prior to or during the season.

Telesco made several notable free agent acquisitions in 2013, including running back Danny Woodhead and tackle King Dunlap. His first draft with the Chargers yielded three prominent starters, including guard D.J. Fluker, linebacker Manti Te'o and wide receiver and 2013 Pepsi Next NFL Rookie of the Year Keenan Allen.

Telesco's second draft class in 2014 was equally impressive. The team's first four picks all made the opening-day roster and 2014 first-round pick Jason Verrett made his first Pro Bowl after leading the team in interceptions and

passes defensed in 2015.

A native of Buffalo, N.Y., Telesco prepped at St. Francis High School in Athol Springs, N.Y. Days prior to Super Bowl XLVIII in January 2014, which was co-hosted by New York and New Jersey, Telesco was recognized for their accomplishments on the floor of the New York State Senate by Senator Timothy Kennedy.

After graduating from St. Francis, Telesco played wide receiver at John Carroll University in Ohio. He was a starter on the Blue Streaks' 1994 Ohio Athletic Conference Championship team, and two of his teammates at John Carroll were Chris and Brian Polian, sons of Bill Polian, a 2015 inductee into the Pro Football Hall of Fame.

While attending John Carroll, Telesco spent four summers (1991-94) as a training camp intern with the Buffalo Bills. At that time, the elder Polian was the Bills' general manager. Polian left Buffalo for Carolina in 1994 and after Telesco graduated from John Carroll with a degree in business management in 1995, Polian hired him to work in the Panthers' scouting department. In 1998, Telesco and Polian moved on to Indianapolis, where Telesco would spend his next 15 NFL seasons as a college scout, pro scout, director of pro scouting, director of player personnel and vice president of football operations. He worked in Indianapolis during Peyton Manning's entire career with the Colts and later part of the team that brought Andrew Luck to the Colts with the first pick of the 2012 NFL Draft. Telesco also was involved in Colts drafts that featured four-time Pro Bowl running back Edgerrin James, five-time Pro Bowl wide receiver Reggie Wayne, and Dwight Freeney, a seven-time Pro Bowler as a Colt.

Telesco's tenure in Indianapolis was one of the most successful eras in Colts history. They played in two Super Bowls, including a victory over Chicago in Super Bowl XLI. From 1998-2012, the Colts won 154 regular-season games, eight division titles and they appeared in the playoffs 12 times. Indianapolis set an NFL record with 12 or more wins in seven consecutive seasons and they won an NFL-record 23 straight regular-season games during the 2008-09 seasons. Their 115 regular-season wins from 2000-09 set an NFL record for wins in a decade.

In March 2015, Telesco was invited to be a speaker at the NFL's Career Development Symposium in Arizona. The program, attended by nearly 70 coaches and front office executives, was designed to engage aspiring head coach and general manager candidates. Telesco was one of only two active general managers invited to address participants at the symposium.

Telesco and his wife, Larah, have a daughter, Elena, and two sons, Thomas and Nicholas.

Tom Telesco's Experience 1995-96 — Scouting Assistant, Carolina Panthers

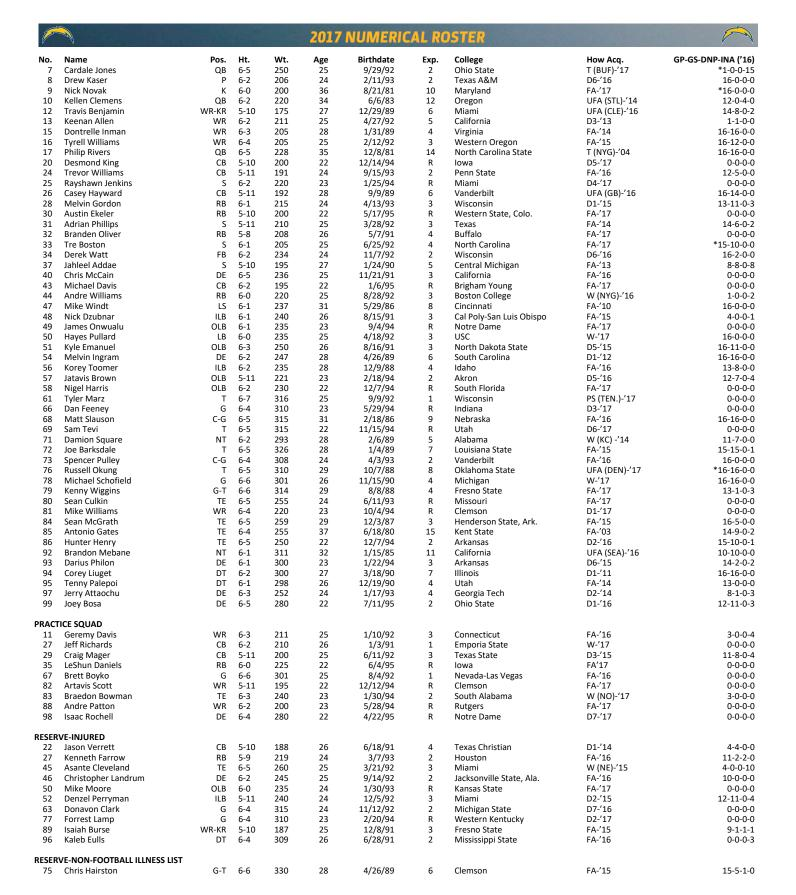
- Area Scout, Carolina Panthers

1998-00 — Area Scout, Indianapolis Colts 2001-03 — Pro Scout, Indianapolis Colts

Tom Telesco's Experience 2004-05 — Director of Pro Scouting, Indianapolis Colts

2006-11 — Director of Player Personnel, Indianapolis Colts

V.P. of Football Operations, Indianapolis Colts 2013-17 — General Manager, Los Angeles Chargers



^{*}Boston played in 15 games with 10 starts for Carolina in 2016; Okung started all 16 games for Denver in 2016; Pullard played in all 16 gamed for Jacksonville in 2016; Schofield started all 16 games for Denver in 2016. Novak played in all 16 games for Houston in 2016.





31

2017 ALPHABETICAL ROSTER



					ZUT	/ ALI	HABETICAL RUSTE	K.	
No.	Name	Pos.	Ht.	Wt.	Age	Exp.	College	High School	Hometown
37	Addae, Jahleel	S	5-10	195	27	5	Central Michigan	Riverview	Valrico, Fla.
13	Allen, Keenan	WR	6-2	211	25	5	California	Northern Guilford	Greensboro, N.C.
97	Attaochu, Jerry	DE	6-3	252	24	4	Georgia Tech	Archbishop Carroll	Washington, D.C.
72	Barksdale, Joe	T	6-5	326	28	7	Louisiana State	Cass Tech	Detroit, Mich.
12 99	Benjamin, Travis	WR-KR	5-10	175	27	6 2	Miami Ohio State	Glades Central	Belle Glade, Fla.
33	Bosa, Joey Boston, Tre	DE S	6-5 6-1	280 205	22 25	4	North Carolina	St. Thomas Aquinas North Fort Myers	Ft. Lauderdale, Fla. Fort Myers, Fla.
57	Brown, Jatavis	OLB	5-11	203	23	2	Akron	Glades Central	Belle Glade, Fla.
10	Clemens, Kellen	QB	6-2	220	34	12	Oregon	Burns	Burns, Ore.
80	Culkin, Sean	TE	6-5	255	24	R	Missouri	Christian	Indian Rocks Beach, Fla.
43	Davis, Michael	СВ	6-2	195	22	R	Brigham Young	Glendale	Glendale, Calif.
48	Dzubnar, Nick	ILB	6-1	240	26	3	Cal Poly-San Luis Obispo	Mission Viejo	Mission Viejo, Calif.
30	Ekeler, Austin	RB	5-10	200	22	R	Western State, Colo.	Eaton	Eaton, Colo.
51	Emanuel, Kyle	OLB	6-3	250	26	3	North Dakota State	Schuyler Central	Schuyler, Neb.
66	Feeney, Dan	G	6-4	310	23	R	Indiana	Sandburg	Orland Park, Ill.
85	Gates, Antonio	TE	6-4	255	37	15	Kent State	Central	Detroit, Mich.
28	Gordon, Melvin	RB	6-1	215	24	3	Wisconsin	Bradford	Kenosha, Wis.
58 26	Harris, Nigel Hayward, Casey	OLB CB	6-2 5-11	230 192	22 28	R 6	South Florida Vanderbilt	Hillsborough Perry	Tampa, Fla. Perry, Ga.
86	Henry, Hunter	TE	6-5	250	22	2	Arkansas	Pulaski Academy	Little Rock, Ark.
54	Ingram, Melvin	DE	6-2	247	28	6	South Carolina	Richmond County	Rockingham, N.C.
15	Inman, Dontrelle	WR	6-3	205	28	4	Virginia	Batesburg-Leesville	Batesburg, S.C.
25	Jenkins, Rayshawn	S	6-2	220	23	R	Miami	Admiral Farragut	St. Petersburg, Fla.
7	Jones, Cardale	QB	6-5	250	25	2	Ohio State	Cleveland Glenville	Cleveland, Ohio
8	Kaser, Drew	Р	6-2	206	24	2	Texas A&M	Walsh Jesuit	Stow, Ohio
20	King, Desmond	CB	5-10	200	22	R	lowa	East English Village	Detroit, Mich.
94	Liuget, Corey	DT	6-2	300	27	7	Illinois	Hialeah	Miami, Fla.
61	Marz, Tyler	T	6-7	316	25	1	Wisconsin	Springfield	Springfield, Minn.
40	McCain, Chris	DE	6-5	236	25	3	California	Northern Guilford	Greensboro, N.C.
84	McGrath, Sean	TE NT	6-5 6-1	259 311	29 32	3 11	Henderson State, Ark. California	Carmel Catholic Crenshaw	Mundelein, III.
92 9	Mebane, Brandon Novak, Nick	K	6-0	200	32 36	10	Marvland	Albemarle	Los Angeles, Calif. San Diego, Calif.
76	Okung, Russell	T	6-5	310	29	8	Oklahoma State	George Bush	Fort Bend, Texas
32	Oliver, Branden	RB	5-8	208	26	4	Buffalo	Southridge	Miami, Fla.
49	Onwualu, James	OLB	6-1	235	23	R	Notre Dame	Cretin-Derham Hall	St. Paul, Minn.
95	Palepoi, Tenny	DT	6-1	298	26	4	Utah	Skyline	Salt Lake City, Utah
31	Phillips, Adrian	S	5-11	210	25	3	Texas	Garland	Garland, Texas
93	Philon, Darius	DE	6-1	300	23	3	Arkansas	Vigor	Mobile, Ala.
50	Pullard, Hayes	LB	6-0	235	25	3	USC	Crenshaw	Inglewood, Calif.
73	Pulley, Spencer	C-G	6-4	308	24	2	Vanderbilt	Evangelical Christian	Cordova, Tenn.
17	Rivers, Philip	QB	6-5	228	35	14	North Carolina State	Athens	Decatur, Ala.
78 68	Schofield, Michael Slauson, Matt	G C-G	6-6 6-5	301 315	26 31	4 9	Michigan Nebraska	Carl Sandburgh Air Force Prep	Orland Park, III. Colorado Springs, Colo.
71	Square, Damion	NT	6-2	293	28	5	Alabama	Yates	Houston, Texas
69	Tevi, Sam	T	6-5	315	22	R	Utah	Trinity	Euless, Texas
56	Toomer, Korey	ILB	6-2	235	28	4	Idaho	Shadow Ridge	Las Vegas, Nev.
34	Watt, Derek	FB	6-2	234	24	2	Wisconsin	Pewaukee	Pewaukee, Wis.
79	Wiggins, Kenny	G-T	6-6	314	29	4	Fresno State	Elk Grove	Elk Grove, Calif.
44	Williams, Andre	RB	6-0	220	25	3	Boston College	Parkland	Allentown, Pa.
81	Williams, Mike	WR	6-4	220	23	R	Clemson	Lake Marion	Santee, S.C.
24	Williams, Trevor	CB	5-11	191	24	2	Penn State	Calvert Hall College	Baltimore, Md.
16	Williams, Tyrell	WR	6-4	205	25	3	Western Oregon	Cascade	Salem, Ore.
47	Windt, Mike	LS	6-1	237	31	8	Cincinnati	Elder	Cincinnati, Ohio
DDACT	ICE SQUAD								
	Bowman, Braedon	TE	6-3	240	23	2	South Alabama	Skyline	Mesa, Ariz.
67	Boyko, Brett	G	6-6	301	25	1	Nevada-Las Vegas	St. Joseph's	Saskatoon, Saskatchewan
35	Daniels, LeShun	RB	6-0	225	22	R	Iowa	Harding	Warren, Ohio
11	Davis, Geremy	WR	6-3	211	25	3	Connecticut	Norcross	Lawrenceville, Ga.
29	Mager, Craig	CB	5-11	200	25	3	Texas State	Luling	Luling, Texas
88	Patton, Andre	WR	6-2	200	23	R	Rutgers	St. Elizabeth	Wilmington, Del.
27	Richards, Jeff	CB	6-2	210	26	1	Emporia State	Del City	Del City, Okla.
98	Rochell, Isaac	DE	6-4	280	22	R	Notre Dame	Eagle's Landing Christian	McDonough, Ga.
82 44	Scott, Artavis Williams, Andre	WR RB	5-11 6-0	195 220	22 25	R 3	Clemson Boston College	East Lake Parkland	Tarpon Springs, Fla. Allentown, Pa.
44	Williams, Andre	ND	0-0	220	23	3	Boston College	Paikiallu	Allentown, Pa.
RESER	VE-INJURED								
89	Burse, Isaiah	WR-KR	5-10	187	25	3	Fresno State	Modesto Christian	Modesto, Calif.
63	Clark, Donavon	G	6-4	315	24	2	Michigan State	Finneytown	Cincinnati, Ohio
45	Cleveland, Asante	TE	6-5	260	25	3	Miami	Christian Brothers	Sacramento, Calif.
96	Eulls, Kaleb	DT	6-4	309	26	2	Mississippi State	Yazoo County	Yazoo County, Miss.
27	Farrow, Kenneth	RB	5-9	219	24	2	Houston	L.D. Bell	Hurst, Texas
77	Lamp, Forrest	G	6-4	310	23	R	Western Kentucky	Venice	Venice, Fla.
46	Landrum, Christopher	DE	6-2	245	25	2	Jacksonville State, Ala.	Sweet Water	Sweet Water, Ala.
50	Moore, Mike	OLB	6-0 E 11	235	24	R	Kansas State	Skyline Coral Gables	Dallas, Texas
52 22	Perryman, Denzel	ILB	5-11 5-10	240	24	3	Miami Toyas Christian	Coral Gables	Coral Gables, Fla.
22	Verrett, Jason	СВ	5-10	188	26	4	Texas Christian	Rodriguez	Fairfield, Calif.
RESER 75	VE-NON-FOOTBALL ILLNESS LIST Hairston, Chris	G-T	6-6	330	28	6	Clemson	Carver	Winston-Salem, N.C.

GAME RELEASE 31 OAKLAND RAIDERS WEEK 6



2017 ROSTER BY POSITION



V 1			649 35						
Quart	erbacks – (3)	Pos.	Ht.	Wt.	Age	Exp.	College	How Aca.	GP-GS-DNP-INA ('16)
<u>Quarte</u> 7	Cardale Jones	QB	6-5	250	25	2	Ohio State	T (BUF)-'17	1-0-0-15
10	Kellen Clemens	QB	6-2	220	34	12	Oregon	UFA (STL)-'14	12-0-4-0
17	Philip Rivers	QB	6-5	228	35	14	North Carolina State	T (NYG)-'04	16-16-0-0
	ng Backs & Fullbacks – (5)	QD	0 3	220	33		North caronna state	1 (1410) 04	10 10 0 0
28	Melvin Gordon	RB	6-1	215	24	3	Wisconsin	D1-'15	13-11-0-3
30	Austin Ekeler	RB	5-10	200	22	R	Western State, Colo.	FA-'17	0-0-0-0
32	Branden Oliver	RB	5-8	208	26	4	Buffalo	FA-'17	0-0-0-0
34	Derek Watt	FB	6-2	234	24	2	Wisconsin	D6-'16	16-2-0-0
44	Andre Williams	RB	6-0	220	25	3	Boston College	W (NYG)-'16	1-0-0-2
Wide I	Receivers – (6)						-		
12	Travis Benjamin	WR-KR	5-10	175	27	6	Miami	UFA (CLE)-'16	14-8-0-2
13	Keenan Allen	WR	6-2	211	25	5	California	D3-'13	1-1-0-0
15	Dontrelle Inman	WR	6-3	205	28	4	Virginia	FA-'14	16-16-0-0
16	Tyrell Williams	WR	6-4	205	25	3	Western Oregon	FA-'15	16-12-0-0
81	Mike Williams	WR	6-4	220	23	R	Clemson	D1-'17	0-0-0-0
	<u>inds – (4)</u>					_			
80	Sean Culkin	TE	6-5	255	24	R	Missouri	FA-'17	0-0-0-0
84	Sean McGrath	TE	6-5	259	29	3	Henderson State, Ark.	FA-'15	16-5-0-0
85	Antonio Gates	TE	6-4	255	37	15	Kent State	FA-'03	14-9-0-2
86	Hunter Henry	TE	6-5	250	22	2	Arkansas	D2-'16	15-10-0-1
Orrens 61	sive Linemen – (10) Tyler Marz	т	6-7	316	25	1	Wisconsin	PS (TEN.)-'17	0-0-0-0
66	Dan Feeney	G	6-4	310	23	R	Indiana	D3-'17	0-0-0
68	Matt Slauson	C-G	6-5	315	31	9	Nebraska	FA-'16	16-16-0-0
69	Sam Tevi	T	6-5	315	22	R	Utah	D6-'17	0-0-0-0
72	Joe Barksdale	. t	6-5	326	28	7	Louisiana State	FA-'15	15-15-0-1
73	Spencer Pulley	c-G	6-4	308	24	2	Vanderbilt	FA-'16	16-0-0-0
76	Russell Okung	T	6-5	310	29	8	Oklahoma State	UFA (DEN)-'17	*16-16-0-0
77	Forrest Lamp	Ġ	6-4	310	23	R	Western Kentucky	D2-'17	0-0-0-0
78	Michael Schofield	Ğ	6-6	301	26	4	Michigan	W-'17	*16-16-0-0
79	Kenny Wiggins	G-T	6-6	314	29	4	Fresno State	FA-'17	13-1-0-3
	sive Linemen – (9)								
40	Chris McCain	DE	6-5	236	25	3	California	FA-'16	0-0-0-0
54	Melvin Ingram	DE	6-2	247	28	6	South Carolina	D1-'12	16-16-0-0
71	Damion Square	NT	6-2	293	28	5	Alabama	W (KC)-'14	11-7-0-0
92	Brandon Mebane	NT	6-1	311	32	11	California	UFA (SEA)-'16	10-10-0-0
93	Darius Philon	DE	6-1	300	23	3	Arkansas	D6-'15	14-2-0-2
94	Corey Liuget	DT	6-2	300	27	7	Illinois	D1-'11	16-16-0-0
95 97	Tenny Palepoi Jerry Attaochu	DT DE	6-1 6-3	298 252	26 24	4 4	Utah	FA-'14 D2-'14	13-0-0-0
99	Joey Bosa	DE	6-5	280	24	2	Georgia Tech Ohio State	D2- 14 D1-'16	8-1-0-3 12-11-0-3
	ickers – (8)	DE	0-5	200	22	2	Offic State	D1- 10	12-11-0-5
48	Nick Dzubnar	ILB	6-1	240	26	3	Cal Poly-San Luis Obispo	FA-'15	4-0-0-1
49	James Onwualu	OLB	6-1	235	23	R	Notre Dame	FA-'17	0-0-0-0
50	Haves Pullard	OLB	6-0	235	25	3	USC	W-'17	16-0-0
51	Kyle Emanuel	OLB	6-3	250	26	3	North Dakota State	D5-'15	16-11-0-0
52	Denzel Perryman	ILB	5-11	240	24	3	Miami	D2'-15	12-11-0-4
56	Korey Toomer	ILB	6-2	235	28	4	Idaho	FA-'16	13-8-0-0
57	Jatavis Brown	OLB	5-11	221	23	2	Akron	D5-'16	12-7-0-4
58	Nigel Harris	OLB	6-2	230	22	R	South Florida	FA-'17	0-0-0-0
	<u>rbacks – (4)</u>								
20	Desmond King	CB	5-10	200	22	R	lowa	D5-'17	0-0-0-0
24	Trevor Williams	СВ	5-11	191	24	2	Penn State	FA-'16	12-5-0-0
26	Casey Hayward	СВ	5-11	192	28	6	Vanderbilt	UFA (GB)-'16	16-14-0-0
43	Michael Davis	СВ	6-2	195	22	R	Brigham Young	FA-'17	0-0-0-0
Safetie		S	c 2	220	23	ь.	Minmi	D4-'17	0000
25	Rayshawn Jenkins Adrian Phillips		6-2	220 210	23 25	R 3	Miami Texas	D4-17 FA-'14	0-0-0-0 14.6.0.3
31 33	Tre Boston	S S	5-11 6-1	210	25 25	3 4		FA- 14 FA-'17	14-6-0-2 *15-10-0-0
33 37	Jahleel Addae	S S	5-1 5-10	205 195	25 27	4 5	North Carolina Central Michigan	FA- 17 FA-'13	*15-10-0-0 8-8-0-8
	lists – (3)	3	2-10	133	21	Э	Central Milchigan	LW- 12	0-8-0-8
<u> </u>	Drew Kaser	Р	6-2	206	24	2	Texas A&M	D6-'16	16-0-0-0
9	Novak, Nick	K	6-0	200	36	10	Maryland	FA-'17	16-0-0-0
47	Mike Windt	LS	6-1	237	31	8	Cincinnati	FA-'10	16-0-0-0
.,		25				-		··· =-	== 0 0 0

2017 COACHING STAFF



Head Coach Anthony Lynn
Special Teams Coordinator-Assistant Head Coach George Stewart
Offensive Coordinator Ken Whisenhunt
Defensive Coordinator Gus Bradley
Assistant Offensive Line James Cregg
Assistant Defensive Backs Chris Harris
Assistant Defensive Line Eric Henderson
Defensive Assistant
Tight Ends John McNulty
Offensive Line Pat Meyer
Defensive Backs Ron Milus
Offensive Assistant Mark Ridgley
Running Backs Alfredo Roberts
Quality Control-Offense Dan Shamash
Wide Receivers Nick Sirianni
Defensive LineGiff Smith
Linebackers Richard Smith
Quarterbacks Shane Steichen
Assistant Special Teams Marquice Williams
Head Strength and Conditioning Coach John Lott
Assistant Strength Coach Jonathan Brooks
Assistant Strength Coach Larry Jackson



PRONUNCIATION GUIDE



Jahleel (jah-LEEL) Addae (uh-DIE)

Jerry Attaochu (uh-TAU-choo)

Tre (tray) Boston

Jatavis (juh-TAY-vis) Brown

Nick **Dzubnar** (duh-ZOOB-nar)

Austin Ekeler (ECK-uh-ler)

Nigel (NY-jull) Harris

Drew Kaser (KAY-zer)

Corey Liuget (LEE-jit)

Tyler Marz (MER-its)

Brandon **Mebane** (me-BANE)

Nick Novak (Know-Vack)

Russell **Okung** (oh-KOONG)

James Onwualu (on-WALL-ooh)

Tenny Palepoi (PAL-uh-poy)

Darius **Philon** (PHI-lawn)

Hayes **Pullard** (Pull-LARD)

Sam **Tevi** (teh-VEE)

Tyrell (TIE-rell) Williams

2017 TRANSACTIONS



1/2	Brett Boyko (T)	re-signed
1/2		re-signed
		re-signed
		re-signed re-signed
		re-signedre-signed
		re-signed
1/9		contract expired
1/5		contract expired
1/10		contract expired
1/10		signed
1/18	Da'Ron Brown (WR)	signed
1/19		signed
2/28		designated non-exclusive franchise player
3/7		released
	D.J. Fluker (G-T)	released
		released
3/9		contract expired
	Jahleel Addae (S)	re-signed
	Isaiah Burse (WR-KR)	exclusive rights free agent
		contract expired
	Kellen Clemens (OR)	contract expired
		re-signed
		exclusive rights free agent
		contract expired
		exclusive rights free agent
		contract expired
		contract expired
	Dontrelle Inman (WR)	restricted free agent tender
	Sean Lissemore (NT)	contract expired
	Robert McClain (CB)	contract expired
	Dexter McCluster (RB-KR)	contract expired
	Sean McGrath (TE)	exclusive rights free agent
		contract expired
		contract expired
		exclusive rights free agent
		contract expired
		contract expired
		restricted free agent tender
		contract expired
	Andre Williams (RB)	exclusive rights free agent
		contact expired
	Mike Windt (LS)	contract expired
		re-signed
		contract expired
3/10		signed
		signed
3/13		
		released
		re-signed
3/14		waived
3/20		signed tender
	Tenny Palepoi (DT)	re-signed
	Kenny Wiggins (G-T)	re-signed
3/21	Kenjon Barner (RB)	signed
3/22		signed tender
3/23		re-signed
3/30		signed tender
4/3		signed tender
4/3		signed tender
4/4		
		signed tender
4/12	Jeff Cumberland (TE)	re-signed
4/25	Dontrelle Inman (WR)	signed tender
4/27		Drafted 1
4/28	Dan Feeney (G)	Drafted 3
	Tyler Johnstone (T)	waived
		Drafted 2
4/29	Rayshawn Jenkins (S)	Drafted 4
	Desmond King (CB)	Drafted 5
		Drafted 7
		Drafted 6
5/1		waived
		UFA not asked to re-sign
5/10		
		UFA not asked to re-sign
		UFA not asked to re-sign
		UFA not asked to re-sign
	Tourek Williams (OLB)	UFA not asked to re-sign
5/11	Zamir Carlis (DT)	waived
5/12	Sean Culkin (TE)	signed
		signed
	James Onwualu (ILB)	signed
	Andre Patton (WR)	signed
		signed
		waived
9/9		waived-injury settlement
9/9 9/11		added from practice squad
3/11		
0/42		waived
9/13	renny Palepoi (WR)	came off reserve/suspended list
9/14		practice squad
		waived
9/16		added from practice squad
		waived
9/19		practice squad
9/19		practice squad
J/ 20		
0/22		reserve/non-football illness list
9/23		reserve/injured
40/2		added from practice squad
10/2		placed on exempt list
10/2		waived
		released from practice squad
10/4		practice squad
10/5		signed
		waived
10/7		added from practice squad
		waived

	Brandon Stewart (CB)	
	Sam Tevi (T) Brad Watson (CB)	
	Mike Williams (WR)	
	Mason Zandi (T)	
5/15	Tre Boston (S)	
	Orlando Franklin (G)	
5/16	Carlos Fields (OLB)	
5/17	Mitchell Paige (WR)	
5/18	Mason Zandi (T)	
5/16	Toby Baker (P) Rayshawn Jenkins (S)	
6/2	Dan Feeney (G)	
0,2	Michael Lee (CB)	
6/8	Ryan Reid (CB)	signed
6/13	Melvin Ingram (DE)sig	
7/26	Cardale Jones (QB)acq	
7/27	Eli Jenkins (QB)	
8/4	Dillon DeBoer (C)	
	Barrett Gouger (OC/OG)	signed
0./7	Darrell Stuckey (S)releas	sed-failed physical
8/7	Asante Cleveland (TE)	
	Cameron Posey (WR)	
8/11	Matt Weiser (TE)	
-,	Adrian McDonald (S)	
8/15	Mike Moore (LB)	
	Kyle Coleman (LB)	
8/22	Christopher Landrum (DE)	waived-injured
	Whitney Richardson (DE)	
9/2	Toby Baker (P)	
	Mike Bercovici (QB)	
	Brett Boyko (G)	
	Da'Ron Brown (WR) Ryan Carrethers (NT)	
	Kyle Coleman (LB)	
	Michael Davis (CB)	
	Mike Estes (TE)	
	Randall Evans (CB)	
	Barrett Gouger (C-G)	
	Jamaal Jones (WR)	
	Josh Lambo (K)	
	Mitchell Paige (WR)	
	Andre Patton (WR)	
	Cameron Posey (WR)	
	Trovon Reed (CB)	
	Ryan Reid (CB)	
	Whitney Richardson (DE)	
	Artavis Scott (WR)	
	Brandon Stewart (CB)	
	Brad Watson (CB)	waived
	Matt Weiser (TE)	
	Andre Williams (RB)	
	Isaiah Burse (WR)	
	Tyreek Burwell (T)	
	Donavon Clark (G)	
	Kenneth Farrow (RB)	
	Joshua Perry (LB)	
	Kenjon Barner (RB)	
	Kellen Clemens (QB)	
	Jeff Cumberland (TE)	released
	Dwight Lowery (S)	
	Tenny Palepoi (DT)r	
	Max Tuerk (C)r	
0/2	Forrest Lamp (G)	
9/3	Jeff Richards (CB)	
	Geremy Davis (WR)	
	Craig Mager (CB)	
	Brett Boyko (G)	
	Michael Davis (CB)	
	Randall Evans (CB)	
	Andre Patton (WR)	
	Whitney Richardson (DE)	
	Artavis Scott (WR)	
0/4	Andre Williams (RB)	
9/4	Kellen Clemens (QB) Denzel Perryman (LB)	
	Hayes Pullard (LB)	reserve-irijured claimed
	Nick Dzubnar (LB)	
	Geremy Davis (WR)	
	Joseph Jones (LB)	
	Craig Mager (CB)	practice squad
	Randall Evans (CB)	
9/5	Nick Dzubnar (LB)	
9/6	Braedon Bowman (TE)	practice squad
	Isaac Rochell (DE)	
	Jeff Richards (CB)	practice squad

Artavis Scott (WR).....signed





DEPTH CHART



UNOFFICIAL

OFFE	NSE							
WR	13	KEENAN ALLEN	15	Dontrelle Inman	[81	Mike Williams]		
LT	76	RUSSELL OKUNG	69	Sam Tevi	61	Tyler Marz		
LG	68	MATT SLAUSON	78	Michael Schofield				
C	73	SPENCER PULLEY	66	<u>Dan Feeney</u>				
RG	79	KENNY WIGGINS	66	Dan Feeney				
RT	72	JOE BARKSDALE	78	Michael Schofield	69	Sam Tevi	61	Tyler Marz
TE	85	ANTONIO GATES	86	Hunter Henry	84	Sean McGrath	80	Sean Culkin
WR	16	TYRELL WILLIAMS	12	Travis Benjamin				
QB	17	PHILIP RIVERS	10	Kellen Clemens	7	Cardale Jones		
FB	34	DEREK WATT						
RB	28	MELVIN GORDON	32	Branden Oliver	30	Austin Ekeler	44	Andre Williams
DEFE	NSE							
DE	99	JOEY BOSA	95	Tenny Palepoi				
NT	92	BRANDON MEBANE	71	Damion Square				
DT	94	COREY LIUGET	93	Darius Philon				
LEO	54	MELVIN INGRAM	40	Chris McCain	97	Jerry Attaochu		
OTTO	51	KYLE EMANUEL	49	James Onwualu				
MIKE	56	KOREY TOOMER	50	Hayes Pullard	48	Nick Dzubnar		
WILL	57	JATAVIS BROWN	58	Nigel Harris				
LCB	26	CASEY HAYWARD	20	Desmond King				
SS	37	JAHLEEL ADDAE	31	Adrian Phillips	25	Rayshawn Jenkins		
FS	33	TRE BOSTON	25	Rayshawn Jenkins				
RCB	24	TREVOR WILLIAMS	43	Michael Davis				

SPECIAL TEAMS

P	8	DREW KASER				
K	9	NICK NOVAK				
Н	8	DREW KASER				
LS	47	MIKE WINDT				
KR	30	AUSTIN EKELER	20	Desmond King	32	Branden Oliver
PR	12	TRAVIS BENJAMIN	20	Desmond King	30	Austin Ekeler

Rookies underlined

[] Denotes injured, reserve-injured, reserve-suspended



THE LAST TIME





RUSHING

200 Yards Rushing, Individual

CHARGERS -LaDainian Tomlinson, Dec. 28, 2003, vs. Oakland (243 yards) OPPONENT -Adrian Peterson, Nov. 4, 2007, at Minnesota (296 yards)

100 Yards Rushing, Individual

Melvin Gordon, Oct. 8, 2017, at New York Giants (105 yards) CHARGERS -OPPONENT -LeGarrette Blount, Oct. 1, 2017, vs. Philadelphia (136 yards)

100 Yards Rushing, One Half, Individual

CHARGERS -Melvin Gordon, Nov. 6, 2016, vs. Tennessee (100 yards in first half) OPPONENT -Kareem Hunt, Sept. 24, 2017, vs. K.C. (121 yards in second half)

Two 100-Yard Rushers

Darren Sproles (122 yards) and LaDainian Tomlinson (116 CHARGERS -

yards), Dec. 16, 2007, vs. Detroit

OPPONENT -Frank Gore (158 yards) and Colin Kaepernick (151 yards), Dec.

20, 2014, at San Francisco

Four Touchdowns Rushing, Individual

CHARGERS -LaDainian Tomlinson, Oct. 14, 2007, vs. Oakland (3, 27, 13, 41 yards)

OPPONENT -Never

Three Touchdowns Rushing, Individual

CHARGERS -Ryan Matthews, Jan. 2, 2011, at Denver (27, 12, 31 yards) OPPONENT -Darrel Young, Nov. 3, 2013, at Washington (1, 1, 4 yards)

Two Touchdowns Rushing, Individual

CHARGERS -Melvin Gordon, Oct. 23, 2016, at Atlanta (2, 3 yards) OPPONENT -Isaiah Crowell, Dec. 24, 2016, at Cleveland (8, 4 yards)

PASSING

500 Yards Passing, Individual

CHARGERS -Philip Rivers, Oct. 18, 2015, at Green Bay (503 yards)

OPPONENT -Never

400 Yards Passing, Individual CHARGERS -Philip Rivers, Oct. 18, 2015, at Green Bay (503 yards)

OPPONENT -Michael Vick, Sept. 15, 2013, at Philadelphia (428 yards)

300 Yards Passing, Individual

CHARGERS -Philip Rivers, Oct. 1, 2017, vs. Philadelphia (347 yards) OPPONENT -Marcus Mariota, Nov. 6, 2016, vs. Tennessee (313 yards)

Six Touchdown Passes, Individual CHARGERS -Dan Fouts, Nov. 22, 1981, at Oakland (12, 15, 29, 4, 5, 6 yards)

OPPONENT -Never

Five Touchdown Passes, Individual

Drew Brees, Oct. 31, 2004, vs. Oakland (17, 13, 23, 5, 1 vards) CHARGERS -OPPONENT -Gus Frerotte, Nov. 19, 2000, at Denver (1, 5, 26, 10, 5 yards)

Four Touchdown Passes, Individual

CHARGERS -Philip Rivers, Oct. 9, 2016, at Oakland (29, 18, 1, 4 yards) Derek Carr, Oct. 12, 2014, at Oakland (77, 6, 47, 6 yards) OPPONENT -

Three Touchdown Passes, Individual

CHARGERS -Philip Rivers, Oct. 8, 2017, at New York Giants (6, 25, 10 yards) Marcus Mariota, Nov. 6, 2016, vs. Tennessee (16, 7, 8 vards) OPPONENT -

Six Interceptions Thrown, Individual

Ed Luther, Oct. 31, 1983, vs. Washington CHARGERS -OPPONENT -Peyton Manning, Nov. 11, 2007, vs. Indianapolis

Five Interceptions Thrown, Individual

Craig Whelihan, Dec. 13, 1998, at Seattle CHARGERS -OPPONENT -Jon Kitna, Dec. 16, 2007, vs. Detroit

Four Interceptions Thrown, Individual

Philip Rivers, Nov. 13, 2016, vs. Miami CHARGERS

OPPONENT -Peyton Manning, Nov. 28, 2010, at Indianapolis

RECEIVING

10 or More Receptions, Individual

Danny Woodhead, Oct. 25, 2015, vs. Oakland (11 receptions) CHARGERS -OPPONENT -Jarvis Landry, Sept. 17, 2017, vs. Miami (13 receptions)

200 Yards Receiving, Individual

CHARGERS -Malcom Floyd, Oct. 10, 2010, at Oakland (213 yards) OPPONENT -Chad Johnson, Nov. 12, 2006, at Cincinnati (260 yards) 100 Yards Receiving, Individual

CHARGERS -Keenan Allen (138 yards) and Tyrell Williams (115 yards),

Oct. 1, 2017, vs. Philadelphia

OPPONENT -DeVante Parker, Nov. 13, 2016, vs. Miami (103 yards)

100 Yards Receiving, One Half, Individual

CHARGERS -Tyrell Williams, Nov. 13, 2016, vs. Miami (109 yards in 2nd half) OPPONENT -Julio Jones, Oct. 23, 2016, at Atlanta (107 yards in first half)

Two 100-Yard Receivers

CHARGERS -Keenan Allen (138 yards) and Tyrell Williams (115 yards),

Oct. 1, 2017, vs. Philadelphia

OPPONENT -Emmanuel Sanders (120 yards) and Demaryius Thomas

(105 yards), Oct. 23, 2014, at Denver

Five Touchdown Receptions, Individual

CHARGERS -Kellen Winslow, Nov. 22, 1981, at Oakland (15, 29, 4, 5, 3 yards)

OPPONENT -Never

Four Touchdown Receptions, Individual

CHARGERS -Kellen Winslow, Nov. 22, 1981, at Oakland (15, 29, 4, 5, 3 yards) OPPONENT -Daryl Turner, Sept. 15, 1985, vs. Seattle (34, 15, 30, 7 yards)

Three Touchdown Receptions, Individual

CHARGERS -Danny Woodhead, Dec. 20, 2015, vs. Miami (20, 9, 9 yards) OPPONENT -Emmanuel Sanders, Oct. 23, 2014, at Denver (2, 31, 3 yards)

Two Touchdown Receptions, Individual

CHARGERS -Melvin Gordon, Oct. 8, 2017, at New York Giants (6, 10 yards)

OPPONENT -Bennie Fowler III, Sept. 11, 2017, at Denver (5, 6 yards)

COMBINATION

100 Yards Rushing and Receiving, Individual

CHARGERS -Lionel James, Sept. 22, 1985, at Cincinnati (127 yards rushing, 118 yards receiving) Essex Johnson, Sept. 30, 1973, vs. Cincinnati OPPONENT -

(121 yards rushing, 116 yards receiving)

300-Yard Passer, 100-Yard Rusher and 100-Yard Receiver CHARGERS -

Philip Rivers (313 yards passing), Brandon Oliver (101 yards rushing) and Malcom Floyd (103 yards receiving),

Oct. 12, 2014, at Oakland

Ben Roethlisberger (333 yards passing), Rashard Mendenhall OPPONENT -

(165 yards rushing) and Hines Ward

(113 yards receiving), Oct. 4, 2009, at Pittsburgh

INTERCEPTIONS

Four Interceptions, Individual

CHARGERS Never

OPPONENT -Kwamie Lassiter, Dec., 17, 1998, at Arizona

Three Interceptions, Individual

CHARGERS -Antonio Cromartie, Nov. 11, 2007, vs. Indianapolis OPPONENT -Kwamie Lassiter, Dec., 17, 1998, at Arizona

Two Interceptions, Individual

CHARGERS — OPPONENT — Casey Hayward, Sept. 18, 2016, vs. Jacksonville Terrance Mitchell, Sept. 24, 2017, vs. Kansas City

Interception Returned for Touchdown CHARGERS — Jaheel Addae, Jan. 1, 2017, vs. Kansas City (90 yards; Alex Smith, passer)

OPPONENT -Lavonte David, Dec. 4, 2016, vs. Tampa Bay

(15 yards; Philip Rivers, passer)

SACKS

Five Sacks, Individual

CHARGERS — Leslie O'Neal, Nov. 16, 1986, vs. Dallas

OPPONENT -Never

Four-and-One-Half Sacks, Individual

CHARGERS -Leslie O'Neal, Nov. 16, 1986, vs. Dallas OPPONENT -Hugh Douglas, Oct. 18, 1998, vs. Philadelphia

Four Sacks, Individual

CHARGERS -Antwan Barnes, Dec. 18, 2011, vs. Baltimore OPPONENT -Justin Houston, Dec. 28, 2014, at Kansas City

Three-and-One-Half Sacks, Individual

CHARGERS -Kendall Reyes, Dec. 23, 2012, at New York Jets OPPONENT -Justin Houston, Dec. 28, 2014, at Kansas City

OAKLAND RAIDERS WEEK 6 GAME RELEASE Three Sacks, Individual

CHARGERS -Melvin Ingram, Sept. 24, 2017, vs. Kansas City OPPONENT -Dee Ford, Dec. 13, 2015, at Kansas City

Two-and-One-Half Sacks, Individual

CHARGERS -Melvin Ingram, Sept. 24, 2017, vs. Kansas City OPPONENT -Dee Ford. Dec. 13, 2015, at Kansas City

Two Sacks, Individual

CHARGERS -Melvin Ingram & Joey Bosa, Oct. 8, 2017, at New York Giants

OPPONENT -Bruce Irvin, Dec. 18, 2016, vs. Oakland

TOUCHDOWNS

Five Touchdowns, Individual

CHARGERS -Kellen Winslow, Nov. 22, 1981, at Oakland (15-, 29-, 4-, 5-3-yard receptions)

OPPONENT -Never

Four Touchdowns, Individual

CHARGERS -Danny Woodhead, Dec. 20, 2015, vs. Miami (2-yard run; 20-, 9-, 9-yard receptions) Harvey Williams, Nov. 16, 1997, vs. Oakland OPPONENT -

(1-, 1-yard runs; 8-, 32-yard receptions)

Three Touchdowns, Individual

Melvin Gordon, Oct. 23, 2016, at Atlanta CHARGERS -(2-, 3-yard runs; 5-yard reception) OPPONENT -John Kuhn, Oct. 2, 2016, vs. New Orleans (1-, 1-yard runs; 4-yard reception)

FIELD GOALS/PATs

Six Field Goals Made, Individual

CHARGERS -Greg Davis, Oct. 5, 1997, at Oakland (30, 22, 38, 43, 33, 33 yards) OPPONENT -Phil Dawson, Nov. 5, 2006, vs. Cleveland (37, 20, 42, 30, 36, 35 yards)

Five Field Goals Made, Individual

CHARGERS -Nate Kaeding, Sept. 10, 2012, at Oakland (23, 28, 19, 41, 45 yards) OPPONENT -Justin Tucker, Nov. 1, 2015, at Baltimore (48, 29, 48, 45, 39 yards)

Four Field Goals Made, Individual

CHARGERS -Josh Lambo, Oct. 23, 2016, at Atlanta (40, 37, 33, 42 yards) OPPONENT -Sebastian Janikowski, Dec. 18, 2016, vs. Oakland (45, 33, 21, 44 yards)

50-Yard Field Goal, Individual

CHARGERS -Josh Lambo, Jan. 3, 2016, at Denver (50 yards) OPPONENT -Cody Parkey, Sept. 17, 2017, vs. Miami (54 yards)

Blocked Field-Goal Attempt

Darrell Stuckey, Nov. 23, 2014, vs. St. Louis CHARGERS -

(46-yard Greg Zuerlein attempt)

OPPONENT -Shelby Harris, Sept. 11, 2017, at Denver

(44-yard Younghoe Koo attempt)

Two-Point Conversion

CHARGERS -Ladarius Green, Oct. 25, 2015, vs. Oakland (Philip Rivers, passer) OPPONENT -Mike Evans, Dec. 4, 2016, vs. Tampa Bay (Jameis Winston, passer)

Point After Touchdown Missed

Josh Lambo, Dec. 18, 2016, vs. Oakland (second attempt, blocked) CHARGERS -OPPONENT -Jason Myers, Nov. 29, 2015, at Jacksonville (second attempt, wide right)

Blocked Point After Touchdown

John Parrella, Nov. 4, 2001, vs. Kansas City (Todd Peterson, first attempt) CHARGERS -OPPONENT -Keith McGill, Dec. 18, 2016, vs. Oakland (Josh Lambo, second attempt)

PUNTING

80-Yard Punt

CHARGERS -Never

OPPONENT -Dustin Colquitt, Dec. 2, 2007, at Kansas City (81 yards)

70-Yard Punt

CHARGERS -Mike Scifres, Sept. 21, 2014, at Buffalo (72 yards) OPPONENT -Kevin Huber, Dec. 1, 2013, vs. Cincinnati (75 yards)

60-Yard Punt

CHARGERS -Drew Kaser, Oct. 8, 2017, at New York Giants (68 yards) OPPONENT -Dustin Colquitt, Sept. 24, 2017, vs. Kansas City (63 yards)

Blocked Punt

Jerry Attaochu, Sept. 8, 2014, at Arizona (Drew Butler, punter) CHARGERS -OPPONENT -Hayes Pullard, Nov. 29, 2015, at Jacksonville (Mike Scifres, punter) 10 or More Punts, Individual

CHARGERS -Mike Scifres, Dec. 24, 2006, at Seattle (10 punts for 425 yards) OPPONENT -Chad Stanley, Sept. 15, 2002, vs. Houston (10 punts for 406 yards)

No Punts

CHARGERS -Jan. 1, 2012, at Oakland OPPONENT -Nov. 7, 1976, vs. Baltimore Colts

OTHER SPECIAL TEAMS

Kickoff Returned for Touchdown

CHARGERS -Michael Spurlock, Dec. 30, 2012, vs. Oakland (99 yards) OPPONENT — Percy Harvin, Sept. 11, 2011, vs. Minnesota (103 yards)

Punt Returned for Touchdown

CHARGERS -Michael Spurlock, Dec. 23, 2012, at New York Jets (63 yards)

OPPONENT -Tyreek Hill, Jan. 1, 2017, vs. Kansas City (95 yards)

Blocked Punt Returned for Touchdown

Jacob Hester, Oct. 25, 2009, at Kansas City (Recovered in end CHARGERS -

zone after Hester blocked Dustin Colquitt punt)

Adam Hayward, Nov. 11, 2012, at Tampa Bay (Returned 29 OPPONENT -

yards after Dekoda Watson blocked Mike Scifres punt)

Recovered Own Onside Kick Attempt

CHARGERS -Darrell Stuckey, Nov. 18, 2012, at Denver (Nick Novak, kicker) OPPONENT -Jonathan Grimes, Nov. 27, 2016, at Houston (Nick Novak, kicker)

OTHER DEFENSE

Shutout Posted

CHARGERS — Oct. 5, 2014, vs. New York Jets (31-0 Chargers win)

OPPONENT -Nov. 2, 2014, at Miami (37-0 Miami win)

Fumble Returned for Touchdown

CHARGERS -Dwight Lowery, Nov. 6, 2016, vs. Tennessee (36 yards) OPPONENT -Adrian Clayborn, Oct. 23, 2016, at Atlanta (5 yards)

Safety Scored

CHARGERS -Oct. 13, 2016, vs. Denver (Penalty on Russell Okung in end zone)

OPPONENT — Oct. 8, 2017, at New York Giants (Spencer Pulley fumble out of

end zone)

MISCELLANEOUS

No Penalties

CHARGERS -Oct. 9, 2011, at Denver

OPPONENT — Dec. 4, 2005, vs. Oakland

Game Without Touchdown

CHARGERS -Dec. 13, 2015, at Kansas City OPPONENT -Nov. 16, 2014, vs. Oakland

50 Points, Game

CHARGERS -52, Dec. 28, 2008, vs. Denver OPPONENT -57, Oct. 1, 2000, at St. Louis

40 Points, Game

CHARGERS -43, Nov. 6, 2016, vs. Tennessee OPPONENT -45, Nov. 6, 2011, vs. Green Bay

600 Yards Total Offense, Game

661, Dec. 20, 1982, vs. Cincinnati CHARGERS -OPPONENT -614, Oct. 1, 2000 at St. Louis

500 Yards Total Offense, Game

548, Oct. 18, 2015, at Green Bay CHARGERS -OPPONENT -503, Jan. 3, 2016, at Denver

Regular season games only



Los Angeles Chargers / Week 5 / Through Sunday, October 8, 2017 / Regular Season

Won 1, Lost 4									Rushing			No.	Yds		Δνα	Long	TD
,									M.Gordon			74	273		3.7	21	2
9/11/2017 L		21- 24	1		at Denv	er Bron	cos		B.Oliver			17	58		3.4	26	0
9/17/2017 L		17- 19			Miami D				A.Ekeler			5	35		7.0	35t	1
9/24/2017 L		10- 24			Kansas				T.Benjamin			2	23		11.5	14	0
10/1/2017 L		24- 26			Philadel				P.Rivers			5	5		1.0	8	0
10/8/2017 W		27- 22			at New		•		D.Watt			1	0		0.0	0	0
10/0/2011			_		Los An				Team			104	394		3.8	35t	3
						rgers	Oppo	onent	Opponents			160	806		5.0	69t	4
Total First Downs					Ona	104		103	Deschiles			NI.	Vda		A		TD
Rushing						21		42	Receiving			No.	Yds			Long	TD
Passing						68		53	K.Allen			28 19	401 155		14.3 8.2	50 22	1
Penalty						15		8	M.Gordon T.Williams			19	260		15.3	75t	3 1
3rd Down: Made/At	tt				2	23/61	(31/71				13	198		15.2	44	1
3rd Down Pct.						7.7%		3.7%	T.Benjamin H.Henry			12	138		11.5	25t	2
4th Down: Made/At	tt					1/2		1/4	A.Gates			11	99		9.0	16	1
4th Down Pct.					5	0.0%	2	5.0%	A.Ekeler			8	75		9.4	14	0
Possession Avg.					2	26:53	3	33:07	B.Oliver			5	20		4.0	11	0
Total Net Yards						1728		1757	D.Inman			2	9		4.5	7	0
Avg. Per Game					3	345.6	(351.4	S.McGrath			1	10		10.0	10	0
Total Plays						304		327	Team			116	1365		11.8	75t	9
Avg. Per Play						5.7		5.4	Opponents			95	1071		11.3	48t	8
Net Yards Rushing	g					394		806	• • •								
Avg. Per Game						78.8	•	161.2	Interceptions			No.	Yds		_	Long	TD
Total Rushes						104		160	T.Boston			1	15		15.0	15	0
Net Yards Passing	g					1334		951	A.Phillips			1	4		4.0	4	0
Avg. Per Game					2	266.8		190.2	Team			2	19		9.5	15	0
Sacked/Yards Lost						6/31		7/120	Opponents			5	38		7.6	38	0
Gross Yards						1365		1071	Punting	No	Yds	Avg	Net	ТВ	In	Lg	В
Attempts/Completion	ons				194	4/116	15	50/95	Punting D.Kaser		Yds 1174	Avg 48.9	Net 40.1	TB		_	B 0
Attempts/Completic Completion Pct.	ons				194	4/116 9.8%	15	50/95 3 . 3%	•			_			10	68	
Attempts/Completic Completion Pct. Had Intercepted	ons				194 5	4/116 9.8% 5	15 6	50/95 3.3% 2	D.Kaser	24	1174 1174	48.9	40.1	4	10 10	68 68	0
Attempts/Completic Completion Pct. Had Intercepted Punts/Average	ons				194 5	4/116 9.8% 5 ./ 48.9	15 6	50/95 3.3% 2 /46.2	D.Kaser Team Opponents	24 24	1174 1174 971	48.9 48.9 46.2	40.1 40.1 41.0	4 4	10 10 11	68 68 63	0 0 0
Attempts/Completic Completion Pct. Had Intercepted Punts/Average Net Punting Avg.	ons				19 ₄ 5 24	4/116 9.8% 5 / 48.9 40.1	15 6 21	50/95 3.3% 2 / 46.2 41.0	D.Kaser Team Opponents Punt Returns	24 24	1174 1174 971	48.9 48.9 46.2 et FC	40.1 40.1 41.0 Yds	4 4	10 10 11 Avg	68 68 63 Long	0 0 0 TD
Attempts/Completic Completion Pct. Had Intercepted Punts/Average Net Punting Avg. Penalties/Yards					19 ₄ 5 24	4/116 9.8% 5 / 48.9 40.1 8/ 283	15 6 21	50/95 3.3% 2 /46.2 41.0 0/332	D.Kaser Team Opponents Punt Returns T.Benjamin	24 24	1174 1174 971 Re	48.9 48.9 46.2 et FC 0 6	40.1 40.1 41.0 Yds 70	4 4	10 10 11 Avg 7.0	68 68 63 Long 23	0 0 0 TD 0
Attempts/Completic Completion Pct. Had Intercepted Punts/Average Net Punting Avg. Penalties/Yards Fumbles/Ball Lost					19 ₄ 5 24	4/116 9.8% 5 / 48.9 40.1 3/283	15 6 21	50/95 3.3% 2 /46.2 41.0 0/332 6/2	D.Kaser Team Opponents Punt Returns T.Benjamin Team	24 24	1174 1174 971 Re	48.9 48.9 46.2 et FC 0 6 0 6	40.1 40.1 41.0 Yds 70 70	4 4	10 10 11 Avg 7.0 7.0	68 63 63 Long 23 23	0 0 0 TD 0
Attempts/Completic Completion Pct. Had Intercepted Punts/Average Net Punting Avg. Penalties/Yards Fumbles/Ball Lost Touchdowns					19 ₄ 5 24	4/116 9.8% 5 / 48.9 40.1 8/283 4/1	15 6 21	50/95 3.3% 2 /46.2 41.0 0/332 6/2 12	D.Kaser Team Opponents Punt Returns T.Benjamin Team Opponents	24 24 21	1174 1174 971 Re	48.9 48.9 46.2 et FC 0 6	40.1 40.1 41.0 Yds 70 70 132	4 4	10 10 11 Avg 7.0	68 68 63 Long 23	0 0 0 TD 0
Attempts/Completic Completion Pct. Had Intercepted Punts/Average Net Punting Avg. Penalties/Yards Fumbles/Ball Lost Touchdowns Rushing					19 ₄ 5 24	4/116 9.8% 5 / 48.9 40.1 3/283 4/1 12	15 6 21	50/95 3.3% 2 /46.2 41.0 0/332 6/2 12	D.Kaser Team Opponents Punt Returns T.Benjamin Team	24 24 21	1174 1174 971 Re	48.9 48.9 46.2 et FC 0 6 0 6 4 1 No.	40.1 40.1 41.0 Yds 70 70 132 Yds	4 4	10 10 11 Avg 7.0 7.0 9.4	68 63 Long 23 23 31 Long	0 0 0 TD 0
Attempts/Completic Completion Pct. Had Intercepted Punts/Average Net Punting Avg. Penalties/Yards Fumbles/Ball Lost Touchdowns Rushing Passing					19 ₄ 5 24	4/116 9.8% 5 /48.9 40.1 8/283 4/1 12 3 9	15 6 21	50/95 :3.3% 2 /46.2 41.0 0/332 6/2 12 4	D.Kaser Team Opponents Punt Returns T.Benjamin Team Opponents Kickoff Returns D.King	24 24 21	1174 1174 971 Re	48.9 48.9 46.2 et FC 0 6 0 6 4 1 No.	40.1 40.1 41.0 Yds 70 70 132 Yds 118	4 4	10 10 11 Avg 7.0 7.0 9.4 Avg 19.7	68 68 63 Long 23 23 31 Long 25	0 0 0 TD 0 0 0 TD
Attempts/Completic Completion Pct. Had Intercepted Punts/Average Net Punting Avg. Penalties/Yards Fumbles/Ball Lost Touchdowns Rushing Passing Returns	t		01	03	194 5 24 38	4/116 9.8% 5 /48.9 40.1 8/283 4/1 12 3 9	18 6 21 40	50/95 3.3% 2 /46.2 41.0 0/332 6/2 12 4 8 0	D.Kaser Team Opponents Punt Returns T.Benjamin Team Opponents Kickoff Returns D.King A.Ekeler	24 24 21	1174 1174 971 Re	48.9 48.9 46.2 et FC 0 6 0 6 4 1 No. 6 3	40.1 40.1 41.0 Yds 70 70 132 Yds 118 49	4 4	10 10 11 Avg 7.0 7.0 9.4 Avg 19.7 16.3	68 68 63 Long 23 23 31 Long 25 22	0 0 0 TD 0 0 TD 0
Attempts/Completic Completion Pct. Had Intercepted Punts/Average Net Punting Avg. Penalties/Yards Fumbles/Ball Lost Touchdowns Rushing Passing Returns Score By Periods	t		Q1 7	Q2	19- 5 24 38 Q 3	4/116 9.8% 5 /48.9 40.1 8/283 4/1 12 3 9 0 Q4	15 6 21 40 OT	50/95 3.3% 2 /46.2 41.0 0/332 6/2 12 4 8 0	D.Kaser Team Opponents Punt Returns T.Benjamin Team Opponents Kickoff Returns D.King A.Ekeler Team	24 24 21	1174 1174 971 Re	48.9 48.9 46.2 et FC 0 6 0 6 4 1 No. 6 3	40.1 40.1 41.0 Yds 70 70 132 Yds 118 49 167	4 4	10 10 11 Avg 7.0 7.0 9.4 Avg 19.7 16.3 18.6	68 68 63 Long 23 23 31 Long 25 22 25	0 0 0 TD 0 0 TD 0
Attempts/Completic Completion Pct. Had Intercepted Punts/Average Net Punting Avg. Penalties/Yards Fumbles/Ball Lost Touchdowns Rushing Passing Returns Score By Periods Team	t		Q1 7 43	Q2 40 16	194 5 24 38	4/116 9.8% 5 /48.9 40.1 8/283 4/1 12 3 9	18 6 21 40	50/95 3.3% 2 /46.2 41.0 0/332 6/2 12 4 8 0 Pts 99	D.Kaser Team Opponents Punt Returns T.Benjamin Team Opponents Kickoff Returns D.King A.Ekeler	24 24 21	1174 1174 971 Re	48.9 48.9 46.2 et FC 0 6 0 6 4 1 No. 6 3	40.1 40.1 41.0 Yds 70 70 132 Yds 118 49	4 4	10 10 11 Avg 7.0 7.0 9.4 Avg 19.7 16.3	68 68 63 Long 23 23 31 Long 25 22	0 0 0 TD 0 0 TD 0
Attempts/Completic Completion Pct. Had Intercepted Punts/Average Net Punting Avg. Penalties/Yards Fumbles/Ball Lost Touchdowns Rushing Passing Returns Score By Periods Team Opponents	t	Ru	7 43	40 16	19-5 24 38 Q3 14 30	4/116 9.8% 5 /48.9 40.1 8/283 4/1 12 3 9 0 Q4 38 26	15 6 21 40 OT 0 0	50/95 33.3% 2 /46.2 41.0 0/332 6/2 12 4 8 0 Pts 99 115	D.Kaser Team Opponents Punt Returns T.Benjamin Team Opponents Kickoff Returns D.King A.Ekeler Team	24 24 21	1174 1174 971 Re	48.9 48.9 46.2 et FC 0 6 0 6 4 1 No. 6 3	40.1 40.1 41.0 Yds 70 70 132 Yds 118 49 167	4 4 2	10 10 11 Avg 7.0 7.0 9.4 Avg 19.7 16.3 18.6	68 68 63 Long 23 23 31 Long 25 22 25 42	0 0 0 TD 0 0 0 TD 0 0 0
Attempts/Completic Completion Pct. Had Intercepted Punts/Average Net Punting Avg. Penalties/Yards Fumbles/Ball Lost Touchdowns Rushing Passing Returns Score By Periods Team Opponents Scoring T	t D	Ru 2	7 43 Pa	40	194 5 24 38 Q3 14 30 PAT	4/116 9.8% 5 /48.9 40.1 8/283 4/1 12 3 9 0 Q4 38 26 FG	15 6 21 40 OT 0 0 2Pt	50/95 33.3% 2 /46.2 41.0 0/332 6/2 12 4 8 0 Pts 99 115 Pts	D.Kaser Team Opponents Punt Returns T.Benjamin Team Opponents Kickoff Returns D.King A.Ekeler Team Opponents	24 24 21	1174 1174 971 Ro 1 1	48.9 48.9 46.2 et FC 0 6 0 6 4 1 No. 6 3 9	40.1 40.1 41.0 Yds 70 70 132 Yds 118 49 167 297	4 4 2	10 10 11 Avg 7.0 7.0 9.4 Avg 19.7 16.3 18.6 24.8	68 68 63 Long 23 23 31 Long 25 22 25 42	0 0 0 TD 0 0 0 TD 0 0
Attempts/Completic Completion Pct. Had Intercepted Punts/Average Net Punting Avg. Penalties/Yards Fumbles/Ball Lost Touchdowns Rushing Passing Returns Score By Periods Team Opponents Scoring M.Gordon	t 5	Ru 2 0	7 43 Pa 3	40 16 Rt	194 5 24 38 Q3 14 30 PAT 0/0	4/116 9.8% 5 /48.9 40.1 8/283 4/1 12 3 9 0 Q4 38 26 FG 0/0	15 6 21 40 OT 0 0 2Pt 0	50/95 3.3% 2 /46.2 41.0 0/332 6/2 12 4 8 0 Pts 99 115 Pts 30	D.Kaser Team Opponents Punt Returns T.Benjamin Team Opponents Kickoff Returns D.King A.Ekeler Team Opponents Field Goals	24 24 21	1174 1174 971 R6 1 1	48.9 48.9 46.2 et FC 0 6 0 6 4 1 No. 6 3 9 12 20-29	40.1 40.1 41.0 Yds 70 70 132 Yds 118 49 167 297	4 4 2 2	10 10 11 Avg 7.0 7.0 9.4 Avg 19.7 16.3 18.6 24.8	68 68 63 Long 23 23 31 Long 25 22 25 42	0 0 0 TD 0 0 0 0 0 0 0 0 0 0 0
Attempts/Completic Completion Pct. Had Intercepted Punts/Average Net Punting Avg. Penalties/Yards Fumbles/Ball Lost Touchdowns Rushing Passing Returns Score By Periods Team Opponents Scoring M.Gordon Y.Koo	t 5 0	2	7 43 Pa	40 16 Rt 0	194 5 24 38 Q3 14 30 PAT	4/116 9.8% 5 /48.9 40.1 8/283 4/1 12 3 9 0 Q4 38 26 FG	15 6 21 40 OT 0 0 2Pt	50/95 33.3% 2 /46.2 41.0 0/332 6/2 12 4 8 0 Pts 99 115 Pts	D.Kaser Team Opponents Punt Returns T.Benjamin Team Opponents Kickoff Returns D.King A.Ekeler Team Opponents Field Goals Y.Koo	24 24 21	1174 1174 971 Ro 1 1 1 1 1-19 0/ 0 0/ 0 0/ 0	48.9 48.9 46.2 et FC 0 6 0 6 4 1 No. 6 3 9 12 20-29 2/2 1/1 3/3	40.1 40.1 41.0 Yds 70 70 132 Yds 118 49 167 297 30-1 1	4 4 4 2 2 3 9 / 0 / 1 1 / 1	100 100 111 Avg 7.0 7.0 9.4 Avg 19.7 16.3 18.6 24.8 40-4	68 68 63 Long 23 23 31 Long 25 22 25 42 49 7 4	0 0 0 TD 0 0 0 0 0 0 0 0 0 0 0 0 0 0 0 0
Attempts/Completic Completion Pct. Had Intercepted Punts/Average Net Punting Avg. Penalties/Yards Fumbles/Ball Lost Touchdowns Rushing Passing Returns Score By Periods Team Opponents Scoring M.Gordon Y.Koo H.Henry	D 50 2	2 0 0	7 43 Pa 3 0 2	40 16 Rt 0 0	194 5 24 38 Q3 14 30 PAT 0/0 9/9 0/0	4/116 9.8% 5 /48.9 40.1 8/283 4/1 12 3 9 0 Q4 38 26 FG 0/0 3/6 0/0	15 6 21 40 OT 0 0 2Pt 0 0 0 0 0	50/95 3.3% 2 /46.2 41.0 0/332 6/2 12 4 8 0 Pts 99 115 Pts 30 18	D.Kaser Team Opponents Punt Returns T.Benjamin Team Opponents Kickoff Returns D.King A.Ekeler Team Opponents Field Goals Y.Koo N.Novak	24 24 21	1174 1174 971 Ro 1 1 1 1-19 0/ 0 0/ 0	48.9 48.9 46.2 et FC 0 6 0 6 4 1 No. 6 3 9 12 20-29 2/2 1/1	40.1 40.1 41.0 Yds 70 70 132 Yds 118 49 167 297 30-1 1	44 42 23 39 70 71	100 100 111 Avg 7.0 7.0 9.4 Avg 19.7 16.3 18.6 24.8 40-4	68 68 63 Long 23 23 31 Long 25 22 25 42 49	0 0 0 TD 0 0 0 0 0 0 0 0 0 0 0
Attempts/Completic Completion Pct. Had Intercepted Punts/Average Net Punting Avg. Penalties/Yards Fumbles/Ball Lost Touchdowns Rushing Passing Returns Score By Periods Team Opponents Scoring M.Gordon Y.Koo H.Henry N.Novak	t 5 0	2 0 0 0	7 43 Pa 3 0	40 16 Rt 0 0 0	194 5 24 38 Q3 14 30 PAT 0/0 9/9 0/0 3/3	4/116 9.8% 5 /48.9 40.1 8/283 4/1 12 3 9 0 Q4 38 26 FG 0/0 3/6 0/0 2/2	15 6 6 21 40 O C 2Pt 0 0 0 0 0 0 0 0 0 0 0 0 0 0 0 0 0 0 0	50/95 3.3% 2 /46.2 41.0 0/332 6/2 12 4 8 0 Pts 99 115 Pts 30 18 12 9	D.Kaser Team Opponents Punt Returns T.Benjamin Team Opponents Kickoff Returns D.King A.Ekeler Team Opponents Field Goals Y.Koo N.Novak Team Opponents	24 24 21	1174 1174 971 Rt 1 1 1 1 1 1 1 0/ 0 0/ 0 0/ 0 0/ 0	48.9 48.9 46.2 et FC 0 6 0 6 4 1 No. 6 3 9 12 20-29 2/2 1/1 3/3 2/2	40.1 40.1 41.0 Yds 70 70 132 Yds 118 49 167 297 30-1 1	4 4 4 2 2 3 9 / 0 / 1 1 / 1	100 100 111 Avg 7.0 7.0 9.4 Avg 19.7 16.3 18.6 24.8 40-4	68 68 63 Long 23 23 31 Long 25 22 25 42 49 7 4	0 0 0 TD 0 0 0 0 0 0 0 0 0 0 0 0 0 0 0 0
Attempts/Completic Completion Pct. Had Intercepted Punts/Average Net Punting Avg. Penalties/Yards Fumbles/Ball Lost Touchdowns Rushing Passing Returns Score By Periods Team Opponents Scoring M.Gordon Y.Koo H.Henry N.Novak	D 5 0 2 0	2 0 0	7 43 Pa 3 0 2 0	40 16 Rt 0 0	194 5 24 38 Q3 14 30 PAT 0/0 9/9 0/0	4/116 9.8% 5 /48.9 40.1 8/283 4/1 12 3 9 0 Q4 38 26 FG 0/0 3/6 0/0	15 6 21 40 OT 0 0 2Pt 0 0 0 0 0	50/95 3.3% 2 /46.2 41.0 0/332 6/2 12 4 8 0 Pts 99 115 Pts 30 18 12 9	D.Kaser Team Opponents Punt Returns T.Benjamin Team Opponents Kickoff Returns D.King A.Ekeler Team Opponents Field Goals Y.Koo N.Novak Team Opponents Fumbles Lost: F	24 24 21 21 S.S.S.S.S.R.Rive	1174 1174 971 Rr 1 1 1 1 1-19 0/ 0 0/ 0 0/ 0 0/ 0 0/ 0 0/ 0	48.9 48.9 46.2 et FC 0 6 0 6 4 1 No. 6 3 9 12 20-29 2/2 1/1 3/3 2/2 tal: 1	40.1 40.1 41.0 Yds 70 70 132 Yds 118 49 167 297 30-1 0,1 1,1 3,1	4 4 4 4 2 2 3 9 / 0 / 1 1 / 1 3 3 9	100 100 110 110 110 110 110 110 110 110	68 68 63 Long 23 23 31 Long 25 22 25 42 49 7 4 7 3	0 0 0 0 0 0 0 0 0 0 0 0 0 0 0 0 0 0 0
Attempts/Completic Completion Pct. Had Intercepted Punts/Average Net Punting Avg. Penalties/Yards Fumbles/Ball Lost Touchdowns Rushing Passing Returns Score By Periods Team Opponents Scoring M.Gordon Y.Koo H.Henry N.Novak T.Benjamin	D 5 0 2 0 1	2 0 0 0	7 43 Pa 3 0 2 0	40 16 Rt 0 0 0 0	194 5 24 38 Q3 14 30 PAT 0/0 9/9 0/0 3/3 0/0	4/116 9.8% 5 /48.9 40.1 8/283 4/1 12 3 9 0 Q4 38 26 FG 0/0 3/6 0/0 2/2 0/0	15 6 6 21 40 OT 0 0 0 0 0 0 0 0 0 0 0 0 0 0 0 0 0 0	50/95 3.3% 2 /46.2 41.0 0/332 6/2 12 4 8 0 Pts 99 115 Pts 30 18 12 9	D.Kaser Team Opponents Punt Returns T.Benjamin Team Opponents Kickoff Returns D.King A.Ekeler Team Opponents Field Goals Y.Koo N.Novak Team Opponents	24 24 21 21 S.S.S.S.S.R.Rive	1174 1174 971 Rr 1 1 1 1 1-19 0/ 0 0/ 0 0/ 0 0/ 0 0/ 0 0/ 0	48.9 48.9 46.2 et FC 0 6 0 6 4 1 No. 6 3 9 12 20-29 2/2 1/1 3/3 2/2 tal: 1	40.1 40.1 41.0 Yds 70 70 132 Yds 118 49 167 297 30-1 0,1 1,1 3,1	4 4 4 4 2 2 3 9 / 0 / 1 1 / 1 3 3 9	100 100 110 110 110 110 110 110 110 110	68 68 63 Long 23 23 31 Long 25 22 25 42 49 7 4 7 3	0 0 0 0 0 0 0 0 0 0 0 0 0 0 0 0 0 0 0
Attempts/Completic Completion Pct. Had Intercepted Punts/Average Net Punting Avg. Penalties/Yards Fumbles/Ball Lost Touchdowns Rushing Passing Returns Score By Periods Team Opponents Scoring T.M.Gordon Y.Koo H.Henry N.Novak T.Benjamin K.Allen	b 5 0 2 0 1 1 1	2 0 0 0 0	7 43 Pa 3 0 2 0 1	40 16 Rt 0 0 0 0	194 5 24 38 Q3 14 30 PAT 0/0 9/9 0/0 3/3 0/0 0/0	4/116 9.8% 5 /48.9 40.1 8/283 4/1 12 3 9 0 Q4 38 26 FG 0/0 3/6 0/0 2/2 0/0 0/0	21 44 OT 0 0 0 0 0 0 0 0 0 0 0 0 0 0 0 0 0 0	50/95 3.3% 2 /46.2 41.0 0/332 6/2 12 4 8 0 Pts 99 115 Pts 30 18 12 9 6	D.Kaser Team Opponents Punt Returns T.Benjamin Team Opponents Kickoff Returns D.King A.Ekeler Team Opponents Field Goals Y.Koo N.Novak Team Opponents Fumbles Lost: F	24 24 21 21 S.S.S.S.S.R.Rive	1174 1174 971 Rr 1 1 1 1 1-19 0/ 0 0/ 0 0/ 0 0/ 0 0/ 0	48.9 48.9 46.2 et FC 0 6 0 6 4 1 No. 6 3 9 12 20-29 2/2 1/1 3/3 2/2 tal: 1	40.1 40.1 41.0 Yds 70 70 132 Yds 118 49 167 297 30-1 0,1 1,1 3,1	4 4 4 4 2 2 3 9 / 0 / 1 1 / 1 3 3 9	100 100 110 110 110 110 110 110 110 110	68 68 63 Long 23 23 31 Long 25 22 25 42 49 7 4 7 3	0 0 0 0 0 0 0 0 0 0 0 0 0 0 0 0 0 0 0
Attempts/Completic Completion Pct. Had Intercepted Punts/Average Net Punting Avg. Penalties/Yards Fumbles/Ball Lost Touchdowns Rushing Passing Returns Score By Periods Team Opponents Scoring T.M.Gordon Y.Koo H.Henry N.Novak T.Benjamin K.Allen T.Williams	b 5 0 2 0 1 1 1 1 1	2 0 0 0 0 0	7 43 Pa 3 0 2 0 1 1	40 16 Rt 0 0 0 0 0	194 5 24 38 Q3 14 30 PAT 0/0 9/9 0/0 3/3 0/0 0/0 0/0	4/116 9.8% 5 /48.9 40.1 8/283 4/1 12 3 9 0 Q4 38 26 FG 0/0 3/6 0/0 2/2 0/0 0/0 0/0	15 6 21 40 OT 0 0 0 0 0 0 0 0 0 0 0 0 0 0 0 0 0 0	50/95 3.3% 2 /46.2 41.0 00/332 6/2 12 4 8 0 Pts 99 115 Pts 30 18 12 9 6 6 6	D.Kaser Team Opponents Punt Returns T.Benjamin Team Opponents Kickoff Returns D.King A.Ekeler Team Opponents Field Goals Y.Koo N.Novak Team Opponents Fumbles Lost: F	24 24 21 21 S.S.S.S.S.R.Rive	1174 1174 971 Rr 1 1 1 1 1-19 0/ 0 0/ 0 0/ 0 0/ 0 0/ 0	48.9 48.9 46.2 et FC 0 6 0 6 4 1 No. 6 3 9 12 20-29 2/2 1/1 3/3 2/2 tal: 1	40.1 40.1 41.0 Yds 70 70 132 Yds 118 49 167 297 30-1 0,1 1,1 3,1	4 4 4 4 2 2 3 9 / 0 / 1 1 / 1 3 3 9	100 100 110 110 110 110 110 110 110 110	68 68 63 Long 23 23 31 Long 25 22 25 42 49 7 4 7 3	0 0 0 0 0 0 0 0 0 0 0 0 0 0 0 0 0 0 0
Attempts/Completic Completion Pct. Had Intercepted Punts/Average Net Punting Avg. Penalties/Yards Fumbles/Ball Lost Touchdowns Rushing Passing Returns Score By Periods Team Opponents Scoring T.M.Gordon Y.Koo H.Henry N.Novak T.Benjamin K.Allen T.Williams A.Ekeler A.Gates	t D D D D D D D D D D	2 0 0 0 0 0 0	7 43 Pa 3 0 2 0 1 1 1	40 16 Rt 0 0 0 0 0 0	194 5 24 38 Q3 14 30 PAT 0/0 9/9 0/0 3/3 0/0 0/0 0/0 0/0	4/116 9.8% 5 /48.9 40.1 8/283 4/1 12 3 9 0 Q4 38 26 FG 0/0 3/6 0/0 2/2 0/0 0/0 0/0 0/0	0T 0 0 0 0 0 0 0 0 0 0 0 0 0 0 0 0 0 0	50/95 3.3% 2 /46.2 41.0 00/332 6/2 12 4 8 0 Pts 99 115 Pts 30 18 12 9 6 6 6 6	D.Kaser Team Opponents Punt Returns T.Benjamin Team Opponents Kickoff Returns D.King A.Ekeler Team Opponents Field Goals Y.Koo N.Novak Team Opponents Fumbles Lost: F	24 24 21 21 S.S.S.S.S.R.Rive	1174 1174 971 Rr 1 1 1 1 1-19 0/ 0 0/ 0 0/ 0 0/ 0 0/ 0	48.9 48.9 46.2 et FC 0 6 0 6 4 1 No. 6 3 9 12 20-29 2/2 1/1 3/3 2/2 tal: 1	40.1 40.1 41.0 Yds 70 70 132 Yds 118 49 167 297 30-1 0,1 1,1 3,1	4 4 4 4 2 2 3 9 / 0 / 1 1 / 1 3 3 9	100 100 110 110 110 110 110 110 110 110	68 68 63 Long 23 23 31 Long 25 22 25 42 49 7 4 7 3	0 0 0 0 0 0 0 0 0 0 0 0 0 0 0 0 0 0 0
Attempts/Completic Completion Pct. Had Intercepted Punts/Average Net Punting Avg. Penalties/Yards Fumbles/Ball Lost Touchdowns Rushing Passing Returns Score By Periods Team Opponents Scoring M.Gordon Y.Koo H.Henry N.Novak T.Benjamin K.Allen T.Williams A.Ekeler A.Gates Team 1	D 5 0 2 0 0 1 1 1 1 1 1 1 1	2 0 0 0 0 0 0 1	7 43 Pa 3 0 2 0 1 1 1 0	40 16 Rt 0 0 0 0 0 0	194 5 24 38 Q3 14 30 PAT 0/0 9/9 0/0 3/3 0/0 0/0 0/0 0/0	4/116 9.8% 5 /48.9 40.1 8/283 4/1 12 3 9 0 Q4 38 26 FG 0/0 3/6 0/0 2/2 0/0 0/0 0/0 0/0 0/0	0T 0 0 0 0 0 0 0 0 0 0 0 0 0 0 0 0 0 0	50/95 3.3% 2 /46.2 41.0 0/332 6/2 12 4 8 0 Pts 99 115 Pts 30 18 12 9 6 6 6 6 6	D.Kaser Team Opponents Punt Returns T.Benjamin Team Opponents Kickoff Returns D.King A.Ekeler Team Opponents Field Goals Y.Koo N.Novak Team Opponents Fumbles Lost: F	24 24 21 21 S.S.S.S.S.R.Rive	1174 1174 971 Rr 1 1 1 1 1-19 0/ 0 0/ 0 0/ 0 0/ 0 0/ 0	48.9 48.9 46.2 et FC 0 6 0 6 4 1 No. 6 3 9 12 20-29 2/2 1/1 3/3 2/2 tal: 1	40.1 40.1 41.0 Yds 70 70 132 Yds 118 49 167 297 30-1 0,1 1,1 3,1	4 4 4 4 2 2 3 9 / 0 / 1 1 / 1 3 3 9	100 100 110 110 110 110 110 110 110 110	68 68 63 Long 23 23 31 Long 25 22 25 42 49 7 4 7 3	0 0 0 0 0 0 0 0 0 0 0 0 0 0 0 0 0 0 0
Attempts/Completic Completion Pct. Had Intercepted Punts/Average Net Punting Avg. Penalties/Yards Fumbles/Ball Lost Touchdowns Rushing Passing Returns Score By Periods Team Opponents Scoring M.Gordon Y.Koo H.Henry N.Novak T.Benjamin K.Allen T.Williams A.Ekeler A.Gates Team 1	D 5 5 0 2 0 1 1 1 1 1 1 1 1 1 1 1 1 1 1 1 1 1	2 0 0 0 0 0 0 1 0 3 4	7 43 Pa 3 0 2 0 1 1 1 0 9 8	40 16 Rt 0 0 0 0 0 0 0 0 0 0 0	194 5 24 38 Q3 14 30 PAT 0/0 9/9 0/0 3/3 0/0 0/0 0/0 0/0 12/12 11/11	4/116 9.8% 5 /48.9 40.1 8/283 4/1 12 3 9 0 Q4 38 26 FG 0/0 3/6 0/0 2/2 0/0 0/0 0/0 0/0 0/0 0/0	15 6 6 21 40 0 0 0 0 0 0 0 0 0 0 0 0 0 0 0 0 0 0	50/95 3.3% 2 /46.2 41.0 0/332 6/2 12 4 8 0 Pts 99 115 Pts 30 18 12 9 6 6 6 6 6 6 6 6	D.Kaser Team Opponents Punt Returns T.Benjamin Team Opponents Kickoff Returns D.King A.Ekeler Team Opponents Field Goals Y.Koo N.Novak Team Opponents Fumbles Lost: F	24 24 21 21 S.S.S.S.S.R.Rive	1174 1174 971 Rr 1 1 1 1 1-19 0/ 0 0/ 0 0/ 0 0/ 0 0/ 0	48.9 48.9 46.2 et FC 0 6 0 6 4 1 No. 6 3 9 12 20-29 2/2 1/1 3/3 2/2 tal: 1	40.1 40.1 41.0 Yds 70 70 132 Yds 118 49 167 297 30-1 0,1 1,1 3,1	4 4 4 4 2 2 3 9 / 0 / 1 1 / 1 3 3 9	100 100 110 110 110 110 110 110 110 110	68 68 63 Long 23 23 31 Long 25 22 25 42 49 7 4 7 3	0 0 0 0 0 0 0 0 0 0 0 0 0 0 0 0 0 0 0

Sacks: M.Ingram 7.5, J.Bosa 4.5, C.McCain 3.0, D.Philon 2.0 Team: 17.0, Opponents: 6.0

Passing	Att	Cmp	Yds	Cmp%	Yds/Att	TD	TD%	Int	Int%	Long	Sack	Lost	Rating
P.Rivers	194	116	1365	59.8%	7.0	9	4.6%	5	2.6%	75t	6/	31	86.0
Team	194	116	1365	59.8%	7.0	9	4.6%	5	2.6%	75t	6/	31	86.0
Onnonents	150	95	1071	63 3%	7 1	Q	5 3%	2	1 3%	48t	17/	120	96.9





2017 INDIVIDUAL DEFENSIVE STATISTICS



Official Totals — Based on coaches' film review through Oct. 8 at New York Giants

	— Tackles –	-							— Fu	mbles —
Player Solo	Assisted	Total	Sacks	Yards	Pressures	QB Hits	Interceptions	Passes Defensed	Forced	Recoveries
Jatavis Brown 32	12	44	0.0	0.0	0	1	0	0	0	0
Joey Bosa21	15	36	4.5	24.0	0	8	0	0	1	0
Jahleel Addae 28	11	31	0.0	0.0	0	0	0	1	0	0
Melvin Ingram 23	7	30	7.5	64.0	0	8	0	0	1	1
Hayes Pullard 21	8	29	0.0	0.0	0	0	0	0	0	0
Tre Boston21	4	25	0.0	0.0	0	0	1	2	0	0
Brandon Mebane 13	10	23	0.0	0.0	0	1	0	0	0	0
Trevor Williams 16	5	21	0.0	0.0	0	0	0	3	0	0
Korey Toomer	11	18	0.0	0.0	0	1	0	2	1	0
Casey Hayward12	4	16	0.0	0.0	0	0	0	7	0	1
Kyle Emanuel6	9	15	0.0	0.0	0	0	0	1	0	0
Corey Liuget	5	14	0.0	0.0	0	1	0	3	1	0
Desmond King 11	2	13	0.0	0.0	0	0	0	2	0	0
Damion Square5	8	13	0.0	0.0	0	0	0	1	0	0
Darius Philon11	1	12	2.0	13.0	0	2	0	0	0	0
Chris McCain8	2	10	3.0	19.0	0	0	0	0	0	0
Tenny Palepoi 8	2	10	0.0	0.0	0	0	0	0	0	0
Adrian Phillips9	1	10	0.0	0.0	0	1	1	1	0	0
Nigel Harris7	1	8	0.0	0.0	0	0	0	0	0	0
Isaac Rochell	0	1	0.0	0.0	0	0	0	0	0	0
Jason Verrett1	0	1	0.0	0.0	0	0	0	0	0	0
Totals270	118	380	17.0	120.0	0	23	2	23	4	2
Defensive Backs 98	27	117	0.0	0.0	0	1	2	16	0	1
Defensive Linemen 99	50	149	17.0	120.0	0	20	0	4	3	1
Linebackers	41	114	0.0	0.0	0	2	0	3	1	0

SPECIAL TEAMS TACKLES Player **Total Tackles** Austin Ekeler......5 James Onwualu......5 Nick Dzubnar......3 Rayshawn Jenkins3 Hayes Pullard2 Trevor Williams......2 Kyle Emanuel......1 Desmond King......1

OAKLAND RAIDERS WEEK 6 GAME RELEASE 39





Los Angeles Chargers / Week 5 / Through Thursday, August 31, 2017 / Preseason

									1								
Won 1, Lost 3										Rushing			No.	Yds	Avg		TD
									ı	A.Ekeler			15	87	5.8	18	0
8/13/2017 L		17- 4			Seattle S					M.Gordon			19	58	3.1	11	1
8/20/2017 L		7- 13			New Orl					A.Williams			33	51	1.5	13	0
8/26/2017 W		21-1			at Los A					C.Jones			6	51	8.5	13	0
8/31/2017 L		13- 2	3		at San F		co 49e	rs		B.Oliver			15 14	34 27	2.3	9	0 0
					Los Ang		Oppo	onent		K.Barner K.Clemens			4	27 26	1.9 6.5	10 15	0
					Cha	rgers	Орр			K.Farrow			2	26 15	7.5	12	0
Total First Downs						61		78		A.Scott			1	13	13.0	13	0
Rushing						22		32		M.Bercovici			1	-2	-2.0	-2	0
Passing						36		36		Team			110	360	3.3	18	1
Penalty					,	3		10		Opponents			122	556	4.6	62t	7
3rd Down: Made/Att	τ					23/54		18/51		Орронента			122	550	4.0	021	,
3rd Down Pct. 4th Down: Made/Att					4.	2.6%	3	5.3%		Receiving			No.	Yds		Long	TD
4th Down Pct.	ι					0/2 0.0%	6	2/3 6.7%		J.Jones			10	99	9.9	23	0
Possession Avg.						9:51		30:09		S.Culkin			9	77	8.6	12	0
Total Net Yards						1110		1316		G.Davis			9	68	7.6	20	0
Avg. Per Game						277.5		329.0		K.Allen			6	54	9.0	17	0
Total Plays					-	245	`	245		A.Ekeler			5	72	14.4	32	0
Avg. Per Play						4.5		5.4		K.Barner			5	29	5.8	13	0
Net Yards Rushing	1					360		556		M.Weiser			4	81	20.3	38	0
Avg. Per Game	,					90.0		139.0		M.Paige			4	36	9.0	16	0
Total Rushes						110		122		T.Benjamin			3 3	134 47	44.7	74t	2 0
Net Yards Passing						750		760		H.Henry			3	30	15.7	17	
Avg. Per Game					1	87.5		190.0		A.Patton I.Burse			3	30 21	10.0 7.0	16 8	0 0
Sacked/Yards Lost						1/109		9/80		A.Gates			3	17	5.7	7	1
Gross Yards						859		840		D.Brown			2	66	33.0	49	0
Attempts/Completio	ns				12	21/73	1	14/69		B.Oliver			1	14	14.0	14	0
Completion Pct.					6	0.3%	6	0.5%		M.Gordon			1	7	7.0	7	0
Had Intercepted						7		4		D.Inman			i	5	5.0	5	0
Punts/Average					23.	/46.1	18	/47.8		A.Williams			1	2	2.0	2	Ö
Net Punting Avg.						35.3		44.5		T.Williams			0	0	0	0	Ō
Penalties/Yards					28	3/265	20	0/193		A.Scott			Ō	0	0	Ō	Ö
Fumbles/Ball Lost						8/6		7/3		C.Posey			Ō	0	0	Ö	Ö
Touchdowns						7		11		M.Estes			0	0	0	0	0
Rushing						1		7		Team			73	859	11.8	74t	3
Passing						3		2		Opponents			69	840	12.2	51	2
Returns						3		2					NI-	\/-I-	A		TD
Score By Periods			Q1	Q2	Q3	Q4	OT	Pts		Interceptions			No.	Yds 99	Avg		TD
Team			35	6	3	14	0	58		D.McCoil			1 1	30	99.0	99t 30t	1 1
Opponents			23	53	14	13	0	103		K.Coleman			1	0	30.0 0.0	30t 0	0
Scoring TE		Ru	Pa	Rt	PAT	FG	2Pt	Pts		D.King J.Verrett			1	0	0.0	0	0
,	2	0	2	0	0/0	0/0	0	12		Team			4	129	32.3	99t	2
	0	0	0	0	4/4	2/2	0	10		Opponents			7	60	8.6	37t	1
	1	1	0	0	0/0	0/0	0	6		Орропона			,			571	
	1	0	0	1	0/0	0/0	0	6		Punting	No	Yds	Avg		TB In	-	В
	1	0	0	1	0/0	0/0	0	6		T.Baker	12	492	41.0	33.6	1 4		0
	0	0	0	0	3/3	1/1	0	6		D.Kaser	11	568	51.6	37.3	1 3		0
	1	0	1	0	0/0	0/0	0	6		Team		1060	46.1	35.3	2 7		0
3	1	0	0	1	0/0	0/0	0	6		Opponents	18	860	47.8	44.5	0 11	63	0
	7	1	3	3	7/7	3/3	0	58		Punt Returns		Re	et FC	Yds	Avg	Lona	TD
Opponents 11		7	2		10/11	9/11	0	103		I.Burse			6 0	29	4.8	17	0
2-Pt. Conversions: 1						_				M.Paige			4 1	24	6.0	12	0
Sacks: D.King 2.0, 0								oton		K.Barner			2 1	6	3.0	6	0
C.Mager 1.0, T.Pale 0.5 Team: 9.0, Opp				11 0.5	, ivi.irigi	aiii 0.5	, 1.00	Stori		T.Benjamin			0 1	0	0	0	0
0.5 Team. 9.0, Opp	OH	ciito.	14.0							Team		1	2 3	59	4.9	17	0
										Opponents		1	2 3	207	17.3	92t	1
										Kickoff Returns			No.	Yds	Avg	Long	TD
										A.Williams			3	52	17.3	20	0
										A.Ekeler			2	49	24.5	29	0
										D.King			2	39	19.5	20	0
										K.Barner			1	23	23.0	23	0
										A.Scott			1	23	23.0	23	0
										B.Oliver			1	10	10.0	10	0
										Team			10	196	19.6	29	Ō
										Opponents			6	133	22.2	29	0
												4 40					
										Field Goals		1-19	20-29	30-39			50+
										J.Lambo Y.Koo		0/0	0/0			0	1/1
												0/0	1/1			0	0/0
										Team		0/0	1/ 1 3/ 3			0	1/1
										Opponents		0/0	J/ J	U/	ı 3/	3	3/4

Fumbles Lost: K.Clemens 1, K.Barner 1, A.Williams 1, M.Bercovici 1, J.Jones 1, C.Jones 1 Total: 6 Opponent Fumble Recoveries: M.Ingram 1, K.Coleman 1, W.Richardson 1 Total: 3

Passing	Att	Cmp	Yds	Cmp%	Yds/Att	TD	TD%	Int	Int%	Long	Sack	Lost	Rating
C.Jones	61	36	343	59.0%	5.6	0	0.0%	3	4.9%	38	8/	74	54.2
K.Clemens	27	14	199	51.9%	7.4	1	3.7%	2	7.4%	74t	5/	32	57.5
M.Bercovici	21	12	176	57.1%	8.4	0	0.0%	2	9.5%	49	1/	3	45.0
P.Rivers	12	11	141	91.7%	11.8	2	16.7%	0	0.0%	45t	0/	0	155.2
Team	121	73	859	60.3%	7.1	3	2.5%	7	5.8%	74t	14/	109	66.1
Opponents	114	69	840	60.5%	7.4	2	1.8%	4	3.5%	51	9/	80	74.5



40



WEEK 1 RECAP - BRONCOS 24. CHARGERS 2:



An electric fourth-quarter rally fell short as Younghoe Koo's field goal was blocked with one second remaining in the Chargers' 24-21 opening-night loss to the Broncos Monday night in Denver.

Broncos quarterback Trevor Siemian scored three total touchdowns, the first stemmed from a 13-play, 70-yard drive to wide receiver Bennie Fowler.

On the next possession, the Chargers used a 40-yard defensive pass interference penalty and a heavy dose of running back Melvin Gordon to score their first points of 2017. Gordon touched the ball six times on a nine-play drive, including an 11-yard touchdown reception from quarterback Philip Rivers to open the second quarter.

The Broncos responded with their second scoring drive of the game, this time a one-yard touchdown rush from Siemian. Denver took a 14-7 lead into halftime.

On the Chargers' first possession of the second half, Philip Rivers was intercepted by cornerback Bradley Roby at Los Angeles' 43-yard line. Six plays later, Siemian hooked up with Fowler for a six-yard touchdown — his second of the game — to make it 21-7 Broncos after a Brandon McManus extra point.

The Chargers' furious comeback attempt started in the fourth quarter. After an Adrian Phillips interception, Philip Rivers found wide receiver Keenan Allen for a five-yard touchdown.

On the next possession, linebacker Korey Toomer stripped running back Jamaal Charles of the football, which was recovered by cornerback Casey Hayward. One play later, Rivers connected with wide receiver Travis Benjamin for a 38-yard touchdown. A Younghoe Koo extra point cut the Broncos lead to 24-21.

Gordon finished the game with 18 carries for 54 yards, and five receptions for 25 yards and a touchdown. Allen caught five passes for 35 yards and a touchdown. Rivers went 22-of-33 for 192 yards and three touchdowns, with one interception. Defensive ends Joey Bosa and Melvin Ingram each had 1.5 sacks.

				1	2	3	4	ОТ	Total
VISITOR:	Lo	s Angeles	Chargers	0	7	0	14	0	21
HOME:	De	enver Bro	ncos	7	7	10	0	0	24
			Scoring	g Plays ——					
Team	Qtr	Time	Play Description (Extra Point) (Drive Info)					Visitor	Home
Broncos	1	4:50	B.Fowler 5 yd. pass from T.Siemian (B.McManus	kick) (13-70,	6:05)			0	7
Chargers	2	14:55	M.Gordon 11 yd. pass from P.Rivers (Y.Koo kick)	(9-75, 4:55)				7	7
Broncos	2	5:27	T.Siemian 1 yd. run (B.McManus kick) (9-56, 4:3	88)				7	14
Broncos	3	10:27	B.Fowler 6 yd. pass from T.Siemian (B.McManus	kick) (6-43, 3:	:00)			7	21
Broncos	3	0:00	B.McManus 20 yd. Field Goal (14-78, 8:16)					7	24
Chargers	4	8:10	K.Allen 5 yd. pass from P.Rivers (Y.Koo kick) (6-	43, 2:27)				14	24
Chargers	4	7:00	T.Benjamin 38 yd. pass from P.Rivers (Y.Koo kic	k) (1-38, 0:07))			21	24
Paid Attenda	nce: 76,32	24						Tir	me: 2:54

Los Angeles Chargers vs Denver Broncos 9/11/2017 at Sports Authority Field at Mile High

Final Team Statistics

Los Angeles Chargers vs Denver Broncos 9/11/2017 at Sports Authority Field at Mile High

Final Individual Statistics

	Visitor	Home		Los Angele	es Cha	argers					Der	ıver İ	Bronc	os			
	Chargers	Broncos	RUSHING		ATT		AVG	LG	TD	RUSHING			ATT	YDS	AVG	LG	TD
TOTAL FIRST DOWNS	17	22	M.Gordon		18	54	3.0	21	0	C.Anderson			20	81	4.1	18	0
By Rushing	3	7	B.Oliver		4	10	2.5	6	0	J.Charles			10	40	4.0	12	0
By Passing	12	14								T.Siemian			6	19	3.2	8	
By Penalty	2	1	Total		22	64	2.9	21	0	Total			36	140	3.9	18	1
THIRD DOWN EFFICIENCY	3-12-25%	8-15-53%	PASSING	ATT CMP	YDS	SK/YD	TD I	LG IN	RT	PASSING	ATT	СМР	YDS	SK/YD	TD LO	G IN	RT
FOURTH DOWN EFFICIENCY	1-2-50%	0-0-0%	P.Rivers	33 22	192	1/7	3 3	38 1	99.6	T.Siemian	28	17	219	4/38	2 4	4 1	94.2
TOTAL NET YARDS	249	321	Total	33 22		1/7		38 1	99.6	Total	28	17	219	4/38	2 4	4 1	94.2
Total Offensive Plays (inc. times thrown passing)	56	68															
Average gain per offensive play	4.4	4.7	PASS RECEIVING	TAR			AVG	LG		PASS RECEIVING				YDS	AVG	LG	
NET YARDS RUSHING	64	140	Ty. Williams K. Allen	7 10	_		10.8	14 9		D. Thomas		8	5	67	13.4 11.3	29 13	0
Total Rushing Plays	22	36	M.Gordon	10			7.0 5.0	11		A.Derby E.Sanders		6	3	34 26	8.7	20	0
Average gain per rushing play	2.9	3.9	T.Beniamin	4	. 3		14.3	38		B.Fowler		4	3	21	7.0	10	2
Tackles for a loss-number and yards	2-4	1-2	A.Ekeler	2			9.0	11	0	V.Green		1	1	44	44.0	44	0
NET YARDS PASSING	185	181	A.Gates	3	2	17	8.5	11	0	J.Heuerman		2	1	20	20.0	20	0
Times thrown - yards lost attempting to pass	1-7	4-38	B.Oliver	1	0	0	0.0	0	0	C.Anderson		3	1	7	7.0	7	0
Gross yards passing	192	219								J.Charles		1	0	0	0.0	0	-
PASS ATTEMPTS-COMPLETIONS-HAD INTERCEPTED	33-22-1	28-17-1	Total	33	22	192	8.7	38	3	Total		28	17	219	12.9	44	2
Avg gain per pass play (inc.# thrown passing)	5.4	5.7	INTERCEPTIONS		NO	YDS	AVG	LG	TD	INTERCEPTIONS			NO	YDS	AVG	LG	TD
KICKOFFS Number-In End Zone-Touchbacks	4-3-3	5-5-5	A.Phillips		1	4	4.0	4	0	B.Roby			1	0	0.0	0	C
PUNTS Number and Average	5-46.0	3-48.0	Total		1	4	4.0	4	0	Total			1	0	0.0	0	0
Had Blocked	0	0	PUNTING	NO YDS	AVG	NET	ТВ	IN20	LG	PUNTING	NO	YDS	AVG	NET	ТВ	IN20	LG
FGs - PATs Had Blocked	1-0	0-0	D.Kaser	5 230	46.0	36.4	0	2	62	R.Dixon	3	144	48.0	49.0	0	2	53
Net Punting Average	36.4	49.0	Total	5 230	46.0	36.4	0	2	62	Total	3	144	48.0	49.0	0	2	53
TOTAL RETURN YARDAGE (Not Including Kickoffs)	1	48	PUNT RETURNS	NO.	YDS	AVC	FC	LG	TD	PUNT RETURNS		NO	YDS	AVC	FC	LG	TD
No. and Yards Punt Returns	13	3-48		NO 1	-3		2	-3	0			3	48	AVG 16.0	0	31	10
No. and Yards Kickoff Returns	0-0	1-36	T.Benjamin	'	-3	-3.0	2	-3	U	[DOWNED]		ა 1	40	0.0	0	0	0
No. and Yards Interception Returns	1-4	1-0								[OUT OF BOUNDS]		1	0	0.0	0	0	0
PENALTIES Number and Yards	4-40	3-62	Total	1	-3	-3.0	2	0	0	-		3	48	16.0	0	31	0
FUMBLES Number and Lost	0-0	1-1	KICKOFF RETURNS	NO	YDS	AVG	FC	LG	TD	KICKOFF RETURNS		NO	YDS	AVG	FC	LG	TD
TOUCHDOWNS	3	3		NO	פעז		0	0				1	36	36.0	0	36	0
Rushing	0	1	[TOUCHBACK]	5	U	0.0	U	U	U	[TOUCHBACK]		3	30	0.0	0	36 0	0
Passing	3	2	Total	0	0	0.0	0	0	0	Total		1	36	36.0	0	36	0
EXTRA POINTS Made-Attempts	3-3	3-3															
Kicking Made-Attempts	3-3	3-3	Los Angeles FUMBLES	Chargers		FUN	1 LOS		WN DE	C YDS TD FORCE	D OPP-	DEC	YDS	TD	OUT-B	enc.	
FIELD GOALS Made-Attempts	0-1	1-2													001-6		
RED ZONE EFFICIENCY	2-2-100%	3-5-60%	K.Toomer				-	0			1	0	0 11	0		0	
GOAL TO GO EFFICIENCY	1-1-100%	2-3-67%	C.Hayward Total				-	0			1	1	11	0		0	
SAFETIES	1-1-100%	2-3-07 %											- "	U			
FINAL SCORE	21	24	Denver Bron FUMBLES	1COS		E) IA	1 LOS	т 0	WN_DE	C YDS TD FORCE	D OPP-	DEC	YDS	TD	OUT-B	ene	
TIME OF POSSESSION	21 25:47	24 34:13													JU1-B		
TIME OF FOSSESSION	20.47	34.13	J.Charles					1			0	0	0	0		0	
			Total				I	1		0 0 0	0	0	0	0		0	

OAKLAND RAIDERS WEEK 6 GAME RELEASE



TOTAL FIRST DOWNS

SAFETIES

FINAL SCORE

TIME OF POSSESSION

WEEK 2 RECAP - DOLPHINS 19, CHARGERS 17



On a day when the Chargers played their first home game in Los Angeles in nearly 57 years, one of the franchise's all-time greats decided to make some history of his own.

Chargers tight end Antonio Gates caught a seven-yard touchdown pass from quarterback Philip Rivers in the third quarter — the 112th of Gates' career — that broke a tie with Tony Gonzalez for all-time touchdowns among tight ends. But kicker Younghoe Koo missed what would have been a game-winning 44-yard field goal with nine seconds remaining and the Miami Dolphins beat the Chargers 19-17 Sunday at StubHub Center.

Eighty-five of Gates' career touchdown receptions have come from Rivers, who finished the game 31-of-39 for 331 yards and the one historic touchdown.

Miami's first offensive possession of the game was a 13-play, 70-yard drive that ended in a 30-yard Cody Parkey field goal to make the score 3-0 Miami.

The Chargers' first scoring drive was set up by a 23-yard punt return by wide receiver Travis Benjamin. Six plays later, Koo connected on a 41-yard field goal — the first of his NFL career — to tie the game at 3-3.

The first-ever regular season touchdown at StubHub Center was a one-yard rush by running back Melvin Gordon with 5:01 remaining in the second quarter to make it 10-3

Bolts after a Koo extra point. The score was set up by two big plays: a 26-yard rush by running back Branden Oliver, and a 24-yard reception from Rivers to wide receiver Keenan Allen that got the ball to the Dolphins' four-yard line.

The Chargers took a 10-3 lead into halftime, but Miami swiftly responded. Dolphins quarterback Jay Cutler found wide receiver Kenny Stills for a 29-yard touchdown on the seventh play of a 75-yard drive to open the second half.

The next Chargers drive resulted in Gates' historic touchdown to make the score 17-10 Los Angeles after another Koo extra point.

Miami responded with nine unanswered points, including a 54-yard field goal by Parkey with 1:10 remaining in the game to put the Dolphins up 19-17.

Allen finished the game with nine catches for 100 yards. Gordon was held to 13 yards on nine rushes, but chipped in with seven catches for 65 yards. After being shut out Monday night, tight end Hunter Henry caught seven passes for 80 yards.

Dolphins running back Jay Ajayi had 122 yards on 28 carries and wide receiver Jarvis Landry hauled in 13 receptions for 78 yards. Cutler finished the game 24-of-33 for 230 yards and a touchdown.

ОТ

Total

3

2

1

					_	_	-	• •	
VISITOR:	Mi	ami Dolpl	hins	3	0	10	6	0	19
HOME:	Lo	s Angeles	s Chargers	0	10	7	0	0	17
			Scoring Plays						
Team	Qtr	Time	Play Description (Extra Point) (Drive Info)					Visitor	Home
Dolphins	1	7:07	C.Parkey 30 yd. Field Goal (13-70, 6:18)					3	0
Chargers	2	13:41	Y.Koo 41 yd. Field Goal (6-23, 2:36)					3	3
Chargers	2	5:01	M.Gordon 1 yd. run (Y.Koo kick) (7-70, 3:57)					3	10
Dolphins	3	12:07	K.Stills 29 yd. pass from J.Cutler (C.Parkey kick) (7-75,	2:53)				10	10
Chargers	3	8:18	A.Gates 7 yd. pass from P.Rivers (Y.Koo kick) (8-77, 3:4	9)				10	17
Dolphins	3	2:43	C.Parkey 28 yd. Field Goal (12-67, 5:35)					13	17
Dolphins	4	6:28	C.Parkey 35 yd. Field Goal (14-64, 7:05)					16	17
Dolphins	4	1:05	C.Parkey 54 yd. Field Goal (5-15, 1:57)					19	17
Paid Attenda	nce: 25,38	31						Tir	me: 2:54

Home

24

Chargers

Miami Dolphins vs Los Angeles Chargers 9/17/2017 at StubHub Center

Final Team Statistics

Visitor

21

0

19

33:22

Dolphins

By Rushing 3 By Passing 13 19 By Penalty THIRD DOWN EFFICIENCY 2-8-25% FOURTH DOWN EFFICIENCY 0-1-0% 0-0-0% TOTAL NET YARDS 336 367 Total Offensive Plays (inc. times thrown passing) 68 54 4.9 6.8 Average gain per offensive play NET YARDS RUSHING 111 14 Total Rushing Plays 32 Average gain per rushing play 3.5 3.1 Tackles for a loss-number and yards 6-16 4-8 NET YARDS PASSING 225 323 Times thrown - yards lost attempting to pass 2-5 1-8 331 Gross yards passing 230 PASS ATTEMPTS-COMPLETIONS-HAD INTERCEPTED 34-24-0 39-31-0 Avg gain per pass play (inc.# thrown passing) 6.3 8.1 KICKOFFS Number-In End Zone-Touchbacks 6-3-2 4-3-1 PUNTS Number and Average 3-43.3 4-42.5 Had Blocked 0 0 FGs - PATs Had Blocked 0-0 0-0 Net Punting Average 29.0 37.3 TOTAL RETURN YARDAGE (Not Including Kickoffs) 21 23 No. and Yards Punt Returns 3-21 1-23 3-71 4-66 No. and Yards Interception Returns 0-0 0-0 **PENALTIES Number and Yards** 5-23 6-56 FUMBLES Number and Lost 0-0 0-0 TOUCHDOWNS 2 Rushing Passing EXTRA POINTS Made-Attempts 1-1 2-2 Kicking Made-Attempts 1-1 2-2 FIFI D GOALS Made-Attempts 4-4 1-3 RED ZONE EFFICIENCY 0-3-0% 2-3-67% GOAL TO GO EFFICIENCY 0-2-0% 2-2-100%

Miami Dolphins vs Los Angeles Chargers 9/17/2017 at StubHub Center

Final Individual Statistics

				Fi	nal	Ι	nd	ivid	ual	St	atistic	S							
	Mi	ami D	olphi	ns								Los A	ngele	s Cha	argers				
RUSHING			ATT	YDS	AVG		LG	TD	RUSH	IING				ATT	YDS	AVG	L	.G	TD
J.Ajayi			28	122	4.4		20	0	B.Oliv	er				3	31	10.3		26	(
J.Cutler			2	-1	-0.5		0	0	M.Gor	don				9	13	1.4		11	1
K.Drake			1	-3	-3.0		-3	0	D.Wat	t				1	0	0.0		0	0
J.Landry			1	-7	-7.0		-7	0	P.Rive	rs				1	0	0.0		0	0
Total			32	111	3.5		20	0	Total					14	44	3.1	:	26	1
PASSING	ATT	СМР	YDS	SK/YD	TD	LG	IN	RT	PASS	ING		ATT	СМР	YDS	SK/YD	TD	LG II	N	RT
J.Cutler	33	24	230	2/5	1	31	0	101.8	P.Rive	rs		39	31	331	1/8	1	24	0	110.6
J.Landry	1	0	0	0/0	0	0	0	39.6											
Total	34	24	230	2/5	1	31	0	98.9	Total			39	31	331	1/8	1	24	0	110.6
PASS RECEIVING		TAR	REC	YDS	AVG		LG	TD	PASS	RECE	IVING		TAR	REC	YDS	AVG	L	G	TD
J.Landry		15	13	78	6.0		18	0	K.Aller	n			10	9	100	11.1	- :	24	0
D.Parker		9	4	85	21.3		31	0	H.Hen	ry			7	7	80	11.4	. 1	17	0
J.Thomas		3	3	26	8.7		11	0	M.Gor	don			8	7	65	9.3	. 1	16	0
K.Stills		5	2	37	18.5		29	1	Ty.Wi	lliams			4	4	54	13.5	- 1	23	0
J.Ajayi		2	2	4	2.0		3	0	A.Gate	es			4	2	11	5.5		7	1
									T.Ben	jamin			3	1	11	11.0	1	11	0
									S.McG	rath			1	1	10	10.0	1	10	0
									D.Inm	an			2	0	0	0.0		0	0
Total		34	24	230	9.6		31	1	Total				39	31	331	10.7		24	1
INTERCEPTIONS			NO	YDS	AVG		LG	TD	INTE	RCEP	TIONS			NO	YDS	AVG	L	.G	TD
Total			0	0	0		0	0	Total					0	0	0		0	0
PUNTING	NO	YDS	AVG	NET	ТВ	I	N20	LG	PUNT	ING		NO	YDS	AVG	NET	ТВ	IN2	0	LG
M.Haack	3	130	43.3	29.0	1		0	58	D.Kas	er		4	170	42.5	37.3	0		3	58
Total	3	130	43.3	29.0	1		0	58	Total			4	170	42.5	37.3	0		3	58
PUNT RETURNS		NO	YDS	AVG	FC		LG	TD	PUNT	RETU	JRNS		NO	YDS	AVG	FC	L	G	TD
J.Grant		3	21	7.0	0		14	0	T.Ben	jamin			1	23	23.0	0	- 2	23	0
[DOWNED]		1	0	0.0	0		0	0	[OUT	OF BC	UNDS]		1	0	0.0	0		0	0
									[TOU	CHBAC	K]		1	0	0.0	0		0	0
Total		3	21	7.0	0		14	0	Total				1	23	23.0	0	- 1	23	0
KICKOFF RETURNS		NO	YDS	AVG	FC		LG	TD	KICK	OFF R	ETURNS		NO	YDS	AVG	FC	L	G	TD
K.Drake		3	71	23.7	0		34	0	A.Ekel	er			3	49	16.3	0	- 2	22	0
[TOUCHBACK]		1	0	0.0	0		0	0	D.King]			1	17	17.0	0	1	17	0
									[TOUC	CHBAC	K]		2	0	0.0	0		0	0
Total		3	71	23.7	0		34	0	Total				4	66	16.5	0	- 2	22	0
Miami Dolp	hins			_		_									_				
FUMBLES				FUM			OV	VN-REC		TD	FORCED	OPP	-REC	YDS	TD	OUT	-BDS		
Total	- Chan			0		0		0	0	0	0		0	0	0		0		
Los Angeles FUMBLES	s cnarge	ers'		FUM	LOS	т	ov	VN-REC	YDS	TD	FORCED	OPP	-REC	YDS	TD	OUT	-BDS		
Total				0	1	0		0	0	0	0		0	0	0		0		

OAKLAND RAIDERS WEEK 6 GAME RELEASE

0

17

26:38



WEEK 3 RECAP - CHIEFS 24. CHARGER



The Los Angeles Chargers lost to the Kansas City Chiefs 24-10 Sunday at StubHub Center, falling to 0-3 on the season.

Quarterback Philip Rivers threw three first-half interceptions, which led to 17 of Kansas City's 24 points. Chiefs rookie running back Kareem Hunt finished the game with 172 rushing yards on 17 carries (10.1 yards per carry) and a touchdown.

Rivers was intercepted on the game's first possession by Chiefs cornerback Terrance Mitchell at the Chargers' 43-yard line. Four plays later, Chiefs quarterback Alex Smith connected with speedy wide receiver Tyreek Hill on a 30-yard touchdown strike to make it 7-0 after a Cairo Santos extra point.

Los Angeles' second possession looked much like the first. Rivers threw his second interception in as many drives, this time to Pro Bowl cornerback Marcus Peters. Four plays later, Smith tossed a six-yard shovel pass to wide receiver Albert Wilson for a touchdown to make it 14-0 after another Santos extra point.

Down two scores, the Chargers responded with a nine-play, 89-yard drive capped off by an 11-yard touchdown run by running back Melvin Gordon. Los Angeles trailed 14-7 after the first quarter. Gordon rushed for 78 yards on 15 carries (5.2 yards per carry) in the first half.

Rivers threw his third interception early in the second quarter to Mitchell -- his second of the game. The Chiefs converted on a 34-yard Santos field goal to increase their lead to 17-7. A 29-yard field goal by Younghoe Koo cut the Chiefs' lead to 17-10 at the half. After a scoreless third quarter, Kansas City iced the game in the fourth quarter with a 69-yard touchdown rush by Hunt.

Defensive end Melvin Ingram led the Chargers with three sacks. Wide receiver Travis Benjamin caught five passes for 105 yards. Rivers finished the game 20-of-39 for 237 yards.

Sunday's win gave the Chiefs their 12th straight in the AFC West, and seventh straight over the Chargers.

In a moment of solidarity before the game, Chargers Owner and Chairman of the Board Dean Spanos locked arms with the players during the singing of the National Anthem. Read the entire statement on Chargers team unity.

		1	2	3	4	OI	lotai
VISITOR:	Kansas City Chiefs	14	3	0	7	0	24
HOME:	Los Angeles Chargers	7	3	0	0	0	10

Scoring Plays

			_ · · · · · · · · · · · · · · · · · · ·			
Team	Qtr	Time	Play Description (Extra Point) (Drive Info)	Visitor	Home	
Chiefs	1	12:03	T.Hill 30 yd. pass from A.Smith (C.Santos kick) (4-43, 1:56)	7	0	
Chiefs	1	5:33	A.Wilson 6 yd. pass from A.Smith (C.Santos kick) (4-34, 2:11)	14	0	
Chargers	1	0:05	M.Gordon 11 yd. run (Y.Koo kick) (9-89, 5:28)	14	7	
Chiefs	2	4:30	C.Santos 34 yd. Field Goal (9-37, 6:09)	17	7	
Chargers	2	0:00	Y.Koo 29 yd. Field Goal (13-64, 4:30)	17	10	
Chiefs	4	1:49	K.Hunt 69 yd. run (C.Santos kick) (4-80, 1:16)	24	10	
Paid Attendance	e: 25,38	6		Tir	me: 3:08	

Kansas City Chiefs vs Los Angeles Chargers 9/24/2017 at StubHub Center

Vicitor

Final Team Statistics

Chiefs Chargers TOTAL FIRST DOWNS 16 24 By Rushing By Passing 13 By Penalty THIRD DOWN EFFICIENCY 4-12-33% 5-13-38% FOURTH DOWN EFFICIENCY 0-1-0% 0-0-0% TOTAL NET YARDS 311 330 Total Offensive Plays (inc. times thrown passing) 51 68 Average gain per offensive play NET YARDS RUSHING 189 104 Total Rushing Plays 25 26 Average gain per rushing play 7.6 4.0 Tackles for a loss-number and yards 3-7 5-9 NET YARDS PASSING 122 226 Times thrown - yards lost attempting to pass 5-33 2-11 237 Gross yards passing 155 PASS ATTEMPTS-COMPLETIONS-HAD INTERCEPTED 21-16-0 40-20-3 Avg gain per pass play (inc.# thrown passing) 4.7 5.4 KICKOFFS Number-In End Zone-Touchbacks 5-5-2 2-2-0 PUNTS Number and Average 5-49.8 5-50.0 Had Blocked 0 FGs - PATs Had Blocked 0-0 0-0 Net Punting Average 47.4 40.0 TOTAL RETURN YARDAGE (Not Including Kickoffs) 48 12 No. and Yards Punt Returns 2-10 3-12 No. and Yards Kickoff Returns 2-66 3-64 No. and Yards Interception Returns 3-38 0-0 PENALTIES Number and Yards 13-122 8-61 **FUMBLES Number and Lost** 2-0 0-0 TOUCHDOWNS Rushing 0 Passing 2 **EXTRA POINTS Made-Attempts** 3-3 1-1 Kicking Made-Attempts 3-3 1-1 FIELD GOALS Made-Attempts 1-1 1-1 RED ZONE EFFICIENCY 1-2-50% 1-3-33% GOAL TO GO EFFICIENCY 1-1-100% 0-1-0% SAFETIES 0 0 FINAL SCORE 24 10 TIME OF POSSESSION 30:26 29:34

Kansas City Chiefs vs Los Angeles Chargers 9/24/2017 at StubHub Cente

Final Individual Statistics

					···		livid				_						
	Kan	sas C	ity Ch	iefs							Los A	ngele	es Cha	argers			
RUSHING			ATT	YDS	AVG	LG	TD	RUSH	ING			-	ATT	YDS	AVG	LG	T
K.Hunt			17	172	10.1	69	1	M.Gor	don				17	79	4.6	14	
T.Hill			3	13	4.3	9	0	B.Oliv	er				8	16	2.0	6	
A.Smith			2	9	4.5	5	0	T.Benj	jamin				1	9	9.0	9	
C.West			2	-1	-0.5	1	0										
A.Wilson			1	-4	-4.0	-4	0										
Total			25	189	7.6	69	1	Total					26	104	4.0	14	
PASSING	ATT	СМР	YDS	SK/YD	TD L	G IN	RT	PASS	ING		ATT	СМР	YDS	SK/YD	TD	LG IN	R
A.Smith	21	16	155	5/33	2 3	0 0	128.1	P.Rive	rs		40	20	237	2/11	0	44 3	37.
Total	21	16	155	5/33	2 3	0 0	128.1	Total			40	20	237	2/11	0	44 3	37.
PASS RECEIVING		TAR	REC	YDS	AVG	LG	TD	PASS	RECE	IVING		TAR	REC	YDS	AVG	LG	Т
T.Hill		8	5	77	15.4	30	1	T.Benj	jamin			8	5	105	21.0	44	
A.Wilson		4	3	18	6.0	11	1	K.Aller	1			9	5	61	12.2	17	
C.West		2	2	14	7.0	11	0	B.Oliv	er			6	4	18	4.5	11	
D.Robinson		2	2	9	4.5	7	0	A.Gate	es			5	2	30	15.0	16	
D.Thomas		1	1	14	14.0	14	0	Ty.Wil	liams			7	2	15	7.5	14	
A.Sherman		1	1	11	11.0	11	0	A.Ekel	er			1	1	6	6.0	6	
K.Hunt		1	1	11	11.0	11	0	D.Inm	an			1	1	2	2.0	2	
T.Kelce		1	1	1	1.0	1	0	M.Gor	don			2	0	0	0.0	0	
C.Conley		1	0	0	0.0	0	0										
Total		21	16	155	9.7	30	2	Total				39	20	237	11.9	44	
INTERCEPTIONS			NO	YDS	AVG	LG	TD	INTE	RCEP1	TONS			NO	YDS	AVG	LG	Т
T.Mitchell			2	0	0.0	0	0										
M.Peters			1	38	38.0	38	0										
Total			3	38	12.7	38	0	Total					0	0	0	0	
PUNTING	NO	YDS	AVG	NET	TB	IN20	LG	PUNT			NO	YDS	AVG	NET	TB	IN20	L
D.Colquitt	5	249	49.8	47.4	0	3	63	D.Kas	er		5	250	50.0	40.0	2	2	6
Total	5	249	49.8	47.4	0	3	63	Total			5	250	50.0	40.0	2	2	6
PUNT RETURNS		NO	YDS	AVG	FC	LG	TD	PUNT	RETU	IRNS		NO	YDS	AVG	FC	LG	Т
T.Hill		2	10	5.0	0	9	0	T.Benj	jamin			3	12	4.0	2	9	
[DOWNED]		1	0	0.0	0	0	0										
[TOUCHBACK]		2	0	0.0	0	0	0										
Total		2	10	5.0	0	9	0	Total				3	12	4.0	2	9	
KICKOFF RETURNS		NO	YDS	AVG	FC	LG	TD	KICK	OFF R	ETURNS		NO	YDS	AVG	FC	LG	Т
A.Hunt		2	66	33.0	0	42	0	D.King				3	64	21.3	0	25	
Total		2	66	33.0	0	42	0	[TOUC	CHBACI	K]		2	0 64	0.0 21.3	0	0 25	
Kansas City	Chiefe	-		00.0	·		٠	rotui					-	21.0		20	
FUMBLES	Cilicis			FUM	LOST	0	WN-REC	YDS	TD	FORCED	OPP	-REC	YDS	TD	OUT-	BDS	
C.West				1	C		1	0	0	0		0	0	0		0	
Z.Fulton				1	0		0	0	0	0		0	0	0		0	
A.Smith				0	0		1	0	0	0		0	0	0		0	
7				2	0		2	0	0	0		0	0	0		0	
Total																	
Total Los Angeles	Charge	ers		FUM	LOST	. 0	WN-RFC	YDS	TD	FORCED	OPP	-REC	YDS	TD	оит-	BDS	
Total	Charge	ers		FUM 0	LOST		WN-REC	YDS 0	TD	FORCED 1	OPP	-REC	YDS 0	TD	OUT-	BDS 0	

OAKLAND RAIDERS WEEK 6 GAME RELEASE



TIME OF POSSESSION

WEEK 4 RECAP - EAGLES 26. CHARGERS



The Los Angeles Chargers fell to 0-4 on Sunday, losing to the Philadelphia Eagles 26-24 at StubHub Center.

Chargers quarterback Philip Rivers went 22-of-38 for 347 yards and two touchdowns, but Philadelphia rushed for 214 yards and possessed the ball for over 39 minutes. Their final drive chewed up the last 6:44 of the game.

On the first possession of the game, Eagles defensive end Chris Long strip-sacked Rivers and the ball was recovered by rookie defensive end Derek Barnett. Philadelphia capitalized with an eight-yard touchdown from quarterback Carson Wentz to wide receiver Alshon Jeffrey for the game's first score. A 45-yard Jake Elliott field goal on the Eagles' next possession made it 10-0 after the first quarter.

After another Elliott field goal, the Chargers offense connected on their biggest play of the season. Rivers found wide receiver Tyrell Williams for a 75-yard touchdown. Younghoe Koo's extra-point cut Philadelphia's lead to 13-7.

Late in the second quarter, Rivers and wide receiver Keenan Allen connected on a 49yard reception — the team's second-longest play of 2017 — to set up a 28-yard Koo field goal that made the score 16-10 Eagles at the half.

With Philadelphia leading 19-10 in the fourth quarter, Chargers undrafted rookie running back Austin Ekeler rushed for a 35-yard touchdown that sliced the deficit to 19-17 after a Koo extra point.

The Eagles responded with a drive that included momentum-shifting 68-yard rush by LeGarrette Blount. Five plays later, Wendell Smallwood rushed for a two-yard touchdown.

Allen caught five balls for 138 yards. Williams finished the game with five catches for 115 yards and a touchdown. Chargers tight end Hunter Henry scored his first touchdown of the season.

		1	2	3	4	UI	iotai
VISITOR:	Philadelphia Eagles	10	6	3	7	0	26
HOME:	Los Angeles Chargers	0	10	0	14	0	24
		Scoring Plays —					

			Scoring Plays		
Team	Qtr	Time	Play Description (Extra Point) (Drive Info)	Visitor	Home
Eagles	1	8:00	A.Jeffery 8 yd. pass from C.Wentz (J.Elliott kick) (8-68, 4:44)	7	0
Eagles	1	0:05	J.Elliott 45 yd. Field Goal (11-65, 5:35)	10	0
Eagles	2	6:42	J.Elliott 40 yd. Field Goal (11-58, 5:15)	13	0
Chargers	2	6:32	Ty.Williams 75 yd. pass from P.Rivers (Y.Koo kick) (1-75, 0:10)	13	7
Eagles	2	4:08	J.Elliott 53 yd. Field Goal (8-40, 2:24)	16	7
Chargers	2	0:00	Y.Koo 28 yd. Field Goal (8-77, 0:56)	16	10
Eagles	3	0:55	J.Elliott 47 yd. Field Goal (13-60, 6:51)	19	10
Chargers	4	13:42	A.Ekeler 35 yd. run (Y.Koo kick) (7-75, 2:13)	19	17
Eagles	4	9:14	W.Smallwood 3 yd. run (J.Elliott kick) (7-75, 4:28)	26	17
Chargers	4	6:44	H.Henry 4 yd. pass from P.Rivers (Y.Koo kick) (8-75, 2:30)	26	24
Paid Attenda	nce: 25,37	74		Tir	me: 2:46

lphia Eagles vs Los Angeles Chargers 10/1/2017 at StubHub Center

Final Team Statistics

Visitor

39:18

	VISITOR	Home
	Eagles	Chargers
TOTAL FIRST DOWNS	26	18
By Rushing	12	3
By Passing	11	12
By Penalty	3	3
THIRD DOWN EFFICIENCY	9-16-56%	5-10-50%
FOURTH DOWN EFFICIENCY	1-1-100%	0-0-0%
TOTAL NET YARDS	454	400
Total Offensive Plays (inc. times thrown passing)	74	53
Average gain per offensive play	6.1	7.5
NET YARDS RUSHING	214	58
Total Rushing Plays	42	13
Average gain per rushing play	5.1	4.5
Tackles for a loss-number and yards	4-13	4-13
NET YARDS PASSING	240	342
Times thrown - yards lost attempting to pass	1-2	2-5
Gross yards passing	242	347
PASS ATTEMPTS-COMPLETIONS-HAD INTERCEPTED	31-17-0	38-22-0
Avg gain per pass play (inc.# thrown passing)	7.5	8.6
KICKOFFS Number-In End Zone-Touchbacks	7-7-7	4-4-4
PUNTS Number and Average	2-47.5	4-47.8
Had Blocked	0	0
FGs - PATs Had Blocked	0-0	0-0
Net Punting Average	46.0	39.0
TOTAL RETURN YARDAGE (Not Including Kickoffs)	15	3
No. and Yards Punt Returns	3-15	2-3
No. and Yards Kickoff Returns	0-0	0-0
No. and Yards Interception Returns	0-0	0-0
PENALTIES Number and Yards	9-58	9-39
FUMBLES Number and Lost	1-0	2-1
TOUCHDOWNS	2	3
Rushing	1	1
Passing	1	2
EXTRA POINTS Made-Attempts	2-2	3-3
Kicking Made-Attempts	2-2	3-3
FIELD GOALS Made-Attempts	4-4	1-1
RED ZONE EFFICIENCY	2-4-50%	1-2-50%
GOAL TO GO EFFICIENCY	2-2-100%	1-1-100%
SAFETIES	0	0
FINAL SCORE	26	24

Philadelphia Eagles vs Los Angeles Chargers 10/1/2017 at StubHub Center **Final Individual Statistics**

Philadelphia Eagles Los Angeles Chargers RUSHING ATT YDS AVG LG TD RUSHING ATT YDS AVG L.Blount 136 8.5 68 0 A.Ekeler 34 3.4 11 1 M.Gordon 35.0 35 35 W.Smallwood 10 22 2.2 1 0.5 12 3.0 0 B.Oliver 0.5 C.Clement 2.3 5.1 C.Wentz 12 68 214 13 58 4.5 YDS SK/YD TD LG IN RT PASSING

PASSING	AII	CMP	103	3K/1D	ıυ	LG	TIA	KI	PASSING	AII	CMP	103	3K/1D	עו	LU	TIA	KI
C.Wentz	31	17	242	1/2	1	38	0	91.1	P.Rivers	38	22	347	2/5	2	75	0	105.9
Total	31	17	242	1/2	1	38	0	91.1	Total 38		22	347	2/5	2	75	0	105.9
PASS RECEIVING		TAR	REC	YDS	AV	G	LG	TD	PASS RECEIVING		TAR	REC	YDS	AVG	ŝ	LG	TD
Z.Ertz		8	5	81	16.	2	38	0	K.Allen		11	5	138	27.6	6	50	0
W.Smallwood		6	4	45	11.	3	24	0	Ty.Williams		6	5	115	23.0	ð	75	1
N.Agholor		4	3	58	19.	3	36	0	A.Gates		5	3	18	6.0	ð	9	0
A.Jeffery		6	3	29	9.	7	13	1	A.Ekeler		2	2	23	11.5	ő	12	0
L.Blount		1	1	20	20.	0	20	0	T.Benjamin		5	2	21	10.5	5	19	0
T.Smith		3	1	9	9.	0	9	0	H.Henry		3	2	16	8.0	ð	12	1
B.Celek		1	0	0	0.	0	0	0	M.Gordon		3	1	7	7.0	ð	7	0
M.Johnson		1	0	0	0.	0	0	0	D.Inman		1	1	7	7.0	ð	7	0
									B.Oliver		1	1	2	2.0	ð	2	0
Total		30	17	242	14.	2	38	1	Total		37	22	347	15.8	3	75	2
INTERCEPTIONS			NO	YDS	AV	G	LG	TD	INTERCEPTIONS			NO	YDS	AVG	ì	LG	TD
Total			0	0		0	0	0	Total			0	0	(0	0	0
PUNTING	NO	YDS	AVG	NET	TI	ВІ	N20	LG	PUNTING	NO	YDS	AVG	NET	TE	3 I	N20	LG
D.Jones	2	95	47.5	46.0		0	2	54	D.Kaser	4	191	47.8	39.0		1	2	53
Total	2	95	47.5	46.0		0	2	54	Total	4	191	47.8	39.0		1	2	53
PUNT RETURNS		NO	YDS	AVG	F	С	LG	TD	PUNT RETURNS		NO	YDS	AVG	FC	c	LG	TD
K.Barner		3	15	5.0		0	13	0	T.Benjamin		2	3	1.5	- (0	3	0
[TOUCHBACK]		1	0	0.0		0	0	0									
Total		3	15	5.0		0	13	0	Total		2	3	1.5	(0	3	0
KICKOFF RETURNS		NO	YDS	AVG	F	С	LG	TD	KICKOFF RETURNS		NO	YDS	AVG	FC	c	LG	TD
[TOUCHBACK]		4	0	0.0		0	0	0	[TOUCHBACK]		7	0	0.0	(0	0	0
Total		0	0	0.0		0	0	0	Total		0	0	0.0		0	0	0

Philadelphia Eagles										
FUMBLES	FUM	LOST	OWN-REC	YDS	TD	FORCED	OPP-REC	YDS	TD	OUT-BDS
C.Wentz	1	0	1	-3	0	0	0	0	0	0
C.Long	0	0	0	0	0	1	0	0	0	0
D.Barnett	0	0	0	0	0	0	1	0	0	0
Total	1	0	1	-3	0	1	1	0	0	0
Los Angeles Chargers										
FUMBLES	FUM	LOST	OWN-REC	YDS	TD	FORCED	OPP-REC	YDS	TD	OUT-BDS
T.Benjamin	1	0	1	0	0	0	0	0	0	0
P.Rivers	1	1	0	0	0	0	0	0	0	0
Total	2	1	1	0	0	0	0	0	0	0

OAKLAND RAIDERS WEEK 6 GAME RELEASE

20:42





The Los Angeles Chargers weren't seeking style points on Sunday.

In a game that included a combined 14 punts and 21 penalties, running back Melvin Gordon rose above the ugliness with 163 total yards from scrimmage and two touchdowns in a 27-22 victory over the New York Giants at MetLife Stadium — the Bolts' first win of the season.

The game's turning point occurred with four minutes remaining in the fourth quarter when defensive end Melvin Ingram sacked Giants quarterback Eli Manning, who fumbled. Ingram recovered the football at the Giants' 11-yard line and three plays later, quarterback Philip Rivers found Gordon for a ten-yard touchdown reception, which ended up being the game-winning score.

It was a game plagued with penalties, unforced errors and missed connections. On a third-and-seven in the first quarter, miscommunication lead to a botched snap by center Spencer Pulley that Rivers batted out of the end zone for a safety to make it 2-0 Giants. Chargers opponents have now scored first in every game this season.

Later in the first quarter, Orleans Darkwa dashed 23 yards for a touchdown — the first rushing score from a Giants running back this season. New York led 9-0 after the opening quarter.

The Chargers answered with a six-yard touchdown reception from Rivers to running back Gordon that cut the lead to 9-7 after the newly acquired Nick Novak connected on the extra point. Novak added a 20-yard field goal to give Los Angeles the lead at halftime.

With Giants wide receivers Sterling Shepard and Brandon Marshall out of the game with injuries, Eli Manning found Roger Lewis on New York's next possession for a 29yard touchdown catch to regain the lead.

Rivers responded on the next Chargers' possession by connecting with tight end Hunter Henry for a 25-yard touchdown. Los Angeles took a 17-16 lead into the fourth quarter after the 12-play, 90-yard drive.

The back-and-forth continued as Manning hooked up with Odell Beckham Jr. for a 48-yard touchdown strike on the third play of the fourth quarter. The failed two-point conversion put New York up 22-17 before the Chargers scored the last ten points of the

Chargers defensive end Joey Bosa registered two sacks, both in the first guarter. Bosa now has 4.5 sacks on the season. Ingram also notched two sacks. Tre Boston intercepted Manning late in the fourth quarter to seal the victory.

		1	2	3	4	OI	rotai
VISITOR:	Los Angeles Chargers	0	10	7	10	0	27
HOME:	New York Giants	9	0	7	6	0	22

Scoring Plays

			- · · · · · · · · · · · · · · · · · · ·		
Team	Qtr	Time	Play Description (Extra Point) (Drive Info)	Visitor	Home
Giants	1	8:53	S.Pulley fumble out of bounds in end zone for a Safety	0	2
Giants	1	2:16	O.Darkwa 23 yd. run (A.Rosas kick) (5-64, 2:19)	0	9
Chargers	2	13:01	M.Gordon 6 yd. pass from P.Rivers (N.Novak kick) (8-77, 4:15)	7	9
Chargers	2	0:06	N.Novak 20 yd. Field Goal (12-49, 2:36)	10	9
Giants	3	6:46	R.Lewis 29 yd. pass from E.Manning (A.Rosas kick) (9-80, 4:10)	10	16
Chargers	3	0:40	H.Henry 25 yd. pass from P.Rivers (N.Novak kick) (12-92, 6:06)	17	16
Giants	4	13:31	O.Beckham 48 yd. pass from E.Manning (pass failed) (5-75, 2:09)	17	22
Chargers	4	4:50	N.Novak 31 yd. Field Goal (11-48, 4:15)	20	22
Chargers	4	2:58	M.Gordon 10 yd. pass from P.Rivers (N.Novak kick) (3-11, 0:48)	27	22

Los Angeles Chargers vs New York Giants 10/8/2017 at MetLife Stadium

Final Team Statistics

	Visitor	Home
	Chargers	Giants
TOTAL FIRST DOWNS	21	18
By Rushing	7	9
By Passing	12	8
By Penalty	2	1
THIRD DOWN EFFICIENCY	8-18-44%	5-15-33%
FOURTH DOWN EFFICIENCY	0-0-0%	0-1-0%
TOTAL NET YARDS	382	335
Total Offensive Plays (inc. times thrown passing)	73	66
Average gain per offensive play	5.2	5.1
NET YARDS RUSHING	124	152
Total Rushing Plays	29	25
Average gain per rushing play	4.3	6.1
Tackles for a loss-number and yards	2-3	2-4
NET YARDS PASSING	258	183
Times thrown - yards lost attempting to pass	0-0	5-42
Gross yards passing	258	225
PASS ATTEMPTS-COMPLETIONS-HAD INTERCEPTED	44-21-1	36-21-1
Avg gain per pass play (inc.# thrown passing)	5.9	4.5
KICKOFFS Number-In End Zone-Touchbacks	7-4-1	4-2-2
PUNTS Number and Average	6-55.5	8-44.1
Had Blocked	0	0
FGs - PATs Had Blocked	0-0	0-0
Net Punting Average	45.8	37.3
TOTAL RETURN YARDAGE (Not Including Kickoffs)	50	38
No. and Yards Punt Returns	3-35	3-38
No. and Yards Kickoff Returns	2-37	6-124
No. and Yards Interception Returns	1-15	1-0
PENALTIES Number and Yards	11-87	10-67
FUMBLES Number and Lost	2-0	2-1
TOUCHDOWNS	3	3
Rushing	0	1
Passing	3	2
EXTRA POINTS Made-Attempts	3-3	2-3
Kicking Made-Attempts	3-3	2-2
Passing Made-Attempts	0-0	0-1
FIELD GOALS Made-Attempts	2-2	0-0
RED ZONE EFFICIENCY	2-5-40%	0-0-0%
GOAL TO GO EFFICIENCY	1-3-33%	0-0-0%
SAFETIES	0	1
FINAL SCORE	27	22
TIME OF DOCCESSION	21/45	20.45

Los Angeles Chargers vs New York Giants 10/8/2017 at MetLife Stadium

Final Individual Statistics

				г	naı	TU	aivi	aı	ıaı	2£	atı	STIC	5							
	Los A	ngele	s Cha	rgers									Ne	w Yor	rk Gia	ints				
RUSHING		-	ATT	YDS	AVG	L	G TE)	RUSH	ING					ATT	YDS	AVO	3	LG	TE
M.Gordon			20	105	5.3	1	6 ()	O.Darl	kwa					8	69	8.	6	23	1
T.Benjamin			1	14	14.0	1	4 ()	W.Gal	lman					11	57	5.	2	15	(
P.Rivers			4	5	1.3		8 ()	S.Vere	en					5	18	3.	6	5	(
A.Ekeler			4	0	0.0		2 ()	O.Bed	kham					1	8	8.	0	8	(
Total			29	124	4.3	1	6 ()	Total						25	152	6.	1	23	1
PASSING	ATT	СМР	YDS	SK/YD	TD	LG IN	I R	г	PASS	ING			ATT	СМР	YDS	SK/YD	TD	LG	IN	RT
P.Rivers	44	21	258	0/0	3	25	1 79.5	-	E.Man	ning			36	21	225	5/42	2	48	1	83.7
Total	44	21	258	0/0	3	25	1 79.5		Total				36	21	225	5/42	2	48	1	83.7
PASS RECEIVING		TAR	REC	YDS	AVG	L	G TE)	PASS	REC	EIVIN	G		TAR	REC	YDS	AVO	3	LG	TD
M.Gordon		8	6	58	9.7	2	2 2	2	O.Bec	kham				8	5	97	19.	4	48	1
K.Allen		12	4	67	16.8	1	8 ()	W.Gal	lman				5	5	25	5.	0	8	0
H.Henry		8	3	42	14.0	2	5		S.Vere	en				5	4	27	6.	В	10	0
A.Ekeler		6	3	28	9.3	1	4 ()	B.Mar	shall				3	2	15	7.	5	12	0
A.Gates		3	2	23	11.5	1	2 ()	R.Lew	is				2	1	29	29.	0	29	1
T.Benjamin		3	2	18	9.0	1	2 ()	J.Adar	ns				1	1	11	11.	0	11	0
Ty.Williams		2	1	22	22.0	2	2 ()	R.Ellis	on				2	1	9	9.	0	9	0
•									S.She	pard				2	1	9	9.	0	9	0
									O.Darl	kwa				4	1	3	3.	0	3	0
									E.Engr	am				4	0	0	0.	0	0	0
Total		42	21	258	12.3	2	5 3	3	Total					36	21	225	10.	7	48	2
INTERCEPTIONS			NO	YDS	AVG	L	G TI	0	INTE	RCEP	TION	s			NO	YDS	AVO	3	LG	TD
T.Boston			1	15	15.0	1	5	0	D.Tho	mpso	n				1	0	0.	0	0	0
Total			1	15	15.0	1	5	0	Total						1	0	0.	0	0	0
PUNTING	NO	YDS	AVG	NET	ТВ	IN2	0 L	G	PUNT	ING			NO	YDS	AVG	NET	TI	3 1	[N20	LG
D.Kaser	6	333	55.5	45.8	1		1 6	8	B.Win	g			8	353	44.1	37.3		1	4	55
Total	6	333	55.5	45.8	1		1 6	8	Total				8	353	44.1	37.3		1	4	55
PUNT RETURNS		NO	YDS	AVG	FC	b	G TI	0	PUNT	RET	URNS			NO	YDS	AVG	F	0	LG	TD
T.Benjamin		3	35	11.7	2	1	9	0	D.Han	ris				3	38	12.7		1	17	(
[DOWNED]		2	0	0.0	0		0	0	[OUT	OF BO	DUNDS	[1	0	0.0		0	0	0
[TOUCHBACK]		1	0	0.0	0		0	0	[TOUC	CHBAC	CK]			1	0	0.0		0	0	0
Total		3	35	11.7	2	1	9	0	Total					3	38	12.7		1	17	(
KICKOFF RETURNS		NO	YDS	AVG	FC	D	G TI	0	KICK	OFF F	RETUR	RNS		NO	YDS	AVG	F	0	LG	TD
D.King		2	37	18.5	0	2	2	0	D.Han	ris				4	84	21.0		0	30	0
[TOUCHBACK]		2	0	0.0	0		0	0	O.Bed	kham				1	20	20.0		0	20	(
									S.Vere	en				1	20	20.0		0	20	(
									[TOUC	CHBAC	CK]			1	0	0.0		0	0	(
Total		2	37	18.5	0	2	2	0	Total					6	124	20.7		0	30	(
Los Angeles	s Charge	ers																		
FUMBLES				FUM			OWN-R	_	YDS	TD		RCED	OPP	-REC	YDS	TD	00	T-BI	_	
P.Rivers				1		0		0	0	0		0		0	0	0			1	
S.Pulley				1		0		0	-7	0	1	0		0	0	0			1	

FUMBLES	FUM	LOST	OWN-REC	YDS	TD	FORCED	OPP-REC	YDS	TD	OUT-BDS
P.Rivers	1	0	0	0	0	0	0	0	0	1
S.Pulley	1	0	0	-7	0	0	0	0	0	1
M.Ingram	0	0	0	0	0	1	1	0	0	0
J.Bosa	0	0	0	0	0	1	0	0	0	0
Total	2	0	0	.7	Λ	2	1	0	Ω	2

OAKLAND RAIDERS WEEK 6 GAME RELEASE

SUPPLEMENTAL BIOS





HAYES PULLARD

Linebacker Waivers (Jax) - '17
6-0, 235 USC
3rd NFL Season Crenshaw
1st with Chargers Inglewood, Calif.

50

TRANSACTION HISTORY: Drafted by Cleveland in the seventh round (219th overall) of the 2015 Draft ... waived on Sept. 5 2015 ... signed by Cleveland to the practice squad on Sept. 6 2015 ... signed from practice squad to Jacksonville's active roster on Oct. 28, 2015 ... waived Sept. 3, 2017...claimed by Chargers Sept. 4, 2017.

2016: Played in all 16 games on special teams and at linebacker...totaled nine tackles, including five solo stops. **2015**: Spent the first seven weeks of the 2015 season on Cleveland's practice squad ... played eight games with two starts at WLB and totaled 19 tackles (13 solo), including one tackle for loss ... added five special teams tackles.

COLLEGE: Started all but one of his 52 career games played at USC ... totaled 377 career tackles, 17 passes defensed, six sacks, three forced fumbles and three interceptions ... earned All-Pac-12 honors all four years ... team captain as a junior ... led the team in total tackles for three seasons, becoming the first player to do so since 1979 ... as a senior in 2014, was a semifinalist for the Butkus Award, given to the top linebacker in the nation ... recipient of USC's Trojan Commitment Award ... graduated from USC with a degree in policy, planning and development. **PERSONAL:** Attended Crenshaw High School in Los Angeles ... totaled 66 tackles, two sacks, one interception, one pass defensed, one forced fumble and one fumble recovery ... carried 63 times for 507 yards and nine TDs at running back ... also played basketball and ran track ... given name is Hayes Joseph Pullard III ... native of Los Angeles ... father, Hayes Jr., played for the Los Angeles Lakers ... uncle, Robert, competed as a pole vaulter in the 1976 Olympics.



TYLER MARZ

Tackle 6-7, 316 1st NFL Season 1st with Chargers Signed (Tennessee) - '17 Wisconsin Springfield Springfield, Minn.



TRANSACTION HISTORY: Signed by Tennessee as undrafted free agent on May 9, 2016 ... waived by the Titans on Sept. 2, 2016 ... signed to the Tennessee practice squad on Sept. 5, 2016 ... signed by the Titans to a futures contract ... waived by the Titans on Sept. 2, 2017 ... signed to the Tennessee practice squad on Sept. 3, 2017 ... signed by the Chargers on Sept. 20, 2017.

2016: Signed by the Titans as an undrafted rookie free agent and spent the entire 2016 as a member of the practice squad.

COLLEGE: Appeared in 51 games with 40 consecutive starts at left tackle for the University of Wisconsin ... lettered all four seasons and helped anchor offensive lines that paved the way for two of the three best single-season rushing performaces in school history at 283.8 yards per game in 2013 and a school record 320.1 yards per game in 2014 ... with Marz at left tackle, Wisconsin allowed 1.07 sacks per game during the 2013-14 seasons, the eight-lowest average in the FBS during that time ... as a senior (2015), started and played in all 13 games. Anchored an offensive line that helped the Badgers produce 228.3 passing yards per game, the third-best average in program history ... appeared in the Big Ten Football Championship game against Nebraska (12/1) as well as the Rose Bowl against Stanford (1/1/13) ... Received his bachelor's degree in life sciences communication from Wisconsin in May 2015.

PERSONAL: Attended Springfield (Minn.) High School and was an all-conference player as both a junior and senior ... honors include being named a three-star recruit and rated the No. 7 player in Minnesota by Rivals, No. 10 player by Scout and No. 17 player by ESPN/Scouts Inc ... also played baseball and basketball in high school.



MICHAEL SCHOFIELD

Guard 6-6, 301 4th NFL Season 1st with Chargers Waivers (Denver) - '17 Michigan Carl Sandburgh Orland Park, III. **78**

TRANSACTION HISTORY: Signed by Denver as a draft choice June 3, 2014...waived Sept. 2, 2017...claimed by Chargers Sept. 3, 2017.

2016: Schofield opened all 16 games at right guard while also seeing action at left and right tackle... Opened at right guard vs. Ind. (9/18) before moving outside to right tackle in the first quarter... Started at right guard (54 snaps) and also played left tackle (13 snaps) at Cin. (9/25)... Opened the game at right guard and also played right tackle vs. Atl. (10/9). **2015:** Schofield started all 13 regular-season games played and all three postseason contests at right tackle... Made his NFL debut and first start at right tackle vs. Min. (10/4). **2014:** Selected by the Broncos in the third round (95th overall) of the 2014 NFL Draft, Schofield spent his entire rookie year on Denver's active roster but did not see any game action.

COLLEGE: Schofield appeared in all 52 possible games during his career at the University of Michigan, making 26 starts at right tackle and opening another 10 contests at left guard... Delivered 31 touchdown-resulting blocks for the Wolverines' rushing attack during his three seasons (2011-13) as a starter... Named second-team All-Big Ten Conference from NFL Draft Report after starting all 13 games at right tackle as senior and helping the Wolverines rank second in the Big Ten Conference with just 17 sacks allowed on the season... Posted 67 knockdowns and 10 touchdown-resulting blocks during his senior campaign... Started all 13 games at right tackle for the Wolverines his junior year and tallied 84 knockdowns to go along with 11 touchdown-resulting blocks... Opened 10-of-13 games at left guard his sophomore year for the Sugar Bowl champion Wolverines... Blocked for a rushing offense that ranked second in the Big Ten (13th in the nation) with 221.9 yards per game and featured a pair of 1,000-yard rushers (Dennard Robinson and Fitzgerald Toussaint)... Appeared in all 13 games for Michigan as a redshirt freshman.

PERSONAL: Schofield attended Carl Sandburgh High School in Orland Park, Ill., where he was a three-year starter at offensive tackle... Allowed zero sacks as a senior team captain and was named the offense's most valuable player while also pacing the defense with 83 tackles... Majored in physical education at Michigan... Earned the Wolverines' Athletic Achievement Award during his redshirt season in 2009... Last name is pronounced SKO-field... Michael Ross Schofield III was born on Nov. 15, 1990, in Orland Park, Ill.

46 OAKLAND RAIDERS WEEK 6 GAME RELEASE 4

SUPPLEMENTAL BIOS





NICK NOVAK

Kicker 6-0, 200 10 NFL Season 5th with Chargers Free Agent - '17 Maryland Albemarle San Diego, Calif.



TRANSACTION HISTORY: Signed with the Chicago Bears on April 29, 2005...Waived by the Bears on Aug. 29, 2005...Claimed by the Dallas Cowboys on Aug. 30, 2005...Waived by the Cow-boys on Sept. 3, 2005...Signed with the Washington Redskins on Sept. 13, 2005...Waived by the Redskins on Nov. 5, 2005...Signed with the Arizona Cardinals on Dec. 3, 2005... Re-signed with the Cardinals on April 6, 2006...Waived by the Cardinals on Aug. 28, 2006... Signed with the Redskins on Oct. 10, 2006...Waived by the Redskins on Dec. 4, 2006...Re-signed with the Bears on Feb. 16, 2007...Waived by the Bears on Aug. 27, 2007...Signed with the Kansas City Chiefs on March. 4, 2008...Waived by the Chiefs on Oct. 21, 2008... Signed with the San Diego Chargers on April 27, 2010...Waived by the Chargers on Sept. 4, 2010...Signed with New York Jets on Feb. 9, 2011... Waived by the Jets on Aug. 30, 2011...Signed with the Chargers on Sept. 13, 2011...Released by the Chargers on Aug. 31, 2012...Re-signed with the Chargers on Sept. 29, 2012...Signed contract extension with the Chargers on Sept. 12, 2013...Released by the Chargers on Oct. 5, 2015...Signed by the Houston Texans on Sept. 29, 2015...Re-signed with the Texans on March 10, 2016...Released by the Texans on Sept. 2, 2017...Signed by the Chargers on Oct. 5, 2017.

CAREER: The 10-year veteran returned to the Chargers where he kicked from 2011-14. Novak has connected on 173 of 209 field goal attempts (82.8-percent) with a career-long of 53-yards. He has appeared in 111 career games for the Chargers, Redskins, Cardinals, Chiefs and Texans. Novak ranks as the second most accurate kicker in Chargers history, making 101 of 117 kicks during his four-year stint. Novak currently ranks fourth in team history with 101 made field goals, and seventh in total points scored (889). His best season as a Charger came in 2013, when he tied a franchise record with 34 field goals while setting a new record for single-season field goal percentage (91.9-percent).

COLLEGE: Played at Maryland from 2001-04...Jim Tatum Award as top ACC senior student-athlete...Honorable mention All-ACC in 2004...ACC all-time leader and fifth in NCAA (393 career points) at graduation...First-team All-ACC in '03 and '02...School-record 125 points as sophomore...Finished career 80 of 107 on FGs and 153 of 159 on PATs...Redshirted in 2000... Became the ACC's all-time leading scorer, kicking a field goal allowing him to surpass Scott Bentley's career total of 324 points...Ended his college career with 393 points, best in the league and fifth-best all-time amongst kickers in the NCAA at the time of his graduation...Awarded the Jim Tatum Award by the ACC, given annually to the top senior student- athlete among the league's football players...Remains the only Maryland player to receive that award...Two-time member of the All-ACC Academic Football team...Three-time member of the ACC Honor Roll...Made Maryland's Dean's List on three occasions...Three-time CoSida Academic All-District selection...Named the 2004 LeFrak Scholar, an honor given to a Maryland football player, basketball player and track athlete who "exhibits extraordinary athletic ability, leadership and athletic achievement...A member of the Maryland Alpha chapter of Phi Delta Theta at The University of Maryland in College Park...Selected to be commemorated in a special edition poster recognizing the top 30 figures in Maryland football history in 2007...Degree in kinesiology.

PERSONAL: Born in San Diego...Two-time all-state kicker at Albemarle High in Charlottesville, Va. ...Won soccer prep state championship on teams with twin brother, Chris...Parents are Drs. Julie and Bob Novak, Professors at the University of Texas Health Science Center in San Antonio...With an eye toward his post-football livelihood, participated in The NFL's Business Management and Entrepreneurial Program at the Harvard Business School in 2011.







GAME-DAY MEDIA PARKING: Media attending Chargers home games have been assigned reserved areas to park at StubHub Center. Please refer to the map on the back of your assigned parking permit. The majority of media parking will be in Lot 6 off of Victoria St. Media must park in the assigned area and display parking permits at all times. As a reminder, parking is limited and is being provided as a courtesy.

MEDIA ENTRANCE: All credentialed media must enter through SE Media Gate and are subject to search procedures. Please be prepared to open all cases and bags for inspection by stadium security personnel. All items will be inspected and tagged for security purposes. Please make sure bags are identifiable and limit carry-in items to only what is necessary. Remove any security tags from prior games.

RADIO AFFILIATES: Chargers radio broadcasts throughout the season will be able to be heard across 11 radio stations from Southern California to Nevada. Fans can listen in English on KGB-FM and KLSD AM (San Diego), KNWZ (Palm Springs), KALZ (Fresno), KBFP (Bakersfield),KNWH-FM (Yucca Valley), KRLV-FM (Las Vegas), KRAK-AM (Victorville/Hesperia), KATY-FM (San Bernardino) and KPLY-AM (Reno). Spanish broadcasts can be heard on XHFG-FM (San Diego).



MEDIA SCHEDULE

WEDNESDAY, Oct. 11

Anthony Lynn (12:15 p.m.)/Ken Whisenhunt/Philip Rivers Open Locker Room (12:30 – 1:15 p.m.) Media Viewing (1:35 p.m.)

THURSDAY, Oct. 12

Anthony Lynn (12:15 p.m.)/Gus Bradley/Defensive Player Open Locker Room (12:30 – 1:15 p.m.) Media Viewing (1:35 p.m.)

FRIDAY, Oct. 13

Anthony Lynn (12:30 p.m.) Open Locker Room (12:45 – 1:30 p.m.) Media Viewing (11:05 a.m.)

All times are approximate and subject to change

LOS ANGELES CHARGERS PUBLIC RELATIONS CON NAME TITLE **PHONE** Josh Rupprecht Vice President, Public Relations 657.356.2190 Josh.Rupprecht@Chargers.NFL.com **Skip Powers** Senior Manager, Football Public Relations 657.356.2159 Skip.Powers@Chargers.NFL.com **Jennifer Rojas** Senior Manager, Corporate Public Relations 657.356.2162 Jennifer.Rojas@Chargers.NFL.com Jamaal LaFrance Manager, Public Relations Jamaal.LaFrance@Chargers.NFL.com 657.356.2063 **Brock Anderson** Coordinator, Public Relations 657.356.2082 Brock.Anderson@Chargers.NFL.com **Vernon Dennis** Coordinator, Public Relations 657.356.2083 Vernon.Dennis@Chargers.NFL.com Lauren Meyer Season Intern. Public Relations 657.356.2161 Lauren.Meyer@Chargers.NFL.com



RECORDS SECTION

INDIVIDUAL RECORDS



POINTS

Most, Career

1,076 John Carney, 1990-00 918 LaDainian Tomlinson, 2001-09

889 Nate Kaeding, 2004-12

Most, Season

186 LaDainian Tomlinson, 2006

Nate Kaeding, 2009 146

144 Nick Novak, 2013

Most, Season, Rookie

114 Nate Kaeding, 2004 106 Josh Lambo. 2015 Dennis Partee, 1968

94 Herb Travenio, 1965

Most, Game

Kellen Winslow at Oakland Nov. 22, 1981 30

(9x) Last: D. Woodhead vs. Miami Dec. 20, 2015 Most, Career 24

19 Greg Davis at Oakland Oct. 5, 1997

TOUCHDOWNS

Most Seasons Leading League

3 Lance Alworth, 1964, 1965, 1966

1 LaDainian Tomlinson, 2006

Most, Career

LaDainian Tomlinson, 2001-09 153

Antonio Gates, 2003-17 112

83 Lance Alworth, 1962-70

Most. Season

31 LaDainian Tomlinson, 2006

LaDainian Tomlinson, 2005 20

19 Chuck Muncie, 1981

Most, Game

Kellen Winslow at Oakland Nov. 22, 1981 5

(9x) Last: D. Woodhead vs. Miami Dec. 20, 2015 Highest Percentage, Career (min. 100 att.)

3 (40x) Last: M. Gordon at Atlanta Oct. 26, 2016

Most Consecutive Games

LaDainian Tomlinson, 2004-05

10 LaDainian Tomlinson, 2006

Antonio Gates, 2009-10 9 Natrone Means, 1993-94 Lance Alworth, 1963

POINTS AFTER TOUCHDOWN

Most, Career

Nate Kaeding, 2004-12 349

328 Rolf Benirschke, 1977-86

293 John Carney, 1990-00

Most, Season

Nate Kaeding, 2006 58

55 Rolf Benirschke, 1981

54 Nate Kaeding, 2004

Most, Game

(6x) Last: Nate Kaeding vs. Den. Dec. 28, 2008 7

6 (27x) Last: N. Kaeding at Tenn. Dec. 25, 2009

(51x) Last: J. Lambo vs. Jax. Sept. 10, 2016

Most Consecutive

250 Nate Kaeding, 2004-09

128 Nick Novak, 2011-14

Rolf Benirschke, 1983-86 87

Most Attempts, Career

Rolf Benirschke, 1977-86 352

Nate Kaeding, 2004-12

298 John Carney, 1990-00

Most Attempts, Season

61 Rolf Benirschke, 1981

58 Nate Kaeding, 2006

Nate Kaeding, 2004 Bob Thomas, 1985

Most Attempts, Game

5.0

Rolf Benirschke at Oakland Nov. 22, 1981

7 (6x) Last: N. Kaeding vs. Den. Dec. 28, 2008

(36x) Last: N. Kaeding at Tenn. Dec. 25, 2009

TWO-POINT CONVERSIONS

Most, Career

Ronnie Harmon, 1990-95 3

2 Ladarius Green, 2012-15 Legedu Naanee, 2007-10

Dave Kocourek, 1960-65

(17x) Last: Curtis Brinkley, 2011

Most, Season

Ronnie Harmon, 1994 3

7 Ladarius Green, 2015

1 (21x) Last: Mike Tolbert. 2010

Most. Game 2

Ladarius Green vs. Oakland Oct. 25, 2015

(24x) Last: Curtis Brinkley at K.C. Oct. 31, 2011 1

FIELD GOALS

John Carney, 1990-00 261

180 Nate Kaeding, 2004-12

Rolf Benirschke, 1977-86 146

Most, Season

Nick Novak, 2013 34

John Carney, 1994

32 Nate Kaeding, 2009

31 John Carney, 1993, 1999

Most, Game

6 (3x) Last: Greg Davis at Oakland Oct. 5, 1997

(11x) Last: Nate Kaeding at Oak. Sept. 10, 2012 5

(32x) Last: Josh Lambo at Atl. Oct. 23, 2016

Most, Game, No Misses

(3x) Last: Greg Davis at Oakland Oct. 5, 1997 6

(10x) Last: Nate Kaeding at Oak. Sept. 10, 2012

(23x) Last: Josh Lambo at Atl. Oct. 23, 2016

870 Nate Kaeding, 2004-12 (180 of 207)

.866 Nick Novak, 2011-14, 17 (103 of 119)

.816 John Carney, 1990-00 (261 of 320)

Highest Percentage, Season (min. 14 att.)

.919 Nick Novak, 2013 (34 of 37)

.914 Nate Kaeding, 2009 (32 of 35)

905 John Carney, 1990 (19 of 21)

Most Consecutive

32 Nick Novak, 2013-14

29 John Carney, 1992-93

Nate Kaeding, 2009-10 22

Most Attempts, Career

John Carney, 1990-00 320

208 Rolf Benirschke, 1977-86

207 Nate Kaeding, 2004-12

Most Attempts. Season

40 John Carney, 1993

38 John Carney, 1994

37 Nick Novak, 2013

Most Attempts, Game

Dick Van Raaphorst at N.Y. Jets Oct. 8, 1966 7

6 (6x) Last: Steve Christie vs. Den. Dec. 1, 2002

5 (24x) Last: Nate Kaeding at Oak. Sept. 10, 2012

Longest

57 Nate Kaeding at Tampa Bay Dec. 21, 2008

55 Nate Kaeding vs. Kansas City Nov. 29, 2009 (5x) Last: Josh Lambo vs. Pitt. Oct. 12, 2015 54

RUSHING YARDS

Most Seasons Leading League

LaDainian Tomlinson, 2006, 2007

Dick Post, 1968 1 Paul Lowe, 1965

Most, Career

LaDainian Tomlinson, 2001-09 12,490

4,972 Paul Lowe, 1960-68

4,297 Marion Butts, 1989-93

Most, Season

LaDainian Tomlinson, 2006 1,815

1,683 LaDainian Tomlinson, 2002

1,645 LaDainian Tomlinson, 2003

Most, Game

243 LaDainian Tomlinson vs. Oakl. Dec. 28, 2003

220 LaDainian Tomlinson vs. Denver Dec. 1, 2002

217 LaDainian Tomlinson vs. N.E. Sept. 29, 2002

Gary Anderson vs. Kansas City, Dec. 18, 1988

Longest Run

87t Paul Lowe at Dallas Sept. 10, 1961

86t Keith Lincoln at Oakland, Sept. 30, 1962

85t L. Tomlinson vs. Kansas City Dec. 17, 2006

RUSHING TOUCHDOWNS

Most Seasons Leading League

3 LaDainian Tomlinson, 2004, 2006, 2007

Most, Career

138 LaDainian Tomlinson, 2001-09

43 Chuck Muncie, 1980-84

Paul Lowe. 1960-67 38

Most. Season

28 LaDainian Tomlinson, 2006

19 Chuck Muncie, 1981

18 LaDainian Tomlinson, 2005

Most, Game

LaDainian Tomlinson vs. Oak., Oct. 14, 2007

L. Tomlinson at Cincinnati, Nov. 12, 2006

L. Tomlinson at San Francisco, Oct. 15, 2006 Chuck Muncie vs. Denver, Nov. 29, 1981

Clarence Williams vs. Buffalo, Sept. 16, 1979

(113x), Last: M. Gordon at Atl. Oct. 23, 2016

3 (21x), Last: R. Mathews at Den. Jan. 2, 2011

RUSHING AVERAGE Highest, Career (minimum 500 att.)

4 90

Paul Lowe, 1960-68

4.71 Keith Lincoln, 1961-66, 68 Dick Post, 1967-70 4 43

Highest, Season (minimum 100 att.)

Keith Lincoln, 1963 6 45

Paul Lowe, 1960 5.71 Paul Lowe, 1963

Highest, Game (minimum 10 att.)

147 Michael Turner at Denver Oct. 7, 2007

13.8 Keith Lincoln at Oakland Sept. 30, 1962

Keith Lincoln at Kansas City Oct. 20, 1963

RUSHING ATTEMPTS Most Seasons Leading League

Paul Lowe, 1965

1

6.29

12.7

Most, Career

LaDainian Tomlinson, 2001-09 2,880

1.031 Marion Butts. 1989-93

1.015 Paul Lowe, 1960-68

343

Most. Season

372 LaDainian Tomlinson, 2002

Natrone Means, 1994

348 LaDainian Tomlinson, 2006

Most, Game 39 LaDainian Tomlinson at Oakland Oct. 20, 2002

Marion Butts at Kansas City Dec. 17, 1989 (3x) Last: L. Tomlinson at Oak. Nov. 21, 2004

36 L. Tomlinson vs. Washington, Sept. 9, 2001 Gary Brown at Oakland, Oct. 5, 1997

PASS ATTEMPTS

5.0

Most Seasons Leading League

1 Philip Rivers, 2015 Most, Career

6.067 Philip Rivers. 2004-17

5,604 Dan Fouts, 1973-87

John Hadl, 1962-72 3 640

Most, Season

Philip Rivers, 2015 661

609 Dan Fouts 1981

Dan Fouts, 1980 589

Most, Game Most Consecutive Games, 300 Yards or More **PASSER RATING** 65 Philip Rivers at Green Bay Oct. 18, 2015 Philip Rivers, 2015 Most Seasons Leading League 58 Philip Rivers vs. Oakland Oct. 25, 2015 Dan Fouts, 1980-81, 1979 1 Philip Rivers, 2008 Mark Herrmann at Kansas City Dec. 22, 1985 3 Philip Rivers, 2016, 2010-11 Highest, Career (minimum 500 att.) Dan Fouts, 1985, 1980 Dan Fouts vs. Miami Nov. 18 1984 (OT) Philip Rivers, 2004-17 56 945 John Hadl, 1967 Drew Brees, 2001-05 849 **PASS COMPLETIONS** Most Games 400 Yards or More, Career 80.2 Dan Fouts, 1973-87 Most Seasons Leading League Philip Rivers, 2004-16 Highest, Season (minimum 300 att.) 8 Philip Rivers, 2015 Dan Fouts, 1973-87 105.5 Philip Rivers, 2013, 2008 1 6 Jim Harbaugh, 1999-00 Drew Brees, 2004 Most, Career 1048 **Longest Completion** 3.927 Philip Rivers, 2004-17 104.4 Philip Rivers, 2009 3,297 Dan Fouts, 1973-1987 99t Stan Humphries at Seattle Sept. 18, 1994 Highest, Game (minimum 20 att.) John Hadl, 1962-1972 Dan Fouts at Cleveland Sept. 7, 1981 1.824 91t Jack Kemp at Denver Nov. 12, 1961 157.1 Drew Brees vs. Oakland Oct. 31, 2004 Most, Season 88t Ed Luther vs. Chicago Dec. 3, 1984 153.1 437 Philip Rivers, 2015 1505 Philip Rivers vs. San Francisco Dec. 16, 2010 379 Philip Rivers, 2014 **TOUCHDOWN PASSES** Philip Rivers, 2013 **RECEIVING YARDS** 378 Most Seasons Leading League John Hadl, 1968, 1971 Most, Game Most Seasons Leading League Dan Fouts, 1981, 1982 Lance Alworth, 1965, 1966, 1969 43 Philip Rivers at Green Bay Oct. 18, 2015 3 38 Philip Rivers vs. Oakland Oct. 25, 2015 Philip Rivers, 2008 (tied with Drew Brees) Most, Career Most, Career 37 Mark Herrmann at Kansas City Dec. 22, 1985 11,291 Antonio Gates, 2003-17 Dan Fouts vs. Miami Nov. 18, 1984 (OT) 323 Philip Rivers, 2004-17 9.584 Lance Alworth, 1962-70 Most Consecutive 254 Dan Fouts, 1973-87 9,203 Charlie Joiner, 1976-86 John Hadl, 1962-72 Philip Rivers vs. Detroit Sept. 13, 2015 and at 201 Most. Season 22 Cincinnati Sept. 20, 2015 Most, Season 1,602 Lance Alworth, 1965 16 Philip Rivers vs. Indianapolis Oct. 14, 2013 34 Philip Rivers, 2008 1,383 Lance Alworth, 1966 and at Jacksonville Oct. 20, 2013 Philip Rivers, 2016 1 340 John Jefferson, 1980 33 Most, Game Philip Rivers at Green Bay Sept. 23, 2007 Dan Fouts, 1981 15 Philip Rivers, 2013 32 Dan Fouts at Cleveland Sept. 7, 1981 260 Wes Chandler vs. Cincinnati Dec. 20, 1982 Most. Game 243 Wes Chandler vs. Seattle Sept. 15, 1985 **COMPLETION PERCENTAGE** Dan Fouts at Oakland Nov. 22, 1981 232 Lance Alworth at Kansas City Oct. 20, 1963 6 Most Seasons Leading League (4x), Last: Drew Brees vs. Oak. Oct. 31, 2004 Average per Catch, Career (minimum 250 rec.) 5 Philip Rivers, 2013 (28x), Last: Philip Rivers at Oak. Oct. 9, 2016 19.4 Lance Alworth, 1962-70 1 Highest, Career (minimum 500 att.) Most Consecutive Games 18.6 Gary Garrison, 1966-76 Philip Rivers, 2012-14 Philip Rivers, 2004-17 175 Vincent Jackson, 2005-11 .643 28 .622 Drew Brees, 2001-05 23 Philip Rivers, 2009-10 Average per Catch, Season (minimum 35 rec.) .588 Dan Fouts, 1973-87 20 Dan Fouts, 1979-80 23.2 Lance Alworth, 1965 Highest, Season (minimum 140 att.) 22.9 Gary Garrison, 1970 .695 Philip Rivers, 2013 INTERCEPTIONS THROWN 21.2 Gary Garrison, 1968, 1971 Philip Rivers, 2014 .665 Most Seasons Leading League **Longest Reception** .661 Philip Rivers, 2015 Philip Rivers, 2016 99t Tony Martin at Seattle Sept. 18, 1994 John Hadl, 1968 Highest, Game (minimum 20 att.) 91t Keith Lincoln at Denver Nov. 12, 1961 Philip Rivers vs. K.C. Nov. 1, 2012 (18 of 20) Most, Career .900 88t Bobby Duckworth at Chicago Dec. 3, 1984 .880 Drew Brees vs. Oak. Oct. 31, 2004 (22 of 25) 242 Dan Fouts, 1973-87 .864 Drew Brees vs. N.Y.G. Sept. 25, 2005 (19 of 22) 211 John Hadl, 1962-72 **RECEPTIONS** 161 Philip Rivers, 2004-17 Most Seasons Leading League **PASSING YARDS** Most. Season 3 Lance Alworth, 1966, 1968, 1969 Most Seasons Leading League 32 John Hadl, 1968 2 Kellen Winslow, 1980, 1981 Dan Fouts, 1979, 1980, 1981, 1982 John Hadl, 1972 4 26 Most. Career 3 John Hadl, 1965, 1968, 1971 John Hadl, 1971 908 Antonio Gates, 2003-17 Philip Rivers, 2010 1 Jack Kemp, 1960 586 Charlie Joiner, 1976-86 Most, Career Kellen Winslow, 1979-87 Most, Game 541 47,198 Philip Rivers, 2004-17 Ed Luther vs. Washington Oct. 31, 1983 6 Most. Season 43.040 Dan Fouts, 1973-87 John Hadl vs. Kansas City Dec. 8, 1968 100 LaDainian Tomlinson, 2003 John Hadl, 1962-72 26,938 (9x), Last: C. Whelihan at Sea. Dec. 13, 1998 90 Tony Martin, 1995 Most, Season (32x), Last: Philip Rivers vs. Mia. Nov. 13, 2016 89 Antonio Gates, 2005 Fewest, Season (minimum 150 att.) 4,802 Dan Fouts, 1981 Kellen Winslow, 1980 4,792 Philip Rivers, 2015 3 Ed Luther, 1984 (151 att.) Most, Game 4,715 Dan Fouts, 1980 4 Doug Flutie, 2003 (167 att.) Keenan Allen vs. Detroit Sept. 13, 2015 Most, Game John Friesz, 1993 (238 att.) Kellen Winslow at Green Bay Oct. 7, 1984 Philip Rivers at Green Bay Oct. 18, 2015 Stan Humphries, 1997 (225 att.) Keenan Allen at Green Bay Oct. 18, 2015 503 455 Philip Rivers at Seattle Sept. 26, 2010 Most Consecutive Attempts, None Intercepted David Boston at Jacksonville Oct. 5, 2003 444 Dan Fouts at San Francisco Dec. 11, 1982 Drew Brees, Oct. 17-Dec. 5, 2004 Kellen Winslow vs. Kansas City Dec. 11, 1983 194 Dan Fouts vs. New York Giants Oct. 19, 1980 170 Philip Rivers, Nov. 27-Dec. 24 13 (6x), Last: A. Gates vs. Miami Dec. 11, 2005 Most Games 300 Yards or More, Career Most Consecutive Games With a Catch 168 Dan Fouts, Sept. 27-Oct. 25, 1981 Philip Rivers, 2004-17 Lowest Percentage, Season (minimum 150 att.) 96 Lance Alworth, 1962-69 53 Dan Fouts, 1973-87 .017 John Friesz, 1993 Antonio Gates, 2003-08 John Hadl, 1962-72 Drew Brees, 2004 78 16 .018 Charlie Joiner, 1978-84

51 RECORDS SECTION GAME RELEASE 51

Philip Rivers, 2009

.019

Most Games 300 Yards or More, Season

Philip Rivers, 2015 Dan Fouts, 1980 Dan Fouts, 1981, 1985

Dan Fouts, 1979

Philip Rivers, 2016, 2012, 2011, 2010

6

RECEIVING TOUCHDOWNS

Most Seasons Leading League

Lance Alworth, 1964, 1965, 1966 3

Most, Career

- Antonio Gates, 2003-17 112
- Lance Alworth, 1962-70 81
- 58 Gary Garrison, 1966-76

Most, Season

- Tony Martin, 1996 14 Lance Alworth, 1965
- 13 (5x). Last: Antonio Gates. 2004
- Antonio Gates, 2014 Gary Garrison, 1970

Most, Game

- K. Winslow at Oakland Nov. 22, 1981 5
- Lance Alworth at Denver Dec. 1, 1968
- (14x) Last: D. Woodhead vs. Mia. Dec. 20, 2015

Most Consecutive Games

- Antonio Gates, 2009-10 9 Lance Alworth, 1963
- 6 John Jefferson, 1980 Lance Alworth, 1964, 1967
- Lance Alworth, 1965-66

SCRIMMAGE YARDS

Most, Career

- 16,445 LaDainian Tomlinson, 2001-09
- 11,291 Antonio Gates, 2003-17
- Lance Alworth, 1962-70 9,721

Most. Season

- 2.370 LaDainian Tomlinson, 2003
- LaDainian Tomlinson, 2006 2.323
- 2,172 LaDainian Tomlinson, 2002

Most, Game

- LaDainian Tomlinson vs. Denver Dec. 1, 2002 271
- Melvin Gordon vs. Tennessee Nov. 6, 2016 261
- 260 LaDainian Tomlinson vs. Oakland Dec. 28, 2003 Wes Chandler vs. Cincinnati Dec. 20, 1982

INTERCEPTIONS BY

Most Seasons Leading League

Casey Hayward, 2016 Antonio Cromartie, 2007

Most, Career

- 42 Gill Byrd, 1983-92
- 79 Dick Harris, 1960-65
- 26 Rodnev Harrison, 1994-02

Most, Season

- Antonio Cromartie, 2007 10
- 9 Charlie McNeil. 1961
- 8 (4x) Last: Ryan McNeil, 2001

Most, Game

- A. Cromartie vs. Indianapolis Nov. 11, 2007 Dwayne Harper vs. Oakland Nov. 27, 1995 Pete Shaw at Cincinnati Nov. 2, 1980 Clarence Duren at Miami Oct. 30, 1977 Chris Fletcher at Denver Nov. 30, 1975 Joe Beauchamp vs. Denver Sept. 24, 1972 Leslie Duncan at Oakland Sept. 25, 1966 Bud Whitehead at Buffalo Oct. 10, 1965 Dick Harris at Buffalo Nov. 17, 1963 Charlie McNeil vs. Houston Sept. 24, 1961 C. McNeil vs. New York Titans Dec. 18, 1960
- (82x) Last: C. Hayward vs. Jax. Sept. 18, 2016
- (928x) Last: Adrian Phillips at Den. Sept. 11, 2017

Most Consecutive Games

5.2

- Charlie McNeil, 1961 5
- 4 (4x) Last: Greg Jackson, 1998
- (18x) Last: Stephen Cooper, 2008

INTERCEPTION RETURN YARDS

Most Seasons Leading League

Charlie McNeil, 1961 1

Most, Career

- Gill Byrd, 1983-92 546
- Charlie McNeil, 1960-64 502
- 477 Kenny Graham, 1964-69

Most, Season

- Charlie McNeil, 1961 349
- Stanley Richard, 1994 224
- Vencie Glenn, 1987 166

Most, Game

- Charlie McNeil vs. Houston, Sept. 24, 1961 177
- 106 Woodrow Lowe vs. Pittsburgh, Nov. 18, 1979
- 103 Vencie Glenn vs. Denver, Nov. 29, 1987

Longest Return

- Vencie Glenn vs. Denver, Nov. 29, 1987 103t
- Donald Frank at L.A. Raiders, Oct. 31, 1993 102t
- Leslie Duncan vs. Kansas City, Oct. 15, 1967 100t

INTERCEPTION RETURN TOUCHDOWNS

Most. Career

- Kenny Graham, 1964-69 Dick Harris, 1960-65
- Woodrow Lowe, 1976-86
- 3 Eric Weddle, 2007-15

Joe Beauchamp, 1966-75 Most, Season

- 3 Dick Harris, 1961
- 7 (9x) Last: Demorrio Williams, 2012
- (71x) Last: Jahleel Addae, Brandon Flowers and Casey Hayward, 2016

Most, Game

(92x) Last: Jahleel Addae vs. K.C. Jan. 1, 2017

SACKS

Most Seasons Leading League

Shawne Merriman, 2006 1

Most, Career

- 105.5 Leslie O'Neal, 1986-95
- 69.5 Shaun Phillips, 2004-12
- 67.0 Gary Johnson, 1975-84 Most. Season
 - 17.5 Gary Johnson, 1980
 - 17.0 S. Merriman, 2006
 - Leslie O'Neal, 1992
 - Steve DeLong, 1969 Fred Dean, 1978

15.5 Most, Game (since 1982)

- Leslie O'Neal vs. Dallas Nov. 16, 1986
- (5x) Last: A. Barnes vs. Balt. Dec. 18, 2011
- (3x) Last: Kendall Reyes at N.Y.J. Dec. 23, 2012 35

PUNTS

Most, Career

- 771 Darren Bennett, 1995-03
- 756 Mike Scifres, 2003-15
- Dennis Partee, 1968-75 519

Most, Season

- Darren Bennett, 1998 95
- Darren Bennett, 2000 97
- Darren Bennett, 1997, 1999 89

Most, Game

- 11 (5x), Last: D. Bennett at Oak. Oct. 11, 1998
- (9x) Last: M. Scifres at Seattle Dec. 24, 2006 10
- (12x), Last: M. Scifres vs. Oak, Nov. 16, 2014

PUNT YARDS

Most, Career

- 34,152 Mike Scifres, 2003-15
- 33,776 Darren Bennett, 1995-03
- 21.417 Dennis Partee, 1968-75

Most, Season

- 4,248 Darren Bennett, 2000
- 4,174 Darren Bennett, 1998
- 3,972 Darren Bennett, 1997

Most, Game

- 522 Darren Bennett at Oakland Oct. 11. 1998
- 493 Mike Scifres at Denver Nov. 18, 2012
- Dennis Partee at Kansas City Nov. 10, 1974 497

Longest Punt

- 82 Paul Maguire vs. Dallas Nov. 19, 1961
- 73 Dennis Partee at Denver Oct. 17, 1971
- Mike Scifres at Buffalo, Sept. 21, 2014

PUNTING AVERAGE

Highest, Career (minimum 100 att.)

- 45.2 Mike Scifres, 2003-15
- 43.8 Darren Bennett. 1995-03
- Ralf Mojsiejenko, 1985-88 42.9

Highest, Season (minimum 50 att.)

- 483 Mike Scifres, 2012
- Mike Scifres, 2010 46.7
- 46 3 Drew Kaser, 2016

Highest, Game (minimum 4 att.)

- Mike Scifres at St. Louis Oct. 17, 2010 59.5
- Darren Bennett at Pittsburgh Oct. 1, 1995 57.0 Drew Kaser at Denver Oct. 30, 2016
 - Mike Scifres vs. Kansas City Oct. 19, 2014 Darren Bennett at Kansas City Sept. 17, 2000
- 56.7 Darren Bennett at Denver Oct. 6, 1996

PUNT RETURN YARDS

Most Seasons Leading League

1 Leslie "Speedy" Duncan, 1965

Most, Career

- Mike Fuller, 1975-80 2.388
- 1.651 Leslie "Speedy" Duncan, 1964-70
- 1 407 Darrien Gordon, 1983-96
- Most. Season 537 Darrien Gordon, 1996
- 489 Eric Metcalf, 1997 Darrien Gordon, 1994

475

13.2

- Most. Game
 - 168 Eric Metcalf at Cincinnati Nov. 2, 1997
 - 136 Mike Fuller at Buffalo Nov. 21, 1976

133 Andre Coleman at Phil. Sept. 17, 1995

- Longest Return 95t I Duncan vs New York lets Nov 24 1968
 - Darrien Gordon at L.A. Raiders, Sept. 25, 1994
 - 88t A. Coleman at Philadelphia, Sept. 17, 1995 Mike Fuller at New Orleans, Oct. 9, 1977

PUNT RETURN AVERAGE Most Seasons Leading League

2 Leslie "Speedy" Duncan, 1965, 1966

Highest, Career (minimum 50 ret.)

- Darrien Gordon, 1993-96 137
- 120 Leslie "Speedy" Duncan, 1964-70
- Mike Fuller, 1975-80 11.3 Highest, Season (minimum 20 ret.)
 - Leslie "Speedy" Duncan, 1965 155 14.9 Darrien Gordon, 1996

(4x), Last: Darrien Gordon, 1994

PUNT RETURN TOUCHDOWNS

Most, Career

- Leslie "Speedy" Duncan, 1964-70
- 3 Eric Metcalf, 1997 Darrien Gordon, 1993-96
- (4x) Last: Darren Sproles, 2005-10

Most, Season

- Eric Metcalf, 1997 3
- (3x) Last: Darrien Gordon, 1994
- (15x) Last: Micheal Spurlock, 2012 1

Most. Game

- 2 Eric Metcalf at Cincinnati, Nov. 2, 1997
- (22x) Last: M. Spurlock at N.Y.J. Dec. 23, 2012 1

PUNT RETURNS

Most Seasons Leading League

1 Leslie Duncan, 1965

Most, Career

- Mike Fuller, 1975-80 212
- 138 Leslie "Speedy" Duncan, 1964-70
- Lionel James, 1984-88 124

Most. Season

- 46 Mike Fuller, 1979
- 45 Eric Metcalf, 1997
- 39 Mike Fuller, 1978

Most, Game

- (4x) Last: Leon Johnson at Det. Dec. 7, 2003 8
- (4x) Last: Mike Fuller at Hou. Dec. 17, 1978
- (9x) Last: J. Herndon vs. Miami Dec. 20, 2015 6

Most Fair Catches, Season

- Kenny Graham, 1969
- 19 Chris Penn, 1999 Darrien Gordon, 1994
- 18 Kitrick Taylor, 1991

Most Fair Catches, Game

- Phil McConkey at Kansas City Dec. 17, 1989 6
- 5 Jeff Graham at Oakland Sept. 3, 2000
- Kenny Graham vs. Cincinnati Oct. 4, 1969
- (10x), Last: J. Jones vs. Pit. Oct. 12, 2015

KICKOFF RETURN YARDS

Most, Career

- Darren Sproles, 2005-10 6,469 3,997 Ronney Jenkins, 2000-02
- 3,914 Andre Coleman, 1994-96

Most. Season

- 1.541 Ronney Jenkins, 2001
- 1,531 Ronney Jenkins, 2000
- 1,528 Darren Sproles, 2005

Most, Game

- 250 Ronney Jenkins, at Oakland Nov. 18, 2001
- 221 Ronney Jenkins vs. N.O. Sept. 10, 2000
- 215 Richard Goodman at Oakland Jan. 1, 2012

Longest Return

- Richard Goodman at Oakland Jan. 1, 2012 105t
- Darren Sproles at Denver Sept. 14, 2008
 - Keith Lincoln vs. N.Y. Titans Sept. 16, 1962
 - Micheal Spurlock vs. Oakland Dec. 30, 2012 99t

KICKOFF RETURN AVERAGE

Highest, Career (minimum 75 ret.)

- 25.3 Leslie "Speedy" Duncan, 1964-70
- 25.1 Darren Sproles, 2005-10
- 24.2 Ronney Jenkins, 2000-02

Highest, Season (minimum 10 ret.)

- 29.7 Antonio Cromartie. 2006
- 28.4 Keith Lincoln, 1962
- 28.0 Leslie "Speedy" Duncan, 1969

KICKOFF RETURN TOUCHDOWNS

Most, Career

- Andre Coleman, 1994-96
- 3 Ronney Jenkins, 2000-02
- Darren Sproles, 2005-08 7 Anthony Miller, 1988-93

Most, Season

- (3x) Last: Ronney Jenkins, 2001 2
- (13x) Last: Micheal Spurlock, 2012

Most. Game

(19x) Last: M. Spurlock vs. Oak. Dec. 30, 2012

KICKOFF RETURNS

Most, Career

- 258 Darren Sproles, 2005-10
- 166 Andre Coleman, 1994-96
- Ronney Jenkins, 2000-02 165

Most, Season

- Ronney Jenkins, 2000 67
- 63 Darren Sproles, 2005
- 62 Andre Coleman, 1995

Most, Game

- (5x) Last: D. Sproles at N.O. (at London)
- Oct. 26, 2008 (13x) Last: D. Sproles vs. Denver Oct. 19, 2009
- 6 (36x) Last: R. Goodman at Oakland Jan. 1, 2012

COMBINED KICKOFF AND PUNT RETURN YARDS

Most, Career

- 7.404 Darren Sproles, 2005-10
- 5.037 Leslie "Speedy" Duncan, 1964-70
- 4,240 Andre Coleman, 1994-96

Most, Season

- 1,737 Andre Coleman, 1995
- Darren Sproles, 2005 1.636
- 1,625 Darren Sproles, 2008

COMBINED KICKOFF AND PUNT RETURNS

Most, Career

- Darren Sproles, 2005-10 372
- 289 Mike Fuller, 1975-80
- Leslie "Speedy" Duncan, 1964-70 272

Most, Season

- 90 Andre Coleman, 1995
- 81 Darren Sproles, 2005
- RΠ Darren Sproles, 2009

SERVICE

Most Seasons, Active Player

- 17 David Binn, 1994-10
- 15 Dan Fouts, 1973-87
 - Antonio Gates, 2003-17
 - Russ Washington, 1968-82
 - Don Macek, 1976-89
 - Philip Rivers, 2004-17 Doug Wilkerson, 1971-84

Most Games

14

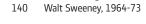
- David Binn, 1994-10 256
- 209 Antonio Gates, 2003-17
- 200 Junior Seau, 1990-02 Russ Washington, 1968-82

Most Consecutive Games

- Philip Rivers, 2005-17 181
- 179 David Binn, 1994-10 178 Russ Washington, 1968-80

Most Consecutive Starts

- 181 Philip Rivers, 2006-17
- 148 Russ Washington, 1970-80



			TEAM RECORDS			
† indicate:	s 9-game strike season	Most, Qu	arter	Most Atte	empts, Season	
	GAMES WON	28	at Kansas City Nov. 15, 1964 (second quarter)	43	2001	
Most, Sea	ason		vs. N.Y. Titans Nov. 5, 1961 (third quarter)	40	1993	
14	2006		vs. Houston Sept, 24, 1961 (second quarter)	38	1994	
13	2009		arter, Both Teams		empts, Game	
12	1961, 1979, 2004	38	at Denver Sept. 14, 2008 (2Q)	7	at N.Y. Jets Oct. 8, 1966	
Fewest, S			at Kansas City Oct. 19, 1986 (2Q)	6	(6x) Last: vs. Denver Dec. 1, 2002	
1	2000		at Denver Oct. 6, 1963 (2Q)	5	(25x) Last: at Oakland Sept. 10, 2012	
2	1973, 1975		at Boston Oct. 7, 1961 (2Q)		me, Both Teams	
4	1962, 1972, 1986, 1991, 1997, 2003, 2015	Fewest, S		9	vs. Kansas City Sept. 29, 1996	
Most Con		188	1973	8	at Indianapolis Nov. 3, 1996	
15	Nov. 27, 1960–Dec. 3, 1961	189	1975	_	vs. New England Nov. 9, 1975	
11	Oct. 25, 2009–Jan. 3, 2010	212	1974	7	(15x) Last: at Atlanta Oct. 23, 2016	
	Oct. 29, 2006–Sept. 9, 2007	Fewest, G			empts, Game, Both Teams	
8	(4x) Last: Oct. 24–Dec. 19, 2004	0	(28x) Last: at Miami Nov. 2, 2014	10	(4x) Last: vs. Seattle Dec. 12, 1999	
	secutive at Home		secutive Games Not Shutout	9	(3x) Last: vs. Denver Dec. 1, 2002	
10	Nov. 5, 1978–Nov. 25, 1979	240	Nov. 7, 1999–Nov. 2, 2014	8	(22x) Last: at Atlanta Oct. 23, 2016	
9	Sept. 17, 2006–Sept. 9, 2007	121	Sept. 7, 1962–Nov. 2, 1969		ade, Season	
	Nov. 27, 1960–Dec. 9, 1961		TOUGUDOWNS	6	1974	
8	Oct. 4, 1992–Sept. 19, 1993		TOUCHDOWNS	10	1976	
	secutive on Road	Most, Sea		12	1964, 1970, 1973, 1975	
11	Oct. 2, 1960–Nov. 12, 1961	61	1981		ttempts, Season	
6	Oct. 25, 2009–Dec. 25, 2009	60	1985	16	1974	
-	Nov. 4, 1979–Sept. 28, 1980	59 Most, Ga	2006	19 20	1970	
5	Jan. 2, 1994–Oct. 16, 1994		vs. Pittsburgh Dec. 8, 1985	20	1962, 1976, 1988, 2003	
	secutive at Start of Season	8	at Oakland Nov. 22, 1981		FIRST DOWNS	
11	1961	7	(8x) Last: vs. Denver Dec. 28, 2008	Most, Sea	FIRST DOWNS	
6	1994	6	(34x) Last: at Tennessee Dec. 25, 2009		1985	
4	1966, 1980, 2002	Fewest, S		380 379	1981	
	CAMEGLOCT	22	1973, 1975	379 374	1984	
Mast Car	GAMES LOST	23	1998	Most, Gar		
Most, Sea		25	1977, 1999	35	at Kansas City Oct. 19, 1986	
15	2000	23	13/7, 1333	34	vs. Miami Nov. 18, 1984 (OT)	
12 11	1975, 1986, 1991, 1997, 2003, 2015		POINTS AFTER TOUCHDOWN	24	vs. Cincinnati Dec. 20, 1982	
Fewest, S	1973, 1998, 2001, 2016	Most, Sea		33	at Philadelphia Sept. 15, 2013	
	1961, 1965, 2006	58	2006	23	vs. Oakland Oct. 31, 2004	
2	2009, 1963, 1982†	55	1981	Most Gar	me, Both Teams	
4	1960, 1979, 2004	54	2004	62	vs. Seattle Sept. 15, 1985	
Most Con		Most. Ga		58	vs. Seattle Dec. 29, 2002 (OT)	
11	Sept. 3, 2000–Nov. 19, 2000	7	(7x) Last: vs. Denver Dec. 28, 2008	30	at Cincinnati Sept. 22, 1985	
11	Sept. 21, 1975–Nov. 30, 1975	6	(27x) Last: at Tennessee Dec. 25, 2009		vs. Miami Nov. 18, 1984 (OT)	
9	Dec. 8, 2002–Oct. 5, 2003	5	(50x) Last: vs. Jacksonville Sept. 18, 2016	57	at New England, Sept. 18, 2011	
,	Nov. 4, 2001–Dec. 30, 2001	Fewest, S	• •	37	at San Francisco Dec. 11, 1982	
	Dec. 4, 2016–Oct. 1, 2017	19	1973, 1998	Fewest, S		
8	(5x) Last: Dec. 4, 2016–Sept. 24, 2017	20	1975	198	1973, 1975	
	secutive at Home	21	1977	208	1961	
7	Nov. 13, 2016-current		13	217	1962	
6	(3x) Last: Last: Nov. 13, 2016-current		TWO-POINT CONVERSIONS	Fewest, G		
5	(6x) Last: Last: Nov. 13, 2016-current	Most, Sea		3	at Denver Nov. 30, 1975	
	secutive on Road	3	1994	5	at Denver Nov. 16, 2003	
11	Oct. 6, 1985–Oct. 26, 1986	2	1962, 1963, 1968, 1998, 2003, 2008, 2010, 2015	-	vs. Oakland Oct. 5, 1970	
8	(3x) Last: Sept. 3, 2000–Dec. 17, 2000	1	1961, 1964, 1995, 1999, 2002, 2006, 2011	6	vs. Pittsburgh Dec. 24, 2000	
7	Nov. 10, 2002–Oct. 5, 2003	Most, Ga	me – (since 1994)		at Seattle Nov. 22, 1987	
	Sept. 20, 1998–Dec. 27, 1998	2	vs. Oakland Oct. 25, 2015	Most by F	Rushing, Season	
Most Con	secutive on Road Without Victory (Ties incl.)	1	(15x) Last: at Kansas City Oct. 31, 2011	137	2006	
14	Nov. 22, 1970–Nov. 19, 1972	Most Att	empts, Season	131	2004	
	· · ·	7	1994	127	1965, 1981	
	POINTS	5	2008	Most by F	Rushing, Game	
Most, Sea		4	1995, 1998, 2000	19	vs. Oakland Nov. 27, 1960	
492	2006	Most Att	empts, Game – (since 1994)	18	vs. Houston Oct. 3, 1965	
478	1981	3	at Denver, Sept. 4, 1994	17	(3x) Last: vs. Denver, Dec. 28, 2008	
467	1985	2	(4x) Last: vs. Oakland Oct. 25, 2015	Fewest by	Rushing, Game	
Most, Gar	me	1	(34x) Last: at Carolina Dec. 11, 2016	0	vs. Oakland Dec. 5, 2010	
58	vs. Denver, Dec. 22, 1963				at Oakland Nov. 14, 1999	
55	at Oakland, Nov. 22, 1981		FIELD GOALS	1	(17x) Last: at Indianapolis Sept. 25, 20	
	vs. Denver, Oct. 20, 1968	Most, Sea	ason	2	(50x) Last: at Cleveland Dec. 24, 2016	,
54	vs. Pittsburgh, Dec. 8, 1985	34	1994, 2013	Most by F	Passing, Season	
Most Gan	ne, Both Teams	32	2009	259	1985	
98	vs. Pittsburgh, Dec. 8, 1985	31	1993, 1999	244	1980	
93	vs. N.Y. Titans, Dec. 18, 1960	Most, Ga		240	1984	
90	at Cincinnati, Nov. 12, 2006	6	(3x) Last: at Oakland Oct. 5, 1997	-	Passing, Game	
Most, Hal		5	(11x) Last: at Oakland Sept. 10, 2012	27	vs. Seattle Sept. 15, 1985	
42	Nov. 12, 2006 at Cincinnati (second half)	4	(32x) Last: at Atlanta Oct. 23, 2016	26	at Green Bay Oct. 18, 2015	
41	Nov. 5, 1961 vs. N.Y. Titans (second half)			23	vs. Cincinnati Dec. 20, 1982	



RECORDS SECTION

Nov. 5, 1961 vs. N.Y. Titans (second half)

(3x) Last: Oct. 28, 2007 vs. Houston (first half)

35

Fewest by	Passing, Season	Fewest Ya	ards, Game	Most Tou	chdowns, Season
89	1975	2	vs. Boston Dec. 17, 1961	37	1985
93	1973	3	vs. Dallas Texans Nov. 19, 1961	34	1981, 2008
110	1961	11	vs. Buffalo Nov. 20, 1960	33	2016
-	Passing, Game		chdowns, Season		ouchdowns, Season
0	at Kansas City Sept. 20, 1998	32	2006	7	1975
1 2	at Denver Nov. 30, 1975 (OT) (3x) Last: at Denver Nov. 16, 2003	26 25	1981 1979	9 11	1973 1977, 1988, 1998
	enalty, Season		ouchdowns, Season		chdowns, Game
39	2013	4	2012, 2015	7	at Oakland Nov. 22, 1981
37	2004, 2014	5	1997	5	(9x) Last: vs. Oakland Oct. 31, 2004
36	2016	6	2014	4	(29x) Last: at Oakland Oct. 9, 2016
Most by P	enalty, Game	Most Tou	chdowns, Game	Most Had	I Intercepted, Season
7	vs. Tennessee Nov. 13, 2016	5	(4x) Last: vs. Denver Dec. 28, 2008	34	1962, 1998
	vs. Baltimore Nov. 15, 1998	4	(22x) Last: at Tennessee Dec. 25, 2009	33	1968, 1983, 1986
	vs. Denver Nov. 30, 1997	3	(46x) Last: vs. Baltimore Dec. 18, 2011	30	1964, 1973, 1978, 1985, 2000
6	(5x) Last: at Baltimore Nov. 30, 2014			Most Had	I Intercepted, Game
5	(19x) Last: vs. Tennessee Nov. 6, 2016		RUSHING AVERAGE	7	at Seattle Dec. 13, 1998
_	Penalty, Season	Highest, S		_	vs. Kansas City Dec. 8, 1968
11	1975	5.6	1963	6	(6x) Last: vs. Green Bay Oct. 24, 1999
12	1964	5.1	2003	5	(14x) Last: at Denver Dec. 27, 1987
13	1968	4.9	2006		ad Intercepted, Season
	NET VARRE CAINER	Highest, (8	2004
Most Con	NET YARDS GAINED	8.52 8.44	vs. N.Y. Jets Dec. 24, 1967 vs. Denver Dec. 22, 1963	9 10	2006 2009
Most, Sea 6,744	1981	8.44 8.26	·	10	2009
6,535	1985	0.20	vs. Cleveland Nov. 5, 2006		SACKED ATTEMPTING TO PASS
6,410	1980		PASSING	Most Tim	es, Season
Most, Gan		Most Att	empts, Season	57	1970
661	vs. Cincinnati Dec. 20, 1982	667	2015	53	2000
593	vs. L.A. Raiders Nov. 10, 1985	662	1984	51	1997
581	vs. Denver Oct. 20, 1968	635	1983		mes, Season
	ne, Both Teams		empts, Game	11	1967
1,102	vs. Cincinnati Dec. 20, 1982	65	at Green Bay Oct. 18, 2015	12	1982†
1,057	vs. Denver Oct. 20, 1968		at Kansas City Oct. 19, 1986	18	1968
1,050	at Philadelphia Sept. 15, 2013	58	vs. Oakland Oct. 25, 2015	Most Tim	es Sacked Opponent, Season
Fewest, So	eason		at Kansas City Dec. 22, 1985	62	1986
3,411	1975	56	vs. Miami Nov. 18, 1984, (OT)	61	2006
3,622	1973	Fewest A	ttempts, Season	60	1980
3,953	1970	337	1975	Most Tim	es Sacked Opponent, Game
Fewest, G		338	1982†	11	at New York Jets Dec. 23, 2012
70	at Denver Nov. 2, 1969	349	1974		vs. Dallas Nov. 16, 1986
93	vs. Oakland Oct. 5, 1975		ttempts, Game	10	vs. Green Bay Sept. 24, 1978
96	at Denver Nov. 16, 2003	6	at Cleveland Dec. 19, 2004	9	(5x) Last: at Cleveland Dec. 24, 2016
	l Offensive Plays, Season	10	vs. Kansas City Dec. 18, 1988		DUNTS
1,154	1984	ll Most Con	(2x) Last: vs. Houston Oct. 28, 2007	Most Co.	PUNTS
1,135	1980		npletions, Season 2015	Most, Sea	
1,129	tal Offensive Plays, Season	442 401	1984	95 92	1998 2000
617	1982†	386	1985	90	1997
753	1963		npletions, Game	Most, Ga	
759	1964	43	at Green Bay Oct. 18, 2015	11	(5x) Last: at Oakland Oct. 11, 1998
, , , ,	1301	38	vs. Oakland Oct. 25, 2015	10	(10x) Last: at Denver Nov. 18, 2012
	RUSHING	37	(3x) Last: at Kansas City Oct. 19, 1986	9	(11x) Last: vs. Oakland Nov. 16, 2014
Most Atte	mpts, Season	Fewest Co	ompletions, Game	Fewest, S	
590	1978	1	at Kansas City Sept. 20, 1998	23	1982†
525	2004	3	vs. Oakland Oct. 5, 1975	45	1972
522	2006	4	at Cleveland Dec. 19, 2004	47	2011
Most Atte	mpts, Game		vs. Kansas City Nov. 2, 1986	Fewest, G	iame
58	vs. Oakland, Nov. 20, 1977	Most Net	Yards Gained, Season	0	(5x) Last: at Oakland Jan. 1, 2012
53	(4x) Last: vs. Detroit Dec. 16, 2007	4,870	1985	1	(35x) Last: vs. Kansas City, Jan. 1, 2017
51	at Kansas City Sept. 12, 1983	4,739	1981	2	(76x) Last: at Atlanta Oct. 23, 2016
	tempts, Season	4,661	1983		iame, Both Teams
267	1982†		Yards Gained, Game	1	(2x) Last: at Oakland Jan. 1, 2012
351	2000	494	vs. Seattle Sept. 15, 1985	2	(7x) Last: vs. Kansas City Jan. 1, 2017
361	1966	488	at Green Bay Oct. 18, 2015	3	(15x) Last: vs. Kansas City Nov. 1, 2012
Most Yard		486	vs. Cincinnati Dec. 20, 1982		
2,578	2006		et Yards Gained, Season		
2,257 2,248	1990 1991	1,610	1975		
		1,808 2,244	1973 1977		
Most Yard	o, danie	۷,۷44	1311		

-19 at Kansas City Sept. 20, 1998 7 at Washington Sept. 16, 1973

Fewest Net Yards Gained, Game
-22 vs. Oakland Oct. 5, 1975

289 vs. Denver Dec. 28, 2008

287 vs. N.Y. Jets Oct. 13, 1963

274 vs. Detroit Dec. 16, 2007

PUNT YARDS	PUNT RETURN TOUCHDOWNS	Most Yards, Season
Most, Season	Most, Season	1,229 1998
4,248 2000	3 1997	1,101 1997
4,174 1998	2 1965, 1973, 1990, 1994	1,039 1988
3,972 1997	1 (13x) Last: 2012	Most Yards. Game
Most, Game	Most, Game	148 vs. N.Y. Jets Oct. 13, 1963
522 at Oakland Oct. 11, 1998	2 at Cincinnati Nov. 2. 1997	146 vs. Baltimore Nov. 15, 1998
493 at Denver Nov. 18, 2012	1 (22x) Last: at New York Jets Dec. 23, 2012	at Kansas City Nov. 16, 1997
492 at Kansas City Nov. 10, 1974	1 (22%) 2051 00 1000 1000 2001 25, 2012	138 at Seattle Nov. 16, 1981
Fewest, Season	KICKOFF RETURNS	130 dt Scattle 1101. 10, 1301
868 1982†	Most, Season	FUMBLES
1,813 1972	84 2003	Most, Season
2,234 2011	83 2000	44 1985
Highest Average, Season	75 1997	42 1983
47.5 2011	Most, Game	40 1972, 1973, 1980
46.6 2012	9 (7x) Last: vs. New York Jets Nov. 3, 2002	Most, Game
46.3 2016	8 (15x) Last: at N.O. (at London) Oct. 26, 2008	9 vs. Green Bay Sept. 24, 1978
Lowest Average, Season	7 (51x) Last: at Seattle Sept. 26, 2010	7 vs. Cincinnati Sept. 30, 1973
36.3 1978	Most, Game, Both Teams	6 (5x) Last: vs. Pittsburgh Dec. 13, 1987
36.5 1979	vs. Pittsburgh Dec. 8, 1985	Most by Opponent, Game
36.8 1975	vs. New York Titans Dec. 18, 1960	9 at Kansas City Nov. 15, 1964
	15 (3x) Last: at New York Giants Oct. 2, 1983	7 (3x) Last: vs. Washington Sept. 9, 2001
PUNT RETURNS		6 (6x) Last: vs. Arizona Dec. 9, 1995
Most, Season	KICKOFF RETURN YARDS	Most, Game, Both Teams
57 1978	Most, Season	11 (3x) Last: vs. Kansas City Oct. 13, 1985
52 1979	1,804 2003	10 (5x) Last: vs. Seattle Nov. 25, 1990
49 2003	1,792 2000	9 (7x) Last: vs. Washington Sept. 9, 2001
Most, Game	1,716 2001	Fewest, Season
8 (4x) Last: at Detroit Dec. 7, 2003	Most, Game	13 1993
7 (7x) Last: at Houston Dec. 7, 1978	269 at Oakland Nov. 18, 2001	14 2009, 2013
6 (13x) Last: vs. Miami Dec. 20, 2015	242 vs. Atlanta Oct. 21, 1973	16 1963, 2002, 2014
Fewest, Season	232 vs. Kansas City Dec. 13, 1964	Most Lost, Season
12 1982†	Fewest, Season	22 1980, 1981, 1983 21 1973, 1978
20 2015 21 1966	508 2016 577 2014	21 1973, 1978 20 1972, 1987, 2000
Most Fair Catches, Season	583 2015	Most Lost, Game
32 1969	Highest Average, Season	6 vs. Green Bay Sept. 24, 1978
26 2015	26.0 2001	4 (10x) Last: at Baltimore Dec. 10, 2000
25 1991, 1999	25.6 2011	3 (40x) Last: at Indianapolis Sept. 25, 2016
Most Fair Catches, Game	25.5 2007	Most Own Recovered, Season
6 at Kansas City Dec. 17, 1989	Lowest Average, Season	25 1985
vs. Chicago Dec. 4, 1978	16.5 1961	21 1979
5 at Oakland Sept. 3, 2000	17.5 1986	20 1972, 1973, 1975, 1983
vs. Cincinnati Oct. 4, 1969	18.0 1992	Most Own Recovered, Game
4 (9x) Last: vs. Pittsburgh Oct. 12, 2015		5 (5x) Last: vs. Oakland Dec. 26, 1999
Fewest Fair Catches, Season	KICKOFF RETURN TOUCHDOWNS	4 (7x) Last: vs. Seattle Sept. 14, 2014
0 1960, 1961, 1962, 1963, 1964, 1965, 1975	Most, Season	3 (42x) Last: at Denver Jan. 3, 2016
1 1976	2 1988, 1994, 1995, 2001	Fewest Own Recovered, Season
3 1977	1 1962, 1985, 1989, 1991, 1997, 2000, 2004,	4 1963, 2013
	2007, 2008, 2011, 2012	7 1989, 2009
PUNT RETURN YARDS	Most, Game	8 1965, 1967, 1968, 1993, 2002, 2003, 2016
Most, Season	1 (19x) Last: vs. Oakland Dec. 30, 2012	Most Opponents Recovered, Season
590 1978	DENIALTIES	22 1986
559 1996	PENALTIES	18 1973, 1979, 1980, 1981, 2007
542 1998	Most Seasons Leading League	17 1960, 1961, 1963, 1983, 1984
Most, Game	3 1962, 1964, 1965	Fewest Opponents Recovered, Season
168 at Cincinnati Nov. 2, 1997 151 vs. Kansas City Sept. 20, 1965	Most, Season 137 1998	4 2011 5 1963
131 vs. Kansas City Sept. 20, 1903 139 vs. New York Titans Nov. 5, 1961	129 1997	6 1969, 2000, 2013
Fewest, Season	128 1981	0 1909, 2000, 2013
84 2015	Most, Game	POINTS ALLOWED
138 1982†	19 at Kansas City Nov. 16, 1997	Most, Season
166 2013	16 vs. Baltimore Nov. 15, 1998	462 1983
Highest Average, Season	15 at Indianapolis Nov. 3, 1997	441 2003
15.5 1961	Fewest, Season	440 2000
14.7 1996	63 1969	Most, Game
13.4 1965	64 1982†	57 at St. Louis Oct. 1, 2000
Lowest Average, Season	68 1966	52 at Pittsburgh Nov. 25, 1984
4.2 2015	Fewest, Game	51 at Oakland Oct. 29, 1967
5.6 1970	0 (5x) Last: at Denver Oct. 9, 2011	Most, Quarter
5.8 1971	1 (27x) Last: at Tampa Bay Nov. 11, 2012	31 at Oakland Dec. 8, 1963 (4Q)
	2 (38x) Last: vs. Washington Jan. 3, 2010	30 at St. Louis Nov. 20, 1983 (2Q)
		28 (5x) Last: at Minnesota Nov. 28, 1999 (2Q)

Fewest, Season	NET YARDS ALLOWED	Fewest Attempts, Season
205 1977	Most, Season	330 1977
219 1961	6,265 1985	341 1973
221 1982†	6,136 1981	342 1982†
Fewest, Game	6,034 2002	Fewest Attempts, Game
0 (17x) Last: vs. New York Jets Oct. 5, 2014	Most, Game	7 at Detroit Nov. 6, 1977
3 (16x) Last: at Denver Nov. 22, 2009	614 at St. Louis Oct. 1, 2000	12 (2x) Last: at Denver Dec. 10, 1972
6 (18x) Last: vs. Oakland Nov. 16, 2014	591 vs. Seattle Dec. 29, 2002	13 (4x) Last: at Cincinnati Oct. 4, 1987
0 (10x) Last. vs. Odkidilu Nov. 10, 2014		, , , , , , , , , , , , , , , , , , , ,
FIRST DOWNS ALLOWED		Most Completions, Season
FIRST DOWNS ALLOWED	Fewest, Season	411 2008
Most, Season	3,253 1982†	375 2002
365 1981	3,268 1965	372 2004
364 1985	3,652 1977	Most Completions, Game
347 1983	Fewest, Game	40 vs. Cincinnati Dec. 20, 1982
Most, Game	58 at Oakland (at San. Fran.) Oct. 22, 1961	39 vs. Tennessee Oct. 3, 2004
34 (3x) Last: at Denver Sept. 14, 2008	67 vs. Kansas City Dec. 12, 2010	37 Kansas City Oct. 9, 1994
33 vs. Cincinnati Nov. 23, 2003	99 vs. Indianapolis Nov. 1, 1992	Fewest Completions, Season
32 at Pittsburgh Oct. 4, 2009		170 1966
Fewest, Season	RUSHING ALLOWED	172 1977
190 1965	Most Attempts, Season	177 1973
196 1982†	606 1975	Fewest Completions, Game
224 1962	559 1973	3 at Tampa Bay Sept. 19, 1976
Fewest, Game	552 1983	5 (5x) Last: at Cincinnati Oct. 4, 1987
5 vs. Kansas City Dec. 12, 2010	Most Attempts, Game	6 (6x) Last: vs. Oakland Dec. 28, 2003
at Tampa Bay Sept. 19, 1976	61 at Chicago Oct. 25, 1981 (OT)	Most Net Yards, Season
6 at Oakland Oct. 11, 1998	60 at Denver Nov. 30, 1975	4,311 1981
at Oakland (at San Fran.) Oct. 22, 1961	59 at Oakland Sept. 18, 1977	4,295 2002
7 (5x) Last: vs. Houston Sept. 15, 2002	Fewest Attempts, Season	4,293 1985
Most by Rushing, Season	230 1982†	Most Net Yards, Game
154 1975	306 1965	453 at St. Louis Nov. 10, 2002
143 1971	355 2004	451 at St. Louis Oct. 1, 2000
137 1983	Fewest Attempts, Game	443 at Denver Nov. 19, 2000
Most by Rushing, Game	9 vs. Detroit Dec. 16, 2007	Fewest Net Yards, Season
19 (3x), Last: at Seattle Nov. 22, 1987	vs. Miami Sept. 7, 1986	1,725 1977
17 vs. Houston Sept. 23, 1962	10 (2x) Last: vs. Tennessee Sept. 16, 2012	2,155 1966
16 vs. New England Oct. 16, 1977	11 (5x) Last: vs. Jacksonville Sept. 18, 2016	2,174 1965
vs. Kansas City Dec. 18, 1966	Most Yards, Season	•
		Fewest Net Yards, Game
Fewest by Rushing, Season	2,442 1975	-13 at Cincinnati Oct. 4, 1987
54 1965	2,403 1966	-4 at Tampa Bay Sept. 19, 1976
65 1982	2,296 1971	0 vs. Oakland Dec. 28, 2003
71 1969	Most Yards, Game	vs. Cincinnati Dec. 6, 1970
Fewest by Rushing, Game	378 at Minnesota Nov. 4, 2007	Most Touchdowns, Season
0 (5x) Last: at Indianapolis Nov. 28, 2010	at San Francisco Dec. 20, 2014	36 2003
1 (21x) Last: at Denver Dec. 12, 2013	328 at Denver Nov. 30, 1975	33 2000
2 (42x) Last: vs. Cleveland Oct. 4, 2015	Fewest Yards, Season	31 1997
Most by Passing, Season	961 1982†	Most Touchdowns, Game
218 1985	1,094 1965	5 (7x) Last: at Denver Nov. 19, 2000
216 1981	1,140 1998	4 (29x) Last: at Oakland Oct. 12, 2014
213 2008	Fewest Yards, Game	3 (105x) Last: vs. Tennessee Nov. 6, 2016
Most by Passing, Game	2 at Oakland (at San. Fran.) Oct. 22, 1961	Fewest Touchdowns, Season
24 at Denver Nov. 19, 2000	11 at Carolina Dec. 17, 2000	10 1982†
23 at New England Sept. 18, 2011	13 at Oakland Oct. 5, 1997	11 1979
22 (4x) Last: vs. Philadelphia Nov. 15, 2009	Most Touchdowns, Season	13 1966, 1970, 1974
Fewest by Passing, Season	26 1983	
105 1977	25 1971, 1981, 1985	INTERCEPTIONS BY
114 1971	23 1973, 1984	Most, Season
116 1965	Fewest Touchdowns, Season	49 1961 (NFL Record)
Fewest by Passing, Game	7 1961, 1965	31 1969
1 (3x) Last: vs. Oakland Dec. 28, 2003	8 1999, 2011	30 1964, 2007
2 (6x) Last: at Cleveland Dec. 19, 2004	10 (12x) Last: 2012	Most, Game
3 (12x) Last: vs. Minnesota, Sept. 11, 2011	Most Touchdowns Allowed, Game	
		· · · · · · · · · · · · · · · · · · ·
Most by Penalty, Season	5 vs. Atlanta Oct. 21, 1973	5 (8x) Last: vs. Detroit Dec. 16, 2007
41 2000, 2004, 2014	at Houston Sept. 18, 1960	4 (30x) Last: at Indianapolis Nov. 28, 2010
35 1981, 1997, 1998	4 (11x) Last: at Washington Nov. 3, 2013	Most, Game, Both Teams
30 1996, 2002, 2012	3 (46x) Last: vs. New Orleans Oct. 2, 2016	10 at Seattle Dec. 13, 1998
Most by Penalty, Game		9 at Denver Sept. 21, 1980
7 vs. Cleveland, Nov. 5, 2006	PASSING ALLOWED	at Oakland Nov. 1, 1964
6 (8x) Last: at N.O. (at London) Oct. 26, 2008	Most Attempts, Season	8 (11x) Last: vs. Indianapolis Nov. 11, 2007
5 (20x) Last: at Cleveland Dec. 24, 2016	636 1996	Fewest, Season
Fewest by Penalty, Season	607 2002, 2004	7 2014
12 1982†	605 2008	9 1970
13 1969, 1992	Most Attempts, Game	10 2005
14 1976	61 vs. St. Louis Sept. 20, 1987	
	58 (2x) Last: vs. Tennessee Oct. 3, 2004	
	57 (2x) Last: at Oakland Sept. 22, 1996	
	·	

Most Yards Returned, Season

- 929 1961 (NFL Record)
- 562 1979
- 499 1984

Most Yards Returned, Game

- 194 vs. Houston Sept. 24, 1961 vs. Denver Oct. 29, 1961 174
- vs. Pittsburgh Nov. 18, 1979 171
- Fewest Yards Returned, Season
 - 2014 65 90 1970
 - 123 1999
- Most Touchdowns by Returns, Season
 - 1961 (NFL Record)
 - 5 2012
 - 4 1984, 2000

Most Touchdowns by Returns, Game

- at Indianapolis Nov. 28, 2010 vs. Denver Oct. 29, 1961
- (88x) Last: vs. Kansas City Jan. 1, 2017

Most Consecutive Games

46 1960-63 (NFL Record)

PUNT RETURNS

Most by Opponents, Season

- 56 1988
- 51 1996, 2000
- 1998 49

Fewest by Opponents, Season

- 1982†
- 1968 16
- 17 1960, 1972

Most Yards by Opponents, Season

- 2000 722
- 612 1996
- 601 1976

Most Yards by Opponent, Game

- at Kansas City, Sept. 13, 2010 160
- at Denver Dec. 27, 1987 150
- 142 at Oakland Oct. 29, 1967

KICKOFF RETURNS

Most by Opponent, Season

- 90 2006
- 88 1981
- 87 2009

Fewest by Opponent, Season

- 21 2016
- 32 2015
- 35 1973

Most by Opponent, Game

- (4x) Last: vs. Detroit Dec. 16, 2007 10
- (7x) Last: at Indianapolis Nov. 28, 2010
- (25x) Last: at Kansas City Nov. 24, 2013



CAREER TOP-10 RUSHING YARDS QUARTERBACK SACKS PASS ATTEMPTS LaDainian Tomlinson, 2001-0912,490 Philip Rivers, 2004-176,111 Leslie O'Neal, 1986, 1988-95.....105.5 1. 1. Shaun Phillips, 2004-12......69.5 Paul Lowe, 1960-684,972 2. Dan Fouts, 1973-87.....5,604 2. John Hadl, 1962-72.....3,640 Stan Humphries, 1992-97......2,350 Marion Butts, 1989-934,297 Gary Johnson, 1975-8467.0 Ryan Mathews, 2010-14......4,061 Lee Williams, 1984-90......65.5 4 4 Drew Brees. 2001-051.809 5. Fred Dean. 1975-81......53.5 5 Junior Seau, 1990-02......47.0 Chuck Muncie, 1980-843,309 Jack Kemp, 1960-62......815 6. 6. 6. 7. Don Woods, 1974-80......2,858 John Friesz, 1990-93......747 Raylee Johnson, 1993-03......46.0 7 Keith Lincoln, 1961-66, 68......2,698 R Doug Flutie, 2001-04......737 8. Shawne Merriman, 2005-09......43.5 Dick Post, 1967-70.....2,519 Jim Harbaugh, 1999-00......636 Leroy Jones, 1976-8343.5 9 9 Gary Anderson, 1985-88......2,250 Billy Joe Tolliver, 1989-90 595 Louie Kelcher, 1975-83......39.0 10. 10. 10 **RUSHING TOUCHDOWNS PASS COMPLETIONS** INTERCEPTIONS Philip Rivers, 2004-173.927 LaDainian Tomlinson, 2001-09......138 Gill Byrd, 1983-92......42 1. 1. 1. Dan Fouts, 1973-87......3,297 2. Chuck Muncie, 1980-84 43 2. John Hadl, 1962-72......1,824 Stan Humphries, 1992-97......1,335 Rodney Harrison, 1994-02......26 3. Paul Lowe, 1960-68 38 3. 3. Kenny Graham. 1964-69.......25 4. Mike Williams, 1975-82 24 5. Marion Butts, 1989-93......31 5. Drew Brees, 2001-051,125 5. Ryan Mathews, 2010-14......23 Doug Flutie, 2001-04......408 Joe Beauchamp, 1966-75......23 6. 6. John Friesz, 1990-93......401 Quentin Jammer, 2002-12......21 Woodrowe Lowe, 1976-86......21 Jack Kemp, 1960-62......389 8. 8 Hank Bauer, 1977-82......17 9. Jim Harbaugh, 1999-00......372 Bob Howard, 1967-7421 Leslie "Speedy" Duncan, 1964-69 21 Rod Bernstine, 1987-92 17 10. Billy Joe Tolliver, 1989-90305 Dick Post, 1967-70......17 PASSES INTERCEPTED INTERCEPTION RETURN YARDS Dan Fouts, 1973-87.....242 Gill Byrd, 1983-92.....546 1. 1. John Hadl, 1962-72.....211 Charlie McNeil, 1960-64......502 **RUSHING ATTEMPTS** 2. 2. LaDainian Tomlinson, 2001-092,880 1. 3. Philip Rivers, 2004-17161 3. Kenny Graham, 1964-69......477 Joe Beauchamp, 1966-75......433 Marion Butts, 1989-931,031 2. 4. 3. Paul Lowe, 1960-681,015 Drew Brees, 2001-0553 5. Dick Harris, 1960-65413 5 Natrone Means, 1993-95, 98-991,013 Jack Kemp, 1960-62.......49 Rodney Harrison, 1994-02......345 6 6. Rvan Leaf, 1998-00......33 Woodrowe Lowe, 1976-86......343 Ryan Mathews, 2010-14......923 5. 7 7. 6. Chuck Muncie, 1980-84773 8. 8. Darren Carrington, 1991-94337 7. Don Woods, 1974-80.....713 Leslie Duncan, 1964-69......322 Jim Harbaugh, 1999-00......24 Keith Lincoln, 1961-66, 68573 8 10 9. Mike Garrett, 1970-73.....572 Billy Joe Tolliver, 1989-90 24 Dick Post. 1967-70......568 INTERCEPTION RETURN TOUCHDOWNS RECEIVING YARDS Kenny Graham, 1964-69.....5 1. **TOTAL YARDS FROM SCRIMMAGE** Antonio Gates, 2003-1711,291 Dick Harris, 1960-655 1. Woodrowe Lowe, 1976-86.....4 1. LaDainian Tomlinson, 2001-0916,445 2. Lance Alworth, 1962-70......9,584 Antonio Gates. 2003-1711.291 Charlie Joiner, 1976-86......9,203 Eric Weddle. 2007-133 2. 3 Lance Alworth, 1962-70......9,721 Joe Beauchamp, 1966-75.....3 3 4. Kellen Winslow, 1979-87.....6,741 Charlie Joiner, 1976-86......9,191 Shaun Phillips, 2004-12.....2 4. 5. Wes Chandler, 1981-87......6,132 Anthony Miller, 1988-93.....5,582 Demorrio Williams, 2012.....2 5. 6. Antonio Cromartie, 2006-092 6. Kellen Winslow, 1979-87......6,741 7. Malcom Floyd, 2004-155,550 Wes Chandler, 1981-87.....6,197 Clinton Hart, 2004-09.....2 7. 8. 8. Paul Lowe, 1960-686,017 9. Vincent Jackson, 2005-114,754 Donnie Edwards, 2002-062 9. Anthony Miller, 1988-93.....5,660 10. Tony Martin, 1994-97.....4,184 (9) others with 2 each2 Ronnie Harmon, 1990-95......5,567 10. **RECEIVING TOUCHDOWNS TOUCHDOWNS SCORED** Antonio Gates, 2003-16......112 LaDainian Tomlinson, 2001-09153 PASSING YARDS 1. Philip Rivers, 2004-1747,198 1. 7 Lance Alworth, 1962-70......81 Antonio Gates, 2003-17112 Dan Fouts, 1973-87......43,040 Gary Garrison, 1966-76 58 Lance Alworth, 1962-70......83 2. 3. Gary Garrison, 1966-76 58 John Hadl, 1962-72.....26,938 Charlie Joiner, 1976-86...... 47 3. 4. Stan Humphries, 1992-97......16,085 Kellen Winslow, 1979-87......45 Charlie Joiner, 1976-86...... 47 4. 5. 5. Wes Chandler, 1981-87......41 5. Drew Brees, 2001-0512,348 6 6. Paul Lowe, 1960-68 46 Vincent Jackson, 2005-11 37 Kellen Winslow, 1979-87......45 Jack Kemp, 1960-62.....5,996 6. 7. 7. Anthony Miller, 1988-93...... 37 Chuck Muncie, 1980-8445 7. Doug Flutie, 2001-04......4,901 John Jefferson, 1978-80...... 36 John Friesz, 1990-93......4,396 Wes Chandler, 1981-87......41 8. 9. 9. Jim Harbaugh, 1999-00......4,177 Billy Joe Tolliver, 1989-90.....3,671 Anthony Miller, 1988-93......40 Malcom Floyd, 2004-15 34 9 10. 10 POINTS SCORED RECEPTIONS John Carney, 1990-00......1,076 LaDainian Tomlinson, 2001-09......918 TOUCHDOWN PASSES 1. Antonio Gates, 2003-17908 1. Philip Rivers, 2004-17323 Charlie Joiner, 1976-86......586 1. 2. 2. Dan Fouts, 1973-87......254 Kellen Winslow, 1979-87.....541 Nate Kaeding, 2004-12889 2. 3 3. John Hadl, 1962-72......201 LaDainian Tomlinson, 2001-09530 Rolf Benirschke. 1977-86......766 3. 4. 4. Stan Humphries, 1992-97......85 Lance Alworth, 1962-70......493 Antonio Gates, 2003-17......672 5. 4. 5

59 RECORDS SECTION GAME RELEASE 59

Ronnie Harmon, 1990-95......377

Anthony Miller, 1988-93......374

Wes Chandler, 1981-87......373

6.

7.

8.

9

5.

6.

7.

R

9.

Drew Brees, 2001-05 80

Jack Kemp, 1960-62...... 37

Doug Flutie, 2001-04......25

John Friesz, 1990-93......19

Lance Alworth, 1962-70......500

Nick Novak, 2011-14......459

Dennis Partee, 1968-75......380

Gary Garrison, 1966-76348

Charlie Joiner. 1976-86......282

6.

7.

8.

9.

PUNT RETURN TOUCHDOWNS FIELD GOALS John Carney, 1990-00......261 1 Leslie "Speedy" Duncan, 1964-704 1 Nate Kaeding, 2004-12180 Eric Metcalf, 19973 2. Rolf Benirschke, 1977-86......146 Darrien Gordon, 1993-94, 963 3. Darren Sproles, 2005-102 4. Nick Novak, 2011-14, 17......103 Dennis Partee, 1968-75......71 Lionel James, 1984-88.....2 Josh Lambo, 2015-16 52 Mike Fuller, 1975-80.....2 6. Ron Smith, 1973.....2 George Blair, 1961-64......50 7. Micheal Spurlock, 2012.....1 8. Ray Wersching, 1973-76......32 9 Tim Dwight, 2001-04.....1 Dick Van Raaphorst, 1966-67......31 Andre Coleman. 1994-961 (3) others with 1 each FIELD GOAL ATTEMPTS John Carney, 1990-00......320 PUNT RETURNS 1. 2. Mike Fuller, 1975-80.....212 1 Nate Kaeding, 2004-12207 Leslie "Speedy" Duncan, 1964-70138 3. 7 Dennis Partee, 1968-75......121 Lionel James, 1984-88......124 Darren Sproles, 2005-10......114 5. Nick Novak, 2011-14.....119 George Blair, 1961-64...... 80 5. Eric Parker, 2002-06......105 6. Darrien Gordon, 1993-94, 96......103 7. Josh Lambo, 2015-16 64 James Brooks, 1981-83......52 8 9. Dick Van Raaphorst, 1966-67......61 Tim Dwight, 2001-04.......46 Eric Metcalf, 1997 45 10. Steve Christie, 2001-03...... 57 Nate Lewis, 1990-93......34 10. Kitrick Taylor, 1990-91 34 KICKOFF RETURN YARDS Darren Sproles, 2005-10......6,469 1. 7 Ronney Jenkins, 2000-02.....3,997 MOST SEASONS David Binn, 1994-10.....17 3. Andre Coleman, 1994-963,914 Leslie "Speedy" Duncan, 1964-703,386 4. James Brooks, 1981-83.....2,305 5. 6. Kenny Bynum, 1997-002,182 Russ Washington, 1968-8215 Lionel James, 1984-88......2,094 Doug Wilkerson, 1971-84.....14 7. Nate Lewis, 1990-93......2,047 Don Macek, 1976-8914 9. Artie Owens, 1976-79......1,998 Philip Rivers, 2004-1714 Mike Scifres, 2003-15......13 10. Tim Dwight, 2001-04......1,876 Junior Seau, 1990-02......13 Jamal Williams, 1998-09......12 **KICKOFF RETURN TOUCHDOWNS** 10 1 Andre Coleman, 1994-964 Ronney Jenkins, 2000-02......3 MOST GAMES PLAYED Darren Sproles, 2005-10......2 1. David Binn, 1994-10......256 3 Anthony Miller, 1988-93.....2 Antonio Gates, 2003-17......209 Micheal Spurlock, 2012.....1 Junior Seau, 1990-02......200 Tim Dwight, 2001-04.....1 Richard Goodman, 2010-11.....1 Mike Scifres, 2003-15......195 5. Rodney Harrison, 1994-02.....1 Doug Wilkerson, 1971-84.....195 Nate Lewis, 1990-93......1 Jamie Holland, 1987-89.....1 Philip Rivers, 2004-17185 7 Dan Fouts. 1973-87......181 Quentin Jammer, 2002-12.......172 Gary Anderson, 1985-88.....1 9. Keith Lincoln, 1960-661 Charlie Joiner, 1976-86......164 Woodrow Lowe, 1976-86.....164 KICKOFF RETURNS Darren Sproles, 2005-10......258 1 2. Andre Coleman, 1994-96166 Ronney Jenkins, 2000-02......165 3. Leslie "Speedy" Duncan, 1964-70134 Kenny Bynum, 1997-00......107 5. James Brooks, 1981-83105 6 Lionel James, 1984-88......99 Nate Lewis, 1990-93......92 8. Artie Owens, 1976-79......88 Tim Dwight, 2001-04......80 PUNT RETURN YARDS Mike Fuller, 1975-80.....2,388 1. Leslie "Speedy" Duncan, 1964-701,651 2. 3. Darrien Gordon, 1993-94, 961,407 Lionel James, 1984-88......1,193 5. Darren Sproles, 2005-10......935

Eric Parker, 2002-06......881

James Brooks, 1981-83565 Tim Dwight, 2001-04508

6.

8.

60 RECORDS SECTION GAME RELEASE 60

SINGLE SEASON TOP-10 RUSHING YARDS PASS ATTEMPTS QUARTERBACK SACKS (since 1982) LaDainian Tomlinson, 20061,815 Philip Rivers, 2015 661 Shawne Merriman, 2006...... 17 1. 1. Leslie O'Neal, 1992......17 LaDainian Tomlinson, 20021,683 2. Dan Fouts, 1981......609 LaDainian Tomlinson, 20031,645 Dan Fouts, 1980......589 Lee Williams, 198914 Philip Rivers, 2011582 LaDainian Tomlinson, 20071,474 4 LaDainian Tomlinson, 20051.462 Leslie O'Neal. 1990......13.5 5 5. Marcellus Wiley, 200113 Philip Rivers, 2014570 Natrone Means, 1994......1,350 6. 6. LaDainian Tomlinson, 20041,335 Philip Rivers, 2013544 Shawne Merriman, 2007......12.5 7 7 8. Ryan Mathews, 20131,255 Philip Rivers, 2010541 Leslie O'Neal, 1995......12.5 LaDainian Tomlinson, 20011,236 Dan Fouts, 1979......530 Leslie O'Neal, 1994......12.5 9 9 Philip Rivers, 2012527 Leslie O'Neal, 1989......12.5 10. Marion Butts, 19901,225 10. Leslie O'Neal. 1986......12.5 **RUSHING TOUCHDOWNS** PASS COMPLETIONS LaDainian Tomlinson, 200628 Philip Rivers, 2015437 INTERCEPTIONS 1. 1. Antonio Cromartie, 2007...... 10 2. Chuck Muncie, 1981...... 19 2. 3. LaDainian Tomlinson, 200518 3. Charlie McNeil, 1961.....9 Rvan McNeil. 2001.....8 Dick Harris, 1963......8 5. LaDainian Tomlinson, 200715 5. Dan Fouts, 1981......360 LaDainian Tomlinson, 200214 Claude Gibson, 19628 6. 6. Bob Zeman, 1961......8 Dan Fouts, 1980.......348 LaDainian Tomlinson, 200912 Casey Hayward, 20167 8 Natrone Means, 1994......12 9. Darren Carrington, 1993.....7 Chuck Muncie, 1983...... 12 10. Dan Fouts, 1979......332 Eric Weddle, 2011.....7 Gill Byrd, 19907 PASSES INTERCEPTED (8) others with 7 each John Hadl, 1968......32 **RUSHING ATTEMPTS** 1. LaDainian Tomlinson, 2002 372 **INTERCEPTION RETURN YARDS** 1 2. LaDainian Tomlinson, 2006348 1. Charlie McNeil, 1961......349 Natrone Means, 1994......343 Stanley Richard, 1994......224 3. Vencie Glenn, 1987......166 LaDainian Tomlinson, 2005339 Dan Fouts, 1980.......24 3. LaDainian Tomlinson, 2004339 Dan Fouts, 1979......24 Gill Byrd, 1984157 LaDainian Tomlinson, 2001339 Jeff Dale, 1986153 John Hadl, 196224 5. Darren Carrington, 1992......152 7. LaDainian Tomlinson, 2007315 Dan Fouts, 1986.......22 6. 8. LaDainian Tomlinson, 2003313 John Hadl, 1967 22 Bob Laraba, 1961......151 Earnest Jackson, 1984......296 8. Woodrow Lowe, 1979......150 9 10. LaDainian Tomlinson, 2008292 Antonio Cromartie. 2007......144 RECEIVING YARDS Dick Harris, 1961......140 TOTAL YARDS FROM SCRIMMAGE Lance Alworth, 1965......1,602 1. LaDainian Tomlinson, 20032,370 Lance Alworth, 1966......1,383 INTERCEPTION RETURN TOUCHDOWNS 1. 2. LaDainian Tomlinson, 20062,323 Dick Harris, 1961.....3 2. 3. Demorrio Williams. 2012......2 3. LaDainian Tomlinson, 20022,172 Lance Alworth, 1968......1,312 4. Clinton Hart, 2005.....2 5 LaDainian Tomlinson, 20051,832 Stanley Richard, 1994.....2 5. 6. LaDainian Tomlinson, 20041,776 Lance Alworth, 1964......1,235 6. 7 LaDainian Tomlinson, 20011,603 8. Tony Martin, 1995......1,224 Lance Alworth, 1965......1,590 Lance Alworth, 1963......1,205 Kenny Graham, 1969......2 8 9. 9. Natrone Means, 1994......1,585 Wes Chandler, 19851,199 Joe Beauchamp, 1968.....2 10. Ryan Mathews, 20111,546 Bob Laraba, 1961.....2 RECEIVING TOUCHDOWNS Charlie McNeil, 1961.....2 PASSING YARDS Tony Martin, 1996......14 Dan Fouts, 1981......4,802 Lance Alworth, 1965......14 TOUCHDOWNS SCORED 1. 2. Philip Rivers, 20154,792 Antonio Gates, 2004......13 1 LaDainian Tomlinson, 2006 31 Dan Fouts, 1980......4,715 John Jefferson, 1980 13 LaDainian Tomlinson, 200520 3. 2. John Jefferson, 1978 13 Chuck Muncie, 1981......19 Philip Rivers, 20104,710 4. LaDainian Tomlinson, 2007 18 5. Philip Rivers, 20114,624 4. 6. Philip Rivers, 20134,478 LaDainian Tomlinson, 2004 18 Philip Rivers, 20164,386 LaDainian Tomlinson, 200317 7 6. Philip Rivers, 20144,286 Gary Garrison, 1970...... 12 LaDainian Tomlinson, 200215 8. Philip Rivers, 20094,254 Lance Alworth, 1964...... 15 9. Lance Alworth, 1963......11 10 Dan Fouts, 1979......4,082 RECEPTIONS TOUCHDOWN PASSES LaDainian Tomlinson, 2003100 1. Philip Rivers, 2008 34 Tony Martin, 1995.......90 POINTS SCORED 1. LaDainian Tomlinson, 2006186 Antonio Gates, 2005 89 2. Kellen Winslow, 1980.......89 Nate Kaeding, 2009......146 2. Philip Rivers, 2013 32 Kellen Winslow, 1983...... 88 Nick Novak, 2013......144 4. 3. 5 Kellen Winslow, 1981...... 88 5. 4. Lionel James, 1985 86 John Carney, 1994......135 6. Philip Rivers, 2010 30 7. 5. Tony Martin, 1996......85 Nate Kaeding, 2008......127 8. 6. John Carney, 1993124 8 Anthony Miller, 1993 84 7. John Jefferson, 1980 82 8. Nick Novak, 2011......122 9 Josh Lambo. 2016......120 Drew Brees, 2004......27 LaDainian Tomlinson, 2005120 Dan Fouts, 1985......27

61 RECORDS SECTION GAME RELEASE (

John Hadl, 196827

FIELD GOALS Nick Novak, 2013.......34 John Carney, 1994...... 34 Nate Kaeding, 2009...... 32 John Carney, 1999...... 31 John Carney, 1993.......31 (3) others with 26 each FIELD GOAL ATTEMPTS 2. Nick Novak, 2013...... 37 3. John Carney, 1999.......36 (4) others with 32 each KICKOFF RETURN YARDS Ronney Jenkins, 20011,541 1. Ronney Jenkins, 20001,531 2. 3. Andre Coleman, 1995......1,411 6. Andre Coleman, 1994......1,293 Darren Sproles, 2010......1,257

10.	Allare Coleman, 1990	,
	KICKOFF RETURN TOUCHDOWNS	
1.	Ronney Jenkins, 2001	2
	Andre Coleman, 1995	2
	Andre Coleman, 1994	2
4.	Micheal Spurlock, 2012	1
	Richard Goodman, 2011	1
	Darren Sproles, 2007, 2008	
	Tim Dwight, 2004	1
	Ronney Jenkins, 2000	1
	Rodney Harrison, 1997	1
	Nate Lewis, 1991	1
	(6) others with 1 each	

	KICKOFF RETURNS	
1.	Ronney Jenkins, 2000	67
2.	Darren Sproles, 2005	63
3.	Andre Coleman, 1995	62
4.	Ronney Jenkins, 2001	58
5.	Andre Coleman, 1996	55
6.	Darren Sproles, 2009	54
7.	Darren Sproles, 2008	53
8.	Darren Sproles, 2010	51
9.	Tim Dwight, 2004	50
	Leon Johnson, 2003	50

9.	Tim Dwight, 2004	50
	Leon Johnson, 2003	50
	PUNT RETURN YARDS	
1.	Darrien Gordon, 1996	537
2.	Eric Metcalf, 1997	489
3.	Darrien Gordon, 1994	475
4.	Leslie "Speedy" Duncan, 1965	464
5.	Mike Fuller, 1979	448
6.	Mike Fuller, 1978	436
	Mike Fuller, 1976	436
8.	Leslie "Speedy" Duncan, 1967	434
9.	Mike Fuller, 1975	
10.	Lionel James, 1987	
	•	

PUNT RETURN TOUCHDOWNS

1.	Eric Metcalf, 1997	3
2.	Darrien Gordon, 1994	2
	Ron Smith, 1973	2
	Leslie "Speedy" Duncan, 1965	2
5.	Micheal Spurlock, 2012	1
	Darren Sproles, 2007, 2009	1
	Tim Dwight, 2001	1
	Darrien Gordon, 1996	1
	Andre Coleman, 1995	1
	(10) others with 1 each	

PUNT RETURNS

1.	Mike Fuller, 1979	46
2.	Eric Metcalf, 1997	45
3.	Mike Fuller, 1978	39
4.	Eric Parker, 2006	37
5.	Darrien Gordon, 1996	36
	Darrien Gordon, 1994	36
	Mike Fuller, 1975	36
	Leslie "Speedy" Duncan, 1967	36
9.	Mike Fuller, 1976	33
10.	Latario Rachal, 1998	32
	Lionel James, 1987	32



CHARGERS 10 LONGES

55	-
	1

RUNS FROM SCRIMMAGE

87t	_	Paul Lowe at Dallas Sept. 10, 1961
86t	_	Keith Lincoln at Oakland Sept. 30, 1962
85t	_	LaDainian Tomlinson vs. K.C. Dec. 17, 2006

Michael Turner at Indianapolis Dec. 18, 2005 83t Brad Hubbert vs. N.Y. Jets Dec. 24, 1967 80t

LaDainian Tomlinson vs. Den. Dec. 1, 2002 76 76t Keith Lincoln at Kansas City Oct. 20, 1963

74t Michael Turner at Denver Oct. 7, 2007

LaDainian Tomlinson vs. Minn. Nov. 9, 2003 73t Chuck Muncie at Seattle. Nov. 16. 1981

73 Michael Turner vs. Tenn., Sept. 17, 2006

PASS COMPLETIONS

99t Humphries to Martin at Sea. Sept. 18, 1994 91t Kemp to Lincoln at Denver Nov. 12. 1961 88t Luther to Duckworth vs. Chi. Dec. 3, 1984

85t Hadl to Alworth at Boston Oct. 17, 1965 Rote to Alworth at Denver Oct. 6, 1963

84t Hadl to Garrison at N.Y. Jets Oct. 5, 1968 83t Leaf to Graham at Denver Nov. 19, 2000 82t Rote to Alworth vs. N.Y. Jets Dec. 6, 1964

Rivers to Sproles vs. Balt. Sept. 20, 2009 81t Fouts to Joiner vs. Houston Oct. 17, 1976

FIELD GOALS

57 Nate Kaeding at Tampa Bay Dec. 21, 2008 55 N. Kaeding vs. Kansas City Nov. 29, 2009 54 Josh Lambo vs. Pittsburgh Oct. 12, 2015 Nate Kaeding at Baltimore Oct. 1, 2006

53

93t

6.3

John Carney at Kansas City Sept. 17, 2000 John Carney vs. Buffalo Sept. 6, 1998 John Carney vs. Seattle Nov. 10, 1991

Nick Novak vs. Denver Nov. 27, 2011 Nate Kaeding at Atlanta Oct. 17, 2004 Steve Christie at Buffalo Dec. 15, 2002 John Carney vs. Seattle Sept. 1, 1996 John Carney at N.Y. Jets Nov. 24, 1991 (2) others with 53-yard field goals each

PUNTS

82 Paul Maquire vs. Dallas Nov. 19, 1961 73 Dennis Partee at Denver Oct. 17. 1971

72 Mike Scifres at Buffalo Sept. 21, 2014 71 Mike Scifres vs. Oakland Nov. 10, 2011 Mike Scifres at Baltimore Oct. 1, 2006 Mike Scifres vs. Oakland Dec. 4, 2005

Maury Buford at Denver Sept. 12, 1982 John Hadl at Denver Nov. 8, 1964

70 Mike Scifres vs. Baltimore Nov. 25, 2007 Drew Kaser vs. Oakland Dec. 18, 2016 69

INTERCEPTION RETURNS

103t -Vencie Glenn vs. Denver Nov. 29, 1987

102t Donald Frank at L.A. Raiders Oct. 31, 1993 100t Leslie Duncan vs. Kansas City Oct. 15, 1967

99t Shaun Gayle at N.Y. Giants Dec. 23, 1995 Stanley Richard at Denver Sept. 4, 1994 Gill Byrd at Kansas City Oct. 4, 1984

90t Jahleel Addae vs. Kansas City Jan. 1, 2017 83t Willie Clark at Oakland Sept. 22, 1996

80t Quentin Jammer vs. Denver Oct. 15, 2012 Coy Bacon at Denver Nov. 11, 1973

KICKOFF RETURNS

105t -Richard Goodman at Oakland Jan. 1. 2012

103t Darren Sproles at Denver Sept. 14, 2008 Keith Lincoln vs. N.Y. Titans Sept. 16, 1962

99t Micheal Spurlock vs. Oakland Dec. 30, 2012 98t Andre Coleman vs. San Francisco Jan. 29, 1995

Gary Anderson at Denver, Nov. 17, 1985

95t Nate Lewis vs. New Orleans, Nov. 17, 1991 94t Jamie Holland vs. Kansas City Dec. 18, 1988

Ronney Jenkins at Oakland Nov. 18, 2001 R. Jenkins vs. New Orleans Sept. 10, 2000 Anthony Miller at L.A. Rams, Nov. 20, 1988

PUNT RETURNS

95t Leslie Duncan vs. N.Y. Jets Nov. 24, 1968 90t Darrien Gordon at L.A. Raiders Sept. 25, 1994 88t

Andre Coleman at Philadelphia Sept. 17, 1995

Mike Fuller at New Orleans Oct. 9, 1977 85t Eric Metcalf at Cincinnati Nov. 2, 1997

84t Tim Dwight vs. Washington Sept. 9, 2001 Ron Smith vs. New Orleans Nov. 18, 1973

83t Eric Metcalf vs. Denver Nov. 30, 1997 82t

Paul Lowe at Boston Oct. 7, 1961 81t Darrien Gordon vs. K.C. Sept. 29, 1996 Lionel James vs. St. Louis, Sept. 20, 1987

FUMBLE RETURNS

Leslie Duncan vs. Buffalo, Sept. 4, 1966

Eric Weddle vs. Atlanta Nov. 30. 2008 86t

82t Donnie Edwards at St. Louis Nov. 10, 2002

81t Vencie Glenn vs. N.Y. Giants Oct. 22, 1989 79t Marlon McCree vs. St. Louis Oct. 29, 2006

78t Paul Bradford at San. Fran. Nov. 23, 1997

75t Keith Browner (25 yds.) lateral to Sam Seale

(50 vds.) at L.A. Rams Nov. 20, 1988

61t Caraun Reid at Indianapolis Sept. 25, 2016

58t Rick Redman vs. Miami Oct. 2, 1966

53t Darrell Stuckey vs. New England Dec. 7, 2014 53

Henry Rolling at. L.A. Raiders Oct. 6, 1991

BLOCKED PUNT RETURNS

35t Bob Zeman at Boston Oct. 7, 1961

21t Derrie Nelson vs. Dallas Nov. 13, 1983

19 Pete Lazetich vs. Denver Sept. 24, 1972 5 Gene Selawski at Oak. (at S.F.) Oct. 22, 1961

4 Wavne Davis at Denver Nov. 17, 1985

3 Steve Heiden at Carolina Dec. 17, 2000

Carlos Polk at Arizona Sept. 22, 2002 0s

0t Jacob Hester at Kansas City Oct. 25, 2009

Darryll Lewis vs. Indianapolis Sept. 26, 1999

0 Corey Lynch at Oakland Sept. 10, 2012

BLOCKED FIELD GOAL RETURNS

72t Leslie Duncan vs. Denver Nov. 23, 1967

35 Tom Day vs. Kansas City Oct. 15, 1967

28 Jim Tolbert vs. St. Louis Nov. 15, 1971

27 Kenny Graham at Kansas City Nov. 15, 1964 25

Jeff Staggs vs. Houston, Oct. 25, 1970

MISSED FIELD GOAL RETURNS

109t -Antonio Cromartie at Minnesota, Nov. 4, 2007 (NFL Record)

OPPONENT 10 LONGEST BLOCKED PUNT RETURNS

		RUNS FROM SCRIMMAGE			BLOCKED PUNT RETURNS
90t	_	Colin Kaepernick (at San Francisco) Dec. 20, 2014	37t	_	Frank Warren (New Orleans) Nov. 17, 1991
89t	_	Kenny King (at Oakland) Oct. 12, 1980	29t	_	Adam Hayward (at Tampa Bay) Nov. 11, 2012
81	_	Billy Sims (Detroit) Sept. 30, 1984	16	_	Randy McClanahan (at Oakland) Sept. 18, 1977
77	_	Napoleon Kaufman (at Oak.) Sept. 22, 1996	15	_	Walt Landers (Green Bay) Sept. 24, 1978
74t	_	Jack Spikes (at Dallas Texans) Sept. 10, 1961	14	_	Glen Cadrez (Kansas City) Oct. 13, 2002
71t	_	Corey Dillon (at Cincinnati) Nov. 2, 1997	9		Tyrone Braxton (Denver) Oct. 2, 1988
69t					Hiram Eugene (at Oakland) Oct. 10, 2010
	-		5t	_	5 · · · · · ·
69t	_	Herman Heard (at K.C.) Oct. 14, 1984	2t	_	Jerry Robinson (L.A. Raiders) Nov. 20, 1986
68	_	Henry Bell (at Denver) Oct. 16, 1960	0s	_	Nick Schommer (Tennessee) Oct. 31, 2010
68	_	LeGarrett Blount (Philadelphia) Oct. 1, 2017			Rock Cartwright (at Oakland) Oct. 10, 2010
		PASS COMPLETIONS			BLOCKED FIELD GOAL RETURNS
99t		Green to Boerigter (at K.C.) Dec. 22, 2002	66	_	Tommy Casanova (at Cincinnati) Sept. 22, 1974
	_	Lee to Dewyeall (at Houston) Nov. 25, 1962	65t	_	Matt Ware (at Philadelphia) Oct. 23, 2005
98t	_	• • • • • • • • • • • • • • • • • • • •		_	
96t	_	Montana to Rice (San Fran.) Nov. 27, 1988	60	_	Louis Wright (at Denver) Nov. 17, 1985
93t	_	Morton to Watson (at Denver) Sept. 27, 1981	54t	_	Doug Evans (at Carolina) Dec. 17, 2000
90t	_	DeBerg to Birden (at K.C.) Nov. 18. 1990	42t	_	Ray McElroy (Indianapolis) Oct. 26, 1997
		Davidson to Dorsey (Oakland) Dec. 2, 1962	28	_	John Barmlett (Denver) Nov. 27, 1966
89t	_	O'Donnell to Stone (at Pit.) Sept. 1, 1991	17	_	Charlie West (Minnesota) Dec. 5, 1971
87t	_	Namath to Maynard (N.Y. Jets) Nov. 24, 1968			Mike Statton (Buffalo) Oct. 1, 1967
		Tripacko to Frazier (at Denver) Nov. 12, 1961	16	_	Fletcher Smith (Kansas City) Oct. 15, 1967
84t	_	Campbell to Kelly (Washington) Jan. 3, 2010			
		(4) other completions of 84t yards			FIELD GOALS
		(,e. completions of off yards	58	_	Dan Miller (Baltimore Colts) Dec. 26, 1982
		INTERCEPTION RETURNS	56	_	Sebastian Janikowski (at Oakland) Oct. 9, 2016
102+				_	
102t	_	Louis Breeden (Cincinnati) Nov. 8, 1981	55	_	Jason Elam (Denver) Nov. 7, 1999
99t	_	Janoris Jenkins (St. Louis) Nov. 23, 2014			Gary Anderson (at Pittsburgh) Nov. 25, 1984
		Kevin Ross (Kansas City) Sept. 6, 1992	54	_	Neil Rackers (at Cincinnati) Sept. 8, 2002
96t	_	Ray Griffin (at Cincinnati) Nov. 11, 1979			Jason Elam (Denver) (3x) Last: Dec. 1, 2002
91t	_	Chad Greenway (at Minnesota) Sept. 27, 2015			Rian Lindell (Seattle) Dec. 30, 2001
		Fred Williamson (at Oakland) Sept. 30, 1962			Sebastian Janikowski (Oakland) Oct. 29, 2000
90t	_	Leroy Butler (at Green Bay) Sept. 15, 1996			Kevin Butler (Chicago) Nov. 14, 1993
		Deion Sanders (San Fran.) Dec. 11, 1994			John Kasay (at Seattle) Nov. 10, 1991
87t	_	Mark McMillian (Kansas City) Dec. 14, 1997			Norm Johnson (at Seattle) Oct. 6, 1986
83t	_	Leonard Johnson (at Tampa Bay) Nov. 11, 2012			Raul Allegre at (Indianapolis) Nov. 4, 1984
051		2001.a.a 30111.3011 (at 1a.ii.pa 2a); 11011 22; 2022			Cody Parkey (Miami) Sept. 17, 2017
		FUMBLE RETURNS			
68	_	A.J. Duhe (Miami) Oct. 15, 1978			PUNTS
65t	_	Tony Carter (Denver) Oct. 15, 2012	81	_	Dustin Colquitt (at Kansas City) Dec. 2, 2007
64t	_	Tyvon Branch (at Oakland) Oct. 10, 2010	79	_	Drew Butler (at Pittsburgh) Dec. 9, 2012
63t	_	Joey Browner (at Minnesota) Sept. 2, 1984	77	_	Greg Montgomery (Houston) Sept. 19, 1993
63	_		75	_	Kevin Huber (Cincinnati) Dec. 1, 2013
62	_	Carlton Gray (at Seattle) Oct. 27, 1996	74	_	Bob Grupp (at Kansas City) Nov. 4, 1979
59t	_	George Atkinson (at Oakland) Nov. 25, 1973	73	_	Shane Lechler (Oakland) Sept. 28, 2003
55t	_	Robert Lyles (at Houston) Dec. 6, 1987	73 72	_	Ryan Plackemeier (at Seattle) Dec. 24, 2006
	_		12	_	
54t	_	Mike Montgomery (Dallas) Nov. 5, 1972			Chris Gardocki (Indianapolis) Oct. 26, 1997
52	_	Ray Abruzzese (New York Jets) Dec. 4, 1965			Bob Scarpitto (at Denver) Oct. 22, 1967
		KICKOFF RETURNS			Jerrel Wilson (Kansas City) Sept. 29, 1963
10/+					
104t	_	Ira Mathews (at Oakland) Oct. 25, 1979			
103t	_	Percy Harvin (vs. Minnesota) Sept. 11, 2011			
101t	_	3 (, .,,,			
		Brian Mitchell (at Washington) Dec. 6, 1998			
99t	_	Leon Washington (at Seattle) Sept. 26, 2010			
		Byron Hanspard (Atlanta) Dec. 7, 1997			
98t	_	Will Blackwell (Pittsburgh) Dec. 24, 2000			
97t	_				
-		Tim Brown at (L.A. Raiders) Sept. 4, 1988			
96t	_	Dante Hall (at Kansas City) Nov. 28, 2004			
		2,			
		PUNT RETURNS			
95t	_	Tyreek Hill (Kansas City) Jan. 1, 2017			
94t	_	Dexter McCluster (at Kansas City) Sept. 13, 2010			
92t	_	Rick Unchurch (at Denver) Oct 3 1976			

92t

86t

82t 82

81 80t

79t

78

Rick Upchurch (at Denver) Oct. 3, 1976 Tamarick Vanover (at Kansas City) Oct. 9, 1995

George Atkinson (at Oakland) Oct. 13, 1968

Ray Buchanan (at Indianapolis) Nov. 3, 1996 Dennis Northcutt (Cleveland) Nov. 5, 2006

Phillip Buchanon (Oakland) Dec. 28, 2003

Lemar Parrish (Cincinnati) Dec. 6, 1970 Roger Bird (at Oakland) Oct.29, 1967

RUNS FROM SCRIMMAGE

64 RECORDS SECTION GAME RELEASE 64

OPPONENT TOP PERFORMANCES

6	n
1	

V	[2] [5] [6] [4] [4] [4] [5] [5] [5] [5] [6] [6] [6] [6] [6] [6] [6] [6] [6] [6						
	TEAM RUSHING YARDS (250+)		IN	DIVIDUAL RUSHING ATTEMPTS (35+)		IND	DIVIDUAL PASSING YARDS (400+)
378 —	at Minnesota Nov. 4, 2007	36	_	Walter Payton (at Chicago) Oct. 25, 1981	462	— G	us Frerotte (at Denver) Nov. 19, 2000
355 —	at San Francisco Dec. 20, 2014	35	_	Eric Dickerson (at Indianapolis) Nov. 8, 1987	457		eil Lomax (St. Louis) Sept. 20, 1987
328 —	at Denver Nov. 28, 1975	55		zite biekerson (at maianapons, non o, 150)	453		larc Bulger (at St. Louis) Nov. 10, 2002
294 —			-	EAM PASSING YARDS-GROSS (400+)	450		onovan McNabb (Phi.) Nov. 15, 2009
	Kansas City Dec. 18, 1966	, , , ,					
277 —	at Seattle Nov. 22, 1987	465	_	at St. Louis Oct. 1, 2000	449		latt Hasselbeck (Seattle) Dec. 29, 2002
	Houston Sept. 23, 1962	462	_	at Denver Nov. 19, 2000	444		ommy Kramer (Minnesota) Oct. 11, 1981
275 —	Cleveland Sept. 29, 1985	457	_	St. Louis Sept. 20, 1987	440		arson Palmer (at Cincinnati) Nov. 12, 2006
273 —	at Detroit Oct. 22, 1978	453	_	at St. Louis Nov. 10, 2002	428	- M	lichael Vick (at Philadelphia) Sept. 15, 2013
266 —	at Houston Sept. 18, 1960	450	_	vs. Philadelphia Nov. 15, 2009	424	— Je	eff Hostetler (at L.A. Raiders) Oct. 31, 1993
262 —	Kansas City Oct. 27, 1974	449	_	Seattle Dec. 29, 2002	423		om Brady (at New England) Sept. 18, 2011
256 —		444	_	Minnesota Oct. 11, 1981	417		arson Palmer (at Oakland) Jan. 1, 2012
255 —	at Pittsburgh Oct. 31, 1976	440	_	at Cincinnati Nov. 12, 2006	416		en Anderson (Cincinnati) Dec. 20, 1982
251 —	Oakland Dec. 5, 2010	428		at Philadelphia Sept. 15, 2013	411		Ill Kenney (Kansas City) Dec. 11, 1983
251 —	·		_				
	New York Jets Sept. 4, 1983	424	_	at Los Angeles Raiders Oct. 31, 1993	404		eyton Manning (Indianapolis) Sept. 26, 1999
	at Houston Sept. 28, 1975	423	_	at New England Sept. 18, 2011	402	– Pe	eyton Manning (at Ind.) Jan. 13, 2008
		417	_	at Oakland Jan. 1, 2012			
	TEAM RUSHING ATTEMPTS (50+)	416	_	Cincinnati Dec. 20, 1982			VIDUAL PASSING ATTEMPTS (50+)
61 —	at Chicago Oct. 25, 1981	411	_	Kansas City Dec. 11, 1983	61	- N	eil Lomax (St. Louis) Sept. 20, 1987
60 —	at Denver Nov. 30, 1975	404	_	Indianapolis Sept. 26, 1999	58	— Ві	illy Volek (Tennessee) Oct. 3, 2004
59 —	at Oakland Sept. 18, 1977	402	_	at Indianapolis Jan. 13, 2008		G	us Frerotte (at Denver) Nov. 19, 2000
56 –	at Seattle Sept. 18, 1983	400	_	at Oakland Sept. 22, 1996	57		rian Sipe (at Cleveland) Sept. 7, 1981
30	at Houston Sept. 18, 1975	100		at Gariana Sept. 22, 1990	56		eyton Manning (Indianapolis) Nov. 11, 2007
				TEAM DACC COMPLETIONS (25.4)	50		
55 —	at Denver Oct. 17, 1971	/ C		TEAM PASS COMPLETIONS (35+)			en Anderson (Cincinnati) Dec. 20, 1982
54 —	at Seattle Nov. 22, 1987	40	_	Cincinnati Dec. 20, 1982	55		onovan McNabb (Phi.) Nov. 15, 2009
53 —	Kansas City Nov. 12, 1978	39	_	Tennessee Oct. 3, 2004			oe Montana (Kansas City) Oct. 9, 1994
52 —	Oakland Dec. 5, 2010	37	_	Kansas City Oct. 9, 1994		G	eorge Blanda (Houston) Nov. 13, 1960
	at Pittsburgh Oct. 31, 1976	36	_	at Denver Sept. 14, 2008	54	— D	onovan McNabb (at Phi.), Oct. 23, 2005
51 –	Denver Nov. 27, 2011			Tampa Bay Dec. 12, 2004		В	yron Leftwich (Jacksonville), Oct. 10, 2004
	New York Jets Sept. 4, 1983			Jacksonville Oct. 10, 2004			om Brady (at New England), Oct. 14, 2001
	New England Oct. 16, 1977			Seattle Dec. 29, 2002			eyton Manning (Ind.) Sept. 26, 1999
	Oakland Oct. 5, 1975			at St. Louis Nov. 10, 2002			eil O'Donnell (at Pittsburgh) Jan. 15, 1995
	Oakidilu Oct. 5, 1975				F 2		
				New England Sept. 29, 2002	53		ent Green (Kansas City) Jan. 2, 2005
	TOTAL NET YARDS (500+)			at Denver Nov. 19, 2000			latt Hasselbeck (Seattle) Dec. 29, 2002
614 —	at St. Louis Oct. 1, 2000 (163 R & 451 P)			at Denver Sept. 4, 1994			om Brady (New England) Sept. 29, 2002
591 —	Seattle Dec. 29, 2002 (163 R & 428 P)	35	_	Philadelphia Nov. 15, 2009	51	- A	ndy Dalton (at Cincinnati) Jan. 5, 2014
553 —	at Oakland Sept. 22, 1996 (182 R & 371 P)			at Philadelphia Oct. 23, 2005		Jo	oe Flacco (Baltimore) Nov. 25, 2012
545 —	Cincinnati Nov. 12, 2006 (128 R & 417 P)			at Oakland Oct. 20, 2002			cott Brunner (at N.Y. Giants) Oct. 2, 1983
537 —	Kansas City Dec. 11. 1983 (131 R & 406 P)			,			pe Namath (New York Jets) Sept. 28, 1969
536 —	at Denver Nov. 19, 2000 (93 R & 443 P)			TEAM PASSING ATTEMPTS (50+)	50		revor Siemian (Denver) Oct. 13, 2016
528 —	at Minnesota Nov. 4, 2007 (378 R & 150 P)	61		St. Louis Sept. 20, 1987	50		ake Bortles (Jacksonville) Sept. 18, 2016
			-				
526 —	, (,	58	_	Tennessee Oct. 3, 2004			ny Cutler (at Denver) Sept. 14, 2008
524 —	at St. Louis Nov. 10, 2002 (71 R & 453 P)			at Denver Nov. 19, 2000			rian Griese (Tampa Bay) Dec. 12, 2004
522 —	Denver Nov. 29, 1987 (175 R & 347 P)	57	_	at Oakland Sept. 22, 1996		Jo	ohn Elway (at Denver) Nov. 17, 1985
520 —	at Oakland Jan. 1, 2012 (103 R & 417 P)			at Cleveland Sept. 7, 1981			
512 —	at Seattle Oct. 6, 1986 (218 R & 294 P)	56	_	Philadelphia Nov. 15, 2009		INDIVID	UAL RECEIVING YARDS (170 YARDS+)
511 –	at Philadelphia Sept. 15, 2013 (89 R & 422 P)			Indianapolis Nov. 11, 2007	309	St	tephone Paige (at Kansas City) Dec. 22, 1985
510 —	N.Y. Titans Nov. 24, 1968 (142 R & 368 P)			Cincinnati Dec. 20, 1982	260		had Johnson (at Cincinnati) Nov. 12, 2006
506 —	at Kansas City Oct. 14, 1984 (146 R & 360 P)	55	_	Kansas City Oct. 9, 1994	214		harley Hennigan (at Houston) Dec. 3, 1961
505 —	at Denver Sept. 7, 1962 (121 R & 384 P)	55		Houston Sept. 24, 1961	197		arlos Carson (Kansas City) Oct. 25, 1987
504 —	at New England Sept. 18, 2011 (94 R & 410 P)	F./		Houston Nov. 13, 1960	196		larvin Harrison (Indianapolis) Sept. 26, 1999
503 —	at Denver Jan. 3, 2016 (210 R & 293 P)	54	_	at Philadelphia Oct. 23, 2005	193		eSean Jackson (at Philadelphia) Sept. 15, 2013
500 —	at Washington Nov. 3, 2013 (209 R & 291 P)			Jacksonville Oct. 10, 2004			arry Brunson (at Kansas City) Nov. 10, 1974
				at New England Oct. 14, 2001	187		od Smith (at Denver) Nov. 19, 2000
	INDIVIDUAL RUSHING YARDS (145+)			Indianapolis Sept. 26, 1999	178	— Ed	ddie Brown (Cincinnati) Sept. 16, 1990
296 —	Adrian Peterson (at Minnesota) Nov. 4, 2007			at Kansas City Nov. 24, 1996			teve Watson (at Denver) Sept. 27, 1981
183 —	Hoyle Granger (Houston) Dec. 4, 1966			Kansas City Sept. 29, 1996	176		rian Brennan (at Cleveland) Dec. 21, 1986
181 –	Priest Holmes (Kansas City) Nov. 4, 2001			at Pittsburgh Jan. 15, 1995	174		ilio Jones (at Atlanta) Oct. 23, 2016
178 —	Terrell Davis (Denver) Nov. 30, 1997	53	_	Kansas City Jan. 2, 2005	±, ,		Y. Hilton (at Indianapolis) Sept. 25, 2016
		رر	_				
176 —	Terrell Davis (at Denver) Nov. 19, 1995			Seattle Dec. 29, 2002	170		rt Monk (Washington) Sept. 21, 1986
172 —	Kareem Hunt (K.C.) Sept. 24, 2017			New England Sept. 29, 2002	173		errick Alexander (Kansas City) Nov. 22, 1998
169 —	Eric Dickerson (Indianapolis) Oct. 23, 1988	51	_	at Cincinnati Jan. 5, 2014			odd Christensen (L.A. Raiders) Nov. 20, 1986
	Curt Warner (Seattle) Sept. 15, 1985			Baltimore Nov. 25, 2012	172		erre Garcon (at Washington) Nov. 3, 2013
165 —	Rashard Mendenhall (at Pit.) Oct. 4, 2009			at New York Giants Oct. 2, 1983	171	— Te	errell Owens (San Francisco) Nov. 17, 2002
162 —	Priest Holmes (Kansas City) Nov. 30, 2003			New York Jets Sept. 28, 1969		Je	erry Rice (San Francisco) Nov. 27, 1988
161 –	Mike Garrett (Kansas City) Dec. 18, 1966	50	_	Denver Oct. 13, 2016			onel Taylor (Denver) Dec. 10, 1960
159 —	Clinton Portis (Denver) Dec. 1, 2002	-		Jacksonville Sept. 18, 2016	170		ric Moulds (at Buffalo) Oct. 15, 2000 (OT)
158 —	Frank Gore (at San Francisco) Dec. 20, 2014			at Denver Sept. 14, 2008	1,0		
	Michael Bush (Oakland) Nov. 10, 2011			Tampa Bay Dec. 12, 2004			
151 –	Colin Kaepernick (at San Francisco) Dec. 20, 2014			at Buffalo Oct. 15, 2000 (OT)			
146 —	Willie Parker (at Pittsburgh) Jan. 11, 2009			at Denver Nov. 17, 1985			
	Woody Green (Kansas City) Oct. 27, 1974			at Denver Sept. 7, 1962			

65 RECORDS SECTION GAME RELEASE 65

INDIVIDUAL TOUCHDOWNS-TOTAL (4+)

Harvey Williams (Oakland) Nov. 16, 1997
 Daryl Turner (Seattle) Sept. 22, 1985
 Marcus Allen (at L.A. Raiders) Sept. 24, 1984
 Frank Jackson (Kansas City) Dec. 13, 1964

INDIVIDUAL RUSHING TOUCHDOWNS (3+)

3

5

3

66

Darrel Young (at Washington) Nov. 3, 2013
 Adrian Peterson (at Minnesota) Nov. 4, 2007
 Tatum Bell (Denver) Dec. 31, 2005
 Bam Morris (Kansas City) Nov. 22, 1998
 Gaston Green (at Denver) Sept. 22, 1991
 Marcus Allen (at L.A. Raiders) Oct. 28, 1985
 Marcus Allen (at L.A. Raiders) Sept. 24, 1984
 Booker Russell (at Oakland) Oct. 25, 1979
 Chuck Foreman (at Minnesota) Nov. 23, 1975
 Charlie Evans (at N.Y. Giants) Nov. 7, 1971
 George Blanda (at Houston) Sept. 18, 1960

INDIVIDUAL TOUCHDOWN PASSES (4+)

- 6 Steve Young (San Francisco) Jan. 29, 1995
 - Gus Frerotte (at Denver) Nov. 19, 2000
 Elvis Grbac (at Kansas City) Sept. 17, 2000
 Dave Kreig (Seattle) Sept 15, 1985
 Marc Wilson (L.A. Raiders) Oct. 12, 1984
 - Derek Carr (at Oakland) Oct. 12, 2014 Peyton Manning (Denver) Nov. 10, 2013 Drew Brees (at New Orleans) Oct. 7, 2012 Aaron Rodgers (Green Bay) Nov. 6, 2011 Carson Palmer (at Cincinnati) Dec. 26, 2010 Jay Cutler (at Denver) Sept. 14, 2008 Brett Favre (Green Bay) Dec. 14, 2003 Jon Kitna (Cincinnati) Nov. 23, 2003 Daunte Culpepper (Minnesota) Nov. 9, 2003 Marc Bulger (at St. Louis) Nov. 10, 2002 Rich Gannon (at Oakland) Nov. 18, 2001 Kurt Warner (at St. Louis) Oct. 1, 2000 Jeff George (at Minnesota) Nov. 28, 1999 Rich Gannon (at Oakland) Nov. 14, 1999 John Elway (Denver) Nov. 29, 1998 John Elway (at Denver) Dec. 21, 1997 Drew Bledsoe (at New England) Aug. 31, 1997 34 Drew Bledsoe (New England) Dec. 1, 1996 John Elway (at Denver) Oct. 6, 1996 Dave Kreig (Seattle) Dec. 14, 1986 Mark Malone (at Pittsburgh) Nov. 24, 1984 Bill Kenney (Kansas City) Dec. 11, 1983 Tommy Kramer (Minnesota) Oct. 11, 1981 Craig Morton (at Denver) Sept. 27, 1981 Jim Zorn (at Seattle) Nov. 27, 1977 Joe Namath (New York Jets) Dec. 24, 1967 Daryle Lamonica (Oakland) Dec. 3, 1967 Len Dawson (Kansas City) Dec. 13, 1964 George Blanda (at Houston) Dec. 3, 1961

INDIVIDUAL TOUCHDOWN RECEPTIONS (3+)

- Jerry Rice (San Francisco) Jan. 29, 1995
 Darryl Turner (Seattle) Sept. 22, 1985
 Frank Jackson (Kansas City) Dec. 13, 1964
 - Emanuel Sanders (at Denver) Oct. 23, 2014 Demaryius Thomas (Denver) Nov. 10, 2013 Marques Colston (at New Orleans) Oct. 7, 2012 40:20 — Plaxico Burress (at New York Jets) Oct. 23, 2011 Chad Johnson (Cincinnati) Nov. 23, 2003 Shannon Sharpe (Denver) Nov. 16, 2003 Isaac Bruce (at St. Louis) Nov. 10, 2002 Jerry Rice (at Oakland) Nov. 18, 2001 Sylvester Morris (at K.C.) Sept. 17, 2000 Shannon Sharpe (at Denver) Oct. 6, 1996 John Stallworth (at Pit.) Nov. 24, 1984 Steve Largent (Seattle) Oct. 29, 1984 Todd Christensen (L.A. Raiders) Dec. 1, 1983 Gene Washington (at S.F.) Sept. 17, 1972 Don Maynard (N.Y. Jets) Dec. 24, 1967 Art Powell (at L.A. Raiders) Dec. 8, 1963 Charley Hennigan (at Houston) Dec. 3, 1961

TEAM SACKS (7+)

- 10 at Los Angeles Rams Oct. 4, 1970 8 — Green Bay Sept. 24, 1978 at Washington Sopt. 16, 1973
- at Washington Sept. 16, 1973 Kansas City Dec. 8, 1968 — at Kansas City Dec. 28, 2014
 - at St. Louis Oct. 17, 2010 Kansas City Dec. 14, 1997 Carolina Sept. 14, 1997 at L.A. Raiders Oct. 18, 1987 at Oakland Raiders Oct. 12, 1980 Buffalo Nov. 20, 1960

INDIVIDUAL SACKS (4+)

4.5 – Hugh Douglas (Philadelphia) Oct. 18, 1998
4 – Justin Houston (at Kansas City) Dec. 28, 2014
Kamerion Wimbley (Oakland) Nov. 10, 2011
Derrick Thomas (at K.C.) Nov. 8. 1992
Al Baker (at Detroit) Oct. 22, 1978
Wilbur Young (Kansas City) Oct. 19, 1975
Ron Carpenter (Cincinnati) Sept. 30, 1973
Lionel Aldrige (Green Bay) Oct. 12, 1970

INDIVIDUAL INTERCEPTIONS (3+)

- Kwamie Lassiter (at Arizona) Dec. 27, 1998
 Joe Lavender (at Washington) Dec. 7, 1980
 Vernon Perry (Houston) Dec. 29, 1979
 Willie Buchanon (Green Bay) Sept. 24, 1978
 Bobby Ply (at Dallas) Dec. 16, 1962
 - Bobby Ply (at Dallas) Dec. 16, 1962

 Darryl Williams (at Seattle) Sept. 21, 1997
 Lloyd Burruss (at Kansas City) Oct. 19, 1986
 Kenny Easley (Seattle) Oct. 29, 1984
 Marc Murphy (Washington) Oct. 31, 1983
 Steve Foley (at Denver) Sept. 27, 1981
 Joe Lavender (at Washington) Dec. 7, 1980
 David Grayson (Oakland) Oct. 26, 1969
 David Grayson (at Oakland), Oct. 29, 1967
 Ron Hall (Boston) Sept. 20, 1964
 Carl Charon (at Buffalo) Oct. 13, 1962

TOTAL FIRST DOWNS (30+)

- at Denver Sept. 14, 2008
 Seattle Dec. 29, 2002
 at Denver Nov. 19, 2000
 at Seattle Nov. 22, 1987
- 33 Cincinnati Nov. 23, 2003
- 32 at Pittsburgh Oct. 4, 2009 at Cincinnati Sept. 22, 1985
- 31 Denver Nov. 29, 1987
 - O at Indianapolis Dec. 26, 2004 at New England Oct. 14, 2001 at Denver Sept. 4, 1994 Seattle Sept. 15, 1985

TIME OF POSSESSION (40:00)

GAME RELEASE

- 48:50 at Chicago Oct. 25, 1981 (OT)
- 44:11 at Denver Nov. 16, 2003
- 41:52 at Dallas Oct. 26, 1980
- 41:48 L.A. Raiders Nov. 21, 1993
- 41:35 at Seattle Nov. 22, 1987
- 41:19 Denver Nov. 29, 1987
- 40:20 at Pittsburgh Oct. 4, 2009 40:03 — at Washington Nov. 3, 2013
- 40:02 Kansas City Nov. 12, 1978 (OT)

RECORDS SECTION



SUPPLEMENTAL STATS SECTION





2017 NFL STANDINGS

AFC Ea	st										
Team	W	L	Т	Pct.	PF	PA	Home	Road	Div	AFC	NFC
Buf.	3	2	0	.600	89	74	2-0	1-2	1-0	2-1	1-1
NYJ	3	2	0	.600	92	106	2-0	1-2	1-1	3-2	0-0
N.E.	3	2	0	.600	148	142	1-2	2-0	0-0	1-1	2-1
Mia.	2	2	0	.500	41	67	1-1	1-1	0-1	2-1	0-1
AFC No	orth										
Team	W	L	Т	Pct.	PF	PA	Home	Road	Div	AFC	NFC
Pit	3	2	0	.600	99	89	1-1	2-1	2-0	2-1	1-1
Bal.	3	2	0	.600	90	97	1-1	2-1	2-1	3-2	0-0
Cin.	2	3	0	.400	84	83	1-2	1-1	1-1	2-2	0-1
Cle.	0	5	0	.000	77	124	0-3	0-2	0-3	0-5	0-0
AFC So	uth										
Team	W	L	T	Pct.	PF	PA	Home	Road	Div	AFC	NFC
Jax.	3	2	0	.600	139	83	1-1	2-1	1-1	3-2	0-0
Hou.	2	3	0	.400	144	130	1-2	1-1	1-1	2-3	0-0
Ten.	2	3	0	.400	110	142	1-1	1-2	1-1	1-3	1-0
Ind.	2	3	0	.400	97	159	2-1	0-2	0-0	1-0	1-3
AFC W	est										
Team	W	L	Т	Pct.	PF	PA	Home	Road	Div	AFC	NFC
K.C.	5	0	0	1.000	164	111	2-0	3-0	1-0	3-0	2-0
Den.	3	1	0	.750	98	74	3-0	0-1	2-0	2-1	1-0
Oak.	2	3	0	.400	108	109	1-1	1-2	0-1	2-2	0-1
LAC	1	4	0	.200	99	115	0-3	1-1	0-2	0-3	1-1
NFC East											
Team	W	L	T	Pct.	PF	PA	Home	Road	Div	NFC	AFC
Team Phi.	W	1	0	.800	137	99	2-0	2-1	2-0	3-0	1-1
Team Phi. Was.	W 4 2	1 2	0	.800 .500	137 91	99 89	2-0 1-1	2-1 1-1	2-0 0-1	3-0 1-1	1-1 1-1
Team Phi. Was. Dal.	W 4 2 2	1 2 3	0 0 0	.800 .500 .400	137 91 125	99 89 132	2-0 1-1 1-2	2-1 1-1 1-1	2-0 0-1 1-0	3-0 1-1 2-2	1-1 1-1 0-1
Team Phi. Was.	W 4 2	1 2	0	.800 .500	137 91	99 89	2-0 1-1	2-1 1-1	2-0 0-1	3-0 1-1	1-1 1-1
Team Phi. Was. Dal. NYG NFC No	4 2 2 0	1 2 3 5	0 0 0 0	.800 .500 .400 .000	137 91 125 82	99 89 132 122	2-0 1-1 1-2 0-2	2-1 1-1 1-1 0-3	2-0 0-1 1-0 0-2	3-0 1-1 2-2 0-4	1-1 1-1 0-1 0-1
Team Phi. Was. Dal. NYG NFC No Team	4 2 2 0 orth W	1 2 3 5	0 0 0 0	.800 .500 .400 .000	137 91 125 82 PF	99 89 132 122 PA	2-0 1-1 1-2 0-2	2-1 1-1 1-1 0-3	2-0 0-1 1-0 0-2	3-0 1-1 2-2 0-4	1-1 1-1 0-1 0-1
Team Phi. Was. Dal. NYG NFC No Team G.B.	W 4 2 2 0 orth W 4	1 2 3 5	0 0 0 0 T	.800 .500 .400 .000 Pct.	137 91 125 82 PF 137	99 89 132 122 PA 112	2-0 1-1 1-2 0-2 Home 3-0	2-1 1-1 1-1 0-3 Road 1-1	2-0 0-1 1-0 0-2 Div 1-0	3-0 1-1 2-2 0-4 NFC 3-1	1-1 1-1 0-1 0-1 AFC 1-0
Team Phi. Was. Dal. NYG NFC No Team G.B. Det.	4 2 2 0 orth W 4 3	1 2 3 5 L 1 2	0 0 0 0 T 0	.800 .500 .400 .000 Pct. .800 .600	137 91 125 82 PF 137 123	99 89 132 122 PA 112 97	2-0 1-1 1-2 0-2 Home 3-0 1-2	2-1 1-1 1-1 0-3 Road 1-1 2-0	2-0 0-1 1-0 0-2 Div 1-0 1-0	3-0 1-1 2-2 0-4 NFC 3-1 3-2	1-1 1-1 0-1 0-1 AFC 1-0 0-0
Phi. Was. Dal. NYG NFC No. Team G.B. Det. Min.	4 2 2 0 orth W 4 3 3	1 2 3 5 L 1 2 2	0 0 0 0 T 0 0	.800 .500 .400 .000 Pct. .800 .600	137 91 125 82 PF 137 123 99	99 89 132 122 PA 112 97 93	2-0 1-1 1-2 0-2 Home 3-0 1-2 2-1	2-1 1-1 1-1 0-3 Road 1-1 2-0 1-1	2-0 0-1 1-0 0-2 Div 1-0 1-0 1-1	3-0 1-1 2-2 0-4 NFC 3-1 3-2 3-1	1-1 1-1 0-1 0-1 AFC 1-0 0-0 0-1
Team Phi. Was. Dal. NYG NFC No Team G.B. Det.	4 2 2 0 orth W 4 3	1 2 3 5 L 1 2	0 0 0 0 T 0 0	.800 .500 .400 .000 Pct. .800 .600	137 91 125 82 PF 137 123 99	99 89 132 122 PA 112 97	2-0 1-1 1-2 0-2 Home 3-0 1-2	2-1 1-1 1-1 0-3 Road 1-1 2-0	2-0 0-1 1-0 0-2 Div 1-0 1-0	3-0 1-1 2-2 0-4 NFC 3-1 3-2	1-1 1-1 0-1 0-1 AFC 1-0 0-0
Team Phi. Was. Dal. NYG NFC No. Team G.B. Det. Min. Chi.	W 4 2 2 0 orth W 4 3 3 1	1 2 3 5 L 1 2 2 4	0 0 0 0 T 0 0 0	.800 .500 .400 .000 Pct. .800 .600 .600	137 91 125 82 PF 137 123 99 78	99 89 132 122 PA 112 97 93 124	2-0 1-1 1-2 0-2 Home 3-0 1-2 2-1 1-2	2-1 1-1 0-3 Road 1-1 2-0 1-1 0-2	2-0 0-1 1-0 0-2 Div 1-0 1-0 1-1 0-2	3-0 1-1 2-2 0-4 NFC 3-1 3-2 3-1 0-4	1-1 1-1 0-1 0-1 AFC 1-0 0-0 0-1 1-0
Team Phi. Was. Dal. NYG NFC No. Team G.B. Det. Min. Chi. NFC So. Team	## W 4 2 2 0 0 0 0 0 0 0 0	1 2 3 5 L 1 2 2 4	0 0 0 0 0 0 0 0 0	.800 .500 .400 .000 Pct. .800 .600 .200	137 91 125 82 PF 137 123 99 78	99 89 132 122 PA 112 97 93 124	2-0 1-1 1-2 0-2 Home 3-0 1-2 2-1 1-2	2-1 1-1 0-3 Road 1-1 2-0 1-1 0-2	2-0 0-1 1-0 0-2 Div 1-0 1-1 0-2	3-0 1-1 2-2 0-4 NFC 3-1 3-2 3-1 0-4	1-1 1-1 0-1 0-1 T-0 1-0 0-1 1-0
Team Phi. Was. Dal. NYG NFC No. Team G.B. Det. Min. Chi. NFC So. Team Car.	## ## ## ## ## ## ## ## ## ##	1 2 3 5 L 1 2 2 4	0 0 0 0 T 0 0 0	.800 .500 .400 .000 Pct. .800 .600 .200 Pct. .800	137 91 125 82 PF 137 123 99 78 PF	99 89 132 122 PA 112 97 93 124 PA	2-0 1-1 1-2 0-2 Home 3-0 1-2 2-1 1-2 Home 1-1	2-1 1-1 0-3 Road 1-1 2-0 1-1 0-2 Road 3-0	2-0 0-1 1-0 0-2 Div 1-0 1-1 0-2 Div 0-1	3-0 1-1 2-2 0-4 NFC 3-1 3-2 3-1 0-4 NFC 2-1	1-1 1-1 0-1 0-1 AFC 1-0 0-0 0-1 1-0 AFC 2-0
Team Phi. Was. Dal. NYG NFC No. Team G.B. Det. Min. Chi. NFC So. Team Car. Atl.	4 2 2 0 orth W 4 3 3 1 outh W	1 2 3 5 L 1 2 4 L 1 1	0 0 0 0 T 0 0 0 0	.800 .500 .400 .000 Pct. .800 .600 .200 Pct. .800 .750	137 91 125 82 PF 137 123 99 78 PF 105 104	99 89 132 122 PA 112 97 93 124 PA 94 89	2-0 1-1 1-2 0-2 Home 3-0 1-2 2-1 1-2 Home 1-1 1-1	2-1 1-1 0-3 Road 1-1 2-0 1-1 0-2 Road 3-0 2-0	2-0 0-1 1-0 0-2 Div 1-0 1-1 0-2 Div 0-1 0-0	3-0 1-1 2-2 0-4 NFC 3-1 3-2 3-1 0-4 NFC 2-1 3-0	1-1 1-1 0-1 0-1 AFC 1-0 0-0 0-1 1-0 AFC 2-0 0-1
Team Phi. Was. Dal. NYG NFC No. Team G.B. Det. Min. Chi. NFC So. Team Car. Atl. N.O.	4 2 2 0 0 0 0 0 0 4 3 3 1 0 0 4 3 4 4 3 2 2 0 0 4 4 4 4 4 4 4 4 4 4 4 4 4 4 4 4	1 2 3 5 L 1 2 4 L 1 1 2	0 0 0 0 T 0 0 0 0 0	.800 .500 .400 .000 Pct. .800 .600 .200 Pct. .800 .750	137 91 125 82 PF 137 123 99 78 PF 105 104 93	99 89 132 122 PA 112 97 93 124 PA 94 89 78	2-0 1-1 1-2 0-2 Home 3-0 1-2 2-1 1-2 Home 1-1 1-1 0-1	2-1 1-1 0-3 Road 1-1 2-0 1-1 0-2 Road 3-0 2-0 2-1	2-0 0-1 1-0 0-2 Div 1-0 1-1 0-2 Div 0-1 0-0 1-0	3-0 1-1 2-2 0-4 NFC 3-1 3-2 3-1 0-4 NFC 2-1 3-0 1-1	1-1 1-1 0-1 0-1 1-0 0-0 0-1 1-0 AFC 2-0 0-1 1-1
Team Phi. Was. Dal. NYG NFC No. Team G.B. Det. Min. Chi. NFC So. Team Car. Atl. N.O. T.B.	W 4 2 2 0 0 1 1 1 1 1 1 1 1	1 2 3 5 L 1 2 4 L 1 1	0 0 0 0 T 0 0 0 0	.800 .500 .400 .000 Pct. .800 .600 .200 Pct. .800 .750	137 91 125 82 PF 137 123 99 78 PF 105 104	99 89 132 122 PA 112 97 93 124 PA 94 89	2-0 1-1 1-2 0-2 Home 3-0 1-2 2-1 1-2 Home 1-1 1-1	2-1 1-1 0-3 Road 1-1 2-0 1-1 0-2 Road 3-0 2-0	2-0 0-1 1-0 0-2 Div 1-0 1-1 0-2 Div 0-1 0-0	3-0 1-1 2-2 0-4 NFC 3-1 3-2 3-1 0-4 NFC 2-1 3-0	1-1 1-1 0-1 0-1 AFC 1-0 0-0 0-1 1-0 AFC 2-0 0-1
Team Phi. Was. Dal. NYG NFC No. Team G.B. Det. Min. Chi. NFC So. Team Car. Atl. N.O. T.B.	W 4 2 2 0 0 1 1 1 1 1 1 1 1	1 2 3 5 L 1 2 4 L 1 1 2 2	0 0 0 0 T 0 0 0 0	.800 .500 .400 .000 Pct. .800 .600 .200 Pct. .800 .750 .500	137 91 125 82 PF 137 123 99 78 PF 105 104 93 85	99 89 132 122 PA 112 97 93 124 PA 94 89 78 83	2-0 1-1 1-2 0-2 Home 3-0 1-2 2-1 1-2 Home 1-1 1-1 0-1 2-1	2-1 1-1 0-3 Road 1-1 2-0 1-1 0-2 Road 3-0 2-0 2-1 0-1	2-0 0-1 1-0 0-2 Div 1-0 1-1 0-2 Div 0-1 0-0 1-0 0-0	3-0 1-1 2-2 0-4 NFC 3-1 3-2 3-1 0-4 NFC 2-1 3-0 1-1 2-1	1-1 1-1 0-1 0-1 1-0 0-0 0-1 1-0 AFC 2-0 0-1 1-1 0-1
Team Phi. Was. Dal. NYG NFC No. Team G.B. Det. Min. Chi. NFC So. Team Car. Atl. N.O. T.B. NFC W. Team	W 4 2 2 0 0 1 1 1 1 1 1 1 1	1 2 3 5 L 1 2 4 L 1 1 2 2 L	0 0 0 0 0 0 0 0 0 0 0 0	.800 .500 .400 .000 Pct. .800 .200 Pct. .800 .750 .500	137 91 125 82 PF 137 123 99 78 PF 105 104 93 85	99 89 132 122 PA 112 97 93 124 PA 94 89 78 83	2-0 1-1 1-2 0-2 Home 3-0 1-2 2-1 1-2 Home 1-1 1-1 0-1 2-1	2-1 1-1 0-3 Road 1-1 2-0 1-1 0-2 Road 3-0 2-0 2-1 0-1	2-0 0-1 1-0 0-2 Div 1-0 1-1 0-2 Div 0-1 0-0 1-0 0-0	3-0 1-1 2-2 0-4 NFC 3-1 3-2 3-1 0-4 NFC 2-1 3-0 1-1 2-1	1-1 1-1 0-1 0-1 1-0 0-0 0-1 1-0 AFC 2-0 0-1 1-1 0-1
Team Phi. Was. Dal. NYG NFC No. Team G.B. Det. Min. Chi. NFC So. Team Car. Atl. N.O. T.B. NFC W. Team Sea.	W 4 2 2 0 0 1 1 1 1 1 1 1 1	1 2 3 5 L 1 2 2 4 L 1 1 2 2 2	0 0 0 0 0 0 0 0 0 0 0 0 0 0	.800 .500 .400 .000 Pct. .800 .600 .200 Pct. .800 .500 .500	137 91 125 82 PF 137 123 99 78 PF 105 104 93 85 PF	99 89 132 122 PA 112 97 93 124 PA 94 89 78 83 PA	2-0 1-1 1-2 0-2 Home 3-0 1-2 2-1 1-2 Home 1-1 0-1 2-1	2-1 1-1 0-3 Road 1-1 2-0 1-1 0-2 Road 2-0 2-1 0-1 Road	2-0 0-1 1-0 0-2 Div 1-0 1-1 0-2 Div 0-1 0-0 1-0 0-0 Div 2-0	3-0 1-1 2-2 0-4 NFC 3-1 3-2 3-1 0-4 NFC 2-1 3-0 1-1 2-1	1-1 1-1 0-1 0-1 1-0 0-0 0-1 1-0 4FC 2-0 0-1 1-1 0-1
Team Phi. Was. Dal. NYG NFC No. Team G.B. Det. Min. Chi. NFC So. Team Car. Atl. N.O. T.B. NFC W. Team Sea. LAR	W 4 2 2 0 0 1 1 1 1 1 1 1 1	1 2 3 5 L 1 2 2 4 L 1 1 2 2 2 L	0 0 0 0 0 0 0 0 0 0 0 0 0 0	.800 .500 .400 .000 .800 .600 .200 .750 .500 .500 .600 .600	137 91 125 82 PF 137 123 99 78 PF 105 104 93 85 PF	99 89 132 122 PA 112 97 93 124 PA 94 89 78 83 PA	2-0 1-1 1-2 0-2 Home 3-0 1-2 2-1 1-2 Home 2-1 Home 2-0 1-2	2-1 1-1 0-3 Road 1-1 2-0 1-1 0-2 Road 2-0 2-1 0-1 Road 1-2 2-0	2-0 0-1 1-0 0-2 Div 1-0 1-1 0-2 Div 0-1 0-0 1-0 0-0 1-0 0-0	3-0 1-1 2-2 0-4 NFC 3-1 3-2 3-1 0-4 NFC 2-1 3-0 1-1 2-1 NFC 2-1 2-1	1-1 1-1 0-1 0-1 1-0 0-0 0-1 1-0 4FC 2-0 0-1 1-1 0-1
Team Phi. Was. Dal. NYG NFC No Team G.B. Det. Min. Chi. NFC So Team Car. Atl. N.O. T.B. NFC W Team Sea.	W 4 2 2 0 0 1 1 1 1 1 1 1 1	1 2 3 5 L 1 2 2 4 L 1 1 2 2 2	0 0 0 0 0 0 0 0 0 0 0 0 0 0	.800 .500 .400 .000 Pct. .800 .600 .200 Pct. .800 .500 .500	137 91 125 82 PF 137 123 99 78 PF 105 104 93 85 PF	99 89 132 122 PA 112 97 93 124 PA 94 89 78 83 PA	2-0 1-1 1-2 0-2 Home 3-0 1-2 2-1 1-2 Home 1-1 0-1 2-1	2-1 1-1 0-3 Road 1-1 2-0 1-1 0-2 Road 2-0 2-1 0-1 Road	2-0 0-1 1-0 0-2 Div 1-0 1-1 0-2 Div 0-1 0-0 1-0 0-0 Div 2-0	3-0 1-1 2-2 0-4 NFC 3-1 3-2 3-1 0-4 NFC 2-1 3-0 1-1 2-1	1-1 1-1 0-1 0-1 1-0 0-0 0-1 1-0 4FC 2-0 0-1 1-1 0-1

- *—Clinched Division, First-Round Bye and Home-Field Advantage z—Clinched Division and First-Round Bye
- y—Clinched Division
- x—Clinched Playoff Berth

2017 REGULAR-SEASON RANKINGS

LOS ANGELES CHARGERS (Team)	
<u>Category</u> <u>NFL</u>	AFC
Turnover Margin (-2)	11t
Points Scored (19.8)	8t
Points Allowed (23.0)	11
Total Offense (345.6)	3
Rushing (78.8)	15
Passing (266.8)6	2
Total Defense (351.4)	12
vs. Rush (161.2)	16
vs. Pass (190.2)	4
Third-Down Offense (37.7%)	9
Third-Down Defense (43.7%)	15
Red-Zone Offense (53.3%)	8
Red-Zone Defense (42.9%)	4t
LOS ANGELES CHARGERS (Individual)	
LOS ANGELES CHARGERS (Individual) Category NFL	AFC
•	<u>AFC</u>
Category NFL Passing Rating: Philip Rivers (86.0)	AFC 9
Category NFL Passing Rating: Philip Rivers (86.0)	
Category NFL Passing	9
CategoryNFLPassing22Rating: Philip Rivers (86.0)22Yards: Philip Rivers (1,365).5Touchdowns: Philip Rivers (9).7tRushing	9
CategoryNFLPassing22Rating: Philip Rivers (86.0)22Yards: Philip Rivers (1,365)5Touchdowns: Philip Rivers (9)7tRushing3Yards: Melvin Gordon (273)15t	9
CategoryNFLPassing22Rating: Philip Rivers (86.0)22Yards: Philip Rivers (1,365).5Touchdowns: Philip Rivers (9).7tRushing.15tYards: Melvin Gordon (273).15tTouchdowns: Melvin Gordon (2).8t	9 3 4
CategoryNFLPassing22Rating: Philip Rivers (86.0)22Yards: Philip Rivers (1,365).5Touchdowns: Philip Rivers (9).7tRushing.7tYards: Melvin Gordon (273).15tTouchdowns: Melvin Gordon (2).8tReceiving	9 3 4 7t 5t
CategoryNFLPassing22Rating: Philip Rivers (86.0)22Yards: Philip Rivers (1,365).5Touchdowns: Philip Rivers (9).7tRushing.7tYards: Melvin Gordon (273).15tTouchdowns: Melvin Gordon (2).8tReceivingReceptions: Keenan Allen (28).11t	9 3 4 7t 5t
CategoryNFLPassing22Rating: Philip Rivers (86.0)22Yards: Philip Rivers (1,365)5Touchdowns: Philip Rivers (9)7tRushing3Yards: Melvin Gordon (273)15tTouchdowns: Melvin Gordon (2)8tReceivingReceptions: Keenan Allen (28)11tYards: Keenan Allen (401)4	9 3 4 7t 5t
Category NFL Passing 22 Rating: Philip Rivers (86.0) 22 Yards: Philip Rivers (1,365) 5 Touchdowns: Philip Rivers (9) 7t Rushing 3 Yards: Melvin Gordon (273) 15t Touchdowns: Melvin Gordon (2) 8t Receiving 3 Receptions: Keenan Allen (28) 11t Yards: Keenan Allen (401) 4 Touchdowns: Melvin Gordon (3) 7t	9 3 4 7t 5t
CategoryNFLPassing22Rating: Philip Rivers (86.0)22Yards: Philip Rivers (1,365).5Touchdowns: Philip Rivers (9).7tRushing	9 3 4 7t 5t 7 4
Category NFL Passing 22 Rating: Philip Rivers (86.0) 22 Yards: Philip Rivers (1,365) 5 Touchdowns: Philip Rivers (9) 7t Rushing 3 Yards: Melvin Gordon (273) 15t Touchdowns: Melvin Gordon (2) 8t Receiving 3 Receptions: Keenan Allen (28) 11t Yards: Keenan Allen (401) 4 Touchdowns: Melvin Gordon (3) 7t	9 3 4 7t 5t

2017 WEEKLY NFL RANKINGS

			Offense	!	Defense			
Week	Орр.	Total	Rush	Pass	Total	Rush	Pass Pass	
1	at Den	22	19t	18	17	26	12	
2	MIA	20	31	9	21	26	14	
3	KC	18	27	11	13	31	5	
4	PHI	15	29	6	23	31	6	
5	at NYG	11	29	6	24	32	4	
6	at Oak							
7	DEN							
8	at NE							
9	bye							
10	at Jax							
11	BUF							
12	at Dal							
13	CLE							
14	WAS							
15	at KC							
16	at NYJ							
17	OAK							
Chargers in 2016		14	26	8	16	10	20	

Y-GAME STAR	TERS	

OFFENSIVE STARTERS								
			WR	WR	<u>TE</u>	<u>LT</u>	LG	
Sont 11	at.	Don	K Allon	Ty Williams	A Gatos	P Okuna	M Slauce	

011 -1101														
			WR	WR	<u>TE</u>	<u>LT</u>	<u>LG</u>	<u>C</u>	<u>RG</u>	<u>RT</u>	<u>QB</u>	<u>RB</u>	<u>FB</u>	<u> 2TE</u>
Sept. 11	at	Den	K.Allen	Ty.Williams	A.Gates	R.Okung	M.Slauson	S.Pulley	K.Wiggins	J.Barksdale	P.Rivers	M.Gordon	D.Watt	_
Sept. 17		Mia	K.Allen	Ty.Williams	H.Henry	R.Okung	M.Slauson	S.Pulley	K.Wiggins	J.Barskdale	P.Rivers	M.Gordon	D.Watt	_
Sept. 24		KC	K.Allen	Ty.Williams	H.Henry	R.Okung	M.Slauson	S.Pulley	K.Wiggins	M.Schofield	P.Rivers	M.Gordon	_	S.McGrath
Oct. 1		Phi	K.Allen	Ty.Williams	H.Henry	R.Okung	M.Slauson	S.Pulley	K.Wiggins	J.Barksdale	P.Rivers	M.Gordon	_	S.McGrath
Oct. 8	at	NYG	K.Allen	Ty.Williams	H.Henry	R.Okung	M.Slauson	S.Pulley	K.Wiggins	J.Barksdale	P.Rivers	M.Gordon		S.McGrath
Oct. 15	at	Oak												

Oct. 22 Den Oct. 29 at NE Nov. 12 at Jax Nov. 19 Buf Nov. 23 at Dal

Dec. 3 Cle Dec. 10 Was Dec. 16 at KC Dec. 24 at NYJ

Dec. 31

DEFENSIVE STARTERS

at Oak

Oak

-			DE	NT	DT	<u>LEO</u>	<u> 0TTO</u>	MIKE	WILL	<u>LCB</u>	<u>RCB</u>	<u>SS</u>	<u>FS</u>	<u>3CB</u>
Sept. 11	at	Den	J.Bosa	B.Mebane	C.Liuget	M.Ingram	K.Emanuel	K.Toomer	J.Brown	C.Hayward	J.Verrett	J.Addae	T.Boston	_
Sept. 17		Mia	J.Bosa	B.Mebane	C.Liuget	M.Ingram	_	H.Pullard	J.Brown	C.Hayward	Tr.Williams	J.Addae	T.Boston	D.King
Sept. 24		KC	J.Bosa	B.Mebane	C.Liuget	M.Ingram	_	N.Harris	J.Brown	C.Hayward	Tr.Williams	J.Addae	T.Boston	D.King
Oct. 1		Phi	J.Bosa	B.Mebane	C.Liuget	M.Ingram	K.Emanuel	K.Toomer	J.Brown	C.Hayward	Tr.Williams	J.Addae	T.Boston	_
Oct. 8	at	NYG	J.Bosa	B.Mebane	C.Liuget	M.Ingram	K.Emanuel	H.Pullard	J.Brown	C.Hayward	Tr.Williams	J.Addae	T.Boston	

Oct. 15 Oct. 22 Den Oct. 29 at NE Nov. 12 at Jax Nov. 19 Buf at Dal Nov. 23 Dec. 3 Cle

Dec. 10 Was Dec. 16 at KC Dec. 24 at NYJ Dec. 31 Oak

TEAM CAPTAINS



TEAM CAPTAINS

Sept. 11 Sept. 17 Sept. 24	at		Joey Bosa, Antonio Gates, Melvin Ingram, Philip Rivers, Mike Windt. Jahleel Addae, Keenan Allen, Melvin Gordon, Drew Kaser, Corey Liuget. Tre Boston, Casey Hayward, Drew Kaser, Derek Watt, Kenny Wiggins.
Oct. 1		Philadelphia:	Antonio Gates*, Melvin Ingram*, Brandon Mebane*, Philip Rivers*, Matt Slauson*.
Oct. 8	at	N.Y. Giants:	Antonio Gates*, Melvin Ingram*, Brandon Mebane*, Russell Okung, Philip Rivers*, Matt Slauson*.
Oct. 15	at	Oakland:	
Oct. 22		Denver:	
Oct. 29	at	New England:	
Nov. 12	at	Jacksonville:	
Nov. 19		Buffalo:	
Nov. 23	at	Dallas:	
Dec. 3		Cleveland:	
Dec. 10		Washington:	
Dec. 16	at	Kansas City:	
Dec. 24	at	N.Y. Jets:	
Dec. 31		Oakland:	

^{*} Prior to Week 4, the team voted to select Gates, Ingram, Mebane, Rivers and Slauson as season-long captains. An honorary captain will be named each game from Week 5 onward.

DEFENSIVE STATISTICS



PASSES DEFENSED (23)

Sept. 11	at	Denver:	(5)
Sept. 17		Miami:	(4)
Sept. 24		Kansas City:	(2)
Oct. 1		Philadelphia:	(7)
Oct. 8	at	N.Y. Giants:	(5)
Oct. 15	at	Oakland:	(0)
Oct. 22		Denver:	(0)
Oct. 29	at	New England:	(0)
Nov. 12	at	Jacksonville:	(0)
Nov. 19		Buffalo:	(0)
Nov. 23	at	Dallas:	(0)
Dec. 3		Cleveland:	(0)
Dec. 10		Washington:	(0)
Dec. 16	at	Kansas City:	(0)
Dec. 24	at	N.Y. Jets:	(0)
Dec. 31		Oakland:	(0)

$\begin{tabular}{ll} T. Boston 1, C. Hayward 1, D. King 1, A. Phillips 1, K. Toomer 1. \end{tabular}$

Tr.Williams 2, K.Emanuel 1, C.Liuget 1.

D.Square 1, K.Toomer 1.

C.Hayward 5, D.King 1, Tr.Williams 1.

C.Liuget 2, J.Addae 1, T.Boston 1, C.Hayward 1.

SEASON TOTALS

Name	No.
Casey Hayward	7
Corey Liuget	3
Trevor Williams	3
Tre Boston	2
Korey Toomer	2
Desmond King	2
Jahleel Addae	1
Kyle Emanuel	1
Adrian Phillips	1
Damion Square	1

SACKS (12-78)

Sept. 11	at	Denver:	(4-38)
Sept. 17		Miami:	(2-5)
Sept. 24		Kansas City:	(5-33)
Oct. 1		Philadelphia:	(1-2)
Oct. 8	at	N.Y. Giants:	(5-42)
Oct. 15	at	Oakland:	(0)
Oct. 22		Denver:	(0)
Oct. 29	at	New England:	(0)
Nov. 12	at	Jacksonville:	(0)
Nov. 19		Buffalo:	(0)
Nov. 23	at	Dallas:	(0)
Dec. 3		Cleveland:	(0)
Dec. 10		Washington:	(0)
Dec. 16	at	Kansas City:	(0)
Dec. 24	at	N.Y. Jets:	(0)
Dec. 31		Oakland:	(0)

J.Bosa 1.5-12, M.Ingram 1.5-16, C.McCain 1-10.

M.Ingram 1-5, C.McCain 1-0.

 $M.Ingram\ 3\text{-}18,\ J.Bosa\ 1\text{-}6,\ C.McCain\ 1\text{-}9.$

D.Philon 1-2.

J.Bosa 2-6, M.Ingram 2-25, D.Philon 1-11.

SEASON TOTALS

Name	No.	Yards
Melvin Ingram	7.5	64.0
Joey Bosa	4.5	24.0
Chris McCain	3.0	19.0
Darius Philon	2.0	13.0



REGULAR-SEASON PLAYER PARTICIPATION



2017 Season	1	2	3	4	5	6	7	8	10	11	12	13	14	15	16	17	Se	ason	Totals
Player	at DEN	MIA	KC	PHI	at NYG at	OAK	DEN	at NE	at JAX	BUF	at DAL	CLE	WAS	at KC	at NYJ	OAK			DNP INA
Addae, Jahleel	SS	SS	SS	SS	SS												5	5	0 0
Allen, Keenan	WR	WR	WR	WR	WR												5	5	0 0
Attaochu, Jeremiah Barksdale, Joe	INA RT	INA RT	INA INA	INA RT	INA RT												0	0 4	0 5 0 1
Benjamin, Travis	SUB	SUB	SUB	SUB	SUB												5	0	0 0
Bosa, Joey	DE	DE	DE	DE	DE												5	5	0 0
Boston, Tre	FS	FS	FS	FS	FS												5	5	0 0
Bowman, Braedon	PS	PS	PS	PS	PS												0	0	0 0
Boyko, Brett	PS	PS	PS	PS	PS												0	0	0 0
Brown, Jatavis Burse, Isaiah	WILL IR	WILL IR	WILL IR	WILL IR	WILL IR												5	5 0	0 0 0 0
Clark, Donavon	İR	İR	İR	İR	İR												Ö	Ö	0 0
Clemens, Kellen	DNP	DNP	DNP	DNP	DNP												Ö	Ö	5 0
Cleveland, Asante	IR	IR	IR	IR	IR												0	0	0 0
Culkin, Sean	SUB	INA	INA	INA	INA												1	0	0 4
Daniels, LeShun Davis, Geremy	- SUB	-	- PS	- PS	PS PS												0	0	0 0 0 0
Davis, Michael	PS	SUB	SUB	SUB	SUB												1 4	0	0 0
Dzubnar, Nick	PS	PS	SUB	INA	SUB													Ö	0 1
Ekeler, Austin	SUB	SUB	SUB	SUB	SUB												2 5	0	0 0
Emanuel, Kyle	OTTO	SUB	SUB	OTTO	OTTO												5	3	0 0
Eulls, Kaleb	IR IR	IR IR	IR IR	IR IR	IR IR												0	0	0 0 0 0
Farrow, Kenneth Feeney, Dan	SUB	SUB	DNP	SUB	SUB												4	0	1 0
Gates, Antonio	TE	SUB	SUB	SUB	SUB												5	ĭ	0 0
Gordon, Melvin	RB	RB	RB	RB	RB												5	5	0 0
Hairston, Chris	SUB	SUB	NF/IL	NF/IL	NF/IL												5 2 5 5 5	0	0 0
Harris, Nigel	SUB	SUB	MIKE	SUB	SUB												5	1	0 0
Hayward, Casey Henry, Hunter	LCB SUB	LCB TE	LCB TE	LCB TE	LCB TE												5	5 4	0 0 0 0
Ingram, Melvin	LEO	LEO	LEO	LEO	LEO												5	5	0 0
Inman, Dontrelle	INA	SUB	SUB	SUB	SUB												4	Õ	0 1
Jenkins, Rayshawn	SUB	INA	SUB	SUB	SUB												4	0	0 1
Jones, Cardale	INA	INA	INA	INA	INA												0	0	0 5
Kaser, Drew	SUB SUB	SUB 3CB	SUB 3CB	SUB SUB	SUB SUB												5 5	0 2	0 0 0 0
King, Desmond Koo, Younghoe	SUB	SUB	SUB	SUB	-												4	0	0 0
Lamp, Forrest	IR	IR	IR	IR	IR												Ö	Ö	0 0
Landrum, Christophe		IR	IR	IR	IR												0	0	0 0
Liuget, Corey	DT	DT	DT	DT	DT												5	5	0 0
Mager, Craig Marz, Tyler	PS -	PS -	PS INA	PS INA	PS INA												0	0	0 0 0 3
McCain, Chris	SUB	SUB	SUB	SUB	SUB												5	Ö	0 0
McCoil, Dexter	INA	SUB	SUB	INA	-												2	0	0 2
McGrath, Sean	INA	SUB	2TE	2TE	2TE												4	3	0 1
Mebane, Brandon	NT In ID	NT	NT	NT	NT												5	5 0	0 0 0 0
Moore, Charmeacheall Novak, Nick	le IR -	IR -	IR -	IR -	IR SUB												1	0	0 0
Okung, Russell	LT	LT	LT	LT	LT												5	5	0 0
Oliver, Branden	SUB	SUB	SUB	SUB	INA												4	0	0 1
Onwualu, James	SUB	SUB	SUB	SUB	SUB												5	0	0 0
Palepoi, Tenny Patton, Andre	SUS PS	SUB PS	SUB PS	SUB PS	SUB PS												4 0	0	0 0 0 0
Perryman, Denzel	IR	IR	IR	IR	IR												0	0	0 0
Phillips, Adrian	SUB	SUB	SUB	SUB	SUB												5	Ö	0 0
Philon, Darius	SUB	SUB	SUB	SUB	SUB												5	0	0 0
Pullard, Hayes	SUB	MIKE	INA	SUB	MIKE												4	2	0 1
Pulley, Spencer Richards. Jeff	C	C PS	C PS	C PS	C PS												5	5 0	0 0 0 0
Richardson, Whitne	v PS	-	-	PS	-												0	0	0 0
Rivers, Philip	_ QB	QB	QB PS	QB	QB												5	5	0 0
Rochell, Isaac	SÙB	PS		PS	PS												1	0	0 0
Schofield, Michael	DNP	SUB	RT	SUB	SUB												4	1	1 0
Scott, Artavis Slauson, Matt	PS LG	PS LG	PS LG	PS LG	PS LG												0 5	0 5	0 0 0 0
Square, Damion	SUB	SUB	SUB	SUB	SUB												5	0	0 0
Tevi, Sam	INA	INA	SUB	SUB	SUB												3	0	0 2
Toomer, Korey	MIKE	SUB	SUB	MIKE	INA												4	2	0 1
Tuerk, Max	SUS	SUS	SUS	SUS	- IR												0	0	$egin{pmatrix} 0 & 0 \ 0 & 1 \end{matrix}$
Verrett, Jason Watt, Derek	RCB FB	INA FB	IR SUB	IR SUB	SUB												1 5	1 2	$\begin{array}{ccc} 0 & 1 \\ 0 & 0 \end{array}$
Wiggins, Kenny	RG	RG	RG	RG	RG												5	5	0 0
Williams, Andre	PS	PS	PS	PS	SUB												0	0	0 0
Williams, Mike	INA SUB	INA RCB	INA RCB	INA RCB	INA RCB												0 5	0 4	0 5 0 0
Williams, Trevor Williams, Tyrell	WR	WR	WR	WR	WR												5	5	0 0
Windt, Mike	SUB	SUB	SUB	SUB	SUB												5	Ő	0 0

STARTERS FOR EACH GAME IN BOLD: DNP — Did Not Play; INA — Inactive; IR — Injured Reserve; NF/IL — Non-Football Illness List; PS — Practice Squad; SUB — Substitute; SUS — Reserve/Suspended; 2TE — Started as Second Tight End; 3CB — Started as Third Cornerback.

SINGLE-GAME HIGHS





INDIVIDUAL

Passing
Longest Scoring Pass —75, P.Rivers to Ty.Williams, Oct. 1 vs. Philadelphia
Longest Non-Scoring Pass — 50, P.Rivers to K.Allen, Oct. 1 vs. Philadelphia
Most Passing Attempts — 44, P.Rivers, Oct. 8 at New York Giants
Most Completions — 31, P.Rivers, Sept. 17 vs. Miami
Most Passing Yards — 347, P.Rivers, Oct. 1 vs. Philadelphia
Most Passing Touchdowns — 3, twice, most recently P.Rivers,
Oct. 8 at New York Giants

<u>Rushing</u>

Longest Scoring Run — 35, A.Ekeler, Oct. 1 vs. Philadelphia Longest Non-Scoring Run — 26, B.Oliver, Sept. 17 vs. Miami Most Rushing Attempts — 20, M.Gordon, Oct. 8 at New York Giants Most Rushing Yards — 105, M.Gordon, Oct. 8 at New York Giants Most Rushing Touchdowns — 1, three times, most recently A.Ekeler, Oct. 1 vs. Philadelphia

Receiving

Most Receptions — 9, K.Allen, Sept. 17 vs. Miami Most Receiving Yards — 138, K.Allen, Oct. 1 vs. Philadelphia Most Receiving Touchdowns — 2, M.Gordon, Oct. 8 at New York Giants

Total Offense

Most Total Yards from Scrimmage — 163, M.Gordon, Oct. 8 at New York Giants Most Touchdowns — 2, M.Gordon, Oct. 8 at New York Giants

Longest Kickoff Return — 25, D.King, Sept. 24 vs. Kansas City Longest Punt Return — 23, T.Benjamin, Sept. 17 vs. Miami Longest Interception Return — 15, T.Boston, Oct. 8 at New York Giants Longest Fumble Return — 11, C.Hayward, Sept. 11 at Denver

Most Interceptions -1, twice, most recently T.Boston, Oct. 8 at New York Giants Most Tackles -15, J.Brown, Sept. 11 at Denver Most Solo Tackles — 13, J.Brown, Sept. 11 at Denver Most Sacks — 3.0, M.Ingram, Sept. 24 vs. Kansas City Most Passes Defensed — 5, C.Hayward, Oct. 1 vs. Philadelphia

TEAM

Most, Offense
First Downs — 24, twice, most recently Sept. 24 vs. Kansas City
Rushing Attempts — 29, Oct. 8 at New York Giants
Rushing Yards — 124, Oct. 8 at New York Giants
Rushing Touchdowns — 1, twice, most recently
Sept. 17 vs. Kansas City

Attempts — 44 Oct. 8 at New York Giants Passing Attempts — 44, Oct. 8 at New York Giants Completions — 31, Sept. 17 vs. Miami Net Passing Yards — 347, Oct. 1 vs. Philadelphia Touchdowns Thrown — 3, twice, most recently Oct. 8 at New York Giants Offensive Plays — 73, Oct. 8 at New York Giants Total Offense — 400, Oct. 1 vs. Philadelphia Time of Possession — 31:45, Oct. 8 at New York Giants

Most, Turnovers
Turnovers — 3, Sept. 24 vs. Kansas City Interceptions Thrown - 3, Sept. 24 vs. Kansas City Fumbles — 2, twice, most recently Oct. 8 at New York Giants Fumbles Lost -1, Oct. 1 vs. Philadelphia

<u>Longest Scoring Drives</u> Plays —13, Sept. 24 vs. Kansas City Yards — 92, Oct. 8 at New York Giants Time — 6:06, Oct. 8 at New York Giants

Shortest Scoring Drives

Plays — 1, twice, most recently Oct. 1 vs. Philadelphia Yards — 11, Oct. 8 at New York Giants Time -0.07, Sept. 11 at Denver

Fewest, Defense

First Downs Allowed — 16, Sept. 24 vs. Kansas City Rushing Attempts Allowed — 25, twice, most recently Oct. 8 at New York Giants Rushing Yards Allowed — 111, Sept. 17 vs. Miami
Passing Attempts Allowed — 21, Sept. 24 vs. Kansas City
Completions Allowed —16, Sept. 24 vs. Kansas City

Net Passing Yards Allowed — 122, Sept. 24 vs. Kansas City
Total Plays Allowed — 51, Sept. 24 vs. Kansas City
Total Yards Allowed — 51, Sept. 24 vs. Kansas City
Total Yards Allowed — 311, Sept. 24 vs. Kansas City

<u>Most, Defense</u>
Takeaways — 2, twice, most recently Oct. 8 at New York Giants Interceptions — 1, twice, most recently Oct. 8 at New York Giants Fumbles Forced — 2, Oct. 8 at New York Giants Fumbles Recovered — 1, twice, most recently

Oct. 2 at New York Giants Oct. 8 at New York Giants

Passes Defensed — 7, Oct. 1 vs. Philadelphia Sacks — 5, twice, most recently Oct. 8 at New York Giants



WEEKLY LEADERS



REGULAR-SEASON WEEKLY LEADERS, LOS ANGELES CHARGERS

			Scoring	Pass Yds.	 Carries 	· Rush Yds.	' Catches	۱ Rec. Yds.	ı Tackles (S	olo) ı Sacks
Sept. 11	at	Denver:	3 tied with	6 P.Rivers	192 M.Gordon	18 M.Gordon	54, 3 tied with	5 Ty.Williams	54 J.Brown	15 (13) 2 tied with 1.5
Sept. 17		Miami:	2 tied with	6 P.Rivers	331 M.Gordon	9 B.Oliver	31¦ K.Allen	9 ! K.Allen	100 ! J.Brown	10 (6) ! 2 tied with 1.0
Sept. 24		Kansas City:	M.Gordon	6 i P.Rivers	237 M.Gordon	17 M.Gordon	79 i 2 tied with	5 i T.Benjamin	105 J.Bosa	9 (4) i M.Ingram 3.0
Oct. 1		Philadelphia:	4 tied with	6 P.Rivers	347 M.Gordon	10 A.Ekeler	35 2 tied with	5 ¦ K.Allen	138 J.Addae	11 (7) D.Philon 1.0
Oct. 8	at	N.Y. Giants:	M.Gordon	L2 P.Rivers	258 i M.Gordon	20 M.Gordon	105 M.Gordon	6 i K.Allen	67 i H.Pullard	9 (7) i 2 tied with 2.0
Oct. 15	at	Oakland:		-	;	-	!	-	-	;
Oct. 22		Denver:		!	!	!	!	!	!	!
Oct. 29	at	New England:		-	!	-	- ;	-		;
Nov. 12	at	Jacksonville:		!	!	!	!	!	!	!
Nov. 19		Buffalo:		i	i	i	i	i	i	i
Nov. 23	at	Dallas:		1	!	1	-	i .	1	1 1
Dec. 3		Cleveland:		i	i	i	i	i	i	i
Dec. 10		Washington:			-	-	;	-	- 1	:
Dec. 16	at	Kansas City:		!	i	i	!	i	i	i
Dec. 24	at	N.Y. Jets:		-	;	-	-	;	-	;
Dec. 31		Oakland:		1	- 1	1	:	- 1	1	1

REGULAR-SEASON WEEKLY LEADERS, OPPONENT

ILLOO		JEAJOIT II		LLADLIS	, or routers	•					
			Scoring	Pass Yds.	∙ Carries	· Rush Yds.	 Catches 	۱ Rec. Yds.	ا Tackles (So	lo) ı Sacks	
Sept. 11	at	Denver:	B.Fowler	12 T.Siemian	219 C.Anderson	20 C.Andersor	n 81 D.Thomas	5 D.Thomas	67 B.Marshall	8 (5) S.Barrett	1.0
Sept. 17		Miami:	C.Parkey	13 J.Cutler	230 ! J.Ajayi	28 J.Ajayi	122! J.Landry	13 ! D.Parker	85 ! M.Hull	10 (7)! W.Hayes	1.0
Sept. 24		Kansas City:	4 tied with	6 A.Smith	155 K.Hunt	17 K.Hunt	172 T.Hill	5 T.Hill	77 T.Mitchell	9 (9) 2 tied with	1.0
Oct. 1		Philadelphia:	J.Elliott	14 C.Wentz	242 L.Blount	16 L.Blount	136 Z.Ertz	5 ¦ Z.Ertz	81 J.Hicks	9 (8) 2 tied with	1.0
Oct. 8	at	N.Y. Giants:	3 tied with	6 • E.Manning	225 i W.Gallman	11 O.Darkwa	69 2 tied with	5 i O.Beckham	97 D.Thompson	n 11 (8) i None	
Oct. 15	at	Oakland:		-	;	;	!	-	1		
Oct. 22		Denver:		!	!	!	!	!	1	!	
Oct. 29	at	New England:		- ;	! I	-	i	-	-	l I	
Nov. 12	at	Jacksonville:		!	!	!	!	!	!	!	
Nov. 19		Buffalo:		i	i	i	i	i	i	i	
Nov. 23	at	Dallas:		- 1	!	!	-	1	1	! !	
Dec. 3		Cleveland:		i	i	i	i	i	i	i	
Dec. 10		Washington:		-	;	-	1	-		;	
Dec. 16	at	Kansas City:		!	!	!	!	!	1	!	
Dec. 24	at	N.Y. Jets:		i	:	-	i	-	-	!	
Dec. 31		Oakland:			!	!	!	!	!	!	



WEEKLY INACTIVES

Sept. 11	at	Denver:
Sept. 17		Miami:
Sept. 24		Kansas City:
Oct. 1		Philadelphia:
Oct. 8	at	N.Y. Giants:
Oct. 15	at	Oakland:
Oct. 22		Denver:
Oct. 29	at	New England:
Nov. 12	at	Jacksonville:
Nov. 19		Buffalo:
Nov. 23	at	Dallas:
Dec. 3		Cleveland:
Dec. 10		Washington:
Dec. 16	at	Kansas City:
Dec. 24	at	N.Y. Jets:
Dec. 31		Oakland:

Jeremiah Attaochu, Dontrelle Inman, Cardale Jones, Dexter McCoil, Sean McGrath, Sam Tevi, Mike Williams. Jeremiah Attaochu, Sean Culkin, Rayshawn Jenkins, Cardale Jones, Sam Tevi, Jason Verrett, Mike Williams. Jeremiah Attaochu, Joe Barksdale, Sean Culkin, Cardale Jones, Tyler Marz, Hayes Pullard, Mike Williams. Jeremiah Attaochu, Sean Culkin, Nick Dzubnar, Cardale Jones, Tyler Marz, Dexter McCoil, Mike Williams. Jeremiah Attaochu, Sean Culkin, Cardale Jones, Tyler Marz, Branden Oliver, Korey Toomer, Mike Williams.

SEASON TOTALS

Name	No.
Jeremiah Attaochu	5
Cardale Jones	5
Mike Williams	5
Sean Culkin	4
Tyler Marz	3
Dexter McCoil	2
Sam Tevi	2
Joe Barksdale	1
Nick Dzubnar	1
Dontrelle Inman	1
Rayshawn Jenkins	1
Sean McGrath	1
Branden Oliver	1
Hayes Pullard	1
Korey Toomer	1
Jason Verrett	1



GAME
BOOK
AT
GIANTS
OCT. 8, 2017

National Football League Game Summary

NFL Copyright © 2017 by The National Football League. All rights reserved. This summary and play-by-play is for the express purpose of assisting media in their coverage of the game; any other use of this material is prohibited without the written permission of the National Football League.

Updated: 10/9/2017

Giants 1 8:53 S.Pulley fumble out of bounds in end zone for a Safety 0 2 Giants 1 2:16 O.Darkwa 23 yd. run (A.Rosas kick) (5-64, 2:19) 0 9 Chargers 2 13:01 M.Gordon 6 yd. pass from P.Rivers (N.Novak kick) (8-77, 4:15) 7 9 Chargers 2 0:06 N.Novak 20 yd. Field Goal (12-49, 2:36) 10 9 Giants 3 6:46 R.Lewis 29 yd. pass from E.Manning (A.Rosas kick) (9-80, 4:10) 10 16 Chargers 3 0:40 H.Henry 25 yd. pass from P.Rivers (N.Novak kick) (12-92, 6:06) 17 16 Giants 4 13:31 O.Beckham 48 yd. pass from E.Manning (pass failed) (5-75, 2:09) 17 22 Chargers 4 4:50 N.Novak 31 yd. Field Goal (11-48, 4:15) 20 22	Date: Sur	day,	10/8/2	017		Lo	os Angeles Charge at MetLife Stadium	n, East Rutherfo	ord,	NJ				t Time: 1:02 I	PM EDT
Reference Triplette, Jeff (42)				•	ries-S5-M		———— Game Da	y weather —						%, Wind: WSV	V 7 mph
Line Judge: Short, Darrey (113) Field Judge: Gautreaux, Greg (80) Side Judge: Brown, Terry (43)							Off	icials ———							
Defense	Lin	e Ju	dge: Sh	nort, Danr	ny (113)		Field Judge: Gau	treaux, Greg (80	0)		=	_			
Defense							Lir	noune ———							
Offense							LII	ieups		_					
WR 13 K. Allen DE 99 J. Bosa WR 87 S. Shepard LDE 90 J. Peirere-Paul			Offon		Angeles Charger	S	Defence				New York Giar	its		Defense	
LT 74 E.Flowers LDT 98 D.Harrison LG 68 M.Slusson DT 94 C.Liuget LG 67 J.Pugh RDT 94 D.Tominison C 73 S.Pulley LEO 54 M.Ingram C 69 B.Jones RDE 72 K.Wynn RG 79 K.Wiggins OTTO 51 K.Emanuel RG 77 J.Jerry SLB 59 D.Kennard RT 72 J.Barksdale MIKE 50 H.Pullard RG 77 J.Jerry SLB 59 D.Kennard TE 86 H.Henry WILL 57 J.Brown TE 85 R.Elison WILB 52 J.Casillas WR 16 Ty.Williams LCB 26 C.Hayward QB 16 E.Manning CB 21 D.Rodgers-Cromartie DB 17 P.Rivers SS 37 J.Addae WR 88 E.Engram SS 21 L.Collins TE 84 S.McGrath FS 33 T.Boston RB 26 O.Darkwa FS 27 D.Thompson RB 28 M.Gordon RCB 24 Tr.Williams WR 15 B.Marshall SUB-82 C.Darkwa FS 27 D.Thompson TE 84 S.McGrath FS 33 T.Boston RB 26 O.Darkwa FS 27 D.Thompson TE 84 S.McGrath FS 33 T.Boston RB 28 D.Kaser, K 9 N.Novak, WR-RR 12 T.Benjamin, WR 15 D.Inman, CB 20 D.King, S 25 R.Jenkins, RB-KR 30 A.Ekeler, S 31 A.Phillips, FB 34 D.Walt, De 40 C.McGain, C6 43 M.Davis, RB 44 A.Williams, LS 44 A.Williams, LS 44 C.McGain, C6 44 M.Davis, RB 44 A.Williams, LS 47 M.Windt, LB 8 N.Dzubara, Old 49 J.Drowalui, Old 58 N.Harris, G 66 D.Feneny, T 69 S.Teut, T7 11 D.Square, G 78 M.Schofield, TE 85 A.Gates, DF 93 D.Philon, DT 95 T.Palepoi Did Not Play Did Not Play OB 10 K.Celemens Not Active OB 7 C.Jones, RB 32 B.Oliver, ILB 56 K.Toomer, T 61 T.Marz, TE 80 S.Culkin, W.R 81 M.Williams, DE 97 J.Attracotu W.R 81 M.Williams, DE 97 J.Attracotu W.R 81 M.Williams, DE 97 J.Attracotu W.R 81 M.Br. S. S. S. S. S. S. S. S. S. S. S. S. S.															
LG 68 M.Slauson DT 94 C.Liuget LG 67 J.Pugh RDT 94 D.Tomilinson C 73 S.Pulley LEO 54 M.Ingram C 69 B.Jones RDE 72 K.Wynn RG 79 K.Wiggins OTTO 51 K.Emanuel RG 77 J.Jerry SLB 59 D.Kennard RT 72 J.Barksdale MIKE 50 H.Pullard RT 68 B.Hart MLB 93 B.Goodson RT 88 H.Henry WILL 57 J.Brown TE 85 R.Ellison WLB 52 J.Casillas S. WIR 16 Ty.Williams LCB 26 C.Hayward QB 10 E.Manning CB 41 D.Rodgers-Cromartie CB 17 P.Rivers SS 37 J.Addale WR 88 E.Engram SS 21 L.Collins TE 84 K.Micrath FS 33 T.Boston RG 26 O.Darkwa FS 27 D.Thompson RB 28 M.Gordon RCB 24 Tr.Williams WR 15 B.Marshall CB 20 J.Jenkins CB 20 J.Jenkins RB 26 O.Darkwa MR 15 S.P. T.D.Thompson RB 28 M.Gordon RCB 24 Tr.Williams WR 15 B.Marshall CB 20 J.Jenkins RB 26 O.Darkwa MR 17 D.Harris, WR 18 R.Lewis, RB 28 M.Gordon RCB 24 Tr.Williams RCB 20 J.Jenkins RB 26 O.Darkwa MR 17 D. Harris, WR 18 R.Lewis, RB 28 M.Gordon RCB 24 Tr.Williams RCB 20 J.Jenkins RB 26 O.Darkwa MR 17 D. Harris, WR 18 R.Lewis, RB 28 M.Gordon RCB 24 Tr.Williams RCB 20 J.Jenkins RCB 26 RCB 25 R.Lenkins, RB-KR 30 A.Beller, S3 J.A. Phillips, RB 34 D.Wallt, DE 40 C.McCain, CB 43 M.Davis, RB 44 A.Williams, LS 47 M.Windt, LB 48 N.Davishar, RCB 24 D.Jenkins										-					
C				J											
RG 79 K.Wiggins							=			_					
RT 72 J.Barksdale				,			=							-	
TE 86 H-Henry WILL S7 J.Brown TE 85 R.Ellison WILB S2 J.Casillas WR 16 Ty-Williams LOB 26 C-Hayward QB 10 E.Manning CB 41 D.Rodgers-Cromartie CB 17 P.Rivers SS 37 J.Addae WR 88 E.Engram SS 21 L.Collins CB 21 L.Collins CB 24 T.Williams SS 24 T.Williams SS 26 D.Darkwa FS 27 D.Thompson CB 20 J.Jenkins CB 24 T.Williams WR 15 D.Iman, CB 20 D.Ring, S 25 R.Jenkins, R.R.K.R. O. A. C. B. S. A. S. A. C. B. S. A. S. A. C. B. S. A. A. C. B. S. A. A. A. A. S. A. A. A. A. S. A. A. A. A. A. A. A. A. A. A. A. A. A.										,					
NR															
QB 17 P, Rivers SS 37 J, Addae RB 26 O, Darkwa FS 27 D, Thompson RB 28 M, Gordon RCB 24 Tr. Williams WR 15 B, Marshall CB 20 J, Jenkins				,											omartio
TE 84 S.McGrath RCB 24 Tr.Williams Substitutions			-				=			_				_	Offiai tie
RB 28 M Gordon RCB 24 Tr. Williams WR 15 B.Marshall CB 20 J.Jenkins Substitutions										_					
P. 8 D.Kaser, K. 9 N.Novak, WR-PR 12 T.Benjamin, WR 15 D.Inman, CB 20 D.King, S. 25 R.Jenkins, RB-KR 30 A.Ekeler, S. 31 A.Phillips, FB 34 D.Watt, DE 40 C.McCain, CB 43 M.Davis, RB 44 A. Williams, LS 47 M.Windt, LB 48 N.Dzubnar, OLB 49 J.Onwualu, OLB 58 N.Harris, G 66 D.Feeney, T 69 S.Tevi, NT 71 D.Square, G 78 M.Schoffeld, TE 85 A.Gates, DE 93 D.Philon, DT 95 T.Palepoi Polid Not Play														•	
OB 10 K.Clemens Not Active Not Active Not Active OB 7 C.Jones, RB 32 B.Oliver, ILB 56 K.Toomer, T 61 T.Marz, TE 80 S.Culkin, W.Richburg, TE 81 M.LaCosse, DT 99 R.Thomas Field Goals (made () & missed) N.Novak (20) (31) 1 2 3 4 OT Total VISITOR: Los Angeles Chargers New York Giants New York Giants 1 8:53 S.Pulley fumble out of bounds in end zone for a Safety Giants 1 8:53 S.Pulley fumble out of bounds in end zone for a Safety OLAGRIGH M. Gordon 6 yd. pass from P.Rivers (N.Novak kick) (8-77, 4:15) Chargers OLAGRIGH M. Grade () B.	D.King, S 40 C.McCa N.Dzubna NT 71 D.S	25 R ain, (r, Ol	(9 N.No R.Jenkin CB 43 M _B 49 J.	ovak, WR- s, RB-KR 1.Davis, R Onwualu, 3 M.Schofi	PR 12 T.Benjamin, 30 A.Ekeler, S 31 A B 44 A.Williams, LS OLB 58 N.Harris, G eld, TE 85 A.Gates,	.Phi 47 6 66	llips, FB 34 D.Watt, DE M.Windt, LB 48 D.Feeney, T 69 S.Tevi, 93 D.Philon, DT 95	RB 22 W.Ga S.Vereen, DI K.Robinson, TE 89 J.Ada	Ilma B 37 LB ! ms,	B.Wing, WR 2 in, CB 24 E.App 7 R.Cockrell, LE 58 C.Grant, T 0 DE 91 A.Moss,	13 O.Beckham, ole, S 29 N.Berh 3 46 C.Munson, 63 C.Wheeler, C DE 95 N.Capi,	WR 17 ne, S 3 LS 51 DL 76 I DT 96	3 A. Z.D∈ D.Flu J.Br	Adams, RB 34 eOssie, LB 57 ker, DE 78 R.G omley	Okwara,
Not Active	OB 10 K.0	lem	ens		,						-				
OB 7 C.Jones, RB 32 B.Oliver, ILB 56 K.Toomer, T 61 T.Marz, TE 80 S.Culkin, WR 81 M.Williams, DE 97 J.Attaochu Field Goals (made () & missed) Field Goals (made () & missed) Field Goals (made () & missed) N.Novak (20) (31) 1 2 3 4 OT Total VISITOR: Los Angeles Chargers 0 10 7 10 0 27 HOME: New York Giants 9 0 7 6 0 22 Scoring Plays Team Otr Time Play Description (Extra Point) (Drive Info) Giants 1 8:53 S.Pulley fumble out of bounds in end zone for a Safety Giants 1 2:16 O.Darkwa 23 yd. run (A.Rosas kick) (5-64, 2:19) Chargers 2 13:01 M.Gordon 6 yd. pass from P.Rivers (N.Novak kick) (8-77, 4:15) Giants 3 6:46 R.Lewis 29 yd. pass from E.Manning (A.Rosas kick) (12-92, 6:06) Giants 4 13:31 O.Beckham 48 yd. pass from E.Manning (pass failed) (5-75, 2:09) Chargers 4 4:50 N.Novak 31 yd. Field Goal (11-48, 4:15)	25 10 111		01.10		NI-t A-ti			25 0 0.0	, -	, , o o iaiapio	NI-4 A-45				
N.Novak (20) (31) Columbia					LB 56 K.Toomer, T	61		W.Richburg,	TE	81 M.LaCosse,	, RB 28 P.Perki	ns, DE	54 (O.Vernon, C 7	0
1							——— Field Goals (m	ade () & miss	ea)						
VISITOR: Los Angeles Chargers 0 10 7 10 0 27	N.Novak				(20) (31))									
HOME: New York Giants 9 0 7 6 0 22								1		2	3	4		OT	Total
Scoring Plays Scoring Plays	VISITOR:		Lo	s Angeles	Chargers			0		10	7	10		0	27
Team Qtr Time Play Description (Extra Point) (Drive Info) Visitor Home Giants 1 8:53 S.Pulley fumble out of bounds in end zone for a Safety 0 2 Giants 1 2:16 O.Darkwa 23 yd. run (A.Rosas kick) (5-64, 2:19) 0 9 Chargers 2 13:01 M.Gordon 6 yd. pass from P.Rivers (N.Novak kick) (8-77, 4:15) 7 9 Chargers 2 0:06 N.Novak 20 yd. Field Goal (12-49, 2:36) 10 9 Giants 3 6:46 R.Lewis 29 yd. pass from E.Manning (A.Rosas kick) (9-80, 4:10) 10 16 Chargers 3 0:40 H.Henry 25 yd. pass from P.Rivers (N.Novak kick) (12-92, 6:06) 17 16 Giants 4 13:31 O.Beckham 48 yd. pass from E.Manning (pass failed) (5-75, 2:09) 17 22 Chargers 4 4:50 N.Novak 31 yd. Field Goal (11-48, 4:15) 20 22	HOME:		Ne	ew York G	iants			9		0	7	6		0	22
Giants 1 8:53 S.Pulley fumble out of bounds in end zone for a Safety 0 2 Giants 1 2:16 O.Darkwa 23 yd. run (A.Rosas kick) (5-64, 2:19) 0 9 Chargers 2 13:01 M.Gordon 6 yd. pass from P.Rivers (N.Novak kick) (8-77, 4:15) 7 9 Chargers 2 0:06 N.Novak 20 yd. Field Goal (12-49, 2:36) 10 9 Giants 3 6:46 R.Lewis 29 yd. pass from E.Manning (A.Rosas kick) (9-80, 4:10) 10 16 Chargers 3 0:40 H.Henry 25 yd. pass from P.Rivers (N.Novak kick) (12-92, 6:06) 17 16 Giants 4 13:31 O.Beckham 48 yd. pass from E.Manning (pass failed) (5-75, 2:09) 17 22 Chargers 4 4:50 N.Novak 31 yd. Field Goal (11-48, 4:15) 20 22							Scori	ing Plays							
Giants 1 8:53 S.Pulley fumble out of bounds in end zone for a Safety 0 2 Giants 1 2:16 O.Darkwa 23 yd. run (A.Rosas kick) (5-64, 2:19) 0 9 Chargers 2 13:01 M.Gordon 6 yd. pass from P.Rivers (N.Novak kick) (8-77, 4:15) 7 9 Chargers 2 0:06 N.Novak 20 yd. Field Goal (12-49, 2:36) 10 9 Giants 3 6:46 R.Lewis 29 yd. pass from E.Manning (A.Rosas kick) (9-80, 4:10) 10 16 Chargers 3 0:40 H.Henry 25 yd. pass from P.Rivers (N.Novak kick) (12-92, 6:06) 17 16 Giants 4 13:31 O.Beckham 48 yd. pass from E.Manning (pass failed) (5-75, 2:09) 17 22 Chargers 4 4:50 N.Novak 31 yd. Field Goal (11-48, 4:15) 20 22	Team		Otr	Time	Play Description	1 (E	xtra Point) (Drive Info	0)						Visitor	Home
Giants 1 2:16 O.Darkwa 23 yd. run (A.Rosas kick) (5-64, 2:19) 0 9 Chargers 2 13:01 M.Gordon 6 yd. pass from P.Rivers (N.Novak kick) (8-77, 4:15) 7 9 Chargers 2 0:06 N.Novak 20 yd. Field Goal (12-49, 2:36) 10 9 Giants 3 6:46 R.Lewis 29 yd. pass from E.Manning (A.Rosas kick) (9-80, 4:10) 10 16 Chargers 3 0:40 H.Henry 25 yd. pass from P.Rivers (N.Novak kick) (12-92, 6:06) 17 16 Giants 4 13:31 O.Beckham 48 yd. pass from E.Manning (pass failed) (5-75, 2:09) 17 22 Chargers 4 4:50 N.Novak 31 yd. Field Goal (11-48, 4:15) 20 22					, ,	`	, ,	•							
Chargers 2 13:01 M.Gordon 6 yd. pass from P.Rivers (N.Novak kick) (8-77, 4:15) 7 9 Chargers 2 0:06 N.Novak 20 yd. Field Goal (12-49, 2:36) 10 9 Giants 3 6:46 R.Lewis 29 yd. pass from E.Manning (A.Rosas kick) (9-80, 4:10) 10 16 Chargers 3 0:40 H.Henry 25 yd. pass from P.Rivers (N.Novak kick) (12-92, 6:06) 17 16 Giants 4 13:31 O.Beckham 48 yd. pass from E.Manning (pass failed) (5-75, 2:09) 17 22 Chargers 4 4:50 N.Novak 31 yd. Field Goal (11-48, 4:15) 20 22					•			•							
Chargers 2 0:06 N.Novak 20 yd. Field Goal (12-49, 2:36) 10 9 Giants 3 6:46 R.Lewis 29 yd. pass from E.Manning (A.Rosas kick) (9-80, 4:10) 10 16 Chargers 3 0:40 H.Henry 25 yd. pass from P.Rivers (N.Novak kick) (12-92, 6:06) 17 16 Giants 4 13:31 O.Beckham 48 yd. pass from E.Manning (pass failed) (5-75, 2:09) 17 22 Chargers 4 4:50 N.Novak 31 yd. Field Goal (11-48, 4:15) 20 22					-				5)						
Giants 3 6:46 R.Lewis 29 yd. pass from E.Manning (A.Rosas kick) (9-80, 4:10) 10 16 Chargers 3 0:40 H.Henry 25 yd. pass from P.Rivers (N.Novak kick) (12-92, 6:06) 17 16 Giants 4 13:31 O.Beckham 48 yd. pass from E.Manning (pass failed) (5-75, 2:09) 17 22 Chargers 4 4:50 N.Novak 31 yd. Field Goal (11-48, 4:15) 20 22	•				= :			(ioic) (0-77, 4.10	•)						
Chargers 3 0:40 H.Henry 25 yd. pass from P.Rivers (N.Novak kick) (12-92, 6:06) 17 16 Giants 4 13:31 O.Beckham 48 yd. pass from E.Manning (pass failed) (5-75, 2:09) 17 22 Chargers 4 4:50 N.Novak 31 yd. Field Goal (11-48, 4:15) 20 22	•				-			kick) (9-20 1.1	0)						
Giants 4 13:31 O.Beckham 48 yd. pass from E.Manning (pass failed) (5-75, 2:09) 17 22 Chargers 4 4:50 N.Novak 31 yd. Field Goal (11-48, 4:15) 20 22					- ·		-								
Chargers 4 4:50 N.Novak 31 yd. Field Goal (11-48, 4:15) 20 22	•)					
			_		-	-	= :		,	,					
Chargers 4 2:58 M.Gordon 10 yd. pass from P.Rivers (N.Novak kick) (3-11, 0:48) 27 22	Chargers				-			kick) (3-11, 0:4	18)					27	22

National Football League Game Summary

NFL Copyright © 2017 by The National Football League. All rights reserved. This summary and play-by-play is for the express purpose of assisting media in their coverage of the game; any other use of this material is prohibited without the written permission of the National Football League.

Updated: 10/9/2017

Paid Attendance: 77,373 Time: 3:26

Final Individual Statistics

Moderior Moderior		Los A	ngele	s Cha	rgers							Ne	oY w	k Gia	ints			
Power	RUSHING			ATT	YDS	AVG	LG	TD	RUSH	IING				ATT	YDS	AVG	LG	TD
Property color	M.Gordon			20	105	5.3	16	0	O.Darl	kwa				8	69	8.6	23	1
Page	T.Benjamin			1	14	14.0	14	0	W.Gal	lman				11	57	5.2	15	0
PASSING AT VM VM S VM M M M CM VM M	P.Rivers			4	5	1.3	8	0						5	18	3.6	5	0
PARSING							2	0	O.Becl	kham								0
Part	Total			29	124	4.3	16	0	Total					25	152	6.1	23	1
Triale 4	PASSING	ATT	CMP	YDS	SK/YD	TD LO	3 IN	RT	PASS	ING		ATT	CMP	YDS	SK/YD	TD L	G IN	RT
Mathematical North	P.Rivers	44	21	258	0/0	3 2!	5 1	79.5	E.Man	ning		36	21	225	5/42	2 4	8 1	83.7
Modification Mo	Total	44	21	258	0/0	3 2	5 1	79.5	Total			36	21	225	5/42	2 4	18 1	83.7
KAIRING 12 44 67 14.8 18 0 Weellery 5 5 25 25 6.8 10 0 10	PASS RECEIVING		TAR	REC	YDS	AVG	LG	TD	PASS	RECE	IVING		TAR	REC	YDS	AVG	LG	TD
Henry Record R	M.Gordon		8	6	58	9.7	22	2	O.Becl	kham			8	5	97	19.4	48	1
A Calcio	K.Allen		12	4	67	16.8	18	0	W.Gal	lman			5	5	25	5.0	8	0
A General Heat	H.Henry		8	3	42	14.0	25	1	S.Vere	en			5	4	27	6.8	10	0
Tring the triangle of the triangle of the triangle of the triangle of the triangle of the triangle of the triangle of the triangle of the triangle of the triangle of the triangle of triangle of the triangle of triangle of the triangle of triangl	A.Ekeler		6	3	28	9.3	14	0	B.Mars	shall			3	2	15	7.5	12	0
THE PROPERTY FOR THE	A.Gates		3	2	23	11.5	12	0	R.Lew	is			2	1	29	29.0	29	1
Note	=		3	2	18	9.0		0					1	1	11		11	0
Total	Ty.Williams		2	1	22	22.0	22	0						1		9.0	9	0
Total Tot														1				0
Total No																		
No									_	ram								
Tuboston Tuboston Tubos			42				25	3					36				48	2
PUNTING NO YDS AVG NET TB 150 150 PUNTING NO YDS AVG NET TB VBO LG PUNTING NO YDS AVG NET TB INO LG NET TB INO LG NET TB NBO NBO NBO NBC NET TB NBO NBO NBC NBC <td></td> <td></td> <td></td> <td></td> <td></td> <td></td> <td></td> <td></td> <td></td> <td></td> <td></td> <td></td> <td></td> <td></td> <td></td> <td></td> <td></td> <td></td>																		
PUNTING										mpson	l							
D.Kaser	rotai			ı	15	15.0	15	Ü	rotai					ı	Ü	0.0	0	Ü
PUNT RETURNS		NO				TB	IN20					NO				TB	IN20	
PUNT RETURNS NO		6								g							4	
Thenjamin	Total	6	333	55.5	45.8	1	1	68	Total			8	353	44.1	37.3	1	4	55
Touchback 1	-		NO		AVG			TD			JRNS					FC		TD
TOUCHBACK 1 0 0.0 0 0 0 0 0 0 0 0 0 0 0 0 0 0 0 0	=																	
Total									_		_							
NO YDS AVG FC LG TD									_	CHBAC	K]							
D.King 2 37 18.5 0 22 0 0. 0. 0. 0. 0.																		
TOUCHBACK 2	-										ETURNS							
Total	· ·																	
Total 2 37 18.5 0 22 0 Total 1 0 0.0 0 0 0 0 0 0 0 0 0 0 0 0 0 0 0 0	[TOUCHBACK]		2	U	0.0	U	U	U										
Total 2 37 18.5 0 22 0 Total 6 124 20.7 0 30 0 Los Angeles Chargers FUMBLES FUMBLES FUM BLES FUM BLES FUM BLES FUM BLES FUM BLES FUM BLES 1 0 0 0 0 0 0 0 1 0 0 0 0 0 0 1 0 0 1 0 0 0 0 0 0 0 1 0 0 0 0 0 0 0 1 0											ν1							
FUMBLES FUM LOST OWN-REC YDS TD FORCED OPP-REC YDS TD OUT-BDS P.Rivers 1 0 0 0 0 0 0 0 1 S.Pulley 1 0 0 0 -7 0 0 0 0 1 M.Ingram 0 0 0 0 0 1 1 0 0 0 J.Bosa 0 0 0 0 0 1 0 0 0 0 Total 2 0 0 -7 0 2 1 0 0 0 2 New York Giants FUM LOST OWN-REC YDS TD FORCED OPP-REC YDS TD OUT-BDS E.Manning 2 1 1 0 0 0 0 0 0 0 0 0 0 0 0	Total		2	37	18.5	0	22	0	_	TIDAC	N)							
FUMBLES FUM LOST OWN-REC YDS TD FORCED OPP-REC YDS TD OUT-BDS P.Rivers 1 0 0 0 0 0 0 0 1 S.Pulley 1 0 0 0 -7 0 0 0 0 1 M.Ingram 0 0 0 0 0 1 1 0 0 0 J.Bosa 0 0 0 0 0 1 0 0 0 0 Total 2 0 0 -7 0 2 1 0 0 0 2 New York Giants FUM LOST OWN-REC YDS TD FORCED OPP-REC YDS TD OUT-BDS E.Manning 2 1 1 0 0 0 0 0 0 0 0 0 0 0 0	Los Angeles	s Charge	ers															
S.Pulley 1 0 0 -7 0 0 0 0 1 M.Ingram 0 0 0 0 0 1 1 0 0 0 J.Bosa 0 0 0 0 0 1 0 0 0 0 Total 2 0 0 -7 0 2 1 0 0 0 0 2 New York Giants FUMBLES FUM LOST OWN-REC YDS TD FORCED OPP-REC YDS TD OUT-BDS E.Manning 2 1 1 0 0 0 0 0 0 0 B.Goodson 0 0 0 0 0 0 0 0 0 0 0	FUMBLES				FUM	LOST	OV	VN-REC	YDS	TD	FORCED	OPP	-REC	YDS	TD	OUT-I	BDS	
M.Ingram 0 0 0 0 1 1 0 0 0 J.Bosa 0 0 0 0 1 0 0 0 0 Total 2 0 0 -7 0 2 1 0 0 0 2 New York Giants FUM LOST OWN-REC YDS TD FORCED OPP-REC YDS TD OUT-BDS E.Manning 2 1 1 0	P.Rivers				1	0		0	0	0	0		0	0	0		1	
J.Bosa 0 <td>S.Pulley</td> <td></td> <td></td> <td></td> <td>1</td> <td>0</td> <td></td> <td>0</td> <td>-7</td> <td>0</td> <td>0</td> <td></td> <td>0</td> <td>0</td> <td>0</td> <td></td> <td>1</td> <td></td>	S.Pulley				1	0		0	-7	0	0		0	0	0		1	
Total 2 0 0 -7 0 2 1 0 0 2 New York Giants FUMBLES FUM LOST OWN-REC YDS TD FORCED OPP-REC YDS TD OUT-BDS E.Manning 2 1 1 0 0 0 0 0 0 0 B.Goodson 0 0 0 0 0 0 0 0 0	M.Ingram				0	0		0	0	0	1		1	0	0		0	
New York Giants FUMBLES FUM LOST OWN-REC YDS TD FORCED OPP-REC YDS TD OUT-BDS E.Manning 2 1 1 0 0 0 0 0 0 0 0 0 0 0 0 0 0 0 0 0	J.Bosa				0	0		0		0	1		0	0	0		0	
FUMBLES FUM LOST OWN-REC YDS TD FORCED OPP-REC YDS TD OUT-BDS E.Manning 2 1 1 0 0 0 0 0 0 0 B.Goodson 0 0 0 0 0 0 0 0 0 0	Total				2	0		0	-7	0	2		1	0	0		2	
E.Manning 2 1 1 0 0 0 0 0 0 0 0 0 0 0 B.Goodson 0 0 0 0 0 1 0 0 0	New York G	Siants																
B.Goodson 0 0 0 0 1 0 0 0	FUMBLES				FUM	LOST	OV	VN-REC	YDS	TD	FORCED	OPP	-REC	YDS	TD	OUT-I	BDS	
	E.Manning				2	1		1	0	0	0		0	0	0		0	
Total 2 1 1 0 0 1 0 0 0	B.Goodson				0	0		0	0	0	1		0	0	0		0	
	Total				2	1		1	0	0	1		0	0	0		0	

Final Team Statistics

	Visitor Chargers	Home Giants
TOTAL FIRST DOWNS	21	18
By Rushing	7	9
By Passing	12	8
By Penalty	2	1
THIRD DOWN EFFICIENCY	8-18-44%	5-15-33%
FOURTH DOWN EFFICIENCY	0-0-0%	0-1-0%
TOTAL NET YARDS	382	335
Total Offensive Plays (inc. times thrown passing)	73	66
Average gain per offensive play	5.2	5.1
NET YARDS RUSHING	124	152
Total Rushing Plays	29	25
Average gain per rushing play	4.3	6.1
Tackles for a loss-number and yards	2-3	2-4
NET YARDS PASSING	258	183
Times thrown - yards lost attempting to pass	0-0	5-42
Gross yards passing	258	225
PASS ATTEMPTS-COMPLETIONS-HAD INTERCEPTED	44-21-1	36-21-1
Avg gain per pass play (inc.# thrown passing)	5.9	4.5
KICKOFFS Number-In End Zone-Touchbacks	7-4-1	4-2-2
PUNTS Number and Average	6-55.5	8-44.1
Had Blocked	0	0
FGs - PATs Had Blocked	0-0	0-0
Net Punting Average	45.8	37.3
TOTAL RETURN YARDAGE (Not Including Kickoffs)	50	38
No. and Yards Punt Returns	3-35	3-38
No. and Yards Kickoff Returns	2-37	6-124
No. and Yards Interception Returns	1-15	1-0
PENALTIES Number and Yards	11-87	10-67
FUMBLES Number and Lost	2-0	2-1
TOUCHDOWNS	3	3
Rushing	0	1
Passing	3	2
EXTRA POINTS Made-Attempts	3-3	2-3
Kicking Made-Attempts	3-3	2-2
Passing Made-Attempts	0-0	0-1
FIELD GOALS Made-Attempts	2-2	0-0
RED ZONE EFFICIENCY	2-5-40%	0-0-0%
GOAL TO GO EFFICIENCY	1-3-33%	0-0-0%
SAFETIES	0	1
FINAL SCORE	27	22
TIME OF POSSESSION	31:45	28:15

Los Angeles Chargers vs New York Giants 10/8/2017 at MetLife Stadium

Ball Possession And Drive Chart

#	Time Recd	Time Lost		How Ball Obtained	Drive Began	# Play	Yds Gain	Yds Pen	Net Yds	1st Down	Last Scrm	How Given Up	
1	15:00	13:33	1:27	Kickoff	LAC 25	3	7	0	7	0	LAC 32	Punt	
2	9:43	8:53	0:50	Punt	LAC 4	3	-4	0	-4	0	LAC 7	Fumble, Safety	
3	6:32	4:35	1:57	Punt	LAC 10	3	9	0	9	0	LAC 19	Punt	
4	2:16	13:01	4:15	Kickoff	LAC 23	8	62	15	77	5	* NYG 6	Touchdown	
5	10:37	9:33	1:04	Punt	LAC 12	3	-2	0	-2	0	LAC 10	Punt	
6	7:57	6:52	1:05	Punt	LAC 3	3	0	0	0	0	LAC 3	Punt	
7	5:49	4:17	1:32	Punt	LAC 20	3	23	-16	7	0	LAC 27	Punt	
8	2:42	0:06	2:36	Punt	LAC 49	12	47	2	49	3	* NYG 2	Field Goal	
9	13:35	10:56	2:39	Punt	NYG 49	5	40	-5	35	2	* NYG 14	Interception	
)	6:46	0:40	6:06	Kickoff	LAC 8	12	105	-13	92	5	NYG 25	Touchdown	
1	13:31	11:00	2:31	Kickoff	LAC 25	4	27	-20	7	2	LAC 32	Punt	
2	9:05	4:50	4:15	Punt	LAC 39	11	53	-5	48	3	* NYG 13	Field Goal	
3	3:46	2:58	0:48	Fumble	NYG 11	3	11	0	11	1	* NYG 10	Touchdown	
4	0:40	0:00	0:40	Interception	LAC 48	2	-3	0	-3	0	LAC 46	End of Game	
				(406) Aver	age LAC 29								
Νe	ew York	Giants											
#	Time Recd	Time Lost		How Ball Obtained	Drive Began	# Play	Yds Gain	Yds Pen	Net Yds	1st Down	Last Scrm	How Given Up	
1	13:33	9:43	3:50	Punt	NYG 21	7	20	0	20	2	NYG 41	Punt	
2	8:53	6:32	2:21	Kickoff	NYG 37	5	16	0	16	1	LAC 47	Punt	
3	4:35	2:16	2:19	Punt	NYG 36	5	64	0	64	3	LAC 23	Touchdown	
4	13:01	10:37	2:24	Kickoff	NYG 16	4	21	10	31	2	NYG 47	Punt	
5	9:33	7:57	1:36	Punt	NYG 45	6	17	0	17	1	LAC 38	Punt	
6	6:52	5:49	1:03	Punt	LAC 39	3	8	-5	3	0	LAC 36	Punt	
7	4:17	2:42	1:35	Punt	NYG 19	3	10	-5	5	0	NYG 24	Punt	
8	0:06	0:00	0:06	Kickoff		0	0	0	0	0		End of Half	
9	15:00	13:35	1:25	Kickoff	NYG 23	3	-8	0	-8	0	NYG 15	Punt	
)	10:56	6:46	4:10	Interception	NYG 20	9	90	-10	80	4	LAC 29	Touchdown	
1	0:40	13:31		Kickoff	NYG 25	5	75	0	75	3	LAC 48	Touchdown	
2	11:00	9:05	1:55	Punt	NYG 20	3	-7	0	-7	0	NYG 13	Punt	
3	4:50	3:46		Kickoff	NYG 20	3	-9	0	-9	0	NYG 23	Fumble	
4	2:58	0:40	2:18	Kickoff	NYG 24	10	38	-10	28	2	LAC 48	Interception	
				(367) Aver	age NYG 28								
ir	nside opp	oonent's	20										
ne	of Poss	ession b	y Quar	ter				1s	t	2nd	3rd	4th OT	Tot
			Charger					6:30		8:16			31:

8:30

Chargers: 4 - LAC 20

6:44

6:15

6:46

Giants: 6 - NYG 24

28:15

Kickoff Drive No.-Start Average

New York Giants

Home

Final Defensive Statistics

Los Angeles Chargers			R	egular	Defens	ive Pla	ays					S	pecial ⁻	Team	ıs			Misc		
	TKL	AST	COMB	SK	/ YDS	TFL	Q	IN	PD	FF	FR	TKL	AST	FF	FR	BL	TKL	AST	FF	FR
H.Pullard	7	1	8	0	0	0	0	0	0	0	0	0	0	0	0	0	0	0	0	0
J.Addae	4	4	8	0	0	1	0	0	1	0	0	0	0	0	0	0	0	0	0	0
A.Phillips	7	0	7	0	0	0	0	0	0	0	0	1	0	0	0	0	0	0	0	0
M.Ingram	4	2	6	2	25	2	2	0	0	1	1	0	0	0	0	0	0	0	0	0
J.Bosa	2	4	6	2	6	1	3	0	0	1	0	0	0	0	0	0	0	0	0	0
J.Brown	5	0	5	0	0	0	0	0	0	0	0	0	0	0	0	0	0	0	0	0
T.Boston	4	1	5	0	0	0	0	1	1	0	0	0	0	0	0	0	0	0	0	0
D.Philon	3	2	5	1	11	2	1	0	0	0	0	0	0	0	0	0	0	0	0	0
C.Hayward	3	0	3	0	0	0	0	0	1	0	0	0	0	0	0	0	0	0	0	0
Tr.Williams	3	0	3	0	0	0	0	0	0	0	0	1	0	0	0	0	0	0	0	0
B.Mebane	2	1	3	0	0	1	0	0	0	0	0	0	0	0	0	0	0	0	0	0
K.Emanuel	1	2	3	0	0	0	0	0	0	0	0	0	0	0	0	0	0	0	0	0
C.Liuget	1	1	2	0	0	0	0	0	2	0	0	0	0	0	0	0	0	0	0	0
D.Square	1	1	2	0	0	0	0	0	0	0	0	0	0	0	0	0	0	0	0	0
D.King	1	1	2	0	0	0	0	0	0	0	0	0	0	0	0	0	0	0	0	0
C.McCain	1	0	1	0	0	0	0	0	0	0	0	0	0	0	0	0	0	0	0	0
N.Dzubnar	0	0	0	0	0	0	0	0	0	0	0	2	2	0	0	0	0	0	0	0
M.Davis	0	0	0	0	0	0	0	0	0	0	0	2	0	0	0	0	0	0	0	0
N.Harris	0	0	0	0	0	0	0	0	0	0	0	2	0	0	0	0	0	0	0	0
R.Jenkins	0	0	0	0	0	0	0	0	0	0	0	1	1	0	0	0	0	0	0	0
A.Ekeler	0	0	0	0	0	0	0	0	0	0	0	0	1	0	0	0	0	0	0	0
D.Watt	0	0	0	0	0	0	0	0	0	0	0	0	1	0	0	0	0	0	0	0
Total	49	20	69	5	42	7	6	1	5	2	1	9	5	0	0	0	0	0	0	0

TKL = Tackle AST = Assist COMB = Combined QH=QB Hit IN = Interception PD = Pass Defense FF = Forced Fumble FR = Fumble Recovery

New York Giants			R	egular	Defensi	ive Pla	ays					S	pecial	Team	ıs			Misc		
	TKL	AST	COMB	SK	/ YDS	TFL (QH	IN	PD	FF	FR	TKL	AST	FF	FR	BL	TKL	AST	FF	FR
D.Thompson	8	3	11	0	0	0	1	1	2	0	0	0	0	0	0	0	0	0	0	0
L.Collins	8	0	8	0	0	0	1	0	0	0	0	0	0	0	0	0	0	0	0	0
B.Goodson	5	3	8	0	0	1	0	0	0	1	0	0	0	0	0	0	0	0	0	0
E.Apple	5	0	5	0	0	0	0	0	0	0	0	0	0	0	0	0	0	0	0	0
D.Harrison	4	1	5	0	0	1	0	0	0	0	0	0	0	0	0	0	0	0	0	0
J.Pierre-Paul	4	0	4	0	0	0	1	0	0	0	0	0	0	0	0	0	0	0	0	0
J.Jenkins	3	1	4	0	0	0	0	0	1	0	0	0	0	0	0	0	0	0	0	0
D.Rodgers-Cromartie	2	2	4	0	0	0	0	0	0	0	0	0	0	0	0	0	0	0	0	0
K.Wynn	1	2	3	0	0	0	0	0	0	0	0	1	0	0	0	0	0	0	0	0
R.Cockrell	1	1	2	0	0	0	0	0	0	0	0	0	0	0	0	0	0	0	0	0
D.Tomlinson	0	2	2	0	0	0	0	0	0	0	0	0	0	0	0	0	0	0	0	0
K.Robinson	0	2	2	0	0	0	0	0	0	0	0	0	0	0	0	0	0	0	0	0
J.Bromley	1	0	1	0	0	0	2	0	0	0	0	0	0	0	0	0	0	0	0	0
J.Casillas	1	0	1	0	0	0	0	0	1	0	0	0	0	0	0	0	0	0	0	0
D.Kennard	1	0	1	0	0	0	0	0	0	0	0	0	0	0	0	0	0	0	0	0
R.Okwara	0	1	1	0	0	0	1	0	0	0	0	0	0	0	0	0	0	0	0	0
A.Moss	0	0	0	0	0	0	0	0	1	0	0	0	0	0	0	0	0	0	0	0
J.Adams	0	0	0	0	0	0	0	0	0	0	0	2	0	0	0	0	0	0	0	0
R.Lewis	0	0	0	0	0	0	0	0	0	0	0	1	0	0	0	0	0	0	0	0
N.Capi	0	0	0	0	0	0	0	0	0	0	0	1	0	0	0	0	0	0	0	0
C.Munson	0	0	0	0	0	0	0	0	0	0	0	0	2	0	0	0	0	0	0	0
D.Fluker	0	0	0	0	0	0	0	0	0	0	0	0	0	0	0	0	1	0	0	0
S.Vereen	0	0	0	0	0	0	0	0	0	0	0	0	0	0	0	0	1	0	0	0
E.Manning	0	0	0	0	0	0	0	0	0	0	0	0	0	0	0	0	0	0	0	1
Total	44	18	62	0	0	2	6	1	5	1	0	5	2	0	0	0	2	0	0	1

* 11°1ŧ C

						Fir	st	Ha	alf :	Sυ	ımr	na	ary									
		PE	RIOD S	CORES									TIME	OF POS	SSESS	ION						
Chargers				10 = 10	0				harge	rs				14:46								
Giants			9	0 = 9					Siants	_	.,			15:14								
Team	Qtr	Time	Play D	scrint	ion (Ext	ra Poi	nt) (Plays –								١	/isitc	ır H	lome
Giants	1		-	-							otv								,		0	
Giants	1		-		e out of b d. run (A						ыу										0	2 9
Chargers	2			-	. pass fro					-	8-77. 4	4:15)	1								7	9
Chargers	2			_	. Field Go				· care rea	o., (0	,									0	9
														Los Ang	roloc (Chargor			No	w Vor	k Giar	ntc
TOTAL FIRST	r downs													LUS AII	jeles (_	s 8		INC	w ioi	K Giai	9
First Do	wns Rushir	ng-Passir	ng-by P	enalty												4 - 3 -	1				5 - 3	- 1
THIRD DOWN	N EFFICIEN	NCY		-											3	-10-309	%			2	2-8-25	5%
TOTAL NET	YARDS															14	.9				1	56
Total Of	fensive Pla	ys														3	7					33
NET YARDS	RUSHING															6	0				1	00
NET YARDS	PASSING															8	9					56
	ards Passii	•															9					62
	rown-yards															0-	-					2-6
Pass Attempt			ad Inter	cepted											2	22 - 9 -	-				7 - 8	-
Punts-Number		-														5 - 5	-				6 - 40	
Penalties-Nu																4 - 3					6 -	_
Fumbles-Nun		Lost														2 -	-					- 0
Red Zone Eff	-															1-2-509					0-0-0	
Average Driv	e Start															LAC 1	8 				NYG	
		Los	Angele	s Char	gers										Ne	w York	Giant	S				
RUSHING				ATT	YDS	AVG	i	LG	TD	R	USHII	NG					ATT	YDS	AV	G	LG	TD
M.Gordon				11	52	4.7	'	15	0	0).Darkv	va					6	58	9.	.7	23	1
P.Rivers				2	8	4.0)	8	0		V.Gallm						6	29	4.	.8	14	0
A.Ekeler				2	0	0.0)	2	0		.Beckh						1	8	8.		8	0
.				4-				45	•		.Veree	n					1	5	5.		5	0
Total				15	60	4.0)	15	0	10	otal						14	100	7.	·I	23	1
PASSING		ATT	CMP	YDS	SK/YD	TD		IN	RT		ASSIN				ATT	CMP	YDS	SK/YD			IN	RT
P.Rivers		22	9	89	0/0	1	22	0	68.2		.Manni	ng			17	8	62	2/6		13	0	56.5
Total		22	9	89	0/0	1	22	0	68.2	T	otal				17	8	62	2/6	0	13	0	56.5
PASS RECEI	VING		TAR	REC	YDS	AVG	;	LG	TD	Р	ASS R	ECE	IVING	;		TAR	REC	YDS	AV	G	LG	TD
M.Gordon			4	3	21	7.0)	8	1	V	V.Gallm	nan				3	3	22	7.	.3	8	0
T.Benjamin			3	2	18	9.0)	12	0	В	.Marsh	all				3	2	15	7.	.5	12	0
H.Henry			4	2	17	8.5)	11	0	0	.Beckh	nam				3	1	13	13.	.0	13	0
Ty.Williams			2	1	22	22.0)	22	0		.Shepa					2	1	9	9.	.0	9	0
A.Gates			1	1	11	11.0)	11	0).Darkv					3	1	3	3.		3	0
K.Allen			4	0	0	0.0		0	0		Ellisor					1	0	0	0.		0	0
A.Ekeler			3	0	0	0.0)	0	0		.Engra					1	0	0	0. 0.		0	0
Total			21	9	89	9.9)	22	1		otal					1 17	0 8	62	7.		0 13	0
Los Angeles	Chargers				Regu	ılar De	efens	sive P	lays					Spe	cial	Teams			ſ	Misc		
		TK	L AS	r con	MB S	SK /	YDS	TFL	Q	IN	PD	FF	FR	TKL	AST	FF	FR	BL TI	(L /	AST	FF	FR
H.Pullard				1	5	0	C			0	0	0	0	0		0 0	0	0	0	0	0	0
J.Bosa			2	3	5	2	6	, 1	1 2	0	0	1	0	0		0 0	0	0	0	0	0	0
J.Addae			1	4	5	0	C) (0 0	0	1	0	0	0		0 0	0	О	0	0	0	0
A.Phillips																						
A.FIIIIIIps			4	0	4	0	C) (0 0	0	0	0	0	1		0 0	0	0	0	0	0	0

Los Angeles Chargers vs New York Giants 10/8/2017 at MetLife Stadium

First Half Summary

New York Giants			R	egular	Defens	ive Pla	ays					S	Special [*]	Team	าร			Misc		
	TKL	AST	COMB	SK	/ YDS	TFL	QH	IN	PD	FF	FR	TKL	AST	FF	FR	BL	TKL	AST	FF	FR
D.Thompson	4	1	5	0	0	0	0	0	0	0	0	0	0	0	0	0	0	0	0	0
L.Collins	4	0	4	0	0	0	0	0	0	0	0	0	0	0	0	0	0	0	0	0
D.Harrison	3	1	4	0	0	1	0	0	0	0	0	0	0	0	0	0	0	0	0	0
B.Goodson	2	2	4	0	0	0	0	0	0	1	0	0	0	0	0	0	0	0	0	0
Total	13	4	17	0	0	1	0	0	0	1	0	0	0	0	0	0	0	0	0	0

First Quarter Play By Play 10/8/2017

NYG wins the coin toss and elects to defer. LAC elects to Receive, and NYG elects to defend the south goal.

A.Rosas kicks 65 yards from NYG 35 to end zone, Touchback.

Loc	Angeles	Chargers	at 15.00
1.08	Angeles	Unargers	at 15:00

1-10-LAC 25	(15:00) M.Gordon left guard to LAC 28 for 3 yards (D.Rodgers-Cromartie, B.Goodson).
2-7-LAC 28	(14:22) (Shotgun) M.Gordon right tackle to LAC 32 for 4 yards (B.Goodson).
3-3-LAC 32	(13:46) (Shotgun) P.Rivers pass incomplete short right to H.Henry (J.Casillas).

4-3-LAC 32 (13:41) D.Kaser punts 47 yards to NYG 21, Center-M.Windt, fair catch by D.Harris.

New York Giants at 13:33

1-10-NYG 21	(13:33) O Darkwa ur	the middle to NYG 25 for 4	yards (C.Liuget, B.Mebane).

(12:27) (No Huddle, Shotgun) E.Manning pass short middle to B.Marshall to NYG 31 for 3 yards (J.Brown, J.Addae). 3-3-NYG 28

P1

R2

R3

P4

R5

R6

Ρ1

X2

1-10-NYG 31 (11:48) (No Huddle, Shotgun) O.Darkwa left guard to NYG 42 for 11 yards (H.Pullard, T.Boston).

1-10-NYG 42 (11:11) (No Huddle) O.Darkwa up the middle to NYG 42 for no gain (M.Ingram, J.Addae).

2-10-NYG 42 (10:40) (No Huddle, Shotgun) E.Manning pass incomplete short middle to R.Ellison (J.Addae).

3-10-NYG 42 (10:35) (No Huddle, Shotgun) E.Manning sacked at NYG 41 for -1 yards (J.Bosa).

4-11-NYG 41 (9:56) B.Wing punts 55 yards to LAC 4, Center-Z.DeOssie, downed by NYG-D.Harris.

Los Angeles Chargers at 9:43

1-10-LAC 4	(9:43) M.Gordon up the middle to LAC 7 for 3 yards (D.Harrison, K.Wynn).	

2-7-LAC 7 (9:03) (Shotgun) P.Rivers pass incomplete short right to M.Gordon.

3-7-LAC 7 (8:58) (Shotgun) P.Rivers Aborted. S.Pulley FUMBLES at LAC 1, ball out of bounds in End Zone, SAFETY.

LAC 0 NYG 2, Safety, 6:07 elapsed

D.Kaser kicks 73 yards from LAC 20 to NYG 7. D.Harris pushed ob at NYG 37 for 30 yards (N.Dzubnar, A.Ekeler).

New York Giants at 8:53, (1st play from scrimmage 8:45)

1-10-NYG 37	:45) E.Manning pass short middle to S.Shepard to NYG 46 for 9 yards (T.Bostor	1).

2-1-NYG 46 (8:18) (No Huddle, Shotgun) W.Gallman left guard to LAC 49 for 5 yards (A.Phillips).

1-10-LAC 49 (7:48) (No Huddle, Shotgun) E.Manning pass short right to W.Gallman to LAC 42 for 7 yards (A.Phillips, J.Addae).

2-3-LAC 42 (7:15) (No Huddle, Shotgun) E.Manning pass incomplete deep right to O.Beckham.

3-3-LAC 42 (7:10) (No Huddle, Shotgun) E.Manning sacked at LAC 47 for -5 yards (J.Bosa). FUMBLES (J.Bosa), and recovers at LAC 47. E.Manning to

LAC 47 for no gain (D.Philon).

4-8-LAC 47 (6:38) B.Wing punts 37 yards to LAC 10, Center-Z.DeOssie, fair catch by T.Benjamin.

Los Angeles Chargers at 6:32

1-10-LAC 10	5:32) M.Gordon up the middle to LAC 12 for 2 yards (D.Harrison, B.Good	lson).

2-8-LAC 12 (5:56) P.Rivers pass incomplete short right to A.Ekeler.

3-8-LAC 12 (5:47) (Shotgun) P.Rivers pass short left to M.Gordon to LAC 19 for 7 yards (L.Collins).

4-1-LAC 19 (4:48) D.Kaser punts 62 yards to NYG 19, Center-M.Windt. D.Harris to NYG 36 for 17 yards (A.Phillips, N.Dzubnar).

New York Giants at 4:35

1-10-NYG 36	(4:35) O.Beckham right end pu	ished ob at NYG 44 for 8 yar	ds (T.Boston). End around.

2-2-NYG 44 (4:08) E.Manning pass short right to O.Beckham to LAC 43 for 13 yards (Tr.Williams).

Penalty on LAC-Tr. Williams, Defensive Holding, declined.

1-10-LAC 43 (3:38) (No Huddle) O.Darkwa right tackle to LAC 28 for 15 yards (T.Boston, J.Addae).

1-10-LAC 28 (3:05) (No Huddle, Shotgun) O.Darkwa up the middle to LAC 23 for 5 yards (H.Pullard, C.Liuget).

2-5-LAC 23 (2:24) (No Huddle, Shotgun) O.Darkwa right tackle for 23 yards, TOUCHDOWN.

A.Rosas extra point is GOOD, Center-Z.DeOssie, Holder-B.Wing.

LAC 0 NYG 9, 5 plays, 64 yards, 2:19 drive, 12:44 elapsed

A.Rosas kicks 64 yards from NYG 35 to LAC 1. D.King to LAC 23 for 22 yards (K.Wynn, C.Munson).

Los Angeles Chargers at 2:16, (1st play from scrimmage 2:08)

1-10-LAC 23 (2:08) P.Rivers pass short left to T.Benjamin pushed ob at LAC 29 for 6 yards (J.Jenkins).
--

(1:46) (No Huddle, Shotgun) P.Rivers pass short middle to Ty. Williams to NYG 49 for 22 yards (L.Collins, D.Rodgers-Cromartie). 2-4-LAC 29

PENALTY on NYG-B.Goodson, Unsportsmanlike Conduct, 15 yards, enforced at NYG 49.

(1:16) M.Gordon right end to NYG 23 for 11 yards (D.Thompson, J.Jenkins). R3 1-10-NYG 34

1-10-NYG 23 (:35) (No Huddle, Shotgun) M.Gordon up the middle to NYG 22 for 1 yard (K.Wynn).

Los Angeles Chargers vs New York Giants at MetLife Stadium

2-9-NYG 22 (:04) (No Huddle, Shotgun) PENALTY on LAC-R.Okung, False Start, 5 yards, enforced at NYG 22 - No Play.

END OF QUARTER		First Downs				Efficiencies		
	Score	Poss	R	P	\mathbf{X}	T	3 Down	4 Down
Los Angeles Chargers	0	6:30	1	1	1	3	0/3	0/0
New York Giants	9	8:30	4	2	0	6	1/3	0/0

Los Angeles Chargers vs New York Giants at MetLife Stadium **Second Quarter** Play By Play 10/8/2017 Los Angeles Chargers continued. 2-14-NYG 27 (15:00) (Shotgun) P.Rivers pass incomplete short middle to M.Gordon. PENALTY on NYG-J.Pierre-Paul, Defensive Offside, 5 yards, enforced at NYG 27 - No Play. 2-9-NYG 22 (14:57) (No Huddle, Shotgun) P.Rivers scrambles left end to NYG 14 for 8 yards (B.Goodson). FUMBLES (B.Goodson), ball out of bounds at NYG 14. 3-1-NYG 14 (14:18) M.Gordon up the middle to NYG 6 for 8 yards (E.Apple, D.Thompson). R4 (13:37) (Shotgun) M.Gordon up the middle to NYG 6 for no gain (L.Collins). 1-6-NYG 6 2-6-NYG 6 (13:07) P.Rivers pass short right to M.Gordon for 6 yards, TOUCHDOWN. P5 N.Novak extra point is GOOD, Center-M.Windt, Holder-D.Kaser. LAC 7 NYG 9, 8 plays, 77 yards, 2 penalties, 4:15 drive, 1:59 elapsed N.Novak kicks 65 yards from LAC 35 to NYG 0. D.Harris to NYG 16 for 16 yards (M.Davis, R.Jenkins). New York Giants at 13:01, (1st play from scrimmage 12:50) 1-10-NYG 16 (12:50) (Shotgun) PENALTY on LAC, Defensive 12 On-field, 5 yards, enforced at NYG 16 - No Play. 1-5-NYG 21 (12:50) (Shotgun) W.Gallman right tackle ran ob at NYG 35 for 14 yards (A.Phillips). R7 1-10-NYG 35 (12:26) (No Huddle, Shotgun) E.Manning pass incomplete deep left to O.Beckham. PENALTY on LAC-Tr. Williams, Illegal Use of Hands, 5 yards, enforced at NYG 35 - No Play. X8 1-10-NYG 40 (12:18) (No Huddle) W.Gallman right tackle to NYG 48 for 8 yards (H.Pullard, J.Bosa). 2-2-NYG 48 (11:42) (No Huddle, Shotgun) W.Gallman left tackle to NYG 49 for 1 yard (Tr.Williams, D.Philon). 3-1-NYG 49 (11:15) (No Huddle, Shotgun) W.Gallman left tackle to NYG 47 for -2 yards (B.Mebane, J.Bosa). 4-3-NYG 47 (10:47) B. Wing punts 41 yards to LAC 12, Center-Z.DeOssie, fair catch by T.Benjamin. Los Angeles Chargers at 10:37 1-10-LAC 12 (10:37) (Shotgun) A.Ekeler left guard to LAC 10 for -2 yards (D.Harrison, D.Tomlinson). 2-12-LAC 10 (9:59) (Shotgun) P.Rivers pass incomplete short right to A.Ekeler. 3-12-LAC 10 (9:52) (Shotgun) P.Rivers pass incomplete short right to K.Allen. 4-12-LAC 10 (9:47) D.Kaser punts 51 yards to NYG 39, Center-M.Windt. D.Harris to NYG 45 for 6 yards (M.Davis). Penalty on NYG-N.Capi, Running Into the Kicker, declined. New York Giants at 9:33 1-10-NYG 45 (9:33) (Shotgun) E.Manning pass incomplete short middle to S.Shepard. 2-10-NYG 45 (9:29) (Shotgun) E.Manning pass incomplete short left to O.Darkwa [J.Bosa]. 3-10-NYG 45 (9:24) (No Huddle, Shotgun) E.Manning pass short left to B.Marshall to LAC 43 for 12 yards (C.Hayward). **P**9 Penalty on LAC-Tr. Williams, Defensive Holding, declined. (8:54) (No Huddle, Shotgun) S. Vereen left guard to LAC 38 for 5 yards (H.Pullard, J.Bosa). 1-10-LAC 43 2-5-LAC 38 (8:20) (No Huddle, Shotgun) E.Manning pass incomplete deep left to B.Marshall. NYG-B.Marshall was injured during the play. 3-5-LAC 38 (8:12) (Shotgun) E.Manning pass incomplete deep left to O.Beckham. 4-5-LAC 38 (8:06) B.Wing punts 35 yards to LAC 3, Center-Z.DeOssie, downed by NYG-D.Harris. Los Angeles Chargers at 7:57 1-10-LAC 3 (7:57) M.Gordon left tackle to LAC 3 for no gain (J.Pierre-Paul, D.Rodgers-Cromartie). (7:16) (Shotgun) P.Rivers pass incomplete short right to Ty. Williams. 2-10-LAC 3 3-10-LAC 3 (7:08) (Shotgun) P.Rivers pass incomplete short left to K.Allen. 4-10-LAC 3 (7:02) D.Kaser punts 51 yards to NYG 46, Center-M.Windt. D.Harris ran ob at LAC 39 for 15 yards (N.Dzubnar). New York Giants at 6:52 1-10-LAC 39 (6:52) E.Manning pass incomplete short right to O.Darkwa. 2-10-LAC 39 (6:46) (No Huddle, Shotgun) E.Manning pass incomplete deep right to E.Engram. (6:40) (No Huddle, Shotgun) PENALTY on NYG-B.Hart, False Start, 5 yards, enforced at LAC 39 - No Play. 3-10-LAC 39 3-15-LAC 44 (6:40) (Shotgun) E.Manning pass short left to W.Gallman to LAC 36 for 8 yards (B.Mebane, M.Ingram). 4-7-LAC 36 (6:05) B.Wing punts 36 yards to end zone, Center-Z.DeOssie, Touchback. Los Angeles Chargers at 5:49 1-10-LAC 20 (5:49) P.Rivers pass incomplete short right [R.Okwara].

Penalty on LAC-S.Pulley, Offensive Holding, declined.

2-26-LAC 4

3-14-LAC 16

PENALTY on LAC-P.Rivers, Intentional Grounding, 16 yards, enforced at LAC 20.

(5:36) P.Rivers pass short left to T.Benjamin pushed ob at LAC 16 for 12 yards (R.Cockrell).

(5:02) (Shotgun) P.Rivers pass short middle to A.Gates to LAC 27 for 11 yards (D.Thompson, K.Robinson).

Los Angeles Chargers vs New York Giants at MetLife Stadium

4-3-LAC 27 (4:26) D.Kaser punts 54 yards to NYG 19, Center-M.Windt, out of bounds.

New York Giants at 4:17

1-10-NYG 19	(4:17) (Shotgun) W.Gallman right tackle to NYG 22 for 3 yards (A.Phillips, H.Pullard).	
2-7-NYG 22	(3:51) (No Huddle, Shotgun) PENALTY on NYG-W.Gallman, False Start, 5 yards, enforced at NYG 22 - No Play.	
2-12-NYG 17	(3:30) (Shotgun) E.Manning pass short middle to W.Gallman to NYG 24 for 7 yards (J.Addae, D.Square). LAC-A.Phillips was injured during the	
3-5-NYG 24	play. (3:00) (Shotgun) E.Manning pass incomplete short middle to R.Lewis (C.Hayward).	
4-5-NYG 24	(2:53) B.Wing punts 41 yards to LAC 35, Center-Z.DeOssie. T.Benjamin ran ob at LAC 44 for 9 yards (J.Adams).	
	PENALTY on NYG-E.Apple, Illegal Shift, 5 yards, enforced at LAC 44.	
Los Angeles Charge	rs at 2:42	
1-10-LAC 49	(2:42) (Shotgun) P.Rivers pass short right to H.Henry to NYG 45 for 6 yards (E.Apple).	
2-4-NYG 45	(2:10) (Shotgun) M.Gordon left end pushed ob at NYG 40 for 5 yards (D.Thompson).	R6
Two-Minute Warning		
<u>1-10-NYG 40</u>	(2:00) (Shotgun) P.Rivers pass incomplete short left to A.Ekeler.	
2-10-NYG 40	(1:55) (No Huddle, Shotgun) P.Rivers pass incomplete short right to K.Allen.	
3-10-NYG 40	(1:52) (Shotgun) P.Rivers pass short left to H.Henry to NYG 29 for 11 yards (L.Collins).	P7
<u>1-10-NYG 29</u>	(1:23) (No Huddle, Shotgun) P.Rivers pass incomplete deep middle to T.Benjamin.	
2-10-NYG 29	(1:17) (Shotgun) P.Rivers pass short middle to M.Gordon to NYG 21 for 8 yards (J.Bromley).	
	Timeout #1 by NYG at 00:43.	
3-2-NYG 21	(:43) M.Gordon left end pushed ob at NYG 6 for 15 yards (D.Thompson, R.Okwara).	R8
<u>1-6-NYG 6</u>	(:33) P.Rivers pass incomplete short right to H.Henry (A.Moss).	
2-6-NYG 6	(:28) (Shotgun) P.Rivers pass incomplete short middle to K.Allen.	
	PENALTY on NYG-J.Pierre-Paul, Defensive Offside, 2 yards, enforced at NYG 6 - No Play.	
2-4-NYG 4	(:22) (Shotgun) A.Ekeler right guard to NYG 2 for 2 yards (J.Jenkins, D.Harrison).	
	Timeout #1 by LAC at 00:16.	
3-2-NYG 2	(:16) (Shotgun) P.Rivers pass incomplete short left to K.Allen.	
	Penalty on LAC-K.Allen, Illegal Touch Pass, declined.	
4-2-NYG 2	(:09) N.Novak 20 yard field goal is GOOD, Center-M.Windt, Holder-D.Kaser.	

LAC 10 NYG 9, 12 plays, 49 yards, 1 penalty, 2:36 drive, 14:54 elapsed

N.Novak kicks 57 yards from LAC 35 to NYG 8. D.Harris MUFFS catch, and recovers at NYG 6. D.Harris pushed ob at NYG 19 for 13 yards (Tr.Williams).

END OF QUARTER		Time	First Downs				Efficiencies	
	Score	Poss	R	P	X	T	3 Down	4 Down
Los Angeles Chargers	10	8:16	3	2	0	5	3/7	0/0
New York Giants	9	6:44	1	1	1	3	1/5	0/0

Play By Play Third Quarter 10/8/2017

NYG elects to Receive, and LAC elects to defend the North goal.

N.Novak kicks 67 yards from LAC 35 to NYG -2. D.Harris to NYG 23 for 25 yards (R.Jenkins).

New York Giants at 15:00, (1st play from scrimmage 14:55)

1	I-10-NYG 23	(14:55) O.Darkwa up the middle to NYG 28 for 5 yards (K.Emanuel).
2	2-5-NYG 28	(14:28) (No Huddle) E.Manning pass incomplete short middle to O.Darkwa.
3	3-5-NYG 28	(14:19) (No Huddle, Shotgun) E.Manning sacked at NYG 15 for -13 yards (M.Ingram).
4	4-18-NYG 15	(13:49) B.Wing punts 53 yards to LAC 32, Center-Z.DeOssie. T.Benjamin pushed ob at NYG 49 for 19 yards (J.Adams). NYG-N.Capi was injured during the play.

Los Angeles Chargers at 13:35

1-10-NYG 49	(13:35) P.Rivers pass short left to K.Allen to NYG 31 for 18 yards (B.Goodson).	P9
1-10-NYG 31	(12:58) (Shotgun) T.Benjamin right end pushed ob at NYG 17 for 14 yards (D.Thompson). End around.	R10
<u>1-10-NYG 17</u>	(12:27) M.Gordon up the middle to NYG 10 for 7 yards (B.Goodson).	
2-3-NYG 10	(11:58) (No Huddle) M.Gordon up the middle to NYG 9 for 1 yard (J.Casillas). NYG-J.Casillas was injured during the play.	

3-2-NYG 9 (11:35) PENALTY on LAC-M.Gordon, False Start, 5 yards, enforced at NYG 9 - No Play.

3-7-NYG 14 (11:05) (Shotgun) P.Rivers pass deep middle intended for K.Allen INTERCEPTED by D.Thompson at NYG -2. Touchback.

New York Giants at 10:56

1-10-NYG 20	(10:56) E.Manning pass short right to S.Vereen to NYG 40 for 20 yards (H.Pullard).	
	PENALTY on NYG-R.Lewis, Offensive Holding, 10 yards, enforced at NYG 30.	
1-10-NYG 20	(10:39) E.Manning pass short middle to O.Beckham to NYG 26 for 6 yards (J.Brown).	
2-4-NYG 26	(10:05) (No Huddle) O.Darkwa right guard to NYG 32 for 6 yards (D.Philon, K.Emanuel).	R10
<u>1-10-NYG 32</u>	(9:27) (No Huddle) E.Manning pass short left to O.Beckham ran ob at NYG 47 for 15 yards (C.Hayward).	P11
<u>1-10-NYG 47</u>	(8:50) (No Huddle) W.Gallman right tackle to LAC 49 for 4 yards (D.Square, J.Bosa).	
2-6-LAC 49	(8:18) (No Huddle) E.Manning pass short right to O.Beckham pushed ob at LAC 34 for 15 yards (C.Hayward).	P12
1-10-LAC 34	(7:41) (No Huddle) E.Manning pass incomplete deep right to E.Engram.	
2-10-LAC 34	(7:34) (No Huddle, Shotgun) E.Manning pass short middle to W.Gallman to LAC 29 for 5 yards (J.Addae).	
3-5-LAC 29	(6:53) (No Huddle, Shotgun) E.Manning pass deep left to R.Lewis for 29 yards, TOUCHDOWN.	P13
	A.Rosas extra point is GOOD. Center-Z.DeOssie. Holder-B.Wing.	

LAC 10 NYG 16, 9 plays, 80 yards, 4:10 drive, 8:14 elapsed

A.Rosas kicks 64 yards from NYG 35 to LAC 1. D.King to LAC 42 for 41 yards (R.Lewis, C.Munson).

PENALTY on LAC-T.Palepoi, Illegal Block Above the Waist, 8 yards, enforced at LAC 16. Officially, a return of 15 yards.

Los Angeles Chargers at 6:46, (1st play from scrimmage 6:35)

1-10-LAC 8	(6:35) M.Gordon left end pushed ob at LAC 17 for 9 yards (E.Apple).	
2-1-LAC 17	(6:03) M.Gordon up the middle to LAC 43 for 26 yards (D.Thompson).	
	PENALTY on LAC-K. Wiggins, Offensive Holding, 8 yards, enforced at LAC 17 - No Play.	
2-9-LAC 9	(5:34) (Shotgun) P.Rivers pass incomplete short right.	
3-9-LAC 9	(5:28) P.Rivers pass short left to A.Gates to LAC 21 for 12 yards (E.Apple).	P11
<u>1-10-LAC 21</u>	(4:55) P.Rivers pass incomplete short left to H.Henry.	
2-10-LAC 21	(4:44) (Shotgun) PENALTY on LAC-P.Rivers, Delay of Game, 5 yards, enforced at LAC 21 - No Play.	
2-15-LAC 16	(4:44) (Shotgun) P.Rivers pass incomplete short left to M.Gordon [J.Bromley].	
3-15-LAC 16	(4:40) (Shotgun) P.Rivers pass short right to K.Allen to LAC 32 for 16 yards (J.Jenkins).	P12
<u>1-10-LAC 32</u>	(3:57) M.Gordon left tackle to LAC 31 for -1 yards (B.Goodson, R.Cockrell).	
2-11-LAC 31	(3:20) (Shotgun) P.Rivers pass short left to M.Gordon to NYG 47 for 22 yards (L.Collins).	P13
<u>1-10-NYG 47</u>	(2:35) (No Huddle) A.Ekeler left tackle to NYG 47 for no gain (J.Pierre-Paul, K.Wynn). LAC-J.Barksdale was injured during the play.	
2-10-NYG 47	(2:01) (Shotgun) P.Rivers pass short middle to A.Ekeler pushed ob at NYG 43 for 4 yards (L.Collins).	
3-6-NYG 43	(1:32) (Shotgun) P.Rivers pass deep middle to K.Allen to NYG 25 for 18 yards (D.Thompson).	P14
<u>1-10-NYG 25</u>	(:51) P.Rivers pass deep left to H.Henry for 25 yards, TOUCHDOWN [J.Bromley].	P15

LAC 17 NYG 16, 12 plays, 92 yards, 6:06 drive, 14:20 elapsed

N.Novak kicks 65 yards from LAC 35 to end zone, Touchback.

New York Giants at 0:40

1-10-NYG 25 (:40) (Shotgun) E.Manning pass short left to R.Ellison to NYG 34 for 9 yards (A.Phillips, M.Ingram).

N.Novak extra point is GOOD, Center-M.Windt, Holder-D.Kaser.

Los Angeles Chargers vs New York Giants at MetLife Stadium

2-1-NYG 34 (:03) (No Huddle) W.Gallman right end to NYG 39 for 5 yards (J.Addae, D.King).

END OF QUARTER		Time	F	irst D	owns		Efficiencies			
	Score	Poss	R	P	\mathbf{X}	T	3 Down	4 Down		
Los Angeles Chargers	17	8:45	1	6	0	7	3/4	0/0		
New York Giants	16	6:15	2	3	0	5	1/2	0/0		

R14

Fourth Quarter Play By Play 10/8/2017 New York Giants continued. 1-10-NYG 39 (15:00) W.Gallman left tackle to LAC 46 for 15 yards (T.Boston). R15 1-10-LAC 46 (14:25) (No Huddle) W.Gallman up the middle to LAC 48 for -2 yards (M.Ingram). 2-12-LAC 48 (13:41) (No Huddle, Shotgun) E.Manning pass deep right to O.Beckham for 48 yards, TOUCHDOWN. P16 (Pass formation) PENALTY on NYG-E.Manning, Delay of Game, 5 yards, enforced at LAC 2 - No Play. TWO-POINT CONVERSION ATTEMPT. E.Manning pass to O.Beckham is incomplete. ATTEMPT FAILS. LAC 17 NYG 22, 5 plays, 75 yards, 2:09 drive, 1:29 elapsed A.Rosas kicks 65 yards from NYG 35 to end zone, Touchback. Los Angeles Chargers at 13:31 1-10-LAC 25 (13:31) M.Gordon left guard to LAC 39 for 14 yards (D.Rodgers-Cromartie, D.Thompson). NYG-L.Collins was injured during the play. R16 1-10-LAC 39 (12:58) P.Rivers pass incomplete deep middle to Ty. Williams. PENALTY on LAC-M.Schofield, Offensive Holding, 10 yards, enforced at LAC 39 - No Play. 1-20-LAC 29 (12:48) P.Rivers pass short right to Ty.Williams to LAC 30 for 1 yard (R.Cockrell). PENALTY on NYG-E.Apple, Defensive Holding, 5 yards, enforced at LAC 29 - No Play. X17 1-10-LAC 34 (12:23) M.Gordon left end to LAC 37 for 3 yards (L.Collins, D.Tomlinson). PENALTY on LAC-S.McGrath, Unnecessary Roughness, 15 yards, enforced at LAC 37. 2-22-LAC 22 (11:53) (Shotgun) P.Rivers pass incomplete deep left to K.Allen (J.Jenkins) [J.Pierre-Paul]. 3-22-LAC 22 (11:45) (Shotgun) P.Rivers pass short middle to A.Ekeler to LAC 32 for 10 yards (D.Kennard). 4-12-LAC 32 (11:09) D.Kaser punts 68 yards to end zone, Center-M.Windt, Touchback. New York Giants at 11:00 1-10-NYG 20 (11:00) W.Gallman up the middle to NYG 26 for 6 yards (H.Pullard, D.Philon). 2-4-NYG 26 (10:35) (No Huddle, Shotgun) E.Manning pass short left to W.Gallman to NYG 24 for -2 yards (J.Addae). 3-6-NYG 24 (9:50) (No Huddle, Shotgun) E.Manning sacked at NYG 13 for -11 yards (D.Philon). 4-17-NYG 13 (9:17) B.Wing punts 55 yards to LAC 32, Center-Z.DeOssie. T.Benjamin to LAC 39 for 7 yards (N.Capi). Los Angeles Chargers at 9:05 1-10-LAC 39 (9:05) P.Rivers pass short right to M.Gordon to LAC 44 for 5 yards (J.Pierre-Paul). 2-5-LAC 44 (8:30) (No Huddle, Shotgun) M.Gordon right end to NYG 40 for 16 yards (L.Collins). R18 (8:01) (Shotgun) M.Gordon left tackle to NYG 37 for 3 yards (D.Harrison, D.Thompson). <u>1-10-NYG 40</u> 2-7-NYG 37 (7:16) (Shotgun) P.Rivers pass short right to A.Ekeler to NYG 23 for 14 yards (D.Thompson). P19 1-10-NYG 23 (6:40) (No Huddle, Shotgun) A.Ekeler right tackle to NYG 23 for no gain (E.Apple, K.Robinson). 2-10-NYG 23 (5:58) (Shotgun) P.Rivers pass incomplete short right to K.Allen. 3-10-NYG 23 (5:51) (Shotgun) P.Rivers pass short right to K.Allen to NYG 8 for 15 yards (D.Thompson). P20 1-8-NYG 8 (5:07) (No Huddle, Shotgun) P.Rivers pass incomplete short middle to K.Allen [L.Collins]. 2-8-NYG 8 (5:02) (Shotgun) P.Rivers pass incomplete short middle to H.Henry (D.Thompson). NYG-J.Bromley was injured during the play. 3-8-NYG 8 (4:58) (Shotgun) P.Rivers pass incomplete short middle to A.Gates [D.Thompson]. 4-8-NYG 8 (4:54) (Field Goal formation) PENALTY on LAC-D.Kaser, Delay of Game, 5 yards, enforced at NYG 8 - No Play. 4-13-NYG 13 (4:54) N.Novak 31 yard field goal is GOOD, Center-M.Windt, Holder-D.Kaser. LAC 20 NYG 22, 11 plays, 48 yards, 4:15 drive, 10:10 elapsed N.Novak kicks 65 yards from LAC 35 to NYG 0. O.Beckham to NYG 20 for 20 yards (N.Harris, N.Dzubnar). New York Giants at 4:50, (1st play from scrimmage 4:44) 1-10-NYG 20 (4:44) S. Vereen up the middle to NYG 23 for 3 yards (H.Pullard). 2-7-NYG 23 (4:07) (No Huddle) E.Manning pass incomplete short left to O.Beckham. NYG-O.Beckham was injured during the play. 3-7-NYG 23 (4:00) (Shotgun) E.Manning sacked at NYG 11 for -12 yards (M.Ingram). FUMBLES (M.Ingram) [M.Ingram], RECOVERED by LAC-M.Ingram at NYG 11. M.Ingram to NYG 11 for no gain (D.Fluker). Los Angeles Chargers at 3:46 1-10-NYG 11 (3:46) M.Gordon left tackle to NYG 10 for 1 yard (J.Pierre-Paul, B.Goodson). 2-9-NYG 10 (3:09) P.Rivers pass incomplete short middle to H.Henry. P21 3-9-NYG 10 (3:04) (Shotgun) P.Rivers pass short right to M.Gordon for 10 yards, TOUCHDOWN.

LAC 27 NYG 22, 3 plays, 11 yards, 0:48 drive, 12:02 elapsed

N.Novak extra point is GOOD, Center-M.Windt, Holder-D.Kaser.

$Los\ Angeles\ Chargers\ vs\ New\ York\ Giants\ at\ MetLife\ Stadium$

New York Giants at	2:58, (1st play from scrimmage 2:53)												
1-10-NYG 24													
2-6-NYG 28	(2:28) (No Huddle, Shotgun) E.Manning pass incomplete short middle to E.Engram (C.Liuget).												
3-6-NYG 28	(2:23) (No Huddle, Shotgun) E.Manning pass short middle to J.Adams to NYG 39 for 11 yards (A.Phillips).	P17											
1-10-NYG 39	(2:02) (No Huddle, Shotgun) E.Manning pass short middle to S.Vereen to NYG 46 for 7 yards (J.Brown).												
Two-Minute Warning													
2-3-NYG 46	(1:58) (Shotgun) S.Vereen right guard to NYG 47 for 1 yard (C.McCain).												
3-2-NYG 47	(1:36) (No Huddle, Shotgun) S. Vereen left guard to LAC 48 for 5 yards (J.Brown, K.Emanuel).	R18											
	Timeout #1 by NYG at 01:27.												
1-10-LAC 48	(1:27) (Shotgun) E.Manning pass short middle to R.Ellison to LAC 40 for 8 yards (Tr.Williams, C.Liuget).												
	PENALTY on NYG-B.Hart, Illegal Use of Hands, 10 yards, enforced at LAC 48 - No Play.												
1-20-NYG 42	(1:20) (Shotgun) E.Manning pass short middle to S.Vereen to NYG 46 for 4 yards (A.Phillips).												
2-16-NYG 46	(1:00) (No Huddle, Shotgun) E.Manning pass short middle to S.Vereen to LAC 48 for 6 yards (J.Brown) [J.Bosa].												
	Timeout #2 by NYG at 00:53.												
3-10-LAC 48	(:53) (Shotgun) E.Manning pass incomplete short left to S.Vereen.												
	Penalty on NYG-D.Fluker, Offensive Holding, declined.												
4-10-LAC 48	(:49) (Shotgun) E.Manning pass short middle intended for E.Engram INTERCEPTED by T.Boston (C.Liuget) at LAC 33. T.Boston to LAC 48 for 15 yards (S.Vereen).												
Los Angeles Chargei	rs of N·AN												

Los Angeles Chargers at 0:40

1-10-LAC 48 $\,$ (:40) P.Rivers kneels to LAC 46 for -2 yards.

Timeout #3 by NYG at 00:38.

2-12-LAC 46 (:38) P.Rivers kneels to LAC 45 for -1 yards.

END OF QUARTER		Time	F	irst D	owns		Efficiencies			
	Score	Poss	R	P	X	T	3 Down	4 Down		
Los Angeles Chargers	27	8:14	2	3	1	6	2/4	0/0		
New York Giants	22	6:46	2	2	0	4	2/5	0/1		

Miscellaneous Statistics Report

Los Angeles Chargers vs New York Giants 10/8/2017 at MetLife Stadium

Ten Lo	ngest	Plays for Los A	ngeles Chargers											
Yards	· · · · · · · · · · · · · · · · · · ·													
37	1	2-4-LAC 29	(1:46) (No Huddle, Shotgun) P.Rivers pass short middle to Ty.Williams to NYG 49 for 22 yards (L.Collins, D.Rodgers-Cromartie).											
	_		PENALTY on NYG-B.Goodson, Unsportsmanlike Conduct, 15 yards, enforced at NYG 49.											
25		1-10-NYG 25	(:51) P.Rivers pass deep left to H.Henry for 25 yards, TOUCHDOWN [J.Bromley].											
22	3	2-11-LAC 31	(3:20) (Shotgun) P.Rivers pass short left to M.Gordon to NYG 47 for 22 yards (L.Collins).											
18	3	1-10-NYG 49	(13:35) P.Rivers pass short left to K.Allen to NYG 31 for 18 yards (B.Goodson).											
18	3	3-6-NYG 43	(1:32) (Shotgun) P.Rivers pass deep middle to K.Allen to NYG 25 for 18 yards (D.Thompson).											
16	3	3-15-LAC 16	(4:40) (Shotgun) P.Rivers pass short right to K.Allen to LAC 32 for 16 yards (J.Jenkins).											
16	4	2-5-LAC 44	(8:30) (No Huddle, Shotgun) M.Gordon right end to NYG 40 for 16 yards (L.Collins).											
15	2	3-2-NYG 21	(:43) M.Gordon left end pushed ob at NYG 6 for 15 yards (D.Thompson, R.Okwara).											
15	4	3-10-NYG 23	(5:51) (Shotgun) P.Rivers pass short right to K.Allen to NYG 8 for 15 yards (D.Thompson).											
14	3	1-10-NYG 31	(12:58) (Shotgun) T.Benjamin right end pushed ob at NYG 17 for 14 yards (D.Thompson). End around.											
Ten Lo	ngest	Plays for New \	York Giants											
Yards	Qtr	Play Start	Play Description											
48	4	2-12-LAC 48	(13:41) (No Huddle, Shotgun) E.Manning pass deep right to O.Beckham for 48 yards, TOUCHDOWN.											
29	3	3-5-LAC 29	(6:53) (No Huddle, Shotgun) E.Manning pass deep left to R.Lewis for 29 yards, TOUCHDOWN.											
23	1	2-5-LAC 23	(2:24) (No Huddle, Shotgun) O.Darkwa right tackle for 23 yards, TOUCHDOWN.											
15	1	1-10-LAC 43	(3:38) (No Huddle) O.Darkwa right tackle to LAC 28 for 15 yards (T.Boston, J.Addae).											
15	3	1-10-NYG 32	(9:27) (No Huddle) E.Manning pass short left to O.Beckham ran ob at NYG 47 for 15 yards (C.Hayward).											
15	3	2-6-LAC 49	(8:18) (No Huddle) E.Manning pass short right to O.Beckham pushed ob at LAC 34 for 15 yards (C.Hayward).											
15	4	1-10-NYG 39	(15:00) W.Gallman left tackle to LAC 46 for 15 yards (T.Boston).											
14	2	1-5-NYG 21	(12:50) (Shotgun) W.Gallman right tackle ran ob at NYG 35 for 14 yards (A.Phillips).											
13	1	2-2-NYG 44	(4:08) E.Manning pass short right to O.Beckham to LAC 43 for 13 yards (Tr.Williams).											
12	2	3-10-NYG 45	(9:24) (No Huddle, Shotgun) E.Manning pass short left to B.Marshall to LAC 43 for 12 yards (C.Hayward).											

Touchdown Sco	oring Information				0	ffense	Def	ense	Special	Teams					
VISITOR	Los Angeles Chargers					3		0		0					
HOME	New York Giants					3		0		0					
Player Scoring	Information														
Club Player		TD	Rush TD	Rec K TD	O TD	Punt II TD	nt TD	Fum TD	Misc TD	FG	XP	2Pt Rush	2Pt Rec	Sfty	Points
LAC M.Gordon		0	0	2	0	0	0	0	0	0	0	0	0	0	12
LAC N.Novak		0	0	0	0	0	0	0	0	2	3	0	0	0	9
LAC H.Henry		0	0	1	0	0	0	0	0	0	0	0	0	0	6
NYG O.Darkwa		0	1	0	0	0	0	0	0	0	0	0	0	0	6
NYG O.Beckhar	m	0	0	1	0	0	0	0	0	0	0	0	0	0	6
NYG R.Lewis		0	0	1	0	0	0	0	0	0	0	0	0	0	6
NYG A.Rosas		0	0	0	0	0	0	0	0	0	2	0	0	0	2
Possession Det	ail	First	Half			Sec	ond H	alf				Gam	е		

Visitor

5

2

-6

4

3:19

13:40

Home

6

2

-5

4

0

4

2:59

10:02

Visitor

5

2

-9

10

26:09

3:19

Home 9

14:17

10:08

8

-5

5

0

6

Visitor

1

0

-9

6

0:00

12:29

Largest Lead

Drives Leading

Largest Deficit

Drives Trailing

Lead Changes

Time of Possession Leading

Time of Possession Trailing

Times Score Tied Up

Home

11:18

9

6

-1

1

0

2

0:06

Playtime Percentage

Percent of playtime per player on offense, defense and special teams

	l os A	ngeles			playtir	ne per pla	yer on	offense, defense and sp			rk Giar	nte			
	LU3 A	Offens		_	ense	Special	Toams		Ne		ense		ense	Special	Tooms
M Clauses	•			Dei	ense	-		I Decemb	•			Dei	ense	-	
M Slauson	G	78 100				5		J Pugh	G		100%			2	6%
R Okung	T	78 100				5	16%	E Flowers	T		100%			2	6%
P Rivers	QB	78 100						B Hart	T		100%			2	6%
S Pulley	C	78 100						B Jones	С		100%				
K Allen	WR		1%			-	4.01	E Manning	QB		100%				
K Wiggins	G		8%			5	16%	D Fluker	G	58	83%				
J Barksdale	T		8%			4	12%	E Engram	TE	57	81%			13	41%
T Williams	WR		5%			1	3%	O Beckham	WR	55	79%			2	6%
M Gordon	RB		3%			-	4.01	R Ellison	TE	50	71%			17	53%
H Henry	TE		6%			5	16%	R Lewis	WR	45	64%			10	31%
T Benjamin	WR		9%			8	25%	W Gallman	RB	27	39%			6	19%
A Gates	TE		3%					B Marshall	WR	27	39%				
S McGrath	TE		6%			9	28%	S Shepard	WR	24	34%				
A Ekeler	RB		7%			16	50%	S Vereen	RB	23	33%			7	22%
M Schofield	G		2%			5	16%	O Darkwa	RB	20	29%			7	22%
D Feeney	G		2%				===:	J Adams	TE	14	20%			10	31%
D Watt	FB		8%			17	53%	J Jerry	G	12	17%			2	6%
D Inman	WR	3 4	4%			4	12%	D Harris	WR	8	11%			15	47%
T Boston	FS				100%	10	31%	J Jenkins	СВ			76	97%	3	9%
T Williams	СВ				100%	10	31%	D Thompson	FS			75	96%	9	28%
J Addae	SS				100%	2	6%	L Collins	SS			75	96%	8	25%
C Hayward	СВ				100%			J Pierre-Paul	DE			71	91%	5	16%
M Ingram	DE			60	86%	2	6%	E Apple	СВ			63	81%	15	47%
J Bosa	DE			59	84%			K Robinson	LB			59	76%		
A Phillips	SS			53	76%	19	59%	B Goodson	LB			59	76%		
H Pullard	LB			51	73%			D Tomlinson	DT			47	60%	7	22%
D King	СВ			48	69%	12	38%	D Harrison	DT			45	58%		
C Liuget	DT			45	64%	2	6%	K Wynn	DE			44	56%	16	50%
J Brown	LB				50%			D Kennard	LB			42	54%	11	34%
B Mebane	NT			35	50%			J Bromley	DT			42	54%	5	16%
D Philon	DT			33	47%	2	6%	D Rodgers-Cromartie	СВ			40	51%	2	6%
D Square	NT			24	34%	2	6%	R Cockrell	СВ			35	45%	12	38%
K Emanuel	LB			21	30%	16	50%	J Casillas	LB			35	45%		
C McCain	DE 			11	16%	8	25%	A Moss	DE			29	37%		
T Palepoi	DT			11	16%	7	22%	R Okwara	DE			13	17%	1	3%
M Davis	СВ			4	6%	27	84%	N Berhe	SS			6	8%	25	78%
R Jenkins	SS			1	1%	27	84%	A Adams	FS			2	3%	25	78%
N Harris	LB					25	78%	C Munson	LB			_	370	30	94%
J Onwualu	LB					25	78%	C Grant	LB					30	94%
N Dzubnar	LB					17	53%								
A Williams	RB					14	44%	N Capi	DE					25 10	78%
D Kaser	Р					12	38%	Z DeOssie	LS					10	31%
N Novak	K					11	34%	B Wing	P					10	31%
M Windt	LS					11		A Rosas	K					6	19%
S Tevi	T					5	16%	C Wheeler	T					2	6%



GAME BOOK VS. OAKLAND DEC. 18, 2016

National Football League Game Summary

NFL Copyright © 2016 by The National Football League. All rights reserved. This summary and play-by-play is for the express purpose of assisting media in their coverage of the game; any other use of this material is prohibited without the written permission of the National Football League.

Updated: 12/22/2016

Date: Sun	nday, 12/	18/2016		Oakland Raiders at San Diego Chargers at Qualcomm Stadium, San Diego, CA Game Day Weather											
Game We Played or		-			———— Game Da	ay Weather —			o2° F (16.7° C) F	lumi	dity:	24%, Wind: \	 № 5 mph		
					Of	ficials ———									
Line	e Judge:	Seeman	ohn (132) , Jeff (45)		Umpire: Pell Side Judge: Was Replay Official: McC	•	(7)	H	lead Linesman: Field Judge:						
Бас	k Juage:	Paganei	li, Perry (46)			_									
					Li	neups ———									
			Oakland Raiders					Sa	n Diego Charg	ers					
	Off	fense			Defense			Offense				Defense			
WR	15 M.C	Crabtree	D.	Г 9	6 D.Autry	WR	15	D.Inman		DE	99	J.Bosa			
LT	72 D.P	enn	N	Г 9	0 D.Williams	LT	77	K.Dunlap		NT	71	D.Square			
LG	70 K.O	semele	D	5	2 K.Mack	LG	74	O.Franklin		DT	94	C.Liuget			
С	61 R.H	ludson	SL	3 5	1 B.Irvin	С	68	M.Slauson		OLB	54	M.Ingram			
RG	66 G.J	ackson	ML	3 5	4 P.Riley	RG	76	D.Fluker		ILB	56	K.Toomer			
RT	77 A.H	loward	WL	3 5	3 M.Smith	RT	72	J.Barksdale		ILB	52	D.Perryman			
TE	88 C.W	Valford	C	3	8 T.Carrie	TE	85	A.Gates		СВ	38	T.Reed			
WR	89 A.C	ooper	LC	3 2	9 D.Amerson	WR	12	T.Benjamin		LCB	42	T.Williams			
WR	10 S.R	oberts	RC	3 2	1 S.Smith	WR	16	Ty.Williams		RCB	26	C.Hayward			
QB	4 D.C	Carr	F	5 2	7 R.Nelson	QB	17	P.Rivers		SS	37	J.Addae			
RB	28 L.M	lurray	S	5 2	0 N.Allen	RB	27	K.Farrow		FS	20	D.Lowery			
T.Jones, C K.McGill, S D.Bates, L 75 D.Lath DE 98 B.J.	CB 23 D.I S 41 B.Tr LB 57 C.J lam, G/C lackson	McDonald rawick, LE James, LB 76 J.Felid	B/DE 47 J.Cowser, FB 58 T.Adams, LS 59 . Siano, DT 78 J.Ellis, T	33 /RB J.Cor E 81	D.Washington, DB 39	31 A.Phillips C.Landrum, J.Brown, OL K.Wiggins, N I.Burse, DT	S, FB LS 4 B 58 WR 8 90 F	34 D.Watt, CB 17 M.Windt, OL 3 To.Williams, C 31 G.Davis, TE 3.Carrethers, D		RB 36 , ILB G-T 7 E 86	53 J 75 C H.H	lillman, OLB 46 J.Perry, ILB 57 .Hairston, G-T enry, WR-KR 8	6 79 89		
QB 14 M.N	WCGIOITI														
			— Not Active												
			ilton, S 42 K.Joseph, n, DT 92 S.McGee	G 74		T.Burwell, V	VR 8	8 J.Butler, DT 9	er, TE 45 A.Cleve 96 K.Eulls	eland	d, C (62 M.Tuerk, T	78		
					Field Goals (m	nade() & miss	ed)								
S.Janikow	/ski		(45) (3	3) (2	21) (44)	J.Lambo			(35)						
						1		2	3	4		ОТ	Total		
VISITOR:		Oakland	Raiders			3		7	3	6		0	19		
HOME:		San Die	go Chargers			7		3	6	0		0	16		
					Scor	ing Plays —									
Team	Qt	r Tiı	me Plav Descripti	on (Extra Point) (Drive Inf	fo)						Visitor	Home		
Chargers					ass from P.Rivers (J.Laml		[· ク Ω\					0	7		
Raiders				-	Field Goal (11-44, 5:39)	55 KIOK) (0-71, 4	20)					3	7		
Chargers			:29 J.Lambo 35 yd.	-					3	10					
Raiders			= = = = = = = = = = = = = = = = = = =		ass from D.Carr (S.Janiko	wski kick) (4.75	1.0	17)				3 10			
Raiders			=	-	Field Goal (8-45, 4:12)	VVSKI KICK) (U-73	, 1.0	")				13	10 10		
				-	rom P.Rivers (kick blocke	nd) (7-77 1·21)						13			
Chargers Raiders					Field Goal (6-11, 2:57)	ω, (<i>1-11</i> , 4.34)						16	16 16		
Raiders				-	Field Goal (9-54, 3:47)							19	16		
			.+0 J.JaiiikUW5Ki 44	yu.	ioid Oddi (7-04, 3.47)										
Paid Attend	uarice: 6	0,332										ıır	me: 3:11		

Final Individual Statistics

Oakland Raiders									San Diego Chargers									
RUSHING			ATT	YDS	AVG	LG	TD	RUSH	ING				ATT	YDS	AVG	LG	TD	
L.Murray			13	81	6.2	33	0	K.Farro	OW				15	39	2.6	6	0	
J.Richard			6	36	6.0	23	0	R.Hillm	nan				7	34	4.9	17	0	
D.Washington			5	23	4.6	12	0											
D.Carr			5	5	1.0	8	0											
Total			29	145	5.0	33	0	Total					22	73	3.3	17	0	
PASSING	ATT	CMP	YDS	SK/YD	TD L	G IN	RT	PASSI	NG		ATT	CMP	YDS	SK/YD	TD L	G IN	RT	
D.Carr	30	19	213	2/13	1 2	8 1	81.7	P.River	rs		30	17	206	3/16	2 4	7 1	86.3	
Total	30	19	213	2/13	1 2	8 1	81.7	Total			30	17	206	3/16	2 4	7 1	86.3	
PASS RECEIVING		TAR	REC	YDS	AVG	LG	TD	PASS	RECE	IVING		TAR	REC	YDS	AVG	LG	TD	
M.Crabtree		8	6	60	10.0	19	1	D.Inma	an			8	5	68	13.6	26	0	
J.Richard		5	4	13	3.3	10	0	Ty.Will	liams			9	4	20	5.0	11	0	
S.Roberts		3	2	27	13.5	22	0	H.Henr	ry			4	3	37	12.3	20	1	
A.Cooper		3	1	28	28.0	28	0	T.Benja	amin			3	2	56	28.0	47	1	
A.Holmes		1	1	23	23.0	23	0	K.Farro	w			3	2	14	7.0	8	0	
M.Rivera		2	1	15	15.0	15	0	A.Gate	eS.			2	1	11	11.0	11	0	
C.Walford		3	1	13	13.0	13	0											
J.Olawale		1	1	12	12.0	12	0											
D.Washington		3	1	11	11.0	11	0											
L.Murray		1	1	11	11.0	11	0											
Total		30	19	213	11.2	28	1	Total				29	17	206	12.1	47	2	
INTERCEPTIONS			NO	YDS	AVG	LG	TD	INTER	RCEPT	TIONS			NO	YDS	AVG	LG	TD	
R.Nelson			1	15	15.0	15	0	T.Reed					1	3	3.0	3	0	
Total			1	15	15.0	15	0	Total	•				1	3	3.0	3	0	
PUNTING	NO	YDS	AVG	NET	ТВ	IN20	LG	PUNT	ING		NO	YDS	AVG	NET	ТВ	IN20	LG	
M.King	3	153	51.0	43.3	1	1	64	D.Kase			5	274	54.8	48.6	1	1	69	
Total	3	153	51.0	43.3	1	1	64	Total	,1		5	274	54.8	48.6	1	1	69	
									DETI	IDNIC								
PUNT RETURNS		NO	YDS	AVG	FC	LG	TD	PUNT		JKN2		NO	YDS	AVG	FC	LG	TD	
J.Richard		2	11	5.5	1	8	0	I.Burse		V1		1	3	3.0	1	3	0	
[OUT OF BOUNDS]		1	0	0.0	0	0	0	[TOUC	HBACI	K]		1	0	0.0	0	0	0	
[TOUCHBACK]		1	0	0.0	0	0	0	Takal				1	2	2.0	1	2	0	
Total		2	11	5.5	1	8	0	Total				1	3	3.0	1	3	0	
KICKOFF RETURNS		NO	YDS	AVG	FC	LG	TD			ETURNS		NO	YDS	AVG	FC	LG	TD	
D.Washington		1	20	20.0	0	20	0	I.Burse				2	38	19.0	0	21	0	
[OUT OF BOUNDS]		1	0	0.0	0	0	0	H.Henr	-			1	10	10.0	0	10	0	
[TOUCHBACK]		2	0	0.0	0	0	0	G.Davi				1	9	9.0	0	9	0	
Total		1	20	20.0	0	20	0	[TOUC Total	HBACI	K]		2 4	0 57	0.0 14.3	0 0	0 21	0 0	
Oakland Raid	lers																	
FUMBLES	1013			FUM	LOST	. OV	VN-REC	YDS	TD	FORCED	OPP	-REC	YDS	TD	OUT-E	BDS		
L.Murray				2	1		0	0	0	0		0	0	0		1		
B.Irvin				0)	0	0	0	1		0	0	0		0		
P.Riley				0	C)	0	0	0	1		0	0	0		0		
M.Smith				0	C)	0	0	0	0		1	1	0		0		
Total				2	1		0	0	0	2		1	1	0		1		
San Diego Ch	argers	i																
FUMBLES				FUM			VN-REC		TD	FORCED	OPP	-REC	YDS	TD	OUT-E			
K.Farrow				2			0		0	0		0	0	0		1		
M.Ingram				0			0		0	2		0	0	0		0		
K.Emanuel				0	0		0		0	0		1	0	0		0		
Total				2	1		0	0	0	2		1	0	0		1		

Final Team Statistics

TOTAL FIRST DOWNS Rinders Chargers By Rushing 8 2 By Passing 9 12 By Ponally 1 0 THIRD DOWN EFFICIENCY 4-13-31% 8-15-53% FOURTH DOWN EFFICIENCY 0-0-0% 0-1-0% TOTAL NET YARDS 346 263 TOTAL NET YARDS RUSHING 161 55 Average gain per offensive play 5.7 4.8 NET YARDS RUSHING 165 7 Total Rushing Plays 29 22 Average gain per ushing play 5.0 3.3 Tackes for a loss-number and yards 3-6 3-6 NET YARDS PASSING 200 190 Times thrown yards lost attempting to pass 2-13 3-6 Gross yards passing 213 3-6 Times thrown yards lost attempting to pass 2-13 3-6 Average per pass pask jurish (inc.* thrown passing) 6.3 5-8 KICKOFFS Number-In End Zone-Touchbacks 6-2 4-2 PUNTS Number and Average 3-3		Visitor	Home
By Rashing 8 Passing 1 By Passing 1 1 By Penalty 1 0 THIRD DOWN EFFICIENCY 4-13-31% 8-15-53% FOURTH DOWN EFFICIENCY 4-13-31% 8-15-53% FOUTH DOWN EFFICIENCY 4-0-0% 0-0-0% TOTAL NET YARDS 361 55 OVARIAGE SULVING 5.7 4-8 NET YARDS RUSHING 15.7 4-8 NET YARDS PASSING 20 22 Average gain per rushing play 5.0 3.3 Tackles for a loss-number and yards 2.0 9.0 NET YARDS PASSING 20 9.0 RUSH YARDS PASSING 20 9.0 <th></th> <th>Raiders</th> <th>Chargers</th>		Raiders	Chargers
By Passing 9 11 By Penalty 13 0.0 THIRD DOWN EFFCIENCY 413-31% 815-53% FOURTH DOWN EFFCIENCY 0-0-00% 0-0-10% TOTAL NET YARDS 346 263-63 Total Offensive Plays (inc. times thrown passing) 616 55-83 Average gain per defensive play 146 73 TARDS RUSHING 146 73 Take Sunshing Plays 29 222 Average gain per ushing play 50 3-6 Take Iss for a loss-number and yards 36 3-6 NET YARDS PASSING 20 22 Takes for a loss-number and yards 36 3-6 NET YARDS PASSING 20 3-6 Times thrown - yards lost attempting to pass 213 3-6 Gross yards passing 213 3-6 PASS ATTEMPTS-COMPLETIONS-HAD INTERCEPTED 30-19-1 3-10-1 Average pain per pass play (inc.# thrown passing) 6-2 4-2-2 PUNTS Number and Average 3-10 6-6 FAS ATEM	TOTAL FIRST DOWNS	18	14
By Penalty 1 0.00 THIRD DOWN EFFICIENCY 4-13-31% 8-15-53% FOURTH DOWN EFFICIENCY 00-0% 0-10-0% TOTAL NET YARDS 364 2-65 TOTAL OFFINITY 661 55 Average gain per offensive play 61 7-65 NET YARDS RUSHING 145 7-72 Total Rushing Plays 29 2-22 Average gain per ushing play 50 3-3 Tackles for a loss-number and yards 20 3-9 NET YARDS PASSING 20 190 Times thrown-yards lost attempting to pass 213 3-06 Gross yards passing 213 2-06 Gross yards passing 213 3-01 KICKOFFS Number and Average 3-01 5-08 PUNTS Number and Average 3-51 5-08 RICKOFFS Number and Average 3-51 5-08 RIVE PUNTING AVERAGE 3-51 5-08 RIVE PUNTING AVERAGE 3-51 5-08 RIVE PUNTING AVERAGE 3-51 5-08	By Rushing	8	2
THIRD DOWN EFFICIENCY 4-13-31% 8-15-58% FOURTH DOWN EFFICIENCY 0-0-0% 0-1-0% TOTAL NET YARDS 361 568 Total Offensive Plays (inc. times thrown passing) 61 558 Average gain per offensive play 5.7 4.8 NET YARDS RUSHING 145 7.2 Total Rushing Plays 29 222 Average gain per rushing play 5.0 3.3 Tackles for a loss-number and yards 3.6 3.6 NET YARDS PASSING 2.0 2.2 Times thrown - yards lost attempting to pass 2.13 3.6 Gross yards passing 213 3.0 Times thrown - yards lost attempting to pass 2.13 3.0 Gross yards passing 213 3.0 KICKOFFS Number in End Zone-Touchbacks 6.2 4.2 KICKOFFS Number in End Zone-Touchbacks 6.2 4.2 KICKOFFS Number and Average 3.51 6. KICKOFFS Number and End Zone-Touchbacks 6.2 6. RS- PATS Had Blocked 0.0 0. </td <td>By Passing</td> <td>9</td> <td>12</td>	By Passing	9	12
FOURTH DOWN EFFICIENCY 0-0-0% 0-1-0% TOTAL NET YARDS 345 263 Total Offensive Plays (inc. times thrown passing) 61 568 Average gain per offensive play 57 4.88 NET YARDS RUSHING 145 73 Total Rushing Plays 29 223 Average gain per rushing play 50 33 Tackles for a loss-number and yards 36 36 NET YARDS PASSING 200 190 Times thrown - yards lost attempting to pass 213 20 FORS yards passing 213 30-11 Gross yards passing 213 30-11 Average pass play (inc. thrown passing) 6.2 40-22 PASS ATTEMPTS-COMPLETIONS-HAD INTERCEPTED 30-19-1 30-11-1 Avg gain per pass play (inc. thrown passing) 6.2 40-22 PUNTS Number and Average 3510 6 FGs - PATS Had Blocked 6-2 40-2 FGs - PATS Had Blocked 6-2 40-2 FG - YaT Had Blocked 6-2 6-6	By Penalty	1	0
TOTAL NET YARDS 345 268 Total Offensive Plays (inc. times thrown passing) 61 55 Average gain per offensive play 57 4.86 NET YARDS RUSHING 145 73 Total Rushing Plays 29 222 Average gain per rushing play 50 3.3 Tackles for a loss-number and yards 36 3.6 NET YARDS PASSING 200 190 Times thrown - yards lost attempting to pass 2-13 20 Gross yards passing 213 20 PASS ATTEMPTS-COMPLETIONS-HAD INTERCEPTED 30-19 3-11 Avg gain per pass play (inc.# thrown passing) 6.3 5-8 KICKOFFS Number-in End Zone-Touchbacks 6-22 4-22 PUNS Number-in End Zone-Touchbacks 6-22 4-22 PUNS Number and Average 3-51 6-3 FGS - PATS Had Blocked 0-0 0-1 NE TURNITY YARDAGE (Not Including Kickoffs) 2-1 1-3 No. and Yards Kickoff Returns 1-1 1-3 No. and Yards Kickoff Returns 1-1	THIRD DOWN EFFICIENCY	4-13-31%	8-15-53%
Total Offensive Plays (inc. times thrown passing) 61 55 Average gain per offensive play 5.7 4.8 NET YARDS RUSHING 157 4.8 Total Rushing Plays 29 22 Average gain per rushing play 5.0 3.3 Tackles for a loss-number and yards 3.6 3.6 NET YARDS PASSING 20 190 Times thrown - yards lost attempting to pass 2-13 3.0 Gross yards passing 213 2.0 PASS ATTEMPTS-COMPLETIONS-HAD INTERCEPTED 30-19-1 30-19-1 Ayg gain per pass play (inc.# thrown passing) 6.2 4-22 PUNTS Number and Average 3.51.0 5.54.8 HAD Blocked 0 0 0 FGS - PATS Had Blocked 0 0 0 No. and Yards Punt Returns 2.1 1 1.3 No. and Yards Funt Returns 2.1 1.3 1.4 PENALTIES Number and Lost 2.1 6.4 FUMBLES Number and Lost 2.1 6.4 FUMBLES Number an	FOURTH DOWN EFFICIENCY	0-0-0%	0-1-0%
Average gain per offensive play 5.7 4.8 NET YARDS RUSHING 145 7.73 Total Rushing Plays 2.0 2.2 Average gain per ushing play 5.0 3.3 Tackles for a loss-number and yards 3.6 3.6 NET YARDS PASSING 20 1.90 Times throw - yards lost attempting to pass 2.1 3.0 Gross yards passing 213 2.0 PASS ATTEMPTS-COMPLETIONS-HAD INTERCEPTED 30-19-1 30-19-1 Ay gain per pass play (inc.# thrown passing) 6.2 4-22 PUNTS Number and Average 5.51 6-2 HAd Blocked 0 0 0 FGS - PATS Had Blocked 0 0 0 FG - PATS Had Blocked 0 0 0 No. and Yards (Kickoff Returns 2.1 1 1 No. and Yards Funt Returns 2.1 1 1 No. and Yards (Kickoff Returns 2.1 2.1 1 No. and Yards Interception Returns 2.1 2.1 4	TOTAL NET YARDS	345	263
NET YARDS RUSHING 145 73 Total Rushing Plays 29 22 Average gain per rushing play 36 33 Tackles for a loss-number and yards 36 36 NET YARDS PASSING 200 190 Times thrown - yards lost attempting to pass 213 316 Gross yards passing 213 208 PASS ATTEMPTS-COMPLETIONS-HAD INTERCEPTED 30-11 30-17-1 Avg gain per pass play (inc.# thrown passing) 6.3 5.8 KICKOFFS Number-In End Zone-Touchbacks 62-2 4-2-2 PUNTS Number and Average 35-10 5-54.8 Had Blocked 0 0 FGS - PATS Had Blocked 0 0 FGS - PATS Had Blocked 0 0 No. and Yards Plut Returns 2-11 1-1 No. and Yards Kickoff Returns 2-11 1-5 No. and Yards Interception Returns 1-15 1-3 PENALTIES Number and Lost 2-1 2-1 TULDHOWNS 1 2-2 Rushing	Total Offensive Plays (inc. times thrown passing)	61	55
Total Rushing Plays 29 Average gain per rushing play 5.0 Tackles for a loss-number and yards 3.6 NET YARDS PASSING 200 Times thrown - yards lost attempting to pass 2-13 Gross yards passing 213 PASS ATTEMPTS-COMPLETIONS-HAD INTERCEPTED 30-19-1 Ayg gain per pass play (inc# thrown passing) 62-2 KICKOFFS Number-In End Zone-Touchbacks 62-2 FUNTS Number and Average 35-10 Had Blocked 0 No. and Yards Blocked 0 No. and Yards Punt Returns 2-11 No. and Yards Punt Returns 2-11 No. and Yards Interception Returns 2-11 PENALTIES Number and Lost 2-15 FUMBLES Number and Yards 2-15 Rushing 0 Passing 1 EXTRA POINTS Made-Attempts 1-1 Kicking Made-Attempts 1-1 Kicking Made-Attempts 1-1 Kicking Made-Attempts 1-1 Kicking Made-Attempts 1-1 Kicking Made-Attempts <td>Average gain per offensive play</td> <td>5.7</td> <td>4.8</td>	Average gain per offensive play	5.7	4.8
Average gain per rushing play 5.0 3.3 Tackles for a loss-number and yards 3.6 3.6 NET YARDS PASSING 200 190 Times thrown - yards lost attempting to pass 2-13 3-16 Gross yards passing 213 206 PASS ATTEMPTS-COMPLETIONS-HAD INTERCEPTED 30-191 30-191 Avg gain per pass play (inc.# thrown passing) 6.3 5.8 KICKOFFS Number-In End Zone-Touchbacks 62-2 42-2 PUNTS Number and Average 3-51.0 5-54.8 Had Blocked 0 0 FGS - PATs Had Blocked 0 0 Not putting Average 43.3 48.6 TOTAL RETURN YARDAGE (Not Including Kickoffs) 26 6 No. and Yards Kickoff Returns 2-11 1-1 No. and Yards Kickoff Returns 1-12 6-4 No. and Yards Kickoff Returns 1-15 6-4 FUMBLES Number and Vards 2-15 6-4 FUMBLES Number and Lost 2-1 2-1 TOUCHDOWNS 3-1 2-2	NET YARDS RUSHING	145	73
Tackles for a loss-number and yards 3-6 3-6 NET YARDS PASSING 200 190 Times thrown - yards lost attempting to pass 2-13 3-16 Gross yards passing 2-13 2-13 3-16 PASS ATTEMPTS-COMPLETIONS-HAD INTERCEPTED 30-19-1 30-17-1 Ay gain per pass play (inc.# thrown passing) 6-3 5-5 KICKOFFS Number-In End Zone-Touchbacks 6-2 4-2-2 PUNTS Number and Average 3-51.0 5-54.8 Had Blocked 0 0 0 FGS - PATS Had Blocked 0 0 0 Net Punting Average 43.3 48.6 6-6 Net Punting Average 43.3 48.6 6-6 No. and Yards Punt Returns 2-11 1-3 6-6 No. and Yards Kickoff Returns 1-15 1-3 1-3 PENALTIES Number and Lost 2-15 2-2 1-2 TUMBLES Number and Lost 2-1 2-2 1-2 TUMBLES Number and Lost 2-1 2-2 2-2	Total Rushing Plays	29	22
NET YARDS PASSING 200 190 Times thrown - yards lost attempting to pass 2-13 3-16 Gross yards passing 213 200 PASS ATTEMPTS-COMPLETIONS-HAD INTERCEPTED 30-19-1 30-19-1 Avg gain per pass play (inc.# thrown passing) 6-3 5-8 KICKOFFS Number-In End Zone-Touchbacks 6-2-2 4-2-2 PUNTS Number and Average 3-51.0 5-54.8 Had Blocked 0 0 0 FGS - PAT's Had Blocked 0 0 0 Not Punting Average 43.3 4-8 6-6 No. and Yards Punt Returns 2-0 6-6 6-6 No. and Yards Kickoff Returns 2-11 1-1 1-3 POWALTIES Number and Yards 2-15 6-4 1-3 PUMBLES Number and Lost 2-15 6-4 1-4 TOUCHDOWNS 1 2-2 Rushing 1 2-2 Passing 1 2-2 EXTAR POINTS Made-Attempts 1-1 1-2 Kicking Made-	Average gain per rushing play	5.0	3.3
Times thrown - yards lost attempting to pass 2-13 3-16 Gross yards passing 213 206 PASS ATTEMPTS-COMPLETIONS-HAD INTERCEPTED 30-19-1 30-17-1 Avg gain per pass play (inc.# thrown passing) 6-3 5.8 KICKOFFS Number-In End Zone-Touchbacks 6-2 4-2-2 PUNTS Number and Average 3-51.0 0 PUNTS Number and Average 0 0 Had Blocked 0 0 Net Punting Average 43.3 48.6 TOTAL RETURN YARDAGE (Not Including Kickoffs) 26 6 No. and Yards Punt Returns 2-11 1-1 No. and Yards Kickoff Returns 1-15 1-3 No. and Yards Interception Returns 1-15 6-4 FUMBLES Number and Yards 2-15 6-44 FUMBLES Number and Lost 2-15 6-44 FUMBLES Number and Lost 2-15 6-44 FUMBLES Number and Lost 2-1 2-1 Rushing 1-1 2-2 Passing 1-1 1-2 Kic	Tackles for a loss-number and yards	3-6	3-6
Gross yards passing 213 206 PASS ATTEMPTS-COMPLETIONS-HAD INTERCEPTED 30-19-1 30-19-1 Avg gain per pass play (inc.# thrown passing) 6.3 5.8 KICKOFFS Number - In End Zone-Touchbacks 6-2-2 4-2-2 PUNTS Number and Average 35.10 5-54.8 Had Blocked 0 0 0 FGS - PATS Had Blocked 0 0 10-1 Net Punting Average 43.3 48.6 TOTAL RETURN YARDAGE (Not Including Kickoffs) 26 6 No. and Yards Punt Returns 2-11 1-3 No. and Yards Kickoff Returns 1-12 4-57 No. and Yards Kickoff Returns 1-15 1-4 PENAL TIES Number and Yards 2-15 6-44 FUMBLES Number and Lost 2-15 6-44 FUMBLES Number and Lost 2-1 1-2 TOUCHDOWNS 1 2 Rushing 0 0 Passing 1-1 1-2 EXTRA POINTS Made-Attempts 1-1 1-2	NET YARDS PASSING	200	190
PASS ATTEMPTS-COMPLETIONS-HAD INTERCEPTED 30-19-1 30-19-1 Avg gain per pass play (inc.# thrown passing) 6.3 5.8 KICKOFFS Number-In End Zone-Touchbacks 6-2-2 4-2-2 PUNTS Number and Average 3-51.0 5-54.8 Had Blocked 0 0 FGS - PAT'S Had Blocked 0.0 0-1 Net punting Average 43.3 48.6 TOTAL RETURN YARDAGE (Not Including Kickoffs) 26 6-6 No. and Yards Punt Returns 2-1 1-3 No. and Yards Kickoff Returns 1-20 4-57 No. and Yards Interception Returns 1-15 1-3 PENALTIES Number and Lost 2-1 2-1 TOUCHDOWNS 1 2-1 Rushing 0 0 Passing 1 2-2 EXTRA POINTS Made-Attempts 1-1 1-2 Kicking Made-Attempts 1-1 1-2 FIELD GOALS Made-Attempts 4-4 1-1 FIELD GOALS Made-Attempts 1-7-14% 1-1-100%	Times thrown - yards lost attempting to pass	2-13	3-16
Avg gain per pass play (inc.# thrown passing) 6.3 5.8 KICKOFFS Number-In End Zone-Touchbacks 6-2-2 4-2-2 PUNTS Number and Average 3-51.0 5-54.8 Had Blocked 0 0 FGS - PATS Had Blocked 0.0 0 Not Punting Average 43.3 48.6 TOTAL RETURN YARDAGE (Not Including Kickoffs) 26 6 No. and Yards Punt Returns 2-11 1-3 No. and Yards Kickoff Returns 1-20 4-57 No. and Yards Interception Returns 1-15 6-44 FUMBLES Number and Yards 2-15 6-44 FUMBLES Number and Lost 2-1 2-1 TOUCHDOWNS 1 2-1 Rushing 0 0 Passing 1 2-1 EXTRA POINTS Made-Attempts 1-1 1-2 Kicking Made-Attempts 1-1 1-2 FIELD GOALS Made-Attempts 1-7-14% 1-2-50% GOAL TO GO EFFICIENCY 0-1-0% 1-1-100%	Gross yards passing	213	206
KICKOFFS Number-In End Zone-Touchbacks 6-2-2 4-2-2 PUNTS Number and Average 3-51.0 5-54.8 Had Blocked 0 0 FGS - PATS Had Blocked 0 0 Net Punting Average 43.3 48.6 TOTAL RETURN YARDAGE (Not Including Kickoffs) 26 6 No. and Yards Punt Returns 2-11 1-3 No. and Yards Kickoff Returns 1-20 4-57 No. and Yards Interception Returns 1-15 6-44 FUMBLES Number and Yards 2-15 6-44 FUMBLES Number and Lost 2-1 2-1 TOUCHDOWNS 1 2 Rushing 0 0 0 Passing 1 2 EXTRA POINTS Made-Attempts 1-1 1-2 Kicking Made-Attempts 1-1 1-2 FIELD GOALS Made-Attempts 4-4 1-7-148 GOAL TO GO EFFICIENCY 0-1-00 1-1-1000	PASS ATTEMPTS-COMPLETIONS-HAD INTERCEPTED	30-19-1	30-17-1
PUNTS Number and Average 3-51 (0) 5-54.8 Had Blocked 0 0 FGs - PATs Had Blocked 00 0-1 Net Punting Average 43.3 48.6 TOTAL RETURN YARDAGE (Not Including Kickoffs) 26 6 No. and Yards Punt Returns 2-11 1-3 No. and Yards Kickoff Returns 1-20 4-57 No. and Yards Interception Returns 1-15 6-44 FUMBLES Number and Yards 2-15 6-44 FUMBLES Number and Lost 2-1 2-1 TOUCHDOWNS 1 2 Rushing 0 0 Passing 1 2 EXTRA POINTS Made-Attempts 1-1 1-2 Kicking Made-Attempts 1-1 1-2 FIELD GOALS Made-Attempts 4-4 1-1 RED ZONE EFFICIENCY 1-7-14% 1-2-50% GOAL TO GO EFFICIENCY 0-1-0% 1-1-1100%	Avg gain per pass play (inc.# thrown passing)	6.3	5.8
Had Blocked 0 0 FGS - PATs Had Blocked 0-0 0-1 Net Punting Average 43.3 48.6 TOTAL RETURN YARDAGE (Not Including Kickoffs) 26 6 No. and Yards Punt Returns 2-11 1-3 No. and Yards Kickoff Returns 1-20 4-57 No. and Yards Interception Returns 1-15 6-44 FUMBLES Number and Yards 2-15 6-44 FUMBLES Number and Lost 2-1 2-1 TOUCHDOWNS 1 2 Rushing 0 0 Passing 1 2 EXTRA POINTS Made-Attempts 1-1 1-2 Kicking Made-Attempts 1-1 1-2 FIELD GOALS Made-Attempts 4-4 1-1 RED ZONE EFFICIENCY 1-7-14% 1-2-50% GOAL TO GO EFFICIENCY 0-1-0% 1-1-1100%	KICKOFFS Number-In End Zone-Touchbacks	6-2-2	4-2-2
FGS - PATS Had Blocked 0-0 0-1 Net Punting Average 43.3 48.6 TOTAL RETURN YARDAGE (Not Including Kickoffs) 26 6 No. and Yards Punt Returns 2-11 1-3 No. and Yards Kickoff Returns 1-20 4-57 No. and Yards Interception Returns 1-15 6-44 FUMBLES Number and Yards 2-15 6-44 FUMBLES Number and Lost 2-1 2-1 TOUCHDOWNS 1 2 Rushing 0 0 Passing 1 2 EXTRA POINTS Made-Attempts 1-1 1-2 Kicking Made-Attempts 1-1 1-2 FIELD GOALS Made-Attempts 4-4 1-1 RED ZONE EFFICIENCY 1-7-14% 1-2-50% GOAL TO GO EFFICIENCY 0-1-0% 1-1-100%	PUNTS Number and Average	3-51.0	5-54.8
Net Punting Average 43.3 48.6 TOTAL RETURN YARDAGE (Not Including Kickoffs) 26 6 No. and Yards Punt Returns 2-11 1-3 No. and Yards Kickoff Returns 1-20 4-57 No. and Yards Interception Returns 1-15 1-3 PENALTIES Number and Yards 2-15 6-44 FUMBLES Number and Lost 2-1 2-1 TOUCHDOWNS 1 2-1 Rushing 0 0 0 Passing 1 2-2 EXTRA POINTS Made-Attempts 1-1 1-2 Kicking Made-Attempts 1-1 1-2 FIELD GOALS Made-Attempts 1-7 1-7 RED ZONE EFFICIENCY 1-7-14% 1-2-50% GOAL TO GO EFFICIENCY 0-1-0% 1-1-100%	Had Blocked	0	0
TOTAL RETURN YARDAGE (Not Including Kickoffs) 26 6 No. and Yards Punt Returns 2-11 1-3 No. and Yards Kickoff Returns 1-20 4-57 No. and Yards Interception Returns 1-15 1-3 PENALTIES Number and Yards 2-15 6-44 FUMBLES Number and Lost 2-1 2-1 TOUCHDOWNS 1 2 Rushing 0 0 Passing 1 2 EXTRA POINTS Made-Attempts 1-1 1-2 Kicking Made-Attempts 1-1 1-2 FIELD GOALS Made-Attempts 4-4 1-1 RED ZONE EFFICIENCY 1-7-14% 1-2-50% GOAL TO GO EFFICIENCY 0-1-0% 1-1-100%	FGs - PATs Had Blocked	0-0	0-1
No. and Yards Punt Returns 2-11 1-3 No. and Yards Kickoff Returns 1-20 4-57 No. and Yards Interception Returns 1-15 1-3 PENALTIES Number and Yards 2-15 6-44 FUMBLES Number and Lost 2-1 2-1 TOUCHDOWNS 1 2 Rushing 0 0 Passing 1 2 EXTRA POINTS Made-Attempts 1-1 1-2 Kicking Made-Attempts 1-1 1-2 FIELD GOALS Made-Attempts 4-4 1-1 RED ZONE EFFICIENCY 1-7-14% 1-2-50% GOAL TO GO EFFICIENCY 0-1-0% 1-1-100%	Net Punting Average	43.3	48.6
No. and Yards Kickoff Returns 1-20 4-57 No. and Yards Interception Returns 1-15 1-3 PENALTIES Number and Yards 2-15 6-44 FUMBLES Number and Lost 2-1 2-1 TOUCHDOWNS 1 2 Rushing 0 0 Passing 1 2 EXTRA POINTS Made-Attempts 1-1 1-2 Kicking Made-Attempts 1-1 1-2 FIELD GOALS Made-Attempts 4-4 1-1 RED ZONE EFFICIENCY 1-7-14% 1-2-50% GOAL TO GO EFFICIENCY 0-1-0% 1-1-100%	TOTAL RETURN YARDAGE (Not Including Kickoffs)	26	6
No. and Yards Interception Returns 1-15 1-3 PENALTIES Number and Yards 2-15 6-44 FUMBLES Number and Lost 2-1 2-1 TOUCHDOWNS 1 2 Rushing 0 0 Passing 1 1-2 EXTRA POINTS Made-Attempts 1-1 1-2 Kicking Made-Attempts 1-1 1-2 FIELD GOALS Made-Attempts 4-4 1-1 RED ZONE EFFICIENCY 1-7-14% 1-2-50% GOAL TO GO EFFICIENCY 0-1-0% 1-1-100%	No. and Yards Punt Returns	2-11	1-3
PENALTIES Number and Yards 2-15 6-44 FUMBLES Number and Lost 2-1 2-1 TOUCHDOWNS 1 2-1 Rushing 0 0 Passing 1 2 EXTRA POINTS Made-Attempts 1-1 1-2 Kicking Made-Attempts 1-1 1-2 FIELD GOALS Made-Attempts 4-4 1-1 RED ZONE EFFICIENCY 1-7-14% 1-2-50% GOAL TO GO EFFICIENCY 0-1-0% 1-1-100%	No. and Yards Kickoff Returns	1-20	4-57
FUMBLES Number and Lost 2-1 2-1 TOUCHDOWNS 1 2 Rushing 0 0 Passing 1 2 EXTRA POINTS Made-Attempts 1-1 1-2 Kicking Made-Attempts 1-1 1-2 FIELD GOALS Made-Attempts 4-4 1-1 RED ZONE EFFICIENCY 1-7-14% 1-2-50% GOAL TO GO EFFICIENCY 0-1-0% 1-1-100%	No. and Yards Interception Returns	1-15	1-3
TOUCHDOWNS 1 2 Rushing 0 0 Passing 1 2 EXTRA POINTS Made-Attempts 1-1 1-2 Kicking Made-Attempts 1-1 1-2 FIELD GOALS Made-Attempts 4-4 1-2-50% RED ZONE EFFICIENCY 1-7-14% 1-2-50% GOAL TO GO EFFICIENCY 0-1-0% 1-1-100%	PENALTIES Number and Yards	2-15	6-44
Rushing 0 0 Passing 1 2 EXTRA POINTS Made-Attempts 1-1 1-2 Kicking Made-Attempts 1-1 1-2 FIELD GOALS Made-Attempts 4-4 1-1 RED ZONE EFFICIENCY 1-7-14% 1-2-50% GOAL TO GO EFFICIENCY 0-1-0% 1-1-100%	FUMBLES Number and Lost	2-1	2-1
Passing 1 2 EXTRA POINTS Made-Attempts 1-1 1-2 Kicking Made-Attempts 1-1 1-2 FIELD GOALS Made-Attempts 4-4 1-1 RED ZONE EFFICIENCY 1-7-14% 1-2-50% GOAL TO GO EFFICIENCY 0-1-0% 1-1-100%	TOUCHDOWNS	1	2
EXTRA POINTS Made-Attempts 1-1 1-2 Kicking Made-Attempts 1-1 1-2 FIELD GOALS Made-Attempts 4-4 1-1 RED ZONE EFFICIENCY 1-7-14% 1-2-50% GOAL TO GO EFFICIENCY 0-1-0% 1-1-100%	Rushing	0	0
Kicking Made-Attempts 1-1 1-2 FIELD GOALS Made-Attempts 4-4 1-1 RED ZONE EFFICIENCY 1-7-14% 1-2-50% GOAL TO GO EFFICIENCY 0-1-0% 1-1-100%	Passing	1	2
FIELD GOALS Made-Attempts 4-4 1-1 RED ZONE EFFICIENCY 1-7-14% 1-2-50% GOAL TO GO EFFICIENCY 0-1-0% 1-1-100%	EXTRA POINTS Made-Attempts	1-1	1-2
FIELD GOALS Made-Attempts 4-4 1-1 RED ZONE EFFICIENCY 1-7-14% 1-2-50% GOAL TO GO EFFICIENCY 0-1-0% 1-1-100%	Kicking Made-Attempts	1-1	1-2
GOAL TO GO EFFICIENCY 0-1-0% 1-1-100%	FIELD GOALS Made-Attempts	4-4	1-1
GOAL TO GO EFFICIENCY 0-1-0% 1-1-100%	RED ZONE EFFICIENCY	1-7-14%	1-2-50%
	GOAL TO GO EFFICIENCY	0-1-0%	
FINAL SCORE 19 16			
TIME OF POSSESSION 32:17 27:43			

Ball Possession And Drive Chart

#	Time	Time		How Ball	Drive	#	Yds	Yds	Net	1st	Last	How Given	
	Recd	Lost	Poss	Obtained	Began	Play	Gain	Pen	Yds	Down	Scrm	Up	
1	10:32	4:53	5:39	Kickoff	OAK 29	11	44	0	44	3	SD 27	Field Goal	
2	3:14	1:44	1:30	Punt	SD 48	3	33	5	38	2	* SD 14	Fumble 	
3	14:51	9:49	5:02	Punt	OAK 37	8	47	0	47	2	* SD 16	Interception	
4	8:10	5:27	2:43	Punt	SD 48	4	15	-10	5	0	SD 43	Punt	
5	1:29	0:22	1:07	Kickoff	OAK 25	6	70	5	75	4	* SD 13	Touchdown	
6	15:00	10:48	4:12	Kickoff	OAK 40	8	50	-5	45	2	* SD 15	Field Goal	
7	6:14	4:10	2:04	Kickoff	OAK 25	3	9	0	9	0	OAK 34	Punt	
8	0:33	13:54	1:39	Punt	OAK 3	4	21	5	26	1	OAK 29	Punt	
9	11:35	8:38	2:57	Fumble	SD 13	6	11	0	11	1	* SD 2	Field Goal	
10	6:27	2:40	3:47	Punt	OAK 20	9	54	0	54	3	* SD 26	Field Goal	
1	1:37	0:00	1:37	Interception	SD 13	3	-9	0	-9	0	* SD 19	End of Game	
				(457) Aver	age OAK 42								
Sa	an Diego	Charge	rs										
#	Time Recd	Time Lost		How Ball Obtained	Drive	# Play	Yds Gain	Yds Pen	Net Yds	1st Down	Last Scrm	How Given Up	
1					Began	_						•	
1	15:00 4:53	10:32 3:14		Kickoff Kickoff	SD 9	8	91	0	91	3	OAK 47 SD 19		
2	4:53	3:14	1:39		SD 25	3	-6 	0	-6 	0	3D 19	Punt 	
3	1:44	14:51	1:53	Fumble	SD 9	3	9	0	9	0	SD 18	Punt	
4	9:49	8:10	1:39	Interception	SD 6	3	3	0	3	0	SD 9	Punt	
5	5:27	1:29	3:58	Punt	SD 20	14	63	0	63	4	* OAK 17	Field Goal	
6	0:22	0:00	0:22	Kickoff	SD 26	1	5	0	5	0	SD 26	End of Half	
7	10:48	6:14	4:34	Kickoff	SD 23	7	77	0	77	5	* OAK 7	Touchdown	
8	4:10	0:33	3:37	Punt	SD 20	6	8	0	8	1	SD 28	Punt	
9	13:54	11:35	2:19	Punt	SD 5	4	9	0	9	1	SD 16	Fumble	
10	8:38	6:27	2:11	Kickoff	SD 25	3	9	0	9	0	SD 34	Punt	
11	2:40	1:37	1:03	Kickoff	SD 14	4	-5	0	-5	0	SD 9	Interception	
				(182) Aver	age SD 17								
' ir	nside opp	oonent's	20										
ime	of Poss	ession b	y Quar	ter				1st	t	2nd	3rd	4th OT	Tot
isit	or Oak	kland Raid	ders					7:09) ;	8:52	6:49	9:27	32
		n Diego C											

Raiders: 4 - OAK 30

Chargers: 6 - SD 20

Kickoff Drive No.-Start Average

Final Defensive Statistics

Oakland Raiders			R	egular	Defens	ive Pla	ays					S	pecial ⁻	Team	ıs			Misc		
	TKL	AST	COMB	SK	/ YDS	TFL	Q	IN	PD	FF	FR	TKL	AST	FF	FR	BL	TKL	AST	FF	FR
D.Amerson	6	0	6	0	0	0	0	0	1	0	0	0	0	0	0	0	0	0	0	0
B.Irvin	5	1	6	2	8	2	3	0	0	1	0	0	0	0	0	0	0	0	0	0
N.Allen	4	2	6	0	0	0	0	0	1	0	0	0	0	0	0	0	0	0	0	0
P.Riley	5	0	5	0	0	0	0	0	0	1	0	0	0	0	0	0	0	0	0	0
M.Smith	4	1	5	0	0	0	0	0	0	0	1	0	0	0	0	0	0	0	0	0
K.Mack	2	2	4	0	0	0	2	0	0	0	0	0	0	0	0	0	0	0	0	0
D.Autry	3	0	3	1	8	2	1	0	0	0	0	0	0	0	0	0	0	0	0	0
T.Carrie	3	0	3	0	0	0	0	0	0	0	0	0	0	0	0	0	0	0	0	0
R.Nelson	2	1	3	0	0	0	0	1	1	0	0	0	0	0	0	0	0	0	0	0
S.Smith	2	0	2	0	0	0	0	0	0	0	0	0	0	0	0	0	0	0	0	0
J.Ellis	1	1	2	0	0	1	0	0	0	0	0	0	0	0	0	0	0	0	0	0
J.Cowser	1	1	2	0	0	0	0	0	0	0	0	0	0	0	0	0	0	0	0	0
J.Ward	1	0	1	0	0	0	1	0	0	0	0	0	0	0	0	0	0	0	0	0
D.Williams	1	0	1	0	0	0	0	0	0	0	0	0	0	0	0	0	0	0	0	0
D.Latham	0	1	1	0	0	0	0	0	1	0	0	0	0	0	0	0	0	0	0	0
D.Bates	0	0	0	0	0	0	0	0	0	0	0	2	0	0	0	0	0	0	0	0
B.Trawick	0	0	0	0	0	0	0	0	0	0	0	1	0	0	0	0	0	0	0	0
J.Holton	0	0	0	0	0	0	0	0	0	0	0	1	0	0	0	0	0	0	0	0
C.James	0	0	0	0	0	0	0	0	0	0	0	1	0	0	0	0	0	0	0	0
K.McGill	0	0	0	0	0	0	0	0	0	0	0	0	0	0	0	1	0	0	0	0
G.Jackson	0	0	0	0	0	0	0	0	0	0	0	0	0	0	0	0	1	0	0	0
S.Roberts	0	0	0	0	0	0	0	0	0	0	0	0	0	0	0	0	1	0	0	0
Total	40	10	50	3	16	5	7	1	4	2	1	5	0	0	0	1	2	0	0	0

TKL = Tackle AST = Assist COMB = Combined QH=QB Hit IN = Interception PD = Pass Defense FF = Forced Fumble FR = Fumble Recovery

San Diego Chargers			R	egular	Defens	ive Pla	ays					S	pecial	Team	S			Misc		
	TKL	AST	COMB	SK	/ YDS	TFL (QH	IN	PD	FF	FR	TKL	AST	FF	FR	BL	TKL	AST	FF	FR
J.Addae	8	0	8	0	0	0	0	0	0	0	0	0	0	0	0	0	0	0	0	0
M.Ingram	5	1	6	1	7	1	2	0	1	2	0	0	0	0	0	0	0	0	0	0
J.Brown	5	1	6	0	0	1	0	0	1	0	0	0	0	0	0	0	0	0	0	0
T.Williams	5	0	5	0	0	0	0	0	1	0	0	0	0	0	0	0	0	0	0	0
T.Reed	4	0	4	0	0	0	0	1	1	0	0	1	0	0	0	0	0	0	0	0
J.Bosa	3	1	4	1	6	1	1	0	0	0	0	0	0	0	0	0	0	0	0	0
D.Perryman	3	1	4	0	0	1	0	0	0	0	0	0	0	0	0	0	0	0	0	0
K.Emanuel	3	0	3	0	0	1	0	0	0	0	1	0	0	0	0	0	0	0	0	0
D.Lowery	3	0	3	0	0	0	0	0	0	0	0	0	0	0	0	0	0	0	0	0
D.Square	2	1	3	0	0	0	0	0	0	0	0	0	0	0	0	0	0	0	0	0
K.Toomer	2	0	2	0	0	0	0	0	0	0	0	1	0	0	0	0	0	0	0	0
C.Hayward	1	0	1	0	0	0	0	0	1	0	0	0	0	0	0	0	0	0	0	0
R.Carrethers	1	0	1	0	0	0	0	0	0	0	0	0	0	0	0	0	0	0	0	0
A.Phillips	1	0	1	0	0	0	0	0	0	0	0	0	0	0	0	0	0	0	0	0
C.Landrum	0	1	1	0	0	0	1	0	0	0	0	0	0	0	0	0	0	0	0	0
R.McClain	0	0	0	0	0	0	0	0	0	0	0	1	0	0	0	0	0	0	0	0
To.Williams	0	0	0	0	0	0	0	0	0	0	0	0	1	0	0	0	0	0	0	0
S.McGrath	0	0	0	0	0	0	0	0	0	0	0	0	0	0	0	0	1	0	0	0
D.Inman	0	0	0	0	0	0	0	0	0	0	0	0	0	0	0	0	1	0	0	0
Total	46	6	52	2	13	5	4	1	5	2	1	3	1	0	0	0	2	0	0	0

Oakland Raiders vs San Diego Chargers 12/18/2016 at Qualcomm Stadium

First Half Summary

						ГΗ	Σ ι Ι	ПС	111	St	ווווג	HC	_									
		PE	RIOD S										TIME	OF POS		ION						
Raiders				7 = 10					aiders					16:01								
Chargers			7	3 = 10					harge		DI			13:59	1							
Team	Qtr	Time	Plav D	escript	ion (Ext	ra Poi	nt) (E				Plays -								,	Visito	or F	Home
Chargers	1		-	-	yd. pass						k) (8-9	1 4.	28)								0	7
Raiders	1		_		5 yd. Field					0 11101	, (0)	.,	20)								3	7
Chargers	2				. Field Go				,												3	10
Raiders	2			_	yd. pass				nikow	/ski k	(ick) (6	5-75,	1:07)							1	0	10
					-																~.	
TOTAL FIRST	r DOWNS													O.	akiand	l Raider 1			San D	iego (Inarg	ers 7
	wns Rushii		na-by P	enalty												6 - 4 -					1 - 6	
THIRD DOWN		-		or idity												2-5-409						
TOTAL NET Y																20						165
Total Off	fensive Pla	ays														3						31
NET YARDS I		-														10	7					45
NET YARDS I	PASSING															10	2				1	120
Gross Y	ards Passi	ng														10	8				1	123
Times th	rown-yard	s lost att	empting	to pas	s											1-	6					1-3
Pass Attempt	ts-Comple	etions-H	ad Inter	cepted											1	5 - 11 -	1			1	8 - 9	- 0
Punts-Numbe	er and Ave	erage														1 - 4	3				3 - 4	6.3
Penalties-Nu	mber and	Yards														1 - 1	0				4 -	34
Fumbles-Nun	nber and l	Lost														2 -						- 0
Red Zone Eff	-															1-3-339					0-1-	
Average Driv	e Start															OAK 3	9				SD	16
		0	akland	Raide	rs										San	Diego	Charge	ers				
RUSHING				ATT	YDS	AVG		LG	TD	F	RUSHI	NG					ATT	YDS	ΑV	'G	LG	TD
L.Murray				6	50	8.3		33	0	R	R.Hillma	an					4	25	6	.3	17	0
J.Richard				3	28	9.3		23	0	K	(.Farro	W					8	20	2	.5	6	0
D.Washingtor	า			5	23	4.6		12	0													
D.Carr				1	6	6.0		6	0													
Total				15	107	7.1		33	0	Т	Γotal						12	45	3	.8	17	0
PASSING		ATT	CMP	YDS	SK/YD	TD	LG I	N	RT	P	PASSII	NG			ATT	CMP	YDS	SK/YE) TD	LG	IN	RT
D.Carr		15	11	108	1/6	1	28	1	87.6	- <u> </u>	P.Rivers	S			18	9	123	1/3	3 1	47	0	90.7
Total		15	11	108	1/6	1	28	1	87.6	Т	Γotal				18	9	123	1/3	3 1	47	0	90.7
PASS RECEI	VING		TAR	REC	YDS	AVG		LG	TD	P	PASS F	RECE	IVING	;		TAR	REC	YDS	ΑV	'G	LG	TD
M.Crabtree			5	4	35	8.8		13	1	T	Г.Benja	min				2	2	56	28	.0	47	1
J.Richard			4	3	8	2.7		10	0		H.Henry					3	2	30	15		20	0
A.Cooper			1	1	28	28.0		28	0		D.Inma	n				4	2	15	7	.5	9	0
M.Rivera			1	1	15	15.0		15	0	Α	A.Gates	6				2	1	11	11	.0	11	0
D.Washingtor	า		2	1	11	11.0		11	0	K	(.Farro	W				2	1	6	6	.0	6	0
L.Murray			1	1	11	11.0		11	0	Т	y.Willi،	ams				5	1	5	5	.0	5	0
S.Roberts			1	0	0	0.0		0	0													
Total			15	11	108	9.8		28	1	T	Γotal					18	9	123	13	.7	47	1
Oakland Raid	ders				Regu	lar De	fensi	ve P	lays					Spe	ecial ⁻	Геатѕ				Misc		
		TK	L AS	T CON	ЛВ S	SK /	YDS	TFL	Q	IN	PD	FF	FR	TKL	AST	FF	FR	BL T	KL	AST	FF	FR
N.Allen			3	2	5	0	0	C	0 (0	1	0	0	0		0 0	0	0	0	0	0	0
B.Irvin			3	1	4	1	3	1	1	0	0	1	0	0		0 0	0	0	0	0	0	0
D.Amerson			3	0	3	0	0	C	0 (0	1	0	0	0		0 0	0	0	0	0	0	0
K.Mack			1	2	3	0	0	C) 1	0	0	0	0	0		0 0	0	0	0	0	0	0
Total		1	10	5	15	1	3	1	2	0	2	1	0	0		0 0	0	0	0	0	0	0

Oakland Raiders vs San Diego Chargers 12/18/2016 at Qualcomm Stadium

First Half Summary

San Diego Chargers			R	egular	Defens	ive Pla	ays					S	Special [*]	Team	าร			Misc		
	TKL	AST	COMB	SK	/ YDS	TFL	QH	IN	PD	FF	FR	TKL	AST	FF	FR	BL	TKL	AST	FF	FR
J.Addae	6	0	6	0	0	0	0	0	0	0	0	0	0	0	0	0	0	0	0	0
J.Brown	5	1	6	0	0	1	0	0	1	0	0	0	0	0	0	0	0	0	0	0
D.Perryman	3	0	3	0	0	1	0	0	0	0	0	0	0	0	0	0	0	0	0	0
J.Bosa	2	0	2	1	6	1	1	0	0	0	0	0	0	0	0	0	0	0	0	0
Total	16	1	17	1	6	3	1	0	1	0	0	0	0	0	0	0	0	0	0	0

Oakland Raiders vs San Diego Chargers at Qualcomm Stadium First Quarter Play By Play 12/18/2016 OAK wins the coin toss and elects to defer. SD elects to Receive, and OAK elects to defend the east goal. S.Janikowski kicks 64 yards from OAK 35 to SD 1. I.Burse to SD 18 for 17 yards (B.Trawick). PENALTY on SD-T.Reed, Offensive Holding, 9 yards, enforced at SD 18. San Diego Chargers at 15:00, (1st play from scrimmage 14:55) 1-10-SD 9 (14:55) K.Farrow up the middle to SD 15 for 6 yards (P.Riley). 2-4-SD 15 (14:13) (Shotgun) P.Rivers pass short middle to H.Henry to SD 35 for 20 yards (N.Allen, R.Nelson). P1 1-10-SD 35 (13:25) K.Farrow right tackle to SD 36 for 1 yard (K.Mack, B.Irvin). (12:43) (Shotgun) P.Rivers pass short right to D.Inman pushed ob at SD 42 for 6 yards (D.Amerson). 2-9-SD 36 3-3-SD 42 (12:02) (Shotgun) P.Rivers pass short left to D.Inman to OAK 49 for 9 yards (T.Carrie). P2 1-10-OAK 49 (11:25) K.Farrow up the middle to OAK 47 for 2 yards (J.Ward, N.Allen). 2-8-OAK 47 (10:46) P.Rivers pass incomplete deep right to Ty. Williams. 3-8-OAK 47 (10:39) (Shotgun) P.Rivers pass deep right to T.Benjamin for 47 yards, TOUCHDOWN. P3 J.Lambo extra point is GOOD, Center-M.Windt, Holder-K.Clemens. OAK 0 SD 7, 8 plays, 91 yards, 4:28 drive, 4:28 elapsed J.Lambo kicks 56 yards from SD 35 to OAK 9. D.Washington to OAK 29 for 20 yards (T.Reed). Oakland Raiders at 10:32, (1st play from scrimmage 10:26) 1-10-OAK 29 (10:26) (Shotgun) D.Carr pass short left to M.Crabtree to OAK 37 for 8 yards (T.Reed). 2-2-OAK 37 (9:40) (Shotgun) L.Murray up the middle to OAK 41 for 4 yards (K.Toomer). R 1 1-10-OAK 41 (9:02) (Shotgun) D.Carr pass short middle to M.Crabtree to 50 for 9 yards (J.Addae). 2-1-50 (8:20) (Shotgun) D. Washington up the middle to SD 46 for 4 yards (D. Square). R2 1-10-SD 46 (7:42) (Shotgun) D. Washington up the middle to SD 44 for 2 yards (J.Addae). 2-8-SD 44 (7:03) (Shotgun) D.Carr pass incomplete short left to J.Richard. 3-8-SD 44 (6:59) (Shotgun) D.Carr pass short left to M.Rivera pushed ob at SD 29 for 15 yards (J.Addae). P3 1-10-SD 29 (6:14) (Shotgun) D.Carr scrambles right end ran ob at SD 23 for 6 yards (J.Addae). 2-4-SD 23 (5:40) (Shotgun) L.Murray right end to SD 27 for -4 yards (M.Ingram), FUMBLES (M.Ingram), ball out of bounds at SD 27. 3-8-SD 27 (5:03) (Shotgun) D.Carr pass incomplete short right to M.Crabtree (T.Williams). 4-8-SD 27 (4:58) S.Janikowski 45 yard field goal is GOOD, Center-J.Condo, Holder-M.King. OAK 3 SD 7, 11 plays, 44 yards, 5:39 drive, 10:07 elapsed S.Janikowski kicks 65 yards from OAK 35 to end zone, Touchback. San Diego Chargers at 4:53 1-10-SD 25 (4:53) P.Rivers pass incomplete deep right to D.Inman (N.Allen). 2-10-SD 25 (4:45) R.Hillman left end to SD 22 for -3 yards (J.Ellis, K.Mack). 3-13-SD 22 (4:01) (Shotgun) P.Rivers sacked at SD 19 for -3 yards (B.Irvin). 4-16-SD 19 (3:25) D.Kaser punts 52 yards to OAK 29, Center-M.Windt. J.Richard to OAK 37 for 8 yards (K.Toomer). PENALTY on SD-K. Toomer, Face Mask (15 Yards), 15 yards, enforced at OAK 37. Oakland Raiders at 3:14 1-10-SD 48 (3:14) PENALTY on SD-J.Bosa, Neutral Zone Infraction, 5 yards, enforced at SD 48 - No Play. 1-5-SD 43 (3:14) (Shotgun) J.Richard left end to SD 37 for 6 yards (D.Perryman). R4 1-10-SD 37 (2:37) (Shotgun) J.Richard left tackle to SD 14 for 23 yards (J.Addae). R5 1-10-SD 14 (1:52) (Shotgun) L.Murray right guard to SD 10 for 4 yards (M.Ingram), FUMBLES (M.Ingram), RECOVERED by SD-K.Emanuel at SD 9. K.Emanuel to SD 9 for no gain (G.Jackson). The Replay Official reviewed the fumble ruling, and the play was Upheld. The ruling on the field stands. San Diego Chargers at 1:44 1-10-SD 9 (1:44) K.Farrow up the middle to SD 13 for 4 yards (N.Allen).

2-6-SD 13 (1:07) K.Farrow up the middle to SD 12 for -1 yards (D.Autry). 3-7-SD 12

(:23) (Shotgun) P.Rivers pass short right to K.Farrow to SD 18 for 6 yards (B.Irvin). FUMBLES (B.Irvin), ball out of bounds at SD 18.

END OF QUARTER		Time	F	irst D	owns		Effici	encies
	Score	Poss	R	P	X	T	3 Down	4 Down
Oakland Raiders	3	7:09	4	1	0	5	1/2	0/0
San Diego Chargers	7	7:51	0	3	0	3	2/4	0/0

Second Quarter Play By Play 12/18/2016 San Diego Chargers continued. 4-1-SD 18 (15:00) D.Kaser punts 45 yards to OAK 37, Center-M.Windt, fair catch by J.Richard. Oakland Raiders at 14:51 1-10-OAK 37 (14:51) (Shotgun) L.Murray up the middle to OAK 41 for 4 yards (D.Perryman). 2-6-OAK 41 Р6 (14:10) (Shotgun) D.Carr pass short left to D.Washington pushed ob at SD 48 for 11 yards (J.Addae). 1-10-SD 48 (13:27) (Shotgun) D.Carr pass short left to J.Richard to OAK 47 for -5 yards (D.Perryman). 2-15-OAK 47 (12:53) (Shotgun) D.Carr pass short middle to M.Crabtree to SD 48 for 5 yards (J.Brown). 3-10-SD 48 **P7** (12:09) (Shotgun) D.Carr pass short left to A.Cooper to SD 20 for 28 yards (T.Reed). 1-10-SD 20 (11:22) (Shotgun) J.Richard left tackle to SD 21 for -1 yards (J.Brown). 2-11-SD 21 (10:41) (Shotgun) D. Washington right guard to SD 16 for 5 yards (J. Brown). 3-6-SD 16 (9:58) (Shotgun) D.Carr pass short middle intended for S.Roberts INTERCEPTED by T.Reed at SD 3. T.Reed to SD 6 for 3 yards (S.Roberts). San Diego Chargers at 9:49 1-10-SD 6 (9:49) K.Farrow up the middle to SD 8 for 2 yards (D.Williams, K.Mack). 2-8-SD 8 (9:08) (Shotgun) K.Farrow up the middle to SD 9 for 1 yard (J.Cowser). 3-7-SD 9 (8:25) (Shotgun) P.Rivers pass incomplete short right to Ty. Williams. 4-7-SD 9 (8:22) D.Kaser punts 42 yards to OAK 49, Center-M.Windt. J.Richard to SD 48 for 3 yards (R.McClain, To.Williams). Oakland Raiders at 8:10 1-10-SD 48 (8:10) (Shotgun) D. Washington up the middle to SD 48 for no gain (R. Carrethers). 2-10-SD 48 (7:33) (Shotgun) D.Carr sacked at OAK 46 for -6 yards (J.Bosa). Timeout #1 by SD at 06:50. 3-16-OAK 46 (6:50) (Shotgun) D.Carr pass short left to L.Murray to SD 43 for 11 yards (J.Bosa). PENALTY on OAK-S.Roberts, Illegal Block Above the Waist, 10 yards, enforced at SD 43. 3-15-OAK 47 (6:17) (Shotgun) D.Carr pass short left to J.Richard to SD 43 for 10 yards (C.Hayward, J.Brown). 4-5-SD 43 (5:35) M.King punts 43 yards to end zone, Center-J.Condo, Touchback. San Diego Chargers at 5:27 1-10-SD 20 (5:27) (Shotgun) P.Rivers pass incomplete short left to D.Inman. 2-10-SD 20 (5:21) (Shotgun) P.Rivers pass incomplete deep left to A.Gates [J.Ward]. SD-K.Dunlap was injured during the play. 3-10-SD 20 P4 (5:16) (Shotgun) P.Rivers pass short left to A.Gates to SD 31 for 11 yards (S.Smith). 1-10-SD 31 (4:34) R.Hillman left end to SD 39 for 8 yards (N.Allen, J.Cowser). 2-2-SD 39 (3:50) P.Rivers pass incomplete deep left to Ty. Williams. 3-2-SD 39 P5 (3:44) (Shotgun) P.Rivers pass short right to H.Henry to SD 49 for 10 yards (M.Smith, N.Allen). 1-10-SD 49 (3:16) R.Hillman right guard to OAK 34 for 17 yards (R.Nelson). R6 (2:47) R.Hillman left guard to OAK 31 for 3 yards (B.Irvin). 1-10-OAK 34 2-7-OAK 31 (2:04) P.Rivers pass incomplete deep middle to Ty.Williams (D.Amerson) [K.Mack]. Two-Minute Warning 3-7-OAK 31 **P7** (1:57) (Shotgun) P.Rivers pass short right to T.Benjamin ran ob at OAK 22 for 9 yards (D.Amerson). 1-10-OAK 22 (1:51) (Shotgun) P.Rivers pass short right to Ty. Williams pushed ob at OAK 17 for 5 yards (D.Amerson). 2-5-OAK 17 (1:46) (Shotgun) P.Rivers pass incomplete deep right to H.Henry. 3-5-OAK 17 (1:40) (Shotgun) P.Rivers pass incomplete short right to K.Farrow. 4-5-OAK 17 (1:33) J.Lambo 35 yard field goal is GOOD, Center-M.Windt, Holder-K.Clemens. OAK 3 SD 10, 14 plays, 63 yards, 3:58 drive, 13:31 elapsed J.Lambo kicks 65 yards from SD 35 to end zone, Touchback. Oakland Raiders at 1:29, (1st play from scrimmage 1:28) 1-10-OAK 25 (1:28) (Shotgun) L.Murray up the middle to OAK 34 for 9 yards (J.Brown). 2-1-OAK 34 (1:07) (Shotgun) L.Murray up the middle to SD 33 for 33 yards (D.Lowery). R8 Timeout #1 by OAK at 00:56. R9 1-10-SD 33 (:56) (Shotgun) D. Washington up the middle to SD 21 for 12 yards (A.Phillips). Timeout #2 by OAK at 00:47. 1-10-SD 21 (:47) (Shotgun) D.Carr pass incomplete short middle to D.Washington (J.Brown).

(:42) (Shotgun) D.Carr pass short right to J.Richard to SD 18 for 3 yards (J.Brown, D.Square).

2-10-SD 21

Oakland Raiders vs San Diego Chargers at Qualcomm Stadium

Timeout #3 by OAK at 00:32.

3-7-SD 18 (:32) (Shotgun) D.Carr pass incomplete deep middle to C.Walford.

PENALTY on SD-D.Lowery, Defensive Holding, 5 yards, enforced at SD 18 - No Play.

1-10-SD 13 (:27) (Shotgun) D.Carr pass incomplete short right to M.Crabtree (T.Williams).

The Replay Official reviewed the incomplete pass ruling, and the play was REVERSED.

(Shotgun) D.Carr pass short right to M.Crabtree for 13 yards, TOUCHDOWN.

S.Janikowski extra point is GOOD, Center-J.Condo, Holder-M.King.

OAK 10 SD 10, 6 plays, 75 yards, 1 penalty, 1:07 drive, 14:38 elapsed

S.Janikowski kicks 49 yards from OAK 35 to SD 16. H.Henry pushed ob at SD 26 for 10 yards (J.Holton).

San Diego Chargers at 0:22, (1st play from scrimmage 0:18)

1-10-SD 26 (:18) (Shotgun) K.Farrow up the middle to SD 31 for 5 yards (P.Riley).

END OF QUARTER		Time	F	irst D	owns		Efficiencies			
	Score	Poss	R	P	X	T	3 Down	4 Down		
Oakland Raiders	10	8:52	2	3	1	6	1/3	0/0		
San Diego Chargers	10	6:08	1	3	0	4	3/5	0/0		

X10 P11

Third Quarter 12/18/2016 Play By Play

OAK elects to Receive, and SD elects to defend the West goal.

J.Lambo kicks 55 yards from SD 35 to OAK 10, out of bounds.

Oakland 1	Raiders	at	15:00
-----------	---------	----	-------

1-10-OAK 40	(15:00) (Shotgun) D.Carr pass incomplete short right to D.Washington.	
2-10-OAK 40	(14:55) (Shotgun) D.Carr pass short right to M.Crabtree to OAK 46 for 6 yards (T.Williams).	
3-4-OAK 46	(14:12) (Shotgun) D.Carr pass short left to C.Walford to SD 41 for 13 yards (D.Lowery).	P12
<u>1-10-SD 41</u>	(13:31) (Shotgun) PENALTY on OAK-R.Hudson, False Start, 5 yards, enforced at SD 41 - No Play.	
1-15-SD 46	(13:09) (Shotgun) D.Carr pass deep middle to A.Holmes to SD 23 for 23 yards (J.Addae, D.Perryman) [M.Ingram].	P13
<u>1-10-SD 23</u>	(12:24) (Shotgun) L.Murray right tackle to SD 20 for 3 yards (D.Square).	
2-7-SD 20	(11:41) (Shotgun) D.Carr pass short left to S.Roberts to SD 15 for 5 yards (T.Williams).	
3-2-SD 15	(10:56) (Shotgun) D.Carr pass incomplete short right to M.Crabtree (M.Ingram).	
4-2-SD 15	(10:52) S.Janikowski 33 yard field goal is GOOD, Center-J.Condo, Holder-M.King.	
	OAK 13 SD 10. 8 plays, 45 yards, 4:12 drive, 4:12 elapsed	

OAK 13 SD 10, 8 plays, 45 yards, 4:12 drive, 4:12 elapsed

S.Janikowski kicks 63 yards from OAK 35 to SD 2. I.Burse to SD 23 for 21 yards (C.James).

San Diego Chargers at 10:48, (1st play from scrimmage 10:42)

1-10-SD 23	(10:42) P.Rivers pass deep left to D.Inman to SD 44 for 21 yards (S.Smith).	P8
<u>1-10-SD 44</u>	(10:01) K.Farrow right tackle to 50 for 6 yards (M.Smith).	
2-4-50	(9:23) R.Hillman up the middle to 50 for no gain (M.Smith).	
3-4-50	(8:36) (Shotgun) P.Rivers pass short middle to D.Inman to OAK 44 for 6 yards (D.Amerson).	P9
1-10-OAK 44	(7:52) P.Rivers pass short left to Ty. Williams ran ob at OAK 33 for 11 yards (T.Carrie).	P10
1-10-OAK 33	(7:08) (Shotgun) P.Rivers pass short right to D.Inman to OAK 7 for 26 yards (T.Carrie).	P11
<u>1-7-OAK 7</u>	(6:19) (Shotgun) P.Rivers pass short left to H.Henry for 7 yards, TOUCHDOWN.	P12
	J.Lambo extra point is Blocked (K.McGill), Center-M.Windt, Holder-K.Clemens.	

OAK 13 SD 16, 7 plays, 77 yards, 4:34 drive, 8:46 elapsed

J.Lambo kicks 65 yards from SD 35 to end zone, Touchback.

Oakland Raiders at 6:14

	1-10-OAK 25	(6:14) (Shotgun) J.Richard up the middle to OAK 29 for 4 yards (M.Ingram).
	2-6-OAK 29	(5:34) (Shotgun) D.Carr pass short right to J.Richard pushed ob at OAK 34 for 5 yards (T.Williams).
		Timeout #1 by SD at 04:56.
	3-1-OAK 34	(4:56) (Shotgun) L.Murray up the middle to OAK 34 for no gain (K.Toomer). SD-D.Perryman was injured during the play.
	4-1-OAK 34	(4:18) M.King punts 46 yards to SD 20, Center-J.Condo, fair catch by I.Burse.
c.	n Diago Changons	at 4:10

San Diego Chargers at 4:10

1-10-SD 20	(4:10) R.Hillman right guard to SD 27 for 7 yards (R.Nelson).	
2-3-SD 27	(3:30) R.Hillman left guard to SD 29 for 2 yards (K.Mack, J.Ellis).	
3-1-SD 29	(2:41) (Shotgun) P.Rivers pass short right to Ty. Williams to SD 32 for 3 yards (D.Amerson).	P13
<u>1-10-SD 32</u>	(2:05) K.Farrow up the middle to SD 36 for 4 yards (D.Autry).	
2-6-SD 36	(1:22) (Shotgun) P.Rivers pass incomplete short left to Ty.Williams.	
3-6-SD 36	(1:18) (Shotgun) P.Rivers sacked at SD 28 for -8 yards (D.Autry).	
4-14-SD 28	(:43) D.Kaser punts 69 yards to OAK 3, Center-M.Windt, out of bounds.	

P14

Oakland Raiders at 0:33

1-10-OAK 3	(:33) (Shotgun) D.Carr pass deep middle to M.Crabtree to OAK 22 for 19 yards (T.Williams).
------------	--

1-10-OAK 22 (:01) (Shotgun) PENALTY on SD-M.Ingram, Neutral Zone Infraction, 5 yards, enforced at OAK 22 - No Play.

END OF QUARTER		Time	F	First Downs Effic			Effici	ciencies		
	Score	Poss	R	P	X	T	3 Down	4 Down		
Oakland Raiders	13	6:49	0	3	0	3	1/3	0/0		
San Diego Chargers	16	8:11	0	6	0	6	2/3	0/0		

Fourth Quarter Play By Play 12/18/2016 Oakland Raiders continued. 1-5-OAK 27 (15:00) (Shotgun) J.Richard left end to OAK 29 for 2 yards (T.Reed). 2-3-OAK 29 (14:18) (Shotgun) D.Carr pass deep left to M.Rivera to SD 42 for 29 yards (K.Emanuel). San Diego challenged the pass completion ruling, and the play was REVERSED. (Shotgun) D.Carr pass incomplete deep left to M.Rivera. 3-3-OAK 29 (14:13) (Shotgun) D.Carr pass incomplete deep left to A.Cooper (C.Hayward). 4-3-OAK 29 (14:06) M.King punts 64 yards to SD 7, Center-J.Condo. I.Burse to SD 18 for 11 yards (D.Bates). PENALTY on SD-A.Phillips, Offensive Holding, 5 yards, enforced at SD 10. San Diego Chargers at 13:54 1-10-SD 5 (13:54) K.Farrow up the middle to SD 8 for 3 yards (N.Allen). 2-7-SD 8 (13:13) K.Farrow up the middle to SD 12 for 4 yards (P.Riley, M.Smith). Timeout #2 by SD at 12:28. 3-3-SD 12 (12:28) (Shotgun) K.Farrow up the middle to SD 16 for 4 yards (B.Irvin, D.Latham). R14 (11:44) K.Farrow up the middle to SD 14 for -2 yards (P.Riley), FUMBLES (P.Riley), RECOVERED by OAK-M.Smith at SD 14, M.Smith to SD 1-10-SD 16 13 for 1 yard (S.McGrath). Oakland Raiders at 11:35 1-10-SD 13 (11:35) (Shotgun) L.Murray up the middle to SD 13 for no gain (M.Ingram). 2-10-SD 13 (10:53) (Shotgun) D.Carr pass short right to J.Olawale to SD 1 for 12 yards (T.Reed, M.Ingram). P15 1-1-SD 1 (10:10) (Shotgun) L.Murray right end to SD 1 for no gain (K.Emanuel). 2-1-SD 1 (9:32) (Shotgun) D.Carr pass incomplete short right to C.Walford. 3-1-SD 1 (9:27) (Shotgun) L.Murray left end to SD 2 for -1 yards (K.Emanuel). 4-2-SD 2 (8:44) S.Janikowski 21 yard field goal is GOOD, Center-J.Condo, Holder-M.King. OAK 16 SD 16, 6 plays, 11 yards, 2:57 drive, 6:22 elapsed S.Janikowski kicks 65 yards from OAK 35 to end zone, Touchback. San Diego Chargers at 8:38 1-10-SD 25 (8:38) P.Rivers pass short right to K.Farrow ran ob at SD 33 for 8 yards (P.Riley). 2-2-SD 33 (7:58) K.Farrow up the middle to SD 33 for no gain (M.Smith). 3-2-SD 33 (7:13) (Shotgun) P.Rivers pass short left to Ty. Williams to SD 34 for 1 yard (D.Amerson). 4-1-SD 34 (6:36) D.Kaser punts 66 yards to end zone, Center-M.Windt, Touchback. Oakland Raiders at 6:27 1-10-OAK 20 (6:27) (Shotgun) L.Murray up the middle to OAK 47 for 27 yards (D.Lowery, C.Landrum). R16 (5:40) (Shotgun) D.Carr pass short left to S.Roberts pushed ob at SD 31 for 22 yards (T.Williams) [C.Landrum]. P17 1-10-OAK 47 1-10-SD 31 (5:08) (Shotgun) D.Carr pass incomplete short right to C.Walford 2-10-SD 31 (5:03) (Shotgun) J.Richard up the middle to SD 29 for 2 yards (J.Bosa). 3-8-SD 29 (4:23) (Shotgun) D.Carr scrambles right end ran ob at SD 22 for 7 yards (J.Addae). R18 Oakland challenged the short of the line to gain ruling, and the play was REVERSED. (Shotgun) D.Carr scrambles right end ran ob at SD 21 for 8 yards (J.Addae). (4:16) (Shotgun) L.Murray up the middle to SD 19 for 2 yards (K.Emanuel, J.Bosa). 1-10-SD 21 2-8-SD 19 (3:33) (Shotgun) D.Carr pass incomplete short left to A.Cooper. 3-8-SD 19 (3:28) (Shotgun) D.Carr sacked at SD 26 for -7 yards (M.Ingram). 4-15-SD 26 (2:42) S.Janikowski 44 yard field goal is GOOD, Center-J.Condo, Holder-M.King. OAK 19 SD 16, 9 plays, 54 yards, 3:47 drive, 12:20 elapsed S.Janikowski kicks 60 yards from OAK 35 to SD 5. G.Davis to SD 14 for 9 yards (D.Bates). San Diego Chargers at 2:40, (1st play from scrimmage 2:35) 1-10-SD 14 (2:35) (Shotgun) P.Rivers pass incomplete short right to T.Benjamin. 2-10-SD 14 (2:31) (Shotgun) P.Rivers sacked at SD 9 for -5 yards (B.Irvin). Two-Minute Warning 3-15-SD 9 (2:00) (Shotgun) P.Rivers pass incomplete short middle (D.Latham) [K.Mack]. 4-15-SD 9 (1:51) (Shotgun) P.Rivers pass deep right intended for D.Inman INTERCEPTED by R.Nelson [B.Irvin] at SD 28. R.Nelson to SD 13 for 15 yards (D.Inman). Oakland Raiders at 1:37 1-10-SD 13 (1:37) (Shotgun) D.Carr kneels to SD 15 for -2 yards.

2-12-SD 15

3-16-SD 19

(:58) (Shotgun) D.Carr kneels to SD 19 for -4 yards. (:19) (Shotgun) D.Carr kneels to SD 22 for -3 yards.

Oakland Raiders vs San	Diego Chargers at	Qualcomm Stadium
------------------------	-------------------	------------------

END OF QUARTER		Time	F	irst D	owns		Efficiencies		
	Score	Poss	R	P	X	T	3 Down	4 Down	
Oakland Raiders	19	9:27	2	2	0	4	1/5	0/0	
San Diego Chargers	16	5:33	1	0	0	1	1/3	0/1	

Miscellaneous Statistics Report

Oakland Raiders vs San Diego Chargers 12/18/2016 at Qualcomm Stadium

Ten Lo	ngest	Plays for Oakla	and Raiders
Yards	Qtr	Play Start	Play Description
33	2	2-1-OAK 34	(1:07) (Shotgun) L.Murray up the middle to SD 33 for 33 yards (D.Lowery).
28	2	3-10-SD 48	(12:09) (Shotgun) D.Carr pass short left to A.Cooper to SD 20 for 28 yards (T.Reed).
27	4	1-10-OAK 20	(6:27) (Shotgun) L.Murray up the middle to OAK 47 for 27 yards (D.Lowery, C.Landrum).
23	1	1-10-SD 37	(2:37) (Shotgun) J.Richard left tackle to SD 14 for 23 yards (J.Addae).
23	3	1-15-SD 46	(13:09) (Shotgun) D.Carr pass deep middle to A.Holmes to SD 23 for 23 yards (J.Addae, D.Perryman) [M.Ingram].
22	4	1-10-OAK 47	(5:40) (Shotgun) D.Carr pass short left to S.Roberts pushed ob at SD 31 for 22 yards (T.Williams) [C.Landrum].
19	3	1-10-OAK 3	(:33) (Shotgun) D.Carr pass deep middle to M.Crabtree to OAK 22 for 19 yards (T.Williams).
15	1	3-8-SD 44	(6:59) (Shotgun) D.Carr pass short left to M.Rivera pushed ob at SD 29 for 15 yards (J.Addae).
13	2	1-10-SD 13	(:27) (Shotgun) D.Carr pass incomplete short right to M.Crabtree (T.Williams). The Replay Official reviewed the incomplete pass ruling, and the play was REVERSED. (Shotgun) D.Carr pass short right to M.Crabtree for 13 yards, TOUCHDOWN.
13	3	3-4-OAK 46	(14:12) (Shotgun) D.Carr pass short left to C.Walford to SD 41 for 13 yards (D.Lowery).
Ten Lo	ngest	Plays for San I	Diego Chargers
Yards	Qtr	Play Start	Play Description
47	1	3-8-OAK 47	(10:39) (Shotgun) P.Rivers pass deep right to T.Benjamin for 47 yards, TOUCHDOWN.
26	3	1-10-OAK 33	(7:08) (Shotgun) P.Rivers pass short right to D.Inman to OAK 7 for 26 yards (T.Carrie).
21	3	1-10-SD 23	(10:42) P.Rivers pass deep left to D.Inman to SD 44 for 21 yards (S.Smith).
20	1	2-4-SD 15	(14:13) (Shotgun) P.Rivers pass short middle to H.Henry to SD 35 for 20 yards (N.Allen, R.Nelson).
17	2	1-10-SD 49	(3:16) R.Hillman right guard to OAK 34 for 17 yards (R.Nelson).
11	2	3-10-SD 20	(5:16) (Shotgun) P.Rivers pass short left to A.Gates to SD 31 for 11 yards (S.Smith).

(7:52) P.Rivers pass short left to Ty. Williams ran ob at OAK 33 for 11 yards (T.Carrie).

(12:02) (Shotgun) P.Rivers pass short left to D.Inman to OAK 49 for 9 yards (T.Carrie).

(3:44) (Shotgun) P.Rivers pass short right to H.Henry to SD 49 for 10 yards (M.Smith, N.Allen).

(1:57) (Shotgun) P.Rivers pass short right to T.Benjamin ran ob at OAK 22 for 9 yards (D.Amerson).

11

10

3 1-10-OAK 44

2 3-2-SD 391 3-3-SD 42

2 3-7-OAK 31

Time of Possession Leading

Time of Possession Trailing

Times Score Tied Up

Largest Deficit

Drives Trailing

Lead Changes

Touchdo				Offense		Defense		Special Teams							
VISITOR	Oakland Raiders					1		0		0					
HOME	San Diego Chargers					2		0		0					
Player So	coring Information														
Club Pla	ayer	TD	Rush	Rec K	OTD	Punt In	it TD	Fum	Misc	FG	ΧP	2Pt	2Pt	Sfty	Points
			TD	TD		TD		TD	TD			Rush	Rec		
OAK S.Janikowski		0	0	0	0	0	0	0	0	4	1	0	0	0	13
OAK M.Crabtree		0	0	1	0	0	0	0	0	0	0	0	0	0	6
SD H.I	Henry	0	0	1	0	0	0	0	0	0	0	0	0	0	6
SD T.E	Benjamin	0	0	1	0	0	0	0	0	0	0	0	0	0	6
SD J.L	∟ambo	0	0	0	0	0	0	0	0	1	1	0	0	0	4
Possession Detail		First	First Half Sec			Sec	Second Half					Gam	e		
		Visitor	Но	me		Visit	or	Hom	ne		V	isitor	Ho	me	
Largest Lead		0		7			3		3			3		7	
Drives Leading		0		4			1		2			1		6	

1:37

6:40

-3

3

5:56

5:37

-3

2

1

3

1:37

22:41

-7

8

15:05

5:37

2

4

-3 2

0:00

16:01

-7

5

9:09

0:00

0

0

1

1

Playtime Percentage

Percent of playtime per player on offense, defense and special teams

	Oa	<i>Perc</i> kland Raide		me per play	yer on	offense, defense an	•	a <i>ms</i> Diego Charç	aers		
		Offense	Defense	Special 1	Геатѕ			Offense	Defense	Special	Teams
D Penn	Т	62 100%		5		O Franklin	G	55 100%		3	12%
A Howard	T	62 100%		5		J Barksdale	T	55 100%		3	12%
K Osemele	G	62 100%		5		P Rivers	QB	55 100%		· ·	1270
G Jackson	G	62 100%		5		M Slauson	C	55 100%			
D Carr	QB	62 100%		Ü	1770	T Williams	WR	52 95%			
R Hudson	C	62 100%				D Fluker	G	48 87%		3	12%
A Cooper	WR	51 82%				D Inman	WR	48 87%		3	12 /0
C Walford	TE	45 73%		5	19%	K Dunlap	T			1	407
M Crabtree	WR	45 73%		J	1770			43 78% 41 75%		1	4%
S Roberts	WR	33 53%				K Farrow	RB				
L Murray	RB	31 50%				A Gates	TE	35 64%		2	100/
M Rivera	TE	21 34%		5	19%	H Henry	TE	29 53%		3	12%
J Olawale	FB	20 32%		18	69%	T Benjamin	WR	29 53%		4.4	F 40/
M Watson	T	20 32%		5	19%	S McGrath	TE	19 35%		14	54%
J Richard	RB	18 29%		9	35%	R Hillman	RB -	13 24%			
A Holmes	WR	16 26%		18	69%	C Hairston	T	12 22%		3	12%
D Washington	RB	10 16%		4	15%	S Pulley	С	7 13%		3	12%
N Allen	SS	10 1070	55 100%	6	23%	D Watt	FB	6 11%		15	58%
P Riley	LB		55 100%	Ü	2370	G Davis	WR	3 5%		6	23%
S Smith	СВ		55 100%			J Addae	SS		62 100%	4	15%
R Nelson	FS		55 100%			M Ingram	LB		62 100%		
D Amerson	СВ		55 100%			D Lowery	FS		61 98%		
M Smith	LB		55 100%			C Hayward	СВ		59 95%		
B Irvin	LB		53 96%	3	12%	T Williams	СВ		58 94%	8	31%
K Mack	DE		50 91%	3	12%	C Liuget	DT		56 90%	5	19%
D Autry	DE		42 76%	3	12%	J Bosa	DE		51 82%		
T Carrie	СВ		34 62%	9	35%	J Brown	LB		48 77%		
J Ward	DE		31 56%	,	0070	D Perryman	LB		48 77%		
D Latham	NT		24 44%	7	27%	D Square	NT		46 74%	4	15%
J Ellis	NT		17 31%	3	12%	T Reed	СВ		33 53%	18	69%
D Williams	DT		13 24%	3	12%	K Emanuel	LB		30 48%	14	54%
J Cowser	DE		7 13%	7	27%	A Phillips	SS		18 29%	23	88%
B Jackson	DE		4 7%	•	2,,0	R Carrethers	NT		18 29%	4	15%
D Bates	LB			21	81%	C Landrum	LB		11 18%	12	46%
B Trawick	FS			18	69%	K Toomer	LB		11 18%	5	19%
T Jones	RB			18	69%	D Philon	DE		10 16%	8	31%
K McGill	FS			17	65%	D Stuckey	FS			23	88%
T Adams	LB			15	58%	J Perry	LB			23	88%
C James	LB			14	54%	T Williams	LB			17	65%
J Holton	WR			11	42%	K Wiggins	G			13	50%
S Janikowski	K			11	42%	D McCoil	FS			10	38%
J Feliciano	G			9	35%		WR			9	35%
D McDonald	СВ			8		R McClain	СВ			9	35%
J Condo	LS			8		M Windt	LS			8	31%
M King	P			8		J Lambo	К			7	27%
w mig	'			U	J 1 /0		-			•	

D Kaser P 5 19% K Clemens QB 3 12%



NFL STATS

LOS ANGELES CHARGERS / WEEK 5 / THROUGH MONDAY, OCTOBER 9, 2017

```
* RUSHING
WON 1, LOST 4
                                                                                                No. Yds
                                                                                                              Avg Long TD
                                                                                                             3.7 21
                    at Denver
                                                  76,324 Gordon
09/11 L 21-24
                                                                                                 74 273
09/17 L 17-19
                    Miami
                                                   25,381 Oliver
                                                                                                        58
                                                                                                             3.4 26
                    Kansas City
                                                                                                17
25,386 Ekeler
20,01 L 24-26 Philadelphia 25,374 Benjamin
10/08 W 27-22 at N.Y. Giants 77,373 Rivers
10/15 at Oakland
                                                                                                      35 7.0 35t 1
23 11.5 14 0
                                                                                                 5
                                                                                                  2
                                                                                                5 5
                                                                                                             1.0 8
                                                                                                            0.0 0
                                                                                                1
                                                                                                      0
10/22
                       Denver
                                                             TEAM
                                                                                               104
                                                                                                      394
                                                                                                              3.8
                                                                                                                     35t.
                                                                                                                            3
                                                                                                             5.0 69t
                     at New England
                                                            OPPONENTS
                                                                                               160 806
10/29
                     at Jacksonville
                                                            * RECEIVING
                                                                                              No. Yds
                                                                                                            Avg Long TD
11/12
                                                                                         28 401 14.3 50 1
19 155 8.2 22 3
17 260 15.3 75t 1
13 198 15.2 44 1
12 138 11.5 25t 2
11 99 9.0 16 1
                     Buffalo
                                                            Allen
11/19
11/23
                      at Dallas
                                                            Gordon
                                                           Ty. Williams
12/03
                      Cleveland
12/10
                     Washington
                                                            Benjamin
12/16
                      at Kansas City
                                                             Henry
                      at N.Y. Jets
12/24
                                                             Gates
                                                                                              8 75 9.4 14
5 20 4.0 11
2 9 4.5 7
1 10 10.0 10
12/31
                       Oakland
                                                            Ekeler
                                                           Oliver
                                                                                                            4.0 11 0
4.5 7 0
                             LA-C
                              104
                                            103
TOTAL FIRST DOWNS
                                                             Inman
                                   21
                                                  42 McGrath
  Rushina
                                                  53 TEAM
8 OPPONEN
                                    68
   Passing
                                                                                             116 1365 11.8 75t 9
                                                          OPPONENTS
                               15 8 OPPONENTS
23/61 31/71 * INTERCEPTIONS
37.7 43.7 Boston
   Penalty
                                                                                                95 1071 11.3 48t
                                                             * INTERCEPTIONS
                                                                                                             Avg Long TD
   3rd Down: Made/Att
                                                                                               No. Yds
   3rd Down Pct.
                                                                                               1 15 15.0 15 0
4th Down: Made/Att 1/2 1/4
4th Down Pct. 50.0 25.0
POSSESSION AVG. 26:53 33:07
                                                                                                                   4
                                                1/4 Phillips
25.0 TEAM
                                                                                                      4 4.0
19 9.5
                                                                                                                           Ω
                                                                                                1
                                                                                                 2
                                                                                                                            Ω
                                                                                                                     15
                                                            OPPONENTS
                                                                                                5 38 7.6 38
                          1728
345.6
304
                                              1757
TOTAL NET YARDS
                                                             * PUNTING
                                                                                     No. Yds Avg Net TB In Lg B
  Avg. Per Game
                                            351.4 Kaser
327 TEAM
                                                                                     24 1174 48.9 40.1 4 10 68 0
24 1174 48.9 40.1 4 10 68 0
 Total Plays
                                                 5.4 OPPONENTS
  Avg. Per Play
                                  5.7
                                                                                     21 971 46.2 41.0 2 11 63 0

        Avg. Per Play
        5.7
        5.4
        OPPONENTS

        NET YARDS RUSHING
        394
        806
        * PUNT RETURNS

        Avg. Per Game
        78.8
        161.2
        Benjamin

        Total Rushes
        104
        160
        TEAM

        NET YARDS PASSING
        1334
        951
        OPPONENTS

        Avg. Per Game
        266.8
        190.2
        * KICKOFF RETURNS

        Sacked/Yards Lost
        6/31
        17/120
        King

        Gross Yards
        1365
        1071
        Ekeler

        Att./Completions
        194/116
        150/95
        TEAM

        Completion Pct.
        59.8
        63.3
        OPPONENTS

        Had Intercepted
        5
        2
        * FIELD GOALS

        PUNTS/AVERAGE
        24/48.9
        21/46.2
        * Koo

                                                                                            Ret FC Yds Avg Long TD
                                                                                             10 6
                                                                                                        70
                                                                                                              7.0 23 0
                                                                                            10 6 70 7.0 23 0
                                                                                            14 1 132 9.4 31 0
                                                                                            No. Yds Avg Long TD
6 118 19.7 25 0
                                                                                               3 49 16.3 22 0
                                                                                              9 167 18.6 25
12 297 24.8 42
                                                                                                                            Ω

        OPPONENTS
        12
        297
        24.8
        42
        6

        * FIELD GOALS
        1-19
        20-29
        30-39
        40-49
        50+

                               24/48.9 21/46.2 Koo
PUNTS/AVERAGE
                                                                                      0/0 2/2 0/0 1/4 0/0
                                24/40.1
                                               21/41.0 Novak
40/332 TEAM
                                                                                      0/ 0 1/ 1 1/ 1 0/ 0 0/ 0
0/ 0 3/ 3 1/ 1 1/ 4 0/ 0
NET PUNTING AVG.
                                              40/332 TEAM 6/2 OPPONENTS
PENALTIES/YARDS
                               38/283
                                                                                     0/0 2/2 3/3 3/3 2/3
                               4/1
FUMBLES/BALL LOST
                                                  12 Koo: (44B)(41G,43N,44N)(29G)(28G)()
4 Novak: ()()()()(20G,31G)
8 OPP: (20G,50N)(30G,28G,35G,54G)(34G)
TOUCHDOWNS
                                    12
                                      3
   Rushing
                                                            OPP: (20G,50N)(30G,28G,35G,54G)(34G)(45G,40G,
  Passing
                                     9
                                     0
                                                    0
                                                             53G,47G)()
  Returns
                           Q1 Q2 Q3 Q4 OT PTS
7 40 14 38 0 99
* SCORE BY PERIODS
TEAM
                              43 16 30 26
OPPONENTS
                                              FG S PTS
* SCORING
                    TD-Ru-Pa-Rt K-PAT
Gordon
                     5 2 3 0
                                                     0 30
                    0 0 0 0 9/9 3/60 18
Koo
                    2 0 2 0
Henry
                    0 0 0 0 3/3 2/2 0
1 0 1 0 0
Novak
                                                           9
Allen
                                                           6
                    1 0 1 0
Benjamin
                                                           6
Ekeler
                    1 1 0 0
                                                     Λ
                                                           6
                  1 0 1 0
1 0 1 0
Gates
                                                           6
Tv. Williams
                                                     Ω
                                                          6
TEAM 12 3 9 0 12/12 5/ 8 0 99
OPPONENTS
                    12 4 8 0 11/11 10/11 1 115
2-Pt Conv: TM 0-0, OPP 0-1
SACKS: Ingram 7.5, Bosa 4.5, McCain 3,
Philon 2, TM 17, OPP 6
FUM/LOST: Rivers 2/1, Benjamin 1/0,
Pulley 1/0
* PASSING
                                   Att Cmp Yds Cmp% Yds/Att TD TD% Int Int% Long Sack/Lost Rating
                                   194 116 1365 59.8 7.04 9 4.6 5
194 116 1365 59.8 7.04 9 4.6 5
                                                                              4.6 5 2.6 75t 6/ 31
4.6 5 2.6 75t 6/ 31
Rivers
                                                                                                                      86.0
TEAM
                                                                                          2.6 75t
                                                                                                                       86.0
```

150 95 1071 63.3 7.14 8 5.3 2 1.3 48t 17/ 120

96.8

OPPONENTS

OAKLAND RAIDERS / WEEK 5 / THROUGH MONDAY, OCTOBER 9, 2017

•			
WON 2, LOST 3			* RUSHING No. Yds Avg Long TD
09/10 W 26-16	at Tennessee	69,089	-
09/17 W 45-20	N.Y. Jets		Richard 24 128 5.3 52t 1
09/24 L 10-27	at Washington		Patterson 7 69 9.9 43t 1
10/01 L 10-16	at Denver		Washington 11 28 2.5 10 0
10/08 L 17-30	Baltimore	54,980	Manuel 2 15 7.5 10 0
10/15	L.A. Chargers		Olawale 3 15 5.0 11 0
10/19	Kansas City		Carr 4 7 1.8 6 0
10/29	at Buffalo		King 1 -3 -3.0 -3 0
11/05	at Miami		TEAM 109 453 4.2 52t 4
11/19	New England		OPPONENTS 151 623 4.1 40 3
11/26	Denver		* RECEIVING No. Yds Avg Long TD
12/03	N.Y. Giants		Crabtree 19 252 13.3 41t 4
12/10	at Kansas City		J. Cook 19 195 10.3 28 1
12/17	Dallas		Cooper 13 118 9.1 23 1
12/25	at Philadelphia		Roberts 11 122 11.1 22 1 Washington 10 57 5.7 13 0
12/31	at L.A. Charger		
MOMAL EIDOM DOM	Oak. NS 76	Opp.	
TOTAL FIRST DOWN Rushing	NS 76 21	91 31	
Rushing Passing	50	31 56	Lynch 4 38 9.5 16 0 L. Smith 3 24 8.0 11 0
Penalty	5	4	Olawale 2 13 6.5 9 0
3rd Down: Made		33/71	Walford 2 6 3.0 7 0
3rd Down Pct.	35.6	46.5	Holton 1 64 64.0 64t 1
4th Down: Made		0/0	TEAM 98 1018 10.4 64t 8
4th Down Pct.	28.6	0.0	OPPONENTS 101 1188 11.8 74 6
POSSESSION AVG.	27:35	32:25	* INTERCEPTIONS No. Yds Avg Long TD
TOTAL NET YARDS	1396	1756	TEAM 0 0 0
Avg. Per Game	279.2	351.2	OPPONENTS 3 0 0.0 0
Total Plays	273	308	* PUNTING No. Yds Avg Net TB In Lg B
Avg. Per Play	5.1	5.7	King 23 1196 52.0 46.1 2 9 65 0
NET YARDS RUSHIN		623	TEAM 23 1196 52.0 46.1 2 9 65 0
Avg. Per Game	90.6	124.6	OPPONENTS 21 916 43.6 40.9 1 11 58 0
Total Rushes	109	151	* PUNT RETURNS Ret FC Yds Avg Long TD
NET YARDS PASSIN	NG 943	1133	Richard 8 3 37 4.6 13 0
Avg. Per Game	188.6	226.6	Carrie 0 3 0 0
Sacked/Yards I	Lost 12/75	10/55	TEAM 8 6 37 4.6 13 0
Gross Yards	1018	1188	OPPONENTS 14 4 96 6.9 29 0
Att./Completion	ons 152/98	147/101	* KICKOFF RETURNS No. Yds Avg Long TD
Completion Pct	t. 64.5	68.7	Patterson 8 239 29.9 49 0
Had Intercepte	ed 3	0	Feliciano 1 15 15.0 15 0
PUNTS/AVERAGE	23/52.0	21/43.6	TEAM 9 254 28.2 49 0
NET PUNTING AVG	. 23/46.1	21/40.9	OPPONENTS 4 94 23.5 40 0
PENALTIES/YARDS	28/262	27/218	* FIELD GOALS 1-19 20-29 30-39 40-49 50+
FUMBLES/BALL LOS	ST 6/2	7/4	Tavecchio 0/0 3/3 2/2 1/1 2/2
TOUCHDOWNS	12	10	TEAM 0/ 0 3/ 3 2/ 2 1/ 1 2/ 2
Rushing	4	3	OPPONENTS 0/0 7/8 1/1 4/4 1/3
Passing	8	6	Tavecchio: (20G,52G,52G,43G)(29G)(22G)(38G)(32G)
Returns	0	1	OPP: (23G,26G,52G,52N)(46G,40G)(52N,23G,28G)
* SCORE BY PERIO			(28G,36G,46G,29N)(22G,21G,44G)
TEAM	17 34 24		
OPPONENTS	38 30 19		
	TD-Ru-Pa-Rt K-PAT		
Tavecchio	0 0 0 0 12/12		
Crabtree	4 0 4 0	0 24	
Lynch	2 2 0 0	0 12	
J. Cook Cooper	1 0 1 0 1 0	0 6 0 6	
Holton	1 0 1 0	0 6	
Patterson	1 1 0 0	0 6	
Richard	1 1 0 0	0 6	
Roberts	1 0 1 0	0 6	
		8/80108	
		13/16 0 109	
2-Pt Conv: TM 0-			
	Edwards 3, Irvin	1, Joseph 1.	
	s 0.5, TM 10, OPP		
_	1/0, J. Cook 1/1,		
	perts 1/1, Washin		
	,	- '	
* PASSING	Att Cm	p Yds Cmp%	Yds/Att TD TD% Int Int% Long Sack/Lost Rating
Carr	109	74 753 67.	9 6.91 7 6.4 2 1.8 64t 8/ 46 101.2
Manuel		24 265 55.	
TEAM		98 1018 64.	
OPPONENTS	147 1	01 1188 68.	7 8.08 6 4.1 0 0.0 74 10/ 55 106.6

WEEK 5	/ THR	OUGH	MONDA	AY, OC'	TOBER	9,	2017
			M RANI				
Ame			tball	Confe			
		ense			fense		
				Total			s
Balt.	13	5	15	9	10	5	
Buff.	15	8	13	6	4	12	
Cin.	9	14	6	2 4	6	2	
Cleve. Denver	8 5	13 3	5 9	*1	3 *1	10 6	
Hou.	4	4	9 7	7	5	8	
Ind.	11	9	8	15	7	15	
Jax	7	*1	14	8	15	3	
K.C.	2	2	3	14	9	14	
L.AC	3	15	2	12	16	4	
Miami	16	16	16	5	2	11	'
N.E.	*1	10	*1	16	11	16	
Jets	12	7	10	13	14	7	
Oak.	14	11	11	11	12	9	
Pitt.	6	12	4	3	13	*1	
Tenn.	10	6	12	10	8	13	
Nat	tional			Confe	rence		
		ense			fense		
	rotal :			Total			s
Ariz.	9	16	1	7	8	11	
Atl.	2	3	5	5	7	9	
Car.	12	9	12	1	3	1	
Chi. Dallas	15 8	6 4	16 11	2 10	9 12	4 6	
Dallas Det.	16	13	15	9	2	13	
G.B.	11	12	8	6	13	2	
Rams	3	7	4	11	15	5	
Minn.	7	5	9	3	4	10	
N.O.	5	11	3	15	10	14	
Giants	13	15	7	13	16	8	
Phil.	1	1	6	12	1	15	
S.F.	14	10	14	14	11	12	
Sea.	10	8	13	8	14	3	
T.B.	4	14	2	16	5	16	
Wash.	6	2	10	4	6	7	
Nat	tional		tball	-			
_		ense			fense	.	_
	rotal :	32				21	S
Ariz. Atl.	14 4	32 8	2 7	15 10	12 11	21 17	
Balt.	28	6	31	16	23	9	
Buff.	31	16	29	12	23 9	23	
Car.	18	19	17	3	6	5	
Chi.	27	12	28	6	13	8	
Cin.	23	28	19	2	15	2	
Cleve.	21	25	16	5	5	19	
Dallas	10	10	15	19	20T	14	
Denver	13	3	24	*1	*1	11	
Det.	29	26	23	18	3	27	
G.B.	16	22	11	11	22	6	
Hou.	12	4	21	13	14	13	
Ind.	25	17	22	31	16	30	
Jax	20	*1	30	14	31	3	
K.C.	2	2	9	27	20T	25	
L.AC	11	29	6	24	32	4	
Rams	5	14	5	20	27	10	
Miami	32	31	32	8	4	22	
Minn. N.E.	9 *1	11 18	13 *1	7 32	7 24	20 32	
N.C.	7	21	4	32 29	17	28	
Giants	19	30	10	26	29	16	
Jets	26	13	25	25	30	12	

7 Tenn. 24 Wash. 8 9 T = Tied for position
* = League Leader 10 15

*1

7

25 25

26 23 8 22 12 4

Jets 26

Oak. 30 Phil. 3 Pitt. 17

S.F.

Sea. T.B.

Oak.

WEEK 5 / THROUGH MONDAY, OCTOBER 9, 2017

OFFENSE	T.B.	Ariz.	LA-R	Jax	Pitt.	K.C.	LA-C	Oak.
GAMES (Won-Lost)	2-2	2-3	3-2	3-2	3-2	5-0	1-4	2-3
FIRST DOWNS	88	104	104	98	100	116	104	76
Rushing Passing	17 63	14 74	29 64	39 47	28 62	34 72	21 68	21 50
Penalty	8	16	11	12	10	10	15	5
YDS GAINED (tot)	1496	1704	1910	1624	1659	2071	1728	1396
Avg per Game	374.0	340.8	382.0	324.8	331.8	414.2	345.6	279.2
RUSHING (net)	344	259	554	826	450	781	394	453
Avg per Game	86.0	51.8	110.8	165.2	90.0	156.2	78.8	90.6
Rushes Yards per Rush	86 4.0	100 2.6	140 4.0	175 4.7	128 3.5	137 5.7	104	109 4.2
PASSING (net)	1152	1445	1356	798	1209	1290	1334	943
Avg per Game	288.0	289.0	271.2	159.6	241.8	258.0	266.8	188.6
Passes Att.	155	227	166	137	195	158	194	152
Completed	94	136	102	74	120	121	116	98
Pct Completed Yards Gained	60.6 1198	59.9 1573	61.4 1400	54.0 827	61.5 1269	76.6 1391	59.8 1365	64.5 1018
Sacked	7	19	6	5	9	17	1305	1018
Yards Lost	46	128	44	29	60	101	31	75
Had intercepted	3	5	3	4	7	0	5	3
Yards Opp Ret	66	115	34	19	133	0	38	0
Opp TDs on Int PUNTS	0 17	1 28	0 16	0 25	2 23	0 21	0 24	0 23
Avg Yards	17 45.8	47.4	47.3	45.4	41.5	44.2	48.9	52.0
PUNT RETURNS	6	9	13	5	11.5	12	10.5	8
Avg Return	10.3	3.2	4.5	2.6	5.5	9.3	7.0	4.6
Returned for TD	0	0	0	0	0	1	0	0
KICKOFF RETURNS	6	10	14	7	8	14	9	9
Avg Return Returned for TD	22.0	19.5 0	26.1 0	19.1	15.4	24.4	18.6 0	28.2
PENALTIES	24	35	33	39	42	42	38	28
Yards Penalized	160	287	263	324	352	380	283	262
FUMBLES BY	6	4	13	3	4	7	4	6
Fumbles Lost	1	2	7	1	2	1	1	2
Opp Fumbles	4	5	8	7	10	8	6	7
Opp Fum Lost POSS. TIME (avg)	3 27:36	0 29:19	3 29:25	5 30:30	3 31:19	3 33:03	2 26:53	4 27:35
TOUCHDOWNS	10	8	15	16	10	19	12	12
Rushing	2	1	6	5	3	6	3	4
Passing	7	6	7	7	6	11	9	8
Returns	1 7 (0	1	2	4	1	2	0	0
EXTRA-PT KICKS 2-PT CONVERSIONS	7/9 0/1	6/6 0/1	15/15 0/0	13/15 0/1	9/9 0/1	17/17 0/2	12/12 0/0	12/12 0/0
FIELD GOALS/FGA	6/11	9/13	15/16	10/12	10/12	11/12	5/8	8/8
POINTS SCORED	85	81	152	139	99	164	99	108
DEFENSE	T.B.	Ariz.	LA-R	Jax	Pitt.	K.C.	LA-C	Oak.
POINTS ALLOWED	83	125	121	83	89	111	115	109
OPP FIRST DOWNS	91	91	93	95	85	111	103	91
Rushing	18	26	30	33	35	31	42	31
Passing Penalty	64 9	57 8	56 7	52 10	43 7	66 14	53 8	56 4
OPP YARDS GAINED	1585	1630	1712	1621	1381	1830	1757	1756
Avg per Game	396.3	326.0	342.4	324.2		366.0	351.4	351.2
OPP RUSHING(net)	349	474	668	732	683	590	806	623
Avg per Game	87.3	94.8	133.6	146.4	136.6	118.0	161.2	124.6
Rushes Yards per Rush	104 3.4	142	148 4.5	136 5.4	135 5.1	127 4.6	160 5.0	151 4.1
OPP PASSING(net)	1236	1156	1044	889	698	1240	951	1133
Avg per Game	309.0	231.2	208.8	177.8	139.6	248.0	190.2	226.6
Passes Att.	167	175	159	177	153	177	150	147
Completed	116	107	96	104	94	91	95	101
Pct Completed Sacked	69.5 4	61.1 10	60.4 15	58.8 20	61.4 17	51.4 14	63.3 17	68.7 10
Yards Lost	25	73	96	121	122	78	120	55
INTERCEPTED BY	3	4	6	10	5	4	2	0
Yards Returned	71	113	166	192	38	35	19	0
Returned for TD	1	1	2	2	0	0	0	0
OPP PUNT RETURNS	5	18	9	5 16 6	6	6 12 2	14	14
Avg return OPP KICKOFF RET	12.2 4	14.7 10	3.6 8	16.6 6	7.7 11	13.2 10	9.4 12	6.9 4
Avg return	21.5	22.2	20.4	15.3	22.3	21.9	24.8	23.5
OPP TOUCHDOWNS	9	14	14	8	11	13	12	10
Rushing	2	3	7	5	6	4	4	3
Passing	7	10	7	3	3	9	8	6
Returns	0	1	0	0	2	0	0	1

AFC / TEAM/OFFENSE RANK

 $\text{Tm} \quad \text{(A)} \quad \text{(B)} \quad \text{(C)} \quad \text{(D)} \quad \text{(E)} \quad \text{(F)} \quad \text{(G)} \quad \text{(H)} \quad \text{(I)} \quad \text{(J)} \quad \text{(K)} \quad \text{(L)} \quad \text{(M)} \quad \text{(N)} \quad \text{(O)} \quad \text{(P)} \quad \text{(Q)}$ BAL 13 14 5 7 15 15 15 4 9t 5 9t 10 4 14 9 12 13 BUF 15 15 13 14 9t 5 8 13 3 16 13 6 8 13 13 5t CIN 9 10 14 16 6 4 14 10 9t. 11 7 7 5 8 8 14 9 CLE 8 12 13 10 5 13 16 6 6 15 4 12 9t 5 6 15 16 2 12 DEN 5 9 12 9t. 3 10 9 3 6 10 10 4 2 14 6 4 7 9 5 15 3 3 4 3 HOU 4 8 6 8 IND 11 13 9 14 5 12 14 12 9+ 15 11 10 3 4 1.0 8 JAC 7 7 1 3 14 12 8 2 8 13 1t 16 14 11 7 4 10t 2 1 1 3 2 1 13 2 1 9t 6 KC 2 3 13 16 1 5t 5 9 LAC 3 3 15 11 2 3 6 1 5t 9 15 4 12 8t 15 MIA 16 16 16 15 16 16 9 7 16 16 9t 11 7 6 5 16 1t 9 2 10 12 15 9 2 5+ 1 15 NE 1 1 1 1 3 2. 1 t NYJ 12 7 5 10 7 7 11 14t 10 1t 8 9t 7 11 10t 7 8 11 8 14t 12 8 11 8 14 1 1 OAK 14 8 4 2 1 ± PIT 6 11 12 12 4 6 13 3 7 7 15t 13 16 16 14 8t 10t TEN 10 4 6 5 11 14 15t 2 13 2 2 12 11 11 6 5t. 1

AFC / OPPONENT/DEFENSE RANK

Tm (A) (B) (C) (D) (E) (F) (G) (H) (I) (J) (K) (L) (M) (N) (O) (P) (Q) (R) (S) 5 7 2 8t 7t 3 4 6 BAL 9 8 10 10 9t 2 7 9t 10 11 1 15t BUF 6 5 4 12 6 3 12 6 8 8 3 15 4 2 12 4 CIN 2 7 2 9 3t 3 1 2 4 9t 13 8 11 3 2t 11t 8 3t 6 CLE 4 2 10 12 12 3 6 7t 13 1t 10 1 13 13 12 5 15 6 4 8 13 DEN 1 2 1 1 7 10 1 1 6 6 14 14 5 6 8 3 6 6 HOU 7 12 8 5 7 4 14 16 13 10 7 13 14 5 5 IND 15 15 7 6 13 13 14 8 15 15 15t 1 3 7 14 16 7 16 1 2 9 2t 11t 1 JAC 8 4 15 16 3 3 2 7t 11 7 15 10 3 7 KC 14 14 9 12 14 11 11 5 14t 9 9t 14 5 10 9t LAC 12 11 16 14 5 14 1 12 15 4 12 12 9 9 11 13 12 4 MIA 5 7 2 3 11 10 15t 8t 7t 2 9t 11 5 15 16 4 2 14 15 NE 16 16 11 13 NYJ 13 10 14 11 6 7 16 16 13 14 16 12 9t 8 8 6 14t 3 7 9 4 16 11 7 8 7 3 q 12 12 8 1 11 13 1t 5 11 OAK 11 13 12 9 9 14 15t 11 5 16 8 PIT 3 3 13 15 2 TEN 10 9 8

- (A) Total Yards per Game
- (B) Yards per Play
- (C) Rushing Yards per Game
- (D) Rushing Yards per Attempt
- (E) Passing Net Yards per Game
- (F) Passing Net Yards per Play
- (F) Passing Net Yards per Play
- (G) Passing, Percent Had Intercepted
- (H) Sacks per Pass Play
- (I) First Downs per Game
- (J) Third Down Efficiency
- (K) Fourth Down Efficiency
- (L) Punt Return Average
- (M) Kickoff Return Average
- (N) Gross Punting Average(O) Net Punting Average
- (P) Points per Game
- (Q) Field Goal Percentage

Combined Offense/Defense Rank

- (R) Points per Game Differential
- (S) Net Yards per Game Differential

NFL / TEAM/OFFENSE RANK

 $\text{Tm} \quad \text{(A)} \quad \text{(B)} \quad \text{(C)} \quad \text{(D)} \quad \text{(E)} \quad \text{(F)} \quad \text{(G)} \quad \text{(H)} \quad \text{(I)} \quad \text{(J)} \quad \text{(K)} \quad \text{(L)} \quad \text{(M)} \quad \text{(N)} \quad \text{(O)} \quad \text{(P)} \quad \text{(Q)}$ BAL 28 29 6 12 31 31 31 11 22t 14 21t 21 6 27 18 24 24t BUF 31 7 29 15 21t 9 31 28 29 2.7 32 15 15 26 25t. 11t. 16 CIN 23 22 28 31 19 12 30 23 22t 24t 18 12 7 12 16 2.7 18 CLE 21 26 25 23 16 26 32 15 12 30 7 25 17t 6 11 31 32 4 20 2.7 21t 5 DEN 13 21 3 11 24 2.3 2.3 8 6 2.2 11 2.7 HOU 12 17 21 22 18 31 5 17t 6 6 10 6 3 IND 25 28 17 22 14 30 2.8 13 21t 31 2.2 29 26 21 17 6 14+ JAC 20 19 1 3 30 25 21 4 17 28 1t 32 26 18 14 5 20t 9 1t 29 2 5 21t 11 5 24 KC 1 2 1 3 31 1 11t 2 LAC 11 6 10 29 24 11 19 2 9t 20 11t 19 29 4 25 19t 29 MIA 32 32 31 30 32 32 22 18 32 32 21t 23 14 7 10 32 1t 11t 3 21 10 23 30 3 18 22 30 NE 1 1 2 4 1 3 1 t NYJ 26 15 13 7 25 19 20 26 30t 23 1t 16 17t 10 8 23 20t 19 28 16 OAK 30 20 23 16 26 21 12 20 30t 26 1 1 2 1+ PIT 17 23 24 26 12 16 27 7 16 16 30t 26 32 32 28 19t 20t 24t 14 TEN 24 13 9 2 27 2.4 27 29 30t. 4 25 2 1 14t. 11t. ARI 14 2 29 24 32 32 17 14 22 9t 21 11t 30 24 8 29 28 ATL 4 2 8 4 7 4 29 12 бt 8 11t 8 12 13 13 8 1t 14 19 2.7 17 14t 2 30t 22 27 21 17 CAR 18 9 24t 24 18 10 27 12 CHI 27 10 28 30 28 8 20 17t 10 18 19 11 30 31 15 13 15t 5 8t 17 9 25 DAL 10 11 10 5 14t 11 19 9 1 t DET 29 30 26 25 23 29 5 28 22t 22 21t 1 31 29 21 10 14t 12 22 25 1t 10 GB 16 14 11 18 8 4 3 30 14 7 6t 1t 2 1 10 LAR 5 4 14 20 5 3 9t 4 11t 29 9 4 2 9 MIN 9 9 11 13 13 8 1t 9 18t 7 21t 15 3 31 15 19t 17 6 1t 1 7 7 13 12 11t 13t 16 3 12 26 NO 2.1 18 4 5 17 13 NYG 19 16 30 21 10 20 22t 24t 20 20 20 28 32 28 23 PHI 3 9 1.0 9 17 4t 2 24 8 5 8 3 1 11 26 6t. 19 SF 22 25 20 15 20 28 13 19 21 8t 13t 22 19 5 25t 1t 31 SEA 15 18 15 17 18 15 15t 16 18t. 9 4t. 24 8 23 2.0 14t. 14t. TB 6 5 27 19 3 6 11 6 6t 27 21t 7 13 16 9 17 30 WAS 8 7 8 14 5 6 10 26 19 11t 27 28 22 12 13 24t

- (A) Total Yards per Game
- (B) Yards per Play
- (C) Rushing Yards per Game
- (D) Rushing Yards per Attempt
- (E) Passing Net Yards per ${\tt Game}$
- (F) Passing Net Yards per Play
- (G) Passing, Percent Had Intercepted
- (H) Sacks per Pass Play
- (I) First Downs per Game
- (J) Third Down Efficiency
- (K) Fourth Down Efficiency
- (L) Punt Return Average
- (M) Kickoff Return Average
- (N) Gross Punting Average
- (O) Net Punting Average
- (P) Points per Game
- (Q) Field Goal Percentage

NFL / OPPONENT/DEFENSE RANK

 $Tm \quad (A) \ (B) \ (C) \ (D) \ (E) \ (F) \ (G) \ (H) \ (I) \ (J) \ (K) \ (L) \ (M) \ (N) \ (O) \ (P) \ (Q) \ (R) \ (S)$ BAL 16 13 23 20 9 11 2 15t 13t 4 16t 7 4 14 20 10t 15t 21t 25 BUF 12 9 9 23 12 13 1 27t 11 23 10 3 14t. 11 28 31 6 6 CIN 2 1 15 12 2 2. 14 3t 3 6 16t 24 13 26 7 2t 19t 19 7 t. CLE 5 10 5 2 19 26 20 12 13t 23 1t 21 1 28 25 25t 8 31 13 10 15 29 7 14 DEN 1 2 1 1 11 7 12 2.1 1 2 2.8 10 1 HOU 13 25 14 11 13 27 7 9 23t 32 27 25 28 25t 12 13 14 12 . 25 3 18 30 31 26t 4 IND 31 30 16 13 8 26 26 24 30 32 11t 32 32 JAC 14 5 31 32 3 3 1 2 13t 16 11t 31 2 4 17 2t 19t 1 17 KC 27 27 20t 27 25 22 18 11 28t 14 16t 27 18 3 17 15t 2 8 7t LAC 24 22 32 30 4 9 25 1 25 26 7t 23 26 21 14 21 23t 24 20 MIA 8 12 4 3 22 21 30t 15t 13t 3 16t 22 5 31 32 4 2 27 31 23 28 32 18t 16t 19 32 24 NE 32 29 32 32 11 19 30+ 3 15t 22 11 NYJ 25 18 30 25 12 12 6 31 24 11 6 20 12 27 21 15 1 23 29 26 25 9 OAK 23 18 18 28 30t 22 8t 30 1t 14 23 3 13 16 20 30 PIT 4 3 28 31 1 1 7 3t 2 7 9 18 20 2 9 6 5 14 TEN 21 15 18 20 17 30 28t 15 31 30t 27t 26 10 2.4 26t. 13 32 32 23 7 ARI 15 12 6 21 18 16 2.7 8t 22 16t 29 19 5 27 27 27t 29 15 ATL 10 6 11 19 17 6 27 13 22 8 28 28 17 24 16 18t 27t 9t 2 4 4 17 5t 10 11t 12 9 18 13 CAR 3 6 5 28 5 2.2 11 15 13 29t 25 CHI 6 9 13 14 8 30t 10 10t 28 14t 23 18 25t 19t 30 19 23t 10 25 15 19 29 11t 21t 12 DAL 19 16 20t 26 14 8 26 8 27 27 DET 18 23 3 4 27 24 4 18 13t 12 7t 17 21 10 2 10t 4 26 20 22 6 15 19 19 20 18t 29t 8 24 17 GB 11 21 22 20 14 6 9 16 LAR 20 19 27 24 10 14 5 6 10t 17 16t 5 26 23 10 4 10 MIN 7 11 7 5 20 19 15 20 19 1 29t 3 8 7 8 8 25t 15t 1 31 17 3t 9 30 9t 9 23 NO 29 22 32 27t 9t 18 28 30 4 12 7 28 24 NYG 26 24 29 23 16 17 29 29 21 25 14t 30 10 20 23 24 13 PHI 22 29 2 15 29 2.4 25 9 11t 3 25 5t. 5 11t 2 16 1 5 SF 14 19 8 26 23 22 17 31 29t 1 29 30 28 22 27t 25 27 28 31 SEA 17 17 26 2.8 7 5 11 24 13t 20 3t. 16 6 22 29 5 23t. 8 16 TB 30 28 8 7 31 29 21 32 30 29 3t 26 14t 12 5 14 15t 17t 21 WAS 9 21 10 16 15 16 9t 7 4 21 23t 6 7 13 24 18t 19t 17t 6

- (A) Total Yards per Game
- (B) Yards per Play
- (C) Rushing Yards per Game
- (D) Rushing Yards per Attempt
- (E) Passing Net Yards per Game
- (F) Passing Net Yards per Play
- (G) Passing, Percent Had Intercepted
- (H) Sacks per Pass Play
- (I) First Downs per Game
- (J) Third Down Efficiency
- (K) Fourth Down Efficiency
- (L) Punt Return Average
- (M) Kickoff Return Average
- (N) Gross Punting Average
- (O) Net Punting Average
- (P) Points per Game
- (Q) Field Goal Percentage
- Combined Offense/Defense Rank
- (R) Points per Game Differential
- (S) Net Yards per Game Differential

AFC / TOTAL OFFENSE

Rank	Team	Total	Rushing	Passing	Total	Rushing	Passing
1)	New England	2097	495	1602	419.4	99.0	320.4
2)	Kansas City	2071	781	1290	414.2	156.2	258.0
3)	Los Angeles Charger	s 1728	394	1334	345.6	78.8	266.8
4)	Houston	1723	703	1020	344.6	140.6	204.0
5)	Denver	1365	572	793	341.3	143.0	198.3
6)	Pittsburgh	1659	450	1209	331.8	90.0	241.8
7)	Jacksonville	1624	826	798	324.8	165.2	159.6
8)	Cleveland	1603	446	1157	320.6	89.2	231.4
9)	Cincinnati	1555	420	1135	311.0	84.0	227.0
10)	Tennessee	1543	624	919	308.6	124.8	183.8
11)	Indianapolis	1510	500	1010	302.0	100.0	202.0
12)	New York Jets	1504	557	947	300.8	111.4	189.4
13)	Baltimore	1444	652	792	288.8	130.4	158.4
14)	Oakland	1396	453	943	279.2	90.6	188.6
15)	Buffalo	1358	533	825	271.6	106.6	165.0
16)	Miami	925	299	626	231.3	74.8	156.5

AFC / TOTAL DEFENSE

Rank	Team	Total	Rushing	Passing	Total	Rushing	Passing
1)	Denver	1043	203	840	260.8	50.8	210.0
2)	Cincinnati	1314	516	798	262.8	103.2	159.6
3)	Pittsburgh	1381	683	698	276.2	136.6	139.6
4)	Cleveland	1524	383	1141	304.8	76.6	228.2
5)	Miami	1238	302	936	309.5	75.5	234.0
6)	Buffalo	1612	438	1174	322.4	87.6	234.8
7)	Houston	1616	509	1107	323.2	101.8	221.4
8)	Jacksonville	1621	732	889	324.2	146.4	177.8
9)	Baltimore	1643	617	1026	328.6	123.4	205.2
10)	Tennessee	1725	550	1175	345.0	110.0	235.0
11)	Oakland	1756	623	1133	351.2	124.6	226.6
12)	Los Angeles Chargers	1757	806	951	351.4	161.2	190.2
13)	New York Jets	1773	715	1058	354.6	143.0	211.6
14)	Kansas City	1830	590	1240	366.0	118.0	248.0
15)	Indianapolis	1987	517	1470	397.4	103.4	294.0
16)	New England	2236	621	1615	447.2	124.2	323.0

NFL / TOTAL OFFENSE

					_		_
	Team		_	Passing		Rushing	
1)	New England	2097	495	1602	419.4	99.0	320.4
2)	Kansas City	2071	781	1290	414.2	156.2	258.0
3)	Philadelphia	1989	694	1295	397.8	138.8	259.0
4)	Atlanta	1553	503	1050	388.3	125.8	262.5
5)	Los Angeles Rams	1910	554	1356	382.0	110.8	271.2
6)	Tampa Bay	1496	344	1152	374.0	86.0	288.0
7)	New Orleans	1482	376	1106	370.5	94.0	276.5
8)	Washington	1452	520	932	363.0	130.0	233.0
9)	Minnesota	1785	591	1194	357.0	118.2	238.8
10)	Dallas	1781	620	1161	356.2	124.0	232.2
11)	Los Angeles Chargers	s 1728	394	1334	345.6	78.8	266.8
12)	Houston	1723	703	1020	344.6	140.6	204.0
13)	Denver	1365	572	793	341.3	143.0	198.3
14)	Arizona	1704	259	1445	340.8	51.8	289.0
15)	Seattle	1688	546	1142	337.6	109.2	228.4
16)	Green Bay	1683	458	1225	336.6	91.6	245.0
17)	Pittsburgh	1659	450	1209	331.8	90.0	241.8
18)	Carolina	1636	493	1143	327.2	98.6	228.6
19)	New York Giants	1632	389	1243	326.4	77.8	248.6
20)	Jacksonville	1624	826	798	324.8	165.2	159.6
21)	Cleveland	1603	446	1157	320.6	89.2	231.4
22)	San Francisco	1593	484	1109	318.6	96.8	221.8
23)	Cincinnati	1555	420	1135	311.0	84.0	227.0
24)	Tennessee	1543	624	919	308.6	124.8	183.8
25)	Indianapolis	1510	500	1010	302.0	100.0	202.0
26)	New York Jets	1504	557	947	300.8	111.4	189.4
27)	Chicago	1499	585	914	299.8	117.0	182.8
28)	Baltimore	1444	652	792	288.8	130.4	158.4
29)	Detroit	1441	438	1003	288.2	87.6	200.6
30)	Oakland	1396	453	943	279.2	90.6	188.6
31)	Buffalo	1358	533	825	271.6	106.6	165.0
32)	Miami	925	299	626	231.3	74.8	156.5
52,	FILAMI	723	200	020	201.0	, 1.0	130.3

NFL / TOTAL DEFENSE

Rank	Team	Total	Rushing	Passing	Total	Rushing	Passing
1)	Denver	1043	203	840	260.8	50.8	210.0
2)	Cincinnati	1314	516	798	262.8	103.2	159.6
3)	Carolina	1370	399	971	274.0	79.8	194.2
4)	Pittsburgh	1381	683	698	276.2	136.6	139.6
5)	Cleveland	1524	383	1141	304.8	76.6	228.2
6)	Chicago	1525	501	1024	305.0	100.2	204.8
7)	Minnesota	1546	400	1146	309.2	80.0	229.2
8)	Miami	1238	302	936	309.5	75.5	234.0
9)	Washington	1245	355	890	311.3	88.8	222.5
10)	Atlanta	1273	372	901	318.3	93.0	225.3
11)	Green Bay	1606	607	999	321.2	121.4	199.8
12)	Buffalo	1612	438	1174	322.4	87.6	234.8
13)	Houston	1616	509	1107	323.2	101.8	221.4
14)	Jacksonville	1621	732	889	324.2	146.4	177.8
15)	Arizona	1630	474	1156	326.0	94.8	231.2
16)	Baltimore	1643	617	1026	328.6	123.4	205.2
17)	Seattle	1650	636	1014	330.0	127.2	202.8
18)	Detroit	1652	373	1279	330.4	74.6	255.8
19)	Dallas	1699	590	1109	339.8	118.0	221.8
20)	Los Angeles Rams	1712	668	1044	342.4	133.6	208.8
21)	Tennessee	1725	550	1175	345.0	110.0	235.0
22)	Philadelphia	1730	314	1416	346.0	62.8	283.2
23)	Oakland	1756	623	1133	351.2	124.6	226.6
24)	Los Angeles Chargers	1757	806	951	351.4	161.2	190.2
25)	New York Jets	1773	715	1058	354.6	143.0	211.6
26)	New York Giants	1819	695	1124	363.8	139.0	224.8
27)	Kansas City	1830	590	1240	366.0	118.0	248.0
28)	San Francisco	1832	583	1249	366.4	116.6	249.8
29)	New Orleans	1499	438	1061	374.8	109.5	265.3
30)	Tampa Bay	1585	349	1236	396.3	87.3	309.0
31)	Indianapolis	1987	517	1470	397.4	103.4	294.0
32)	New England	2236	621	1615	447.2	124.2	323.0

	/ mayrayaya								
AFC ,	/ TAKEAWAYS, GIVEAWAY		KEAW	AYS	G:	IVEAV	WAYS	1	l et
Rank	Team	Int	Fum	Total	Int	Fum	Total	Ι	oiff
1)	Jacksonville	10	5	15	4	1	5	=	+10
2)	Buffalo	8	3 2	10	2	0	2	=	+8
3)	Kansas City	4	3	7	0	1	1	=	+6
4)	Baltimore	9	3	12	6	3	9	=	+3
5)	New England	3	3 2	5	1	2	3	=	+2
6t)	Houston	4	3	7	4	4	8	=	-1
6t)	Indianapolis	6	5 1	7	5	3	8	=	-1
6t)	New York Jets	6	5 1	7	4	4	8	=	-1
6t)	Oakland	C) 4	4	3	2	5	=	-1
6t)	Pittsburgh	5	3	8	7	2	9	=	-1
11t)	Denver	4	. 0	4	4	2	6	=	-2
11t)	Los Angeles Chargers	3 2	2	4	5	1	6		-2
11t)	Miami	C		3	4	1	5	=	-2
11t)	Tennessee	4	2	6	5	3	8	=	-2
15t)	Cincinnati	4	0	4	6	5	11	=	-7
15t)	Cleveland	3	3	6	11	2	13	=	-7
	Totals	72	37	109	71	36	107	=	+2

NFC / TAKEAWAYS, GIVEAWAYS

		TAKEAWAYS			GIVEAWAYS				et
Rank	Team	Int F	um T	otal	Int	Fum	Total	D	iff
1)	Detroit	7	4	11	1	2	3	=	+8
2t)	Green Bay	3	6	9	3	2	5	=	+4
2t)	New Orleans	4	0	4	0	0	0	=	+4
2t)	Seattle	5	4	9	4	1	5	=	+4
5t)	Philadelphia	3	5	8	3	3	6	=	+2
5t)	Tampa Bay	3	3	6	3	1	4	=	+2
7)	Minnesota	4	1	5	0	4	4	=	+1
8t)	San Francisco	3	3	6	4	2	6	=	0
8t)	Washington	4	3	7	1	6	7	=	0
10)	Los Angeles Rams	6	3	9	3	7	10	=	-1
11t)	Arizona	4	0	4	5	2	7	=	-3
11t)	Dallas	2	2	4	4	3	7	=	-3
11t)	New York Giants	1	2	3	5	1	6	=	-3
14t)	Atlanta	1	1	2	5	1	6	=	-4
14t)	Carolina	1	2	3	5	2	7	=	-4
16)	Chicago	0	3	3	6	6	12	=	-9
	Totals	51	42	93	52	43	95	=	-2

		-							_
NFL .	/ TAKEAWAYS, GIVEAW				~ -				
Dank	Team	Int F	EAW			Eum	vars Total	_	Net Diff
1)	Jacksonville	10	5	15	4	1	5		+10
2t)	Buffalo	8	2	10	2	0	2	=	+8
2t)	Detroit	7	4	11	1	2	3	_	+8
4)	Kansas City	4	3	7	0	1	1	=	+6
5t)	Green Bay	3	6	9	3	2	5	=	+4
5t)	New Orleans	4	0	4	0	0	0	=	+4
5t)	Seattle	5	4	9	4	1	5	=	+4
8)	Baltimore	9	3	12	6	3	9	=	+3
9t)	New England	3	2	5	1	2	3	=	+2
9t)	Philadelphia	3	5	8	3	3	6	=	+2
9t)	Tampa Bay	3	3	6	3	1	4	=	+2
12)	Minnesota	4	1	5	0	4	4	=	+1
13t)	San Francisco	3	3	6	4	2	6	=	0
13t)	Washington	4	3	7	1	6	7	=	0
15t)	Houston	4	3	7	4	4	8	=	-1
15t)	Indianapolis	6	1	7	5	3	8	=	-1
15t)	New York Jets	6	1	7	4	4	8	=	-1
15t)	Oakland	0	4	4	3	2	5	=	-1
15t)	Pittsburgh	5	3	8	7	2	9	=	-1
15t)	_	6	3	9	3	7	10	=	-1
21t)		4	0	4	4	2	6	=	-2
21t)		_	2	4	5	1	6		-2
21t)		0	3	3	4	1	5	=	-2
21t)	Tennessee	4	2	6	5	3	8	=	-2
25t)		4	0	4	5	2	7	=	-3
25t)		2	2	4	4	3	7	=	-3
25t)		1	2	3	5	1	6	=	-3
28t)		1	1	2	5	1	6	=	-4
,	Carolina	1	2	3	5	2	7	=	-4
,	Cincinnati	4	0	4	6	5	11	=	-7
30t)		3 0	3	6 3	11 6	2 6	13 12	=	-7 -9
32)	Chicago Totals	123	კ 79	3 202	123	79	202	=	-9 0
	IULais	123	19	202	123	19	202	=	U

AFC / TEAM/OFFENSE INSIDE THE 20

Rank	Team	Poss	Pts	TD	TD%	FG	Score	Score%
1)	Kansas City	17	94	11	64.7	6	17	100.0
2)	Oakland	11	61	7	63.6	4	11	100.0
3)	Jacksonville	16	83	10	62.5	5	15	93.8
4)	Houston	18	91	11	61.1	5	16	88.9
5)	Buffalo	12	61	7	58.3	4	11	91.7
6)	Indianapolis	14	69	8	57.1	5	13	92.9
7)	New England	22	107	12	54.5	8	20	90.9
8)	Los Angeles Chargers	15	68	8	53.3	4	12	80.0
9t)	Baltimore	16	73	8	50.0	6	14	87.5
9t)	Cleveland	14	53	7	50.0	1	8	57.1
9t)	Denver	16	74	8	50.0	6	14	87.5
9t)	New York Jets	8	36	4	50.0	3	7	87.5
9t)	Pittsburgh	18	86	9	50.0	8	17	94.4
9t)	Tennessee	12	60	6	50.0	6	12	100.0
15)	Cincinnati	15	57	6	40.0	5	11	73.3
16)	Miami	6	21	2	33.3	3	5	83.3

AFC / OPPONENTS/DEFENSE INSIDE THE 20

Rank	Team	Poss	Pts	TD	TD%	FG	Score	Score%
1)	Oakland	17	65	5	29.4	10	15	88.2
2)	Buffalo	15	58	5	33.3	8	13	86.7
3)	Jacksonville	12	50	5	41.7	5	10	83.3
4t)	Cincinnati	14	60	6	42.9	6	12	85.7
4t)	Los Angeles Chargers	14	60	6	42.9	6	12	85.7
6)	Baltimore	17	70	8	47.1	5	13	76.5
7)	Kansas City	19	88	10	52.6	6	16	84.2
8t)	Houston	15	72	8	53.3	6	14	93.3
8t)	New York Jets	15	64	8	53.3	3	11	73.3
10)	Pittsburgh	12	57	7	58.3	3	10	83.3
11)	Indianapolis	17	79	10	58.8	3	13	76.5
12)	Miami	10	48	6	60.0	2	8	80.0
13)	New England	18	88	11	61.1	4	15	83.3
14)	Denver	8	38	5	62.5	1	6	75.0
15)	Tennessee	19	104	14	73.7	3	17	89.5
16)	Cleveland	14	90	12	85.7	2	14	100.0

NFL / TEAM/OFFENSE INSIDE THE 20

	_	_				_~	_	
	Team	Poss	Pts	TD	TD%	_		Score%
1)	Green Bay	19	112	15	78.9	3	18	94.7
2)	Dallas	18	96	12	66.7	4	16	88.9
3)	Kansas City	17	94	11	64.7	6	17	100.0
4)	Oakland	11	61	7	63.6	4	11	100.0
5)	Jacksonville	16	83	10	62.5	5	15	93.8
6)	Detroit	13	66	8	61.5	4	12	92.3
7)	Houston	18	91	11	61.1	5	16	88.9
8)	Philadelphia	17	84	10	58.8	5	15	88.2
9t)	Buffalo	12	61	7	58.3	4	11	91.7
9t)	Chicago	12	52	7	58.3	1	8	66.7
11t)	Atlanta	14	68	8	57.1	4	12	85.7
11t)	Indianapolis	14	69	8	57.1	5	13	92.9
13)	New England	22	107	12	54.5	8	20	90.9
14)	Los Angeles Chargers	15	68	8	53.3	4	12	80.0
15)	Minnesota	17	79	9	52.9	6	15	88.2
16t)	Baltimore	16	73	8	50.0	6	14	87.5
16t)	Cleveland	14	53	7	50.0	1	8	57.1
16t)	Denver	16	74	8	50.0	6	14	87.5
	New York Giants	12	53	6	50.0	4	10	83.3
16t)	New York Jets	8	36	4	50.0	3	7	87.5
16t)	Pittsburgh	18	86	9	50.0	8	17	94.4
16t)	Tampa Bay	14	60	7	50.0	4	11	78.6
	Tennessee	12	60	6	50.0	6	12	100.0
24)	Los Angeles Rams	23	101	11	47.8	8	19	82.6
25)	New Orleans	15	70	7	46.7	7	14	93.3
	Carolina	16	72	7	43.8	8	15	93.8
,	San Francisco	16	68	7	43.8	7	14	87.5
28)	Seattle	14	56	6	42.9	5	11	78.6
29)	Cincinnati	15	57	6	40.0	5	11	73.3
30)	Washington	11	43	4	36.4	5	9	81.8
31)	Miami	6	21	2	33.3	3	5	83.3
32)	Arizona	16	42	4	25.0	5	9	56.3
34)	ALIZUIIA	10	42	4	∠3.0	5	9	50.5

NFL / OPPONENTS/DEFENSE INSIDE THE 20

Rank	Team	Poss	Pts	TD	TD%	FG	Score	Score%
1)	Seattle	13	41	3	23.1	7	10	76.9
2)	Oakland	17	65	5	29.4	10	15	88.2
3)	Buffalo	15	58	5	33.3	8	13	86.7
4)	San Francisco	21	82	8	38.1	9	17	81.0
5)	Minnesota	13	60	5	38.5	8	13	100.0
6)	Jacksonville	12	50	5	41.7	5	10	83.3
7t)	Cincinnati	14	60	6	42.9	6	12	85.7
7t)	Los Angeles Charger	s 14	60	6	42.9	6	12	85.7
9)	New Orleans	16	65	7	43.8	6	13	81.3
10)	Philadelphia	13	54	6	46.2	4	10	76.9
11)	Baltimore	17	70	8	47.1	5	13	76.5
12)	Kansas City	19	88	10	52.6	6	16	84.2
13)	New York Giants	17	83	9	52.9	7	16	94.1
14t)	Detroit	15	67	8	53.3	4	12	80.0
14t)	Houston	15	72	8	53.3	6	14	93.3
14t)	New York Jets	15	64	8	53.3	3	11	73.3
14t)	Tampa Bay	15	70	8	53.3	5	13	86.7
18t)	Atlanta	11	51	6	54.5	3	9	81.8
18t)	Washington	11	56	6	54.5	5	11	100.0
20)	Chicago	20	98	11	55.0	7	18	90.0
21)	Dallas	18	86	10	55.6	6	16	88.9
22)	Pittsburgh	12	57	7	58.3	3	10	83.3
23)	Indianapolis	17	79	10	58.8	3	13	76.5
24t)	Arizona	15	75	9	60.0	5	14	93.3
24t)	Miami	10	48	6	60.0	2	8	80.0
26)	New England	18	88	11	61.1	4	15	83.3
27)	Denver	8	38	5	62.5	1	6	75.0
28)	Los Angeles Rams	19	96	12	63.2	5	17	89.5
29)	Carolina	11	58	7	63.6	3	10	90.9
30)	Tennessee	19	104	14	73.7	3	17	89.5
31)	Green Bay	13	83	11	84.6	2	13	100.0
32)	Cleveland	14	90	12	85.7	2	14	100.0

AFC / OFFENSE/TEAMS: FIRST DOWNS, THIRD DOWNS, FOURTH DOWNS

		FIRST DOWNS				TH	IRD DO	WNS	FOU	FOURTH DOWNS		
Rank	Team	Total	Rush	Pass	Pen	Made	Att	Pct	Made	Att	Pct	
1)	New England	122	29	79	14	28	66	42.4	2	4	50.0	
2)	Kansas City	116	34	72	10	30	64	46.9	0	1	0.0	
3)	Houston	113	33	62	18	24	63	38.1	2	3	66.7	
4)	Denver	85	30	46	9	28	60	46.7	0	2	0.0	
5)	Los Angeles Chargers	104	21	68	15	23	61	37.7	1	2	50.0	
6)	Cleveland	103	28	55	20	21	67	31.3	5	8	62.5	
7)	Pittsburgh	100	28	62	10	26	67	38.8	0	0		
8)	Jacksonville	98	39	47	12	22	64	34.4	3	3	100.0	
9t)	Baltimore	90	36	47	7	25	63	39.7	0	3	0.0	
9t)	Cincinnati	90	25	55	10	24	66	36.4	1	3	33.3	
11)	Tennessee	86	28	49	9	21	62	33.9	0	0		
12)	Indianapolis	85	30	46	9	30	75	40.0	0	1	0.0	
13)	Buffalo	81	28	48	5	30	77	39.0	0	2	0.0	
14t)	New York Jets	76	19	50	7	25	68	36.8	2	2	100.0	
14t)	Oakland	76	21	50	5	21	59	35.6	2	7	28.6	
16)	Miami	60	14	39	7	12	48	25.0	0	5	0.0	
	Totals	1485	443	875	167	390	1030	37.9	18	46	39.1	

AFC / DEFENSE/OPPONENTS: FIRST DOWNS, THIRD DOWNS, FOURTH DOWNS

		FIRST DOWNS			TH:	IRD DO	WNS	FOURTH DOWNS			
Rank	Team	Total	Rush	Pass	Pen	Made	Att	Pct	Made	Att	Pct
1)	Denver	60	9	45	6	14	54	25.9	3	10	30.0
2)	Pittsburgh	85	35	43	7	23	64	35.9	2	7	28.6
3)	Cincinnati	86	26	45	15	28	78	35.9	1	2	50.0
4)	Houston	90	20	59	11	24	64	37.5	2	3	66.7
5)	Oakland	91	31	56	4	33	71	46.5	0	0	
6)	Buffalo	94	29	54	11	28	72	38.9	2	5	40.0
7t)	Baltimore	95	33	51	11	22	64	34.4	3	6	50.0
7t)	Cleveland	95	23	63	9	27	64	42.2	0	0	
7t)	Jacksonville	95	33	52	10	27	68	39.7	1	3	33.3
7t)	Miami	76	14	53	9	14	47	29.8	1	2	50.0
11)	New York Jets	102	34	53	15	27	70	38.6	1	5	20.0
12)	Los Angeles Chargers	103	42	53	8	31	71	43.7	1	4	25.0
13)	Indianapolis	106	26	70	10	30	71	42.3	3	4	75.0
14t)	Kansas City	111	31	66	14	25	64	39.1	2	4	50.0
14t)	Tennessee	111	30	75	6	26	66	39.4	3	4	75.0
16)	New England	123	32	80	11	24	59	40.7	1	2	50.0
	Totals	1523	448	918	157	403	1047	38.5	26	61	42.6

NFL / OFFENSE/TEAMS: FIRST DOWNS, THIRD DOWNS, FOURTH DOWNS

		FIRST DOWNS			TH	THIRD DOWNS			FOURTH DOWNS		
Rank	Team	Total	Rush	Pass	Pen	Made	Att	Pct	Made	Att	Pct
1)	New England	122	29	79	14	28	66	42.4	2	4	50.0
2)	Kansas City	116	34	72	10	30	64	46.9	0	1	0.0
3)	Philadelphia	115	37	66	12	39	73	53.4	3	4	75.0
4)	Green Bay	114	30	71	13	31	64	48.4	5	5	100.0
5)	Houston	113	33	62	18	24	63	38.1	2	3	66.7
6t)	Atlanta	88	30	52	6	19	44	43.2	1	2	50.0
6t)	Tampa Bay	88	17	63	8	16	45	35.6	0	1	0.0
8)	Denver	85	30	46	9	28	60	46.7	0	2	0.0
9t)	Los Angeles Charger	s 104	21	68	15	23	61	37.7	1	2	50.0
9t)	Arizona	104	14	74	16	29	78	37.2	3	6	50.0
9t)	Los Angeles Rams	104	29	64	11	31	66	47.0	1	2	50.0
12)	Cleveland	103	28	55	20	21	67	31.3	5	8	62.5
13)	New Orleans	82	21	57	4	20	48	41.7	2	4	50.0
14t)	Carolina	101	36	58	7	34	68	50.0	0	0	
14t)	Dallas	101	35	58	8	27	64	42.2	6	10	60.0
16)	Pittsburgh	100	28	62	10	26	67	38.8	0	0	
17)	Jacksonville	98	39	47	12	22	64	34.4	3	3	100.0
18t)	Minnesota	94	26	57	11	30	67	44.8	0	4	0.0
18t)	Seattle	94	28	60	6	33	77	42.9	3	4	75.0
20)	Chicago	93	32	49	12	24	63	38.1	4	7	57.1
21)	San Francisco	92	23	61	8	22	74	29.7	6	10	60.0
22t)	Baltimore	90	36	47	7	25	63	39.7	0	3	0.0
22t)	Cincinnati	90	25	55	10	24	66	36.4	1	3	33.3
22t)	Detroit	90	20	62	8	26	70	37.1	0	3	0.0
22t)	New York Giants	90	20	64	6	24	66	36.4	1	7	14.3
26)	Washington	70	19	48	3	19	50	38.0	1	2	50.0
27)	Tennessee	86	28	49	9	21	62	33.9	0	0	
28)	Indianapolis	85	30	46	9	30	75	40.0	0	1	0.0
29)	Buffalo	81	28	48	5	30	77	39.0	0	2	0.0
30t)	New York Jets	76	19	50	7	25	68	36.8	2	2	100.0
30t)	Oakland	76	21	50	5	21	59	35.6	2	7	28.6
32)	Miami	60	14	39	7	12	48	25.0	0	5	0.0
	Totals	3005	860	1839	306	814	2047	39.8	54	117	46.2

NFL / DEFENSE/OPPONENTS: FIRST DOWNS, THIRD DOWNS, FOURTH DOWNS

		FIRST DOWNS			TH	IRD DO	WNS	FOURTH DOWNS			
Rank	Team	Total	Rush	Pass	Pen	Made	Att	Pct	Made	Att	Pct
1)	Denver	60	9	45	6	14	54	25.9	3	10	30.0
2)	Pittsburgh	85	35	43	7	23	64	35.9	2	7	28.6
3)	Cincinnati	86	26	45	15	28	78	35.9	1	2	50.0
4)	Washington	69	14	46	9	21	50	42.0	2	3	66.7
5t)	Carolina	87	22	59	6	24	63	38.1	3	9	33.3
5t)	Philadelphia	87	15	64	8	20	57	35.1	2	6	33.3
7)	Houston	90	20	59	11	24	64	37.5	2	3	66.7
8t)	Oakland	91	31	56	4	33	71	46.5	0	0	
8t)	Arizona	91	26	57	8	32	76	42.1	1	2	50.0
10t)	Chicago	93	26	55	12	30	66	45.5	1	1	100.0
10t)	Los Angeles Rams	93	30	56	7	29	72	40.3	3	6	50.0
12)	Buffalo	94	29	54	11	28	72	38.9	2	5	40.0
13t)	Baltimore	95	33	51	11	22	64	34.4	3	6	50.0
13t)	Cleveland	95	23	63	9	27	64	42.2	0	0	
13t)	Jacksonville	95	33	52	10	27	68	39.7	1	3	33.3
13t)	Miami	76	14	53	9	14	47	29.8	1	2	50.0
13t)	Detroit	95	22	64	9	24	62	38.7	1	4	25.0
13t)	Seattle	95	28	52	15	29	71	40.8	0	1	0.0
19)	Minnesota	96	19	66	11	14	55	25.5	1	1	100.0
20)	Green Bay	98	33	59	6	24	59	40.7	5	5	100.0
21)	New York Giants	99	40	53	6	31	73	42.5	2	5	40.0
22)	Atlanta	80	20	52	8	19	51	37.3	4	5	80.0
23)	New Orleans	81	27	47	7	23	48	47.9	0	1	0.0
24)	New York Jets	102	34	53	15	27	70	38.6	1	5	20.0
25)	Los Angeles Chargers	103	42	53	8	31	71	43.7	1	4	25.0
26)	Indianapolis	106	26	70	10	30	71	42.3	3	4	75.0
27)	Dallas	110	33	64	13	29	65	44.6	2	3	66.7
28t)	Kansas City	111	31	66	14	25	64	39.1	2	4	50.0
28t)	Tennessee	111	30	75	6	26	66	39.4	3	4	75.0
30)	Tampa Bay	91	18	64	9	26	56	46.4	0	3	0.0
31)	San Francisco	117	39	63	15	36	76	47.4	1	1	100.0
32)	New England	123	32	80	11	24	59	40.7	1	2	50.0
	Totals	3005	860	1839	306	814	2047	39.8	54	117	46.2

AFC / FIRST-DOWN PLAYS BY TEAMS

Rank	Team	Yds/Play	Plays	Yards
1)	Kansas City	7.70	148	1140
2)	New England	6.90	158	1090
3)	Cincinnati	6.47	140	906
4)	Tennessee	6.03	133	802
5)	Oakland	5.74	118	677
6)	New York Jets	5.20	123	639
7)	Houston	5.18	151	782
8)	Indianapolis	5.07	137	695
9)	Jacksonville	4.96	142	705
10)	Denver	4.94	118	583
11)	Los Angeles Charger	4.82	139	670
12)	Pittsburgh	4.73	148	700
13)	Cleveland	4.66	144	671
14)	Buffalo	4.44	128	568
15)	Miami	4.14	102	422
16)	Baltimore	4.09	137	561
	TOTAL	5.36	2166	11611

AFC / FIRST-DOWN PLAYS BY OPPONENTS

Rank	Team	Yds/Play	Plays	Yards
1)	Pittsburgh	3.94	130	512
2)	Baltimore	4.40	141	621
3)	Cincinnati	4.52	131	592
4)	Cleveland	4.56	137	625
5)	Miami	4.62	108	499
6)	Oakland	5.09	132	672
7)	New York Jets	5.10	144	734
8)	Denver	5.16	99	511
9)	Buffalo	5.30	141	747
10)	Jacksonville	5.71	147	840
11)	Los Angeles Chargers	5.78	144	833
12)	Kansas City	5.94	149	885
13)	Tennessee	6.13	154	944
14)	Indianapolis	6.42	147	944
15)	Houston	6.74	135	910
16)	New England	7.88	159	1253
	TOTAL	5.52	2198	12122

NFL / FIRST-DOWN PLAYS BY TEAMS

Rank	Team	Yds/Play	Plays	Yards
1)	Kansas City	7.70	148	1140
2)	New England	6.90	158	1090
3)	Tampa Bay	6.76	120	811
4)	Los Angeles Rams	6.48	143	926
5)	Cincinnati	6.47	140	906
6)	San Francisco	6.30	141	889
7)	Tennessee	6.03	133	802
8)	Atlanta	6.03	120	723
9)	New Orleans	5.74	108	620
10)	Oakland	5.74	118	677
11)	Dallas	5.45	139	758
,	Seattle	5.33	141	752
13)	Carolina	5.28	142	750
14)	Washington	5.28	105	554
15)	Green Bay	5.21	144	750
16)	New York Jets	5.20	123	639
17)	Houston	5.18	151	782
18)	Philadelphia	5.12	156	799
19)	Indianapolis	5.07	137	695
20)	New York Giants	5.06	138	698
21)	Jacksonville	4.96	142	705
22)	Denver	4.94	118	583
23)	Arizona	4.88	152	742
	Los Angeles Charger		139	670
25)	Pittsburgh	4.73	148	700
26)	Cleveland	4.66	144	671
27)	Minnesota	4.59	133	611
28)	Buffalo	4.44	128	568
29)	Chicago	4.29	135	579
30)	Miami	4.14	102	422
31)	Baltimore	4.09	137	561
32)	Detroit	3.92	136	533
	TOTAL	5.35	4319	23106

NFL / FIRST-DOWN PLAYS BY OPPONENTS

	Team	Yds/Play	Plays	Yards
1)	Pittsburgh	3.94	130	512
2)	Baltimore	4.40	141	621
3)	Chicago	4.42	132	583
4)	Dallas	4.47	144	644
5)	Cincinnati	4.52	131	592
6)	Cleveland	4.56	137	625
7)	Miami	4.62	108	499
8)	Detroit	4.72	141	665
9)	Arizona	4.74	141	669
10)	Atlanta	4.84	113	547
,	Carolina	4.90	125	613
12)		4.98	141	702
13)	-	5.01	128	641
14)	Seattle	5.05	138	697
15)	Washington	5.07	107	543
16)	Oakland	5.09	132	672
17)	New York Jets	5.10	144	734
18)	Denver	5.16	99	511
19)	San Francisco	5.23	163	852
20)	Buffalo	5.30	141	747
21)	Los Angeles Rams	5.62	138	776
22)	Green Bay	5.67	135	766
23)	Jacksonville	5.71	147	840
24)	Los Angeles Charger	5.78	144	833
25)	Tampa Bay	5.84	122	713
26)	Kansas City	5.94	149	885
27)	Tennessee	6.13	154	944
28)	Minnesota	6.21	142	882
29)	New Orleans	6.23	111	691
30)	Indianapolis	6.42	147	944
31)	Houston	6.74	135	910
32)	New England	7.88	159	1253
	TOTAL	5.35	4319	23106

AFC / KICKOFFS (Receiving Team)

Rank	Team	TotKO	AdjKO	тв	TB%	ΕZ	EZ%	OB	I20	Avg.Start
1)	Baltimore	23	23	18	78.3	19	82.6	1	0	26.0
2)	Oakland	28	26	17	65.4	24	85.7	0	4	25.7
3)	New York Jets	21	20	13	65.0	17	81.0	0	2	25.6
4)	Denver	18	17	11	64.7	14	77.8	0	2	25.1
5)	Cincinnati	22	22	14	63.6	17	77.3	0	2	25.0
6)	Buffalo	22	22	15	68.2	18	81.8	0	0	24.7
7)	Houston	30	29	21	72.4	27	90.0	0	2	24.5
8)	Indianapolis	35	33	25	75.8	30	85.7	0	2	24.2
9)	New England	29	27	20	74.1	22	75.9	0	3	24.1
10)	Tennessee	30	28	19	67.9	24	80.0	0	3	24.1
11)	Pittsburgh	19	19	11	57.9	14	73.7	0	3	24.1
12)	Kansas City	23	21	8	38.1	19	82.6	0	6	24.0
13)	Cleveland	24	23	16	69.6	20	83.3	0	3	23.3
14)	Miami	16	16	8	50.0	13	81.3	0	4	23.0
15)	Jacksonville	21	20	14	70.0	18	85.7	0	4	22.7
16)	Los Angeles Char	27	27	18	66.7	22	81.5	0	4	21.9
	Totals	388	373	248	66.5	318	85.3	1	44	24.2

AFC / KICKOFFS (Kicking Team)

Rank	Team	TotKO	AdjKO	TB	TB%	ΕZ	EZ%	OB	I20	Avg.Start
1)	Miami	12	12	5	41.7	8	66.7	0	3	20.7
2)	New York Jets	23	22	16	72.7	21	91.3	0	5	22.7
3)	Baltimore	22	21	15	71.4	17	77.3	0	4	23.3
4)	Cleveland	17	14	10	71.4	10	58.8	0	2	23.6
5)	Kansas City	34	34	24	70.6	30	88.2	0	4	23.7
6)	Indianapolis	24	24	15	62.5	18	75.0	0	5	24.1
7)	Pittsburgh	26	25	15	60.0	21	80.8	0	3	24.2
8)	New England	31	31	14	45.2	22	71.0	0	4	24.5
9)	Cincinnati	21	20	13	65.0	15	71.4	1	1	24.8
10)	Jacksonville	31	30	24	80.0	26	83.9	1	2	25.0
11)	Houston	30	29	20	69.0	26	86.7	0	3	25.1
12)	Tennessee	25	24	16	66.7	22	88.0	0	2	25.1
13)	Oakland	24	24	20	83.3	22	91.7	0	1	25.8
14)	Buffalo	24	23	12	52.2	19	79.2	0	3	26.0
15)	Los Angeles Char	21	20	9	45.0	16	76.2	0	2	26.1
16)	Denver	22	22	16	72.7	18	81.8	0	1	26.1
	Totals	387	375	244	65.1	311	82.9	2	45	24.5

Note: Average team drive start DOES NOT include onside kicks or kickoffs at the end of a half unless either kickoff is returned for a touchdown. All other kickoffs (returned kickoffs, fair catches, touchback and kickoffs out of bounds) are included. Kickoffs resulting in the kicking team retaining possession are not included.

ADJ KO: Adjusted kickoffs are used to compute the Avg. Team Drive Start. I20: The number of drives that start inside (not including) the 20 yd line.

NFL / KICKOFFS (Receiving Team)

Rank	Team	TotKO	AdjKO	тв	TB%	ΕZ	EZ%	ОВ	120	Avg.Start
1)	Los Angeles Rams	28	26	12	46.2	20	71.4	1	4	27.0
2)	Baltimore	23	23	18	78.3	19	82.6	1	0	26.0
3)	New Orleans	19	18	10	55.6	14	73.7	0	1	25.8
4)	Philadelphia	21	21	15	71.4	17	81.0	0	1	25.8
5)	Oakland	28	26	17	65.4	24	85.7	0	4	25.7
6)	New York Jets	21	20	13	65.0	17	81.0	0	2	25.6
7)	Green Bay	24	24	22	91.7	22	91.7	1	1	25.4
8)	Denver	18	17	11	64.7	14	77.8	0	2	25.1
9)	Cincinnati	22	22	14	63.6	17	77.3	0	2	25.0
10)	Seattle	22	22	15	68.2	19	86.4	0	2	24.9
11)	Buffalo	22	22	15	68.2	18	81.8	0	0	24.7
12)	Chicago	29	29	15	51.7	20	69.0	0	3	24.5
12t)	Houston	30	29	21	72.4	27	90.0	0	2	24.5
14)	Washington	20	20	15	75.0	18	90.0	0	3	24.5
15)	Atlanta	22	22	14	63.6	19	86.4	0	5	24.4
16)	Tampa Bay	20	20	14	70.0	16	80.0	0	2	24.4
17)	New York Giants	28	27	17	63.0	22	78.6	0	3	24.2
18)	Indianapolis	35	33	25	75.8	30	85.7	0	2	24.2
19)	Dallas	29	29	22	75.9	26	89.7	0	2	24.2
20)	New England	29	27	20	74.1	22	75.9	0	3	24.1
21)	Tennessee	30	28	19	67.9	24	80.0	0	3	24.1
22)	Pittsburgh	19	19	11	57.9	14	73.7	0	3	24.1
23)	Kansas City	23	21	8	38.1	19	82.6	0	6	24.0
24)	Detroit	23	22	15	68.2	20	87.0	2	5	23.9
25)	Carolina	21	21	14	66.7	16	76.2	0	2	23.9
26)	San Francisco	29	29	15	51.7	20	69.0	1	5	23.7
27)	Minnesota	24	23	11	47.8	21	87.5	1	7	23.6
28)	Cleveland	24	23	16	69.6	20	83.3	0	3	23.3
29)	Miami	16	16	8	50.0	13	81.3	0	4	23.0
30)	Arizona	28	28	18	64.3	24	85.7	0	5	22.9
31)	Jacksonville	21	20	14	70.0	18	85.7	0	4	22.7
32)	Los Angeles Char	27	27	18	66.7	22	81.5	0	4	21.9
	Totals	775	754	492	65.3	632	83.8	7	95	24.4

Note: Average opponent drive start DOES NOT include onside kicks or kickoffs at the end of a half unless either kickoff is returned for a touchdown. All other kickoffs (returned kickoffs, fair catches, touchback and kickoffs out of bounds) are included. Kickoffs resulting in the kicking team retaining possession are not included.

ADJ KO: Adjusted kickoffs are used to compute the Avg. Team Drive Start. I20: The number of drives that start inside (not including) the 20 yd line.

NFL / KICKOFFS (Kicking Team)

Rank	Team	TotKO	AdjKO	тв	TB%	EZ	EZ%	ОВ	120	Avg.Start
1)	Miami	12	12	5	41.7	8	66.7	0	3	20.7
2)	Arizona	22	21	11	52.4	19	86.4	1	4	22.3
3)	New York Jets	23	22	16	72.7	21	91.3	0	5	22.7
4)	Tampa Bay	18	17	13	76.5	16	88.9	0	3	22.8
5)	Baltimore	22	21	15	71.4	17	77.3	0	4	23.3
6)	Washington	21	21	14	66.7	17	81.0	0	2	23.5
7)	Cleveland	17	14	10	71.4	10	58.8	0	2	23.6
8)	Kansas City	34	34	24	70.6	30	88.2	0	4	23.7
9)	Philadelphia	30	29	16	55.2	24	80.0	0	6	23.7
10)	New Orleans	21	19	12	63.2	18	85.7	1	4	23.7
11)	Dallas	27	27	17	63.0	24	88.9	0	7	24.0
12)	Indianapolis	24	24	15	62.5	18	75.0	0	5	24.1
13)	Chicago	15	15	11	73.3	14	93.3	0	2	24.2
14)	Pittsburgh	26	25	15	60.0	21	80.8	0	3	24.2
15)	Atlanta	24	24	18	75.0	22	91.7	0	2	24.3
16)	Detroit	27	27	16	59.3	22	81.5	0	3	24.4
17)	New England	31	31	14	45.2	22	71.0	0	4	24.5
18)	Los Angeles Rams	34	34	25	73.5	29	85.3	1	4	24.5
19)	San Francisco	27	25	21	84.0	26	96.3	0	1	24.6
20)	New York Giants	19	19	8	42.1	11	57.9	1	4	24.6
21)	Seattle	25	24	11	45.8	16	64.0	1	3	24.8
22)	Cincinnati	21	20	13	65.0	15	71.4	1	1	24.8
23)	Minnesota	25	24	13	54.2	17	68.0	0	4	24.9
24)	Jacksonville	31	30	24	80.0	26	83.9	1	2	25.0
25)	Houston	30	29	20	69.0	26	86.7	0	3	25.1
26)	Green Bay	28	28	19	67.9	22	78.6	0	1	25.1
27)	Carolina	25	25	23	92.0	24	96.0	0	0	25.1
28)	Tennessee	25	24	16	66.7	22	88.0	0	2	25.1
29)	Oakland	24	24	20	83.3	22	91.7	0	1	25.8
30)	Buffalo	24	23	12	52.2	19	79.2	0	3	26.0
31)	Los Angeles Char	21	20	9	45.0	16	76.2	0	2	26.1
32)	Denver	22	22	16	72.7	18	81.8	0	1	26.1
	Totals	775	754	492	65.3	632	83.8	7	95	24.4

Note: Average team drive start DOES NOT include onside kicks or kickoffs at the end of a half unless either kickoff is returned for a touchdown. All other kickoffs (returned kickoffs, fair catches, touchback and kickoffs out of bounds) are included. Kickoffs resulting in the kicking team retaining possession are not included.

ADJ KO: Adjusted kickoffs are used to compute the Avg. Team Drive Start. I20: The number of drives that start inside (not including) the 20 yd line.

300-Yard Passing Games

```
447, Brady, NE at NO 09/17 (30-39, 3 TD)
378, Brady, NE vs. HOU 09/24 (25-35, 5 TD)
373, Wilson, SEA at TEN 09/24 (29-49, 4 TD)
369, Keenum, MIN vs. TB 09/24 (25-33, 3 TD)
368, A. Smith, KC at NE 09/07 (28-35, 4 TD)
366, Manning, NYG at PHI 09/24 (35-47, 3 TD)
365, Cousins, WAS vs. OAK 09/24 (25-30, 3 TD)
357, Palmer, ARI vs. SF 10/01 (ot) (33-51, 1 TD)
356, Brees, NO vs. NE 09/17 (27-45, 2 TD)
355, Newton, CAR at DET 10/08 (26-33, 3 TD)
353, Hoyer, SF at IND 10/08 (ot) (29-46, 2 TD)
347, Rivers, LAC vs. PHI 10/01 (22-38, 2 TD)
346, Bradford, MIN vs. NO 09/11 (27-32, 3 TD)
343, A. Rodgers, GB at ATL 09/17 (33-50, 2 TD)
334, Winston, TB vs. NE 10/05 (26-46, 1 TD)
333, Wentz, PHI at KC 09/17 (25-46, 2 TD)
332, Palmer, ARI at IND 09/17 (ot) (19-36, 1 TD)
332, Winston, TB vs. NYG 10/01 (22-38, 3 TD)
332, Hoyer, SF vs. LAR 09/21 (23-37, 2 TD)
331, Rivers, LAC vs. MIA 09/17 (31-39, 1 TD)
328, Dalton, CIN vs. BUF 10/08 (22-36, 1 TD)
328, Winston, TB at MIN 09/24 (28-40, 2 TD)
325, Palmer, ARI vs. DAL 09/25 (29-48, 2 TD)
324, A. Smith, KC at HOU 10/08 (29-37, 3 TD)
321, Ryan, ATL at CHI 09/10 (21-30, 1 TD)
316, Newton, CAR at NE 10/01 (22-29, 3 TD)
314, Brissett, IND vs. SF 10/08 (ot) (22-34, 0 TD)
313, A. Rodgers, GB vs. CIN 09/24 (ot) (28-42, 3 TD)
312, Roethlisberger, PIT vs. JAX 10/08 (33-55, 0 TD)
311, A. Rodgers, GB vs. SEA 09/10 (28-42, 1 TD)
307, Brady, NE vs. CAR 10/01 (32-45, 2 TD)
307, Wentz, PHI at WAS 09/10 (26-39, 2 TD)
306, Goff, LAR vs. IND 09/10 (21-29, 1 TD)
304, Wentz, PHI vs. ARI 10/08 (21-30, 4 TD)
303, Brady, NE at TB 10/05 (30-40, 1 TD)
```

301, Glennon, CHI at TB 09/17 (31-45, 1 TD) 301, Watson, HOU at NE 09/24 (22-33, 2 TD)

100-Yard Receiving Games

```
189, Green, CIN vs. BUF 10/08 (7 rec., 1 TD)
182, Brown, PIT at CLE 09/10 (11 rec., 0 TD)
177, Hilton, IND vs. SF 10/08 (ot) (7 rec., 0 TD)
175, Dickson, CAR at DET 10/08 (5 rec., 0 TD)
173, Diggs, MIN vs. TB 09/24 (8 rec., 2 TD)
157, Brown, PIT vs. JAX 10/08 (10 rec., 0 TD)
157, Thielen, MIN vs. NO 09/11 (9 rec., 0 TD)
153, Hilton, IND vs. CLE 09/24 (7 rec., 1 TD)
150, C. Thompson, WAS vs. OAK 09/24 (6 rec., 1 TD)
149, Fitzgerald, ARI vs. DAL 09/25 (13 rec., 1 TD)
142, Garcon, SF vs. LAR 09/21 (7 rec., 0 TD)
138, Allen, LAC vs. PHI 10/01 (5 rec., 0 TD)
133, Shepard, NYG at PHI 09/24 (7 rec., 1 TD)
133, Wallace, BAL at OAK 10/08 (3 rec., 0 TD)
133, Hill, KC at NE 09/07 (7 rec., 1 TD)
131, Cooks, NE vs. HOU 09/24 (5 rec., 2 TD)
128, Hooper, ATL at CHI 09/10 (2 rec., 1 TD)
122, Allison, GB vs. CIN 09/24 (ot) (6 rec., 0 TD)
120, Nelson, ARI at IND 09/17 (ot) (5 rec., 1 TD)
116, Gronkowski, NE at NO 09/17 (6 rec., 1 TD)
116, Goodwin, SF at IND 10/08 (ot) (5 rec., 0 TD)
115, Ty. Williams, LAC vs. PHI 10/01 (5 rec., 1 TD)
112, C. Clay, BUF at ATL 10/01 (5 rec., 0 TD)
111, Kelce, KC vs. WAS 10/02 (7 rec., 1 TD)
111, Green, CIN at GB 09/24 (ot) (10 rec., 1 TD)
110, Brown, PIT at CHI 09/24 (ot) (10 rec., 1 TD)
108, Woods, LAR at SF 09/21 (6 rec., 0 TD)
108, Ju. Jones, ATL vs. GB 09/17 (5 rec., 0 TD)
107, Tate, DET vs. ARI 09/10 (10 rec., 0 TD)
107, Hopkins, HOU vs. TEN 10/01 (10 rec., 1 TD)
106, Jackson, TB vs. NE 10/05 (5 rec., 0 TD)
106, Watkins, LAR at SF 09/21 (6 rec., 2 TD)
105, Baldwin, SEA at TEN 09/24 (10 rec., 1 TD)
105, Ja. Brown, ARI vs. SF 10/01 (ot) (8 rec., 0 TD)
105, Benjamin, LAC vs. KC 09/24 (5 rec., 0 TD)
104, Benjamin, CAR at NE 10/01 (4 rec., 0 TD)
103, Kelce, KC vs. PHI 09/17 (8 rec., 1 TD)
101, McCaffrey, CAR vs. NO 09/24 (9 rec., 0 TD)
100, Allen, LAC vs. MIA 09/17 (9 rec., 0 TD)
```

100, Amendola, NE vs. KC 09/07 (6 rec., 0 TD)

100-Yard Rushing Games

181, Fournette, JAX at PIT 10/08 (28 att., 2 TD) 172, K. Hunt, KC at LAC 09/24 (17 att., 1 TD) 163, Powell, NYJ vs. JAX 10/01 (ot) (21 att., 1 TD) 148, K. Hunt, KC at NE 09/07 (17 att., 1 TD) 144, Bell, PIT at BAL 10/01 (35 att., 2 TD) 140, Howard, CHI vs. PIT 09/24 (ot) (23 att., 2 TD) 136, Blount, PHI at LAC 10/01 (16 att., 0 TD) 127, Cook, MIN vs. NO 09/11 (22 att., 0 TD) 125, A. Jones, GB at DAL 10/08 (19 att., 1 TD) 124, Hyde, SF at SEA 09/17 (15 att., 0 TD) 122, Ajayi, MIA at LAC 09/17 (28 att., 0 TD) 121, Gurley, LAR at DAL 10/01 (23 att., 0 TD) 118, C. Anderson, DEN vs. DAL 09/17 (25 att., 1 TD) 116, E. Elliott, DAL vs. GB 10/08 (29 att., 0 TD) 115, Murray, TEN vs. SEA 09/24 (14 att., 1 TD) 113, Gurley, LAR at SF 09/21 (28 att., 2 TD) 110, McCoy, BUF vs. NYJ 09/10 (22 att., 0 TD) 107, K. Hunt, KC at HOU 10/08 (29 att., 0 TD) 106, Freeman, ATL at DET 09/24 (21 att., 1 TD) 105, Gordon, LAC at NYG 10/08 (20 att., 0 TD)

104, E. Elliott, DAL vs. NYG 09/10 (24 att., 0 TD) 101, K. Hunt, KC vs. WAS 10/02 (21 att., 0 TD) 100, Fournette, JAX at HOU 09/10 (26 att., 1 TD)

WEEK 5 / THROUGH MONDAY, OCTOBER 9, 2017

AFC / LEADING PASSERS

·			Pct		Avg	Pct	:		Pct	Rating
Player, Team	Att	Comp	Comp	Yds	Gain TI	TI) Long	Int	Int	Points
A. Smith, K.C.	158	121	76.6	1391	8.80 13	. 7	0 78t	0	0.0	125.8
Brady, N.E.	195	133	68.2	1702	8.73 13	. 5	6 54	1	0.5	112.0
Carr, Oak.	109	74	67.9	753	6.91	6	4 64t	2	1.8	101.2
*Watson, Hou.	145	90	62.1	1072	7.39 12	8	3 48t	4	2.8	100.7
Taylor, Buf.	136	85	62.5	910	6.69	4	4 47	2	1.5	90.6
McCown, NY-J	147	105	71.4	1020	6.94	3	4 69t	4	2.7	90.5
Siemian, Den.	126	79	62.7	888	7.05	5	6 44	4	3.2	89.0
Dalton, Cin.	159	104	65.4	1220	7.67		.4 77t		3.8	87.5
Rivers, LA-C	194	116	59.8	1365	7.04	4.	6 75t	5	2.6	86.0
Brissett, Ind.	127	77	60.6	997	7.85	1	6 63	3	2.4	80.7
Mariota, Ten.	110	66	60.0	792	7.20	2	7 55t	3	2.7	79.8
Bortles, Jac.	135	74	54.8	827	6.13	5	2 35	4	3.0	78.2
Roethlisberger, Pit.	195	120	61.5	1269	6.51	3	1 51	7	3.6	75.8
Cutler, Mia.	131	82	62.6	706	5.39	2	3 31	3	2.3	74.8
Flacco, Bal.	144	92	63.9	823	5.72	2	8 54	6	4.2	71.0
*Kizer, Cle.	159	81	50.9	851	5.35	1	9 38	9	5.7	49.5

AFC / LEADING PASSERS, RANKS

			Pct		Avg	Pct		Pct	Rating
Player, Team	Att	Comp	Comp	Yds	Gain TD	TD	Long Int	Int	Points
A. Smith, K.C.	6	2	1	2	1 2t	2	1	1	1
Brady, N.E.	1t	1	3	1	2 2t	4	2	2	2
Carr, Oak.	16	14t	4	15	10 5t	. 3	3t	4	3
*Watson, Hou.	8	8	10	6	5 1	1	8t	10	4
Taylor, Buf.	10	9	9	9	11 9t	. 8	3t	3	5
McCown, NY-J	7	5	2	7	9 11	10	8t	8	6
Siemian, Den.	14	12	7	10	7 5t	. 5	8t	12	7
Dalton, Cin.	4t	6	5	5	4 5t	9	13t	14	8
Rivers, LA-C	3	4	14	3	8 4	7	12	7	9
Brissett, Ind.	13	13	12	8	3 17	16	5t	6	10
Mariota, Ten.	15	16	13	14	6 13t	13	5t	9	11
Bortles, Jac.	11	14t	15	12	13 5t	6	8t	11	12
Roethlisberger, Pit.	1t	3	11	4	12 9t	11	15	13	13
Cutler, Mia.	12	10	8	16	15 13t	14	5t	5	14
Flacco, Bal.	9	7	6	13	14 12	12	13t	15	15
*Kizer, Cle.	4t	11	16	11	16 13t	15	16	16	16

WEEK 5 / THROUGH MONDAY, OCTOBER 9, 2017

	Player, Team	Att	Comp	Comp%	Yards	YPA	TD	TD%	Int	Int%	Rating
1)	A. Smith, K.C.	38	26	68.4	369	9.71	3	7.9	0	0.0	125.9
2)	Hogan, Cle.	16	11	68.8	153	9.56	1	6.3	0	0.0	120.1
3)	Bortles, Jac.	19	14	73.7	167	8.79	1	5.3	0	0.0	117.7
l)	Carr, Oak.	33	24	72.7	195	5.91	2	6.1	0	0.0	107.5
5)	Brady, N.E.	48	32	66.7	364	7.58	2	4.2	0	0.0	103.1
5)	Rivers, LA-C	68	42	61.8	418	6.15	4	5.9	0	0.0	98.8
7)	*Watson, Hou.	48	27	56.3	421	8.77	4	8.3	2	4.2	95.9
3)	Cutler, Mia.	50	33	66.0	326	6.52	2	4.0	1	2.0	89.3
9)	Mariota, Ten.	23	12	52.2	148	6.43	1	4.3	0	0.0	86.9
LO)	Brissett, Ind.	23	13	56.5	207	9.00	0	0.0	0	0.0	86.7
L1)	Taylor, Buf.	30	21	70.0	173	5.77	0	0.0	1	3.3	70.6
L2)	McCown, NY-J	34	22	64.7	251	7.38	2	5.9	3	8.8	69.6
3)	Dalton, Cin.	36	20	55.6	205	5.69	0	0.0	1	2.8	60.5
L4)	Roethlisberger, Pit	. 45	30	66.7	324	7.20	0	0.0	3	6.7	59.9
15)	Flacco, Bal.	36	24	66.7	184	5.11	0	0.0	2	5.6	55.8
L6)	*Kizer, Cle.	57	26	45.6	284	4.98	2	3.5	3	5.3	50.6
L7)	Manuel, Oak.	23	12	52.2	123	5.35	0	0.0	1	4.3	49.7
.8)	Siemian, Den.	21	11	52.4	152	7.24	0	0.0	2	9.5	36.3
L9)	Cassel, Ten.	13	6	46.2	48	3.69	0	0.0	2	15.4	16.3
	/ THIRD-DOWN PASSING		_	Comp%	Yards	YPA	TD	TD%	Int	Int%	Rating
	Player, Team		_	Comp% 66.7	Yards 403	YPA 8.40	TD 4	TD% 8.3	Int 0		Rating
Rank L)		Att	Comp	_						0.0	_
Rank .) ?)	Player, Team Brady, N.E.	Att 48	Comp 32	66.7	403	8.40	4	8.3	0	0.0	120.4
Rank L) 2)	Player, Team Brady, N.E. A. Smith, K.C.	Att 48 39	Comp 32 30	66.7 76.9	403 332	8.40 8.51	4 2	8.3 5.1	0	0.0	120.4 118.8
Rank	Player, Team Brady, N.E. A. Smith, K.C. Siemian, Den.	Att 48 39 40	Comp 32 30 27	66.7 76.9 67.5	403 332 322	8.40 8.51 8.05	4 2 4	8.3 5.1 10.0	0 0 1	0.0 0.0 2.5	120.4 118.8 114.8 98.3
Rank 1) 2) 3)	Player, Team Brady, N.E. A. Smith, K.C. Siemian, Den. *Watson, Hou.	Att 48 39 40 30	Comp 32 30 27 18 30	66.7 76.9 67.5 60.0	403 332 322 173	8.40 8.51 8.05 5.77	4 2 4 2	8.3 5.1 10.0 6.7	0 0 1 0	0.0 0.0 2.5 0.0	120.4 118.8 114.8 98.3 86.8
Rank 1) 2) 3) 4) 5)	Player, Team Brady, N.E. A. Smith, K.C. Siemian, Den. *Watson, Hou. Taylor, Buf.	Att 48 39 40 30 45	Comp 32 30 27 18 30	66.7 76.9 67.5 60.0 66.7	403 332 322 173 275	8.40 8.51 8.05 5.77 6.11	4 2 4 2 3	8.3 5.1 10.0 6.7 6.7	0 0 1 0 2	0.0 0.0 2.5 0.0 4.4	120.4 118.8 114.8 98.3 86.8
Rank 1) 2) 3) 4) 5) 5)	Player, Team Brady, N.E. A. Smith, K.C. Siemian, Den. *Watson, Hou. Taylor, Buf. McCown, NY-J	Att 48 39 40 30 45	Comp 32 30 27 18 30 34	66.7 76.9 67.5 60.0 66.7 72.3	403 332 322 173 275 405	8.40 8.51 8.05 5.77 6.11 8.62	4 2 4 2 3 2	8.3 5.1 10.0 6.7 6.7 4.3	0 0 1 0 2 3	0.0 0.0 2.5 0.0 4.4 6.4	120.4 118.8 114.8 98.3 86.8 85.9
Rank 1) 2) 3) 4) 5) 6) 7)	Player, Team Brady, N.E. A. Smith, K.C. Siemian, Den. *Watson, Hou. Taylor, Buf. McCown, NY-J Flacco, Bal.	Att 48 39 40 30 45 47 34	Comp 32 30 27 18 30 34	66.7 76.9 67.5 60.0 66.7 72.3 55.9	403 332 322 173 275 405 200	8.40 8.51 8.05 5.77 6.11 8.62 5.88	4 2 4 2 3 2 1	8.3 5.1 10.0 6.7 6.7 4.3 2.9	0 0 1 0 2 3 0	0.0 0.0 2.5 0.0 4.4 6.4 0.0	120.4 118.8 114.8 98.3 86.8 85.9 83.0
Rank 1) 2) 3) 4) 5) 5) 7)	Player, Team Brady, N.E. A. Smith, K.C. Siemian, Den. *Watson, Hou. Taylor, Buf. McCown, NY-J Flacco, Bal. Cutler, Mia.	Att 48 39 40 30 45 47 34	Comp 32 30 27 18 30 34 19 20	66.7 76.9 67.5 60.0 66.7 72.3 55.9 58.8	403 332 322 173 275 405 200 153	8.40 8.51 8.05 5.77 6.11 8.62 5.88 4.50	4 2 4 2 3 2 1 1	8.3 5.1 10.0 6.7 6.7 4.3 2.9 2.9	0 0 1 0 2 3 0	0.0 0.0 2.5 0.0 4.4 6.4 0.0	120.4 118.8 114.8 98.3 86.8 85.9 83.0 79.7
Rank L) 2) 3) 1) 5) 5) 7) 8) LO)	Player, Team Brady, N.E. A. Smith, K.C. Siemian, Den. *Watson, Hou. Taylor, Buf. McCown, NY-J Flacco, Bal. Cutler, Mia. Brissett, Ind.	Att 48 39 40 30 45 47 34 34	Comp 32 30 27 18 30 34 19 20 26	66.7 76.9 67.5 60.0 66.7 72.3 55.9 58.8 59.1	403 332 322 173 275 405 200 153 303	8.40 8.51 8.05 5.77 6.11 8.62 5.88 4.50 6.89	4 2 4 2 3 2 1 1	8.3 5.1 10.0 6.7 6.7 4.3 2.9 2.9 2.3	0 0 1 0 2 3 0 0	0.0 0.0 2.5 0.0 4.4 6.4 0.0 0.0	120.4 118.8 114.8 98.3 86.8 85.9 83.0 79.7 78.1
Rank L) 2) 3) 1) 5) 5) 7) 8) LO) L1)	Player, Team Brady, N.E. A. Smith, K.C. Siemian, Den. *Watson, Hou. Taylor, Buf. McCown, NY-J Flacco, Bal. Cutler, Mia. Brissett, Ind. Carr, Oak.	Att 48 39 40 30 45 47 34 34 44	Comp 32 30 27 18 30 34 19 20 26 18	66.7 76.9 67.5 60.0 66.7 72.3 55.9 58.8 59.1 60.0	403 332 322 173 275 405 200 153 303 167	8.40 8.51 8.05 5.77 6.11 8.62 5.88 4.50 6.89 5.57	4 2 4 2 3 2 1 1 1	8.3 5.1 10.0 6.7 6.7 4.3 2.9 2.9 2.3 3.3	0 0 1 0 2 3 0 0 1 1 3 1	0.0 0.0 2.5 0.0 4.4 6.4 0.0 0.0 2.3 3.3	120.4 118.8 114.8 98.3 86.8 85.9 83.0 79.7 78.1 72.5
Rank L) 2) 3) 4) 5) 5) 7) 8) L0) L1)	Player, Team Brady, N.E. A. Smith, K.C. Siemian, Den. *Watson, Hou. Taylor, Buf. McCown, NY-J Flacco, Bal. Cutler, Mia. Brissett, Ind. Carr, Oak. Dalton, Cin.	Att 48 39 40 30 45 47 34 34 44 30	Comp 32 30 27 18 30 34 19 20 26 18 22 18	66.7 76.9 67.5 60.0 66.7 72.3 55.9 58.8 59.1 60.0 52.4	403 332 322 173 275 405 200 153 303 167 273	8.40 8.51 8.05 5.77 6.11 8.62 5.88 4.50 6.89 5.57 6.50	4 2 4 2 3 2 1 1 1 2 0	8.3 5.1 10.0 6.7 6.7 4.3 2.9 2.9 2.3 3.3 4.8	0 0 1 0 2 3 0 0 1 1 3 1	0.0 0.0 2.5 0.0 4.4 6.4 0.0 0.0 2.3 3.3 7.1	120.4 118.8 114.8 98.3 86.8 85.9 83.0 79.7 78.1 72.5 58.9 57.5
Rank L) 2) 3) 1) 5) 5) 5) 7) 8) L0) L1) L2)	Player, Team Brady, N.E. A. Smith, K.C. Siemian, Den. *Watson, Hou. Taylor, Buf. McCown, NY-J Flacco, Bal. Cutler, Mia. Brissett, Ind. Carr, Oak. Dalton, Cin. Mariota, Ten.	Att 48 39 40 30 45 47 34 44 42 30 42 36	Comp 32 30 27 18 30 34 19 20 26 18 22 18	66.7 76.9 67.5 60.0 66.7 72.3 55.9 58.8 59.1 60.0 52.4 50.0	403 332 322 173 275 405 200 153 303 167 273 219	8.40 8.51 8.05 5.77 6.11 8.62 5.88 4.50 6.89 5.57 6.50 6.08	4 2 4 2 3 2 1 1 1 2 0	8.3 5.1 10.0 6.7 6.7 4.3 2.9 2.9 2.3 3.3 4.8 0.0	0 0 1 0 2 3 0 0 1 1 3 1	0.0 0.0 2.5 0.0 4.4 6.4 0.0 0.0 2.3 3.3 7.1 2.8	120.4 118.8 114.8 98.3 86.8 85.9 83.0 79.7 78.1 72.5 58.9 57.5
Rank 1) 2) 3) 4)	Player, Team Brady, N.E. A. Smith, K.C. Siemian, Den. *Watson, Hou. Taylor, Buf. McCown, NY-J Flacco, Bal. Cutler, Mia. Brissett, Ind. Carr, Oak. Dalton, Cin. Mariota, Ten. Rivers, LA-C	Att 48 39 40 30 45 47 34 44 42 30 42 36	Comp 32 30 27 18 30 34 19 20 26 18 22 18	66.7 76.9 67.5 60.0 66.7 72.3 55.9 58.8 59.1 60.0 52.4 50.0 58.5	403 332 322 173 275 405 200 153 303 167 273 219	8.40 8.51 8.05 5.77 6.11 8.62 5.88 4.50 6.89 5.57 6.50 6.08	4 2 4 2 3 2 1 1 1 2 0	8.3 5.1 10.0 6.7 6.7 4.3 2.9 2.9 2.3 3.3 4.8 0.0	0 0 1 0 2 3 0 0 1 1 3 1	0.0 0.0 2.5 0.0 4.4 6.4 0.0 0.0 2.3 3.3 7.1 2.8	120.4 118.8 114.8 98.3 86.8 85.9 83.0 79.7 78.1 72.5 58.9 57.5

AFC ,	/ LEADING RUSHERS					
	Player, Team	Att	Yards	Avg	Long	TD
1)	*K. Hunt, K.C.	97	609	6.3	69t	4
2)	*Fournette, Jac.	109	466	4.3	90t	5
3)	Bell, Pit.	102		3.6	21	3
4)	L. Miller, Hou.	83		4.0	19	
	C. Anderson, Den.	73	330	4.5	40	1
	McCoy, Buf.	87				
	Gordon, LA-C	74			21	_
	Murray, Ten.	56		4.9		1
	Ajayi, Mia.	76		3.4		0
	Collins, Bal.	37		7.1		0
	Gillislee, N.E.	69				4
	Powell, NY-J	51		4.7		2
	Gore, Ind.	75				2
	Allen, Bal.	66 62				1
	Crowell, Cle. Lynch, Oak.	57		3.1		0 2
	Henry, Ten.	43		4.3		1
	*Mixon, Cin.	67		2.8		
	*Watson, Hou. (QB)	22		8.1		
	*McGuire, NY-J	34		5.2		
	Charles, Den.	33		5.3		1
	Ivory, Jac.	38		4.2		0
	*Foreman, Hou.	38				
	West, Bal.	39		3.5		2
	Tolbert, Buf.	37		3.6		
	Richard, Oak.	24				
27)	*Kizer, Cle. (QB)	28		4.5	18	2
28)	Taylor, Buf. (QB)	32	121	3.8	14	0
29)	Mariota, Ten. (QB)	20	116	5.8	34t	3
30)	*Mack, Ind.	25	112	4.5	35	2
31)	A. Smith, K.C. (QB)	23		4.7		1
32)	Bortles, Jac. (QB)	15		7.1	27	0
	D. Lewis, N.E.	19	99	5.2	31	1
	Hill, Cin.	29		3.4	13	0
	C. Grant, Jac.	9		10.8		0
	Forte, NY-J	23		4.1		0
	Bernard, Cin.	20		4.6		0
	Brissett, Ind. (QB)	22				3
	D. Johnson, Cle.	16		4.8		2
	White, N.E.	20 7	76			0 1
	Patterson, Oak. (WR) Oliver, LA-C	17		9.9	26	0
	*Conner, Pit.	12		4.6		0
44)	Turbin, Ind.	20				1
	Siemian, Den. (QB)	18		2.6		1
	Dalton, Cin. (QB)	14	36	2.6	12	0
	*Ekeler, LA-C	5	35	7.0	35t	1
47t.)	Hogan, Cle. (QB)	5	35	7.0	11	0
	McCown, NY-J (QB)	14	35	2.5	22	1
	Washington, Oak.	11	28	2.5	10	0
•						
	/ THIRD-AND-ONE RUSHING LE	ADERS				
	Player, Team	Att		Pct		
1t)	Turbin, Ind.	7	7 10			
1t)	Henry, Ten.	3		0.0		
1t)	*K. Hunt, K.C.	3	3 10			
1t)	A. Smith, K.C.	3	3 10			
1t)	Allen, Bal.	2	2 10			
	Charles, Den.	2	2 10			
1t)	*Kizer, Cle.	2	2 10			
	Watson, Pit.	2	2 10			
	West, Bal.	2	2 10			
1t)	C. Anderson, Den.	1 1	1 10			
1t)	Janovich, Den.	3		0.0		
	Ajayi, Mia.	3		6.7		
	Dalton, Cin. Ivory, Jac.	3		6.7		
	McCoy, Buf.	3		6.7		
12 L)	necoy, but.	3	٥ ك	5.7		

WEEK 5 / THROUGH MONDAY, OCTOBER 9, 2017

AFC .	/ LEADERS IN RECEPTIONS					
Rank	Player, Team	Rec	Yards	Avg	Long	TD
1)	Brown, Pit.	40	545	13.6	50	1
2)	Hopkins, Hou.	35	363	10.4	34t	5
3)	Green, Cin.	32	504	15.8	77t	3
4)	Landry, Mia.	30		7.0	18	1
	Kelce, K.C. (TE)	29		12.2	44	2
	White, N.E. (RB)	29		7.9	26	0
	Allen, LA-C	28		14.3		1
		27		7.0	21	0
	McCoy, Buf. (RB)					
	Bell, Pit. (RB)	27		5.3	18	0
	Hill, K.C.	25		14.2		2
	Hilton, Ind.	24		19.4		1
	Hogan, N.E.	23		12.5		
	D. Johnson, Cle. (RB)	23		11.7		
	Amendola, N.E.	23	267	11.6	27	1
15)	Kearse, NY-J	22	220	10.0	34t	3
16)	Walker, Ten. (TE)	21	244	11.6	23	0
17t)	Gronkowski, N.E. (TE)	20	318	15.9	53t	2
17t)	Matthews, Ten.	20	284	14.2	55t	1
17t)	C. Clay, Buf. (TE)	20	258	12.9	44	2
	Sanders, Den.	20	190	9.5	29	2
	Allen, Bal. (RB)	20	97	4.9	11	1
	Crabtree, Oak.	19		13.3		
	Parker, Mia.	19		12.4		1
	J. Cook, Oak. (TE)	19		10.3	28	1
	Gordon, LA-C (RB)	19				3
	Cooks, N.E.	18		21.1	54	2
	De. Thomas, Den.	18		13.7	29	0
	Hurns, Jac.	18		11.5		2
	James, Pit. (TE)	18		8.4		2
	Watson, Bal. (TE)	18		8.2		1
	Ty. Williams, LA-C	17			75t	
	Doyle, Ind. (TE)	17	163			0
	Kerley, NY-J	17		7.8		0
		16		10.4		2
	*K. Hunt, K.C. (RB)	16				
	Maclin, Bal.			9.9		
	A. Wilson, K.C.	16		9.9	37	1
	Decker, Ten.	16		8.6	17	0
	Lee, Jac.	15		13.9		0
	Bryant, Pit.	15		13.6		1
	Louis, Cle.	15		13.6	31	0
	LaFell, Cin.	15	108	7.2		0
	Seferian-Jenkins, NY-J (TE)		106		27	1
	Anderson, NY-J	14		15.7	69t	
	Kroft, Cin. (TE)	14		9.9	21	2
	Benjamin, LA-C	13		15.2		1
45t)	*Fournette, Jac. (RB)	13	128	9.8	28	1
45t)	Cooper, Oak.	13	118	9.1	23	1
45t)	Powell, NY-J (RB)	13	72	5.5	13	0
49t)	Wallace, Bal.	12	209	17.4	54	1
49t)	*Smith-Schuster, Pit.	12	160	13.3	25	2
49t)	DeValve, Cle. (TE)	12	158	13.2	49	0
	Henry, LA-C (TE)	12	138	11.5	25t	2
49t)	L. Miller, Hou. (RB)	12	135	11.3	32	1
	*Njoku, Cle. (TE)	12	118	9.8	23t	3

	/ RECEIVING YARDAGE LEADERS					
Rank	Player, Team	Yards	Rec	Avg	Long	TD
1)	Brown, Pit.	545	40	13.6	50	1
2)	Green, Cin.	504		15.8	77t	3
3)	Hilton, Ind.	466	24	19.4	63	1
4)	Allen, LA-C	401	28	14.3	50	1
5)	Cooks, N.E.	379	18	21.1	54	2
6)	Hopkins, Hou.	363		10.4		5
7)	Hill, K.C.	356	25	14.2	75t	2
8)	Kelce, K.C. (TE)	353	29	12.2	44	2
9)	Gronkowski, N.E. (TE)	318	20	15.9	53t	2
10)	Hogan, N.E.	288	23	12.5	47t	5
11)	Matthews, Ten.	284	20	14.2	55t	1
12)	D. Johnson, Cle. (RB)	270	23	11.7	41t	1
13)	Amendola, N.E.	267	23	11.6	27	1
14)	Ty. Williams, LA-C	260		15.3	75t	1
15)	C. Clay, Buf. (TE)	258		12.9	44	2
	Crabtree, Oak.	252		13.3		4
17)	De. Thomas, Den.	247	18	13.7	29	0
	Walker, Ten. (TE)	244		11.6		0
	Parker, Mia.	236		12.4		1
	White, N.E. (RB)	230		7.9		0
21t)	Anderson, NY-J	220	14	15.7	69t	1
21t)	Kearse, NY-J	220		10.0		3
23)	Landry, Mia.	210		7.0		1
	Wallace, Bal.	209		17.4		1
25)	Lee, Jac.	208		13.9		0
	Hurns, Jac.	207		11.5		2
	Bryant, Pit.	204		13.6		1
	Louis, Cle.	204		13.6		0
	Benjamin, LA-C	198			44	_
30)	J. Cook, Oak. (TE)	195		10.3		1
31)	Sanders, Den.	190		9.5		2
32)	McCoy, Buf. (RB)	189		7.0		0
	Conley, K.C.	175		15.9		0
34)	Moncrief, Ind.	174		15.8		1
35)	*K. Hunt, K.C. (RB)	166		10.4		2
36)	Bernard, Cin. (RB) Doyle, Ind. (TE)	164 163		16.4		2
37)		162		16.2		1
38) 39)	Matthews, Buf. *Smith-Schuster, Pit.	160		13.3		2
		159		9.9		2
	Maclin, Bal. DeValve, Cle. (TE)	158		13.2		0
	A. Wilson, K.C.	158	16	9.9		1
43)	Gordon, LA-C (RB)	155		8.2		3
44)	James, Pit. (TE)	151				2
45)	Watson, Bal. (TE)	148		8.2		1
,	Bell, Pit. (RB)	144		5.3		0
. ,	Kroft, Cin. (TE)	139		9.9		2
	Decker, Ten.			8.6		0
	Henry, LA-C (TE)	138		11.5		2
50)	- · · · · · · · · · · · · · · · · · · ·	135		11.3		1
50,	(ND)	100		,	24	_

	/ THIRD-DOWN RECEIVING LEAD		Yards	Avg L	ona '	רויז
1)	Player, Team Allen, LA-C	14				0
	Brown, Pit.	11			18	0
	McCoy, Buf. (RB)	11	96		18	0
4)	Landry, Mia.	10	46	4.6	12	1
5)	Gronkowski, N.E. (TE)	9	140	15.6	53t	2
	Hilton, Ind.	8	143			1
	D. Johnson, Cle. (RB)	8	115			0
6t)	Amendola, N.E. Kelce, K.C. (TE)	8	109		27	0
6t)	Kelce, K.C. (TE)	8	105	13.1		0
6L)	Hill, K.C. Hogan, N.E.	8	100 75	12.5 9.4		0 2
	De. Thomas, Den.	7	134		29	0
	Kearse, NY-J	7	104			2
	Kerley, NY-J	7	70		18	0
	Green, Cin.	6	119	19.8	47	2
	Matthews, Ten.	6	90	15.0	24	0
	Walker, Ten. (TE)	6	56		19	0
	C. Anderson, Den. (RB)	6	49		16t	1
	White, N.E. (RB)	6	35		12	0
	Matthews, Buf. Anderson, NY-J	5 5	72 68	14.4 13.6	28 41	0
	Hopkins, Hou.	5	66	13.2	34t	1
	Lee, Jac.	5	65	13.0	31	0
	Hurns, Jac.	5	61		16	1
	Fowler, Den.	5	59	11.8	20	2
20t)	Cooper, Oak.	5	55	11.0	23	0
	DeValve, Cle. (TE)	5	54		20	0
	J. Cook, Oak. (TE)	5	43		17	0
	Moncrief, Ind.	5	37	7.4	15	0
	West, K.C. (RB)	5 5	37 36	7.4	11 19	1 2
	James, Pit. (TE) A. Wilson, K.C.	5	36 36	7.2 7.2	14	0
	Powell, NY-J (RB)	5	25	5.0	13	0
	Bell, Pit. (RB)	5	23	4.6	9	0
	Maclin, Bal.	4	72			1
35t)	*Smith-Schuster, Pit.	4	54	13.5	19	1
	Decker, Ten.	4	49	12.3	17	0
	Ty. Williams, LA-C	4	47	11.8		0
	Doyle, Ind. (TE)	4	39	9.8	11	0
	Kroft, Cin. (TE)	4	39 37	9.8 9.3	21 22	0
	Roberts, Oak. Holmes, Buf.	4	30		10	1
	Bernard, Cin. (RB)	4	28		18	0
	C. Clay, Buf. (TE)	4	26		13	1
	Turbin, Ind. (RB)	4	17	4.3	11	0
46t)	J. Thomas, Mia. (TE)	3	43	14.3	23	0
	Bryant, Pit.	3	39	13.0	24	0
_	Richard, Oak. (RB)	3	38	12.7	20	0
\	Gates, LA-C (TE)	3	37	12.3	14	0
	Aiken, Ind. *Davis, Ten.	3	35 34	11.7 11.3	14 23	0
	Derby, Den. (TE)	3	33	11.0	14	0
	*Ekeler, LA-C (RB)	3	33	11.0	12	0
	L. Miller, Hou. (RB)	3	31	10.3	14	0
46t)	O'Leary, Buf. (TE)	3	28	9.3	12	0
46t)	Ivory, Jac. (RB)	3	27	9.0	14	0
	LaFell, Cin.	3	26	8.7	13	0
	Watson, Bal. (TE)	3	24	8.0	11	1
	Gordon, LA-C (RB)	3	20	6.7	10t	_
	W. Fuller, Hou. Sanders, Den.	3	19 16	6.3 5.3	10t 9	1 0
	Crowell, Cle. (RB)	3	14	4.7	9 7	0
	Patterson, Oak.	3	14	4.7	6	0
	Seferian-Jenkins, NY-J (Th		14	4.7	9	0
46t)	Allen, Bal. (RB)	3	11	3.7	6	0
46t)	Murray, Ten. (RB)	3	9	3.0	5	0

WEEK 5 / THROUGH MONDAY, OCTOBER 9, 2017

AFC	/ LEADING SCORERS, NONKIC	KERS					
Rank	Player, Team	TD	Rush	Rec	Ret	X2	Pts
1t)	*Fournette, Jac. (RB)	6	5	1	0	0	36
1t)	*K. Hunt, K.C. (RB)	6	4	2	0	0	36
3t)	Gordon, LA-C (RB)	5	2	3	0	0	30
3t)	Hogan, N.E. (WR)	5	0	5	0	0	30
3t)	Hopkins, Hou. (WR)	5	0	5	0	0	30
6t)	Crabtree, Oak. (WR)	4	0	4	0	0	24
6t)	W. Fuller, Hou. (WR)	4	0	4	0	0	24
6t)	Gillislee, N.E. (RB)	4	4	0	0	0	24
9t)	Bell, Pit. (RB)	3	3	0	0	0	18
9t)	Brissett, Ind. (QB)	3	3	0	0	0	18
9t)	Green, Cin. (WR)	3	0	3	0	0	18
9t)	Hill, K.C. (WR)	3	0	2	1	0	18
9t)	D. Johnson, Cle. (RB)	3	2	1	0	0	18
9t)	Kearse, NY-J (WR)	3	0	3	0	0	18
9t)	Lewis, Jac. (TE)	3	0	3	0	0	18
9t)	Mariota, Ten. (QB)	3	3	0	0	0	18
9t)	*Njoku, Cle. (TE)	3	0	3	0	0	18
9t)	West, K.C. (RB)	3	1	2	0	0	18
19t)	Cooks, N.E. (WR)	2	0	2	0	1	14
19t)	*Watson, Hou. (QB)	2	2	0	0	1	14
21t)	Allen, Bal. (RB)	2	1	1	0	0	12
	C. Anderson, Den. (RB)	2	1	1	0	0	12
	Bernard, Cin. (RB)	2	0	2	0	0	12
	C. Clay, Buf. (TE)	2	0	2	0	0	12
	Fowler, Den. (WR)	2	0	2	0	0	12
	Gore, Ind. (RB)	2	2	0	0	0	12
	Gronkowski, N.E. (TE)	2	0	2	0	0	12
	Henry, LA-C (TE)	2	0	2	0	0	12
	Holmes, Buf. (WR)	2	0	2	0	0	12
	Hurns, Jac. (WR)	2	0	2	0	0	12
	James, Pit. (TE)	2	0	2	0	0	12
	Kelce, K.C. (TE)	2	0	2	0	0	12
	*Kizer, Cle. (QB)	2	2	0	0	0	12
	Kroft, Cin. (TE)	2	0	2	0	0	12
	Lynch, Oak. (RB)	2	2	0	0	0	12
	*Mack, Ind. (RB)	2	2	0	0	0	12
	Maclin, Bal. (WR)	2	0	2	0	0	12
	L. Miller, Hou. (RB)	2	1	1	0	0	12
	Powell, NY-J (RB)	2	2	0	0	0	12
,	Sanders, Den. (WR)	2	0	2	0	0	12
	*J. Smith, Ten. (TE)	2	0	2	0	0	12
	*Smith-Schuster, Pit. (W		0	2	0	0	12
ZIt)	West, Bal. (RB)	2	2	0	0	0	12

AFC .	/ LEADING SCORERS, KICKERS					
Rank	Player, Team	PAT	FG	Pct	Long	Pts
1)	Gostkowski, N.E.	14/15	12/12	1.000	58	50
2)	Succop, Ten.	11/11	11/12	.917	52	44
3)	Myers, Jac.	13/15	10/12	.833	47	43
4)	Hauschka, Buf.	8/8	11/12	.917	56	41
5)	Fairbairn, Hou.	13/14	9/9	1.000	50	40
6)	Boswell, Pit.	9/9	10/12	.833	49	39
7)	Catanzaro, NY-J	8/8	10/12	.833	57	38
8)	Tavecchio, Oak.	12/12	8/8	1.000	52	36
9)	Vinatieri, Ind.	8/9	9/10	.900	52	35
10)	McManus, Den.	11/11	7/10	.700	46	32
11t)	Bullock, Cin.	9/9	7/8	.875	46	30
11t)	Tucker, Bal.	9/9	7/9	.778	44	30
13)	*Butker, CarK.C.	5/5	8/9	.889	49	29
14)	Santos, K.C.	12/12	3/ 3	1.000	39	21
15)	*Koo, LA-C	9/9	3/6	.500	41	18
16)	Parkey, Mia.	2/4	5/5	1.000	54	17
17)	*Gonzalez, Cle.	9/9	2/5	.400	38	
18)	Novak, LA-C	3/3	2/ 2	1.000	31	9

AFC / TOUCHBACKS ON KICKOFFS

Rank	Player, Team	TB
1)	Myers, Jac.	24
2t)	Fairbairn, Hou.	20
2t)	Tavecchio, Oak.	20
4t)	Catanzaro, NY-J	16
4t)	McManus, Den.	16
4t)	Succop, Ten.	16
7t)	Boswell, Pit.	15
7t)	*Sanchez, Ind.	15
7t)	Tucker, Bal.	15
10t)	*Butker, CarK.C.	14
10t)	Gostkowski, N.E.	14
12)	Bullock, Cin.	13
13)	Hauschka, Buf.	12
14t)	*Gonzalez, Cle.	10
14t)	Santos, K.C.	10
16)	*Koo, LA-C	8
17)	Parkey, Mia.	5
18)	Novak, LA-C	1

WEEK 5 / THROUGH MONDAY, OCTOBER 9, 2017

AFC / MOST YARDS FROM SCRIMMAGE

AFC / MOST YARDS FROM SCRIMMAGE									
		Total			shing			eivir	_
Rank Player, Team		Att+Rec	_	Yards		_	Yards		Avg
1) *K. Hunt, K.C. (RB)	775	113		609	97	6.3	166		10.4
<pre>2) *Fournette, Jac. (RB)</pre>	594	122	4.9		109	4.3	128	13	9.8
3) Brown, Pit. (WR)	545	40	13.6	0	0		545	40	13.6
4) Bell, Pit. (RB)	515	129	4.0	371	102	3.6	144	27	5.3
5) Green, Cin. (WR)	504	32	15.8	0	0		504	32	15.8
6) McCoy, Buf. (RB)	468	114	4.1	279	87	3.2	189	27	7.0
7t) Hilton, Ind. (WR)	466	24	19.4	0	0		466	24	19.4
7t) L. Miller, Hou. (RB)	466	95	4.9	331	83	4.0	135	12	11.3
Gordon, LA-C (RB)	428	93	4.6	273	74	3.7	155	19	8.2
10) Allen, LA-C (WR)	401	28	14.3	0	0		401	28	14.3
11) C. Anderson, Den. (RB)	397	83	4.8	330	73	4.5	67	10	6.7
12) Cooks, N.E. (WR)	389	21	18.5	10	3	3.3	379	18	21.1
13) Hill, K.C. (WR)	380	31	12.3	24	6	4.0	356	25	14.2
14) Hopkins, Hou. (WR)	363	35	10.4	0	0		363	35	10.4
15) Kelce, K.C. (TE)	360		11.6	7	2	3.5	353	29	12.2
16) D. Johnson, Cle. (RB)	347	39	8.9	77	16	4.8	270		11.7
17) Allen, Bal. (RB)	329	86	3.8	232	66	3.5	97	20	4.9
18) Gore, Ind. (RB)	321	83	3.9	239	75	3.2	82		10.3
19) Gronkowski, N.E. (TE)	318		15.9	0	0		318		15.9
20t) Murray, Ten. (RB)	312	66	4.7	273	56	4.9	39	10	3.9
20t) Powell, NY-J (RB)	312	64	4.9	240	51	4.7	72	13	5.5
22) White, N.E. (RB)	306	49		76	20	3.8	230	29	7.9
23) Hogan, N.E. (WR)	305		11.7	17	3	5.7	288		12.5
24) Ajayi, Mia. (RB)	284	83	3.4	261	76	3.4	23	7	3.3
25) Matthews, Ten. (WR)	281		13.4	-3		-3.0	284		14.2
26) Amendola, N.E. (WR)	267		11.6	- 3	0	-3.0	267		11.6
		78			67		78	11	7.1
, , ,	265	37	3.4 7.1	187	37	2.8	0	0	
28) Collins, Bal. (RB) 29) Ty. Williams, LA-C (WR)	261		_	261	_	/ · ·		_	15.3
	260		15.3		0		260		
30) C. Clay, Buf. (TE)	258		12.9	0			258		12.9
31) Bernard, Cin. (RB)	255	30	8.5	91	20	4.6	164		16.4
32) Crabtree, Oak. (WR)	252		13.3	0	0		252		13.3
33) Crowell, Cle. (RB)	251	69	3.6	194	62	3.1	57	7	8.1
34) De. Thomas, Den. (WR)	247		13.7	0	0		247		13.7
35) Gillislee, N.E. (RB)	246	69	3.6	246	69	3.6	0	0	
36) Walker, Ten. (TE)	245		11.1	1	1	1.0	244		11.6
37) Parker, Mia. (WR)	236		12.4	0	0		236		12.4
38) Lynch, Oak. (RB)	232	61	3.8	194	57	3.4	38	4	9.5
39) *McGuire, NY-J (RB)	231	39		176	34	5.2	55		11.0
40) Ivory, Jac. (RB)	228	45	5.1	159	38	4.2	69	7	9.9
41) Bryant, Pit. (WR)	224		13.2	20		10.0	204	_	13.6
Benjamin, LA-C (WR)	221		14.7	23	2	11.5			15.2
43t) Anderson, NY-J (WR)	220		15.7	0	0		220		15.7
43t) Kearse, NY-J (WR)	220	22	10.0	0	0		220		10.0
45) *Foreman, Hou. (RB)	216	41	5.3	148	38	3.9	68	3	22.7
46) Wallace, Bal. (WR)	213		16.4	4	1	4.0	209		17.4
47) Richard, Oak. (RB)	209	29	7.2	128	24	5.3	81		16.2
48) Lee, Jac. (WR)	208	15	13.9	0	0		208	15	13.9
49) Hurns, Jac. (WR)	207	18	11.5	0	0		207	18	11.5
50) Louis, Cle. (WR)	204	15	13.6	0	0		204	15	13.6

AFC	/ LEADERS IN FIRST DOWNS			
Rank	Player, Team	Rush	Rec	Tot
1)	Bell, Pit. (RB)	24	8	32
2)	*K. Hunt, K.C. (RB)	23	8	31
3)	*Fournette, Jac. (RB)	21	5	26
4t)	Brown, Pit. (WR)	0	25	25
4t)	Gordon, LA-C (RB)	17	8	25
	McCoy, Buf. (RB)	15		24
7t)	Allen, LA-C (WR)	0	23	23
7t)	Hopkins, Hou. (WR)	0	23	23
	L. Miller, Hou. (RB)	15	8	23
	Allen, Bal. (RB)	12	8	20
	Green, Cin. (WR)	0		20
	Kelce, K.C. (TE)	2	17	19
13)		16		18
	Hilton, Ind. (WR)	0		17
	*Mixon, Cin. (RB)	13		17
	Walker, Ten. (TE)	1		17
	Hill, K.C. (WR)	0		16
	Landry, Mia. (WR)	0	16	16
	White, N.E. (RB)	4		
	Amendola, N.E. (WR)	0		15
	Cooks, N.E. (WR)	1	14	15
	Crowell, Cle. (RB)	11		15
	Gillislee, N.E. (RB)	15		15
	Gronkowski, N.E. (TE)	0		15
	Hogan, N.E. (WR)	1	14	
	D. Johnson, Cle. (RB)	5		15
	Ajayi, Mia. (RB)	13		14
	Crabtree, Oak. (WR)	0	13	
	Hurns, Jac. (WR)	0	13	13
	Matthews, Ten. (WR)	0	13	13
	De. Thomas, Den. (WR)	0		
	West, Bal. (RB)	11	2	13
	C. Clay, Buf. (TE)	0	12	12
	Powell, NY-J (RB)	7	5	12
	A. Wilson, K.C. (WR)	1		12
	Charles, Den. (RB)	10		11
	Collins, Bal. (RB)	11		11
	Gore, Ind. (RB)	8	3	11
	Henry, Ten. (RB)	11	0	11
	Ivory, Jac. (RB)	8	3	11
	Lynch, Oak. (RB)	10	1	11
	Parker, Mia. (WR)	0	11	11
	Sanders, Den. (WR)	0	11	11
36t.)	Ty. Williams, LA-C (WR)	0		11
	J. Cook, Oak. (TE)	0	10	10
45t)		0	10	10
,	Kroft, Cin. (TE)	0	10	10
	Lee, Jac. (WR)	0	10	10
	Louis, Cle. (WR)	0	10	10
45t)				10
	Turbin, Ind. (RB)	9	1	10
	Watson, Bal. (TE)	0	10	10
	*Watson, Hou. (QB)	10	0	10
,				

AFC / LEADING PUNTERS

										Opp	Ret	In	Net
Rank	Player, Team	No	Yards	Lg	Avg	TB	Blk	Dwn	OB	Ret	Yds	20	Avg
1)	King, Oak.	23	1196	65	52.0	2	0	1	2	14	96	9	46.1
2)	Kern, Ten.	28	1449	71	51.8	2	0	1	7	15	92	9	47.0
3)	Colquitt, Cle.	24	1206	67	50.3	0	1	3	1	17	156	7	42.0
4)	Lechler, Hou.	25	1252	68	50.1	0	0	2	2	14	244	9	40.3
5)	Kaser, LA-C	24	1174	68	48.9	4	0	3	2	14	132	10	40.1
6)	*Haack, Mia.	25	1185	64	47.4	2	0	6	3	10	94	8	42.0
7)	Edwards, NY-J	26	1229	70	47.3	2	0	2	4	11	89	11	42.3
8)	Huber, Cin.	26	1220	61	46.9	0	0	2	3	16	153	13	41.0
9)	Schmidt, Buf.	28	1284	60	45.9	4	0	1	0	15	85	9	40.0
10)	*Sanchez, Ind.	30	1366	61	45.5	1	0	4	9	6	21	13	44.2
11)	Nortman, Jac.	25	1134	61	45.4	1	0	2	6	5	83	10	41.2
12)	Dixon, Den.	15	669	53	44.6	1	0	3	2	6	44	6	40.3
13)	Colquitt, K.C.	21	929	63	44.2	3	0	2	1	6	79	9	37.6
14)	Koch, Bal.	26	1135	67	43.7	2	0	5	5	9	38	10	40.7
15)	R. Allen, N.E.	22	948	60	43.1	1	0	4	3	13	100	7	37.6
16)	Berry, Pit.	23	955	59	41.5	1	0	3	5	6	46	8	38.7

AFC / LEADING PUNTERS, NET AVERAGE

										Opp	Ret	In	Net
Rank	Player, Team	No	Yards	Lg	Avg	TB	Blk	Dwn	OB	Ret	Yds	20	Avg
1)	Kern, Ten.	28	1449	71	51.8	2	0	1	7	15	92	9	47.0
2)	King, Oak.	23	1196	65	52.0	2	0	1	2	14	96	9	46.1
3)	*Sanchez, Ind.	30	1366	61	45.5	1	0	4	9	6	21	13	44.2
4)	Edwards, NY-J	26	1229	70	47.3	2	0	2	4	11	89	11	42.3
5)	*Haack, Mia.	25	1185	64	47.4	2	0	6	3	10	94	8	42.0
6)	Colquitt, Cle.	24	1206	67	50.3	0	1	3	1	17	156	7	42.0
7)	Nortman, Jac.	25	1134	61	45.4	1	0	2	6	5	83	10	41.2
8)	Huber, Cin.	26	1220	61	46.9	0	0	2	3	16	153	13	41.0
9)	Koch, Bal.	26	1135	67	43.7	2	0	5	5	9	38	10	40.7
10)	Dixon, Den.	15	669	53	44.6	1	0	3	2	6	44	6	40.3
11)	Lechler, Hou.	25	1252	68	50.1	0	0	2	2	14	244	9	40.3
12)	Kaser, LA-C	24	1174	68	48.9	4	0	3	2	14	132	10	40.1
13)	Schmidt, Buf.	28	1284	60	45.9	4	0	1	0	15	85	9	40.0
14)	Berry, Pit.	23	955	59	41.5	1	0	3	5	6	46	8	38.7
15)	R. Allen, N.E.	22	948	60	43.1	1	0	4	3	13	100	7	37.6
16)	Colquitt, K.C.	21	929	63	44.2	3	0	2	1	6	79	9	37.6

AFC /	/	PUNT	RETURN	LEADERS
-------	---	------	--------	---------

Danle	D] M	- D	БO	37	7	T	mp.
	Player, Team			Yards	_	_	ΙD
1)	Hill, K.C.	8	3	100	12.5	82t	1
2)	Tate, Buf.	8	0	96	12.0	40	0
3)	*Jackson, Ten.	11	3	128	11.6	46	0
4)	*McKenzie, Den.	11	3	122	11.1	31	0
5)	Kerley, NY-J	7	6	54	7.7	15	0
6)	Ervin, Hou.	8	4	60	7.5	21	0
7)	Benjamin, LA-C	10	6	70	7.0	23	0
8)	Erickson, Cin.	20	6	139	7.0	26	0
9)	Campanaro, Bal.	9	5	61	6.8	15	0
10)	Grant, Mia.	8	3	53	6.6	14	0
11)	Landry, Mia.	6	0	37	6.2	13	0
12)	*Peppers, Cle.	11	7	66	6.0	25	0
13)	Rogers, Pit.	8	5	46	5.8	15	0
14)	Richard, Oak.	8	3	37	4.6	13	0
15)	Bray, Ind.	12	4	46	3.8	16	0

AFC / KICKOFF RETURN LEADERS

Rank	Player, Team	Ret	Yards	Avg	Long	TD
1)	Patterson, Oak.	8	239	29.9	49	0
2)	Latimer, Den.	5	142	28.4	36	0
3)	Erickson, Cin.	7	184	26.3	41	0
4)	*Jackson, Ten.	7	154	22.0	48	0
5)	Thomas, K.C.	7	153	21.9	31	0
6)	*Peppers, Cle.	7	148	21.1	29	0
7)	Grant, Mia.	5	104	20.8	25	0
8)	Bray, Ind.	8	162	20.3	30	0
9)	D. Lewis, N.E.	7	139	19.9	26	0

WEEK 5 / THROUGH MONDAY, OCTOBER 9, 2017

_	/ LEADERS IN INTERCEPTIONS	T t-	** 1	3	Ŧ	mp.
	Player, Team		Yards	_	Long	
1)	Hyde, Buf.	4	62	15.5	37	0
2t)	Gipson, Jac.	3	76	25.3	67	0
2t)	*Hooker, Ind.	3	73	24.3	32	0
4t)	Smith, Jac.	2	30	15.0	28t	1
4t)	Melvin, Ind.	2	28	14.0	21	0
4t)	Carr, Bal.	2	24	12.0	20	0
4t)	Bouye, Jac.	2	19	9.5	19	0
4t)	Ramsey, Jac.	2	16	8.0	15	0
4t)	Brooks, NY-J	2	13	6.5	13	0
4t)	Poyer, Buf.	2	13	6.5	13	0
4t)	Webb, Bal.	2	10	5.0	10	0
4t)	Hal, Hou.	2	3	1.5	3	0
4t)	McCourty, Cle.	2	3	1.5	3	0
,	Shazier, Pit.	2	2	1.0	2	0
4t)	Weddle, Bal.	2	2		2	0
4t)	Mitchell, K.C.	2	0	0.0	0	0
,	Talib, Den.	1		103.0		1
		1	75	75.0	75t	1
	Jackson, Cin.	1				
	Church, Jac.		51	51.0	51t	1
	Burris, NY-J	1	48	48.0	48	0
	Gilmore, N.E.	1	39		39	0
	Peters, K.C.	1	38	38.0	38	0
	Mosley, Bal.	1	31	31.0	31	0
	Kindred, Cle.	1	30		30	0
	Claiborne, NY-J	1	28	28.0	28	0
	*Bowser, Bal.	1	27	27.0	27	0
17t)	*Cole, Hou.	1	25	25.0	25t	1
17t)	C. Harris, Den.	1	23	23.0	23	0
17t)	Hilton, Pit.	1	19	19.0	19	0
17t)	M. Gilchrist, Hou.	1	17	17.0	17	0
17t)	*Watt, Pit.	1	17	17.0	17	0
	Boston, LA-C	1	15	15.0	15	0
17t)	Iloka, Cin.	1	14	14.0	14	0
17t)	T. Smith, Ten.	1	14	14.0	14	0
	*White, Buf.	1	14			0
	Harmon, N.E.	1	12	12.0	12	0
	*Maye, NY-J	1	12	12.0	12	0
	Ealy, NY-J	1	9		9	0
	Searcy, Ten.	1	8	8.0	8	0
	J. Smith, Bal.	1	8	8.0	8	0
		1	7	7.0	7	0
	Byard, Ten.	1	5		5	
	Fejedelem, Cin.			5.0		0
\	Phillips, LA-C	1	_		_	0
	Jones, K.C.	1	-3	-3.0	-3	0
	M. Butler, N.E.	1	-2		-2	0
	Riley, Ten.	1	2		2	0
	Gaines, Buf.	1	1	1.0	1	0
	Farley, Ind.	1	0	0.0	0	0
	Roby, Den.	1	0		0	0
	Simmons, Den.	1	0	0.0	0	0
17t)	Vigil, Cin.	1	0	0.0	0	0
	Wilcox, Pit.	1	0	0.0	0	0

	/ LEADERS IN SACKS	
Rank	Player, Team	Sacks
1)	Ingram, LA-C (LB)	7.5
2)	Campbell, Jac. (DE)	6.0
3)	Houston, K.C. (LB)	5.5
4)	Bosa, LA-C (DE)	4.5
5t)	Atkins, Cin. (DT) Fowler, Jac. (DE)	4.0
50,	10,1201, 000. (22)	4.0
5t)	Mack, Oak. (DE)	4.0
5t)	Mack, Oak. (DE) Miller, Den. (LB)	4.0
	Ngakoue, Jac. (DE)	4.0
5t)	Suggs, Bal. (LB)	4.0
11t)	T. Flowers, N.E. (DE)	3.5
11t)	Jones, K.C. (DE)	3.5
	*Lawson, Cin. (DE)	3.5
	Branch, Mia. (DE)	3.0
	Chickillo, Pit. (LB)	3.0
	Clowney, Hou. (LB)	3.0
14+)	Edwards, Oak. (DE)	3.0
14t)		3.0
	Hughes, Buf. (DE)	3.0
14+)	M. Johnson, Cin. (DE)	3.0
14+)	McCain, LA-C (DE)	3.0
14+)	Morgan, Ten. (LB)	3.0
14t)	*Watt, Pit. (LB)	3.0
	*Wise, N.E. (DE)	3.0
	Sheard, Ind. (LB)	2.5
25t)		2.5
27t)	Alexander, Buf. (LB)	2.0
27t)	Bailey, K.C. (DE)	2.0
27t)	Bass, SeaNY-J (DE)	2.0
276)	Burgess, Cle. (LB)	2.0
27t)		2.0
27t)	2 ,	2.0
27t)		2.0
		2.0
	*Garrett, Cle. (DE)	2.0
27t) 27t)	*Hairston, Ind. (DB)	2.0
27t)	Hargrave, Pit. (NT) S. Harris, Den. (DE)	2.0
27t)	Jefferson, Bal. (DB)	2.0
,		2.0
	Lawson, Buf. (DE)	
27t)	McKinney, Hou. (LB)	2.0
	Ogbah, Cle. (DE)	2.0
	Philon, LA-C (DE)	2.0
27t)	Poyer, Buf. (DB)	2.0
27t)		2.0
	Williams, Pit. (LB)	2.0
	Davis, NY-J (LB)	1.5
	Jackson, Jac. (DT)	1.5
	Kirksey, Cle. (LB)	1.5
	McCray, Jac. (DE)	1.5
	C. Smith, Cin. (DE)	1.5
46t)	Van Noy, N.E. (LB)	1.5

WEEK 5 / THROUGH MONDAY, OCTOBER 9, 2017

AFC /	/ FUMBLE RECOVERIES			
Rank	Player, Team	TotRec	OffRec	DefRec
1t)	Brissett, Ind.	4	4	0
1t)	McCown, NY-J	4	4	0
3t)	Andrews, N.E.	2	2	0
3t)	Campanaro, Bal.	2	2	0
3t)	Clowney, Hou.	2	0	2
3t)	Cowser, Oak.	2	0	2
	Hill, K.C.	2	2	0
3t)	Jones, Mia.	2	0	2
3t)	Raymond, NY-J	2	2	0
3t)	A. Smith, K.C.	2	2	0
	Benjamin, LA-C	1	1	0
11+)	Bishop, NY-J	1	0	1
	Bodine, Cin.	1	1	0
	Burns, Pit.	1	0	1
	Byard, Ten.	1	0	1
	Clark, Hou.	1	1	0
	Coley, Cle.	1	0	1
	Dalton, Cin.	1	1	0
	*Dawkins, Buf.	1	1	0
	Dunn, Hou.	1	0	1
	Erickson, Cin.	1	1	0
	Flacco, Bal.	1	1	0
,	Fowler, Jac.	1	0	1
	George, Ind.	1	0	1
	Gore, Ind.	1	1	0
	Grant, Mia.	1	1	0
	Hayward, LA-C	1	0	1
	Heyward, Pit.	1	0	1
	*Hogan, Ind.	1	1	0
	Holton, Oak.	1	0	1
	Houston, K.C.	1	0	1
	Hull, Mia.	1	0	1
11t)			_	
	Ingram, LA-C	1	0	1
11t)	Ingram, LA-C Jack, Jac.		_	
11t) 11t)	Ingram, LA-C Jack, Jac. James, Mia.	<mark>1</mark> 1	0	1
11t) 11t) 11t)	Ingram, LA-C Jack, Jac.	1 1 1	0 0 1	1 1 0
11t) 11t) 11t) 11t)	Ingram, LA-C Jack, Jac. James, Mia. Johnson, K.C.	1 1 1 1	0 0 1 0	1 0 1
11t) 11t) 11t) 11t) 11t)	Ingram, LA-C Jack, Jac. James, Mia. Johnson, K.C. D. Johnson, Cle.	1 1 1 1	0 0 1 0 1	1 0 1 0
11t) 11t) 11t) 11t) 11t) 11t)	Ingram, LA-C Jack, Jac. James, Mia. Johnson, K.C. D. Johnson, Cle. Jones, Jac.	1 1 1 1 1	0 0 1 0 1	1 0 1 0
11t) 11t) 11t) 11t) 11t) 11t) 11t)	Ingram, LA-C Jack, Jac. James, Mia. Johnson, K.C. D. Johnson, Cle. Jones, Jac. Joseph, Oak. Judon, Bal.	1 1 1 1 1 1	0 0 1 0 1 0	1 0 1 0 1
11t) 11t) 11t) 11t) 11t) 11t) 11t) 11t)	Ingram, LA-C Jack, Jac. James, Mia. Johnson, K.C. D. Johnson, Cle. Jones, Jac. Joseph, Oak.	1 1 1 1 1 1	0 0 1 0 1 0 0	1 0 1 0 1 1 1
11t) 11t) 11t) 11t) 11t) 11t) 11t) 11t)	Ingram, LA-C Jack, Jac. James, Mia. Johnson, K.C. D. Johnson, Cle. Jones, Jac. Joseph, Oak. Judon, Bal. Kirksey, Cle.	1 1 1 1 1 1 1	0 0 1 0 1 0 0	1 0 1 0 1 1 1
11t) 11t) 11t) 11t) 11t) 11t) 11t) 11t)	Ingram, LA-C Jack, Jac. James, Mia. Johnson, K.C. D. Johnson, Cle. Jones, Jac. Joseph, Oak. Judon, Bal. Kirksey, Cle. *Kizer, Cle.	1 1 1 1 1 1 1 1	0 0 1 0 0 0 0 0	1 0 1 0 1 1 1 1
11t) 11t) 11t) 11t) 11t) 11t) 11t) 11t)	Ingram, LA-C Jack, Jac. James, Mia. Johnson, K.C. D. Johnson, Cle. Jones, Jac. Joseph, Oak. Judon, Bal. Kirksey, Cle. *Kizer, Cle. Latimer, Den.	1 1 1 1 1 1 1 1 1	0 0 1 0 1 0 0 0 0 0	1 0 1 0 1 1 1 1 0 0
11t) 11t) 11t) 11t) 11t) 11t) 11t) 11t)	Ingram, LA-C Jack, Jac. James, Mia. Johnson, K.C. D. Johnson, Cle. Jones, Jac. Joseph, Oak. Judon, Bal. Kirksey, Cle. *Kizer, Cle. Latimer, Den. Mason, N.E.	1 1 1 1 1 1 1 1 1 1 1 1 1 1 1 1	0 0 1 0 1 0 0 0 0 0	1 0 1 0 1 1 1 1 0 0
11t) 11t) 11t) 11t) 11t) 11t) 11t) 11t)	Ingram, LA-C Jack, Jac. James, Mia. Johnson, K.C. D. Johnson, Cle. Jones, Jac. Joseph, Oak. Judon, Bal. Kirksey, Cle. *Kizer, Cle. Latimer, Den. Mason, N.E. McCourty, N.E.	1 1 1 1 1 1 1 1 1 1 1 1 1 1 1 1 1 1 1 1	0 0 1 0 1 0 0 0 0 0 1 1 1 1	1 0 1 0 1 1 1 1 0 0 0
11t) 11t) 11t) 11t) 11t) 11t) 11t) 11t)	Ingram, LA-C Jack, Jac. James, Mia. Johnson, K.C. D. Johnson, Cle. Jones, Jac. Joseph, Oak. Judon, Bal. Kirksey, Cle. *Kizer, Cle. Latimer, Den. Mason, N.E. McCourty, N.E. *McKenzie, Den.	1 1 1 1 1 1 1 1 1 1 1 1 1 1 1 1 1 1 1 1	0 0 1 0 0 0 0 0 0 1 1 1 1	1 0 1 0 1 1 1 1 0 0 0 0
11t) 11t) 11t) 11t) 11t) 11t) 11t) 11t)	Ingram, LA-C Jack, Jac. James, Mia. Johnson, K.C. D. Johnson, Cle. Jones, Jac. Joseph, Oak. Judon, Bal. Kirksey, Cle. *Kizer, Cle. Latimer, Den. Mason, N.E. McCourty, N.E. *McKenzie, Den. Mills, Buf.	1 1 1 1 1 1 1 1 1 1 1 1 1 1 1 1 1 1 1 1	0 0 1 0 0 0 0 0 0 1 1 1 1	1 0 1 0 1 1 1 1 0 0 0 0 1
11t) 11t) 11t) 11t) 11t) 11t) 11t) 11t)	Ingram, LA-C Jack, Jac. James, Mia. Johnson, K.C. D. Johnson, Cle. Jones, Jac. Joseph, Oak. Judon, Bal. Kirksey, Cle. *Kizer, Cle. Latimer, Den. Mason, N.E. McCourty, N.E. *McKenzie, Den. Mills, Buf. Milton, Ind.	1 1 1 1 1 1 1 1 1 1 1 1 1 1 1 1 1 1 1 1	0 0 1 0 0 0 0 0 1 1 1 0	1 0 1 0 1 1 1 1 0 0 0 0 0 1
11t) 11t) 11t) 11t) 11t) 11t) 11t) 11t)	Ingram, LA-C Jack, Jac. James, Mia. Johnson, K.C. D. Johnson, Cle. Jones, Jac. Joseph, Oak. Judon, Bal. Kirksey, Cle. *Kizer, Cle. Latimer, Den. Mason, N.E. McCourty, N.E. *McKenzie, Den. Mills, Buf. Milton, Ind. Ngakoue, Jac. Ogbah, Cle. Orchard, Cle.	1 1 1 1 1 1 1 1 1 1 1 1 1 1 1 1 1 1 1 1	0 0 1 0 0 0 0 0 0 1 1 1 0 0	1 0 1 0 1 1 1 1 1 0 0 0 0 0 0
11t) 11t) 11t) 11t) 11t) 11t) 11t) 11t)	Ingram, LA-C Jack, Jac. James, Mia. Johnson, K.C. D. Johnson, Cle. Jones, Jac. Joseph, Oak. Judon, Bal. Kirksey, Cle. *Kizer, Cle. Latimer, Den. Mason, N.E. McCourty, N.E. *McKenzie, Den. Mills, Buf. Milton, Ind. Ngakoue, Jac. Ogbah, Cle. Orchard, Cle. *Peppers, Cle.	1 1 1 1 1 1 1 1 1 1 1 1 1 1 1 1 1 1 1 1	0 0 1 0 0 0 0 0 0 1 1 1 0 1 0 0	1 0 1 0 1 1 1 1 0 0 0 0 0 1 0 0
11t) 11t) 11t) 11t) 11t) 11t) 11t) 11t)	Ingram, LA-C Jack, Jac. James, Mia. Johnson, K.C. D. Johnson, Cle. Jones, Jac. Joseph, Oak. Judon, Bal. Kirksey, Cle. *Kizer, Cle. Latimer, Den. Mason, N.E. McCourty, N.E. *McKenzie, Den. Mills, Buf. Milton, Ind. Ngakoue, Jac. Ogbah, Cle. Orchard, Cle. *Peppers, Cle.	1 1 1 1 1 1 1 1 1 1 1 1 1 1 1 1 1 1 1 1	0 0 1 0 0 0 0 0 1 1 1 0 1 1 0	1 0 1 0 1 1 1 1 0 0 0 0 0 1 0 0
11t) 11t) 11t) 11t) 11t) 11t) 11t) 11t)	Ingram, LA-C Jack, Jac. James, Mia. Johnson, K.C. D. Johnson, Cle. Jones, Jac. Joseph, Oak. Judon, Bal. Kirksey, Cle. *Kizer, Cle. Latimer, Den. Mason, N.E. McCourty, N.E. *McKenzie, Den. Mills, Buf. Milton, Ind. Ngakoue, Jac. Ogbah, Cle. Orchard, Cle. *Peppers, Cle. Pierce, Bal. Poyer, Buf.	1 1 1 1 1 1 1 1 1 1 1 1 1 1 1 1 1 1 1 1	0 0 1 0 0 0 0 0 0 1 1 1 0 0 0 1 1 1 0	1 0 1 0 1 1 1 1 0 0 0 0 0 1 1 0 0 0 1 1 0 0 0 1 1 0
11t) 11t) 11t) 11t) 11t) 11t) 11t) 11t)	Ingram, LA-C Jack, Jac. James, Mia. Johnson, K.C. D. Johnson, Cle. Jones, Jac. Joseph, Oak. Judon, Bal. Kirksey, Cle. *Kizer, Cle. Latimer, Den. Mason, N.E. McCourty, N.E. *McKenzie, Den. Mills, Buf. Milton, Ind. Ngakoue, Jac. Ogbah, Cle. Orchard, Cle. *Peppers, Cle. Pierce, Bal. Poyer, Buf. Roberts, N.E.	1 1 1 1 1 1 1 1 1 1 1 1 1 1 1 1 1 1 1 1	0 0 1 0 0 0 0 0 0 1 1 1 0 0 1 1 1 0 0 0	1 0 1 0 1 1 1 1 0 0 0 0 0 1 1 0 0 0 1 1 0 0 1 1 1 1 0 0 0 0 1
11t) 11t) 11t) 11t) 11t) 11t) 11t) 11t)	Ingram, LA-C Jack, Jac. James, Mia. Johnson, K.C. D. Johnson, Cle. Jones, Jac. Joseph, Oak. Judon, Bal. Kirksey, Cle. *Kizer, Cle. Latimer, Den. Mason, N.E. McCourty, N.E. *McKenzie, Den. Mills, Buf. Milton, Ind. Ngakoue, Jac. Ogbah, Cle. Orchard, Cle. *Peppers, Cle. Pierce, Bal. Poyer, Buf. Roberts, N.E. Shazier, Pit.	1 1 1 1 1 1 1 1 1 1 1 1 1 1 1 1 1 1 1 1	0 0 1 0 0 0 0 0 0 1 1 1 0 0 0 0 1 1 1 0	1 0 1 0 1 1 1 1 1 0 0 0 0 0 1 1 0 0 0 1 1 0 0 0 0 0 1 1 0 0 0 1 1 1 0 0 0 1 1 1 1 0 0 0 1
11t) 11t) 11t) 11t) 11t) 11t) 11t) 11t)	Ingram, LA-C Jack, Jac. James, Mia. Johnson, K.C. D. Johnson, Cle. Jones, Jac. Joseph, Oak. Judon, Bal. Kirksey, Cle. *Kizer, Cle. Latimer, Den. Mason, N.E. McCourty, N.E. *McKenzie, Den. Mills, Buf. Milton, Ind. Ngakoue, Jac. Ogbah, Cle. Orchard, Cle. *Peppers, Cle. Pierce, Bal. Poyer, Buf. Roberts, N.E. Shazier, Pit. Sherman, K.C.	1 1 1 1 1 1 1 1 1 1 1 1 1 1 1 1 1 1 1 1	0 0 1 0 0 0 0 0 0 0 1 1 1 0 0 0 0 1 1 0	1 0 1 0 1 1 1 1 0 0 0 0 0 1 1 0 0 0 1 1 1 1 0 0 0 1 1 1 1 0 0 1
11t) 11t) 11t) 11t) 11t) 11t) 11t) 11t)	Ingram, LA-C Jack, Jac. James, Mia. Johnson, K.C. D. Johnson, Cle. Jones, Jac. Joseph, Oak. Judon, Bal. Kirksey, Cle. *Kizer, Cle. Latimer, Den. Mason, N.E. McCourty, N.E. *McKenzie, Den. Mills, Buf. Milton, Ind. Ngakoue, Jac. Ogbah, Cle. Orchard, Cle. *Peppers, Cle. Pierce, Bal. Poyer, Buf. Roberts, N.E. Shazier, Pit. Sherman, K.C. J. Smith, Bal.	1 1 1 1 1 1 1 1 1 1 1 1 1 1 1 1 1 1 1 1	0 0 1 0 0 0 0 0 0 1 1 1 0 0 0 0 1 1 0	1 0 1 0 1 1 1 1 0 0 0 0 0 1 1 0 0 0 0 1 1 1 1 1 0 0 1
11t) 11t) 11t) 11t) 11t) 11t) 11t) 11t)	Ingram, LA-C Jack, Jac. James, Mia. Johnson, K.C. D. Johnson, Cle. Jones, Jac. Joseph, Oak. Judon, Bal. Kirksey, Cle. *Kizer, Cle. Latimer, Den. Mason, N.E. McCourty, N.E. *McKenzie, Den. Mills, Buf. Milton, Ind. Ngakoue, Jac. Ogbah, Cle. Orchard, Cle. *Peppers, Cle. Pierce, Bal. Poyer, Buf. Roberts, N.E. Shazier, Pit. Sherman, K.C. J. Smith, Bal. Smith, Jac.	1 1 1 1 1 1 1 1 1 1 1 1 1 1 1 1 1 1 1 1	0 0 1 0 0 0 0 0 0 1 1 1 0 0 0 0 0 0 0 0	1 0 1 0 1 1 1 1 1 0 0 0 0 0 1 1 0 0 0 0
11t) 11t) 11t) 11t) 11t) 11t) 11t) 11t)	Ingram, LA-C Jack, Jac. James, Mia. Johnson, K.C. D. Johnson, Cle. Jones, Jac. Joseph, Oak. Judon, Bal. Kirksey, Cle. *Kizer, Cle. Latimer, Den. Mason, N.E. McCourty, N.E. *McKenzie, Den. Mills, Buf. Milton, Ind. Ngakoue, Jac. Ogbah, Cle. Orchard, Cle. *Peppers, Cle. Pierce, Bal. Poyer, Buf. Roberts, N.E. Shazier, Pit. Sherman, K.C. J. Smith, Bal. Smith, Jac. Tolzien, Ind.	1 1 1 1 1 1 1 1 1 1 1 1 1 1 1 1 1 1 1 1	0 0 1 0 0 0 0 0 0 1 1 1 0 0 0 0 0 0 0 0	1 0 1 0 1 1 1 1 0 0 0 0 0 1 1 0 0 0 1 1 1 0 0 0 1
11t) 11t) 11t) 11t) 11t) 11t) 11t) 11t)	Ingram, LA-C Jack, Jac. James, Mia. Johnson, K.C. D. Johnson, Cle. Jones, Jac. Joseph, Oak. Judon, Bal. Kirksey, Cle. *Kizer, Cle. Latimer, Den. Mason, N.E. McCourty, N.E. *McKenzie, Den. Mills, Buf. Milton, Ind. Ngakoue, Jac. Ogbah, Cle. Orchard, Cle. *Peppers, Cle. Pierce, Bal. Poyer, Buf. Roberts, N.E. Shazier, Pit. Sherman, K.C. J. Smith, Jac. Tolzien, Ind. Travis, K.C.	1 1 1 1 1 1 1 1 1 1 1 1 1 1 1 1 1 1 1 1	0 0 1 0 0 0 0 0 0 1 1 1 0 0 0 0 0 0 0 0	1 0 1 0 1 1 1 1 0 0 0 0 1 1 0 0 0 1 1 1 0 0 0 0 1
11t) 11t) 11t) 11t) 11t) 11t) 11t) 11t)	Ingram, LA-C Jack, Jac. James, Mia. Johnson, K.C. D. Johnson, Cle. Jones, Jac. Joseph, Oak. Judon, Bal. Kirksey, Cle. *Kizer, Cle. Latimer, Den. Mason, N.E. McCourty, N.E. *McKenzie, Den. Mills, Buf. Milton, Ind. Ngakoue, Jac. Ogbah, Cle. Orchard, Cle. *Peppers, Cle. Pierce, Bal. Poyer, Buf. Roberts, N.E. Shazier, Pit. Sherman, K.C. J. Smith, Bal. Smith, Jac. Tolzien, Ind. Travis, K.C. Walden, Ten.	1 1 1 1 1 1 1 1 1 1 1 1 1 1 1 1 1 1 1 1	0 0 1 0 0 0 0 0 0 0 1 1 1 0 0 0 0 0 0 0	1 0 1 0 1 1 1 1 0 0 0 0 1 1 0 0 0 1 1 1 1 1 0 0 0 1
11t) 11t) 11t) 11t) 11t) 11t) 11t) 11t)	Ingram, LA-C Jack, Jac. James, Mia. Johnson, K.C. D. Johnson, Cle. Jones, Jac. Joseph, Oak. Judon, Bal. Kirksey, Cle. *Kizer, Cle. Latimer, Den. Mason, N.E. McCourty, N.E. *McKenzie, Den. Mills, Buf. Milton, Ind. Ngakoue, Jac. Ogbah, Cle. Orchard, Cle. *Peppers, Cle. Pierce, Bal. Poyer, Buf. Roberts, N.E. Shazier, Pit. Sherman, K.C. J. Smith, Bal. Smith, Jac. Tolzien, Ind. Travis, K.C. Walden, Ten. Washington, Oak.		0 0 1 0 0 0 0 0 0 1 1 1 0 0 0 0 0 0 0 0	1 1 0 1 1 1 1 0 0 0 0 0 1 1 1 0 0 0 0 1 1 1 1 1 1 1 1 0 0 0 0 0 1
11t) 11t) 11t) 11t) 11t) 11t) 11t) 11t)	Ingram, LA-C Jack, Jac. James, Mia. Johnson, K.C. D. Johnson, Cle. Jones, Jac. Joseph, Oak. Judon, Bal. Kirksey, Cle. *Kizer, Cle. Latimer, Den. Mason, N.E. McCourty, N.E. *McKenzie, Den. Mills, Buf. Milton, Ind. Ngakoue, Jac. Ogbah, Cle. Orchard, Cle. *Peppers, Cle. Pierce, Bal. Poyer, Buf. Roberts, N.E. Shazier, Pit. Sherman, K.C. J. Smith, Bal. Smith, Jac. Tolzien, Ind. Travis, K.C. Walden, Ten. Washington, Oak. West, K.C.		0 0 1 0 0 0 0 0 0 1 1 1 0 0 0 0 0 0 1 1 1 0	1 0 1 0 1 1 1 1 0 0 0 0 0 1 1 1 0 0 0 0
11t) 11t) 11t) 11t) 11t) 11t) 11t) 11t)	Ingram, LA-C Jack, Jac. James, Mia. Johnson, K.C. D. Johnson, Cle. Jones, Jac. Joseph, Oak. Judon, Bal. Kirksey, Cle. *Kizer, Cle. Latimer, Den. Mason, N.E. McCourty, N.E. *McKenzie, Den. Mills, Buf. Milton, Ind. Ngakoue, Jac. Ogbah, Cle. Orchard, Cle. *Peppers, Cle. Pierce, Bal. Poyer, Buf. Roberts, N.E. Shazier, Pit. Sherman, K.C. J. Smith, Bal. Smith, Jac. Tolzien, Ind. Travis, K.C. Walden, Ten. Washington, Oak. West, K.C. *White, Buf.		0 0 1 0 0 0 0 0 0 1 1 1 0 0 0 0 0 0 0 0	1 1 0 1 1 1 1 0 0 0 0 0 1 1 1 0 0 0 0 1 1 1 1 1 1 1 1 0 0 0 0 0 1

WEEK 5 / THROUGH MONDAY, OCTOBER 9, 2017

WEEK	5 / TIROUGH MONDA	i, october 3,				
AFC	/ OFFENSIVE FUMBLE	RECOVERIES				
	Player, Team		Yards	Avg	Long	TD
1t)	Brissett, Ind.	4	0		0	0
1t)	McCown, NY-J	4	0	0.0	0	0
3t)		2	0		0	0
3t)	_	2	0		0	0
3t)	•	2	0		0	0
3t)		2	0		0	0
3t)	A. Smith, K.C.	2	0		0	0
8t)		1	0		_	0
8t) 8t)		1	0		0	0
8t)		1	0		0	0
8t)	*Dawkins, Buf.	1		0.0	0	0
8t)	Erickson, Cin.	1	0		0	0
8t)	Flacco, Bal.	1		0.0	0	0
8t)	Gore, Ind.	1	0	0.0	0	0
8t)	Grant, Mia.	1	0	0.0	0	0
8t)	*Hogan, Ind.	1	0	0.0	0	0
8t)	James, Mia.	1	0	0.0	0	0
8t)	D. Johnson, Cle.	1	0		0	0
8t)	*Kizer, Cle.	1	0		0	0
8t)	Latimer, Den.	1		0.0	0	0
8t)	Mason, N.E.	1		0.0	0	0
8t)	*McKenzie, Den.	1		0.0	0	0
8t)	Mills, Buf. Milton, Ind.	1		0.0	0	0
8t) 8t)		1		0.0	0	0
8t)	*Peppers, Cle.	1		0.0	0	0
8t)	Tolzien, Ind.	1		0.0	0	0
8t)	Travis, K.C.	1		0.0	0	0
8t)		1		0.0	0	0
8t)	West, K.C.	1	0	0.0	0	0
8t)	Wright, Buf.	1	0	0.0	0	0
	/ DEFENSIVE FUMBLE		** 1	3	T	mp.
Rank	Player, Team	Ret	Yards			
Rank 1t)	Player, Team Clowney, Hou.	Ret 2	71	35.5	49	1
Rank 1t) 1t)	Player, Team Clowney, Hou. Jones, Mia.	Ret 2 2	71 38	35.5 19.0	49 38t	1 1
Rank 1t) 1t) 1t)	Player, Team Clowney, Hou. Jones, Mia. Cowser, Oak.	Ret 2 2 2	71 38 0	35.5 19.0 0.0	49 38t 0	1 1 0
Rank 1t) 1t) 1t) 4t)	Player, Team Clowney, Hou. Jones, Mia. Cowser, Oak. Jack, Jac.	Ret 2 2 2 2	71 38 0 81	35.5 19.0 0.0 81.0	49 38t 0 81t	1 1 0 1
Rank 1t) 1t) 1t)	Player, Team Clowney, Hou. Jones, Mia. Cowser, Oak. Jack, Jac. Fowler, Jac.	Ret 2 2 2	71 38 0 81 53	35.5 19.0 0.0	49 38t 0	1 1 0
Rank 1t) 1t) 1t) 4t) 4t)	Player, Team Clowney, Hou. Jones, Mia. Cowser, Oak. Jack, Jac. Fowler, Jac.	Ret 2 2 2 2 1 1	71 38 0 81 53	35.5 19.0 0.0 81.0 53.0	49 38t 0 81t 53t 52	1 0 1
Rank 1t) 1t) 1t) 4t) 4t) 4t)	Player, Team Clowney, Hou. Jones, Mia. Cowser, Oak. Jack, Jac. Fowler, Jac. Smith, Jac.	Ret 2 2 2 1 1 1	71 38 0 81 53 52 52	35.5 19.0 0.0 81.0 53.0 52.0	49 38t 0 81t 53t 52 52t	1 0 1 1 0
Rank 1t) 1t) 1t) 4t) 4t) 4t) 4t)	Player, Team Clowney, Hou. Jones, Mia. Cowser, Oak. Jack, Jac. Fowler, Jac. Smith, Jac. *White, Buf.	Ret 2 2 2 1 1 1 1	71 38 0 81 53 52 52 47	35.5 19.0 0.0 81.0 53.0 52.0 52.0	49 38t 0 81t 53t 52 52t	1 0 1 1 0 1
Rank 1t) 1t) 4t) 4t) 4t) 4t) 4t) 4t) 4t)	Player, Team Clowney, Hou. Jones, Mia. Cowser, Oak. Jack, Jac. Fowler, Jac. Smith, Jac. *White, Buf. J. Smith, Bal. Poyer, Buf. Houston, K.C.	Ret 2 2 2 1 1 1 1 1 1	71 38 0 81 53 52 52 47 32	35.5 19.0 0.0 81.0 53.0 52.0 47.0 32.0 13.0	49 38t 0 81t 53t 52 52t 47t 32 13t	1 0 1 1 0 1 1 0
Rank 1t) 1t) 1t) 4t) 4t) 4t) 4t) 4t) 4t) 4t) 4t)	Player, Team Clowney, Hou. Jones, Mia. Cowser, Oak. Jack, Jac. Fowler, Jac. Smith, Jac. *White, Buf. J. Smith, Bal. Poyer, Buf. Houston, K.C. Hayward, LA-C	Ret 2 2 2 1 1 1 1 1 1 1	71 38 0 81 53 52 52 47 32 13	35.5 19.0 0.0 81.0 53.0 52.0 47.0 32.0 13.0	49 38t 0 81t 53t 52 52t 47t 32 13t	1 0 1 1 0 1 1 0 1
Rank 1t) 1t) 1t) 4t) 4t) 4t) 4t) 4t) 4t) 4t) 4t) 4t)	Player, Team Clowney, Hou. Jones, Mia. Cowser, Oak. Jack, Jac. Fowler, Jac. Smith, Jac. *White, Buf. J. Smith, Bal. Poyer, Buf. Houston, K.C. Hayward, LA-C Coley, Cle.	Ret 2 2 2 1 1 1 1 1 1 1 1	71 38 0 81 53 52 52 47 32 13 11	35.5 19.0 0.0 81.0 53.0 52.0 47.0 32.0 13.0 7.0	49 38t 0 81t 53t 52 52t 47t 32 13t 11	1 0 1 1 0 1 1 0 1 0
Rank 1t) 1t) 4t) 4t) 4t) 4t) 4t) 4t) 4t) 4t) 4t) 4	Player, Team Clowney, Hou. Jones, Mia. Cowser, Oak. Jack, Jac. Fowler, Jac. Smith, Jac. *White, Buf. J. Smith, Bal. Poyer, Buf. Houston, K.C. Hayward, LA-C Coley, Cle. Byard, Ten.	Ret 2 2 2 1 1 1 1 1 1 1 1 1	71 38 0 81 53 52 52 47 32 13 11 7	35.5 19.0 0.0 81.0 53.0 52.0 52.0 47.0 32.0 11.0 7.0 6.0	49 38t 0 81t 53t 52 52t 47t 32 13t 11 7 6	1 0 1 1 0 1 1 0 1 0 0
Rank 1t) 1t) 4t) 4t) 4t) 4t) 4t) 4t) 4t) 4t) 4t) 4	Player, Team Clowney, Hou. Jones, Mia. Cowser, Oak. Jack, Jac. Fowler, Jac. Smith, Jac. *White, Buf. J. Smith, Bal. Poyer, Buf. Houston, K.C. Hayward, LA-C Coley, Cle. Byard, Ten. Shazier, Pit.	Ret 2 2 2 1 1 1 1 1 1 1 1 1 1	71 38 0 81 53 52 52 47 32 13 11 7 6	35.5 19.0 0.0 81.0 53.0 52.0 52.0 47.0 32.0 13.0 7.0 6.0 5.0	49 38t 0 81t 53t 52 52t 47t 32 13t 11 7 6 5	1 0 1 1 0 1 1 0 1 0 0 0 0 0 0
Rank 1t) 1t) 4t) 4t) 4t) 4t) 4t) 4t) 4t) 4t) 4t) 4	Player, Team Clowney, Hou. Jones, Mia. Cowser, Oak. Jack, Jac. Fowler, Jac. Smith, Jac. *White, Buf. J. Smith, Bal. Poyer, Buf. Houston, K.C. Hayward, LA-C Coley, Cle. Byard, Ten. Shazier, Pit. Johnson, K.C.	Ret 2 2 2 1 1 1 1 1 1 1 1 1 1	71 38 0 81 53 52 52 47 32 13 11 7 6 5 3	35.5 19.0 0.0 81.0 53.0 52.0 47.0 32.0 11.0 7.0 6.0 5.0 3.0	49 38t 0 81t 53t 52 52t 47t 32 13t 11 7 6 5 3	1 0 1 0 1 1 0 1 0 0 0 0 0 0
Rank 1t) 1t) 4t) 4t) 4t) 4t) 4t) 4t) 4t) 4t) 4t) 4	Player, Team Clowney, Hou. Jones, Mia. Cowser, Oak. Jack, Jac. Fowler, Jac. Smith, Jac. *White, Buf. J. Smith, Bal. Poyer, Buf. Houston, K.C. Hayward, LA-C Coley, Cle. Byard, Ten. Shazier, Pit. Johnson, K.C. Bishop, NY-J	Ret 2 2 2 1 1 1 1 1 1 1 1 1 1 1	71 38 0 81 53 52 52 47 32 13 11 7 6 5 3	35.5 19.0 0.0 81.0 53.0 52.0 47.0 32.0 11.0 7.0 6.0 5.0 3.0	49 38t 0 81t 53t 52 52t 47t 32 13t 11 7 6 5 3	1 0 1 0 1 1 0 1 0 0 0 0 0 0
Rank 1t) 1t) 4t) 4t) 4t) 4t) 4t) 4t) 4t) 4t) 4t) 4	Player, Team Clowney, Hou. Jones, Mia. Cowser, Oak. Jack, Jac. Fowler, Jac. Smith, Jac. *White, Buf. J. Smith, Bal. Poyer, Buf. Houston, K.C. Hayward, LA-C Coley, Cle. Byard, Ten. Shazier, Pit. Johnson, K.C. Bishop, NY-J Burns, Pit.	Ret 2 2 2 2 1 1 1 1 1 1 1 1 1 1 1 1 1 1 1	71 38 0 81 53 52 52 47 32 13 11 7 6 5 5 3	35.5 19.0 0.0 81.0 53.0 52.0 47.0 32.0 13.0 7.0 6.0 5.0 3.0 0.0	49 38t 0 81t 53t 52 52t 47t 32 13t 11 7 6 5 3	1 1 0 1 1 0 1 1 0 0 0 0 0 0 0 0 0 0
Rank 1t) 1t) 4t) 4t) 4t) 4t) 4t) 4t) 4t) 4t) 4t) 4	Player, Team Clowney, Hou. Jones, Mia. Cowser, Oak. Jack, Jac. Fowler, Jac. Smith, Jac. *White, Buf. J. Smith, Bal. Poyer, Buf. Houston, K.C. Hayward, LA-C Coley, Cle. Byard, Ten. Shazier, Pit. Johnson, K.C. Bishop, NY-J Burns, Pit. Dunn, Hou.	Ret 2 2 2 2 1 1 1 1 1 1 1 1 1 1 1 1 1 1 1	71 38 0 81 53 52 52 47 32 13 11 7 6 5 3 0 0	35.5 19.0 0.0 81.0 52.0 52.0 47.0 32.0 11.0 7.0 6.0 5.0 3.0 0.0	49 38t 0 81t 53t 52t 47t 32 13t 11 7 6 5 3 0 0 0	1 1 0 1 1 0 0 0 0 0 0 0 0 0 0 0 0 0 0 0
Rank 1t) 1t) 4t) 4t) 4t) 4t) 4t) 4t) 4t) 4t) 4t) 4	Player, Team Clowney, Hou. Jones, Mia. Cowser, Oak. Jack, Jac. Fowler, Jac. Smith, Jac. *White, Buf. J. Smith, Bal. Poyer, Buf. Houston, K.C. Hayward, LA-C Coley, Cle. Byard, Ten. Shazier, Pit. Johnson, K.C. Bishop, NY-J Burns, Pit.	Ret 2 2 2 2 1 1 1 1 1 1 1 1 1 1 1 1 1 1 1	71 38 0 81 53 52 52 47 32 13 11 7 6 5 5 3	35.5 19.0 0.0 81.0 53.0 52.0 47.0 32.0 13.0 7.0 6.0 5.0 3.0 0.0	49 38t 0 81t 53t 52 52t 47t 32 13t 11 7 6 5 3	1 1 0 1 1 0 1 1 0 0 0 0 0 0 0 0 0 0
Rank 1t) 1t) 4t) 4t) 4t) 4t) 4t) 4t) 4t) 4t) 4t) 4	Player, Team Clowney, Hou. Jones, Mia. Cowser, Oak. Jack, Jac. Fowler, Jac. Smith, Jac. *White, Buf. J. Smith, Bal. Poyer, Buf. Houston, K.C. Hayward, LA-C Coley, Cle. Byard, Ten. Shazier, Pit. Johnson, K.C. Bishop, NY-J Burns, Pit. Dunn, Hou. George, Ind.	Ret 2 2 2 2 1 1 1 1 1 1 1 1 1 1 1 1 1 1 1	71 38 0 81 53 52 52 47 32 13 11 7 6 5 3 0 0	35.5 19.0 0.0 81.0 52.0 52.0 47.0 32.0 11.0 7.0 6.0 5.0 3.0 0.0 0.0	49 38t 0 81t 53t 52t 47t 32 13t 11 7 6 5 3 0 0 0 0	1 1 0 1 1 0 0 0 0 0 0 0 0 0 0 0 0 0 0 0
Rank 1t) 1t) 4t) 4t) 4t) 4t) 4t) 4t) 4t) 4t) 4t) 4	Player, Team Clowney, Hou. Jones, Mia. Cowser, Oak. Jack, Jac. Fowler, Jac. Smith, Jac. *White, Buf. J. Smith, Bal. Poyer, Buf. Houston, K.C. Hayward, LA-C Coley, Cle. Byard, Ten. Shazier, Pit. Johnson, K.C. Bishop, NY-J Burns, Pit. Dunn, Hou. George, Ind. Heyward, Pit.	Ret 2 2 2 2 1 1 1 1 1 1 1 1 1 1 1 1 1 1 1	71 38 0 81 53 52 52 47 32 13 11 7 6 5 3 0 0 0	35.5 19.0 0.0 81.0 52.0 52.0 47.0 32.0 11.0 7.0 6.0 5.0 3.0 0.0 0.0	49 38t 0 81t 53t 52 52t 47t 32 13t 11 7 6 5 3 0 0 0 0 0	1 1 0 1 1 0 1 1 0 0 0 0 0 0 0 0 0 0 0 0
Rank 1t) 1t) 4t) 4t) 4t) 4t) 4t) 4t) 4t) 4t) 4t) 4	Player, Team Clowney, Hou. Jones, Mia. Cowser, Oak. Jack, Jac. Fowler, Jac. Smith, Jac. *White, Buf. J. Smith, Bal. Poyer, Buf. Houston, K.C. Hayward, LA-C Coley, Cle. Byard, Ten. Shazier, Pit. Johnson, K.C. Bishop, NY-J Burns, Pit. Dunn, Hou. George, Ind. Heyward, Pit. Holton, Oak. Hull, Mia. Ingram, LA-C	Ret 2 2 2 2 1 1 1 1 1 1 1 1 1 1 1 1 1 1 1	71 38 0 81 53 52 52 47 32 13 11 7 6 5 3 0 0 0 0	35.5 19.0 0.0 81.0 53.0 52.0 47.0 32.0 13.0 11.0 7.0 6.0 5.0 3.0 0.0 0.0 0.0	49 38t 0 81t 53t 52 52t 47t 32 13t 11 7 6 5 3 0 0 0 0 0 0	1 1 0 1 1 0 0 0 0 0 0 0 0 0 0 0 0 0 0
Rank 1t) 1t) 4t) 4t) 4t) 4t) 4t) 4t) 4t) 4t) 4t) 4	Player, Team Clowney, Hou. Jones, Mia. Cowser, Oak. Jack, Jac. Fowler, Jac. Smith, Jac. *White, Buf. J. Smith, Bal. Poyer, Buf. Houston, K.C. Hayward, LA-C Coley, Cle. Byard, Ten. Shazier, Pit. Johnson, K.C. Bishop, NY-J Burns, Pit. Dunn, Hou. George, Ind. Heyward, Pit. Holton, Oak. Hull, Mia. Ingram, LA-C Jones, Jac.	Ret 2 2 2 2 1 1 1 1 1 1 1 1 1 1 1 1 1 1 1	71 38 0 81 53 52 52 47 32 13 11 7 6 5 3 0 0 0 0	35.5 19.0 0.0 81.0 52.0 52.0 47.0 32.0 11.0 7.0 6.0 5.0 0.0 0.0 0.0 0.0 0.0	49 38t 0 81t 53t 52t 47t 32 13t 11 7 65 3 0 0 0 0 0 0 0	1 1 0 1 1 0 0 0 0 0 0 0 0 0 0 0 0 0 0 0
Rank 1t) 1t) 4t) 4t) 4t) 4t) 4t) 4t) 4t) 4t) 4t) 4	Player, Team Clowney, Hou. Jones, Mia. Cowser, Oak. Jack, Jac. Fowler, Jac. Smith, Jac. *White, Buf. J. Smith, Bal. Poyer, Buf. Houston, K.C. Hayward, LA-C Coley, Cle. Byard, Ten. Shazier, Pit. Johnson, K.C. Bishop, NY-J Burns, Pit. Dunn, Hou. George, Ind. Heyward, Pit. Holton, Oak. Hull, Mia. Ingram, LA-C Jones, Jac. Joseph, Oak.	Ret 2 2 2 2 1 1 1 1 1 1 1 1 1 1 1 1 1 1 1	71 38 0 81 53 52 52 47 32 13 11 7 6 5 3 0 0 0 0 0	35.5 19.0 0.0 81.0 52.0 52.0 47.0 32.0 11.0 7.0 6.0 5.0 3.0 0.0 0.0 0.0 0.0 0.0	49 38t 0 81t 53t 52t 47t 32 13t 11 7 6 5 3 0 0 0 0 0 0 0 0 0	1 1 0 1 1 0 0 0 0 0 0 0 0 0 0 0 0 0 0 0
Rank 1t) 1t) 4t) 4t) 4t) 4t) 4t) 4t) 4t) 4t) 4t) 4	Player, Team Clowney, Hou. Jones, Mia. Cowser, Oak. Jack, Jac. Fowler, Jac. Smith, Jac. *White, Buf. J. Smith, Bal. Poyer, Buf. Houston, K.C. Hayward, LA-C Coley, Cle. Byard, Ten. Shazier, Pit. Johnson, K.C. Bishop, NY-J Burns, Pit. Dunn, Hou. George, Ind. Heyward, Pit. Holton, Oak. Hull, Mia. Ingram, LA-C Jones, Jac. Joseph, Oak. Judon, Bal.	Ret 2 2 2 2 1 1 1 1 1 1 1 1 1 1 1 1 1 1 1	71 38 0 81 53 52 52 47 32 13 11 7 6 5 3 0 0 0 0 0 0 0 0 0 0 0 0 0	35.5 19.0 0.0 81.0 52.0 52.0 47.0 32.0 11.0 7.0 6.0 5.0 3.0 0.0 0.0 0.0 0.0 0.0 0.0	49 38t 0 81t 53t 52t 47t 32 13t 11 7 6 5 3 0 0 0 0 0 0 0 0 0 0 0	1 1 0 1 1 0 0 0 0 0 0 0 0 0 0 0 0 0 0 0
Rank 1t) 1t) 4t) 4t) 4t) 4t) 4t) 4t) 4t) 4t) 4t) 4	Player, Team Clowney, Hou. Jones, Mia. Cowser, Oak. Jack, Jac. Fowler, Jac. Smith, Jac. *White, Buf. J. Smith, Bal. Poyer, Buf. Houston, K.C. Hayward, LA-C Coley, Cle. Byard, Ten. Shazier, Pit. Johnson, K.C. Bishop, NY-J Burns, Pit. Dunn, Hou. George, Ind. Heyward, Pit. Holton, Oak. Hull, Mia. Ingram, LA-C Jones, Jac. Joseph, Oak. Judon, Bal. Kirksey, Cle.	Ret 2 2 2 2 1 1 1 1 1 1 1 1 1 1 1 1 1 1 1	71 38 0 81 53 52 52 47 32 13 11 7 6 5 3 0 0 0 0 0 0 0 0 0 0 0 0 0	35.5 19.0 0.0 81.0 52.0 52.0 47.0 32.0 11.0 7.0 6.0 5.0 3.0 0.0 0.0 0.0 0.0 0.0 0.0	49 38t 0 81t 53t 52t 47t 32 13t 11 7 6 5 3 0 0 0 0 0 0 0 0 0 0 0 0	1 1 0 1 1 0 0 0 0 0 0 0 0 0 0 0 0 0 0 0
Rank 1t) 1t) 4t) 4t) 4t) 4t) 4t) 4t) 4t) 4t) 4t) 4	Player, Team Clowney, Hou. Jones, Mia. Cowser, Oak. Jack, Jac. Fowler, Jac. Smith, Jac. *White, Buf. J. Smith, Bal. Poyer, Buf. Houston, K.C. Hayward, LA-C Coley, Cle. Byard, Ten. Shazier, Pit. Johnson, K.C. Bishop, NY-J Burns, Pit. Dunn, Hou. George, Ind. Heyward, Pit. Holton, Oak. Hull, Mia. Ingram, LA-C Jones, Jac. Joseph, Oak. Judon, Bal. Kirksey, Cle. McCourty, N.E.	Ret 2 2 2 2 1 1 1 1 1 1 1 1 1 1 1 1 1 1 1	71 38 0 81 53 52 52 47 32 13 11 7 6 5 3 0 0 0 0 0 0 0 0 0 0 0 0 0	35.5 19.0 0.0 81.0 52.0 52.0 47.0 32.0 11.0 7.0 6.0 5.0 3.0 0.0 0.0 0.0 0.0 0.0 0.0 0.0	49 38t 0 81t 53t 52t 47t 32 13t 11 7 6 5 3 0 0 0 0 0 0 0 0 0 0 0 0 0	1 1 0 1 1 0 0 0 0 0 0 0 0 0 0 0 0 0 0 0
Rank 1t) 1t) 4t) 4t) 4t) 4t) 4t) 4t) 4t) 4t) 4t) 4	Player, Team Clowney, Hou. Jones, Mia. Cowser, Oak. Jack, Jac. Fowler, Jac. Smith, Jac. *White, Buf. J. Smith, Bal. Poyer, Buf. Houston, K.C. Hayward, LA-C Coley, Cle. Byard, Ten. Shazier, Pit. Johnson, K.C. Bishop, NY-J Burns, Pit. Dunn, Hou. George, Ind. Heyward, Pit. Holton, Oak. Hull, Mia. Ingram, LA-C Jones, Jac. Joseph, Oak. Judon, Bal. Kirksey, Cle. McCourty, N.E. Ngakoue, Jac.	Ret 2 2 2 2 1 1 1 1 1 1 1 1 1 1 1 1 1 1 1	71 38 0 81 53 52 52 47 32 13 11 7 6 5 3 0 0 0 0 0 0 0 0 0 0 0 0 0	35.5 19.0 0.0 81.0 52.0 52.0 47.0 32.0 11.0 7.0 6.0 5.0 3.0 0.0 0.0 0.0 0.0 0.0 0.0 0.0 0.0	49 38t 0 81t 53t 52t 47t 32 13t 11 7 6 5 3 0 0 0 0 0 0 0 0 0 0 0 0 0 0 0 0	1 1 0 1 1 0 0 0 0 0 0 0 0 0 0 0 0 0 0 0
Rank 1t) 1t) 4t) 4t) 4t) 4t) 4t) 4t) 4t) 4t) 4t) 4	Player, Team Clowney, Hou. Jones, Mia. Cowser, Oak. Jack, Jac. Fowler, Jac. Smith, Jac. *White, Buf. J. Smith, Bal. Poyer, Buf. Houston, K.C. Hayward, LA-C Coley, Cle. Byard, Ten. Shazier, Pit. Johnson, K.C. Bishop, NY-J Burns, Pit. Dunn, Hou. George, Ind. Heyward, Pit. Holton, Oak. Hull, Mia. Ingram, LA-C Jones, Jac. Joseph, Oak. Judon, Bal. Kirksey, Cle. McCourty, N.E. Ngakoue, Jac. Ogbah, Cle.	Ret 2 2 2 2 1 1 1 1 1 1 1 1 1 1 1 1 1 1 1	71 38 0 81 53 52 52 47 32 13 11 7 6 5 3 0 0 0 0 0 0 0 0 0 0 0 0 0	35.5 19.0 0.0 81.0 52.0 52.0 47.0 6.0 5.0 3.0 0.0 0.0 0.0 0.0 0.0 0.0 0.0 0.0 0	49 38t 0 81t 53t 52t 47t 32 13t 11 7 6 5 3 0 0 0 0 0 0 0 0 0 0 0 0 0 0 0 0 0 0	1 1 0 1 1 0 0 0 0 0 0 0 0 0 0 0 0 0 0 0
Rank 1t) 1t) 4t) 4t) 4t) 4t) 4t) 4t) 4t) 4t) 4t) 4	Player, Team Clowney, Hou. Jones, Mia. Cowser, Oak. Jack, Jac. Fowler, Jac. Smith, Jac. *White, Buf. J. Smith, Bal. Poyer, Buf. Houston, K.C. Hayward, LA-C Coley, Cle. Byard, Ten. Shazier, Pit. Johnson, K.C. Bishop, NY-J Burns, Pit. Dunn, Hou. George, Ind. Heyward, Pit. Holton, Oak. Hull, Mia. Ingram, LA-C Jones, Jac. Joseph, Oak. Judon, Bal. Kirksey, Cle. McCourty, N.E. Ngakoue, Jac. Ogbah, Cle. Pierce, Bal.	Ret 2 2 2 2 1 1 1 1 1 1 1 1 1 1 1 1 1 1 1	71 38 0 81 53 52 52 47 32 13 11 7 6 5 3 0 0 0 0 0 0 0 0 0 0 0 0 0	35.5 19.0 0.0 81.0 52.0 52.0 47.0 32.0 11.0 7.0 6.0 5.0 3.0 0.0 0.0 0.0 0.0 0.0 0.0 0.0 0.0	49 38t 0 81t 53t 52t 47t 32 13t 11 7 6 5 3 0 0 0 0 0 0 0 0 0 0 0 0 0 0 0 0	1 1 0 1 1 0 0 0 0 0 0 0 0 0 0 0 0 0 0 0
Rank 1t) 1t) 4t) 4t) 4t) 4t) 4t) 4t) 4t) 4t) 4t) 4	Player, Team Clowney, Hou. Jones, Mia. Cowser, Oak. Jack, Jac. Fowler, Jac. Smith, Jac. *White, Buf. J. Smith, Bal. Poyer, Buf. Houston, K.C. Hayward, LA-C Coley, Cle. Byard, Ten. Shazier, Pit. Johnson, K.C. Bishop, NY-J Burns, Pit. Dunn, Hou. George, Ind. Heyward, Pit. Holton, Oak. Hull, Mia. Ingram, LA-C Jones, Jac. Joseph, Oak. Judon, Bal. Kirksey, Cle. McCourty, N.E. Ngakoue, Jac. Ogbah, Cle.	Ret 2 2 2 2 1 1 1 1 1 1 1 1 1 1 1 1 1 1 1	71 38 0 81 53 52 52 47 32 13 11 7 6 5 3 0 0 0 0 0 0 0 0 0 0 0 0 0	35.5 19.0 0.0 81.0 52.0 47.0 32.0 11.0 7.0 6.0 5.0 0.0 0.0 0.0 0.0 0.0 0.0 0.0 0.0 0	49 38t 0 81t 53t 52t 47t 32 13t 11 7 65 3 0 0 0 0 0 0 0 0 0 0 0 0 0 0 0 0 0 0	1 1 0 1 1 0 0 0 0 0 0 0 0 0 0 0 0 0 0 0
Rank 1t) 1t) 4t) 4t) 4t) 4t) 4t) 4t) 4t) 4t) 4t) 4	Player, Team Clowney, Hou. Jones, Mia. Cowser, Oak. Jack, Jac. Fowler, Jac. Smith, Jac. *White, Buf. J. Smith, Bal. Poyer, Buf. Houston, K.C. Hayward, LA-C Coley, Cle. Byard, Ten. Shazier, Pit. Johnson, K.C. Bishop, NY-J Burns, Pit. Dunn, Hou. George, Ind. Heyward, Pit. Holton, Oak. Hull, Mia. Ingram, LA-C Jones, Jac. Joseph, Oak. Judon, Bal. Kirksey, Cle. McCourty, N.E. Ngakoue, Jac. Ogbah, Cle. Pierce, Bal. Roberts, N.E.	Ret 2 2 2 2 1 1 1 1 1 1 1 1 1 1 1 1 1 1 1	71 38 0 81 53 52 52 47 32 13 11 7 6 5 3 0 0 0 0 0 0 0 0 0 0 0 0 0	35.5 19.0 0.0 81.0 52.0 52.0 47.0 32.0 11.0 7.0 6.0 5.0 0.0 0.0 0.0 0.0 0.0 0.0 0.0 0.0 0	49 38t 0 81t 53t 52t 47t 32 13t 11 7 6 5 3 0 0 0 0 0 0 0 0 0 0 0 0 0 0 0 0 0 0	1 1 0 1 1 0 0 0 0 0 0 0 0 0 0 0 0 0 0 0

WEEK 5 / THROUGH MONDAY, OCTOBER 9, 2017

NFL / LEADING PASSERS									
Dlaver Form	7. + +	Comp	Pct	Vda	Avg	Pct	Tn+		Rating
Player, Team A. Smith, K.C.	158	Comp	76.6	Yds 1391	Gain TD 8.80 11	TD Long 7.0 78t	0		Points 125.8
Brady, N.E.	195		68.2		8.73 11	5.6 54	1		112.0
Brees, N.O.	152		69.1		7.47 8	5.3 52	0		108.3
Cousins, Was.	121	80	66.1	1004	8.30 7	5.8 74	1		107.6
A. Rodgers, G.B.	189		66.7		7.23 13	6.9 72	3		104.1
Carr, Oak.	109		67.9	753	6.91 7	6.4 64t	2		101.2
*Watson, Hou.	145		62.1		7.39 12	8.3 48t	4		100.7
Newton, Car. Wentz, Phi.	145 177		68.3 62.1		8.53 8 7.69 10	5.5 64 5.6 72t	5 3	3.4 1.7	98.5 97.7
Keenum, Min.	121		64.5	895	7.40 4	3.3 59t	0	0.0	97.6
Stafford, Det.	173		64.2		6.45 9	5.2 45t	1	0.6	97.4
Goff, LA-R	164	100	61.0	1360	8.29 7	4.3 69	3	1.8	94.1
Prescott, Dal.	179	112	62.6	1192	6.66 11	6.1 53	4	2.2	93.1
Winston, T.B.	154		61.0		7.78 7	4.5 58t	3	1.9	92.4
Taylor, Buf.	136		62.5	910	6.69 6	4.4 47	2	1.5	90.6
Wilson, Sea.	178 147		62.4 71.4		6.87 8 6.94 5	4.5 46	3 4	1.7 2.7	90.6 90.5
McCown, NY-J Manning, NY-G	202		67.8		6.62 8	3.4 69t 4.0 77t	5	2.7	89.1
Siemian, Den.	126		62.7		7.05 7	5.6 44	4	3.2	89.0
Ryan, Atl.	135		65.2		8.21 5	3.7 88t	5	3.7	87.5
Dalton, Cin.	159		65.4		7.67 7	4.4 77t	6	3.8	87.5
Rivers, LA-C	194	116	59.8	1365	7.04 9	4.6 75t	5	2.6	86.0
Brissett, Ind.	127		60.6	997	7.85 2	1.6 63	3	2.4	80.7
Palmer, Ariz	227		59.9		6.93 6	2.6 46	5	2.2	80.5
Mariota, Ten.	110		60.0	792	7.20 3	2.7 55t	3	2.7	79.8
Bortles, Jac. Glennon, Chi.	135 140		54.8 66.4	827 833	6.13 7 5.95 4	5.2 35 2.9 29	4 5	3.0	78.2 76.9
Roethlisberger, Pit.	195		61.5		6.51 6	3.1 51	7	3.6	75.8
Hoyer, S.F.	194		59.3		6.24 4	2.1 59	4	2.1	75.8
Cutler, Mia.	131		62.6	706	5.39 3	2.3 31	3	2.3	74.8
Flacco, Bal.	144	92	63.9	823	5.72 4	2.8 54	6	4.2	71.0
*Kizer, Cle.	159	81	50.9	851	5.35 3	1.9 38	9	5.7	49.5
NFL / LEADING PASSERS, R	NKS								
_		Comp	Pct	Vda	Avg	Pct TD Long	Int		Rating
Player, Team	Att	Comp 5	Comp	Yds 3	Gain TD	TD Long		Int	Points
Player, Team A. Smith, K.C.		Comp 5 3		Yds 3 1			Int 1t 4t		_
Player, Team	Att 15	5	Comp 1	3	Gain TD 1 3t	TD Long 2	1t	Int 1t	Points
Player, Team A. Smith, K.C. Brady, N.E.	Att 15 3t 17 29t	5 3 13t 26	Comp 1 5 3 10	3 1 16 21	Gain TD 1 3t 2 3t 11 9t 4 13t	TD Long 2 8 11 6	1t 4t 1t 4t	Int 1t 4	Points 1 2 3 4
Player, Team A. Smith, K.C. Brady, N.E. Brees, N.O. Cousins, Was. A. Rodgers, G.B.	Att 15 3t 17 29t 7	5 3 13t 26 4	Comp 1 5 3 10 8	3 1 16 21 4	Gain TD 1 3t 2 3t 11 9t 4 13t 14 1	TD Long 2 8 11 6 3	1t 4t 1t 4t 9t	Int 1t 4 1t 6	Points 1 2 3 4 5
Player, Team A. Smith, K.C. Brady, N.E. Brees, N.O. Cousins, Was. A. Rodgers, G.B. Carr, Oak.	Att 15 3t 17 29t 7 32	5 3 13t 26 4 30t	Comp 1 5 3 10 8 6	3 1 16 21 4 31	Gain TD 1 3t 2 3t 11 9t 4 13t 14 1 20 13t	TD Long 2 8 11 6 3 4	1t 4t 1t 4t 9t 7t	Int 1t 4 1t 6 8	Points 1 2 3 4 5 6
Player, Team A. Smith, K.C. Brady, N.E. Brees, N.O. Cousins, Was. A. Rodgers, G.B. Carr, Oak. *Watson, Hou.	Att 15 3t 17 29t 7 32 19t	5 3 13t 26 4 30t 21	Comp 1 5 3 10 8 6 22	3 1 16 21 4 31	Gain TD 1 3t 2 3t 11 9t 4 13t 14 1 20 13t 13 2	TD Long 2 8 11 6 3 4	1t 4t 1t 4t 9t 7t 17t	Int 1t 4 1t 6 8 12 23	Points 1 2 3 4 5 6 7
Player, Team A. Smith, K.C. Brady, N.E. Brees, N.O. Cousins, Was. A. Rodgers, G.B. Carr, Oak. *Watson, Hou. Newton, Car.	Att 15 3t 17 29t 7 32 19t 19t	5 3 13t 26 4 30t 21 17	Comp 1 5 3 10 8 6 22 4	3 1 16 21 4 31 19	Gain TD 1 3t 2 3t 11 9t 4 13t 14 1 20 13t 13 2 3 9t	TD Long 2 8 11 6 3 4 1	1t 4t 1t 4t 9t 7t 17t 23t	Int 1t 4 1t 6 8 12 23 26	Points 1 2 3 4 5 6 7 8
Player, Team A. Smith, K.C. Brady, N.E. Brees, N.O. Cousins, Was. A. Rodgers, G.B. Carr, Oak. *Watson, Hou. Newton, Car. Wentz, Phi.	Att 15 3t 17 29t 7 32 19t	5 3 13t 26 4 30t 21 17	Comp 1 5 3 10 8 6 22 4 21	3 1 16 21 4 31	Gain TD 1 3t 2 3t 11 9t 4 13t 14 1 20 13t 13 2	TD Long 2 8 11 6 3 4	1t 4t 1t 4t 9t 7t 17t	Int 1t 4 1t 6 8 12 23 26 10	Points 1 2 3 4 5 6 7 8 9
Player, Team A. Smith, K.C. Brady, N.E. Brees, N.O. Cousins, Was. A. Rodgers, G.B. Carr, Oak. *Watson, Hou. Newton, Car.	Att 15 3t 17 29t 7 32 19t 19t	5 3 13t 26 4 30t 21 17	Comp 1 5 3 10 8 6 22 4 21	3 1 16 21 4 31 19 10 6	Gain TD 1 3t 2 3t 11 9t 4 13t 14 1 20 13t 13 2 3 9t 9 6	TD Long 2 8 11 6 3 4 1 10 7	1t 4t 1t 4t 9t 7t 17t 23t 9t	Int 1t 4 1t 6 8 12 23 26 10	Points 1 2 3 4 5 6 7 8 9
Player, Team A. Smith, K.C. Brady, N.E. Brees, N.O. Cousins, Was. A. Rodgers, G.B. Carr, Oak. *Watson, Hou. Newton, Car. Wentz, Phi. Keenum, Min.	Att 15 3t 17 29t 7 32 19t 19t 10 29t	5 3 13t 26 4 30t 21 17 12 28	Comp 1 5 3 10 8 6 22 4 21 13	3 1 16 21 4 31 19 10 6 24	Gain TD 1 3t 2 3t 11 9t 4 13t 14 1 20 13t 13 2 3 9t 9 6 12 25t 26 7t 5 13t	TD Long 2 8 11 6 3 4 1 10 7 23	1t 4t 1t 4t 9t 7t 17t 23t 9t 1t	Int 1t 4 1t 6 8 12 23 26 10 1t	Points 1 2 3 4 5 6 7 8 9 10
Player, Team A. Smith, K.C. Brady, N.E. Brees, N.O. Cousins, Was. A. Rodgers, G.B. Carr, Oak. *Watson, Hou. Newton, Car. Wentz, Phi. Keenum, Min. Stafford, Det. Goff, LA-R Prescott, Dal.	Att 15 3t 17 29t 7 32 19t 19 10 29t 11 12 8	5 3 13t 26 4 30t 21 17 12 28 10t 16 9	Comp 1 5 3 10 8 6 22 4 21 13 14 25 18	3 1 16 21 4 31 19 10 6 24 17 7	Gain TD 1 3t 2 3t 11 9t 4 13t 14 1 20 13t 13 2 3 9t 9 6 12 25t 26 7t 5 13t 23 3t	TD Long 2 8 11 6 3 4 1 10 7 23 12 19 5	1t 4t 1t 4t 9t 17t 23t 9t 1t 4t 9t	Int 1t 4 1t 6 8 12 23 26 10 1t 5 11 16	Points 1 2 3 4 5 6 7 8 9 10 11 12 13
Player, Team A. Smith, K.C. Brady, N.E. Brees, N.O. Cousins, Was. A. Rodgers, G.B. Carr, Oak. *Watson, Hou. Newton, Car. Wentz, Phi. Keenum, Min. Stafford, Det. Goff, LA-R Prescott, Dal. Winston, T.B.	Att 15 3t 17 29t 7 32 19t 10 29t 11 12 8 16	5 3 13t 26 4 30t 21 17 12 28 10t 16 9 18	Comp 1 5 3 10 8 6 22 4 21 13 14 25 18 24	3 1 16 21 4 31 19 10 6 24 17 7 15	Gain TD 1 3t 2 3t 11 9t 4 13t 14 1 20 13t 13 2 3 9t 9 6 12 25t 26 7t 5 13t 23 3t 8 13t	TD Long 2 8 11 6 3 4 1 10 7 23 12 19 5 15	1t 4t 1t 4t 9t 17t 23t 9t 1t 4t 9t 17t	Int 1t 4 1t 6 8 12 23 26 10 1t 5 11 16 13	Points 1 2 3 4 5 6 7 8 9 10 11 12 13 14
Player, Team A. Smith, K.C. Brady, N.E. Brees, N.O. Cousins, Was. A. Rodgers, G.B. Carr, Oak. *Watson, Hou. Newton, Car. Wentz, Phi. Keenum, Min. Stafford, Det. Goff, LA-R Prescott, Dal. Winston, T.B. Taylor, Buf.	Att 15 3t 17 29t 7 32 19t 19t 10 29t 11 12 8 16 23	5 3 13t 26 4 30t 21 17 12 28 10t 16 9 18 23	Comp 1 5 3 10 8 6 22 4 21 13 14 25 18 24 19	3 1 16 21 4 31 19 10 6 24 17 7 15 14 23	Gain TD 1 3t 2 3t 11 9t 4 13t 14 1 20 13t 13 2 3 9t 9 6 12 25t 26 7t 5 13t 23 3t 8 13t 22 20t	TD Long 2 8 11 6 3 4 1 10 7 23 12 19 5 15	1t 4t 1t 4t 9t 7t 17t 23t 9t 1t 4t 9t 17t	Int 1t 4 1t 6 8 12 23 26 10 1t 5 11 16 13 7	Points 1 2 3 4 5 6 7 8 9 10 11 12 13 14 15
Player, Team A. Smith, K.C. Brady, N.E. Brees, N.O. Cousins, Was. A. Rodgers, G.B. Carr, Oak. *Watson, Hou. Newton, Car. Wentz, Phi. Keenum, Min. Stafford, Det. Goff, LA-R Prescott, Dal. Winston, T.B. Taylor, Buf. Wilson, Sea.	Att 15 3t 17 29t 7 32 19t 19t 10 29t 11 12 8 16 23 9	5 3 13t 26 4 30t 21 17 12 28 10t 16 9 18 23 10t	Comp 1 5 3 10 8 6 22 4 21 13 14 25 18 24 19 20	3 1 16 21 4 31 19 10 6 24 17 7 15 14 23 11	Gain TD 1 3t 2 3t 11 9t 4 13t 14 1 20 13t 13 2 3 9t 9 6 12 25t 26 7t 5 13t 23 3t 23 3t 8 13t 22 20t 21 9t	TD Long 2 8 11 6 3 4 1 10 7 23 12 19 5 15 17 16	1t 4t 1t 4t 9t 7t 17t 23t 9t 1t 4t 9t 17t 9t 7t 9t	Int 1t 4 1t 6 8 12 23 26 10 1t 5 11 16 13 7 9	Points 1 2 3 4 5 6 7 8 9 10 11 12 13 14 15 16
Player, Team A. Smith, K.C. Brady, N.E. Brees, N.O. Cousins, Was. A. Rodgers, G.B. Carr, Oak. *Watson, Hou. Newton, Car. Wentz, Phi. Keenum, Min. Stafford, Det. Goff, LA-R Prescott, Dal. Winston, T.B. Taylor, Buf. Wilson, Sea. McCown, NY-J	Att 15 3t 17 29t 7 32 19t 10 29t 11 12 8 16 23 9 18	5 3 13t 26 4 30t 21 17 12 28 10t 16 9 18 23 10t 13t	Comp 1 5 3 10 8 6 22 4 21 13 14 25 18 24 19 20 2	3 1 16 21 4 31 19 10 6 24 17 7 15 14 23 11 20	Gain TD 1 3t 2 3t 11 9t 4 13t 14 1 20 13t 13 2 3 9t 9 6 12 25t 26 7t 5 13t 23 3t 8 13t 22 20t 21 9t 18 23t	TD Long 2 8 11 6 3 4 1 10 7 23 12 19 5 15 17 16 22	1t 4t 1t 4t 9t 7t 17t 23t 9t 17t 4t 9t 7t 17t 9t 7t	Int 1t 4 1t 6 8 12 23 26 10 1t 5 11 16 13 7 9 21	Points 1 2 3 4 5 6 7 8 9 10 11 12 13 14 15 16 17
Player, Team A. Smith, K.C. Brady, N.E. Brees, N.O. Cousins, Was. A. Rodgers, G.B. Carr, Oak. *Watson, Hou. Newton, Car. Wentz, Phi. Keenum, Min. Stafford, Det. Goff, LA-R Prescott, Dal. Winston, T.B. Taylor, Buf. Wilson, Sea.	Att 15 3t 17 29t 7 32 19t 19t 10 29t 11 12 8 16 23 9	5 3 13t 26 4 30t 21 17 12 28 10t 16 9 18 23 10t	Comp 1 5 3 10 8 6 22 4 21 13 14 25 18 24 19 20	3 1 16 21 4 31 19 10 6 24 17 7 15 14 23 11	Gain TD 1 3t 2 3t 11 9t 4 13t 14 1 20 13t 13 2 3 9t 9 6 12 25t 26 7t 5 13t 23 3t 23 3t 8 13t 22 20t 21 9t	TD Long 2 8 11 6 3 4 1 10 7 23 12 19 5 15 17 16	1t 4t 1t 4t 9t 7t 17t 23t 9t 1t 4t 9t 17t 9t 7t 9t	Int 1t 4 1t 6 8 12 23 26 10 1t 5 11 16 13 7 9	Points 1 2 3 4 5 6 7 8 9 10 11 12 13 14 15 16
Player, Team A. Smith, K.C. Brady, N.E. Brees, N.O. Cousins, Was. A. Rodgers, G.B. Carr, Oak. *Watson, Hou. Newton, Car. Wentz, Phi. Keenum, Min. Stafford, Det. Goff, LA-R Prescott, Dal. Winston, T.B. Taylor, Buf. Wilson, Sea. McCown, NY-J Manning, NY-G	Att 15 3t 17 29t 7 32 19t 10 29t 11 12 8 16 23 9 18 2	5 3 13t 26 4 30t 21 17 12 28 10t 16 9 18 23 10t 13t	Comp 1 5 3 10 8 6 22 4 21 13 14 25 18 24 19 20 2 7	3 1 16 21 4 31 19 10 6 24 17 7 15 14 23 11 20 8	Gain TD 1 3t 2 3t 11 9t 4 13t 14 1 20 13t 13 2 3 9t 9 6 12 25t 26 7t 5 13t 23 3t 8 13t 22 20t 21 9t 18 23t 24 9t	TD Long 2 8 11 6 3 4 1 10 7 23 12 19 5 15 17 16 22 20	1t 4t 1t 4t 9t 17t 23t 9t 1t 4t 9t 17t 25 17t 25 17t 25 25 25 25 25 25 25 25 25 25 25 25 25	Int 1t 4 1t 6 8 12 23 26 10 1t 5 11 16 13 7 9 21 19	Points 1 2 3 4 5 6 7 8 9 10 11 12 13 14 15 16 17 18
Player, Team A. Smith, K.C. Brady, N.E. Brees, N.O. Cousins, Was. A. Rodgers, G.B. Carr, Oak. *Watson, Hou. Newton, Car. Wentz, Phi. Keenum, Min. Stafford, Det. Goff, LA-R Prescott, Dal. Winston, T.B. Taylor, Buf. Wilson, Sea. McCown, NY-J Manning, NY-G Siemian, Den. Ryan, Atl. Dalton, Cin.	Att 15 3t 17 29t 7 32 19t 10 29t 11 12 8 16 23 9 18 2 28 24t 13t	5 3 13t 26 4 30t 21 17 12 28 10t 16 9 18 23 10t 13t 27 22 15	Comp 1 5 3 10 8 6 22 4 21 13 14 25 18 24 19 20 2 7 16 12 11	3 1 16 21 4 31 19 10 6 24 17 7 15 14 23 11 20 8 25 18 12	Gain TD 1 3t 2 3t 11 9t 4 13t 14 1 20 13t 13 2 3 9t 9 6 12 25t 26 7t 5 13t 23 3t 8 13t 22 20t 21 9t 18 23t 24 9t 16 13t 6 23t 10 13t	TD Long 2 8 11 6 3 4 1 10 7 23 12 19 5 15 17 16 22 20 9 21 18	1t 4t 1t 9t 7tt 23t 9t 1t 4t 9t 17t 9t 7t 23t 17t 23t 23t 23t 23t 23t 23t 23t 23t 24t 25t 25t 25t 25t 25t 25t 25t 25t 25t 25	Int 1t 4 1t 6 8 12 23 26 10 1t 5 11 16 13 7 9 21 19 25 29 30	Points 1 2 3 4 5 6 7 8 9 10 11 12 13 14 15 16 17 18 19 20 21
Player, Team A. Smith, K.C. Brady, N.E. Brees, N.O. Cousins, Was. A. Rodgers, G.B. Carr, Oak. *Watson, Hou. Newton, Car. Wentz, Phi. Keenum, Min. Stafford, Det. Goff, LA-R Prescott, Dal. Winston, T.B. Taylor, Buf. Wilson, Sea. McCown, NY-J Manning, NY-G Siemian, Den. Ryan, Atl. Dalton, Cin. Rivers, LA-C	Att 15 3t 17 29t 19t 10 29t 11 12 8 16 23 9 18 24 24 13t	5 3 13t 26 4 30t 21 17 12 28 10t 16 9 18 23 10t 13t 27 22 15	Comp 1 5 3 10 8 6 22 4 21 13 14 25 18 24 19 20 2 7 16 12 11 29	3 1 16 21 4 31 19 10 6 24 17 7 15 14 23 11 20 8 25 18 12	Gain TD 1 3t 2 3t 11 9t 4 13t 14 1 20 13t 13 2 3 9t 9 6 12 25t 26 7t 5 13t 23 3t 8 13t 22 20t 21 9t 18 23t 24 9t 16 13t 6 23t 10 13t 17 7t	TD Long 2 8 11 6 3 4 1 10 7 23 12 19 5 15 17 16 22 20 9 21 18 14	1t 4t 1t 4t 9t 7t 23t 9t 17t 9t 7t 9t 17t 23t 23t 23t	Int 1t 4 1t 6 8 12 23 26 10 1t 5 11 16 13 7 9 21 19 25 29 30 20	Points 1 2 3 4 5 6 7 8 9 10 11 12 13 14 15 16 17 18 19 20 21 22
Player, Team A. Smith, K.C. Brady, N.E. Brees, N.O. Cousins, Was. A. Rodgers, G.B. Carr, Oak. *Watson, Hou. Newton, Car. Wentz, Phi. Keenum, Min. Stafford, Det. Goff, LA-R Prescott, Dal. Winston, T.B. Taylor, Buf. Wilson, Sea. McCown, NY-J Manning, NY-G Siemian, Den. Ryan, Atl. Dalton, Cin. Rivers, LA-C Brissett, Ind.	Att 15 3t 17 29t 19t 10 29t 11 12 8 16 23 9 18 2 24t 13t 27	5 3 13t 26 4 30t 21 17 12 28 10t 16 9 18 23 10t 13t 17 22 15 7	Comp 1 5 3 10 8 6 22 4 21 13 14 25 18 24 19 20 2 7 16 12 11 29 26	3 1 16 21 4 31 19 10 6 24 17 7 15 14 23 11 20 8 25 18 12 5	Gain TD 1 3t 2 3t 11 9t 4 13t 14 1 20 13t 13 2 3 9t 9 6 12 25t 26 7t 5 13t 23 3t 8 13t 22 20t 21 9t 18 23t 24 9t 16 13t 6 23t 10 13t 17 7t 7 34	TD Long 2 8 11 6 3 4 1 10 7 23 12 19 5 15 17 16 22 20 9 21 18 14 32	1t 4t 1t 4t 9t 7t 23t 9t 17t 9t 7t 23t 17t 23t 23t 29t 23t 9t	Int 1t 4 1t 6 8 12 23 26 10 1t 5 11 16 13 7 9 21 19 25 29 30 20 18	Points 1 2 3 4 5 6 7 8 9 10 11 12 13 14 15 16 17 18 19 20 21 22 23
Player, Team A. Smith, K.C. Brady, N.E. Brees, N.O. Cousins, Was. A. Rodgers, G.B. Carr, Oak. *Watson, Hou. Newton, Car. Wentz, Phi. Keenum, Min. Stafford, Det. Goff, LA-R Prescott, Dal. Winston, T.B. Taylor, Buf. Wilson, Sea. McCown, NY-J Manning, NY-G Siemian, Den. Ryan, Atl. Dalton, Cin. Rivers, LA-C Brissett, Ind. Palmer, Ariz	Att 15 3t 17 29t 19t 10 29t 11 12 8 16 23 9 18 2 28 24t 13t 5t 27 1	5 3 13t 26 4 30t 21 17 12 28 10t 16 9 18 23 10t 13t 1 27 22 15 7	Comp 1 5 3 10 8 6 22 4 21 13 14 25 18 24 19 20 2 7 16 12 11 29 26 28	3 1 16 21 4 31 19 10 6 24 17 7 15 14 23 11 20 8 25 18 12 5	Gain TD 1 3t 2 3t 11 9t 4 13t 14 1 20 13t 13 2 3 9t 9 6 12 25t 26 7t 5 13t 23 3t 23 3t 22 20t 21 9t 18 23t 24 9t 16 13t 6 23t 10 13t 17 7t 7 34 19 20t	TD Long 2 8 11 6 3 4 1 10 7 23 12 19 5 15 17 16 22 20 9 21 18 14 32 28	1t 4t 1t 4t 9t 7t 17t 23t 9t 1t 4t 9t 17t 23t 17t 23t 9t 17t 23t 23t 23t 23t 23t	Int 1t 4 1t 6 8 12 23 26 10 1t 5 11 16 13 7 9 21 19 25 29 30 20 18 15	Points 1 2 3 4 5 6 7 8 9 10 11 12 13 14 15 16 17 18 19 20 21 22 23 24
Player, Team A. Smith, K.C. Brady, N.E. Brees, N.O. Cousins, Was. A. Rodgers, G.B. Carr, Oak. *Watson, Hou. Newton, Car. Wentz, Phi. Keenum, Min. Stafford, Det. Goff, LA-R Prescott, Dal. Winston, T.B. Taylor, Buf. Wilson, Sea. McCown, NY-J Manning, NY-G Siemian, Den. Ryan, Atl. Dalton, Cin. Rivers, LA-C Brissett, Ind. Palmer, Ariz Mariota, Ten.	Att 15 3t 17 29t 19t 10 29t 11 12 8 16 23 9 18 2 28 4t 13t 5t 27 1 31	5 3 13t 26 4 30t 21 17 12 28 10t 16 9 18 23 10t 13t 27 22 15 7 29 2	Comp 1 5 3 10 8 6 22 4 21 13 14 25 18 24 19 20 2 7 16 12 11 29 26 28 27	3 1 16 21 4 31 19 10 6 24 17 7 15 14 23 11 20 8 25 18 12 5 22 2 30	Gain TD 1 3t 2 3t 11 9t 4 13t 14 1 20 13t 13 2 3 9t 9 6 12 25t 26 7t 5 13t 23 3t 8 13t 22 20t 21 9t 18 23t 24 9t 16 13t 6 23t 10 13t 17 7t 7 34 19 20t 15 29t	TD Long 2 8 11 6 3 4 1 10 7 23 12 19 5 15 17 16 22 20 9 21 18 14 32 28 27	1t 4t 1t 4t 9t 17t 23t 9t 1t 4t 9t 17t 23t 17t 23t 23t 23t 23t 9t 23t	Int 1t 4 1t 6 8 12 23 26 10 1t 5 11 16 13 7 9 21 19 25 29 30 20 18 15 22	Points 1 2 3 4 5 6 7 8 9 10 11 12 13 14 15 16 17 18 19 20 21 22 23 24 25
Player, Team A. Smith, K.C. Brady, N.E. Brees, N.O. Cousins, Was. A. Rodgers, G.B. Carr, Oak. *Watson, Hou. Newton, Car. Wentz, Phi. Keenum, Min. Stafford, Det. Goff, LA-R Prescott, Dal. Winston, T.B. Taylor, Buf. Wilson, Sea. McCown, NY-J Manning, NY-G Siemian, Den. Ryan, Atl. Dalton, Cin. Rivers, LA-C Brissett, Ind. Palmer, Ariz	Att 15 3t 17 29t 19t 10 29t 11 12 8 16 23 9 18 2 28 24t 13t 5t 27 1	5 3 13t 26 4 30t 21 17 12 28 10t 16 9 18 23 10t 13t 1 27 22 15 7	Comp 1 5 3 10 8 6 22 4 21 13 14 25 18 24 19 20 2 7 16 12 11 29 26 28	3 1 16 21 4 31 19 10 6 24 17 7 15 14 23 11 20 8 25 18 12 5	Gain TD 1 3t 2 3t 11 9t 4 13t 14 1 20 13t 13 2 3 9t 9 6 12 25t 26 7t 5 13t 23 3t 23 3t 22 20t 21 9t 18 23t 24 9t 16 13t 6 23t 10 13t 17 7t 7 34 19 20t	TD Long 2 8 11 6 3 4 1 10 7 23 12 19 5 15 17 16 22 20 9 21 18 14 32 28	1t 4t 1t 4t 9t 7t 17t 23t 9t 1t 4t 9t 17t 23t 17t 23t 9t 17t 23t 23t 23t 23t 23t	Int 1t 4 1t 6 8 12 23 26 10 1t 5 11 16 13 7 9 21 19 25 29 30 20 18 15	Points 1 2 3 4 5 6 7 8 9 10 11 12 13 14 15 16 17 18 19 20 21 22 23 24
Player, Team A. Smith, K.C. Brady, N.E. Brees, N.O. Cousins, Was. A. Rodgers, G.B. Carr, Oak. *Watson, Hou. Newton, Car. Wentz, Phi. Keenum, Min. Stafford, Det. Goff, LA-R Prescott, Dal. Winston, T.B. Taylor, Buf. Wilson, Sea. McCown, NY-J Manning, NY-G Siemian, Den. Ryan, Atl. Dalton, Cin. Rivers, LA-C Brissett, Ind. Palmer, Ariz Mariota, Ten. Bortles, Jac.	Att 15 3t 17 29t 7 32 19t 10 29t 11 12 8 16 23 9 18 2 28 24t 13t 5t 27 1 31 24t	5 3 13t 26 4 30t 21 17 12 28 10t 16 9 18 23 10t 13t 27 22 15 7 29 2 32 30t	Comp 1 5 3 10 8 6 22 4 21 13 14 25 18 24 19 20 2 7 16 12 11 29 26 28 27 31	3 1 16 21 4 31 19 10 6 24 17 7 15 14 23 11 20 8 25 18 12 5 22 2 30 28	Gain TD 1 3t 2 3t 11 9t 4 13t 14 1 20 13t 13 2 3 9t 9 6 12 25t 26 7t 5 13t 23 3t 8 13t 22 20t 21 9t 18 23t 24 9t 16 13t 6 23t 10 13t 7 7t 7 34 19 20t 15 29t 28 13t	TD Long 2 8 11 6 3 4 1 10 7 23 12 19 5 15 17 16 22 20 9 21 18 14 32 28 27 13	1t 4t 1t 4t 9t 17t 23t 9t 17t 9t 17t 23t 17t 23t 23t 29t 17t 23t 27t 23t 27t 23t 27t 23t	Int 1t 4 1t 6 8 12 23 26 10 1t 5 11 16 13 7 9 21 19 25 29 30 20 18 15 22 24	Points 1 2 3 4 5 6 7 8 9 10 11 12 13 14 15 16 17 18 19 20 21 22 23 24 25 26
Player, Team A. Smith, K.C. Brady, N.E. Brees, N.O. Cousins, Was. A. Rodgers, G.B. Carr, Oak. *Watson, Hou. Newton, Car. Wentz, Phi. Keenum, Min. Stafford, Det. Goff, LA-R Prescott, Dal. Winston, T.B. Taylor, Buf. Wilson, Sea. McCown, NY-J Manning, NY-G Siemian, Den. Ryan, Atl. Dalton, Cin. Rivers, LA-C Brissett, Ind. Palmer, Ariz Mariota, Ten. Bortles, Jac. Glennon, Chi. Roethlisberger, Pit. Hoyer, S.F.	Att 15 3t 17 29t 10 29t 11 12 8 16 23 9 18 24t 13t 5t 27 1 31 24t 22 3t 5t	5 3 13t 26 4 30t 21 17 12 28 10t 16 9 18 23 10t 13t 27 22 15 7 29 2 32 30t 19 6 8	Comp 1 5 3 10 8 6 22 4 21 13 14 25 18 24 19 20 2 7 16 12 11 29 26 28 27 31 9 23 30	3 1 16 21 4 31 19 10 6 24 17 7 15 14 23 11 20 8 25 18 12 5 22 2 30 28 27 9 13	Gain TD 1 3t 2 3t 11 9t 4 13t 14 1 20 13t 13 2 3 9t 9 6 12 25t 26 7t 5 13t 23 3t 8 13t 22 20t 21 9t 18 23t 24 9t 16 13t 6 23t 10 13t 17 7t 7 34 19 20t 15 29t 28 13t 29 25t 26 20t 27 25t	TD Long 2 8 11 6 3 4 1 10 7 23 12 19 5 15 17 16 22 20 9 21 18 14 32 28 27 13 25 24 30	1t 4t 1t 4t 9t 17t 23t 9t 17t 9t 17t 23t 17t 23t 17t 23t 29t 23t 17t 23t 17t	Int 1t 4 1t 6 8 12 23 26 10 1t 5 11 16 13 7 9 21 19 25 29 30 20 18 15 22 24 27 28 14	Points 1 2 3 4 5 6 7 8 9 10 11 12 13 14 15 16 17 18 19 20 21 22 23 24 25 26 27 28 29
Player, Team A. Smith, K.C. Brady, N.E. Brees, N.O. Cousins, Was. A. Rodgers, G.B. Carr, Oak. *Watson, Hou. Newton, Car. Wentz, Phi. Keenum, Min. Stafford, Det. Goff, LA-R Prescott, Dal. Winston, T.B. Taylor, Buf. Wilson, Sea. McCown, NY-J Manning, NY-G Siemian, Den. Ryan, Atl. Dalton, Cin. Rivers, LA-C Brissett, Ind. Palmer, Ariz Mariota, Ten. Bortles, Jac. Glennon, Chi. Roethlisberger, Pit. Hoyer, S.F. Cutler, Mia.	Att 15 3t 17 t 7 29t 19t 10 29t 11 29 18 24 24 13t 27 1 31 t 26 26	5 3 13t 26 4 30t 21 17 12 28 10t 16 9 18 23 10t 13t 27 22 15 7 29 2 30 10t 10t 10t 10t 10t 10t 10t 10t 10t 10	Comp 1 5 3 10 8 6 22 4 21 13 14 25 18 24 19 20 2 7 16 12 11 29 26 28 27 31 9 23 30 17	3 1 16 21 4 31 19 10 6 24 17 7 15 14 23 11 20 8 25 18 12 5 22 2 30 28 27 9 9 13 28 29 29 20 20 20 20 20 20 20 20 20 20 20 20 20	Gain TD 1 3t 2 3t 11 9t 4 13t 14 1 20 13t 13 2 3 9t 9 6 12 25t 26 7t 5 13t 23 3t 8 13t 22 20t 21 9t 18 23t 24 9t 16 13t 6 23t 10 13t 17 7t 7 34 19 20t 15 29t 28 13t 29 25t 25 20t 27 25t 31 29t	TD Long 2 8 11 6 3 4 1 10 7 23 12 19 5 15 17 16 22 20 9 21 18 14 32 28 27 13 32 25 24 30 29	1t 4t 1t 4t 9t 7t 23t 9t 17t 9t 17t 23t 9t 17t 23t 23t 9t 23t 17t 23t 9t 23t 9t 23t 9t 23t 9t 23t	Int 1t 4 1t 6 8 12 23 26 10 1t 5 11 16 13 7 9 21 19 25 29 30 20 18 15 22 24 27 28 14 17	Points 1 2 3 4 5 6 7 8 9 10 11 12 13 14 15 16 17 18 19 20 21 22 23 24 25 26 27 28 29 30
Player, Team A. Smith, K.C. Brady, N.E. Brees, N.O. Cousins, Was. A. Rodgers, G.B. Carr, Oak. *Watson, Hou. Newton, Car. Wentz, Phi. Keenum, Min. Stafford, Det. Goff, LA-R Prescott, Dal. Winston, T.B. Taylor, Buf. Wilson, Sea. McCown, NY-J Manning, NY-G Siemian, Den. Ryan, Atl. Dalton, Cin. Rivers, LA-C Brissett, Ind. Palmer, Ariz Mariota, Ten. Bortles, Jac. Glennon, Chi. Roethlisberger, Pit. Hoyer, S.F.	Att 15 3t 17 29t 10 29t 11 12 8 16 23 9 18 24t 13t 5t 27 1 31 24t 22 3t 5t	5 3 13t 26 4 30t 21 17 12 28 10t 16 9 18 23 10t 13t 27 22 15 7 29 2 32 30t 19 6 8	Comp 1 5 3 10 8 6 22 4 21 13 14 25 18 24 19 20 2 7 16 12 11 29 26 28 27 31 9 23 30	3 1 16 21 4 31 19 10 6 24 17 7 15 14 23 11 20 8 25 18 12 5 22 2 30 28 27 9 13	Gain TD 1 3t 2 3t 11 9t 4 13t 14 1 20 13t 13 2 3 9t 9 6 12 25t 26 7t 5 13t 23 3t 8 13t 22 20t 21 9t 18 23t 24 9t 16 13t 6 23t 10 13t 17 7t 7 34 19 20t 15 29t 28 13t 29 25t 26 20t 27 25t	TD Long 2 8 11 6 3 4 1 10 7 23 12 19 5 15 17 16 22 20 9 21 18 14 32 28 27 13 25 24 30	1t 4t 1t 4t 9t 17t 23t 9t 17t 9t 17t 23t 17t 23t 17t 23t 29t 23t 17t 23t 17t	Int 1t 4 1t 6 8 12 23 26 10 1t 5 11 16 13 7 9 21 19 25 29 30 20 18 15 22 24 27 28 14	Points 1 2 3 4 5 6 7 8 9 10 11 12 13 14 15 16 17 18 19 20 21 22 23 24 25 26 27 28 29

NFT.	/ FOURTH-QUARTER PASSIN	JG T.EZ	DERS								
	Player, Team			Comp%	Yards	YPA	TD	TD%	Int	Int%	Rating
1)	Wilson, Sea.	45	30	66.7	365	8.11	5	11.1	0		128.5
2)	A. Smith, K.C.	38	26	68.4	369	9.71	3	7.9	0	0.0	125.9
3)	Brees, N.O.	43	37	86.0	371	8.63	3	7.0	0		125.9
4)	Hogan, Cle.	16	11	68.8	153	9.56	1	6.3	0		120.1
5)	A. Rodgers, G.B.	54	34	63.0	359	6.65	6	11.1	0		119.3
6)	Bortles, Jac.	19	14	73.7	167	8.79	1	5.3	0		117.7
7) 8)	Stafford, Det. Carr, Oak.	45 33	26 24	57.8 72.7	363 195	8.07 5.91	4 2	8.9 6.1	0		113.5 107.5
9)	Manning, NY-G	65	44		528	8.12	5	7.7	2		107.5
10)	Brady, N.E.	48	32	66.7	364	7.58	2	4.2	0		103.1
11)	Rivers, LA-C	68	42				_	5.9			98.8
12)	*Watson, Hou.	48	27	56.3	421	8.77	4	8.3	2	4.2	95.9
13)	Hoyer, S.F.	57	31	54.4	330	5.79	4	7.0	0	0.0	94.9
14)	Ryan, Atl.	39	23	59.0	340	8.72	3	7.7	2	5.1	
15)	Winston, T.B.	48	31	64.6	442	9.21	2	4.2	2	4.2	
16)	Cutler, Mia.	50	33	66.0	326	6.52	2	4.0	1	2.0	
17)	Mariota, Ten.	23	12	52.2	148	6.43	1	4.3	0	0.0	
18) 19)	Brissett, Ind. Glennon, Chi.	23 69	13 45	56.5 65.2	207 410	9.00 5.94	2	0.0	1	0.0	
20)	Palmer, Ariz	75	43	57.3	524	6.99	2	2.7	1	1.3	
21)	Cousins, Was.	26	16	61.5	189	7.27	1	3.8	1	3.8	
22)	Wentz, Phi.	48	29	60.4	278	5.79	1	2.1	1	2.1	
23)	Prescott, Dal.	57	31	54.4	417	7.32	3	5.3	3	5.3	73.5
24)	Keenum, Min.	35	20	57.1	189	5.40	0	0.0	0	0.0	72.2
25)	Taylor, Buf.	30	21	70.0	173	5.77	0	0.0	1	3.3	70.6
26)	McCown, NY-J	34	22	64.7	251	7.38	2	5.9	3	8.8	
27)	Goff, LA-R	39	19	48.7	319	8.18	1	2.6	2	5.1	
28)	Dalton, Cin.	36	20	55.6	205	5.69	0	0.0	1	2.8	
29) 30)	Roethlisberger, Pit. Flacco, Bal.	45 36	30 24	66.7 66.7	324 184	7.20 5.11	0	0.0	3 2	6.7 5.6	
31)	*Kizer, Cle.	57	26	45.6	284	4.98	2	3.5	3	5.3	
32)	Manuel, Oak.	23	12		123	5.35		0.0	1	4.3	
33)	Newton, Car.	26	16		165	6.35		0.0	2	7.7	
34)	Siemian, Den.	21	11		152	7.24	0	0.0	2	9.5	36.3
35)	Cassel, Ten.	13	6	46.2	48	3.69	0	0.0	2	15.4	16.3
NFL	/ THIRD-DOWN PASSING LE	EADERS	3								
	/ THIRD-DOWN PASSING LE		-	Comp%	Yards	YPA	TD	TD%	Int	Int%	Rating
			-	_			TD 6	TD% 11.5	Int 1		Rating 137.8
Rank 1) 2)	Player, Team Wentz, Phi. Brady, N.E.	Att 52 48	Comp 37 32	71.2 66.7	574 403	YPA 11.04 8.40		11.5 8.3		1.9	_
Rank 1) 2) 3)	Player, Team Wentz, Phi. Brady, N.E. A. Smith, K.C.	Att 52 48 39	Comp 37 32 30	71.2 66.7 76.9	574 403 332	YPA 11.04 8.40 8.51	6 4 2	11.5 8.3 5.1	1 0 0	1.9 0.0 0.0	137.8 120.4 118.8
Rank 1) 2) 3) 4)	Player, Team Wentz, Phi. Brady, N.E. A. Smith, K.C. Siemian, Den.	Att 52 48 39 40	Comp 37 32 30 27	71.2 66.7 76.9 67.5	574 403 332 322	YPA 11.04 8.40 8.51 8.05	6 4 2 4	11.5 8.3 5.1 10.0	1 0 0 1	1.9 0.0 0.0 2.5	137.8 120.4 118.8 114.8
Rank 1) 2) 3) 4) 5)	Player, Team Wentz, Phi. Brady, N.E. A. Smith, K.C. Siemian, Den. Brees, N.O.	Att 52 48 39 40 41	37 32 30 27 28	71.2 66.7 76.9 67.5 68.3	574 403 332 322 311	YPA 11.04 8.40 8.51 8.05 7.59	6 4 2 4 2	11.5 8.3 5.1 10.0 4.9	1 0 0 1 0	1.9 0.0 0.0 2.5 0.0	137.8 120.4 118.8 114.8 106.9
Rank 1) 2) 3) 4) 5)	Player, Team Wentz, Phi. Brady, N.E. A. Smith, K.C. Siemian, Den. Brees, N.O. Goff, LA-R	Att 52 48 39 40 41 49	Comp 37 32 30 27 28 32	71.2 66.7 76.9 67.5 68.3 65.3	574 403 332 322 311 361	YPA 11.04 8.40 8.51 8.05 7.59 7.37	6 4 2 4 2 4	11.5 8.3 5.1 10.0 4.9 8.2	1 0 0 1 0	1.9 0.0 0.0 2.5 0.0 2.0	137.8 120.4 118.8 114.8 106.9 105.9
Rank 1) 2) 3) 4) 5) 6)	Player, Team Wentz, Phi. Brady, N.E. A. Smith, K.C. Siemian, Den. Brees, N.O. Goff, LA-R A. Rodgers, G.B.	Att 52 48 39 40 41 49	Comp 37 32 30 27 28 32 24	71.2 66.7 76.9 67.5 68.3 65.3 55.8	574 403 332 322 311 361 348	YPA 11.04 8.40 8.51 8.05 7.59 7.37 8.09	6 4 2 4 2 4 4	11.5 8.3 5.1 10.0 4.9 8.2 9.3	1 0 0 1 0 1	1.9 0.0 0.0 2.5 0.0 2.0 2.3	137.8 120.4 118.8 114.8 106.9 105.9 103.6
Rank 1) 2) 3) 4) 5) 6) 7) 8)	Player, Team Wentz, Phi. Brady, N.E. A. Smith, K.C. Siemian, Den. Brees, N.O. Goff, LA-R A. Rodgers, G.B. Manning, NY-G	Att 52 48 39 40 41 49 43 50	Comp 37 32 30 27 28 32 24 35	71.2 66.7 76.9 67.5 68.3 65.3 55.8 70.0	574 403 332 322 311 361 348 328	YPA 11.04 8.40 8.51 8.05 7.59 7.37 8.09 6.56	6 4 2 4 2 4 4 2	11.5 8.3 5.1 10.0 4.9 8.2 9.3 4.0	1 0 0 1 0 1 1	1.9 0.0 0.0 2.5 0.0 2.0 2.3	137.8 120.4 118.8 114.8 106.9 105.9 103.6 101.1
Rank 1) 2) 3) 4) 5) 6)	Player, Team Wentz, Phi. Brady, N.E. A. Smith, K.C. Siemian, Den. Brees, N.O. Goff, LA-R A. Rodgers, G.B.	Att 52 48 39 40 41 49	Comp 37 32 30 27 28 32 24	71.2 66.7 76.9 67.5 68.3 65.3 55.8 70.0	574 403 332 322 311 361 348	YPA 11.04 8.40 8.51 8.05 7.59 7.37 8.09	6 4 2 4 2 4 4 2 2	11.5 8.3 5.1 10.0 4.9 8.2 9.3	1 0 0 1 0 1	1.9 0.0 0.0 2.5 0.0 2.0 2.3	137.8 120.4 118.8 114.8 106.9 105.9 103.6 101.1 100.8
Rank 1) 2) 3) 4) 5) 6) 7) 8)	Player, Team Wentz, Phi. Brady, N.E. A. Smith, K.C. Siemian, Den. Brees, N.O. Goff, LA-R A. Rodgers, G.B. Manning, NY-G Ryan, Atl.	Att 52 48 39 40 41 49 43 50 29	Comp 37 32 30 27 28 32 24 35 18	71.2 66.7 76.9 67.5 68.3 65.3 55.8 70.0	574 403 332 322 311 361 348 328 267	YPA 11.04 8.40 8.51 8.05 7.59 7.37 8.09 6.56 9.21	6 4 2 4 2 4 4 2 2 2 2	11.5 8.3 5.1 10.0 4.9 8.2 9.3 4.0 6.9	1 0 0 1 0 1 1 0 1	1.9 0.0 0.0 2.5 0.0 2.0 2.3 0.0 3.4	137.8 120.4 118.8 114.8 106.9 105.9 103.6 101.1 100.8 98.3
Rank 1) 2) 3) 4) 5) 6) 7) 8) 9) 10)	Player, Team Wentz, Phi. Brady, N.E. A. Smith, K.C. Siemian, Den. Brees, N.O. Goff, LA-R A. Rodgers, G.B. Manning, NY-G Ryan, Atl. *Watson, Hou.	Att 52 48 39 40 41 49 43 50 29	Comp 37 32 30 27 28 32 24 35 18	71.2 66.7 76.9 67.5 68.3 65.3 55.8 70.0 62.1 60.0	574 403 332 322 311 361 348 328 267 173	YPA 11.04 8.40 8.51 8.05 7.59 7.37 8.09 6.56 9.21 5.77	6 4 2 4 2 4 4 2 2 2 3	11.5 8.3 5.1 10.0 4.9 8.2 9.3 4.0 6.9 6.7	1 0 0 1 0 1 1 0 1	1.9 0.0 0.0 2.5 0.0 2.0 2.3 0.0 3.4 0.0	137.8 120.4 118.8 114.8 106.9 105.9 103.6 101.1 100.8 98.3 97.1
Rank 1) 2) 3) 4) 5) 6) 7) 8) 9) 10) 11)	Player, Team Wentz, Phi. Brady, N.E. A. Smith, K.C. Siemian, Den. Brees, N.O. Goff, LA-R A. Rodgers, G.B. Manning, NY-G Ryan, Atl. *Watson, Hou. Cousins, Was.	Att 52 48 39 40 41 49 43 50 29 30 41	Comp 37 32 30 27 28 32 24 35 18 18 24	71.2 66.7 76.9 67.5 68.3 65.3 55.8 70.0 62.1 60.0 58.5 58.5 61.1	574 403 332 322 311 361 348 328 267 173 315 326 267	YPA 11.04 8.40 8.51 8.05 7.59 7.37 8.09 6.56 9.21 5.77 7.68	6 4 2 4 4 2 2 2 3 3	11.5 8.3 5.1 10.0 4.9 8.2 9.3 4.0 6.9 6.7 7.3	1 0 0 1 0 1 1 0 1 0	1.9 0.0 0.0 2.5 0.0 2.3 0.0 3.4 0.0 2.4	137.8 120.4 118.8 114.8 106.9 105.9 103.6 101.1 100.8 98.3 97.1 95.3
Rank 1) 2) 3) 4) 5) 6) 7) 8) 9) 10) 11) 12) 13) 14)	Player, Team Wentz, Phi. Brady, N.E. A. Smith, K.C. Siemian, Den. Brees, N.O. Goff, LA-R A. Rodgers, G.B. Manning, NY-G Ryan, Atl. *Watson, Hou. Cousins, Was. Stafford, Det. Keenum, Min. Prescott, Dal.	Att 52 48 39 40 41 49 43 50 29 30 41 53 36 48	Comp 37 32 30 27 28 32 24 35 18 24 31 22 32	71.2 66.7 76.9 67.5 68.3 65.3 55.8 70.0 62.1 60.0 58.5 58.5 61.1 66.7	574 403 332 322 311 361 348 328 267 173 315 326 267 340	YPA 11.04 8.40 8.51 8.05 7.59 7.37 8.09 6.56 9.21 5.77 7.68 6.15 7.42 7.08	6 4 2 4 2 4 4 2 2 3 3 1 2	11.5 8.3 5.1 10.0 4.9 8.2 9.3 4.0 6.9 6.7 7.3 5.7 2.8 4.2	1 0 0 1 0 1 1 0 1 0 1 0	1.9 0.0 0.0 2.5 0.0 2.3 0.0 3.4 0.0 0.0 2.4	137.8 120.4 118.8 114.8 106.9 105.9 103.6 101.1 100.8 98.3 97.1 95.3 93.2 92.4
Rank 1) 2) 3) 4) 5) 6) 7) 8) 9) 10) 11) 12) 13) 14) 15)	Player, Team Wentz, Phi. Brady, N.E. A. Smith, K.C. Siemian, Den. Brees, N.O. Goff, LA-R A. Rodgers, G.B. Manning, NY-G Ryan, Atl. *Watson, Hou. Cousins, Was. Stafford, Det. Keenum, Min. Prescott, Dal. Taylor, Buf.	Att 52 48 39 40 41 49 43 50 29 30 41 53 36 48 45	Comp 37 32 30 27 28 32 24 35 18 18 24 31 22 32	71.2 66.7 76.9 67.5 68.3 65.3 55.8 70.0 62.1 60.0 58.5 58.5 61.1 66.7 66.7	574 403 332 322 311 361 348 328 267 173 315 326 267 340 275	YPA 11.04 8.40 8.51 8.05 7.59 7.37 8.09 6.56 9.21 5.77 7.68 6.15 7.42 7.08 6.11	6 4 2 4 4 2 2 2 3 3 1 2 3	11.5 8.3 5.1 10.0 4.9 8.2 9.3 4.0 6.9 6.7 7.3 5.7 2.8 4.2 6.7	1 0 0 1 0 1 0 1 0 1 0 0 1 0 0	1.9 0.0 0.0 2.5 0.0 2.3 0.0 3.4 0.0 2.4 0.0 0.0 2.1	137.8 120.4 118.8 114.8 106.9 105.9 103.6 101.1 100.8 98.3 97.1 95.3 93.2 92.4 86.8
Rank 1) 2) 3) 4) 5) 6) 7) 8) 9) 10) 11) 12) 13) 14) 15)	Player, Team Wentz, Phi. Brady, N.E. A. Smith, K.C. Siemian, Den. Brees, N.O. Goff, LA-R A. Rodgers, G.B. Manning, NY-G Ryan, Atl. *Watson, Hou. Cousins, Was. Stafford, Det. Keenum, Min. Prescott, Dal. Taylor, Buf. Glennon, Chi.	Att 52 48 39 40 41 49 43 50 29 30 41 53 36 48 45	Comp 37 32 30 27 28 32 24 35 18 24 31 22 32 30 29	71.2 66.7 76.9 67.5 68.3 65.3 55.8 70.0 62.1 60.0 58.5 58.5 61.1 66.7 70.7	574 403 332 311 361 348 328 267 173 315 326 267 340 275 291	YPA 11.04 8.40 8.51 7.59 7.37 8.09 6.56 9.21 5.77 7.68 6.15 7.42 7.08 6.11	6 4 2 4 2 4 2 2 3 3 1 2 3 2	11.5 8.3 5.1 10.0 4.9 8.2 9.3 4.0 6.9 6.7 7.3 5.7 2.8 4.2 6.7	1 0 0 1 0 1 0 1 0 1 0 0 1 0 1 0 0 1 0 0	1.9 0.0 0.0 2.5 0.0 2.3 0.0 3.4 0.0 2.4 0.0 0.0 4.4	137.8 120.4 118.8 114.8 106.9 105.9 103.6 101.1 100.8 98.3 97.1 95.3 93.2 92.4 86.8 86.5
Rank 1) 2) 3) 4) 5) 6) 7) 8) 9) 10) 11) 12) 13) 14) 15) 16) 17)	Player, Team Wentz, Phi. Brady, N.E. A. Smith, K.C. Siemian, Den. Brees, N.O. Goff, LA-R A. Rodgers, G.B. Manning, NY-G Ryan, Atl. *Watson, Hou. Cousins, Was. Stafford, Det. Keenum, Min. Prescott, Dal. Taylor, Buf. Glennon, Chi. McCown, NY-J	Att 52 48 39 40 41 43 50 29 30 41 53 36 48 45 41	Comp 37 32 30 27 28 32 24 35 18 28 24 35 29 30 29	71.2 66.7 76.9 67.5 68.3 65.3 55.8 70.0 62.1 60.0 58.5 58.5 61.1 66.7 70.7	574 403 332 322 311 361 348 328 267 173 315 326 267 340 275 291 405	YPA 11.04 8.40 8.51 8.05 7.59 7.37 8.09 6.56 9.21 5.77 7.68 6.15 7.42 7.08 6.11 7.10 8.62	6 4 2 4 2 4 4 2 2 2 3 3 1 2 2 2 2	11.5 8.3 5.1 10.0 4.9 8.2 9.3 4.0 6.9 6.7 7.3 5.7 2.8 4.2 6.7 4.9	1 0 0 1 0 1 0 1 0 1 0 0 1 2 2 3	1.9 0.0 0.0 2.5 0.0 2.3 0.0 3.4 0.0 2.4 0.0 0.0 2.1 4.4	137.8 120.4 118.8 114.8 106.9 105.9 103.6 101.1 100.8 98.3 97.1 95.3 93.2 92.4 86.8 86.5 85.9
Rank 1) 2) 3) 4) 5) 6) 7) 8) 9) 11) 12) 13) 14) 15) 16) 17) 18)	Player, Team Wentz, Phi. Brady, N.E. A. Smith, K.C. Siemian, Den. Brees, N.O. Goff, LA-R A. Rodgers, G.B. Manning, NY-G Ryan, Atl. *Watson, Hou. Cousins, Was. Stafford, Det. Keenum, Min. Prescott, Dal. Taylor, Buf. Glennon, Chi. McCown, NY-J Flacco, Bal.	Att 52 48 39 40 41 49 30 41 53 36 48 45 41 47 34	Comp 37 32 30 27 28 32 24 35 18 18 24 31 22 32 32 32 32 32	71.2 66.7 76.9 67.5 68.3 65.3 55.8 70.0 62.1 60.0 58.5 58.5 61.1 66.7 70.7 72.3 55.9	574 403 332 322 311 361 348 328 267 173 315 326 267 340 275 291 405	YPA 11.04 8.40 8.51 8.05 7.59 7.37 8.09 6.56 9.21 5.77 7.68 6.15 7.42 7.08 6.11 7.10 8.62 5.88	6 4 2 4 2 4 4 2 2 2 3 3 1 2 2 2 1	11.5 8.3 5.1 10.0 4.9 8.2 9.3 4.0 6.9 6.7 7.3 5.7 2.8 4.2 6.7 4.9	1 0 0 1 0 1 0 1 0 0 1 0 1 2 2 3 0	1.9 0.0 0.0 2.5 0.0 2.3 0.0 3.4 0.0 2.4 0.0 0.0 2.1 4.9 6.4	137.8 120.4 118.8 114.8 106.9 105.9 103.6 101.1 100.8 98.3 97.1 95.3 93.2 92.4 86.8 86.5 85.9 83.0
Rank 1) 2) 3) 4) 5) 6) 7) 8) 9) 11) 12) 13) 14) 15) 16) 17) 18)	Player, Team Wentz, Phi. Brady, N.E. A. Smith, K.C. Siemian, Den. Brees, N.O. Goff, LA-R A. Rodgers, G.B. Manning, NY-G Ryan, Atl. *Watson, Hou. Cousins, Was. Stafford, Det. Keenum, Min. Prescott, Dal. Taylor, Buf. Glennon, Chi. McCown, NY-J Flacco, Bal. Cutler, Mia.	Att 52 48 39 40 41 49 30 41 53 36 48 45 47 34	Comp 37 32 30 27 28 32 24 35 18 24 31 22 32 32 32 39 34 19	71.2 66.7 76.9 67.5 68.3 55.8 70.0 62.1 60.0 58.5 58.5 61.1 66.7 70.7 72.3 55.9 58.8	574 403 332 322 311 361 348 328 267 173 315 326 267 340 275 291 405 200 153	YPA 11.04 8.40 8.51 8.05 7.59 7.37 8.09 6.56 9.21 5.77 7.68 6.15 7.42 7.08 6.11 7.10 8.62 5.88 4.50	6 4 2 4 4 2 2 2 3 3 1 2 3 2 1 1	11.5 8.3 5.1 10.0 4.9 8.2 9.3 4.0 6.9 6.7 7.3 5.7 2.8 4.2 6.7 4.9 4.3 2.9	1 0 0 1 0 1 0 1 0 1 0 0 1 2 2 3 0 0	1.9 0.0 0.0 2.5 0.0 2.0 2.0 3.4 0.0 2.4 0.0 0.0 2.1 4.4 4.9 6.4 0.0	137.8 120.4 118.8 114.8 106.9 105.9 103.6 101.1 100.8 98.3 97.1 95.3 93.2 92.4 86.8 86.5 85.9 83.0 79.7
Rank 1) 2) 3) 4) 5) 6) 7) 8) 9) 10) 11) 12) 13) 14) 15) 16) 17) 18) 19) 20)	Player, Team Wentz, Phi. Brady, N.E. A. Smith, K.C. Siemian, Den. Brees, N.O. Goff, LA-R A. Rodgers, G.B. Manning, NY-G Ryan, Atl. *Watson, Hou. Cousins, Was. Stafford, Det. Keenum, Min. Prescott, Dal. Taylor, Buf. Glennon, Chi. McCown, NY-J Flacco, Bal. Cutler, Mia. Newton, Car.	Att 52 48 39 40 41 49 30 41 53 36 48 45 41 47 34 39	Comp 37 32 30 27 28 32 24 35 18 24 31 22 32 30 29 34 19 20 25	71.2 66.7 76.9 67.5 68.3 55.8 70.0 62.1 60.0 58.5 58.5 61.1 66.7 70.7 72.3 55.9 58.8 64.1	574 403 332 322 311 361 348 328 267 173 315 326 267 340 275 291 405 200 153 360	YPA 11.04 8.40 8.51 8.05 7.59 7.37 8.09 6.56 9.21 5.77 7.68 6.15 7.42 7.08 6.11 7.10 8.62 5.88 4.50 9.23	6 4 2 4 4 2 2 2 3 3 1 2 2 1 1 2 1 2 1 1 2 2 1 2 1	11.5 8.3 5.1 10.0 4.9 8.2 9.3 4.0 6.9 6.7 7.3 5.7 2.8 4.2 6.7 4.9 4.3 2.9 5.1	1 0 0 1 0 1 0 1 0 0 1 0 1 2 2 3 0	1.9 0.0 0.0 2.5 0.0 2.0 2.3 0.0 2.4 0.0 0.0 2.1 4.4 4.9 6.4 0.0 0.0 7.7	137.8 120.4 118.8 114.8 106.9 105.9 103.6 101.1 100.8 98.3 97.1 95.3 93.2 92.4 86.8 86.5 85.9 83.0 79.7 79.0
Rank 1) 2) 3) 4) 5) 6) 7) 8) 9) 11) 12) 13) 14) 15) 16) 17) 18)	Player, Team Wentz, Phi. Brady, N.E. A. Smith, K.C. Siemian, Den. Brees, N.O. Goff, LA-R A. Rodgers, G.B. Manning, NY-G Ryan, Atl. *Watson, Hou. Cousins, Was. Stafford, Det. Keenum, Min. Prescott, Dal. Taylor, Buf. Glennon, Chi. McCown, NY-J Flacco, Bal. Cutler, Mia.	Att 52 48 39 40 41 49 30 41 53 36 48 45 47 34	Comp 37 32 30 27 28 32 24 35 18 24 31 22 32 32 32 39 34 19	71.2 66.7 76.9 67.5 68.3 55.8 70.0 58.5 58.5 61.1 66.7 70.7 72.3 55.9 64.1 59.1	574 403 332 322 311 361 348 328 267 173 315 326 267 340 275 291 405 200 153	YPA 11.04 8.40 8.51 8.05 7.59 7.37 8.09 6.56 9.21 5.77 7.68 6.15 7.42 7.08 6.11 7.10 8.62 5.88 4.50	6 4 2 4 4 2 2 2 3 3 1 2 2 1 1 2 1 2 1 1 2 2 1 2 1	11.5 8.3 5.1 10.0 4.9 8.2 9.3 4.0 6.9 6.7 7.3 5.7 2.8 4.2 6.7 4.9 4.3 2.9	1 0 0 1 0 1 0 1 0 0 1 0 0 1 2 2 2 3 0 0 3	1.9 0.0 0.0 2.5 0.0 2.0 2.0 3.4 0.0 2.4 0.0 0.0 2.1 4.4 4.9 6.4 0.0	137.8 120.4 118.8 114.8 106.9 105.9 103.6 101.1 100.8 98.3 97.1 95.3 93.2 92.4 86.8 86.5 85.9 83.0 79.7
Rank 1) 2) 3) 4) 5) 6) 7) 8) 9) 10) 11) 12) 13) 14) 15) 17) 18) 19) 20) 21)	Player, Team Wentz, Phi. Brady, N.E. A. Smith, K.C. Siemian, Den. Brees, N.O. Goff, LA-R A. Rodgers, G.B. Manning, NY-G Ryan, Atl. *Watson, Hou. Cousins, Was. Stafford, Det. Keenum, Min. Prescott, Dal. Taylor, Buf. Glennon, Chi. McCown, NY-J Flacco, Bal. Cutler, Mia. Newton, Car. Brissett, Ind.	Att 52 48 39 40 41 49 43 50 29 30 41 53 36 48 45 41 47 34 34	Comp 37 32 30 27 28 32 24 35 18 24 31 22 30 29 34 19 20 25 26	71.2 66.7 76.9 67.5 68.3 55.8 70.0 58.5 58.5 61.1 66.7 70.7 72.3 55.9 64.1 59.1	574 403 332 322 311 361 348 328 267 173 315 326 267 340 275 291 405 200 153 360 303	YPA 11.04 8.40 8.51 8.05 7.59 7.37 8.09 6.56 9.21 5.77 7.68 6.15 7.42 7.08 6.11 7.10 8.62 5.88 4.50 9.23 6.89	6 4 2 4 2 4 4 2 2 2 3 3 1 2 2 1 1 1 2 1 1 1 2 1 1 1 1	11.5 8.3 5.1 10.0 4.9 8.2 9.3 4.0 6.9 6.7 7.3 5.7 2.8 4.2 6.7 4.9 4.3 2.9 5.1 2.3	1 0 0 1 1 0 0 1 1 0 0 0 1 1 0 0 1 2 2 3 3 0 0 0 0 0 0 0 0 0 0 0 0 0 0 0 0	1.9 0.0 0.0 2.5 0.0 2.3 0.0 2.4 0.0 2.4 4.9 6.4 0.0 0.0 7.7 2.3	137.8 120.4 118.8 114.8 106.9 105.9 103.6 101.1 100.8 98.3 97.1 95.3 93.2 92.4 86.8 86.5 85.9 83.0 79.7 79.0 78.1
Rank 1) 2) 3) 4) 5) 6) 7) 8) 9) 10) 11) 12) 13) 14) 15) 16) 17) 18) 19) 20) 21) 22)	Player, Team Wentz, Phi. Brady, N.E. A. Smith, K.C. Siemian, Den. Brees, N.O. Goff, LA-R A. Rodgers, G.B. Manning, NY-G Ryan, Atl. *Watson, Hou. Cousins, Was. Stafford, Det. Keenum, Min. Prescott, Dal. Taylor, Buf. Glennon, Chi. McCown, NY-J Flacco, Bal. Cutler, Mia. Newton, Car. Brissett, Ind. Winston, T.B.	Att 52 48 39 40 41 49 43 50 29 30 41 53 36 48 45 41 47 34 34 39	Comp 37 32 30 27 28 32 24 31 22 32 30 29 34 19 20 25 26	71.2 66.7 76.9 67.5 68.3 55.8 70.0 62.1 60.0 58.5 58.5 61.1 66.7 70.7 72.3 55.9 58.8 64.1 59.1	574 403 332 322 311 361 348 328 267 173 315 326 267 340 275 291 405 200 153 360 303 260	YPA 11.04 8.40 8.51 8.05 7.59 7.37 8.09 6.56 9.21 5.77 7.68 6.15 7.42 7.08 6.11 7.10 8.62 5.88 4.50 9.23 6.89 7.65	6 4 2 4 4 2 2 2 3 3 1 2 2 2 1 1 2 1 2 1 2 1 2 1 2	11.5 8.3 5.1 10.0 4.9 8.2 9.3 4.0 6.7 7.3 5.7 2.8 4.2 6.7 4.9 4.3 2.9 2.9 5.1 2.3 0.0	1 0 0 1 1 0 1 0 1 0 0 1 1 0 0 1 2 2 2 3 0 0 0 0 0 0 0 0 0 0 0 0 0 0 0 0	1.9 0.0 0.0 2.5 0.0 2.3 0.0 2.4 0.0 0.0 2.1 4.4 4.9 6.4 0.0 0.0 7.7 2.3 0.0	137.8 120.4 118.8 114.8 106.9 105.9 103.6 101.1 100.8 98.3 97.1 95.3 93.2 92.4 86.8 86.5 85.9 83.0 79.0 78.1 78.1
Rank 1) 2) 3) 4) 5) 6) 7) 8) 9) 10) 11) 12) 13) 14) 15) 16) 17) 18) 19) 20) 21) 22) 23)	Player, Team Wentz, Phi. Brady, N.E. A. Smith, K.C. Siemian, Den. Brees, N.O. Goff, LA-R A. Rodgers, G.B. Manning, NY-G Ryan, Atl. *Watson, Hou. Cousins, Was. Stafford, Det. Keenum, Min. Prescott, Dal. Taylor, Buf. Glennon, Chi. McCown, NY-J Flacco, Bal. Cutler, Mia. Newton, Car. Brissett, Ind. Winston, T.B. Wilson, Sea.	Att 52 48 39 40 41 49 43 50 29 30 41 53 648 45 41 47 34 34 35 5	Comp 37 32 30 27 28 32 24 35 18 18 24 31 22 32 30 29 34 19 20 25 26 18 31	71.2 66.7 76.9 67.5 68.3 55.8 70.0 62.1 60.0 58.5 58.5 61.1 66.7 70.7 72.3 55.9 58.4 159.1 59.1	574 403 332 322 311 361 348 326 267 340 275 291 405 200 153 360 303 260 303	YPA 11.04 8.40 8.51 8.05 7.59 7.37 8.09 6.56 9.21 5.77 7.68 6.15 7.42 7.08 6.11 7.10 8.62 5.88 4.50 9.23 6.89 7.65 5.51	6 4 2 4 4 2 2 2 3 3 1 2 2 2 1 1 2 1 2 1 2 1 2 1 2	11.5 8.3 5.1 10.0 4.9 8.2 9.3 4.0 6.7 7.3 5.7 2.8 4.2 6.7 4.9 4.3 2.9 2.9 5.1 2.3 0.0 3.6	1 0 0 1 1 0 1 0 1 0 0 1 2 2 2 3 0 0 0 0 1 1 0 0 0 0 0 0 0 0 0 0 0 0 0	1.9 0.0 0.0 2.5 0.0 2.3 0.0 2.4 0.0 0.0 2.1 4.4 4.9 6.4 0.0 0.0 7.7 2.3 0.0	137.8 120.4 118.8 114.8 106.9 105.9 103.6 101.1 100.8 98.3 97.1 95.3 93.2 92.4 86.8 86.5 85.9 83.0 79.7 79.0 78.1 78.1 76.6
Rank 1) 2) 3) 4) 5) 6) 7) 8) 9) 10) 11) 12) 13) 14) 15) 17) 18) 19) 20) 21) 22) 23) 24) 25)	Player, Team Wentz, Phi. Brady, N.E. A. Smith, K.C. Siemian, Den. Brees, N.O. Goff, LA-R A. Rodgers, G.B. Manning, NY-G Ryan, Atl. *Watson, Hou. Cousins, Was. Stafford, Det. Keenum, Min. Prescott, Dal. Taylor, Buf. Glennon, Chi. McCown, NY-J Flacco, Bal. Cutler, Mia. Newton, Car. Brissett, Ind. Winston, T.B. Wilson, Sea. Carr, Oak. Hoyer, S.F. Palmer, Ariz	Att 52 48 39 40 41 49 30 41 53 36 48 45 41 47 34 34 39 44 35 50 66	Comp 37 32 30 27 28 32 24 35 18 24 31 22 32 30 29 34 19 20 25 26 18 31 31 35 35 36 37 37 38 38 39 30 30 30 30 30 30 30 30 30 30	71.2 66.7 76.9 67.5 68.3 65.3 55.8 70.0 62.1 60.0 58.5 58.5 61.1 66.7 70.7 72.3 55.9 58.8 64.1 59.1 59.1 59.1 59.1 59.1 59.1 59.1 59	574 403 332 322 311 361 348 328 267 173 315 326 267 340 275 291 405 200 153 360 303 260 303 260 303 267 340 340 340 340 340 340 340 340 340 340	YPA 11.04 8.40 8.51 8.05 7.59 7.37 8.09 6.56 9.21 5.77 7.68 6.15 7.42 7.08 6.11 7.10 8.62 5.88 4.50 9.23 6.89 7.65 5.51 5.57	6 4 2 4 4 2 2 2 3 3 1 2 2 1 1 2 1 2 1 2 1 2 1 2 1	11.5 8.3 5.1 10.0 4.9 8.2 9.3 4.0 6.9 6.7 7.3 5.7 2.8 4.2 6.7 4.9 4.3 2.9 2.9 5.1 2.3 0.0 3.6 3.3 3.6 3.1	1 0 0 1 1 0 1 0 1 0 0 1 0 0 1 2 2 2 3 3 0 0 0 1 1 1 1 1 1 1 1 1 1 1 1 1 1 1	1.9 0.0 0.0 2.5 0.0 2.3 0.0 3.4 0.0 2.4 0.0 0.0 2.1 4.9 6.4 0.0 0.0 7.7 2.3 0.0 1.8 3.3 1.8	137.8 120.4 118.8 114.8 106.9 105.9 103.6 101.1 100.8 98.3 97.1 95.3 93.2 92.4 86.5 85.9 83.0 79.7 79.0 78.1 76.6 72.5 71.2 70.5
Rank 1) 2) 3) 4) 5) 6) 7) 8) 9) 10) 11) 12) 13) 15) 16) 17) 18) 20) 21) 22) 23) 24) 25) 27)	Player, Team Wentz, Phi. Brady, N.E. A. Smith, K.C. Siemian, Den. Brees, N.O. Goff, LA-R A. Rodgers, G.B. Manning, NY-G Ryan, Atl. *Watson, Hou. Cousins, Was. Stafford, Det. Keenum, Min. Prescott, Dal. Taylor, Buf. Glennon, Chi. McCown, NY-J Flacco, Bal. Cutler, Mia. Newton, Car. Brissett, Ind. Winston, T.B. Wilson, Sea. Carr, Oak. Hoyer, S.F. Palmer, Ariz Dalton, Cin.	Att 52 48 39 40 41 49 30 41 53 36 48 41 47 34 34 34 35 40 41 47 34 47 47 48 48 49 49 40 41 49 49 49 49 49 49 49 49 49 49 49 49 49	Comp 37 32 30 27 28 32 24 35 18 24 31 22 32 32 29 34 19 20 25 26 18 31 31 35 22	71.2 66.7 76.9 67.5 68.3 55.8 70.0 62.1 60.0 58.5 58.5 61.1 66.7 70.7 72.3 55.9 58.8 64.1 59.1 59.1 59.1 50.4 60.0 55.4	574 403 332 322 311 361 348 328 267 173 315 326 267 340 275 291 405 200 153 360 303 260 303 167 249 391 273	YPA 11.04 8.40 8.51 8.05 7.59 7.37 8.09 6.56 9.21 5.77 7.68 6.15 7.42 7.08 6.11 7.10 8.62 5.88 4.50 9.23 6.89 7.65 5.51 5.51 5.51 5.51 5.55 6.11 6.50	6 4 2 4 4 2 2 2 3 3 1 2 2 1 1 2 1 2 1 2 1 2 1 2 2 1 2 2 1 2	11.5 8.3 5.1 10.0 4.9 8.2 9.3 4.0 6.9 6.7 7.3 5.7 2.8 4.2 6.7 4.3 2.9 2.9 5.1 2.3 0.0 3.6 3.3 3.6 3.1 4.8	1 0 0 1 1 0 0 1 0 0 1 0 0 1 2 2 2 3 0 0 0 1 1 0 1 1 0 1 0 1 1 0 1 1 0 1 1 1 1 0 1	1.9 0.0 0.0 2.5 0.0 2.0 2.0 3.4 0.0 2.4 0.0 0.0 2.1 4.4 4.9 6.4 0.0 0.0 7.7 2.3 0.0 1.8 3.1 7.1	137.8 120.4 118.8 114.8 106.9 105.9 103.6 101.1 100.8 98.3 97.1 95.3 93.2 92.4 86.8 85.9 83.0 79.7 79.0 78.1 76.6 72.5 71.2 70.5 58.9
Rank 1) 2) 3) 4) 5) 6) 7) 8) 9) 10) 11) 12) 13) 14) 15) 17) 18) 19) 20) 21) 22) 23) 24) 25) 27) 28)	Player, Team Wentz, Phi. Brady, N.E. A. Smith, K.C. Siemian, Den. Brees, N.O. Goff, LA-R A. Rodgers, G.B. Manning, NY-G Ryan, Atl. *Watson, Hou. Cousins, Was. Stafford, Det. Keenum, Min. Prescott, Dal. Taylor, Buf. Glennon, Chi. McCown, NY-J Flacco, Bal. Cutler, Mia. Newton, Car. Brissett, Ind. Winston, T.B. Wilson, Sea. Carr, Oak. Hoyer, S.F. Palmer, Ariz Dalton, Cin. Mariota, Ten.	Att 52 48 39 40 41 49 30 41 53 36 48 45 47 34 34 34 34 35 64 42 36	Comp 37 32 30 27 28 32 24 35 18 24 31 22 30 29 34 19 20 25 26 18 31 31 31 32 32 32 32 32 32 32 33 34 35 36 37 38 38 38 38 38 38 38 38 38 38	71.2 66.7 76.9 67.5 68.3 55.8 70.0 62.1 60.0 58.5 58.5 61.1 66.7 70.7 72.3 55.9 58.8 64.1 59.1 59.1 59.1 50.0 50.0 50.0 50.0 50.0 50.0 50.0 50	574 403 332 322 311 361 348 328 267 173 315 326 267 340 275 291 405 200 153 360 303 260 303 167 249 391 273 219	YPA 11.04 8.40 8.51 8.05 7.59 7.37 8.09 6.56 9.21 5.77 7.68 6.15 7.42 7.08 6.11 7.10 8.62 5.88 4.50 9.23 6.89 7.65 5.51 5.57 4.45 6.11 6.50 6.08	6 4 2 4 4 2 2 2 3 3 1 2 2 1 1 2 1 2 1 2 1 2 1 2 1	11.5 8.3 5.1 10.0 4.9 8.2 9.3 4.0 6.9 6.7 7.3 5.7 2.8 4.2 6.7 4.9 2.9 5.1 2.3 0.0 3.6 3.3 3.6 3.1 4.8 0.0	1 0 0 1 1 0 0 1 1 0 0 0 1 1 0 0 0 1 2 2 2 3 3 0 0 0 0 1 1 1 0 0 1 1 1 0 0 1 1 1 1	1.9 0.0 0.0 2.5 0.0 2.0 2.0 3.4 0.0 2.4 0.0 0.0 2.1 4.4 4.9 6.4 0.0 0.0 7.7 2.3 0.0 1.8 3.3 1.8 3.1 7.1 2.8	137.8 120.4 118.8 114.8 106.9 105.9 103.6 101.1 100.8 98.3 97.1 95.3 93.2 92.4 86.5 85.9 83.0 79.7 79.0 78.1 76.6 72.5 71.2 70.5 58.9 57.5
Rank 1) 2) 3) 4) 5) 6) 7) 8) 9) 10) 11) 12) 13) 14) 15) 16) 17) 18) 19) 20) 21) 22) 23) 24) 25) 27) 28)	Player, Team Wentz, Phi. Brady, N.E. A. Smith, K.C. Siemian, Den. Brees, N.O. Goff, LA-R A. Rodgers, G.B. Manning, NY-G Ryan, Atl. *Watson, Hou. Cousins, Was. Stafford, Det. Keenum, Min. Prescott, Dal. Taylor, Buf. Glennon, Chi. McCown, NY-J Flacco, Bal. Cutler, Mia. Newton, Car. Brissett, Ind. Winston, T.B. Wilson, Sea. Carr, Oak. Hoyer, S.F. Palmer, Ariz Dalton, Cin. Mariota, Ten. Rivers, LA-C	Att 52 48 39 40 41 49 30 41 53 36 48 45 47 34 34 34 35 55 30 64 42 36 53	Comp 37 32 30 27 28 32 24 35 18 24 31 22 30 29 34 19 20 25 26 18 31 18 31 18 31 31 31 31 31 31 31 31 31 31	71.2 66.7 76.9 67.5 68.3 55.8 70.0 58.5 58.5 61.1 66.7 70.7 72.3 55.9 58.8 64.1 59.1 59.1 59.1 59.4 50.0 55.4 54.7 52.4 50.0 58.5	574 403 332 322 311 361 348 328 267 173 315 326 267 340 275 291 405 200 153 360 303 260 303 167 249 391 273 219	YPA 11.04 8.40 8.51 8.05 7.59 7.37 8.09 6.56 9.21 5.77 7.68 6.15 7.42 7.08 6.11 7.10 8.62 5.88 4.50 9.23 6.89 7.65 5.51 5.57 4.45 6.11 6.50 6.08 7.43	6 4 2 4 4 2 2 2 3 3 1 2 2 1 1 2 1 2 2 2 1 1 2 1 2	11.5 8.3 5.1 10.0 4.9 8.2 9.3 4.0 6.9 6.7 7.3 5.7 2.8 4.2 6.7 4.9 2.9 5.1 2.3 0.0 3.6 3.3 3.6 3.1 4.8 0.0 1.9	1 0 0 1 1 0 0 1 1 0 0 0 1 1 0 0 0 1 2 2 2 3 3 0 0 0 1 1 1 1 1 1 1 1 1 1 1 1 1 1 1	1.9 0.0 0.0 2.5 0.0 2.0 2.0 3.4 0.0 2.4 0.0 0.0 2.1 4.4 4.9 6.4 0.0 0.0 7.7 2.3 0.0 1.8 3.3 1.8 3.1 7.1 2.8 7.5	137.8 120.4 118.8 114.8 106.9 105.9 103.6 101.1 100.8 98.3 97.1 95.3 93.2 92.4 86.8 86.5 85.9 83.0 79.7 79.0 78.1 76.6 72.5 71.2 70.5 58.9 57.5
Rank 1) 2) 3) 4) 5) 6) 7) 8) 9) 10) 11) 12) 13) 14) 15) 16) 17) 20) 22) 23) 24) 25) 26) 27) 28) (29) 30)	Player, Team Wentz, Phi. Brady, N.E. A. Smith, K.C. Siemian, Den. Brees, N.O. Goff, LA-R A. Rodgers, G.B. Manning, NY-G Ryan, Atl. *Watson, Hou. Cousins, Was. Stafford, Det. Keenum, Min. Prescott, Dal. Taylor, Buf. Glennon, Chi. McCown, NY-J Flacco, Bal. Cutler, Mia. Newton, Car. Brissett, Ind. Winston, T.B. Wilson, Sea. Carr, Oak. Hoyer, S.F. Palmer, Ariz Dalton, Cin. Mariota, Ten. Rivers, LA-C Roethlisberger, Pit.	Att 52 48 39 40 41 49 30 41 53 36 48 45 41 34 34 34 35 55 36 42 36 42 36	Comp 37 32 30 27 28 32 24 35 18 24 31 22 30 29 34 19 20 25 26 18 31 18 31 22 32 30 29 34 32 32 32 32 33 34 35 36 37 38 38 38 38 38 38 38 38 38 38	71.2 66.7 76.9 67.5 68.3 55.8 70.0 58.5 58.5 61.1 66.7 70.7 72.3 55.9 58.8 64.1 59.1 52.9 56.4 60.0 55.4 55.4 50.0 55.4 50.0 58.5	574 403 332 322 311 361 348 328 267 173 315 326 267 340 275 291 405 200 153 360 303 260 303 167 249 391 273 219 394 259	YPA 11.04 8.40 8.51 8.05 7.59 7.37 8.09 6.56 9.21 5.77 7.68 6.15 7.42 7.08 6.11 7.10 8.62 5.88 4.50 9.23 6.89 7.65 5.51 5.57 4.45 6.11 6.508 7.43 5.08	6 4 2 4 4 2 2 2 3 3 1 2 2 1 1 2 1 2 2 2 2 1 3 2 1 3 2 1 2 2 1 2 2 1 2 2 2 1 2 2 2 2	11.5 8.3 5.1 10.0 4.9 8.2 9.3 4.0 6.9 6.7 7.3 5.7 2.8 4.2 6.7 4.9 4.3 2.9 5.1 2.3 0.0 3.6 3.3 3.6 3.1 4.0 0.0 1.0 1.0 1.0 1.0 1.0 1.0 1.0 1.0 1	1 0 0 1 1 0 0 1 1 0 0 0 1 1 0 0 0 1 2 2 2 3 3 0 0 1 1 1 1 1 1 1 2 1 1 1 1 1 1 1 1 1 1	1.9 0.0 0.0 2.5 0.0 2.0 2.3 0.0 2.4 0.0 0.0 2.1 4.4 4.9 6.4 4.9 6.0 0.0 7.7 2.3 0.0 1.8 3.3 1.8 3.1 7.5 7.8	137.8 120.4 118.8 114.8 106.9 105.9 103.6 101.1 100.8 98.3 97.1 95.3 93.2 92.4 86.8 86.5 85.9 83.0 79.7 79.0 78.1 76.6 72.5 71.2 70.5 58.9 57.5 56.6 55.9
Rank 1) 2) 3) 4) 5) 6) 7) 8) 9) 10) 11) 12) 13) 14) 15) 16) 17) 18) 19) 20) 21) 22) 23) 24) 25) 27) 28)	Player, Team Wentz, Phi. Brady, N.E. A. Smith, K.C. Siemian, Den. Brees, N.O. Goff, LA-R A. Rodgers, G.B. Manning, NY-G Ryan, Atl. *Watson, Hou. Cousins, Was. Stafford, Det. Keenum, Min. Prescott, Dal. Taylor, Buf. Glennon, Chi. McCown, NY-J Flacco, Bal. Cutler, Mia. Newton, Car. Brissett, Ind. Winston, T.B. Wilson, Sea. Carr, Oak. Hoyer, S.F. Palmer, Ariz Dalton, Cin. Mariota, Ten. Rivers, LA-C	Att 52 48 39 40 41 49 30 41 53 36 48 45 47 34 34 34 35 55 30 64 42 36 53	Comp 37 32 30 27 28 32 24 35 18 24 31 22 30 29 34 19 20 25 26 18 31 18 31 18 31 31 31 31 31 31 31 31 31 31	71.2 66.7 76.9 67.5 68.3 65.3 70.0 62.1 60.0 58.5 58.5 61.1 66.7 70.7 72.3 55.9 58.8 64.1 59.1 59.1 59.1 59.4 60.0 55.4 54.7 52.4 50.0 58.5 54.9 41.9	574 403 332 322 311 361 348 328 267 173 315 326 267 340 275 291 405 200 153 360 303 260 303 167 249 391 273 219	YPA 11.04 8.40 8.51 8.05 7.59 7.37 8.09 6.56 9.21 5.77 7.68 6.15 7.42 7.08 6.11 7.10 8.62 5.88 4.50 9.23 6.89 7.65 5.51 5.57 4.45 6.11 6.50 6.08 7.43	6 4 2 4 4 2 2 2 3 3 1 2 2 1 1 2 2 2 2 1 1 2 1 2 1	11.5 8.3 5.1 10.0 4.9 8.2 9.3 4.0 6.9 6.7 7.3 5.7 2.8 4.2 6.7 4.9 2.9 5.1 2.3 0.0 3.6 3.3 3.6 3.1 4.8 0.0 1.9	1 0 0 1 1 0 0 1 1 0 0 0 1 1 0 0 0 1 2 2 2 3 3 0 0 0 1 1 1 1 1 1 1 1 1 1 1 1 1 1 1	1.9 0.0 0.0 2.5 0.0 2.0 2.0 3.4 0.0 2.4 0.0 0.0 2.1 4.4 4.9 6.4 0.0 0.0 7.7 2.3 0.0 1.8 3.3 1.8 3.1 7.1 2.8 7.5	137.8 120.4 118.8 114.8 106.9 105.9 103.6 101.1 100.8 98.3 97.1 95.3 93.2 92.4 86.8 86.5 85.9 83.0 79.7 79.0 78.1 76.6 72.5 71.2 70.5 58.9 57.5

NFL / LEADING RUSHERS					
Rank Player, Team	Att	Yards	Avg	Long	TD
1) *K. Hunt, K.C.	97	609	_	69t	4
2) *Fournette, Jac.	109	466	4.3	90t	5
3) Gurley, LA-R	100	405	4.1	29	4
4) E. Elliott, Dal.	105	393	3.7	30	2
5) Bell, Pit.	102	371	3.6	21	3
6) *Cook, Min.	74	354	4.8	33	2
7) Hyde, S.F.	73	332	4.5	61	2
8) L. Miller, Hou.	83	331	4.0	19	1
9) C. Anderson, Den.	73	330	4.5	40	1
10) Howard, Chi.	82	328	4.0	19t	4
11) Blount, Phi.	56	323	5.8	68	1
12) Abdullah, Det.	76	288	3.8	34	1
13) Freeman, Atl.	70	285	4.1	18	5
14) McCoy, Buf.	87	279	3.2	27	0
15t) Gordon, LA-C	74	273	3.7	21	2
15t) Murray, Ten.	56	273	4.9	75t	1
17t) Ajayi, Mia.	76	261	3.4	20	0
17t) Collins, Bal.	37	261	7.1	50	0
19) Stewart, Car.	77	251		17	0
20) Gillislee, N.E.	69	246		16	4
21) Powell, NY-J	51		4.7	75t	
22) Gore, Ind.	75		3.2		2
23) Allen, Bal.	66	232		37	1
24) *Carson, Sea.	49		4.2		0
25t) *Cohen, Chi.	36		5.4	46	0
25t) Crowell, Cle.	62	194		17	0
25t) Lynch, Oak.	57		3.4		2
28t) Henry, Ten.	43	187			1
28t) *Mixon, Cin.	67	187			1
30) T. Coleman, Atl.	29		6.2		0
31) *Watson, Hou. (QB)	22		8.1		2
32) *McGuire, NY-J	34	176			1
33) Charles, Den.	33	175		19	1
34) *A. Jones, G.B.	32		5.4	22	2
35) Ingram, N.O.	42 43	167	4.0	28 36	0 1
36) Rodgers, T.B. 37) Ivory, Jac.	38	159			
37) Ivory, Jac. 38) Wilson, Sea. (QB)	30	154		29	0 1
39) Montgomery, G.B.	46	154		11	2
40) *Foreman, Hou.	38	148			0
41) *Perine, Was.	46	143		12	0
42) C. Thompson, Was.	20	143		61t	2
43) West, Bal.	39	138			2
44) Tolbert, Buf.	37	135		16	1
45) Kelley, Was.	29	131		21	0
46) Richard, Oak.	24	128		52t	1
47t) *Kizer, Cle. (QB)	28		4.5	18	2
47t) Prescott, Dal. (QB)	16		7.9		2
49) Darkwa, NY-G	21	122		23t	
50t) McKinnon, Min.	26		4.7		1
50t) Taylor, Buf. (QB)	32	121		14	
,, ,,	7-	_			-

WEEK 5 / THROUGH MONDAY, OCTOBER 9, 2017

NFL	/ LEADERS IN RECEPTIONS					
Rank	Player, Team	Rec	Yards	Avg	Long	TD
1)	Brown, Pit.	40	545	13.6	50	1
2)	Hopkins, Hou.	35	363	10.4	34t	5
3t)	Green, Cin.	32	504	15.8	77t	3
3t)		32	387	12.1	53	2
	Fitzgerald, Ariz	32	327	10.2	37	2
6)	Landry, Mia.	30	210	7.0	18	1
7t)	Thielen, Min.	29	392	13.5	45	0
	Kelce, K.C. (TE)	29	353	12.2	44	2
7t)	Tate, Det.	29		9.2	22	1
	White, N.E. (RB)	29	230		26	0
	Allen, LA-C	28			50	1
	Garcon, S.F.	28	379	13.5	59	0
11t)	Ellington, Ariz (RB)	28	257	9.2	24	0
14t)	Baldwin, Sea.	27	284	10.5	36	1
	*McCaffrey, Car. (RB)	27		8.8	37	1
	Witten, Dal. (TE)	27		8.5		
	McCoy, Buf. (RB)	27		7.0	21	0
	Bell, Pit. (RB)	27			18	0
	Hill, K.C.	25		14.2		2
	Thomas, N.O.	25		12.4		2
	Beckham, NY-G	25			48t	
	*Cohen, Chi. (RB)	25	144	5.8	19t	
	Hilton, Ind.	24		19.4		1
	M. Evans, T.B.	24		11.5		2
	Funchess, Car.	24		11.2		
	Diggs, Min.	23		17.2		
	Hogan, N.E.	23		12.5		
	D. Adams, G.B.	23		12.4		4
	D. Johnson, Cle. (RB)	23		11.7		1
	Amendola, N.E.	23		11.6	27	1
	Cobb, G.B.	23		9.5	29	
	Shepard, NY-G	22		12.0		
	Gurley, LA-R (RB)	22		11.0	53t	
	Kearse, NY-J	22		10.0		
		21		12.6	36	3
	Bryant, Dal. Walker, Ten. (TE)	21		11.6	23	0
	Graham, Sea. (TE)	21		8.5		
	Gronkowski, N.E. (TE)	20			53t	2
	Matthews, Ten.	20		14.2		
		20		12.9		2
	C. Clay, Buf. (TE)	20		12.3	24	2
	Jeffery, Phi.					
	Bennett, G.B. (TE)	20 20		9.7 9.5	33 29	0 2
	Sanders, Den.	20		7.4		
	*Kamara, N.O. (RB)					1
	Allen, Bal. (RB)	20		4.9		1
	Ju. Jones, Atl.	19		15.5	34	0
	Crabtree, Oak.	19			41t	
	Parker, Mia.	19		12.4		1
	Nelson, G.B.	19		12.1	58 31	6
	*Engram, NY-G (TE)	19				
	J. Cook, Oak. (TE)	19		10.3		1
	Williams, Dal.	19	180		23	0
	Gordon, LA-C (RB)	19		8.2		3
46t)	Vereen, NY-G (RB)	19	134	7.1	20	0

NFL .	/ RECEIVING YARDAGE LEADERS					
Rank	Player, Team	Yards		_	_	TD
1)	Brown, Pit.	545		13.6	50	1
2)	Green, Cin.	504		15.8	77t	3
3)	Hilton, Ind.	466	_	19.4	63	1
4)	Allen, LA-C	401		14.3		1
5)	Diggs, Min.	395		17.2		4
6)	Thielen, Min.	392		13.5	45	0
7)	Ertz, Phi. (TE)	387		12.1	53	2
8t)	Cooks, N.E.	379		21.1	54	2
8t)	Garcon, S.F.	379		13.5		0
10)	Hopkins, Hou.	363	35	10.4	34t	5
11)	Hill, K.C.	356		14.2		2
12)		353		12.2		2
13)	Fitzgerald, Ariz	327		10.2		2
14)		318	20	15.9		2
15)	•	310		12.4	33	2
16)	Beckham, NY-G	302	25	12.1	48t	3
17)	· · · · · · · · · · · · · · · · · · ·	295		15.5	34	0
18)	Hogan, N.E.	288		12.5		
19)	D. Adams, G.B.	285	23	12.4	41	4
	Baldwin, Sea.	284		10.5		1
20t)	Matthews, Ten.	284	20	14.2	55t	1
22)	Nelson, Ariz	277		16.3	45t	
23)	M. Evans, T.B.	276	24	11.5	31	2
24)	Benjamin, Car.	272		16.0	43	1
25)		271		24.6	64	0
26)		270		11.7	41t	1
27)		269		11.2	24	3
	Amendola, N.E.	267		11.6	27	1
	Tate, Det.	267		9.2	22	1
30)	9 ,	266		16.6	72t	3
31)	- ,	264		12.6	36	3
	Shepard, NY-G	263		12.0	77t	1
33)		260		15.3		
	C. Clay, Buf. (TE)	258		12.9		2
35)	9 , , , ,	257		9.2	24	0
	Crabtree, Oak.	252 252		13.3	41t 31	4
	Woods, LA-R	249		14.8 17.8	41	0 1
38) 39)	Jackson, T.B. De. Thomas, Den.	249		13.7	29	0
40)		247		12.3	24	2
	Jeffery, Phi. Ja. Brown, Ariz	246		14.4		1
	Walker, Ten. (TE)	244		11.6		0
43)		244		17.4	51	0
44)		243		11.0		
45)	*McCaffrey, Car. (RB)	237		8.8	37	1
46)	Parker, Mia.	236		12.4		1
	C. Thompson, Was. (RB)	235		16.8		2
	*Kupp, LA-R	230		13.5		2
	Nelson, G.B.	230		12.1	20 58	6
	White, N.E. (RB)	230		7.9	26	0
10C)	WILLCO, IN.E. (KD)	230	23	1.9	20	U

WEEK 5 / THROUGH MONDAY, OCTOBER 9, 2017

NFL / THIRD-DOW		DERS				
Rank Player, Te	am	Rec	Yards	Avg L	ong I	'D
1) Allen, LA-	C	14	235	16.8	50	0
2t) Brown, Pit	•	11	107	9.7	18	0
2t) McCoy, Buf	. (RB)	11	96	8.7	18	0
4t) Ertz, Phi.	(TE)	10	111	11.1	23	2
4t) Tate, Det.		10	98	9.8	19	0
4t) Landry, Mi		10	46	4.6	12	1
7t) Agholor, P	hi.	9	212	23.6	72t	2
7t) Gronkowski	, N.E. (TE)	9	140	15.6	53t	2
7t) Thielen, M	lin.	9	118	13.1	27	0
7t) Fitzgerald	, Ariz	9	101	11.2	33	0
11t) Hilton, In	d.	8	143	17.9	61t	1
11t) Diggs, Min		8	115	14.4	59t	2
11t) D. Johnson	, Cle. (RB)	8	115	14.4	34	0
11t) Amendola,	N.E.	8	109	13.6	27	0
11t) Kelce, K.C	!. (TE)	8	105	13.1	32	0
11t) Lockett, S	ea.	8	103	12.9	41	0
11t) Hill, K.C.		8	100	12.5	38	0
11t) Jeffery, P	hi.	8	98	12.3	16	0
11t) Thomas, N.	0.	8	86	10.8	16	0
11t) Hogan, N.E	l.	8	75	9.4	26	2
11t) Funchess,	Car.	8	68	8.5	15	1
22t) C. Thompso	n, Was. (RB)	7	138	19.7	74	1
22t) De. Thomas		7	134	19.1	29	0
22t) Ja. Brown,	Ariz	7	104	14.9	25t	1
22t) Kearse, NY	_J	7	104	14.9	34t	2
22t) Gurley, LA	-R (RB)	7	92	13.1	28	1
22t) E. Elliott	, Dal. (RB)	7	85	12.1	31	1
22t) Ellington,	Ariz (RB)	7	71	10.1	22	0
22t) *Engram, N		7	71	10.1	17	0
22t) Kerley, NY	-J	7	70	10.0	18	0
22t) *Taylor, S		7	62	8.9	18	1
22t) Graham, Se	a. (TE)	7	43	6.1	14	0
22t) McKinnon,		7	37	5.3	10	0
34t) Benjamin,		6	125	20.8	43	0
34t) Green, Cin		6	119		47	2
34t) Matthews,		6	90	15.0	24	0
34t) Rudolph, M		6	80	13.3	27	1
34t) Nelson, G.		6	78	13.0	32t	3
34t) Brate, T.E		6	76	12.7	26	0
34t) Watkins, I		6	69	11.5	28	2
34t) Wright, Ch		6	65	10.8	16	1
34t) Beckham, N		6	62	10.3	16	0
34t) Williams,		6	59	9.8	23	0
34t) Walker, Te		6	56	9.3	19	0
34t) *Cohen, Ch		6	53	8.8	14	0
34t) C. Anderso		6	49	8.2	16t	1
34t) Crowder, W		6	44	7.3	21	0
34t) Beasley, D		6	40	6.7	12	0
34t) Witten, Da		6	38	6.3	9	0
34t) White, N.E		6	35	5.8	12	0
34t) Hyde, S.F.		6	32	5.3	9	0
34t) *Kamara, N	.O. (KB)	6	16	2.7	12t	1

WEEK 5 / THROUGH MONDAY, OCTOBER 9, 2017

NFL	/ LEADING SCORERS, NONKICKER	S					
Rank	Player, Team	TD	Rush	Rec	Ret	X2	Pts
1)	Gurley, LA-R (RB)	7	4	3	0	0	42
2t)	*Fournette, Jac. (RB)	6	5	1	0	0	36
2t)	*K. Hunt, K.C. (RB)	6	4	2	0	0	36
2t)	Nelson, G.B. (WR)	6	0	6	0	0	36
5t)	Freeman, Atl. (RB)	5	5	0	0	0	30
5t)	Gordon, LA-C (RB)	5	2	3	0	0	30
5t)	Hogan, N.E. (WR)	5	0	5	0	0	30
5t)	Hopkins, Hou. (WR)	5	0	5	0	0	30
9t)	D. Adams, G.B. (WR)	4	0	4	0	0	24
9t)	Crabtree, Oak. (WR)	4	0	4	0	0	24
9t)	Diggs, Min. (WR)	4	0	4	0	0	24
9t)	W. Fuller, Hou. (WR)	4	0	4	0	0	24
9t)	Gillislee, N.E. (RB)	4	4	0	0	0	24
9t)	Howard, Chi. (RB)	4	4	0	0	0	24
9t)	C. Thompson, Was. (RB)	4	2	2	0	0	24
16t)	Agholor, Phi. (WR)	3	0	3	0	0	18
16t)	Beckham, NY-G (WR)	3	0	3	0	0	18
16t)	Bell, Pit. (RB)	3	3	0	0	0	18
16t)	Brate, T.B. (TE)	3	0	3	0	0	18
16t)	Brissett, Ind. (QB)	3	3	0	0	0	18
16t)	Bryant, Dal. (WR)	3	0	3	0	0	18
16t)	E. Elliott, Dal. (RB)	3	2	1	0	0	18
16t)	Funchess, Car. (WR)	3	0	3	0	0	18
16t)	Green, Cin. (WR)	3	0	3	0	0	18
16t)	Hill, K.C. (WR)	3	0	2	1	0	18
16t)	D. Johnson, Cle. (RB)	3	2	1	0	0	18
16t)	Kearse, NY-J (WR)	3	0	3	0	0	18
16t)	Lewis, Jac. (TE)	3	0	3	0	0	18
16t)	Mariota, Ten. (QB)	3	3	0	0	0	18
16t)	Montgomery, G.B. (RB)	3	2	1	0	0	18
16t)	*Njoku, Cle. (TE)	3	0	3	0	0	18
16t)	West, K.C. (RB)	3	1	2	0	0	18
	Cooks, N.E. (WR)	2	0	2	0	1	14
33t)	Jeffery, Phi. (WR)	2	0	2	0	1	14
	*Watson, Hou. (QB)	2	2	0	0	1	14

NFL ,	/ LEADING SCORERS, KICKERS					
Rank	Player, Team	PAT	FG	Pct	Long	Pts
1)		15/15	15/16	.938	50	60
2)	Gostkowski, N.E.	14/15	12/12	1.000		50
3)	Gould, S.F.	5/6	14/14	1.000	49	47
4)	Gano, Car.	9/10	12/13	.923	48	45
5)	Succop, Ten.	11/11	11/12	.917	52	44
6)	Myers, Jac.	13/15	10/12	.833	47	43
7t)	*Elliott, CinPhi.	11/11	10/12	.833	61	41
7t)	Hauschka, Buf.	8/8	11/12	.917	56	41
9)	Fairbairn, Hou.	13/14	9/9	1.000	50	40
10t)	Boswell, Pit.	9/9	10/12	.833	49	39
10t)	Lutz, N.O.	9/9	10/13	.769	50	39
12t)	Bryant, Atl.	11/11	9/9	1.000	53	38
12t)	Catanzaro, NY-J	8/8	10/12	.833	57	38
14)	Prater, Det.	10/10	9/10	.900	58	37
15t)	Tavecchio, Oak.	12/12	8/8	1.000	52	36
15t)	Walsh, Sea.	9/10	9/10	.900	49	36
17t)	Bailey, Dal.	14/14	7/ 7		56	35
17t)	Vinatieri, Ind.	8/9	9/10	.900	52	35
19t)	Dawson, Ariz	6/6	9/13	.692	50	33
19t)	Forbath, Min.		8/9			33
21)	McManus, Den.		7/10			32
22)	Hopkins, Was.	10/10		.778		31
23t)	Bullock, Cin.	9/9		.875		30
23t)	Tucker, Bal.	9/9	7/9	.778	44	30
25t)	*Butker, CarK.C.	5/5	8/9	.889	49	29
25t)	Crosby, G.B.	14/16	5/5	1.000	40	29
27)	Folk, T.B.	7/9	6/11	.545	50	25
28)	Santos, K.C.	12/12	3/ 3	1.000	39	21
29)	Rosas, NY-G	8/8	4/5	.800	41	20
30)	*Koo, LA-C	9/9	3/6	.500	41	18
31)	Parkey, Mia.	2/4	5/5	1.000	54	17
32)	*Gonzalez, Cle.	9/9	2/ 5	.400	38	15
33)	Barth, Chi.	8/8	2/ 4	.500	54	14
	Sturgis, Phi.	1/ 2		1.000		
35)	Novak, LA-C	3/3	2/ 2	1.000	31	9

NFL / TOUCHBACKS ON KICKOFFS

Rank	Player, Team	TB
	Zuerlein, LA-R	25
	Myers, Jac.	24
	Gano, Car.	23
	Pinion, S.F.	21
5t)	Fairbairn, Hou.	20
	Tavecchio, Oak.	20
7)	Crosby, G.B.	19
8)	Bosher, Atl.	18
9)	Bailey, Dal.	17
10t)	Catanzaro, NY-J	16
10t)	McManus, Den.	16
10t)	Succop, Ten.	16
13t)	Boswell, Pit.	15
13t)	*Sanchez, Ind.	15
13t)	Tucker, Bal.	15
16t)	*Butker, CarK.C.	14
16t)	*Elliott, CinPhi.	14
16t)	Gostkowski, N.E.	14
16t)	Hopkins, Was.	14
20t)	Bullock, Cin.	13
20t)	Folk, T.B.	13
20t)	Forbath, Min.	13
23t)	Hauschka, Buf.	12
23t)	Locke, Det.	12
23t)	Lutz, N.O.	12
26t)	Barth, Chi.	11
26t)	Dawson, Ariz	11
	Walsh, Sea.	11
	*Gonzalez, Cle.	10
	Santos, K.C.	10
	*Koo, LA-C	8
	Rosas, NY-G	8
	Parkey, Mia.	5
	Prater, Det.	4
	Sturgis, Phi.	2
36)	Novak, LA-C	1

WEEK 5 / THROUGH MONDAY, OCTOBER 9, 2017

NFL / MOST YARDS FROM SCRIMMAGE								
		Total		Rus	shing	3	Rece	eiving
Rank Player, Team	Yards	Att+Rec	Avg	Yards	Att	Avg	Yards	Rec Avg
1) *K. Hunt, K.C. (RB)	775	113	6.9	609	97	6.3	166	16 10.4
2) Gurley, LA-R (RB)	646	122	5.3	405	100	4.1	241	22 11.0
3) *Fournette, Jac. (RB)	594	122	4.9	466	109	4.3	128	13 9.8
4) Brown, Pit. (WR)	545	40	13.6	0	0		545	40 13.6
5) E. Elliott, Dal. (RB)	527	122	4.3	393	105	3.7	134	17 7.9
6) Bell, Pit. (RB)	515	129	4.0	371	102	3.6	144	27 5.3
7) Green, Cin. (WR)	504	32	15.8	0	0		504	32 15.8
8) McCoy, Buf. (RB)	468	114	4.1	279	87	3.2	189	27 7.0
9t) Hilton, Ind. (WR)	466		19.4	0	0		466	24 19.4
9t) L. Miller, Hou. (RB)	466	95	4.9	331	83	4.0	135	12 11.3
11) *Cook, Min. (RB)	444		5.2	354	74	4.8	90	11 8.2
Gordon, LA-C (RB)	428					3.7	155	
13) Hyde, S.F. (RB)	427	91	4.7	332	73	4.5	95	18 5.3
14) Thielen, Min. (WR)	403		13.4	11	_	11.0	392	29 13.5
(15) Allen, LA-C (WR)	401		14.3	_			401	28 14.3
16) C. Anderson, Den. (RB)	397	83	4.8	330	73	4.5	67	10 6.7
17) Diggs, Min. (WR)	393		15.7	-2		-1.0	395	23 17.2
18) Cooks, N.E. (WR)	389		18.5	10	3	3.3	379	18 21.1
19) Ertz, Phi. (TE)	387		12.1	0	0		387	32 12.1
20) Hill, K.C. (WR)	380		12.3	24	6	4.0	356	25 14.2
21) Garcon, S.F. (WR)	379		13.5	0	0	4 0	379	28 13.5
22) Howard, Chi. (RB)	378	92	4.1	328	82	4.0	50	10 5.0
23) C. Thompson, Was. (RB)	377		11.1	142	20	7.1	235	14 16.8
24) Hopkins, Hou. (WR)	363		10.4	0 7	0		363	35 10.4
25) Kelce, K.C. (TE) 26) Abdullah, Det. (RB)	360 356	86	11.6 4.1	288	76	3.5	353 68	29 12.2 10 6.8
26) Abdullah, Det. (RB) 27) Freeman, Atl. (RB)	355	79	4.5	285	70	4.1	70	9 7.8
28) D. Johnson, Cle. (RB)	347	39	8.9	77	16	4.8	270	23 11.7
29) Blount, Phi. (RB)	344	59	5.8	323	56	5.8	21	3 7.0
30) *Cohen, Chi. (RB)	338	61	5.5	194	36	5.4	144	25 5.8
31) T. Coleman, Atl. (RB)	334	42	8.0	181	29	6.2	153	13 11.8
32) *McCaffrey, Car. (RB)	333	61	5.5	96	34	2.8	237	27 8.8
33) Allen, Bal. (RB)	329	86	3.8	232	66	3.5	97	20 4.9
34) Fitzgerald, Ariz (WR)	327		10.2	0	0		327	32 10.2
35) Gore, Ind. (RB)	321	83	3.9	239	75	3.2	82	8 10.3
36) Gronkowski, N.E. (TE)	318		15.9	0	0		318	20 15.9
37t) Murray, Ten. (RB)	312	66	4.7	273	56	4.9	39	10 3.9
37t) Powell, NY-J (RB)	312	64	4.9	240	51	4.7	72	13 5.5
39t) Beckham, NY-G (WR)	310	26	11.9	8	1	8.0	302	25 12.1
39t) Thomas, N.O. (WR)	310	25	12.4	0	0		310	25 12.4
41t) Ellington, Ariz (RB)	306	41	7.5	49	13	3.8	257	28 9.2
41t) White, N.E. (RB)	306	49	6.2	76	20	3.8	230	29 7.9
43) Hogan, N.E. (WR)	305	26	11.7	17	3	5.7	288	23 12.5
44t) Ingram, N.O. (RB)	295	57	5.2	170	42	4.0	125	15 8.3
44t) Ju. Jones, Atl. (WR)	295	19	15.5	0	0		295	19 15.5
44t) Stewart, Car. (RB)	295	83	3.6	251	77	3.3	44	6 7.3
47) Nelson, Ariz (WR)	291	18	16.2	14	1	14.0	277	17 16.3
48) D. Adams, G.B. (WR)	285	23	12.4	0	0		285	23 12.4
49) Ajayi, Mia. (RB)	284	83	3.4	261	76	3.4	23	7 3.3
50t) Baldwin, Sea. (WR)	281		10.0	-3		-3.0	284	27 10.5
50t) Matthews, Ten. (WR)	281		13.4	-3		-3.0	284	20 14.2
50t) Montgomery, G.B. (RB)	281	64	4.4	152	46	3.3	129	18 7.2

Rank Player, Team 1) Gurley, LA-R (RB) 2) Bell, Pit. (RB) 3) *K. Hunt, K.C. (RB) 4) E. Elliott, Dal. (RB) 5) *Fournette, Jac. (RB) 6) Brown, Pit. (WR) 6) Gordon, LA-C (RB) 9) McCoy, Buf. (RB) 10t) Allen, LA-C (WR) 10t) Allen, LA-C (WR) 10t) Hopkins, Hou. (WR) 10t) L. Miller, Hou. (RB) 11t) Ertz, Phi. (TE) 14t) Green, Cin. (WR) 15t) Garcon, S.F. (WR) 16t) Garcon, S.F. (WR) 17t) R8 18t) Kelce, K.C. (TE) 18t) Thomas, N.O. (WR) 19t) C. Anderson, Den. (RB) 21t) *Cook, Min. (RB) 21t) *McCaffrey, Car. (RB) 21t) *McCaffrey, Car. (RB) 21t) *McCaffrey, Car. (RB) 21t) *McCaffrey, Car. (RB) 21t) *McCaffrey, Car. (RB) 21t) *McCaffrey, Car. (RB) 21t) *McCaffrey, Car. (RB) 21t) *McCaffrey, Car. (RB) 21t) *McCaffrey, Car. (RB) 21t) *Mixon, Cin. (RB) 21t) *Mixon, C		/ LEADERS IN FIRST DOWNS			
2) Bell, Pit. (RB) 24 8 32 3) *K. Hunt, K.C. (RB) 23 8 31 4) E. Elliott, Dal. (RB) 25 3 28 5) *Fournette, Jac. (RB) 21 5 26 6t) Brown, Pit. (WR) 0 25 25 6t) Freeman, Atl. (RB) 21 4 25 6t) Gordon, LA-C (RB) 17 8 25 9) McCoy, Buf. (RB) 15 9 24 10t) Allen, LA-C (WR) 0 23 23 10t) Howard, Chi. (RB) 15 8 23 10t) L. Miller, Hou. (RB) 15 8 23 14t) Allen, Bal. (RB) 15 8 23 14t) Allen, Bal. (RB) 12 8 20 14t) Green, Cin. (WR) 0 20 20 14t) Green, Cin. (WR) 0 20 20 14t) Stewart, Car. (RB) 18 2 20 18t) Garcon, S.F. (WR) 0 19 19 18t) Kelce, K.C. (TE) 2 17 19 18t) Thomas, N.O. (WR) 0 19 19 21t) C. Anderson, Den. (RB) 16 2 18 21t) *Cook, Min. (RB) 15 3 18 21t) *McCaffrey, Car. (RB) 16 2 18 21t) *McCaffrey, Car. (RB) 17 17 25t) M. Evans, T.B. (WR) 0 17 17 25t) Hilton, Ind. (WR) 0 17 17 25t) Hyde, S.F. (RB) 13 4 17 25t) Nelson, G.B. (WR) 0 17 25t) Walker, Ten. (TE) 1 16 17 25t) Walker, Ten. (TE) 1 16 17 25t) Walker, Ten. (TE) 1 16 17 25t) Walker, Ten. (TE) 1 16 17 33t) Abdullah, Det. (RB) 10 16 16 33t) Hill, K.C. (WR) 0 15 15 39t) Beckham, NY-G (WR) 0 15 15 39t) Bryant, Dal. (WR) 0 15 15 39t) Bryant, Dal. (WR) 0 15 15 39t) Gronkowski, N.E. (WR) 0 15 15 39t) Gronkowski, N.E. (RB) 15 15 39t) Gronkowski, N.E. (RB) 15 15 39t) Ingram, N.O. (RB) 15 10	Rank	Player, Team	Rush	Rec	Tot
3) *K. Hunt, K.C. (RB) 23 8 31 4) E. Elliott, Dal. (RB) 25 3 28 5) *Fournette, Jac. (RB) 21 5 26 6t) Brown, Pit. (WR) 0 25 25 6t) Freeman, Atl. (RB) 21 4 25 6t) Gordon, LA-C (RB) 17 8 25 9) McCoy, Buf. (RB) 15 9 24 10t) Allen, LA-C (WR) 0 23 23 10t) Hopkins, Hou. (WR) 0 23 23 10t) Hopkins, Hou. (RB) 15 8 23 10t) L. Miller, Hou. (RB) 15 8 23 14t) Allen, Bal. (RB) 12 8 20 14t) Green, Cin. (WR) 0 20 20 14t) Green, Cin. (WR) 0 20 20 14t) Stewart, Car. (RB) 18 2 20 18t) Garcon, S.F. (WR) 0 19 18t) Kelce, K.C. (TE) 2 17 19 18t) Thomas, N.O. (WR) 0 19 19 12t) C. Anderson, Den. (RB) 16 2 18 21t) *Cook, Min. (RB) 15 3 18 22t) *McCaffrey, Car. (RB) 5 13 18 25t) Diggs, Min. (WR) 0 17 25t) Hilton, Ind. (WR) 0 17 25t) Hyde, S.F. (RB) 13 4 17 25t) *Mixon, Cin. (RB) 13 4 17 25t) Thielen, Min. (WR) 0 17 25t) Thielen, Min. (WR) 0 17 25t) Walker, Ten. (TE) 1 16 33t) Abdullah, Det. (RB) 12 4 16 33t) D. Adams, G.B. (WR) 0 16 33t) Hill, K.C. (WR) 15 15 39t) Beckham, NY-G (WR) 0 15 39t) Beryant, Dal. (WR) 0 15 39t) Bryant, Dal. (WR) 0 15 39t) Bryant, Dal. (WR) 0 15 39t) Crowell, Cle. (RB) 11 4 15 39t) Funchess, Car. (WR) 0 15 39t) Gronkowski, N.E. (TE) 0 15 39t) U. Johnson, Cle. (RB) 15 39t) D. Johnson, Cle. (RB) 15 39t) D. Johnson, Cle. (RB) 15 39t) D. Johnson, Cle. (RB) 15 39t) D. Johnson, Cle. (RB) 15 39t) D. Johnson, Cle. (RB) 15 39t) D. Johnson, Cle. (RB) 15 39t) D. Johnson, Cle. (RB) 15 39t) D. Johnson, Cle. (RB) 15 39t) D. Johnson, Cle. (RB) 5 10			24	9	33
4) E. Elliott, Dal. (RB) 25 3 28 5) *Fournette, Jac. (RB) 21 5 26 6t) Brown, Pit. (WR) 0 25 25 6t) Freeman, Atl. (RB) 21 4 25 6t) Gordon, LA-C (RB) 17 8 25 9) McCoy, Buf. (RB) 15 9 24 10t) Allen, LA-C (WR) 0 23 23 10t) Hoykins, Hou. (WR) 0 23 23 10t) L. Miller, Hou. (RB) 15 8 23 14t) Allen, Bal. (RB) 12 8 20 14t) Green, Cin. (WR) 0 20 20 14t) Stewart, Car. (RB) 18 2 20 18t) Garcon, S.F. (WR) 0 19 19 18t) Thomas, N.O. (WR) 0 19 19 18t) Tc. Anderson, Den. (RB) 16 2 18 21t) *Cook, Min. (RB) 15 3 18 21t) Fitzgerald, Ariz (WR) 0 19 21t) C. Anderson, Den. (RB) 16 2 18 21t) *McCaffrey, Car. (RB) 5 13 18 21t) *McCaffrey, Car. (RB) 17 25t) Hilton, Ind. (WR) 0 17 25t) Hyde, S.F. (RB) 13 4 17 25t) Hyde, S.F. (RB) 13 4 17 25t) Thielen, Min. (WR) 0 17 25t) Thielen, Min. (WR) 0 17 25t) Thielen, Min. (WR) 0 16 33t) Landry, Mia. (WR) 0 16 33t) Landry, Mia. (WR) 0 16 33t) Montgomery, G.B. (RB) 10 6 33t) Montgomery, G.B. (RB) 11 14 39t) Crowell, Cle. (RB) 15 15 39t) Bryant, Dal. (WR) 0 15 39t) Gronkowski, N.E. (TE) 15 39t) Gronkowski, N.E. (TE) 15 39t) Gronkowski, N.E. (TE) 15 39t) D. Johnson, Cle. (RB) 15 30t) D. Johnson, Cle. (RB) 15	2)	Bell, Pit. (RB)	24	8	32
5) *Fournette, Jac. (RB) 21 5 26 6t) Brown, Pit. (WR) 0 25 25 6t) Freeman, Atl. (RB) 21 4 25 6t) Gordon, LA-C (RB) 17 8 25 9) McCoy, Buf. (RB) 15 9 24 10t) Allen, LA-C (WR) 0 23 23 10t) Hopkins, Hou. (WR) 0 23 23 10t) Howard, Chi. (RB) 15 8 23 14t) Allen, Bal. (RB) 12 8 20 14t) Green, Cin. (WR) 0 20 20 14t) Green, Cin. (WR) 0 20 20 14t) Stewart, Car. (RB) 18 2 20 18t) Garcon, S.F. (WR) 0 19 19 18t) Kelce, K.C. (TE) 2 17 19 18t) Thomas, N.O. (WR) 0 19 19 21t) C. Anderson, Den. (RB) 16 2 18 21t) *Cook, Min. (RB) 15 3 18 21t) Fitzgerald, Ariz (WR) 0 18 18 21t) *McCaffrey, Car. (RB) 5 13 18 25t) Diggs, Min. (WR) 0 17 17 25t) Hyde, S.F. (RB) 13 4 17 25t) Hyde, S.F. (RB) 13 4 17 25t) Walker, Ten. (TE) 1 16 17 33t) Abdullah, Det. (RB) 12 4 16 33t) Landry, Mia. (WR) 0 16 16 33t) Landry, Mia. (WR) 0 16 16 33t) Montgomery, G.B. (WR) 0 15 39t) Bryant, Dal. (WR) 0 15 39t) Gronkowski, N.E. (RB) 15 0 15 39t) Gronkowski, N.E. (RB) 15 0 15 39t) Gronkowski, N.E. (RB) 15 0 15 39t) Dn. Johnson, Cle. (RB) 15 0 15 39t) Dn. Johnson, Cle. (RB) 15 0 15 39t) Dn. Johnson, Cle. (RB) 15 0 15 39t) Dn. Johnson, Cle. (RB) 15 0 15	3)	*K. Hunt, K.C. (RB)	23	8	31
6t) Freeman, Atl. (RB)	4)	E. Elliott, Dal. (RB)	25	3	28
6t) Freeman, Atl. (RB)	5)	*Fournette, Jac. (RB)	21	5	26
6t) Gordon, LA-C (RB) 17 8 25 9) McCoy, Buf. (RB) 15 9 24 10t) Allen, LA-C (WR) 0 23 23 10t) Hopkins, Hou. (WR) 0 23 23 10t) Howard, Chi. (RB) 15 8 23 10t) L. Miller, Hou. (RB) 15 8 23 10t) L. Miller, Hou. (RB) 15 8 23 10t) L. Miller, Hou. (RB) 15 8 23 10t) L. Miller, Hou. (RB) 15 8 23 10t) L. Miller, Hou. (RB) 15 8 23 10t) L. Miller, Hou. (RB) 10 20 20 14t) Steller, Hol. (TE) 0 20 20 14t) Steller, K.C. (TE) 0 20 20 14t) Stewart, Car. (RB) 18 2 20 18t) Garcon, S.F. (WR) 0 19 19 18t) Garcon, S.F. (WR) 0 19 19 <	061	BLOWII, PIL. (WK)	0	25	25
6t) Gordon, LA-C (RB) 17 8 25 9) McCoy, Buf. (RB) 15 9 24 10t) Allen, LA-C (WR) 0 23 23 10t) Hopkins, Hou. (WR) 0 23 23 10t) Howard, Chi. (RB) 15 8 23 10t) L. Miller, Hou. (RB) 15 8 23 10t) L. Miller, Hou. (RB) 15 8 23 10t) L. Miller, Hou. (RB) 15 8 23 10t) L. Miller, Hou. (RB) 15 8 23 10t) L. Miller, Hou. (RB) 15 8 23 10t) L. Miller, Hou. (RB) 10 20 20 14t) Steller, Hol. (TE) 0 20 20 14t) Steller, K.C. (TE) 0 20 20 14t) Stewart, Car. (RB) 18 2 20 18t) Garcon, S.F. (WR) 0 19 19 18t) Garcon, S.F. (WR) 0 19 19 <	6t)	Freeman, Atl. (RB)	21	4	25
10t) Allen, LA-C (WR) 0 23 23 10t) Hopkins, Hou. (WR) 0 23 23 10t) Howard, Chi. (RB) 22 1 23 10t) L. Miller, Hou. (RB) 15 8 23 14t) Allen, Bal. (RB) 12 8 20 14t) Ertz, Phi. (TE) 0 20 20 14t) Green, Cin. (WR) 0 20 20 14t) Stewart, Car. (RB) 18 2 20 14t) Stewart, Car. (RB) 0 19 19 18t) Garcon, S.F. (WR) 0 19 19 18t) Kelce, K.C. (TE) 2 17 19 18t) Thomas, N.O. (WR) 0 19 19 18t) Kelce, K.C. (TE) 2 17 19 18t) Kelce, K.C. (TE) 2 17 19 18t) Kelce, K.C. (TE) 0 19 19 21t) Kelce, K.C. (TE) <t< td=""><td>6t)</td><td>Gordon, LA-C (RB)</td><td></td><td></td><td></td></t<>	6t)	Gordon, LA-C (RB)			
10t) Hopkins, Hou. (WR) 0 23 23 10t) Howard, Chi. (RB) 22 1 23 10t) L. Miller, Hou. (RB) 15 8 23 14t) Allen, Bal. (RB) 12 8 20 14t) Ertz, Phi. (TE) 0 20 20 14t) Green, Cin. (WR) 0 20 20 14t) Stewart, Car. (RB) 18 2 20 14t) Stewart, Car. (RB) 18 2 20 14t) Stewart, Car. (RB) 0 19 19 18t) Garcon, S.F. (WR) 0 19 19 18t) Garcon, C.R. (RB) 18 2 20 18t) Garcon, S.F. (WR) 0 19 19 19t) R. (Waccon, C.C. (RB) 18 18 2 10 19t) Billo					
10t) Howard, Chi. (RB) 22 1 23 10t) L. Miller, Hou. (RB) 15 8 23 14t) Allen, Bal. (RB) 12 8 20 14t) Ertz, Phi. (TE) 0 20 20 14t) Green, Cin. (WR) 0 20 20 14t) Stewart, Car. (RB) 18 2 20 18t) Garcon, S.F. (WR) 0 19 19 18t) Kelce, K.C. (TE) 2 17 19 18t) Kelce, K.C. (TE) 2 17 19 18t) Thomas, N.O. (WR) 0 19 19 21t) C. Anderson, Den. (RB) 16 2 18 21t) C. Anderson, Den. (RB) 16 2 18 21t) *Cook, Min. (RB) 15 3 18 21t) *Cook, Min. (RB) 15 3 18 21t) *Cook, Min. (RB) 15 3 18 21t) *Fitzgerald, Ariz (WR) 0 18 18 21t) *Fitzgerald, Ariz (WR) 0 17 17 25t) McCaffrey, Car. (RB) 1 18 17 25t) M. Evans, T.			_		
10t) L. Miller, Hou. (RB) 15 8 23 14t) Allen, Bal. (RB) 12 8 20 14t) Ertz, Phi. (TE) 0 20 20 14t) Green, Cin. (WR) 0 20 20 14t) Stewart, Car. (RB) 18 2 20 18t) Garcon, S.F. (WR) 0 19 19 18t) Garcon, S.F. (WR) 0 19 19 18t) Kelce, K.C. (TE) 2 17 19 18t) Thomas, N.O. (WR) 0 19 19 18t) Thomas, N.O. (WR) 0 19 19 21t) C. Anderson, Den. (RB) 16 2 18 21t) Thomas, N.O. (WR) 0 19 19 21t) *Cook, Min. (RB) 15 3 18 21t) *McCaffrey, Car. (RB) 15 3 18 21t) *McCaffrey, Car. (RB) 15 3 18 21t) *McCaffrey, Car. (RB) 5 13 18 21t) *McCaffrey, Car. (RB) 0 17 17 25t) McEvans, T.B. (WR) 0 17 17 25t) Hilton, In					
14t) Allen, Bal. (RB) 12 8 20 14t) Ertz, Phi. (TE) 0 20 20 14t) Green, Cin. (WR) 0 20 20 14t) Stewart, Car. (RB) 18 2 20 18t) Garcon, S.F. (WR) 0 19 19 18t) Kelce, K.C. (TE) 2 17 19 18t) Kelce, K.C. (TE) 2 17 19 18t) Thomas, N.O. (WR) 0 19 19 18t) Thomas, N.O. (WR) 0 19 19 21t) C. Anderson, Den. (RB) 16 2 18 21t) *Cook, Min. (RB) 15 3 18 21t) *Cook, Min. (RB) 0 17 17 25t) Diggs, Min. (WR) 0 17 17 25t) M. Evans, T.B. (WR) 0 17 17 25t) Hilon, Ind. (WR) 0 </td <td></td> <td></td> <td></td> <td></td> <td></td>					
14t) Ertz, Phi. (TE) 0 20 20 14t) Green, Cin. (WR) 0 20 20 14t) Stewart, Car. (RB) 18 2 20 18t) Garcon, S.F. (WR) 0 19 19 18t) Kelce, K.C. (TE) 2 17 19 18t) Thomas, N.O. (WR) 0 19 19 21t) Thomas, N.O. (WR) 0 19 19 21t) C. Anderson, Den. (RB) 16 2 18 21t) *Cook, Min. (RB) 15 3 18 21t) *fitzgerald, Ariz (WR) 0 18 18 21t) *fitzgerald, Ariz (WR) 0 17 17 25t) Diggs, Min. (WR) 0 17 17 25t) McCaffrey, Car. (RB) 13 18 25t) Diggs, Min. (WR) 0 17 17 25t) Hilton, Ind. (WR) 1 16 17 25t) Hilton, Ind. (WR) <td></td> <td></td> <td></td> <td></td> <td></td>					
14t) Green, Cin. (WR) 0 20 20 14t) Stewart, Car. (RB) 18 2 20 18t) Garcon, S.F. (WR) 0 19 19 18t) Kelce, K.C. (TE) 2 17 19 18t) Thomas, N.O. (WR) 0 19 19 21t) C. Anderson, Den. (RB) 16 2 18 21t) *Cook, Min. (RB) 15 3 18 21t) Fitzgerald, Ariz (WR) 0 18 18 21t) *McCaffrey, Car. (RB) 5 13 18 25t) Diggs, Min. (WR) 0 17 17 25t) M. Evans, T.B. (WR) 0 17 17 25t) M. Evans, T.B. (WR) 0 17 17 25t) Hilton, Ind. (WR) 0 17 17 25t) Hyde, S.F. (RB) 13 4 17 25t) Hyde, S.F. (RB) 13 4 17 25t) Hyde, S.F. (RB) 13 4 17 25t) Thielen, Min. (WR) 1 16 17 33t) Abdullah, Det. (RB) 1 16 16 33t) Hill, K.C. (WR) <td></td> <td></td> <td>12</td> <td>8</td> <td>20</td>			12	8	20
14t) Stewart, Car. (RB) 18 2 20 18t) Garcon, S.F. (WR) 0 19 19 18t) Kelce, K.C. (TE) 2 17 19 18t) Thomas, N.O. (WR) 0 19 19 18t) Thomas, N.O. (WR) 0 19 19 21t) C. Anderson, Den. (RB) 16 2 18 21t) C. Anderson, Den. (RB) 16 2 18 21t) C. Anderson, Den. (RB) 15 3 18 21t) Cook, Min. (RB) 15 3 18 21t) Fitzgerald, Ariz (WR) 0 18 18 21t) Fitzgerald, Ariz (WR) 0 18 18 21t) Fitzgerald, Ariz (WR) 0 17 17 25t) Diggs, Min. (WR) 0 17 17 25t) Milton, Ind. (WR) 0 17 17 25t) Hyde, S.F. (RB) 13 4 17 25t) Hyde, S.F. (RB) 12 4 16			0	20	
18t) Garcon, S.F. (WR) 0 19 19 18t) Kelce, K.C. (TE) 2 17 19 18t) Thomas, N.O. (WR) 0 19 19 21t) C. Anderson, Den. (RB) 16 2 18 21t) *Cook, Min. (RB) 15 3 18 21t) Fitzgerald, Ariz (WR) 0 18 18 21t) *McCaffrey, Car. (RB) 5 13 18 25t) Diggs, Min. (WR) 0 17 17 25t) M. Evans, T.B. (WR) 0 17 17 25t) M. Evans, T.B. (WR) 0 17 17 25t) Hilton, Ind. (WR) 0 17 17 25t) Hyde, S.F. (RB) 13 4 17 25t) Hyde, S.F. (RB) 1 16 17 35t) Melsen, G.B. (WR) 0 16 16 33t) Abdullah, Det. (RB)					
18t) Kelce, K.C. (TE) 2 17 19 18t) Thomas, N.O. (WR) 0 19 19 21t) C. Anderson, Den. (RB) 16 2 18 21t) *Cook, Min. (RB) 15 3 18 21t) Fitzgerald, Ariz (WR) 0 18 18 21t) *McCaffrey, Car. (RB) 5 13 18 25t) Diggs, Min. (WR) 0 17 17 25t) M. Evans, T.B. (WR) 0 17 17 25t) M. Evans, T.B. (WR) 0 17 17 25t) Hilton, Ind. (WR) 0 17 17 25t) Hyde, S.F. (RB) 13 4 17 25t) Hyde, S.F. (RB) 1 16 17 33t) Melson, G.B. (WR) 0 16 16 33t) Malker, Ten. (TE) <			18		
18t) Thomas, N.O. (WR) 0 19 19 21t) C. Anderson, Den. (RB) 16 2 18 21t) *Cook, Min. (RB) 15 3 18 21t) Fitzgerald, Ariz (WR) 0 18 18 21t) *McCaffrey, Car. (RB) 5 13 18 25t) Diggs, Min. (WR) 0 17 17 25t) M. Evans, T.B. (WR) 0 17 17 25t) M. Evans, T.B. (WR) 0 17 17 25t) Hilton, Ind. (WR) 0 17 17 25t) Hyde, S.F. (RB) 13 4 17 25t) Hyde, S.F. (RB) 1 16 17 25t) Hyde, S.F. (RB) 1 16 17 25t) Myde, S.F. (RB) 1 16 17 33t) Abdullah, Det. (RB) <t< td=""><td></td><td></td><td></td><td></td><td></td></t<>					
21t) C. Anderson, Den. (RB) 16 2 18 21t) *Cook, Min. (RB) 15 3 18 21t) Fitzgerald, Ariz (WR) 0 18 18 21t) *McCaffrey, Car. (RB) 5 13 18 25t) Diggs, Min. (WR) 0 17 17 25t) Diggs, Min. (WR) 0 17 17 25t) M. Evans, T.B. (WR) 0 17 17 25t) M. Evans, T.B. (WR) 0 17 17 25t) Hilton, Ind. (WR) 0 17 17 25t) Hilton, Ind. (WR) 0 17 17 25t) Hyde, S.F. (RB) 13 4 17 25t) Hyde, S.F. (RB) 13 4 17 25t) Hyde, S.F. (RB) 13 4 17 25t) Hyde, S.F. (RB) 1 16 17 25t) Hyde, S.F. (RB) 1 16 17 25t) Hyde, S.F. (RB) 1 16 17 35t)	18t)	Kelce, K.C. (TE)	2		
21t) *Cook, Min. (RB) 15 3 18 21t) Fitzgerald, Ariz (WR) 0 18 18 21t) *McCaffrey, Car. (RB) 5 13 18 25t) Diggs, Min. (WR) 0 17 17 25t) M. Evans, T.B. (WR) 0 17 17 25t) M. Evans, T.B. (WR) 0 17 17 25t) Hilton, Ind. (WR) 0 17 17 25t) Hyde, S.F. (RB) 13 4 17 25t) Hyde, S.F. (RB) 1 16 17 35t) Hyder, Ten. (TE) 1 16 16 33t) Hy			0	19	
21t) Fitzgerald, Ariz (WR) 0 18 18 21t) *McCaffrey, Car. (RB) 5 13 18 25t) Diggs, Min. (WR) 0 17 17 25t) M. Evans, T.B. (WR) 0 17 17 25t) Hilton, Ind. (WR) 0 17 17 25t) Hyde, S.F. (RB) 13 4 17 25t) *Mixon, Cin. (RB) 13 4 17 25t) Nelson, G.B. (WR) 0 17 17 25t) Nelson, G.B. (WR) 1 16 17 25t) Walker, Ten. (TE) 1 16 17 33t) Abdullah, Det. (RB) 12 4 16 33t) D. Adams, G.B. (WR) 0 16 16 33t) Hill, K.C. (WR) 0 16 16 33t) Landry, Mia. (WR) 0 16 16 33t) Montgomery, G.B. (RB) 10 6 16 33t) White, N.E. (RB) 4 12 16 39t) Amendola, N.E. (WR) 0 15 15 39t) Beckham, NY-G (WR) 0 15 15 39t) Bryant, Dal. (WR) 0 15 15 39t) Cooks, N.E. (WR) 1 14 15 39t) Gillislee, N.E. (RB) 15 0 15 39t) Gronkowski, N.E. (TE) 0 15 15 39t) Hogan, N.E. (WR) 1 14 15 39t) Ingram, N.O. (RB) 8 7 15 39t) D. Johnson, Cle. (RB) 5 10 15	21t)	C. Anderson, Den. (RB)	16	2	18
21t) *McCaffrey, Car. (RB) 5 13 18 25t) Diggs, Min. (WR) 0 17 17 25t) M. Evans, T.B. (WR) 0 17 17 25t) Hilton, Ind. (WR) 0 17 17 25t) Hyde, S.F. (RB) 13 4 17 25t) *Mixon, Cin. (RB) 13 4 17 25t) Nelson, G.B. (WR) 0 17 17 25t) Thielen, Min. (WR) 1 16 17 25t) Walker, Ten. (TE) 1 16 17 33t) Abdullah, Det. (RB) 12 4 16 33t) D. Adams, G.B. (WR) 0 16 16 33t) Hill, K.C. (WR) 0 16 16 33t) Hill, K.C. (WR) 0 16 16 33t) Montgomery, G.B. (RB) 10 6 16 33t) Mite, N.E. (RB) 4 12 16 39t) Amendola, N.E. (WR) 0 15 15 39t) Beckham, NY-G (WR) 0 15 15 39t) Cooks, N.E. (WR) 1 14 15 39t) Crowell, Cle. (RB) 11 4 15 39t) Gillislee, N.E. (RB) 15 0 15 39t) Gronkowski, N.E. (TE) 0 15 39t) Hogan, N.E. (WR) 1 14 39t) Ingram, N.O. (RB) 8 7 39t) D. Johnson, Cle. (RB) 8 7 39t) D. Johnson, Cle. (RB) 5 10	21t)	*Cook, Min. (RB)	15	3	18
25t) Diggs, Min. (WR) 0 17 17 25t) M. Evans, T.B. (WR) 0 17 17 25t) Hilton, Ind. (WR) 0 17 17 25t) Hyde, S.F. (RB) 13 4 17 25t) *Mixon, Cin. (RB) 13 4 17 25t) Nelson, G.B. (WR) 0 17 17 25t) Thielen, Min. (WR) 1 16 17 25t) Walker, Ten. (TE) 1 16 17 33t) Abdullah, Det. (RB) 12 4 16 33t) D. Adams, G.B. (WR) 0 16 16 33t) Hill, K.C. (WR) 0 16 16 33t) Handry, Mia. (WR) 0 16 16 33t) Montgomery, G.B. (RB) 10 6 16 33t) White, N.E. (RB) 4 12 16 39t) Amendola, N.E. (WR) 0 15 15 39t) Bryant, Dal. (WR) 0 15 15 39t) Crowell, Cle. (RB) 11 4 15 39t) Gillislee, N.E. (RB) 15 0 15 39t) Gronkowski, N.E. (TE) 0 15 39t) Hogan, N.E. (WR) 1 14 39t) Ingram, N.O. (RB) 8 7 39t) D. Johnson, Cle. (RB) 8 7 39t) D. Johnson, Cle. (RB) 5 10	21t)	Fitzgerald, Ariz (WR)	0	18	18
25t) M. Evans, T.B. (WR) 0 17 17 25t) Hilton, Ind. (WR) 0 17 17 25t) Hyde, S.F. (RB) 13 4 17 25t) *Mixon, Cin. (RB) 13 4 17 25t) Nelson, G.B. (WR) 0 17 17 25t) Thielen, Min. (WR) 1 16 17 25t) Walker, Ten. (TE) 1 16 17 33t) Abdullah, Det. (RB) 12 4 16 33t) D. Adams, G.B. (WR) 0 16 16 33t) Hill, K.C. (WR) 0 16 16 33t) Landry, Mia. (WR) 0 16 16 33t) Montgomery, G.B. (RB) 10 6 16 33t) Mite, N.E. (RB) 4 12 16 39t) Amendola, N.E. (WR) 0 15 15 39t) Beckham, NY-G (WR) 0 15 15 39t) Crowell, Cle. (RB) 11 4 15 39t) Gillislee, N.E. (RB) 15 0 15 39t) Gronkowski, N.E. (TE) 0 15 15 39t) Hogan, N.E. (WR) 1 14 15 39t) Hogan, N.E. (WR) 1 14 39t) Ingram, N.O. (RB) 8 7 15 39t) D. Johnson, Cle. (RB) 5 10 15	21t)	*McCaffrey, Car. (RB)	5	13	
25t) Hilton, Ind. (WR) 0 17 17 25t) Hyde, S.F. (RB) 13 4 17 25t) *Mixon, Cin. (RB) 13 4 17 25t) Nelson, G.B. (WR) 0 17 17 25t) Thielen, Min. (WR) 1 16 17 25t) Walker, Ten. (TE) 1 16 17 33t) Abdullah, Det. (RB) 12 4 16 33t) D. Adams, G.B. (WR) 0 16 16 33t) Hill, K.C. (WR) 0 16 16 33t) Landry, Mia. (WR) 0 16 16 33t) Montgomery, G.B. (RB) 10 6 16 33t) White, N.E. (RB) 4 12 16 39t) Amendola, N.E. (WR) 0 15 15 39t) Beckham, NY-G (WR) 0 15 15 39t) Crowell, Cle. (RB) 11 4 15 39t) Gillislee, N.E. (RB) 15 0 15 39t) Gronkowski, N.E. (TE) 0 15 15 39t) Hogan, N.E. (WR) 1 14 15 39t) Hogan, N.E. (WR) 1 15 39t) Hogan, N.E. (WR) 1 15 39t) Hogan, N.E. (WR) 1 14 39t) Ingram, N.O. (RB) 8 7 15 39t) D. Johnson, Cle. (RB) 5 10					
25t) Hyde, S.F. (RB) 13 4 17 25t) *Mixon, Cin. (RB) 13 4 17 25t) Nelson, G.B. (WR) 0 17 17 25t) Thielen, Min. (WR) 1 16 17 25t) Walker, Ten. (TE) 1 16 17 33t) Abdullah, Det. (RB) 12 4 16 33t) D. Adams, G.B. (WR) 0 16 16 33t) Hill, K.C. (WR) 0 16 16 33t) Hontgomery, G.B. (RB) 10 6 16 33t) Montgomery, G.B. (RB) 10 6 16 33t) White, N.E. (RB) 4 12 16 39t) Amendola, N.E. (WR) 0 15 15 39t) Bryant, Dal. (WR) 0 15 15 39t) Cooks, N.E. (WR) 1 1 4 15 39t) Crowell, Cle. (RB) 11 4 15 39t) Gillislee, N.E. (RB) 15 0 15 39t) Gronkowski, N.E. (TE) 0 15 15 39t) Hogan, N.E. (WR) 1 14 15 39t) Hogan, N.E. (WR) 1 14 15 39t) Hogan, N.E. (WR) 1 14 15 39t) Ingram, N.O. (RB) 8 7 15 39t) D. Johnson, Cle. (RB) 5 10 15					
25t) Nelson, G.B. (WR) 0 17 17 25t) Thielen, Min. (WR) 1 16 17 25t) Walker, Ten. (TE) 1 16 17 33t) Abdullah, Det. (RB) 12 4 16 33t) D. Adams, G.B. (WR) 0 16 16 33t) Hill, K.C. (WR) 0 16 16 33t) Landry, Mia. (WR) 0 16 16 33t) Montgomery, G.B. (RB) 10 6 16 33t) White, N.E. (RB) 4 12 16 39t) Amendola, N.E. (WR) 0 15 15 39t) Beckham, NY-G (WR) 0 15 15 39t) Bryant, Dal. (WR) 0 15 15 39t) Crowell, Cle. (RB) 11 4 15 39t) Gillislee, N.E. (RB) 15 0 15 39t) Gronkowski, N.E. (TE) 0 15 39t) Ingram, N.E. (WR) 1 14 539t) Ingram, N.E. (WR) 1 14 539t) Ingram, N.E. (WR) 1 14 539t) Ingram, N.O. (RB) 8 7 539t) D. Johnson, Cle. (RB) 5 10	25t)	Hilton, Ind. (WR)	0		17
25t) Nelson, G.B. (WR) 0 17 17 25t) Thielen, Min. (WR) 1 16 17 25t) Walker, Ten. (TE) 1 16 17 33t) Abdullah, Det. (RB) 12 4 16 33t) D. Adams, G.B. (WR) 0 16 16 33t) Hill, K.C. (WR) 0 16 16 33t) Landry, Mia. (WR) 0 16 16 33t) Montgomery, G.B. (RB) 10 6 16 33t) White, N.E. (RB) 4 12 16 39t) Amendola, N.E. (WR) 0 15 15 39t) Beckham, NY-G (WR) 0 15 15 39t) Bryant, Dal. (WR) 0 15 15 39t) Crowell, Cle. (RB) 11 4 15 39t) Gillislee, N.E. (RB) 15 0 15 39t) Gronkowski, N.E. (TE) 0 15 39t) Ingram, N.E. (WR) 1 14 539t) Ingram, N.E. (WR) 1 14 539t) Ingram, N.E. (WR) 1 14 539t) Ingram, N.O. (RB) 8 7 539t) D. Johnson, Cle. (RB) 5 10	25t)	Hyde, S.F. (RB)		4	
25t) Thielen, Min. (WR) 1 16 17 25t) Walker, Ten. (TE) 1 16 17 33t) Abdullah, Det. (RB) 12 4 16 33t) D. Adams, G.B. (WR) 0 16 16 33t) Hill, K.C. (WR) 0 16 16 33t) Landry, Mia. (WR) 0 16 16 33t) Montgomery, G.B. (RB) 10 6 16 33t) White, N.E. (RB) 4 12 16 39t) Amendola, N.E. (WR) 0 15 15 39t) Beckham, NY-G (WR) 0 15 15 39t) Bryant, Dal. (WR) 0 15 15 39t) Cooks, N.E. (WR) 1 14 15 39t) Crowell, Cle. (RB) 11 4 15 39t) Gillislee, N.E. (RB) 15 0 15 39t) Gronkowski, N.E. (TE) 0 15 39t) Hogan, N.E. (WR) 1 14 15 39t) Ingram, N.O. (RB) 8 7 15 39t) D. Johnson, Cle. (RB) 5 10 15			13	4	
25t) Walker, Ten. (TE) 1 16 17 33t) Abdullah, Det. (RB) 12 4 16 33t) D. Adams, G.B. (WR) 0 16 16 33t) Hill, K.C. (WR) 0 16 16 33t) Landry, Mia. (WR) 0 16 16 33t) Montgomery, G.B. (RB) 10 6 16 33t) White, N.E. (RB) 4 12 16 39t) Amendola, N.E. (WR) 0 15 15 39t) Beckham, NY-G (WR) 0 15 15 39t) Bryant, Dal. (WR) 0 15 15 39t) Cooks, N.E. (WR) 1 14 15 39t) Crowell, Cle. (RB) 11 4 15 39t) Gillislee, N.E. (RB) 15 0 15 39t) Gronkowski, N.E. (TE) 0 15 39t) Hogan, N.E. (WR) 1 14 15 39t) Ingram, N.O. (RB) 8 7 15 39t) D. Johnson, Cle. (RB) 5 10 15					
33t) Abdullah, Det. (RB) 12 4 16 33t) D. Adams, G.B. (WR) 0 16 16 33t) Hill, K.C. (WR) 0 16 16 33t) Landry, Mia. (WR) 0 16 16 33t) Montgomery, G.B. (RB) 10 6 16 33t) White, N.E. (RB) 4 12 16 39t) Amendola, N.E. (WR) 0 15 15 39t) Beckham, NY-G (WR) 0 15 15 39t) Bryant, Dal. (WR) 0 15 15 39t) Cooks, N.E. (WR) 1 14 15 39t) Crowell, Cle. (RB) 11 4 15 39t) Gillislee, N.E. (RB) 15 0 15 39t) Gronkowski, N.E. (TE) 0 15 15 39t) Hogan, N.E. (WR) 1 14 15 39t) Ingram, N.O. (RB) 8 7 15 39t) D. Johnson, Cle. (RB) 5 10 15					
33t) D. Adams, G.B. (WR) 0 16 16 33t) Hill, K.C. (WR) 0 16 16 33t) Landry, Mia. (WR) 0 16 16 33t) Montgomery, G.B. (RB) 10 6 16 33t) White, N.E. (RB) 4 12 16 39t) Amendola, N.E. (WR) 0 15 15 39t) Beckham, NY-G (WR) 0 15 15 39t) Bryant, Dal. (WR) 0 15 15 39t) Cooks, N.E. (WR) 1 14 15 39t) Crowell, Cle. (RB) 11 4 15 39t) Gillislee, N.E. (RB) 15 0 15 39t) Gronkowski, N.E. (TE) 0 15 15 39t) Hogan, N.E. (WR) 1 14 15 39t) Ingram, N.O. (RB) 8 7 15 39t) D. Johnson, Cle. (RB) 5 10 15					
33t) Hill, K.C. (WR) 0 16 16 33t) Landry, Mia. (WR) 0 16 16 33t) Montgomery, G.B. (RB) 10 6 16 33t) White, N.E. (RB) 4 12 16 39t) Amendola, N.E. (WR) 0 15 15 39t) Beckham, NY-G (WR) 0 15 15 39t) Bryant, Dal. (WR) 0 15 15 39t) Cooks, N.E. (WR) 1 14 15 39t) Crowell, Cle. (RB) 11 4 15 39t) Funchess, Car. (WR) 0 15 15 39t) Gillislee, N.E. (RB) 15 0 15 39t) Gronkowski, N.E. (TE) 0 15 15 39t) Hogan, N.E. (WR) 1 14 15 39t) Ingram, N.O. (RB) 8 7 15 39t) D. Johnson, Cle. (RB) 5 10 15					
33t) Landry, Mia. (WR) 0 16 16 33t) Montgomery, G.B. (RB) 10 6 16 33t) White, N.E. (RB) 4 12 16 39t) Amendola, N.E. (WR) 0 15 15 39t) Beckham, NY-G (WR) 0 15 15 39t) Bryant, Dal. (WR) 0 15 15 39t) Cooks, N.E. (WR) 1 14 15 39t) Crowell, Cle. (RB) 11 4 15 39t) Gillislee, N.E. (RB) 15 0 15 39t) Gronkowski, N.E. (TE) 0 15 15 39t) Hogan, N.E. (WR) 1 14 15 39t) Ingram, N.O. (RB) 8 7 15 39t) D. Johnson, Cle. (RB) 5 10 15			0	16	16
33t) Montgomery, G.B. (RB) 10 6 16 33t) White, N.E. (RB) 4 12 16 39t) Amendola, N.E. (WR) 0 15 15 39t) Beckham, NY-G (WR) 0 15 15 39t) Bryant, Dal. (WR) 0 15 15 39t) Cooks, N.E. (WR) 1 14 15 39t) Crowell, Cle. (RB) 11 4 15 39t) Funchess, Car. (WR) 0 15 15 39t) Gillislee, N.E. (RB) 15 0 15 39t) Gronkowski, N.E. (TE) 0 15 39t) Hogan, N.E. (WR) 1 14 15 39t) Ingram, N.O. (RB) 8 7 15 39t) D. Johnson, Cle. (RB) 5 10 15					
33t) White, N.E. (RB) 4 12 16 39t) Amendola, N.E. (WR) 0 15 15 39t) Beckham, NY-G (WR) 0 15 15 39t) Bryant, Dal. (WR) 0 15 15 39t) Cooks, N.E. (WR) 1 14 15 39t) Crowell, Cle. (RB) 11 4 15 39t) Funchess, Car. (WR) 0 15 15 39t) Gillislee, N.E. (RB) 15 0 15 39t) Gronkowski, N.E. (TE) 0 15 15 39t) Hogan, N.E. (WR) 1 14 15 39t) Ingram, N.O. (RB) 8 7 15 39t) D. Johnson, Cle. (RB) 5 10 15					
39t) Amendola, N.E. (WR) 0 15 15 39t) Beckham, NY-G (WR) 0 15 15 39t) Bryant, Dal. (WR) 0 15 15 39t) Cooks, N.E. (WR) 1 14 15 39t) Crowell, Cle. (RB) 11 4 15 39t) Funchess, Car. (WR) 0 15 15 39t) Gillislee, N.E. (RB) 15 0 15 39t) Gronkowski, N.E. (TE) 0 15 15 39t) Hogan, N.E. (WR) 1 14 15 39t) Ingram, N.O. (RB) 8 7 15 39t) D. Johnson, Cle. (RB) 5 10 15					
39t) Beckham, NY-G (WR) 0 15 15 39t) Bryant, Dal. (WR) 0 15 15 39t) Cooks, N.E. (WR) 1 14 15 39t) Crowell, Cle. (RB) 11 4 15 39t) Funchess, Car. (WR) 0 15 15 39t) Gillislee, N.E. (RB) 15 0 15 39t) Gronkowski, N.E. (TE) 0 15 15 39t) Hogan, N.E. (WR) 1 14 15 39t) Ingram, N.O. (RB) 8 7 15 39t) D. Johnson, Cle. (RB) 5 10 15					
39t) Bryant, Dal. (WR) 0 15 15 39t) Cooks, N.E. (WR) 1 14 15 39t) Crowell, Cle. (RB) 11 4 15 39t) Funchess, Car. (WR) 0 15 15 39t) Gillislee, N.E. (RB) 15 0 15 39t) Gronkowski, N.E. (TE) 0 15 15 39t) Hogan, N.E. (WR) 1 14 15 39t) Ingram, N.O. (RB) 8 7 15 39t) D. Johnson, Cle. (RB) 5 10 15			0		
39t) Cooks, N.E. (WR) 1 14 15 39t) Crowell, Cle. (RB) 11 4 15 39t) Funchess, Car. (WR) 0 15 15 39t) Gillislee, N.E. (RB) 15 0 15 39t) Gronkowski, N.E. (TE) 0 15 15 39t) Hogan, N.E. (WR) 1 14 15 39t) Ingram, N.O. (RB) 8 7 15 39t) D. Johnson, Cle. (RB) 5 10 15					
39t) Crowell, Cle. (RB) 11 4 15 39t) Funchess, Car. (WR) 0 15 15 39t) Gillislee, N.E. (RB) 15 0 15 39t) Gronkowski, N.E. (TE) 0 15 15 39t) Hogan, N.E. (WR) 1 14 15 39t) Ingram, N.O. (RB) 8 7 15 39t) D. Johnson, Cle. (RB) 5 10 15					
39t) Funchess, Car. (WR) 0 15 15 39t) Gillislee, N.E. (RB) 15 0 15 39t) Gronkowski, N.E. (TE) 0 15 15 39t) Hogan, N.E. (WR) 1 14 15 39t) Ingram, N.O. (RB) 8 7 15 39t) D. Johnson, Cle. (RB) 5 10 15					
39t) Gillislee, N.E. (RB) 15 0 15 39t) Gronkowski, N.E. (TE) 0 15 15 39t) Hogan, N.E. (WR) 1 14 15 39t) Ingram, N.O. (RB) 8 7 15 39t) D. Johnson, Cle. (RB) 5 10 15					
39t) Gronkowski, N.E. (TE) 0 15 15 39t) Hogan, N.E. (WR) 1 14 15 39t) Ingram, N.O. (RB) 8 7 15 39t) D. Johnson, Cle. (RB) 5 10 15					
39t) Hogan, N.E. (WR) 1 14 15 39t) Ingram, N.O. (RB) 8 7 15 39t) D. Johnson, Cle. (RB) 5 10 15					
39t) Ingram, N.O. (RB) 8 7 15 39t) D. Johnson, Cle. (RB) 5 10 15					
39t) D. Johnson, Cle. (RB) 5 10 15	39t)	Hogan, N.E. (WR)	1		
39t) D. Johnson, Cle. (RB) 5 10 15 39t) C. Thompson, Was. (RB) 5 10 15					
39t) C. Thompson, Was. (RB) 5 10 15			5	10	15
	39t)	C. Thompson, Was. (RB)	5	10	15

NFL / LEADING PUNTERS

	<u> </u>									Opp	Ret	In	Net
Rank	Player, Team	No	Yards	Lg	Avg	TB	Blk	Dwn	OB	Ret	Yds	20	Avg
1)	King, Oak.	23	1196	65	52.0	2	0	1	2	14	96	9	46.1
2)	Kern, Ten.	28	1449	71	51.8	2	0	1	7	15	92	9	47.0
3)	Colquitt, Cle.	24	1206	67	50.3	0	1	3	1	17	156	7	42.0
4)	Lechler, Hou.	25			50.1	0	0	2	2		244		40.3
5)	Kaser, LA-C	24			48.9	4	0	3	2		132		40.1
6)	Morstead, N.O.	12			48.6	0	0	1	1	7	32		45.9
7)	*Haack, Mia.	25	1185	64	47.4	2	0	6	3	10	94		42.0
8)	Lee, Ariz	28	1327	60	47.4	0	0	4	3	18	265	6	37.9
9)	Hekker, LA-R	16	757	64	47.3	0	0	3	3	9	32	8	45.3
10)	Edwards, NY-J	26			47.3	2	0	2	4	11	89		42.3
11)	O'Donnell, Chi.	24	1133	69	47.2	4	0	2	3	10	102	10	39.6
12)	Huber, Cin.	26	1220	61	46.9	0	0	2	3	16	153	13	41.0
13)	Bosher, Atl.	12	554	62	46.2	0	0	1	0	4	55	7	41.6
14)	*Vogel, G.B.	21	969	62	46.1	0	0	3	3	10	44	6	44.0
15)	Schmidt, Buf.	28	1284	60	45.9	4	0	1	0	15	85	9	40.0
16)	Anger, T.B.	17	779	62	45.8	0	0	4	2	5	61	6	42.2
17)	*Sanchez, Ind.	30	1366	61	45.5	1	0	4	9	6	21	13	44.2
18)	Nortman, Jac.	25	1134	61	45.4	1	0	2	6	5	83	10	41.2
19)	Pinion, S.F.	26	1178	59	45.3	0	0	1	4	13	18	11	44.6
20)	Dixon, Den.	15	669	53	44.6	1	0	3	2	6	44	6	40.3
21)	Palardy, Car.	18	802	60	44.6	2	0	1	3	5	29	3	40.7
22)	Locke, Det.	22	979	54	44.5	0	0	2	2	9	76	8	41.0
23)	Way, Was.	17	756	62	44.5	1	0	1	1	7	28	9	41.6
24)	Ryan, Sea.	28	1244	64	44.4	1	0	7	2	12	91	10	40.5
25)	Colquitt, K.C.	21	929	63	44.2	3	0	2	1	6	79	9	37.6
26)	C. Jones, Dal.	20	878	62	43.9	1	0	3	3	8	45	12	40.7
27)	D. Jones, Phi.	17	745	58	43.8	2	0	1	3	7	21	5	40.2
28)	Koch, Bal.	26	1135	67	43.7	2	0	5	5	9	38	10	40.7
29)	Wing, NY-G	28	1220	60	43.6	4	0	4	4	10	161	5	35.0
30)	R. Allen, N.E.	22	948	60	43.1	1	0	4	3	13	100	7	37.6
31)	Quigley, Min.	22	931	55	42.3	0	0	0	4	7	24	9	41.2
32)	Berry, Pit.	23	955	59	41.5	1	0	3	5	6	46	8	38.7

NFL / LEADING PUNTERS, NET AVERAGE

MPL	/ DEADING PUNIERS, N	77	AVER	AGE										
											Opp	Ret	In	Net
Rank	Player, Team		No	Yards	Lg	Avg	TB	Blk	Dwn	OB	Ret	Yds	20	Avg
1)	Kern, Ten.		28	1449	71	51.8	2	0	1	7	15	92	9	47.0
2)	King, Oak.		23	1196	65	52.0	2	0	1	2	14	96	9	
3)	Morstead, N.O.		12	583	68	48.6	0	0	1	1	7	32	5	45.9
4)	Hekker, LA-R		16	757	64	47.3	0	0	3	3	9	32		45.3
5)	Pinion, S.F.		26	1178	59	45.3	0	0	1	4	13	18	11	44.6
6)	*Sanchez, Ind.		30	1366	61	45.5	1	0	4	9	6	21	13	44.2
7)	*Vogel, G.B.		21	969	62	46.1	0	0	3	3	10	44	6	44.0
8)	Edwards, NY-J		26	1229	70	47.3	2	0	2	4	11	89	11	42.3
9)	Anger, T.B.		17	779	62	45.8	0	0	4	2	5	61	6	42.2
10)	*Haack, Mia.		25	1185	64	47.4	2	0	6	3	10	94	8	42.0
11)	Colquitt, Cle.		24	1206	67	50.3	0	1	3	1	17	156	7	42.0
12)	Way, Was.		17	756	62	44.5	1	0	1	1	7	28	9	41.6
13)	Bosher, Atl.		12	554	62	46.2	0	0	1	0	4	55	7	41.6
14)	Nortman, Jac.		25	1134	61	45.4	1	0	2	6	5	83	10	41.2
15)	Quigley, Min.		22	931	55	42.3	0	0	0	4	7	24	9	41.2
16)	Locke, Det.		22	979	54	44.5	0	0	2	2	9	76	8	41.0
17)	Huber, Cin.		26	1220	61	46.9	0	0	2	3	16	153	13	41.0
18)	Palardy, Car.		18	802	60	44.6	2	0	1	3	5	29	3	40.7
19)	Koch, Bal.		26	1135	67	43.7	2	0	5	5	9	38	10	40.7
20)	C. Jones, Dal.		20	878	62	43.9	1	0	3	3	8	45	12	40.7
21)	Ryan, Sea.		28	1244	64	44.4	1	0	7	2	12	91	10	40.5
22)	Dixon, Den.		15	669	53	44.6	1	0	3	2	6	44	6	40.3
23)	Lechler, Hou.		25	1252	68	50.1	0	0	2	2	14	244	9	40.3
24)	D. Jones, Phi.		17	745	58	43.8	2	0	1	3	7	21	5	40.2
25)	Kaser, LA-C		24	1174	68	48.9	4	0	3	2	14	132	10	40.1
26)	Schmidt, Buf.		28	1284	60	45.9	4	0	1	0	15	85	9	40.0
27)	O'Donnell, Chi.		24	1133	69	47.2	4	0	2	3	10	102	10	39.6
28)	Berry, Pit.		23	955	59	41.5	1	0	3	5	6	46	8	38.7
29)	Lee, Ariz		28	1327	60	47.4	0	0	4	3	18	265	6	37.9
30)	R. Allen, N.E.		22	948	60	43.1	1	0	4	3	13	100	7	37.6
31)	Colquitt, K.C.		21	929	63	44.2	3	0	2	1	6	79	9	37.6
32)	Wing, NY-G		28	1220	60	43.6	4	0	4	4	10	161	5	35.0

NFL	/ PUNT RETURN LEADERS						
Rank	Player, Team	Ret	FC	Yards	Avg	Long	TD
1)	*Agnew, Det.	7	5	155	22.1	88t	1
2)	Hill, K.C.	8	3	100	12.5	82t	1
3)	Tate, Buf.	8	0	96	12.0	40	0
4)	*Jackson, Ten.	11	3	128	11.6	46	0
5)	*McKenzie, Den.	11	3	122	11.1	31	0
6)	Reedy, T.B.	6	3	62	10.3	17	0
7)	Roberts, Atl.	7	4	70	10.0	27	0
8)	*Taylor, S.F.	10	5	99	9.9	21	0
9)	Davis, G.B.	8	7	75	9.4	33	0
10)	Ginn, N.O.	6	4	54	9.0	17	0
11)	Sherels, Min.	10	7	80	8.0	21	0
12)	Kerley, NY-J	7	6	54	7.7	15	0
13)	*Switzer, Dal.	8	4	61	7.6	21	0
14)	Ervin, Hou.	8	4	60	7.5	21	0
15)	*Cohen, Chi.	12	5	87	7.3	17	0
16)	Benjamin, LA-C	10	6	70	7.0	23	0
17)	Erickson, Cin.	20	6	139	7.0	26	0
18)	Harris, NY-G	7	-	48	6.9	17	0
19)	Campanaro, Bal.	9	5	61	6.8	15	0
20)	Grant, Mia.	8	3	53	6.6	14	0
21)	*McCaffrey, Car.	12	5	78	6.5	13	0
22)	Landry, Mia.	6	0	37	6.2	13	0
23)	Lockett, Sea.	8	9	49	6.1	13	0
24)	*Peppers, Cle.	11	7	66	6.0	25	0
25)	Rogers, Pit.	8	5	46	5.8	15	0
26)	Crowder, Was.	8	4	39	4.9	18	0
27)	Richard, Oak.	8	3	37			0
28)	Austin, LA-R	12	1	53	4.4		0
29)	Bray, Ind.	12	4	46	3.8	16	0
30)	K. Williams, Ariz	7	10	24	3.4	7	0

NFL / KICKOFF RETURN LEADERS

NFL	/ KICKOFF RETURN LEADERS					
Rank	Player, Team	Ret	Yards	Avg	Long	TD
1)	Patterson, Oak.	8	239	29.9	49	0
2)	Latimer, Den.	5	142	28.4	36	0
3)	Cooper, LA-R	13	352	27.1	66	0
4)	Erickson, Cin.	7	184	26.3	41	0
5)	McKinnon, Min.	12	312	26.0	39	0
6)	*Kamara, N.O.	5	120	24.0	34	0
7)	*Switzer, Dal.	7	163	23.3	28	0
8)	Roberts, Atl.	8	181	22.6	61	0
9t)	*Jackson, Ten.	7	154	22.0	48	0
9t)	Reedy, T.B.	6	132	22.0	50	0
11)	Thomas, K.C.	7	153	21.9	31	0
12)	*Peppers, Cle.	7	148	21.1	29	0
13)	Harris, NY-G	9	188	20.9	30	0
14)	D. Thompson, Chi.	11	229	20.8	29	0
15)	Grant, Mia.	5	104	20.8	25	0
16)	Bray, Ind.	8	162	20.3	30	0
17)	*Bolden, S.F.	12	242	20.2	34	0
18)	D. Lewis, N.E.	7	139	19.9	26	0
19)	K. Williams, Ariz	10	195	19.5	23	0

NFL	/ LEADERS IN SACKS	
Rank	Player, Team	Sacks
1)	Lawrence, Dal. (DE)	8.5
2)	Ingram, LA-C (LB)	7.5
3t)	Campbell, Jac. (DE)	6.0
3t)	Griffen, Min. (DE)	6.0
5t)	Houston, K.C. (LB)	5.5
5t)	Peppers, Car. (DE)	5.5
7)	Jones, Ariz (LB)	5.0
8)	Bosa, LA-C (DE)	4.5
9t)	Ansah, Det. (DE)	4.0
9t)	Atkins, Cin. (DT)	4.0
9t)	Atkins, Cin. (DT) Bennett, Sea. (DE)	4.0
9+1	Fowler Jac (DF)	4.0
9t)	Hicks, Chi. (DE)	4.0
9t)	Hicks, Chi. (DE) Mack, Oak. (DE)	4.0
9t)	Miller, Den. (LB) Ngakoue, Jac. (DE)	4.0
9t)	Ngakoue, Jac. (DE)	4.0
9t)	Smith, Was. (LB)	4.0
9t)	Smith, Was. (LB) Suggs, Bal. (LB)	4.0
9t)	Zettel, Det. (DE)	4.0
	Dumervil, S.F. (DE)	3.5
20t)	T. Flowers, N.E. (DE)	3.5
	B. Graham, Phi. (DE)	3.5
20t)	Jones, K.C. (DE)	3.5
20t)	*Lawson, Cin. (DE)	3.5
25t)	Addison, Car. (DE)	3.0
	Branch, Mia. (DE)	3.0
25t)	Chickillo, Pit. (LB)	3.0
	Clowney, Hou. (LB)	3.0
25t)	Edwards, Oak. (DE)	3.0
25t)	Floyd, Chi. (LB)	3.0
	Heyward, Pit. (DE)	3.0
25t)	Hughes, Buf. (DE)	3.0
25t)	M. Johnson, Cin. (DE)	3.0
	Jordan, N.O. (DE)	3.0
	Longacre, LA-R (LB)	3.0
25t)	McCain, LA-C (DE)	3.0
25t)	Morgan, Ten. (LB)	3.0
	Reed, Atl. (DE)	3.0
25t)	Short, Car. (DT)	3.0
25t)	*Watt, Pit. (LB)	3.0
	*Wise, N.E. (DE)	3.0
42t)	Clark, Sea. (DE)	2.5
42t)	M. Collins, Dal. (DT)	2.5
42t)	Kerrigan, Was. (LB)	2.5
42t)	Matthews, G.B. (LB)	2.5
42t)	Perry, G.B. (LB)	2.5
	Quinn, LA-R (LB)	2.5
42t)	Sheard, Ind. (LB)	2.5
42t)	Wake, Mia. (DE)	2.5

Team/Offense Rank (Within League)

BAL	BUF	CIN	CLE	DEN	HOU	IND	JAX	KC	LAC	MIA	NE	NYJ	OAK	PIT	TEN		ARI	ATL	CAR	CHI	DAL	DET	GB	LAR	MIN	NO	NYG	PHI	SF	SEA	TB	WAS
28	31	23	21	13	12	25	20	2	11	32	1	26	30	17	24	TYds/G	14	4	18	27	10	29	16	5	9	7	19	3	22	15	6	8
29	31	22	26	21	17	28	19	1	10	32	3	15	20	23	13	TYds/P	24	2	14	27	11	30	12	4	9	6	16	8	25	18	5	7
6	16	28	25	3	4	17	1	2	29	31	18	13	23	24	9	RYds/G	32	8	19	12	10	26	22	14	11	21	30	5	20	15	27	7
12	28	31	23	11	6	29	3	1	24	30	22	7	16	26	2	RshAvg	32	4	27	10	5	25	14	20	13	18	21	9	15	17	19	8
31	29	19	16	24	21	22	30	9	6	32	1	25	26	12	27	PsYd/G	2	7	17	28	15	23	11	5	13	4	10	8	20	18	3	14
31	27	12	26	23	22	14	25	3	11	32	2	19	21	16	24	PasAvg	17	4	9	30	13	29	18	1	8	7	20	10	28	15	6	5
31	7	30	32	23	18	26	21	1t	19	22	4	20	12	27	24t	%HdInt	14	29	24t	28	15t	5	8	10	1t	1t	17	9	13	15t	11	6
11	32	23	15	27	31	30	4	29	2	18	21	26	20	7	14	Sac/PP	22	12	24	8	5	28	25	3	9	1	13	17	19	16	6	10
22t	29	22t	12	8	5	28	17	2	9t	32	1	30t	30t	16	27	1D/Gm	9t	6t 1	l4t :	20	14t :	22t	4	9t :	18t 1	13	22t	3	21	18t	6t	26
14	15	24t	30	6	17t	13	28	5	20	32	10	23	26	16	29	3D Eff	21	8	2	17t	11	22	3	4	7	12	24t	1	31	9	27	19
21t	21t	18	7	21t	6	21t	1t	21t	11t	21t	11t	1t	19	30t	30t	4D Eff	11t	11t	30t	10	8t	21t	1t	11t	21t	11t	20	4t	8t	4t	21t	11t
21	9	12	25	5	6	31	32	11	19	23	3	16	28	26	4	PR Avg	30	8	22	18	17	1	10	29	15	13t	20	2	13t	24	7	27
6	15	7	17t	4	10	21	26	5	29	14	23	17t	1	32	25	KR Avg	24	12	27	19	9	31	30	2	3	16	20	11	22	8	13	28
27	15	12	6	20	3	17	18	24	4	7	30	10	1	32	2	GpntAv	8	13	21	11	25	29	14	9	31	5	28	26	19	23	16	22
18	26	16	11	22	23	6	14	31	25	10	30	8	2	28	1	NpntAv	29	13	17	27	19	21	7	4	15	3	32	24	5	20	9	12
24	25t	27	31	11	4	22	5	1	19t	32	3	23	16	19t	14t	Pts/Gm	29	8	18	30	9	10	6t	2	19t	12	28	6t	25t	14t	17	13
24t	11t	18	32	27	1t	14t	20t	11t	29	1t	1t	20t	1t	20t	11t	FG%	28	1t	10	31	1t	14t	1t	9	17	26	23	19	1t	14t	30	24t

Opponent/Defense Rank (Within League)

BAL	BUF	CIN	CLE	DEN	HOU	IND	JAX	KC	LAC	MIA	NE	NYJ	OAK	PIT	TEN		ARI	ATL	CAR	CHI	DAL	DET	GB	LAR	MIN	NO	NYG	PHI	SF	SEA	TB	WAS
16	12	2	5	1	13	31	14	27	24	8	32	25	23	4	21	TYds/G	15	10	3	6	19	18	11	20	7	29	26	22	28	17	30	9
13	8	1	10	2	25	30	5	27	22	12	32	18	26	3	15	TYds/P	7	6	4	9	16	23	20	19	11	31	24	29	14	17	28	21
23	9	15	5	1	14	16	31	20t	32	4	24	30	25	28	18	RYds/G	12	11	6	13	20t	3	22	27	7	17	29	2	19	26	8	10
20	9	12	2	1	11	13	32	27	30	3	29	25	18	31	10	RshAvg	6	19	17	14	26	4	21	24	5	22	23	15	8	28	7	16
9	23	2	19	11	13	30	3	25	4	22	32	12	18	1	24	PsYd/G	21	17	5	8	14	27	6	10	20	28	16	29	26	7	31	15
11	10	2	26	7	27	31	3	22	9	21	32	12	28	1	20	PasAvg	18	6	4	13	8	24	15	14	19	30	17	25	23	5	29	16
2	3	14	20	12	13	8	1	18	25	30t	23	6	30t	7	17	%HdInt	16	27	28	30t	26	4	19	5	15	9t	29	24	22	11	21	9t
15t	23	3t	12	21	14	26	2	11	1	15t	28	31	22	3t	30	Sac/PP	27	13	5	10	8	18	19	6	20	9	29	25	17	24	32	7
13t	12	3	13t	1	7	26	13t	28t	25	13t	32	24	8t	2	28t	1D/Gm	8t	22	5t	10t	27	13t	20	10t	19	23	21	5t	31	13t	30	4
4	13	6	23	2	9	24	16	14	26	3	18t	11	30	7	15	3D Eff	22	8	10	28	27	12	18t	17	1	32	25	5	31	20	29	21
16t	14t	16t	1t	10	23t	26t	11t	16t	7t	16t	16t	6	1t	9	26t	4D Eff	16t	28	11t	29t	23t	7t	29t	16t	29t	3t	14t	11t	29t	3t	3t	23t
7	11	24	21	15	32	4	31	27	23	22	19	20	14	18	13	PR Avg	29	28	12	25	10	17	8	5	3	9	30	2	1	16	26	6
4	31	13	1	28	27	3	2	18	26	5	11	12	23	20	32	KR Avg	19	17	22	14t	25	21	24	9	8	30	10	16	29	6	14t	7
14	6	26	28	29	25	18	4	8	21	31	19	27	3	2	32	GpntAv	5	24	11	23	15	10	17	16	7	1	20	9	30	22	12	13
20	6	7	25	10	12	30	17	3	14	32	11	21	13	9	31	NpntAv	27	16	15	18	19	2	22	26	8	4	23	1	28	29	5	24
10t	1	2t	25t	7	28	32	2t	17	21	4	30t	15	16	6	30t	Pts/Gm	27	18t	9	25t	29	10t	20	23	8	12	24	13	22	5	14	18t
15t	27t.	19t.	8	14	25t.	11t.	19t.	15t.	23t.	2	3	1	9	5	27t.	FG%	27t.	27t.	18	19t.	11t.	4	6	10	25t.	27t.	7	11t.	27t.	23t.	15t.	19t.



LOS ANGELES
CHARGERS
FEATURE
CLIPS

TABLE OF CONTENTS



Dean Spanos' decision to move the Chargers to L.A. is the biggest he ii ever make and one he won't escape	
American Hellenic Council Honors LA Chargers Owner Dean Spanos	2
With stadium security in hand, Dean Spanos is focused on new future in Los Angeles	3
Chargers Coach Anthony Lynn is enjoying the brotherhood of NFL coaches, even if that means skipping breakfast	5
Chargers head coach Anthony Lynn and the currency of truth	5
Chargers' Anthony Lynn trying to buck a trend: former running backs don't make it as head coaches	6
Inside Brandon Mebane's Plant-Based Diet	7
Casey Hayward Continuing Mother's Legacy of Philanthropy	7
Derek Watt Scouts Younger Brother T.J. Heading into the Combine	7
J.J. Watt Proud of Younger Brother Derek	8
From cruises to Zac Brown Band concerts, the Watt family album reveals tight bonds	9
Chargers rookies Forrest Lamp and Dan Feeney are roommates and study buddies	10
Former Notre Dame Co-Captains Reunite as Chargers Rookies.	10
Chargers rookie Isaac Rochell has come a long way since 'hating' football	11
Chargers linebacker Jatavis Brown focuses on proving doubters wrong and believers right	11
From GoT to GOAT: Joey Bosa's Impending Stardom Has No Limits	12
Chargers' Slauson wants to pay it forward	14
Melvin Gordon is happy that his father, and biggest supporter, is out of prison	14
Davis tries to prove he's more than speed	15
Mike Williams and Artavis Scott's Journey from Clemson to L.A.	16
Philip Rivers Makes Special Airport Trip to Greet this New Chargers Coach	16
For Philip Rivers, going with the flow comes easy	17
Philip Rivers' new ride allows him to stay home	18
Russell Okung's mission to protect the quarterback	19
Sean McGrath's Affinity for Art	20
How NFLer's gas station 'Jesus' moment led him to Chargers	20
Encounter with gas station stranger leads Tre Boston to Chargers	20
NELL Town NACE and a state of the state of t	0.4

Dean Spanos' decision to move the Chargers to L.A. is the biggest he'll ever make and one he won't escape

By Nathan Fenno Los Angeles Times March 8, 2017, 4:05 PM

The fortune Alex Spanos amassed over six decades began with bologna.

The year was 1951, and the son of a Greek immigrant was unemployed and broke, searching for a way to provide for his wife and two young children. He convinced a Stockton bank to loan him \$800 to buy a panel truck and supplies to make bologna sandwiches to sell to migrant farm workers.

The humble beginning grew into a multi-billion dollar collection of businesses, now overseen by his son, Dean, and centered around the family's most valuable asset: the National Football League's Chargers.

Dean Spanos took a drastic step with his father's legacy in January, moving the Chargers to Los Angeles after 56 seasons in San Diego and leaving fans seething in a place he called home

The key to understanding the younger Spanos' decision is the man himself — and his family. A large photograph of the Spanos clan dominates the wall behind his desk in an office that overlooks two practice fields at Chargers Park in San Diego. On a credenza, between an NFL record book and a golf club, a copy of his father's autobiography leans against the wall.

A lone page is dog-eared for quick reference: "A solid family foundation: This is the basis of everything. ... Without family, you will be left emotionally empty, no matter how fabulous your accomplishments."

Friends say Spanos, 66, felt burdened by a "sacred duty" and "solemn responsibility" to resolve the family's long-running search for a new stadium in San Diego or elsewhere.

Although known for his deliberate approach to business, the Chargers chairman gambled on the 120-mile drive north into an unforgiving market. It meant leaving San Diego, a place the team owned, for L.A., a sprawling metropolis crowded with college and professional sports. But Spanos didn't see an alternative.

The decision could add a billion dollars to the franchise value — Forbes estimates the Chargers and the family's other businesses are already worth \$2.4 billion — and boost annual revenue by tens of millions of dollars.

The cost to Spanos, however, extends beyond the NFL's \$650-million relocation fee. In San Diego, fans burned Chargers jerseys and attacked him on social media. A columnist called him a villain and the city's "most hated man."

The biggest decision Spanos will make in his career is one he'll never escape.

"He has suffered so much through this and people can believe it or not, but he's been tortured by what to do," said Bertrand Hug, a San Diego restaurateur who considers Spanos his best friend. "At the end, he says, 'I have no choice. I have to protect my family."

The bologna sandwich business took off and, by late 1951, Alex Spanos had leased space at the San Joaquin County Fairgrounds to house 350 workers. He furnished it with surplus bedding, according to the autobiography, and served boiled beans and the sandwiches for breakfast, lunch and dinner.

Spanos made \$35,000 in the first three months, then expanded the business by moving to an old barracks at the Stockton Metropolitan Airport. He adjusted the menu to include tortillas, rice and beans.

By 1956, the A.G. Spanos Agricultural Catering Service provided 7,000 meals a day and made \$700,000 that year — the equivalent of more than \$6 million today.

"If I hadn't made provisions, they would have slept in the fields instead of the beds provided and they would have eaten whatever the farmers could scrounge instead of the three meals I served each day," Spanos wrote.

At the suggestion of an accountant, Spanos invested some of the windfall in real estate. He founded a construction company that built its first apartment complex in 1961. The Bali Hai in Stockton included a luau pit as part of a South Seas theme. Headquartered in Stockton, the company opened offices in six other states.

Spanos still made time for his favorite hobby: golf. He met Bob Hope in 1969 during a round at Eldorado Country Club in Indian Wells. They played for \$100 a hole, according to the autobiography. The entertainer became one of his closest friends. They later performed a song-and-dance routine together at Carnegie Hall in New York.

"When Alex was born," Hope said in a Times story in 1985, "the doctor slapped him and Alex said, 'Like to rent an apartment?'"

Dean Spanos started working in his father's burgeoning empire before he was old enough to drive. The son swept out apartments, dug ditches — he once ruptured a sewage line at the bottom of a 10-foot deep trench — and framed buildings.

The father told the son he had to be the first one at a job site and the last to leave. Everyone watched him. If the owner's son didn't care, then why should they?

"It was the greatest experience of my life," said the younger Spanos, who graduated from the University of the Pacific in 1972 with a degree in business administration.

After a failed bid for the San Francisco 49ers in 1977, Alex Spanos bought majority interest in the San Diego Chargers seven years later for \$40 million. The transition from entrepreneur to professional sports owner wasn't smooth. San Diego fans booed Spanos in 1988 during an onfield ceremony to retire the number of Chargers quarterback Dan Fouts, frustrated by the team's losing ways. He called it the worst moment of his life.

Spanos rarely took time off; he grew uncomfortable if away from work for more than a few days. He had a hands-on management

style, a quick temper and an outsized personality that could intimidate any room. Gary Plummer, a standout linebacker for the Chargers from 1986 to 1993, remembered how a phone call would warn staff and players at the team's headquarters that the owner was on his

"It was panic," Plummer said. "It was like cockroaches scattering when you turn on the light. No one wants to be seen by Alex Spanos. All he did was scream and yell at everything." Dean Spanos, the oldest of four children, took over the team's day-to-day operations in 1994. Friends see him as, in many ways, the opposite of his father: shy in public and content to operate behind the scenes, far outside the professional sports spotlight other owners enjoy.

The father began detaching himself from the business and in 2008, revealed he suffers from dementia. Friends and family say he still owns an iron handshake and plays gin rummy for a few hours each day at his Stockton home. But the disease has taken a toll.

"I can't have the in-depth conversation, which is what I really miss the most," Dean Spanos said.

Several people close to Spanos believe he is more conciliatory in business dealings than his father. That includes the long, fruitless search for a stadium in San Diego.

"I think he felt this emotional and almost moral compulsion to do everything he possibly could to stay in San Diego and, in my opinion, I think it hurt him," said Carmen Policy, a friend of the Spanos family and former executive for the 49ers and Cleveland Browns. "He could have moved earlier had he just recognized the reality of the situation there and, in some ways, been better situated in L.A."

Spanos is sensitive to criticism, more than expected from someone in a business where every transaction, every setback is scrutinized.

"Everything that's said against him hurts him deeply and he won't forget it," Hug said.

With family and close friends — they call him Deno — he is engaging, loyal and usually the first to pick up the check when dining out.

When the son of longtime friend Ross Clark — he works out with Spanos at 6 a.m. most days — wasn't getting much attention from college football coaches, Spanos stepped in. Without Clark's knowledge, he arranged for the creation of a highlight tape, sent it to dozens of schools and had a former Chargers player follow up with phone calls. It led to a scholarship for Clark's son

When NFL owners and executives met in December at the Four Seasons in Irving, Texas, Spanos updated the group on his last-ditch effort to stay in San Diego.

He could have moved the Chargers to L.A. in January 2016 after NFL owners gave the franchise a one-year option to join Stan Kroenke's Rams at the \$2.6-billion stadium he's building in Inglewood. Instead, the Chargers remained in San Diego.

The team spent \$10 million on a ballot measure to raise hotel taxes to help fund a combined stadium and convention center downtown. It

needed two-thirds of the vote in November to pass. Spanos planned to stay in San Diego and ask the NFL to extend the option for a year if at least 50% of voters approved the measure — enough support to justify continued pursuit of the project. It mustered just 43%.

Spanos told the closed-door meeting that he did everything he could in San Diego and that more time would not result in a new stadium, according to a person familiar with the remarks.

"This is a decision that I think every one of us would have made," Arizona Cardinals owner Michael Bidwell said.

In addition to exploring a series of stadium plans in the San Diego region during the last decade and a half, the Chargers flirted with out-of-town options including Las Vegas, the Farmers Field project in downtown L.A. and a stadium in Carson they would have shared with the Oakland Raiders. Nothing came together.

"A whole lot of people screwed up [in San Diego], including the political leadership and the Chargers," said George Mitrovich, president of The City Club of San Diego and a longtime civic leader. "No one was going to take a bullet for Dean Spanos."

Spanos and his siblings — Alexis, Dea and Michael — each control 15% of the team, while their father and his wife Faye own 36%, according to two people familiar with the arrangement. Alex Spanos left the responsibility to guide the team and the family's other holdings to his oldest son.

There wasn't a family vote or climatic meeting about Los Angeles. Dean Spanos didn't want to saddle the family's next generation — his sons John and A.G. run the day-to-day operations for the Chargers — with the search for a new home.

"We don't always agree. We fight on issues," said Spanos, who is also chairman and CEO of the family's non-football companies. "But when it comes time to make these types of decision, we always come together as a group and we do everything in the best interest of the family."

The day after the move was announced in January, Jeanie Buss hosted a dinner for Spanos at Craig's in West Hollywood. The Lakers president told him not to hide from the challenge of entering the market, and not to let criticism get him down.

The next day, fans at Staples Center for the Clippers-Lakers game booed when the arena video screen mentioned the Chargers. During a welcome event at the Forum five days later, NFL Commissioner Roger Goodell heaped praise on Kroenke before briefly mentioning Spanos, which some saw as a public sign of the league's unease over the decision. Some owners and executives regarded the move as hasty and questioned the wisdom of two teams relocating to L.A. in the space of a year.

When Spanos started speaking, one of the 150 fans in attendance, Joseph MacRae, heckled the chairman, thrust his middle fingers in the air and threw a Chargers jersey toward the stage. MacRae said he felt Spanos had betrayed San Diego, that he had opted for money over loyalty.

Spanos hesitated for an instant during the outburst, then continued.

"His approach has been to show back nothing but appreciation and love, because that's what he feels for all the San Diego fans," said John Spanos, president of football operations for the Chargers. "No human being would naturally want those things directed at you, but those are the consequences of a decision like this."

Dean Spanos sometimes talks about giving it all up to run a hamburger stand in Aspen, Colo. He'd flip burgers in the back. His wife Susie would wait tables. They could shut down at 1 or 2 p.m. and go skiing. Life would be simple.

But he's only joking. When close friends like San Diego lawyer Craig McClellan talk to Spanos, they can sense his excitement, his anticipation about the challenge of restarting in I Δ

There's a franchise to move, a temporary training facility in Costa Mesa to complete and unending meetings with L.A. business leaders and politicians among a thousand other details in his new life.

"We're more low-profile than other people, but I know it's different now," Spanos said. "I love it. I love the challenge. When people say you can't do it, the greatest thing in the world is to prove them wrong."

American Hellenic Council Honors LA Chargers Owner Dean Spanos

By Vasilis Papoutsis The National Herald April 5, 2017

LOS ANGELES, CA – The American Hellenic Council's (AHC) Annual Awards Gala has been established as the premier award event of the Greek-American community in Southern California, featuring honorees who showcase excellence in various fields including business, philanthropy, entertainment, and public service.

This year's honorees were exceptional as well. Dean Spanos, Owner and Chairman of the Los Angeles Chargers and two Philhellenes, Congresswoman Karen Bass and Archaeologist Stephen Miller.

Emcee Demetrios Boutris had a distinguished career in public service and business, having served as a Commissioner of the Department of Corporations and as Legal Affairs Secretary & Counsel to the governor of California. Boutris said that "I am happy to be back to AHC among the people who always loved me and supported me."

AHC President Dr. Menas Kafatos thanked the attendees and said that "the Council enters a new era with the addition of new Executive Director Ioannis Fidanakis, two new board members, and extending cooperation with new organizations such as the American Jewish Council and the Armenian National Committee of America in order to promote common interests."

SPANOS FAMILY

Spanos' appearance was highly anticipated given the recent decision to move the team from San Diego to Los Angeles. Dean's father, Alex, owner of the real estate development company A.G. Spanos Companies bought the

team in 1984. Alex, born in Stockton to immigrant parents from Messinia, started working in his father's bakery when he was very young. He married to Faye Papafaklis, whose family originates from Symi, and started a family. He soon realized that he could not raise his family on the salary he was making at the bakery and heborrowed \$800 to buy a used catering track. He invested his earnings in real estate and by1997 his company had become one of the largest builders in the country. When he bought the Chargers in 1984,he said that "I always believed in the pursuit of one's dreams. In buying the Chargers, I've been able to realize a dream."

PASSING THE TORCH

Alex wanted the Chargers to remain in the family forever and in 1994 his son took over the presidency of the team. "My father was an authoritative figure, he was strict but he was fair. He loves his family and he instilled in us the value of hard work and community service," Spanos said. When the younger Spanos became president, he often called his father often for advice. One day his father told him "Dean stop calling me. You are capable in making your own decisions, and when you make mistakes like we all do, you can learn from them. You will be fine." That advice served Spanos well. During the 11 years he served as president, the Chargers won 113 games; five of which were AFC West Championships. The highlight was the Chargers' 1994 Super Bowl appearance, his first year in charge.

In 2015, Spanos handed the fortunes of the team to his two sons, A.G., who serves as President of Business Operations and John, who is President of Football Operations. Spanos afforded his sons the same liberty in operating the team as his father did with him. "I have complete confidence in my sons, they have grown up with the team and know the business. As a family we always talk but they need to be making their own decisions."

MOVING UP THE COAST

The most significant decision was to move the team to Los Angeles, a move received with bitterness by San Diego fans who supported the team for 56 years. The decision came after efforts for over a decade to find a viable solution for a new stadium were unsuccessful. Since then, another California team, the Oakland Raiders have been approved to move to Las Vegas. The common denominator has been the refusal of the two cities to offer public financing to build new stadiums and the end result was that both left.

Disappointed fans are wondering how much loyalty is valued by the NFL. Spanos was very candid about the situation, "I understand the fans' disappointment because we are disappointed as well. In our case we believe that we offered a proposal that would had been beneficial to the team and the city of San Diego by creating a joint use facility Extending and renovating the convention center and building a new stadium that the city would use most of the time. And the whole project would had been financed by a hotel tax with no additional cost to the residents. But it was not approved and we were running out of options. Nevertheless, San Diego will always be part of the Chargers identity" he told TNH.

Spanos' brother Michael, who is President of the A.G. Spanos Companies and who oversees real estate development and construction nationwide, said "we felt that the proposal was a win-win situation for everyone and we worked hard to send out the message. When it failed, it became apparent that the option to move to LA that the NFL offered us should be exercised." Despite the bitter ending, the fact is thatvia the Chargers Community Foundation, the Spanos family has contributed greatly to the San Diego community. Over the years they have contributed more than \$13 million to youth and families in San Diego. "We will continue to contribute to the charities we have established relations with all these years. We will be present in the San Diego community even if the team is not there anymore,"Spanos told TNH.

A.G and John were recently seen at the landmark eatery Pink's, shaking hands with fans. "The Chargers have a fan base here. Twenty five percent of our fans in our San Diego games came from the LA and Orange county. And we hope that our San Diego fans will make the trip and watch the team play," Dean Spanos said. "We will be involved with the LA community the same way we were in San Diego. At this time we are in the process of evaluating different proposals." The outreach efforts seem to have turned perceptions around. Last week it was announced that the season tickets for the new season have been sold out, a very positive development in a long process. Winning is of paramount importance with the fans and this year's team has high hopes. "Our new coach Anthony Lynn has the leadership ingredients we were looking for in a head coach. He commands respect and he will hold the players accountable to perform in a high level," Spanos added.

REP. BASS

Rep. Bass received the Pericles Award for distinction in public service. In her acceptance speech, she spoke about Pericles' legacy as an Athenian leader and the greatness of the Athenian democratic system. She has collaborated on many issues over the years with Aris Anagnos, a founding member of AHC. Bass recently joined the Congressional Hellenic Caucus. She said that "Turkish Prime Minister Erdogan's aggression is very worrisome not just for Greece but also for the other countries in the region." When asked about the Syrian refugees and the limited contribution of the United States to alleviate the burden that has been placed upon Greece and other Mediterranean countries she acknowledged that "we have not done as much as we should have on that issue. The Obama Administration would have liked to accept more refugees, but they received enormous pressure from conservative Republicans who worried about terrorism. My opinion is that it was more about racism."

In her view, "our vetting process is very long and very effective. It takes close to two years for anyone to come in the country," she told TNH.

In assessing the prospects of the Trump Administration she simply said "Chaotic. I suspect that the White House's involvement with Russia would be to very damaging to the Administration."

PROF. MILLER

When Dr. Miller, distinguished Professor of Archeology at UC Berkeley, arrived at the site

of Ancient Nemea in 1973, there was very little there. The excavations were carried out very cautiously and frequently with bare hands. He spent the next 20 years overseeing excavations, and the result was to unearth the ancient stadium. In 1994 he founded the Society for the Revival of the Nemean Games.Dr. Miller insisted that participants to the Games wear similar attires as with those in antiquity. Miller, who lives in Nemea and was unable to travel due to his health, sent a very inspirational video message chronicling his effort to bring the ancient city to life. He recalled that of all the initial contributors, only two were Greeks. One of them was Alex Spanos. He also said that his work in Nemea made him feel part of the magnificent Greek history.

George Kolovos, a real estate developer and philanthropist who has special affection for the project since his wife, Tina, originates from Nemea, received the award on Miller's behalf.

With stadium security in hand, Dean Spanos is focused on new future in Los Angeles

By Vincent Bonsignore LA Times July 16, 2017 at 8:35 am

COSTA MESA — Dean Spanos offered a handshake and a empathetic smile.

"Sorry for all the inconvenience," the Chargers owner said, nodding to the nearby construction workers scurrying about wearing bright vests and hardhats.

The sound of buzzsaws and hammers crashing into nails created a steady hum throughout the Chargers temporary new headquarters in Costa Mesa in late June.

Moving boxes were stacked outside empty offices. A nearby conference room was being soundproofed. Outside, workers were paving the parking lot.

"Where should I drop these off?" a delivery man asked a Chargers receptionist, his dolly stacked proud and high.

"Down that hall, take your second left," she told him. "It'll be the third office to your right."

"Appreciate it," he said, zigzagging away like LaDainian Tomlinson after pulling in a screen pass.

"As you can see," Spanos continued. "We're still getting settled in."

And will be for some time as the Chargers get acclimated to their new surroundings and ingratiate themselves to Los Angeles.

"On a positive note, I am using my navigation system less and less as I make my way around," said A.G Spanos, the oldest son of Dean and Susie Spanos and the Chargers' president of Business Operations. "So that's good."

It's been six months since Dean Spanos exercised the option fellow NFL owners granted him to relocate his Chargers to Los Angeles, thus ending the team's 55-year love affair with San Diego and the 32 years the Spanos family spent there as owners. Spanos has overseen the day-to-day operations of the team since 1994, exactly 10 years after his father Alex, the son of Greek immigrants and a self-made billionaire, purchased the franchise in 1984 from Gene Klein

The whirlwind that ensued has been breathtaking.

It's quite the undertaking, moving an NFL franchise from one city to another, and it leaves little time for reflection or regret or nostalgia.

For every goodbye, there are 10 new hellos. For each severed business connection, a handful of others emerge. For every strained political relationship, the seeds for 20 others are planted.

A new home office and practice facility needed to be identified, purchased and built. More than 200 employees had to be relocated. A football team needs to be improved, tended to and extended every necessary advantage to succeed. Tickets need to be sold. A new fan base has to be cultivated.

"It's not a process that will happen overnight or in one or even two years," Spanos said. "This is a long-range process that we'll keep chipping away at each and every day."

And there isn't one minute to spare. Not on dwelling about what might have been, anyway.

"When I look back, I don't have a second thought about my decision to make the move," he said. "We worked hard to make something happen in San Diego. It didn't work out. But I'm looking forward.

"This is an incredible opportunity, moving to Los Angeles. And 100 percent of our energy and attention is on seizing that opportunity and conquering it. We aren't looking behind."

That might seem callous considering the storied history and loyal fans the Chargers left behind in San Diego.

But with so much at stake while operating in a crowded sports market that demands winning, excitement and star power, it's a necessary mindset.

"That has to be the singular focus," said Fred Maas, a longtime Spanos family friend who most recently served as an adviser in the Chargers stadium pursuit in San Diego. "And for Dean and his family, it's absolutely full-bore ahead."

In fact, upon spending time with Spanos, it's almost shocking how firmly he has braced himself for the challenges of constructing the Chargers' new world in Los Angeles and how confidently and assuredly he's marching toward it.

Whatever regret over the failure to forge a workable stadium partnership in San Diego has been replaced by enthusiasm for the new future. Whatever anxiety he felt in 2016 upon being offered a spot with the Rams — only to spend the rest of that year pursuing one last stadium plan in San Diego — has transformed into determination to acclimate himself and his franchise to their new home.

"There's no question he is fired up about this and that he's determined to make the most of this opportunity," said Tomlinson, a Hall of Fame running back for the Chargers who recently took a job in their front office. "And I think that bodes well not only for the team, but the fans of Los Angeles. Dean understands the challenges ahead, he knows nothing will be given and (the Chargers) have to earn everything they get. There's no freebies. It has to be worked for and earned. And he's ready to fight to make that happen."

It will be left to the historians ultimately to determine whose fault it was that a stadium partnership never came to be in spite of more than two decades trying. But a frustrated Spanos finally decided enough is enough after San Diego voters rejected the stadium measure last November. Two months later, he informed the NFL he would exercise his Los Angeles option.

Multiple San Diego business and political leaders contacted by the Southern California News Group in an attempt to paint a more complete picture of Spanos declined interview requests.

"I know there are a lot of people angry at the move," Spanos concedes. "But I also know there are a lot of people excited about it, too. Our focus is on the future ahead of us in Los Angeles."

His new home provides the long-range stadium certainty he spent the last two decades trying to secure. And in the process, addressed a family obligation that's weighed heavily on Spanos for years. With semi-retirement looming and official hand off of control of the Chargers to sons John and A.G. imminent, Dean Spanos wanted to secure the Chargers future once and for all rather than hand an unresolved stadium issue to his sons.

"We were able to set this franchise up for the next generation," Spanos said. "I'm proud of that."

It's also an opportunity to hoist the Chargers onto a bigger stage and reap the rewards offered by the second-biggest market in the country. And that starts with connecting with sports fans who have 10 professional teams to choose from and two major college programs.

"We want to earn to earn the respect of the people, whether you are a fan or not," Spanos said. "We want fans to know we want to be here. That we're excited to be here. We don't expect anything for nothing. That part will take time. But ultimately, over the years, we want to create enough good will that people respect us. That's on us. That's our goal."

So what can Los Angeles expect from a Spanos-led sports franchise?

To understand that, it's important to remember his father Alex, who was jobless and penniless when he walked into a Stockton bank to ask for an \$800 loan in 1951.

The plan was to invest the money in a truck, a slicing machine, a meat cleaver, bread and bologna, and then drive around the San Joaquin Valley to serve lunch to migrant farm workers.

The bank relented, and over the next few decades Alex Spanos parlayed that \$800 loan into a construction and real estate company that stretches across four states and, ultimately, ownership of the Chargers.

As of last year, the Spanos family's worth was \$2.4 billion.

"An extremely driven man," Dean Spanos remembers. "I can vividly remember our meetings beginning at 5:30 a.m even before we got to the office. He was that kind of guy. That hard of a worker. And he remained that way until he retired."

More than work ethic, Dean Spanos learned from his father the importance of keeping your word

"My dad's whole mantra was: Earn the respect of people and everything will fall into place. But if your word isn't good with whoever you're working with or dealing with, you'll never be successful. His word was always his bond."

The younger Spanos began working with his father in his early teens digging ditches and sweeping out apartments, and envisioned a career overseeing the family real estate and construction companies.

In fact, upon graduating from the University of Pacific in 1972, Dean Spanos spent the next several years in Tampa, Nevada and Texas as the family business continued to expand.

"At that point I figured that's where my life was headed," Spanos said. "And I was fine with that. I enjoyed it."

It wasn't until his father pulled him aside to tell him about his interest in getting into professional sports in the mid 1970s that a life in the NFL even jumped onto the Spanos radar.

Alex Spanos first threw his hat into the ownership ring of the expansion Tampa Bay Buccaneers, a bid that ultimately fell short. A few years later, upon forging a friendship with Oakland Raiders owner Al Davis, the elder Spanos made a run at the San Francisco 49ers but ultimately lost out to Eddie DeBartolo Sr. in 1977

"By that point, it became pretty clear to me it was a passion of my father's," Spanos said.

Not long after, Spanos purchased a majority share of the Chargers from Gene Klein for \$40 million and he dispatched Dean to San Diego to be the day-to-day family presence. Over the next decade, the younger Spanos' life was split between the Chargers and the families construction companies.

"I was happy to be in San Diego, but it was an adjustment," Spanos said. "All of a sudden there's media scrutiny, which we weren't used to. You were ultimately dependent on the fans and the media. So there's a learning curve."

Like the Sunday afternoon the Chargers retired the number of Hall of Fame quarterback Dan Fouts and fans lustily booed Alex Spanos, their anger stemming from his firing of popular coach Don Coryell. It was a harsh wake-up call about the realities and passion of pro sports.

"It was like, "Welcome to the party," Fouts said. "I'm sure Alex didn't like getting booed, but it's part of sports. There were many times I was booed. You don't like it, but you deal with it. I think he handled it OK."

Fouts played the final four years of his career under the Spanos family ownership, having played his first 11 with Klein as the owner. And by that point of his career he was more focused on winning games on Sunday then who was running the team. But like a lot of Chargers players from those years, he remembers Alex Spanos as a demanding boss.

"He was blunt, no question about it," Fouts said. "It was his team and he was trying to mold it the way he thought it should be."

By 1994, Alex Spanos was ready to hand the daily operations to Dean Spanos as CEO and president. That same year, the Chargers reached their only Super Bowl. In Dean's 23 years in charge, the Chargers have reached the playoffs eight times — most recently in 2013 — and won the AFC West five times

While his father was known for his demanding disposition, temper tantrums and directing choice words at players, Dean Spanos forged a completely different persona.

"A guy who cared just as much about you and your family away from the field as he did what was going on the field," is how Tomlinson described it.

Friends describe Spanos as attentive, deeply caring, open-minded and operating with an obligation to preserve and enhance the Chargers – now the family's largest asset – for his three siblings and their children.

Current and former employees paint a picture of a firm but flexible leader willing to listen to all sides of an argument and build a consensus before drilling down to a decision. And while he has final say, he relies heavily on the people he's put in place – most notably his two sons, who he is grooming to take over full-time operations of the Chargers – before reaching a verdict.

"He hires good people and he lets them do their jobs," Maas said.

Winning consumes him, but not as the expense of the the personal connection he forges with employees. Most notably his beloved players.

"He was always around, always present and always approachable at practices," Tomlinson said. "And you always got the feeling he cared more about just the football part of the relationship he made with players. It was always: 'Hey how are you doing? How's the family? It went beyond just an owner-player connection. He cares about players off the field too. And he cares what they have to say."

Tomlinson experienced that over the years as his role with the Chargers grew into an unofficial liaison between players and ownership. Part of which meant family dinners with the Spanos' in which Tomlinson was given a no-holds barred forum to express himself. The comfort level Tomlinson was provided to offer frank assessments didn't occur overnight, but it eventually evolved to the point he felt he could open up without fear of repercussions. And it ran the gamut from opinions of the direction of the team right on down to the food being served at the team facility.

"More importantly, it wasn't just a voice I was given but the willingness on his part to actually listen and act," Tomlinson said.

Spanos has created the same environment on the football and business side of the franchise.

"I try to surround myself with as good as people as I can and let them do their jobs," he said. "Look, no one is so smart they can do it all on their own. I want to hire the best coach. The best general manager. And I have my two sons that run football and business.

"Don't get me wrong. I'll challenge them. I always do," Spanos said. "I want to know why they're leaning a certain way. Or the reasoning behind their decisions or positions."

Like a few weeks ago when John and A.G. presented their father with elements of a marketing plan they wished to implement. Truth be told, Dean Spanos was in favor of the idea from the get-go.

"But I didn't tell them that," he said, laughing.

Instead, he played devil's advocate while challenging them with alternative ideas and peppering them with questions.

"And that's good for me when it gets to the point where they provide all the necessary answers to the point I can no longer challenge them," said Spanos, who said he can count only a few times he's overruled his sons and key advisers on a major decision.

As time goes on, John and A.G. will emerge more and more as the leadership face of the franchise with their father easing into more of a patriarch role. But the elder Spanos says he'll play an integral part of the sales and marketing effort leading up to the move from their Chargers' temporary home at StubHub Center to the new stadium in Inglewood.

"We want to make sure this thing is successful when we get up there," Spanos said. "And I believe it will be."

Simultaneously, he'll put his real estate and construction hat back on in the planning and construction of the Chargers' permanent headquarters, envisioning a large campus facility that captures the identity of Los Angeles Chargers.

"More than anything I'm just looking forward to doing what we set out to do," Spanos said. "And that's to get into Inglewood, get ourselves a home long-term and put a great product on the field and earn the respect of the people of Los Angeles. If we do that — and I can't make something happen, it's going to go its own way — but if I do those three things I think there's a good chance people are going to say 'He did the right thing. He did a good thing.' And so be it"

Chargers Coach Anthony Lynn is enjoying the brotherhood of NFL coaches, even if that means skipping breakfast

By Dan Woike LA Times March 28, 2017 at 2:20 pm

Anthony Lynn, the Chargers' new head coach, has been surrounded by well-wishers all over the grounds of the Arizona Biltmore. From the coaches he's worked for to the reporters who covered him to the owners with who he'd interviewed, everyone — to use Lynn's word — has been "cool."

But breakfast Tuesday morning? That was just plain cold.

His scrambled eggs were pushed around the plate, and the breakfast potatoes, a slice of bacon and oatmeal were all untouched after speaking with reporters for an hour during the AFC's coaches breakfast.

"Next year," he said, laughing, "I'm getting here earlier."

Maybe the biggest lesson Lynn has learned in his first months as an NFL head coach is that you never know when you're going to learn a big lesson.

None of the words shared by his colleagues stuck out as profound, job-changing ideas. But Lynn said he knows that when situations arise, the things he's learned during the league's annual meeting will surge to the surface.

"It's always been a huge brotherhood, but it's even tighter when you get here with these other 31 coaches," he said. "All they want to do is help you, give you advice and [help you] learn from their mistakes and success."

It's not a feeling he's getting too used to because the goodwill has very defined limits.

"Game day is a friendly handshake, and then, it's all about kicking somebody's," he said, knowing the 31 other coaches feel the same. "Right now, we're shaking hands, giving advice and mentoring one another."

It's a job full of perks not limited to the paycheck. Head coaches, team execs and league owners spent Monday night at a cocktail reception with a fully stocked raw seafood station and free beer, wine and cocktails being served behind a giant bar made entirely of ice.

Oh, and there were fireworks too.

But the journey to top coach, one that took Lynn to six franchises as an assistant over a 16-year span, comes with a cost.

"I think I'm further away from football than I ever have been with all the day-to-day operations of a head coach," he said. "I think I expected that. It's still different."

The brotherhood that Lynn has enjoyed so much in Arizona this week? There are elements you don't get inside your own building when you're the top guy, he said.

Defensive coordinator Gus Bradley has his guys. Offensive coordinator Ken Whisenhunthas his guys, and special teams coordinator George Stewart has his.

"There are some days I come into the office, and Ken has his group, Gus has his group, George Stewart has his group, and I'm kind of twiddling my thumbs," Lynn said. "No one wants you to come into their meetings because you come in and start changing too many things. I used to be a guy who hated when a coach would come in. I try to stay out and let them do their things because they're great coaches."

Instead of getting in the "room with his guys," which he said he misses most, Lynn is immersed in everything, including the upcoming draft.

On Tuesday, he was asked about selecting a quarterback, and Lynn didn't shy away from speaking his mind.

"I think we do have to get a young quarterback on campus. We have to start developing someone because we have two veteran quarterbacks," Lynn said, referring to Philip Rivers, 35, and Kellen Clemens, 33. "Both of them are long in the tooth. I think they have some good years left in them — don't get me wrong — but you have to start thinking about down the line too."

Lynn's been thinking down the line for years, planning and working for his shot at running his own football team.

"I did think I'd get a chance. I thought it would be a lot sooner, but I did think it'd eventually come," he said. "It was a passion. It was something that was on my heart and something I worked a lot of hours trying to accomplish. Usually it works out. If you do the right things and work your ... off, usually it works out."

And when it doesn't work out? You walk away from the table, belly empty, with a plate of cold food left behind.

Chargers head coach Anthony Lynn and the currency of truth

By Eric Williams ESPN.com Friday, June 2, 2017

SAN DIEGO -- One noticeable change at Chargers Park with the addition of Anthony Lynn is that the new Los Angeles Chargers head coach does not deal in "coachspeak."

Lynn says what he means, sometimes to his detriment. However, it's been refreshing to deal with a coach who's comfortable enough in his skin to not mince words in his dealings with both the players and the media.

In a story by Albert Breer of The MMQB, Lynn talked about eliminating distractions during offseason work and making sure the team's relocation to Los Angeles and injury history are not used as a reasons for poor performance in 2017.

"To me, that's just excuses," Lynn said. "It's the National Football League, and we're all talented. I mean, this is an elite group of men. I don't think there's a non-talented team in the

National Football League. The facts are, and I deal in the currency of the truth, we won nine games the past two years. We're below average. So we have to change some things that we're doing. We have to approach it better. We have to play better."

It's interesting to note that during the time he was interviewing for his job, Lynn still believed the team was staying in San Diego. The Chargers announced the move to Los Angeles on Jan. 12. A day later, the team announced Lynn's hiring.

"I have to be honest with you: I didn't think we were going to be leaving San Diego, I really didn't," said Lynn. "It wouldn't have mattered much. I was looking at the organization and I felt like the organization was a fit for me. But I did have to start thinking about things differently, once we decided we were moving."

Tom Krasovic of the San Diego Union-Tribune writes that it's a shame Lynn did not take over the team years ago because he believes San Diegans would have enjoyed his honesty.

Krasovic: "I don't think any NFL coach has or will deal entirely in the 'currency of truth,' but Lynn is a refreshing presence for an organization that far too often came off as tone deaf, timid, foggy, cocooned, even paranoid, from ownership down."

As Chargers receiver Travis Benjamin expressed in an interview with the NFL Network, players have appreciated Lynn's nonosense approach.

"He's laid-back, calm, cool and collected," Benjamin said. "And he means what he says. And he's a players' coach, which everyone respects. He'll call you out when he needs to, and when things need to get done, he's willing to go out there and do it."

I'm not sure I agree with the players' coach part, but I understand Benjamin's sentiment. Lynn is not worried about whether players like him or not, only that they respect him.

Lynn's job is to coax, prod and cajole players into playing to their potential, by any means necessary. It's the reason he brought on a new training staff led by John Lott and implemented track workouts to improve endurance, with the hope that better conditioning will reduce softtissue injuries when players are fatigued late in games.

Lynn's mantra has been competition in camp. He's focused on taking care of the football and improving a special teams unit that finished last in the NFL last season.

While Lynn's emphasis on telling the truth is refreshing, the new approach will lose effectiveness if the Chargers don't win games. So we'll reassess Lynn's approach midway through the regular season to see if it's really working.

Chargers' Anthony Lynn trying to buck a trend: former running backs don't make it as head coaches

By Dan Woike LA Times Friday, September 8, 2017 at 6:25 pm

Anthony Lynn wants to make something that should be obvious very clear.

"Don't ever get me wrong," he said. "I don't compare myself to Vince Lombardi."

No one would mistake a coach without an NFL victory, one entering a season as the top man for the first time, for professional football's most iconic coach — the man for whom the Super Bowl trophy is named.

But as Lynn devoured Lombardi biography after Lombardi biography, trying to study the game's best, the Chargers' new head man found himself relating. He, like Lombardi, loved coaching the nuances of the running game. He, like Lombardi, had struggled to find a head coaching job. He, like Lombardi, thought that maybe it was related to prejudice.

"In reading those books, I was like, 'Dang, there are some similarities,'" Lynn said.

The Chargers don't need Lynn to be Lombardi. They do, however, want him to get that trophy into the building for the first time. It's a lofty goal for someone with a pedigree that hasn't often transformed into a successful NFL head coach.

Lynn is trying to buck a pair of trends that have existed since long before Lombardi — running backs don't make it as head coaches and guys who coach them usually don't make good ones, either.

Lynn spent six seasons as a back in the NFL, four with Denver, after going undrafted. Upon retiring, he immediately joined the Broncos coaching staff, beginning a 17-year odyssey to getting a head-coaching job.

"Running backs, for whatever reason, become pigeonholed," Lynn's longtime colleague Rex Ryan acknowledged.

It's a conception that's existed seemingly forever. As far as modern NFL running backs go, only former Denver coach Dan Reeves transitioned into a coach good enough to win 20 or more games.

After retiring as a player and spending two years as a special teams assistant, Lynn spent the next 14 years coaching running backs in the NFL, becoming a coordinator only after Ryan fired his offensive coordinator, Greg Roman, last season in Buffalo.

After the Bills fired Ryan, Lynn served as the head coach for the final game of the season, a loss, before being hired by the Chargers.

Ryan, who coached with Lynn for eight years in New York and Buffalo, said he knew Lynn someday would be running his own team.

"He's a star. There's no doubt he's a star. And, he's going to be a star," Ryan said. "Everything

he did, man, holy [expletive], I knew I had the best coach in the league. That's how I felt."

But that's not how everyone felt, evidenced by Lynn's slow rise from positional coach.

Along the way, Lynn's frustration almost pushed him onto a more traditional path to getting a top job — coaching other positional groups in an effort to seem more diversified to NFL owners and general managers.

"I was impatient. I probably should've been more patient, but I was seeing some of my counterparts move up faster than me. At one point, I wanted to switch positions. I thought that would help me move up faster," Lynn said. "But when I looked at the running back position and the receiver position, I thought the running back position would get me more prepared.

"I'm an expert in run-game scheme. I'm an expert in protection. Protecting the quarterback is the hardest thing to do in the National Football League right now. And not only that, I'm involved in the passing game. I just felt like I was learning more at that position than if I was just coaching wideouts or coaching quarterbacks."

And, Lynn thought, if coaching running backs helped prepare Lombardi, it certainly could work for him.

Prior to becoming an icon of excellence, Lombardi — an undersized guard on the football field — orchestrated the ground game at Fordham and Army before finally being hired as the Giants' offensive coordinator.

He was 45 years old when he was hired to run the Green Bay Packers. Lynn was 48 when the Chargers hired him.

As Lynn read books like "When Pride Still Mattered" by Davis Maraniss — the one Lynn likes to recommend — he started to notice parallels that inspired him.

"I didn't know he (Lombardi) coached running backs forever. I didn't know he felt discriminated against because he was Italian — everyone was passing him up. Then he becomes an OC for a year and becomes the best coach ever," Lynn said. "I just identified with him. I loved his concepts and his philosophies. Those things you can still can coach today. Those things don't get outdated."

"He was always himself," Lynn added. "He didn't try to be like his mentors. He didn't try to be like this other guy. He was always true to Vince"

While Lynn's list of mentors is deep — Texas Tech's Spike Dykes, 49ers legend Bill Walsh, Bill Parcells and Romeo Crennel — Lombardi influenced the thing about Lynn that's impressed his new players most. Be yourself.

In Maraniss' book, he notes that a pair of laminated cards served as Lombardi's bookmarks, including one that read, "Be in peace with many but let one in a thousand be thy counselor" — a verse from the book of Ecclesiastes in the Bible.

Lynn has taken that approach to his first true head-coaching job.

Learn from Walsh, Lombardi, Parcells, Crennel and Ryan — but don't try to be them.

"He knows the importance of being real," Chargers offensive lineman Matt Slauson said. "If players see that fakeness out of you, they're going to jump all over it. I've seen a lot of coaches try to emulate, say the Bill Belichick style, and it's just not them. When you see it, it's not real and it's obvious.

"You want to be who you are."

And in a short amount of time, Lynn's players have learned who he is.

They know he's competitive. They know he's compassionate to their needs as players because he was one. They know he trusts the leaders on the team to play a big role in the direction the group goes. They know he'll tell the truth

"Don't ask him where you stand unless you can handle the answer because A. Lynn is going to tell you," Ryan warned.

And, Lynn knows to keep the "filler" to a minimum.

"If he has to say something and can do it in seven words, he's not going to use eight," Chargers safety Tre Boston said. "He doesn't like wasted movement, wasted energy. That's not him."

And, he believes he can reach anyone.

Ryan, who fittingly will be in the television booth as an analyst for Lynn's Chargers debut Monday night, remembers a running back that teams had quit trying to teach pass protection. Lynn, Ryan said, cracked that code.

"He can touch the right buttons on every single player. He's unique this way. I knew that about Anthony almost right away," Ryan said, and added, "He's very creative in the ways he'll teach."

There's a determination that Lynn possesses. It's what allowed him to keep working with running backs even if it pushed his coaching timetable back. It's how he's impacted Pro Bowlers and practice squad members. And, the Chargers hope, it's how he'll help the organization break through in Los Angeles.

Inside his office at the team's new facility in Costa Mesa, in the corner of a window that faces out to manicured green grass, there's a reminder of the formula Lynn wants to use.

On the right, there's a picture of the Lombardi that people most commonly remember — fedora, spectacles and a toothy grin. And next to the image are these words, one of Lombardi's most famous quotes: "The difference between a successful person and others is not a lack of strength, not a lack of knowledge, but rather in a lack of will."

Lynn knows his work is just beginning.

"Now is when it really starts for me," he said. "This is when you grow, when you evolve. You haven't done anything yet because if you get this and fail, it can make it worse. It starts now.

"Now, it's real."

Inside Brandon Mebane's Plant-Based Diet

By Hayley Elwood Chargers.com Monday, August 7, 2017 7:21 pm

Entering his 11th season in the NFL, Brandon Mebane decided to make a change.

After watching a series of food-documentaries that according to Mebane "all had something special" about them, Mebane decided to make the switch to a more plant-based diet. Although he said it's been harder to maintain during camp, he chose to implement the change to take control of his health and also put that new education to work.

"I wanted to look at education on the body, foods and for my kids, also," Mebane said. "The other thing is that after football, (my health) is very important (to get this weight off). During football, I wanted to try something to help my stamina so I can play longer on the field, not fatigue as quick and try to make more plays."

One of those documentaries that was the impetus for the change was What the Health? As Mebane explained on his blog last month, when he watched it, he was stunned.

"I used to think that big football players like ya boy needed meat to play effectively. However, the documentary has a number of vegan world class athletes who were at the top of their game. It was surprising to learn that we can get all the protein we need from vegetables. I haven't completely given up meat, but eating less of it has given me a new found energy. I even weigh less than I did last season. I feel explosive!"

Mebane eats three meals a day and considers his snacks "off and on." Out of those three meals, only one will contain meat. For him, it doesn't matter which meal is the meat one as he chooses it based on his mood that day and how he's feeling.

He does have a current weakness though – cookies at the training camp hotel.

"(During) lunch and dinner, I'm always putting salad on my plate along with some fruit. Then it's going around and freestyling and seeing what is around and try to figure it out."

Although the switch may seem hard, Mebane mentioned that it was actually the opposite. If it keeps him healthy and helps his game, then he's all for it.

Casey Hayward Continuing Mother's Legacy of Philanthropy

By Hayley Elwood Chargers.com Sunday, May 14, 2017 1:28 PM PDT

Mother's Day for Casey Hayward is bittersweet this year. This will be the first without his mother, Tish, after she lost her battle with breast cancer last July.

But for the cornerback, he's commemorating the holiday in a big way; continuing his mother's legacy of giving back through the family's Hayward's Hands foundation.

"Doing something in her name was nice because she was such a good person," Hayward explained. "I feel like that's the type of thing she would have done if roles were reversed. I was trying to keep this in my mom's name and do some good. We committed to giving out scholarships for the next nine years, so it's something our team decided to do."

Just over a week ago, Hayward gave away scholarships to two young women at his alma mater, Perry High School. Each was worth \$5,000.

"We decided to give a couple scholarships this year to two young women who are well-deserving of the awards. They can use the scholarships for whatever they want towards school as long as they keep their grades up. It can go for books or tuition."

Hayward's Hands is a 501(c)3 non-profit which serves Perry through community and outreach programs. Along with providing scholarships, the organization hosts an annual holiday toy drive, provides free Thanksgiving dinners and runs cheer and football camps

Giving back to his hometown is an experience Hayward never gets enough of.

"It's awesome to give back. That's what it's about. Since I've been in the NFL, I always wanted to give back as much as I could. We do so much back home in Perry. It's easy to give back and show support."

Hayward and his family have heavily been involved in the foundation since its inception. But since his mother's passing, he said they are giving it a "team effort" by collectively pitching in to help as much as they can. For Hayward, honoring his mother is the least he can do after everything she did for him and those in need of help.

"It shows the type of person she was. She would always give. She would give the shirt off her back to anybody. To start the foundation, Hayward's Hands, is symbolic. It's our name and with hands, we like to touch the lives of people. Any time we can touch people and the community, we'd love to do that."

Derek Watt Scouts Younger Brother T.J. Heading into the Combine

By Hayley Elwood Chargers.com Friday, March 03, 2017 10:40 AM PST

It's a rare occurrence, but come the end of April, the Watt family will have three brothers playing in the NFL.

All eyes are on the youngest, T.J., this week in Indianapolis at the NFL Scouting Combine.

Although T.J. announced at the beginning of the year that he was declaring for the 2017 NFL Draft, the concept of having three brothers play in the league hadn't fully donned on Derek Watt until the Super Bowl.

"We just took a minute. Our whole family was there, and we just kind of appreciated that our

hard work has paid off. In a short period of time here, that dream will come true for all three of us. It's a pretty cool feeling, that's for sure."

While he admitted he and his family never fully anticipated having three Watts in the league, Derek said the way they grew up and the work ethic that was instilled in J.J., T.J. and him doesn't make it surprising.

"It's crazy and not common at all, but we pushed each other growing up. Our dad was our coach in a lot of our sports and he pushed us hard. We wouldn't be here where we all are today without him, and our trainers and coaches who helped us throughout the way. We all have a tremendous work ethic and with (that) and pushing each other in our workouts and striving to be our best is how we got here."

Another product of Wisconsin, T.J. played linebacker from 2013-2016. After redshirting and battling through injuries, he and Derek were finally able to play on the same team again, which was something they had done many times growing up.

"We're closer in age than J.J. and I, and we lived together in college for a year and played together both in high school and college. We have that relationship of being on the same team. J.J. was always kind of envious that we had that opportunity and he never had that. It was definitely special."

Derek added that while none of them played on the same team last season, their brotherly bond was kept tight by a group chat. The three Watts would text each other after each game and provide positive feedback. As Derek put it, "We all care about each other and want to see each other do our best so we're extremely supportive."

So what will a team get in drafting T.J.?

"He's a tremendous athlete and has a lot to offer," Derek said. "His size is one of his strengths and he has a lot to bring to the table. He only has a couple years under his belt at outside linebacker, but he's taken that (position) and run with it already. I can't wait to see how he continues to develop because it will be special."

T.J. made his presence known for the Badgers this past season notching 63 tackles, 15.5 tackles for loss and 11.5 sacks. In addition, he had two forced fumbles and an interception, which he returned for a touchdown.

As Derek put it, his brother's success was not a surprise.

"I've had a front row seat to how he's developed. He played with me when I was young, and I was obviously the older guy on the teams, but he was playing. It wasn't like he was just on the team. In college, he had a couple hiccups where his injuries held him back a little bit, but really he's going to be special. In high school, he was a great player but in college he only got better."

While both Derek and J.J. have gone through the draft process, Derek said they are providing any advice they can, but are mainly eager for T.J.'s next chapter.

"We'll be extremely excited for him and will be either with him, or in extremely close contact

when he has the big day and is able to get that phone call. I don't think he'll have to wait quite as long as I did, but it's going to be a special day for our entire family. It'll be emotional and it'll be that next step. We'll obviously be very proud of him, grateful and excited for the future."

J.J. Watt Proud of Younger Brother Derek

By Ricky Henne Chargers.com Monday, April 10, 2017 11:00 AM PDT

For National Sibling Day, check out this article from November of 2016 in which Houston Texans' star J.J. Watt weighed in on his younger brother, Derek.

Sunday's Week 12 match against the Houston Texan is a game fullback Derek Watt circled on his calendar the moment he was drafted. After all, it would provide a rare chance to face off against his older brother, J.J..

Unfortunately, Houston's star defensive end won't suit up as he is out for the year with a back injury. While he'll miss the game, the elder Watt couldn't be prouder of how Derek has performed over his first 10 games as he's kept a close eye on his younger brother.

The more J.J. talks, the clearer it becomes he's a fan of Derek's game not because of his name on the back of the jersey, but for how he performs on the field.

"Derek is a very versatile player who can clear out a linebacker up the middle or catch passes out on the edge. He is very smart, works extremely hard and is always willing to do whatever is best for the team. He does a great job on special teams, and it has been fun to see him and Melvin (Gordon) on the same team this year and some of the things that they have been able to accomplish together."

He then laughs, adding, "You also have to watch out for the occasional 53-yard reception."

It's an unfortunate fact that fullbacks often go unnoticed as their dirty work in the trenches gets overshadowed by the end result it produces. However, the revitalized Chargers ground attack wouldn't be as effective without Watt, as the rookie has been a key factor helping Gordon author one of the top seasons for a Chargers running back through 10 games.

At the same time, as the 53-yard catch and run against the Broncos J.J. references proved, Derek has the ability to make the splashy play when called upon. After all, it was the longest reception by a fullback in Chargers history.

Watt joined the Bolts as the 198th overall pick in the sixth round out of Wisconsin. He enjoyed a solid career in Madison, rushing 13 times for 60 yards while catching 30 passes for 309 yards and one TD. The Waukesha, Wisconsin native particularly thrived blocking, as the Badgers routinely ranked among the best rushing teams in the country over his tenure, including a pair of seasons paving the way for Melvin Gordon.

However, when he was drafted, most headlines throughout the country focused on the Bolts adding J.J.'s younger brother instead of focusing on the merits of Derek's play. It's the

same issue facing the youngest brother, T.J., who has followed in the Watt family footsteps by staring at Wisconsin.

Nonetheless, Derek has established a legacy of his own as a rookie, and J.J. couldn't be prouder.

"This is one area where I am unbelievably proud of my brothers," J.J. said. "It would be very easy for them to be bitter about always being labeled 'J.J.'s brother' or always having someone bring my name up when talking about them. But the way that they have handled themselves, the way they have embraced our brotherhood while at the same time, working to create legacies of their own, is truly special. Everything that they have accomplished, they have earned. They have worked, sacrificed and given everything that they have to put themselves in the position that they are in. Nobody should ever take that away from them. We will always be brothers and we will always be proud of each other, but they deserve full credit for their successes because they earned

J.J. and Derek grew up extremely close as they are only three years apart in age. In fact, asked to share memories of his younger brother, the first thing that comes to mind is something many siblings can relate to.

"He loved chicken nuggets! One of the main things that I remember about growing up with Derek is that no matter where we went, no matter what restaurant we went to, he always ordered chicken nuggets. Every time."

He then pauses and gets more serious.

"The other thing that I know about Derek is how service-oriented he is. He was always extremely tough and violent on the field, but off of the field he has always done an incredible job of giving back, whether it be volunteering or hospital visits, he has always gone the extra mile to give back to those in need."

Family and football are two pillars of the Watt family. So, J.J. made sure he was able to catch Derek's last game as a high school senior as he was on a break at Wisconsin. It turned out to have a heartbreaking ending, but was a moment that bonded the two brothers.

"It's easy to talk about the good times and everyone expects a brotherhood to be strong in the good times, but one of my strongest memories between us was during his senior year of high school when I got a chance to be at his last game. Unfortunately, they lost in the playoffs. Anyone who's played high school football before knows how tough that last loss to end your senior season can be. After the game, I met him out on the field and just gave him a hug. (I) told him I'd been there before and I knew the emotions that he was feeling. I kind of let him have that moment because I knew how much work he put in and how important it was to him at the time. It's very cool to be able to share moments that we have both lived through and discuss them from a similar perspective."

Derek arrived in Madison as a freshman the same year his older brother made his debut in the NFL as the number 11 overall pick. While their college careers never overlapped, J.J. kept close tabs on how Derek was performing. It was during this time he realized his brother was also destined for a future in the NFL.

"As his career went on at Wisconsin, it became clear that he had what it takes to make it to the next level. When he picked up the fullback position so quickly after switching from defense, I knew that the playbook would never be a problem. Then as he continued to play and grow within one of the best rushing offenses in the country, you could tell that he was beginning to develop into someone who could play in the NFL."

What once seemed to be a pipedream to both play in the NFL is now a reality. J.J. is overcome with emotion each time he sees the kid who loved chicken nuggets make a big play and unleash a crushing block.

So what's it like to know his younger brother is now in the NFL?

"I have tried to come up with some elegant way to put it, but to be honest, all I can say is that it is very cool. It is one of those things that was a complete fantasy as a kid. Every young football player dreams of playing in the NFL, but to be able to play in the NFL yourself, have your brother play in the NFL and have your youngest brother playing for the #7 team in the country? That's just crazy. So it is very surreal, it is very cool and it is a testament to what hard work and dedication can accomplish."

From cruises to Zac Brown Band concerts, the Watt family album reveals tight bonds

By Jeremy Fowler ESPN.com Wednesday, June 7, 2017

The NFL has an unlikely pipeline in Pewaukee, Wisconsin, home of three draft picks bearing the same last name.

But football is only part of the Watt family blueprint.

Brothers J.J., T.J. and Derek Watt have bonded over European vacations and country concerts. They've shared packed rental cars on family trips to Florida. They drive one another to improve on the field and support one another off it

J.J. Watt, the three-time defensive player of the year, appreciated that reality on an April conference call with Pittsburgh media after T.J. was drafted by the Steelers in the first round.

"It's just a blast to watch each other have success," J.J. said.

T.J., 22, and Derek, 24 -- selected by the Los Angeles Chargers in the sixth round in 2016 -- aren't just the younger brothers of J.J., 28. They're promising NFL players in their own right. But they always have J.J.'s back, including as his fake "security team" when fans swarm the megastar on family cruises.

The Watts agreed to share a few photos of moments that helped shape them. ESPN got the story behind each one.

A goalpost and a proud grandpa

J.J. Watt came back to Pewaukee for a few days in 2011, the year he was drafted by the

Houston Texans, so the family decided to take to the local field for a photo op. The brothers savor the memories from that day because of their special guest in the picture, their grandpa Jim, who died in February 2014.

T.J. Watt, Pittsburgh Steelers outside linebacker: "We actually took my grandpa up there when my grandpa was still alive. He was our biggest fan. He was at every single practice, every single game. We thought it would be cool to get a photo shoot with everyone in the family and grandpa in his No. 1 Pewaukee jersey to match what we had. It was just really special. We're always so busy, we never have the time to take pictures."

Derek Watt, Los Angeles Chargers fullback: "Everyone [in town] knew who he was, and he always had on the Pirates gear. I know how much he meant to us all. There's also a photo from that day of my mom taking a snap, and we're in the Wing-T formation."

*J.J. Watt, Houston Texans defensive end:
"How proud [Jim] was of what my brothers and I
were able to do for our family name ... that's
why we go out there and try to live our life the
right way and work hard and do things the way
we do things: because we want to make our
family proud."

T.J. Watt: "Very, very ugly mohawks."

A very public water excursion

The Watt family loves cruises. They take one every year. This 2014 trip happened as Wisconsin basketball was playing Kentucky in the Final Four. J.J.'s star status presented a few roadblocks, but the three brothers eventually found a quiet spot to watch the game in their fresh Badgers gear (UK won 74-73). They also found time to appreciate their prospective football paths: Derek was entering the season as Wisconsin's starting fullback, and T.J. had signed with Wisconsin a year earlier.

T.J. Watt: "We can't do cruises anymore, because J.J.'s too dang famous. You get trapped on the boat. We had to find our secret hideouts. We always make the best of each moment. My parents have been on so many cruises that they have lounges they have access to."

Derek Watt: "When we were younger, T.J. and I would act like we were [J.J.'s] security team. Once he's noticed by a bunch of people, it gets crazy. He loves the fans and handles it great. Sometimes we like to eat dinner in private, but fans are usually really good about it."

'Modern-day gladiators'

Last summer, J.J. took his brothers to Europe for a 15-day excursion to Dublin, Paris, London and Rome. The goal? "See the world," J.J. said. For three football players, checking out the Colosseum was high on the agenda.

**J.J. Watt: "We'd be awake in the middle of the night, and we'd be sleeping in the middle of the day, but we'd always find time to train. We went on a jog down the Champs-Elysees [in Paris] by the Arc de Triomphe. We did a workout in this awesome weight room in London that overlooked Big Ben. It was really cool just kind of finding these gyms and being able to experience these incredible things and see all these landmarks and sights all over the world

and realize how far we've come but at the same time not forget why we get to do all these cool things."

Derek Watt: "That was the highlight of the trip: learning about the gladiators and what they did in the Colosseum. I guess we called ourselves modern-day gladiators. This was their arena where they performed."

**J.J. Watt: "I'm hoping now that [T.J.'s] been drafted, he can take me and Derek on a trip sometime."

Always room for one more vacation

The Watts did not have an extravagant upbringing, but the family prioritized killer family vacations and weekend getaways. John Watt, a firefighter lieutenant, sometimes logged overtime hours to make sure the trips were topshelf. In this picture, the Watts are enjoying a slow weekend at a Devil's Lake cabin outside Madison, Wisconsin.

T.J. Watt: "Those family trips are really important. I think we will remember them forever. Our parents were extremely hard workers."

Derek Watt: "Those trips were normal to us, but now that we're older, we know not everyone gets those things. That's why we're so close as a family."

Country music and playground games

The Watts have similar interests. Football and country music are high priorities for the three brothers. A few summers ago, J.J. blended those two worlds by taking his brothers to a Zac Brown Band concert at the Alpine Valley Music Theatre in East Troy, Wisconsin. Things got weird backstage.

Derek Watt: "We played four square with the band until 3 a.m. Things got pretty intense. We really wanted to win. There was supposed to be a whiffle ball game, but the band started putting the lines out, and next thing you know, we're playing four square."

T.J. Watt: "J.J. is really good friends with Zac. To hang out as a group in a relaxed setting and not talk football was special. Zac Brown is always lights-out."

Island perspective

Derek believes this picture took place at SeaWorld Orlando, which reminded him of driving around central Florida in an undersized rental car with luggage on his lap. The Watts were making a pit stop on the way to the coast for another cruise, which got T.J. thinking years later

T.J. Watt: "You go to new beaches every day, and it's a lot of fun, but it allowed us to not take things for granted. You go to all these cities and these islands and you see what people are living in and going through, and it really puts things in perspective when you get back on a billion-dollar cruise ship and eat whatever you want to eat. You'd go to these villages and bargain for a wooden sculpture, and it reminds you: This guy works for hours, and he only gets \$5 for this sculpture."

Chargers rookies Forrest Lamp and Dan Feeney are roommates and study buddies

By Eric Williams ESPN.com Tuesday, May 16, 2017

SAN DIEGO -- During the pre-draft process at the Senior Bowl and the NFL scouting combine, offensive linemen Forrest Lamp and Dan Feeney developed into fast friends.

Lamp said the easygoing Feeney reminded him of teammates back at Western Kentucky. The two exchanged numbers and kept in touch, never really expecting they would become teammates.

But that's what happened on Day 2 of the draft, with the Los Angeles Chargers selecting Lamp in the second round and Feeney in the third round.

"It makes it a lot easier when you know somebody," Lamp said. "I got drafted in the second and I saw Dan get drafted right after me. And as soon as I saw that I texted him and said, 'It's great to be teammates."

Not only are the two teammates, they're now roommates in a hotel near the team's practice facility in Chargers Park, as the team spends one final month in San Diego before moving operations to Costa Mesa, California.

"He's a pretty good roommate, so it's been pretty solid so far," Feeney said about Lamp. "He's pretty clean -- there's been no issues with that."

The additions of Lamp and Freeney are part of a revamped offensive line for the Chargers. General manager Tom Telesco stood pat at offensive line in 2016. With a combined salary of \$20.3 million last season, the front five did not play to that potential in terms of production.

The Chargers nearly had a 1,000-yard rusher, with Melvin Gordon finishing 3 yards away from that milestone. And quarterback Philip Rivers managed to make the Pro Bowl, throwing for 4,386 yards and 33 touchdowns.

However, the Chargers had trouble consistently controlling the line of scrimmage last season. They averaged just 3.8 rushing yards per carry, No. 26 in the NFL. And Rivers was under siege at times, getting sacked 36 times (tied for 19th in the NFL).

Telesco released three offensive line starters in left tackle King Dunlap, right guard D.J. Fluker and left guard Orlando Franklin during the offseason. Meanwhile, the Chargers signed Russell Okung to a lucrative four-year, \$53 million deal as the team's new left tackle. New head coach Anthony Lynn said he will have an open competition at left guard, center and right guard.

For now, Okung and Joe Barksdale are penciled in as the Chargers' left and right tackles. Last season's center, Matt Slauson, has worked at left guard during offseason workouts -- the same place he played for the New York Jets when Lynn served as their running backs coach.

Spencer Pulley, an undrafted rookie out of Vanderbilt last season, has worked at center during offseason workouts and Lamp spent time at right guard during rookie minicamp.

Last year's third-round pick, Max Tuerk, is expected to compete for the starting center job, while players like Kenny Wiggins, Donovan Clark and Feeney should also be in the mix to compete for time.

Lynn said the work Lamp and Feeney put in together on the field over the weekend in preparation for the first time the two will practice with the veterans on Tuesday served them well.

"With all of our communication and protection schemes we run, as rookies it's important for those guys to get into the huddle, break the huddle, get to the line, go up against those fronts and make their line calls," Lynn said. "Because things change at the line of scrimmage, so that's important for us.

"We think [Feeney] can play center for us. We've got two guards and a center position where we're kind of looking at different combinations, and he's definitely in the mix."

Lamp and Feeney were both four-year starters at their respective schools and are familiar with zone and power-run schemes, so that should ease the transition to offensive coordinator Ken Whisenhunt's scheme.

Lamp played three games at guard his freshman year before moving out to left tackle, where he spent the rest of his time at Western Kentucky. Feeney played right guard and right tackle at Indiana.

The two started a combined 97 games in college, so their durability -- something that has been a problem for the team's offensive line the last two seasons -- should not be a major concern for the Chargers.

Lamp and Feeney have used their time together as roommates to help get down the playbook.

"Absolutely," Feeney said. "I think that's one of the best ways to study -- saying it out loud and talking in your own language, and then you're like, 'Oh yeah, that makes more sense.' When you say it yourself, it just clicks differently."

Feeney understands that he and Lamp have been brought in to compete for starting jobs.

"We're football players, and we want to get out on the field and play -- that's out biggest thing," Feeney said. "But we've got to do whatever the team needs. And if they want us to get a little stronger and work on our technique instead of playing every game, so be it. But you've got to keep that competitive edge and want to play every time."

Former Notre Dame Co-Captains Reunite as Chargers Rookies

By Ricky Henne Chargers.com Saturday, May 13, 2017 5:44 PM PDT

Nearly 30 minutes have passed since practice ended, and Notre Dame's defensive captains Isaac Rochell and James Onwualu remain

tucked away in the corner of the locker room, actively rehashing the day's work.

Only they aren't in South Bend, nor part of the team's veteran leadership.

Instead, the former Golden Domers are rehashing Saturday's early morning practice during the Chargers' rookie mini camp. The Bolts drafted Rochell, a 6-4, 280-pound defensive end, in the seventh round while Onwualu, a 6-1, 242-pound outside linebacker, signed as an undrafted free agent.

"I tell people (having him here) is a game changer," Rochell said. "Just the comfortability of having somebody I'm close with here to decompress after practice and learn the defense with makes it easier."

"He's somebody I can rely on just to be honest," Onwualu added. "We hold each other accountable. We've built that (trust) through four years. Having him on the field with me every single snap, I can look at him and he'll push me to keep on going. We have that bond together we built in college. And like he mentioned, learning the defense could be a steep learning curve. Being able to help each other take that step, which is a difficult thing for a lot of the rookies, definitely helps."

The pair first met over five years ago during the recruiting process to Notre Dame.

"When I was being recruited they told me, 'You are going to be great friends with Isaac Rochell," Onwualu recalled. "I had just finished up a mission trip, and so did he. We were doing similar things in high school and had similar interests. We became friends early on and got closer throughout college."

Their relationship grew tighter each season, especially last year as the two served as the team's only defensive captains during a rocky season in South Bend. After going through those trials and tribulations side-by-side, they trust one another to lean on when times get tough.

As fate would have it, both players were in Manhattan on the final day of the draft. It was only fitting that they celebrated their NFL future together over a home cooked meal Onwualu's mother cooked at his brother's apartment.

"I was drafted and left to get something to eat," Rochell said. "Then he texted me something like, 'See you in Cali!' I got super hyped! I called him and he told me he was coming out here, so I was super excited. We were in the same city, so we celebrated together. That's what's crazy. We worked out together from our Pro Day until the draft. Every day we were getting together stressed over where we were going to go. Then we end up on the same team. It's just crazy."

While Rochell learned his future in the seventh round, Onwualu had a decision to make once the draft ended.

The linebacker didn't lack for suitors.

In fact, 17 teams contacted him when the draft ended offering him a contract, but there was no doubt in his mind he had to don the lightning bolt. Not only does he believe Defensive Coordinator Gus Bradley's system suits him to a tee, but he also grew up a fan of the team.

"I still have LaDainian Tomlinson's poster above my bed," he laughed. "I've been a Chargers fan since I was younger. I was a running back growing up, and he was my favorite player. Then I made a visit earlier in the process with the Chargers, and met the coaches. They explained to me where they saw me fit, and I saw an opportunity to help the team. I'm excited to be part of the organization, and help the team as they make the transition to L.A."

Chargers rookie Isaac Rochell has come a long way since 'hating' football

By Dan Woike, LA Times July 29, 2017 at 4:05 pm

The bright beams of sunlight were making it hard to be outside for long stretches without sweating through a shirt.

In 2006, Isaac Rochell stood on a football field outside of Atlanta. He looked around at his peers, worshippers of one of the South's favorite religions, and thought, "This might not be for me."

The bright beams of sunlight were making it hard to be outside for long stretches without sweating through a shirt.

In 2006, Isaac Rochell stood on a football field outside of Atlanta. He looked around at his peers, worshippers of one of the South's favorite religions, and thought, "This might not be for me."

"I hated it," he said.

Then Rochell became a Charger — at Eagles Landing Christian Academy — right as he was learning to love a game his body would be built for.

Sunday, the 6-foot-4, 280-pound Rochell will take the field as a Charger again, this time as a professional, a seventh-round defensive lineman from Notre Dame with no guarantees of a spot on the final 53-man roster.

It's an extended job interview for one of around 50 guys competing for the 10 or so available roster spots.

"Half of us won't have a job (at the end of camp), essentially. I definitely think about that," Rochell said. "If someone tells you they're not, they're either making way more money than I am or they're lying. That's just the truth of it."

Rochell is part of a Chargers rookie class consisting of seven drafted players and a handful more of undrafted ones, including his teammate at Notre Dame, James Onwualu.

Training camp will cap a process that Rochell called "super-duper stressful" – a transition from someone playing football to someone earning a living from football. It has included the Senior Bowl, the NFL Scouting Combine, pro days, private workouts, interviews and finally a seven-round stomach-torturing event, the NFL draft.

From there, rookies almost immediately get thrust into minicamp and then offseason practices as they start to try and prove why they should be one of 53.

"It doesn't consume my thoughts. At the end of the day, I have to play well. I have to get better. And, I have to set up myself up for success," Rochell said. "Thinking about that stuff doesn't help anything — but inevitably, you think about it."

The Chargers' evaluators don't mind their players thinking about their professional futures because they're thinking about their professional futures, too.

"For all of these guys, you're not on scholarship anymore," Chargers general manager Tom Telesco said. "This is what you do for a living. Everybody that comes here is coming to take someone else's job. That's just the way it is."

Rochell said he understands that mentality — it's a must for him if he's going to succeed in the NEI

"When you're getting recruited, those teams owe you something," he said. "Here, it's now your responsibility to prove your worth. You're not owed anything."

That's how a seventh-round pick should think. For a first-round pick, like Mike Williams, things are a little different.

Slowed by a lower-back injury, Williams doesn't have to worry about earning a spot on the team. He'll have one — and loads of guaranteed cash — since the Chargers invested the No. 7 overall pick on him.

The team is hopeful he can avoid surgery on the back, steps that can be aided if Williams can make the smooth transition from Clemson Tiger to pro. And, with Williams placed on the active/physically unable to perform list Saturday, he's going to have to find other ways to stay involved.

"One thing I talked to him about ... mentally, if you're out here and not practicing, it's going to be hard on you," Telesco said. "But, he's young and I think he can handle it. He's said all the right things. We'll have a plan together as far as his rehab is concerned and he's got to stay on top of the details.

"This is his job now."

Williams has already been hired. Rochell's just trying to secure his spot.

He's got other skills — he used to build fences all around the family's farm. He helped raise cows and goats. He's fed the pigs.

But since falling hard for football, the dreams have changed. He'd rather use his quickness to get around an offensive guard to get to the quarterback, or his strength to beat a tight end and blow up a rushing play on the outside. He'd rather be immersed in a locker room and play in front of the Los Angeles Chargers' first crowds.

Wanting that job, though, and getting it are two very different things.

"You know there's a potential of guys getting fired," Rochell said. "That might intensify things."

Chargers linebacker Jatavis Brown focuses on proving doubters wrong and believers right

By Dan Woike LA Times September 22, 2017 at 3:50 pm

The ride to the game is a calm, peaceful, spiritual one.

Jatavis Brown, the Chargers' second-year linebacker, will tune into gospel music — a fitting start to a Sunday that has him playing in some of football's holiest cathedrals. It relaxes Brown, he says.

Described by teammates as a "laid-back dude," Brown speaks with a soft voice and wears a polite, kind smile — until he walks out onto the field for Sunday's first sweat.

The gospel is nowhere to be found. The headphones, they blare Lil' Boosie, a Southern rapper with lyrics that probably need to come with a nonstop ticket to confession. From "Mind of a Maniac" to "Loose as a Goose," a song that's not about zoology, it's what Brown uses while he gets his mind right.

He's not the only person in the NFL to undergo this transformation — it's a necessary duality that allows rational people to fling their bodies against one another at top speeds. And, it's a necessary transformation to get Brown to the place he needs to be to accomplish his lone mission.

"Sunday is game day. I'm all focused about business and my one goal is to win," he said. "Once you go out there, you just flip."

Whether Boosie or the Bible, whatever Brown's been doing, it's working. Through two weeks, he's the NFL's leading tackler, using his speed and toughness to make up for a 5-foot-11, 212-pound frame that might be considered "undersized."

But players such as Brown are not concerned with prototypes.

From the football-crazy state of Florida, Brown desperately wanted to play football at Miami — the Harvard Law of linebacking. Trouble was, they didn't want him. In fact, no one in Florida wanted Brown. He didn't receive a single scholarship offer from a state school.

Akron, though, saw something in the two-star recruit, and it didn't take long for him to pay back their investment. After he adjusted to winter ("A Florida kid up in the cold? It wasn't a match," he said), Brown became one of the best players in the Mid-American Conference. He had more than 100 tackles as a sophomore and after his senior season, he was named the MAC's top defender.

But when it came time for the NFL draft, executives called 174 names before the Chargers selected Brown in the fifth round. He was happy to have a new home and upset it took so long.

"I'm always going to have that," Brown said. "Of course, everyone felt like they should go in the first round. I'm one of those guys that feel like

that. I should've gone higher. But, it is what it is "

He won't be the only player Sunday who feels that way when the Chargers host Kansas City. Chiefs rookie running back Kareem Hunt, the NFL's leading rusher through two weeks, lasted until the 86th overall pick, after starring in the MAC at Toledo. Chargers starting safety Jahleel Addae didn't even hear his name called in the draft after playing at Central Michigan. Only Kansas City offensive lineman Eric Fisher — the MAC's only No. 1 overall pick ever — can't claim he was overlooked because of his road to

"You get a chip on your shoulder," Addae said. "As a competitor, no matter who you are, you think you deserve to be drafted or to go to a big school. When it comes down to it and decisions are made and you're not one of the guys you thought you were going to be, I think it drives you. I think it fuels you.

"And, I think you can see that in how Jatavis goes about his business."

Brown's nowhere near being a finished product. Last Sunday against Miami, Brown was beaten by wide receiver Kenny Stills for Miami's lone touchdown. Still, he was in the play athletically, one of the reasons defensive coordinator Gus Bradley is so high on him.

Bradley said the Jaguars, where he previously worked, were very high on Brown's potential and thought he'd be a great fit in his defense. And, when he had the chance to coach the Chargers, seeing Brown helped make the decision easier.

"We thought he was a great fit for this system," Bradley said.

Like Addae, Bradley sees the chip on Brown's shoulder — the Boosie side — and he knows it can't be helped.

"It's in him," Bradley said. "That's why he's made it. That's the only way he knows."

But there's another side of that the Chargers are hoping Brown sees.

"Some coaches would say, 'I want players that have a chip on their shoulder because they're always trying to prove people wrong.' My thing with Jatavis was — how about proving people right?" Bradley said. "We believe in you. Your teammates believe in you. Prove us right."

Sunday, after the musical prayers are sent to the heavens in his black Range Rover on the ride to StubHub Center, Brown will put the headphones on, focusing on proving the doubters wrong and the believers right.

"Welcome to the mind of a maniac," the lyrics will say.

Brown will get to where he needs to be — from Florida to Ohio, from the MAC to the NFL, from gospel to Boosie.

"The whole experience," he said, "the whole route getting here — when I look back on it, I know everything happened for a reason."

From GoT to GOAT: Joey Bosa's Impending Stardom Has No Limits

By Dan Pompei Bleacher Report September 27, 2017

COSTA MESA, California — Picture Joey Bosa as a Dothraki warrior—shirtless, hair pulled back in a tight bun, leather wraps around his forearms, straps around his chest. Visualize him swinging an arakh in the shadow of dragons, charging toward an army of White Walkers and wights

It could happen.

Bosa, the Chargers defensive end and reigning Defensive Rookie of the Year, loves him some Game of Thrones. He has watched the entire series in sequence twice and has seen many of the episodes more times than that. He currently is reading the first volume of A Song of Ice and Fire, the book series that Game of Thrones is based on.

Of course, being famous and connected and right around the corner from Hollywood, Bosa could take his interest beyond observation. His agency also represents the wildly popular HBO show. So he and his agent, Brian Ayrault of Creative Artists Agency, have talked about having Bosa make a cameo appearance on Thrones, as fellow CAA client and Mets pitcher Noah Syndergaard has.

At 6'5", 280 pounds, with a warrior's nose and chin, Bosa has the look of a character conjured from a glorious imagination. It is as easy to envision him on a battlefield outside King's Landing as it is on a battlefield in the StubHub Center.

"Having an opportunity to meet the actors and be a part of my favorite show would be awesome," he says.

Just don't give him any lines.

"Maybe one day. But as of now, no chance. I'm just not good at [acting]," he says. "I'll either start laughing at myself if I'm trying to be serious, or I think I look super corny and won't take myself seriously. I've tried all the time when we do video shoots. When they tell me to show some personality, I never like doing any of that. I'm awkward out there."

Bosa may have star written all over him, but you wouldn't know to hear him tell it. He is a little shy and most comfortable around his family.

He may be living and playing in the shadows of Hollywood now, but he is a football player, and really, except for a cameo, that's all he wants to he

His best friend is his brother, Nick Bosa, the Ohio State sophomore defensive end who is likely to be a high first-round pick in the 2019 draft. Joey and Nick play the same position as their father, John, who also was a first-round pick. Joey went third overall last year; John went 16th overall to the Dolphins in 1987.

Mom Cheryl passed along football genes too. Her brother Eric Kumerow also was a first-round defensive end—the Dolphins chose him 16th overall in 1988. Cheryl's biological father

was Palmer Pyle, a sixth-round pick of the Baltimore Colts in 1959 who played guard.

So Joey was born for this.

Legend has it that in the 1920s three mobsters ran afoul of Al Capone's gang. As street justice would have it, they came across a man with a baseball bat, and they paid for their indiscretions with their lives. The man wielding the bat allegedly was Tony Accardo, aka "Joe Batters."

Accardo, who rose to become boss of the Chicago mafia in the 1940s and '50s, is Bosa's great-grandfather on his mom's side.

You think Bosa is tough? "You block him once, it won't happen again," says Larry Johnson, Bosa's position coach at Ohio State. "He will come twice as hard. That's the kind of guy he is, a fierce competitor."

Johnson says when Bosa is finished playing, his name will be among the best pass-rushers ever. Ohio State coach Urban Meyer has seen 62 of his players drafted and once told The Audible podcast that Bosa may be the best player he's ever coached. Chargers coach Anthony Lynn told John Clayton that Bosa wants to be the best to ever play the game, and he has a chance to be.

Since Bosa's first game in Week 5 of last season, the only player in the NFL with more sacks is Vic Beasley of the Falcons. Bosa and Calais Campbell of the Jaguars each have 12.5, while Beasley has 16.5.

Bosa is the Chargers' hope for the future. If they are going to claim a city that is ambivalent to them and if they are going to reverse the standings in the AFC West, Bosa almost certainly will have to lead the charge.

But he won't be doing it on Hollywood Boulevard. He lives on a quiet street in a suburb populated mostly by families, and he's in his element there.

Mom taught him how to cook, so now a typical night may include grocery shopping and cooking skirt steak, pasta and broccoli for one while watching Food Network or South Park. Bosa has not met a single celeb since moving to the City of Angels. And that's cool with him.

His focus is on being the best player he can be and making his team the best it can be.

"We are trying to win football games and win the division," Bosa says. "Along with that, we'll win fans and win the city of L.A."

He knows he can't take seven kingdoms at once, however. It's one battle at a time for Bosa

There have been comparisons to the great J.J. Watt

Derek Watt, Bosa's teammate, will tell you Bosa reminds him a little of his brother. "Both are dominant players," the fullback says. "They both use their hands very well. They both are relentless and do whatever they can to get to the guarterback."

Bosa also has been compared to Jeff Spicoli, the stoner surfer played by Sean Penn in the 1982 movie Fast Times at Ridgemont High. Prior to the 2016 draft, Bruce Feldman of Foxsports.com quoted an unnamed scout who said Bosa reminded him of Spicoli.

Bosa talks in a deep-pitched, slow-cadenced, singsongy, surfer-dude kind of way.

"I don't see the [facial] resemblance, but I get the resemblance in the voice," Bosa says. "I'll take it. People have been called worse."

And then, as if on cue, Chargers safety Jahleel Addae walks by. He is one of Bosa's many friends who does a Bosa imitation.

Addae (with Spicolian inflection): "What's up, .loe?"

Bosa (more Spicoli-ish than usual), imitating the imitators: "Hey, Joey."

Bosa, who also has been called "Joey Bro-sa," is in on the joke.

"He's a meathead, but he's a football meathead," the scout told Feldman.

But really, he is no meathead at all. Unless, that is, meatheads score 37 on the Wonderlic (the average is 20). Of course, Bosa had taken a practice test before taking the Wonderlic at the combine, as any well prepared prospect would. On the practice test, he scored a 39.

At Ohio State, Bosa majored in business finance and had a 3.0 grade-point average.

Like Spicoli, Bosa enjoys the beach. But he's not a surfer dude. Bosa would rather lie on the sand than ride a wave.

He does not have Spicoli's stoner eyes. However, his eyes are very interesting. The right is blue; the left is green—a benign genetic condition called heterochromia.

The longer you look into those eyes, the more you see.

Backflips have come easy to Bosa since he was in high school. He started doing them in the ocean at the point where the water drops and then on a trampoline. He hasn't tried one in a while but is certain he could nail it.

His offseason mission was to become even more athletic. Bosa hired former Chargers assistant Todd Rice to be his full-time trainer. Rice focuses on pliability and has helped Bosa improve his flexibility, speed, explosiveness and lean muscle mass. In the process, Bosa also has eliminated what had become chronic back and knee pain.

He often works out with his trainer in the gym in his garage, about a 15-minute drive from the Chargers' Costa Mesa training facility. His gym is done up right, with dumbbells up to 120 pounds, a half rack with weights, a squat trainer, a back extension machine, a benchpress bench, a lat pulldown apparatus and a seated row machine.

"It was an investment," he says.

While his teammates were sweating and learning and bonding during the first five weeks of OTAs and minicamp under their new coaching staff, Bosa was in Florida working with his trainer.

"Let's just say the guy I'm working with, I like being able to do my work with him," he says. "When it's not mandatory, I'd like to continue doing what I know is working really well."

Most young players wouldn't be so bold. Bosa, however, has shown he is not timid about standing apart if he feels it's best.

After Bosa and three teammates were suspended for the first game of the 2015 season at Ohio State for a rules violation, Bosa moved out of the apartment he shared with running back Ezekiel Elliott to live by himself. Elliott had been his roommate since he walked on campus, but Bosa needed to be away from noise, away from temptation.

When he and his agent didn't like the contract the Chargers were offering (it included a partial deferment of his signing bonus), Bosa sat out minicamp, training camp and the preseason.

Bosa will be his own man.

"I think first of all, it has to do with the great support I've always had from my family in anything I do," he says. "Then I think it has to do with me having confidence in what I'm doing so I can feel comfortable standing up for what I am doing and who I am."

But when Bosa is with his teammates, he is all-in. A few of Bosa's teammates, including linebacker Kyle Emanuel, often follow him in his stretching routines.

"A really good teammate" is what Chargers defensive tackle Brandon Mebane calls him.

Every week, Johnson gathers his defensive linemen in a meeting room in Columbus and shows them tape of how Bosa performed for the Chargers the previous weekend. This, he tells them, is how to do it.

"It reminds them you have a tool box, and if you can use all your tools and be consistent with them, you can have success," Johnson says.

Of all the things that make Bosa special, his technique and hand use are the most significant. It was Johnson who flipped the switch for Bosa. The 21-year college coaching veteran taught Bosa the same techniques he taught Courtney Brown, Jimmy Kennedy, Tamba Hali and many others.

When Johnson became the Buckeyes defensive line coach after Bosa's freshman year in 2013, the two of them watched about 750 plays of Bosa from the previous season. Then Johnson told Bosa he needed a narrower stance, more hip flexibility and greater hand speed. He taught Bosa drills to achieve the goals, and Bosa worked them over and over and over.

He still does.

During one practice in camp this summer, Bosa watched Mebane's rush from the sideline. He thought he saw a way for him to be more effective.

"He told me to swing my hips more," Mebane says.

It speaks to Bosa's self-assuredness that he is giving a tip to Mebane, a 32-year-old and 11-

year veteran. And it also speaks to his understanding.

"I have not seen anyone with his feel for the game at such a young age," Mebane says. "It was almost like he had some kind of advanced placement classes for football."

His go-to moves are a power rush, an inside counter and swipes on the outside. And then he has an array of hand moves and reactions with those pass rushes. He is a stickler about being able to rush the same way from the left or right, which is important because new Chargers defensive coordinator Gus Bradley is deploying Bosa in multiple positions.

"Not only does he have a variety of pass-rush moves, but he's good at them," Bradley says. "You usually see guys with just speed. He can use speed to power, jump cut and come inside. He has a good, instinctive feel for it."

Instinct and dedication are a powerful combination.

Bradley says Bosa is "24 hours" in his approach and that he works as if every day is Sunday.

"He's very regimented," he says. "Everything is a routine. If something works for him, he doesn't want to get away from it."

Doing the same thing over and over is the essence of Bosa. It's why he was able to have a two-sack performance in his NFL debut after missing so much time. It's why he didn't have any performance valleys last season. And it's why he is the last player anyone suspects will have a sophomore slump.

"From a mental aspect, he's really good at not letting outside factors affect him," Emanuel says. "That was evident last year with the contract thing, coming in late and what he was able to do throughout the season. It was really impressive."

Bosa shares personality traits with a number of the characters on Game of Thrones. The focus and honor of Jon Snow is evident in Bosa. You can see Davos Seaworth, loyal and wise, in him. He could even be compared to the cunning and ruthless Tywin Lannister.

But he not exactly like any of them. "Really, I'd like to think I don't relate to any of these crazy characters," Bosa says. "It's hard to put one personality on one of them because it changes so rapidly on the show. You love somebody, and then the next episode, you despise them."

The character he relates most to, he says, is Gregor Clegane, The Mountain. The massive Clegane is an intimidating, domineering force for which foes have no answer.

The Mountain doesn't have much to say. It's just the type of role Bosa might want on the show

And just the type of force he is becoming in the NFI

Chargers' Slauson wants to pay it forward

By Dan Woike LA Times June 25, 2017 at 4:50 pm

Following one of the Chargers' final minicamp practices of the summer, Matt Slauson found some shade and started to work through all the tape holding his gear in place. His ankles, wrists, fingers were more Scotch than skin, and the process looked tedious.

But asked about the players who have influenced him most, Slauson ran through a list of former teammates with ease.

"Branden Moore, Nick Mangold, Alan Faneca, Damien Woody ..."

One by one, he named the players more experienced than he was when he walked into the New York Jets' offensive line meeting room after being picked in the sixth round of the 2009 draft

"Every day I think about those guys and what they taught me," Slauson said. "It's why I'm still in the game today — because of them."

Now entering his eighth professional season, Slauson is in a position to pay all of that forward.

The Chargers will enter this season with an overhauled offensive line. Three starters from last year — tackle King Dunlap and guards Orlando Franklin and D.J. Fluker — have been released. Three of the team's seven draft picks were used on offensive lineman. Their biggest offseason acquisition, Russell Okung, plays left tackle.

The shakeup was in the works nearly all offseason, with coach Anthony Lynn talking about it during the NFL Scouting Combine and at the league's annual meetings a month later.

"We're going to play around with that puzzle," he said of the line.

The puzzle, it turns out, gets easier to solve when you have a player such as Slauson.

While playing for Nebraska in college, Slauson moved all over the offensive line. His role with the Jets was on the interior, where he played left guard. That remained his primary position until he started a handful of games at center for the Bears.

After being released by Chicago, Slauson signed with the Chargers and took to his new position, snapping the ball to Philip Rivers on nearly every down during the 2016 season. This offseason, he has slid back to left guard, with Spencer Pulley and rookie Dan Feeney taking the bulk of the first-team reps at center.

"Every young guy is taught when you come into the league, if you're not the solidified starter in one spot, you've got to be able to play them all," Slauson said. "Even now, that's what we're telling guys. ... You have to play all over the board. And I believe it helps a lot. Then you get to learn the offense and what we're trying to accomplish as a group instead of just learning that one spot."

Though Lynn said it's difficult to evaluate offensive line play before the team puts on pads and starts hitting, the new group of linemen is laying a foundation for some necessary continuity and cohesion.

"Everything we're doing now is building towards that. Now, when the pads come on, the timing is going to be a little bit different," Slauson said. "But, right now, I'm getting to learn how Russell works, how he wants to step. He's getting to learn my timing of getting into a fit and how we communicate together. All that stuff is really important at this time. Now when the pads come on, everything is going to get notched up a little bit."

Versatility on the line was something the Chargers clearly wanted in their young offseason acquisitions. Second-round pick Forrest Lamp starred at tackle before moving inside to guard this summer. Feeney, a third-round pick, played all three positions in college, and sixth-round selection Sam Tevi can work at either right or left tackle.

Lamp and Feeney, in particular, have impressed Slauson with their instincts and aggression — two of the most important qualities in an offensive lineman.

"They play great with their hands, and that's really hard for young guys to do — to have the confidence to throw your hands out there and really try to get all over a guy," he said.

Young linemen are often more reactive to the defense, trying to figure out where their assignment is going instead of simply knocking them off course right away.

"These young guys are all about taking the fight to them. It's really impressive that they already have that demeanor," Slauson said. "As far as how they move and react, when things start really going and they're throwing exotic blitzes, they react in the correct ways. That just doesn't really happen."

In some part, their long-term success will be contingent on Slauson's ability to convey the lessons he learned from the vets in New York, lessons he has used to make his job on the offensive line a career.

"I think a lot of it is just the 'want to' of the younger guys, looking at the older guys and asking, 'What did they do that got them here?' "he said. "It's trying to emulate those kinds of guys. And, obviously, versatility is huge, but it's also how they approach the game, how they approach every day, how are they a pro, what does being a pro mean and what does that look like. It's just doing that.

"...Ten years down the line when I'm done, when I'm watching them play from the couch, I'm going to be like, 'I was a part of it.' "

Melvin Gordon is happy that his father, and biggest supporter, is out of prison

By Mike DiGiovanna Los Angeles Times September 3, 2017 at 11:00 am

There is not a hint of anger in Melvin Gordon's voice or condemnation in his words, only gratitude for a father who "kept food on the

table for me and my mom and kept a roof over our heads," the Chargers running back says.

That his father provided for the family by selling cocaine, which led to a drug-trafficking charge and a five-year stint in federal prison, has remarkably left Gordon neither conflicted nor confused.

"You know what? Everyone makes mistakes; no one in this world is perfect," Gordon, 24, said. "The quicker you understand that, the faster you forgive.

"Some people are put in positions of making decisions they need to make for their family to survive. As a kid, you understand that. But I'm in a position now where he doesn't have to make bad decisions anymore."

Gordon — a 6-foot-1, 215-pound bundle of brute strength, breakaway speed and long, flowing dreadlocks — was a 2014 Heisman Trophy finalist at Wisconsin, racking up 4,915 yards rushing and 49 touchdowns in four seasons and setting a then-NCAA record with 408 yards rushing against Nebraska.

A first-round pick of the Chargers in 2015, Gordon struggled as a rookie, rushing for 641 yards with no touchdowns and six fumbles before emerging as one of the NFL's most promising young backs in 2016, rushing 254 times for 997 yards and 10 touchdowns and catching 41 passes for 419 yards and two touchdowns.

Gordon's father, who is also named Melvin but goes by "Big Bo," was instrumental in Gordon's development as a football player.

When Gordon was barely old enough to snap chinstrap to helmet, Big Bo would rummage through garbage cans for empty water bottles and set them up as cones in a park near their house. Gordon zigzagged through the agility course, working on cuts and bursts.

Bo set up a weight room in the basement of their Kenosha, Wis., home and monitored Gordon's strength and conditioning program through high school. Bo dissected video of NFL greats with Gordon, stressing the elusiveness of Barry Sanders and toughness of Walter Payton.

Bo attended every one of Gordon's prep games, sprinting down the sideline with his son on many of the 38 touchdowns Gordon scored as a senior at Kenosha's Bradford High.

"He was a huge influence on my football career, my mom too," Gordon said, referring to Carmen Gordon, who remains married to Bo. "They never missed a game, man. They were very supportive. My dad was like my workout partner. He definitely taught me a lot of stuff. He's been there every step of the way."

Until he wasn't.

In March 2012, when Gordon was a 19-year-old redshirt freshman at Wisconsin, Bo was sentenced to 10 years in prison for his role in a northern Illinois cocaine-dealing ring and a concurrent three-year sentence for drug dealing in Kenosha County.

The longer sentence was reduced twice, and Bo — who served time in federal correctional institutions in Pekin, III., Duluth, Minn., and Elkton, Ohio — was released last December.

Gordon asked that his parents, who attended most of the Chargers' training-camp workouts in Costa Mesa in August, not be interviewed for this story.

Speaking to Bleacher Report last fall, Carmen Gordon, 49, said federal authorities began investigating Bo when Melvin was in junior high school and that Bo was a "manager" in the drug ring.

"He wasn't a typical drug dealer," Carmen told the website. "He moved big, big weight."

Gordon, the only child of Bo and Carmen, didn't know the particulars of Bo's business but was aware of his involvement, no matter how well Bo separated drug-dealing from fatherhood.

"It was not a secret," Gordon said. "You kind of know everything that's going on. But he was a good father. He did what he needed to do. He made me breakfast every morning. He made sure I never went to sleep hungry."

Any anger or resentment Gordon felt about his father's prison sentence was channeled into the weight room, film room and onto the field. Gordon developed a reputation as a workout fiend at Wisconsin.

"It just gave me motivation," said Gordon, who stayed in contact with Bo through regular emails and occasional prison visits. "It was hard to run the household and take care of my mom when I was in college, but I wanted to be in a position to be able to take care of them when I got done with school."

The four-year, \$10.7-million rookie contract Gordon signed with the Chargers eased the financial burden on his family, and Bo's release from prison restored the household.

For the first time since Gordon's first season at Wisconsin in 2011, Bo watched his son play in person when the Chargers faced Seattle in the Aug. 13 preseason opener at StubHub Center. Bo plans to attend every home game this season.

"It means a lot to have him back here watching practice, watching me play on game day," Gordon said. "I know it's something he missed for a while. To have him back is a beautiful thing."

Bo always encouraged his son "to be the best running back ever." The first step toward greatness would be a 1,000-yard season, a threshold Gordon — who missed the final three games of 2016 because of knee and hip injuries — fell three yards short of last season.

"That was a big goal of mine," Gordon said. "To be that close and to fall short, you think about so many runs where you got tripped up on ... honestly, three yards? I'm gonna look back when I'm done and be highly upset."

Gordon caught only 22 passes for 228 yards in four college seasons, which wasn't necessarily an indictment of his pass-catching skills.

"We had pass plays at Wisconsin," Gordon said, "but when you're busting off 60-yard touchdowns rushing, why pass the ball?"

Any concerns the Chargers had about Gordon's hands coming out of college were quickly put to rest.

"He's had some big gains in the passing game, whether it was a check-down or a design screen to him or moving across the middle and catching the ball," offensive coordinator Ken Whisenhunt said. "He has talent in that area ... and that's a great asset for Melvin."

Alfredo Roberts, the Chargers' first-year running backs coach, is a former tight end who was a Dallas Cowboys teammate of Emmitt Smith, the NFL's all-time leading rusher, in 1991-92.

Roberts said Gordon is bigger and faster than Smith, and catches the ball as well as Smith. He has been especially impressed with Gordon's speed and athleticism and said he's "in awe" of how well Gordon moves in space.

"Emmitt is in the Hall of Fame, and the cement is still wet on Melvin," said Roberts, a former Jacksonville, Cleveland, Tampa Bay and Indianapolis assistant. "We'll see what his body of work is, but I think he's gonna have a great season."

If not, it won't be for lack of effort. After his subpar rookie year, Gordon sought out star running back Adrian Peterson — whom he did not know — for advice, because "he's one of the best to do it, and I need to learn from someone like that while I can," Gordon said.

Gordon has spent several weeks during the last two offseasons training in Houston with Peterson, who ranks 16th on the NFL's all-time rushing list.

"From the outside looking in, you're never sure about a guy's temperament, his work ethic, his habits, how good he really wants to be," Roberts said. "From day one, Melvin looked me in the eye and said, 'I want to be the best — not just good, but great — and I want to work on it.'

"He has all the tools. He can run, catch, he's big enough to protect, and he has the want-to. He's conscientious, he's a great teammate, and he's still growing."

Davis tries to prove he's more than speed

By Andrew Campa Los Angeles Times August 7, 2017 at 12:15 am

COSTA MESA — In many ways, it's been speed that has always put Michael Davis on the map.

While the Glendale High football team won a total of six games during Davis' three seasons and missed the postseason each year, the Jewel City native still lined up against some of the country's greatest youth athletes during the track and field season due to his elite sprinting.

That speed turned into a scholarship to Brigham Young University and a four-year career in which Davis participated in four consecutive bowl games.

Yet, a disappointing senior season in which Davis ceded playing time and his starting position as a defensive back to a freshman seemed to spell doom.

Again, however, it was speed that saved the day, as Davis ran a blistering 4.34 second 40-

yard dash at BYU's Pro Day in Provo, Utah on March 24.

From flash in the pan to flash again, Davis garnered interest from NFL teams.

That interest didn't immediately pay dividends as Davis went unselected during this year's NFL Draft, which concluded April 29.

Fortune turned quickly for Davis as that same night he became one of 15 players to sign a free-agent contract with the hometown Los Angeles Chargers.

Since that evening, Davis has been determined to make the cut and the final 53-man roster.

As the team moved its practices to Costa Mesa High on July 30, Davis was out to prove he can put up impressive numbers outside of a stopwatch.

"I would say yes, in certain scenarios, yes,"
Davis said when asked if people think he's just
a speed guy. "Obviously, people just say, 'Hey
Michael, your speed' and they try to get me off
the line. They know I have the speed to catch
up. But more, I prefer [using] my technique and
it's easier and better not to use my speed then
technique, but my technique and then speed."

Davis played in 48 games with the BYU Cougars and made 30 starts with 110 tackles, 17 pass break-ups and one interception.

While the pick came against Michigan and resulted in a return for a score, the one career interception has become a sore subject.

The 6-foot-2, 195-pound defensive back has tried to change the perception that he can't create turnovers.

His first notable action came May 23 when Davis tipped a pass by starting quarterback Phillip Rivers that was intercepted by teammate Tre Boston.

For Boston, taking young players like Davis under his wing has been a privilege.

"I just come in and try to be a veteran and try to teach the things I know and everything I've learned over the years," Boston said. "I try to install a whole new culture for these guys."

The turnover drew the praise of Chargers defensive coordinator Gus Bradley and the eyebrows of coaches and teammates.

Perhaps Davis' biggest play this summer took place Monday during drills when star running back Melvin Gordon broke free and had an open path to the end zone.

At the last minute, Davis came from across the field and ripped the ball from Gordon's grip, which elicited the cheers from an overflow crowd.

"Melvin said, 'You know what, I hate ya'll.' He said, 'I hate ya'll,'" Davis said through a laugh of his interaction with Gordon immediately after the play. "He smiled and it was all fun and games, but we're all working here grinding to get a spot."

For Davis, the play served as vindication of his ability, though he still felt the need to explain his lack of takeways in college.

"I wasn't really always around the ball in college," Davis said.

Though grateful for the opportunity to be practicing with the Chargers, Davis isn't just happy to be at camp. With injuries to Chargers defensive backs Casey Hayward and Jason Verrett, Davis sees an opportunity to grab a roster spot.

"Casey Hayward is a good cornerback, but when he got hurt in practice with his ankle, that gave me an opportunity to go and start something with the [starters]," Davis said. "I just seized the opportunity because, you know, not too many undrafted rookies get that opportunity to start right away. To be honest, I tried to seize it."

Davis has seen action with the first-team defense, which puts him against Los Angeles' talented receiving corps and Pro Bowl quarterback Rivers.

"When I'm in the moment, I don't think about going against him," Davis said of Rivers, "but afterward when I'm on the sideline, I can't believe I'm going up against one of the greats."

On Wednesday, Davis primarily saw action against back-up quarterbacks Mike Bercovici, Kellen Clemens and Cardale Jones.

That changed in one series of three plays as Rivers completed a 40-yard pass down the sideline, which led to wholesale changes on defense. Davis and second-year cornerback Trovon Reed were inserted.

Rivers completed only one pass in the threeplay series and twice looked off the left side of the field where Davis was patrolling. In the second of those instances, Rivers had a pass deflected and intercepted by Reed, who totaled two picks on the day.

Though Davis won't likely get any recognition for turnovers, he's content in knowing he's doing his job.

"I want [to get] in the receiver's face up on the line," Davis said. "If I can shut him down early, then I shut down his whole route and make the quarterback go to the other side of the field. [That would make me] a shutdown corner."

Outside of playing in the secondary, Davis has also taken snaps on punt coverage. Though special teams action might not be all that sexy, Chargers four-year veteran Kenjon Barner believes excellent play on special teams may provide a way onto the roster.

"The biggest advice I can give is put your head down and grind," Barner said. "Don't look at where you are now, but where you are at the end of the day. You know it's going to be hard and a grind, an uphill battle. If you're resilient and determined, you can accomplish anything.

"And special teams. That's where I made my mark the past couple of years and that's how I've made it. Don't take special teams for granted."

The Chargers kick off the season Monday, Sept. 11 in Denver. If Davis were to make the 53-man roster, he's acknowledged he would be ecstatic.

"It would mean a lot. I came from a small school, especially in sports," Davis said. "Not

too many people make it out of Glendale High School in sports.

"I've switched position from receiver to corner in college and to be able to come out here for the Chargers. I know they like me because I'm fast, but I'm trying to prove that I can do more and it would be a huge accomplishment.

Mike Williams and Artavis Scott's Journey from Clemson to L.A.

By Hayley Elwood Chargers.com Monday, May 22, 2017 4:01 PM PDT

Coming into the league as a rookie can be a challenge. But for a number Chargers, they're getting to do it with a college teammate.

The Bolts' roster houses former teammates from Notre Dame in Isaac Rochell and James Onwualu as well as Dan Feeney and Mitchell Paige from Indiana.

But, there's a third pair. While Mike Williams was selected seventh overall, his former Clemson teammate and fellow wideout Artavis Scott had to wait until the draft was over to find out where he was going to play. When the Chargers came calling, the decision was a no brainer.

"When I found out that (the team) was thinking about having me, I was like of course!" Scott explained. "I mean, they had one of my teammates I played with already who is someone who can go through this process with me. It was fun for me to know that and it was very encouraging."

Scott joins Williams in L.A. as Clemson's alltime leading receiver. His 245 catches in three years puts him above Sammy Watkins (240) and even Williams (177).

Both players admitted having each other has made their transition to NFL life a bit easier.

"Having a friend here and someone you could talk to every day, and someone you can have fun with also is helpful," Williams said. "We played three years together so to know that you have someone making that transition with you is exciting. Someone you can just talk to every night about the plays. We both play offense. We're both wide receivers. The transition has been pretty smooth for both of us."

Since rookie mini camp, the pair has been inseparable both on the field and off. Although Williams said they forged a tight bond at Clemson, the receivers are rooming together for the first time.

"We had good chemistry with one another," Scott explained. "We always had our handshakes and the biggest thing was having fun. We wanted to feed off one another, always compete (and) enjoy each other's company because he could be the best man at my wedding. You never know!"

Being roommates is an advantage for Williams and Scott. They are using the extra time together to get the ins and outs of Chargers football down.

"We'll be laying on our beds and I'll say, 'Hey, call out a play,' Williams said. "I'll (answer), he'll look and I'll do the same for him. We'll call out plays to each other to make sure everyone is on point."

"Some of the plays were similar to how we ran them (in college)," Scott added. "With some of the route combinations, I'll go 'Oh, that's what we ran (in college), but we called it this or that.' Just that different terminology can help us learn it faster because you have to catch on."

As they try to navigate through the final few weeks before mini camp, they're excited for what each player brings to the Chargers roster. Scott is slightly more excited than an Uber driver of theirs a couple months ago.

"Mike's a freak athlete," Scott professed.
"(He's) tall, long and can go get the deep ball. If I was looking at him, I would have taken him!
(Before the draft,) Mike and

I were in an Uber, and we were talking to the driver about him and Corey Davis. The driver said he would take Davis but didn't say why he would take him. I told him why I would take Mike! He's a playmaker who can change the game."

"Artavis is an all-around player," Williams said. "He's a great receiver, great special teams player and makes a really big impact on offense and special teams. Size doesn't really tell you how you play, but he plays big. He can go up and make the competitive plays. At Clemson, he's the all-time leading receiver so that speaks for itself."

Philip Rivers Makes Special Airport Trip to Greet this New Chargers Coach

By Ricky Henne Chargers.com Monday, February 13, 2017 12:38 PM PST

It's common practice for someone from a team's front office to pick up players or coaches from the airport when they land.

However, it's not often that a player, let alone your Pro Bowl, superstar quarterback offers to make the trip. Yet that's what happened when the Chargers hired Pat Meyer.

Philip Rivers boasts a personal relationship with the new offensive line coach that spans nearly two decades. It dates back to the first moments the quarterback stepped foot on NC State's campus as a true freshman.

"I met Pat when I was 18 years old at NC State going down the stairs at our facility there for the first time," Rivers recalled. "He was our strength coach there, and we hit it off. He's been a line coach now at a couple different places. He's just a heck of a coach! It's all about family and football with him, and he'll fit in just fine with us."

Meyer vividly recalls their first meeting as well.

"I remember meeting him the first time walking down the stairs coming into the weight room," he said. "He was a 6-5, 200-pound true freshman coming in and I was thinking, 'This is the guy that is going to lead us? This little skinny guy?"

It didn't take long for Rivers to win him, and the rest of the Wolfpack, over.

"He is what you think of as a true pro. He is what you want in a quarterback. I knew he was special from his first game as a freshman right when he started taking over. His dad is a longtime coach and coached him up. Guys like Philip are very few and far between. There are only a select few who are like that. You only come across those once in a great while that do everything he can. Who can perform on the field and have the knowledge of everything (of) not only what he does, but what the running back is supposed to do, what that wide receiver has for his alignment, what the left guard is supposed to do and so on. He was special."

The pair has kept in close contact for the past 18 years. Number 17 spent time with Meyer and his family in Colorado a few years ago, and they've shared other visits across the country since he left campus.

However, they never could have imagined they'd wind up together in Los Angeles.

Meyer joins the Bolts after spending the last two seasons in Buffalo. He served as a Football Operations Consultant in 2015, focusing on the offensive line as they led the NFL in rushing yards (2,432) and yards per carry (4.78). In 2016 he was the team's offensive assistant, and the Bills once again thrived pounding the rock, leading the NFL in rushing yards (2,630), yards per game (164.4) and yards per carry (5.3).

It was during Meyer's time in Buffalo that he grew close with the Chargers new head coach. It didn't take long for him to realize Anthony Lynn had the makings to be in the top spot, and he strongly believes he'll bring those same qualities to Los Angeles.

"Anthony is a great leader," Meyer said. "He knows how to relate to the players, so he is going to have good control over the room in a positive way. He will be disciplined in what he does, he will be structured and he will be organized. And he's great to work with. It's a good environment. I have seen both sides of Anthony, where we have been peers as position coaches, then he became the coordinator and then became the boss (as Interim Head Coach). Obviously, he is the head coach now. Anthony is a good guy. He is tough, but he is fair. He is an ex-player too so he knows both sides of it, which is important."

Meyer joined Buffalo after spending the 2013-14 seasons in Chicago coaching the Bears' offensive line. He made the jump to the NFL after one year in the Canadian Football League as the Montreal Alouettes' Offensive Coordinator and Offensive Line Coach. Prior to that, he spent 14 years in the college ranks, including his stint at NC State as Director of Strength and Conditioning.

Although he's spent time in various fields over his 20 years of coaching, Meyer has always been an offensive line guy at heart. Nonetheless, his time working in other areas helped mold his O-Line philosophies into what they are today. That's especially the case for his decade working in strength and conditioning.

"My background is in strength and conditioning for 10 seasons collegiately, but I have always

been involved in offensive line play. I was an offensive line player since

I was six years old, and have always been involved and the strength and conditioning background part of it helped me learn how to handle players, push the right buttons on certain players and how to handle different situations, that type of stuff. As a coach I believe in fundamentals and technique is what wins, it really does. I will learn these guys, they will learn me and there will be a time when we learn to trust each other and do the right stuff in the room and learn the different techniques because it is going to be a little different."

While Meyer has a close relationship with Rivers, the other players on the roster are mainly strangers to him. From the moment he's arrived, he's locked himself in his office, pouring over film to best learn his new offensive linemen.

"I've just been watching film and getting to know what (each guy's) strengths and weaknesses are off the film. Obviously I haven't gotten to meet any of them yet, but just watching them and seeing how they react to things (is helpful). Not only, how does the game go but does he play the same in the fourth quarter as he does the first quarter? Does he play the same when we are down 20 points vs. when we are up 20. Just seeing their strengths and deficiencies and how we can work to strengthen both of them."

As for number 17, while they may be close friends, he will be strictly business when they are on field.

"It'll be neat to watch him again," Meyer said. "Obviously I have a prior relationship with him, but I am coaching the line. He is the quarterback and we will have to get on the same page on a lot of things. It'll be fun. The quarterback, he drives everything. Anytime you have a quarterback like Philip you have a chance to have a successful team."

For Philip Rivers, going with the flow comes easy

By Sam Farmer Los Angeles Times September 3, 2017 at 8:00 am

The most impressive drive of Philip Rivers' NFL career was far longer than a football field.

It happened during the offseason several years ago on a stormy weekend in San Diego. Rivers, All-Pro quarterback of the Chargers, had promised to speak at a Catholic retreat in Phoenix. The weather was nasty, though, and he worried his flight might be canceled.

So without flinching, Rivers hopped in the car, drove to Arizona, gave the talk, then drove home the same day.

He's galaxies removed from the stereotype of a sports prima donna.

"I told them I was going to be there," said Rivers, 35. "I was going to get there."

Rivers is nothing if not honor-bound. He was that way when he got married as a freshman at North Carolina State, not only asking for the permission of Tiffany's dad but of his football coach. He was that way in 2008, when he

played through the pain of a torn ACL in the conference championship game at New England. And he's that way today, as the father of eight who will live in San Diego and make the daily commute to Costa Mesa and Carson for practices and games.

Just as he is true to his word, this country boy is true to his roots. He grew up in Decatur, Ala., then played at North Carolina State before coming to San Diego in 2004.

"It was tough at first," he said of adjusting to a West Coast lifestyle. "It took time, being from Alabama and then spending those four years in Raleigh. It took time to really dig into San Diego as a family. It was like, 'We'll be out here a little while, and then we're going back.'

"Then after a while, it's like, 'Gosh, this is home.' We have more and more children born here, then with your church and community, you get more entrenched that way."

In a roiling San Diego market bitterly angry and disappointed about their franchise bolting after 56 years, Rivers still could be elected mayor in a landslide. It's clear that he's disappointed he had to leave — as evidenced by the decision to not uproot his family — yet he has been unwaveringly loyal to the team.

"He's very pure, pure of thought, pure of intention," said former Chargers Pro Bowl center Nick Hardwick, who came in as a rookie with Rivers in 2004 and played with him for a decade. "He's very comfortable with himself. Everything you see is sincerity and honesty. There's no pretense about him at all. It's very endearing, maintaining that humble nature while also being a superstar."

Both of the NFL teams in Los Angeles have players who are well known in football circles. The Rams have Todd Gurley, Aaron Donald, No. 1 pick Jared Goff. The Chargers have Joey Bosa, Keenan Allen, Melvin Gordon and Jason Verrett. But Rivers and tight end Antonio Gates are the only ones who have been household names longer than a few years, players even casual fans are sure to recognize.

In that sense, no NFL quarterback is more important to his team than Rivers. He is essential on and off the field to a franchise looking to build an L.A. fan base from scratch. And the paradox of that is, Rivers is the last guy to go looking for the spotlight.

"I'll never forget when I was first drafted here and they had the rookie premier at the Coliseum," Rivers said, referring to the annual event during which the first-round picks are photographed for trading cards.

"I remember driving up and seeing the signs to Los Angeles and feeling like, 'Where am I? This is crazy!' I remember calling my dad and saying, 'Dad, I'm on 5 North and it says Los Angeles.'

"My dad has never been to Los Angeles, California. Ever. He'll be 70 in two years. To me it's like, that's a faraway land. Now, I'm playing there. So in a lot of ways I feel like, 'You don't fit up there.' But it's just about being myself. That's the only thing I've known.

"I remember when we came up for that first thing in Inglewood and I was like, 'Hope y'all are OK with cowboy boots and blue jeans.' That's just all I know."

Well, he knows cleats and pads too. He needs 4,167 yards passing to become the seventh player in NFL history to reach 50,000. He has 3,811 completions and needs 189 more to become the eighth player with at least 4,000.

What's more, Gates needs one receiving touchdown to set the NFL record for the most by a tight end. He's currently tied with the retired Tony Gonzalez with 111.

Gates and Rivers, whose careers are inexorably linked, almost think with one mind on the field.

"It's like a marriage," Gates said. "I just know certain looks, certain things that we've talked about for a decade. When we get in those situations again, he may look at me and say, 'Stay skinny!' or, 'Keep your width!' Whatever it is, it's verbal sometimes, it's non-verbal sometimes. It's like we're thinking for each other."

One of the aspects of Rivers' game that's so rare, offensive coordinator Ken Whisenhunt said, is his pinpoint accuracy when on the move.

"The accuracy on adjusted throws is what sets him apart," Whisenhunt said. "He sees the defense, he makes great throws, he makes throws down the field. When he's throwing it down to the back, and the back's moving left to right, or right to left, even when Philip has to move to avoid the rush, the ball is in a position where the back can keep running." That entails feeling pressure, even when a quarterback can't see it, which Whisenhunt compares to fluidly navigating heavy traffic at high speeds. "If you're driving down the road on the 405, and you've got cars all around you, and there's a tire rolling right at you, you've got to avoid it," the coach said. "He knows where every car is, and then he can make sure that he gets through without hitting that tire. Some guys have that vision."

This season, for the first time, Rivers won't be behind the actual wheel much. He and backup quarterback Kellen Clemens, his close friend, will have a driver take them daily from their nearby homes in San Diego's North County to the Chargers practice facility in Costa Mesa. Although he's not entirely comfortable being chauffeured, Rivers figures that will be like a quarterbacks meeting on wheels.

"It will take some adjusting," he said, "but for me, that was the only way to do it. If I was going to be behind the wheel, I would have felt like I was slighting my preparation. I'll still get home at close to normal time."

A few years ago, the Chargers adopted a team motto, the Latin phrase "Nunc Coepi," which means, "Now, I begin." It's a reminder that a fresh start is always at hand. That resonates with him now more than ever. "No question, this is a new beginning," he said. "To me, it's truly again and again — every practice, every play, every day. It's more and more real to me every year. In the football world, how many more times am I going to get a chance to begin again? I don't know. Definitely on the back nine. I really am excited. It's been about as smooth as it can go. It's kind of a new beginning. Just embrace it three to five years, and let's see."

Still, San Diego is not far from his heart. In his garage are a trio of connected padded seats. It's where he used to sit every day for quarterback meetings at the now-dismantled Chargers Park.

"At some point, it will be kind of cool to set them up in a room somewhere," he said.

But not now. This road warrior still has miles to go.

Philip Rivers' new ride allows him to stay home

By Kevin Acee San Diego Union-Tribune September 4, 2017 at 10:00 am

As the 73 toll road turned into Interstate 5 and San Juan Capistrano and then San Clemente sped by unseen, Philip Rivers and Kellen Clemens watched tape of the Denver Broncos defense and then a little of the San Francisco 49ers defense.

It was the last Monday in August, the return leg of the first round trip for the Riversmobile, an SUV that has been gutted and turned into what the Chargers starting quarterback calls the "best QB room I've ever been in."

The season opener against the Broncos was two weeks away, and there is only so much preseason tape can help. Even with the trip going faster than expected.

Soon Camp Pendleton was on either side of them and then Oceanside.

They clicked over to catch up on the news and were watching ESPN when the SUV slowed to take the North County exit that would deliver the Chargers' QB1 and QB2 to the Rivers' driveway just before 5:40 p.m.

"An hour and 18 minutes," Rivers said later. "Which is nothing."

Rivers and Clemens shared a laugh as they neared their destination.

"There may be some days," Rivers said. "where we're hoping to get in a little traffic because we have more work to do."

This is how Rivers, a Charger since 2004, didn't have to relocate even though his team did.

In order to remain a San Diegan, Rivers invested in just about the most L.A. vehicle ever.

Three days a week during the season he will make the commute from his San Diego home to the Chargers' Costa Mesa facility. It's a trek many know too well – and dread.

Rivers will do it in a different, more efficient manner.

Essentially, his mode of transportation is a mobile man cave with the seats like those in a first class airplane set side-by-side in the back facing forward, plenty of room for a 6-foot-5 quarterback to fully recline while watching film on the 40-inch television screen separating the front seat and rear cabin. There is satellite TV, WiFi and a small refrigerator Rivers would rather you call a cooler.

For upwards of \$200,000 (plus a driver's salary), anyone can make the freeway melt away.

This is the purview of CEOs and agents and directors and the kind of lawyers who charge \$1,000 an hour.

As Tiffany Rivers asked her husband after he reported with glee how well his first trip had gone, "Do you feel like a king?"

The answer, a little bit, was affirmative.

But be sure, this was an investment made only after much investigation and introspection, for the right reasons.

"My two biggest things were my family time and my preparation and what I owe this football team," Rivers said. "I was not going to sacrifice either of them in any big proportion. I can look at all the pluses and minuses and say, 'OK. This does it.' This allows me to get home in the 6 to 7 hour, which is when I got home the last 11 years, and it allows me to watch all or more of the film I watched before."

Just like his new vehicle, which requires close inspection from the outside to notice any modification that makes it different from a standard SUV, this commitment involved grappling with both reality and perception for Rivers.

"I don't want it to be, 'He's stuck in a car all day, maybe that's why he struggled,' "he said. "Come on."

Come on, indeed. This is being done out of necessity, because the large and young Rivers family has roots it did not want to tear. And it can afford not to.

Still, we're talking about a man who likes frills the way he likes interceptions. Rivers lives as about as modestly as one can when his career earnings are bumping up against \$200 million.

His primary mode of transportation is a 2008 Ford F250. He wears cowboy boots – real ones, plain brown, nothing made of a swamp creature or rare bird. His dress shirts are Western cut and have shiny buttons.

The Rivers family spent hours searching Orange County, touring schools and homes. They looked at eight of the latter.

"Every time we started driving back home," Rivers said, "it was like, 'Gosh!' We had the feeling of 'Ohhhh.' ... You look around (when house hunting) and you kind of get excited. You know, 'That's a neat neighborhood.' Then we'd be driving home and we'd get to about Carlsbad and say, 'Gosh! I feel like we're going home.' It just felt that way."

The ties to San Diego were almost 13 years in the making. Rivers and his wife got to thinking about doctors and dentists and friends and sports teams and schools and all that would go into changing those things for eight children – the youngest of which will turn 2 in October, the oldest having just started high school.

"It was literally making me go, 'This is crazy,' "Rivers said. "I know at some point, (players) have to move. I know it's life for a lot of people. People have to move all the time."

It's not Rivers' fault he has the means to make a 90-minute commute comfortable and productive. It's actually admirable that he wanted to do so.

"We're just so thankful for what we have," Rivers said. "That's why we didn't want it to change."

With staying in San Diego as the end, the first option considered was carpooling with Clemens, just as they did when the Chargers were in San Diego. This would be 70 extra miles, but maybe if they traded off driving duties it wouldn't be so bad.

"After about a day or two of seeing what that looks like it was, 'No way,' " Rivers said. "No way I'd be behind the wheel for three hours a day and feel like I'm preparing. I'm wasting three hours. It's just different. It takes a different toll on you."

Then he considered maybe a simple conversion of the family's Sprinter van, the one that Tiffany Rivers uses to tote around eight kids.

"She was like, 'You're taking our family's car?' "Rivers recalled his wife saying.

What about a helicopter?

"That was about 15 minutes of me doing an Internet search and five more minutes with me wondering, 'What in the world am I thinking about this for?' I've never been in one in my life. ... Plus, unless it could pick me up in my neighborhood and land on the practice field, it wasn't going to be that much faster."

So Rivers did another Internet search. He typed "mobile offices southern california" into Google. He found a company in Oxnard that caters to Hollywood types and CEOs.

Even then, his thought was to go used.

Convinced he needed something specific to his needs, he still leaned heavily toward basic.

"I really just need a TV screen and HDMI, the ability to plug in my computer to the screen," he told the guy at Becker Automotive Design.

But that's not how the high-end automobile conversion market works. It's more of an "If you're going to do it, do it right" kind of market. And there had to be a thought about resale.

"If this doesn't go as smooth as I think," Rivers said. "I need to be able to sell it."

Someday he will need to unload the vehicle anyway.

"If this was year five for me, we'd move," Rivers said. "We'd want to stay in the same city, but I'd have a long way to go. You don't know. ... This is the home stretch. I could have five years. I'm only signed up for three."

So in the meantime, should it keep going like that Monday test run, Rivers has hopes of being back in San Diego in time to help pick up the kids from school on Fridays the team has a home game.

Home, even with a new home.

Russell Okung's mission to protect the quarterback

By Dennis Freeman News4usonline.com September 13, 2017

COSTA MESA, CA-Russell Okung is a big man. At 6-foot-5 and 310 pounds, Okung is big enough to slap down Big Foot. That's why the Los Angeles Chargers made a push to sign the veteran offensive tackle during free agency.

Coach Anthony Lynn and the Chargers got their man, inking the much-hyped Okung to a four-year, \$53 million deal back in the spring. But for that agreement to take place, there was mutual admiration of the Chargers on Okung's part to make the deal a reality.

"Even in the past, we just knew they were always a really talented team," Okung said after a Chargers training camp practice during the summer. "Hopefully, I can bring something helpful to the guys here. I saw what coach Lynn was doing, and I was immediately sold on who he was as a person and what he was going to do as a coach. What we're doing now is indicative of what our success will be. I'm all the way in."

Landing Okung is a big deal for the Chargers and Lynn. With an aging quarterback in Philip Rivers, who can still zing it all over the football field, and a promising rushing attack with a young runner in Melvin Gordon, the Chargers needed to not only shore up its offensive line, they needed to put in place dynamic pieces that will push their offensive firepower.

A good start would be with a talented runblocker and a ferocious pass protector. For the Chargers' sake, they have both attributes in Okung. There are not too many players at his position in the National Football League (NFL) that are as good as Okung. He was the anchor to the Seattle Seahawks' offensive line during the team's back-to-back Super Bowl appearances.

Last season, Okung found himself in a Denver Broncos uniform, dropping pancakes and making space for the likes of quarterbacks Brock Osweiler and Trevor Siemian. With a multi-year pact with the Chargers established, Okung is now firmly entrenched to getting down to the business of pass protection and run-block dominance.

The Chargers can benefit from Okung's method of laying hands on opposing defensive linemen in more ways than one. The last time the Chargers had a running back go over the 1,000-yard rushing mark was in 2013 when Ryan Mathews galloped his way to 1,255 yards.

When it comes to having his backside protected, it's a good bet that Rivers might have a little bit more confidence that he has Okung in front of him as that moving wall keeping him from harm's way. Against Von Miller and the Broncos' quarterback rodeo crew on Monday Night Football to open their 2017 NFL season, the Chargers offensive line surrendered only one sack.

Considering that Miller and the Broncos recorded at least 93 quarterback hurries in 2016, according to SportingCharts.com, that's almost light years better than what Rivers has

had to go through in the past few years. Since 2012, Rivers have been sacked (including the Chargers' 2017 season-opener) 242 times. That's a lot of time for a quarterback to be on his backside.

To help cancel out this problem, the Chargers brought in Okung and drafted rookies Dan Feeney and Forrest Lamp in order try to fix this issue. If the head-to-head matchup with the pass-rush happy Broncos is any type of barometer, the Chargers looks like clear winners on this platform. The chemistry jelling of the team's offensive line should not be understated or dismissed.

By hanging out with his O-line buddies and getting more acquainted them and with their families, Okung said the rapport between teammates will carry itself out on the field.

"It comes down to trust," said Okung. "Like any relationship, I trust somebody to do their job, and they trust me to do my job as well, too. When you're dependable, everybody has success."

Don't expect Okung to take all the credit for the offensive line's re-birth. The success of any offensive line is not dependent on individual achievement. It's group success or bust.

"It's always been all of us collectively working together on every single play. There is no one offensive lineman who has a great game," Okung said. "That's not going to happen. Usually, it comes down to a lot of things. It comes down to participation and understanding where your help is."

Okung spent the first six years of his career with the Seahawks, four of them sliding up and down the field trying to shield the scrambling Russell Wilson from taking too many hits. Rivers is a more stationary, throwback-type quarterback who doesn't have a choice but to stand in the pocket.

To Okung, the styles may be different, but keeping defenders off the quarterback is in the same job description.

"Philip (Rivers) is definitely a more pure pocket passer, and his understanding of concepts, in terms of really relying on the throwing game...It's amazing. I've never seen anything like it," Okung said. "Russell is different. He has a different way of playing. The offenses are completely different as well. Also, with (offensive coordinator) Ken (Whisenhunt), you have to know a lot and understand a lot of different things as well."

Part of that understanding is knowing that as offensive linemen, you live in a world of anonymity.

"We don't have as much notoriety," Okung said. "Nobody cares about our stats. We don't have stats. What's more important is that we're more of unsung heroes. Nobody talks about us until we're doing bad. If they're not talking about us, we're doing our jobs."

Sean McGrath's Affinity for Art

By Hayley Elwood Los Angeles Chargers Friday, July 21, 2017 4:15 pm

When he's not blocking or catching passes on the field, you can find Sean McGrath practicing one of his favorite hobbies: art.

The tight end has been showcasing his creative side ever since he was he was a kid. Growing up in Chicago, he was used to arts having a front and center role in the city's culture. Being influenced by his grandma, who graduated from the art institute, McGrath got his BFA in studio art from Henderson State University.

What is it about the hobby that McGrath loves so much?

"It keeps your brain active," McGrath said.
"Anything you can do to get the wheels turning and have it not (always) be about football I think keeps you fresh and on your toes. Especially with the creative side of your brain. It keeps you balanced."

While he's passionate about football, McGrath is well aware NFL careers can be short lived. Having come into the league as an undrafted free agent in 2012, he bounced around a few teams before finding a home with the Chargers halfway through the 2015 season. Despite appearing in 16 games a season ago for the Bolts, he's cultivating his passion for his second career down the line.

"For a lot of guys, it's football, football, football. A lot of times when it comes down to it, the 'Not for Long' is a different (meaning) for the NFL acronym. It's always good to have something to fall back on whether it's art, finance or whatever you decided to get your degree in. It's important. So, to be able to practice it while I'm at such a young age having this position is good."

Art mediums hold no bounds for McGrath. From sculpture to sketches, he can do it. He even sometimes draws his teammates on the plane.

But, one of his favorite things to do is go to the beach and sketch people on the fly. Who knows? You may just be the next recipient of a McGrath original.

"I usually go to the beach because there are more bodies there. I call it 'sniping' because I sit there and draw people. I'll sketch the whole scene and it's kind of cool. I'll draw the scene and if I see a couple or family enjoying the sunset, I like to capture moments like that. I'll draw, rip it out and give it to them. I always try to get my karma points and do something nice for people! It's all about staying inspired and trying to inspire other people on a daily basis."

How NFLer's gas station 'Jesus' moment led him to Chargers

By Hannah Withiam New York Post May 17, 2017 | 5:37pm

For the Chargers' newest safety, the team apparently was predestined to land in Los Angeles, and God wanted him to follow.

Former Panther Tre Boston appears to be a believer in the relocation from San Diego after a stranger he said he met at a North Carolina gas station divinely inspired the free agent to choose Los Angeles over the Bills and Steelers. The so-called supernatural interaction started when the man, with his three children in tow, approached Boston at the gas pump and asked if he could spare some change. The three-year pro handed over a \$20 bill.

"So he tells me thank you so much, and that God put me in his life for a reason," Boston told ESPN on Tuesday. "And in my mind I'm saying you're here for a reason, too. So in my mind I'm saying should I ask him, 'L.A. or Buffalo.' And before I could ask him, my man told me, 'Thank you so much. There aren't too many people like you in this world, God's children. My name's Mike Daniels, but people call me L.A."

Daniels' nickname, with its Chargers ties, struck Boston to his core. He said he burst into tears on the spot — and then spotted Jesus on a gas station advertisement stand as he reached into his car for a tissue. One of the cards featured on the stand read, "Jesus saves," he recalled.

"I ended up giving him \$100 because I knew he changed my life, just like I knew I changed his life," Boston said about the stranger, with whom he said he talked for another half hour before leaving with a contract on the horizon and a sense of belonging. "Honestly, that's the reason why I'm here. It didn't matter how much money was given to me. It didn't matter really who was on the team, it just happened to be a great fit. God told me to come here, and that's my testimony. And that's why I'm here."

Boston, who signed a one-year deal with the Chargers on Monday after playing his first three seasons with the Panthers, expects to compete for significant playing time at free safety.

Once he heard "God" and "L.A." leave Daniels' mouth, Boston knew the prayers he'd said on the drive home had been answered. He had met his own Los Angeles angel.

"At the end of the day God told me to come here," Boston said. "And I'm a man of faith, so I couldn't go against his word."

Encounter with gas station stranger leads Tre Boston to Chargers

By Eric Williams ESPN.com Tuesday, May 16, 2017

SAN DIEGO -- A chance meeting at a gas station served as divine intervention for Tre Boston, guiding his decision to join the Los Angeles Chargers in free agency.

"At the end of the day God told me to come here," Boston said. "And I'm a man of faith, so I couldn't go against his word."

Recently released by the Carolina Panthers in a cost-cutting move, Boston had three suitors in the Chargers, the Buffalo Bills and the Pittsburgh Steelers.

After visiting all three teams, Boston said he prayed for clarity as traveled back home to Charlotte, North Carolina, to make his decision. That's when he stopped by the local gas station, even though he had a half a tank, to take advantage of a price that had dropped from \$3.29 to \$3.10 a gallon.

"I crossed two lanes to get to the gas station," Boston said. "I pump my gas. After I pump my gas, I put my wallet in my car. After I put my wallet in my car, there's a guy with three kids and he asked me for a little bit of change, or if I had a dollar or two. I gave him a \$20.

"So he tells me thank you so much, and that God put me in his life for a reason. And in my mind I'm saying you're here for a reason, too. So in my mind I'm saying should I ask him, 'L.A. or Buffalo.' And before I could ask him, my man told me, 'Thank you so much. There aren't too many people like you in this world, God's children. My name's Mike Daniels, but people call me L.A."

Boston said he started crying, taking the nickname of his new friend as a sign from the man upstairs that he should join the Chargers.

And as he reached for a tissue in his car, Boston said he thought he saw Jesus on an advertisement stand selling gas station cards.

Boston said he glanced back and on the stand he saw a card that said, "Jesus saves." The two men talked for another half hour before saying their goodbyes.

"I ended up giving him \$100 because I knew he changed my life, just like I knew I changed his life," Boston said. "Honestly, that's the reason why I'm here. It didn't matter how much money was given to me. It didn't matter really who was on the team, it just happened to be a great fit.

"God told me to come here, and that's my testimony. And that's why I'm here."

Boston signed a one-year deal to join the Chargers, where he'll compete with incumbent Dwight Lowery for playing time at free safety.

He spent his first day on the field at Chargers Park during the team's OTAs working with the second unit on defense.

"I'm explosive, I'm a playmaker," Boston said, when asked to describe his skill set. "I'm dynamic. I'm a guy that's going to bring energy, and make sure we're always up and highspirited. I play with a high tempo, so I want my guys to play with the same thing. Right now I know we have a great group of guys, if we keep working hard this group could be special."

Boston went on to say one of the attractions to the Chargers was assistant defensive backs coach Chris Harris, who was with him in Carolina during a training camp for the Panthers last season. "He's my guy," Boston said. "He really tried to recruit me to come here, because honestly I had written them off. I saw the depth chart and they had nine safeties, and I could have gone somewhere else that needed me that was a little shorter on safeties.

"But they reassured me that I have a chance to win a position battle, and all I needed was a chance."

NFL's Tyrell Williams returns to Turner Elementary

By Gary Horowitz Statesman Journal 5:42 p.m. PT Feb. 21, 2017

TURNER – Much has changed for Tyrell Williams since he roamed the halls at Turner Elementary School as a fifth grader.

These days Williams is a standout wide receiver for the Los Angeles Chargers.

On Tuesday he was back at his old school, a guest of principal Dan Petersen, Williams' track and field coach at Cascade High School.

Leafing through a 2002-2003 Turner Elementary School yearbook, Williams smiled when he saw his fifth-grade photo among fellow classmates.

"It's just cool, especially coming back to where I went to school," Williams said. "To be able to see old yearbooks and stuff, to see the kids go through the same cycle I went through, it's cool. It's fun."

Williams was in town to visit family members, but made time to be part of an assembly at Turner Elementary.

Students in grades 1 through 5 learned there was a special guest waiting for them when they walked in the gymnasium.

"As soon as I knew I was like jumping around," said fifth-grader Taylor Swift, a Williams fan. "Everybody was like, 'calm down, Taylor."

Swift makes a point of trying to watch Chargers games on television "every Sunday" because her favorite player is on the team.

"I knew that he went to this school, so that was really cool," Swift said. "I know he's famous."

Not all of the students were as familiar with Williams, but you would never have guessed it based on their enthusiastic response watching a video of Williams' NFL highlights as he sat with them on the gym floor.

They provided Williams with engaging banter and it didn't matter to him if they knew who he was

"One girl was talking about her cat and how it's allergic to fleas. I don't know if she knew," Williams said. "Some of them did. They were talking about their dad's favorite teams and stuff. It's kind of cool just to hang out with them"

After the video, Williams answered a few questions from Petersen about his life, took part in a suggested touchdown celebration dance courtesy of a group of students, gave high-fives

to the children as they left the gym, and signed autographs during lunch.

Williams hopes he left a message with students that will resonate.

"No matter where you're from, the size of the school doesn't really matter," he said. "It's just if you get an opportunity make the best of it."

Williams blossomed in his second NFL season after signing with the San Diego Chargers as an undrafted free agent out of Western Oregon University in May of 2015.

Last season he led the Chargers with 69 receptions for 1,059 yards and seven touchdowns and was a finalist for the VIZIO Top Value Performer, an award presented annually to the NFL player whose on-field performance most exceeds the value of their annual salary. Williams is entering the final year of a threeyear, \$1.575 million contract.

If Williams has another stellar season, he'll likely receive a substantial raise. He would become a restricted free agent after the 2017 campaign.

"The money is obviously nice and it's a big part of it, but I just love playing football," Williams said. "I make plenty of money so I'm not worried about going out and making more. It'll come."

Petersen said Williams remains the same humble young man who was a three-sport athlete (football, basketball and track and field) when he was a sprinter at Cascade.

Williams now stands 6-foot-4 and 205 pounds, but weighed only 160 pounds coming out of high school and was not recruited by major colleges. He went on to become WOU's career leader in receptions.

Despite long odds, Williams made the most of his opportunity in San Diego. He played on special teams early in his rookie season, spent two months on the practice squad, and returned to the active roster for the last seven games. His first NFL reception went for an 80-yard touchdown.

"He's the perfect example for our community kids of what it means to dream big," Petersen said.

In January, the Chargers finalized a move from San Diego to the Los Angeles area after months of speculation. The Los Angeles Chargers will play the next two seasons at the StubHub Center in Carson, California, before moving to a new stadium in Inglewood for the 2019 season.

Williams would have preferred if the Chargers stayed in San Diego, but he's not complaining. As for his NFL future? Well, one excellent season has not made Williams feel like he's arrived.

"It is crazy," Williams said of his breakout season. "(But) I still feel like I have a lot to get better at"

TYRELL WILLIAMS

Age: 25

Height/weight: 6-4, 205

Occupation: Wide receiver for the Los Angeles Chargers. Signed as an undrafted free agent in May of 2015.

Hometown: Salem

High School: Cascade

College: Western Oregon University

2016 season: Had a team-high 69 receptions for 1,059 yards and seven touchdowns, including three 100-yard games.

Of note: Williams' first NFL catch went for an 80-yard touchdown against the Denver Broncos. It was the longest first catch by a player in franchise history. ... Finished his college career at Western Oregon as the school's career leader with 165 receptions, good for 2,792 yards and 21 TDs. ... Was a three-time All-Great Northwest Conference selection.