

September 19, 2017

Seahawks Head to the Music City for the First Time Since 2005 to Face the Titans



Seahawks at Titans Sunday, September 24 1:05 p.m. (PT), FOX Nissan Stadium



2017 Schedule

Preseason (4-0)				
Day	Date	Opponent	Time (PT)	TV
Sun.	8/13	at L.A. Chargers	W	48-17
Fri.	8/18	Minnesota	W	20-13
Fri.	8/25	Kansas City	W	26-13
Thu.	8/31	at Oakland	W	17-13
Regul	ar Seaso	on (1-1)		
Day	Date	Opponent	Time (PT)	TV
Sun.	9/10	at Green Bay	L	17-9
Sun.	9/17	San Francisco	W	12-9
Sun.	9/24	at Tennessee	1:05 p.m.	FOX
Sun.	10/1	Indianapolis	5:30 p.m.	NBC
Sun.	10/8	at L.A. Rams*	1:05 p.m.	CBS
Sun.	10/15	Bye Week		
Sun.	10/22	at N.Y. Giants*	1:25 p.m.	CBS
Sun.	10/29	Houston*	1:05 p.m.	CBS
Sun.	11/5	Washington*	1:05 p.m.	FOX
Thu.	11/9	at Arizona	5:25 p.m.	NBC
Mon.	11/20	Atlanta	5:30 p.m.	ESPN
Sun.	11/26	at San Francisco*	1:05 p.m.	FOX
Sun.	12/3	Philadelphia*	5:30 p.m.	NBC
Sun.	12/10	at Jacksonville*	10:00 a.m.	FOX
Sun.	12/17	L.A. Rams*	1:05 p.m.	FOX
Sun.	12/24	at Dallas	1:25 p.m.	FOX

Table of Contents

* Game time subject to NFL Flexible Scheduling

2 What to Look for

Sun. 12/31 Arizona*

- 3 Series vs. Tennessee
- 4-8 Team Notes
- 9-11 Russell Wilson
- 12-14 Player Notes (by jersey number)
- Pete Carroll
- Steve Hutchinson Eligible for Hall of Fame 16
- CenturyLink Field Enhancements
- 18-19 Statistics
- 20-23 Transactions, Participation Chart, How Built
- 24-26 Rosters, Depth Chart, Pronunciation Guide

Seattle heads to the midwest for another late afternoon kickoff to meet the Tennessee Titans in Nashville for the first time since 2005. Kickoff is set for 1:05 p.m. (PT).

Seattle is 19-13-1 on the road since the 2013 season and is 62-27-1 since the final half of the 2011 regular season. In those 27 losses, the average margin of victory for the opponent has been 6.1 points (164 points).

The Seahawks and Titans meet for the 16th time with Seattle leading the all-time series, 10-5. The Seahawks have won six of the last seven meetings and are 1-0 in Nashville since the Titans moved from Houston in 1997.

Seattle won that game on the road, 28-24, on December 18, 2005, as Matt Hasselbeck led a game-winning drive in the final quarter with a touchdown pass to Darrell Jackson.

Broadcast Information

Television	FOX (channel 13 in Seattle)	Kevin Burkhardt (play-by-play) Charles Davis (analyst) Pam Oliver (sidelines)
Local Radio	710 ESPN Seattle KIRO Radio 97.3	Steve Raible (play-by-play) Warren Moon (analyst) Jen Mueller (sidelines) John Clayton (sidelines)
National Radio	ESPN Radio	Adam Amin (play-by-play) Bill Polian (analyst)

This Week's Schedule

Wednesday, September 20

FOX

1:25 p.m.

10:10 a.m. Titans Head Coach Mike Mularkey conference call 12:40 p.m. Head Coach Pete Carroll press conference 12:55 p.m. Selected players available; open locker room

2:00 p.m. Practice*

3:45 p.m. Darrell Bevell, coaches available after practice

Thursday, September 21

12:40 p.m. QB Russell Wilson available

12:50 p.m. Selected players available; open locker room

2:00 p.m. Practice*

Kris Richard, coaches available after practice 3:45 p.m.

Friday, September 22

Practice* & Travel Day 12:30 p.m.

Coach Carroll available; locker room closed 2:00 p.m.

Saturday, September 23

No media availability

Sunday, September 24

1:05 p.m. Seahawks at Titans

Monday, September 25 3:00 p.m. Head Coach Pete Carroll press conference *Local TV cameras may shoot the first 5-10 minutes of practice

What to Look for



Pete Carroll

* Needs three more wins to tie Dennis Green for 35th place on the NFL's all-time coaches wins list with 117.

Cliff Avril - Houses for Haiti

- * With every sack recorded, he is donating money to New Story Charity to build a house in Haiti for the communities that were affected by Hurricane Matthew.
- * Needs one more forced fumble to tie Rufus Porter for thirdplace on Seattle's all-time forced fumbles list with 14.
- * Ranks ninth on Seattle's all-time sacks list with 34.5.

Doug Baldwin

- * Has played in 74 consecutive games, the fourth-longest active streak among wide receivers.
- * Needs 22 receptions to pass Bobby Engram for fifth-place on Seattle's all-time receptions list with 400.
- * Needs one touchdown to tie Joey Galloway for third-place on Seattle's all-time receiving touchdowns list with 37.
- * Needs two touchdowns to tie Sherman Smith for eighth-place on Seattle's all-time total touchdowns list with 38.
- * Ranks sixth on Seattle's all-time receptions list with 378.
- * Ranks fourth on Seattle's all-time receiving yards list with 5,061.
- * Ranks fourth on Seattle's all-time receiving touchdowns list with 36.
- * Ranks ninth on Seattle's all-time total touchdowns list with 36.

Michael Bennett

* Ranks tenth on Seattle's all-time sacks list with 33.0.

Jimmy Graham

- * Needs 14 more receptions to pass Jerramy Stevens for fourthplace on Seattle's all-time receptions by a tight end list with
- * Needs 147 yards to pass Christian Fauria for second-place on Seattle's all-time receiving yards by a tight end list with 1,684.

Richard Sherman

- * Has started 92 consecutive games, the fourth-longest active streak among cornerbacks, and has never missed a game in his career (98).
- * Needs two more interceptions to tie Hall of Famer Kenny Easley on Seattle's all-time interceptions list with 32.

Most Consecutive Games Started by a CB, Active Streak

Brandon Carr, Bal	146
Glover Quin, Det	118
Patrick Peterson, Ari	98
Richard Sherman, Sea	92
Josh Norman, Was	43

Bobby Wagner

* Needs nine tackles to pass Cortez Kennedy for eighth-place on Seattle's all-time tackles list with 669.

Russell Wilson

* Has started 82 consecutive games, the fifth-longest active streak among quarterbacks.

Most Consecutive Games Started by a QB, Active Streak

Russell Wilson, Sea	82
Matthew Stafford, Det	98
Matt Ryan, Atl	117
Philip Rivers, LAC	178
Eli Manning, NYG	201

- * Needs 646 passing attempts to pass Jim Zorn for third-place on Seattle's all-time passing attempts list with 2,993.
- * Needs 81 completions to pass Jim Zorn for third-place on Seattle's all-time completions list with 1,594.
- * Needs 1,574 passing yards to pass Jim Zorn for third-place on Seattle's all-time passing yards list with 20,123.
- * Needs 108 rushing attempts to pass Maurice Morris for eighthplace on Seattle's all-time rushing attempts list with 605.
- * Needs 667 rushing yards to pass Sherman Smith for seventh-place on Seattle's all-time rushing yards list with 3,430.
- * Since becoming a Day 1 starter his rookie season, and not missing a start, Wilson became the fastest quarterback to win 50 games in NFL history.
- * Tied (Matt Ryan) for the most wins by a quarterback in his first five seasons with 56 wins.
- * Has started every game played with 94 (82 regular season, 12 postseason).

K.J. Wright

* Has started 50 consecutive games, tied for the second-longest active streak among linebackers.

Most Consecutive Games Started by a LB, Active Streak

Ryan Kerrigan, Was	98
K.J. Wright, Sea	50
Von Miller, Den	50
Khalil Mack, Oak	50
Thomas Davis, Car	46

Series vs. Tennessee



Regular Season: Seahawks lead 10-5

November 20, 1977	L		22-10	61,519
October 21, 1979	W		34-14	60,705
October 5, 1980	W	@	26-7	46,860
October 11, 1981	L	@	35-17	42,671
September 19, 1982	L	@	23-21	43,117
November 13, 1988	W		27-24	60,446
December 2, 1990	W		13-10 ot	57,592
November 7, 1993	L	@	24-14	50,447
December 11, 1994	W	@	16-14	31,453
November 3, 1996	W		23-16	36,320
October 5, 1997	W		16-13	49,897
November 29, 1998	W		20-18	59,048
December 18, 2005	W	@	28-24	69,149
January 3, 2010	L		17-13	67,002
October 13, 2013	W		20-13	68,127

Record in Seattle	
Kingdome	6-1
CenturyLink Field	1-1
Record at Titans	3-3
Astrodome	2-3
Nissan Stadium	1-0
Franchise transferred from Houston is	n 1997
Current Streaks	. Seattle won last meeting

Current Streaks	Seattle won last meeting
Longest Win Streaks	
Seahawks	5, 1994-2005

Last Game Played in	<u>.</u>	
Titans		2, 1981-82
Seahawks		5, 1994-2005

Seattle	Seahawks 20, Titans 13 (10/13/13)
Tennessee	Seahawks 28 Titans 24 (12/18/05)

Total Points in Series			
Seahawks			
Titans	27/1 (18.3)		

Largest iviargin of victory	
Seahawks	20 points, 34-14 (10/21/79)
Titons	10 naints 25 17 /10/11/01

IIIdii5	10 points, 33-17 (10/11/61)
Combined Points	
Highest 52 twice (las	t: Seattle win 28-24 on 12/18/05)

Highest .	. 52 twice (last: Seattle win 28-24 on 12/18/05)
Lowest	23 (Seattle win 13-10 in OT on 12/2/90)

Lowest 23 (Seattle win 13-10 in OT on 12/2/90)
Shutouts
SeahawksNone
TitansNone
Pete Carroll vs. Titans (Regular Season)2-1
With Seattle
With New England
With N.Y. Jets0-1
Playoffs
Mike Mularkey vs. Seahawks (Regular Season)0-0
With Tennessee
Playoffs

Head-to-Head Comparison

2017 Regular Season	<u>Seahawks</u>	<u>Titans</u>
Record	1-1	1-1
Total Yards Gained	537	740
Total Offense (NFL Rank)	268.5 (26)	370.0 (6)
Rush Offense	110.5 (13)	137.0 (6)
Pass Offense	158.0 (29)	233.0 (T15)
Points Per Game	10.5 (28)	26.5 (9)
Total Yards Allowed	618	669
Total Defense	309.0 (15)	334.5 (23)
Rush Defense	121.5 (23)	104.0 (17)
Pass Defense	187.5 (10)	230.5 (20)
Points Allowed/Game	13.0 (5)	21.0 (16)
Possession Avg.	28:53	29:34
Sacked/Yds. Lost	6/40	2/5
Sacks Made/Yds. Lost	6/35	4/24
Interceptions By	2	2
Penalties/Yds.	17/121	12/119
Punts/Avg.	13/44.9	7/44.7
Turnover Differential	+1 (T8)	+2 (T4)

2017 Stat Leaders

	<u>Seahawks</u>	<u>Titans</u>
Rushing	Chris Carson	Derrick Henry
	132 (26-5.1-0)	117 (20-5.9-1)
Passing	Russell Wilson	Marcus Mariota
	356 (66-37-1-0-76.3)	471 (68-40-1-1-78.7)
Receiving	Doug Baldwin	Delanie Walker
	107 (10-10.7-0)	137 (11-12.5-0)
Scoring	Paul Richardson	six tied with
(Non kicker)	6	6
Sacks	Michael Bennett	Derrick Morgan
	2.5	2.0
Int.	Jones & Wagner	Riley & Searcy
	1	1
Punting	Jon Ryan	Brett Kern
	44.9/41.8 net (7 In 20)	44.7/40.6 net (2 In 20)
Kicking	Blair Walsh	Ryan Succop
	15 (5/5 FG, 0/1 PAT)	23 (6/7 FG, 5/5 PAT)

Top Single-Game Performances

	<u>Seahawks</u>	<u>Titans</u>
Rushing	Chris Warren	Earl Campbell
Yards	30-185-6.2-1	39-186-4.8-2
	12/11/94	10/11/81
Passing	John Friesz	Warren Moon
Yards	38-24-323-1-2	55-36-369-2-2
	11/3/96	11/7/93
Receiving	Steve Largent	Drew Hill
Yards	6-135-22.5-2	8-139-17.4-1
	10/21/79	11/13/88

Team Notes



123 Consecutive Sell Outs

Since the Seahawks trip to Super Bowl XL, NFC West crowns from 2004-07, 2010, 2013-14 and 2016, a Super Bowl XLVIII championship and Super Bowl XLIX appearance, Seattle's fans do not want to miss out on seeing their team in action. Since 2003, all but one game has sold out, giving the team 123 consecutive sell outs entering Week 3 of the 2017 season, including playoffs.

Fans set the CenturyLink Field attendance record (69,190) in Week 11 vs. Philadelphia (11/20/16).

For the fourth-consecutive year, Seattle posted at least a 99% season ticket renewal rate while selling all 61,000 available season tickets.

Training Camp presented by Safeway practices open to the public also sold out. In all, more than 30,000 fans attended the team's 12 open camp sessions.

155 False Starts at Home

Armed with the loudest fans in the NFL, CenturyLink Field and the 12s lead the NFL with 155 false start penalties since the 2005 season.

Opponent False Start Penalties at Home (2005-current)

	Games	Penalties	Average
Seattle Seahawks	97	155	1.60
Arizona Cardinals	88	147	1.67
Philadelphia Eagles	96	144	1.50
Detroit Lions	97	141	1.45
Houston Texans	97	138	1.42

45-10 When Winning the T.O. Battle

Since 2010, Seattle is 45-10 when winning the turnover battle. It led the NFL in 2013 with 39 takeaways and a +20 differential, ranked fourth in the league in 2014 at +10 and finished 2015 tied for fifth at +7.

Seattle Record when Winning the Turnover Battle

Year	Record
2010	4-0
2011	6-2
2012	7-1
2013	10-1
2014	6-2
2015	4-4
2016	7-0
2017	1-0
Totals	45-10

Turnover Differential Since 2011, NFL

	Ta	ke-aw	ays	Gi	ve-av	/ays	
Team	Int	Fum	Total	Int	Fum	Total	Diff
New England	101	73	174	50	41	91	+83
Seattle	108	61	169	60	49	109	+60
Green Bay	111	47	158	56	49	105	+53
San Francisco	98	58	156	55	56	111	+45
Carolina	101	70	171	84	53	137	+34

1,754 Roster Transactions Since 2010

Since forming their relationship in 2010, General Manager John Schneider and Pete Carroll have put together the NFL's most competitive, deep and talented roster over the last eight seasons.

As a result of the numerous transactions, Seattle has had 191 players play at least one NFL game with another team, and 119 play at least 10 games after being released, traded or un-signed after their time with Seattle since 2010.

Of the 53 players on Seattle's 2017 roster, 18 originally entered the league as undrafted free agents (six with Seattle) and the remaining 35 were drafted (five in the first-round, seven in the second-round, 11 in the third-round, three in the fourth-round, six in the fifth-round, two in the sixth-round and one in the seventh-round), including 25 drafted by Seattle (exceptions: Aboushi, Alexander, Avril, Battle, Graham, Joeckel, Lacy, S. Richardson, Smith, Walsh).

86-35 NFC Home Record Since 2002

One thing that has been a constant from the early days of the Kingdome through the championship years of CenturyLink Field is that the 12s have given that extra edge to the Seahawks when playing in the Puget Sound.

Seattle has the NFC's second-best home winning percentage since moving to the NFC in 2002 with an 86-35 record, and is one of two teams with 80-plus wins during that span.

NFC Best Home Record Since 2002				
Team	Record	Pct.		
Green Bay	86-34-1	.715		
Seattle	86-35	.711		
Minnesota	77-44	.636		
Atlanta	73-48	.603		
Arizona	71-48-1	.596		
Philadelphia	71-49	.592		
Dallas	70-51	.579		
Carolina	69-52	.570		
New Orleans	68-53	.562		
Chicago	65-56	.537		

13,365 Team Rushing Yards Since '11

Seattle leads the NFL with 13,365 team rushing yards since 2011.

Seattle's franchise-record 25-game streak of 100-plus rushing yards was snapped vs. St. Louis (12/27/15).

Most Team Rushing Yards Since 2011, NFL

Team	Yards
Seattle	13,365
Buffalo	13,248
Carolina	12,847
San Francisco	12,685
Minnesota	12 473

Team Notes



Only Three Double-Digit Losses in Last 102 games (including playoffs)

Seattle's NFL-record streak of not losing by more than 10 points in 85 regular season games (95 games including playoffs) ended at Green Bay (12/11/16).

Also, the Seahawks largest defeat from Week 9 (11/6/11) of 2011 through Week 2 of 2015 was a 10-point loss at Green Bay (9/20/15), a span of 57 games (65 including playoffs).

Largest Defeats Since Week 9 of 2011 (including playoffs)

Deficit	Score	Opponent	Date
28	38-10	at Green Bay	12/11/16
16	36-20	at Atlanta*	1/14/17
10	27-17	at Green Bay	9/20/15
9	14-5	at Tampa Bay	11/27/16
9	30-21	at San Diego	9/14/14
8	17-9	at Green Bay	9/10/17
7	five times	last: at Carolina*	1/17/16

^{*} NFC Divisional Playoff

62-27-1 Record in Last 90 Games

Seattle has compiled a 62-27-1 record since the final half of the 2011 regular season and in those 27 losses, the average margin of victory for the opponent has been 6.1 points (164 points).

NFL-Record 98 Straight Games Within One Score in the 4th Quarter Ends

Seattle's NFL-record streak of 88 regular season games (98 games including playoffs) where it has led or been within one score in the fourth quarter came to an end at Tampa Bay (11/27/16) last season.

The previous time the Seahawks were not in the lead or within a score in the fourth quarter was at Pittsburgh (9/18/11), a 24-0 loss.

Seattle's NFL-record of holding a lead at some point in 62 straight games was snapped vs. St. Louis (12/27/15).

19-13-1 Road Record Since 2013

Seattle is 19-13-1 in its last 33 road games dating back to 2013 and posted an 8-6 record in its last 14 10 a.m. (PT) kickoff starts

The Seahawks posted a franchise-best 6-2 road record in 2013 and 5-3 records in 2014 and 2015.

Best Road Records in Franchise History

Record	Year
6-2	2013
5-3	2015
5-3	2014
5-3	2005
5-3	1984
4-4	12 times

Defensive Consistency from 2012-16; Top-5 Offense in 2015

Following four seasons of leading the NFL in scoring defense (2012-15), Seattle finished 2016 with the third-ranked scoring defense (18.3). The Seahawks also finished in the top-five in total defense for the fifth-consecutive season during an era of unprecedented scoring and yardage numbers in NFL history.

Seattle also won 10 or more games for the fifth-consecutive season.

<u>Seahawks</u>	<u>2012</u>	<u>2013</u>	<u>2014</u>	<u>2015</u>	<u>2016</u>
Record	11-5	13-3	12-4	10-6	10-5-1
Total Yards Gained	5,610	5,424	6,012	6,058	5,715
Total Offense (NFL Rank)	350.6 (17)	339.0 (17)	375.8 (9)	378.6 (4)	357.2 (12)
Rush Offense	161.2 (3)	136.8 (4)	172.6 (1)	141.8 (3)	99.4 (25)
Pass Offense	189.4 (27)	202.3 (26)	203.1 (27)	236.9 (20)	257.8 (10)
Points Per Game	25.8 (9)	26.1 (T8)	24.6 (10)	26.4 (T4)	22.1 (T18)
Total Yards Allowed	4,899	4,378	4,274	4,668	5,099
Total Defense	306.2 (4)	273.6 (1)	267.1 (1)	291.8 (2)	318.7 (5)
Rush Defense	103.1 (10)	101.6 (T7)	81.5 (3)	81.5 (1)	92.9 (7)
Pass Defense	203.1 (6)	172.0 (1)	185.6 (1)	210.3 (2)	225.8 (8)
Points Allowed/Game	15.3 (1)	14.4 (1)	15.9 (1)	17.3 (1)	18.3 (3)
Possession Avg.	31:36	29:57	32:11	31:40	29:36
Sacked/Yds. Lost	33/203	44/272	42/242	46/271	42/298
Sacks Made/Yds. Lost	36/247	44/298	37/234	37/255	42/272
Interceptions By	18	28	13	14	11
Penalties/Yds.	110/890	128/1,183	130/1,009	117/1,007	117/970
Punts/Avg.	65/45.6	76/41.6	62/43.4	68/45.7	72/43.4
Turnover Differential	+13 (T5)	+20 (1)	+10 (4)	+7 (T5)	+1 (16)



23-8 on Monday Night Football

Seattle is 23-8 all-time in Monday night play and currently has an 11-game winning streak on Mondays. Its .742 winning percentage to start the work week ranks first all-time in the NFL.

The Seahawks are 17-5 at home and have outscored opponents 279-117 in their last 11 appearances, including three shutouts.

Best All-Time Winning %, Monday Night Football

Seattle	23-8	.742
San Francisco	48-25	.658
Pittsburgh	44-24	.647
Carolina	9-6	.600
Indianapolis	23-16	.590
Oakland	38-27-1	.583

Seahawks on Monday Night Football (23-8)

Oct. 29, 1979	W	31-28	at Atlanta
Nov. 26, 1979	W	30-7	N.Y. Jets
Nov. 17, 1980	L	19-17	Oakland
Nov. 16, 1981	W	44-23	San Diego
Oct. 29, 1984	W	24-0	at San Diego
Nov. 12, 1984	W	17-14	L.A. Raiders
Sept. 23, 1985	L	35-24	L.A. Rams
Nov. 25, 1985	L	19-6	at San Francisco
Oct. 6, 1986	W	33-7	San Diego
Dec. 8, 1986	W	37-0	L.A. Raiders
Nov. 9, 1987	L	30-14	at N.Y. Jets
Nov. 30, 1987	L	37-14	L.A. Raiders
Nov. 28, 1988	W	35-27	L.A. Raiders
Dec. 4, 1989	W	17-16	Buffalo
Oct. 1, 1990	W	31-16	Cincinnati
Nov. 30, 1992	W (ot)	16-13	Denver
Nov. 1, 1999	W	27-7	at Green Bay
Oct. 2, 2000	L	24-17	at Kansas City
Oct. 14, 2002	L	28-21	San Francisco
Dec. 6, 2004	L	43-39	Dallas
Dec. 5, 2005	W	42-0	at Philadelphia
Nov. 6, 2006	W	16-0	Oakland
Nov. 27, 2006	W	34-24	Green Bay
Nov. 12, 2007	W	24-0	San Francisco
Dec. 12, 2011	W	30-13	St. Louis
Sept. 24, 2012	W	14-12	Green Bay
Oct. 28, 2013	W	14-9	at St. Louis
Dec. 2, 2013	W	34-7	New Orleans
Oct. 6, 2014	W	27-17	at Washington
Oct. 5, 2015	W	13-10	Detroit
Nov. 7, 2016	W	31-25	Buffalo

11 Straight Wins on Monday Night Football

Seattle defeated Buffalo, 31-25, on Monday Night Football (11/7/16), its 11th-consecutive win on Mondays. Its 11-game winning streak on MNF ranks as the second-longest streak since 1970 (Raiders, 14).

Most consecutive Monday Night Football wins since 1970

Dates	Team	Wins
9/22/75 - 12/7/81	Oakland	14
12/5/05 - present	Seattle	11
11/24/08 - 9/30/13	New Orleans	9
12/2/96 - 9/27/99	San Francisco	9

19-3-1 in Prime Time Games Since 2010

Since Pete Carroll took over in 2010, the Seahawks have turned in prime time performances in prime time games, posting a 19-3-1 combined record in Sunday, Monday and Thursday night games, and **outscoring opponents 581-298**.

The Seahawks are 6-2-1 on Sunday Night Football, 7-0 on Monday Night Football and 6-1 on Thursday Night Football under Carroll, and are **12-1 at home in prime time games** dating back to 2010.

Seattle's Prime Time Games Under Pete Carroll (19-3-1)

Date	Opponent	W/L	Score
Sun, Jan. 2, 2011	vs. St. Louis	W	16-6
Thu, Dec. 1, 2011	vs. Philadelphia	W	31-14
Mon, Dec. 12, 2011	vs. St. Louis	W	30-13
Mon, Sept. 24, 2012	vs. Green Bay	W	14-12
Thu, Oct. 18, 2012	at San Francisco	L	13-6
Sun, Dec. 23, 2012	vs. San Francisco	W	42-13
Sun, Sept. 15, 2013	vs. San Francisco	W	29-3
Thu, Oct. 17, 2013	at Arizona	W	34-22
Mon, Oct. 28, 2013	at St. Louis	W	14-9
Mon, Dec. 2, 2013	vs. New Orleans	W	34-7
Thu, Sept. 4, 2014	vs. Green Bay	W	36-16
Mon, Oct. 6, 2014	at Washington	W	27-17
Thu, Nov. 27, 2014	at San Francisco	W	19-3
Sun, Dec. 21, 2014	at Arizona	W	35-6
Sun, Sept. 20, 2015	at Green Bay	L	27-17
Mon, Oct. 5, 2015	vs. Detroit	W	13-10
Thu, Oct. 22, 2015	at San Francisco	W	20-3
Su, Nov. 15, 2015	vs. Arizona	L	39-32
Sun, Oct. 23, 2016	at Arizona	Т	6-6 (ot)
Mon, Nov. 7, 2016	vs. Buffalo	W	31-25
Sun, Nov. 13, 2016	at New England	W	31-24
Sun, Dec. 4, 2016	vs. Carolina	W	40-7
Thu, Dec. 15, 2016	vs. Los Angeles	W	24-3

Team Notes



.848 Winning % in Prime Time

Seattle has played its best football in prime time, as its 19-3-1 record and .848 winning percentage rank first in the NFL since Pete Carroll took over in 2010.

Best Record in Prime Time Games Since 2010

Team	W	L	Т	Pct.
Seattle Seahawks	19	3	1	.848
New England Patriots	25	6	0	.806
Baltimore Ravens	16	8	0	.667
New Orleans Saints	19	10	0	.655

Largest Comebacks & Overtime Record

Seattle's overtime record is 12-20-1 and 4-3-1 under Carroll.

Largest Comebacks in Franchise History

Points	Opponent	Score	Result
21	vs. Tampa Bay (11/3/13)	Trail 21-0	Won 27-24 (ot)
20	at Denver (12/10/95)	Trail 20-0	Won 31-27
18	at Oakland (12/14/97)	Trail 21-3	Won 22-21

35-6 at Home Since 2012

Seattle's NFL Ranking for Last 41 Home Games

Wins		Takea	ways
35	Seattle	82	Carolina
34	New England	76	Seattle
34	Denver	76	Arizona
31	Green Bay	75	New England
29	Minnesota	74	Cincinnati
Point	Differential	Turno	ver Margin
Point +505	Differential Seattle	Turno +41	ver Margin New England
			•
+505	Seattle	+41	New England
+505 +495	Seattle New England	+41 +37	New England Seattle
+505 +495 +459	Seattle New England Denver	+41 +37 +25	New England Seattle Green Bay

Longest Home Winning Streak, Franchise History

14	2012-13	
12	2004-06	
10	2002-04	

Most Consecutive Games Won, Franchise History

11	2005
9	2012-13
8	1984

13 Special Teams Scores Since 2010

It takes all three phases to win in the NFL and special teams coach Brian Schneider has put together one of the best special teams units in the NFL over the last eight seasons.

Seattle Special Teams Scores Since 2010

Play	Game	Date	Play	Game	Date
101-yd. KOR by Leon Washington	vs. SD	9/26/10	Muffed punt in endzone TD, Malcolm Smith	vs. Ari	12/9/12
99-yd. KOR by Leon Washington	vs. SD	9/26/10	90-yd. blocked field goal TD, Richard Sherman	vs. SF	12/23/12
10-yd. blocked punt TD, Earl Thomas	vs. KC	11/28/10	blocked punt out of endzone, Jermaine Kearse	at Ind	10/6/13
92-yd. KOR by Leon Washington	vs. SF	12/12/10	25-yd. blocked punt TD, Mike Morgan	vs. Dal	10/12/14
17-yd. blocked punt TD, Mike Robinson	vs. StL	11/12/11	57-yd. punt return by Tyler Lockett	at StL	9/13/15
3-yd. blocked punt TD, Jeron Johnson	vs. Dal	9/16/12	105-yd. kickoff return by Tyler Lockett	vs. Chi	9/27/15
98-yd. KOR by Leon Washington	at Mia	11/25/12			

Most Blo	ocks Since 2010	Most TDs	/Safeties Since 2010	Most Takeaway	s on Punt/KOR Since 2010
21	Oakland	15	Minnesota	22	Oakland
18	Seattle	14	Philadelphia	19	Kansas City
18	Miami	14	Baltimore	18	N.Y. Giants
17	Arizona	13	Seattle	16	New England
13	Chicago	10	Denver	14	Seattle

Team Notes



12 Flag Raisers at the Toyota Fan Deck

Just before every kickoff at CenturyLink Field, fans turn their attention to the Toyota Fan Deck in the south endzone with anticipation to see who is going to raise the team's signature 12 flag and turn CenturyLink Field in to a frenzy. From former Seahawks greats, to local celebrities and sports personalities, the flag has become a love affair for Seahawks supporters all over the Northwest and the spirit of community that the organization and fans share. Who will raise it next?

2017 Flag Raisers

Minnesota - Officer Mike McClaughry Kansas City - Seattle Storm G Sue Bird San Francisco - Former LB Lofa Tatupu Indianapolis -Houston - Washington -Atlanta -Philadelphia -L.A. Rams -Arizona -

25,688 Estimated Miles Flown During 2016 Season

The team strives to offer first-class amenities and that has not changed this season as Seattle has signed on with Delta Airlines as its 2017 official charter.

The Boeing aircraft will carry the Seahawks "around the world" (a trip around the world is 25,000 miles) as they travel the sixth-most miles, 25,688.

(regular seas	on)
1. L.A. Rams	32,498
2. Arizona	30,422
3. Oakland	29,048
4. Miami	27,458
5. L.A. Chargers	26,866
6. Seattle	25.688

2017 Total Miles Traveled

Flight Times

Seattle is among the league leaders in miles traveled each season, and this year is no different. Tucked away in the Northwest, Seattle takes a while to reach via air travel, especially traveling east to west.

2017 Flight Times

Seattle to L.A. Chargers - 2:07 Seattle to N.Y. Giants -L.A. Chargers to Seattle - 2:07 N.Y. Giants to Seattle -Seattle to Oakland - 1:34 Seattle to Arizona -Oakland to Seattle - 1:32 Arizona to Seattle -Seattle to Green Bay - 3:11 Seattle to San Francisco -Green Bay to Seattle - 3:37 San Francisco to Seattle -Seattle to Jacksonville -Seattle to Tennessee -Tennessee to Seattle -Jacksonville to Seattle -Seattle to L.A. Rams -Seattle to Dallas -L.A. Rams to Seattle -Dallas to Seattle -

69,190 Largest Home Attendance Record

With the addition of the Toyota Fan Deck in the south end zone in 2016, adding 1,000 new seats, Seattle's home attendance record has been broken and will add to the record books as the season unfolds.

Week 11's game last season with 69,190 fans vs. Philadelphia (11/20/16) broke the Seahawks old record of 69,084, established vs. Buffalo (11/7/16).

Largest Home Attendance, Franchise History					
Att.	Opponent	Stadium	Date	W/L	Score
69,190	Philadelphia	CenturyLink Field	11/20/16	W	26-15
69,104	Carolina	CenturyLink Field	12/4/16	W	40-7
69,084	Buffalo	CenturyLink Field	11/7/16	W	31-25
69,080	St. Louis	CenturyLink Field	12/27/15	L	23-17
69,071	Atlanta	CenturyLink Field	10/16/16	W	26-24
69,067	L.A. Rams	CenturyLink Field	12/15/16	W	24-3
69,055	Pittsburgh	CenturyLink Field	11/29/15	W	39-30
69,050	Arizona	CenturyLink Field	12/24/16	L	34-31
69,020	Carolina	CenturyLink Field	10/18/15	L	27-23
69,012	Miami	CenturyLink Field	9/11/16	W	12-10

#3 Russell Wilson



98.9 Career Passer Rating

Wilson is just one of four players with a passer rating over 98.0 since 2012 with a club-record **98.9 career rating (2nd in NFL history).**

He has 38-career 100-plus passer rating games in 82 starts, with the last coming vs. Arizona (12/24/16) with a 117.8 rating.

Russell Wilson Career Passing							
Year	Att	Comp	Pct	Yards	TD	Int	Rating
2012	393	252	64.1	3,118	26	10	100.0
2013	407	257	63.1	3,357	26	9	101.2
2014	452	285	63.1	3,475	20	7	95.0
2015	483	329	68.1	4,024	34	8	110.1
2016	546	353	64.7	4,219	21	11	92.6
2017	66	37	56.1	356	1	0	76.3
TOTAL	2,347	1,513	64.5	18,549	128	45	98.9

NFL Highest Passer Rating Since 2012

Player	Rating
Aaron Rodgers, GB	103.6
Drew Brees, NO	100.2
Russell Wilson, Sea	98.9
Tom Brady, NE	98.9
Matt Ryan, Atl	97.4

128 Career Touchdown Passes

Through only 82 games, Russell Wilson's 128 touchdown passes (third-most in club history) rank tied for 11th-most in NFL history in a quarterback's first six seasons.

Most Passing TDs in a QB's First Six Seasons, NFL History

8.	Andrew Luck	132 *
9.	Matthew Stafford	131
10.	Daunte Culpepper	129
11.	Russell Wilson	128 *
	Drew Bledsoe	128
	Carson Palmer	128
14.	Ben Roethlisberger	127

^{*} through 82 games

35 Home Wins to Begin Career

Wilson is 35-6 at home during his career, ranking first in NFL history in home wins to begin a career.

In those games, he carries a 103.4 passer rating (2nd NFL history) completing 726 of 1,126 passes (64.5%) for 9,211 yards with 68 touchdowns and 18 interceptions.

Most Home Wins in a QB's First Six Seasons, NFL History

Joe Flacco	39
Matt Ryan	36
Russell Wilson, Sea	35 *
John Elway	34
Ben Roethlisberger	34

^{*} through 41 home games

57 Wins to Begin a Career

Wilson's 56 regular season wins rank tied for first in NFL history for most wins in a quarterback's first five seasons, and through only 82 games, ranks fifth in NFL history with 57.

Most Regular Season Wins in a QB's First Six Seasons

Joe Flacco	62
Ben Roethlisberger	60
Matt Ryan	60
Tom Brady	58
Russell Wilson, Sea	57 *
Donovan McNabb	56
Andy Dalton	56

^{*}through 82 games

10 Combined 300-Yard Passing Games

Wilson has thrown for 10 combined 300-yard passing games, with a career-high 385 yards at Atlanta (1/13/13).

Wilson's 300-Yard Passing Games

385* at Atlanta (1/13/13) 366* at Carolina (1/17/16) 350 vs. Arizona (12/24/16) 348 at New England (11/13/16) 345 vs. Pittsburgh (11/29/15) 339 at Arizona (12/21/14) 320 at Carolina (9/8/13) 313 at St. Louis (10/19/14) 310 vs. New Orleans (12/2/13)

Top-12 Holder of QB Rushing Yards

309 at N.Y. Jets (10/2/16)

Wilson holds the top-12 marks for rushing yards by a quarterback in franchise history.

His career-high 122 yards at Washington (10/6/14) also marked the most yards by a quarterback in Monday Night Football history.

At St. Louis (10/19/14), Wilson also became the **first player** to record a **300-yard passing game and 100-yard rushing game in** a **single-game in NFL history**. He threw for 313 yards and rushed for 106

He has four-career 100-yard rushing games.

Single-Game, Most Quarterback Rushing Yards, Club History

Siligle-Gaille, N	HUST Qual terback N	Joining	Talus, v	CIUD HIS	LUIY
Player	Opponent	Att.	Yds.	Avg.	TD
Russell Wilson	at Was (10/6/14)	11	122	11.1	1
Russell Wilson	NYG (11/9/14)	14	107	7.6	1
Russell Wilson	at StL (10/19/14)	7	106	15.1	1
Russell Wilson	at Ind (10/6/13)	13	102	7.8	0
Russell Wilson	at Buf (12/16/12)	9	92	10.2	3
Russell Wilson	at Ari (12/21/14)	6	88	14.7	1
Russell Wilson	at TB (11/27/16)	8	80	10.0	0
Russell Wilson	at GB (9/20/15)	10	78	7.8	0

^{*} NFC Divisional Playoff Game

#3 Russell Wilson



2nd All-Time in Passer Rating

Russell Wilson's franchise-record 98.9 passer rating ranks second all-time in NFL history.

Highest Passer Rating, NFL History (min. 1,500 att.)

Player	Rating
Aaron Rodgers, GB	103.8
Russell Wilson, Sea	98.9
Tom Brady, NE	97.3
Tony Romo	97.1
Steve Young	96.8

2nd All-Time in Home Passer Rating

Russell Wilson's **103.4 passer rating at home** ranks second all-time in NFL history.

Highest Passer Rating at Home, NFL History (min. 670 att.)

Player	Rating
Aaron Rodgers, GB	109.0
Russell Wilson, Sea	103.4
Drew Brees, NO	101.4
Steve Young	100.3
Peyton Manning	99.8

3rd All-Time TD/INT Ratio

Russell Wilson's 2.84 TD/INT ratio ranks third all-time in NFL history.

Highest TD/INT Ratio,	NFL Histor	y (min. 1,	500 att.)
Player	TDs	INTs	Ratio
Aaron Rodgers, GB	300	74	4.05
Tom Brady, NE	459	152	3.02
Russell Wilson, Sea	128	45	2.84
Derek Carr, Oak	86	31	2.77
Colin Kaepernick	72	30	2.40

2nd All-Time in Home TD/INT Ratio

Russell Wilson's **3.78 TD/INT ratio at home** ranks second all-time in NFL history.

Highest TD/INT Ratio at Home, NFL History (min. 670 att.)

Player	TDs	INTs	Ratio
Aaron Rodgers, GB	162	31	5.23
Russell Wilson, Sea	68	18	3.78
Tom Brady, NE	220	59	3.73
Drew Brees, NO	272	106	2.57
Peyton Manning	277	109	2.54

.701 Winning Percentage

Best Winning Percentage of Current Notable NFL Quarterbacks

Player	Record	Winning Pct.
Dak Prescott, Dal	14-4	.778
Tom Brady, NE	184-53	.776
Russell Wilson, Sea	57-24-1	.701
Ben Roethlisberger, Pit	125-60	.676
Aaron Rodgers, GB	91-46	.664
Andrew Luck, Ind	43-27	.614
Joe Flacco, Bal	85-55	.607
Matt Ryan, Atl	87-57	.604
Andy Dalton, Cin	56-37-2	.600
Alex Smith, KC	81-56-1	.591

Player	Record	Winning Pct.
Cam Newton, Car	53-40-1	.569
Drew Brees, NO	131-103	.560
Philip Rivers, SD	97-81	.545
Eli Manning, NYG	108-93	.537
Carson Palmer, Ari	90-85-1	.514
Jay Cutler, Mia	69-71	.493
Derek Carr, Oak	24-25	.490
Jameis Winston, TB	16-17	.485
Kirk Cousins, Was	20-22-1	.477
Matthew Stafford, Det	53-58	.477
Sam Bradford, Min	33-45-1	.424

Team Captains: 3, 31 & 54, 9

In a vote by teammates, Russell Wilson will be the offensive captain for the fifth time in his six seasons, Kam Chancellor will be the defensive captain for the third time, sharing duties with two-timer Bobby Wagner, while Jon Ryan serves as the special teams captain for the fourth time.

128 Seattle Touchdown Passes

Russell Wilson ranks third in Seahawks history with 128 touchdown passes in his Seattle career.

Most Passing Touchdowns, Club History

1.	195	Dave Krieg	1980-91
2.	174	Matt Hasselbeck	2001-10
_			
3.	128	Russell Wilson	2012-
		Russell Wilson Jim Zorn	2012- 1976-84

#3 Russell Wilson



22 Fourth-Quarter/Overtime Comebacks in 94 Games

Wilson has 22 fourth-quarter or overtime comeback victories in 94 career games (regular and postseason).

He had three game-winning drives last season, three game-winning drives in 2015, and directed come-from-behind victories in the 2013 and 2014 NFC Championship Games to advance Seattle to the Super Bowl.

In 2012, Wilson threw a game-winning touchdown pass in the final two minutes of regulation or overtime three times (vs. Green Bay, vs. New England, at Chicago), the most ever by a rookie since at least the 1970 merger, and won another (vs. St. Louis) with a 1-yard touchdown run.

His 22 fourth-quarter comebacks rank tied for first in the NFL since the beginning of 2012.

Russell Wilson 4th Quarter/OT Comebacks

Game	Score	Final	Play
vs. Green Bay (9/24/12)	trail 12-7	Won 14-12	24-yd. pass to Golden Tate at 0:00
vs. New England (10/14/12)	trail 23-17	Won 24-23	46-yd. pass to Sidney Rice at 1:18
at Chicago (12/2/12)	trail 14-10		14-yd. pass to Golden Tate at :24
	tied 17-17	Won 23-17 (ot)	13-yd. pass to Sidney Rice with 7:33 left in OT
vs. St. Louis (12/30/12)	tied 13-13	Won 20-13	1-yd. touchdown run at 1:39
at Washington (1/6/13)*	trail 14-13	Won 24-14	touchdown drive at 7:08
at Carolina (9/8/13)	trail 7-6	Won 12-7	43-yd. TD pass to Jermaine Kearse at 10:13
at Houston (9/29/13)	trail 20-6	Won 23-20 (ot)	45-yd. field goal drive with 3:19 left in overtime
vs. Tennessee (10/13/13)	tied 10-10	Won 20-13	29-yd. field goal drive at 11:23
vs. Tampa Bay (11/3/13)	trail 24-14	Won 27-24 (ot)	27-yd. field goal drive with 8:11 left in overtime
vs. San Francisco (1/19/14)^	trail 17-13	Won 23-17	35-yd. pass to Jermaine Kearse at 13:44
vs. Denver (9/21/14)	tied 20-20	Won 26-20	touchdown drive with 9:14 left in overtime
at Carolina (10/26/14)	trail 9-6	Won 13-9	23-yd. pass to Luke Willson at 0:47
vs. N.Y. Giants (11/9/14)	tied 17-17	Won 38-17	touchdown drive at 12:47
vs. St. Louis (12/28/14)	tied 6-6	Won 20-6	touchdown drive at 12:07
vs. Green Bay (1/18/15)^	tied 22-22	Won 28-22 (ot)	35-yd. pass to Jermaine Kearse with 11:41 left in OT
at Dallas (11/1/15)	trail 12-10	Won 13-12	24-yd. field goal drive at 1:04
vs. Pittsburgh (11/29/15)	trail 27-26	Won 39-30	30-yd. pass to Doug Baldwin at 8:12
at Minnesota (1/10/16)*	trail 9-0	Won 10-9	46-yd. field goal drive at 8:04
vs. Miami (9/11/16)	trail 10-6	Won 12-10	2-yd. pass to Doug Baldwin at 0:31
vs. Atlanta (10/16/16)	trail 24-23	Won 26-24	44-yd. field goal drive at 1:57
at New England (11/13/16)	trail 24-22	Won 31-24	23-yd. field goal drive at 8:56
vs. San Francisco (9/17/17)	trail 9-6	Won 12-9	9-yd. pass to Paul Richardson at 7:06

^{*} NFC Wild Card Game

Most Game-Winning Drives in 4th Qtr./OT Since 2012 (Regular Season & Postseason)

Russell Wilson, Sea	22
Matthew Stafford, Det	22
Andrew Luck, Ind	17
Matt Ryan, Atl	17
Joe Flacco, Bal	15

6-0 on Monday Night Football

Russell Wilson has won his first six starts on Monday Night Football, joining Neil O'Donnell (7-0) and Bob Griese (6-0) as the only quarterbacks to win their first six-plus starts in Monday Night Football history. Seattle defeated Buffalo, 31-25, in Week 9 last season.

Quarterbacks to Win their First Six-Plus Starts on MNF

Neil O'Donnell 7-0 **Russell Wilson** 6-0 Bob Griese 6-0

Most Wins as a Starting QB on MNF Without a Loss

7 Neil O'Donnell

6 Russell Wilson

[^] NFC Championship Game

Player Notes (by number)



#7 K Blair Walsh

10 50-plus Yard Field Goals in a Season

Kicker Blair Walsh earned first-team All-Pro and Pro Bowl honors as a rookie in 2012, setting NFL records with 10 field goals of 50-plus yards in single-season and three field goals of 50-plus in a single-game.

He led the NFL with 34 field goals made in 2015 and ended his Vikings career as the franchise leader with 24 field goals made from 50-plus yards.

#9 P Jon Ryan

145 Consecutive Games Played

In his tenth season in Seattle, punter Jon Ryan holds franchise records for most punts (691), punt yards (30,935), punts inside the 20 (254) and longest punt (77).

Ryan has also played in a franchise-record 145 consecutive games.

Most Consecutive Games Played, Club History

145	Jon Ryan	2008-
135	Chris Gray	1998-2006
125	Ioe Nash	1988-95

#16 WR Tyler Lockett

45.6 Yards per Touchdown

Since 2015, Tyler Lockett has averaged 45.6 yards per touchdown.

Tyler Lockett Career Touchdowns

57-yard punt return at St. Louis (9/13/15)

105 kickoff return vs. Chicago (9/27/15)

43-yard reception at San Francisco (10/22/15)

24-yard & 11-yard reception vs. San Francisco (11/22/15)

49-yard & 8-yard reception at Baltimore (12/13/15)

27-yard reception vs. Cleveland (12/20/15)

75-yard rush vs. Carolina (12/4/16)

57-yard reception vs. Los Angeles (12/15/16)

#25 CB Richard Sherman

30 Interceptions Since 2011

Richard Sherman had 24 interceptions in his first four seasons, tying for third-place in NFL history with Seahawks Ring of Honor safety Kenny Easley.

With a career-high eight interceptions in 2012 and 2013, he became the first player since Champ Bailey (2005-06) to record back-to-back seasons of at least eight interceptions.

Most Interceptions Since 2011PlayerNo.Richard Sherman, Sea30Reggie Nelson, Oak26Kurt Coleman, Car20Patrick Peterson, Ari20Glover Quin, Det19

96 Passes Defensed Since 2011

Despite quarterbacks avoiding Richard Sherman's side of the field in recent years, he still ranks first in the NFL with 96 passes defensed since 2011.

Most Passes Defensed Since 2011

Player	No.
Richard Sherman, Sea	96
Johnathan Joseph, Hou	85
Joe Haden, Pit	84
Dominique Rodgers-Cromartie, NYG	82
Brent Grimes, TB	81

Most Interceptions in Club History

Richard Sherman and Earl Thomas rank fifth and sixth on Seattle's all-time interceptions list, respectively.

Most Career Interceptions, Club History

Dave Brown, 1976-86	50
Eugene Robinson, 1985-95	42
John Harris, 1978-85	41
Kenny Easley, 1981-87	32
Richard Sherman, 2011-	30
Earl Thomas, 2010-	23
Earl Thomas, 2010- Marcus Trufant, 2003-12	23 21
•	
Marcus Trufant, 2003-12	21

Player Notes (by number)



#34 RB Thomas Rawls

Rawls in the Record Books

Thomas Rawls had a career day vs. San Francisco (11/22/15), placing himself in the top-three of two of the best performances in Seattle history.

Most Rushing Yards in a Single-Game, Club History

266	Shaun Alexander	vs. Oakland	11/11/01
209	Thomas Rawls	vs. San Francisco	11/22/15
207	Curt Warner	vs. Kansas City (ot)	11/27/83

Most Scrimmage Yards in a Single-Game, Club History

255	Thomas Rawls	vs. San Francisco	11/22/15
261	Steve Largent	vs. Detroit	10/18/87
273	Shaun Alexander	vs. Oakland	11/11/01

#50

LB K.J. Wright

Named to his first-career Pro Bowl last season after setting career-highs with 126 tackles (72 solo) and 4.0 sacks.

It was his third-consecutive season with 100-plus tackles.

#54 LB Bobby Wagner

NFL Leading Tackler with 167

With his 15-tackle performance in Week 11 vs. Philadelphia (11/20/16), Bobby Wagner became the first player in franchise history to record five-consecutive 100-tackle seasons.

His career-high 167 tackles last season set the single-season franchise mark.

2016 Leading Tacklers, NFL

Player	Total	Solo	Ast.
Bobby Wagner, Sea	167	85	82
Zach Brown, Buf	149	97	52
Kwon Alexander, TB	145	108	37
Sean Lee, Dal	145	93	52
Christian Kirksey, Cle	143	93	50

Most Tackles, Club History

Player	Year	Total	Solo	Ast.
1. Bobby Wagner	2016	167	85	82
2. Terry Beeson	1978	153	n/a	n/a
3. Chad Brown	1998	150	119	31
4. Anthony Simmons	2000	147	119	28
5. Bobby Wagner	2012	140	86	54

#55 Frank Clark #56 Cliff Avril

11.5 Sacks in 2016

Cliff Avril led Seattle with a career-high 11.5 sacks while fellow linemate Frank Clark ranked second on the team (8th NFC, T15th NFL) with a career-high 10.0 sacks last season.

Seattle and Arizona were the **only teams with two players** who each had double-digit sacks in the regular season.

Avril's 26 quarterback hits ranked second in the NFL.

As a team, Seattle ranked third in the NFL with 42.0 sacks.

2016 Most Sacks, NFL

- 1. 15.5 Vic Beasley, Atl
- 2. 13.5 Von Miller, Den
 - 12.5 Lorenzo Alexander, Buf
 - 12.5 Markus Golden, Ari
 - 12.5 Danielle Hunter, Min
- 6. 11.5 Cliff Avril, Sea
 - 11.5 Cameron Wake, Mia
- 8. 11.0 five players tied
- 13. 10.5 Brian Orakpo, Ten
 - 10.5 Joey Bosa, SD
- 15. 10.0 Frank Clark, Sea

26 Sack/Fumbles First in the NFL

Cliff Avril's 26 sack/fumbles since 2008 rank first in the NFL.

Most Sack/Fumbles Since 2008

26	Cliff Avril	Seattle		
23	Tamba Hali	Kansas City		

#72 Michael Bennett

Top-10 Seahawks Sack Leaders

Michael Bennett ranks tenth on the Seahawks all-time sacks leaders list.

Most Sacks. Franchise History

1.	116.0	Jacob Green, 1980-91
2.	73.5	Michael Sinclair, 1991-01
3.	63.0	Jeff Bryant, 1982-93
4.	58.0	Cortez Kennedy, 1990-2000
5.	48.0	Chad Brown, 1997-2004
6.	47.5	Joe Nash, 1982-96
7.	38.0	Chris Clemons, 2010-13
8.	37.5	Rufus Porter, 1988-94
9.	34.5	Cliff Avril, 2013-
10.	33.0	Michael Bennett, 2013-

Player Notes (by number)



#88 Jimmy Graham

100 Yard Games Back-to-Back

Jimmy Graham became the first tight end in franchise history to record back-to-back 100 yard games in Weeks 3-4 in 2016, and holds four of the top-nine 100-yard games in franchise history.

100-yard Games by a TE, Franchise History

Player	Att.	Yards	Avg.	LG	TD
Jimmy Graham vs. Car (10/18/15)	8	140	17.5	45	0
Charle Young at SD (10/9/83)	7	140	20.0	43	0
Luke Willson at Ari (12/21/14)	3	139	46.3	80t	2
Itula Mili at SD (12/29/02)	7	119	17.0	49	0
Jimmy Graham at NYJ (10/2/16)	6	113	18.8	27	0
John Carlson at Dal (11/27/08)	6	105	17.5	33	0
Anthony McCoy vs. Ari (12/9/12)	3	105	35.0	67	0
Jimmy Graham vs. Buf (11/7/16)	8	103	12.9	18t	2
Jimmy Graham vs. SF (9/25/16)	6	100	16.7	40	1

5 100-Yard Games Since 2014

Jimmy Graham had three 100-yard games last season, and since 2014, his five 100-yard games ranks fourth in the NFL.

100-yard Games by a TE Since 2014, NFL

Rob Gronkowski, NE	12		
Greg Olsen, Car	8		
Travis Kelce, KC	7		
Jimmy Graham, Sea			
Martellus Bennett. GB	5		

#89 Doug Baldwin

378 Seahawks Receptions

In Week 2 at L.A. Rams (9/18/16), Doug Baldwin passed Joey Galloway for sixth-place on Seattle's all-time receptions list.

Most Receptions, Club History

1.	819	Steve Largent	1976-89
2.	581	Brian Blades	1988-98
3.	471	John L. Williams	1986-93
4.	441	Darrell Jackson	2000-06
5.	399	Bobby Engram	2001-08
6.	378	Doug Baldwin	2011-
7.	283	Joey Galloway	1995-99
8.	244	Koren Robinson	2001-04, '08
9.	232	Sam McCullum	1976-81
10.	218	Mack Strong	1994-07

5,061 Seahawks Receiving Yards

Doug Baldwin ranks fourth in Seahawks history with 5,061 receiving yards.

Most Receiving Yards, Club History

1.	13,089	Steve Largent	1976-89
2.	7,620	Brian Blades	1988-98
3.	6,445	Darrell Jackson	2000-06
4.	5,061	Doug Baldwin	2011-
5.	4,859	Bobby Engram	2001-08
6.	4,457	Joey Galloway	1995-99
7.	4,151	John L. Williams	1986-93
8.	3,567	Koren Robinson	2001-04, '08
9.	3,409	Sam McCullum	1976-81
10.	2,347	Deion Branch	2006-10

36 Seahawks Receiving Touchdowns

In Week 16 vs. Arizona (12/24/16), Doug Baldwin moved in to fourth-place on Seattle's all-time receiving touchdowns list.

Most Receiving Touchdowns, Club History

1.	100	Steve Largent	1976-89
2.	47	Darrell Jackson	2000-06
3.	37	Joey Galloway	1995-99
4.	36	Doug Baldwin	2011-
	36	Daryl Turner	1984-87
6.	34	Brian Blades	1988-98
7.	21	Sam McCullum	1976-81
8.	18	Bobby Engram	2001-08

94 Receptions (T7th NFL) in 2016

Doug Baldwin's career-high 94 receptions last season ranked seventh in the NFL and also tied the single-season high in franchise history.

2016 Leading Receivers, NFL

Player	Rec.	Yards	Long	TD
 Larry Fitzgerald, Ari 	107	1,023	32	6
2. Antonio Brown, Pit	106	1,284	51	12
3. Odell Beckham, Jr. NYG	101	1,367	75t	10
4. Julian Edelman, NE	98	1,106	77t	3
5. Jordy Nelson, GB	97	1,257	60	14
6. Mike Evans, TB	96	1,321	45t	12
7. Doug Baldwin, Sea	94	1,128	59	7

Most Receptions, Single-Season, Club History

94	Doug Baldwin	2016
	Bobby Engram	2007
87	Darrell Jackson	2004

Pete Carroll



Sixth-Winningest Active Head Coach (Belichick, Reid, Fox, McCarthy, Lewis)

Pete Carroll ranks 36th in NFL history with 114 combined wins and became the 39th coach in NFL history with 100 wins in the regular season.

			M	ost (Combin	<u>ed Wins in NF</u>	L His	<u>tory</u>				
		F	Regular	Seas	son	Po	stsea	son		Comb	ined	
	Coach	W	L	Т	Pct.	W	L	Pct.	W	L	Т	Pct.
30.	George Seifert	114	62	0	.648	10	5	.667	124	67	0	.649
31.	Sid Gillman	122	99	7	.552	1	5	.167	123	104	7	.542
32.	George Allen	116	47	5	.712	2	7	.222	118	54	5	.686
	Norv Turner	114	122	1	.483	4	4	.500	118	126	1	.484
	Marvin Lewis, Cin	118	105	3	.529	0	7	.000	118	112	3	.513
35.	Dennis Green	113	94	0	.546	4	8	.333	117	102	0	.534
36.	Pete Carroll, Sea	104	73	1	.587	10	7	.588	114	80	1	.587
	Don Coryell	111	83	1	.572	3	6	.333	114	89	1	.561
38.	Mike Tomlin, Pit	105	57	0	.648	8	6	.571	113	63	0	.642
39.	John Madden	103	32	7	.759	9	7	.563	112	39	7	.739

114 Career Wins for Pete Carroll (Regular + Postseason)

Pete Carroll became the 43rd head coach in NFL history with 100 combined wins.

Year	Team	W	L	Т	Pct.	Finish
1994	N.Y. Jets	6	10	0	.375	5th, AFC East
1997	New England	10	6	0	.625	1st, AFC East
						Wild Card victory vs. Miami, 17-3
					D	ivisional Playoff loss at Pittsburgh, 7-6
1998	New England	9	7	0	.563	4th, AFC East
						Wild Card loss at Jacksonville, 25-10
1999	New England	8	8		.500	T4th, AFC East
2010	Seattle	7	9	0	.438	1st, NFC West
					Wi	ld Card victory vs. New Orleans, 41-36
					D	ivisional Playoff loss at Chicago, 35-24
2011	Seattle	7	9	0	.438	3rd, NFC West
2012	Seattle	11	5	0	.688	2nd, NFC West
					И	Vild Card victory at Washington, 24-14
					E	Divisional Playoff loss at Atlanta, 30-28
2013	Seattle	13	3	0	.813	1st, NFC West
			E	Divis	sional	Playoff victory vs. New Orleans, 23-15
			Chan	npic	onship	Game victory vs. San Francisco, 23-17
					Sup	er Bowl XLVIII victory vs. Denver, 43-8
2014	Seattle	12	4		.750	
						onal Playoff victory vs. Carolina, 31-17
			Char	-	-	Game victory vs. Green Bay, 28-22 ot
				S	iuper l	Bowl XLIX loss vs. New England, 28-24
2015	Seattle	10	6	0	.600	2nd, NFC West
						Wild Card victory at Minnesota, 10-9
					Di	ivisional Playoff loss at Carolina, 31-24
2016	Seattle	10	5	1	.656	1st, NFC West
						Wild Card victory vs. Detroit, 26-6
					[Divisional Playoff loss at Atlanta, 36-20
2017	Seattle	1	1	0	.500	, .,,
Reg. Se	eason (12 Yrs.)	104	73		.587	
	ason (8 Yrs.)	10	7		.588	
	ned Record	114	80		.587	

Steve Hutchinson/Eligible for HOF



76 Steve Hutchinson

Guard 6-5 311 Michigan

5 Seahawks Seasons, 12 NFL Seasons

1st Round 2001

Seattle Games/Starts: 68/68 Career Games/Starts: 169/169 Birthdate: November 1, 1977

Fort Lauderdale, Fla.

Former Seahawks first-round draft choice (17th overall), left guard Steve Hutchinson, will be eligible for the Pro Football Hall of Fame's Class of 2018.

A seven-time All-Pro, he earned first-team honors in 2003, 2005, 2007-09 and second-team honors in 2004 and 2006, while being named to the NFL's All-Decade Team Offensive Line for the 2000s. He was also a seven-time Pro Bowler.

He started all 169 regular season games played and all eight postseason games played, helping his teams to four division titles, one conference title and a Super Bowl XL appearance after the 2005 season with Seattle.

Along with teammate and Hall of Fame left tackle Walter Jones, the two were the most dominant left-side duo of their time.

Hutchinson's running backs Shaun Alexander and Adrian Peterson earned eight Pro Bowls between each other running behind his blocks and Alexander earned NFL MVP honors after rushing for a franchise-record 1,880 yards and accumulating an NFL record 28 total touchdowns in 2005.

In 11 of his 12 seasons with Seattle (2001-05), Minnesota (2006-11) and Tennessee (2012), Hutchinson blocked for a 1,000-vard rusher.

Hutchinson played four years at the University of Michigan, starting 46 of 47 games played, and became the second player in Michigan history to garner first-team All-Big Ten honors four times. He was also a first-team All-America his junior and senior seasons and named a freshman All-American his freshman year.



Pro Bowl Running Backs behind Steve Hutchinson

Shaun Alexander, Sea	2003-05
Adrian Peterson, Min	2007-10, 2012

NFL All-Decade Team Offensive Line for the 2000s

Guard: Steve Hutchinson, Larry Allen, Will Shields, Alan Faneca **Tackle:** Walter Jones, Jonathan Ogden, Orlando Pace, Willie Roaf

Center: Kevin Mawae, Olin Kruetz

Hutchinson's 1,000-yard Rushers

Player, Year	Yards
Shaun Alexander, 2001	1,318
Shaun Alexander, 2002	1,175
Shaun Alexander, 2003	1,435
Shaun Alexander, 2004	1,696
Shaun Alexander, 2005	1,880 *
Chester Taylor, 2006	1,216
Adrian Peterson, 2007	1,341
Adrian Peterson, 2008	1,760
Adrian Peterson, 2009	1,383
Adrian Peterson, 2010	1,298
Adrian Peterson, 2011	970 ^
Chris Johnson, 2012	1,243

^{*} NFL MVP

[^] Injured, played in 12 games

CenturyLink Field Enhancements



On August 14, the Seattle Seahawks announced enhancements to the fan experience on gamedays at CenturyLink Field.

Last season, Seahawks fans rated the Seahawks' gameday experience No. 1 in the NFL, based on the NFL's Voice of the Fan survey data collected for each team from thousands of NFL fans league-wide. The Seahawks are always looking to exceed fan expectations at every opportunity and fan feedback collected throughout the season played a vital role in many of the new gameday upgrades. New enhancements in 2017 include:

- On March 1, the Seahawks and First & Goal, Inc. created First & Goal Hospitality as part of a continued effort to enhance the gameday experience at CenturyLink Field. FGH manages and operates all general concessions and premium dining at Seahawks games and other stadium and event center events. By managing concessions, it is easier to bring fans new offerings and expanded menu. New this season:
- o Stadium Street Market: FGH partnered with award-winning executive chef and Huxley Wallace Collective founder Josh Henderson to celebrate local restaurant talent through marketplace concepts. The Stadium Street Market, located at section 115, will showcase four local chefs each game who will bring the flair from their restaurants to your gameday experience.
- o Night Market: Located in the West Field Plaza, this marketplace will feature global offerings from popular local restaurants in the International District, Pioneer Square and SODO.
- o Tapped & Corked: Already a fan favorite in section 120, an additional open concept bar will be available in section 139 to offer local craft beers and select Washington wines.
- o Papa John's Pizza: Back by popular demand, Papa John's pizza will now be available at all former Pizza of Seattle locations at sections 107, 137, 307 and 333.
- o More Pho Rito: In section 105, fans will enjoy more unique concepts including the Pho Rito from our local partners at Pho Cyclo.
- o More Options Upstairs: New experiences have been added on the east side of the upper level, including Smokehouse BBQ in section 305 and an Elysian Brewing Company walk-in bar featuring local craft beers in section 309.
- o Farm-to-Stadium Ingredients: The Seahawks are proud to take their sustainability program full circle by partnering with Cedar Grove and their Sound Sustainable Farm to take compost and use it to grow fresh produce served at CenturyLink Field.
- After reviewing fan feedback collected through fan surveys, the Seahawks significantly increased the number of toilet fix
 tures in men's restrooms by 32% in the upper level of the stadium, including a 59% increase in the south end of the upper
 level near the Toyota Fan Deck. In total, 79 additional toilet fixtures have been added in men's and women's restrooms in
 the upper level.
- This past offseason, the Seahawks upgraded the video and audio elements at CenturyLink Field, including:
- o Upgraded to high definition (HD) 1080p on the primary video boards
- o Added live video display capabilities to the digital hustle boards
- o Launched a new wireless camera system to bring unique live footage angles and perspectives to the game presentation.
- o Increased the number of camera feeds from eight to 16 to showcase different camera angles on the primary video boards
- o Installed four new speakers in the corners of the upper deck to supplement the current audio system
- o Enhanced in-stadium Wi-Fi

Fans are also encouraged to download the Seahawks Mobile App to improve their game day experience. New this season, fans are able to stop by any Seahawks Pro Shop location and use their in-app mobile discount card to receive 15% off Seahawks merchandise. The app also allows fans quick access to a variety of stats, extensive gameday information and "Eye of the Hawk" video feature with live and on-demand video from 16 different angles for fans attending CenturyLink Field. Fans are able to manage their account in the app by transferring tickets to friends, securely posting tickets for resale on NFL Ticket Exchange and downloading game tickets to a mobile phone.

Seahawks Gameday Experience Ranked No. 1 in the NFL

NFL's Voice of the Fan survey

After each NFL game, the league surveys thousands of fans league-wide to get their input on their gameday experience, including the process of arriving and leaving the stadium, the guest services experience, sense of safety and security, the quality and variety of the food and beverages, and the overall game experience. For the 2016 season, Seahawks fans ranked the Seahawks' gameday experience No. 1 in the NFL.

SEATTLE SEAHAWKS / WEEK 2 / THROUGH MONDAY, SEPTEMBER 18, 2017

* PASSING

OPPONENTS

Wilson

TEAM

```
* RUSHING
                                                                  No. Yds
WON 1, LOST 1
                                                                           Avg Long TD
09/10 L 9-17
              at Green Bay
                                   78.381 Carson
                                                                  26
                                                                      132
                                                                           5.1
                                                                                30
                                                                                    0
09/17 W 12- 9
                                                                      74
                                                                           5.3
                                                                                29
             San Francisco
                                  68,729 Wilson
                                                                  14
09/24
               at Tennessee
                                                                   4
                                                                      11
                                                                           2.8
                                                                                8
                                                                                     n
                                         Prosise
10/01
               Indianapolis
                                          Rawls
                                                                   5
                                                                       4
                                                                           0.8
                                                                                 7
                                                                                     0
10/08
               at L.A. Rams
                                          Lacv
                                                                       3
                                                                           0.6
10/22
               at N.Y. Giants
                                          Baldwin
                                                                   1
                                                                      -3
                                                                          -3.0
                                                                               - 3
                                                                                     0
10/29
               Houston
                                         TEAM
                                                                  55
                                                                      221
                                                                           4.0
                                                                                30
                                                                                     0
11/05
                                         OPPONENTS
                                                                           5.2 61
               Washington
                                                                  47
                                                                      243
                                         * RECEIVING
11/09
              at Arizona
                                                                 No. Yds
                                                                           Avg Long TD
               Atlanta
                                                                  10
                                                                      107
                                                                          10.7
11/20
                                         Baldwin
                                                                                34
                                                                                     0
                                                                  7
                                                                      72
                                                                          10.3
11/26
               at San Francisco
                                         Lockett
                                                                                22
                                                                                     n
12/03
               Philadelphia
                                         P. Richardson
                                                                  6
                                                                      78
                                                                          13.0
                                                                                28
                                                                                     1
                                                                       9
12/10
               at Jacksonville
                                          Graham
                                                                   4
                                                                           2.3
                                                                                6
12/17
               L.A. Rams
                                          Willson
                                                                      2.5
                                                                           8.3
                                                                               19
                                                                   3
                                                                                     0
12/24
               at Dallas
                                         Prosise
                                                                   3
                                                                      22
                                                                           7.3
                                                                                9
                                                                                     0
12/31
               Arizona
                                          Carson
                                                                   2
                                                                      17
                                                                           8.5
                                                                                10
                                                                                     0
                                                                          16.0 16
                    Sea.
                              Opp.
                                         Darboh
                                                                   1
                                                                      16
                                                                                     0
TOTAL FIRST DOWNS
                         33
                                   37
                                                                      10
                                                                          10.0 10
                                         Vannett
                                                                  1
 Rushing
                         12
                                   13
                                         TEAM
                                                                  37
                                                                           9.6
                                                                     356
                                                                                34
                                                                                     1
                                                                           9.5
                                                                  43 410
 Passing
                         18
                                   20
                                         OPPONENTS
                                                                                32t
                                                                                    1
 Penalty
                         3
                                   4
                                         * INTERCEPTIONS
                                                                 No. Yds
                                                                          Avg Long TD
                               11/28
 3rd Down: Made/Att
                                                                 1
                                                                      2.4
                                                                         24.0
                                                                                2.4
                                                                                    0
                      11/31
                                         N. Jones
                        35.5
                                39.3
 3rd Down Pct.
                                         Wagner
                                                                  1
                                                                      7
                                                                          7.0
                                                                                7
                                                                                     0
 4th Down: Made/Att
                        1/1
                                  0/0
                                         TEAM
                                                                  2
                                                                      31
                                                                         15.5
                                                                                24
                                 0.0
 4th Down Pct.
                       100.0
                                         OPPONENTS
                                                                  0
                                                                      Ο
                                                                          ---
                                                                               ___
                                                                                    0
                      28:53
POSSESSION AVG.
                                31:08
                                         * PUNTING
                                                           No. Yds Avg Net TB In Lg B
                                618
TOTAL NET YARDS
                      537
                                         Ryan
                                                           13
                                                               584 44.9 41.8 0 7 59 0
 Avg. Per Game
                        268.5
                                 309.0
                                         TEAM
                                                           13
                                                               584 44.9 41.8 0 7 59 0
                        127
                                  122
                                         OPPONENTS
                                                               526 43.8 43.3 0
                                                                               5 57 0
 Total Plays
                                                           12
 Avg. Per Play
                                          * PUNT RETURNS
                        4.2
                                  5.1
                                                               Ret FC Yds Avg Long TD
NET YARDS RUSHING
                      221
                                 243
                                         Lockett
                                                                 4 6
                                                                      7 1.8
                                                                                  7 0
 Avg. Per Game
                                                                   6
                        110.5
                                  121.5
                                          TEAM
                                                                 4
                                                                        7
                                                                            1.8
                                                                 5 3 40 8.0 21 0
 Total Rushes
                        55
                                  47
                                         OPPONENTS
NET YARDS PASSING
                       316
                                 375
                                         * KICKOFF RETURNS
                                                                 No. Yds Avg Long
                            0 187.5
6/35
410
69/43
                                         Lockett
 Avg. Per Game
                        158.0
                                  187.5
                                                                 5
                                                                    137
                                                                         27.4 43
                                                                                    0
                                                                  5 137 27.4
 Sacked/Yards Lost
                      6/40
                                         TEAM
                                                                                43
                                                                                     0
                       356
                                         OPPONENTS
                                410
                                                                     71 23.7 34 0
 Gross Yards
                                                                  3
                              69/43
                                                           1-19 20-29 30-39 40-49 50+
0/0 3/3 1/1 1/1 0/0
 Att./Completions
                     66/37
                                         * FIELD GOALS
                             62.3
                                         Walsh
                     56.1
0
 Completion Pct.
 Had Intercepted
                                   2
                                         TEAM
                                                           0/0 3/3 1/1 1/1 0/0
                               12/43.8
                                                           0/ 0 0/ 0 2/ 2 2/ 2 0/ 0
PUNTS/AVERAGE
                     13/44.9
                                         OPPONENTS
NET PUNTING AVG.
                      13/41.8
                                12/43.3
                                         Walsh: (33G,21G,41G)(25G,27G)
PENALTIES/YARDS
                     17/121
                               14/136
                                         OPP: (40G)(40G,37G,34G)
FUMBLES/BALL LOST
                        3/1
                                1/0
TOUCHDOWNS
                          1
                                    2.
 Rushina
                          Ω
                                    1
 Passing
                          1
                                    1
 Returns
                          0
                                    0
* SCORE BY PERIODS
                                   OT PTS
                    01
                        Q2 Q3
                               04
                           3
                               9
TEAM
                     6
                         3
                                    0 21
OPPONENTS
                     0
                         6
                           14
                                6
                                    0
                                       26
* SCORING
             TD-Ru-Pa-Rt K-PAT
                                FG S PTS
              0 0 0 0 0/1
                               5/5015
              P. Richardson
                                       6
TEAM
                                      2.1
              2 1 1 0 2/2 4/4 0 26
2-Pt Conv: TM 0-0, OPP 0-0
SACKS: Bennett 2.5, Clark 1.5, Avril 1,
Garvin 1, TM 6, OPP 6
FUM/LOST: Wilson 2/1, Wagner 1/0
```

Att Cmp Yds Cmp% Yds/Att TD

356

37 356 56.1 5.39 1

5.39

1

1

56.1

43 410 62.3 5.94

66

66

69

37

TD% Int Int% Long Sack/Lost Rating

34

2.9 32t

1.5 0

1.4 2

0

0.0

1.5

0.0 34 6/ 40

6/

6/

76.3

76.3

71.5

40

35

Defensive Statistics



	Total	Solo	Assist	Sacks	Yards	QH	Int	PD	FF	FR
Wright, K.	17	12	5	0	0	0	0	1	0	0
Wagner, B.	16	10	6	0	0	0	1	3	0	0
Thomas, E.	14	9	5	0	0	0	0	1	0	0
Griffin, S.	10	10	0	0	0	0	0	1	0	0
Chancellor, K.	8	3	5	0	0	0	0	0	0	0
Reed, J.	7	3	4	0	0	0	0	0	0	0
Sherman, R.	7	6	1	0	0	0	0	0	0	1
Bennett, M.	6	4	2	2.5	13.5	5	0	1	0	0
Lane, J.	6	6	0	0	0	0	0	0	0	0
Richardson, S.	6	4	2	0	0	2	0	0	0	0
Clark, F.	3	2	1	1.5	9.5	2	0	0	0	0
Garvin, T.	3	1	2	1.0	6.0	2	0	0	0	0
Coleman, J.	2	2	0	0	0	0	0	1	0	0
Wilhoite, M.	2	2	0	0	0	0	0	0	0	0
Avril, C.	1	1	0	1.0	6.0	2	0	0	0	0
Bass, D.	1	0	1	0	0	0	0	0	0	0
Jones, N.	1	1	0	0	0	0	1	1	0	0
Smith, M.	1	1	0	0	0	0	0	0	0	0

	Special	Team	ns Tack	des		
	Total	Solo	Assist	FF	FR	Blocks
McDougald, B.	3	2	1	0	0	0
Alexander, D.	1	1	0	0	0	0
Chancellor, K.	1	1	0	0	0	0
Coleman, J.	1	0	1	0	0	0
McDonald, D.	1	1	0	0	0	0
Thorpe, N.	1	1	0	0	0	0
Wilhoite, M.	1	1	0	0	0	0

	Fun	nbles		
	Fum	Lost	Own-Rec	O.B.
Wilson, R.	2	1	0	0
Rawls, T.	0	0	1	0

Transactions



1	•	Placed on injured reserve	LS Nolan Frese	5/12	cont. Signed	FB Algernon Brown	8/16	Waived/injured	S Jordan Simone
		Signed	LS Tyler Ott			QB Skyler Howard		Released	WR Jamel Johnson
1	•	Released	S Tyvis Powell			DT Jeremy Liggins		Signed	CB Tramaine Brock
		Signed	WR Devin Hester			LB Otha Peters			LB Rodney Butler
1	./16	Signed 2017 future contract				WR Darreus Rogers		Signed to extension	C Justin Britt
			FS Pierre Desir			G Jordan Roos	8/21	Waived/injured	T Justin Senior
			RB George Farmer			TE Tyrone Swoopes		Signed	T Tyrus Thompson
			DT Tylor Harris			LB Nick Usher		Waived/injured	TE Marcus Lucas 2018 5th Rd. Choice
			DT Shaneil Jenkins		Maired /injured	TE Bryce Williams FB Malcolm Johnson		Traded to Philadelphia	
			FB Malcolm Johnson	F /1 F	Waived/injured Released			Acquired from Philadelphia	T Matt Tobin 2018 7th Rd. Choice
			WR Kenny Lawler	3/13	Released	FB Brandon Cottom	0/1	Traded to N.Y. Jets	WR Jermaine Kearse
			TE Marcus Lucas C/G Will Pericak		Signed	QB Skyler Howard FB Kyle Coleman	9/1	Traded to N.T. Jets	'18 2nd Rd. draft pick
			RB Kelvin Taylor		Signed	WR Speedy Noil			'18 7th Rd. draft pick
1	/10	Signed 2017 future contract	•	5/17	Signed draft pick	CB Mike Tyson		Acquired from N.Y. Jets	DT Sheldon Richardson
	./ 13	Signed 2017 future contract	DT Rodney Coe		Signed draft pick	DT Nazair Jones		Acquired from N.T. Jets	'18 7th Rd. draft pick
			WR Jamel Johnson	l '	Signed draft pick	WR Amara Darboh		Released	TE Steve Donatell
			DB Demetrius McCray		Signed draft pick	DT Malik McDowell		Traded to New England	'18 7th Rd. draft pick
			WR Rodney Smith		Released	WR Speedy Noil		Acquired from New England	·
1	/20	Signed 2017 future contract	•	3,31	Neicasea	RB Troymaine Pope	9/2	Traded to Minnesota	CB Tramaine Brock
-	., 20	oigned 2017 fatare contract	T Robert Myers		Signed	FS Marcus Cromartie] , _	Acquired from Minnesota	'18 7th Rd. draft pick
2	/9	Signed	K Blair Walsh		0.8.100	SS Jordan Simone		Traded to New England	DE Cassius Marsh
	٠.	Signed	G/T Luke Joeckel	6/5	Released	QB Jake Heaps		Acquired from New England	
		Signed	RB Eddie Lacy	0,0	Signed	QB Austin Davis		, ioquirea ironi item zingiana	'18 7th Rd. draft pick
		Re-signed	CB Neiko Thorpe	6/8	Released	TE Bryce Williams		Traded to Kansas City	'18 7th Rd. draft pick
3		Signed	LB Arthur Brown	'		TE Steve Donatell		•	T Isaiah Battle
		Re-signed	CB DeShawn Shead	6/9	Signed draft pick	G/T Ethan Pocic		Placed on injured reserve	S Marcus Cromartie
3	3/20	Re-signed	TE Luke Willson	6/15	Signed draft pick	CB Shaquill Griffin		•	CB DeAndre Elliott
		Signed	G/T Oday Aboushi			S Delano Hill			T George Fant
3	3/22	Signed	K John Lunsford	7/28	Traded to Kansas City	LB Kevin Pierre-Louis		Placed on PUP	CB DeShawn Shead
			S Bradley McDougald		Acquired from Kansas City	LB D.J. Alexander		Placed on non-football inj.	DE Dion Jordan
3	3/24	Signed	LB Michael Wilhoite		Hired as offensive assistant	Lemuel Jeanpierre			DT Malik McDowell
3	3/28	Signed	LB Terence Garvin	7/29	Released	FB Algernon Brown		Waived/injured	LB Christian French
		Re-signed	LB Dewey McDonald			LB Nick Usher			CB Demetrius McCray
4	1/10	Signed	WR Cyril Grayson, Jr.		Signed	FB Marcel Reece			DT Rodney Coe
4	1/14	Signed	DE Dion Jordan			DE Marcus Smith		Terminated veteran contract	LB Mike Morgan
4	/18	Signed	LB Kache Palacio	7/30	Signed	DT Rodney Coe			FB Marcel Reece
		Re-signed	RB Terrence Magee	7/31	Released	LB Arthur Brown			DT Ahtyba Rubin
			RB Troymaine Pope		Signed	LB Mike Morgan		Waived	QB Trevone Boykin
į	/2	Signed	QB Jake Heaps	8/1	Signed contract extension	S Kam Chancellor			T Darrell Brown
į	5/5	Re-signed	FB Brandon Cottom	8/2	Released	LS Nolan Frese			LB Rodney Butler
į	•	Claimed	RB Mike Davis	8/3	Released	WR Rodney Smith			RB Alex Collins
į	/9	Signed	DE David Bass		Signed	WR Jamel Johnson			RB Mike Davis
		Released	CB Perrish Cox	8/6	Released	S Jordan Simone			CB Pierre Desir
			TE Chris Briggs		Signed	T Darrell Brown			WR Cyril Grayson, Jr.
			C Ross Burbank	8/8	Released	FB Kyle Coleman			DT Tylor Harris
			DT Rodney Coe		Waived/injured	T Robert Myers			C Joey Hunt
			RB George Farmer	8/9	Signed	DT Greg Milhouse			DT Quinton Jefferson
			WR Jamel Johnson	. ,		S Jordan Simone			WR Kenny Lawler
			K John Lunsford	8/10	Waived/injured	LB Ronald Powell			DT Jeremy Liggins
	. 10 -	o. 11 6 11	RB Terrence Magee	0 / -	Signed	DE Christian French			DT Greg Milhouse
Ę	/12	Signed draft picks	RB Chris Carson	8/12	Released	DT Shaneil Jenkins			WR David Moore
			WR David Moore		Signed	WR Rodney Smith			LB Kache Palacio
			T Justin Senior						C/G Will Pericak
			FS Tedric Thompson						LB Otha Peters

Transactions



9/2 cont. Waived WR Darreus Rogers

> WR Rodney Smith **TE Tyrone Swoopes** T Tyrus Thompson CB Mike Tyson

DT Garrison Smith

WR Kasen Williams

9/4 Signed to practice squad QB Trevone Boykin

> LB Austin Calitro **RB Mike Davis**

WR Cyril Grayson, Jr.

C Joey Hunt T Jarron Jones WR David Moore DT Garrison Smith **TE Tyrone Swoopes** CB Mike Tyson

9/8 Released from practice sq. WR Cyril Grayson, Jr.

Signed to practice squad WR Kenny Lawler 9/13 Released from practice sq. T Jarron Jones

WR Kenny Lawler Signed to practice squad

TE Gabe Holmes

CB Akeem King

DE David Bass

9/19 Released Signed from practice squad DT Garrison Smith

Released from practice sq. LB Austin Calitro Signed to practice squad LB Joseph Jones

S Tyvis Powell

(1,754th transaction since 2010)

Participation Chart



_ / //			"//		//				4.0			- 10		4-					
Game	1	2	3	4	5	6 7	8	9	10	11	12	13	14	15	16			2017	
Date	9/10	9/17	-			0/22 10/29										G	S	IN D	NP
Game	@GB	SF	@Ten	Ind	@LAR@	NYG Hou	Was	@Ari	Atl	@SF	Phi	@Jac	LAR	@Dal	Ari				
Aboushi, O.	dnp	in														0	0	1	1
Alexander, D.	lb	sub														2	0	0	0
Avril, C.	RDE	RDE														2	2	0	0
Baldwin, D.	WR	WR														2	2	0	0
Bass, D.	de	de														2	0	0	0
Battle, I.	in	in														0	0	2	0
Bennett, M.	LDE	LDE														2	2	0	0
Britt, J.	С	С														2	2	0	0
Carson, C.	RB	rb														2	1	0	0
Chancellor, K.	SS	SS														2	2	0	0
Clark, F.	de	de														2	0	0	0
Coleman, J.	cb	sub														2	0	0	0
Darboh, A.	wr	wr														2	0	0	0
Davis, A.	dnp	dnp														0	0	0	2
Garvin, T.	OLB	in														1	1	1	0
Glowinski, M.	RG	RG														2	2	0	0
Graham, J.	TE	te														2	1	0	0
Griffin, S.	cb	cb														2	0	0	0
Hill, D.	in	sub														1	0	1	0
																		0	
Ifedi, G.	RT	RT														2	2		0
Joeckel, J.	LG	LG														2	2	0	0
Jones, N.	dt	dt														2	0	0	0
Lacy, E.	rb	in														1	0	1	0
Lane, J.	RCB	RCB														2	2	0	0
Lockett, T.	wr	WR														2	1	0	0
McDonald, D.	lb	sub														2	0	0	0
McDougald, B.	S	S														2	0	0	0
McEvoy, T.	wr	wr														2	0	0	0
McKissic, J.	in	in														0	0	2	0
Madden, T.	FB	FB														2	2	0	0
Odhiambo, R.	LT	LT														2	2	0	0
Ott, T.	sub	sub														2	0	0	0
Pocic, E.	sub	sub														2	0	0	0
Prosise, C.	rb	rb														2	0	0	0
Rawls, T.	in	RB														1	1	1	0
Reed, J.	LDT	LDT														2	2	0	0
Richardson, P.	WR	WR														2	2	0	0
Richardson, S.	RDT	RDT														2	2	0	0
Roos, J.	in	in														0	0	2	0
Ryan, J.																2	0	0	0
Sherman, R.	p LCB	p LCB														2	2	0	0
Smith, M.	de	de														2	0	0	0
Thomas, E.	FS	FS														2	2	0	0
Thompson, T.	in	in														0	0	2	0
Thorpe, N.	cb	sub														2	0	0	0
Tobin, M.	t	dnp														1	0	0	1
Vannett, N.	te	te														2	0	0	0
Wagner, B.	MLB	MLB														2	2	0	0
Walsh, B.	k	k														2	0	0	0
Wilhoite, M.	in	OLB														1	1	1	0
Willson, L.	te	te														2	0	0	0
Wilson, R.	QB	QB														2	2	0	0
Wright, K.	OLB	OLB														2	2	0	0

CAPS - starter; lower case - substitute at position; sub - special teams only; dnp - did not play; in - inactive; ps - practice squad; ir - injured reserve; nfi - non-football injury; sus - suspended, pup - physically unable to perform, exp - exempt

How Built



Year	By Draft	Trade/Waivers/Practice Squad	Free Agents	Bv E	experience	
2017	G/T Ethan Pocic (2b)	LB D.J. Alexander (T)	G/T Oday Aboushi (UFA)	Р	Jon Ryan	12
	CB Shaquill Griffin (3a)	T Isaiah Battle (T)	QB Austin Davis	DE	Cliff Avril	10
	S Delano Hill (3b)	CB Justin Coleman (T)	LB Terence Garvin (UFA)	DE	Michael Bennett	9
	DT Nazair Jones (3c)	DT Sheldon Richardson (T)	G/T Luke Joeckel (UFA)	SS	Kam Chancellor	8
	, ,	, ,	, , ,	TE	Jimmy Graham	8
	WR Amara Darboh (3d)	T Matt Tobin (T)	RB Eddie Lacy (UFA)	FS	Earl Thomas	8
	S Tedric Thompson (4)		S Bradley McDougald (UFA)	WR	Doug Baldwin	7
	RB Chris Carson (7b)		G Jordan Roos	СВ	Richard Sherman	7
			DE Marcus Smith	LB	K.J. Wright	7
			K Blair Walsh	QB	Austin Davis	6
			LB Michael Wilhoite (UFA)	СВ	Jeremy Lane	6
				LB	Bobby Wagner	6
				K	Blair Walsh	6
				— LB	Michael Wilhoite	6
2016	G/T Germain Ifedi (1)	LB Dewey McDonald (T)	S Tanner McEvoy	QB	Russell Wilson	6
	DT Jarran Reed (2)	RB J.D. McKissic (W)	RB Tre Madden	G/T	Oday Aboushi	5
	RB C.J. Prosise (3a)	DT Garrison Smith (W)	LS Tyler Ott	LB G/T	Terence Garvin Luke Joeckel	5 5
	` '	Di Garrison Siniti (W)		RB	Eddie Lacy	5 5
	TE Nick Vannett (3b)		CB Neiko Thorpe	FS	Bradley McDougald	5
	G Rees Odhiambo (3c)			DT	Sheldon Richardson	5
				CB	Neiko Thorpe	5
2015	DE Frank Clark (2)	TE Jimmy Graham (T)	RB Thomas Rawls	T	Matt Tobin	5
	WR Tyler Lockett (3)			TE	Luke Willson	5
	G Mark Glowinski (4b)			C	Justin Britt	4
				— _{LB}	Dewey McDonald	4
2014	WR Paul Richardson (2a)			WR	Paul Richardson	4
	T Justin Britt (2b)			DT	Garrison Smith	4
				— DE	Marcus Smith	4
2013	TE Luke Willson (5c)		DE Cliff Avril (UFA)	LB	D.J. Alexander	3
	TE Earle William (30)		DE Michael Bennett (UFA)	Т	Isaiah Battle	3
			DE Michael Bennett (OFA)	DE	Frank Clark	3
2012	ID Dobby Magner (2)			СВ	Justin Coleman	3
2012	LB Bobby Wagner (2)			G	Mark Glowinski	3
	QB Russell Wilson (3)			WR	Tyler Lockett	3
	CB Jeremy Lane (6a)			LS	Tyler Ott	3
				— RB	Thomas Rawls	3
2011	LB K.J. Wright (4a)		WR Doug Baldwin	G/T	Germain Ifedi	2
	CB Richard Sherman (5a)			WR	Tanner McEvoy	2
				RB	J.D. McKissic	2
2010	S Earl Thomas (1b)			FB	Tre Madden	2
	S Kam Chancellor (5)			G/T	Rees Odhiambo	2
	. ,			— RB	C.J. Prosise	2
2008			P Jon Ryan	DT	Jarran Reed	2
_500			. Jon Nyan	TE RB	Nick Vannett Chris Carson	2
				WR		R
				CB	Amara Darboh Shaquill Griffin	R
					•	R
				SS DT	Delano Hill Nazair Jones	R R
				G/T	Ethan Pocic	R R
				G/I	Jordan Roos	R R
				FS	Tedric Thompson	R R
			22	13	realic mompson	11

2017 Seattle Seahawks Alphabetical Roster (Updated 9/19/17)

		20	i i Sea	ttie Se	allawns Al	pilabe		ii Nostei (opuateu	<u> </u>	
No.	Name	Pos.	Ht.	Wt.	Birthdate	Age	Exp	. College	Hometown	Acquired
75	Aboushi, Oday	G/T	6-5	315	6/5/1991	26	5	Virginia	Brooklyn, N.Y.	UFA(Hou)-'17
58	Alexander, D.J.	LB	6-2	233	9/30/1991	25	3	Oregon State	Long Beach, Calif.	T(KC)-'17
56	Avril, Cliff	DE	6-3	260	4/8/1986	31	10	Purdue	Green Cove Springs, Fla.	UFA(Det)-'13
89	Baldwin, Doug	WR	5-10	192	9/21/1988	28	7	Stanford	Gulf Breeze, Fla.	FA-'11
79	Battle, Isaiah	Т	6-7	290	2/10/1993	24	3	Clemson	Brooklyn, N.Y.	T(KC)-'17
72	Bennett, Michael	DE	6-4	274	11/13/1985	31	9	Texas A&M	Alief, Texas	UFA(TB)-'13
68	Britt, Justin	С	6-6	315	5/29/1991	26	4	Missouri	Lebanon, Mo.	D2(b)-'14
32	Carson, Chris	RB	5-11	218	9/16/1994	23	R	Oklahoma State	Lilburn, Ga.	D7(b)-'17
31	Chancellor, Kam	SS	6-3	225	4/3/1988	29	8	Virginia Tech	Norfolk, Va.	D7(5)-17 D5-'10
								_	·	
55	Clark, Frank	DE	6-3	260	6/14/1993	24	3	Michigan	Cleveland, Ohio	D2-'15
28	Coleman, Justin	CB	5-11	190	3/27/1993	24	3	Tennessee	Brunswick, Ga.	T(NE)-'17
84	Darboh, Amara	WR	6-2	219	2/1/1994	23	R	Michigan	West Des Moines, Iowa	D3(d)-'17
6	Davis, Austin	QB	6-2	221	6/2/1989	28	6	Southern Mississippi	Collinsville, Miss.	FA-'17
52	Garvin, Terence	LB	6-3	235	1/1/1991	26	5	West Virginia	Upper Marlboro, Md.	UFA(Was)-'17
63	Glowinski, Mark	G	6-4	310	5/3/1992	25	3	West Virginia	Wilkes-Barre, Pa.	D4(b)-'15
88	Graham, Jimmy	TE	6-7	265	11/24/1986	30	8	Miami	Goldsboro, N.C.	T(NO)-'15
26	Griffin, Shaquill	CB	6-0	198	7/20/1995	22	R	Central Florida	St. Petersburg, Fla.	D3(a)-'17
42	Hill, Delano	SS	6-1	216	11/26/1995	21	R	Michigan	Detroit, Mich.	D3(b)-'17
76	Ifedi, Germain	G/T	6-5	325	6/2/1994	23	2	Texas A&M	Houston, Texas	D1-'16
78	Joeckel, Luke	G/T	6-6	307	11/6/1991	25	5	Texas A&M	Arlington, Texas	UFA(Jac)-'17
92	Jones, Nazair	DT	6-5	304	12/13/1994	22	R	North Carolina	Roanoke Rapids, N.C.	D3(c)-'17
27	Lacy, Eddie	RB	5-11	250	6/2/1990	27	5	Alabama	Geismar, La.	UFA(GB)-'17
20	Lane, Jeremy	СВ	6-0	190	7/14/1990	27	6	Northwestern St. (La.)	•	D6(a)-'12
16	Lockett, Tyler	WR	5-10	182	9/28/1992	24	3	Kansas State	Tulsa, Okla.	D3-'15
41	McDonald, Dewey	LB	6-0	229	6/10/1990	27	4	California Univ. (Pa.)	Ranson, W. Va.	T(Oak)-'16
30		FS	6-1	215	11/15/1990	26	5	Kansas	Columbus, Ohio	` '
	McDougald, Bradley								•	UFA(TB)-'17
19	McEvoy, Tanner	WR	6-6	230	1/26/1993	24	2	Wisconsin	Hillsdale, N.J.	FA-'16
21	McKissic, J.D.	RB	5-10	195	8/15/1993	24	2	Arkansas State	Phenix City, Ala.	W(Atl)-'16
38	Madden, Tre	FB	6-0	235	8/16/1993	24	2	USC	Alisa Viejo, Calif.	FA-'16
70	Odhiambo, Rees	G/T	6-4	315	9/23/1992	24	2	Boise State	Mansfield, Ohio	D3(c)-'16
69	Ott, Tyler	LS	6-3	253	2/28/1992	25	3	Harvard	Tulsa, Okla.	FA-'16
77	Pocic, Ethan	G/T	6-6	309	8/5/1995	22	R	Louisiana State	Lemont, III.	D2(b)-'17
22	Prosise, C.J.	RB	6-1	225	5/20/1994	23	2	Notre Dame	Petersburg, Va.	D3(a)-'16
34	Rawls, Thomas	RB	5-9	215	8/3/1993	24	3	Central Michigan	Flint, Mich.	FA-'15
90	Reed, Jarran	DT	6-3	306	12/16/1992	24	2	Alabama	Goldsboro, N.C.	D2-'16
10	Richardson, Paul	WR	6-0	183	4/13/1992	25	4	Colorado	Los Angeles, Calif.	D2(a)-'14
91	Richardson, Sheldon	DT	6-3	295	11/29/1990	26	5	Missouri	St. Louis, Mo.	T(NYJ)-'17
64	Roos, Jordan	G	6-3	302	7/6/1993	24	R	Purdue	Celina, Texas	FÀ-'17
9	Ryan, Jon	Р	6-0	217	11/26/1981	35	12	Regina	Regina, Saskatchewan	FA-'08
25	Sherman, Richard	СВ	6-3	195	3/30/1988	29	7	Stanford	Compton, Calif.	D5(a)-'11
98	Smith, Garrison	DT	6-1	295	10/9/1991	25	4	Georgia	Atlanta, Ga.	W(SF)-'16
97	Smith, Marcus	DE.	6-3	258	3/31/1992	25	4	Louisville	Columbus, Ga.	FA-'17
29	Thomas, Earl	FS	5-10	202	5/7/1989	28	8	Texas	Orange, Texas	D1(b)-'10
								Colorado	_	
33	Thompson, Tedric	FS	6-0	204	1/20/1995	22	R 5		Valencia, Calif.	D4-'17
23	Thorpe, Neiko	CB	6-2	210	2/11/1990	27	5	Auburn	Tucker, Ga.	FA-'16
73	Tobin, Matt	T	6-6	303	6/5/1990	27	5	lowa	Dyersville, Iowa	T(Phi)-'17
81	Vannett, Nick	TE	6-6	261	3/6/1993	24	2	Ohio State	Westerville, Ohio	D3(b)-'16
54	Wagner, Bobby	LB	6-0	245	6/27/1990	27	6	Utah State	Ontario, Calif.	D2-'12
7	Walsh, Blair	K	5-10	175	1/8/1990	27	6	Georgia	Fort Lauderdale, Fla.	FA-'17
57	Wilhoite, Michael	LB	6-0	245	12/7/1986	30	6	Washburn	Topeka, Kan.	UFA(SF)-'17
82	Willson, Luke	TE	6-5	254	1/15/1990	27	5	Rice	LaSalle, Ontario	D5(c)-'13
3	Wilson, Russell	QB	5-11	215	11/29/1988	28	6	Wisconsin	Richmond, Va.	D3-'12
50	Wright, K.J.	LB	6-4	246	7/23/1989	28	7	Mississippi State	Olive Branch, Miss.	D4(a)-'11
	d Coach: Pete Carroll, I							• •		` '

Head Coach: Pete Carroll, Darrell Bevell (Offensive Coordinator), Kris Richard, (Defensive Coordinator), Michael Barrow (Asst. Head Coach/Defense/Linebackers), Dwaine Board (Asst. Defensive Line), Tom Cable (Asst. Head Coach/Offensive Line), Dave Canales (Wide Receivers), Chris Carlisle (Head Strength & Conditioning), Brennan Carroll (Asst. Offensive Line), Nate Carroll (Asst. Wide Receivers), Andre Curtis (Defensive Backs), Tom Donatell (Quality Control/Defense), Heath Farwell (Asst. Special Teams), Mondray Gee (Asst. Strength & Conditioning), John Glenn (Asst. Linebackers), Will Harriger (Asst. Quarterbacks), Clint Hurtt (Defensive Line), Lemuel Jeanpierre (Offensive Asst.), Travis Jones (Senior Defensive Asst.), Pat McPherson (Tight Ends), Ricky Manning, Jr. (Asst. Defensive Backs), Chad Morton (Running Backs), Pat Ruel (Asst. Offensive Line), Brian Schneider (Special Teams Coordinator), Carl Smith (Quarterbacks), Nick Sorensen (Secondary), Jamie Yanchar (Assistant Strength & Conditioning).

2017 Seattle Seahawks Numerical Roster (updated 9/19/17)

		<u>20</u>	<u> 17 Sea</u>	ttle S	<u>eahawks N</u>	ume	<u>rical</u>	Roster (updated 9	<u>/19/17)</u>	
No.	Name	Pos.	Ht.	Wt.	Birthdate	Age	Exp	. College	Hometown	Acquired
3	Russell Wilson	QB	5-11	215	11/29/1988	28	6	Wisconsin	Richmond, Va.	D3-'12
6	Austin Davis	QB	6-2	221	6/2/1989	28	6	Southern Mississippi	Collinsville, Miss.	FA-'17
7	Blair Walsh	K	5-10	175	1/8/1990	27	6	Georgia	Fort Lauderdale, Fla.	FA-'17
9	Jon Ryan	P	6-0	217	11/26/1981	35	12	Regina	Regina, Saskatchewan	
10	Paul Richardson	WR	6-0	183	4/13/1992	25	4	Colorado	Los Angeles, Calif.	D2(a)-'14
16	Tyler Lockett	WR	5-10	182	9/28/1992	24	3	Kansas State	Tulsa, Okla.	D3-'15
	•									
19	Tanner McEvoy	WR	6-6	230	1/26/1993	24	2	Wisconsin	Hillsdale, N.J.	FA-'16
20	Jeremy Lane	CB	6-0	190	7/14/1990	27	6	Northwestern St. (La.)		D6(a)-'12
21	J.D. McKissic	RB	5-10	195	8/15/1993	24	2	Arkansas State	Phenix City, Ala.	W(Atl)-'16
22	C.J. Prosise	RB	6-1	225	5/20/1994	23	2	Notre Dame	Petersburg, Va.	D3(a)-'16
23	Neiko Thorpe	СВ	6-2	210	2/11/1990	27	5	Auburn	Tucker, Ga.	FA-'16
25	Richard Sherman	СВ	6-3	195	3/30/1988	29	7	Stanford	Compton, Calif.	D5(a)-'11
26	Shaquill Griffin	CB	6-0	198	7/20/1995	22	R	Central Florida	St. Petersburg, Fla.	D3(a)-'17
27	Eddie Lacy	RB	5-11	250	6/2/1990	27	5	Alabama	Geismar, La.	UFA(GB)-'17
28	Justin Coleman	CB	5-11	190	3/27/1993	24	3	Tennessee	Brunswick, Ga.	T(NE)-'17
29	Earl Thomas	FS	5-10	202	5/7/1989	28	8	Texas	Orange, Texas	D1(b)-'10
30	Bradley McDougald	FS	6-1	215	11/15/1990	26	5	Kansas	Columbus, Ohio	UFA(TB)-'17
31	Kam Chancellor	SS	6-3	225	4/3/1988	29	8	Virginia Tech	Norfolk, Va.	D5-'10
32	Chris Carson	RB	5-11	218	9/16/1994	23	R	Oklahoma State	Lilburn, Ga.	D7(b)-'17
33	Tedric Thompson	FS	6-0	204	1/20/1995	22	R	Colorado	Valencia, Calif.	D4-'17
34	Thomas Rawls	RB	5-9	215	8/3/1993	24	3	Central Michigan	Flint, Mich.	FA-'15
38	Tre Madden	FB	6-0	235	8/16/1993	24	2	USC	Alisa Viejo, Calif.	FA-'16
41	Dewey McDonald	LB	6-0	229	6/10/1990	27	4	California Univ. (Pa.)	•	T(Oak)-'16
42	,					21		` ,	Ranson, W. Va.	` '
42 50	Delano Hill K.J. Wright	SS LB	6-1 6-4	216 246	11/26/1995 7/23/1989	28	R 7	Michigan	Detroit, Mich. Olive Branch, Miss.	D3(b)-'17
52	Terence Garvin	LB	6-3	235	1/1/1991	26 26	5	Mississippi State West Virginia	Upper Marlboro, Md.	D4(a)-'11
52 54		LB	6-0	245	6/27/1990	27	6	Utah State		UFA(Was)-'17 D2-'12
55	Bobby Wagner Frank Clark	DE	6-3	260	6/14/1993	24	3	Michigan	Ontario, Calif. Cleveland, Ohio	D2-12 D2-'15
56	Cliff Avril	DE	6-3	260	4/8/1986	31	10	Purdue	Green Cove Springs, Fla.	UFA(Det)-'13
57	Michael Wilhoite	LB	6-0	245	12/7/1986	30	6	Washburn	Topeka, Kan.	UFA(SF)-'17
58	D.J. Alexander	LB	6-2	233	9/30/1991	25	3	Oregon State	Long Beach, Calif.	T(KC)-'17
63	Mark Glowinski	G	6-4	310	5/3/1992	25	3	West Virginia	Wilkes-Barre, Pa.	D4(b)-'15
64	Jordan Roos	Ğ	6-3	302	7/6/1993	24	R	Purdue	Celina, Texas	FA-'17
68	Justin Britt	Č	6-6	315	5/29/1991	26	4	Missouri	Lebanon, Mo.	D2(b)-'14
69	Tyler Ott	LS	6-3	253	2/28/1992	25	3	Harvard	Tulsa, Okla.	FA-'16
70	Rees Odhiambo	G/T	6-4	315	9/23/1992	24	2	Boise State	Mansfield, Ohio	D3(c)-'16
72	Michael Bennett	DE	6-4	274	11/13/1985	31	9	Texas A&M	Alief, Texas	UFÀ(TB)-'13
73	Matt Tobin	Т	6-6	303	6/5/1990	27	5	Iowa	Dyersville, Iowa	T(Phi)-'17
75	Oday Aboushi	G/T	6-5	315	6/5/1991	26	5	Virginia	Brooklyn, N.Y.	UFA(Hou)-'17
76	Germain Ifedi	G/T	6-5	325	6/2/1994	23	2	Texas A&M	Houston, Texas	D1-'16
77	Ethan Pocic	G/T	6-6	309	8/5/1995	22	R	Louisiana State	Lemont, III.	D2(b)-'17
78	Luke Joeckel	G/T	6-6	307	11/6/1991	25	5	Texas A&M	Arlington, Texas	UFA(Jac)-'17
79	Isaiah Battle	Т	6-7	290	2/10/1993	24	3	Clemson	Brooklyn, N.Y.	T(KC)-'17
81	Nick Vannett	TE	6-6	261	3/6/1993	24	2	Ohio State	Westerville, Ohio	D3(b)-'16
82	Luke Willson	TE	6-5	254	1/15/1990	27	5	Rice	LaSalle, Ontario	D5(c)-'13
84	Amara Darboh	WR	6-2	219	2/1/1994	23	R	Michigan	West Des Moines, Iowa	D3(d)-'17
88	Jimmy Graham	TE	6-7	265	11/24/1986	30	8	Miami	Goldsboro, N.C.	T(NO)-'15
89	Doug Baldwin	WR	5-10	192	9/21/1988	28	7	Stanford	Gulf Breeze, Fla.	FA-'11
90	Jarran Reed	DT	6-3	306	12/16/1992	24	2	Alabama	Goldsboro, N.C.	D2-'16
91	Sheldon Richardson	DT	6-3	295	11/29/1990	26	5	Missouri	St. Louis, Mo.	T(NYJ)-'17
92	Nazair Jones	DT	6-5	304	12/13/1994	22	R	North Carolina	Roanoke Rapids, N.C.	D3(c)-'17
97	Marcus Smith	DE	6-3	258	3/31/1992	25	4	Louisville	Columbus, Ga.	FA-'17
98	Garrison Smith	DT	6-1	295	10/9/1991	25	4	Georgia	Atlanta, Ga.	W(SF)-'16
	tice Squad	OΒ	6.0	242	9/22/4002	24	2	TCU	Dollog Toyon	EA 146
2 36	Trevone Boykin Akeem King	QB CB	6-0 6-1	213 215	8/22/1993 8/29/1992	24 25	2	San Jose State	Dallas, Texas Visalia, Calif	FA-'16 FA-'17
	<u> </u>								-	
39 40	Mike Davis Mike Tyson	RB CB	5-9 6-1	217 207	2/19/1993 7/27/1993	24 24	3 R	South Carolina Cincinnati	Atlanta, Ga. Norfolk, Va.	W(SF)-'17 D6(a)-'17
40	Tyvis Powell	SS	6-3	211	2/16/1994	24 23	2	Ohio State	Bedford, Ohio	FA-'16
43 46	Tyrone Swoopes	TE	6-4	254	11/14/1994	23 22	Z R	Texas	Whitewright, Texas	FA-10 FA-'17
53	Joey Hunt	C	6-2	299	2/22/1994	23	2	TCU	El Campo, Texas	D6-'16
59	Joseph Jones	LB	6-0	231	2/22/1994	23	R	Northwestern	Plano, III.	FA-'17
83	David Moore	WR	6-0	219	1/15/1995	23 22	R	East Central (Okla.)	Gainesville, Texas	D7(a)-'17
87	Gabe Holmes	TE	6-5	256	3/29/1991	26	3	Purdue	Miramar, Fla.	FA-'17
	sically Unable to Perfor		0.0	200	J. Z.J. 1.J.J.1	20	5	. diddo	mama, ria.	173 17
35	DeShawn Shead	<u></u> СВ	6-2	212	6/28/1989	28	6	Portland State	Palmdale, Calif.	FA-'12
	-Football Injury	25	~ -		5, 25, 1000	_0	-		. aa.o, calli	··· ·-
94	Malik McDowell	DT	6-6	299	6/20/1996	21	R	Michigan State	Detroit, Mich.	D2(a)-'17
95	Dion Jordan	DE	6-6	275	3/5/1990	27	4	Oregon	Chandler, Ariz.	FA-'17
								-	•	

Depth Chart & Pronunciation Guide



Offense

				Offense		
WR	89	Doug Baldwin	16	Tyler Lockett		
LT	70	Rees Odhiambo	73	Matt Tobin		
LG	78	Luke Joeckel	64	Jordan Roos	77	Ethan Pocic
С	68	Justin Britt	77	Ethan Pocic		
RG	63	Mark Glowinski	75	Oday Aboushi	77	Ethan Pocic
RT	76	Germain Ifedi	79	Isaiah Battle		
TE	88	Jimmy Graham	82	Luke Willson	81	Nick Vannett
WR	10	Paul Richardson	19	Tanner McEvoy	84	Amara Darboh
QB	3	Russell Wilson	6	Austin Davis		
FB	38	Tre Madden				
RB	34	Thomas Rawls	27	Eddie Lacy	22	C.J. Prosise
			32	Chris Carson	21	J.D. McKissic
				Defense		
LDE	72	oac. Dominott		Marcus Smith		
LDT	90	Jarran Reed		Garrison Smith		
RDT	91	Sheldon Richardson		<u>Nazair Jones</u>		
RDE	56	Cliff Avril	55	Frank Clark		
OLB	52	Terence Garvin	57		58	D.J. Alexander
MLB	54	Bobby Wagner	57			
OLB	50	K.J. Wright		Dewey McDonald		
LCB	25	Richard Sherman		Neiko Thorpe	28	Justin Coleman
RCB	20	Jeremy Lane		Shaquill Griffin		
SS	31	Kam Chancellor		<u>Delano Hill</u>	33	Tedric Thompson
FS	29	Earl Thomas	30	Bradley McDougald		
				C.,		
	_	-1		Specialists		
K	7	Blair Walsh				
P	9	Jon Ryan	_			
Н	9	Jon Ryan	3	Russell Wilson		
PR	16	Tyler Lockett		J.D. McKissic		15.14.17
KR	16	Tyler Lockett	10	Paul Richardson	21	J.D. McKissic
LS	69	Tyler Ott				

^() injured; Underline Rookie or 1st Year

Pronunciation Guide

Oday Aboushi	Luke Joeckel	Ethan Pocic
OH-day ah-BOO-shee	JOKE-ull	PO-sick
Amara Darboh	Nazair Jones	Jarran Reed
uh-MAR-uh DAR-bo	nah-ZAIR	JAIR-in
Delano Hill	Bradley McDougald	Tedric Thompson
duh-LAY-no	mick-DOO-gull	TEH-drick
Germain Ifedi	Rees Odhiambo	Nick Vannett
jermaine ih-FEH-dee	reese oh-dee-AHM-bo	van-NET





TEAM STATISTICS

GREEN BAY 17, SEATTLE SEAHAWKS 9 SUNDAY, SEPTEMBER 10, 2017 LAMBEAU FIELD



The Seattle Seahawks could not sustain drives, converting just three of 12 on third downs, possessing the ball for just 20:47 to the Green Bay Packers' 39:13 as the Seahawks lost to the Packers in Green Bay by a score of 17-9. The Seahawks led the first scoring drive of the game at the end of the first half, as Russell Wilson drove the team into field goal range and Blair Walsh connected on a 33-yard field goal to take the 3-0 halftime lead. On Seattle's first drive of the second half, Wilson was sacked by Mike Daniels and fumbled, which the Packers recovered on the Seahawks'

6-yard line. Ty Montgomery ran into the end zone for a 6-yard score on the following play, giving Green Bay the 7-3 lead. Seattle responded with a 71-yard drive and Walsh kicked a 21-yard field goal to bring the score to 7-6. Aaron Rodgers caught the Seahawks in a substitution and hit Jordy Nelson on a 32-yard touchdown pass to push the lead to 14-6. Seattle was forced to punt and the Packers added a Mason Crosby 40-yard field goal on the ensuing possession to go up 17-6. The Seahawks added a third Walsh field goal, this time from 41 yards, to bring the score to 17-9, but the Packers were able to run the clock out on their final possession, sealing the Green Bay victory.

		Seatt Greer	-		0		3			3 3		9 17					
SEA 2 GB 3 SEA 3 GB 3 GB 4 SEA 4 Att. 78,381	0:00 10:33 4:20 0:17 8:01 6:17	Mon Wals Nels Cros	tgomei sh 21 F on 32 p sby 40 f	G (8-74, 0 ry 6 run (0 G (11-71, pass Rodg FG (12-53, G (7-52, 1	Crosby 6:13) Jers (C 5:37)	rosby		0:06) (9-75, 4:03))		S	3 3 6 6 6 9	1	en Bay 0 7 7 14 17	′		
								STATIS									
Seattle R. Wilson C. Carson C. Prosise E. Lacy D. Baldwin TOTAL	Att 2 6 4 5 1 18		Yds 40 39 11 3 -3 90	Avg 20.0 6.5 2.8 0.6 -3.0 5.0	3	. G 29 30 8 6 -3	TD 0 0 0 0 0 0 0 0 0	Rush	IING Green Bay T. Montgomery A. Rodgers J. Williams	Att 19 7 2		Yds 54 21 9	Avg 2.8 3.0 4.5		LG 8 13 6	TD 1 0 0	
								Pass	ING								
Seattle R. Wilson TOTAL	A 27 27	14 14	Yds 158 158	3/23 3/23	TD 0 0	LG 34 34	0 0	RT 69.7 69.7	Green Bay A. Rodgers TOTAL	A 42 42	28 28	Yds 311 311	SK/YD 4/25 4/25	TD 1 1	LG 32t 32t	INT 1 1	RT 86.5 86.5
								RECEIV									
Seattle D. Baldwin P. Richardson J. Graham C. Carson N. Vannett T. Lockett TOTAL	No 4 1 3 1 1 1 1		Yds 63 59 8 10 10 8 158	Avg 15.8 14.8 2.7 10.0 10.0 8.0 11.3	3 2 1 1	G 84 88 6 0 0 8 4	TD 0 0 0 0 0 0 0 0 0 0 0 0 0 0 0 0 0 0 0		Green Bay R. Cobb J. Nelson T. Montgomery D. Adams M. Bennett L. Kendricks TOTAL	No. 97.24) 	Yds 85 79 39 47 43 18 311	9.4 11.3 9.8 15.7 14.3 9.0	3	. G 29 21 20 21 26 9 2t	TD 0 1 0 0 0 0	

I EAW 31/	ATISTICS						DEF	ENSE					
	Seattle	Green Bay	Seattle	Т	S	Α	QB	Yds.	Int.	Yds.	PD	FF	FR
Total First Downs	12	26	E. Thomas	11	7	4	0.0	0.0	0	0	1	0	0
Third Down Eff.	3-12-25%	9-16-56%	S. Griffin	10	10	0	0.0	0.0	0	0	1	0	0
Total Net Yards	225	370	K. Wright	9	7	2	0.0	0.0	0	0	0	0	0
Total Off. Plays	48	74	B. Wagner	9	6	3	0.0	0.0	0	0	1	0	0
Avg. per Play	4.7	5.0	S. Richardson	4	4	0	0.0	0.0	0	0	0	0	0
Net Yards Rushing	90	84	Additional St	ats:	Sack	s: M.	Benn	ett 1.5	5. C. A	Avril, 1	.0. T	. Gar	vin
Total Rushing Plays	18	28	1.0, F. Clark 0.						, -	,	- /		
Net Yards Passing	135	286	1.0, 1. Olark 0.	·		00110							
Times Sacked/Yards Lost	3/23	4/25	Green Bay	т	S	Α	QB	Yds.	Int.	Yds.	DΠ	FF	FR
Pass Atts-Comps-Ints	27-14-0	42-28-1		8	_						1		C
Punts-No. and Avg.	6-45.8	5-43.8	Q. Rollins	Ö	4	4	0.0	0.0	0	0	ı	U	U
Penalties-No. and Yards	8-50	8-70	M. Daniels	/	5	2	1.5	12.0	0	0	0	1	0
Fumbles-No. and Lost	1-1	1-0	D. Randall	6	6	0	0.0	0.0	0	0	1	0	0
Touchdowns	0	2	H. Clinton-Dix	4	4	0	0.0	0.0	0	0	1	0	0
Field Goals Made-Att	3-3	1-1	M. Burnett	4	3	1	0.0	0.0	0	0	1	0	0
Time of Possession	20:47	39:13	Additional St	ats:	Sack	s: N.	Perry	1.5, F I	R: K.	Fackre	ell 1.		





SEATTLE SEAHAWKS 12, SAN FRANCISCO 49ERS 9 SUNDAY, SEPTEMBER 17, 2017 CENTURYLINK FIELD



The Seattle Seahawks needed a fourth quarter touchdown pass by Russell Wilson to Paul Richardson to give the Seahawks a 12-9 victory over the visiting San Francisco 49ers, advancing Seattle's record to 1-1. Seattle took a 6-0 lead after two first-quarter field goals by Blair Walsh, one of which was set up by a Bobby Wagner interception. The 49ers responded in the second quarter with two Robbie Gould field goals, tying the game at 6-6 at halftime. Carlos Hyde reeled off two long runs of 61 and 27 yards to help set up both field goals. San Francisco scored again in the

fourth quarter on Gould's third field goal of the day, taking a 9-6 lead with 11:36 remaining. Seattle responded with a 10-play, 82-yard drive with Wilson evading the rush and hitting Richardson for a 9-yard TD, and a missed extra point gave Seattle the 12-9 lead with just over 7 minutes left in the game. Seattle's defense forced a three-and-out and Seattle's offense was able to run the clock out with Chris Carson, who rushed 20 times for 93 yards on the day.

	San Sea	Franciso ttle	co	0		6		0 0	3	i		9 12						
SEA 1 0 SF 2 1 SF 2 0 SF 4 11	:49 Wa :55 Go :17 Go :36 Go	alsh 27 Fould 40 Fould 37 Fould 34 Fo	G (16-68, G (10-27, G (6-67, 2: G (7-49, 0 G (10-54, : 9 pass W	4:42) :37) :39) 3:58)	kick f	ailed, h	nru) (10-8	2, 4:30)		;	San	Franci 0 0 3 6 9	sco	Sea 3 6 6 6 6 11				
								STICS										
San Francisco C. Hyde M. Breida	Att 15 4	Yds 124 35	Avg 8.3 8.8	6	. G 51 13	TD 0 0	Rus	HING Seattle C. Carson R. Wilson T. Rawls		Att 20 12 5		Yds 93 34 4	:	4.7 2.8 0.8	1	G 6 1 7	TD 0 0 0 0	
TOTAL	19	159	8.4	6	61	0	Pas	TOTAL SING		37	,	131	;	3.5	1	16	0	
San Francisco B. Hoyer TOTAL	A (27 15 27 15	5 99	SK/YD 2/10 2/10	TD 0 0	LG 14 14		RT 48.2 48.2	Seattle R. Wilson TOTAL		A 39 39	23 23	Yds 198 198	3/	YD 17 17	TD 1	LG 22 22	0 0	RT 80.9 80.9
C	NI-	V.I.	A		^	TD	RECE	IVING		NI-		V-I-	Δ.		1.4	^	TD	
San Francisco M. Goodwin P. Garcon C. Hyde G. Kittle T. Taylor G. Celek M. Breida	No 3 3 2 2 1 1	Yds 26 26 19 13 6 6	8.7 8.7 6.3 6.5 3.0 6.0 3.0	1	2 1 8 4 5 6 3	TD 0 0 0 0 0		Seattle T. Lockett D. Baldwin L. Willson C. Prosise P. Richardson A. Darboh C. Carson	1	No 6 3 2 1 1	S S S S S	Yds 64 44 25 22 19 16 7	10 7 8 7 9	vg 0.7 7.3 8.3 7.3 9.5 6.0	1 1 1	2 8 9 9 0 6 7	0 0 0 0 1 0	
TOTAL	15	99	6.6	1	4	0		J. Graham TOTAL		1 23		1 198		.0 3.6		1 2	0 1	
		TEAM STA	TISTICS									DFF	ENSE					
Total First Dow			n Francis	co 11		Seat	tle 21	San Francisco N. Bowman	T	S 7	A 3	QB 0.0	Yds. 0.0	Int .	Yds 0	. PD	FF 0	FR 0
Third Down Eff. Total Net Yards Total Off. Avg. per F Net Yards Rush Total Rusl Net Yards Pass Times Sac Pass Atts-	Plays Play Play hing hing Plays ing cked/Yard -Comps-I	ls Lost	2-12-17 2- 5 1! 2/ 27-15	% 48 48 5.2 59 19 89	;	8-19-42 3 ; 1 1 3/ 39-23	2% 112 79 3.9 31 37 81 /17 3-0	R. Armstrong E. Reid	8 7 6 5 5	4 5 4 5 3 2	4 2 2 0 2 3	0.0 0.0 0.0 0.0 0.0 0.0	0.0 0.0 0.0 0.0 0.0 0.0	0 0 0 0 0 0	0 0 0 0 0	0 0 2 0 1 1	0 0 0 0 0	0 0 0 0 0
Punts-No. and A Penalties-No. ar Fumbles-No. an Touchdowns Field Goals Mac Time of Posses	nd Yards nd Lost de-Att			66)-0 0 8-3		:	4.1 -71 2-0 1 2-2 :58	J. Lane R. Sherman J. Reed	T 8 7 5 4 4	\$ 5 4 5 4 1 0 C	A 3 3 0 1 3 4	QB 0.0 0.0 0.0 0.0 0.0 0.0 0.0	0.0 0.0 0.0 0.0 0.0 0.0	Int. 0 1 0 0 0	Yds 0 7 0 0 0	. PD 1 1 0 0 0 0	FF 0 0 0 0 0 0	FR 0 0 0 1 0 0 0 0 0 0 0 0 0 0 0 0 0 0 0

Additional Stats: Sacks: M. Bennett 1.0, F. Clark 1.0.

The Last Time

OVERTIME GAME			300 YARDS PASSING
Seattle 6, at Arizon	ia 6	10/23/16	BY SEAHAWKS: 350, R. Wilson vs. Arizona 12/24/16
OVERTIME WIN			BY OPPONENTS: 311, A. Rodgers at Green Bay 9/10/17
BY SEAHAWKS:	Seattle 26, vs. Denver 20	9/21/14	200 YARDS RECEIVING
BY OPPONENTS:	at Cincinnati 27, Seattle 24	10/11/15	BY SEAHAWKS: 261, S. Largent at Detroit 10/18/87
OVERTIME TIE:	Seattle 6, at Arizona 6	10/23/16	BY OPPONENTS: 201, M. Wheaton vs. Pittsburgh 11/29/15
500 TOTAL YARDS			100 YARDS RECEIVING
BY SEAHAWKS:	534, vs. Carolina	12/4/16	BY SEAHAWKS: 171, D. Baldwin vs. Arizona 12/24/16
BY OPPONENTS:	538, vs. Pittsburgh	11/29/15	BY OPPONENTS: 132, J. Nelson vs. Arizona 12/24/16
400 TOTAL YARDS			10 RECEPTIONS
BY SEAHAWKS:	534, vs. Carolina	12/4/16	BY SEAHAWKS: 13-171, D. Baldwin vs. Arizona 12/24/16
BY OPPONENTS:	425, vs. Buffalo	11/7/16	BY OPPONENTS: 10-162, R. Woods vs. Buffalo 11/7/16
300 YARDS RUSHING	•	44/0/44	100 YD RUSHER, 300 YD PASSER, 100 YD RECEIVER
BY SEAHAWKS:	350, vs. New York Giants	11/9/14	BY SEAHAWKS: at Arizona 12/21/14
BY OPPONENTS:	356, vs. LA Raiders	11/30/87	339 (pass) R. Wilson, 113 (rush) M. Lynch,
200 YARDS RUSHING	•	12/4/16	113 (rec) D. Baldwin, 139 (rec) L. Willson
BY SEAHAWKS:	240, vs. Carolina	12/4/16	BY OPPONENTS: at Houston 9/29/13
BY OPPONENTS: 400 NET YARDS PASSI	205, vs. Tampa Bay	11/3/13	355 (pass) M. Schaub, 27-102 (rush) A. Foster,
BY SEAHAWKS:	428, at San Diego	12/29/02	9-110 (rec) A. Johnson 100 YD RUSHER, 100 YD RECEIVER
BY OPPONENTS:	480, vs. Pittsburgh	11/29/15	BY SEAHAWKS: vs. San Francisco 9/25/16
300 NET YARDS PASSI		11/29/13	20-106 (rush) Michael, 8-164 (rec) Baldwin, 6-100 (rec) Graham
BY SEAHAWKS:	313, vs. Arizona	12/24/16	BY OPPONENTS: at Houston 9/29/13
BY OPPONENTS:	304, at New England	11/13/16	27-102 (rush) A. Foster, 9-110 (rec) A. Johnson
50 OR MORE POINTS		11/15/10	TWO 100 YD RECEIVERS, 300 YD PASSER
BY SEAHAWKS:	50, at Buffalo (in Toronto)	12/16/12	BY SEAHAWKS: at Arizona 12/21/14
BY OPPONENTS:	51, at Dallas	11/27/80	3-139 (rec) Willson, 7-113 (rec) Baldwin, 339 (pass) Wilson
40 OR MORE POINTS		,,	BY OPPONENTS: vs. Arizona 11/15/15
BY SEAHAWKS:	40, vs. Carolina	12/4/16	130 (rec) Fitzgerald, 113 (rec) Floyd, 363 (pass) Palmer
BY OPPONENTS:	40, at San Francisco	12/12/10	100 YD RUSHER, 300 YD PASSER, TWO 100 YD RECEIVERS
30 OR MORE POINTS			BY SEAHAWKS: at Arizona 12/21/14
BY SEAHAWKS:	31, vs. Arizona	12/24/16	113 (rush) M. Lynch, 339 (pass) R. Wilson
BY OPPONENTS:	34, vs. Arizona	12/24/16	139 (rec) L. Willson, 113 (rec) D. Baldwin
SHUTOUT			BY OPPONENTS: at Kansas City 10/29/06
BY SEAHAWKS:	26-0, vs. Chicago	9/27/15	312 (pass) D. Huard, 39-155 (rush) L. Johnson,
BY OPPONENTS:	24-0, at Pittsburgh	9/18/11	6-132 (rec) E. Kennison, 6-116 (rec) T. Gonzalez
TWO 100-YARD RUSH	ERS IN SAME GAME		FOUR TOUCHDOWNS RUSHING
BY SEAHAWKS:	vs. New York Giants	11/9/14	BY SEAHAWKS: M. Lynch vs. New York Giants 11/9/14
M. Lynch 21-140, F			BY OPPONENTS: J. Lewis at Cleveland 11/4/07
BY OPPONENTS:	at Philadelphia	12/12/76	THREE TOUCHDOWNS RUSHING
Tom Sullivan 121, I	=		BY SEAHAWKS: M. Lynch (4) vs. New York Giants 11/9/14
TWO 100-YARD RECEI		- 4 4:-	BY OPPONENTS: D. Johnson vs. Arizona 12/24/16
BY SEAHAWKS:	vs. San Francisco	9/25/16	TWO TOUCHDOWNS RUSHING
D. Baldwin 8-164, J		44/45/45	BY SEAHAWKS: T. Rawls vs. Carolina 12/4/16
BY OPPONENTS:	vs. Arizona	11/15/15	BY OPPONENTS: S. Draughn at San Francisco 1/1/17
L. Fitzgerald 10-130	U, M. Floyd 7-113		FIVE TOUCHDOWN PASSES
200 YARDS RUSHING	200 T Bandana Can Francisca	44/22/45	BY SEAHAWKS: R. Wilson at Baltimore 12/13/15
BY SEAHAWKS:	209, T. Rawls vs. San Francisco	11/22/15	BY OPPONENTS: J. Freeman at Tampa Bay 12/26/10
BY OPPONENTS:	207, F. Gore at San Francisco	9/20/09	FOUR TOUCHDOWN PASSES BY SEAHAWKS: R. Wilson vs. Arizona 12/24/16
100 YARDS RUSHING BY SEAHAWKS:	106, T. Rawls vs. Carolina	12/4/16	BY SEAHAWKS: R. Wilson vs. Arizona 12/24/16 BY OPPONENTS: J. Freeman (5) at Tampa Bay 12/26/10
BY OPPONENTS:	124, C. Hyde vs. San Francisco	9/17/17	THREE TOUCHDOWN PASSES
30+ CARRIES	124, C. Hyue vs. Jan Francisco	3/11/11	BY SEAHAWKS: R. Wilson (4) vs. Arizona 12/24/16
BY SEAHAWKS:	30, T. Rawls vs. San Francisco	11/22/15	BY OPPONENTS: A. Rodgers at Green Bay 12/11/16
BY OPPONENTS:	33, D. Johnson at Arizona	10/23/16	FOUR TOUCHDOWN RECEPTIONS
400 YARDS PASSING	,	_0, _0, 10	BY SEAHAWKS: Daryl Turner at San Diego 9/15/85
BY SEAHAWKS:	414, M. Hasselbeck vs. Dallas	12/6/04	BY OPPONENTS: M. Robinson at Baltimore 11/23/03
BY OPPONENTS:	456, B. Roethlisberger vs. Pit	11/29/15	

The Last Time Continued...

THREE TOUCHDOWN	RECEPTIONS		FOUR INTERCEPTIONS	S	
BY SEAHAWKS:	D. Baldwin at New England	11/13/16	BY SEAHAWKS:	None	
BY OPPONENTS:	A. Gates at San Diego	9/14/14	BY OPPONENTS:	Deron Cherry vs. Kansas City	9/29/85
TWO TOUCHDOWN R			THREE INTERCEPTION		
BY SEAHAWKS:	D. Baldwin (3) at New England	11/13/16	BY SEAHAWKS:	M. Trufant vs. Arizona	12/9/07
BY OPPONENTS:	J. Nelson at Green Bay	12/11/16	BY OPPONENTS:	Deron Cherry (4) vs. Kansas City	9/29/85
BY SEAHAWKS:	RUSHING AND RECEIVING YDS C. Prosise at New England	11/13/16	TWO INTERCEPTIONS BY SEAHAWKS:	R. Sherman at N.Y. Jets	10/2/16
DI SEAHAWKS.	66 (rushing), 87 (receiving)	11/13/10	BY OPPONENTS:	D. Randall at Green Bay	12/11/16
BY OPPONENTS:	S. Draughn at San Francisco	1/1/17	FOUR SACKS	5. Harraan at Green Bay	12, 11, 10
2. 0 0 2	41 (rushing), 68 (receiving)	_, _, _,	BY SEAHAWKS:	C. Clemons vs. Green Bay	9/24/12
FIVE FIELD GOALS	11 (14311118)) 00 (160611118)		BY OPPONENTS:	L. O'Neal vs. San Diego	10/22/95
BY SEAHAWKS:	S. Hauschka vs. Baltimore	11/13/11	THREE SACKS	z. o rear va. sam Biego	10, 22, 33
BY OPPONENTS:	J. Carney vs. San Diego	9/21/97	BY SEAHAWKS:	M. Bennett (3.5) at San Francisco	10/22/15
FOUR FIELD GOALS	3. Carrier VS. Sair Diego	3/21/3/	BY OPPONENTS:	W. Hayes vs. St. Louis	12/27/15
BY SEAHAWKS:	S. Hauschka at San Francisco	1/1/17	10+ PUNTS	vv. Hayes vs. se. Louis	12/2//13
BY OPPONENTS:	W. Lutz at New Orleans	10/30/16	BY SEAHAWKS:	10, J. Ryan at Chicago	10/17/10
THREE FIELD GOALS	W. Latz at New Orleans	10/30/10	BY OPPONENTS:	10, P. O'Donnell vs. Chicago	9/27/15
BY SEAHAWKS:	B. Walsh at Green Bay	9/10/17	PUNT BLOCKED	10, 1 . O Domien vs. emeago	3/2//13
BY OPPONENTS:	R. Gould vs. San Francisco	9/17/17	BY SEAHAWKS:	T. McEvoy at Arizona	10/23/16
TWO 50-YARD FIELD G		3/1//1/	BY OPPONENTS:	J. Hughes vs. Buffalo	11/7/16
BY SEAHAWKS:	S. Hauschka at Arizona (52 & 52)	1/3/16	FIELD GOAL BLOCKED		11///10
BY OPPONENTS:	G. Zuerlein at StL (58 & 60)	9/30/12	BY SEAHAWKS:	B. Wagner at Arizona	10/23/16
SAFETY	G. Zueriein at 3tL (38 & 60)	9/30/12	BY OPPONENTS:	R. Gunter vs. Arizona	12/24/16
BY SEAHAWKS:	Holding pen. in end zone, at TB	11/27/16	PAT BLOCKED	K. Guitter VS. Arizona	12/24/10
BY OPPONENTS:	Punt snap out of end zone, at SF	1/2//16	BY SEAHAWKS:	D. Dryant vs. Washington	11/27/11
	•	1/1/1/	BY OPPONENTS:	R. Bryant vs. Washington	
KICKOFF RETURN TOU		0/27/15		C. Jones at San Francisco	1/1/17
BY SEAHAWKS:	T. Lockett vs. Chicago, 105 yds.	9/27/15	PAT MISSED	B. Walsh vs. San Francisco	0/17/17
BY OPPONENTS: PUNT RETURN TOUCH	C. Patterson at Minn, 101 yds.	12/6/15	BY SEAHAWKS:	C. Catanzaro at Arizona	9/17/17
		0/12/15	BY OPPONENTS:	C. Catanzaro at Arizona	1/3/16
BY SEAHAWKS:	T. Lockett at St. Louis, 57 yds.	9/13/15	FAKE PAT KICK	Facelos va Oaldand na saad	12/16/00
BY OPPONENTS:	T. Austin at St. Louis, 75 yds.	9/13/15	BY SEAHAWKS:	Feagles vs. Oakland, no good	12/16/00
INTERCEPTION RETUR		12/20/14	BY OPPONENTS:	None	
BY SEAHAWKS:	B. Irvin vs. St. Louis, 49 yards	12/28/14	FAKE PUNT		12/15/16
BY OPPONENTS:	C. Munnerlyn at Car, 33 yards	10/7/12	BY SEAHAWKS:	vs. Los Angeles, successful	12/15/16
FUMBLE RETURN TOU		10/20/16	BY OPPONENTS:	vs. Los Angeles, unsuccessful	12/15/16
BY SEAHAWKS:	E. Thomas at New Orleans, 34 yds	10/30/16	FAKE FIELD GOAL		10/0/11
BY OPPONENTS:	A. Ayers vs. St. Louis, 45 yards	12/27/15	BY SEAHAWKS:	at Washington, successful	10/6/14
BLOCKED PUNT RETUI			BY OPPONENTS:	vs. Pittsburgh, unsuccessful	11/29/15
BY SEAHAWKS:	M. Morgan vs. Dallas, 25 yards	10/12/14	ONSIDE KICK		
BY OPPONENTS:	B. Butler vs. Oakland, 0 yds.	11/2/14	BY SEAHAWKS:	at Green Bay, unsuccessful	12/11/16
	RETURN TOUCHDOWN		BY OPPONENTS:	vs. Philadelphia, unsuccessful	11/20/16
BY SEAHAWKS:	R. Sherman vs. SF, 90 yards	12/23/12	TWO POINT CONVERS		
BY OPPONENTS:	D. Howell at IND, 61 yds.	10/6/13	BY SEAHAWKS:	vs. Arizona, successful	12/24/16
			BY OPPONENTS:	vs. Philadelphia, successful	11/20/16

Seahawks Game-by-Game

	9/10 at GB	9/17 SF	9/24 10/1 at Ten Ind	10/22 at NYG		11/9 at Ari	11/20 Atl	11/26 at SF	12/3 Phi	12/10 at Jac	12/17 LAR	12/24 at Dal	
Points	9	12											
1 Qtr	0	6											
2 Qtr	3	0											
3 Qtr	3	0											
4 Qtr	3	6											
ОТ	-	-											
First Down	12	21											
Rush	3	9											
Pass	8	10											
Penalty	1	2											
3rd Down Eff	3/12	8/19											
Percent	25%	42%											
4th Down Eff	0/0	1/1											
Percent	-	100%											
Total Net Yds	225	312											
Plays	48	79											
Avg	4.7	3.9											
Net Yds Rush	90	131											
Plays	18	37											
Avg	5.0	3.5											
Net Yds Pass	135	181											
Sack/loss	3/23	3/17											
Gross Yds	158	198											
Att/Comp	27/14	39/23											
Int	0	0											
Avg	4.5	4.3											
Punts/Avg	6/45.8	7/44.1											
Blocked	0	0											
Punt Ret/Yds	1/7	3/0											
Kickoff Ret/Yds													
Int Ret/Yds	1/24												
Penalties/Yds	8/50												
Fumbles/Lost	1/1	2/0											
Touchdowns	0	1											
Rush	0	0											
Pass	0	1											
Returns	0	0											
Defense	0	0											
Safeties	0	0											
1 Pt PAT/Att	0/0	0/1											
2 Pt PAT/Att	0/0	0/0											
FG/Att	3/3	2/2											
Time of Poss		36:58											
Take/Give Ratio													
Avg Drive Start	sea28	Sea24											

Opponent Game-by-Game

	9/10 at GB	9/17 SF	9/24 at Ten		10/22 10/29 at NYG Hou	11/5 Was	11/9 at Ari	11/26 at SF	12/3 Phi	12/10 at Jac	12/24 at Dal	
Points	17	9										
1 Qtr	0	0										
2 Qtr	0	6										
3 Qtr	14	0										
4 Qtr	3	3										
ОТ	-	-										
First Down	26	11										
Rush	8	5										
Pass	16	4										
Penalty	2	2										
3rd Down Eff	9/16											
Percent	56%											
4th Down Eff	0/0	0/0										
Percent	-	-										
Total Net Yds	370	248										
Plays	74	48										
Avg	5.0	5.2										
Net Yds Rush	84	159										
Plays	28	19										
Avg	3.0	8.4										
Net Yds Pass	286	89										
Sack/loss	4/25											
Gross Yds	311											
Att/Comp		3 27/15										
Int	1	1										
Avg	6.2	3.1										
Punts/Avg Blocked	5/45.6 0	7/43.9 0										
Punt Ret/Yds	2/0	3/40										
Kickoff Ret/Yds	-	3/71										
Int Ret/Yds	0/0	0/0										
Penalties/Yds		6/66										
Fumbles/Lost	1/0	0/0										
Touchdowns	2	0										
Rush	1	0										
Pass	1	0										
Returns	0	0										
Defense	0	0										
Safeties	0	0										
1 Pt PAT/Att	2/2	0/0										
2 Pt PAT/Att	0/0	0/0										
FG/Att	1/1	3/3										
Time of Poss	39:13	23:02										
Take/Give Ratio	1/1	0/1										
Avg Drive Start	GB26	SF24										

Drive Chart

Seahawks Drives Ended By...

1								ĺ						
Date	Teams	Drives		TD	FG	FGA	Pnt	Dwn	Trn	Saf	Clk	Points	Pts/Drv	Eff
9/10	Seattle	10	5	0	3	3	6	0	1	0	0	9	0.9	0.300
at G	Green Bay	10	1	2	1	1	5	0	1	0	1	17	1.7	0.300
9/17	Seattle	12	5	1	2	2	7	0	0	0	2	12	1.0	0.250
San	Francisco	11	4	0	3	3	7	1	1	0	0	9	0.8	0.273
9/24	Seattle													
at T	ennessee													
10/1	Seattle													
Inc	lianapolis													
10/8	Seattle													
at	L.A. Rams													
10/22	Seattle													
	.Y. Giants													
10/29														
,	Houston													
11/5	Seattle													
	ashington													
11/9	Seattle													
	nt Arizona													
11/20	Seattle													
11/20	Atlanta													
11/26	Seattle													
	Francisco													
	Seattle													
	ladelphia													
12/10	Seattle													
	cksonville													
12/17	Seattle													
	L.A. Rams													
12/24	Seattle													
10 /2 /	at Dallas													
12/31	Seattle													
	Arizona				_	_			_					
Totals		22	10	1	5	5	13	0	1	0	2	21	1.0	0.273
	Opponents	21	5	2	4	4	12	1	2	0	1	26	1.2	0.286

Drive Breakdown

Seahawks Longest Drives

	S	eahawks Longo	est Drives		
Most Plays	ı		1		
Date	Opponent	# of Plays	Net Yards	Time	Result
09/17/17	vs. San Francisco	16	68	6:22	Field Goal
09/10/17	at Green Bay	11	71	6:13	Field Goal
09/17/17	vs. San Francisco	10	82	4:30	Touchdown
09/17/17	vs. San Francisco	10	53	5:08	Punt
09/17/17	vs. San Francisco	10	27	4:42	Field Goal
Most Net Yards					
Date	Opponent	Net Yards	# of Plays	Time	Result
09/17/17	vs. San Francisco	82	10	4:30	Touchdown
09/10/17	at Green Bay	74	8	0:55	Field Goal
09/10/17	at Green Bay	71	11	6:13	Field Goal
09/17/17	vs. San Francisco	68	16	6:22	Field Goal
09/17/17	vs. San Francisco	53	10	5:08	Punt
Longest Time of Poss	ession				
Date	Opponent	Time	Net Yards	# of Plays	Result
09/17/17	vs. San Francisco	6:22	68	16	Field Goal
09/10/17	at Green Bay	6:13	71	11	Field Goal
09/17/17	vs. San Francisco	5:08	53	10	Punt
09/17/17	vs. San Francisco	4:47	36	8	End of Game
09/17/17	vs. San Francisco	4:42	27	10	Field Goal
	Oı	oponents Long	est Drives		
Most Plays	9,	sponents zong	27.763		
Date	Team	# of Plays	Net Yards	Time	Result
09/10/17	at Green Bay	12	53	5:37	Field Goal
09/10/17	at Green Bay	12	48	6:17	End of Game
09/10/17	at Green Bay	11	32	6:19	Punt
09/17/17	vs. San Francisco	10	54	3:58	Field Goal
09/10/17	at Green Bay	9	75	4:03	Touchdown
Most Net Yards					
Date	Team	Net Yards	# of Plays	Time	Result
09/10/17	at Green Bay	75	9	4:03	Touchdown
09/17/17	vs. San Francisco	67	6	2:37	Field Goal
09/17/17	vs. San Francisco	54	10	3:58	Field Goal
09/10/17	at Green Bay	53	12	5:37	Field Goal
09/10/17	at Green Bay	51	7	4:00	Interception
ongest Time of Poss	ession				
Date	Team	Time	Net Yards	# of Plays	Result
09/10/17	at Green Bay	6:19	32	11	Punt
09/10/17	at Green Bay	6:17	48	12	End of Game
09/10/17	at Green Bay	5:37	53	12	Field Goal
09/10/17	at Green Bay	4:43	28	9	Punt
09/10/17	at Green Bay	4:03	75	9	Touchdown
. ,	, '		1		

Inside 20

Date	Teams	Scores/ Trips	TD	FG/ Att	Points	Int	Fum	Downs	Clock
9/10	Seattle	2 / 2	0	2 / 2	6	0	0	0	0
	at Green Bay	1 / 1	1	0 / 0	7	0	0	0	0
9/17	Seattle	3 / 3	1	2 / 2	12	0	0	0	0
	San Francisco	3 / 3	0	3 / 3	9	0	0	0	0
9/24	Seattle								
	at Tennessee								
10/1	Seattle								
	Indianapolis								
10/8	Seattle								
	at L.A. Rams								
10/22	Seattle								
	at N.Y. Giants								
10/29	Seattle								
	Houston								
11/5	Seattle								
	Washington								
11/9	Seattle								
	at Arizona								
11/20	Seattle								
	Atlanta								
11/26	Seattle								
a	: San Francisco								
12/3	Seattle								
	Philadelphia								
12/10	Seattle								
	at Jacksonville								
12/17	Seattle								
	L.A. Rams								
12/24	Seattle								
	at Dallas								
12/31	Seattle								
	Arizona								
Tota	ls Seahawks	5 / 5	1	4 / 4	18	0	0	0	0
	Opponents		1	3 / 3	16	0	0	0	0

Third Down Efficiency

	Yards to go													
Date	Teams	1	2	3	4	5	6	7	8	9	10+	Total	Pct.	
9/10	Seattle	1/1	0/1	2/4	0/0	0/0	0/1	0/0	0/0	0/0	0/5	3 / 12	25%	
at (Green Bay	0/0	2/2	0/0	3/3	1/1	0/0	0/4	0/0	0/0	3/6	9 / 16	56%	
9/17	Seattle	1/1	2/2	0/1	0/0	0/0	2/3	1/3	1/3	0/2	1/4	8 / 19	42%	
San	Francisco	0/2	1/1	0/0	0/0	0/0	0/3	0/0	0/1	0/1	1/4	2 / 12	17%	
9/24	Seattle													
at T	ennessee													
10/1	Seattle													
Inc	dianapolis													
10/8	Seattle													
at	L.A. Rams													
10/22	Seattle													
at N	I.Y. Giants													
10/29	Seattle													
	Houston													
11/5	Seattle													
W	ashington													
11/9	Seattle													
;	at Arizona													
11/20	Seattle													
	Atlanta													
11/26	Seattle													
at San	Francisco													
12/3	Seattle													
Ph	iladelphia													
12/10	Seattle													
at Ja	cksonville													
12/17	Seattle													
	L.A. Rams													
12/24	Seattle													
	at Dallas													
12/31	Seattle													
	Arizona													
Totals	Seahawks	2/2	2/3	2/5	0/0	0/0	2/4	1/3	1/3	0/2	1/9	11 / 31	35%	
	Opponents	0/2	3/3	0/0	3/3	1/1	0/3	0/4	0/1	0/1	4 / 10	11 / 28	39%	

Passer Ratings

Date	Teams	Attempts	Completions	Pct.	Yards	TD	INT	Rating
9/10	Seattle	27	14	52%	158	0	0	69.7
at	Green Bay	42	28	67%	311	1	1	86.5
9/17	Seattle	39	23	59%	198	1	0	80.9
Sar	n Francisco	27	15	56%	99	0	1	48.2
9/24	Seattle							
at	Tennessee							
10/1	Seattle							
Ir	ndianapolis							
10/8	Seattle							
at	t L.A. Rams							
10/22	Seattle							
at l	N.Y. Giants							
10/29	Seattle							
	Houston							
11/5	Seattle							
W	/ashington							
11/9	Seattle							
,	at Arizona							
11/20	Seattle							
,	Atlanta							
11/26	Seattle							
	n Francisco							
12/3	Seattle							
	hiladelphia							
12/10	Seattle							
	acksonville							
12/17	Seattle							
	L.A. Rams							
12/24	Seattle							
	at Dallas							
12/31	Seattle							
	Arizona							
Totals	Seahawks	66	37	56%	356	1	0	76.3
	Opponents	69	43	62%	410	1	2	71.5

Superlatives

Overall	1-1	When Leading at Halftime	0-1
Home	1-0	When Trailing at Halftime	0-0
Road	0-1	When Leading After 3 Quarters	0-0
		When Trailing After 3 Quarters	0-1
By Month		When Tied After 3 Quarters	1-0
September	1-1		
October	0-0	When Scoring	
November	0-0	First	1-1
December	0-0	Less than 20	1-1
January	0-0	20+	0-0
Turf		When Outrushing Opponents	0-1
Artificial	1-0		
Natural	0-1	When + in Time of Possession	1-0
		When - in Time of Possession	0-1
Indoors	0-0	When = in Time of Possession	0-0
Vs. AFC	0-0	When + in Takeaway/Giveaway	1-0
North	0-0	When - in Takeaway/Giveaway	0-0
West	0-0	When = in Takeaway/Giveaway	0-1
East	0-0		
South	0-0	With a 100-Yard Rusher	0-0
		With a 100-Yard Receiver	0-0
Vs. NFC	1-1	With a 300-Yard Passer	0-0
North	0-1		
West	1-0	Versus a 100-Yard Rusher	1-0
East	0-0	Versus a 100-Yard Receiver	0-0
South	0-0	Versus a 300-Yard Passer	0-1

Weekly Team Rankings

NFL NFC

	OFFENSE				DEFENSE			OFFENSE				DEFENSE			
Week	Total	Rush	Pass	Total	Rush	Pass	Week	Total	Rush	Pass	Total	Rush	Pass		
1	25T	14	27	23	16	25	1	14	5	15	12	10	12		
2	26	13	29	15	23	10	2	14	3	15	8	12	5		
3							3								
4							4								
5							5								
6							6								
7							7								
8							8								
9							9								
10							10								
11							11								
12							12								
13							13								
14							14								
15							15								
16							16								
17							17								

T = Tied for position

Italics = Bye week

Individual Highs

	SCORING				
POINTS	(non kicker)		YARDS		
Seahawks:	6 P. Richardson vs. San Francisco	9/17	Seahawks:	64 T. Lockett vs. San Francisco	9/17
Opponents:	6 T. Montgomery & J. Nelson at GB	9/10	Opponents:	85 R. Cobb at Green Bay	9/10
LONGEST TD Seahawks:	9 P. Richardson vs. San Francisco	9/17	LONGEST, NO TD Seahawks:	24 D. Paldwin at Groon Pay	0/10
Opponents:	32 J. Nelson at Green Bay	9/17	Opponents:	34 D. Baldwin at Green Bay 29 R. Cobb at Green Bay	9/10 9/10
Орронента.	32 J. Nelson at Green bay	3/10	TOUCHDOWNS	25 K. Cobb at Green bay	3/10
	RUSHING		Seahawks:	1 P. Richardson vs. San Francisco	9/17
ATTEMPTS			Opponents:	1 J. Nelson at Green Bay	9/10
Seahawks:	20 C. Carson vs. San Fransciso	9/17	LONGEST TD		
Opponents:	19 T. Montgomery at Green Bay	9/10	Seahawks:	9 P. Richardson vs. San Francisco	9/17
YARDS			Opponents:	32 J. Nelson at Green Bay	9/10
Seahawks:	93 C. Carson vs. San Francisco	9/17		INTERCEPTIONS	
Opponents: LONGEST, NO TD	124 C. Hyde vs. San Francisco	9/17	INTERCEPTIONS	INTERCEPTIONS	
Seahawks:	16 C. Carson vs. San Fransciso	9/17	Seahawks:	1 2 Times (Last: B. Wagner vs. SF)	9/17
Opponents:	61 C. Hyde vs. San Francisco	9/17	Opponents:	None	3/1/
TOUCHDOWNS	, , , , , , , , , , , , , , , , , , , ,	-,	YARDS		
Seahawks:	None		Seahawks:	24 N. Jones at Green Bay	9/10
Opponents:	1 T. Montgomery at Green Bay	9/10	Opponents:	None	
LONGEST TD			LONGEST		
Seahawks:	None	- /	Seahawks:	24 N. Jones at Green Bay	9/10
Opponents:	6 T. Montgomery at Green Bay	9/10	Opponents:	None	
	PASSING		TOUCHDOWNS Seahawks:	None	
ATTEMPTS	1 A331144		Opponents:	None	
Seahawks:	39 R. Wilson vs. San Francisco	9/17	Фронения	Home	
Opponents:	42 A. Rodgers at Green Bay	9/10		PUNT RETURNS	
COMPLETIONS			RETURNS		
Seahawks:	23 R. Wilson vs. San Francisco	9/17	Seahawks:	3 T. Lockett vs. San Francisco	9/17
		,			
Opponents:	28 A. Rodgers at Green Bay	9/10	Opponents:	3 T. Taylor vs. San Francisco	9/17
Opponents: YARDS	28 A. Rodgers at Green Bay	9/10	Opponents: FAIR CATCHES	3 T. Taylor vs. San Francisco	9/17
Opponents: YARDS Seahawks:	28 A. Rodgers at Green Bay 198 R. Wilson vs. San Francisco	9/10 9/17	Opponents: FAIR CATCHES Seahawks:	3 T. Taylor vs. San Francisco 4 T. Lockett at Green Bay	9/17 9/10
Opponents: YARDS Seahawks: Opponents:	28 A. Rodgers at Green Bay	9/10	Opponents: FAIR CATCHES Seahawks: Opponents:	3 T. Taylor vs. San Francisco	9/17
Opponents: YARDS Seahawks:	28 A. Rodgers at Green Bay 198 R. Wilson vs. San Francisco 311 A. Rodgers at Green Bay	9/10 9/17 9/10	Opponents: FAIR CATCHES Seahawks:	3 T. Taylor vs. San Francisco 4 T. Lockett at Green Bay	9/17 9/10 9/17
Opponents: YARDS Seahawks: Opponents: COMPLETION PCT.	28 A. Rodgers at Green Bay 198 R. Wilson vs. San Francisco	9/10 9/17	Opponents: FAIR CATCHES Seahawks: Opponents: YARDS	3 T. Taylor vs. San Francisco4 T. Lockett at Green Bay2 T. Taylor vs. San Francisco	9/17 9/10
Opponents: YARDS Seahawks: Opponents: COMPLETION PCT. Seahawks:	28 A. Rodgers at Green Bay 198 R. Wilson vs. San Francisco 311 A. Rodgers at Green Bay 59.0 R. Wilson vs. San Francisco	9/10 9/17 9/10 9/17	Opponents: FAIR CATCHES Seahawks: Opponents: YARDS Seahawks:	3 T. Taylor vs. San Francisco4 T. Lockett at Green Bay2 T. Taylor vs. San Francisco7 T. Lockett at Green Bay	9/17 9/10 9/17 9/10
Opponents: YARDS Seahawks: Opponents: COMPLETION PCT. Seahawks: Opponents:	28 A. Rodgers at Green Bay 198 R. Wilson vs. San Francisco 311 A. Rodgers at Green Bay 59.0 R. Wilson vs. San Francisco 66.7 A. Rodgers at Green Bay 34 R. Wilson at Green Bay	9/10 9/17 9/10 9/17 9/10 9/10	Opponents: FAIR CATCHES Seahawks: Opponents: YARDS Seahawks: Opponents: LONGEST Seahawks:	3 T. Taylor vs. San Francisco 4 T. Lockett at Green Bay 2 T. Taylor vs. San Francisco 7 T. Lockett at Green Bay 40 T. Taylor vs. San Francisco 7 T. Lockett at Green Bay	9/17 9/10 9/17 9/10 9/17
Opponents: YARDS Seahawks: Opponents: COMPLETION PCT. Seahawks: Opponents: LONGEST, NO TD Seahawks: Opponents:	28 A. Rodgers at Green Bay 198 R. Wilson vs. San Francisco 311 A. Rodgers at Green Bay 59.0 R. Wilson vs. San Francisco 66.7 A. Rodgers at Green Bay	9/10 9/17 9/10 9/17 9/10	Opponents: FAIR CATCHES Seahawks: Opponents: YARDS Seahawks: Opponents: LONGEST Seahawks: Opponents:	3 T. Taylor vs. San Francisco 4 T. Lockett at Green Bay 2 T. Taylor vs. San Francisco 7 T. Lockett at Green Bay 40 T. Taylor vs. San Francisco	9/17 9/10 9/17 9/10 9/17
Opponents: YARDS Seahawks: Opponents: COMPLETION PCT. Seahawks: Opponents: LONGEST, NO TD Seahawks: Opponents: PASSER RATING	28 A. Rodgers at Green Bay 198 R. Wilson vs. San Francisco 311 A. Rodgers at Green Bay 59.0 R. Wilson vs. San Francisco 66.7 A. Rodgers at Green Bay 34 R. Wilson at Green Bay 32 A. Rodgers at Green Bay	9/10 9/17 9/10 9/17 9/10 9/10 9/10	Opponents: FAIR CATCHES Seahawks: Opponents: YARDS Seahawks: Opponents: LONGEST Seahawks: Opponents: TOUCHDOWNS	3 T. Taylor vs. San Francisco 4 T. Lockett at Green Bay 2 T. Taylor vs. San Francisco 7 T. Lockett at Green Bay 40 T. Taylor vs. San Francisco 7 T. Lockett at Green Bay 21 T. Taylor vs. San Francisco	9/17 9/10 9/17 9/10 9/17
Opponents: YARDS Seahawks: Opponents: COMPLETION PCT. Seahawks: Opponents: LONGEST, NO TD Seahawks: Opponents: PASSER RATING Seahawks:	28 A. Rodgers at Green Bay 198 R. Wilson vs. San Francisco 311 A. Rodgers at Green Bay 59.0 R. Wilson vs. San Francisco 66.7 A. Rodgers at Green Bay 34 R. Wilson at Green Bay 32 A. Rodgers at Green Bay 80.9 R. Wilson vs. San Francisco	9/10 9/17 9/10 9/17 9/10 9/10 9/10 9/17	Opponents: FAIR CATCHES Seahawks: Opponents: YARDS Seahawks: Opponents: LONGEST Seahawks: Opponents: TOUCHDOWNS Seahawks:	3 T. Taylor vs. San Francisco 4 T. Lockett at Green Bay 2 T. Taylor vs. San Francisco 7 T. Lockett at Green Bay 40 T. Taylor vs. San Francisco 7 T. Lockett at Green Bay 21 T. Taylor vs. San Francisco None	9/17 9/10 9/17 9/10 9/17
Opponents: YARDS Seahawks: Opponents: COMPLETION PCT. Seahawks: Opponents: LONGEST, NO TD Seahawks: Opponents: PASSER RATING Seahawks: Opponents:	28 A. Rodgers at Green Bay 198 R. Wilson vs. San Francisco 311 A. Rodgers at Green Bay 59.0 R. Wilson vs. San Francisco 66.7 A. Rodgers at Green Bay 34 R. Wilson at Green Bay 32 A. Rodgers at Green Bay	9/10 9/17 9/10 9/17 9/10 9/10 9/10	Opponents: FAIR CATCHES Seahawks: Opponents: YARDS Seahawks: Opponents: LONGEST Seahawks: Opponents: TOUCHDOWNS	3 T. Taylor vs. San Francisco 4 T. Lockett at Green Bay 2 T. Taylor vs. San Francisco 7 T. Lockett at Green Bay 40 T. Taylor vs. San Francisco 7 T. Lockett at Green Bay 21 T. Taylor vs. San Francisco	9/17 9/10 9/17 9/10 9/17
Opponents: YARDS Seahawks: Opponents: COMPLETION PCT. Seahawks: Opponents: LONGEST, NO TD Seahawks: Opponents: PASSER RATING Seahawks:	28 A. Rodgers at Green Bay 198 R. Wilson vs. San Francisco 311 A. Rodgers at Green Bay 59.0 R. Wilson vs. San Francisco 66.7 A. Rodgers at Green Bay 34 R. Wilson at Green Bay 32 A. Rodgers at Green Bay 80.9 R. Wilson vs. San Francisco	9/10 9/17 9/10 9/17 9/10 9/10 9/10 9/17	Opponents: FAIR CATCHES Seahawks: Opponents: YARDS Seahawks: Opponents: LONGEST Seahawks: Opponents: TOUCHDOWNS Seahawks:	3 T. Taylor vs. San Francisco 4 T. Lockett at Green Bay 2 T. Taylor vs. San Francisco 7 T. Lockett at Green Bay 40 T. Taylor vs. San Francisco 7 T. Lockett at Green Bay 21 T. Taylor vs. San Francisco None None	9/17 9/10 9/17 9/10 9/17
Opponents: YARDS Seahawks: Opponents: COMPLETION PCT. Seahawks: Opponents: LONGEST, NO TD Seahawks: Opponents: PASSER RATING Seahawks: Opponents: TOUCHDOWNS	28 A. Rodgers at Green Bay 198 R. Wilson vs. San Francisco 311 A. Rodgers at Green Bay 59.0 R. Wilson vs. San Francisco 66.7 A. Rodgers at Green Bay 34 R. Wilson at Green Bay 32 A. Rodgers at Green Bay 80.9 R. Wilson vs. San Francisco 86.5 A. Rodgers at Green Bay	9/10 9/17 9/10 9/17 9/10 9/10 9/17 9/10 9/17	Opponents: FAIR CATCHES Seahawks: Opponents: YARDS Seahawks: Opponents: LONGEST Seahawks: Opponents: TOUCHDOWNS Seahawks:	3 T. Taylor vs. San Francisco 4 T. Lockett at Green Bay 2 T. Taylor vs. San Francisco 7 T. Lockett at Green Bay 40 T. Taylor vs. San Francisco 7 T. Lockett at Green Bay 21 T. Taylor vs. San Francisco None	9/17 9/10 9/17 9/10 9/17
Opponents: YARDS Seahawks: Opponents: COMPLETION PCT. Seahawks: Opponents: LONGEST, NO TD Seahawks: Opponents: PASSER RATING Seahawks: Opponents: TOUCHDOWNS Seahawks:	28 A. Rodgers at Green Bay 198 R. Wilson vs. San Francisco 311 A. Rodgers at Green Bay 59.0 R. Wilson vs. San Francisco 66.7 A. Rodgers at Green Bay 34 R. Wilson at Green Bay 32 A. Rodgers at Green Bay 80.9 R. Wilson vs. San Francisco 86.5 A. Rodgers at Green Bay 1 R. Wilson vs. San Francisco	9/10 9/17 9/10 9/17 9/10 9/10 9/17 9/10 9/17	Opponents: FAIR CATCHES Seahawks: Opponents: YARDS Seahawks: Opponents: LONGEST Seahawks: Opponents: TOUCHDOWNS Seahawks: Opponents:	3 T. Taylor vs. San Francisco 4 T. Lockett at Green Bay 2 T. Taylor vs. San Francisco 7 T. Lockett at Green Bay 40 T. Taylor vs. San Francisco 7 T. Lockett at Green Bay 21 T. Taylor vs. San Francisco None None	9/17 9/10 9/17 9/10 9/17
Opponents: YARDS Seahawks: Opponents: COMPLETION PCT. Seahawks: Opponents: LONGEST, NO TD Seahawks: Opponents: PASSER RATING Seahawks: Opponents: TOUCHDOWNS Seahawks: Opponents:	28 A. Rodgers at Green Bay 198 R. Wilson vs. San Francisco 311 A. Rodgers at Green Bay 59.0 R. Wilson vs. San Francisco 66.7 A. Rodgers at Green Bay 34 R. Wilson at Green Bay 32 A. Rodgers at Green Bay 80.9 R. Wilson vs. San Francisco 86.5 A. Rodgers at Green Bay 1 R. Wilson vs. San Francisco 1 A. Rodgers at Green Bay 9 R. Wilson vs. San Francisco	9/10 9/17 9/10 9/17 9/10 9/10 9/17 9/10 9/17	Opponents: FAIR CATCHES Seahawks: Opponents: YARDS Seahawks: Opponents: LONGEST Seahawks: Opponents: TOUCHDOWNS Seahawks: Opponents:	3 T. Taylor vs. San Francisco 4 T. Lockett at Green Bay 2 T. Taylor vs. San Francisco 7 T. Lockett at Green Bay 40 T. Taylor vs. San Francisco 7 T. Lockett at Green Bay 21 T. Taylor vs. San Francisco None None KICKOFF RETURNS	9/17 9/10 9/17 9/10 9/17 9/10 9/17
Opponents: YARDS Seahawks: Opponents: COMPLETION PCT. Seahawks: Opponents: LONGEST, NO TD Seahawks: Opponents: PASSER RATING Seahawks: Opponents: TOUCHDOWNS Seahawks: Opponents: LONGEST TD Seahawks: Opponents:	28 A. Rodgers at Green Bay 198 R. Wilson vs. San Francisco 311 A. Rodgers at Green Bay 59.0 R. Wilson vs. San Francisco 66.7 A. Rodgers at Green Bay 34 R. Wilson at Green Bay 32 A. Rodgers at Green Bay 80.9 R. Wilson vs. San Francisco 86.5 A. Rodgers at Green Bay 1 R. Wilson vs. San Francisco 1 A. Rodgers at Green Bay	9/10 9/17 9/10 9/17 9/10 9/10 9/17 9/10 9/17 9/10	Opponents: FAIR CATCHES Seahawks: Opponents: YARDS Seahawks: Opponents: LONGEST Seahawks: Opponents: TOUCHDOWNS Seahawks: Opponents: RETURNS Seahawks: Opponents: YARDS	3 T. Taylor vs. San Francisco 4 T. Lockett at Green Bay 2 T. Taylor vs. San Francisco 7 T. Lockett at Green Bay 40 T. Taylor vs. San Francisco 7 T. Lockett at Green Bay 21 T. Taylor vs. San Francisco None None KICKOFF RETURNS 3 T. Lockett at Green Bay 3 V. Bolden vs. San Francisco	9/17 9/10 9/17 9/10 9/17 9/10 9/17 9/10 9/17
Opponents: YARDS Seahawks: Opponents: COMPLETION PCT. Seahawks: Opponents: LONGEST, NO TD Seahawks: Opponents: PASSER RATING Seahawks: Opponents: TOUCHDOWNS Seahawks: Opponents: LONGEST TD Seahawks: Opponents: LONGEST TD Seahawks: Opponents:	28 A. Rodgers at Green Bay 198 R. Wilson vs. San Francisco 311 A. Rodgers at Green Bay 59.0 R. Wilson vs. San Francisco 66.7 A. Rodgers at Green Bay 34 R. Wilson at Green Bay 32 A. Rodgers at Green Bay 80.9 R. Wilson vs. San Francisco 86.5 A. Rodgers at Green Bay 1 R. Wilson vs. San Francisco 1 A. Rodgers at Green Bay 9 R. Wilson vs. San Francisco 1 A. Rodgers at Green Bay 9 R. Wilson vs. San Francisco 32 A. Rodgers at Green Bay	9/10 9/17 9/10 9/17 9/10 9/10 9/17 9/10 9/17 9/10	Opponents: FAIR CATCHES Seahawks: Opponents: YARDS Seahawks: Opponents: LONGEST Seahawks: Opponents: TOUCHDOWNS Seahawks: Opponents: RETURNS Seahawks: Opponents: YARDS Seahawks:	3 T. Taylor vs. San Francisco 4 T. Lockett at Green Bay 2 T. Taylor vs. San Francisco 7 T. Lockett at Green Bay 40 T. Taylor vs. San Francisco 7 T. Lockett at Green Bay 21 T. Taylor vs. San Francisco None None KICKOFF RETURNS 3 T. Lockett at Green Bay 3 V. Bolden vs. San Francisco 91 T. Lockett at Green Bay	9/17 9/10 9/17 9/10 9/17 9/10 9/17 9/10 9/17
Opponents: YARDS Seahawks: Opponents: COMPLETION PCT. Seahawks: Opponents: LONGEST, NO TD Seahawks: Opponents: PASSER RATING Seahawks: Opponents: TOUCHDOWNS Seahawks: Opponents: LONGEST TD Seahawks: Opponents: INTERCEPTIONS Seahawks:	28 A. Rodgers at Green Bay 198 R. Wilson vs. San Francisco 311 A. Rodgers at Green Bay 59.0 R. Wilson vs. San Francisco 66.7 A. Rodgers at Green Bay 34 R. Wilson at Green Bay 32 A. Rodgers at Green Bay 80.9 R. Wilson vs. San Francisco 86.5 A. Rodgers at Green Bay 1 R. Wilson vs. San Francisco 1 A. Rodgers at Green Bay 9 R. Wilson vs. San Francisco 1 A. Rodgers at Green Bay 9 R. Wilson vs. San Francisco 32 A. Rodgers at Green Bay None	9/10 9/17 9/10 9/17 9/10 9/10 9/17 9/10 9/17 9/10	Opponents: FAIR CATCHES Seahawks: Opponents: YARDS Seahawks: Opponents: LONGEST Seahawks: Opponents: TOUCHDOWNS Seahawks: Opponents: RETURNS Seahawks: Opponents: YARDS Seahawks: Opponents:	3 T. Taylor vs. San Francisco 4 T. Lockett at Green Bay 2 T. Taylor vs. San Francisco 7 T. Lockett at Green Bay 40 T. Taylor vs. San Francisco 7 T. Lockett at Green Bay 21 T. Taylor vs. San Francisco None None KICKOFF RETURNS 3 T. Lockett at Green Bay 3 V. Bolden vs. San Francisco	9/17 9/10 9/17 9/10 9/17 9/10 9/17 9/10 9/17
Opponents: YARDS Seahawks: Opponents: COMPLETION PCT. Seahawks: Opponents: LONGEST, NO TD Seahawks: Opponents: PASSER RATING Seahawks: Opponents: TOUCHDOWNS Seahawks: Opponents: LONGEST TD Seahawks: Opponents: LONGEST TD Seahawks: Opponents:	28 A. Rodgers at Green Bay 198 R. Wilson vs. San Francisco 311 A. Rodgers at Green Bay 59.0 R. Wilson vs. San Francisco 66.7 A. Rodgers at Green Bay 34 R. Wilson at Green Bay 32 A. Rodgers at Green Bay 80.9 R. Wilson vs. San Francisco 86.5 A. Rodgers at Green Bay 1 R. Wilson vs. San Francisco 1 A. Rodgers at Green Bay 9 R. Wilson vs. San Francisco 1 A. Rodgers at Green Bay 9 R. Wilson vs. San Francisco 32 A. Rodgers at Green Bay	9/10 9/17 9/10 9/17 9/10 9/10 9/17 9/10 9/17 9/10	Opponents: FAIR CATCHES Seahawks: Opponents: YARDS Seahawks: Opponents: LONGEST Seahawks: Opponents: TOUCHDOWNS Seahawks: Opponents: RETURNS Seahawks: Opponents: YARDS Seahawks: Opponents: YARDS Seahawks: Opponents:	3 T. Taylor vs. San Francisco 4 T. Lockett at Green Bay 2 T. Taylor vs. San Francisco 7 T. Lockett at Green Bay 40 T. Taylor vs. San Francisco 7 T. Lockett at Green Bay 21 T. Taylor vs. San Francisco None None KICKOFF RETURNS 3 T. Lockett at Green Bay 3 V. Bolden vs. San Francisco 91 T. Lockett at Green Bay 71 V. Bolden vs. San Francisco	9/17 9/10 9/17 9/10 9/17 9/10 9/17 9/10 9/17
Opponents: YARDS Seahawks: Opponents: COMPLETION PCT. Seahawks: Opponents: LONGEST, NO TD Seahawks: Opponents: PASSER RATING Seahawks: Opponents: TOUCHDOWNS Seahawks: Opponents: LONGEST TD Seahawks: Opponents: INTERCEPTIONS Seahawks:	28 A. Rodgers at Green Bay 198 R. Wilson vs. San Francisco 311 A. Rodgers at Green Bay 59.0 R. Wilson vs. San Francisco 66.7 A. Rodgers at Green Bay 34 R. Wilson at Green Bay 32 A. Rodgers at Green Bay 80.9 R. Wilson vs. San Francisco 86.5 A. Rodgers at Green Bay 1 R. Wilson vs. San Francisco 1 A. Rodgers at Green Bay 9 R. Wilson vs. San Francisco 1 A. Rodgers at Green Bay None 1 2 Times (Last: B. Hoyer vs. SF)	9/10 9/17 9/10 9/17 9/10 9/10 9/17 9/10 9/17 9/10	Opponents: FAIR CATCHES Seahawks: Opponents: YARDS Seahawks: Opponents: LONGEST Seahawks: Opponents: TOUCHDOWNS Seahawks: Opponents: RETURNS Seahawks: Opponents: YARDS Seahawks: Opponents: YARDS Seahawks: Opponents:	3 T. Taylor vs. San Francisco 4 T. Lockett at Green Bay 2 T. Taylor vs. San Francisco 7 T. Lockett at Green Bay 40 T. Taylor vs. San Francisco 7 T. Lockett at Green Bay 21 T. Taylor vs. San Francisco None None KICKOFF RETURNS 3 T. Lockett at Green Bay 3 V. Bolden vs. San Francisco 91 T. Lockett at Green Bay	9/17 9/10 9/17 9/10 9/17 9/10 9/17 9/10 9/17 9/10
Opponents: YARDS Seahawks: Opponents: COMPLETION PCT. Seahawks: Opponents: LONGEST, NO TD Seahawks: Opponents: PASSER RATING Seahawks: Opponents: TOUCHDOWNS Seahawks: Opponents: LONGEST TD Seahawks: Opponents: INTERCEPTIONS Seahawks:	28 A. Rodgers at Green Bay 198 R. Wilson vs. San Francisco 311 A. Rodgers at Green Bay 59.0 R. Wilson vs. San Francisco 66.7 A. Rodgers at Green Bay 34 R. Wilson at Green Bay 32 A. Rodgers at Green Bay 80.9 R. Wilson vs. San Francisco 86.5 A. Rodgers at Green Bay 1 R. Wilson vs. San Francisco 1 A. Rodgers at Green Bay 9 R. Wilson vs. San Francisco 1 A. Rodgers at Green Bay 9 R. Wilson vs. San Francisco 32 A. Rodgers at Green Bay None	9/10 9/17 9/10 9/17 9/10 9/10 9/17 9/10 9/17 9/10	Opponents: FAIR CATCHES Seahawks: Opponents: YARDS Seahawks: Opponents: LONGEST Seahawks: Opponents: TOUCHDOWNS Seahawks: Opponents: RETURNS Seahawks: Opponents: YARDS Seahawks: Opponents: YARDS Seahawks: Opponents:	3 T. Taylor vs. San Francisco 4 T. Lockett at Green Bay 2 T. Taylor vs. San Francisco 7 T. Lockett at Green Bay 40 T. Taylor vs. San Francisco 7 T. Lockett at Green Bay 21 T. Taylor vs. San Francisco None None KICKOFF RETURNS 3 T. Lockett at Green Bay 3 V. Bolden vs. San Francisco 91 T. Lockett at Green Bay 71 V. Bolden vs. San Francisco 43 T. Lockett at Green Bay	9/17 9/10 9/17 9/10 9/17 9/10 9/17 9/10 9/17
Opponents: YARDS Seahawks: Opponents: COMPLETION PCT. Seahawks: Opponents: LONGEST, NO TD Seahawks: Opponents: PASSER RATING Seahawks: Opponents: TOUCHDOWNS Seahawks: Opponents: LONGEST TD Seahawks: Opponents: INTERCEPTIONS Seahawks: Opponents:	28 A. Rodgers at Green Bay 198 R. Wilson vs. San Francisco 311 A. Rodgers at Green Bay 59.0 R. Wilson vs. San Francisco 66.7 A. Rodgers at Green Bay 34 R. Wilson at Green Bay 32 A. Rodgers at Green Bay 80.9 R. Wilson vs. San Francisco 86.5 A. Rodgers at Green Bay 1 R. Wilson vs. San Francisco 1 A. Rodgers at Green Bay 9 R. Wilson vs. San Francisco 1 A. Rodgers at Green Bay None 1 2 Times (Last: B. Hoyer vs. SF)	9/10 9/17 9/10 9/17 9/10 9/10 9/17 9/10 9/17 9/10	Opponents: FAIR CATCHES Seahawks: Opponents: YARDS Seahawks: Opponents: LONGEST Seahawks: Opponents: TOUCHDOWNS Seahawks: Opponents: VARDS Seahawks: Opponents: YARDS Seahawks: Opponents: YARDS Seahawks: Opponents: COPPONENTS: Seahawks: Opponents: COPPONENTS: COPPONENTS: COPPONENTS:	3 T. Taylor vs. San Francisco 4 T. Lockett at Green Bay 2 T. Taylor vs. San Francisco 7 T. Lockett at Green Bay 40 T. Taylor vs. San Francisco 7 T. Lockett at Green Bay 21 T. Taylor vs. San Francisco None None KICKOFF RETURNS 3 T. Lockett at Green Bay 3 V. Bolden vs. San Francisco 91 T. Lockett at Green Bay 71 V. Bolden vs. San Francisco 43 T. Lockett at Green Bay	9/17 9/10 9/17 9/10 9/17 9/10 9/17 9/10 9/17 9/10
Opponents: YARDS Seahawks: Opponents: COMPLETION PCT. Seahawks: Opponents: LONGEST, NO TD Seahawks: Opponents: PASSER RATING Seahawks: Opponents: TOUCHDOWNS Seahawks: Opponents: LONGEST TD Seahawks: Opponents: INTERCEPTIONS Seahawks: Opponents:	28 A. Rodgers at Green Bay 198 R. Wilson vs. San Francisco 311 A. Rodgers at Green Bay 59.0 R. Wilson vs. San Francisco 66.7 A. Rodgers at Green Bay 34 R. Wilson at Green Bay 32 A. Rodgers at Green Bay 80.9 R. Wilson vs. San Francisco 86.5 A. Rodgers at Green Bay 1 R. Wilson vs. San Francisco 1 A. Rodgers at Green Bay 9 R. Wilson vs. San Francisco 1 A. Rodgers at Green Bay None 1 2 Times (Last: B. Hoyer vs. SF)	9/10 9/17 9/10 9/17 9/10 9/10 9/17 9/10 9/17 9/10 9/17	Opponents: FAIR CATCHES Seahawks: Opponents: YARDS Seahawks: Opponents: LONGEST Seahawks: Opponents: TOUCHDOWNS Seahawks: Opponents: RETURNS Seahawks: Opponents: YARDS Seahawks: Opponents: YARDS Seahawks: Opponents: TOUCHDOWNS	3 T. Taylor vs. San Francisco 4 T. Lockett at Green Bay 2 T. Taylor vs. San Francisco 7 T. Lockett at Green Bay 40 T. Taylor vs. San Francisco 7 T. Lockett at Green Bay 21 T. Taylor vs. San Francisco None None KICKOFF RETURNS 3 T. Lockett at Green Bay 3 V. Bolden vs. San Francisco 91 T. Lockett at Green Bay 71 V. Bolden vs. San Francisco 43 T. Lockett at Green Bay 34 V. Bolden vs. San Francisco	9/17 9/10 9/17 9/10 9/17 9/10 9/17 9/10 9/17 9/10

Top Performances

		Seatt	tle:						C)ppor	nent	s:			
100 Yards Rus	hing							100 Yards Ru	shing						
Player	Game	Date	Att.	Yds	Avg.	LG	TD	Player	Game	Date	Att.	Yds	Avg.	LG	TD
								Carlos Hyde	vs. SF	9/17	15	124	8.3	61	0
300 Yards Pass	sing							300 Yards Pa	ssing						
Player	Game	Date	Att.	Comp.	Yds.	TD	Int	Player	Game	Date	Att.	Comp.	Yds.	TD	Int
								Aaron Rodgers	at GB	9/10	42	28	311	1	1
100 Yards Rec	eiving							100 Yards Re	ceiving						
Player	Game	Date		No.	Yds.	LG	TD	Player	Game	Date		No.	Yds.	LG	TD
Multi-Sack Ga	mes							Multi-Sack G	ames						
Player	Game	Date				No.		Player	Game	Date				No.	
Michael Bennett	at GB	9/10				1.5		Mike Daniels	at GB	9/10				1.5	
								Nick Perry	at GB	9/10				1.5	

Offensive Starters

K Walsh Walsh

Date	Game	WR	LT	LG	С	RG	RT	TE	WR	QB	RB	FB
9/10	at Green Bay	Baldwin	Odhiambo	Joeckel	Britt	Glowinski	Ifedi	Graham	Richardson	Wilson	Carson	Madden
9/17	San Francisco	Baldwin	Odhiambo	Joeckel	Britt	Glowinski	Ifedi	Lockett (WR)	Richardson	Wilson	Rawls	Madden
9/24	at Tennessee											
10/1	Indianapolis											
10/8	at L.A. Rams											
10/22	at N.Y. Giants											
10/29	Houston											
11/5	Washington											
11/9	at Arizona											
11/20	Atlanta											
11/26	at San Francisco											
12/3	Philadelphia											
12/10	at Jacksonville											
12/17	L.A. Rams											
12/24	at Dallas											
12/31	Arizona											

Defensive Starters

Date 9/10	Game at Green Bay	LDE Bennett	LDT Reed	RDT Richardson	RDE Avril	OLB Garvin	MLB Wagner	OLB Wright	LCB Sherman	RCB Lane	SS Chancellor	FS Thomas	P Ryan
9/17	San Francisco	Bennett	Reed	Richardson	Avril	Wilhoite	Wagner	Wright	Sherman	Lane	Chancellor	Thomas	Ryan
9/24	at Tennessee												
10/1	Indianapolis												
10/8	at L.A. Rams												
10/22	at N.Y. Giants												
10/29	Houston												
11/5	Washington												
11/9	at Arizona												
11/20	Atlanta												
11/26	at San Francisco												
12/3	Philadelphia												
12/10	at Jacksonville												
12/17	L.A. Rams												
12/24	at Dallas												
12/31	Arizona												

Miscellaneous Statistics

		Orives				Drive	es Ended B	y				POINTS	POINTS	•	DRIVE
QB	S	tarted	TD	FG	FGA	Punt	Down	Trn	Saf	Gm	HIf	Yld	Drive		Eff
R. Wilson		22	1	5	5	13	0	1	0	1	1	21	1.0		0.273
SEATTLE		22	1	5	5	13	0	1	0	1	1	21	1.0		0.27
OPPONENTS		21	2	4	4	12	1	2	0	1	0	26	1.2		0.286
YARDS GAINED	BY DO	WN													
		1st Dow	n	l.	2nd Down	,	i.	3rd Down		I	4th Down	1		Season	
TEAM	Att	Yds	Avg	Att	Yds	Avg	Att	Yds	Avg	Att	Yds	Avg	Att	Yds	Av
SEATTLE	54	264	4.9	41	173	4.2	31	91	2.9	1	9	9.0	127	537	4.
OPPONENTS	53	217	4.1	41	215	5.2	28	186	6.6	0	0	0.0	122	618	5.
FIRST DOWN T	ENDEN	CIES													
		Rushing	1	I	Passing		I	Overall				Tin	nes Gained		
TEAM	Plays	Yds	Avg	Plays	Yds	Avg	Plays	Yds	Avg		1	0+ 5	5+ 0	Ne	3
SEATTLE	30	106	3.5	24	158	6.6	54	264	4.9		2	22 2	3 37	18	
OPPONENTS	23	73	3.2	30	144	4.8	53	217	4.1		2	24 2	26 31	13	
THIRD DOWN	EFFICIEI	VCY													
						3rd	Down Site	uation							
TEAM		1	2	3	4	5	6	7	8	9	10+	TC	TAL	ı	PCT
SEATTLE		2/2	2/3	2/5	0/0	0/0	2 / 4	1/3	1/3	0/2	1/9	11,	/ 31	35	5.5%
OPPONENTS		0/2	3/3	0/0	3/3	1/1	0/3	0/4	0/1	0/1	4 / 10	11 ,	/ 28	39	9.3%
INSIDE THE 20															
		NO		TD	FG	FGA		Int	Fmb	Down		Game	Half		oints
SEATTLE		5		1	4	4		0	0	0		0	0		18
OPPONENTS		4		1	3	3		0	0	0		0	0		16
GOAL-TO-GO															
		NO		TD	FG	FGA		Int	Fmb	Down		Game	Half	Po	oints
SEATTLE		3		0	3	3		0	0	0		0	0		9
OPPONENTS		1		1	0	0		0	0	0		0	0		7
TAKEAWAYS /		VAYS													
TAI/F ******	NO	Resulti	ng in	TD	FG	FGA	Saf	Int	Fmb	Punt	Down	Gm	Half	Po	oints
TAKEAWAYS	2			0	2	2	0	0	0	0	0	0	0		6
	NO	Resulti	ng in	TD	FG	FGA	Saf	Int	Fmb	Punt	Down	Gm	Half		oints
GIVEAWAYS	1			1	0	0	0	0	0	0	0	0	0		7
KICKOFF ANAL															
		otal		turn		hback	Sq			side	Out-of-E		FC		pp Sta
B. Walsh		7	;	3		4	()		0	0		0	2	5.4
TOTAL		7	;	3		4	()		0	0		0	2	5.4

Takeaways/Giveaways

r		Takeaways Giveav				
Date	Opponent	Fumbles	Interceptions	Fumbles	Interceptions	+/-
9/10	at Green Bay	0	1	1	0	0
9/17	San Francisco	0	1	0	0	1
9/24	at Tennessee					
10/1	Indianapolis					
10/8	at L.A. Rams					
10/22	at N.Y. Giants					
10/29	Houston					
11/5	Washington					
11/9	at Arizona					
11/20	Atlanta					
11/26	at San Francisco					
12/3	Philadelphia					
12/10	at Jacksonville					
12/17	L.A. Rams					
12/24	at Dallas					
12/31	Arizona					
	Totals	0	2	1	0	1

Longest Plays

Passes 20+ Yards (τορ 5 in bold)		TOP 5	Runs 10+ Yards (Top 5	in bold)
9/10 at Green Bay		Passes	9/10 at Green Bay	
Russell Wilson to Doug Baldwin	34	34	Chris Carson	30
Russell Wilson to Paul Richardson	28	28	Russell Wilson	29
		22	Russell Wilson	11
9/17 vs. San Francisco				
Russell Wilson to Tyler Lockett	22		9/17 vs. San Francisco	
			Chris Carson	16
			Chris Carson	14
			Chris Carson	12
		Runs	Russell Wilson	11
		30		
		29		
		16		
		14		
		12		

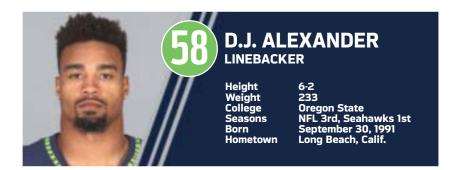


ABOUSHI'S 2017 SEASON

at GB (9/10): Saw limited action on special teams. SF (9/17): Inactive.

ABOUSHI'S NFL RECORD

Year	Team	_	GP/GS	Postseason
2013	N.Y. Jets	_	0/0	
2014	N.Y. Jets	_	15/10	
2015	N.Y Jets	_	0/0	
	Houston	_	7/5	0/0
2016	Houston	_	4/3	2/0
2017	Seattle	_	1/0	
NFL T	OTALS	_	27/18	2/0



ALEXANDER'S 2017 SEASON

at GB (9/10): Saw action on special teams and had one tackle. SF (9/17): Saw action on special teams.

ALEXANDER'S 2017 GAME-BY-GAME

Game	G/S	Т	S	Α	QB	Yds.	QH	Int.	Yds.	PD	FF	FR	Yds.
Games 1-2	2/0	Sp	ecial	Tear	ns Or	nly							
Totals	2/0	0	0	0	0.0	0.0	0	0	0	0	0	0	0

Special Teams Tackles: 1

ALEXANDER'S NFL RECORD															
		Т	ackl	es	Sa	cks		Interd	eptio	ns					
Club	G/S	Tkl	So	Ast	QB	Yds	No	Yds	Avg	LG	TD	PD	FF	FR Y	/ds
2015 K.C.	16/0	2	- 1	1	0.0	0.0	0	0	0.0	0	0	0	0	0	0
2016 K.C.	16/1	5	5	0	0.0	0.0	0	0	0.0	0	0	0	- 1	0	0
2017 Seattle	2/0	0	0	0	0.0	0.0	0	0	0.0	0	0	0	0	0	0
NFL TOTALS	34/1	7	6	1	0.0	0.0	0	0	0.0	0	0	0	1	0	0
POSTSEASON															
		Т	ackl	es	Sa	cks		Interd	eptio	ns					
Club	G/S	Tkl	So	Ast	QB	Yds	No	Yds	Avg	LG	TD	PD	FF	FR \	/ds
2015 K.C.	2/0	0	0	0	0.0	0.0	0	0	0.0	0	0	0	0	0	0
2016 K.C.	1/0	0	0	0	0.0	0.0	0	0	0.0	0	0	0	0	0	0
NFL TOTALS	3/0	0	0	0	0.0	0.0	0	0	0.0	0	0	0	0	0	0

ALEXANDER'S SINGLE-GAME HIGHS

Tackles: 4 vs. Tennessee (12/18/16) Sacks: None INT: None FF: 1 vs. Jacksonville (11/6/16) FR: None

ADDITIONAL STATS

Special Teams Tackles: 2015 (11), 2016 (12), 2017 (1); Career: (24). Postseason Special Teams Tackles: 2015 (1), 2016 (0); Career: (1).



AVRIL'S 2017 SEASON

at GB (9/10): Collected a sack and two QB hits.

AVRIL'S 2017 GAME-BY-GAME

Game	G/S	Т	S	Α	QB	Yds.	QH	Int.	Yds.	PD	FF	FR	Yds.
at GB (9/10)	1/1	1	1	0	1.0	6.0	2	0	0	0	0	0	0
SF (9/17)	1/1	0	0	0	0.0	0.0	0	0	0	0	0	0	0
Totals	2/2	1	1	0	1.0	6.0	2	0	0	0	0	0	0

AVRIL'S	NFL	RE	C	OR	D										
		Т	ackl	es	Sa	cks		Interd	eptio	ns					
Club	G/S	Tkl	So	Ast	QB	Yds	No	Yds	Avg	LG	TD	PD	FF	FR '	Yds
2008 Detroit	15/4	22	17	5	5.0	30.0	0	0	0.0	0	0	0	4	1	10
2009 Detroit	13/11	40	26	14	5.5	37.5	0	0	0.0	0	0	3	3	0	0
2010 Detroit	13/13	31	22	9	8.5	61.0	0	0	0.0	0	0	5	1	- 1	10
2011 Detroit	16/16	36	29	7	11.0	92.0	- 1	4	4.0	4t	1	4	6	3	24
2012 Detroit	16/16	34	27	7	9.5	67.0	0	0	0.0	0	0	1	2	0	0
2013 Seattle	15/2	20	14	6	8.0	43.5	0	0	0.0	0	0	4	5	1	0
2014 Seattle	16/16	23	16	7	5.0	28.5	0	0	0.0	0	0	1	1	1	0
2015 Seattle	16/16	47	31	16	9.0	64.0	0	0	0.0	0	0	7	2	0	0
2016 Seattle	16/16	39	20	19	11.5	83.5	0	0	0.0	0	0	3	5	0	0
2017 Seattle	2/2	1	1	0	1.0	6.0	0	0	0.0	0	0	0	0	0	0
NFL TOTALS 1	138/112	293	203	90	74.0	516.0	1	4	4.0	4t	1	28	29	7	44
					POS	TSEA	SOI	V							
		Т	ackl	es	Sa	cks		Interd	eptio	ns					
Club	G/S	Tkl	So	Ast	QB	Yds	No	Yds	Avg	LG	TD	PD	FF	FR	Yds
2011 Detroit	1/1	2	1	1	0.5	3.0	0	0	0.0	0	0	0	0	0	0
2013 Seattle	3/1	5	4	1	1.5	10.0	0	0	0.0	0	0	3	2	0	0
2014 Seattle	3/3	7	5	2	2.0	15.0	0	0	0.0	0	0	0	0	0	0
2015 Seattle	2/2	8	7	1	1.0	6.0	0	0	0.0	0	0	0	0	0	0
2016 Seattle	2/2	4	4	0	2.0	16.0	0	0	0.0	0	0	0	0	0	0
NFL TOTALS	11/9	26	21	5	7.0	50.0	0	0	0.0	0	0	3	2	0	0

AVRIL'S SINGLE-GAME HIGHS

Tackles: 8, vs. Minnesota (12/12/11) Sacks: 3.0, vs. Chicago (12/5/10) INT: 1, vs. San Diego (12/24/11) INT TD: 1, vs. San Diego (12/24/11) **FF:** 2, at Denver (10/30/11) **FR:** 1, 7 Times, Last at Carolina (10/26/14) **FR TD:** 1, at Denver (10/30/11)

ADDITIONAL STATS

Special Teams Tackles: 2008 (1), 2009 (1), 2010 (1); Career: (3).



BALDWIN'S 2017 SEASON

at GB (9/10): Led team with 63 yards and tied team high with four receptions. Had a key 34-yard reception with under 1:00 to play in the first half that helped set up the game's first score. SF (9/17): Tied for team lead with six receptions.

2017	Opponent	No	Yds	Avg	LG	TD
09/10	at Green Bay	4	63	15.8	34	0
09/17	San Francisco	6	44	7.3	18	0
TOTAL	S (2/2)	10	107	10.7	34	0

BA	BALDWIN'S NFL RECORD													
				Receiv	ing				F	Rushing	9			
	Club	G/S	No	Yds	Avg	LG	TD	Att	Yds	Avg	LG	TD		
2011	Seattle	16/1	51	788	15.5	55t	4	1	-2	-2.0	-2	0		
2012	Seattle	14/4	29	366	12.6	50	3	0	0	0.0	0	0		
2013	Seattle	16/9	50	778	15.6	52	5	2	6	3.0	0	0		
2014	Seattle	16/16	66	825	12.5	49	3	1	8	8.0	8	0		
2015	Seattle	16/16	78	1,069	13.7	80t	14	0	0	0.0	0	0		
2016	Seattle	16/15	94	1,128	12.0	59	7	3	2	0.7	4	0		
2017	Seattle	2/2	10	107	10.7	34	0	1	-3	-3.0	-3	0		
NFL T	OTALS	96/63	378	5,061	13.4	80t	36	8	11	1.4	8	0		
				P	OSTSE	EASO	N							
				Recei	ving					Rushing	g			
	Club	G/S	No	Yds	Avg	LG	TD	Att	Yds	Avg	LG	TD		
2012	Seattle	2/0	3	45	15.0	33	0	0	0	0.0	0	0		
2013	Seattle	3/2	13	202	15.5	51	1	0	0	0.0	0	0		
2014	Seattle	3/3	10	147	14.7	35	2	1	0	0.0	0	0		
2015	Seattle	2/2	13	124	9.5	22	1	0	0	0.0	0	0		
2016	Seattle	2/1	16	184	11.5	42	2	2	7	3.5	6	0		
NFL T	OTALS	12/8	55	702	12.8	51	6	2	6	3.0	6	0		

BALDWIN'S SINGLE-GAME HIGHS

Most Receptions: 8, 2 Times, Last vs. StL (12/27/15) Longest Reception: 80t, vs. Pittsburgh (11/29/15)

Most Receiving Yards: 145, vs. Pittsburgh (11/29/15) Most Touchdowns: 3, 2 Times, Last at Balt (12/13/15)

ADDITIONAL STATS

Special Teams: 2011: Blocked punt (1 vs. St. Louis 12/12/11); Kickoff returns (1 for 37 yards vs. St. Louis 12/12/11). 2012: Tackles 1. Kickoff returns (1 for 3 yards at Carolina 10/7/12). 2013: Kickoff returns (2 for 57 yards - long 37 - vs. Arizona 12/22/13). 2014: Kickoff returns (5 for 81 yards - 16.2 avg. - 24 long); Punt returns (6 for 42 yards - 7.0 avg. - 38 long); Blocked punt (1 vs. Dallas 10/12/14). Passing: 2016: 1-1 for 15 yards and a TD; Career: 1-1 for 15 yards and a TD.

Postseason Special Teams: 2014: Tackles 1. Kickoff returns (3 for 58 yards - 19.3 avg. - 28 long).

BALDWIN'S GAME-BY-GAME RECEIVING

11/13 Baltimore 1 50 50.0 50.0 11/4 Minnesota 1 6 6.0 1 11/20 at St. Louis 3 60 20.0 35 0 11/11 N.Y. Jets 3 42 14.0 1 11/27 Washington 5 60 12.0 24 0 11/25 at Miami 1 14 14.0 1. 12/1 Philadelphia 1 21 21.0 21 0 12/2 at Chicago 4 46 11.5 2 12/12 St. Louis 7 93 13.3 29t 1 12/9 Arizona 2 29 14.5 2 12/18 at Chicago 1 13 13.0 12/16 at Buffalo 1 8 8.0 12/24 San Francisco 2 17 8.5 13t 1 12/23 San Francisco 4 53 13.3 4 1/1 at Arizona 3 40 13.3 21 0 12/30 St. Louis 2 19 9.5 1	3 2
TOTALS (16/1) 51 788 15.5 55t 4 TOTALS (14/4) 29 366 12.6 5 1/6 at Washington 2 39 19.5 3	3 0
1/13 at Atlanta 1 6 6.0 PLAYOFF TOTALS (2/0) 3 45 15.0 3	6 0 3 0
2013 Opponent No Yds Avg LG TD 2014 Opponent No Yds Avg LG TD 2014 Opponent No Yds Avg LG 9/8 at Carolina 7 91 13.0 25 0 9/4 Green Bay 3 14 4.7 9/21 San Francisco 1 51 51.0 51 0 9/14 at San Diego 3 35 11.7 1 9/22 Jacksonville 1 35 35.0 35t 1 9/21 Denver 4 56 14.0 1 9/29 at Houston 3 39 13.0 24 0 10/6 at Washington 4 50 12.5 2 2 10/6 at Houston 3 39 13.0 24 0 10/6 at Washington 4 50 12.5 2 10/6 at Houston 3 39 13.0 24 0 <t< td=""><td>6 0 6 0 6 0 7 0 9 1 1 8 0 9 0 4 0 5 1 5 0 9 0 8 0 9 0 9 1 1 5 0 9 0 9 0 9 1 9 0 9 0 9 0 9 0 9 0 9 0 9 0 9 0 9 0 9 0</td></t<>	6 0 6 0 6 0 7 0 9 1 1 8 0 9 0 4 0 5 1 5 0 9 0 8 0 9 0 9 1 1 5 0 9 0 9 0 9 1 9 0 9 0 9 0 9 0 9 0 9 0 9 0 9 0 9 0 9 0
PLAYOFF TOTALS (3/2) 13 202 15.5 51 1 PLAYOFF TOTALS (3/3) 10 147 14.7 3	
9/27 Chicago 3 35 11.7 22 0 9/25 San Francisco 8 164 20.5 5 10/5 Detroit 3 36 12.0 24t 1 10/2 at N.Y. Jets 4 54 13.5 3 10/11 at Cincinnati 3 70 23.3 46 0 10/16 Atlanta 4 31 7.8 1 10/18 Carolina 3 23 7.7 14 0 10/23 at Arizona 6 69 11.5 2 10/22 at San Francisco 2 19 9.5 15 0 10/30 at New Orleans 4 51 12.8 2 11/13 at Dallas 3 35 11.7 15 0 11/7 Buffalo 6 89 14.8 5 11/15 Arizona 7 134 19.1 33 1 11/17 Buffalo 6 6 <td>2 1 3 0 0 9 1 1 3 0 0 1 0 7 0 0 0 3 1 3 4 0 0 0 0 7 1 1 2 1 1 1 0 9 7 2 1</td>	2 1 3 0 0 9 1 1 3 0 0 1 0 7 0 0 0 3 1 3 4 0 0 0 0 7 1 1 2 1 1 1 0 9 7 2 1
1/17 at Carolina 8 82 10.3 20 0 1/14 at Atlanta 5 80 16.0 3 PLAYOFF TOTALS (2/2) 13 124 9.5 22 1 TOTALS (2/1) 16 184 11.5 4	1t 1 2 2



BASS' 2017 SEASON

at GB (9/10): Assisted on one tackle in Seahawks debut.

BASS' 2017 GAME-BY-GAME

Game	G/S	Т	S	Α	QB	Yds.	QH	Int.	Yds.	PD	FF	FR	Yds.
at GB (9/10)	1/0	1	0	1	0.0	0.0	0	0	0	0	0	0	0
SF (9/17)	1/0	0	0	0	0.0	0.0	0	0	0	0	0	0	0
Totals	2/0	1	0	1	0.0	0.0	0	0	0	0	0	0	0

BASS' N	FL F	REC	0	RD											
		Т	ackl	es	Sa	cks		Interd	eptio	ns					
Club	Ast	QB	Yds	No	Yds	Avg	LG	TD	PD	FF	FR Y	/ds			
2013 Chicago	12/1	23	9	14	1.0	9.0	- 1	24	24.0	24t	1	2	0	0	0
2014 Chicago	8/1	9	5	4	3.0	34.0	0	0	0.0	0	0	0	1	0	0
2015 Tennessee	16/7	42	23	19	1.5	11.5	- 1	8	8.0	8	0	5	0	2	0
2016 Tennessee	13/0	16	8	8	0.0	0.0	0	0	0.0	0	0	0	0	0	0
2017 Seattle	2/0	1	0	1	0.0	0.0	0	0	0.0	0	0	0	0	0	0
NFL TOTALS	51/9	91	45	46	5.5	54.5	2	32	16.0	24t	1	7	1	2	0

BASS' SINGLE-GAME HIGHS

Tackles: 7, at Indianapolis (1/3/15)

Sacks: 1.0. 5 Times. Last at Indianapolis (1/3/15)

FF: 1, vs. Tampa Bay (11/23/14)

INT: 1, 2 Times, Last vs. Atlanta (10/25/15)

FR: 1, 2 Times, Last vs. Houston (12/27/15)

INT TD: 1, vs. Baltimore (11/17/13)

ADDITIONAL STATS

Special Teams Tackles: 2015 (8), 2016 (6); Career: (14).



NFL TRANSACTIONS:

07/09/15: Drafted by St. Louis Rams in the Supplemental Draft in 2015
09/05/15: Waived by St. Louis
09/07/15: Signed to St. Louis PS
11/17/15: Signed by St. Louis as FA
09/03/16: Waived by St. Louis as FA
09/04/16: Signed with L.A. Rams
09/04/16: Signed with L.A. Rams PS
01/03/17: Signed reserve/future contract with Kansas City
02/06/17: Activated from reserve by Kansas City
09/02/17: Traded to Seattle

NFL CAREER HIGHLIGHTS:

- Originally entered the NFL as a fifth-round pick of the NFL's Supplemental Draft with the St. Louis Rams in 2015.
- Second-year offensive lineman enters his first season with the Seahawks in 2017. Was inactive for seven games in 2015 with the Rams and spent 12 weeks in 2016 on the Rams' practice squad.

COLLEGE: A standout at Clemson University, Battle tallied 32 knockdowns in 1,336 snaps across 27 games (15 starts). Finished Clemson career rank-

ing eighth all-time in snaps by an offensive tackle. Named preseason fourth-team All-ACC by Athlon prior to Junior season. Two-time letter recipient.

PERSONAL: Attended Blue Ridge (Va.) High School, where he collected several accolades as a senior: was a two-time first-team all-state selection, first-team All-Virginia Independent Conference selection and was named all-conference as an offensive and defensive lineman. Also competed in basketball as a prep at Fork Union Military Academy and Blue Ridge High School. Majored in parks, recreation & tourism management at Clemson. Born February 10, 1993. Native of Brooklyn N.Y.

BATTLE'S NFL RECORD

Year	Team -	GP/GS	Postseason
2015	St. Louis -	0/0	0/0
2016	LA Rams—	0/0	0/0
2017	Seattle -	0/0	0/0
NFL T	OTALS -	0/0	0/0

BATTLE'S 2017 SEASON

at GB (9/10): Inactive. SF (9/17): Inactive.



BENNETT'S 2017 SEASON

at GB (9/10): Led team with 1.5 sacks and had three total tackles. SF (9/17): Had three tackles, including a sack and pass defensed.

BENNETT'S 2017 GAME-BY-GAME

Game	G/S	Т	S	Α	QB	Yds.	QH	Int.	Yds.	PD	FF	FR	Yds.
at GB (9/10)	1/1	3	2	1	1.5	9.5	2	0	0	0	0	0	0
SF (9/17)	1/1	3	2	1	1.0	4.0	2	0	0	1	0	0	0
Totals	2/2	6	4	2	2.5	13.5	4	0	0	1	0	0	0

BENNETT'S NFL RECORD															
		Т	ackle	s	Sa	cks		Interd	eptio	ns					
Club	G/S	Tkl	So	Ast	QB	Yds	No	Yds	Avg	LG	TD	PD	FF	FR '	Yds
2009 Tampa Ba	ay 7/0	5	4	1	1.0	5.0	0	0	0.0	0	0	0	0	0	0
2010 Tampa Ba	ay 13/2	21	14	7	1.0	2.0	0	0	0.0	0	0	0	0	0	0
2011 Tampa Ba	ay 14/10	47	32	15	4.0	25.0	0	0	0.0	0	0	0	1	2	0
2012 Tampa Ba	ay 16/16	41	34	7	9.0	57.0	0	0	0.0	0	0	2	3	0	0
2013 Seattle	16/3	31	17	14	8.5	59.5	0	0	0.0	0	0	0	1	1	22
2014 Seattle	16/16	39	27	12	7.0	38.0	0	0	0.0	0	0	0	1	0	0
2015 Seattle	16/16	52	33	19	10.0	61.0	0	0	0.0	0	0	0	2	0	0
2016 Seattle	11/11	34	23	11	5.0	40.0	0	0	0.0	0	0	0	0	0	0
2017 Seattle 2/2		6	4	2	2.5	13.5	0	0	0.0	0	0	1	0	0	0
NFL TOTALS	111/76	276	188	88	48.0	301.0	0	0	0.0	0	0	3	8	3	22
					POS	TSEA	SOI	1							
		Т	ackle	_		cks			eptio						
Club	G/S	S Tk	l So	Ast	QB	Yds	No	Yds	Avg	LG	TD	PD	FF	FR	Yds
2013 Seattle	3/-	11	6	5	1.5	4.0	0	0	0.0	0	0	0	2	2	17
2014 Seattle	3/3				0.0	0.0	0	0	0.0	0	0	0	0	0	0
2015 Seattle	2/2	2 10) 7	3	0.0	0.0	0	0	0.0	0	0	2	1	0	0
2016 Seattle	2/2	2 6	5	1	2.0	11.0	0	0	0.0	0	0	1	0	0	0
NFL TOTALS	10/8	3 36	23	13	3.5	15.0	0	0	0.0	0	0	3	3	2	17

BENNETT'S SINGLE-GAME HIGHS

Tackles: 6, at Cincinnati (10/11/15) **Sacks:** 3.5, at San Francisco (10/22/15) **TDs:** 1, 22 yd FR vs. New Orleans (12/2/13) **FF:** 1, 8 Times, Last vs. Cleveland (12/20/15) **FR:** 1, 3 Times, Last vs. New Orleans (12/2/13)



BRITT'S 2017 SEASON

at GB (9/10): Started at center. SF (9/17): Started at center.

-	-	164	r'S	I VII	_		$\boldsymbol{\frown}$	$\boldsymbol{\smallfrown}$	-	-
Б	15			IIVIII	-	- 153			1 = 1	

Year Team	_	GP/GS	Postseason
2014 Seattle	_	16/16	2/2
2015 Seattle	_	16/16	2/2
2016 Seattle	_	15/15	2/2
2017 Seattle	_	2/2	
NFL TOTALS	_	49/49	6/6



CARSON'S 2017 SEASON

at GB (9/10): Started first-career game and rushed six times for 39 yards and caught one 10-yard pass. SF (9/17): Led team in rushing with 20 carries for 93 yards, including five carries for 41 yards on the Seahawks final drive which allowed the team to run out the final 4:47. Totaled 100 yards from scrimmage with a 7-yard reception.

			Rushing						Receivi	ng			
2017	Opponent	Att	Yds	Avg	LG	TD	Rec	Yds	Avg	ĽG	TD	Total	
09/10	at Green Bay	6	39	6.5	30	0	1	10	10.0	10	0	49	
09/17	San Francisco	20	93	4.7	16	0	1	7	7.0	7	0	100	
TOTAL	S (2/1)	26	132	5.1	30	0	2	17	8.5	10	0	149	



CHANCELLOR'S 2017 SEASON

at GB (9/10): Notched four tackles (3 solo).

CHANCELLOR'S 2017 GAME-BY-GAME

Game	G/S	Т	S	Α	QB	Yds.	QH	Int.	Yds.	PD	FF	FR	Yds.
at GB (9/10)	1/1	4	3	1	0.0	0.0	0	0	0	0	0	0	0
SF (9/17)	1/1	4	0	4	0.0	0.0	0	0	0	0	0	0	0
Totals	2/2	8	3	5	0.0	0.0	0	0	0	0	0	0	0
Additional Stats: Special Teams Tackles: 1.													

CHANCE	LOF	r'S	N	FL	R	ECC	RI								
			kles			cks			eptio						
Club	G/S	Tkl	So	Ast	QB	Yds	No	Yds	Avg	LG	TD	PD	FF	FR	Yds
2010 Seattle	16/0	12	10	2	1.0	3.0	0	0	0.0	0	0	1	0	0	0
2011 Seattle	15/15	94	73	21	1.0	10.0	4	27	6.7	9	0	13	1	1	0
2012 Seattle	16/16	94	71	23	0.0	0.0	0	0	0.0	0	0	5	1	1	0
2013 Seattle	16/16	93	61	32	0.0	0.0	3	78	26.0	32	0	6	1	0	0
2014 Seattle	14/14	76	58	18	0.0	0.0	1	52	52.0	52	0	6	1	0	0
2015 Seattle	11/11	74	44	30	0.0	0.0	2	6	3.0	6	0	4	1	0	0
2016 Seattle	12/12	80	46	34	0.0	0.0	2	5	2.5	5	0	8	1	0	0
2017 Seattle	2/2	8	3	5	0.0	0.0	0	0	0.0	0	0	0	0	0	0
NFL TOTALS	102/86	531	366	165	2.0	13.0	12	168	14.0	52	0	43	6	2	0
					POS	TSEA	SON	1							
		Tac	kles		Sa	cks		Inter	cepti	ons					
Club	G/S	Tkl	So	Ast	QB	Yds	No	Yds	Avg	LG	TE	PD	FF	FR Y	/ ds
2010 Seattle	2/0	0	0	0	0.0	0.0	0	0	0.0	0	(0	0	0	0
2012 Seattle	2/2	9	4	5	0.0	0.0	0	0	0.0	0	(0	0	0	0
2013 Seattle	3/3	34	14	20	0.0	0.0	2	2	1.0	2	. () 6	0	0	0
2014 Seattle	3/3	25	19	6	0.0	0.0	1	90	90.0	90t	. 1	1	0	0	0
2015 Seattle	2/1	8	4	4	0.0	0.0	0	0	0.0	0	() 1	1	0	0
2016 Seattle	2/2	15	12	3	0.0	0.0	0	0	0	0	(0	0	0	0
NFL TOTALS	14/11	91	53	38	0.0	0.0	3	92	30.7	90t	: 1	8	1	0	0

CHANCELLOR'S SINGLE-GAME HIGHS

ADDITIONAL STATS

Special Teams Tackles: 2010 (11, FF), 2011 (3, FF), 2012 (6, FR) 2013 (6), 2014 (2), 2015 (2), 2016 (5), 2017 (1); Career: 36, 2 FF, 1 FR.

Postseason: 2010 (1), 2012 (1), 2014 (1), 2015 (1), 2016 (1); Career: (5).

^{*} Club Record



CLARK'S 2017 SEASON

at GB (9/10): Assisted on one of Seattle's four sacks. SF (9/17): Had two solo stops, including a sack that was marked just short of being called a safety.

CLARK'S 2017 GAME-BY-GAME

Game	G/S	Т	S	Α	QB	Yds.	QH	Int.	Yds.	PD	FF	FR	Yds.
at GB (9/10)	1/0	1	0	1	0.5	3.5	1	0	0	0	0	0	0
SF (9/17)	1/0	2	2	0	1.0	6.0	1	0	0	0	0	0	0
Totals	2/0	3	2	1	1.5	9.5	2	0	0	0	0	0	0

CLARK'S	NFL	R	EC	OF	RD										
		Tac	kles	s	Sac	ks	ı	ntero	eptio	ns					
Club	G/S	Tkl	So	Ast	QB	Yds	No	Yds	Avg	LG	TD	PD	FF	FR	Yds
2015 Seattle	15/0	16	15	- 1	3.0	16.0	0	0	0.0	0	0	2	1	0	0
2016 Seattle	15/5	47	25	22	10.0	68.5	0	0	0.0	0	0	1	2	1	27
2017 Seattle	2/0	3	2	1	1.5	9.5	0	0	0.0	0	0	0	0	0	0
NFL TOTALS	32/5	66	42	24	14.5	94.0	0	0	0.0	0	0	3	3	1	27
				F	POST	ΓSEA	SON	ı							
		Tac	kles		Sac	ks		Inter	cepti	ons					
Club	G/S	Tkl	So	Ast	QB	Yds	No	Yds	Avg	LG	TD	PD	FF	FR '	Yds
2015 Seattle	2/0	3	2	- 1	1.0	10.0	0	0	0.0	0) () 1	0	0	0
2016 Seattle	2/0	1	- 1	0	1.0	6.0	0	0	0.0	0) (0	1	0	0
NFL TOTALS	4/0	4	3	1	2.0	16.0	0	0	0.0	0) () 1	1	0	0

CLARK'S SINGLE-GAME HIGHS

Tackles: 6, at New Orleans (10/30/16) Sacks: 2, 2 Times, Last at L.A. (9/18/16) Interceptions: None FF: 1, 3 Times, at San Francisco (1/1/17) FR: 1 at San Francisco (1/117)



NFL TRANSACTIONS:

05/08/15: Signed with Minnesota as undrafted rookie free agent
08/31/15: Waived by Minnesota
09/04/15: Signed with New England as FA
09/05/15: Waived by New England
09/07/15: Signed to Seattle PS
09/09/15: Released from Seattle PS
09/09/15: Signed with New England as FA
04/12/16: Re-signed with New England
03/16/17: Re-signed with New England
09/01/17: Traded to Seattle

NFL CAREER HIGHLIGHTS:

• Originally signed with Minnesota as an undrafted free agent in 2015.

- Played in 20 games with 3 starts for the Patriots from 2015-16. Tallied 29 tackles (25 solo), 8 passes defensed and 1 fumble recovery.
- Played in two postseason games in the 2015 season, logging 7 tackles (7 solo) and 2 passes defensed.

COLLEGE: Started 38-of-50 games he appeared in at Tennessee and compiled five interceptions in his collegiate career. As a senior in 2014, tied for fourth in the SEC with four interceptions. Became the first true freshman DB to start for the Vols since Eric Berry.

PERSONAL: Participated in track and field in addition to football in high school. Born March 27, 1993.

COLEMAN'S 2017 SEASON

at GB (9/10): Saw action as an extra defensive back and on special teams. Had two solo stops and a pass defensed. SF (9/17): Saw action on special teams and had one stop.

COLEMAN'S 2017 GAME-BY-GAME

Game	G/S	Т	S	Α	QB	Yds.	QH	Int.	Yds.	PD	FF	FR	Yds.
at GB (9/10)	1/0	2	2	0	0.0	0.0	0	0	0	1	0	0	0
SF (9/17)	1/0	Sp	Special Teams Only										
Totals	2/0	2	2	0	0.0	0.0	0	0	0	1	0	0	0
Additional Stats: Special Teams Tackles: 1.													

COLEMAN'S NFL RECORD															
		T	ackle	es	Sa	cks		Interd	eptio	ns					
Club	G/S	Tkl	So	Ast	QB	Yds	No	Yds	Avg	LG	TD	PD	FF	FR	Yds
2015 New England	10/2	21	17	4	0.0	0.0	0	0	0.0	0	0	5	0	1	0
2016 New England	10/1	8	8	0	0.0	0.0	0	0	0.0	0	0	3	0	0	0
2017 Seattle	2/0	2	2	0	0.0	0.0	0	0	0.0	0	0	1	0	0	0
NFLTOTALS	22/3	31	27	4	0.0	0.0	0	0	0.0	0	0	9	0	1	0
				F	POS	TSEA	SO	N							
		T	ackle	es	Sa	cks		Interd	eptio	ns					
Club	G/S	Tkl	So	Ast	QB	Yds	No	Yds	Avg	LG	TD	PD	FF	FR	Yds
2015 New England	12/0	7	7	0	0.0	0.0	0	0	0.0	0	0	2	0	0	0
NFL TOTALS	2/0	7	7	0	0.0	0.0	0	0	0.0	0	0	2	0	0	0

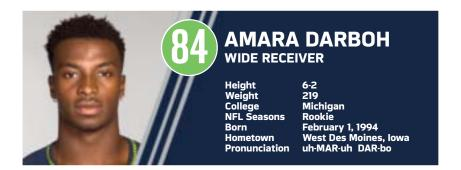
COLEMAN'S SINGLE-GAME HIGHS

Tackles: 5, vs. Miami (10/29/15) Sacks: None FF: None FR: 1, at N.Y. Giants (11/15/15)

INT: None

ADDITIONAL STATS

Special Teams Tackles: 2017 (1); Career: 1.



DARBOH'S 2017 SEASON

at GB (9/10): Saw action at WR and had one target. SF (9/17): Recorded first-career reception.

2017	Opponent	No	Yds	Avg	LG	TD
09/10	at Green Bay	0	0	0.0	0	0
09/17	San Francisco	1	16	16.0	16	0
TOTAL	_S (2/0)	1	16	16.0	16	0



DAVIS' 2017 SEASON

at GB (9/10): Did not play. SF (9/17): Did not play.

2017 **PASSING** Date Opponent P/S Att Com Yds Pct TD Int LG Sacked W/L Rating 09/10 at Green Bay 0/0 Did Not Play 09/17 San Francisco 0/0 Did Not Play (0/0) 0 0 0 0.0 0 0 TOTALS 0.0 W/L record reflects games started only

2017

RUSHING Date Opponent P/S Att Yds Avg LG TD Games 1-2 (0/0) Did Not Play TOTALS (0/0) 0 0 0.0 0 0

PASSING												
Year	Club	G/S	Att	Comp	Yds	Pct	TD	Int	LG	Sacked	Rate	
2012	St. Louis	0/0	0	0	0	0.0	0	0	0	0/0	0.0	
2013	St. Louis	0/0	0	0	0	0.0	0	0	0	0/0	0.0	
2014	St. Louis	10/8	284	180	2,001	63.4	12	9	59t	29/179	85.1	
2015	Cleveland	3/2	94	56	547	59.6	1	3	42t	11/96	66.2	
2016	Denver	0/0	0	0	0	0.0	0	0	0	0/0	0.0	
2017	Seattle	0/0	0	0	0	0.0	0	0	0	0/0	0.0	
NFL T	OTALS	13/10	378	236	2,548	62.4	13	12	59t	40/275	80.4	
				RU	SHING							
Year	Club	G/S	Att	Yds	Avg	LG	TD					
2012	St. Louis	0/0	C	0	0.0	0	0					
2013	St. Louis	0/0	C	0	0.0	0	0					
2014	St. Louis	10/8	16	36	2.3	12	0					
2015	Cleveland	3/2	7	33	4.7	17	0					
2016	Denver	0/0	C	0	0.0	0	0					
2017	Seattle	0/0	C	0	0.0	0	0					
NEL T	OTALS	13/10	23	69	3.0	17	0					

A. DAVIS' SINGLE-GAME HIGHS

Attempts:	49 at Philadelphia	(10/5/14)
Completions:	30 vs. Dallas	(9/21/14)
Completion %:*	85.0 vs. Seattle (17/20)	(10/19/14)
Yards:	375 at Philadelphia	(10/5/14)
Longest, No TD:	43, 2 Times, Last at Kansas City	(10/26/14)
Longest TD:	59 at Arizona	(11/9/14)
Most TDs:	3, 2 Times, Last at Philadelphia	(10/5/14)
Highest Pass Rating (Home):	132.3 vs. Seattle	(10/19/14)
Highest Pass Rating (Away):	103.7 at Philadelphia	(10/5/14)
Interceptions:	2, 4 Times, Last vs. Pittsburgh	(1/3/16)
Rushes:	3, 4 Times Last vs. Pittsburgh	(1/3/16)
Rushing Yds.:	30 at Philadelphia	(10/5/14)
Longest Rush:	17 vs. Pittsburgh	(1/3/16)
Rushing TD:	None	

A. DAVIS' GAME-BY-GAME

2012					PASSI	NG						
Date 9/9 Games	Opponent at Detroit 2-16		Att I Not Pl	Com ay	Yds	Pct	TD	Int	LG	Sacked	W/L	Rating
TOTAL	S	(0/0)	0	0	0	0.0	0	0	0	0/0	0-0	0.0
W/L red	ord reflects game	s starte	d only									
2013					PASSI	NG						
Date	Opponent	P/S		Com	Yds	Pct	TD	Int	LG	Sacked	W/L	Rating
Games			with a									
Games TOTAL		(0/0)	Not Pla	ıy 0	0	0.0	0	0	0	0/0	0-0	0.0
	cord reflects game		-	U	Ü	0.0	U	U	U	0/0	0-0	0.0
	-		•									
2014					PASSI	NG						
Date	Opponent	P/S	Att	Com	Yds	Pct	TD	Int	LG	Sacked	W/L	Rating
09/07	Minnesota	1/0	23	16	192	69.6	0	1	28	4/21		76.7
09/14	at Tampa Bay	1/1	29	22	235	75.9	0	0	27	2/15	W	99.1
09/21	Dallas	1/1	42	30	327	71.4	3	2	51t	0/0	L	98.0
10/05	at Philadelphia	1/1	49	29	375	59.2	3	0	43	4/34	L	103.7
10/13	San Francisco	1/1	42	21	236	50.0	1	1	39	5/20	L	65.2
10/19	Seattle	1/1	20	17	155	85.0	2	0	30	0/0	W	132.3
10/26	at Kansas City	1/1	25	15	160	60.0	1	1	43	7/44	L	75.4
11/02	at San Francisc	o 1/1	24	13	105	54.2	1	2	21t	1/3	W	44.6
11/09	at Arizona	1/1	30	17	216	56.7	1	2	59t	6/42	L	62.6
11/30	Oakland	1/0	0	0	0	0.0	0	0	0	0/0		0.0

(10/8) 284 180 2,001 63.4 12 9 59t 29/179 3-5 85.1

W/L record reflects games started only 2014 RUSHING

TOTALS

2017	- 11		10				
Date	Opponent	P/S	Att	Yds	Avg	LG	TD
09/07	Minnesota	1/0	1	0	0.0	0	0
09/14	at Tampa Bay	1/1	1	0	0.0	0	0
09/21	Dallas	1/1	2	-1	-0.5	0	0
10/05	at Philadelphia	1/1	3	30	10.0	12	0
10/13	San Francisco	1/1	1	-1	-1.0	-1	0
10/19	Seattle	1/1	2	-2	-1.0	-1	0
10/26	at Kansas City	1/1	1	1	1.0	1	0
11/02	at San Francisco	1/1	2	9	4.5	10	0
11/09	at Arizona	1/1	3	0	0.0	3	0
11/30	Oakland	1/0	0	0	0.0	0	0
TOTALS		(10/8)	16	36	2.3	12	0

A. DAVIS' GAME-BY-GAME

2015 PASSING													
Date Opponent	P/S	Att	Com	Yds	Pct	TD	Int	LG	Sacked	W/L I	Rating		
11/30 Baltimore	1/0	10	7	77	70.0	1	0	42t	1/8		125.8		
12/06 Cincinnati	1/1	38	25	230	65.8	0	1	24	3/25	L	71.2		
01/03/16 Pittsburgh	1/1	46	24	240	52.2	0	2	42	7/63	L	49.2		
TOTALS	(3/2)	94	56	547	59.6	1	3	42t	11/96	0-2	66.2		
14///													

W/L record reflects games started only

2015		RUSHI	NG				
Date	Opponent	P/S	Att	Yds	Avg	LG	TD
11/30	Baltimore	1/0	1	7	7.0	7	0
12/06	Cincinnati	1/1	3	4	1.3	8	0
1/3/16	Pittsburgh	1/1	3	22	7.3	17	0
TOTALS	•	(3/2)	7	33	4.7	17	0



GARVIN'S 2017 SEASON

at GB (9/10): Started first game for Seattle and had three tackles, including a sack - first solo sack of his career. SF (9/17): Inactive (shoulder).

GARVIN'S 2017 GAME-BY-GAME

Game	G/S	Т	S	Α	QB	Yds.	QH	Int.	Yds.	PD	FF	FR	Yds.
at GB (9/10)	1/1	3	1	2	1.0	6.0	2	0	0	0	0	0	0
SF (9/17)	0/0	Ina	ctive	(sh	oulde	r)							
Totals	1/1	3	1	2	1.0	6.0	2	0	0	0	0	0	0

GARVIN'S NFL RECORD															
		Т	ackl	es	Sa	cks		Interd	eptio	ns					
Club	G/S	Tkl	So	Ast	QB	Yds	No	Yds	Avg	LG	TD	PD	FF	FR '	Yds
2013 Pittsburgh	15/1	2	2	0	0.0	0.0	0	0	0.0	0	0	0	0	0	0
2014 Pittsburgh	16/0	0	0	0	0.0	0.0	0	0	0.0	0	0	0	0	0	0
2015 Pittsburgh	12/0	0	0	0	0.0	0.0	0	0	0.0	0	0	0	0	0	0
2016 Washington	16/0	8	6	2	0.5	4.0	0	0	0.0	0	0	0	0	0	0
2017 Seattle	1/1	3	1	2	1.0	6.0	0	0	0.0	0	0	0	0	0	0
NFL TOTALS	60/2	13	9	4	1.5	10.0	0	0	0.0	0	0	0	0	0	0
					POS	TSEA	SOI	V							
		Т	ackl	es	Sa	cks		Interd	eptio	ns					
Club	G/S	Tkl	So	Ast	QB	Yds	No	Yds	Àvg	LG	TD	PD	FF	FR '	Yds
2014 Pittsburgh	1/0	0	0	0	0.0	0.0	0	0	0.0	0	0	0	0	0	0
2015 Pittsburgh	2/0	0	0	0	0.0	0.0	0	0	0.0	0	0	0	0	0	0
NFL TOTALS	3/0	0	0	0	0.0	0.0	0	0	0.0	0	0	0	0	0	0

GARVIN'S SINGLE-GAME HIGHS

Tackles: 5, at Chicago (12/24/16) **Sacks:** 1, at Green Bay (9/10/17) **INT:** None

FF: None FR: None

ADDITIONAL STATS

Special Teams Tackles: 2013 (9), 2014 (15), 2015 (9), 2016 (8); Career: (41).



GLOWINSKI'S 2017 SEASON

at GB (9/10): Started at RG. SF (9/17): Started at RG.

GLOWINSKI'S NFL RECORD

Year Team	_	GP/GS	Postseason
2015 Seattle	_	9/1	0/0
2016 Seattle	_	16/16	2/2
2017 Seattle	_	2/2	
NFL TOTALS	_	27/19	2/2



GRAHAM'S 2017 SEASON

at GB (9/10): Had three receptions for 8 yards. Reception total put him over 500 for his career. SF (9/17): Did not start when team opened in 3-WR set.

2017	Opponent	No	Yds	Avg	LG	TD
09/10	at Green Bay	3	8	2.7	6	0
09/17	San Francisco	1	1	1.0	1	0
TOTAL	.S (2/1)	4	9	2.3	6	0

GR	AHAM'S	NFL	RE	COR	D							
			Re	ceiving					R	ushing		
	Club	G/S	No	Yds	Avg	LG	TD	Att '	Yds	Avg	LG	TD
2010	New Orleans	15/5	31	356	11.5	52	5	1	3	3.0	3	0
2011	New Orleans	16/11	99	1,310	13.2	59	11	0	0	0.0	0	0
2012	New Orleans	15/9	85	982	11.6	46	9	0	0	0.0	0	0
2013	New Orleans	16/12	86	1,215	14.1	56t	16	0	0	0.0	0	0
2014	New Orleans	16/13	85	889	10.5	29	10	0	0	0.0	0	0
2015	Seattle	11/11	48	605	12.6	45	2	0	0	0.0	0	0
2016	Seattle	16/15	65	923	14.2	42	6	1	0	0.0	0	0
2017	Seattle	2/1	4	9	2.3	6	0	0	0	0.0	0	0
NFL T	OTALS	107/77	503	6,289	12.6	59	59	2	3	1.5	0	0
				POS	TSEAS	SON						
			R	eceiving	9				R	ushing		
	Club	G/S	No	Yds	Avg	LG	TD	Att	Yds	Avg	LG	TD
2011	New Orleans	2/2	12	158	13.2	66t	3	0	0	0.0	0	0
2013	New Orleans	2/1	4	52	13.0	21	0	0	0	0.0	0	0
2015	,											
2016	Seattle	2/2	6	59	9.8	14	1	0	0	0.0	0	0
NFL T	OTALS	6/5	22	269	12.2	66t	4	0	0	0.0	0	0

GRAHAM'S SINGLE-GAME HIGHS

Most Receptions: 10, 5 Times, Last vs. SF (11/9/14) Longest Reception: 59, at Jacksonville (10/2/11)

Most Receiving Yards: 179, at Tampa Bay (9/15/13) Most TDs: 2, 13 Times, Last vs. Buffalo (11/7/16)

ADDITIONAL STATS

Special Teams: 2010: Tackles (1). Career: Tackles 1.

100-YARI	D RECEIVI	NG GAN	IES (17	7)			
Yards	Opponent	Date	Rec.	Avg.	LG	TD	
179	Tampa Bay	9/15/13	10	17.9	56t	1	
146	Atlanta	11/11/12	7	20.9	46	2	
140	Carolina	10/18/15	8	17.5	45	0	
135	at Chicago	10/6/13	10	13.5	38	0	
134	Arizona	9/22/13	9	14.9	29	2	
132	at Jacksonville	10/2/11	10	13.2	59	1	
129	at Carolina	10/9/11	8	16.1	30	0	
124	at Tampa Bay	10/16/11	7	17.7	43	0	
118	at Cleveland	9/16/14	10	11.8	23	2	
115	Carolina	12/30/12	9	12.8	27	1	
115	at N.Y. Jets	11/3/13	9	12.9	51t	2	
113	at N.Y. Jets	10/2/16	6	18.8	27	0	
103	Buffalo	11/7/16	8	12.9	18t	2	
100	Houston	9/25/11	4	25.0	32	1	
100	Miami	9/30/13	4	25.0	43t	2	
100	at Atlanta	11/21/13	5	20.0	44t	1	
100	San Francisco	9/25/16	6	16.7	40	1	

GRAHAM'S GAME-BY-GAME RECEIVING

2010 9/9	Opponent Minnesota		Yds Did Not	Avg Play	LG	TD	2011 9/8	Opponent at Green Bay	No 4	Yds 56	Avg 14.0	LG 21	TD
9/20	at San Francisco	0	0	0.0	0	0	9/18	Chicago	6	79	13.2	31	0
9/26	Atlanta	0	0	0.0	0	0	9/25	Houston	4	100	25.0	32	1
10/3	Carolina	0	0	0.0	0	0	10/2	at Jacksonville	10	132	13.2	59	1
10/10	at Arizona	0	0	0.0	0	0	10/9	at Carolina	8	129	16.1	30	0
10/17	at Tampa Bay	1	11	11.0	11	0	10/16	at Tampa Bay	7	124	17.7	43	0
10/24	Cleveland	4	38	9.5	14	0	10/23	Indianapolis	6	54	9.0	16	2
10/31	Pittsburgh	0	0	0.0	0	0	10/30	at St. Louis	4	39	9.8	13	0
11/7	at Carolina	3	49	16.3	19t	1	11/6	Tampa Bay	6	78	13.0	23	0
11/21	Seattle	5	72	14.4	27	0	11/13	at Atlanta	7	82	11.7	29	1
11/25	at Dallas	3	23	7.7	14	0	11/28	N.Y. Giants	5	84	16.8	29t	2
12/5	at Cincinnati	3	72	24.0	52	0	12/4	Detroit	8	89	11.1	16	0
12/12	St. Louis	1	21	21.0	21	0	12/11	at Tennessee	5	55	11.0	33	0
12/19	at Baltimore	5	29	5.8	18t	2	12/18	at Minnesota	7	70	10.0	18	1
12/27	at Atlanta	4	26	6.5	10	1	12/26	Atlanta	4	42	10.5	17	1
1/2/11	Tampa Bay	2	15	7.5	11	1	1/1/12	Carolina	8	97	12.1	29	1
TOTAL	S (15/5)	31	356	11.5	52	5	TOTAL	.S (16/11)	99	1310	13.2	59	11
							1/7	Detroit	7	55	7.9	14	1
							1/14	at San Francisco	5	103	20.6	66t	2
							PLAY	OFF TOTALS (2/2)	12	158	13.2	66t	3

2012 9/9 9/16 9/23 9/30 10/7 10/21 10/28 11/5 11/11 11/18 11/25 12/9 12/16 12/23 12/30	Opponent Washington at Carolina Kansas City at Green Bay San Diego at Tampa Bay at Denver Philadelphia Atlanta at Oakland San Francisco at Atlanta at N.Y. Giants Tampa Bay at Dallas Carolina	No 6 7 4 7 1 lr 5 8 7 6 4 4 5 5 7 9	Yds 85 71 16 76 4 nactive 63 72 146 29 33 59 56 69 88 115	Avg 14.2 10.1 4.0 10.9 4.0 (ankle) 12.6 9.0 20.9 4.8 8.3 14.8 11.2 13.8 12.6 12.8	23 17 7 24 4 20 17 46 10 12 25 27 24 26 27	TD 1 1 1 0 0 1 1 1 2 1 0 0 0 0 1 1 1 1 2 1 0 0 0 1 1 1 1	2013 9/8 9/15 9/22 9/30 10/6 10/13 10/27 11//3 11/10 11/17 11/21 12/2 12/8 12/15 12/22 12/29	Opponent Atlanta at Tampa Bay Arizona Miami at Chicago at New England Buffalo at N.Y. Jets Dallas San Francisco at Atlanta at Seattle Carolina at St. Louis at Carolina Tampa Bay	No 4 10 9 4 10 0 3 9 5 6 5 3 6 2 5 5	Yds 45 179 134 100 135 0 37 116 59 41 100 42 58 25 73 71	Avg 11.3 17.9 14.9 25.0 13.5 0.0 12.3 12.9 11.8 6.8 20.0 14.0 9.7 12.5 14.6 14.2	21 56t 29 43t 38 0 15t 51t 26 13 44t 20 22 13 46 33	1 1 2 2 0 0 0 2 2 0 0 1 1 1 2 0 1 1 1
TOTAL	S (15/9)	85	982	11.6	46	9	TOTAL	.S (16/12) at Philadelphia	86	1215 44	14.1 14.7	56t 21	16 0
							1/4	at Seattle	1	8	8.0	8	0
								OFF TOTALS (2/1)	4	52	13.0	21	0
2014 9/7 9/14 9/21 9/28 10/5 10/19 10/26 10/30 11/9 11/16 11/24 11/30 12/7 12/15 12/21 12/28 TOTAL	Opponent at Atlanta at Cleveland Minnesota at Dallas Tampa Bay at Detroit Green Bay at Carolina San Francisco Cincinnati Baltimore at Pittsburgh Carolina at Chicago Atlanta at Tampa Bay S (16/13)	No 8 10 6 8 2 0 5 7 10 3 6 6 6 85	Yds 82 118 54 86 36 0 59 83 37 6 29 47 0 25 87 53 54 889	Avg 10.3 11.8 9.0 10.8 18.0 0.0 11.8 11.9 7.6 9.7 7.8 0.0 8.3 17.4 8.8 9.0	LG 17 23 15 17 23 0 22t 27 15 13 11 0 10 29 15 14 29	TD 0 2 0 1 0 0 1 1 2 0 0 0 0 1 1 0 0 1 1 0 1 1 0 1 1 0 1 1 0 1 1 0 1 1 1 1 0 1	2015 9/13 9/20 9/27 10/5 10/11 10/18 10/22 11/1 11/15 11/22 11/29 TOTAL	Opponent at St. Louis at Green Bay Chicago Detroit at Cincinnati Carolina at San Francisco at Dallas Arizona San Francisco Pittsburgh S (11/11)	No 6 1 7 4 3 8 2 7 3 3 4 48	Yds 51 11 83 29 30 140 31 75 41 39 75	8.5 11.0 11.9 7.3 10.0 17.5 15.5 10.7 13.7 13.0 18.8	LG 19 11 30t 13 22 45 23 19 30 20 36 45	10010000000000000000000000000000000000
1/1/17	Opponent Miami at L.A. Rams San Francisco at N.Y. Jets Atlanta at Arizona at New Orleans Buffalo at New England Philadelphia at Green Bay L.A. Rams Arizona at San Francisco S (16/15) Detroit at Atlanta S (2/2)	No 1 3 6 6 5 3 8 4 3 6 6 1 1 2 4 65 3 3 6	Yds 11 42 100 113 89 53 34 103 48 46 67 63 16 31 43 64 923 37 22 59	Avg 11.0 14.0 16.7 18.8 14.8 10.6 11.3 12.9 12.0 15.3 11.2 10.5 16.0 31.0 21.4 16.0 14.2 12.3 7.3	LG 11 17 40 27 25 14 15 18t 19 35t 21 18 16 31 37t 42 42 14 11	TD 0 0 0 1 0 0 0 0 0 0 0 0 0 0 0 0 0 0 0							



GRIFFIN'S 2017 SEASON

at GB (9/10): Saw first NFL action in nickel, but was forced to play CB in base after starter Jeremy Lane was ejected. Had 10 solo stops and a pass defensed. SF (9/17): Saw action in nickel but did not record a tackle.

GRIFFIN'S 2017 GAME-BY-GAME

Game	G/S	Т	S	Α	QB	Yds.	QH	Int.	Yds.	PD	FF	FR	Yds.
at GB (9/10)	1/0	10	10	0	0.0	0.0	0	0	0	1	0	0	0
SF (9/17)	1/0	0	0	0	0.0	0.0	0	0	0	0	0	0	0
Totals	2/0	10	10	0	0.0	0.0	0	0	0	1	0	0	0



HILL'S 2017 SEASON

at GB (9/10): Inactive. SF (9/17): Saw action in first-career game on special teams.

HILL'S 2017 GAME-BY-GAME

Game	G/S	Т	S	Α	QB	Yds.	QH	Int.	Yds.	PD	FF	FR	Yds.
at GB (9/10)		Ina	ctive										
SF (9/17)	1/0	Sp	ecial	Tear	ns Or	nly							
Totals	1/0	0	0	0	0.0	0.0	0	0	0	0	0	0	0



IFEDI'S 2017 SEASON

at GB (9/10): Started at RT. SF (9/17): Started at RT.

IFEDI'S NFL RECORD

Year Team	_	GP/GS	Postseason
2016 Seattle	_	13/13	2/2
2017 Seattle	_	2/2	
NFL TOTALS	-	15/15	2/2



JOECKEL'S 2017 SEASON

at GB (9/10): Made first start with Seattle at LG. SF (9/17): Started at LG.

JOECKEL'S NFL RECORD

Year	Team	_	GP/GS	Postseason
2013	Jacksonville	_	5/5	-
2014	Jacksonville	_	16/16	-
2015	Jacksonville	_	14/14	-
2016	Jacksonville	_	4/4	
2017	Seattle	_	2/2	
NFL	TOTALS	_	41/41	-



JONES' 2017 SEASON

at GB (9/10): Saw first NFL action in defensive line rotation and intercepted Aaron Rodgers and returned it 64 yards for an apparent TD before a penalty negated the return. Also had one solo stop and a pass defensed.

JONES' 2017 GAME-BY-GAME

Game	G/S	Т	S	Α	QB	Yds.	QH	Int.	Yds.	PD	FF	FR	Yds.
at GB (9/10)	1/0	1	1	0	0.0	0.0	0	1	24	1	0	0	0
SF (9/17)	1/0	0	0	0	0.0	0.0	0	0	0	0	0	0	0
Totals	2/0	1	1	0	0.0	0.0	0	1	24	1	0	0	0



JORDAN'S 2017 SEASON

Began the season on NFI.

JORDAN'	S NF	L I	RE	C	DR	D									
			ckle			cks			eptio						
Club	G/S	Tkl	So	Ast	QB	Yds	No	Yds	Avg	LG	TD	PD	FF	FR \	r ds
2013 Miami	16/0	24	18	6	2.0	18.0	0	0	0.0	0	0	2	0	0	0
2014 Miami	10/1	13	13	0	1.0	7.0	0	0	0.0	0	0	- 1	0	0	0
2015					5	Suspen	ded	by NF	L						
2016 Miami	0/0			R	eserv	e/Non	-Foo	tball li	njury l	_ist					
2017 Seattle	0/0														
NFL TOTALS	26/1	37	31	6	3.0	25.0	0	0	0	0	0	3	0	0	0

JORDAN'S SINGLE-GAME HIGHS

Tackles: 4 at Buffalo (12/22/13) FF: None Sacks: 1.0 three times, last vs. Minnesota (12/21/14) Int.: None

FR: None



LACY'S 2017 SEASON

at GB (9/10): Saw action in first game with Seattle against his former team the Packers. SF (9/17): Inactive.

		RushingAtt Yds Avg LG TD Rec Yds Avg LG TD										
2017	Opponent	Att	Yds	Avg	LG	TD	Rec	Yds	Avg	ĽG	TD	Total
09/10	at Green Bay	5	3	0.6	6	0	0	0	0.0	0	0	3
09/17	San Francisco	Ir	nactive									
ΤΟΤΔΙ	S (1/0)	5	3	0.6	6	0	0	0	0.0	0	0	3

LACY'S SINGLE-GAME HIGHS

Rushing Rush Attempts: 29 at Minnesota (10/27/13) **Rush Yards:** 150 vs. Chicago (11/4/13) Longest Rush: 60 at Dallas (12/15/13)

Receiving Most Rec.: 8 at New Orleans (10/26/14) Most Rec. Yards: 123 at New Orleans (10/26/14) Longest Reception: 67 at New Orleans (10/26/14) Most Rush TDs: 2 twice, last vs. Minnesota (10/2/14) Most Rec. TDs: 1 six times, last at Arizona (12/27/15)

LACY'S NFL RECORD Receiving Att Yds Avg Yds Avg LG TD Club G/S LG TD 2013 Green Bay 15/15 284 1,178 4.1 60 11 35 7.3 34 0 2014 Green Bay 16/16 246 1,139 4.6 44t 9 42 427 10.2 67 2015 Green Bay 15/12 187 758 4.1 29 3 20 188 9.4 28t 2 2016 Green Bay 5/5 71 360 5.1 31 4 28 7.0 17 0 0 2017 Seattle 1/0 3 0.6 0 0.0 0 0 5 **NFL TOTALS** 52/48 101 900 8.9 67 793 3,438 **POSTSEASON** Rushing Receiving Yds Avg. LG TD Club G/S Att Yds Avg LG TD 2013 Green Bay 1/1 21 81 3.9 8 0 3.5 4 0 2014 Green Bay 2/2 40 174 4.4 10.0 10 0 29 0 10 2015 Green Bay 2/2 24 152 6.3 61 1 1.0 4 0 **NFL TOTALS** 5/5 85 407 4.8 61 19 3.8 10 0

LACY'S GAME-BY-GAME

		RushingReceiving										
2013	Opponent	Att	Yds	Avg	LG	TD		Yds	Avg	ĽG	TD	Total
9/8	at San Francisco	14	41	2.9	7	1	1	31	31.0	31	0	72
9/15	Washington	1	10	10.0	10	0	0	0	0.0	0.0	0	10
9/22	at Cincinnati				In	active (c	oncussi					
10/6	Detroit	23	99	4.3	13	0	1	-2	-2.0	-2	0	97
10/13	at Baltimore	23	120	5.2	37	0	1	5	5.0	5	0	125
10/20	Cleveland	22	82	3.7	13	1	5	26	5.2	7	0	108
10/27	at Minnesota	29	94	3.2	17	1	4	18	4.5	9	0	112
11/4	Chicago	22	150	6.8	56	1	0	0	0.0	0	0	150
11/10	Philadelphia	24	73	3.0	11	0	2	11	5.5	13	0	84
11/17	at N.Y. Giants	14	27	1.9	5	1	2	21	10.5	16	0	48
11/24	Minnesota	25	110	4.4	17	1	6	48	8.0	16	0	158
11/28	at Detroit	10	16	1.6	4	0	2	23	11.5	20	0	39
12/8	Atlanta	20	65	3.3	11	1	3	25	8.3	16	0	90
12/15	at Dallas	21	141	6.7	60	1	4	30	7.5	34	0	171
12/22	Pittsburgh	15	84	5.6	14t	2	2	6	3.0	5	0	90
12/29	at Chicago	21	66	3.1	17	1	2	15	7.5	8	0	81
	S (15/15)		1,178	4.1	60	11	35	257	7.3	34	0	1,435
1/5	San Francisco	21	81	3.9	8	0	2	7	3.5	4	0	88
PLAYO	FFS (1/1)	21	81	3.9	8	0	2	7	3.5	4	0	88
				Rushing					Receiv			
2014	Opponent	Att	Yds	Avg	LG	TD	Rec	Yds	Avg	ĽG	TD	Total
9/4	at Seattle	Att 12	Yds 34	Avg 2.8	LG 15	TD 0	Rec 3	Yds 11	Avg 3.7	ĽG 12	TD 0	45
9/4 9/14	at Seattle N.Y. Jets	Att 12 13	Yds 34 43	Avg 2.8 3.3	LG 15 10	TD 0 0	Rec 3 2	Yds 11 18	Avg 3.7 9.0	ĽG 12 11	TD 0 0	45 61
9/4 9/14 9/21	at Seattle N.Y. Jets at Detroit	Att 12 13 11	Yds 34 43 36	Avg 2.8 3.3 3.3	15 10 17	TD 0 0 0	Rec 3 2 1	Yds 11 18 9	Avg 3.7 9.0 9.0	12 11 9	TD 0 0 0	45 61 45
9/4 9/14 9/21 9/28	at Seattle N.Y. Jets at Detroit at Chicago	Att 12 13 11 17	Yds 34 43 36 48	Avg 2.8 3.3 3.3 2.8	15 10 17 10	TD 0 0 0 1	3 2 1 1	Yds 11 18 9 11	3.7 9.0 9.0 11.0	12 11 9 11	TD 0 0 0	45 61 45 59
9/4 9/14 9/21 9/28 10/2	at Seattle N.Y. Jets at Detroit at Chicago Minnesota	Att 12 13 11 17 13	Yds 34 43 36 48 105	Avg 2.8 3.3 3.3 2.8 8.1	15 10 17 10 29	TD 0 0 0 1 2	3 2 1 1 3	Yds 11 18 9 11 27	3.7 9.0 9.0 11.0 9.0	12 11 9 11 21	TD 0 0 0 0 0 0	45 61 45 59 132
9/4 9/14 9/21 9/28 10/2 10/12	at Seattle N.Y. Jets at Detroit at Chicago Minnesota at Miami	Att 12 13 11 17 13 14	Yds 34 43 36 48 105 40	Avg 2.8 3.3 3.3 2.8 8.1 2.9	15 10 17 10 29 10	TD 0 0 0 1 2 0	3 2 1 1 3 0	Yds 11 18 9 11 27 0	3.7 9.0 9.0 11.0 9.0 0.0	12 11 9 11 21 0	TD 0 0 0 0 0	45 61 45 59 132 40
9/4 9/14 9/21 9/28 10/2 10/12 10/19	at Seattle N.Y. Jets at Detroit at Chicago Minnesota at Miami Carolina	Att 12 13 11 17 13 14 12	Yds 34 43 36 48 105 40 63	Avg 2.8 3.3 3.3 2.8 8.1 2.9 5.3	15 10 17 10 29 10	TD 0 0 0 1 2 0	Rec 3 2 1 1 3 0 3	Yds 11 18 9 11 27 0 10	Avg 3.7 9.0 9.0 11.0 9.0 0.0 3.3	12 11 9 11 21 0 5	TD 0 0 0 0 0 0 0 0 0 0	45 61 45 59 132 40 73
9/4 9/14 9/21 9/28 10/2 10/12 10/19 10/26	at Seattle N.Y. Jets at Detroit at Chicago Minnesota at Miami Carolina at New Orleans	Att 12 13 11 17 13 14 12 13	Yds 34 43 36 48 105 40 63 59	Avg 2.8 3.3 3.3 2.8 8.1 2.9 5.3 4.5	15 10 17 10 29 10 11	TD 0 0 0 1 2 0 1 0	Rec 3 2 1 1 3 0 3 8	Yds 11 18 9 11 27 0 10 123	Avg 3.7 9.0 9.0 11.0 9.0 0.0 3.3 15.4	12 11 9 11 21 0 5	TD 0 0 0 0 0 0	45 61 45 59 132 40 73 182
9/4 9/14 9/21 9/28 10/2 10/12 10/19 10/26 11/9	at Seattle N.Y. Jets at Detroit at Chicago Minnesota at Miami Carolina at New Orleans Chicago	Att 12 13 11 17 13 14 12 13	Yds 34 43 36 48 105 40 63 59 50	Avg 2.8 3.3 3.3 2.8 8.1 2.9 5.3 4.5 3.6	15 10 17 10 29 10 11 19	TD 0 0 0 1 2 0 1 0 0 0	Rec 3 2 1 1 3 0 3 8 3	Yds 11 18 9 11 27 0 10 123 68	Avg 3.7 9.0 9.0 11.0 9.0 0.0 3.3 15.4 22.7	12 11 9 11 21 0 5 67 56t	TD 0 0 0 0 0 0 0 0 1	45 61 45 59 132 40 73 182 118
9/4 9/14 9/21 9/28 10/2 10/12 10/19 10/26 11/9 11/16	at Seattle N.Y. Jets at Detroit at Chicago Minnesota at Miami Carolina at New Orleans Chicago Philadelphia	Att 12 13 11 17 13 14 12 13 14 10	Yds 34 43 36 48 105 40 63 59 50 69	Avg 2.8 3.3 3.3 2.8 8.1 2.9 5.3 4.5 3.6 6.9	15 10 17 10 29 10 11 19 16 37	TD 0 0 0 1 2 0 1 0 0 1 1	Rec 3 2 1 1 3 0 3 8 3	Yds 11 18 9 11 27 0 10 123 68 45	3.7 9.0 9.0 11.0 9.0 0.0 3.3 15.4 22.7 15.0	12 11 9 11 21 0 5 67 56t 32t	TD 0 0 0 0 0 0 0 0 1 1 1	45 61 45 59 132 40 73 182 118
9/4 9/14 9/21 9/28 10/2 10/12 10/19 10/26 11/9 11/16 11/23	at Seattle N.Y. Jets at Detroit at Chicago Minnesota at Miami Carolina at New Orleans Chicago Philadelphia at Minnesota	Att 12 13 11 17 13 14 12 13 14 10 25	Yds 34 43 36 48 105 40 63 59 50 69 125	Avg 2.8 3.3 3.3 2.8 8.1 2.9 5.3 4.5 3.6 6.9 5.0	15 10 17 10 29 10 11 19 16 37 16	TD 0 0 0 1 2 0 1 0 0 1 1 1	Rec 3 2 1 1 3 0 3 8 3 3 2	Yds 11 18 9 11 27 0 10 123 68 45 13	3.7 9.0 9.0 11.0 9.0 0.0 3.3 15.4 22.7 15.0 6.5	12 11 9 11 21 0 5 67 56t 32t 10t	TD 0 0 0 0 0 0 0 1 1 1 1	45 61 45 59 132 40 73 182 118 114
9/4 9/14 9/21 9/28 10/2 10/12 10/19 10/26 11/9 11/16 11/23 11/30	at Seattle N.Y. Jets at Detroit at Chicago Minnesota at Miami Carolina at New Orleans Chicago Philadelphia at Minnesota New England	Att 12 13 11 17 13 14 12 13 14 10 25 21	Yds 34 43 36 48 105 40 63 59 50 69 125 98	Avg 2.8 3.3 3.3 2.8 8.1 2.9 5.3 4.5 3.6 6.9 5.0 4.7	15 10 17 10 29 10 11 19 16 37 16 24	TD 0 0 0 1 2 0 0 1 1 0 0 1 1 0 0 0 1 1 0 0 0 1 1 0 0 0 1 1 0 0 0 1 1 0 0 0 0 1 1 0	Rec 3 2 1 1 3 0 3 8 3 3 2 2 2	Yds 11 18 9 11 27 0 10 123 68 45 13 17	3.7 9.0 9.0 11.0 9.0 0.0 3.3 15.4 22.7 15.0 6.5 8.5	12 11 9 11 21 0 5 67 56t 32t 10t 12	TD 0 0 0 0 0 0 0 1 1 1 0 0	45 61 45 59 132 40 73 182 118 114 138 115
9/4 9/14 9/21 9/28 10/2 10/12 10/19 10/26 11/9 11/16 11/23 11/30 12/8	at Seattle N.Y. Jets at Detroit at Chicago Minnesota at Miami Carolina at New Orleans Chicago Philadelphia at Minnesota New England Atlanta	Att 12 13 11 17 13 14 12 13 14 10 25 21 13	Yds 34 43 36 48 105 40 63 59 50 69 125 98 73	Avg 2.8 3.3 3.3 2.8 8.1 2.9 5.3 4.5 3.6 6.9 5.0 4.7 5.6	15 10 17 10 29 10 11 19 16 37 16 24 22	TD 0 0 0 1 2 0 1 0 0 1 1 1 0 1 1	Rec 3 2 1 1 3 0 3 8 3 3 2 2 5 5	Yds 11 18 9 11 27 0 10 123 68 45 13 17 33	3.7 9.0 9.0 11.0 9.0 0.0 3.3 15.4 22.7 15.0 6.5 8.5 6.6	12 11 9 11 21 0 5 67 56t 32t 10t 12 13	TD 0 0 0 0 0 0 0 1 1 1 0 1	45 61 45 59 132 40 73 182 118 114 138 115
9/4 9/14 9/21 9/28 10/2 10/12 10/19 11/29 11/16 11/23 11/30 12/8 12/14	at Seattle N.Y. Jets at Detroit at Chicago Minnesota at Miami Carolina at New Orleans Chicago Philadelphia at Minnesota New England Atlanta at Buffalo	Att 12 13 11 17 13 14 12 13 14 10 25 21 13 15	Yds 34 43 36 48 105 40 63 59 50 69 125 98 73 97	Avg 2.8 3.3 3.3 2.8 8.1 2.9 5.3 4.5 3.6 6.9 5.0 4.7 5.6 6.5	15 10 17 10 29 10 11 19 16 37 16 24 22 22	TD 0 0 0 1 2 0 1 0 0 1 1 1 0 1 1 1	Rec 3 2 1 1 1 3 0 3 8 3 3 2 2 2 5 2	Yds 11 18 9 11 27 0 10 123 68 45 13 17 33 11	3.7 9.0 9.0 11.0 9.0 0.0 3.3 15.4 22.7 15.0 6.5 8.5 6.6 5.5	12 11 9 11 21 0 5 67 56t 32t 10t 12 13 12	TD 0 0 0 0 0 0 0 1 1 1 0 1 0 0	45 61 45 59 132 40 73 182 118 114 138 115 106
9/4 9/14 9/21 9/28 10/2 10/12 10/19 10/26 11/9 11/16 11/23 11/30 12/8 12/14 12/21	at Seattle N.Y. Jets at Detroit at Chicago Minnesota at Miami Carolina at New Orleans Chicago Philadelphia at Minnesota New England Atlanta at Buffalo at Tampa Bay	Att 12 13 11 17 13 14 12 13 14 10 25 21 13 15 17	Yds 34 43 36 48 105 40 63 59 50 69 125 98 73 97	2.8 3.3 3.3 2.8 8.1 2.9 5.3 4.5 3.6 6.9 5.0 4.7 5.6 6.5 5.8	15 10 17 10 29 10 11 19 16 37 16 24 22 22 44t	TD 0 0 0 1 2 0 0 1 1 0 0 1 1 1 1 1 1	Rec 3 2 1 1 1 3 0 0 3 8 8 3 3 2 2 2 5 2 1	Yds 11 18 9 11 27 0 10 123 68 45 13 17 33 11 5	3.7 9.0 9.0 11.0 9.0 0.0 3.3 15.4 22.7 15.0 6.5 8.5 6.6 5.5	12 11 9 11 21 0 5 67 56t 32t 10t 12 13 12 5	TD 0 0 0 0 0 0 0 1 1 1 0 0 0 0 0 0 0 0 0	45 61 45 59 132 40 73 182 118 114 138 115 106 108
9/4 9/14 9/21 9/28 10/2 10/12 10/19 11/9 11/16 11/23 11/30 12/8 12/14	at Seattle N.Y. Jets at Detroit at Chicago Minnesota at Miami Carolina at New Orleans Chicago Philadelphia at Minnesota New England Atlanta at Buffalo	Att 12 13 11 17 13 14 12 13 14 10 25 21 13 15	Yds 34 43 36 48 105 40 63 59 50 69 125 98 73 97	2.8 3.3 3.3 2.8 8.1 2.9 5.3 4.5 3.6 6.9 5.0 4.7 5.6 6.5 5.8 3.8	15 10 17 10 29 10 11 19 16 37 16 24 22 22 44t 22	TD 0 0 0 1 2 0 0 1 1 0 0 1 1 1 1 0 0 0 0 1	Rec 3 2 1 1 3 3 0 3 8 3 3 2 2 2 5 5 2 1 1 3	Yds 11 18 9 11 27 0 10 123 68 45 13 17 33 11 5 26	3.7 9.0 9.0 11.0 9.0 0.0 3.3 15.4 22.7 15.0 6.5 8.5 6.6 5.5 5.0 8.7	12 11 9 11 21 0 5 67 56t 32t 10t 12 13 12 5	TD 0 0 0 0 0 0 0 1 1 1 0 1 0 0	45 61 45 59 132 40 73 182 118 114 138 115 106 108 104 126
9/4 9/14 9/21 9/28 10/2 10/12 10/19 10/26 11/9 11/16 11/23 11/30 12/8 12/14 12/21 12/28 TOTAL	at Seattle N.Y. Jets at Detroit at Chicago Minnesota at Miami Carolina at New Orleans Chicago Philadelphia at Minnesota New England Atlanta at Buffalo at Tampa Bay Detroit S (16/16)	Att 12 13 11 17 13 14 10 25 21 13 15 17 26 246	Yds 34 43 36 48 105 40 63 59 50 69 125 98 73 97 99 100 1,139	2.8 3.3 3.3 2.8 8.1 2.9 5.3 4.5 3.6 6.9 5.0 4.7 5.6 6.5 5.8 3.8	15 10 17 10 29 10 11 19 16 37 16 24 22 22 44t 22	TD 0 0 0 1 1 2 0 0 1 1 0 0 1 1 1 0 0 9	Rec 3 2 1 1 1 3 3 0 3 8 8 3 3 2 2 2 5 2 1 1 3 3 42	Yds 11 18 9 11 27 0 10 123 68 45 13 17 33 11 5 26	3.7 9.0 9.0 11.0 0.0 3.3 15.4 22.7 15.0 6.5 6.6 5.5 5.0 8.7	12 11 9 11 21 0 5 67 56t 32t 10t 12 13 12 5 15	TD 0 0 0 0 0 0 1 1 1 0 0 0 0 0 0 0 0 0 0	45 61 45 59 132 40 73 182 118 114 138 115 106 108 104 126
9/4 9/14 9/21 9/28 10/2 10/12 10/19 10/26 11/9 11/16 11/23 11/30 12/8 12/14 12/21 12/28 TOTAL :	at Seattle N.Y. Jets at Detroit at Chicago Minnesota at Miami Carolina at New Orleans Chicago Philadelphia at Minnesota New England Atlanta at Buffalo at Tampa Bay Detroit S (16/16) Dallas	Att 12 13 11 17 13 14 12 13 14 10 25 21 13 15 17 26	Yds 34 43 36 48 105 40 63 59 50 69 125 98 73 97 99 100 1,139	2.8 3.3 2.8 8.1 2.9 5.3 4.5 6.9 5.0 4.7 5.6 6.5 5.8 3.8	15 10 17 10 29 10 11 19 16 37 16 24 22 22 44t 22 44t 29	TD 0 0 0 1 1 2 0 0 1 1 0 0 1 1 1 0 0 9 0	Rec 3 2 1 1 1 3 0 3 3 8 8 3 3 2 2 2 5 5 2 1 3 3 42 1	Yds 11 18 9 11 27 0 10 123 68 45 13 17 33 11 5 26 427	3.7 9.0 9.0 11.0 0.0 3.3 15.4 22.7 15.0 6.5 8.5 5.0 8.7	12 11 9 11 21 0 5 67 56t 32t 10t 12 5 15 67	TD 0 0 0 0 0 0 0 1 1 1 0 0 0 0 0 0 0 0 0	45 61 45 59 132 40 73 182 118 114 138 115 106 108 104 126
9/4 9/14 9/21 9/28 10/2 10/12 10/19 10/26 11/9 11/16 11/23 11/30 12/8 12/14 12/21 12/28 TOTAL	at Seattle N.Y. Jets at Detroit at Chicago Minnesota at Miami Carolina at New Orleans Chicago Philadelphia at Minnesota New England Atlanta at Buffalo at Tampa Bay Detroit S (16/16)	Att 12 13 11 17 13 14 10 25 21 13 15 17 26 246	Yds 34 43 36 48 105 40 63 59 50 69 125 98 73 97 99 100 1,139	2.8 3.3 3.3 2.8 8.1 2.9 5.3 4.5 3.6 6.9 5.0 4.7 5.6 6.5 5.8 3.8	15 10 17 10 29 10 11 19 16 37 16 24 22 22 44t 22	TD 0 0 0 1 1 2 0 0 1 1 0 0 1 1 1 0 0 9	Rec 3 2 1 1 1 3 3 0 3 8 8 3 3 2 2 2 5 2 1 1 3 3 42	Yds 11 18 9 11 27 0 10 123 68 45 13 17 33 11 5 26	3.7 9.0 9.0 11.0 0.0 3.3 15.4 22.7 15.0 6.5 6.6 5.5 5.0 8.7	12 11 9 11 21 0 5 67 56t 32t 10t 12 13 12 5 15	TD 0 0 0 0 0 0 1 1 1 0 0 0 0 0 0 0 0 0 0	45 61 45 59 132 40 73 182 118 114 138 115 106 108 104 126

		Rus							Receiv	ing		
2015	Opponent	Att	Yds	Avg	LG	TD	Rec	Yds	Avg	ĽG	TD	Total
9/13	at Chicago	19	85	4.5	16	1	2	14	7.0	9	0	99
9/20	Seattle	3	9	3.0	8	0	0	0	0.0	0	0	9
9/28	Kansas City	10	46	4.6	13	0	3	41	13.7	26	0	87
10/4	at San Francisco	18	90	5.0	15	0	1	3	3.0	3	0	93
10/11	St. Louis	13	27	2.1	8	0	1	8	8.0	8	0	35
10/18	San Diego	4	3	0.8	3	0	2	17	8.5	12	0	20
11/1	at Denver	11	38	3.5	15	1	1	9	9.0	0	0	47
11/8	at Carolina	5	10	2.0	7	0	0	0	0.0	0	0	10
11/15	Detroit					active (g	roin)					
11/22	at Minnesota	22	100	4.5	27	0	1	6	6.0	6	0	106
11/26	Chicago	17	105	6.2	29	0	4	34	8.5	25t	1	139
12/3	at Detriot	5	4	0.8	2	0	1	-3	-3.0	-3	0	1
12/13	Dallas	24	124	5.2	24	1	1	24	24.0	24	0	148
12/20	at Oakland	11	23	2.1	8	0	0	0	0.0	0	0	23
12/27	at Arizona	12	60	5.0	25	0	1	28	28.0	28t	1	88
1/3	Minnesota	13	34	2.6	11	0	2	7	3.5	14	0	41
	S (15/12)	187	758	4.1	29	3	20	188	9.4	28t	2	946
1/10	at Washington	12	63	5.3	30	1	0	0	0.0	0	0	63
1/16	at Arizona	12	89	7.4	61	0	2	2	1.0	4	0	91
PLAYO	FF TOTALS (2/2)	24	152	6.3	61	1	2	2	1.0	4	0	154
			F	Rushing					Receiv	ing		
2016	Opponent	Att	Yds	Avg	LG	TD	Rec	Yds	Avg	ĹG	TD	Total
9/11	at Jacksonville	14	61	4.4	28	0	1	17	17.0	17	0	78
9/18	at Minnesota	12	50	4.2	13	0	0	0	0.0	0	0	50
9/25	Detroit	17	103	6.1	25	0	1	2	2.0	2	0	105
10/9	N.Y. Giants	11	81	7.4	31	0	1	3	3.0	3	0	84
10/16	Dallas	17	65	3.8	25	0	1	6	6.0	6	0	71
Games	6-16			In	jured F	Reserve	ankle)					
TOTAL	S (5/5)	71	360	5.1	31	0	4	28	7.0	17	0	388
	• •											



LANE'S 2017 SEASON

at GB (9/10): Started at RCB in base and had one solo tackle before being ejected after apparently throwing a punch at an opponent. SF (9/17): Started at RCB and had five solo stops.

LANE'S 2017 GAME-BY-GAME

Game	G/S	Т	S	Α	QB	Yds.	QH	Int.	Yds.	PD	FF	FR	Yds.
at GB (9/10)	1/1	1	1	0	0.0	0.0	0	0	0	0	0	0	0
SF (9/17)	1/1	5	5	0	0.0	0.0	0	0	0	0	0	0	0
Totals	2/2	6	6	0	0.0	0.0	0	0	0	0	0	0	0

LANE'S SINGLE-GAME HIGHS

Tackles: 7 at Arizona (10/23/16) Sacks: None **FF:** 1 vs. Arizona (11/23/14) **FR:** None

Int.: 1 twice, last at Arizona (1/3/16)

ADDITIONAL STATS

Special Teams Tackles: 2012 (5), 2013 (13), 2014 (1), 2015 (1), 2016 (3); Career: (23). Postseason Special Teams Tackles: 2012 (2), 2013 (3), 2014 (3), 2015 (0); Career: (8).

LANE'S	NFL	RE	CC	RI)										
		Ta	ackle			icks			eptio						
Club	G/S	Tk	l So	Ast	QB	Yds	No	Yds	Avg	LG	TD	PD	FF	FR	Yds
2012 Seattle	13/3	10	5	5	0.0	0.0	0	0	0.0	0	0	0	0	0	0
2013 Seattle	15/0	12	9	3	0.0	0.0	0	0	0.0	0	0	4	0	0	0
2014 Seattle	7/1	12	8	4	0.0	0.0	0	0	0.0	0	0	3	1	0	0
2015 Seattle	6/2	11	10	1	0.0	0.0	2	60	30.0	54	0	6	0	0	0
2016 Seattle	16/9	46	33	13	0.0	0.0	0	0	0.0	0	0	3	0	0	0
2017 Seattle	2/2	6	6	0	0.0	0.0	0	0	0.0	0	0	0	0	0	0
NFL TOTALS	59/17	97	71	26	0.0	0.0	2	60	30.0	54	0	16	1	0	0
					POS	TSEA	SON	1							
		Ta	ckles	•	Sa	cks		Inter	cepti	ons					
Club	G/S	Tkl	So	Ast	QB	Yds	No	Yds	Avg	LG	TD	PD	FF	FR Y	/ds
2012 Seattle	2/0			8	Speci	al Tear	ns Or	nly							
2013 Seattle	3/0	1	1	0	0.0	0.0	0	0	0.0	0	C	0	0	0	0
2014 Seattle	3/0	7	5	2	0.0	0.0	1	14	14.0	14) 1	0	0	0
2015 Seattle	2/1	4	2	2	0.0	0.0	0	0	0.0	0	C) 1	0	0	0
2016 Seattle	2/1	7	5	2	0.0	0.0	0	0	0.0	0	C	0	0	0	0
NFL TOTALS	12/2	19	13	6	0.0	0.0	1	14	14.0	14	. (2	0	0	0



LOCKETT'S 2017 SEASON

at GB (9/10): Saw action at WR and as the punt and kickoff returner. Averaged 30.3 yards on three kickoff returns. SF (9/17): Led team with 64 receiving yards and tied for team high with six catches.

2017	Opponent	No	Yds	Avg	LG	TD
09/10	at Green Bay	1	8	8.0	8	0
09/17	San Francisco	6	64	10.7	22	0
TOTAL	S (2/1)	7	72	10.3	22	0

LOC	KETT	'S N	FL	REC	COF	RD						
Year 2015 2016 2017	Club Seattle Seattle Seattle	G/ 3 16/ 15/ 2/	8 9	No 51 41 7		Yds 664 597 72		Avg 13.0 14.6 10.3	L(49 57 22	t 't	TE)
NFL	TOTALS	33/1	8	99		1,333		13.5	57	t	7	7
				Kicko	off Ret	turns			Punt	Retur	ns	
Year 2015 2016 2017 NFL TO	Club Seattle Seattle Seattle DTALS	G/S 16/8 15/9 2/1 33/18	No 33 23 5	Yds 852 606 137 1,595	Avg 25.8 26.3 27.4 26.1	LG 105t 46 43 105t	1 0 0	No 40 29 4 73	Yds 379 243 7 629	9.5 8.4 1.8 8.6	66 62 7	1 0 0
					POS'	TSEAS	SON					
Year 2015	Club Seattle	G/ : 2/	_	No 4		Yds 110		Avg 27.5	L (TE 1	
NFL	TOTALS	2/	0	4		110		27.5	3	5	1	1
				Kicko	off Ret	turns			Punt	Retur	ns	
Year	Club	G/S	No	Yds	Avg	LG	TD	No	Yds	Avg	LG	TD
2015	Seattle	2/0	4	104	26.0	50	0	4	18	4.5	8	0
NFL TO	OTALS	2/0	4	104	26.0	50	0	4	18	4.5	8	0

LOCKETT'S SINGLE-GAME HIGHS

Most Rec.: 7, 2 Times, Last vs. L.A. Rams (12/15/16)
Most TDs: 2, 2 Times, Last at Baltimore (12/13/15)
Most TDs: 2, 2 Times, Last at Baltimore (12/13/15)
Longest Rec.: 57t vs. L.A. Rams (12/15/16)

ADDITIONAL STATS

Rushing: 2015: (Rushed 5 times for 20 yards, 4.0 avg., with a long of 8.), 2016: (Rushed 6 times for 114 yards, 19.0 avg, with a long of 75 and 1 TD); Career: (Rushed 11 times for 134 yards, 12.2 avg, with a long of 75 and 1 TD).

LOCKETT'S GAME-BY-GAME RECEIVING

2015	Opponent	No	Yds	Avg	LG	TD	2016	Opponent	No	Yds	Avg	LG	TD
9/13	at St. Louis	4	34	8.5	12	0	9/11	Miami	3	17	5.7	6	0
9/20	at Green Bay	2	17	8.5	17	0	9/18	at L.A. Rams	4	99	24.8	53	0
9/27	Chicago	0	0	0.0	0	0	9/25	San Francisco	0	0	0.0	0	0
10/5	Detroit	4	58	14.5	23	0	10/2	at N.Y. Jets	1	13	13.0	13	0
10/11	at Cincinnati	2	29	14.5	22	0	10/16	Atlanta	3	23	7.7	10	0
10/18	Carolina	0	0	0.0	0	0	10/23	at Arizona	2	13	6.5	8	0
10/22	at San Francisco	5	79	15.8	43t	1	10/30	at New Orleans	4	32	8.0	10	0
11/1	at Dallas	3	36	12.0	16	0	11/7	Buffalo	1	17	17.0	17	0
11/15	Arizona	1	7	7.0	7	0	11/13	at New England	3	72	24.0	36	0
11/22	San Francisco	4	48	12.0	24t	2	11/20	Philadelphia	2	39	19.5	30	0
11/29	Pittsburgh	3	38	12.7	16	0	11/27	at Tampa Bay	0	0	0.0	0	0
12/6	at Minnesota	7	90	12.9	29	0	12/4	Carolina	5	63	12.6	40	0
12/13	at Baltimore	6	104	17.3	49t	2	12/11	at Green Bay	4	41	10.3	15	0
12/20	Cleveland	5	55	11.0	27t	1	12/15	L.A. Rams	7	130	18.6	57t	1
12/27	St. Louis	3	33	11.0	16	0	12/24	Arizona	2	38	19.0	28	0
1/3	at Arizona	2	36	18.0	36	0	TOTAL	LS (15/9)	41	597	14.6	57t	1
TOTAL	-S (16/8)	51	664	13.0	49t	6		()					
1/10	at Minnesota	1	35	35.0	35	0							
1/17	at Carolina	3	75	25.0	33t	1_							
PLAY	OFF TOTALS (2/0)	4	110	27.5	35	1							



McDONALD'S 2017 SEASON

at GB (9/10): Saw limited action at linebacker and a key member of special teams. SF (9/17): Saw action on special teams and had a tackle.

McDONALD'S 2017 GAME-BY-GAME

Game	G/S	Т	S	Α	QB	Yds.	QH	Int.	Yds.	PD	FF	FR	Yds.
at GB (9/10)	1/0	0	0	0	0.0	0.0	0	0	0	0	0	0	0
SF (9/17)	1/0	Sp	ecial	Tear	ns Or	ıly							
Totals	2/0	0	0	0	0.0	0.0	0	0	0	0	0	0	0
Additional Stats: Special Teams Tackles: 1.													

McDONALD'S NFL RECORD															
		Ta	ckle	s	Sa	cks		Interd	eptio	ns					
Club	G/S	Tkl	So	Ast	QB	Yds	No	Yds	Avg	LG	TD	PD	FF	FR '	Yds
2014 Indianapolis	12/0	0	0	0	0.0	0.0	0	0	0.0	0	0	0	0	0	0
2015 Indianapolis	1/0	- 1	0	1	0.0	0.0	0	0	0.0	0	0	0	0	0	0
New England	1/0	0	0	0	0.0	0.0	0	0	0.0	0	0	0	0	0	0
Oakland	1/0	0	0	0	0.0	0.0	0	0	0.0	0	0	0	0	0	0
2016 Seattle	14/0	0	0	0	0.0	0.0	0	0	0.0	0	0	1	0	0	0
2017 Seattle	2/0	0	0	0	0.0	0.0	0	0	0.0	0	0	0	0	0	0
NFL TOTALS	31/0	1	0	1	0.0	0.0	0	0	0.0	0	0	1	0	0	0
					POS	TSEA	SOI	N							
		Ta	ckle	s	Sa	cks		Interd	eptio	ns					
Club	G/S	Tkl	So	Ast	QB	Yds	No	Yds	Avg	LG	TD	PD	FF	FR '	Yds
2014 Indianapolis	3/0	0	0	0	0.0	0.0	0	0	0.0	0	0	0	0	0	0
2016 Seattle	2/0	0	0	0	0.0	0.0	0	0	0.0	0	0	0	0	0	0
NFL TOTALS	5/0	0	0	0	0.0	0.0	0	0	0.0	0	0	0	0	0	0

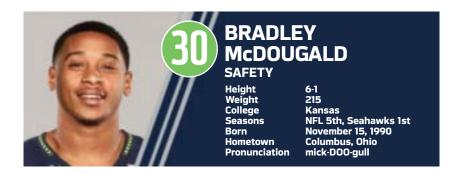
McDONALD'S SINGLE-GAME HIGHS

Tackles: 1 vs. New Orleans (10/25/15) FF: None Sacks: None FR: None

Int.: None

ADDITIONAL STATS

Special Teams Tackles: 2014 (13), 2015 (0), 2016 (8), 2017 (1); Career: 22.



McDOUGALD'S NFL RECORD

at GB (9/10): Saw limited action at safety and a key member of special teams. SF (9/17): Saw action as a third safety on defense and and had three special teams tackles.

McDOUGALD'S 2017 GAME-BY-GAME

Game	G/S	Т	S	Α	QB	Yds.	QH	Int.	Yds.	PD	FF	FR	Yds.
at GB (9/10)	1/0	0	0	0	0.0	0.0	0	0	0	0	0	0	0
SF (9/17)	1/0	0	0	0	0.0	0.0	0	0	0	0	0	0	0
Totals	2/0	0	0	0	0.0	0.0	0	0	0	0	0	0	0
Additional Stats: Special Teams Tackles: 3.													

McDOUGALD'S NFL RECORD															
Tackles Sacks Interceptions Club G/S Tkl So Ast QB Yds No Yds Avg LG TD PD FF FR Yds															
Club	G/S	Tkl	So	Ast	QB	Yds	No	Yds	Avg	LG	TD	PD	FF	FR '	Yds
2013 Kansas City	1/0	0	0	0	0.0	0.0	0	0	0.0	0	0	0	0	0	0
Tampa Bay	3/0	0	0	0	0.0	0.0	0	0	0.0	0	0	0	0	0	0
2014 Tampa Bay	15/5	46	37	9	0.0	0.0	1	0	0.0	0	0	7	0	0	0
2015 Tampa Bay	16/15	87	67	20	0.0	0.0	2	1	0.5	1	0	4	0	0	0
2016 Tampa Bay	16/16	91	79	12	0.0	0.0	2	32	16.0	32	0	10	0	1	6
2017 Seattle	2/0	0	0	0	0.0	0.0	0	0	0.0	0	0	0	0	0	0
NFL TOTALS	53/36	224	183	41	0.0	0.0	5	33	6.6	32	0	21	0	1	6

McDOUGALD'S SINGLE-GAME HIGHS

Tackles: 15 at Carolina (12/14/14)

FF: None

Sacks: None

FR: 1 vs. Chicago (11/13/16)

Int.: 1 five times, last vs. Seattle (11/27/16)

ADDITIONAL STATS

Special Teams Tackles: 2014 (4), 2017 (3); Career: (7).



McDOWELL'S 2017 SEASON

Began the season on NFI.



McEVOY'S 2017 SEASON

at GB (9/10): Saw action at WR and on special teams.

2017 09/10	Opponent at Green Bay	No 0	Yds 0	Avg 0.0	LG 0	TD 0	2016 09/11	Opponent Miami	No 0	Yds 0	Avg 0.0	LG 0	TD 0
09/17	San Francisco	0	0	0.0	0	0	09/18	at L.A. Rams	lı	nactive			
TOTAL	.S (2/0)	0	0	0.0	0	0	09/25	San Francisco	0	0	0.0	0	0
	, ,						10/02	at N.Y. Jets	1	42	42.0	42t	1
							10/16	Atlanta	1	17	17.0	17	0
							10/23	at Arizona	1	10	10.0	10	0
							10/30	at New Orleans	0	0	0.0	0	0
							11/07	Buffalo	0	0	0.0	0	0
							11/13	at New England	lı lı	nactive			
							11/20	Philadelphia	0	0	0.0	0	0
							11/27	at Tampa Bay	0	0	0.0	0	0
							12/04	Carolina	1	14	14.0	14	0
							12/11	at Green Bay	3	41	13.7	21t	1
							12/15	L.A. Rams	0	0	0.0	0	0
							12/24	Arizona	0	0	0.0	0	0
							1/1/17	at San Francisco	2	16	8.0	9	0
							TOTAL	.S (14/0)	9	140	15.6	42t	2
							01/07	Detroit	0	0	0.0	0	0
							01/14	at Atlanta	0	0	0.0	0	0
							TOTAL	.S (2/0)	0	0	0.0	0	0

McE	VOY'S	NFL I	RECOF	RD				
Year 2016 2017	Club Seattle Seattle	G/S 14/0 1/0	No 9 0	Yds 140 0	Avg 15.6 0.0	LG 42t 0	TD 2 0	
NFL TO	OTALS	15/0	9 PO	140 STSEASOI	15.6	42t	2	
Year 2016	Club Seattle	G/S 2/0	No 0	Yds 0	Avg 0.0	LG 0	TD 0	
NFL TO	OTALS	2/0	0	0	0.0	0	0	

McEVOY'S SINGLE-GAME HIGHS

 Most Rec.:
 3 at Green Bay (12/11/16)
 Most Yards:

 Most TDs:
 1, 2 Time, Last Green Bay (12/11/16)
 Longest Rec

Most Yards: 42 at N.Y. Jets (10/2/16) Longest Reception: 42t at N.Y. Jets (10/2/16)

ADDITIONAL STATS

Special Teams Tackles: 2016 (blocked punt). Passing: 2016 (1 for 1, 43 yards).



McKISSIC'S 2017 SEASON

at GB (9/10): Inactive. SF (9/17): Inactive.

			Rushing						Receivi	ing		
2017	Opponent	Att	Yds	Avg	LG	TD	Rec	Yds	Avg	ĽG	TD	Total
09/10	at Green Bay	In	active	_					_			
09/17	San Francisco	In	active									
TOTAL	S (0/0)	0	0	0.0	0	0	0	0	0.0	0	0	0

McKISSIC	C'S N	IFL	REC	COR	D									
Rushing Receiving														
Club	G/S	Att	Yds	Avg	LG	TD	No	Yds	Avg	LG	TD			
2016 Seattle	1/0	1	2	2.0	2	0	2	16	8.0	10	0			
2017 Seattle	0/0	0	0	0.0	0	0	0	0	0.0	0	0			
NFL TOTALS	1/0	1	2	2.0	2	0	2	16	8.0	10	0			
				POST	SEAS	ON								
			Rus	hing				Re	eceivin	g				
Club	G/S	Att	Yds	Avg	LG	TD	No	Yds	Avg.	LG	TD			
2016 Seattle	2/0	1	3	3.0	3	0	1	5	5.0	5	0			
NFL TOTALS	2/0	1	3	3.0	3	0	1	5	5.0	5	0			

McKISSIC'S SINGLE-GAME HIGHS

Rush Attempts: 1 at San Francisco (1/1/17) Rush Yards: 2 at San Francisco (1/1/17) Longest Rush: 2 at San Francisco (1/1/17) Most Rush TDs: None Receiving
Most Rec.: 2 at San Francisco (1/1/17)
Most Rec. Yards: 16 at San Francisco (1/1/17)
Longest Reception: 10 at San Francisco (1/1/17)
Most Rec. TDs: None



MADDEN'S 2017 SEASON

at GB (9/10): Made first-career start at FB. SF (9/17): Started at FB.

			Rushing						Receivi	ing		
2017	Opponent	Att	Yds	Avg	LG	TD	Rec	Yds	Avg	ĽG	TD	Total
09/10	at Green Bay	0	0	0.0	0	0	0	0	0.0	0	0	0
09/17	San Francisco	0	0	0.0	0	0	0	0	0.0	0	0	0
TOTALS	5 (2/2)	0	0	0.0	0	0	0	0	0.0	0	0	0

MADDEN'S NFL RECORD

			Rus	hing				R	eceivir	ng	
Club	G/S	Att	Yds	Avg	LG	TD	No	Yds	Avg	LG	TD
2016 Seattle	Injur	ed Res	serve	_					_		
2017 Seattle	2/2	0	0	0.0	0	0	0	0	0.0	0	0
NFL TOTALS	2/2	0	0	0.0	0	0	0	0	0.0	0	0

MADDEN'S SINGLE-GAME HIGHS

Rushing Rush Attempts: None Rush Yards: None Longest Rush: None Most Rush TDs: None Receiving
Most Rec.: None
Most Rec. Yards: None
Longest Reception: None
Most Rec. TDs: None



ODHIAMBO'S 2017 SEASON

at GB (9/10): Made first-career start at LT. SF (9/17): Started at LT.

ODHIAMBO'S NFL RECORD

Year Team	_	GP/GS	Postseason
2016 Seattle	_	8/0	1/0
2017 Seattle	_	2/2	
NFL TOTALS	_	10/2	1/0



OTT'S 2017 SEASON

at GB (9/10): Handled snapping duties. SF (9/17): Handled snapping duties.

OTT'S NFL RECORD

Year Team		GP/GS	Postseason
2015 N.Y. Giants	_	1/0	
2016 Cincinnati	_	3/0	
Seattle	_	-	2/0
2017 Seattle	_	2/0	
NFL TOTALS	_	6/0	2/0

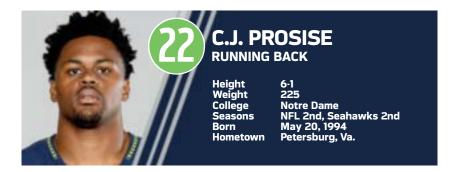


POCIC'S 2017 SEASON

at GB (9/10): Saw action on special teams. SF (9/17): Saw action on special teams.

POCIC'S NFL RECORD

Year Team	_	GP/GS	Postseason
2017 Seattle	_	2/0	
NFL TOTALS	-	2/0	0/0



PROSISE'S 2017 SEASON

at GB (9/10): Saw action at RB. SF (9/17): Saw action at RB.

			F	Rushing					Receiv	ing		
2017	Opponent	Att	Yds	Avg	LG	TD	Rec	Yds	Avg	LG	TD	Total
09/10	at Green Bay	4	11	2.8	8	0	0	0	0.0	0	0	11
09/17	San Francisco	0	0	0.0	0	0	3	22	7.3	9	0	22
TOTAL	LS (2/0)	4	11	2.8	8	0	3	22	7.3	9	0	33

PR	OSISE	E'S N	FL F	REC	ORI)						
	_				hing					eceivir	_	
	Team	G/S	Att	Yds	Avg	LG	TD	No	Yds	Avg	LG	TD
2016	Seattle	6/2	30	172	5.7	72t	1	17	208	12.2	43	0
2017	Seattle	2/0	4	11	2.8	8	0	3	22	7.3	9	0
NFL T	OTALS	8/2	34	183	5.7	72t	1	20	230	11.5	43	0

PROSISE'S SINGLE-GAME HIGHS

RUSHING

Rush Attempts: 17 at New England (11/13/16) Rush Yards: 76 vs. Philadelphia (11/20/16) Longest Rush: 72t vs. Philadelphia (11/20/16)

Most Rush TDs: 1 vs. Philadelphia (11/20/16)

RECEIVING

Most Rec.: 7 at New England (11/13/16)
Most Rec. Yards: 87 at New England (11/13/16)
Longest Reception: 43 at New Orleans (10/30/16)

Most Rec. TDs: None

PROSISE'S GAME-BY-GAME

			F	Rushing	J				Receiv	ing			
2016	Opponent	Att	Yds	Avg	LG	TD	Rec	Yds	Avg	LG	TD	Total	
9/11	Miami	1	-2	-2.0	-2	0	1	13	13.0	13	0	11	
Games	2-5			Ir	nactive	(wrist)							
10/23	at Arizona	1	0	0.0	0	0	2	17	8.5	9	0	17	
10/30	at New Orleans	4	23	5.8	8	0	4	80	20.0	43	0	103	
11/7	Buffalo	3	9	3.0	4	0	1	6	6.0	6	0	15	
11/13	at New England	17	66	3.9	10	0	7	87	12.4	38	0	153	
11/20	Philadelphia	4	76	19.0	72t	1	2	5	2.5	5	0	81	
Games	11-16			Ir	nactive	(shoulder))						
TOTAL	LS (6/2)	30	172	5.7	72T	1	17	208	12.2	43	0	380	_
1/7	Detroit			Ir	nactive	(shoulder))						
1/14	at Atlanta			Ir	nactive	(shoulder))						
TOTAL	LS (0/0)	0	0	0.0	0	0	0	0	0.0	0	0	0	_



RAWLS' 2017 SEASON

at GB (9/10): Inactive (ankle). SF (9/17): Started at RB and had five rushes for four yards.

			R	Rushing					Receiv	ing			
2017	Opponent	Att	Yds	Avg	LG	TD	Rec	Yds	Avg	LG	TD	Total	
09/10	at Green Bay	Ina	active	(ankle)									
09/17	San Francisco	5	4	0.8	7	0	0	0	0.0	0	0	4	
TOTAL	LS (1/1)	5	4	0.8	7	0	0	0	0.0	0	0	4	_

RA	WLS'	NFL	REC	COR	D							
					Rushir	ng			R	eceiving		
Club	Team G/S Att Yds Avg LG TD No Yds Avg LG TD										TD	
2015	Seattle	13/7	147	830	5.6	69t	4	9	76	8.4	31t	1
2016	Seattle	9/7	109	349	3.2	45t	3	13	96	7.4	20	0
2017	Seattle	1/1	5	4	8.0	7	0	0	0	0.0	0	0
NFL TO	OTALS	23/15	261	1,183	4.5	69t	7	22	172	7.8	31t	1
					POS ₁	SEAS	ON					
					Rushin	g			R	eceiving		
Club	Team	G/S	Att	Yds	Avg	LG	TD	No	Yds	Avg	LG	TD
2015	Seattle			Ir	_	Reserve	e (ankle)					
2016	Seattle	2/2	38	195	5.1	32	1 ′	1	1	1.0	1	0
NFL TO	OTALS	2/2	38	195	5.1	32	1	1	1	1.0	1	0

RAWLS' SINGLE-GAME HIGHS

RUSHING

Rush Attempts: 30 vs. San Francisco (11/22/15) Rush Yards: 209 vs. San Francisco (11/22/15) Longest Rush: 69t at Cincinnati (10/11/15) Most Rush TDs: 2 vs. Carolina (12/4/16)

RECEIVING

Most Rec.: 3 three times, last at L.A. Rams (9/18/16) Most Rec. Yards: 46 vs. San Francisco (11/22/15) Longest Reception: 31t vs. San Francisco (11/22/15) Most Rec. TDs: 1 vs. San Francisco (11/22/15)

RAWLS' GAME-BY-GAME

			F	Rushing			Receiving						
2015	Opponent	Att	Yds	Avg	LG	TD	Rec	Yds	Avg	LG	TD	Total	
9/13	at St. Louis	2	5	2.5	4	0	0	0	0.0	0	0	5	
9/20	at Green Bay	0	0	0.0	0	0	0	0	0.0	0	0	0	
9/27	Chicago	16	104	6.5	21	0	0	0	0.0	0	0	104	
10/5	Detroit	17	48	2.8	10	0	1	-1	-1.0	-1	0	47	
10/11	at Cincinnati	23	169	7.3	69t	1	0	0	0.0	0	0	169	
10/18	Carolina	1	8	8.0	8	0	0	0	0.0	0	0	8	
10/22	at San Francisco	6	32	5.3	17	0	2	9	4.5	5	0	41	
11/1	at Dallas	4	10	2.5	7	0	0	0	0.0	0	0	10	
11/15	Arizona	2	19	9.5	13	0	0	0	0.0	0	0	19	
11/22	San Francisco	30	209	7.0	30	1	3	46	15.3	31t	1	255	
11/29	Pittsburgh	21	81	3.9	17	1	0	0	0.0	0	0	81	
12/6	at Minnesota	19	101	5.3	20	1	3	22	7.3	9	0	123	
12/13	at Baltimore	6	44	7.3	16	0	0	0	0.0	0	0	44	
TOTAL	S (13/7)	147	830	5.6	69t	4	9	76	8.4	31t	1	906	

			F	Rushing					Receiv	ing		
2016	Opponent	Att	Yds	Avg	LG	TD	Rec	Yds	Avg	ĽG	TD	Total
9/11	Miami	12	32	2.7	8	0	3	26	8.7	11	0	58
9/18	at L.A. Rams	7	-7	-1.0	-11	0	3	15	5.0	11	0	8
Games	3-9			Ir	nactive	(fibula)						
11/20	Philadelphia	14	57	4.1	18	0	3	31	10.3	20	0	88
11/27	at Tampa Bay	12	38	3.2	8	0	0	0	0.0	0	0	38
12/4	Carolina	15	106	7.1	45t	2	1	12	12.0	12	0	118
12/11	at Green Bay	12	67	5.6	15	0	1	7	7.0	7	0	74
12/15	L.A. Rams	21	34	1.6	12	0	2	5	2.5	6	0	39
12/24	Arizona	8	8	1.0	4	0	0	0	0.0	0	0	8
1/1/17	at San Francisco	8	14	1.8	7	1	0	0	0.0	0	0	14
TOTAL	.S (9/7)	109	349	3.2	45t	3	13	96	7.4	20	0	393
1/7	Detroit	27	161	6.0	32	1	1	1	1.0	1	0	162
1/14	at Atlanta	11	34	3.1	11	0	0	0	0.0	0	0	34
TOTAL	LS (2/2)	38	195	5.1	32	1	1	1	1.0	1	0	196



REED'S 2017 SEASON

at GB (9/10): Started at DT and had three tackles. SF (9/17): Started at DT and had four tackles.

REED'S 2017 GAME-BY-GAME

Game	G/S	Т	S	Α	QB	Yds.	QH	Int.	Yds.	PD	FF	FR	Yds.
at GB (9/10)	1/1	3	2	1	0.0	0.0	0	0	0	0	0	0	0
SF (9/17)	1/1	4	1	3	0.0	0.0	0	0	0	0	0	0	0
Totals	2/2	7	3	4	0.0	0.0	0	0	0	0	0	0	0

REED'S NFL RECORD Tackles Sacks Interceptions Club Tkl So Ast QB Yds No Yds Avg LG TD PD FF 2016 Seattle 15/6 35 13 22 1.5 3.5 0 0.0 0 0 3 0 0 0 0 2017 Seattle 0 0 0 0 0 7 3 4 0.0 0.0 0.0 **NFL TOTALS** 17/8 42 16 26 1.5 3.5 0 0 0.0 0 0

REED'S SINGLE-GAME HIGHS

Tackles: 5 at New England (11/13/16) **Sacks**: 1.0 vs. Atlanta (10/16/16)

FF: None FR: None

Int.: None



P. RICHARDSON'S 2017 SEASON

at GB (9/10): Made first start since 2014 and had four receptions for 59 yards. SF (9/17): Dislocated a finger early in the game, but returned to have two receptions for 19 yards, including the game-winning 9-yard TD reception in the fourth quarter.

2017	Opponent	No	Yds	Avg	LG	TD
09/10	at Green Bay	4	59	14.8	28	0
09/17	San Francisco	2	19	9.5	10	1
TOTAL	.S (2/2)	6	78	13.0	28	1

RICH	IARDS	ON'S	NFL R	ECORD)			
Year	Club	G/S	No	Yds	Avg	LG	TD	
2014	Seattle	15/6	29	271	9.3	32	1	
2015	Seattle	1/0	1	40	40.0	40	0	
2016	Seattle	15/0	21	288	13.7	39	1	
2017	Seattle	2/2	6	78	13.0	28	1	
NFL TO	OTALS	33/8	57	677	11.9	40	3	
			РО	STSEASON	N.			
Year	Club	G/S	No	Yds	Avg	LG	TD	
2014	Seattle	1/0	1	21	21.0	21	0	
2015	Seattle		Injur	ed Reserve (l	namstring)			
2016	Seattle	2/1	7	131	18.7	40	1	
NFL TO	OTALS	3/1	8	152	19.0	40	1	

RICHARDSON'S SINGLE-GAME HIGHS

Most Receptions: 5, 2 Times, Last vs. St. Louis (12/28/14)
Most TDs: 1, 3 Times, Last vs. San Francisco (9/17/17)

Most Yards: 60 vs. St. Louis (12/28/14) Longest Reception: 40 vs. SF (11/22/15)

ADDITIONAL STATS

Special Teams Tackles: 2016 (2); Career: (2).

Kickoff Returns: 2014 (16 for 376 yards, 23.5 avg., long of 47), 2016 (5 for 105 yards, 21.0 avg., long of 32); **Career:** (21 for 481 yards, 22.9 avg. long of 47). **Rushing:** 2016 (1 for 5 yards); **Career:** (1 for 5 yards).

P. RICHARDSON'S GAME-BY-GAME RECEIVING

2014	Opponent	No	Yds	Avg	LG	TD
09/04	Green Bay	0	0	0.0	0	0
09/14	at San Diego	0	0	0.0	0	0
09/21	Denver	1	7	7.0	7	0
10/06	at Washington	0	0	0.0	0	0
10/12	Dallas	Ir	nactive			
10/19	at St. Louis	4	33	8.3	11	0
10/26	at Carolina	2	20	10.0	11	0
11/02	Oakland	3	12	4.0	10	0
11/09	NY Giants	0	0	0.0	0	0
11/16	at Kansas City	3	24	8.0	10	0
11/23	Arizona	0	0	0.0	0	0
11/27	at San Francisco	1	6	6.0	6	0
12/07	at Philadelphia	2	27	13.5	20	0
12/14	San Francisco	3	30	10.0	11	1
12/21	at Arizona	5	52	10.4	22	0
12/28	St. Louis	5	60	12.0	32	0
TOTAL	.S (15/6)	29	271	9.3	32	1
1/10	Carolina	1	21	21.0	21	0
PLAYO	OFFS (1/0)	1	21	21.0	21	0

2015 Games	Opponent		Yds PUP (K	Avg	LG	TD
11/15	Arizona	1	40	40.0	40	0
11/22				Hams		U
11/29	Pittsburgh			(Hams		
				•		_
TOTAL	.S (1/0)	1	40	40.0	40	0
2016	Opponent	No	Yds	Avg	LG	TD
9/11	Miami	1	11	11.0	11	0
9/18	at L.A. Rams	3	35	11.7	14	0
9/25	San Francisco	0	0	0.0	0	0
10/2	at N.Y. Jets	1	27	27.0	27	0
10/16	Atlanta	0	0	0.0	0	0
10/23	at Arizona	1	10	10.0	10	0
10/30	at New Orleans	2	33	16.5	23	0
11/7	Buffalo	1	15	17.0	15	0
11/13	at New England	2	52	26.0	39	0
11/20	Philadelphia	1	6	6.0	6	0
11/27	at Tampa Bay	1	17	17.0	17	0
12/4	Carolina	li	nactive	(hams	tring)	
12/11	at Green Bay	0	0	0.0	0	0
12/15	L.A. Rams	0	0	0.0	0	0
12/24	Arizona	4	42	10.5	16	1
1/1/17	at San Francisco	4	40	10.0	18	0
TOTA	LS (15/0)	21	288	13.7	39	1
1/7	Detroit	3	48	16.0	27	1
1/14	at Atlanta	4	83	20.8	40	0
TOTA	LS (2/1)	7	131	18.7	40	1





2014 NFL TRANSACTIONS:

04/25/13: Drafted by N.Y. Jets (1st Round, 13th)

09/05/15: Reserve/Suspended 09/03/16: Reserve/Suspended 09/01/17: Traded to Seattle

NFL CAREER HIGHLIGHTS:

- Originally drafted by the New York Jets in the first round (13th overall) in the 2013 NFL Draft.
- Started 56-of-58 games and posted 298 tackles, 18.0 sacks, six forced fumbles and three fumble recoveries in four seasons with the Jets.
- In 2014, led the team with a career-best 8.0 sacks, adding 84 tackles and earning his first Pro Bowl.
- Named NFL Defensive Rookie of the Year (2013) after starting 15-of-16 games, amassing 101 tackles, 3.5 sacks, one forced fumble, one pass defensed and two rushing touchdowns.
- Tied with DL William "The Refrigerator" Perry for the most rushing touchdowns in a season and career by a defensive lineman with two.

HONORS: 2014: Pro Bowl. **2013:** NFL Defensive Rookie of the Year.

COLLEGE: Started 23-of-34 college games he played, including 13-of-24 in two seasons at Missouri. In his time with the Tigers, recorded 116 tackles, 6.0 sacks, nine QB pressures, two fumble recoveries and four forced fumbles. Started all 11 games as a redshirt junior and earned All-American Dream Team and All-SEC second-team honors from The NFL Draft Report. Led SEC defensive tackles with a career-high 79 tackles. Registered 4.0 sacks, seven QB pressures, three forced fumbles, two fumble recoveries, three passes defensed and blocked a kick. In his lone season at College of the Sequoias, he registered 65 tackles (including 17.0 for loss), 2.5 sacks, 15 QB pressures and two passes defensed.

PERSONAL: Played high school football at Gateway Technical (MO) HS. As a senior, was considered the best defensive tackle and fourth-best player overall in the nation by Rivals.com. Named first-team All-American by EA Sports after he scored six defensive touchdowns and recorded 88 tackles and 19.0 sacks, while adding seven fumble recoveries, five forced fumbles and one interception. The five-star recruit (Rivals.com) also added 27 recep-tions for 541 yards and eight touchdowns from the tight end position. Son of Zelda and Michael Richardson. While in high school, he lettered in basketball and baseball. Also participated in track and field as a weight man.

S. RICH	ARE	osc	NC	'S	NF	L R	EC	OF	RD						
		7	Tackle	es	Sa	icks		Interd	eptio	ns					
Club	G/S	Tkl	So	Ast	QB	Yds	No	Yds	Avg	LG	TD	PD	FF	FR '	Yds
2013 N.Y. Jets	16/15	78	42	36	3.5	29.0	0	0	0.0	0	0	1	1	0	0
2014 N.Y. Jets	16/16	67	42	25	8.0	41.5	0	0	0.0	0	0	1	1	1	0
2015 N.Y. Jets	11/11	35	20	15	5.0	28.5	0	0	0.0	0	0	2	2	0	0
2016 N.Y. Jets	15/14	62	38	24	1.5	13.0	0	0	0.0	0	0	2	1	2	0
2017 Seattle	2/2	6	4	2	0.0	0.0	0	0	0.0	0	0	0	0	0	0
NFLTOTALS	60/58	248	146	102	18.0	112.0	0	0	0.0	0	0	6	5	3	0

S. RICHARDSON'S SINGLE-GAME HIGHS

Tackles: 9, 3 Times, Last vs. Buffalo (10/26/14) **Sacks:** 3.0, at Minnesota (12/7/14)

FF: 1, 5 Times, Last vs. Buffalo (1/1/17) FR: 1, 3 Times, Last vs. Buffalo (1/1/17)

INT: None

ADDITIONAL STATS

Safeties: 2014 (1); Career: (3).

Rushing: 2013 (4 rushes, 4 yards, 1.0 avg., 1 long); Career: (4 rushes, 4 yards, 1.0 avg., 1 long).

Rushing Touchdowns: 2013 (2); Career: (2).

S. RICHARDSON'S 2017 SEASON

at GB (9/10): Started at DT in first game with Seattle and had four solo stops.

S. RICHARDSON'S 2017 GAME-BY-GAME

Game	G/S	Т	S	Α	QB	Yds.	QH	Int.	Yds.	PD	FF	FR	Yds.
at GB (9/10)	1/1	4	4	0	0.0	0.0	1	0	0	0	0	0	0
SF (9/17)	1/1	2	0	2	0.0	0.0	1	0	0	0	0	0	0
Totals	2/2	6	4	2	0.0	0.0	2	0	0	0	0	0	0



ROOS' 2017 SEASON

at GB (9/10): Inactive. SF (9/17): Inactive.

ROOS' NFL RECORD

 Year
 Team
 GP/GS
 Postseason

 2017
 Seattle
 0/0

 NFL
 TOTALS
 0/0
 0/0



RYAN'S 2017 SEASON

2017 Opponent	No	Yds	Avg	Net Avg	LG	120	TB	Blk
09/10 at Green Bay	6	275	45.8	45.8	59	4	0	0
09/17 San Francisco	7	309	44.1	38.4	57	3	0	0
TOTALS	13	584	44.9	41.8	59	7	0	0

	Club	G/S	No	Yds	Avg	Net Avg	LG	120	TB	Blk
2006	Green Bay	16/0	84	3,739	44.5	35.7	66	17	12	0
2007	Green Bay	16/0	60	2,664	44.4	37.6	72	18	11	2
2008	Seattle	15/0	78	3,557	45.6	37.9	63	22	12	1
2009	Seattle	16/0	88	4,068	46.2	38.7	70	28	9	0
2010	Seattle	16/0	78	3,254	41.7	37.3	63	27	1	0
2011	Seattle	16/0	95	4,431	46.6*	39.3	77*	34	8	0
2012	Seattle	16/0	65	2,963	45.6	40.8*	73	30	3	0
2013	Seattle	16/0	74	3,159	42.7	39.2	69	28	5	2
2014	Seattle	16/0	61	2,688	44.1	38.3	66	28	6	1
2015	Seattle	16/0	68	3,105	45.7	37.9	73	24	7	0
2016	Seattle	16/0	71	3,126	44.0	39.3	64	26	3	1
2017	Seattle	2/0	13	584	44.9	41.8	59	7	0	0
NFL T	OTALS	177/0	835	37,338	44.7	38.3	77	289	77	7
				POS	STSEAS	SON				
	Club	G/S	No	Yds	Avg	Net Avg	LG	120	ТВ	Blk
2007	Green Bay	2/0	9	298	33.1	28.2	43	3	1	0
2010	Seattle	2/0	13	470	36.2	33.0	52	4	0	0
2012	Seattle	2/0	6	214	35.7	30.3	50	2	1	0
2013	Seattle	3/0	9	356	39.6	28.9	46	2	0	0
2014	Seattle	3/0	15	635	42.3	36.2	61	6	0	0
2015	Seattle	2/0	8	286	35.8	34.9	42	4	0	0
2016	Seattle	2/0	5	232	46.4	44.4	60	2	0	0
	OTALS	16/0	65	2,491	38.3	35.1	61	23	2	0

RYAN'S SINGLE-GAME HIGHS

Punts: 11 vs. Philadelphia (11/2/08) Avg. (3 min.): 61.0 at Dallas (11/6/11) Net (3 min.): 58.3 at Dallas (11/6/11)

Longest: 77* at San Francisco (9/11/11) Inside 20: 6, 3 Times, Last at Miami (11/25/12)

ADDITIONAL STATS

Special Teams Tackles: 2006 (1), 2007 (FR), 2009 (3), 2011 (3), 2015 (2); Career: (9, FR). Passing: 2007: 1-1 for 18 yards, 2009: 1-1 for 42 yards, 2016: 0-1 for 0 yards; Career: 2-3 for 60 yards.

Rushing: 2006: One for -11, 2007: Two for 7, 2009: One for 0, 2010: One for -9; 2014: Two for 5 (fake FG and

fumble punt snap), 2016: One for 26 (fake punt); Career: Eight for 18 yards.

Postseason Special Teams Passing: 2014 (1-1, 19-yard TD on Fake FG). Rushing: 2015 (One for 4 yards following a low snap).



SHERMAN'S 2017 SEASON

at GB (9/10): Started at left CB and had two solo tackles. SF (9/17): Fought through sore hamstring during the practice week and started at LCB and had five tackles.

SHERMAN'S 2017 GAME-BY-GAME

Game	G/S	Т	S	Α	QB	Yds.	QH	Int.	Yds.	PD	FF	FR	Yds.
at GB (9/10)	1/1	2	2	0	0.0	0.0	0	0	0	0	0	0	0
SF (9/17)	1/1	5	4	1	0.0	0.0	0	0	0	0	0	1	0
Totals	2/2	7	6	1	0.0	0.0	0	0	0	0	0	1	0

SHERM	AN'S	3 N	IFL	. RE	EC	ORE)								
		Tac	kles		Sa	cks	h	nterce	eption	ıs					
Club	G/S	Tkl	So	Ast	QB	Yds	No	Yds	Avg	LG	TD	PD	FF	FR	Yds
2011 Seattle	16/10	53	46	7	0.0	0.0	4	45	11.3	33	0	17	1	0	0
2012 Seattle	16/16	62	52	10	1.0	16.0	8	57	7.1	29	1	24	3	1	0
2013 Seattle	16/16	49	38	11	0.0	0.0	8	125	15.6	58t	1	19	0	0	0
2014 Seattle	16/16	57	45	12	0.0	0.0	4	81	10.3	53	0	8	1	0	0
2015 Seattle	16/16	50	32	18	0.0	0.0	2	30	15.0	26	0	15	0	0	0
2016 Seattle	16/16	58	38	20	0.0	0.0	4	37	9.3	31	0	13	0	1	14
2017 Seattle	2/2	7	6	1	0.0	0.0	0	0	0.0	0	0	0	0	1	0
NFL TOTALS	98/92	336	257	79	1.0	16.0	30	375	12.5	58t	2	96	5	3	14
					PO	STSE	ASO	N							
		Tac	kles		Sa	cks	lı	nterce	eption	s					
Club	G/S	Tkl	So	Ast	QB	Yds	No	Yds	Avg	LG	TD	PD	FF	FR	Yds
2012 Seattle	2/2	0	0	0	0.0	0.0	0	0	0.0	0	0	3	0	0	0
2013 Seattle	3/3	10	4	6	0.0	0.0	0	0	0.0	0	0	2	0	0	0
2014 Seattle	3/3	10	7	3	0.0	0.0	2	0	0.0	0	0	3	0	0	0
2015 Seattle	2/2	9	8	1	0.0	0.0	0	0	0.0	0	0	2	0	0	0

SHERMAN'S SINGLE-GAME HIGHS

2

0 0.0 0 0 10 0 0

Tackles: 8, 5 Times, Last at New Orleans (10/30/16)
Interceptions: 2, 5 Times, Last at N.Y. Jets (10/2/16)
Sacks: 1.0, vs. N.Y. Jets (11/11/12)

Forced Fumbles: 1, 5 Times, Last vs. Oakland (12/9/14)
Fumble Recoveries: 1, 2 Times, Last vs. N.E. (12/9/12)

NFL TOTALS 10/10 42 26 16 0.0 0.0

ADDITIONAL STATS

Special Teams Tackles: 2011 (2); Career: (2).

Punt Returns: 2013 (1 for -6), 2014 (1 for 0), 2015 (1 for 64), 2016 (1 for 6); Career: (4 for 64, 16.0 avg.). Touchdowns: 2012 (19 yd. INT return, 90 yd. FG block return); 2013 (58 yd. INT return).



SMITH'S 2017 SEASON

at GB (9/10): Saw limited action at DE and had a solo stop for a loss. SF (9/17): Active but did not play.

SMITH'S 2017 GAME-BY-GAME

Game	G/S	Т	S	Α	QB	Yds.	QH	Int.	Yds.	PD	FF	FR	Yds.
at GB (9/10)	1/1	1	1	0	0.0	0.0	0	0	0	0	0	0	0
SF (9/17)	0/0	Dic	l Not	Pla	У								
Totals	1/1	1	1	0	0.0	0.0	0	0	0	0	0	0	0

M. SMITH	'S	NF	LF	REC	COL	RD									
Tackles Sacks Interceptions															
Club C	3/S	Tkl	So	Ast	QB	Yds	No	Yds	Avg	LG	TD	PD	FF	FR	Yds
2014 Philadelphia	8/0	1	0	1	0.0	0.0	0	0	0.0	0	0	0	0	0	0
2015 Philadelphia 1	3/0	7	2	5	1.5	8.5	0	0	0.0	0	0	0	0	0	0
2016 Philadelphia 1	6/0	16	9	7	2.5	4.0	0	0	0.0	0	0	0	0	0	0
2017 Seattle	1/0	1	1	0	0.0	0.0	0	0	0.0	0	0	0	0	0	0
NFL TOTALS 3	8/0	25	12	13	4.0	12.0	0	0	0.0	0	0	0	0	0	0

M. SMITH'S SINGLE-GAME HIGHS

Tackles: 3, 2 times, Last vs. NYG (12/22/16) **Sacks:** 1.0, 3 times, Last vs. Dallas (1/1/17)

FF: None FR: None

INT: None

ADDITIONAL STATS

Special Teams Tackles: 2015 (3), 2016 (4); Career: (7).



THOMAS' 2017 SEASON

at GB (9/10): Led team with 11 tackles, one shy of tying a career high. Also had a pass defensed.

THOMAS' 2017 GAME-BY-GAME

Game	G/S	Т	S	Α	QB	Yds.	QH	Int.	Yds.	PD	FF	FR	Yds.
at GB (9/10)	1/1	11	7	4	0.0	0.0	0	0	0	1	0	0	0
SF (9/17)	1/1	3	2	1	0.0	0.0	0	0	0	0	0	0	0
Totals	2/2	14	9	5	0.0	0.0	0	0	0	1	0	0	0

THOMA	S' NFI	. RE	EC	ORI	D									
	Та	ckles		Sa	cks	l	nterc	eptior	ıs					
Club	G/S Tk	l So	Ast	QB	Yds	No	Yds	Avg	LG	TD	PD	FF	FR	Yds
2010 Seattle	16/16 7°	60	11	0.0	0.0	5	68	13.6	34	0	7	1	0	0
2011 Seattle	16/16 92	67	25	0.0	0.0	2	19	9.5	11	0	6	1	2	0
2012 Seattle	16/16 6		22	0.0	0.0	3	80	26.7	57t	- 1	10		1	0
2013 Seattle	16/16 100		25	0.0	0.0	5	9	1.8	11	0	_		0	0
2014 Seattle	16/16 98		26	0.0	0.0	1	47		47	0	_		1	0
2015 Seattle	16/16 6		19	0.0	0.0	5	67		32	0	_	-	0	0
2016 Seattle	11/11 46		22	0.0	0.0	2	5		5	0		_	1	34t
2017 Seattle	2/2 14	1 9	5	0.0	0.0	0	0	0.0	0	0	1	0	0	0
NFL TOTALS	109/109 54	0 385	155	0.0	0.0	23	295	12.8	57t	1	57	9	5	34
				РО	STSE	ASO	N							
	Ta	ckles		Sa	cks	li I	nterc	eptior	ıs					
Club	G/S Tkl	So	Ast	QB	Yds	No	Yds	Avg	LG	TD	PD	FF	FR	Yds
2010 Seattle	2/2 12	12	0	0.0	0.0	0	0	0.0	0	0	1	0	0	0
2012 Seattle	2/2 8	3	5	0.0	0.0	2	1	0.5	2	0	2	0	0	0
2013 Seattle	3/3 24	17	7	0.0	0.0	0	0	0.0	0	0	3	0	0	0
2014 Seattle	3/3 25	17	8	0.0	0.0	0	0	0.0	0	0	2	1	0	0
2015 Seattle	2/2 13	5	8	0.0	0.0	0	0	0.0	0	0	1	0	0	0
NFL TOTALS	12/12 82	54	28	0.0	0.0	2	1	0.5	2	0	9	1	0	0

THOMAS' SINGLE-GAME HIGHS

Tackles: 12, 2 Times, Last vs. St. Louis (12/28/14) **Interceptions:** 2, vs. San Diego (9/26/10)

Sacks: None

Forced Fumbles: 2, at Kansas City (11/16/14)
Fumble Recoveries: 1, 5 Times, Last at NO (10/30/16)
Touchdowns: 1, 3 Times

Kansas City (11/28/10) - blocked punt return at Buffalo (12/16/12) - 57 INT return at New Orleans (10/30/16) - 34 fumble return

ADDITIONAL STATS

Special Teams Tackles: 2010 (4), 2011 (6), 2012 (5, FR), 2013 (5), 2014 (2), 2015 (3), 2016 (2); Career: (27, FR).

Punt Returns: 2014 (2 punt returns for 3 yards, 1.5 avg.)
Special Teams Touchdowns: 10-yard return of a blocked punt for a TD.



THOMPSON'S 2017 SEASON

at GB (9/10): Inactive. SF (9/17): Inactive.

THOMPSON'S 2017 GAME-BY-GAME

Game	G/S	Т	S	Α	QB	Yds.	QH	Int.	Yds.	PD	FF	FR	Yds.
at GB (9/10)	0/0	Ina	ctive										
SF (9/17)	0/0	Ina	ctive										
Totals	0/0	0	0	0	0.0	0.0	0	0	0	0	0	0	0



THORPE'S 2017 SEASON

at GB (9/10): Saw action at CB and on special teams where he had one tackle. SF (9/17): Saw action on special teams but injured ankle and did not return.

THORPE'S 2017 GAME-BY-GAME

Game	G/S	Т	S	Α	QB	Yds.	QH	Int.	Yds.	PD	FF	FR	Yds.
at GB (9/10)	1/0	0	0	0	0.0	0.0	0	0	0	0	0	0	0
SF (9/17)	1/0	Sp	Special Teams Only										
Totals	1/0	0	0	0	0.0	0.0	0	0	0	0	0	0	0

Special Teams Tackles: 1

THORPE'S NFL RECORD																
Tackles Sacks Interceptions																
Club	G/S	Tkl	So	Ast	QE	Yd	s	No	Yds	Avg	LG	TD	PD	FF	FR	Yds
2012 Kansas City	9/0	4	4	0	0.0	0.		0	0	0.0		0	0	0		0
2014 Oakland	14/0	2	- 1	- 1	0.0	0.	0	0	0	0.0	0	0	3	0	0	0
2015 Oakland	14/2	36	33	3	0.0	0.	0	1	-12	-12.0	-12	0	6	0	0	0
2016 Seattle	15/0	10	7	3	0.0	0.	0	0	0	0.0	0	0	0	0	0	0
2017 Seattle	2/0	0	0	0	0.0	0.	0	0	0	0.0	0	0	0	0	0	0
NFL TOTALS	54/2	52	45	7	0.0	0.	0	1	-12	-12.0	-12	0	9	0	0	0
					POST	ΓSE/	ASC	N								
		Tac	kles		Sac	cks	- 1	nte	rcept	ions						
Club	G/S 1	ΓkI :	So A	\st	QB	Yds	No	Y	ds A	vg L	G	TD	PD I	FF F	R Y	'ds
2016 Seattle	2/2	2	2	0	0.0	0.0	0		0 0	0.0	0	0	0	0	0	0
NFL TOTALS	2/0	2	2	0	0.0	0.0	0		0 (0.0	0	0	0	0	0	0

THORPE'S SINGLE-GAME HIGHS

Tackles: 7 vs. N.Y. Jets (11/1/15) Interceptions: 1 vs. Baltimore (9/20/15) Sacks: None Forced Fumbles: None Fumble Recoveries: None Touchdowns: None

ADDITIONAL STATS

Special Teams Tackles: 2014 (6), 2015 (4), 2016 (9), 2017 (1); Career: (20). Postseason Special Teams Tackles: 2016 (1); Career: (1).



NFL TRANSACTIONS:

05/10/13: Signed with Philadelphia as undrafted FA

05/16/16: Re-signed with Philadelphia

12/13/16: Placed on IR (knee) 08/22/17: Traded to Seattle

NFL CAREER HIGHLIGHTS:

- Started 21 of 42 games played for Philadelphia from 2013-16.
- In 2015, replaced T/G Andrew Gardner as the starting RG after Gardner suffered a season-ending injury in Week 3 at NYJ (9/27/15). Went on to start 13 games.
- Made his first NFL start at SF (9/28/14), filling in for an injured Evan Mathis at left guard.

COLLEGE: Started the final 22 games of his collegiate career, seeing time at both tackle and guard for the Hawkeyes. Honored with the 2012 Brett Greenwood Award, which is awarded to a walk-on student-athlete who embodies the values and behaviors of former Hawkeye walk-on Brett Greenwood. Started all 12 contests for the Hawkeyes as a senior, seeing time at both tackle

and guard. Saw action in all 13 games as a junior in 2011, with 10 starts at left guard.

PERSONAL: Earned second-team all-state honors as a senior captain at Beckman Catholic High School in Dyersville, IA. Played on both the offensive and defensive lines. Also earned first-team All-District honors and was named captain of the All-Area squad. Also earned two letters in baseball and track and field at Beckman Tobin is married to wife Shawna Determann. Tobin earned his degree from lowa in geoscience.

TOBIN'S NFL RECORD

Year Team	_	GP/GS	Postseason
2013 Philadelp	ha —	1/0	1/0
2014 Philadelp	ha —	13/7	0/0
2015 Philadelp	ha —	16/13	0/0
2016 Philadelp	ha —	12/1	0/0
2017 Seattle	_	1/0	0/0
NFL TOTALS	_	43/21	1/0

TOBIN'S 2017 SEASON

at GB (9/10): Saw action on special teams. SF (9/17): Active but did not play.



VANNETT'S 2017 SEASON

at GB (9/10): Saw action at TE and had a 10-yard reception.

VANNETT'S GAME-BY-GAME

	R	eceivi	ng					Re	eceivi	ng			
2017	Opponent	No	Yds	Avg	LG	TD	2016	Opponent	No	Yds	Avg	LG	TD
09/10	at Green Bay	1	10	10.0	10	0	Games	1-4	Ir	nactive	(Ankle)		
09/17	San Francicso	0	0	0.0	0	0	10/16	Atlanta	0	0	0.0	0	0
TOTAL	.S (2/0)	1	10	10.0	10	0	10/23	at Arizona	0	0	0.0	0	0
	(-) -)	-				-	10/30	at New Orleans	1	7	7.0	7	0
							11/7	Buffalo	0	0	0.0	0	0
							11/13	at New England	0	0	0.0	0	0
							11/20	Philadelphia	Ir	nactive			
							11/27	at Tampa Bay	0	0	0.0	0	0
							12/4	Carolina	2	25	12.5	21	0
							12/11	at Green Bay	0	0	0.0	0	0
							12/15	L.A. Rams	0	0	0.0	0	0
							12/24	Arizona	Ir	nactive			
							1/1/17	at San Francisco	Ir	nactive			
							TOTAL	S (9/2)	3	32	10.7	21	0
							1/7	Detroit	Ir	nactive			
							1/14	at Atlanta	Ir	nactive			
							Playof	f Totals (0/0)	0	0	0.0	0	0

VANNETT'	S NFL	REC	CORE								
	RECEIVING										
Club	G/S	No	Yds	Avg	LG	TD					
2016 Seattle	9/2	3	32	10.7	21	0					
2017 Seattle	2/0	1	10	10.0	10	0					
NFL TOTALS	11/2	4	42	10.5	21	0					
			POSTS	EASON							
Club	G/S	No	Yds	Avg	LG	TD					
2016 Seattle	0/0	0	0	0.0	0	0					
NFL TOTALS	0/0	0	0	0.0	0	0					

VANNETT'S SINGLE-GAME HIGHS

Receptions: 2 vs. Carolina (12/4/16)
Touchdowns: None

Receiving Yards: 25 vs. Carolina (12/4/16) Longest Reception: 21 vs. Carolina (12/4/16)



WAGNER'S 2017 SEASON

at GB (9/10): Started at MLB and had nine tackles and a pass defensed. SF (9/17): Had seven tackles and seventh-career interception.

WAGNER'S 2017 GAME-BY-GAME

Game	G/S	Т	S	Α	QB	Yds.	QH	Int.	Yds.	PD	FF	FR	Yds.
at GB (9/10)	1/1	9	6	3	0.0	0.0	0	0	0	1	0	0	0
SF (9/17)	1/1	7	4	3	0.0	0.0	0	1	7	2	0	0	0
Totals	2/2	16	10	6	0.0	0.0	0	1	7	3	0	0	0

WAGNE	R'S	NF	L	RE	CO	RD									
		Tac	kles		Sa	cks		Interd	eptio	าร					
Club	G/S	Tkl	So	Ast	QB	Yds	No	Yds	Avg	LG	TD	PD	FF	FR	Yds
2012 Seattle	16/15	140	86	54	2.0	11.0	3	55	18.3	45	0	4	0	0	0
2013 Seattle	14/14	119	71	48	5.0	36.5	2	9	4.5	9	0	6	_	1	0
2014 Seattle	11/11		67	37	2.0	13.0	0	C	0.0	0	0	3	_	0	0
2015 Seattle	15/15		67	47	0.5	4.5	0	~		0	0	7	_	3	55
2016 Seattle	16/16		85	82	4.5	27.0	1	·		9	0	3	_	1	0
2017 Seattle	2/2	16	10	6	0.0	0.0	1	7	7.0	7	0	3	0	0	0
NFL TOTALS	74/73	660	386	274	14.0	92.0	7	80	11.4	45	0	26	2	5	55
					PC	STS	EAS	ON							
		Tac	kles		Sa	cks		Interd	eption	าร					
Club	G/S	Tkl	So	Ast	QB	Yds	No	Yds	Avg	LG	TD	PD	FF	FR	Yds
2012 Seattle	2/2	17	12	5	0.0	0.0	1	4	4.0	4	0	1	0	0	0
2013 Seattle	3/3	34	17	17	0.0	0.0	0	0	0.0	0	0	1	0	0	0
2014 Seattle	3/3	31	16	15	0.0	0.0	1	0	0.0	0	0	1	0	0	0
2015 Seattle	2/2	20	12	8	0.0	0.0	0	0	0.0	0	0	0	0	0	0
2016 Seattle	2/2	18	11	7	0.0	0.0	0	0	0.0	0	0	0	0	0	0
NFL TOTALS	12/12	120	68	52	0.0	0.0	2	4	4.0	4	0	3	0	0	0

WAGNER'S SINGLE-GAME HIGHS

 Tackles:
 16, vs. Buffalo (11/7/16)
 Sacks:
 2.0, at San Francisco (1/1/17)

 Forced Fumbles:
 1 vs. Pittsburgh (11/29/15)
 Interceptions:
 2, vs. Arizona (12/9/12)

Fumble Recoveries: 1, 5 Times, Last at SF (1/1/17) Touchdowns: 1, 2 Times, Last FR vs. Ari. (11/15/15)

ADDITIONAL STATS

Special Teams Tackles: 2016 (Block FG); Career: (Block FG).



WALSH'S 2017 SEASON

at GB (9/10): Made all three FG attempts in first game with the Seahawks. SF (9/17): Connected on both FG attempts from 25 and 27 yards.

2017	Opp	Pts	PAT-Att	FG-FGA	Made
09/10	at GB	9	0-0	3-3	33,21,41
09/17	SF	6	0-1	2-2	25,27
TOTAL	S (2/0)	15	0-1	5-5	Long:41

WA	LSH'S	N	FL RE	COR	D							
KICKING												
	Club	G	PAT-Att	FG-Att	1-19	20-29	30-39	40-49	50+	FG%	LG	Pts
2012	Minnesota	16/0	36-36	35-38	0-0	10-10	8-9	7-9	10-10	92.1	56	141
2013	Minnesota	16/0	43-44	26-30	0-0	7-7	12-12	5-6	2-5	86.7	54	121
2014	Minnesota	16/0	29-29	26-35	2-2	4-5	8-10	7-9	5-9	74.3	55	107
2015	Minnesota	16/0	33-37	34-39	0-0	9-9	13-15	6-7	6-8	87.2	54	135
2016	Minnesota	9/0	15-19	12-16	1-1	1-1	5-6	4-6	1-2	75.0	50	51
2017	Seattle	2/0	0-1	5-5	0-0	3-3	1-1	1-1	0-0	100.0	41	15
NFL 1	TOTALS	75/0	156-166	138-163	3-3	34-35	47-53	30-38	24-34	84.7	56	579
				P	OSTS	EASO	V					
	Club	G	PAT-Att	FG-Att	1-19	20-29	30-39	40-49	50+	FG%	LG	Pts
2012	Minnesota	1/0	1-1	1-1	0-0	0-0	1-1	0-0	0-0	100.0	33	4
2015	Minnesota	1/0	0-0	3-4	0-0	1-2	0-0	2-2	0-0	75.0	47	9
PLAY	OFFS	2/0	1-1	4-5	0-0	1-2	1-1	2-2	0-0	80.0	47	13

WALSH'S SINGLE-GAME HIGHS

Most FGs Att.: 6 at Tennessee (9/11/16) Most FGs Made: 5, 3 Times, Last vs. NYG (12/27/15) Most PATs Made: 6 vs. Philadelphia (12/15/13) Longest FG Att.: 57* vs. Chicago (12/1/13) Longest FG Made: 56 at Houston (12/23/12)

Most PATs Att.: 6 vs. Philadelphia (12/15/13) Points Scored: 18, 2 Times, Last vs. NYG (12/27/15) Consecutive Games with FG: 11 (12/21/14 -1/15/15)

WALSH'S GAME-BY-GAME KICKING

											_
2012	Орр	Pts	PAT-Att	FG-FGA	Made	2013	Орр	Pts	PAT-Att	FG-FGA	Made
9/9	Jac	14	2-2	4-4	20,42,55,38	9/8	at Det	6	3-3	1-1	52
9/16	at Ind	8	2-2	2-2	51,29	9/15	at Chi	12	3-3	3-3	28,28,22
9/23	SF	6	3-3	1-1	52	9/22	Cle	9	3-3	2-2	43,30
9/30	at Det	8	2-2	2-3	49,27,(46)	9/29	Pit	10	4-4	2-3	54,37,(44)
10/7	Tenn	12	3-3	3-3	42,36,26	10/13	Car	4	1-1	1-1	22
10/14	at Was	12	0-0	4-4	20,27,27,37	10/21	at NYG	1	1-1	0-1	(54)
10/21	Ari	3	3-3	0-0		10/27	GB	7	4-4	1-1	36
10/25	TB	5	2-2	1-1	51	11/3	at Dal	5	2-3	1-1	23
11/4	at Sea	8	2-2	2-2	36,55	11/7	Was	10	4-4	2-2	39,40
11/11	Det	14	2-2	4-4	48,23,23,33	11/17	at Sea	8	2-2	2-2	32,45
11/25	at Chi	4	1-1	1-2	40,(30B)	11/24	at GB	14	2-2	4-4	36,47,29,35
12/2	at GB Chi	2	2-2	0-1	(42)	12/1	Chi	11	2-2	3-4	32,30,(57)34
12/9		-	3-3	0-0	0 00 40 50 51	12/8	at Bal	8 12	2-2	2-2	39,40
12/16 12/23	at StL at Hou	18 11	3-3 2-2	5-5 5 3-3	0,38,42,53,51	12/15 12/22	Phi at Cin	2	6-6 2-2	2-3 0-0	(55),21,38
12/23	GB	13	2-2 4-4	3-3 3-3	56,41,39 54,37,29	12/22	Det	2	2-2 2-2	0-0	
	.S (16/0)		36-36	35-38	Long: 56	TOTAL	.S (16/0)	121	43-44	26-30	Long: 54
1/5/13	at GB	4	1-1	1-1	33						
DI 43/6	// //										
PLAYC	OFFS (1/0) 4	1-1	1-1	Long: 33						
PLAYC	•)) 4									
2014	Орр	Pts	PAT-Att	FG-FGA	Made	2015	Орр	Pts	PAT-Att		
2014 9/7	Opp at StL	Pts 10	PAT-Att 4-4	FG-FGA 2-2	Made 52,46	9/14	at SF	3	0-0	1-2	(44),37
2014 9/7 9/14	Opp at StL NE	Pts 10 1	PAT-Att 4-4 1-1	FG-FGA 2-2 0-1	Made 52,46 (48)	9/14 9/20	at SF Det	3	0-0 2-3	1-2 2-2	(44),37 28,23
2014 9/7 9/14 9/21	Opp at StL NE at NO	Pts 10 1 9	PAT-Att 4-4 1-1 0-0	FG-FGA 2-2 0-1 3-3	Made 52,46 (48) 25,30,40	9/14 9/20 9/27	at SF Det SD	3 8 7	0-0 2-3 4-4	1-2 2-2 1-1	(44),37 28,23 24
2014 9/7 9/14 9/21 9/28	Opp at StL NE at NO Atl	Pts 10 1 9 15	PAT-Att 4-4 1-1 0-0 3-3	FG-FGA 2-2 0-1 3-3 4-518,	Made 52,46 (48) 25,30,40 33,41,55,(48)	9/14 9/20 9/27 10/4	at SF Det SD at Den	3 8 7 8	0-0 2-3 4-4 2-2	1-2 2-2 1-1 2-3	(44),37 28,23 24 (38),38,33
2014 9/7 9/14 9/21 9/28 10/2	Opp at StL NE at NO Atl at GB	Pts 10 1 9 15 4	PAT-Att 4-4 1-1 0-0 3-3 1-1	FG-FGA 2-2 0-1 3-3 4-518, 1-1	Made 52,46 (48) 25,30,40 33,41,55,(48) 26	9/14 9/20 9/27 10/4 10/18	at SF Det SD at Den KC	3 8 7 8 10	0-0 2-3 4-4 2-2 1-1	1-2 2-2 1-1 2-3 3-3	(44),37 28,23 24 (38),38,33 24,45,45
2014 9/7 9/14 9/21 9/28 10/2 10/12	Opp at StL NE at NO Atl at GB Det	Pts 10 1 9 15 4 3	PAT-Att 4-4 1-1 0-0 3-3 1-1 0-0	FG-FGA 2-2 0-1 3-3 4-518, 1-1 1-1	Made 52,46 (48) 25,30,40 33,41,55,(48) 26 40	9/14 9/20 9/27 10/4 10/18 10/25	at SF Det SD at Den KC at Det	3 8 7 8 10 16	0-0 2-3 4-4 2-2 1-1 1-2	1-2 2-2 1-1 2-3 3-3 5-5 3	(44),37 28,23 24 (38),38,33 24,45,45 67,53,51,35,22
2014 9/7 9/14 9/21 9/28 10/2 10/12 10/19	Opp at StL NE at NO Atl at GB Det at Buf	Pts 10 1 9 15 4 3 10	PAT-Att 4-4 1-1 0-0 3-3 1-1 0-0 1-1	FG-FGA 2-2 0-1 3-3 4-518, 1-1 1-1 3-3	Made 52,46 (48) 25,30,40 33,41,55,(48) 26 40 33,40,55	9/14 9/20 9/27 10/4 10/18 10/25 11/1	at SF Det SD at Den KC at Det at Chi	3 8 7 8 10 16 11	0-0 2-3 4-4 2-2 1-1 1-2 2-2	1-2 2-2 1-1 2-3 3-3 5-5 3 3-3	(44),37 28,23 24 (38),38,33 24,45,45 67,53,51,35,22 43,48,36
2014 9/7 9/14 9/21 9/28 10/2 10/12 10/19 10/26	Opp at StL NE at NO Atl at GB Det at Buf at TB	Pts 10 1 9 15 4 3 10 7	PAT-Att 4-4 1-1 0-0 3-3 1-1 0-0 1-1 1-1	FG-FGA 2-2 0-1 3-3 4-518, 1-1 1-1 3-3 2-3	Made 52,46 (48) 25,30,40 33,41,55,(48) 26 40	9/14 9/20 9/27 10/4 10/18 10/25 11/1 11/8	at SF Det SD at Den KC at Det at Chi StL	3 8 7 8 10 16 11 7	0-0 2-3 4-4 2-2 1-1 1-2 2-2 1-1	1-2 2-2 1-1 2-3 3-3 5-5 3 3-3 2-2	(44),37 28,23 24 (38),38,33 24,45,45 17,53,51,35,22 43,48,36 34,40
2014 9/7 9/14 9/21 9/28 10/2 10/12 10/19 10/26 11/2	Opp at StL NE at NO Atl at GB Det at Buf at TB Was	Pts 10 1 9 15 4 3 10 7 3	PAT-Att 4-4 1-1 0-0 3-3 1-1 0-0 1-1 1-1 3-3	FG-FGA 2-2 0-1 3-3 4-518, 1-1 1-1 3-3 2-3 0-0	Made 52,46 (48) 25,30,40 33,41,55,(48) 26 40 33,40,55 38,46,(56)	9/14 9/20 9/27 10/4 10/18 10/25 11/1 11/8 11/15	at SF Det SD at Den KC at Det at Chi StL at Oak	3 8 7 8 10 16 11 7	0-0 2-3 4-4 2-2 1-1 1-2 2-2 1-1 3-3	1-2 2-2 1-1 2-3 3-3 5-5 3 3-3 2-2 3-5 2	(44),37 28,23 24 (38),38,33 24,45,45 67,53,51,35,22 43,48,36
2014 9/7 9/14 9/21 9/28 10/2 10/12 10/19 10/26 11/2 11/16	Opp at StL NE at NO AtI at GB Det at Buf at TB Was at Chi	Pts 10 1 9 15 4 3 10 7 3 7	PAT-Att 4-4 1-1 0-0 3-3 1-1 0-0 1-1 1-1 3-3 1-1	FG-FGA 2-2 0-1 3-3 4-518, 1-1 1-1 3-3 2-3 0-0 2-3	Made 52,46 (48) 25,30,40 33,41,55,(48) 26 40 33,40,55 38,46,(56) 26,50,(38)	9/14 9/20 9/27 10/4 10/18 10/25 11/1 11/8 11/15 11/22	at SF Det SD at Den KC at Det at Chi StL at Oak GB	3 8 7 8 10 16 11 7 12	0-0 2-3 4-4 2-2 1-1 1-2 2-2 1-1 3-3 1-2	1-2 2-2 1-1 2-3 3-3 5-5 3 3-3 2-2 3-5 2 0-0	(44),37 28,23 24 (38),38,33 24,45,45 47,53,51,35,22 43,48,36 34,40 0,38,(53),(39),34
2014 9/7 9/14 9/21 9/28 10/2 10/12 10/19 10/26 11/2 11/16 11/23	Opp at StL NE at NO Atl at GB Det at Buf at TB Was at Chi GB	Pts 10 1 9 15 4 3 10 7 3 7 7	PAT-Att 4-4 1-1 0-0 3-3 1-1 0-0 1-1 1-1 3-3 1-1 1-1	FG-FGA 2-2 0-1 3-3 4-518, 1-1 1-1 3-3 2-3 0-0 2-3 2-2	Made 52,46 (48) 25,30,40 33,41,55,(48) 26 40 33,40,55 38,46,(56) 26,50,(38) 39,51	9/14 9/20 9/27 10/4 10/18 10/25 11/1 11/8 11/15 11/22 11/29	at SF Det SD at Den KC at Det at Chi StL at Oak GB at Atl	3 8 7 8 10 16 11 7 12 1 8	0-0 2-3 4-4 2-2 1-1 1-2 2-2 1-1 3-3 1-2 2-2	1-2 2-2 1-1 2-3 3-3 5-5 3 3-3 2-2 3-5 2 0-0 2-3	(44),37 28,23 24 (38),38,33 24,45,45 17,53,51,35,22 43,48,36 34,40
2014 9/7 9/14 9/21 9/28 10/2 10/12 10/19 10/26 11/2 11/16 11/23 11/30	Opp at StL NE at NO Atl at GB Det at Buf at TB Was at Chi GB Car	Pts 10 1 9 15 4 3 10 7 3 7 7	PAT-Att 4-4 1-1 0-0 3-3 1-1 0-0 1-1 1-1 3-3 1-1 1-1 4-4	FG-FGA 2-2 0-1 3-3 4-518, 1-1 1-1 3-3 2-3 0-0 2-3 2-2 1-1	Made 52,46 (48) 25,30,40 33,41,55,(48) 26 40 33,40,55 38,46,(56) 26,50,(38) 39,51 39	9/14 9/20 9/27 10/4 10/18 10/25 11/1 11/8 11/15 11/22 11/29 12/6	at SF Det SD at Den KC at Det at Chi StL at Oak GB at Atl Sea	3 8 7 8 10 16 11 7 12 1 8	0-0 2-3 4-4 2-2 1-1 1-2 2-2 1-1 3-3 1-2 2-2 1-1	1-2 2-2 1-1 2-3 3-3 5-5 3 3-3 2-2 3-5 2 0-0 2-3 0-0	(44),37 28,23 24 (38),38,33 24,45,45 17,53,51,35,22 43,48,36 34,40 0,38,(53),(39),34 (51),29,39
2014 9/7 9/14 9/21 9/28 10/2 10/12 10/19 10/26 11/2 11/16 11/23 11/30 12/7	Opp at StL NE at NO Atl at GB Det at Buf at TB Was at Chi GB Car NYJ	Pts 10 1 9 15 4 3 10 7 3 7 7 6	PAT-Att 4-4 1-1 0-0 3-3 1-1 0-0 1-1 1-1 3-3 1-1 1-1 4-4 3-3	FG-FGA 2-2 0-1 3-3 4-518, 1-1 1-1 3-3 2-3 0-0 2-3 2-2 1-1 1-3	Made 52,46 (48) 25,30,40 33,41,55,(48) 26 40 33,40,55 38,46,(56) 26,50,(38) 39,51 39 20,(39),(56)	9/14 9/20 9/27 10/4 10/18 10/25 11/1 11/8 11/15 11/22 11/29 12/6 12/10	at SF Det SD at Den KC at Det at Chi StL at Oak GB at Atl Sea at Ari	3 8 7 8 10 16 11 7 12 1 8 1	0-0 2-3 4-4 2-2 1-1 1-2 2-2 1-1 3-3 1-2 2-2 1-1 2-2	1-2 2-2 1-1 2-3 3-3 5-5 3 3-3 2-2 3-5 2 0-0 2-3 0-0 2-2	(44),37 28,23 24 (38),38,33 24,45,45 47,53,51,35,22 43,48,36 34,40 0,38,(53),(39),34 (51),29,39
2014 9/7 9/14 9/21 9/28 10/2 10/12 10/19 10/26 11/2 11/16 11/23 11/30 12/7 12/14	Opp at StL. NE at NO Atl at GB Det at Buf at TB Was at Chi GB Car NYJ at Det	Pts 10 1 9 15 4 3 10 7 7 7 6 2	PAT-Att 4-4 1-1 0-0 3-3 1-1 0-0 1-1 1-1 3-3 1-1 1-1 4-4 3-3 2-2	FG-FGA 2-2 0-1 3-3 4-518, 1-1 1-1 3-3 2-3 0-0 2-3 2-2 1-1 1-3 0-3	Made 52,46 (48) 25,30,40 33,41,55,(48) 26 40 33,40,55 38,46,(56) 26,50,(38) 39,51 39 20,(39),(56) (26),(53),(68)	9/14 9/20 9/27 10/4 10/18 10/25 11/1 11/8 11/15 11/22 11/29 12/6 12/10 12/20	at SF Det SD at Den KC at Det at Chi StL at Oak GB at Atl Sea at Ari Chi	3 8 7 8 10 16 11 7 12 1 8 1 8	0-0 2-3 4-4 2-2 1-1 1-2 2-2 1-1 3-3 1-2 2-2 1-1 2-2 5-5	1-2 2-2 1-1 2-3 3-3 5-5 3 3-3 2-2 3-5 2 0-0 2-3 0-0 2-2 1-1	(44),37 28,23 (38),38,33 24,45,45 i7,53,51,35,22 43,48,36 34,40 0,38,(53),(39),34 (51),29,39 44,54 53
2014 9/7 9/14 9/21 9/28 10/2 10/19 10/26 11/2 11/16 11/23 11/30 12/7 12/14 12/21	Opp at StL NE at NO Atl at GB Det at Buf at TB Was at Chi GB Car NYJ at Det at Mia	Pts 10 1 9 15 4 3 10 7 7 7 6 2 9	PAT-Att 4-4 1-1 0-0 3-3 1-1 0-0 1-1 1-1 3-3 1-1 1-1 4-4 3-3 2-2 3-3	FG-FGA 2-2 0-1 3-3 4-518, 1-1 1-1 3-3 2-3 0-0 2-3 2-2 1-1 1-3 0-3 2-2	Made 52,46 (48) 25,30,40 33,41,55,(48) 26 40 33,40,55 38,46,(56) 26,50,(38) 39,51 39 20,(39),(56) (26),(53),(68) (26),(53),(68)	9/14 9/20 9/27 10/4 10/18 10/25 11/1 11/8 11/15 11/22 11/29 12/6 12/10 12/20 12/27	at SF Det SD at Den KC at Det at Chi StL at Oak GB at Atl Sea at Ari Chi NYG	3 8 7 8 10 16 11 7 12 1 8 1 8 8 18	0-0 2-3 4-4 2-2 1-1 1-2 2-2 1-1 3-3 1-2 2-2 1-1 2-2 5-5 3-4	1-2 2-2 1-1 2-3 3-3 5-5 3 3-3 2-2 3-5 2 0-0 2-3 0-0 2-2 1-1 5-5 3	(44),37 28,23 (38),38,33 24,45,45 17,53,51,35,22 43,48,36 34,40 0,38,(53),(39),34 (51),29,39 44,54 53 12,52,22,53,27
2014 9/7 9/14 9/21 9/28 10/2 10/12 10/19 10/26 11/2 11/16 11/23 11/30 12/7 12/14 12/21 12/28	Opp at StL. NE at NO Atl at GB Det at Buf at TB Was at Chi GB Car NYJ at Det	Pts 10 1 9 15 4 3 10 7 3 7 7 6 2 9 7	PAT-Att 4-4 1-1 0-0 3-3 1-1 0-0 1-1 1-1 3-3 1-1 1-1 4-4 3-3 2-2	FG-FGA 2-2 0-1 3-3 4-518, 1-1 1-1 3-3 2-3 0-0 2-3 2-2 1-1 1-3 0-3	Made 52,46 (48) 25,30,40 33,41,55,(48) 26 40 33,40,55 38,46,(56) 26,50,(38) 39,51 39 20,(39),(56) (26),(53),(68)	9/14 9/20 9/27 10/4 10/18 10/25 11/1 11/8 11/15 11/22 11/29 12/6 12/10 12/20 12/27 1/3/16	at SF Det SD at Den KC at Det at Chi StL at Oak GB at Atl Sea at Ari Chi	3 8 7 8 10 16 11 7 12 1 8 1 8	0-0 2-3 4-4 2-2 1-1 1-2 2-2 1-1 3-3 1-2 2-2 1-1 2-2 5-5	1-2 2-2 1-1 2-3 3-3 5-5 3 3-3 2-2 3-5 2 0-0 2-3 0-0 2-2 1-1	(44),37 28,23 (38),38,33 24,45,45 i7,53,51,35,22 43,48,36 34,40 0,38,(53),(39),34 (51),29,39 44,54 53

2016	Opp	Pts	PAT-Att	FG-FGA	Made
9/11	at Ten	13	1-2	4-6(37),	(56),50,33,45,30
9/18	GB	5	2-2	1-1	46
9/25	at Car	6	0-1	2-2	28,31
10/3	NYG	6	3-3	1-2	(46),44
10/9	Hou	7	4-4	1-1	19
10/23	at Phi	4	1-1	1-1	48
10/31	at Chi	4	1-1	1-1	30
11/6	Det	4	1-2	1-2	33,(46B)
11/13	at Was	2	2-3	0-0	
TOTAL	S (9/0)	51	15-19	12-16	Long:50

^{* -} Minnesota franchise record



WILHOITE'S 2017 SEASON

at GB (9/10): Inactive (calf).

WILHOITE'S 2017 GAME-BY-GAME

Game	G/S	Т	S	Α	QB	Yds.	QH	Int.	Yds.	PD	FF	FR	Yds.
at GB (9/10)		Ina	ctive	(ca	lf)								
SF (9/17)	1/1	2	2	0	0.0	0.0	0	0	0	0	0	0	0
Totals	1/1	2	2	0	0.0	0.0	0	0	0	0	0	0	0
Additional	Stats: 9	Specia	al Tea	ıms ˈ	Tackle	s: 1.							

WI	LHOIT	ΓE'S	3 N	IFL	. R	EC	ORI)								
			Tac	kles		Sa	cks	1	Interd	eption	าร					
	Club	G/S	Tkl	So	Ast	QB	Yds	No	Yds	Avg	LG	TD	PD	FF	FR	Yds
2012	San Fran	5/0	0	0	0	0.0	0.0	0	C	0.0	0	0	0	0	0	0
2013	San Fran	16/2	24	14	10	0.0	0.0	0	(0.0	0	0	1	0	0	0
2014	San Fran	16/16	121	72	49	0.0	0.0	2	1	1.0	1	0	6	3 1	0	0
2015	San Fran	12/12	86	65	21	0.0	0.0	1	(0.0	0	0	1	0	0	0
2016	San Fran	16/6	59	41	18	0.5	4.0	0	(0.0	0	0	0) 1	1	0
2017	Seattle	1/1	2	2	0	0.0	0.0	0	(0.0	0	0	0	0	0	0
NFL 1	TOTALS	66/37	292	194	98	0.5	4.0	3	1	0.3	1	0	8	3 2	1	0
						PC	STS	EAS	ON							
			Tac	kles		Sa	cks		Interd	eption	าร					
	Club	G/S	Tkl	So	Ast	QB	Yds	No	Yds	Avg	LG	TD	PD	FF	FR	Yds
2012	San Fran	3/0	0	0	0	0.0	0.0	0	0	0.0	0	0	0	0	0	0
2013	San Fran	3/0	0	0	0	0.0	0.0	0	0	0.0	0	0	0	0	0	0
NFL 1	TOTALS	6/0	0	0	0	0.0	0.0	0	0	0.0	0	0	0	0	0	0

WILHOITE'S SINGLE-GAME HIGHS

Tackles: 15, at N.Y. Giants (10/11/15) **Sacks:** 0.5, vs. Arizona (10/6/16)

Forced Fumbles: 1, 2 Times, Last vs. S.D. (12/20/14) Interceptions: 1, 3 Times, Last at Baltimore (10/18/15)

Fumble Recoveries: 1, at Atlanta (12/18/16) Touchdowns: None

ADDITIONAL STATS

Special Teams Tackles: 2012 (7), 2013 (17), 2014 (3), 2016 (9), 2017 (1); Career: 37. Postseason Special Teams Tackles: 2012 (3), 2013 (3); Career: 6.



WILLSON'S 2017 SEASON

at GB (9/10): Saw action at TE.

Receiving										
2017	Opponent	No	Yds	Avg	LG	TD				
09/10	at Green Bay	0	0	0.0	0	0				
09/17	San Francisco	3	25	8.3	19	0				
TOTAL	S (2/0)	3	25	8.3	19	0				

WILLSON	'S NFL	RE	CORE)			
			RECE	EIVING			
Club	G/S	No	Yds	Avg	LG	TD	
2013 Seattle	16/7	20	272	13.6	39t	1	
2014 Seattle	15/10	22	362	16.5	80t	3	
2015 Seattle	14/7	17	213	12.5	24	1	
2016 Seattle	11/6	15	129	8.6	19	2	
2017 Seattle	2/0	3	25	8.3	19	0	
NFL TOTALS	58/30	77	1,001	13.0	80t	7	
			POSTS	SEASON			
Club	G/S	No	Yds	Avg	LG	TD	
2013 Seattle	3/0	2	17	8.5	12	0	
2014 Seattle	3/3	6	79	13.2	29	1	
2015 Seattle	1/1	4	54	13.5	22	0	
2016 Seattle	2/1	1	4	4.0	4	0	
NFL TOTALS	9/5	13	154	11.8	29	1	

WILLSON'S SINGLE-GAME HIGHS

Receptions: 5 vs. Jacksonville (9/22/13) Touchdowns: 2 at Arizona (12/21/14) Receiving Yards: 139 at Arizona (12/21/14) Longest Reception: 80t at Arizona (12/21/14)

WILLSON'S GAME-BY-GAME

Receiving										na			
2013	Opponent	No	Yds	Avg	LG	TD	2014	Opponent	No	Yds	Avg	LG	TD
9/8	at Carolina	0	0	0.0	0	0	9/04	Green Bay	1	1	1.0	1	0
9/15	San Francisco	0	0	0.0	0	0	9/14	at San Diego	0	0	0.0	0	0
9/22	Jacksonville	5	76	15.2	35	0	9/21	Denver	0	0	0.0	0	0
9/29	at Houston	0	0	0.0	0	0	10/06	at Washington	3	28	9.3	19	0
10/6	at Indianapolis	2	28	14.0	17	0	10/12	Dallas	2	11	5.5	10	0
10/13	Tennessee	2	17	8.5	14	0	10/19	at St. Louis	lı	nactive	(groin)		
10/17	at Arizona	1	23	23.0	23	0	10/26	at Carolina	1	23	23.0	23t	1
10/28	at St. Louis	0	0	0.0	0	0	11/02	Oakland	1	16	16.0	16	0
11/3	Tampa Bay	0	0	0.0	0	0	11/09	NY Giants	0	0	0.0	0	0
11/10	at Atlanta	1	19	19.0	19	0	11/16	at Kansas City	3	51	17.0	27	0
11/17	Minnesota	1	7	7.0	7	0	11/23	Arizona	1	21	21.0	21	0
12/2	New Orleans	1	2	2.0	2	0	11/27	at San Francisco	4	39	9.8	15	0
12/8	at San Francisco	3	70	23.3	39t	1	12/07	at Philadelphia	1	1	1.0	1	0
12/15	at NY Giants	2	23	11.5	15	0	12/14	San Francisco	0	0	0.0	0	0
12/22	Arizona	1	3	3.0	3	0	12/21	at Arizona	3	139	46.3	80t	2
12/29	St. Louis	1	4	4.0	4	0	12/28	St. Louis	2	32	16.0	28	0
TOTAL	S (16/7)	20	272	13.6	39t	1	TOTAL	_S (15/10)	22	362	16.5	80t	3
1/11	New Orleans	0	0	0.0	0	0	1/10	Carolina	4	68	17.0	29	1
1/19	San Francisco	0	0	0.0	0	0	1/18	Green Bay	2	11	5.5	8	0
2/2	Denver	2	17	8.5	12	0	2/1	New England	0	0	0.0	0	0
Playof	f Totals (3/0)	2	17	8.5	12	0	TOTAL	_S (3/3)	6	79	13.2	29	1

2015 Opponent No Yds Avg LG TD 2016 Opponent No Yds Avg 9/13 at St. Louis 0 0 0.0 0 9/11 Miami 2 26 13. 3/20 at Green Bay 2 36 18.0 24 0 9/18 at L.A. Rams 1 6 6. 9/27 Chicago Inactive (Back) 9/25 San Francisco 2 9 4. 10/05 Detroit 2 17 8.5 9 0 10/12 at N.Y. Jets 0 0 0 9<	0 19 0 6 5 7 0 0 0 9	0 0 0 0 0
3/20 at Green Bay 2 36 18.0 24 0 9/18 at L.A. Rams 1 6 6. 3/27 Chicago Inactive (Back) 9/25 San Francisco 2 9 4. 10/05 Detroit 2 15 7.5 9 0 10/2 at N.Y. Jets 0 0 0. 10/11 at Cincinnati 2 17 8.5 9 0 10/16 Atlanta 1 9 9.	0 6 5 7 0 0 0 9	0 0 0 0
9/27 Chicago Inactive (Back) 9/25 San Francisco 2 9 4 10/05 Detroit 2 15 7.5 9 0 10/2 at N.Y. Jets 0 0 0 10/11 at Cincinnati 2 17 8.5 9 0 10/16 Atlanta 1 9 9	5 7 0 0 0 9 ee)	0 0 0
10/05 Detroit 2 15 7.5 9 0 10/2 at N.Y. Jets 0 0 0. 10/11 at Cincinnati 2 17 8.5 9 0 10/16 Atlanta 1 9 9.	0 0 0 9 ee)	0
10/11 at Cincinnati 2 17 8.5 9 0 10/16 Atlanta 1 9 9.	0 9 ee)	0
	ee)	
10/18 Carolina	,	0
	0 12	^
10/22 at San Francisco 0 0 0.0 0 0 11/20 Philadelphia 1 12 12.		0
11/01 at Dallas 2 41 20.5 22t 1 11/27 at Tampa Bay 1 11 11.	0 11	0
11/15 Arizona 0 0 0.0 0 0 12/4 Carolina Inactive (Kne	ee)	
11/22 San Francisco 2 15 7.5 10 0 12/11 at Green Bay 1 11 11.	0 11	0
11/29 Pittsburgh	3 9	1
12/06 at Minnesota 2 36 18.0 22 0 12/24 Arizona 0 0 0.	0 0	0
12/13 at Baltimore 1 8 8.0 8 0 1/1/17 at San Francisco 3 26 8.	7 11t	1
12/20 Cleveland 2 17 8.5 11 0 TOTALS (11/6) 15 129 8.	6 19	2
12/27 St. Louis 0 0 0.0 0 0 1/7 Detroit 1 4 4.	0 4	0
1/03 at Arizona Inactive (Concussion) 1/14 at Atlanta 0 0 0.	0 0	0
TOTALS (14/7) 17 213 12.5 24 1 TOTALS (2/1) 1 4 4.	0 4	0
1/10 at Minnesota Inactive (Concussion)		-
1/17 at Carolina 4 54 13.5 22 0		

4 54 13.5 22 0

Seahawks 2017 Media Guide seahawksmedia.com

TOTALS (1/1)



WILSON'S 2017 SEASON

at GB (9/10): Started at QB. SF (9/17): Led 22nd career game-winning drive when tied or behind in the fourth quarter or overtime when he led a 10-play, 82-yard TD drive that resulted in a 9-yard TD pass to Paul Richardson. On the drive, Wilson rushed four times for 27 yards and two first downs.

2017 PASSING

Date	Opponent	P/S	Att	Com	Yds	Pct	TD	Int	LG	Sacked	W/L F	₹ating
09/10	at Green Bay	(S)	27	14	158	51.9	0	0	34	3/23	L	69.7
09/17	San Francisco	(S)	39	23	198	58.9	1	0	22	3/17	W	80.9
TOTAL	S	(2/2)	66	37	356	56.1	1	0	34	6/40	1-1	76.3

2017 RUSHING

Date	Opponent	P/S	Att	Yds	Avg	LG	TD
09/10	at Green Bay	(S)	2	40	20.0	29	0
09/17	San Francisco	(S)	12	34	2.8	11	0
TOTALS	;	(2/2)	14	74	5.3	29	0

4TH-QUARTER WINS (BEHIND OR TIED ENTERING 4TH QUARTER)

Date	Орр	Situation	n	Resul	t	Play/Drive & Time Remaining
09/24/12	GB	Behind	12-7	Won	14-12	24 yd TD pass as time expired
10/14/12	NE	Behind	23-17	Won	24-23	46 yd TD pass @1:18
12/02/12	at Chi	Behind	14-10			14 yd TD pass @ :24
		Tied	17-17	Won	23-17 (ot)	13 yd TD pass @7:33 in OT
12/30/12	StL	Tied	13-13	Won	20-13	1 yd TD run @ 1:39
01/06/13*	at Wash	Behind	14-13	Won	24-14	TD drive @ 7:08
09/08/13	at Car	Behind	7-6	Won	12-7	43 yd TD pass at 10:13
09/29/13	at Hou	Behind	20-6	Won	23-20 (ot)	45 yd FG @ 3:19 in OT
10/13/13	Tenn	Tied	10-10	Won	20-13	Lynch 3-yd TD run @ 7:33
11/03/13	TB	Behind	24-14	Won	27-24 (ot)	27 yd FG @ 8:11 in OT
01/19/14*	SF	Behind	17-13	Won	23-17	35-yd TD pass @ 13:44
09/21/14	Den	Tied	20-20	Won	26-20 (ot)	TD drive @ 9:14 in OT
10/26/14	at Car	Behind	9-6	Won	13-9	23-yd TD pass @0:47
11/09/14	NYG	Tied	17-17	Won	38-17	TD drive @ 12:47
12/28/14	StL	Tied	6-6	Won	20-6	TD drive @ 12:07
01/18/15*	GB	Tied	22-22	Won	28-22	35-yd TD pass @ 11:41 in OT
11/01/15	at Dal	Behind	12-10	Won	13-12	24-yard FG drive @ 1:04
11/29/15	Pitt	Behind	27-26	Won	39-30	30-yd TD pass @ 8:12
01/10/16*	at Minn	Behind	9-0	Won	10-9	46-yd FG drive @ 8:04
09/11/16	Mia	Behind	10-6	Won	12-10	2-yd TD pass @ 0:31
10/16/16	Atlanta	Behind	24-23	Won	26-24	44-yd FG @ 1:57
11/13/16	at NE	Behind	24-22	Won	31-24	23 yd FG @ 8:56
09/17/17	SF	Behind	9-6	Won	12-9	9 yd TD pass @7:06
*Playoffs						

WILSON'S NFL RECORD

Year	Club	G/S	Att	Comp	Yds	Pct	TD	Int	LG	Sacked	Rate
2012	Seattle	16/16	393	252	3,118	64.1	26	10	67	33/203	100.0
2013	Seattle	16/16	407	257	3,357	63.1	26	9	80t	44/272	101.2
2014	Seattle	16/16	452	285	3,475	63.1	20	7	80t	42/242	95.0
2015	Seattle	16/16	483	329	4,024	*68.1	*34	8	80t	45/265	*110.
2016	Seattle	16/16	546	*353	*4,219	64.7	21	11	59	41/293	92.6
2017	Seattle	2/2	66	37	356	56.1	1	0	34	6/40	76.3
NFL T	OTALS	82/82	2,347	1,513	18,549	64.5	128	45	80t	211/1,315	98.9
RUSHING											
Year	Club	G/S	Att	Yds	Avg	LG	TD				
2012	Seattle	16/16	94	489	5.2	25t	4				
2013	Seattle	16/16	96	539	5.6	27	1				
2014	Seattle	16/16	**118	**849	**7.2	**55	**6				
2015	Seattle	16/16	103	553	5.4	24	1				
2016	Seattle	16/16	72	259	3.6	18	1				
2017	Seattle	2/2	14	74	5.3	29	0				
	OTALS	82/82	497	2.763	5.6	55	13				

POSTSEASON

PASSING											
Year	Club	G/S	Att	Comp	Yds	Pct	TD	Int	LG	Sacked	Rate
2012	Seattle	2/2	62	39	572	62.9	3	1	34	7/48	101.0
2013	Seattle	3/3	68	43	524	63.2	3	0	51	7/22	101.6
2014	Seattle	3/3	72	41	724	56.9	6	5	63t	10/58	81.9
2015	Seattle	2/2	74	44	508	59.5	4	3	35	7/54	81.4
2016	Seattle	2/2	60	40	449	66.7	4	2	42	6/31	97.2
NFL T	OTALS	12/12	336	207	2,777	61.6	20	11	63t	37/213	94.1
RUSHING											
Year	Club	G	i/S	Att	RUSI Yds	HING Avg	LG	TD			
Year 2012	Club Seattle		i/S 2/2	Att 15			LG 17	TD			
		2			Yds	Avg		TD 1 0			
2012	Seattle	2	2/2	15	Yds 127	Avg 8.5	17	1			
2012 2013	Seattle Seattle	2	2/2 3/3	15 11	Yds 127 42	Avg 8.5 3.8	17 16	1			
2012 2013 2014	Seattle Seattle Seattle	3	2/2 3/3 3/3	15 11 17	Yds 127 42 86	Avg 8.5 3.8 5.1	17 16 17	1 0 1			
2012 2013 2014 2015 2016	Seattle Seattle Seattle Seattle	3	2/2 3/3 3/3 2/2 2/2	15 11 17 8	Yds 127 42 86 53	8.5 3.8 5.1 6.6	17 16 17 14	1 0 1 0			

SINGLE-GAME HIGHS

Attempts:	45 vs. Arizona	(12/24/16)
Completions:	32 at St. Louis	(9/13/15)
Completion %:*	82.8 vs. San Francisco (24/29)	(11/22/15)
Yards:	350 vs. Arizona	(12/24/16)
Longest, No TD:	67 vs. Arizona	(12/9/12) to Anthony McCoy
Longest TD:	80t, 3 Times, Last vs. Pittsburgh	(11/29/15) to Doug Baldwin
Most TDs:	5, 2 Times, Last at Baltimore	(12/13/15)
Highest Pass Rating (Home):	151.4 vs. Minnesota	(11/17/13)
Highest Pass Rating (Away):	146.0 at Minnesota	(12/6/15)
Interceptions:	5 at Green Bay	(12/11/16)
Rushes:	14** vs. N.Y. Giants	(10/6/13)
Rushing Yds.:	122** at Washington	(10/6/13)
Longest Rush:	55**, at Arizona	(12/21/14)
Rushing TD:	3** at Buffalo	(12/16/12)
*Min. 20 attempts **Club	record by QB	

(40/04/40)

WILSON'S GAME-BY-GAME

2012					PASSI	NG						
Date	Opponent	P/S	Att	Com	Yds	Pct	TD	Int	LG	Sacked	W/L	Rating
09/09	at Arizona	(S)	34	18	153	52.9	1	1	27	3/14	L	62.5
09/16	Dallas	(S)	20	15	151	75.0	1	0	22t	2/18	W	112.7
09/24	Green Bay	(S)	21	10	130	47.6	2	0	41t	1/19	W	99.3
09/30	at St. Louis	(S)	25	17	160	68.0	0	3	17	2/20	L	45.8
10/07	at Carolina	(S)	25	19	221	76.0	1	2	30	2/9	W	82.3
10/14	New England	(S)	27	16	293	59.3	3	0	51	2/10	W	133.7
10/18	at San Francisc	o (S)	23	9	122	39.1	0	1	36	2/7	L	38.7
10/28	at Detroit	(S)	35	25	236	71.4	2	1	19	0/0	L	96.8
11/04	Minnesota	(S)	24	16	173	66.7	3	0	23	1/8	W	127.3
11/11	N.Y. Jets	(S)	19	12	188	63.2	2	0	38t	4/22	W	131.0
11/25	at Miami	(S)	27	21	224	77.8	2	0	32	2/8	L	125.9
12/02	at Chicago	(S)	37	23	293	62.2	2	0	49	2/0	W	104.9
12/09	Arizona	(S)	13	7	148	53.8	1	1	67	1/7	W	88.0
12/16	at Buffalo	(S)	23	14	205	60.9	1	0	44	2/9	W	104.4
12/23	San Francisco	(S)	21	15	171	71.4	4	1	43	1/1	W	115.3
12/30	St. Louis	(S)	19	15	250	78.9	1	0	49	6/41	W	136.3
TOTALS		(16/16)	393	252	3,118	64.1	26	10	67	33/203	11-5	100.0
	at Washington	(S)	26	15	187	57.7	1	0	33	5/31	W	92.9
	at Atlanta	(S)	36	24	385	66.7	2	1	34	2/17	L	109.1
	F TOTALS	(2/2)	62	39	572	62.9	3	1	34	7/48	1-1	101.0
W/L reco	ord reflects game	es started	only									

and the second

2012	R	USHII	NG					
Date	Opponent	P/S	Att	Yds	Avg	LG	TD	
09/09	at Arizona	(S)	8	20	2.5	5	0	
09/16	Dallas	(S)	4	28	7.0	14	0	
09/24	Green Bay	(S)	3	18	6.0	12	0	
09/30	at St. Louis	(S)	7	14	2.0	8	0	
10/07	at Carolina	(S)	5	12	2.4	9	0	
10/14	New England	(S)	5	17	3.4	9	0	
10/18	at San Francisco	(S)	3	10	3.3	9	0	
10/28	at Detroit	(S)	1	9	9.0	9	0	
11/04	Minnesota	(S)	9	27	3.0	13	0	
11/11	N.Y. Jets	(S)	7	34	4.9	18	0	
11/25	at Miami	(S)	5	38	7.6	20	0	
12/02	at Chicago	(S)	9	71	7.9	13	0	
12/09	Arizona	(S)	3	12	4.0	6	0	
12/16	at Buffalo	(S)	9	92	10.2	25t	3	
12/23	San Francisco	(S)	6	29	4.8	9	0	
12/30	St. Louis	(S)	10	58	5.8	15	1	
TOTALS		(16/16)	94	489	5.2	25t	4	
01/06/13	at Washington	(S)	8	67	8.4	28	0	
01/13/13	at Atlanta	(S)	7	60	8.6	17	1	
PLAYOF	F TOTALS	(2/2)	15	127	8.5	28	1	

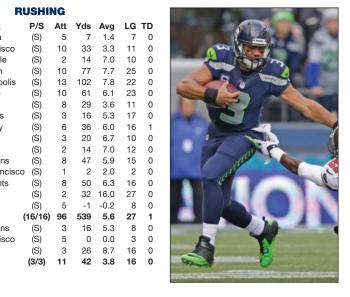
WILSON'S GAME-BY-GAME

2013					PASSI	NG						
Date	Opponent	P/S	Att	Com	Yds	Pct	TD	Int	LG	Sacked	W/L	Rating
09/8	at Carolina	(S)	33	25	320	75.8	1	0	43t	2/20	W	115.7
09/15	San Francisco	(S)	19	8	142	42.1	1	1	51	4/24	W	63.9
09/22	Jacksonville	(S)	21	14	202	66.7	4	1	30	2/8	W	117.5
09/29	at Houston	(S)	23	12	123	52.2	0	1	24	5/32	W	49.7
10/06	at Indianapolis	(S)	31	15	210	48.4	2	1	28t	2/5	L	78.7
10/13	Tennessee	(S)	31	23	257	74.2	0	0	55	2/4	W	98.5
10/17	at Arizona	(S)	29	18	235	62.1	3	0	32	3/26	W	122.1
10/28	at St. Louis	(S)	18	10	139	55.6	2	0	80t	7/48	W	117.6
11/03	Tampa Bay	(S)	26	19	217	73.1	2	2	28	0/0	W	91.3
11/10	at Atlanta	(S)	26	19	287	73.1	2	0	46	1/8	W	134.6
11/17	Minnesota	(S)	18	13	230	72.2	2	0	44	1/6	W	151.4
12/02	New Orleans	(S)	30	22	310	73.3	3	0	60	1/8	W	139.6
12/08	at San Francisc	co (S)	25	15	199	60.0	1	1	39t	2/21	L	81.9
12/15	at NY Giants	(S)	27	18	206	66.7	1	1	30	4/29	W	86.3
12/22	Arizona	(S)	27	11	108	40.7	1	1	28	4/19	L	49.6
12/29	St. Louis	(S)	23	15	172	65.2	1	0	47t	4/14	W	102.1
TOTALS	3	(16/16)	407	257	3,357	63.1	26	9	80t	44/272	13-3	101.2
01/11	New Orleans	(S)	18	9	103	50.0	0	0	25	3/0	W	67.6
01/19	San Francisco	(S)	25	16	215	64.0	1	0	51	4/22	W	104.6
02/02	Denver	(S)	25	18	206	72.0	2	0	37	0/0	W	123.1
	F TOTALS	(3/3)	68	43	524	63.2	3	0	51	7/22	3-0	101.6
W/L rece	ord reflects game	es started	only									

2013	R	JSHII	NG				
Date	Opponent	P/S	Att	Yds	Avg	LG	TD
09/08	at Carolina	(S)	5	7	1.4	7	0
09/15	San Francisco	(S)	10	33	3.3	11	0
09/22	Jacksonville	(S)	2	14	7.0	10	0
09/29	at Houston	(S)	10	77	7.7	25	0
10/06	at Indianapolis	(S)	13	102	7.8	22	0
10/13	Tennessee	(S)	10	61	6.1	23	0
10/17	at Arizona	(S)	8	29	3.6	11	0
10/28	at St. Louis	(S)	3	16	5.3	17	0
11/03	Tampa Bay	(S)	6	36	6.0	16	1
11/10	at Atlanta	(S)	3	20	6.7	10	0
11/17	Minnesota	(S)	2	14	7.0	12	0
12/02	New Orleans	(S)	8	47	5.9	15	0
12/08	at San Francisco	(S)	1	2	2.0	2	0
12/15	at NY Giants	(S)	8	50	6.3	16	0
12/22	Arizona	(S)	2	32	16.0	27	0
12/29	St. Louis	(S)	5	-1	-0.2	8	0
TOTALS	(16/16)	96	539	5.6	27	1
01/11	New Orleans	(S)	3	16	5.3	8	0
01/19	San Francisco	(S)	5	0	0.0	3	0

02/02 Denver

PLAYOFF TOTALS



WILSON'S GAME-BY-GAME

2014					PASSI	NG						
Date	Opponent	P/S	Att	Com	Yds	Pct	TD	Int	LG	Sacked	W/L	Rating
09/04	Green Bay	(S)	28	19	191	67.9	2	0	33t	1/0	W	110.9
09/14	at San Diego	(S)	25	17	202	68.0	2	0	32	2/22	L	119.1
09/21	Denver	(S)	34	24	258	70.6	2	1	39t	3/20	W	99.9
10/06	at Washington	(S)	24	18	201	75.0	2	0	36	3/23	W	127.3
10/12	Dallas	(S)	28	14	126	50.0	0	1	53	2/0	L	47.6
10/19	at St. Louis	(S)	36	23	313	63.9	2	0	49	3/21	L	110.1
10/26	at Carolina	(S)	32	20	199	62.5	1	1	23t	1/8	W	77.5
11/02	Oakland	(S)	35	17	179	48.6	0	0	39	1/2	W	63.9
11/09	NY Giants	(S)	17	10	172	58.8	0	2	60	2/12	W	53.7
11/16	at Kansas City	(S)	32	20	178	62.5	2	0	27	2/10	L	98.2
11/23	Arizona	(S)	22	17	211	77.3	1	0	48	7/42	W	121.6
11/27	at San Francisc	co (S)	22	15	236	68.2	1	0	63	4/14	W	118.8
12/07	at Philadelphia	(S)	37	22	263	59.5	2	0	25	2/11	W	99.3
12/14	San Francisco	(S)	24	12	168	50.0	1	1	47	5/30	W	69.4
12/21	at Arizona	(S)	31	20	339	64.5	2	0	80t	1/10	W	122.9
12/28	St. Louis	(S)	25	17	239	68.0	0	1	38	3/17	W	81.9
TOTALS	;	(16/16)	452	285	3,475	63.1	20	7	80t	42/242	12-4	95.0
01/10	Carolina	(S)	22	15	268	68.2	3	0	63t	2/20	W	149.2
01/18	Green Bay	(S)	29	14	209	48.3	1	4	35t	5/25	W	44.3
02/01	New England	(S)	21	12	247	57.1	2	1	45	3/13	L	110.6
TOTALS	;	(3/3)	72	41	724	56.9	6	5	63t	10/58	2-1	81.9

2014	2014 RUSHING										
Date	Opponent	P/S	Att	Yds	Avg	LG '	TD				
09/04	Green Bay	(S)	7	29	4.1	13	0				
09/14	at San Diego	(S)	2	18	9.0	13	0				
09/21	Denver	(S)	9	40	4.4	9	0				
10/06	at Washington	(S)	11	122*	11.1	29	1				
10/12	Dallas	(S)	2	12	6.0	9t	1				
10/19	at St. Louis	(S)	7	106	15.1	52	1				
10/26	at Carolina	(S)	6	35	5.8	15	0				
11/02	Oakland	(S)	8	31	3.9	19	0				
11/09	NY Giants	(S)	14*	107	7.6	26	1				
11/16	at Kansas City	(S)	8	71	8.9	14	0				
11/23	Arizona	(S)	10	73	7.3	40	0				
11/27	at San Francisco	(S)	7	35	5.0	12	0				
12/07	at Philadelphia	(S)	10	48	4.8	26t	1				
12/14	San Francisco	(S)	5	27	5.4	19	0				
12/21	at Arizona	(S)	6	88	14.7	55*	1				
12/29	St. Louis	(S)	6	7	1.2	6	0				
TOTALS	(16/16)	118	849	7.2	55	6				
01/10	Carolina	(S)	7	22	3.1	14	0				
01/18	Green Bay	(S)	7	25	3.6	15	1				
02/01	New England	(S)	3	39	13.0	17	0				
TOTALS		(3/3)	17	86	5.1	17	1				
*Club red	cord by QB										

W/L record reflects games started only



WILSON'S GAME-BY-GAME

2015					PASSI	NG						
Date	Opponent	P/S	Att	Com	Yds	Pct	TD	Int	LG	Sacked	W/L	Rating
09/13	at St. Louis	(S)	41	32	251	78.0	1	1	23	6/32	L	90.1
09/20	at Green Bay	(S)	30	19	206	63.3	2	1	32	2/1	L	91.8
09/27	Chicago	(S)	30	20	235	66.7	1	0	30t	4/23	W	101.4
10/05	Detroit	(S)	26	20	287	76.9	1	0	50	6/52	W	125.0
10/11	at Cincinnati	(S)	23	15	213	65.2	1	1	46	4/16	L	91.4
10/18	Carolina	(S)	30	18	241	60.0	1	0	45	4/22	L	96.7
10/22	at San Francisc	co (S)	24	18	235	75.0	1	2	43t	5/23	W	84.5
11/01	at Dallas	(S)	30	19	210	63.3	1	1	22t	0/0	W	81.3
11/15	Arizona	(S)	32	14	240	43.8	1	1	40	2/12	L	67.2
11/22	San Francisco	(S)	29	24	260	82.8	3	0	31t	2/7	W	138.6
11/29	Pittsburgh	(S)	30	21	345	70.0	5	0	80t	2/9	W	147.9
12/06	at Minnesota	(S)	27	21	274	77.8	3	0	53t	1/8	W	146.0
12/13	at Baltimore	(S)	32	23	292	71.9	5	0	49t	0/0	W	139.6
12/20	Cleveland	(S)	30	21	249	70.0	3	0	39	2/8	W	128.3
12/27	St. Louis	(S)	41	25	289	61.0	2	1	28	4/36	L	88.4
01/03	at Arizona	(S)	28	19	197	67.9	3	0	36	1/16	W	123.7
TOTALS		(16/16)	483	329	4,024	68.1	34	8	80t	45/265	10-6	110.1
01/10	at Minnesota	(S)	26	13	142	50.0	1	1	35	2/13	W	63.3
01/17	at Carolina	(S)	48	31	366	64.6	3	2	33t	5/41	L	91.1
PLAYOF	F TOTALS	(2/2)	74	44	508	59.5	4	3	35	7/54	1-1	81.4
W/L reco	ord reflects game	es started	only									

2015	RU	JSHI	NG				
Date	Opponent	P/S	Att	Yds	Avg	LG	TD
09/13	at St. Louis	(S)	8	31	3.9	10	0
09/20	at Green Bay	(S)	10	78	7.8	17	0
09/27	Chicago	(S)	6	28	4.7	13	0
10/05	Detroit	(S)	10	40	4.0	15	0
10/11	at Cincinnati	(S)	3	21	7.0	9	0
10/18	Carolina	(S)	8	53	6.6	24	0
10/22	at San Francisco	(S)	7	20	2.9	9	0
11/01	at Dallas	(S)	6	32	5.3	10	0
11/15	Arizona	(S)	6	52	8.7	20	0
11/22	San Francisco	(S)	9	30	3.3	8	0
11/29	Pittsburgh	(S)	4	14	3.5	10	0
12/06	at Minnesota	(S)	9	51	5.7	14	1
12/13	at Baltimore	(S)	1	6	6.0	6	0
12/20	Cleveland	(S)	5	46	9.2	16	0
12/27	St. Louis	(S)	6	38	6.5	21	0
01/03	at Arizona	(S)	5	13	2.6	9	0
TOTALS	(16/16)	103	553	5.4	24	1
01/10	at Minnesota	(S)	5	21	4.2	11	0
01/17	at Carolina	(S)	3	32	10.7	14	0
PLAYOF	F TOTALS	(2/2)	8	53	6.6	14	0



WILSON'S GAME-BY-GAME

2016					PASSI	NG						
Date	Opponent	P/S	Att	Com	Yds	Pct	TD	Int	LG	Sacked	W/L	Rating
09/11	Miami	(S)	43	27	258	62.8	1	1	24	3/18	W	77.5
09/18	at L.A.	(S)	35	22	254	62.9	0	0	53	2/15	L	84.7
09/25	San Francisco	(S)	23	15	243	65.2	1	0	59	2/17	W	114.9
10/02	at N.Y. Jets	(S)	32	23	309	71.9	3	0	42t	2/21	W	133.5
10/16	Atlanta	(S)	37	25	270	67.6	0	0	25	1/9	W	88.8
10/23	at Arizona	(S)	37	24	225	64.9	0	0	31	1/20	Т	81.5
10/30	at New Orleans	(S)	34	22	253	64.7	0	1	27	1/11	L	74.8
11/07	Buffalo	(S)	26	20	282	76.9	2	0	50	4/37	W	137.0
11/13	at New England	(S)	37	25	348	67.6	3	0	39	3/24	W	124.6
11/20	Philadelphia	(S)	31	18	272	58.1	1	0	44	1/0	W	97.8
11/27	at Tampa Bay	(S)	33	17	151	51.5	0	2	21	6/33	L	38.8
12/4	Carolina	(S)	36	26	277	72.2	1	1	40	3/21	W	92.0
12/11	at Green Bay	(S)	39	22	240	56.4	1	5	31	3/22	L	43.7
12/15	L.A. Rams	(S)	26	19	229	73.1	3	1	57t	2/2	W	122.1
12/24	Arizona	(S)	45	29	350	64.4	4	0	42t	6/37	L	117.8
1/1/17	at San Francisc	o (S)	32	19	258	59.4	1	0	42	1/6	W	95.6
TOTAL	S	16/16)	546	353	4,219	64.7	21	11	59	41/293	10-5-1	92.6
1/7	Detroit	(S)	30	23	224	76.7	2	0	42	3/14	W	119.3
1/14	at Atlanta	(S)	30	17	225	56.7	2	2	40	3/17	L	75.0
TOTAL	S	(2/2)	60	40	449	66.7	4	2	42	6/31	1-1	97.2

2016	R	USHI	IG				
Date	Opponent	P/S	Att	Yds	Avg	LG	TD
09/11	Miami	1/1	4	16	4.0	9	0
09/18	at L.A.	1/1	5	14	2.8	8	0
09/25	San Francisco	1/1	1	3	3.0	3	0
10/02	at N.Y. Jets	1/1	5	-5	-1.0	2	0
10/16	Atlanta	1/1	6	7	1.2	6	0
10/23	at Arizona	1/1	1	-2	-2.0	-2	0
10/30	at New Orleans	1/1	3	11	3.7	5	0
11/07	Buffalo	1/1	3	10	3.3	8	1
11/13	at New England	1/1	3	6	2.0	6	0
11/20	Philadelphia	1/1	8	19	2.4	7	0
11/27	at Tampa Bay	1/1	8	80	10.0	17	0
12/4	Carolina	1/1	3	29	9.7	18	0
12/11	at Green Bay	1/1	4	19	4.8	8	0
12/15	L.A. Rams	1/1	6	12	2.0	9	0
12/24	Arizona	1/1	10	36	3.6	15	0
1/1/17	a San Francisco	1/1	2	4	2.0	4	0
TOTALS		(16/16)	72	259	3.6	18	1
1/7	Detroit	1/1	3	-3	-1.0	-1	0
1/14	at Atlanta	1/1	6	49	8.2	14	0
PLAYOF	F TOTALS	(2/2)	9	46	5.1	14	0

W/L record reflects games started only





WRIGHT'S 2017 SEASON

at GB (9/10): Started at LB and had nine tackles. SF (9/17): Led team with eight tackles.

WRIGHT'S 2017 GAME-BY-GAME

Game	G/S	Т	S	Α	QB	Yds.	QH	Int.	Yds.	PD	FF	FR	Yds.
at GB (9/10)	1/1	9	7	2	0.0	0.0	0	0	0	0	0	0	0
SF (9/17)	1/1	8	5	3	0.0	0.0	0	0	0	1	0	0	0
Totals	2/2	17	12	5	0.0	0.0	0	0	0	1	0	0	0

WRIGHT	'S I	۱FI	- R	REC	OR	RD									
		Tac	kles		Sa	cks	lı	nterce	ption	s					
Club	G/S	Tkl	So	Ast	QB	Yds	No	Yds	Avg	LG	TD	PD	FF	FR	Yds
2011 Seattle	16/12	61	46	15	2.0	9.0	0	0	0.0	0	0	2	1	1	30
2012 Seattle	15/15	96	66	30	1.0	13.0	1	24	24.0	24	0	5	1	0	0
2013 Seattle	13/13	80	46	34	1.5	4.5	0	0	0.0	0	0	4	0	1	0
2014 Seattle	16/16	107	74	33	2.0	8.0	0	0	0.0	0	0	4	2	1	0
2015 Seattle	16/16	116	71	45	1.0	11.0	0	0	0.0	0	0	3	4	2	4
2016 Seattle	16/16	126	72	54	4.0	7.0	0	0	0.0	0	0	5	1	1	0
2017 Seattle	2/2	17	12	5	0.0	0.0	0	0	0.0	0	0	1	0	0	0
NFL TOTALS	94/90	603	387	216	11.5	52.5	1	24	24.0	24	0	24	9	6	34
					PO	STSE	ASO	N							
		Tac	kles		Sa	cks	lı	nterce	ption	s					
Club	G/S	Tkl	So	Ast	QB	Yds	No	Yds	Avg	LG	TD	PD	FF	FR	Yds
2012 Seattle	2/2	16	8	8	0.0	0.0	0	0	0.0	0	0	2	0	0	0
2013 Seattle	2/1	8	5	3	0.0	0.0	0	0	0.0	0	0	0	0	0	0
2014 Seattle	3/3	23	16	7	0.0	0.0	0	0	0.0	0	0	1	0	0	0
2015 Seattle	2/2	21	11	10	0.5	3.0	0	0	0.0	0	0	0	0	0	0
0010 0	2/2	16	8	8	0.0	0.0	0	0	0.0	0	0	0	0	0	0
2016 Seattle															
NFL TOTALS	11/10	84	48	36	0.5	3.0	0	0	0.0	0	0	3	0	0	0

WRIGHT'S SINGLE-GAME HIGHS

Tackles: 13, vs. Oakland (11/2/14) Forced Fumbles: 1, 9 Times, Last vs. Carolina (12/4/16)

Interceptions: 1, at Buffalo (12/16/12)

Fumble Recoveries: 1, 6 Times, Last vs. Arizona (12/24/16)

Sacks: 1.0, 11 Times, Last at San Francisco (1/1/17) Touchdowns: 1, FR at Dallas (11/1/15)

ADDITIONAL STATS

Special Teams Tackles: 2011 (4), 2012 (3); Career: (7). Postseason: 2013 (1), 2014 (1); Career: (2).

National Football League Game Summary

NFL Copyright © 2017 by The National Football League. All rights reserved. This summary and play-by-play is for the express purpose of assisting media in their coverage of the game; any other use of this material is prohibited without the written permission of the National Football League.

Updated: 9/18/2017

Date: Sunday, 9/17/2017 San Francisco 49ers at Seattle Seahawks Start Time: 1:25 PM PDT

at CenturyLink Field, Seattle, WA

Game Day Weather -

Game Weather: Mostly Cloudy

Temp: 65°

Temp: 65° F (18.3° C) Humidity: 60%, Wind: S 12 mph

Outdoor Weather: Mostly Cloudy,

Officials -

Referee: Vinovich, Bill (52) Umpire: Stritesky, Bruce (102) Down Judge: McKinnely, Phil (110)
Line Judge: Perlman, Mark (9) Field Judge: Lucivansky, Jon (89) Side Judge: Cavaletto, Gary (60)

Back Judge: Meyer, Greg (78) Replay Official: Nazzaro, Louis (0)

Played Outdoor on Turf: FieldTurf

- Lineups

		San Francisco 49ers				Seattle Seahawks							
	Offense			Defense			Offense			Defense			
WR	15 P.Garcon	LDE	91	A.Armstead	WR	89	D.Baldwin	LDE	72	M.Bennett			
LT	74 J.Staley	LDT	90	E.Mitchell	LT	70	R.Odhiambo	LDT	90	J.Reed			
LG	75 L.Tomlinson	n RDT	99	D.Buckner	LG	78	L.Joeckel	RDT	91	S.Richardson			
С	67 D.Kilgore	DL	94	S.Thomas	С	68	J.Britt	RDE	56	C.Avril			
RG	63 B.Fusco	S	29	J.Tartt	RG	63	M.Glowinski	OLB	57	M.Wilhoite			
RT	77 T.Brown	MIKE	53	N.Bowman	RT	76	G.Ifedi	MLB	54	B.Wagner			
TE	85 G.Kittle	WILL	54	R.Armstrong	WR	16	T.Lockett	OLB	50	K.Wright			
WR	11 M.Goodwin	LCB	33	R.Robinson	WR	10	P.Richardson	LCB	25	R.Sherman			
QB	2 B.Hoyer	RCB	36	D.Johnson	QB	3	R.Wilson	RCB	20	J.Lane			
RB	28 C.Hyde	SS	35	E.Reid	FB	38	T.Madden	SS	31	K.Chancellor			
FB	44 K.Juszczyk	СВ	24	K.Williams	RB	34	T.Rawls	FS	29	E.Thomas			

Substitutions — Substitutions

P 5 B.Pinion, K 9 R.Gould, WR 17 V.Bolden, WR 19 A.Robinson, RB 22 M.Breida, DB 25 J.Ward, CB 30 A.Jackson, RB 31 R.Mostert, DB 38 A.Colbert, LB 47 E.Lee, LB 50 B.Coyle, LB 57 E.Harold, LB 58 E.Dumervil, DL 59 A.Lynch, G 68 Z.Beadles, OL 76 G.Gilliam, WR 81 T.Taylor, TE 82 L.Paulsen, LS/TE 86 K.Nelson, TE 88 G.Celek, DT 93 D.Jones, DL 95 T.Carradine, LB 97 D.Watson

K 7 B.Walsh, P 9 J.Ryan, WR 19 T.McEvoy, RB 22 C.Prosise, CB 23 N.Thorpe, CB 26 S.Griffin, CB 28 J.Coleman, FS 30 B.McDougald, RB 32 C.Carson, LB 41 D.McDonald, SS 42 D.Hill, DE 47 D.Bass, DE 55 F.Clark, LB 58 D.Alexander, LS 69 T.Ott, G/T 77 E.Pocic, TE 81 N.Vannett, TE 82 L.Willson, WR 84 A.Darboh, TE 88 J.Graham, DT 92 N.Jones, DE 97 M.Smith

Did Not Play — Did Not Play – Did Not Play –

QB 3 C.Beathard QB 6 A.Davis, T 73 M.Tobin

Not Active Not Active

WR 10 K.Bourne, CB 23 A.Witherspoon, DB 26 L.Jerome, LB 55 P.Taumoepenu, LB 56 R.Foster, OL 62 E.Magnuson, DL 96 X.Cooper

RB 21 J.McKissic, RB 27 E.Lacy, FS 33 T.Thompson, LB 52 T.Garvin, G 64 J.Roos, G/T 75 O.Aboushi, T 79 I.Battle

_ Field Goals	(made () &	missed)	_
---------------	---------	-----	---------	---

R.Gould	(40) (37) (34)	B.Walsh			(25) (27)		
		1	2	3	4	ОТ	Total
VISITOR:	San Francisco 49ers	0	6	0	3	0	9
HOME:	Seattle Seahawks	6	0	0	6	0	12

Scoring Plays

Team	Qtr	Time	Play Description (Extra Point) (Drive Info)	Visitor	Home
Seahawks	1	8:38	B.Walsh 25 yd. Field Goal (16-68, 6:22)	0	3
Seahawks	1	0:49	B.Walsh 27 yd. Field Goal (10-27, 4:42)	0	6
49ers	2	1:55	R.Gould 40 yd. Field Goal (6-67, 2:37)	3	6
49ers	2	0:17	R.Gould 37 yd. Field Goal (7-49, 0:39)	6	6
49ers	4	11:36	R.Gould 34 yd. Field Goal (10-54, 3:58)	9	6
Seahawks	4	7:06	P.Richardson 9 yd. pass from R.Wilson (kick failed, hru) (10-82, 4:30)	9	12
Paid Attendan	ice: 68,72	.9		Ti	me: 3:00

Final Individual Statistics

	San l	Franci	isco 4	9ers							Sea	attle S	Seaha	wks			
RUSHING			ATT	YDS	AVG	LG	TD.	RUSH	IING				ATT	YDS	AVG	LG	TD
C.Hyde			15	124	8.3	61	. 0	C.Cars	son				20	93	4.7	16	0
M.Breida			4	35	8.8	13	0	R.Wils	son				12	34	2.8	11	0
								T.Raw	/ls				5	4	0.8	7	0
Total			19	159	8.4	61	. 0	Total					37	131	3.5	16	0
PASSING	ATT	СМР	YDS	SK/YD	TD I	G IN	RT	PASS	ING		ATT	СМР	YDS	SK/YD	TD L	.G IN	RT
B.Hoyer	27	15	99	2/10	0	14 1	48.2	R.Wils	son		39	23	198	3/17	1 2	22 0	80.9
Total	27	15	99	2/10	0	14 1	48.2	Total			39	23	198	3/17	1 2	22 0	80.9
PASS RECEIVING		TAR	REC	YDS	AVG	LG	TD	PASS	RECE	IVING		TAR	REC	YDS	AVG	LG	TD
M.Goodwin		6	3	26	8.7	12	. 0	T.Lock	kett			9	6	64	10.7	22	0
P.Garcon		5	3	26	8.7	11	. 0	D.Balo	dwin			9	6	44	7.3	18	0
C.Hyde		6	3	19	6.3	8	0	L.Wills	son			3	3	25	8.3	19	0
G.Kittle		2	2	13	6.5	14	0	C.Pros	sise			6	3	22	7.3	9	0
T.Taylor		4	2	6	3.0	5	0	P.Rich	ardso	ı		5	2	19	9.5	10	1
G.Celek		1	1	6	6.0	6	0	A.Darl	boh			1	1	16	16.0	16	0
M.Breida		2	1	3	3.0	3	0	C.Cars	son			2	1	7	7.0	7	0
								J.Grah	nam			2	1	1	1.0	1	0
								T.McE	voy			2	0	0	0.0	0	0
Total		26	15	99	6.6	14	0	Total				39	23	198	8.6	22	1
INTERCEPTIONS			NO	YDS	AVG	LG	TD	INTE	RCEP	TIONS			NO	YDS	AVG	LG	TD
								B.Wag	gner				1	7	7.0	7	0
Total			0	0	0	0	0	Total					1	7	7.0	7	0
PUNTING	NO	YDS	AVG	NET	ТВ	IN20	LG	PUNT	ING		NO	YDS	AVG	NET	ТВ	IN20	LG
B.Pinion	7	307	43.9	43.9	0	4	51	J.Ryar	า		7	309	44.1	38.4	0	3	57
Total	7	307	43.9	43.9	0	4	51	Total			7	309	44.1	38.4	0	3	57
PUNT RETURNS		NO	YDS	AVG	FC	LG	TD	PUNT	RETU	JRNS		NO	YDS	AVG	FC	LG	TD
T.Taylor		3	40	13.3	2	21	0	T.Lock	kett			3	0	0.0	2	0	0
[DOWNED]		1	0	0.0	0	0	0	[DOW	NED]			1	0	0.0	0	0	0
[OUT OF BOUNDS]		1	0	0.0	0	0	0	[OUT	OF BC	UNDS]		1	0	0.0	0	0	0
Total		3	40	13.3	2	21	0	Total				3	0	0.0	2	0	0
KICKOFF RETURNS		NO	YDS	AVG	FC	LG	TD	KICK	OFF R	ETURNS		NO	YDS	AVG	FC	LG	TD
V.Bolden		3	71	23.7	0	34	0	T.Locl	kett			2	46	23.0	0	27	0
[TOUCHBACK]		1	0	0.0	0	0	0	[TOU	CHBAC	K]		2	0	0.0	0	0	0
Total		3	71	23.7	0	34	0	Total				2	46	23.0	0	27	0
San Francis	co 49er	s															
FUMBLES				FUM	LOS	т о	WN-REC	YDS	TD	FORCED	OPP	-REC	YDS	TD	OUT-	BDS	
M.Goodwin				0		0	C	0	0	1		0	0	0		0	
Total				0		0	C	0	0	1		0	0	0		0	
Seattle Seal	hawks																
FUMBLES					LOS		WN-REC		TD	FORCED	OPP	P-REC	YDS	TD	OUT-		
B.Wagner				1		0	0	-	0	0		0	0	0		0	
R.Wilson				1		0	0		0	0		0	0	0		0	
T.Rawls				0		0	1		0	0		0	0	0		0	
R.Sherman				0		0	1		0	0		0	0	0		0	
Total				2		0	2	! -1	0	0		0	0	0		0	

Final Team Statistics

	Visitor 49ers	Home Seahawks
TOTAL FIRST DOWNS	11	21
By Rushing	5	9
By Passing	4	10
By Penalty	2	2
THIRD DOWN EFFICIENCY	2-12-17%	8-19-42%
FOURTH DOWN EFFICIENCY	0-0-0%	1-1-100%
TOTAL NET YARDS	248	312
Total Offensive Plays (inc. times thrown passing)	48	79
Average gain per offensive play	5.2	3.9
NET YARDS RUSHING	159	131
Total Rushing Plays	19	37
Average gain per rushing play	8.4	3.5
Tackles for a loss-number and yards	1-2	3-6
NET YARDS PASSING	89	181
Times thrown - yards lost attempting to pass	2-10	3-17
Gross yards passing	99	198
PASS ATTEMPTS-COMPLETIONS-HAD INTERCEPTED	27-15-1	39-23-0
Avg gain per pass play (inc.# thrown passing)	3.1	4.3
KICKOFFS Number-In End Zone-Touchbacks	4-4-2	4-2-1
PUNTS Number and Average	7-43.9	7-44.1
Had Blocked	0	0
FGs - PATs Had Blocked	0-0	0-0
Net Punting Average	43.9	38.4
TOTAL RETURN YARDAGE (Not Including Kickoffs)	40	7
No. and Yards Punt Returns	3-40	3-0
No. and Yards Kickoff Returns	3-71	2-46
No. and Yards Interception Returns	0-0	1-7
PENALTIES Number and Yards	6-66	9-71
FUMBLES Number and Lost	0-0	2-0
TOUCHDOWNS	0	1
Rushing	0	0
Passing	0	1
EXTRA POINTS Made-Attempts	0-0	0-1
Kicking Made-Attempts	0-0	0-1
FIELD GOALS Made-Attempts	3-3	2-2
RED ZONE EFFICIENCY	0-3-0%	1-3-33%
GOAL TO GO EFFICIENCY	0-0-0%	0-2-0%
SAFETIES	0	0
FINAL SCORE	9	12
TIME OF POSSESSION	23:02	36:58

Ball Possession And Drive Chart

San Francisco 49ers

#	Time Recd	Time Lost		How Ball Obtained	Drive Began	# Play	Yds Gain	Yds Pen	Net Yds	1st Down	Last Scrm	How Given Up
1	8:38	7:07	1:31	Kickoff	SF 25	3	4	5	9	0	SF 34	Punt
2	5:39	5:31		Punt	SF 39	1	0	0	0	0	SF 39	Interception
3	0:49	13:31		Kickoff	SF 32	4	13	5	18	1	50	Punt
4	9:46	7:46	2:00	Punt	SF 35	4	28	-11	17	1	SEA 48	Punt
5	4:32	1:55	2:37	Punt	SF 11	6	67	0	67	1	* SEA 22	Field Goal
6	0:56	0:17	0:39	Punt	SF 32	7	34	15	49	2	* SEA 19	Field Goal
7	15:00	11:57	3:03	Kickoff	SF 26	6	11	5	16	1	SF 42	Punt
8	6:49	4:45	2:04	Punt	SF 6	3	5	0	5	0	SF 11	Punt
9	3:50	1:25	2:25	Punt	SF 13	4	25	-10	15	1	SF 28	Punt
10	0:34	11:36	3:58	Punt	SF 30	10	54	0	54	4	* SEA 16	Field Goal
11	7:06	4:47	2:19	Kickoff	SF 20	3	7	0	7	0	SF 27	Punt

(269) Average SF 24

Sea	ttle	Sea	haı	wks

#	Time Recd	Time Lost		How Ball Obtained	Drive Began	# Play	Yds Gain	Yds Pen	Net Yds	1st Down	Last Scrm	How Given Up
1	15:00	8:38	6:22	Kickoff	SEA 25	16	63	5	68	4	* SF 7	Field Goal
2	7:07	5:39	1:28	Punt	SEA 17	3	1	0	1	0	SEA 18	Punt
3	5:31	0:49	4:42	Interception	SF 36	10	27	0	27	2	* SF 9	Field Goal
4	13:31	9:46	3:45	Punt	SEA 3	8	36	-10	26	2	SEA 29	Punt
5	7:46	4:32	3:14	Punt	SEA 19	6	33	0	33	2	SF 48	Punt
6	1:55	0:56	0:59	Kickoff	SEA 25	3	7	0	7	0	SEA 32	Punt
7	0:17	0:00	0:17	Kickoff	SEA 22	1	-1	0	-1	0	SEA 22	End of Half
8	11:57	6:49	5:08	Punt	SEA 7	10	43	10	53	3	SF 40	Punt
9	4:45	3:50	0:55	Punt	SEA 42	3	-1	0	-1	0	SEA 41	Punt
10	1:25	0:34	0:51	Punt	SEA 33	3	0	0	0	0	SEA 33	Punt
11	11:36	7:06	4:30	Kickoff	SEA 18	10	67	15	82	5	* SF 9	Touchdown
12	4:47	0:00	4:47	Punt	SEA 12	8	36	0	36	3	SEA 49	End of Game

(287) Average SEA 24

^{*} inside opponent's 20

Time of	Possession by Quarter	1st	2nd	3rd	4th	ОТ	Total
Visitor	San Francisco 49ers	2:28	6:45	8:06	5:43		23:02
Home	Seattle Seahawks	12:32	8:15	6:54	9:17		36:58

49ers: 4 - SF 26

Seahawks: 4 - SEA 22

Kickoff Drive No.-Start Average

Final Defensive Statistics

San Francisco 49ers			Re	egular	Defensi	ive Pl	lays					S	pecial '	Team	ıs			Misc		
	TKL	AST	СОМВ	SK	/ YDS	TFL	Q	IN	PD	FF	FR	TKL	AST	FF	FR	BL	TKL	AST	FF	FR
N.Bowman	7	3	10	0	0	1	. 0	0	0	0	0	0	0	0	0	0	0	0	0	0
R.Armstrong	4	4	8	0	0	0	0	0	0	0	0	0	0	0	0	0	0	0	0	0
E.Reid	5	2	7	0	0	0	0	0	0	0	0	0	0	0	0	0	0	0	0	0
K.Williams	4	2	6	0	0	0	0	0	2	0	0	0	0	0	0	0	0	0	0	0
R.Robinson	5	0	5	0	0	0	0	0	0	0	0	0	0	0	0	0	0	0	0	0
J.Ward	3	2	5	0	0	0	0	0	1	0	0	0	0	0	0	0	0	0	0	0
J.Tartt	2	3	5	0	0	0	0	0	1	0	0	0	0	0	0	0	0	0	0	0
S.Thomas	4	0	4	0	0	2	1	0	0	0	0	0	0	0	0	0	0	0	0	0
D.Buckner	2	2	4	0	0	0	3	0	0	0	0	0	0	0	0	0	0	0	0	0
D.Johnson	2	2	4	0	0	0	0	0	0	0	0	0	0	0	0	0	0	0	0	0
A.Armstead	1	3	4	1	8	1	. 1	0	0	0	0	0	0	0	0	0	0	0	0	0
T.Carradine	2	1	3	1	8	1	. 2	0	0	0	0	0	0	0	0	0	0	0	0	0
D.Jones	1	1	2	0	0	0	0	0	1	0	0	0	0	0	0	0	0	0	0	0
E.Mitchell	1	1	2	0	0	0	0	0	0	0	0	0	0	0	0	0	0	0	0	0
A.Lynch	1	0	1	1	1	1	. 2	0	0	0	0	0	0	0	0	0	0	0	0	0
E.Harold	1	0	1	0	0	0	0	0	0	0	0	0	0	0	0	0	0	0	0	0
E.Dumervil	0	0	0	0	0	0) 1	0	0	0	0	0	0	0	0	0	0	0	0	0
D.Watson	0	0	0	0	0	0	0	0	0	0	0	1	1	0	0	0	0	0	0	0
A.Colbert	0	0	0	0	0	0	0	0	0	0	0	1	1	0	0	0	0	0	0	0
K.Juszczyk	0	0	0	0	0	0	0	0	0	0	0	1	0	0	0	0	0	0	0	0
R.Mostert	0	0	0	0	0	0	0	0	0	0	0	1	0	0	0	0	0	0	0	0
M.Goodwin	0	0	0	0	0	0	0	0	0	0	0	0	0	0	0	0	1	0	1	0
C.Hyde	0	0	0	0	0	0	0	0	0	0	0	0	0	0	0	0	1	0	0	0
Total	45	26	71	3	17	6	10	0	5	0	0	4	2	0	0	0	2	0	1	0

TKL = Tackle AST = Assist COMB = Combined QH=QB Hit IN = Interception PD = Pass Defense FF = Forced Fumble FR = Fumble Recovery

Seattle Seahawks			R	egular	Defens	ive Pla	ays					9		Misc						
	TKL	AST	СОМВ	SK	/ YDS	TFL	QН	IN	PD	FF	FR	TKL	AST	FF	FR	BL	TKL	AST	FF	FR
K.Wright	5	3	8	0	0	0	0	0	1	0	0	0	0	0	0	0	0	0	0	0
B.Wagner	4	3	7	0	0	0	0	1	2	0	0	0	0	0	0	0	0	0	0	0
J.Lane	5	0	5	0	0	0	0	0	0	0	0	0	0	0	0	0	0	0	0	0
R.Sherman	4	1	5	0	0	0	0	0	0	0	1	0	0	0	0	0	0	0	0	0
J.Reed	1	3	4	0	0	0	0	0	0	0	0	0	0	0	0	0	0	0	0	0
K.Chancellor	0	4	4	0	0	0	0	0	0	0	0	1	0	0	0	0	0	0	0	0
M.Bennett	2	1	3	1	4	2	2	0	1	0	0	0	0	0	0	0	0	0	0	0
E.Thomas	2	1	3	0	0	0	0	0	0	0	0	0	0	0	0	0	0	0	0	0
F.Clark	2	0	2	1	6	1	1	0	0	0	0	0	0	0	0	0	0	0	0	0
M.Wilhoite	2	0	2	0	0	0	0	0	0	0	0	1	0	0	0	0	0	0	0	0
S.Richardson	0	2	2	0	0	0	1	0	0	0	0	0	0	0	0	0	0	0	0	0
B.McDougald	0	0	0	0	0	0	0	0	0	0	0	2	1	0	0	0	0	0	0	0
D.McDonald	0	0	0	0	0	0	0	0	0	0	0	1	0	0	0	0	0	0	0	0
J.Coleman	0	0	0	0	0	0	0	0	0	0	0	0	1	0	0	0	0	0	0	0
T.Rawls	0	0	0	0	0	0	0	0	0	0	0	0	0	0	0	0	0	0	0	1
Total	27	18	45	2	10	3	4	1	4	0	1	5	2	0	0	0	0	0	0	1

First Half Summary

PERIOD SCORES		TIME OF POSSESSION
0 6 = 6	49ers	9:13
6 0 = 6	Seahawks	20:47

49ers

Seahawks

			Scoring Plays —		
Team	Qtr	Time	Play Description (Extra Point) (Drive Info)	Visitor	Home
Seahawks	1	8:38	B.Walsh 25 yd. Field Goal (16-68, 6:22)	0	3
Seahawks	1	0:49	B.Walsh 27 yd. Field Goal (10-27, 4:42)	0	6
49ers	2	1:55	R.Gould 40 yd. Field Goal (6-67, 2:37)	3	6
49ers	2	0:17	R.Gould 37 yd. Field Goal (7-49, 0:39)	6	6

	San Francisco 49ers	Seattle Seahawks
TOTAL FIRST DOWNS	5	10
First Downs Rushing-Passing-by Penalty	2 - 1 - 2	2 - 8 - 0
THIRD DOWN EFFICIENCY	1-6-17%	5-12-42%
TOTAL NET YARDS	146	167
Total Offensive Plays	23	45
NET YARDS RUSHING	103	39
NET YARDS PASSING	43	128
Gross Yards Passing	47	137
Times thrown-yards lost attempting to pass	1-4	2-9
Pass Attempts-Completions-Had Intercepted	14 - 8 - 1	25 - 16 - 0
Punts-Number and Average	3 - 41.7	4 - 48
Penalties-Number and Yards	2 - 16	4 - 35
Fumbles-Number and Lost	0 - 0	2 - 0
Red Zone Efficiency	0-2-0%	0-2-0%
Average Drive Start	SF 29	SEA 25

	Sar	n Franci	isco 49	ers ers						Sea	attle Se	ahawk	(S					
RUSHING			ATT	YDS	AVO	G	LG	TD	RUSHING			ATT	YDS	AV	G	LG	TD	
C.Hyde			7	102	14.	6	61	0	C.Carson			8	23	2.	9	8	0	
M.Breida			1	1	1.	0	1	0	R.Wilson			5	12	2.	4	9	0	
									T.Rawls			5	4	0.	8	7	0	
Total			8	103	12.	9	61	0	Total			18	39	2.	2	9	0	
PASSING	ATT	СМР	YDS	SK/YD	TD	LG	IN	RT	PASSING	ATT	СМР	YDS	SK/YD	TD	LG	IN	RT	
B.Hoyer	14	8	47	1/4	0	14	1	33.9	R.Wilson	25	16	137	2/9	0	22	0	78.2	
Total	14	8	47	1/4	0	14	1	33.9	Total	25	16	137	2/9	0	22	0	78.3	
PASS RECEIVING		TAR	REC	YDS	AVO	G	LG	TD	PASS RECEIVING		TAR	REC	YDS	AVO	G	LG	TD	
P.Garcon		3	2	15	7.	5	9	0	T.Lockett		6	5	59	11.	8	22	0	
G.Kittle		2	2	13	6.	5	14	0	D.Baldwin		5	4	17	4.	3	10	0	
C.Hyde		4	2	11	5.	5	8	0	L.Willson		3	3	25	8.	3	19	0	
T.Taylor		2	1	5	5.0	0	5	0	C.Prosise		5	2	13	6.	5	9	0	
M.Breida		1	1	3	3.0	0	3	0	A.Darboh		1	1	16	16.	0	16	0	
M.Goodwin		1	0	0	0.0	0	0	0	C.Carson		1	1	7	7.	0	7	0	
									P.Richardson		2	0	0	0.	0	0	0	
									J.Graham		1	0	0	0.	0	0	0	
									T.McEvoy		1	0	0	0.	0	0	0	
Total		13	8	47	5.9	9	14	0	Total		25	16	137	8.	6	22	0	

San Francisco 49ers		Regular Defensive Plays								Special Teams							Misc			
	TKL	AST	СОМВ	SK	/ YDS	TFL	Q	IN	PD	FF	FR	TKL	AST	FF	FR	BL	TKL	AST	FF	FR
N.Bowman	5	1	6	0	0	1	0	0	0	0	0	0	0	0	0	0	0	0	0	0
E.Reid	4	2	6	0	0	0	0	0	0	0	0	0	0	0	0	0	0	0	0	0
R.Robinson	3	0	3	0	0	0	0	0	0	0	0	0	0	0	0	0	0	0	0	0
S.Thomas	3	0	3	0	0	2	0	0	0	0	0	0	0	0	0	0	0	0	0	0
Total	15	3	18	0	0	3	0	0	0	0	0	0	0	0	0	0	0	0	0	0

First Half Summary

Seattle Seahawks			R	egular	Defens	ive Pla	ays				Special Teams							Misc			
	TKL	AST	СОМВ	SK	/ YDS	TFL	QН	IN	PD	FF	FR	TKL	AST	FF	FR	BL	TKL	AST	FF	FR	
K.Wright	2	3	5	0	0	0	0	0	1	0	0	0	0	0	0	0	0	0	0	0	
B.Wagner	2	2	4	0	0	0	0	1	1	0	0	0	0	0	0	0	0	0	0	0	
M.Bennett	2	1	3	1	4	2	2	0	0	0	0	0	0	0	0	0	0	0	0	0	
R.Sherman	2	1	3	0	0	0	0	0	0	0	1	0	0	0	0	0	0	0	0	0	
Total	8	7	15	1	4	2	2	1	2	0	1	0	0	0	0	0	0	0	0	0	

First Quarter **Play By Play** 9/17/2017

SF wins the coin toss and elects to defer. SEA elects to Receive, and SF elects to defend the south goal.

B.Pinion kicks 65 yards from SF 35 to end zone, Touchback.

Seattle Seahawks at 15:00

	SF 0 SEA 3, 16 plays, 68 yards, 1 penalty, 6:22 drive, 6:22 elapsed	
4-7-SF 7	(8:41) B.Walsh 25 yard field goal is GOOD, Center-T.Ott, Holder-J.Ryan.	-
3-7-SF 7	(8:49) (Shotgun) R.Wilson pass incomplete short left to D.Baldwin.	
2-7-SF 7	(8:53) (Shotgun) R.Wilson pass incomplete short middle to C.Prosise.	
<u>1-7-SF 7</u>	(9:34) T.Rawls left tackle to SF 7 for no gain (A.Armstead; T.Carradine).	
	Penalty on SF-A.Armstead, Defensive Holding, declined.	
2-7-SF 29	(9:48) (Shotgun) R.Wilson pass deep right to T.Lockett to SF 7 for 22 yards (K.Williams).	P4
<u>1-10-SF 32</u>	(10:24) C.Carson left tackle to SF 29 for 3 yards (R.Armstrong; A.Armstead).	
4-1-SF 41	(10:53) (Shotgun) R.Wilson left end ran ob at SF 32 for 9 yards (J.Tartt).	R3
3-8-SF 48	(11:26) (Shotgun) R.Wilson pass short left to C.Carson to SF 41 for 7 yards (J.Ward; K.Williams).	
2-8-SF 48	(11:30) (Shotgun) R.Wilson pass incomplete short left to P.Richardson.	
<u>1-10-50</u>	(11:55) R.Wilson pass short right to D.Baldwin to SF 48 for 2 yards (E.Reid).	
3-6-SEA 40	(12:18) (Shotgun) R.Wilson pass short left to D.Baldwin pushed ob at 50 for 10 yards (D.Johnson).	P2
3-11-SEA 35	(12:34) (Shotgun) PENALTY on SF-E.Dumervil, Neutral Zone Infraction, 5 yards, enforced at SEA 35 - No Play.	
2-10-SEA 36	(13:07) R.Wilson FUMBLES (Aborted) at SEA 31, recovered by SEA-T.Rawls at SEA 35. T.Rawls to SEA 35 for no gain (S.Thomas).	
1-10-SEA 36	(13:11) (Shotgun) R.Wilson pass incomplete short left to J.Graham (J.Tartt).	
3-8-SEA 27	(13:50) (Shotgun) R.Wilson pass short left to C.Prosise to SEA 36 for 9 yards (J.Ward).	P1
2-9-SEA 26	(14:27) T.Rawls right guard to SEA 27 for 1 yard (D.Buckner).	
1-10-SEA 25	(15:00) R.Wilson left end to SEA 26 for 1 yard (E.Reid).	

B.Walsh kicks 65 yards from SEA 35 to end zone, Touchback.

San Francisco 49ers at 8:38

Ç,	control Sophawks at 7:07				
	4-1-SF 34	(7:15) B.Pinion punts 49 yards to SEA 17, Center-K.Nelson, fair catch by T.Lockett.			
	3-1-SF 34	(7:56) (Shotgun) C.Hyde right guard to SF 34 for no gain (S.Richardson; K.Chancellor).			
	3-6-SF 29	(7:56) (Shotgun) PENALTY on SEA-F.Clark, Neutral Zone Infraction, 5 yards, enforced at SF 29 - No Play. Unabated to the QB.			
	2-6-SF 29	(8:02) B.Hoyer pass incomplete deep left to M.Goodwin.			
	1-10-SF 25	(8:38) C.Hyde right tackle to SF 29 for 4 yards (B.Wagner; K.Wright).			

Seattle Seahawks at 7:07

1-10-SEA 17	(7:07) C.Carson right tackle to SEA 19 for 2 yards (N.Bowman).
2-8-SEA 19	(6:32) R.Wilson sacked at SEA 18 for -1 yards (A.Lynch).
3-9-SEA 18	(5:54) (Shotgun) R.Wilson pass incomplete deep left to T.Lockett.
4-9-SEA 18	$(5:50)\ J. Ryan\ punts\ 54\ yards\ to\ SF\ 28,\ Center-T.Ott.\ T. Taylor\ to\ SF\ 39\ for\ 11\ yards\ (D.McDonald).$

San Francisco 49ers at 5:39

1-10-SF 39 (5:39) (Shotgun) B.Hoyer pass short middle intended for C.Hyde INTERCEPTED by B.Wagner at SF 43. B.Wagner to SF 36 for 7 yards (M.Goodwin). FUMBLES (M.Goodwin), recovered by SEA-R.Sherman at SF 36. R.Sherman to SF 36 for no gain (C.Hyde).

Seattle Seahawks at 5:31

1-10-SF 36	(5:31) (Shotgun) R.Wilson sacked at SF 44 for -8 yards (T.Carradine).	
2-18-SF 44	(4:52) (Shotgun) T.Rawls left tackle to SF 37 for 7 yards (N.Bowman).	
3-11-SF 37	(4:31) R.Wilson pass short middle to A.Darboh to SF 21 for 16 yards (D.Johnson; J.Tartt) [D.Buckner].	P5
<u>1-10-SF 21</u>	(4:01) T.Rawls left guard to SF 21 for no gain (S.Thomas).	
2-10-SF 21	(3:26) (Shotgun) R.Wilson pass short right to T.Lockett to SF 13 for 8 yards (R.Robinson).	
3-2-SF 13	(2:47) (Shotgun) R.Wilson pass short middle to T.Lockett to SF 7 for 6 yards (N.Bowman; E.Reid).	P6
<u>1-7-SF 7</u>	(2:14) T.Rawls right end to SF 11 for -4 yards (N.Bowman).	
2-11-SF 11	(1:39) R.Wilson pass short left to D.Baldwin to SF 9 for 2 yards (R.Robinson).	
3-9-SF 9	(:57) (Shotgun) R.Wilson pass incomplete short middle to T.McEvoy (K.Williams).	
4-9-SF 9	(:53) B.Walsh 27 yard field goal is GOOD, Center-T.Ott, Holder-J.Ryan.	

SF 0 SEA 6, 10 plays, 27 yards, 4:42 drive, 14:11 elapsed

B.Walsh kicks 67 yards from SEA 35 to SF -2. V.Bolden pushed ob at SF 32 for 34 yards (K.Chancellor).

1-10-SF 32 (:43) C.Hyde up the middle to SF 38 for 6 yards (B.Wagner; K.Wright).

PENALTY on SEA-J.Reed, Illegal Use of Hands, 5 yards, enforced at SF 38.

 $\underline{\text{1-10-SF 43}} \hspace{1cm} \text{(:24) B.Hoyer pass short left to G.Kittle to SF 42 for -1 yards (S.Richardson; J.Reed)}.$

END OF QUARTER		Time	First Downs				Efficiencies	
	Score	Poss	R	P	X	T	3 Down	4 Down
San Francisco 49ers	0	2:28	0	0	1	1	0/1	0/0
Seattle Seahawks	6	12:32	1	5	0	6	4/8	1/1

X1

	San Francisco 49ers vs Seattle Seahawks at CenturyLink Field	
Play By Play	Second Quarter	9/17/2017
San Francisco 49ers o		., ,
2-11-SF 42	(15:00) (Shotgun) B.Hoyer pass short right to C.Hyde to SF 45 for 3 yards (M.Wilhoite).	
	Timeout #1 by SF at 14:16.	
3-8-SF 45	(14:16) (Shotgun) B.Hoyer pass short middle to T.Taylor to 50 for 5 yards (B.Wagner).	
4-3-50	(13:40) B.Pinion punts 47 yards to SEA 3, Center-K.Nelson, downed by SF-A.Jackson.	
Seattle Seahawks at	13:31	
1-10-SEA 3	(13:31) C.Carson right guard to SEA 4 for 1 yard (E.Mitchell).	
2-9-SEA 4	(12:58) C.Carson right guard to SEA 7 for 3 yards (N.Bowman).	
	Timeout #1 by SEA at 12:15.	
3-6-SEA 7	(12:15) (Shotgun) R.Wilson pass short left to T.Lockett ran ob at SEA 16 for 9 yards (R.Robinson) [A.Lynch].	P7
1-10-SEA 16	(11:53) C.Carson right guard to SEA 23 for 7 yards (D.Jones; J.Tartt).	
	PENALTY on SEA-L.Willson, Offensive Holding, 10 yards, enforced at SEA 23.	
1-13-SEA 13	(11:36) (Shotgun) R.Wilson pass short right to T.Lockett pushed ob at SEA 27 for 14 yards (E.Reid).	P8
1-10-SEA 27	(11:15) C.Carson right end to SEA 27 for no gain (E.Reid). SEA-J.Graham was injured during the play.	
2-10-SEA 27	(10:41) (Shotgun) R.Wilson pass short right to L.Willson pushed ob at SEA 29 for 2 yards (D.Johnson).	
3-8-SEA 29	(10:04) (Shotgun) R.Wilson pass incomplete deep left to C.Prosise (K.Williams).	
4-8-SEA 29	(9:58) J.Ryan punts 57 yards to SF 14, Center-T.Ott. T.Taylor to SF 35 for 21 yards (B.McDougald).	
San Francisco 49ers		
1-10-SF 35	(9:46) B.Hoyer pass short middle to G.Kittle to SF 49 for 14 yards (R.Sherman; K.Chancellor).	P2
1-10-SF 49	(9:02) B.Hoyer pass incomplete deep left.	12
1 10 51 15	PENALTY on SF-B.Hoyer, Intentional Grounding, 11 yards, enforced at SF 49.	
2-21-SF 38	(8:56) (Shotgun) B.Hoyer pass short right to P.Garcon to SF 44 for 6 yards (K.Wright).	
3-15-SF 44	(8:12) (Shotgun) B.Hoyer pass short right to T.Sakon to St. 44 for 8 yards (K.Wright).	
4-7-SEA 48	(7:55) B.Pinion punts 29 yards to SEA 19, Center-K.Nelson, fair catch by T.Lockett.	
Seattle Seahawks at		
1-10-SEA 19	(7:46) R.Wilson pass short right to D.Baldwin to SEA 22 for 3 yards (K.Williams).	
2-7-SEA 22	(7:15) C.Carson right tackle to SEA 30 for 8 yards (T.Carradine).	R9
1-10-SEA 30	(6:36) R.Wilson pass short right to L.Willson to SEA 49 for 19 yards (D.Jones) [T.Carradine].	P10
1-10-SEA 49	(5:59) C.Carson right tackle to SEA 48 for -1 yards (S.Thomas).	1 10
2-11-SEA 48	(5:25) (Shotgun) R.Wilson pass short left to L.Willson to SF 48 for 4 yards (R.Armstrong; E.Reid).	
3-7-SF 48	(3.25) (Shotgun) R. Wilson pass short lett to E. Wilson to St. 46 for 4 yards (R. Affistorig, E. Reid). (4:47) (Shotgun) R. Wilson pass incomplete deep left to P. Richardson [D. Buckner]. SF-E. Reid was injured during the play. His return is	
3-7-31 46	Questionable.	
4-7-SF 48	(4:39) J.Ryan punts 37 yards to SF 11, Center-T.Ott, fair catch by T.Taylor.	
San Francisco 49ers	at 4:32	
1-10-SF 11	(4:32) C.Hyde left end to SF 17 for 6 yards (E.Thomas).	
2-4-SF 17	(3:54) C.Hyde left tackle to SEA 22 for 61 yards (J.Lane).	R3
<u>1-10-SEA 22</u>	(3:16) M.Breida up the middle to SEA 21 for 1 yard (K.Wright; M.Bennett).	
2-9-SEA 21	(2:41) B.Hoyer pass short right to M.Breida pushed ob at SEA 18 for 3 yards (B.Wagner).	
3-6-SEA 18	(2:05) B.Hoyer sacked at SEA 22 for -4 yards (M.Bennett).	
Two-Minute Warning		
4-10-SEA 22	(2:00) R.Gould 40 yard field goal is GOOD, Center-K.Nelson, Holder-B.Pinion.	
	SF 3 SEA 6, 6 plays, 67 yards, 2:37 drive, 13:05 elapsed	
B.Pinion kicks 65 yar	ds from SF 35 to end zone, Touchback.	
Seattle Seahawks at	1:55	
1-10-SEA 25	(1:55) (Shotgun) R.Wilson left end to SEA 28 for 3 yards (J.Ward).	
2-7-SEA 28	(1:34) (No Huddle, Shotgun) R.Wilson pass short right to C.Prosise to SEA 32 for 4 yards (N.Bowman).	
3-3-SEA 32	(1:12) (No Huddle, Shotgun) R.Wilson pass incomplete short left to C.Prosise.	
4-3-SEA 32	(1:07) J.Ryan punts 44 yards to SF 24, Center-T.Ott. T.Taylor pushed ob at SF 32 for 8 yards (B.McDougald).	
San Francisco 49ers	at 0:56	
1-10-SF 32	(:56) (Shotgun) B.Hoyer pass incomplete short middle to C.Hyde.	

2-10-SF 32

 $\left(:\!53\right)$ (Shotgun) C.Hyde up the middle to SF 30 for -2 yards (M.Bennett).

	Timeout #2 by SEA at 00:42.		
3-12-SF 30	(:42) (Shotgun) C.Hyde left tackle pushed ob at SEA 43 for 27 yards (R.Sherman).	R4	
	PENALTY on SEA-C.Avril, Face Mask (15 Yards), 15 yards, enforced at SEA 43.	X5	
1-10-SEA 28	(:33) (Shotgun) B.Hoyer pass short right to P.Garcon to SEA 19 for 9 yards (R.Sherman).		
	Timeout #2 by SF at 00:29.		
2-1-SEA 19	(:29) (Shotgun) B.Hoyer pass incomplete short middle to P.Garcon.		
3-1-SEA 19	(:25) (Shotgun) B.Hoyer pass incomplete short middle to T.Taylor (K.Wright) [M.Bennett].		
4-1-SEA 19	(:22) R.Gould 37 yard field goal is GOOD, Center-K.Nelson, Holder-B.Pinion.		
SF 6 SEA 6, 7 plays, 49 yards, 1 penalty, 0:39 drive, 14:43 elapsed			

B.Pinion kicks 70 yards from SF 35 to SEA -5. T.Lockett to SEA 22 for 27 yards (D.Watson).

Seattle Seahawks at 0:17, (1st play from scrimmage 0:12)

1-10-SEA 22 (:12) R.Wilson kneels to SEA 21 for -1 yards.

END OF QUARTER	Time			irst D	owns		Efficiencies		
	Score	Poss	R	P	X	T	3 Down	4 Down	
San Francisco 49ers	6	6:45	2	1	1	4	1/5	0/0	
Seattle Seahawks	6	8:15	1	3	0	4	1/4	0/0	

Third Quarter **Play By Play** 9/17/2017

SF elects to Receive, and SEA elects to defend the South goal.

B.Walsh kicks 58 yards from SEA 35 to SF 7. V.Bolden to SF 26 for 19 yards (J.Coleman; B.McDougald).

(14:53) B.Hoyer pass incomplete short middle to M.Goodwin (B.Wagner).

Son Francisco A	Oare at 15.00	(1ct play from	scrimmage 14:53)

2-10-SF 26	(14:49) C.Hyde left tackle to SF 29 for 3 yards (K.Chancellor; J.Reed).	
3-7-SF 29	(14:09) (Shotgun) PENALTY on SEA-C.Avril, Neutral Zone Infraction, 5 yards, enforced at SF 29 - No Play. Unabated to the QB	
3-2-SF 34	(13:55) (Shotgun) B.Hoyer pass short right to M.Goodwin to SF 38 for 4 yards (R.Sherman).	P6
<u>1-10-SF 38</u>	(13:33) C.Hyde left tackle to SF 41 for 3 yards (K.Wright).	
2-7-SF 41	(12:59) C.Hyde left end to SF 42 for 1 yard (M.Wilhoite).	
	Timeout #1 by SF at 12:15.	
3-6-SE 12	(12-15) (Shotgun) R Hover pass incomplete deep middle to T Taylor	

(12:15) (Shotgun) B.Hoyer pass incomplete deep middle to T.Taylor. 3-6-SF 42

Penalty on SF-C.Hyde, Offensive Pass Interference, declined.

4-6-SF 42 (12:08) B.Pinion punts 45 yards to SEA 13, Center-K.Nelson. T.Lockett pushed ob at SEA 13 for no gain (K.Juszczyk).

PENALTY on SEA-J.Coleman, Offensive Holding, 6 yards, enforced at SEA 13.

Seattle Seahawks at 11:57

1-10-SF 26

1-10-SEA 7	(11:57) C.Carson up the middle to SEA 11 for 4 yards (R.Armstrong).	
2-6-SEA 11	(11:22) C.Carson right guard to SEA 15 for 4 yards (N.Bowman).	
3-2-SEA 15	(10:46) C.Carson right tackle to SEA 20 for 5 yards (K.Williams; D.Johnson).	R11
<u>1-10-SEA 20</u>	(10:11) R.Wilson pass short left to J.Graham to SEA 21 for 1 yard (E.Reid).	
2-9-SEA 21	(9:29) R.Wilson pass deep right to D.Baldwin to SEA 39 for 18 yards (R.Robinson).	P12
<u>1-10-SEA 39</u>	(8:56) R.Wilson sacked at SEA 31 for -8 yards (A.Armstead).	
2-18-SEA 31	(8:19) (Shotgun) R.Wilson pass short left to P.Richardson pushed ob at SEA 41 for 10 yards (R.Armstrong).	
	PENALTY on SF-R.Armstrong, Unnecessary Roughness, 15 yards, enforced at SEA 41.	X13
<u>1-10-SF 44</u>	(8:06) (Shotgun) R.Wilson pass incomplete deep right to D.Baldwin.	
	PENALTY on SEA-G.Ifedi, Offensive Holding, 10 yards, enforced at SF 44 - No Play.	
1 20 SEA 46	(7) 58) (Shotgup) D. Wilson page short right to C. Proging to SE 45 for 0 yards (V. Williams)	

P7

1-20-SEA 46 (7:58) (Shotgun) R.Wilson pass short right to C.Prosise to SF 45 for 9 yards (K.Williams).

2-11-SF 45 (7:15) (Shotgun) R.Wilson pass incomplete short left to T.Lockett.

3-11-SF 45 (7:11) (Shotgun) R.Wilson pass incomplete deep right to T.Lockett.

PENALTY on SF-A.Lynch, Defensive Offside, 5 yards, enforced at SF 45 - No Play.

(7:04) (Shotgun) R.Wilson pass incomplete short middle to T.McEvoy. 3-6-SF 40

4-6-SF 40 (6:59) J.Ryan punts 34 yards to SF 6, Center-T.Ott, downed by SEA-S.Griffin.

San Francisco 49ers at 6:49

1-10-SF 6	(6:49) C.Hyde up the middle to SF 7 for 1 yard (K.Wright).
2-9-SF 7	(6:02) B.Hoyer sacked at SF 1 for -6 yards (F.Clark).
3-15-SF 1	(5:20) (Shotgun) B.Hoyer pass short left to M.Goodwin ran ob at SF 11 for 10 yards (J.Lane).
4-5-SF 11	(4:56) B.Pinion punts 47 yards to SEA 42, Center-K.Nelson, out of bounds.

Seattle Seahawks at 4:45

1-10-SEA 42	(4:45) R.Wilson pass incomplete deep right to D.Baldwin.
2-10-SEA 42	(4:39) C.Carson left tackle to SEA 41 for -1 yards (A.Armstead; D.Buckner).
3-11-SEA 41	(4:02) (Shotgun) R.Wilson pass incomplete deep right to T.Lockett [S.Thomas].
4-11-SEA 41	(3:57) J.Ryan punts 46 yards to SF 13, Center-T.Ott, fair catch by T.Taylor.

San Francisco 49ers at 3:50

1-10-SF 13	(3:50) B.Hoyer pass short right to P.Garcon to SF 24 for 11 yards (R.Sherman).
<u>1-10-SF 24</u>	(3:16) C.Hyde left guard to SF 28 for 4 yards (B.Wagner).
2-6-SF 28	(2:33) C.Hyde right tackle to SF 33 for 5 yards (K.Chancellor; B.McDougald).
	PENALTY on SF-D.Kilgore, Offensive Holding, 10 yards, enforced at SF 28 - No Play.
2-16-SF 18	(2:11) B.Hoyer pass incomplete short left to M.Breida (M.Bennett).
3-16-SF 18	(2:06) (Shotgun) M.Breida up the middle to SF 28 for 10 yards (K.Chancellor; E.Thomas).
4-6-SF 28	(1:33) R Pinion punts 39 yards to SEA 33. Center-K Nelson, T Lockett to SEA 33 for no gain (A Colbert)

Seattle Seahawks at 1:25

1-10-SEA 33	(1:25) C.Carson left tackle to SEA 33 for no gain (N.Bowman).
2-10-SEA 33	(:49) (Shotgun) R.Wilson pass incomplete short left to D.Baldwin (D.Jones).
3-10-SEA 33	(:46) (Shotgun) R.Wilson pass incomplete deep middle to P.Richardson (J.Ward) [E.Dumervil].
4-10-SEA 33	(:41) J.Rvan punts 37 vards to SF 30, Center-T.Ott, out of bounds.

San Francisco 49ers at 0:34

1-10-SF 30 (:34) B.Hoyer pass short left to M.Goodwin pushed ob at SF 42 for 12 yards (J.Lane).

END OF QUARTER		Time	F	irst D	owns		Efficiencies		
	Score	Poss	R	P	X	T	3 Down	4 Down	
San Francisco 49ers	6	8:06	0	3	0	3	1/4	0/0	
Seattle Seahawks	6	6:54	1	1	1	3	1/4	0/0	

P8

Fourth Quarter Play By Play 9/17/2017 San Francisco 49ers continued. 1-10-SF 42 (15:00) B.Hoyer pass short middle to C.Hyde to 50 for 8 yards (B.Wagner). 2-2-50 (14:25) C.Hyde right tackle to SEA 44 for 6 yards (F.Clark). R9 1-10-SEA 44 (13:50) B.Hoyer pass incomplete short right to C.Hyde. 2-10-SEA 44 (13:45) (Shotgun) M.Breida right tackle to SEA 33 for 11 yards (E.Thomas). R10 (13:10) M.Breida up the middle to SEA 20 for 13 yards (J.Lane). 1-10-SEA 33 R11 1-10-SEA 20 (12:31) C.Hyde up the middle to SEA 16 for 4 yards (B.Wagner; J.Reed). Timeout #2 by SF at 11:48. 2-6-SEA 16 (11:48) B.Hoyer pass incomplete short right to M.Goodwin. (11:44) (Shotgun) B.Hoyer pass incomplete short right to P.Garcon [S.Richardson]. 3-6-SEA 16 4-6-SEA 16 (11:40) R.Gould 34 yard field goal is GOOD, Center-K.Nelson, Holder-B.Pinion. SF 9 SEA 6, 10 plays, 54 yards, 3:58 drive, 3:24 elapsed B.Pinion kicks 66 yards from SF 35 to SEA -1. T.Lockett to SEA 18 for 19 yards (D.Watson; A.Colbert). Seattle Seahawks at 11:36, (1st play from scrimmage 11:31) 1-10-SEA 18 (11:31) (Shotgun) R. Wilson pass short right to T. Lockett to SEA 23 for 5 yards (K. Williams). 2-5-SEA 23 (11:01) (No Huddle, Shotgun) R.Wilson right end to SEA 27 for 4 yards (R.Armstrong). 3-1-SEA 27 (10:29) R. Wilson scrambles right end ran ob at SEA 34 for 7 yards (E. Harold). R14 (9:56) (No Huddle, Shotgun) R.Wilson pass short right to D.Baldwin to SEA 43 for 9 yards (R.Armstrong). 1-10-SEA 34 2-1-SEA 43 (9:25) (Shotgun) C.Carson left tackle to SF 43 for 14 yards (J.Ward). R15 1-10-SF 43 (8:59) (Shotgun) R. Wilson scrambles right end to SF 38 for 5 yards (R.Robinson). 2-5-SF 38 (8:32) (No Huddle, Shotgun) PENALTY on SEA-J.Britt, False Start, 5 yards, enforced at SF 38 - No Play. 2-10-SF 43 (8:26) R. Wilson scrambles left end ran ob at SF 32 for 11 yards (S. Thomas). R16 (8:03) (Shotgun) R. Wilson pass incomplete deep left to A. Darboh. 1-10-SF 32 PENALTY on SF-D.Johnson, Defensive Pass Interference, 20 yards, enforced at SF 32 - No Play. X17 (7:58) (Shotgun) C.Carson right guard to SF 9 for 3 yards (R.Armstrong; N.Bowman). 1-10-SF 12 2-7-SF 9 (7:19) (Shotgun) R.Wilson pass incomplete short right to C.Carson. 3-7-SF 9 (7:13) (Shotgun) R.Wilson pass short left to P.Richardson for 9 yards, TOUCHDOWN [D.Buckner]. P18 B.Walsh extra point is No Good, Hit Right Upright, Center-T.Ott, Holder-J.Ryan. SF 9 SEA 12, 10 plays, 82 yards, 1 penalty, 4:30 drive, 7:54 elapsed B. Walsh kicks 63 yards from SEA 35 to SF 2. V. Bolden to SF 20 for 18 yards (M. Wilhoite). San Francisco 49ers at 7:06, (1st play from scrimmage 7:01) 1-10-SF 20 (7:01) C.Hyde right end to SF 20 for no gain (J.Reed). 2-10-SF 20 (6:21) (Shotgun) B.Hoyer pass short left to T.Taylor to SF 21 for 1 yard (J.Lane). 3-9-SF 21 (5:35) (Shotgun) B.Hoyer pass short right to G.Celek to SF 27 for 6 yards (K.Wright). 4-3-SF 27 (4:59) B.Pinion punts 51 yards to SEA 22, Center-K.Nelson. T.Lockett to SEA 22 for no gain (R.Mostert). PENALTY on SEA-S.Griffin, Illegal Block Above the Waist, 10 yards, enforced at SEA 22. Seattle Seahawks at 4:47 1-10-SEA 12 (4:47) C.Carson left end to SEA 21 for 9 yards (J.Tartt; J.Ward). 2-1-SEA 21 (4:17) (Shotgun) C.Carson up the middle to SEA 23 for 2 yards (N.Bowman; E.Mitchell). R19 1-10-SEA 23 (3:33) C.Carson left tackle to SEA 35 for 12 yards (D.Buckner). R20 Timeout #3 by SF at 03:20. 1-10-SEA 35 (3:20) C.Carson right tackle to SEA 37 for 2 yards (D.Buckner; R.Armstrong). 2-8-SEA 37 (2:38) C.Carson right end to SF 47 for 16 yards (J.Tartt). R21 Two-Minute Warning (2:00) R. Wilson kneels to SF 49 for -2 yards. 1-10-SF 47 2-12-SF 49 (1:21) R. Wilson kneels to SEA 49 for -2 yards. 3-14-SEA 49 (:41) R.Wilson kneels to SEA 48 for -1 yards. END OF OUARTER Time First Downs Efficiencies Poss P T 3 Down Score 4 Down San Francisco 49ers 0/2 5:43 0 3 0/0

8

2/3

0/0

Seattle Seahawks

12

9:17

Miscellaneous Statistics Report

San Francisco 49ers vs Seattle Seahawks 9/17/2017 at CenturyLink Field

Ten Longest Plays for San Francisco 49ers

Yards	Qtr	Play Start	Play Description
61	2	2-4-SF 17	(3:54) C.Hyde left tackle to SEA 22 for 61 yards (J.Lane).
42	2	3-12-SF 30	(:42) (Shotgun) C.Hyde left tackle pushed ob at SEA 43 for 27 yards (R.Sherman). PENALTY on SEA-C.Avril, Face Mask (15 Yards), 15 yards, enforced at SEA 43.
14	2	1-10-SF 35	(9:46) B.Hoyer pass short middle to G.Kittle to SF 49 for 14 yards (R.Sherman; K.Chancellor).
13	4	1-10-SEA 33	(13:10) M.Breida up the middle to SEA 20 for 13 yards (J.Lane).
12	3	1-10-SF 30	(:34) B.Hoyer pass short left to M.Goodwin pushed ob at SF 42 for 12 yards (J.Lane).
11	1	1-10-SF 32	(:43) C.Hyde up the middle to SF 38 for 6 yards (B.Wagner; K.Wright). PENALTY on SEA-J.Reed, Illegal Use of Hands, 5 yards, enforced at SF 38.
11	3	1-10-SF 13	(3:50) B.Hoyer pass short right to P.Garcon to SF 24 for 11 yards (R.Sherman).
11	4	2-10-SEA 44	(13:45) (Shotgun) M.Breida right tackle to SEA 33 for 11 yards (E.Thomas).
10	3	3-15-SF 1	(5:20) (Shotgun) B.Hoyer pass short left to M.Goodwin ran ob at SF 11 for 10 yards (J.Lane).
10	3	3-16-SF 18	(2:06) (Shotgun) M.Breida up the middle to SE 28 for 10 yards (K.Chancellor: F.Thomas).

Ten Longest Plays for Seattle Seahawks

Yards	Qtr	Play Start	Play Description
25	3	2-18-SEA 31	(8:19) (Shotgun) R.Wilson pass short left to P.Richardson pushed ob at SEA 41 for 10 yards (R.Armstrong).
22	1	2-7-SF 29	(9:48) (Shotgun) R.Wilson pass deep right to T.Lockett to SF 7 for 22 yards (K.Williams).
19	2	1-10-SEA 30	(6:36) R.Wilson pass short right to L.Willson to SEA 49 for 19 yards (D.Jones) [T.Carradine].
18	3	2-9-SEA 21	(9:29) R.Wilson pass deep right to D.Baldwin to SEA 39 for 18 yards (R.Robinson).
16	1	3-11-SF 37	(4:31) R.Wilson pass short middle to A.Darboh to SF 21 for 16 yards (D.Johnson; J.Tartt) [D.Buckner].
16	4	2-8-SEA 37	(2:38) C.Carson right end to SF 47 for 16 yards (J.Tartt).
14	2	1-13-SEA 13	(11:36) (Shotgun) R.Wilson pass short right to T.Lockett pushed ob at SEA 27 for 14 yards (E.Reid).
14	4	2-1-SEA 43	(9:25) (Shotgun) C.Carson left tackle to SF 43 for 14 yards (J.Ward).
12	4	1-10-SEA 23	(3:33) C.Carson left tackle to SEA 35 for 12 yards (D.Buckner).
11	4	2-10-SF 43	(8:26) R.Wilson scrambles left end ran ob at SF 32 for 11 yards (S.Thomas).

Touchdown Sco	ring Information	Offense	Defense	Special Teams
VISITOR	San Francisco 49ers	0	0	0
HOME	Seattle Seahawks	1	0	0

Player Scoring Information

Club	Player	TD	Rush TD	Rec K	O TD	Punt Ir TD	nt TD	Fum TD	Misc TD	FG	ХP	2Pt Rush		Sfty	Points
SF	R.Gould	0	0	0	0	0	0	0	0	3	0	0	0	0	9
SEA	P.Richardson	0	0	1	0	0	0	0	0	0	0	0	0	0	6
SEA	B.Walsh	0	0	0	0	0	0	0	0	2	0	0	0	0	6

Possession Detail	First H	alf	Second I	Half	Game		
	Visitor	Home	Visitor	Home	Visitor	Home	
Largest Lead	0	6	3	3	3	6	
Drives Leading	0	5	0	1	0	6	
Time of Possession Leading	0:00	14:08	0:00	4:47	0:00	18:55	
Largest Deficit	-6	0	-3	-3	-6	-3	
Drives Trailing	6	0	1	1	7	1	
Time of Possession Trailing	9:13	0:00	2:19	4:30	11:32	4:30	
Times Score Tied Up		1		0		1	
Lead Changes		1		2		3	

Playtime Percentage

Percent of playtime per player on offense, defense and special teams

Seattle Seahawks

San Francisco 49ers

	San	Francisco 4	egers			Seattle Seanawks							
		Offense	Defense	Special Te	eams			Offense	Defense	Special 1	Гeams		
J Staley	T	49 100%		3	11%	M Glowinski	G	82 100%		7	25%		
T Brown	Т	49 100%		3	11%	G Ifedi	Т	82 100%		3	11%		
D Kilgore	С	49 100%		3	11%	J Britt	С	82 100%		3	11%		
B Fusco	G	49 100%		3	11%	L Joeckel	G	82 100%		3	11%		
B Hoyer	QB	49 100%				R Odhiambo	Т	82 100%		3	11%		
L Tomlinson	G	48 98%				R Wilson	QB	82 100%					
G Kittle	TE	43 88%				D Baldwin	WR	81 99%		7	25%		
M Goodwin	WR	42 86%				T Lockett	WR	61 74%		11	39%		
C Hyde	RB	40 82%				J Graham	TE	53 65%					
P Garcon	WR	39 80%				C Carson	RB	50 61%					
T Taylor	WR	21 43%		7	25%	P Richardson	WR	39 48%					
K Juszczyk	FB	17 35%		7	25%	L Willson	TE	37 45%		14	50%		
G Celek	TE	16 33%		18	64%	C Prosise	RB	17 21%					
A Robinson	WR	12 24%				T Rawls	RB	16 20%					
M Breida	RB	9 18%		11	39%	T McEvoy	WR	15 18%		15	54%		
L Paulsen	TE	5 10%		7	25%	N Vannett	TE	14 17%		14	50%		
V Bolden	WR	1 2%		8	29%	A Darboh	WR	14 17%		7	25%		
G Gilliam	Т	1 2%		3	11%	T Madden	FB	13 16%		22	79%		
D Johnson	CB		82 100%	13	46%	K Chancellor	SS		49 100%	7	25%		
R Robinson	CB		82 100%	11	39%	R Sherman	СВ		49 100%	4	14%		
J Tartt	SS		82 100%	11	39%	K Wright	LB		49 100%	3	11%		
N Bowman	LB		81 99%			J Lane	СВ		49 100%	3	11%		
R Armstrong	LB		68 83%	10	36%	B Wagner	LB		49 100%	3	11%		
D Buckner	DT		67 82%	3	11%	E Thomas	FS		49 100%	J	1170		
A Armstead	DE		67 82%	3	11%	M Bennett	DE		42 86%				
K Williams	СВ		54 66%			S Richardson	DT		39 80%	3	11%		
E Reid	SS		52 63%	5	18%	F Clark	DE		35 71%	3	1170		
E Mitchell	DT		50 61%	3	11%	C Avril	DE		28 57%				
S Thomas	DE		48 59%			J Reed	DT		27 55%	3	11%		
J Ward	FS		38 46%	1	4%	M Wilhoite	LB		23 47%	11	39%		
A Lynch	DE		30 37%			S Griffin	СВ		20 41%	18	64%		
E Harold	LB		28 34%	14	50%	N Jones	DT		17 35%	3	11%		
D Jones	DT		23 28%			D Bass	DE		8 16%	7	25%		
E Dumervil	DE		22 27%			B McDougald	FS		6 12%	25	89%		
C Carradine	DE		21 26%		11%	D McDonald	LB		0 1270	25	89%		
B Coyle	LB		6 7%		89%		LB			22	79%		
D Watson	LB		1 1%		89%	D Alexander							
R Mostert	RB				79%	J Coleman	CB			14	50%		
A Colbert	FS				75%	T Ott	LS P			10	36%		
E Lee	LB				68%	J Ryan				10	36%		
A Jackson	CB				57%	B Walsh	K			7	25%		
B Pinion	P				50%	N Thorpe	CB			7	25%		
K Nelson	LS				36%	D Hill	SS			7	25%		
Z Beadles	G					E Pocic	С			7	25%		
R Gould	K			3	11%								