

MEDIA SCHEDULE

WEDNESDAY, SEPTEMBER 20

8:00 a.m.	Media Workroom Opens
8:45-9:00 a.m.	Patriots Head Coach Bill Belichick
	Press Availability
Approx. 12:00 p.m.	Media Availability at Practice
	(Lower Practice Field – Park in Lot
	6 and Enter South End of Field)
3:30-4:15 p.m.	Player Availability
	(Open Locker Room)
Approx. 3:30 p.m.	Tom Brady Press Availability

THURSDAY, SEPTEMBER 21

 11:00 a.m.
 Media Workroom Opens

 Approx. 12:00 p.m.
 Media Availability at Practice (Lower Practice Field – Park in Lot 6 and Enter South End of Field)

 3:30-4:15 p.m.
 Patriots player availability (Open Locker Room)

FRIDAY, SEPTEMBER 22

8:00 a.m.	Media Workroom Opens
8:45-9:00 a.m.	Patriots Head Coach Bill Belichick
	Press Availability
Approx. 11:30 a.m.	Media Availability at Practice
	(Lower Practice Field – Park in Lot
	6 and Enter South End of Field)
1:30-2:15 p.m.	Player Availability
	(Open Locker Room)

SATURDAY, SEPTEMBER 23

Team Walkthrough - No Media Availability

SUNDAY, SEPTEMBER 24

1:00 p.m.

Patriots vs. Houston Texans

2017 PATRIOTS SCHEDULE

REGULAR SEASON (1	-1)			
Thu, Sept. 7		Kansas City	27-42	L
Sun, Sept. 17	at	New Orleans	36-20	w
Sun, Sept. 24		Houston	1:00 p.m.	CBS
Sun, Oct. 1		Carolina	1:00 p.m.	FOX
Thu, Oct. 5	at	Tampa Bay	8:25 p.m.	
			CBS/NFLN/AM	
Sun, Oct. 15	at	N.Y. Jets	1:00 p.m.	CBS*
Sun, Oct. 22		Atlanta	8:30 p.m.	NBC*
Sun, Oct. 29		L.A. Chargers	1:00 p.m.	CBS*
Sun, Nov. 5		BYE WEEK		
Sun, Nov. 12	at	Denver	8:30 p.m.	NBC*
Sun, Nov. 19	at	Oakland (Mexico City)	4:25 p.m.	CBS
Sun, Nov. 26		Miami	1:00 p.m.	CBS*
Sun, Dec. 3	at	Buffalo	1:00 p.m.	CBS*
Mon, Dec. 11	at	Miami	8:30 p.m.	ESPN
Sun, Dec. 17	at	Pittsburgh	4:25 p.m.	CBS*
Sun, Dec. 24		Buffalo	1:00 p.m.	CBS
Sun. Dec. 31		N.Y. Jets	1:00 p.m.	CBS*

2017 AFC EAST FINAL STANDINGS

TEAM	W	L	Т	PCT.	PF	PA
Miami Dolphins	1	0	0	1.000	19	17
Buffalo Bills	1	1	0	.500	24	21
NEW ENGLAND	1	1	0	.500	63	62
New York Jets	0	2	0	.000	32	66

GAME SUMMARY

NEW ENGLAND PATRIOTS (1-1) vs.HOUSTON TEXANS (1-1) Sunday, Sept. 24, 2017 • Gillette Stadium (65,878) • 1:00 p.m. ET

The New England Patriots will return to Gillette Stadium this week when they face the Houston Texans. The Patriots and Texans spent two days conducting joint practice sessions at the Texans summer training camp facility at The Greenbrier in West Virgina prior to facing each other in the Week 2 preseason game at NRG Stadium.

2017 marks the second season in a row that the Patriots and Texans will pay two times in a season. Last year, the Patriots faced Houston in a Thursday Night game at Gillette Stadium on Sept. 22 and won, 27-0. The two teams met at Gillette Stadium in a 2016 AFC Divisional Playoff Game with the Patriots advancing to the AFC Championship after a 34-16 victory. The Patriots and Texans will be playing in the regular season for the third straight season. The Patriots won 27-6 in 2015 and 27-0 in 2016.

BROADCAST INFORMATION

<u>TELEVISION</u>: This week's game will be broadcast by CBS and can be seen on WBZ-TV Channel 4. Ian Eagle will handle play-by-play duties with Dan Fouts as the color analyst. Evan Washburn will work from the sidelines. The game will be produced by Mark Wolff and directed by Bob Fishman.

NATIONAL RADIO: This week's game will be broadcast to a national audience on Westwood One Sports. John Sadak and Al Groh will call the game.

RADIO: 98.5 FM, The Sports Hub, is the flagship station for the **Patriots Radio Network**. A complete listing of the network's 40 stations can be found in this press release. Play-by-play broadcaster **Bob Socci** will call the action along with former Patriots quarterback **Scott Zolak**, who will provide color analysis. The games are produced by **Marc Cappello**.

CLAYBORN TO BE HONORED AT HALFTIME

The New England Patriots will honor former cornerback Raymond Clayborn during a special ceremony during halftime of Sunday's game vs. the Houston Texans. Clayborn was voted by the fans as the 26th person to be inducted into the Patriots Hall of Fame earlier this year.

Clayborn was a three-time Pro Bowl player (1983, 1985, 1986) during his 13-year Patriots career that extended from 1977 through 1989. He was drafted by the Patriots in the first round (16th overall) out of Texas in 1977 and quickly established himself as one of the game's best cornerbacks, as well as a superb kickoff returner.

He set a franchise record with 36 career interceptions, a record which Ty Law tied in 2004 and remains today, 28 years after Clayborn finished his Patriots career.

WEEK 3 HIGHLIGHTS

PAGE 10: New England Patriots versus Houston Texans matchup notes

PAGE 33: Since 2007, Brady is 64-7 overall at home in the regular season. That is more wins than four teams have (home and away) combined during that span.

PAGE 40: Tom Brady and Rob Gronkowski's on field connection is approaching a new personal mark.

MEDIA CONTACTS PATRIOTS MEDIA RELATIONS OFFICE: 508-384-4203

Stacey James, Vice President of Media Relations, staceyi@patriots.com, 508-326-6868 Aaron Salkin, Director of Media Relations, aarons@patriots.com, 508-326-6870 Michael Jurovaty, Asst. Director of Media Relations, mjurovaty@patriots.com, 508-326-6187 Cecily Faenza, Social Media Manager, cecilyf@patriots.com, 774-254-7917 Mark Robbins, Media Relations Coordinator, markr@patriots.com, 508-431-7175 Anne Noland, Media Relations Coordinator, annen@patriots.com, 508-431-7773

GILLETTE STADIUM • ONE PATRIOT PLACE • FOXBOROUGH, MA 02035 TEL: 508-384-9105 • FAX: 508-543-9053 PATRIOTS.COM • HTTP://MEDIA.PATRIOTS.COM





2017 OFFENSIVE STATISTICS

WON 1, LOST 1		
		<u> </u>
09/07 L 27-42	Kansas City	65,878
09/17 W 36-20	at New Orleans	73,168
09/24	Houston	
10/01	Carolina	
10/05	at Tampa Bay	
10/15	at N.Y. Jets	
10/22	Atlanta	
10/29	L.A. Chargers	
11/12	at Denver	
11/19	at Oakland	
11/26	Miami	
12/03	at Buffalo	
12/03	at Miami	
12/17	at Pittsburgh	
12/24	Buffalo	
12/24		
12/31	N.Y. Jets	<u>^</u>
	N.E.	Opp.
TOTAL FIRST DOWN		46
Rushing	18	13
Passing	30	32
Penalty	6	1
3rd Down: Made	/Att 11/27	8/23
3rd Down Pct.	40.7	34.8
4th Down: Made	/Att 0/2	1/2
4th Down Pct.	0.0	50.0
POSSESSION AVG.	32:26	27:34
TOTAL NET YARDS	926	966
Avg. Per Game	463.0	483.0
Total Plays	146	128
		120
-		
Avg. Per Play	6.3	7.5
Avg. Per Play NET YARDS RUSHIN	6.3 G 243	7.5 266
Avg. Per Play NET YARDS RUSHIN Avg. Per Game	6.3 G 243 121.5	7.5 266 133.0
Avg. Per Play NET YARDS RUSHIN Avg. Per Game Total Rushes	6.3 G 243 121.5 66	7.5 266 133.0 44
Avg. Per Play NET YARDS RUSHIN Avg. Per Game Total Rushes NET YARDS PASSIN	6.3 G 243 121.5 66 G 683	7.5 266 133.0 44 700
Avg. Per Play NET YARDS RUSHIN Avg. Per Game Total Rushes NET YARDS PASSIN Avg. Per Game	6.3 G 243 121.5 66 G 683 341.5	7.5 266 133.0 44 700 350.0
Avg. Per Play NET YARDS RUSHIN Avg. Per Game Total Rushes NET YARDS PASSIN Avg. Per Game Sacked/Yards L	6.3 G 243 121.5 66 G 683 341.5 ost 5/31	7.5 266 133.0 44 700 350.0 4/24
Avg. Per Play NET YARDS RUSHIN Avg. Per Game Total Rushes NET YARDS PASSIN Avg. Per Game Sacked/Yards L Gross Yards	6.3 G 243 121.5 66 G 683 341.5 ost 5/31 714	7.5 266 133.0 44 700 350.0 4/24 724
Avg. Per Play NET YARDS RUSHIN Avg. Per Game Total Rushes NET YARDS PASSIN Avg. Per Game Sacked/Yards L Gross Yards Att./Completio	6.3 G 243 121.5 66 G 683 341.5 ost 5/31 714 ns 75/46	7.5 266 133.0 44 700 350.0 4/24 724 80/55
Avg. Per Play NET YARDS RUSHIN Avg. Per Game Total Rushes NET YARDS PASSIN Avg. Per Game Sacked/Yards L Gross Yards	6.3 G 243 121.5 66 G 683 341.5 ost 5/31 714 ns 75/46	7.5 266 133.0 44 700 350.0 4/24 724
Avg. Per Play NET YARDS RUSHIN Avg. Per Game Total Rushes NET YARDS PASSIN Avg. Per Game Sacked/Yards L Gross Yards Att./Completio	6.3 G 243 121.5 66 G 683 341.5 ost 5/31 714 ns 75/46 . 61.3	7.5 266 133.0 44 700 350.0 4/24 724 80/55
Avg. Per Play NET YARDS RUSHIN Avg. Per Game Total Rushes NET YARDS PASSIN Avg. Per Game Sacked/Yards L Gross Yards Att./Completio Completion Pct	6.3 G 243 121.5 66 G 683 341.5 ost 5/31 714 ns 75/46 . 61.3	7.5 266 133.0 44 700 350.0 4/24 724 80/55 68.8
Avg. Per Play NET YARDS RUSHIN Avg. Per Game Total Rushes NET YARDS PASSIN Avg. Per Game Sacked/Yards L Gross Yards Att./Completio Completion Pct Had Intercepte	$\begin{array}{cccc} & & & & & & & & & & & & & & & & & $	7.5 266 133.0 44 700 350.0 4/24 724 80/55 68.8 0
Avg. Per Play NET YARDS RUSHIN Avg. Per Game Total Rushes NET YARDS PASSIN Avg. Per Game Sacked/Yards L Gross Yards Att./Completio Completion Pct Had Intercepte PUNTS/AVERAGE	6.3 G 243 121.5 66 G 683 341.5 ost 5/31 714 ns 75/46 . 61.3 d 0 9/39.2	7.5 266 133.0 44 700 350.0 4/24 724 80/55 68.8 0 9/42.6
Avg. Per Play NET YARDS RUSHIN Avg. Per Game Total Rushes NET YARDS PASSIN Avg. Per Game Sacked/Yards L Gross Yards Att./Completio Completion Pct Had Intercepte PUNTS/AVERAGE NET PUNTING AVG. PENALTIES/YARDS	6.3 G 243 121.5 66 G 683 341.5 ost 5/31 714 ns 75/46 . 61.3 d 0 9/39.2 9/36.3 15/121	7.5 266 133.0 44 700 350.0 4/24 724 80/55 68.8 0 9/42.6 9/41.7 20/174
Avg. Per Play NET YARDS RUSHIN Avg. Per Game Total Rushes NET YARDS PASSIN Avg. Per Game Sacked/Yards L Gross Yards Att./Completio Completion Pct Had Intercepte PUNTS/AVERAGE NET PUNTING AVG. PENALTIES/YARDS FUMBLES/BALL LOS	6.3 G 243 121.5 66 G 683 341.5 ost 5/31 714 ns 75/46 . 61.3 d 0 9/39.2 9/36.3 15/121	7.5 266 133.0 44 700 350.0 4/24 724 80/55 68.8 0 9/42.6 9/41.7
Avg. Per Play NET YARDS RUSHIN Avg. Per Game Total Rushes NET YARDS PASSIN Avg. Per Game Sacked/Yards L Gross Yards Att./Completio Completion Pct Had Intercepte PUNTS/AVERAGE NET PUNTING AVG. PENALTIES/YARDS FUMBLES/BALL LOS TOUCHDOWNS	6.3 G 243 121.5 66 G 683 341.5 ost 5/31 714 ns 75/46 . 61.3 d 0 9/39.2 9/36.3 15/121 T 1/0 7	7.5 266 133.0 44 700 350.0 4/24 724 80/55 68.8 0 9/42.6 9/41.7 20/174 3/1 8
Avg. Per Play NET YARDS RUSHIN Avg. Per Game Total Rushes NET YARDS PASSIN Avg. Per Game Sacked/Yards L Gross Yards Att./Completio Completion Pct Had Intercepte PUNTS/AVERAGE NET PUNTING AVG. PENALTIES/YARDS FUMBLES/BALL LOS TOUCHDOWNS Rushing	6.3 G 243 121.5 66 G 683 341.5 ost 5/31 714 ns 75/46 . 61.3 d 0 9/39.2 9/36.3 15/121 T 1/0 7 4	7.5 266 133.0 44 700 350.0 4/24 724 80/55 68.8 0 9/42.6 9/41.7 20/174 3/1 8 2
Avg. Per Play NET YARDS RUSHIN Avg. Per Game Total Rushes NET YARDS PASSIN Avg. Per Game Sacked/Yards L Gross Yards Att./Completio Completion Pct Had Intercepte PUNTS/AVERAGE NET PUNTING AVG. PENALTIES/YARDS FUMBLES/BALL LOS TOUCHDOWNS Rushing Passing	6.3 G 243 121.5 66 G 683 341.5 ost 5/31 r714 ns 75/46 . 61.3 d 0 9/39.2 9/36.3 15/121 T 1/0 7 4 3	7.5 266 133.0 44 700 350.0 4/24 724 80/55 68.8 0 9/42.6 9/41.7 20/174 3/1 8 2 6
Avg. Per Play NET YARDS RUSHIN Avg. Per Game Total Rushes NET YARDS PASSIN Avg. Per Game Sacked/Yards L Gross Yards Att./Completion Completion Pct Had Intercepte PUNTS/AVERAGE NET PUNTING AVG. PENALTIES/YARDS FUMBLES/BALL LOS TOUCHDOWNS Rushing Passing Returns	6.3 G 243 121.5 66 G 683 341.5 ost 5/31 714 ns 75/46 . 61.3 d 0 9/39.2 9/36.3 15/121 T 1/0 7 4 3 0	7.5 266 133.0 44 700 350.0 4/24 724 80/55 68.8 0 9/42.6 9/41.7 20/174 3/1 8 2 6 0
Avg. Per Play NET YARDS RUSHIN Avg. Per Game Total Rushes NET YARDS PASSIN Avg. Per Game Sacked/Yards L Gross Yards Att./Completio Completion Pct Had Intercepte PUNTS/AVERAGE NET PUNTING AVG. PENALTIES/YARDS FUMBLES/BALL LOS TOUCHDOWNS Rushing Passing Returns * SCORE BY PERIO	6.3 G 243 121.5 66 G 683 341.5 ost 5/31 714 ns 75/46 . 61.3 d 0 9/39.2 9/36.3 15/121 T 1/0 7 4 3 0 DS Q1 Q2 Q3	7.5 266 133.0 44 700 350.0 4/24 724 80/55 68.8 0 9/42.6 9/41.7 20/174 3/1 8 2 6 0 Q4 OT PTS
Avg. Per Play NET YARDS RUSHIN Avg. Per Game Total Rushes NET YARDS PASSIN Avg. Per Game Sacked/Yards L Gross Yards Att./Completio Completion Pct Had Intercepte PUNTS/AVERAGE NET PUNTING AVG. PENALTIES/YARDS FUMBLES/BALL LOS TOUCHDOWNS Rushing Passing Returns * SCORE BY PERIO TEAM	6.3 G 243 121.5 66 G 683 341.5 ost 5/31 714 ns 75/46 . 61.3 d 0 9/39.2 9/36.3 15/121 T 1/0 T 1/0 7 4 3 0 DS <u>Q1 Q2 Q3</u> 27 20 13	7.5 266 133.0 44 700 350.0 4/24 724 80/55 68.8 0 9/42.6 9/41.7 20/174 3/1 8 2 6 0 9/41.7 20/174 3/1 8 2 6 0 9/42.6 9/41.7 20/174 3/1 8 2 6 0 9/42.6 9/41.7 20/174 3/1 8 2 6 0 9/42.6 0 9/42.6 9/41.7 20/174 3/1 8 2 6 0 9/42.6 0 9/42.6 9/41.7 20/174 3/1 8 2 6 0 9/42.6 9/41.7 20/174 3/1 8 2 6 0 9/42.6 9/41.7 20/174 3/1 8 2 6 0 9/42.6 0 9/42.6 0 9/42.6 0 9/41.7 20/174 3/1 8 2 6 0 9/42.6 0 9/42.6 0 9/42.6 0 0 7 20/174 3/1 8 2 6 0 0 7 8 8 8 0 0 9/42.6 0 9/41.7 20/174 3/1 8 2 6 0 0 0 0 0 0 0 0 0 0 0 0 0
Avg. Per Play NET YARDS RUSHIN Avg. Per Game Total Rushes NET YARDS PASSIN Avg. Per Game Sacked/Yards L Gross Yards Att./Completio Completion Pct Had Intercepte PUNTS/AVERAGE NET PUNTING AVG. PENALTIES/YARDS FUMBLES/BALL LOS TOUCHDOWNS Rushing Passing Returns * SCORE BY PERIO TEAM OPPONENTS	6.3 G 243 121.5 66 G 683 341.5 ost 5/31 714 ns 75/46 . 61.3 d 0 9/39.2 9/36.3 15/121 T 1/0 7 4 3 0 DS Q1 Q2 Q3 27 20 13 10 17 7	7.5 266 133.0 44 700 350.0 4/24 724 80/55 68.8 0 9/42.6 9/41.7 20/174 3/1 8 2 6 0 20 /174 3/1 8 2 6 0 20 /174 3/1 8 2 6 0 20 /174 3/1 8 2 6 0 20 /174 3/1 8 2 6 0 20 /174 3/1 8 2 6 0 20 /174 8 2 6 0 20 /174 8 2 6 0 20 /174 8 2 6 0 20 /174 8 2 6 0 20 /174 8 2 6 9/42.6 9/42.6 9/41.7 20 /174 8 2 6 0 20 /174 8 2 6 0 20 /174 7 20 /174 8 2 6 20 /174 8 20 /24 20 /174 20 /174 3 /1 8 2 6 20 /174 3 /1 8 2 6 20 /2 20
Avg. Per Play NET YARDS RUSHIN Avg. Per Game Total Rushes NET YARDS PASSIN Avg. Per Game Sacked/Yards L Gross Yards Att./Completio Completion Pct Had Intercepte PUNTS/AVERAGE NET PUNTING AVG. PENALTIES/YARDS FUMBLES/BALL LOS TOUCHDOWNS Rushing Passing Returns * SCORE BY PERIO TEAM OPPONENTS * SCORING T	6.3 G 243 121.5 66 G 683 341.5 ost 5/31 714 ns 75/46 . 61.3 d 0 9/39.2 9/36.3 15/121 T 1/0 7 4 3 0 DS Q1 Q2 Q3 27 20 13 10 17 7 D-Ru-Pa-Rt K-PAT	7.5 266 133.0 44 700 350.0 4/24 724 80/55 68.8 0 9/42.6 9/41.7 20/174 3/1 8 2 6 0 Q4 OT PTS 3 0 63 28 0 62 FG S PTS
Avg. Per Play NET YARDS RUSHIN Avg. Per Game Total Rushes NET YARDS PASSIN Avg. Per Game Sacked/Yards L Gross Yards Att./Completio Completion Pct Had Intercepte PUNTS/AVERAGE NET PUNTING AVG. PENALTIES/YARDS FUMBLES/BALL LOS TOUCHDOWNS Rushing Passing Returns * SCORE BY PERIO TEAM OPPONENTS * SCORING T Gillislee	6.3 G 243 121.5 66 G 683 341.5 ost 5/31 714 ns 75/46 . 61.3 d 0 9/39.2 9/36.3 15/121 T 1/0 7 4 3 0 DS Q1 Q2 Q3 27 20 13 10 17 7 D-Ru-Pa-Rt K-PAT 4 4 0 0	7.5 266 133.0 44 700 350.0 4/24 724 80/55 68.8 0 9/42.6 9/41.7 20/174 3/1 8 2 6 0 Q4 OT PTS 3 0 62 FG S PTS 0 24
Avg. Per Play NET YARDS RUSHIN Avg. Per Game Total Rushes NET YARDS PASSIN Avg. Per Game Sacked/Yards L Gross Yards Att./Completion Completion Pct Had Intercepte PUNTS/AVERAGE NET PUNTING AVG. PENALTIES/YARDS FUMBLES/BALL LOS TOUCHDOWNS Rushing Passing Returns * SCORE BY PERIO TEAM OPPONENTS * SCORING T Gillislee Gostkowski	6.3 G 243 121.5 66 G 683 341.5 ost 5/31 714 ns 75/46 . 61.3 d 0 9/39.2 9/36.3 15/121 T 1/0 7 4 3 0 DS Q1 Q2 Q3 27 20 13 10 17 7 D-Ru-Pa-Rt K-PAT 4 4 0 0 0 0 0 0 6/7	7.5 266 133.0 44 700 350.0 4/24 724 80/55 68.8 0 9/42.6 9/41.7 20/174 3/1 8 2 6 0 24 OT PTS 3 0 63 28 0 62 FG S PTS 0 24 5/ 5 0 21
Avg. Per Play NET YARDS RUSHIN Avg. Per Game Total Rushes NET YARDS PASSIN Avg. Per Game Sacked/Yards L Gross Yards Att./Completio Completion Pct Had Intercepte PUNTS/AVERAGE NET PUNTING AVG. PENALTIES/YARDS FUMBLES/BALL LOS TOUCHDOWNS Rushing Passing Returns * SCORE BY PERIO TEAM OPPONENTS * SCORING T Gillislee Gostkowski Burkhead	$\begin{array}{cccccccccccccccccccccccccccccccccccc$	7.5 266 133.0 44 700 350.0 4/24 724 80/55 68.8 0 9/42.6 9/41.7 20/174 3/1 8 2 6 0 9/41.7 20/174 3/1 8 2 6 0 9/42.6 9/41.7 20/174 3/1 8 2 6 0 24 0 63 28 0 63 28 0 24 57 5 0 24 5 5 0 24 5 5 6 8 8 0 9/42.6 9/42.6 9/41.7 20/174 3/1 8 2 6 0 0 2 1 0 6 2 0 2 0 2 0 0 0 2 0 0 2 0 0 0 2 0 0 2 0 0 2 0 0 0 2 0 0 0 2 0 0 0 2 0 0 0 2 0 0 0 2 0 0 2 0 0 0 2 0 0 0 2 0 0 0 2 0 0 0 0 0 0 0 0 2 0 0 0 0 0 0 0 0 0 0 0 0 0
Avg. Per Play NET YARDS RUSHIN Avg. Per Game Total Rushes NET YARDS PASSIN Avg. Per Game Sacked/Yards L Gross Yards Att./Completio Completion Pct Had Intercepte PUNTS/AVERAGE NET PUNTING AVG. PENALTIES/YARDS FUMBLES/BALL LOS TOUCHDOWNS Rushing Passing Returns * SCORE BY PERIO TEAM OPPONENTS * SCORING T Gillislee Gostkowski Burkhead Gronkowski	6.3 G 243 121.5 66 G 683 341.5 ost 5/31 714 ns 75/46 . 61.3 d 0 9/39.2 9/36.3 15/121 T 1/0 7 4 3 0 DS Q1 Q2 Q3 27 20 13 10 17 7 D-Ru-Pa-Rt K-PAT 4 4 0 0 0 0 0 0 6/7	7.5 266 133.0 44 700 350.0 4/24 724 80/55 68.8 0 9/42.6 9/41.7 20/174 3/1 8 2 6 0 24 OT PTS 3 0 63 28 0 62 FG S PTS 0 24 5/ 5 0 21

* RUSHING]	No.	Yds	Avg	Long	TD
Gillislee		3	33	114	3.5	16	4
White			12	49	4.1	10	0
D. Lewis			6	23	3.8	13	0
Burkhead			5	18	3.6	14	0
Hogan			3	17	5.7	13	0
Brady			4	9	2.3	7	0
Dorsett			1	7	7.0	7	0
Cooks			2	6	3.0	13	0
TEAM		e	56	243	3.7	16	4
OPPONENTS			14	266	6.0	58	2
* RECEIVING		1	No.		Avg	Long	TD
White		1	11	115	10.5	26	0
Gronkowski			8	149	18.6	53t	1
Amendola			6	100	16.7	27	0
Hogan			6	86	14.3	27	1
Cooks			5	125	25.0	54	0
Burkhead			4	49	12.3	19t	1
Dorsett			3	68	22.7	38	0
D. Lewis			1	11	11.0	11	0
Develin			1	6	6.0	6	0
J. Hollister			1	5	5.0	5	0
TEAM		4	16	714	15.5	54	3
OPPONENTS			55	724	13.2	78t	6
* INTERCEPTIONS		No	э.	Yds	Avg	Long	TD
TEAM		()	0			0
OPPONENTS		()	0			0
* PUNTING	No.	Yds	A	vg N	et TB	In Lo	ſВ
R. Allen	9	353	39	.2 36	.3 0	3 57	0
TEAM	9	353	39	.2 36	.3 0	3 57	0
OPPONENTS	9	383	42	.6 41	.7 0	5 59	0
* PUNT RETURNS		Ret	FC	Yds	Avg	Long	TD
Amendola		1	3	8	8.0) 8	0
Chung		1	3	0	0.0	0 0	0
TEAM		2	6	8	4.0) 8	0
		5	0	26	5.2	2 16	0
OPPONENTS				Yds	Avg 1	Long	TD
OPPONENTS * KICKOFF RETURNS		No	э.	Tus			
			5. 3	49	16.3	26	0
* KICKOFF RETURNS		· · ·					0 0
* KICKOFF RETURNS D. Lewis TEAM OPPONENTS			3 3 9	49 49 200	16.3 16.3 22.2	26 26 34	
* KICKOFF RETURNS D. Lewis TEAM OPPONENTS * FIELD GOALS	1-1	9 20-	3 3 9 -29	49 49 200 30-3	16.3 16.3 22.2 9 40-	26 26 34 49 50	0 0)+
* KICKOFF RETURNS D. Lewis TEAM OPPONENTS * FIELD GOALS Gostkowski	0/	.9 20- 0 4,	3 3 9 -29 / 4	49 49 200 30-3 1/	16.3 16.3 22.2 9 40-4 1 0/	26 26 34 49 50 0 0/	0 0 +(
* KICKOFF RETURNS D. Lewis TEAM OPPONENTS * FIELD GOALS		9 20-	3 3 9 -29 / 4	49 49 200 30-3	16.3 16.3 22.2 9 40-	26 26 34 49 50 0 0/ 0 0/	0 0 +(
* KICKOFF RETURNS D. Lewis TEAM OPPONENTS * FIELD GOALS Gostkowski TEAM OPPONENTS	0/ 0/ 0/	9 20- 0 4/ 0 4/ 0 0/	3 3 - 29 / 4 / 4 / 0	49 49 200 30-3 1/ 1/ 1/	16.3 16.3 22.2 9 40-4 1 0/	26 26 34 49 50 0 0/	0 0)+ 0 ' 0
* KICKOFF RETURNS D. Lewis TEAM OPPONENTS * FIELD GOALS Gostkowski TEAM	0/ 0/ 0/	9 20- 0 4/ 0 4/ 0 0/	3 3 - 29 / 4 / 4 / 0	49 49 200 30-3 1/ 1/ 1/	16.3 16.3 22.2 9 40-4 1 0/ 1 0/	26 26 34 49 50 0 0/ 0 0/	0 0)+ 0 ' 0

					-			-	
* SCORE BY	PERIODS		Q1	ç	22	Q3	Q4	OT	PTS
TEAM			27	2	20	13	3	0	63
OPPONENTS			10	1	7	7	28	0	62
* SCORING	TD-1	Ru-	-Pa-l	Rt	K-P	AT	I	G S	PTS
Gillislee	4	4	0	0				0	24
Gostkowski	0	0	0	0	6/	7	5/	5 0	21
Burkhead	1	0	1	0				0	6
Gronkowski	1	0	1	0				0	6
Hogan	1	0	1	0				0	6
TEAM	7	4	3	0	6/	7	5/	5 0	63
OPPONENTS	8	2	6	0	8/	8	2/	3 0	62
2-Pt Conv:	TM 0-0,	OE	PP 0	-0					
SACKS: T. F				e 2	2, Т	M 4	l, OE	PP 5	
FUM/LOST: A	mendola	1/	0						

* PASSING	Att	Cmp	Yds	Cmp%	Yds/Att	TD	TD%	Int	Int%	Long	Sack/	Lost	Rating
Brady	75	46	714	61.3	9.52	3	4.0	0	0.0	54	5/	31	106.2
TEAM	75	46	714	61.3	9.52	3	4.0	0	0.0	54	5/	31	106.2
OPPONENTS	80	55	724	68.8	9.05	6	7.5	0	0.0	78t	4/	24	122.1



2017 DEFENSIVE STATISTICS

Tackle Statistics based on Play-by-Play

PLAYER	T/	ACKLES	5		SACKS		IN	TERCE	PTIO	NS		FUM	BLES			SP	. TEA	MS	
Name	Π	UT	A	S	Yds	QH	Int	Yds	TD	PD	FF	FR	Yds	TD	Π	UT	Α	FF	FR
Devin McCourty	15	13	2	0.0	0.0	0	0	0	0	3	0	1	0	0	1	1	0	0	0
Kyle Van Noy	10	8	2	0.0	0.0	0	0	0	0	0	0	0	0	0	0	0	0	0	0
Patrick Chung	10	9	1	0.0	0.0	0	0	0	0	1	0	0	0	0	1	1	0	0	0
Elandon Roberts	8	7	1	0.0	0.0	0	0	0	0	0	0	0	0	0	0	0	0	0	0
Malcom Brown	7	4	3	0.0	0.0	0	0	0	0	0	0	0	0	0	0	0	0	0	0
Trey Flowers	7	5	2	2.0	4.0	3	0	0	0	0	0	0	0	0	0	0	0	0	0
Lawrence Guy	7	5	2	0.0	0.0	1	0	0	0	0	0	0	0	0	0	0	0	0	0
Malcolm Butler	6	6	0	0.0	0.0	0	0	0	0	1	0	0	0	0	0	0	0	0	0
Stephon Gilmore	6	5	1	0.0	0.0	0	0	0	0	1	0	0	0	0	0	0	0	0	0
Jordan Richards	6	5	1	0.0	0.0	0	0	0	0	0	1	0	0	0	2	2	0	0	0
Eric Rowe	4	4	0	0.0	0.0	0	0	0	0	0	0	0	0	0	1	1	0	0	0
Cassius Marsh	3	2	1	0.0	0.0	0	0	0	0	0	0	0	0	0	1	1	0	0	0
Deatrich Wise, Jr.	3	3	0	2.0	20.0	7	0	0	0	0	0	0	0	0	0	0	0	0	0
Duron Harmon	3	2	1	0.0	0.0	0	0	0	0	0	0	0	0	0	0	0	0	0	0
Alan Branch	2	2	0	0.0	0.0	0	0	0	0	0	0	0	0	0	0	0	0	0	0
Dont'a Hightower	2	1	1	0.0	0.0	0	0	0	0	0	0	0	0	0	0	0	0	0	0
Jonathan Jones	2	2	0	0.0	0.0	0	0	0	0	2	0	0	0	0	1	1	0	0	0
Adam Butler	1	1	0	0.0	0.0	0	0	0	0	0	0	0	0	0	0	0	0	0	0
David Harris	1	0	1	0.0	0.0	0	0	0	0	0	0	0	0	0	0	0	0	0	0
Harvey Langi	0	0	0	0.0	0.0	0	0	0	0	0	0	0	0	0	1	1	0	0	0
Marquis Flowers	0	0	0	0.0	0.0	0	0	0	0	0	0	0	0	0	1	1	0	0	0
Johnson Bademosi	0	0	0	0.0	0.0	0	0	0	0	0	0	0	0	0	1	1	0	0	0
Brandon King	0	0	0	0.0	0.0	0	0	0	0	0	0	0	0	0	1	0	1	0	0
Joe Cardona	0	0	0	0.0	0.0	0	0	0	0	0	0	0	0	0	2	1	1	0	0
	103	84	19	4.0	24.0	11	0	0	0	8	1	1	0	0	13	11	2	0	0

FUMBLES - LOST (1-0)									
			Own						
	No.	Lost	Rec	O.B.					
Danny Amendola	1	0	0	0					
David Andrews	0	0	1	0					
	1	0	1	0					

	S	
Tkl Ast	FF	FR

TT-Total Tackles							
UT-Unassisted Tackles							
A-Assisted Tackles							

KEY

Int/Yds-Interceptions/Yards Returned PD-Passes Defensed FF-Forced Fumbles

BLC	CKED KICK	(S	
	XP	FG	Ρ
Totals	0	0	0



AS OF SEPTEMBER 19, 2017

				ALPH	ABETICAL	ROS	TER	
#	NAME	POS	HT	WΤ	BORN	YR	COLLEGE	H.S. HOMETOWN
83	Allen, Dwayne	TE	6-3	265	2/24/1990	6	Clemson	Fayetteville, N.C.
6	Allen, Ryan	Р	6-2	220	2/28/1990	5	Louisiana Tech	Salem, Ore.
80	Amendola, Danny	WR	5-11	190	11/2/1985	9	Texas Tech	The Woodlands, Texas
60	Andrews, David	С	6-3	295	7/10/1992	3	Georgia	Johns Creek, Ga.
29	Bademosi, Johnson	CB	6-0	206	7/23/1990	6	Stanford	Silver Springs, Md.
38	Bolden, Brandon	RB	5-11	220	1/26/1990	6	Mississippi	Baton Rouge, La.
12	Brady, Tom	QB	6-4	225	8/3/1977	18	Michigan	San Mateo, Calif.
97	Branch, Alan	DL	6-6	350	12/29/1984	11	Michigan	Rio Ranch. N.M.
90	Brown, Malcom	DL	6-2	320	2/2/1994	3	Texas	Brenham, Texas
34	Burkhead, Rex	RB	5-10	210	7/2/1990	5	Nebraska	Plano, Texas
70	Butler, Adam	DL	6-5	300	4/12/1994	R	Vanderbilt	Duncanville, Texas
21	Butler, Malcolm	CB	5-11	190	3/2/1990	4	West Alabama	Vicksburg, Miss.
61	Cannon, Marcus	OL	6-6	335	5/6/1988	7	Texas Christian	Odessa, Texas
49	Cardona, Joe	LS	6-3	245	4/16/1992	3	Navy	El Cajon, Calif.
23	Chung, Patrick	S	5-11	215	8/19/1987	9	Oregon	Rancho Cucamonga, Calif.
14	Cooks, Brandin	WR	5-10	189	9/25/1993	4	Oregon State	Stockton, Calif.
74	Croston, Cole	OL	6-5	315	12/25/1993	R	lowa	Sergeant Bluff, Iowa
46	Develin, James	FB	6-3	255	7/23/1988	5	Brown	Gilbertsville, Pa.
13	Dorsett, Phillip	WR	5-10	185	1/5/1993	3	Miami (Fla.)	Ft. Lauderdale, Fla.
43	Ebner, Nate	DB	6-0	220	12/14/1988	6	Ohio State	Dublin, Ohio
71	Fleming, Cameron	OL	6-6	320	9/3/1992	4	Stanford	Houston, Texas
59	Flowers, Marquis	LB	6-3	250	2/16/1992	4	Arizona	Phoenix, Ariz.
98	Flowers, Trey	DL	6-2	265	8/16/1993	3	Arkansas	Huntsville, Al.
10	Garoppolo, Jimmy	QB	6-2	225	11/2/1991	4	Eastern Illinois	Arlington, III.
35	Gillislee, Mike	RB	5-11	219	11/1/1990	5	Florida	DeLand, Fla.
24	Gilmore, Stephon	CB	6-1	190	9/19/1990	6	South Carolina	Rock Hill, S.C.
3	Gostkowski, Stephen	K	6-1	215	1/28/1984	12	Memphis	Madison, Miss.
87	Gronkowski, Rob	TE	6-6	265	5/14/1989	8	Arizona	Pittsburgh, Pa.
93	Guy, Lawrence	DL	6-4	305	3/17/1990	7	Arizona State	Las Vegas, Nev.
30	Harmon, Duron	DB	6-1	205	1/24/1991	5	Rutgers	Magnolia, Del.
45	Harris, David	LB	6-2	250	1/21/1984	11	Michigan	Grand Rapids, Mich.
54	Hightower, Dont'a	LB	6-3	265	3/12/1990	6	Alabama	Lewisburg, Tenn.
15	Hogan, Chris	WR	6-1	210	10/24/1988	5	Monmouth	Wykoff, N.J.
47	Hollister, Jacob	TE	6-4	239	11/18/1993	R	Wyoming	Bend, Ore.
31	Jones, Jonathan	DB	5-10	190	9/20/1993	2	Auburn	Carrollton, Ga.
75	Karras, Ted	OL	6-4	305	3/15/1993	2	Illinois	Indianapolis, Ind.
36	King, Brandon	DB	6-2	220	6/8/1993	3	Auburn	Alabaster, Ala.
48	Langi, Harvey	LB	6-2	252	9/24/1992	R	Brigham Young	South Jordan, Utah
33	Lewis, Dion	RB	5-8	195	9/27/1992	6	Pittsburgh	Blairstown, N.J.
55	Marsh, Cassius	DE	6-4	245	7/7/1992	4	UCLA	Westlake Village, Calif.
69	Mason, Shaq	OL	6-1	310	8/28/1993	3	Georgia Tech	Columbia, Tenn.
32	McCourty, Devin	DB	5-10	195	8/13/1987	8	Rutgers	Montvale, N.J.
37	Richards, Jordan	DB	5-11	210	1/21/1993	3	Stanford	Folsom, Calif.
52	Roberts, Elandon	LB	6-0	235	4/22/1993	2	Houston	Port Arthur, Texas
25	Rowe, Eric	DB	6-1	205	10/3/1992	3	Utah	Klein, Texas
18	Slater, Matthew	WR	6-0	205	9/9/1985	10	UCLA	Anaheim, Calif.
77	Solder, Nate	T	6-8	325	4/12/1988	7	Colorado	Buena Vista, Colo.
62	Thuney, Joe	OL	6-5	305	11/18/1992	2	North Carolina State	Centerville, Ohio
99	Valentine, Vincent	DT	6-3	305	2/23/1994	2	Nebraska	Edwardsville, Ill.
53		LB	6-3	243		4	Brigham Young	
68	Van Noy, Kyle Waddle, LaAdrian	OL	6-6	315	3/26/1991 7/21/1991	4	Texas Tech	Reno, Nev. Columbus, Texas
28	White, James	RB	ь-ь 5-10	205	2/3/1991	5 4	Wisconsin	Ft. Lauderdale, Fla.
28 91		DL	5-10 6-5	205 271		4 R		
91	Wise, Jr., Deatrich	UL	C-0	211	7/26/1994	л	Arkansas	Carrollton, Texas

	NUMERICAL ROST	R
#	NAME	POS
3	Stephen Gostkowski	К
6	Ryan Allen	Р
10	Jimmy Garoppolo	QB
12	Tom Brady	QB
13	Phillip Dorsett	WR
14	Brandin Cooks	WR
15	Chris Hogan	WR
18	Matthew Slater	WR
21	Malcolm Butler	CB
23	Patrick Chung	S
24	Stephon Gilmore	CB
25	Eric Rowe	DB
28	James White	RB
29	Johnson Bademosi	CB
30	Duron Harmon	DB
31	Jonathan Jones	DB
32	Devin McCourty	DB
33	Dion Lewis	RB
34	Rex Burkhead	RB
35	Mike Gillislee	RB
36	Brandon King	DB
37	Jordan Richards	DB
38	Brandon Bolden	RB
43	Nate Ebner	DB
45	David Harris	LB
46	James Develin	FB
47	Jacob Hollister	TE
48	Harvey Langi	LB
49	Joe Cardona	LS
52	Elandon Roberts	LB
53	Kyle Van Noy	LB
54	Dont'a Hightower	LB
55	Cassius Marsh	DE
59	Marquis Flowers	LB
60	David Andrews	С
61	Marcus Cannon	OL
62	Joe Thuney	OL
68	LaAdrian Waddle	OL
69	Shaq Mason	OL
70	Adam Butler	DL
71	Cameron Fleming	OL
74	Cole Croston	OL
75	Ted Karras	OL
77	Nate Solder	т
80	Danny Amendola	WR
83	Dwayne Allen	TE
87	Rob Gronkowski	TE
90	Malcom Brown	DL
91	Deatrich Wise, Jr.	DL
93	Lawrence Guy	DL
97	Alan Branch	DL
98	Trey Flowers	DL
99	Vincent Valentine	DT

POS

WR

POS

WR

WR

СВ

LB DE

PRA	CTICE SQUAD									PRACTICE SQUA	D
#	NAME	POS	HT	WΤ	BORN	YR	COLLEGE	H.S. HOMETOWN	#	NAME	PO
16	Ayers, Demarcus	WR	5-11	190	7/7/1994	1	Houston	Lancaster, Texas	16	Demarcus Ayers	WR
94	Blackson, Angelo	DL	6-4	318	11/14/1992	3	Auburn	Wilmington, Del.	26	David Jones	DB
64	Ferentz, James	OL	6-2	285	6/5/1989	3	Iowa	Iowa City, Iowa	27	Ryan Lewis	CB
92	Grissom, Geneo	DL	6-4	265	6/4/1992	3	Oklahoma	Hutchinson,, Kan.	39	Damarius Travis	DB
81	Hollister, Cody	WR	6-4	209	11/18/1993	R	Arkansas	Bend, Oreg.	42	Jomal Wiltz	DB
26	Jones, David	DB	6-3	210	12/4/1993	R	Richmond	St. Petersburg, Fla.	64	James Ferentz	OL
27	Lewis, Ryan	CB	6-0	200	4/15/1994	R	Pittsburgh	Seattle, Wash.	81	Cody Hollister	WR
39	Travis, Damarius	DB	6-2	215	4/19/1994	R	Minnesota	Pensacola, Fla.	92	Geneo Grissom	DL
42	Wiltz, Jomal	DB	5-10	180	10/23/1994	R	Iowa State	Houston, Texas	94	Angelo Blackson	DL
RESI	ERVE/INJURED LIST								R	ESERVE/INJURED	LIST
#	NAME	POS	HT	wт	BORN	YR	COLLEGE	H.S. HOMFTOWN	#	NAME	PO

	#	NAME	POS	HT	WT	BORN	YR	COLLEGE	H.S. HOMETOWN		# NAME
1	11	Edelman, Julian	WR	5-10	200	5/22/1986	9	Kent State	Redwood City, Calif.	11	1 Julian Edelman
4	41	Jones, Cyrus	CB	5-10	200	11/29/1993	2	Alabama	Baltimore, Md.	19	9 Malcolm Mitchell
Ę	58	McClellin, Shea	LB	6-3	250	8/1/1989	6	Boise State	Marsing, Idaho	41	1 Cyrus Jones
1	19	Mitchell, Malcolm	WR	6-1	200	7/20/1993	2	Georgia	Valdosta, Ga.	58	3 Shea McClellin
ę	95	Rivers, Derek	DE	6-5	250	5/9/1994	R	Youngstown State	Kinston, N.C.	95	5 Derek Rivers

RY	RESERVE/NON-FOOTE	ALL INJURY
S HT WT BORN YR COLLEGE H.S. HOMETOWN	# NAME	POS
6-4 260 3/1/1994 R Tennessee-Chattanooga Chattanooga, Tenn.	51 Keionta Davis	DL
- 6-6 307 12/6/1993 R Vanderbilt Paris, Tenn.	76 Andrew Jelks	OL
. 6-6 307 12/6/1993 R Vanderblit Paris, Tenn.	76 Andrew Jeiks	

RESE	RVE/NON-FOOTB/	ALL ILLNESS							RES	ERVE/NON-FOOTB	ALL ILLNESS
#	NAME	POS	HT	WT	BORN	YR	COLLEGE	H.S. HOMETOWN	#	NAME	POS
63	Garcia, Tony	OL	6-7	302	12/10/1993	R	Troy	Riverdale, Ga.	63	Tony Garcia	OL

HEAD COACH: BILL BELICHICK

ASSISTANTS: Steve Belichick, Safeties; Josh Boyer, Cornerbacks; Moses Cabrera, Head Strength and Conditioning; Nick Caley, Tight Ends; Brendan Daly, Defensive Line; Ivan Fears, Running Backs; Brian Flores, Linebackers; James Hardy, Assistant Strength and Conditioning; Joe Judge, Special Teams; Josh McDaniels, Offensive Coordinator/Quarterbacks; Chad O'Shea, Wide Receivers; Matt Patricia, Defensive Coordinator; Dante Scarnecchia, Offensive Line; Jerry Schuplinski, Assistant Quarterbacks; Ray Ventrone, Asst. Special Teams.

2017 NUMERICAL ROSTER

	· · · · · · · · · · · · · · · · · · ·			Sep	tember 1	9, 2017		
#	NAME	POS	HT	WT	AGE	YR	COLLEGE	HOW ACQ.
3	Stephen Gostkowski	К	6-1	215	33	12	Memphis	D4b-06
6	Ryan Allen	Р	6-2	220	27	5	Louisiana Tech	FA-13
10	Jimmy Garoppolo	QB	6-2	225	25	4	Eastern Illinois	D2-14
12	Tom Brady	QB	6-4	225	40	18	Michigan	D6b-00
13	Phillip Dorsett	WR	5-10	185	24	3	Miami (Fla.)	TR (IND)-17
14	Brandin Cooks	WR	5-10	189	23	4	Oregon State	TR (NO)-17
15	Chris Hogan	WR	6-1	210	28	5	Monmouth	RFA (BUF)-16
18	Matthew Slater	WR	6-0	205	32	10	UCLA	D5-08
21	Malcolm Butler	CB	5-11	190	27	4	West Alabama	FA-14
23	Patrick Chung	S	5-11	215	30	9	Oregon	FA-13
24	Stephon Gilmore	CB	6-1	190	26	6	South Carolina	UFA (BUF)-17
25	Eric Rowe	DB	6-1	205	24	3	Utah	TR (PHI)-16
28	James White	RB	5-10	205	25	4	Wisconsin	D4b-14
29	Johnson Bademosi	CB	6-0	206	27	6	Stanford	TR (DET)-17
30	Duron Harmon	DB	6-1	205	26	5	Rutgers	D3b-13
31	Jonathan Jones	DB	5-10	190	23	2	Auburn	FA-16
32	Devin McCourty	DB	5-10	195	30	8	Rutgers	D1-10
33	Dion Lewis	RB	5-8	195	26	6	Pittsburgh	FA-15
34	Rex Burkhead	RB	5-10	210	27	5	Nebraska	UFA (CIN)-17
35	Mike Gillislee	RB	5-10	219	26	5	Florida	RFA (BUF)-17
36	Brandon King	DB	6-2	220	20	3	Auburn	FA-15
37	Jordan Richards	DB	5-11	210	24	3	Stanford	D2-15
38	Brandon Bolden	RB	5-11	220	27	6	Mississippi	FA-12
43	Nate Ebner	DB	6-0	220	27	6	Ohio State	D6-12
45	David Harris	LB	6-2	250	33	11	Michigan	FA-17
45	James Develin	FB	6-2	250	29	5	Brown	FA-12
40	Jacob Hollister		6-3 6-4	235	29	R		FA-12 FA-17
		TE				R	Wyoming	
48	Harvey Langi	LB	6-2	252	24		Brigham Young	FA-17
49	Joe Cardona	LS LB	6-3 6-0	245	25	3	Navy	D5-15
52 53	Elandon Roberts Kyle Van Noy	LB	6-3	235 243	23 26	2	Houston Brigham Young	D6b-16 TR (DET)-16
53 54					26	4 6	Alabama	. ,
54	Dont'a Hightower Cassius Marsh	LB DE	6-3 6-4	265 245	27	6 4	UCLA	D1b-12 TR (SEA)-17
59	Marquis Flowers	LB	6-3	250	25	4	Arizona	TR (CIN)-17
60	David Andrews	C	6-3	295	25	3	Georgia	FA-15
61	Marcus Cannon	OL	6-6	335	29	7	Texas Christian	D5a-11
62	Joe Thuney	OL	6-5	305	24	2	North Carolina State	D3a-16
68	LaAdrian Waddle	OL	6-6	315	26	5	Texas Tech	CW (DET)-15
69	Shaq Mason	OL	6-1	310	24	3	Georgia Tech	D4c-15
70	Adam Butler	DL	6-5	300	23	R	Vanderbilt	FA-17
71	Cameron Fleming	OL	6-6	320	25	4	Stanford	D4c-14
74	Cole Croston	OL	6-5	315	23	R	Iowa	FA-17
75	Ted Karras	OL	6-4	305	24	2	Illinois	D6c-16
77	Nate Solder	Т	6-8	325	29	7	Colorado	D1-11
80	Danny Amendola	WR	5-11	190	31	9	Texas Tech	UFA (STL)-13
83	Dwayne Allen	TE	6-3	265	27	6	Clemson	TR (IND)-17
87	Rob Gronkowski	TE	6-6	265	28	8	Arizona	D2a-10
90	Malcom Brown	DL	6-2	320	23	3	Texas	D1-15
91	Deatrich Wise, Jr.	DL	6-5	271	23	R	Arkansas	D4-17
93	Lawrence Guy	DL	6-4	305	27	7	Arizona State	UFA (BAL)-17
97	Alan Branch	DL	6-6	350	32	11	Michigan	FA-14
98	Trey Flowers	DL	6-2	265	24	3	Arkansas	D4a-15
99	Vincent Valentine	DT	6-3	320	23	2	Nebraska	D3c-16

	PRACTICE SQUAD							
#	NAME	POS	HT	WT	AGE	YR	COLLEGE	HOW ACQ.
16	Demarcus Ayers	WR	5-11	190	23	1	Houston	FA-17
26	David Jones	DB	6-3	210	23	R	Richmond	FA-17
27	Ryan Lewis	CB	6-0	200	23	R	Pittsburgh	FA-17
39	Damarius Travis	DB	6-2	215	23	R	Minnesota	FA-17
42	Jomal Wiltz	DB	5-10	180	22	R	Iowa State	FA-17
64	James Ferentz	OL	6-2	285	28	3	Iowa	FA-17
81	Cody Hollister	WR	6-4	209	23	R	Arkansas	FA-17
92	Geneo Grissom	DL	6-4	265	25	3	Oklahoma	D3-15
94	Angelo Blackson	DL	6-4	318	24	3	Auburn	FA-17

	RESERVE/INJUR	ED LIST						
#	NAME	POS	HT	WT	AGE	YR	COLLEGE	(IR DATE)
11	Julian Edelman	WR	5-10	200	31	9	Kent State	(9/2/2017)
19	Malcolm Mitchell	WR	6-1	200	24	2	Georgia	(9/7/2017)
41	Cyrus Jones	CB	5-10	200	23	2	Alabama	(9/2/2017)
58	Shea McClellin	LB	6-3	250	28	6	Boise State	(9/5/2017)
95	Derek Rivers	DE	6-5	250	23	R	Youngstown State	(9/2/2017)

	RESERVE/NON-F	OOTBALL 1	NJURY						
#	NAME	POS	HT	WT	AGE	YR	COLLEGE	(DATE)	
51	Keionta Davis	DL	6-4	260	23	R	Tennessee-Chattanooga	(9/2/2017)	
76	Andrew Jelks	OL	6-6	307	23	R	Vanderbilt	(9/2/2017)	

	RESERVE/NON-FO	OTBALL I	LLNESS					
#	NAME	POS	HT	WT	AGE	YR	COLLEGE	(DATE)
63	Tony Garcia	OL	6-7	302	23	R	Troy	(9/2/2017)



2017 POSITIONAL ROSTER

September 19, 2017										
					DEFENSE (2					
#	NAME	POS	HT	WT	BORN	YR	COLLEGE	H.S. HOMETOWN		
	SIVE LINE (8)	DL	6-6	350	12/20/1004		Mishiaan	Die Denehe N.M.		
97 90	Branch, Alan Brown, Malcom	DL	6-2	320	12/29/1984 2/2/1994	11 3	Michigan Texas	Rio Rancho, N.M. Brenham, Texas		
70	Butler, Adam	DL	6-5	300	4/12/1994	R	Vanderbilt	Duncanville, Texas		
98	Flowers, Trey	DL	6-2	265	8/16/1993	3	Arkansas	Huntsville, Ala.		
93	Guy, Lawrence	DL	6-4	305	3/17/1990	7	Arizona State	Las Vegas, Nev.		
55	Marsh, Cassius	DE	6-4	245	7/7/1992	4	UCLA	Westlake Village, Calif.		
99	Valentine, Vincent	DT	6-3	320	2/23/1994	2	Nebraska	Edwardsville, Ill.		
91	Wise Jr., Deatrich	DL	6-5	271	7/26/1994	R	Arkansas	Carrollton, Texas		
LINEB	ACKER (6)									
59	Flowers, Marquis	LB	6-3	250	2/16/1992	4	Arizona	Phoenix, Ariz.		
45	Harris, David	LB	6-2	250	1/21/1984	11	Michigan	Grand Rapids, Mich.		
54	Hightower, Dont'a	LB	6-3	265	3/12/1990	6	Alabama	Lewisburg, Tenn.		
48	Langi, Harvey	LB	6-2	252	9/24/1992	R	Brigham Young	South Jordan, Utah		
52	Roberts, Elandon	LB	6-0 6-3	235	4/22/1994	2 4	Houston	Port Arthur, Texas		
53 DEEEN	Van Noy, Kyle NSIVE BACK (11)	LB	0-3	243	3/26/1991	4	Brigham Young	Reno, Nev.		
29	Bademosi, Johnson	СВ	6-0	206	7/23/1990	6	Stanford	Silver Spring, Md.		
21	Butler, Malcolm	CB	5-11	190	3/2/1990	4	West Alabama	Vicksburg, Miss.		
23	Chung, Patrick	S	5-11	215	8/19/1987	9	Oregon	Rancho Cucamonga, Calif.		
43	Ebner, Nate	DB	6-0	220	12/14/1988	6	Ohio State	Dublin, Ohio		
24	Gilmore, Stephon	CB	6-1	190	9/19/1990	6	South Carolina	Rock Hill, South Carolina		
30	Harmon, Duron	DB	6-1	205	1/24/1991	5	Rutgers	Magnolia, Del.		
31	Jones, Jonathan	DB	5-10	190	9/20/1993	2	Auburn	Carrollton, Ga.		
36	King, Brandon	DB	6-2	220	6/8/1993	3	Auburn	Alabaster, Ala.		
32	McCourty, Devin	DB	5-10	195	8/13/1987	8	Rutgers	Montvale, N.J.		
37	Richards, Jordan	DB	5-11	210	1/21/1993	3	Stanford	Folsom, Calif.		
25	Rowe, Eric	DB	6-1	205	10/3/1992	3	Utah	Klein, Texas		
					OFFENSE (2					
#	NAME NSIVE LINE (9)	POS	HT	WT	BORN	YR	COLLEGE	H.S. HOMETOWN		
60	Andrews, David	С	6-3	295	7/10/1992	3	Georgia	Johns Creek, Ga.		
61	Cannon, Marcus	OL	6-6	335	5/6/1988	7	Texas Christian	Odessa, Texas		
74	Croston, Cole	OL	6-5	315	12/25/1993	R	lowa	Sergeant Bluff, Iowa		
71	Fleming, Cameron	OL	6-6	320	9/3/1992	4	Stanford	Houston, Texas		
75	Karras, Ted	OL	6-4	305	3/15/1993	2	Illinois	Indianapolis, Ind.		
69	Mason, Shaq	OL	6-1	310	8/28/1993	3	Georgia Tech	Columbia, Tenn.		
77	Solder, Nate	Т	6-8	325	4/12/1988	7	Colorado	Buena Vista, Co.		
62	Thuney, Joe	OL	6-5	305	11/18/1992	2	North Carolina State	Centerville, Ohio		
68	Waddle, LaAdrian	OL	6-6	315	7/21/1991	5	Texas Tech	Columbus, Texas		
QUAR	TERBACK (2)									
12	Brady, Tom	QB	6-4	225	8/3/1977	18	Michigan	San Mateo, Calif.		
10	Garoppolo, Jimmy	QB	6-2	225	11/2/1991	4	Eastern Illinois	Arlington Heights, Ill.		
	RECEIVER (5)									
80	Amendola, Danny	WR	5-11	190	11/2/1985	9	Texas Tech	The Woodlands, Texas		
14	Cooks, Brandin	WR	5-10	189	9/25/1993	4	Oregon State	Stockton, Calif.		
13	Dorsett, Phillip	WR	5-10	185	1/5/1993	3	Miami (Fla.)	Ft. Lauderdale, Fla.		
15 18	Hogan, Chris	WR	6-1 6-0	210 205	10/24/1988	5 10	Monmouth	Wykoff, N.J.		
	Slater, Matthew ING BACK (6)	WR	0-0	205	9/9/1985	10	UCLA	Anaheim, Calif.		
38	Bolden, Brandon	RB	5-11	220	1/26/1990	6	Mississippi	Baton Rouge, La.		
34	Burkhead, Rex	RB	5-10	210	7/2/1990	5	Nebraska	Plano, Texas		
46	Develin, James	FB	6-3	255	7/23/1988	5	Brown	Gilbertsville, Pa.		
35	Gillislee, Mike	RB	5-11	219	1/1/1990	5	Florida	DeLand, Fla.		
33	Lewis, Dion	RB	5-8	195	9/27/1990	6	Pittsburgh	Blairstown, N.J.		
28	White, James	RB	5-10	205	2/3/1992	4	Wisconsin	Ft. Lauderdale, Fla.		
	FEND (3)									
83	Allen, Dwayne	TE	6-3	265	2/24/1990	6	Clemson	Fayetteville, N.C.		
87	Gronkowski, Rob	TE	6-6	265	5/14/1989	8	Arizona	Pittsburgh, Pa.		
47	Hollister, Jacob	TE	6-4	239	11/18/1993	R	Wyoming	Bend, Ore.		
					SPECIALISTS		0011505			
#	NAME	POS	ΗT	WT	BORN	YR	COLLEGE	H.S. HOMETOWN		
	Allen Byan	n	6 7	220	2/20/1000	F	Louisiana Tach	Salam Ora		
6 49	Allen, Ryan Cardona, Joe	P LS	6-2 6-3	220 245	2/28/1990 4/16/1992	5 3	Louisiana Tech Navy	Salem, Ore. El Cajon, Calif.		
49 3	Gostkowski, Stephen	K	6-3 6-1	245 215	4/16/1992 1/28/1984	3 12	Memphis	Madison, Miss.		
5	SOSTION STEPHEN	IX.	01		RESERVE/INJU					
#	NAME	POS	нт	wT	BORN	YR	COLLEGE	H.S. HOMETOWN		
	RVE/INJURED (5)									
11	Edelman, Julian	WR	5-10	200	5/22/1986	9	Kent State	Redwood City, Calif.		
19	Mitchell, Malcolm	WR	6-1	200	7/20/1993	2	Georgia	Valdosta, Ga.		
41	Jones, Cyrus	CB	5-10	200	11/29/1993	2	Alabama	Baltimore, Md.		
58	McClellin, Shea	LB	6-3	250	8/1/1989	6	Boise State	Marsing, Idaho		
95	Rivers, Derek	DE	6-5	250	5/9/1994	R	Youngstown State	Kinston, N.C.		
					E/NON-FOOTB/					
#	NAME	POS	HT	WT	BORN	YR	COLLEGE	H.S. HOMETOWN		
	OOTBALL INJURY (2)		<i>.</i> .		2// // 22	-	T			
51	Davis, Keionta	DL	6-4	260	3/1/1994	R	Tennessee-Chattanooga	Chattanooga, Tenn.		
76	Jelks, Andrew	OL	6-6	307	12/6/1993	R	Vanderbilt	Paris, Tenn.		
#	NAME	POS	HT	WT	/NON-FOOTBA BORN		COLLEGE	H.S. HOMETOWN		
	OOTBALL ILLNESS (1)	105			DOM					
63	Garcia, Tony	OL	6-7	302	12/10/1993	R	Troy	Riverdale, Ga.		
	5 5 Z									



How The Patriots Were Built

UPDATED: September 19, 2017

	<u>YEAR</u> 2000	DRAFTEES (23) Tom Brady (6b)	<u>VETERAN FREE AGENTS (10)</u>	WAIVERS (1) / <u>TRADES (8)</u>	ROOKIE AND FIRST-YEAR <u>FREE AGENTS (11)</u>
	2006	Stephen Gostkowski (4b)			
	2008	Matthew Slater (5)			
l	2010	Devin McCourty (1) Rob Gronkowski (2a)			
ļ	2011	Nate Solder (1) Marcus Cannon (5a)			
l	2012	Dont'a Hightower (1b) Nate Ebner (6)			Brandon Bolden (fa) James Develin (fa) (CIN)
	2013	Duron Harmon (3b)	Danny Amendola (fa) (DAL)		Ryan Allen (fa)
ļ	2014	Jimmy Garoppolo (2) James White (4b) Cameron Fleming (4c)	Alan Branch (2) (ARI) Patrick Chung (2) (NE)		Malcolm Butler (fa)
	2015	Malcom Brown (1) Jordan Richards (2) Trey Flowers (4a) Shaq Mason (4c) Joe Cardona (5)	Dion Lewis (5) (PHI)	LaAdrian Waddle (fa) CW (DET)	David Andrews (fa) Brandon King (fa)
	2016	Joe Thuney (3a) Vincent Valentine (3c) Elandon Roberts (6b) Ted Karras (6c)	Chris Hogan (fa) (SF)	Eric Rowe (2) (tr-PHI) Kyle Van Noy (2) (tr-DET)	Jonathan Jones (fa)
	2017	Deatrich Wise, Jr. (4)	Rex Burkhead (6) (CIN) Mike Gillislee (5) (BUF) Stephon Gilmore (1) (BUF) Lawrence Guy (7) (GB) David Harris (2) (NYJ)	Dwayne Allen (3) (tr-IND) Johnson Bademosi (fa) (tr-DET) Brandin Cooks (1) (tr-NO) Phillip Dorsett (1) (tr-IND) Marquis Flowers (6) (tr-CIN) Cassius Marsh (4) (tr-SEA)	Adam Butler (fa) Cole Croston (fa) Jacob Hollister (fa) Harvey Langi (fa)
(#) – indica	m in parenthesis is the playe ites round drafted ates non-drafted free agents		RESERVE/NON-FOOTBALL INJURYKeionta Davis (fa)Andrew Jelks (fa)RESERVE/NON-FOOTBALL ILLNESSTony Garcia (3b)	RESERVE/INJURED (5) Julian Edelman (7a) Cyrus Jones (2) Malcolm Mitchell (4) Shea McClellin (1) (CHI) Derek Rivers (3a)



8

UNOFFICIAL DEPTH CHART

Unofficial depth chart compiled by Patriots media relations

		OFFE						
WR:	14 Brandin Cooks	80 Danny Amendola	18 Matthew Slater					
LT:	77 Nate Solder	68 LaAdrian Waddle						
LG:	62 Joe Thuney	74 Cole Croston						
C:	60 David Andrews	75 Ted Karras						
RG:	69 Shaq Mason	75 Ted Karras						
RT:	61 Marcus Cannon	71 Cameron Fleming						
TE:	87 Rob Gronkowski	83 Dwayne Allen	47 Jacob Hollister					
WR:	15 Chris Hogan	13 Phillip Dorsett						
QB:	12 Tom Brady	10 Jimmy Garoppolo						
RB:	33 Dion Lewis	34 Rex Burkhead	46 James Develin					
RB:	28 James White	35 Mike Gillislee	38 Brandon Bolden					
LE:	93 Lawrence Guy	DEFE <u>91</u> Deatrich Wise, Jr.	INSE					
DT:	97 Alan Branch	70 Adam Butler						
DT:	90 Malcom Brown	99 Vincent Valentine						
RE:	98 Trey Flowers	55 Cassius Marsh						
LB:	53 Kyle Van Noy	59 Marquis Flowers						
LB:	54 Dont'a Hightower	52 Elandon Roberts						
LB:	45 David Harris	48 Harvey Langi						
RCB:	24 Stephon Gilmore	25 Eric Rowe	29 Johnson Bademosi					
LCB:	21 Malcolm Butler	31 Jonathan Jones						
S:	23 Patrick Chung	37 Jordan Richards	43 Nate Ebner					
S:	32 Devin McCourty	30 Duron Harmon	36 Brandon King					
K:	3 Stephen Gostkowski	SPECIAL	. TEAMS					
P:	6 Ryan Allen							
H:	6 Ryan Allen							
PR:	80 Danny Amendola	13 Phillip Dorsett						
KR:	33 Dion Lewis	18 Matthew Slater	80 Danny Amendola					
LS:	49 Joe Cardona							
		PRONUNCIA	TION GUIDE					
	y Amendola	am-men-DOLE-uh	Dont'a Hightower	don-TAY				
	on Bademosi	BAH-da-mo-see	Ted Karras	CARE-us				
	ardona	car-DOAN-a	Harvey Langi	LONG-ee				
•	uis Flowers	mar-KEECE	Cassius Marsh	CASH-iss				
	Gillislee	gil-is-LEE	Joe Thuney	TOO-nee				
•	on Gilmore	steph-AHN gost-COW-ski	Deatrich Wise, Jr.	DEE-tritch				
Steph	en Gostkowski	9051-COV-5KI						



2017 TRANSACTIONS

UPDATED: September 19, 2017

FEBRUARY, 20	017	
2/7/2017	Barker, Chris	Signed to a future contract
2/7/2017	Bates, Trevor	Signed to a future contract
2/7/2017	Douglas, Jamil	Signed to a future contract
2/7/2017	Farris, Chase	Signed to a future contract
2/7/2017 2/7/2017	Gaffney, Tyler Hamilton, Woodrow	Signed to a future contract Signed to a future contract
2/7/2017	Kilgo, Darius	Signed to a future contract
2/7/2017	Lucien, Devin	Signed to a future contract
2/14/2017	Gronkowski, Glenn	Signed to a future contract
MARCH, 2017		
3/3/2017	Vollmer, Sebastian	Released
3/9/2017	Allen, Dwayne	Acquired Via Trade (Indianapolis)
3/10/2017 3/10/2017	Gilmore, Stephon Harmon, Duron	Signed Re-signed
3/10/2017	Williams, Michael	Re-signed
3/11/2017	Cooks, Brandin	Acquired Via Trade (New Orleans)
3/11/2017	Ealy, Kony	Acquired Via Trade (Carolina)
3/13/2017	Guy, Lawrence	Signed
3/14/2017 3/16/2017	Burkhead, Rex Hightower, Dont'a	Signed Re-signed
3/16/2017	Coleman, Justin	Re-signed
3/20/2017	Gaffney, Tyler	Released
APRIL, 2017 4/5/2017	Bolden, Brandon	Re-signed
4/10/2017	Branch, Alan	Re-signed
4/10/2017	Fleming, Cameron	Re-signed
4/12/2017	King, Brandon	Re-signed
4/18/2017 4/18/2017	Butler, Malcolm Lengel, Matt	Re-signed Re-signed
4/18/2017	Jackson, Tre'	Released
4/24/2017	Gillislee, Mike	Signed
4/28/2017	Rivers, Derek	Drafted
4/28/2017	Garcia, Tony O'Shaughnessy, James	Drafted
4/29/2017 4/29/2017	Wise Jr., Deatrich	Acquired Via Trade (Kansas City) Drafted
4/29/2017	McDermott, Conor	Drafted
MAY, 2017		
5/2/2017	Street, Devin	Claimed off Waivers (IND)
5/5/2017	McDermott, Conor	Signed/Draft Choice
5/5/2017	Augusta, Josh	Signed
5/5/2017 5/5/2017	Butler, Adam Carr, Austin	Signed Signed
5/5/2017	Croston, Cole	Signed
5/5/2017	Daniels Jr., LeShun	Signed
5/5/2017	Ellis, Brooks	signed
5/5/2017 5/5/2017	Holliser, Cody Hollister, Jacob	Signed Signed
5/5/2017	Jelks, Andrew	Signed
5/5/2017	Jones, David	Signed
5/5/2017	Killings, D.J.	Signed
5/5/2017 5/5/2017	King, Jason Langi, Harvey	Signed Signed
5/5/2017	Moore, Kenny II	Signed
5/5/2017	Rich, Max	Signed
5/5/2017	Thomas, Dwayne	Signed
5/5/2017	Thompson, Jason	Signed
5/5/2017 5/5/2017	Travis, Damarius Vereen, Corey	Signed Signed
5/12/2017	Williams, Michael	Released
5/17/2017	Housler, Rob	Released
5/18/2017	Cotton, Sam	Signed
5/18/2017 5/18/2017	Ferentz, James Wise Jr., Deatrich	Signed Signed/Draft Choice
5/18/2017	Barker, Chris	Released
5/22/2017	White, DeAndrew	Signed
5/24/2017	Street, Devin	Released
5/25/2017	Hawkins, Andrew	Signed
JUNE, 2017		
6/5/2017	Garcia, Tony	Signed/Draft Choice
6/5/2017 6/5/2017	Likely, Will Vereen, Corey	Signed Released
6/6/2017	Vereen, Corey	Placed on Reserve/Injured
6/8/2017	Rivers, Derelk	Signed/Draft Choice
6/22/2017	Harris, David	Signed
6/22/2017	White, DeAndrew	Released
JULY, 2017		
7/20/2017 7/26/2017	Farris, Chase Hawkins Andrew	Released Reserve/Retired

7/26/2017 Hawkins, Andrew

Reserve/Retired

I

	(a)
JULY, 2017 7/27/2017	(Continued)
7/27/2017	Kidder, Caleb Washington, Tony
7/30/2017	Ninkovich, Rob
7/30/2017	Maye, K.J.
AUGUST , 20	17
8/13/2017	Davis, Keionta
8/13/2017	Thomas, Dwayne
8/26/2017 8/27/2017	Ealy, Kony Lengel, Matt
8/27/2017	Kidder, Caleb
8/28/2017	Bart, Michael
8/28/2017 8/28/2017	Kuntz, Christian Usher, Nick
8/29/2017	Flowers, Marquis
8/29/2017	Kuntz, Christian
SEPTEMBER	
9/1/2017	Coleman, Justin
9/2/2017 9/2/2017	Brissett, Jacoby Dorsett, Phillip
9/2/2017	Bademosi, Johnson
9/2/2017	Marsh, Cassius
9/2/2017 9/2/2017	Edelman, Julian Jones, Cyrus
9/2/2017	Rivers, Derek
9/2/2017	Jelks, Andrew
9/2/2017 9/2/2017	Davis, Keionta Garcia, Antonio
9/2/2017	Augusta, Josh
9/2/2017	Bart, Michael
9/2/2017 9/2/2017	Bates, Trevor Bolden, Brandon
9/2/2017	Carr, Austin
9/2/2017	Cotton, Sam
9/2/2017 9/2/2017	Daniels, LeShun Douglas, Jamil
9/2/2017	Ellis, Brooks
9/2/2017	Ferentz, James
9/2/2017 9/2/2017	Foster, D.J. Freeny, Jonathan
9/2/2017	Grissom, Geneo
9/2/2017	Gronkowski, Glenn
9/2/2017 9/2/2017	Hamilton, Woodrow Hollister, Cody
9/2/2017	Jones, David
9/2/2017 9/2/2017	Karras, Ted Kilgo, Darius
9/2/2017	Killings, D.J.
9/2/2017	King, Jason
9/2/2017 9/2/2017	Likely, Will Lucien, Devin
9/2/2017	Maye, K.J.
9/2/2017	McDermott, Conor
9/2/2017 9/2/2017	Moore, Kenny II O'Shaughnessy, James
9/2/2017	Rich, Max
9/2/2017	Thompson, Jason
9/2/2017 9/2/2017	Travis, Damarius Usher, Nick
9/2/2017	Washington, Tony
9/3/2017	Bates, Trevor
9/3/2017 9/3/2017	Ferentz, James Foster, D.J.
9/3/2017	Grissom, Geneo
9/3/2017	Hollister, Cody
9/3/2017 9/3/2017	Jones, David Karras, Ted
9/3/2017	Kilgo, Darius
9/3/2017	Travis, Damarius Bolden, Brandon
9/4/2017 9/4/2017	Bolden, Brandon McClellin, Shea
9/4/2017	Ayers, Demarcus
9/4/2017	Blackson, Angelo
9/4/2017 9/5/2017	Kilgo, Darius Beavers, Willie
9/5/2017	Bates, Trevor
9/7/2017	Mitchell, Malcolm
9/7/2017 9/7/2017	Karras, Ted Wiltz, Jomal
9/13/2017	Lewis, Ryan
9/16/2017	Beavers, Willie

Signed Signed Reserve/Retired Signed Signed

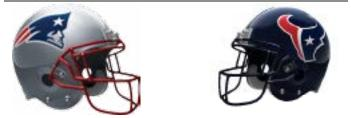
Released Released Released Released Signed Signed Signed Acquired Via Trade (Cincinnati) Released

Traded to Seattle Traded to Indianapolis Acquired Via Trade (Indianapolis) Acquired Via Trade (Detroit) Acquired Via Trade (Seattle) Placed Reserve/Injured Placed Reserve/Injured Placed Reserve/Injured Placed on Reserve/Non-Football Injury Placed on Reserve/Non-Football Injury Placed on Reserve/Non-Football Illness Released Signed to the practice squad Signed Placed on Reserve/Injured Signed to the practice squad Signed to the practice squad Released from the practice squad Signed to the practice squad Released from the practice squad Placed on Reserve/Injured Signed from the practice squad Signed to the practice squad Signed to the practice squad Released from the practice squad





SERIES HISTORY



The Patriots will face Houston for the second time in 2017 after conducting joint practices at the Texans's training camp facility in West Virgina followed by a Week 2 preseason meeting in Houston. The Texans won that game 27-23.

Last season, the Patriots and Texans played two times with New England taking a 27-0 victory on Sept. 22 and then a 34-16 win in the Divisional Playoffs. Both of those games were played at Gillette Stadium. QB Jacoby Brissett made his first NFL start in the 2016 regular season meeting.

Overall, the Patriots have met Houston nine times and hold an 8-1 advantage since Houston entered the NFL in 2002.

The Patriots are 5-0 overall against the Texans when playing at home.

New England's only loss against Houston was in the final game of the 2009 regular-season when Houston defeated the Patriots 34-27. The Patriots had already clinched the division prior to that game and Tom Brady was relieved for portions of that game by then backup QB Brian Hoyer.

Before the Texans joined the league, the Patriots and the Houston Oilers were foes dating back to the days of the American Football League, playing twice a year from 1960-69 and 33 times overall before the Oilers moved to Tennessee following the 1996 season.

REGULAR SEASON - PATRIOTS 6, TEXANS 1

Date	Result	Score	H/A	<u>Stadium</u>					
11/23/03	W	23-20	А	Reliant Stadium					
12/17/06	W	40-7	Н	Gillette Stadium					
01/03/10	L	27-34	А	Reliant Stadium					
12/10/12	W	42-14	Н	Gillette Stadium					
12/01/13	W	34-31	А	Reliant Stadium					
12/13/15	W	27-6	А	Reliant Stadium					
09/23/16	W	27-0	Н	Gillette Stadium					

POSTSEASON - PATRIOTS 2, TEXANS 0									
Date	Result	Score	H/A	Stadium					
01/13/13	W	41-28	W	Gillette Stadium					
01/14/17	W	34-16	W	Gillette Stadium					

TALE OF THE TAPE

2017 Regular Season	New England	Houston
Record	1-1	1-1
Divisional Standings	2ndT	1stT
Total Yards Gained	926	469
Total Offense (Rank)	463.0 (1)	234.5 (31)
Rush Offense	121.5 (10)	130.5 (7)
Pass Offense	341.5 (1)	104.0 (32)
Points Per Game	31.5 (5)	10.0 (29)
Total Yards Allowed	966	575
Total Defense (Rank)	483.0 (31)	287.5 (6)
Rush Defense	133.0 (27)	118.5 (22)
Pass Defense	350.0 (31)	169.0 (6)
Points Allowed/Game	31.0 (29t)	19.0)(13t)
Possession Avg.	32:26	31:05
Sacks Allowed/Yards Lost	5/31	13/81
Sacks Made/Yards	4/24	3/11
Total Touchdowns Scored	7	2
Penalties Against/Yards	15/121	18/155
Punts/Avg.	9/39.2	14/46.9
Turnover Differential	+1 (8t)	-3 (27t)

10

2016 AFC DIVISIONAL ROUND

January 14, 2017 ★ Gillette Stadium

	1	2	з	4	Final
Houston Texans	3	10	0	З	- 16
New England Patriots	14	3	7	10	- 34

The New England Patriots advanced to the AFC Championship Game for the sixth straight season after a 34-16 win against the Houston Texans.

RB Dion Lewis had a 13-yard touchdown receptions, a 98-yard kickoff return for a score and a 1-yard touchdown run late in the game to help the Patriots hold of the Texans. Lewis became the fifth Patriots player to score three touchdowns in a playoff game. He is also the first player in the super Bowl era to score on a rush, a catch and a kick return in the postseason. It was the first breakout game of the year for Lewis, who spent the first eight weeks of the season on the P.U.P list.

The Texans top ranked defense intercepted QB Tom Brady two times after he threw just two interceptions during the entire regular season. But, the Houston offense could not gain traction and were held to field goals on both turnovers.

Early in the third quarter on a 19-yard touchdown pass from Brady to RB James White.

Houston QB Brock Osweiler was intercepted three times after that, and the Texans managed on a field goal for the rest of the game.

Brady finished 18-of-38 for 287 yards and two touchdowns. WR Julian Edelman was Brady's most reliable receiver, catching eight passes for 137 yards.

BRADY VS. HOUSTON

Tom Brady is 5-1 against Houston in the regular season and 2-0 in the postseason.

		Tom I	Brady	vs. Hous	ston	(5-1)	
			(Regu	ılar Seas	son)			
Date	H/A	Α	С	Yd	TD	1	W/L	Score
11/23/03	A	47	29	368	2	2	Ŵ	23-20 (ot)
12/17/06	Н	23	16	109	2	0	W	4Ò-Ź
01/03/10	А	26	17	186	0	1	L	27-34
12/12/12	Н	35	21	296	4	0	W	42-14
12/01/13	А	41	29	371	2	1	W	34-31
<u>12/13/15</u>	Α	30	22	226	2	0	W	27-6
Totals		202	134	1,556	12	4	5-1	

Tom Brady vs. Houston (2-0)										
(Postseason)										
Date	H/A	Α	Ċ	Yd	TD	1	W/L	<u>Score</u>		
01/13/13	Ĥ	40	25	344	З	0	Ŵ	41-28		
<u>01/14/17</u>	Н	38	18	287	2	2	W	<u>34-16</u>		
Totals	78	43	631	5	2	Ŵ	2-0			

2016 REGULAR SEASON GAME: PATRIOTS 27, HOUSTON O

September 22, 2016 ★ Gillette Stadium

	1	2	З	4	Final
Houston Texans	0	0	0	0	— 0
New England Patriots	10	0	10	7	— 27

The New England Patriots improved to 3-0 following a 27-0 shutout win over the Houston Texans in a Thursday Night Football game at Gillette Stadium.

Rookie QB Jacoby Brissett was called in for his first start when Jimmy Garoppolo was declared inactive due to an injury. He finished 11-of-19 for 103 yards and scored on a 27-yard touchdown run in the first quarter.

In addition to a great defensive effort, special team turned out to be the difference in the game. The Patriots average drive start was their own 40-yard line, while Houston's average drive start was their own 16-yard line.

The Patriots forced two fumbles on kickoffs that led to 14 points. In the first quarter, RB Brandon Bolden forced a fumble that was recovered by S Duron Harmon at the 22-yard line to set up a touchdown run by Brissett. In the third quarter, S Nate Ebner forced a fumble that was recovered by S Jordan Richards at the 21-yard line to set up a touchdown run by RB LeGarrette Blount.

P Ryan Allen had six of his seven punts downed inside the 20-yard line and helped hold Houston to no punt return yards. He landed punts at the 11, 10, 10 14, 5 and 4. His only punt that did not land inside the 20, was downed at the 20-yard line.



PATRIOTS Texan

LAST REG SEASON GAME (CONT'D)

Houston crossed midfield just two times and did not move past the 50 yard line until the fourth quarter. Their only promising drive of the first half ended when LB Jamie Collins picked off a Brock Osweiler pass at the New England 39yard line and returned it 18 yards to the Houston 43-yard line. Collins finished the game with a career-high 14 total tackles.

Blount carried the load for the Patriots, gaining 105 yards on 24 carries and scoring two touchdowns. He scored on a 1-yard touchdown after the Patriots recovered a fumble on a kickoff in the third quarter. In the fourth quarter he broke free for a 41-yard touchdown run. Blount rushed for over 100 yards for the second straight week with his performance against Houston.

The Patriots got on the board midway through the first quarter when Brissett led a 10-play, 74-yard drive that ended in a field goal. The rookie quarterback converted a third-and-2 to keep the drive alive when he completed a 27-yad pass to WR Malcolm Mitchell for a first down at the 15-yard line. On the ensuing kickoff, Bolden forced a fumble that was recovered by Harmon at the Houston 22-yard line. That helped position the Patriots for Brissett's 27-yard touchdown run for a 10-0 first quarter lead.

A methodical 13-play, 71-yard drive to start the third quarter led to a field goal for a 13-0 lead. Ebner's forced fumble and Richards' fumble recovery on the ensuing drive set up a first down at the Houston 21-yard line and helped get into position for Blount's 1-yard run for a 20-0 lead. Blount 41-yard touchdown run in the fourth quarter sealed the 27-0 victory.

CONNECTIONS

NEW ENGLAND TIES

Houston head coach Bill O'Brien was born in Dorchester, Mass., grew up in Andover, and attended St. John's Prep in Danvers. O'Brien also played linebacker and defensive end at Brown from 1990-92 and later coached at the university

Texans wide receivers coach John Perry graduated from New Hampshire and later coached at the university in addition to stints at Northeastern, Brown, Dartmouth and Merrimack College.

Houston guarterbacks coach Sean Ryan coached at Boston College from 2001-02 and also worked at Harvard for the 2006 season.

Texans TE Ryan Griffin went to Connecticut and is originally from Londonderry, NΗ

Texans T Breno Giacomini hails from Malden, Mass., and attended Malden High School.

Texans RB Jordan Todman was born in New Bedford, Mass., and attended Dartmouth High School. He went on to play at Connecticut and was unanimously selected as the 2010 Big East Conference's Offensive Player of the Year in his final season as a Husky

TEXAS TIES

Patriots WR Danny Amendola went to Texas Tech and is originally from The Woodlands, Texas

Patriots RB Rex Burkhead hails from Plano, Texas, and attended Plano High School where he was a standout dual-sport athlete, earning multiple district and state honors in both football and basketball.

* Patriots DL Malcom Brown went to Texas and is originally from Brenham, Texas.

New England OL Marcus Cannon went to Texas Christian and is originally from Odessa, Texas

Patriots OL Cameron Fleming is originally from Houston, Texas, and played his high school career at Cyprus Creek.

New England LB Elandon Roberts went to Houston is originally from Port Arthur. Texas.

Patriots DB Eric Rowe is originally from Klein, Texas, and attended Klein High School

New England OL LaAdrian Waddle went to Texas Tech and is originally from Columbus, Texas

Patriots DL Deatrich Wise, Jr. is from Carrollton, Texas, and attended Hebron High School.

Patriots wide receivers coach Chad O'Shea was born in Houston, Texas. He played at the University of Houston from 1994-95 and coached there from 1996-99.

Patriots **DL Adam Butler** is from Duncanville, Texas, and was a two-time captain on the football team at Duncanville High School.

Patriots offensive line coach Dante Scarnecchia had two different coaching stints at Southern Methodist University, first as an offensive line assistant in 1975-76 and later as the offensive line coach in 1980-81.

FORMER PATRIOTS

Houston head coach Bill O'Brien spent the 2007-11 seasons in New England. The Andover, Mass., native was the Patriots offensive assistant in 2007, wide receivers coach in 2008, quarterbacks coach from 2009-10 and offensive coordinator/ quarterbacks in 2011.

Texans assistant head coach/defense Romeo Crennel was the defensive coordinator for the Patriots from 2001-04 and coached New England's defensive line from 1993-96.

Texans defensive coordinator Mike Vrabel played for the Patriots from 2001-08. He appeared in 125 games for New England and totaled 396 tackles during his

CONNECTIONS (CONT'D)

time with the team.

Texans special teams coordinator Larry Izzo played for the Patriots from 2001-08, winning three Super Bowls with the team and being selected to the Pro Bowl twice during that time.

Texans offensive/special teams assistant Wes Welker had a six-year playing career with the Patriots from 2007-12. He was selected to the Pro Bowl or All-Pro team every year of his Patriots career and still holds the top five single-season reception totals in franchise history.

Texans running backs coach Charles London was a coaching intern with the Patriots during the summer of 2005 as a part of the NFL's Minority Internship Program.

FORMER TEXANS

Patriots director of college scouting Monti Ossenfort gained his first personnel experience in the league as an intern with the Texans in 2002 and later became a college scout for the club.

FORMER NFL TEAMMATES

Texans assistant head coach/defense Romeo Crennel coached with New England head coach Bill Belichick at the New York Giants from 1981-90 and at the New York Jets from 1997-99.

Patriots **RB Mike Gillislee** and Texans **RB Lamar Miller** were teammates at Miami from 2013-14.

Houston T Chris Clark played for the Vikings when New England defensive line * coach Brendan Daly was a defensive assistant and defensive line coach in Minnesota.

Clark also played in Denver when Patriots offensive coordinator/quarterbacks coach Josh McDaniels was the head coach of the Broncos.

Patriots TE Dwayne Allen and WR Phillip Dorsett played with Texans RB Jordan Todman at Indianapolis in 2016.

Houston CB Johnathan Joseph and Patriots FB James Develin were teammates at the Cincinnati Bengals.

Texans defensive line coach Anthony Weaver worked in Buffalo when Patriots Alan Branch and WR Chris Hogan played for the Bills וח

Weaver also coached in Cleveland when Patriots RB Dion Lewis and CB John-<mark>son Bademosi</mark> played for the Browns.

Patriots DE Cassius Marsh played with Texans CB Marcus Burley at Seattle in 2014-15.

Patriots LB Shea McClellin and Texans DE Brandon Dunn were teammates with the Bears from 2014-15.

Patriots LB David Harris was teammates with Texans T Breno Giacomini at the Jets from 2014-16 and Texans **S Marcus Gilchrist** from 2015-16.

Gilchrist was also teammates with Patriots DL Lawrence Guy at San Diego in 2013 and 2014.

FORMER COLLEGE TEAMMATES

Patriots **RB James White** played one season (2010) with Texans DE J.J. Watt at Wisconsin.

Texans CB Kareem Jackson and Patriots LB Dont'a Hightower were teammates on Alabama's 2009 National Championship team, and Patriots special teams coach Joe Judge was also a member of the Crimson Tide's support staff.

Patriots CB Stephon Gilmore was college teammates with Texans DE Jade veon Clowney and WR Bruce Ellington at South Carolina for one season in 2011. Texans secondary coach John Butler and Texans head strength and conditioning coach Craig Fitzgerald were also on staff with the Gamecocks at that time.

Patriots TE Dwayne Allen and Texans WR DeAndre Hopkins played together at Clemson University from 2010-11. In 2011, Hopkins and Allen finished in the topthree on the team in receptions, receiving yards and receiving touchdowns. Allen was also teammates with Texans <mark>S Marcus Gilchrist</mark> from 2008-10 at Clemson.

Texans **GB Tom Savage** played with Patriots **DB Devin McCourty** and **DB** Duron Harmon at Rutgers in 2009.

Patriots WR Phillip Dorsett played with Texans RB Lamar Millar at Miami in 2011 and DE Ufomba Kamalu from 2013-14.

Houston S Corey Moore played at Georgia with Patriots C David Andrews from 2011-14

Texans <mark>S Eddie Pleasant</mark> played with Patriots <mark>S Patrick Chung</mark> at Oregon. Texans <mark>defensive assistant Shane Bowen</mark> worked at Georgia Tech when Patri + ots OL Shaq Mason played for the Yellow Jackets.

Patriots DB Nate Ebner played at Ohio State when Texans defensive coordina tor Mike Vrabel was an assistant coach for the Buckeyes. Ebner was also a college teammate of Texans WR Braxton Miller at Ohio State.

Patriots DB Jonathan Jones and DB Brandon King played with Texans FB Jay Prosch at Auburn

Patriots **G Ted Karras** shared the field with multiple Texans during his time at

Illinois, including G Jeff Allen, OLB Whitney Mercilus and FB Jay Prosch.

* Patriots DL Malcom Brown was teammates with Texans RB D'Onta Foreman at Texas in 2014.

Texans defensive line coach Anthony Weaver coached Patriots RB Mike Gillislee at Florida in 2010.

Patriots defensive line coach Brendan Daily worked alongside Texans head strength and conditioning coach Craig Fitzgerald at Maryland in 2000.
 Patriots DE Cassius Marsh played with Texans G Xavier Su'a-Filo Fairbairn at UCLA from 2012-13.





PATRIOTS 36, SAINTS 20

September 17, 2017 * Mercedes-Benz Superdome

	1	2	3	4	Final
New England Patriots	20	10	З	3	- 36
New Orleans Saints	З	10	0	7	- 20

The New England Patriots rebounded in a dominate offensive manner after an opening day loss with 36-20 road win at the New Orleans Saints. A big day by QB Tom Brady and TE Rob Gronkowski helped set the pace for the win.

Brady set an NFL record with his 52nd NFL game with at least 300 yards and three touchdowns, finishing the game 30-of-39 for 447 yards and three touchdowns. It was Brady's 10th 400-yard game.

The Patriots scored on five of their first half drives to take a 30-13 halftime lead and then held the Saints to just seven points in the second half to secure the win. Overall, New England scored on seven of 10 offensive drives.

Brady completed all three touchdowns in the first quarter, leading the Patriots to scoring drives on their first three possessions and a 20-point quarter. It marked the most points and most touchdown passes in the first quarter for Brady. Brady ended the first three New England drives with a 19-yard touchdown pass to RB Rex Burkhead, a 53-yard touchdown pass to TE Rob Gronkowski and a 13-yard touchdown pass to WR Chris Hogan.

Gronkowski finished the game with six receptions for 116 yards, including a 53-yard catch and run that went for a touchdown on the Patriots second offensive series.

After New England took a 20-3 first quarter lead, New Orleans briefly rallied with back-to-back scoring drives to make it 20-13, but the Patriots responded with a touchdown drive and a field goal at the buzzer to take a 30-13 halftime lead.

RB Mike Gillislee scored on a two-yard-run on a drive that was highlighted by down field passes from Brady of 17 yards to Gronkowski, 27 yards to Hogan and 22 yards to WR Brandin Cooks for a 27-13 lead.

K Stephen Gostkowski drilled field goal of 24 yards and then 27 yards on the last drive of the third quarter and the first drive of the fourth quarter to cap the Patriots scoring.

New England finished the game with 555 of total yards on offense,



PATRIOTS SCORE ON FIRST 3 DRIVES

The Patriots scored on their first three offensive drives. The last time the Patriots scored in their first three offensive drives was in Week 17 of the 2016 season at Miami on Jan. 1, 2017.

30 FIRST HALF POINTS

The Patriots scored 30 first half points for a 30-19 lead. It is the 11th time in team history that the Patriots scored at least 30 first half points and the first time since scoring 38 first half points in a 51-23 win vs. Chicago on Oct. 26, 2014.

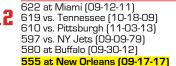
9 STRAIGHT ROAD WINS

Last season, the Patriots finished the season with a perfect 8-0 road record. The Patriots 9-0 current road streak is second to the 12 straight road games the team won from Dec. 24, 2006, through Oct. 5, 2008. The Patriots 12game road win streak is second in NFL history to the 18 road game win streak by the San Francisco 49ers (1988-90).

6TH MOST YARDS IN TEAM HISTORY

The Patriots finished with 555 offensive yards against New Orleans. It is the seventh time that the offense has reached 500 yards in total offense under Bill Belichick.

Most Offensive Yards in Team History





INCHING CLOSER TO LANDRY

Bill Belichick won his 264th overall game as a head coach and now needs seven more wins to move past Tom Landry (270) into third place all-time, behind George Halas (324) and Don Shula (347).

BRADY APPROACHES WINS RECORD

While Brady is the all-time overall NFL leader with 209 career wins as a starting quarterback, Brady is one of three NFL quarterbacks with at least 180 regular season career wins, earning his 184th win against New Orleans. He is two regular season wins from tying Brett Favre and Peyton Manning and three wins away from becoming the all-time leader.

(REGULAR SEASON ONLY) NAME RK w PCT. 1t. Brett Favre 186 112 .624 0 1t. Pevton Manning 186 79 Ο .702 З. Tom Brady 184 53 0 .776 4 John Elway 148 82 Ο 643

BRADY NEARING MARK FOR WINS OVERALL

Tom Brady has the most wins by an NFL quarterback with 209 overall career wins. His 209 wins are the fifth most among all players.

MOST WINS BY AN NFL PLAYER (INCLUDING POSTSEASON GAMES)

Player	Wins	
Adam Vinatieri	221	
George Blanda	218	
Jerry Rice	211	
Gary Anderson	210	
Tom Brady	209	
Peyton Manning	201	
Brett Favre	201	
Morten Andersen	194	
66 DIFF	ERENT TAR	GETS

Tom Brady connected with RB Rex Burkhead on a 34-yard touchdown pass in the first quarter. Brady has thrown a touchdown pass to 66 different players in the regular season, behind Vinny Testaverde who had 70.

MOST TOUCHDOWN TARGETS BY AN NFL QUARTERBACK

QUARTERBACK	TD TARGETS
Vinny Testaverde	70
Tom Brady	66
Steve DeBerg Brett Favre	62 61

RECORD FIRST QUARTER

Tom Brady had three first quarter touchdowns for the first time in his career. He has thrown two touchdowns in the first quarter in nine games.

20 1ST QUARTER POINTS

QB Tom Brady led the Patriots to 20 points in the first quarter, the most first quarter points with Brady as the starter and the most for the Patriots since scoring 21 points in the first quarter at Oakland on Dec. 14, 2008. Brady's previous best was 17 first quarter points on three different occasions, most recently on Dec. 17, 2006 vs. the New York Jets.

FIRST QUARTER YARDAGE RECORD

Brady threw a career-best 177 first quarter yards. His previous best was 151 first quarter yards vs. San Diego on Sept. 16, 2007.





TB THROWS FOR 3RD HIGHEST TOTAL

Brady finished with his 10th career 400-yard games after throwing for 447 yards. He had two 400-yard games in 2016 – He had 406 yards at Cleveland on Oct. 9 and 406 yards vs. Baltimore on Dec. 12.

MOST 400-YARD GAMES

Drew Brees	15
Peyton Manning	14
Dan Marino	13
Tom Brady	10
Ben Roethlisberger	9

MOST PASSING YARDS IN A GAME

517 at Miami (09/12/11) 466 at Buffalo (09/20/15) **447 at New Orleans (09/17/17)** 443 vs. San Francisco (12/16/12)

432 vs. San Diego (09/18/11).

BRADY THROWS FOR 300 IN 1ST HALF

Brady threw for 302 yards in the first half. It is the second time in his career that he has thrown for 300 yards in the first half and fifth time that he has thrown for 300 yards in a half overall.

Yards	Game	<u>Half</u>
367	vs. San Francisco (12-16-12)	2nd half
345	vs. Tennessee (10-18-09)	1st half
323	vs. Cleveland (12-08-13)	2nd half
306	at Miami (09-12-11)	2nd half
302	at New Orleans (09-17-17)	1st half

THIRD IN 300 YARD GAMES

Brady had his 77th career 300-yard game, behind Drew Brees (107) and Peyton Manning (93). In 2016, Brady had five 300 yard games.

BRADY SETS NEW NFL RECORD

Brady had his 52nd NFL game with at least three touchdown passes and no interceptions, the most such games in NFL history. He was tied at 51 with Peyton Manning.

GRONKOWSKI TIES KELLEN WINSLOW

TE Rob Gronkowski finished with six receptions for 116 yards for his 24th regular season 100-yard game. He is now tied with Kellen Winslow with 24 100-yard games, behind only Tony Gonzalez with 31 100-yard games among NFL tight end.

MOST 100-YARD GAMES BY A TIGHT END IN NFL HISTORY

<u>Player</u>	100-Yard Games	
Tony Gonzalez	31	
Rob Gronkowski	24	
Kellen Winslow	24	
Jackie Smith	22	
Antonio Gates	21	
Jason Witten	21	
Shannon Sharpe	19	
MOST 100-Y	ARD RECEIVING GAI	MES IN PATRIOTS HISTORY
Stanley Morgan	38	
Wes Welker	28	
Rob Gronkowski	24	
Randy Moss	18	
MOST 10	O-YARD GAMES BY	A PATRIOTS TIGHT END
Player	100-Yard Games	
Rob Gronkowski	24	
Ben Coates	9	

SPECIAL CONNECTION

TE Rob Gronkowski scored his first touchdown of the season on a 53-yard pass from QB Tom Brady in the first quarter. It is the 68th time that Brady and Gronkowski have connected on a touchdown pass. It is the second-most touchdown connections between a quarterback and a tight end in NFL history and the two moved out of a sixth-place tie with Peyton Manning and Reggie Wayne.

THE MOST TD CONNECTIONS BETWEEN A QB AND A TE IN NFL HISTORY

Quarterback	Tight End	Team	TD Connections
Philip Rivers	Antonio Gates	San Diego	85
Tom Brady	Rob Gronkowski	New England	68
Drew Brees	Jimmy Graham	New Orleans	51
Drew Bledsoe	Ben Coates	New England	45
Peyton Mannir	ng Dallas Clark	Indianapolis	44
Sonny Jurgens	sen Jerry Smith	Washington	43
Dan Fouts	Kellen Winslow	San Diego	41
John Elway	Shannon Sharpe	Denver	41
Ben Roethlisberg	ger Heath Miller	Pittsburgh	41

GRONK GOES LONG

The 53-yard touchdown pass from Brady is Gronkowski's fourth 50-yard touchdown pass. He caught a career-log 76-yard touchdown at the New York Giants on Nov. 15, 2015, a 53-yard touchdown at Buffalo on Oct. 30, 2016, a 52-yard touchdown vs. Kansas City on Nov. 21, 2011.

WHITE FINISHES STRONG

RB James White finished with 85 receiving yards, the second most of his career. He had 115 yards vs. Philadelphia on Dec. 6, 2015.

BURKHEAD EMERGES

RB Rex Burkhead was on the receiving end of a 34-yard touchdown pass from QB Tom Brady in the first quarter. It is his second NFL touchdown receptions. He caught a five-yard touchdown while with Cincinnati on Dec. 13, 2015 vs. Pittsburgh. He also set career highs in receptions with 41 receiving yards. His previous best was 36 receiving yards at New Orleans on Nov. 16, 2014.

DORSETT HAS FIRST PATS CATCH

WR Phillip Dorsett had his first reception as a member of the Patriots on a 23-yard reception in the first quarter to give the Patriots a first down at the 16-yard line.

HOLLISTER REELS IN FIRST CAREER RECEPTION

Rookie TE Jacob Hollister had his first career reception on a five-yard reception from Tom Brady in the third quarter.

WISE SACKS AGAIN

Rookie DL Deatrich Wise, Jr. had a third quarter sack and now has had a sack in his first two NFL games. He is the first Patriots rookie to record a sack in each of his first two games since Chandler Jones in 2012.

GILLISLEE SCORES AGAIN

RB Mike Gilislee scored on a two-yard run in the second quarter. He scored three rushing touchdowns in the season-opener and is now the first Patriots player to score four touchdowns in his first two games with the team.

LINEUP NOTES

TWO ROOKIES IN THE STARTING LINEUP

Two rookie free agents were in the starting lineup with <mark>DL Adam Butler</mark> and TE Jacob Hollister.

ROOKIE LB HARVEY LANGI AND TE JACOB HOLLISTER MAKE NFL DEBUT; HOLLISTER WAS IN THE STARTING LINEUP

After being inactive in the season-opener, rookie <mark>LB Harvey Langi</mark> and <mark>TE Jacob Hollister</mark> played in their first NFL game. Hollister was in the starting lineup in a three-tight end set.



PATRIOTS

*The Patriots are tied with Dallas and San Francisco with five Super Bowl wins and need one more Super Bowl win to tie the Pittsburgh Steelers (6) for the most Super Bowl wins in NFL history.

 $^{\ast}\mbox{The Patriots have played in the most Super Bowls in NFL history with nine.}$

*The Patriots set an NFL record with eight straight division titles [2009-16] and look to add to that number in 2017.

*The Patriots set an NFL record by reaching six straight conference title games (2011-16) and look to add to that total in 2017.

*The Patriots are tied with the Dallas Cowboys (1991-96 – 12 wins) for the most consecutive seasons with at least one playoff win (2011-16 – 11 wins) with six straight and look to set the NFL record with a playoff win in 2017.

*The Patriots have had a winning record for 16 straight seasons (2001-16), tied with San Francisco and Dallas for the most consecutive winning seasons since the 1970 merger and need to have a winning record in 2017 to have the most consecutive winning seasons since the 1970 merger.

*The Patriots have made the playoffs for eight straight seasons (2009-16), tied with Green Bay (2009-16), Pittsburgh (1972-79), Los Angeles Rams (1973-80), Dallas (1966-73) and San Francisco (1983-90), and if they make the playoffs in 2017 they will tie Dallas (1975-83) and Indianapolis (2002-10) for the most in NFL history.

PATRIOTS 2017 CAPTAINS

The Patriots 2017 team captains were elected by their teammates.

OFFENSE

★ C David Andrews , QB Tom Brady and TE Rob Gronkowski,

DEFENSE

14

★ DB Duron Harmon, LB Dont'a Hightower and DB Devin McCourty,

SPECIAL TEAMS

★ Matthew Slater

Brady was chosen as a captain for the 16th straight season. McCourty and Slater are captains for the seventh time. Gronkowski and Hightower were named captains for the second time, while Andrews and Harmon were elected captains for the first time.

BILL BELICHICK

*Belichick has an NFL-best five Super Bowl championships as a head coach. If he wins one more championship he will join George Halas and Curly Lambeau as the only NFL coaches with six championships since the league began postseason play in 1933.

*Belichick is tied with Tom Landry and Don Shula for the most postseason games as a head coach with 36 and needs to coach in one more postseason game to set the NFL record.

*Belichick set a postseason mark by leading his team to advancement in the playoffs for six straight seasons (2011-16) and looks to add to that mark in 2017.

*Belichick is in fourth place with 264 career victories overall and needs seven victories to move past Tom Landry (270) into third place all-time, behind Don Shula (347) and George Halas (324).

*Belichick will look to win back-to-back championships for a second time in his career (2003-04) – a feat so rare it's been achieved by only two other coaches in history. Chuck Noll did it with the Pittsburgh Steelers in the 1970s (1974-75, 1978-79), and Vince Lombardi did it with the Green Bay Packers in the 1960s (1961-62, 1966-67).

Belichick (16 straight winning seasons) has the second-most consecutive winning seasons all time, trailing only Tom Landry with 20.

TOM BRADY

*If Brady reaches 30 or more touchdowns passes in 2017, he will become just the fourth player in NFL history with 30 or more touchdown passes in seven seasons, joining Brett Favre (9), Peyton Manning (9) and Drew Brees (9).

*Brady is tied with Peyton Manning, Drew Brees and Aaron Rodgers with four seasons with 35 or more touchdowns and needs to reach 35 touchdowns in 2017 for his fifth season with 35 or more touchdowns, for the most in NFL history.

*Brady has passed for 4,000 yards eight times in his career and if he reaches 4,000 yards in 2017, he will be the third player to reach nine seasons with 4,000 yards, joining Peyton Manning (14) and Drew Brees (11).

*Brady led the NFL with 36 touchdowns passes in 2015, his fourth time leading the NFL in passing touchdowns. He tied Drew Brees, Len Dawson, Brett Favre, Peyton Manning, Johnny Unitas and Steve Young for most seasons leading the NFL in touchdown passes.

*Brady has 184 regular season wins and needs three more wins to move past Peyton Manning (186) and Brett Favre (186) for the most regular season wins in NFL history by an NFL starting quarterback.

* Brady has led the Patriots to eleven 12-win seasons, tied with Peyton Manning for the most 12-win seasons in NFL history and needs to lead the Patriots to a 12-win season in 2017 to set the NFL record.

*Tom Brady is tied with Peyton Manning with 27 Player of the Week awards and needs one more to set the NFL record for the most Player of the Week honors.

*Brady is tied with Joe Montana with nine games in the postseason with three or more touchdown passes and needs one more to set the NFL record.

* Brady moved past Peyton Manning in the win at New Orleans (9/17) and now has an NFL record of 52 career games with three touchdown passes and no interceptions.

*The 2017 season is Brady's 18th season with the Patriots, the most seasons with one team by any NFI quarterback. He had been tied with John Brodie (San Francisco) and Dan Marino (Miami) with 17 seasons.

*Brady has started 237 regular season games at quarterback. With four more starts in 2017 he will move into third all-time for most regular-season starts by a quarterback behind only Brett Favre (298) and Peyton Manning (265). He needs three starts to pass Fran Tarketon (239) and four to pass Dan Marino (240).

*Brady has played in 239 NFL regular season games, which is seventh all-time among NFL quarterbacks. If he plays in all 16 games in 2017 he will move into fifth place all-time with 253 games played among NFL quarterbacks, behind George Blanda (340), Brett Favre (302), Peyton Manning (266) and Earl Morrall (255).

*Brady (12) needs one more Pro Bowl berth to join Tony Gonzalez (14), Peyton Manning (14), Bruce Matthews (14), Ray Lewis (13), Jerry Rice (13) and Reggie White (13) as the only NFL players with at least 13 Pro Bowl berths.



STEPHEN GOSTKOWSKI

* If Stephen Gostkowski leads the league in scoring in 2017, he will set the NFL mark for most seasons leading the league in scoring with six, moving past Don Hutson (5) and Gino Cappelletti (5). Gostkowski has led the NFL in scoring in 2008, 2012-15.

*In 2015, Gostkowski became the first NFL player with four seasons of 150 or more points and can add to that in 2017.

*Gostkowski [4] needs one more 30-field goal season to tie David Akers [5] and John Carney [5] for the most in NFL history with five seasons of 30 or more field goals.

*Gostkowski has led the NFL in field goals three times (2008, 2013 and 2014) and if he leads the NFL in field goals in 2017, he will join Lou Groza (5), Jack Manders (4), Ward Cuff (4) and Mark Moseley (4) as the only NFL players to lead the NFL in field goals in at least four seasons.

*Gostkowski (1,478) is 23rd in NFL history in total points scored and needs 30 points to reach the top 20.

*Gostkowski (160) is third all-time in postseason points, behind Adam Vinatieri (234) and David Akers (175) and will look to add to those numbers in 2017.

MATTHEW SLATER

*Matthew Slater has earned six Pro Bowls (2011-16) as a special teams player and needs one more special teams Pro Bowl invitations to match Steve Tasker (1987, 1990-95) for the most special teams Pro Bowl honors in NFL history.

ROB GRONKOWSKI

*Gronkowski (3) needs one more 1,000-yard season to join Tony Gonzalez and Jason Witten for the most 1,000-yard seasons by an NFL tight end with four.

*Gronkowski has an NFL-leading five seasons with 10 or more touchdowns by a tight end and can add to his record in 2017.

*Gronkowski has twenty-four 100 yard games, tied with Kellen Winslow for second place in NFL history among tight ends behind Tony Gonzalez (31). His twenty-four 100 yard games are third in Patriots history, behind the 38 by Stanley Morgan and the 28 by Wes Welker.

*Gronkowski and Tom Brady have connected on 68 touchdown passes, second among all quarterback and tight end combinations to the 85 by Philip Rivers and Antonio Gates. The Brady to Gronkowksi connection is sixth all-time.

*Gronkowski has 6,244 receiving yards, 14th all-time among NFL tight ends and needs 326 yards to move into the top 10 among all tight ends in NFL history.

*Gronkowski has 6,244 receiving yards and is fourth in Patriots history and needs 123 yards to move past Troy Brown (6,366) into third all-time.

*Gronkowski (69) is third all-time among NFL tight ends with 69 receiving touchdowns, behind the 112 by Antonio Gates and the 111 by Tony Gonzalez.

*Gronkowski enters the 2017 season first among all NFL tight ends with nine postseason touchdowns. Dave Casper and Vernon Davis are second with seven.

*Gronkowski is tied with Dallas Clark with three postseason 100-yard games and needs one more to tie Vernon Davis and Keith Jackson for the most 100-yard games by a tight end in postseason history with four.

*Gronkowski (3) needs one more 100-yard game in the postseason to tie Deion Branch and Julian Edelman for the most in New England postseason history with four.

*Gronkowski enters the 2017 season fourth all-time among NFL tight ends with 754 postseason receiving yards, behind Dallas Clark (847), Keith Jackson (834) and Shannon Sharpe (814).

*Gronkowski enters the 2017 season fifth all-time among NFL tight ends with 52 postseason receptions, behind Dallas Clark (64), Jay Novacek (62), Shannon Sharpe (62) and Brent Jones (60).

INDIVIDUAL S. TEAM NOTES





Since Robert Kraft purchased the team in 1994, the Patriots have experienced one of the most dramatic turnarounds in the history of sports. Now in his 24th season of ownership, Kraft has transformed one of the league's least successful clubs into what observers view as a model NFL franchise. In the five seasons immediately preceding his purchase (1989-93), the Patriots were a moribund team, winning just 19 of 80 games (238 pct.) and logaring the weat preceding the NE logging the worst record in the NFL over that span. When he bought the franchise on Jan. 21, 1994, Kraft announced his intention to bring a championship to New England,



News

OBERT

2

a championship to New England, a tall order considering the team's previous success rate. But under Kraft's leadership, the Patriots have won more division titles (16), con-ference crowns (8) and Super Bowl championships (5) than any other NFL team. Super Bowl LI was the eighth Super Bowl appearance since Kraft purchased the team, a period during which no other team has earned more than four berths. In Kraft's 23 seasons, the Patriots have qualified for the playoffs 18 times, more than doubling the franchise's accomplishments during its first 34 seasons. In 2016, Kraft earned his 20th winning season in 23 years of owning the franchise.

	Pre-Kraft <u>1960-93</u>	Pre-Kraft <u>1989-93</u>	Kraft Era <u>1994-16</u>
Overall Record	225-276-9	19-61	284-127
Winning Pct.	.450	.238	.691
Super Bowl Titles	0	0	5
Conference Titles	1	0	8
Division Titles	3	0	16
Playoff Seasons	6	0	18
Playoff Record	4-6	-	28-13
Home Playoff Games	1	0	23
Home Playoff Record	0-1	-	20-3

A CHAMPIONSHIP TRADITION

MULTIPLE LEAGUE CHAMPIONSHIPS SINCE 2001

TEAM	LEAGUE	TITLES
New England Patriots	NFL	<mark>5</mark>
Los Angeles Lakers	NBA	
San Antonio Spurs	NBA	
Boston Red Sox	MLB	
	G PERCENTAGE IN MA	
SPORTS	5 SINCE 1994 (Regula	ir Season)
TEAM	LEAGUE	PCT
San Antonio Spurs	NBA	

Jan Antonio Jpurs	INDA	
New England Patriots	NFL	
Detroit Red Wings	NHL	
Pittsburah Steelers	NFL	

254 GAME SELLOUT STREAK

In the early 1990's, the Patriots seemed destined for relocation until Robert Kraft's purchase of the team rejuvenated local interest. In 1991, the season ticket bare was just 17,635, barely enough to support the club. Now, the season tickets are capped and more than 50,000 fans are on a season ticket waiting list. The Patriots have sold out 254 consecutive home games, including playoff and preseason games (dating back to the 1994 season opener).

SINCE ROBERT KRAFT PURCHASED **THE TEAM IN 1994**

IOTAL VICTORIES SINCE 1994 (Regular Season)	
New England Patriots	<mark>256</mark>
Green Bay Packers	237
Pittsburgh Steelers	234
Denver Broncos	
Indianapolis Colts	
TOTAL VICTORIES SINCE 1994 (Incl. Postseason)	
New England Patriots	
Green Bay Packers	
Green Bay Packers Pittsburgh Steelers	
Green Bay Packers Pittsburgh Steelers	
Green Bay Packers. Pittsburgh Steelers. Denver Broncos Indianapolis Colts.	
Green Bay Packers. Pittsburgh Steelers. Denver Broncos Indianapolis Colts.	
Green Bay Packers Pittsburgh Steelers Denver Broncos	

MOST HOME VICTORIES SINCE 1994 (Incl. Postseason)

Notes

	<mark>161</mark>
-	· · · · · · · · · · · · · · · · · · ·

WINNING PERCENTAGE SINCE 1994 (Incl. Postseason)

LEAD Dec Lead Lead Lead Green Bay Packers 257 148 1 .634 Pittsburgh Steelers 254 148 1 .632 Derver Broncos 244 153 0 .611 Indianapolis Colts 235 164 0 .589 Baltimore Ravens 198 162 1 .550 SUPER BOWL CHAMPIONSHIPS SINCE 1994 New England Patriots. 5	TEAM	W SE SINC		T T	Postseasonj	PCT.
Green Bay Packers 257 148 1 .634 Pittsburgh Steelers 254 148 1 .632 Derver Broncos 240 153 0 .611 Indianapolis Colts 235 164 0 .589 Baltimore Ravens 198 162 1 .550 SUPER BOWL CHAMPIONSHIPS SINCE 1994 New England Patriots. 5 Derver Broncos .3 .3 Baltimore Ravens .2 Creen Bay Packers .2 .2 .2 .2 Pittsburgh Steelers .2 .2 .2 .4 Derver Broncos .4 .4 .2 .2 NW England Patriots .8 .3 .3 .3 DIVISION CHAMPIONSHIPS SINCE 1994 New England Patriots .6 Green Bay Packers .12 .1 .3 DIVISION CHAMPIONSHIPS SINCE 1994 New England Patriots .18 .6 Green Bay Packers .20 .20 Green Bay Packers .20 .20 Green Bay Packers .20 Green Bay Packers .20 Green Bay Packers .20 <td< td=""><td></td><td></td><td></td><td></td><td></td><td></td></td<>						
Pitzsburg'n Steelers 254 148 1 .632 Derver Broncos 240 153 0 .611 Indianapolis Colts 235 164 0 .539 Baltimore Ravens 198 162 1 .550 SUPER BOWL CHAMPIONSHIPS SINCE 1994 New England Patriots. 5 Derver Broncos 3 Baltimore Ravens 2 Other England Patriots. 8 Pitzsburg'n Steelers 2 NY, Giants 3 Seattle Scalawks 3 Seattle Scalawks 3 Seattle Scalawks 10 PLAYOFF VICTORIES SINCE 1994 New England Patriots. 10 PLAYOFF VICTORIES SINCE 1994 New England Patriots. 10 PLAYOFF VICTORIES SINCE 1994 New England Patriots. 10 PLAYOFF CAMES PLAYED SINCE 1994 New England Patriots. 10 PLAYOFF GAMES PLAYED SINCE 1994 New England Patriots. 12 Indianapolis Colts 14 Seattle Scalawks 13 San Francisco 49ers 12 Derver Broncos 14 Indianapolis Colts 12 Derver Broncos						
Derver Broncos 240 153 0 .611 Indianapolis Colts 235 164 0 .559 Baltimore Ravens 198 182 1 .550 SUPER BOWL CHAMPIONSHIPS SINCE 1994 New England Patriots 5 Derver Broncos 3 Baltimore Ravens 2 Green Bay Packers 2 PIK Giants 8 Derver Broncos 4 Derver Broncos 16 Derver Broncos 10 DIVISION CHAMPIONSHIPS SINCE 1994 10 New England Patriots 10 PLAYOFF VICTORIES SINCE 1994 10 Mew England Patriots 10 PLAYOFF VICTORIES SINCE 1994 14 Indianapolis Colts 14 Indianapolis Colts 14 Seattle Seahawks 13 San Francisco 49ers 12 PLAYOFF GAMES PLAYED SINCE 1994 New England Patriots 14 Indianap	-			-		
Baltimore Ravens 198 162 1 .550 SUPER BOWL CHAMPIONSHIPS SINCE 1994 New England Patriots. 5 Derver Broncos 3 Baltimore Ravens. 2 Green Bay Packers 2 NY. Giants 2 CONFERENCE CHAMPIONSHIPS SINCE 1994 New England Patriots. 8 Pittsburgh Steelers 3 Seattle Seahawks 3 SINCE 1994 New England Patriots. 16 Green Bay Packers 12 Pittsburgh Steelers 12 Indianapolis Colts 10 PLAYOFF VICTORIES SINCE 1994 14 New England Patriots. 28 Pittsburgh Steelers 20 Baltimore Ravens 15 Derver Broncos 14 Seattle Seahawks 13 San Francisco 49ers 12 PLAYOFF GAMES PLAYED SINCE 1994 14 Indianapolis Colts 14 Seattle Seahawks 13 San Francisco 49ers 21 PLAYOFF SEASONS SINCE 1994 New England Patriots. 14 Seattle Seahawks 14 Seattle Seahawks 14 Seattle Seahawks<	5			_		
Baltimore Ravens 198 162 1 .550 SUPER BOWL CHAMPIONSHIPS SINCE 1994 New England Patriots. 5 Derver Broncos 3 Baltimore Ravens. 2 Green Bay Packers 2 NY. Giants 2 CONFERENCE CHAMPIONSHIPS SINCE 1994 New England Patriots. 8 Pittsburgh Steelers 3 Seattle Seahawks 3 SINCE 1994 New England Patriots. 16 Green Bay Packers 12 Pittsburgh Steelers 12 Indianapolis Colts 10 PLAYOFF VICTORIES SINCE 1994 14 New England Patriots. 28 Pittsburgh Steelers 20 Baltimore Ravens 15 Derver Broncos 14 Seattle Seahawks 13 San Francisco 49ers 12 PLAYOFF GAMES PLAYED SINCE 1994 14 Indianapolis Colts 14 Seattle Seahawks 13 San Francisco 49ers 21 PLAYOFF SEASONS SINCE 1994 New England Patriots. 14 Seattle Seahawks 14 Seattle Seahawks 14 Seattle Seahawks<						
New England Patriots.5Deriver Broncos3Baltimore Ravens2Green Bay Packers2NY. Giants3CONFERENCE CHAMPIONSHIPS SINCE 1994New England Patriots.8Pittsburgh Steelers4Deriver Broncos4Green Bay Packers3Seattle Seahawks3South Championships Since 1994New England Patriots.16Green Bay Packers12Indianapolis Colts10PLYOFF VICTORIES SINCE 1994New England Patriots.26Pittsburgh Steelers20Baltimore Ravens15Deriver Broncos14Indianapolis Colts10PLYOFF VICTORIES SINCE 1994New England Patriots.26Pittsburgh Steelers20Baltimore Ravens15Deriver Broncos14Indianapolis Colts16Green Bay Packers20Baltimore Ravens21Deriver Broncos23Baltimore Ravens23Baltimore Ravens23Baltimore Ravens23Baltimore Ravens23Baltimore Ravens23Baltimore Ravens23Baltimore Ravens24Philadelphia Eagles23Baltimore Ravens23Baltimore Ravens24Philadelphia Eagles25Baltimore Ravens25Baltimore Ravens26Deriver Broncos23Baltimore	•					
New England Patriots.5Deriver Broncos3Baltimore Ravens2Green Bay Packers2NY. Giants3CONFERENCE CHAMPIONSHIPS SINCE 1994New England Patriots.8Pittsburgh Steelers4Deriver Broncos4Green Bay Packers3Seattle Seahawks3South Championships Since 1994New England Patriots.16Green Bay Packers12Indianapolis Colts10PLYOFF VICTORIES SINCE 1994New England Patriots.26Pittsburgh Steelers20Baltimore Ravens15Deriver Broncos14Indianapolis Colts10PLYOFF VICTORIES SINCE 1994New England Patriots.26Pittsburgh Steelers20Baltimore Ravens15Deriver Broncos14Indianapolis Colts16Green Bay Packers20Baltimore Ravens21Deriver Broncos23Baltimore Ravens23Baltimore Ravens23Baltimore Ravens23Baltimore Ravens23Baltimore Ravens23Baltimore Ravens23Baltimore Ravens24Philadelphia Eagles23Baltimore Ravens23Baltimore Ravens24Philadelphia Eagles25Baltimore Ravens25Baltimore Ravens26Deriver Broncos23Baltimore	SUPER BOWL CH	IAMPIO	NSHIPS	SINC	CE 1994	
<table-of-contents></table-of-contents>						
<table-of-contents></table-of-contents>						
<table-of-contents></table-of-contents>	Green Bay Packers				2	
<table-of-contents></table-of-contents>	,					
New England Patriots.8Pittsburgh Steelers4Derver Broncos4Green Bay Packers.3Seattle Seahawks3DIVISION CHAMPIONSHIPS SINCE 19941New England Patriots.16Green Bay Packers.12Indianapolis Colts10PLAYOFF VICTORIES SINCE 19941New England Patriots.28Pittsburgh Steelers20Baltimore Ravens15Denver Broncos14Indianapolis Colts13San Francisco 49ers12San Francisco 49ers33Indianapolis Colts14Indianapolis Colts14San Francisco 49ers36Denver Broncos14Indianapolis Colts14Indianapolis Colts14San Francisco 49ers36Pittsburgh Steelers33Indianapolis Colts29Seattle Seahawks24Philadelphia Eagles23Baltimore Ravens23Baltimore Ravens23Baltimore Bay Packers16Pittsburgh Steelers15Denver Broncos21Denver Broncos16Pittsburgh Steelers15Indianapolis Colts16Pittsburgh Steelers15Denver Broncos12Denver Broncos12Denver Broncos12Denver Broncos12Denver Broncos12Denver Broncos12Denver Broncos <t< td=""><td>5</td><td></td><td></td><td></td><td></td><td></td></t<>	5					
Pittsburgh Steelers 4 Derver Broncos 4 Green Bay Packers 3 Seattle Seahawks 3 DIVISION CHAMPIONSHIPS SINCE 1994 1 Mew England Patriots 16 Green Bay Packers 12 Indianapolis Colts 10 PLAYOFF VICTORIES SINCE 1994 1 Mew England Patriots 29 Pittsburgh Steelers 20 Baltimore Ravens 15 Denver Broncos 14 Indianapolis Colts 14 Indianapolis Colts 14 San Francisco 49ers 15 Denver Broncos 14 Indianapolis Colts 14 San Francisco 49ers 33 Indianapolis Colts 14 Green Bay Packers 36 Baltimore Ravens 23 Baltimore Ravens 23 Baltimore Ravens 24 Philadelphia Eagles 23 Baltimore Ravens 23 Baltimore Ravens 23 Baltimore Ravens 24 Philadelphia Eagles	CONFERENCE CH	IAMPIO	NSHIPS	SINC	CE 1994	
Pittsburgh Steelers 4 Derver Broncos 4 Green Bay Packers 3 Seattle Seahawks 3 DIVISION CHAMPIONSHIPS SINCE 1994 1 Mew England Patriots 16 Green Bay Packers 12 Indianapolis Colts 10 PLAYOFF VICTORIES SINCE 1994 1 Mew England Patriots 29 Pittsburgh Steelers 20 Baltimore Ravens 15 Denver Broncos 14 Indianapolis Colts 14 Indianapolis Colts 14 San Francisco 49ers 15 Denver Broncos 14 Indianapolis Colts 14 San Francisco 49ers 33 Indianapolis Colts 14 Green Bay Packers 36 Baltimore Ravens 23 Baltimore Ravens 23 Baltimore Ravens 24 Philadelphia Eagles 23 Baltimore Ravens 23 Baltimore Ravens 23 Baltimore Ravens 24 Philadelphia Eagles	New England Patriots				<mark>8</mark>	
Green Bay Packers 3 N.Y. Giants 3 Seattle Seahawks 3 DIVISION CHAMPIONSHIPS SINCE 1994 1 New England Patriots 12 Pittsburgh Steelers 12 Indianapolis Colts 10 PLAYOFF VICTORIES SINCE 1994 1 Mew England Patriots 8 Pittsburgh Steelers 20 Green Bay Packers 20 Baltimore Ravens 15 Denver Broncos 14 Indianapolis Colts 14 Indianapolis Colts 13 San Francisco 49ers 12 PLAYOFF GAMES PLAYED SINCE 1994 1 Mew England Patriots 14 Indianapolis Colts 13 San Francisco 49ers 13 San Francisco 49ers 13 Baltimore Ravens 13 Baltimore Ravens 13 Baltimore Ravens 14 Denver Broncos 12 Denver Broncos 13 Baltimore Ravens 14 Green Bay Packers 16 Philadelphia Eagles						
N.Y. Gians 3 Seattle Seahawks 3 DIVISION CHAMPIONSHIPS SINCE 1994 16 New England Patriots 16 Green Bay Packers 12 Indianapolis Colts 10 PLAYOFF VICTORIES SINCE 1994 10 New England Patriots 28 Pittsburgh Steelers 20 Green Bay Packers 20 Batimore Ravens 15 Denver Broncos 14 Indianapolis Colts 14 Seattle Seahawks 13 San Francisco 49ers 13 San Francisco 49ers 14 Green Bay Packers 36 Pittsburgh Steelers 33 Indianapolis Colts 19 Seattle Seahawks 24 Philadelphia Eagles 23 Batimore Ravens 23 San Francisco 49ers 13 Batimore Ravens 23 Denver Broncos 23 San Francisco 49ers 13 Batimore Ravens 13 Denver Broncos 12 Denver Broncos 12 </td <td>Denver Broncos</td> <td></td> <td></td> <td></td> <td>4</td> <td></td>	Denver Broncos				4	
Seattle Seahawks 3 DIVISION CHAMPIONSHIPS SINCE 1994 New England Patriots. 16 Green Bay Packers. 12 Indianapolis Colts 10 PLAYOFF VICTORIES SINCE 1994 10 Mew England Patriots. 28 Pittsburgh Steelers 20 Green Bay Packers. 20 Baltimore Ravens 15 Denver Broncos 14 Indianapolis Colts 14 Indianapolis Colts 14 Indianapolis Colts 14 Seattle Seahawks 13 San Francisco 49ers 16 Green Bay Packers 16 Pittsburgh Steelers 13 Indianapolis Colts 14 Green Bay Packers 16 Pittsburgh Steelers 13 Indianapolis Colts 14 Seattle Seahawks 14 Denver Broncos 13 Baltimore Ravens 13 Baltimore Ravens 13 Baltimore Ravens 16 Priladelphia Eagles 16 Priladelphia Eagles <td< td=""><td>Green Bay Packers</td><td></td><td></td><td></td><td></td><td></td></td<>	Green Bay Packers					
DIVISION CHAMPIONSHIPS SINCE 1994 New England Patriots. 12 Pittsburgh Steelers 12 Indianapolis Colts 10 DAYOFF VICTORIES SINCE 1994 10 New England Patriots. 28 Pittsburgh Steelers 20 Green Bay Packers 20 Baltimore Ravens 15 Denver Broncos 14 Indianapolis Colts 13 San Francisco 49ers 12 Pittsburgh Steelers 33 San Francisco 49ers 13 San Francisco 49ers 14 Green Bay Packers 36 Pittsburgh Steelers 33 Indianapolis Colts 14 Green Bay Packers 26 Penver Broncos 23 Baltimore Ravens 23 Denver Broncos 23 San Francisco 49ers 16 Philadelphia Eagles 23 Baltimore Ravens 23 Denver Broncos 16 Indianapolis Colts 16 Indianapolis Colts 16 Indianapolis Colts <	N.Y. Giants				З	
New England Patriots. 16 Green Bay Packers. 12 Pittsburgh Steelers 10 PLAYOFF VICTORIES SINCE 1994 10 New England Patriots. 28 Pittsburgh Steelers 20 Green Bay Packers. 20 Green Bay Packers. 20 Baltimore Ravens. 15 Denver Broncos 14 Indianapolis Colts 14 Seattle Seahawks 13 San Francisco 49ers 12 PLYOFF GAMES PLAYED SINCE 1994 14 Green Bay Packers. 36 Indianapolis Colts 29 Seattle Seahawks 24 Philadelphia Eagles 23 Baltimore Ravens 16 Green Bay Packers 18 Indianapolis Colts 16 Pittsburgh Steelers </td <td>Seattle Seahawks</td> <td></td> <td></td> <td></td> <td></td> <td></td>	Seattle Seahawks					
New England Patriots. 16 Green Bay Packers. 12 Pittsburgh Steelers 10 PLAYOFF VICTORIES SINCE 1994 10 New England Patriots. 28 Pittsburgh Steelers 20 Green Bay Packers. 20 Green Bay Packers. 20 Baltimore Ravens. 15 Denver Broncos 14 Indianapolis Colts 14 Seattle Seahawks 13 San Francisco 49ers 12 PLYOFF GAMES PLAYED SINCE 1994 14 Green Bay Packers. 36 Indianapolis Colts 29 Seattle Seahawks 24 Philadelphia Eagles 23 Baltimore Ravens 16 Green Bay Packers 18 Indianapolis Colts 16 Pittsburgh Steelers </td <td>DIVISION CHAI</td> <td>MPIONS</td> <td>HIPS S</td> <td>INCE</td> <td>1994</td> <td></td>	DIVISION CHAI	MPIONS	HIPS S	INCE	1994	
Green Bay Packers 12 Pittsburgh Steelers 12 Indianapolis Colts 10 PLAYOFF VICTORIES SINCE 1994 10 New England Patriots 28 Pittsburgh Steelers 20 Green Bay Packers 20 Green Bay Packers 20 Baltimore Ravens 15 Denver Broncos 14 Indianapolis Colts 14 San Francisco 49ers 12 PLAYOFF GAMES PLAYED SINCE 1994 14 Green Bay Packers 33 San Francisco 49ers 33 Indianapolis Colts 29 Seattle Seahawks 24 Philadelphia Eagles 23 Baltimore Ravens 23 Baltimore Ravens 23 Baltimore Ravens 23 Denver Broncos 23 San Francisco 49ers 16 Green Bay Packers 18 Indianapolis Colts 19 Denver Broncos 12 Denver Broncos 15 Philadelphia Eagles 12 Denver Broncos						
Pittsburgh Steelers 12 Indianapolis Colts 10 PLAYOFF VICTORIES SINCE 1994 New England Patriots. 28 Pittsburgh Steelers 20 Green Bay Packers. 20 Baltimore Ravens 15 Denver Broncos 14 Indianapolis Colts 14 Seattle Seahawks 13 San Francisco 49ers 12 PLAYOFF GAMES PLAYED SINCE 1994 New England Patriots. Mew England Patriots. 41 Green Bay Packers. 36 Pittsburgh Steelers 33 Indianapolis Colts 29 Seattle Seahawks 24 Philadelphia Eagles 23 Baltimore Ravens 23 Denver Broncos 23 Denver Broncos 23 San Francisco 49ers 16 Green Bay Packers 18 Indianapolis Colts 16 Philadelphia Eagles 12 Denver Broncos 12 Denver Broncos 12 Denver Broncos 12 Denver Broncos						
Indianapolis Colts 10 PLAYOFF VICTORIES SINCE 1994 New England Patriots. 28 Pittsburgh Steelers 20 Green Bay Packers. 20 Baltimore Ravens 15 Denver Broncos 14 Indianapolis Colts 14 San Francisco 49ers 12 PLAYOFF GAMES PLAYED SINCE 1994 New England Patriots. Mew England Patriots. 41 Green Bay Packers. 36 Pittsburgh Steelers 33 Indianapolis Colts 29 Seattle Seahawks 24 Philadelphia Eagles 23 Baltimore Ravens 23 Baltimore Ravens 23 Denver Broncos 23 San Francisco 49ers 21 PLYOFF SEASONS SINCE 1934 10 Mainapolis Colts 16 Pittsburgh Steelers 15 San Francisco 49ers 15 Denver Broncos 12 Denver Broncos 12 Denver Broncos 12 Denver Broncos 12 PLAYOFF VININICS						
PLAYOFF VICTORIES SINCE 1994 New England Patriots. 29 Pittsburgh Steelers 20 Green Bay Packers. 20 Baltimore Ravens 15 Denver Broncos 14 Indianapolis Colts 14 Indianapolis Colts 14 San Francisco 49ers 13 San Francisco 49ers 16 Pittsburgh Steelers 33 Indianapolis Colts 29 Seattle Seahawks 24 Philadelphia Eagles 23 Baltimore Ravens 24 Philadelphia Eagles 23 Baltimore Ravens 23 Denver Broncos 23 San Francisco 49ers 21 PLYOFF SEASONS SINCE 1994 10 Mex England Patriots 16 Pittsburgh Steelers 15 Indianapolis Colts 16 Pittsburgh Steelers	8					
New England Patriots. 28 Pittsburgh Steelers 20 Green Bay Packers. 20 Baltimore Ravens 15 Denver Broncos 14 Indianapolis Colts 14 Seattle Seahawks 13 San Francisco 49ers 12 PLYOFF GAMES PLAYED SINCE 1994 New England Patriots. 41 Green Bay Packers. 36 Pittsburgh Steelers 33 Indianapolis Colts 29 Seattle Seahawks 24 Philadelphia Eagles 23 Baltimore Ravens 23 Denver Broncos 23 San Francisco 49ers 26 Denver Broncos 23 Denver Broncos 16 Philadelphia Eagles 16 Midianapolis Colts 16 Pittsburgh Steelers 15 Indianapolis Colts 16 Pittsburgh Steelers 15 Philadelphia Eagles 12 Denver Broncos 12 Denver Broncos 12 Denver Broncos 12						
Pittsburgh Steelers 20 Green Bay Packers 20 Baltimore Ravens 15 Denver Broncos 14 Indianapolis Colts 14 Seattle Seahawks 13 San Francisco 49ers 12 PLAYOFF GAMES PLAYED SINCE 1994 New England Patriots 41 Green Bay Packers 36 Pittsburgh Steelers 33 Indianapolis Colts 29 Seattle Seahawks 24 Philadelphia Eagles 23 Baltimore Ravens 23 Denver Broncos 23 San Francisco 49ers 21 PLAYOFF SEASONS SINCE 1994 18 Mew England Patriots 18 Green Bay Packers 18 Green Bay Packers 18 Green Bay Packers 16 Pittsburgh Steelers 15 Philadelphia Eagles 12 Denver Broncos 12						
Green Bay Packers. 20 Baltimore Ravens 15 Denver Broncos 14 Indianapolis Colts 14 Seattle Seahawks 13 San Francisco 49ers 12 PLAYOFF GAMES PLAYED SINCE 1994 New England Patriots. 41 Green Bay Packers. 36 Pittsburgh Steelers 33 Indianapolis Colts 29 Seattle Seahawks 24 Philadelphia Eagles 23 Baltimore Ravens 23 Denver Broncos 23 San Francisco 49ers 16 PLAYOFF SEASONS SINCE 1994 New England Patriots. New England Patriots 18 Green Bay Packers 16 Pittsburgh Steelers 15 Philadelphia Eagles 15 Philadelphia Eagles 16 Pittsburgh Steelers 15 Philadelphia Eagles 12 Denver Broncos						
Baltimore Ravens 15 Denver Broncos 14 Indianapolis Colts 14 Seattle Seahawks 13 San Francisco 49ers 12 PLAYOFF GAMES PLAYED SINCE 1994 New England Patriots 41 Green Bay Packers 36 Pittsburgh Steelers 33 Indianapolis Colts 29 Seattle Seahawks 24 Philadelphia Eagles 23 Baltimore Ravens 23 Denver Broncos 23 San Francisco 49ers 21 PLAYOFF SEASONS SINCE 1994 New England Patriots New England Patriots 18 Green Bay Packers 16 Pittsburgh Steelers 15 Philadelphia Eagles 12 Denver Broncos 12 </td <td>÷</td> <td></td> <td></td> <td></td> <td></td> <td></td>	÷					
Denver Broncos 14 Indianapolis Colts 14 Seattle Seahawks 13 San Francisco 49ers 12 PLAYOFF GAMES PLAYED SINCE 1994 New England Patriots 41 Green Bay Packers 36 Pittsburgh Steelers 33 Indianapolis Colts 29 Seattle Seahawks 24 Philadelphia Eagles 23 Baltimore Ravens 23 Denver Broncos 23 San Francisco 49ers 11 PLAYOFF SEASONS SINCE 1994 New England Patriots New England Patriots 18 Green Bay Packers 18 Indianapolis Colts 16 Pittsburgh Steelers 15 Philadelphia Eagles 12 Denver Broncos 12 Seattle Seahawks	-					
Indianapolis Colts 14 Seattle Seahawks 13 San Francisco 49ers 12 PLAYOFF GAMES PLAYED SINCE 1994 New England Patriots 41 Green Bay Packers 33 Indianapolis Colts 29 Seattle Seahawks 24 Philadelphia Eagles 23 Baltimore Ravens 23 Denver Broncos 23 San Francisco 49ers 14 PLAYOFF SEASONS SINCE 1994 New England Patriots 18 Green Bay Packers 18 Indianapolis Colts 16 Pittsburgh Steelers 15 Philadelphia Eagles 12 Denver Broncos 12 Seattle Seahawks 12 Denver Bronc						
Seattle Seahawks 13 San Francisco 49ers 12 PLAYOFF GAMES PLAYED SINCE 1994 New England Patriots. 41 Green Bay Packers 36 Pittsburgh Steelers 33 Indianapolis Colts 29 Seattle Seahawks 24 Philadelphia Eagles 23 Baltimore Ravens 23 Denver Broncos 23 San Francisco 49ers 21 PLAYOFF SEASONS SINCE 1994 New England Patriots New England Patriots 18 Green Bay Packers 18 Green Bay Packers 15 Philadelphia Eagles 12 Denver Broncos 12 Seattle Seahawks 12						
San Francisco 49ers 12 PLAYOFF GAMES PLAYED SINCE 1994 Mew England Patriots. 41 Green Bay Packers. 36 Pittsburgh Steelers 33 Indianapolis Colts 29 Seattle Seahawks 24 Philadelphia Eagles 23 Baltimore Ravens 23 Denver Broncos 23 San Francisco 49ers 21 PLAYOFF SEASONS SINCE 1994 12 New England Patriots. 18 Green Bay Packers 18 Indianapolis Colts 16 Pittsburgh Steelers 15 Philadelphia Eagles 12 Denver Broncos 12 Seattle Seahawks 12 PLAYOFF WINNING PERCENTAGE SINCE 1994						
PLAYOFF GAMES PLAYED SINCE 1994New England Patriots.41Green Bay Packers.36Pittsburgh Steelers33Indianapolis Colts29Seattle Seahawks24Philadelphia Eagles23Baltimore Ravens23Denver Broncos23San Francisco 49ers21PLAYOFF SEASONS SINCE 1994New England Patriots.18Green Bay Packers18Indianapolis Colts16Pittsburgh Steelers15Philadelphia Eagles12Denver Broncos12Seattle Seahawks12Denver Broncos12Seattle Seahawks12Denver Broncos12Seattle Seahawks12Denver Broncos12Seattle Seahawks12Denver Broncos12Seattle Seahawks12PLAYOFF WINNING PERCENTAGE SINCE 1994						
New England Patriots. 41 Green Bay Packers. 36 Pittsburgh Steelers 33 Indianapolis Colts 29 Seattle Seahawks 24 Philadelphia Eagles 23 Baltimore Ravens 23 Denver Broncos 23 San Francisco 49ers 21 PLAYOFF SEASONS SINCE 1994 18 Mew England Patriots. 18 Green Bay Packers 18 Indianapolis Colts 16 Pittsburgh Steelers 15 Philadelphia Eagles 12 Denver Broncos 12 Seattle Seahawks 12 Denver Broncos 12 Seattle Seahawks 12 PLAYOFF WINNING PERCENTAGE SINCE 1994						
Green Bay Packers						
Pittsburgh Steelers 33 Indianapolis Colts 29 Seattle Seahawks 24 Philadelphia Eagles 23 Baltimore Ravens 23 Denver Broncos 23 San Francisco 49ers 21 PLAYOFF SEASONS SINCE 1994 New England Patriots 18 Green Bay Packers 18 Indianapolis Colts 16 Pittsburgh Steelers 15 Philadelphia Eagles 12 Denver Broncos 12 Seattle Seahawks 12 Perver Broncos 12 Philadelphia Eagles 12 Denver Broncos 12 Seattle Seahawks 12 PLAYOFF WINNING PERCENTAGE SINCE 1994						
Indianapolis Colts 29 Seattle Seahawks 24 Philadelphia Eagles 23 Baltimore Ravens 23 Denver Broncos 23 San Francisco 49ers 21 PLAYOFF SEASONS SINCE 1994 New England Patriots 18 Green Bay Packers 18 Indianapolis Colts 16 Pittsburgh Steelers 15 Philadelphia Eagles 12 Denver Broncos 12 Seattle Seahawks 12 PLAYOFF WINNING PERCENTAGE SINCE 1994	-					
Seattle Seahawks 24 Philadelphia Eagles 23 Baltimore Ravens 23 Denver Broncos 23 San Francisco 49ers 21 PLAYOFF SEASONS SINCE 1994 New England Patriots 18 Green Bay Packers 18 Indianapolis Colts 16 Pittsburgh Steelers 15 Philadelphia Eagles 12 Denver Broncos 12 Seattle Seahawks 12 PLAYOFF WINNING PERCENTAGE SINCE 1994	8					
Philadelphia Eagles 23 Baltimore Ravens 23 Denver Broncos 23 San Francisco 49ers 21 PLAYOFF SEASONS SINCE 1994 New England Patriots 18 Green Bay Packers 18 Indianapolis Colts 16 Pittsburgh Steelers 15 Philadelphia Eagles 12 Denver Broncos 12 Seattle Seahawks 12 PLAYOFF WINNING PERCENTAGE SINCE 1994	•					
Baltimore Ravens 23 Denver Broncos 23 San Francisco 49ers 21 PLAYOFF SEASONS SINCE 1994 New England Patriots 18 Green Bay Packers 18 Indianapolis Colts 16 Pittsburgh Steelers 15 Philadelphia Eagles 12 Denver Broncos 12 Seattle Seahawks 12 PLAYOFF WINNING PERCENTAGE SINCE 1994						
Denver Broncos 23 San Francisco 49ers 21 PLAYOFF SEASONS SINCE 1994 New England Patriots 18 Green Bay Packers 18 Indianapolis Colts 16 Pittsburgh Steelers 15 Philadelphia Eagles 12 Denver Broncos 12 Seattle Seahawks 12 PLAYOFF WINNING PERCENTAGE SINCE 1994	1 5					
San Francisco 49ers 21 PLAYOFF SEASONS SINCE 1994 New England Patriots 18 Green Bay Packers 18 Indianapolis Colts 16 Pittsburgh Steelers 15 Philadelphia Eagles 12 Denver Broncos 12 Seattle Seahawks 12 PLAYOFF WINNING PERCENTAGE SINCE 1994 TEAM W						
PLAYOFF SEASONS SINCE 1994 New England Patriots. 18 Green Bay Packers. 18 Indianapolis Colts 16 Pittsburgh Steelers 15 Philadelphia Eagles 12 Denver Broncos 12 Seattle Seahawks 12 PLAYOFF WINNING PERCENTAGE SINCE 1994 TEAM W L PCT.						
New England Patriots. 18 Green Bay Packers. 18 Indianapolis Colts 16 Pittsburgh Steelers 15 Philadelphia Eagles 12 Denver Broncos 12 Seattle Seahawks 12 PLAYOFF WINNING PERCENTAGE SINCE 1994 TEAM W L PCT.						
Green Bay Packers. 18 Indianapolis Colts 16 Pittsburgh Steelers 15 Philadelphia Eagles 12 Denver Broncos 12 Seattle Seahawks 12 PLAYOFF WINNING PERCENTAGE SINCE 1994 TEAM W L PCT.						
Indianapolis Colts	-					
Pittsburgh Steelers 15 Philadelphia Eagles 12 Denver Broncos 12 Seattle Seahawks 12 PLAYOFF WINNING PERCENTAGE SINCE 1994 TEAM W L PCT.	-					
Philadelphia Eagles 12 Denver Broncos 12 Seattle Seahawks 12 PLAYOFF WINNING PERCENTAGE SINCE 1994 12 TEAM W L PCT.	·					
Denver Broncos 12 Seattle Seahawks 12 PLAYOFF WINNING PERCENTAGE SINCE 1994 TEAM W L PCT.						
Seattle Seahawks 12 PLAYOFF WINNING PERCENTAGE SINCE 1994 PCT. TEAM W L PCT.						
PLAYOFF WINNING PERCENTAGE SINCE 1994 TEAM W L PCT.						
TEAM W L PCT.						
						PCT.

New England Patriots			<mark>683</mark>
Baltimore Ravens	15	8	
Denver Broncos	14	9	
Pittsburgh Steelers	20		
St. Louis Rams	6		600
N.Y. Giants	10		
New Orleans Saints	7		

17





ESTABLISHING A WINNING TRADITION

Kraft's winning percentage with the Patriots (.691) since taking over the team in 1994 is the highest among all owners/ownership groups with at least 200 wins (regular and postseason) with one team. He is just one of five owners with at least 200 wins and a winning percentage over .600.

a winning por	001100g0 0101 .0000.	
TEAM	YEARS	WINNING PCT.
Patriots	1994-present	.691
49ers	1977-1999	.636
Cowboys	1960-1983	.634
Denver	1984-present	.612
Dolphins	1966-1989	.609
	TEAM Patriots 49ers Cowboys Denver	Patriots1994-present49ers1977-1999Cowboys1960-1983Denver1984-present

ALL-TIME POSTSEASON WINS BY AN OWNER

Robert Kraft has 28 career postseason wins, which are the third-most in NFL history.				
HIP				
y Family, Pittsburgh (1933-present)				
Packers (1919-present)				
aft, New England (1994-present)				
⁻ amily, N.Y. Giants (1925-present)				
artalo, Jr., San Francisco (1977-1999)				
akland/Los Angeles (1972-2011)				
mily, Denver (1984-present)				

MOST CONFERENCE CHAMPIONSHIPS

The 2016 AFC Championship is the eighth conference championship for Robert Kraft as Patriots owner, more than any other owner in NFL history in the Super Bowl Era (since 1966).

MOST CONFERENCE CHAMPIONSHIPS BY AN OWNER IN SUPER BOWL ERA

<u>Owner</u>	Team(s)	Super Bowl Appearances
Robert Kraft	New England	8
Pat Bowlen	Denver	7
Jack Kent Cooke	Washington	5
Al Davis	Oakland/L.A. Raiders	5
Eddie DeBartolo	San Francisco	5
Clint Murchison	Dallas	5
Packers Stockholde	rs Green Bay	5
Joe Robbie	Miami	5

A MODEL OF CONSISTENCY

With Bill Belichick in his 18th season as head coach, the Patriots have had just three head coaches since 1994, the fewest number by far of any AFC East team.

AFC EAST TEAM	HEAD COACHES SINCE 1994
New England	3
N.Y. Jets	8
Buffalo	10
Miami	11

COACHING CONSISTENCY

Since Kraft took ownership of the team in 1994, the Patriots have had just three head coaches - Bill Parcells (1994-1996), Pete Carroll (1997-1999) and current head coach Bill Belichick (2000-present). The only team with fewer head coaches since 1994 is the Pittsburgh Steelers, who have had two - Bill Cowher (1992-2006) and Mike Tomlin (2007-present).

LAW	
Pittsburgh	2
Vew England	3
Baltimore Ravens*	3

* Since 1996

NFL Average of new head coaches per team since 1994 6.4

Patriots

TWO DECADES OF WINNING

Robert Kraft has earned 20 winning seasons in 23 years of owning the New England Patirots.

MILESTONE WIN FOR KRAFT

The victory over the New York Jets (12/21/14) was the 250th win under Robert Kraft. His 250 wins in his first 368 total games tied Chicago's George Halas for the fastest an owner has reached 250 victories.

CONTINUITY BREEDS SUCCESS

New England is the first team in NFL history to win five Super Bowls with the same owner (Robert Kraft), head coach (Bill Belichick) and quarterback (Tom Brady).

KRAFT PRODUCES MORE WINS THAN EV-ERY OTHER PATRIOTS OWNER COMBINED

The Patriots have 284 wins overall under Robert Kraft. He has produced more victories than every other Patriots owner combined. Under Kraft, the Patriots are 284-127 overall since he purchased the team in 1994. Kraft's predecessors in the owner's office went 225-276-9 in the 34 years prior to his purchase of the team.







DECADE-PLUS OF DOMINANCE

The Patriots regular season record of 149-45 (.768) over the past 13 seasons is the best in the NFL. Over the past 13 years, only five NFL teams have posted a winning percentage of .600 or better. The Patriots are the only team over .700. BEST RECORDS SINCE 2005

	DEGLUEGO		2000	
Team	W	L	Т	Pct.
New England	149	45	0	.768
Indianapolis	126	68	0	.649
Pittsburgh	124	70	0	.639
Green Bay	119	74	1	.616
Denver	118	76	0	.608
Seattle	112	81	1	.580
Baltimore	111	83	0	.572
Dallas	111	83	0	.572
New York Giants	107	87	0	.552

DIVISIONAL DOMINANCE

The New England Patriots own a 76-22 (.776) record in regular season AFC East games since the beginning of the 2001 season, compiling the best intra-division record of any team in the NFL.

NFL'S TOP DIVISIONAL RECORDS SINCE 2001

Team	W	L	Т	Pct.
New England	76	22	0	.776
Indianapolis	70	28	0	.714
Pittsburgh	70	31	0	.693
Green Bay	69	28	1	.709

AFC EAST DIVISIONAL RECORDS SINCE 2001

Team	W	L	т	Pct.	Div. Titles	Years
New England	76	22	0	.776	14	2001, 03-07, 09-16
N.Y. Jets	45	54	0	.454	1	2002
Miami	41	57	0	.418	1	2008
Buffalo	36	63	0	.363	0	-

The New England Patriots have won 13 division titles and have 13 playoff berths since realignment in 2002, most in the NFL.

MOST DIVISION TITLES SINCE 2002 REALIGNMENT

Team	Division Titles	Playoff Berths
New England	13	13
Green Bay	9	12
Indianapolis	9	12
Seattle	8	11
Pittsburgh	7	10
Philadelphia	6	8

EIGHT STRAIGHT DIV. TITLES

The Patriots have won eight straight AFC East titles, the longest streak in NFL history. The Patriots have won 14 of the last 16 AFC East division crowns. **MOST CONSECUTIVE DIVISION TITLES**

Team	Division	Titles	Years
New England Patriots	AFC East	8	2009-16
Los Angeles Rams	NFC West	7	1973-79
Pittsburgh Steelers	AFC Central	6	1974-79
Minnesota Vikings	NFC Central	6	1973-78
Dallas Cowboys	NFL Capitol/NFC East	6	1966-71
Cleveland Browns	American/Eastern Conf.	6	1950-55
New England Patriots	AFC East	5	2003-07
Denver Broncos	AFC West	5	2011-15
Indianapolis Colts	AFC South	5	2003-07
Dallas Ċowboys	NFC East	5	1992-96
San Francisco 49ers	NFC West	5	1986-90
Chicago Bears	NFC Central	5	1984-88
Oakland Raiders	AFC West	5	1972-76

ROAD WARRIORS

Since the start of the 1994 season when Robert Kraft purchased the team, the Patriots have the best regular season road record in the NFL. New England finished with an 8-0 road record in 2016 for the second time in team history. The 2007 team also finished 8-0 on the road.

TEAM	RECORD	PCT.
New England	115-70	622
Pittsburgh	102-83	.551
Indianapolis	98-87	.530
Green Bay	96-89	.519
Denver	94-90	.511

ROAD WARRIORS II

The 2016 Patriots finished 8-0 on the road for the second time in team history. The only other season the Patriots went undefeated on the road was in 2007 with an 8-0 record. The Patriots join San Francisco (3 times) as the only NFL teams with two 8-0 undefeated road seasons.

NFL TEAMS THAT HAVE FINISHED WITH AN 8-0 ROAD RECORD

Year
2016
2014
2007
2001
1990
1989
1984

WINNING	THE CLO	SE ONES

Since 2001, the New England Patriots own the NFL's best record (including postseason) in games decided by three points or fewer. The Patriots are the only team with a winning percentage above .700 in those games. New England is 7-2 in those close games in the playoffs, the only defeats are a 17-14 loss to the N.Y. Giants in Super Bowl XLII and a 20-18 loss in the 2015 AFC Championship game at Denver.

BEST RECORD IN GAMES DECIDED BY 3 POINTS OR FEWER (SINCE 2001; Playoffs Included)

Team	W	L	Т	Win Pct
New England Patriots	39	16	0	.709
Indianapolis Colts	40	21	0	.655
Denver Broncos	37	24	0	.607
Chicago Bears	30	23	Ο	.566
Atlanta Falcons	35	28	1	.556

1ST AFL TEAM TO REACH 500

The Patriots have the most overall wins among the original eight AFL teams. They are the first original AFL team to reach 500 victories.

OVERALL VICTORY TOTAL OF ORIGINAL AFL TEAMS (REGULAR AND POSTSEASON)

TEAM	W	L	<u> </u>
New England Patriots	509	403	9
Denver Broncos	490	412	10
Oakland Raiders	483	420	11





MOST 14-WIN SEASONS

The 2016 Patriots finished with a 14-2 record. The Patriots have now won 14 or games in a season five times, the most in NFL history.

PATRIOTS 14-WIN SEASONS

2003-14-2	
2004-14-2	
2007-16-0	
2010-14-2	
2016-14-2	

MOST SEASONS WITH 14 OR MORE WINS

Team	14-plus win seasons	
New England	5	
San Francisco	4	
Chicago	2	
Indianapolis	2	
Miami	2	
Pittsburgh	2	
Washington	2	

BOUNCE BACK PATS

Since the beginning of 2003, the Patriots are 43-6 (.877) in regular season games following a loss. They have dropped back-to-back regular season games in 2006, 2009, 2011, 2012 and 2015 (twice). As a starter in his career, Tom Brady is 43-10 in games following a loss.

SUCCESS WITH BALL SECURIT

The 2016 New England Patriots had just 11 turnovers (2 interceptions and 9 fumbles), tied with the 2016 Atlanta team for the second fewest turnovers in a 16-game season. The 2010 Patriots and 2011 San Francisco team own the record with 10 turnovers.

FEWEST GIVEAWAYS IN 16-GAME SEASON

LIVEOI ON LAWATO IN	10 0/10
2011 San Francisco	10
2010 New England	10
2016 New England	11
2016 Atlanta	11
2016 Buffalo	12
2014 Green Bay	13
2014New England	13
2008 Miami	13
2008 New York Giants	13

PROTECTING THE BALL

Since 2008, the Patriots lead the NFL with 59 games without turning the ball over. The Patriots are 54-6 in those games. ZERO TURNOVER GAMES

(SINCE 2008) Zero-Turnover Games Rk Team New England Green Bay 52

З.	Kansas City	47
4	San Franciśco	46
5.	Seattle	41
6.	Indianapolis	39
7.	Carolina	39
8	Baltimore	38

STRONG SECOND HALF

Since Robert Kraft purchased the franchise in 1994, the New England Patriots own the NFL's best record in the second half of the season. The Patriots are the only team with a winning percentage over .700 over that span.

MOST WINS IN THE SECOND HALF SINCE 1994

	(REGULAR SEASON ONLY)				
<u>Team</u>	G	W	L	Т	Pct.
New England	184	134	50	0	.728
Green Bay	184	123	60	1	.671
Pittsburgh	184	118	65	1	.644
Indianapolis	184	113	71	0	.614
Denver	184	108	76	0	.587
Seattle	184	105	79	0	.571

STELLAR INTER-CONFERENCE RECORD

The New England Patriots own a 49-12 (.803) record vs. NFC teams since re-alignment in 2002, the best inter-conference record in the NFL during that time. NFL'S BEST INTER-CONFERENCE RECORD SINCE 2002

Team	W	L	Т	Pct.
New England	49	12	Q	.803
Pittsburgh	41	19	1	.680
Indianapolis	39	23	0	.629
Denver	38 35	23	0	.623
Cincinnati	35	22	3	.608
Tennessee	35	25	0	.583
Baltimore	35	25	0	.583
Atlanta	34	25	1	.575
Philadelphia	34	26	1	.566
Dallas	34	27	Ó	.557

UNDEFEATED MONTHS

The Patriots have 23 undefeated months since 2000, the most in the NFL during that time period. Indianapolis is second with 15 undefeated months during that time.

PATRIOTS UNDEFEATED MONTHS SINCE THE 2000 SEASON (NOT INCLUDING JANUARY)

- 2001 December
- 2003 October, November, December 2004 - September, November
- 2005 December

2006 - October

- 2007 September, October, November, December 2008 - December
- 2010 October, December
- 2011 December
- 2012 November
- 2013 September
- 2014 October
- 2015 September, October
- 2016 September, December



DEFENSE DOMINATES AGAIN

The Patriots defense allowed an NFL-low of 15.6 points per game in 2016, marking the 11th season since 2001 that the team kept opponents under 20 points per game, the most in the NFL over that span. The only other time the Patriots led the NFL in this category was in 2003 when they finished by allowing just 14.9 points per game.

SEASONS ALLOWING 20 POINTS PER GAME OR FEWER SINCE 2001

Team	S easons	Years
New England	11	2001, 2003-04, 2006-10, 2014-16
Baltimore	10	2001, 2003-06, 2008-11, 2014
Pittsburgh	10	2001, 2004-08, 2010-12, 2015
Miami	8	2001-03, 2005-06, 2008, 2011-12
Seattle	8	2005, 2007, 2011-16

LOW POINT MARK

The Patriots allowed a NFL-low 250 points in 2016

FEWEST POINTS ALLOWED BY THE PATRIOTS IN A SEASON ames)

157	in	19	82	(9	ga
217	in	19	77		-
236	in	19	76		
237	in	20	06		
238	in	20	03		
250	in	20	16		
257	in	19	63		

20





ſ

STELLAR SCORING DEFENSE

The 2016 Patriots defense allowed just 27 touchdowns, second only to the New York Giants, who allowed 26 touchdowns. It is the seventh time in team history that the Patriots have allowed under 30 touchdowns in a season. FEWEST TOUCHDOWNS ALLOWED IN A SEASON/PATRIOTS HISTORY

1982 - 18 (nine game season) 2003 - 23 2006 - 24 1977 - 26 2001 - 26 **2016 - 27** 1976 - 29

DEFENSE DENIES

The Patriots defense held its opponents under 20 points in 11 games in 2016, tied for the most under Bill Belichick. The Patriots held their opponents under 20 points 11 times in 2001 and 2006.

DEFENSE DENIES II

The Patriots led the NFL by allowing just six rushing touchdowns in 2016, tied for the second-lowest total in Patriots history. The Patriots did not allow a rushing touchdown in the final eight games of the 2016 regular season.

Fewest Rushing Touchdowns Allowed by the Patriots in a Season 5 - 1991

- 5 1991 6 - 2016, 2014, 2009 and 1999
- 7 2007, 2001, 1966
- 8 2015, 2008, 1998, 1977

RUSH DEFENSE HOLDS STRONG

New England held Cleveland [10/9/16] to just 27 yards rushing for a 1.2-yard average after they entered the game first in the NFL in rushing with an average of 149.3 yards per game. Browns RB Isaiah Crowell entered the game third in the NFL in rushing yards and was held to 22 yards on 13 carries for a 1.7-yard average. The Patriots have held the opponent under 30 yards rushing 17 times in team history.

FEWEST RUSHING YARDS ALLOWED IN PATRIOTS HISTORY

DATE	OPP	ATT	YDS	AVG.
12/17/61	SD	16	2	0.1
10/11/98	KC	11	14	1.3
12/11/05	BUF	12	14	1.2
10/29/15	MIA	13	15	1.2
11/1/63	HOU	12	19	1.6
11/16/14	IND	16	19	1.2
12/4/88	SEA	19	20	1.1
9/9/12	TEN	16	20	1.3
9/22/63	OAK	10	24	2.4
12/11/77	MIA	19	25	1.3
10/9/16	CLE	22	27	1.2
12/9/61	OAK	10	27	2.7
11/17/68	KC	26	27	1.0
11/4/84	DEN	18	28	1.6
10/2/66	NYJ	18	29	1.6
11/15/70	SD	28	29	1.0
9/22/96	JACK	11	29	2.6

A SAFETY FIRST

The Patriots recorded a safety in back-to-back games for the first time in team history in 2016. LB Dont'a Hightower dropped Cincinnati (10/16/16) QB Andy Dalton in the end zone for an 8-yard sack for a safety. At Cleveland (10/9/16) the previous week, Browns QB Cody Kessler fumbled the ball out of the end zone for a safety, forced by a strong rush by Dont'a Hightower. The Patriots recorded their team-record third safety of the 2016 season when DL Malcom Brown registered a tackle in the end zone vs. Baltimore on Dec. 12.

BLOCK PARTY

LB Shea McClellin blocked a first quarter field goal attempt vs. Baltimore on Dec. 12, 2016 for the Patriots third blocked kick of the 2016 season. McClellin blocked an extra point attempt vs. Seattle on Nov. 13 and DL Alan Branch blocked a field goal at the New York Jets on Nov. 27. The block was the first miss of the 2016 season by Baltimore K Justin Tucker. The Patriots three blocked kicks are the most blocked kicks New England has recorded since 2014 when the team recorded five on the year (4 field goals and 1 punt). The Patriots' record for most kicks blocked in a season sits at six in 1975 (2 extra points, 3 field goals and 1 punt), while they have tallied five in season on two occasions (2014 and 1973) and four in a season four times (1974, 1977, 1986, 2002).

DEFENSE NETS THIRD SAFETY

The Patriots set a new franchise mark with three safeties in 2016. The defense registered safeties sin back-to-back games – at Cleveland (10/9) when GB Cody Kessler fumbled out of the end zone and when LB Dont'a Hightower registered one in the win vs. Cincinnati (10/16) when he sacked QB Andy Dalton in the end zone. DL Malcom Brown then registered the third safety when he dropped Baltimore RB Kenneth Dixon in the end zone on Dec. 12, 2016. The Patriots had two safeties in a season six previous times (1963, 1965, 1967, 1969, 1978 and 1985). The NFL record for most safeties in a season is four by many teams.

FOURTH IN BLOCKED KICKS SINCE 2014

F BLOCKED KICKS / SINCE 2014
12
10
10
9 (6 FGS, 2 XPs and 1 punt)
9



TAKING CARE OF BALL PAYS OFF

Since 2002, the Patriots are an NFL-best 116-17 when throwing no interceptions.

TEAM GAMES WIT	H O INTS	W-L-T	WIN PCT.
New England	133	116-17-0	.872
Kansas City	118	77-41-0	.653
San Francisco	109	74-34-1	.683
Jacksonville	107	64-43-0	.598
Philadelphia	105	74-31-0	.705
Indianapolis	103	87-16-0	.845
Denver	99	76-23-0	.768
LA Chargers 99		73-26-0	.737
Tennessee	98	70-28-0	.714
Baltimore	95	78-17-0	.821





SCORING PACE

The 2016 Patriots finsihed tied with Green Bay for third with 51 overall touch-downs and 3rd with 441 total points.

MOST PATRIOTS TD/SEASON	MOST PATRIOTS PTS / SEASON
75 in 2007	589 in 2007
67 in 2012	557 in 2012
65 in 2010	518 in 2010
61 in 2011	513 in 2011
52 in 2014	468 in 2014
52 in 2015	465 in 2015
52 in 1980	444 in 2013
52 in 1961	441 in 2016
<mark>51 in 2016</mark>	441 in 1980
50 in 2009	

RECORD SCORING STREAK

The Patriots set an NFL record by scoring in 38 consecutive quarters from Week 1 to Week 11 in 2015.

THE MOST CONSECUTIVE REGULATION QUARTERS WITH AT LEAST ONE POINT:

Team	Year(s)	Consec. quarters with points scored
New England	2015	38
St. Louis	1999-2000	31
Indianapolis	2005	31
New England	1993-94	27
Kansas City	2002	27
Oakland	2002	27

RUSH TO VICTORY

Since 2000, New England is 45-1 in the regular season when a Patriot eclipses 100 yards rushing. The only loss during the Bill Belichick era came at Miami on Dec. 20, 2004, when Corey Dillon rushed for 121 yards on 26 carries and the Patriots lost to the Dolphins, 29-28. Since then, New England is 32-0 with a 100-yard rusher.

TOP-10 TEAM

The 2016 Patriots ranked fourth in offense and eighth in defense. It is the ninth time in team history and the second straight season that both the offense and defense have finsihed in the top10.

PATRIOTS SEASONS WITH A TOP 10 OFFENSE AND TOP 10 DEFENSE (SINCE 1970 MERGER)

2016	Offense-4	Defense-8
2015	Offense-6	Defense-9
2008	Offense-5	Defense-10
2007	Offense-1	Defense-4
2004	Offense-7	Defense-9
1985	Offense-9	Defense-7
1980	Offense-10	Defense-8
1979	Offense-8	Defense-3
1978	Offense-1	Defense-9

INT STREAK ENDS

The Patriots threw their first interception of the 2016 season vs. Seattle in their ninth game, falling one game shy of the NFL record for most games without an interception to start a season.

MOST CONSECUTIVE GAMES TO START A SEASON WITHOUT AN INTERCEPTION 9 1960 Cleveland Browns

- 8 2016 New England Patriots
- 8 2008 Washington Redskins

PATS SET INT RECORD

The 2016 Patriots set an NFL record by going 258 pass attempts to start the season without an interception to surpass the 2008 Washington Redskins, who went 251 pass attempts without an interception to start the season. Jacoby Brissett (55), Jimmy Garoppolo (60) and Tom Brady (143) combined for the record.

MOST PASS ATTEMPTS TO START A SEASON WITHOUT AN INTERCEPTION Team Pass Attempts

New England Patriots (2016)	258
Vashington Redskins (2008)	251

PATS SET NEW NFL PICK RECORD

The Patriots set an NFL record by throwing just two interceptions in 2016. The previous NFL record for fewest interceptions thrown in a season by an NFL team since the 1970 merger was five. The 2016 Patriots had just two interceptions in 550 pass attempts.

N

BEST TD/INT PCT. IN HISTORY

The 2016 Patriots threw 32 touchdowns and had just two interceptions for an NFL record TD/INT. percentage of 16.0 $\,$

BEST TOUCHDOWN TO INTERCEPTION PERCENTAGE IN A SINGLE SEASON				
Year	Team	TDs	INT.	TD/INT Percentage
2016	Patriots	32	2	16.00
2010	Patriots	37	5	7.40
2011	Green Bay	51	8	6.38
2014	Green Bay	38	6	6.33
2016	Dallas	24	4	6.00
2007	Patriots	50	9	5.56





PATRIOTS

*The Patriots passed the Oakland Raiders (5 - 1973-1977) to become the only team to advance to six straight conference championship games.

*The Patriots have won eight straight division titles (2009-16) to move past the Los Angeles Rams (7-1973-79) for the most consecutive division titles in NFL history.

*The Patriots have 16 straight winning seasons to tie the San Francisco 49ers (1983-98) and the Dallas Cowboys (1970-85) for the most consecutive winning seasons since the 1970 merger.

*The Patriots have qualified for the playoffs for eight straight seasons and became one of six teams in NFL history to play in a postseason game in at least eight consecutive seasons in 2016.

*The Patriots have advanced in the postseason for six straight seasons (2011-2016) to match the record of six straight seasons of postseason advancement by the Dallas Cowboys (1991-96).

2016 HONORS & AWARDS

P RYAN ALLEN

* AFC Special Teams Player of the Week (Wk. 3 vs. Houston) RB LEGARRETTE BLOUNT

- ★ AFC Defensive Player of the Month (September)
- ★ NFL Pro Bowl (1st Selection)

QB TOM BRADY

★ NFL Pro Bowl (12th selection)

- * Associated Press All-Pro: Second Team
- ★ Sporting News Offensive Player of the Year
- ★ Sporting News All-Pro: First Team
- ★ AFC Offensive Player of the Week (Wk 5 at Clev. and Wk 11 SF)
- * AFC Offensive Player of the Month (October)

★ PFWA All-AFC Team

- CB MALCOLM BUTLER
- ★ Associated Press All-Pro: Second Team

★ NFL Pro Bowl (2nd selection)

OL MARCUS CANNON

★ Associated Press All-Pro: Second Team

DB NATE EBNER

★ Associated Press All-Pro: Second Team

WR JULIAN EDELMAN

★ AFC Offensive Player of the Week (Wk. 17 at Mia.)

K STEPHEN GOSTKOWSKI

- ★ AFC Special Teams Player of the Week (Wk. 1 at Ari. and Week 13 vs. LA) <u>LB DONT'A HIGHTOWER</u>
- ★ NFL Pro Bowl (1st selection)
- ★ Associated Press All-Pro: Second Team
- ★ AFC Defensive Player of the Week (Week 6 vs. Cincinnati)

★ PFWA All-AFC Team

- DB DEVIN McCOURTY
- ★ NFL Pro Bowl (3rd selection)
- ★ Associated Press All-Pro: Second Team

★ PFWA All-AFC Team

ST MATTHEW SLATER

- * NFL Pro Bowl (6th selection)
- ★ Associated Press All-Pro: First Team ★ 2017 Bart Starr Award Winner
- ★ PFWA All-NFL Team

★ PFWA All-AFC Team

G JOE THUNEY

★ PFWA All-Rookie Team

BILL BELICHICK

*Bill Belichick reached his seventh Super Bowl in 2016 to move past Don Shula (6) for the most conference titles as a head coach.

*Belichick has five Super Bowl wins as a head coach to move past Pittsburgh's Chuck Noll for the most Super Bowl wins by a head coach in Super Bowl history.

*Belichick won his 14th division title to move past Tom Landry and Don Shula (13) to set the record for most among all head coaches.

*Bill Belichick now has 237 regular seasons wins. He is behind Don Shula (328), George Halas (318) and Tom Landry (250).

*Belichick set the postseason mark with his six straight season of playoff advancement (2011-2016). Belichick (2003-07), John Harbaugh (2008-12), Mike Holmgren (1993-97), John Madden (1973-77) and Andy Reid (2000-04) won a playoff game in five consecutive seasons.

TOM BRADY

*Tom Brady has 209 wins overall (184 in the regular season and 25 in the postseason) and passed Peyton Manning (200: 186 in the regular season and 14 in the postseason) to become the all-time leader for most wins by an NFL quarterback.

* Brady (184) is just the third NFL quarterback with 180 career regular season wins, joining Brett Favre (186) and Peyton Manning (186).

*Brady threw 28 touchdowns and only two interceptions in 2016 for a TD/ INt. ratio of 14.00, the best ever in a single season.

*Brady threw just two interceptions in 432 pass attempts in 2016 for an interception percenatge of 0.46, the fourth lowest in NFL history.

*Brady became the fifth NFL quarterback to reach 60,000 passing yards in the win at the NY Jets [11/27/16]. He now has 62,296 passing yards, fourth in NFL history.

*Brady (27) needs one more AFC Offensive Player of the Week honors to break a tie with Peyton Manning (27) for the most player of the week honors in NFL history.

*Brady is now in his 18th season. He had his 17th season in 2016 and became the longest tenured Patriots player, surpassing the 16 seasons by Steve Grogan (1975-90).

*Brady's 18 seasons with one team are the most by an NFL quarterback with John Brodie (San Francisco) and Dan Marino (Miami) second with 17 seasons.

NATE EBNER

*DB Nate Ebner had a team-leading and career best 19 special teams tackles in 2016, which was tied with Miami's Michael Thomas [19] for the NFL lead. He has had 10 or more special teams tackles in each of his five NFL seasons.

JULIAN EDELMAN

*WR Julian Edelman had his second career 1,000-yard receiving season after setting a single season best with 1,106 yards in 2016. He joined Wes Welker (5), Rob Gronkowski (3), Randy Moss (3), Stanley Morgan (3) and Terry Glenn (2) as the only Patriots players with at least two 1,000-yard seasons. Edelman had 1,056 yards receiving in 2013.



PATRIOTS Sustaining Success

PATRIOTS ARE MOST FREQUENT SUPER BOWL TEAM OVER LAST 33 YEARS

The Patriots have won nine conference championships since the 1984 season and have more conference titles than any other team over the last 33 years (since 1984). Additionally, the Patriots' eight conference titles over the last 28 years are three more than the next closest team and New England's seven conference titles over the last 18 years are more than any other team.

Most Super Bowl Wins

in Last 13 Seasons (2004-2016)
New England
Pittsburgh
N.Y. Giants
6 Other Teams

Most Super Bowl Wins

in Last 23 Seasons (1994-2016)
New England
Denver
Pittsburgh
Green Bay
N.Y. Giants
Baltimore
7 Other Teams

Most Super Bowl Wins

in Last 33 Seasons (1984-2016)														
New England .														. 5
N.Y. Giants														.4
San Francisco .														.4
Dallas														.З
Denver														.З
4 Other Teams														.2
6 Other Teams														. 1

Most Conference Championships in Last 10 Seasons (2007-2016)

New England
Denver
Pittsburgh
N.Y. Giants
Seattle
7 Other Teams

Most Conference Championships in Last 13 Seasons (2004-2016)

New England								
Pittsburgh								
Seattle								
Denver								
Indianapolis								
N.Y. Giants								
8 Other Teams								

Most Conference Championships

in Last 18 Seasons (1999-2016)								
New England								
Pittsburgh								
N.Y. Giants								
Seattle								
5 other teams								

Most Conference Championships in Last 23 Seasons (1994-2016)

in Last 23 Seasons (1334-2016)									
New England									
Pittsburgh									
Denver									
Green Bay									
N.Y. Giants									
Seattle									
5 Other Teams									

Most Conference Championships

in Last 28 Seasons (1989-2016)																	
																	. 8
																	.5
																	.4
																	.4
																	.4
	•									•							.З
	••• • • •	•••••	· · · · ·	· · · · · ·	· · · · · · · · · · · · · · · · · · ·	· · · · · · · · · · · · · · · · · · ·	· · · · · · · · · · · · · · · · · · ·	· · · · · · · · · · · · · · · · · · ·	· · · · · · · · · · · · · · · · · · ·	· · · · · · · · · · · · · · · · · · ·	· · · · · · · · · · · · · · · · · · ·	· · · · · · · · · · · · · · · · · · ·	·····	· · · · · · · · · · · · · · · · · · ·	· · · · · · · · · · · · · · · · · · ·	· · · · · · · · · · · · · · · · · · ·	sons (1989-2016)

Most Conference Championships

in Last 33 Seasons (1984-2016)									
New England									
Denver									
N.Y. Giants									
San Francisco									
Buffalo									
Pittsburgh									
3 Other Teams									

WHAT HAVE YOU DONE FOR ME LATELY?

Since the 2011 season, the Patriots have maintained their spot atop the NFL in terms of regular season winning percentage and regular season points scored. Since the beginning of the 2011, 2012 and 2013 season, the Patriots have the NFL's highest winning percentage and scored the most points in the NFL.

HIGHEST WINNING PERCENTAGE SINCE 2011

TEAM	W	L	Т	PCT. PF	PA
New England	76	22	0	0.776 2951	2142
Denver	69	29	0	0.704 2632	2063
Green Bay	67	30	1	0.689 2736	2225
Seattle	64	33	1	0.658 2342	1640
Pittsburgh	62	36	1	0.633 2345	1952
Cincinnati	58	38	2	0.602 2283	1919
Arizona	55	42	1	0.566 2197	2107
Carolina	55	42	1	0.566 2369	2123

HIGHEST WINNING PERCENTAGE SINCE 2012

TEAM	W	L	т	PCT. PF	PA
New England	63	19	0	0.768 243	<mark>8 1800</mark>
Denver	61	21	0	0.744 232	3 1673
Seattle	57	24	1	0.701 202	1 1325
Green Bay	52	29	1	0.640 217	6 1866
Cincinnati	49	31	2	0.610 193	9 1596
Pittsburgh	50	32	0	0.610 202	0 1725
Carolina	49	32	1	0.604 196	3 1694
Indianapolis	49	33	0	0.598 197	2 1954

HIGHEST WINNING PERCENTAGE SINCE 2013

TEAM	W	L	Т	PCT. PF	PA
New England	51	15	0	0.773 1881	1469
Denver	48	18	0	0.727 1842	1384
Seattle	46	19	1	0.705 1609	1080
Kansas City	45	21	0	0.682 1646	1231
Arizona	42	23	1	0.644 1635	1402
Carolina	42	23	1	0.644 1606	1331
Pittsburgh	42	24	1	0.636 1684	1411

MOST POINTS SCORED SINCE 2011

Team <mark>New England</mark>	Points
New England	. 2951
New Orleans	2739
Green Bay	
Denver	2632
Atlanta	. 2491
Philadelphia	. 2386
Dallas	2383
Carolina	
Pittsburgh	2345

MOST POINTS SCORED SINCE 2012

Team	Points
New England	. 2438
Denver	2323
New Orleans.	2192
Green Bay	
Atlanta	
Seattle	
Pittsburgh	
Dallas	2014

MOST POINTS SCORED SINCE 2013

Team																Ρ	oir	nts
New England																		
Denver																	18	42
Green Bay																	17	43
New Orleans.																	17	31
Philadelphia .																	17	10
Pittsburgh																		
Atlanta		•	•	·	·	•	•	•	•		•	•		•		•	16	70







BY THE NUMBERS

WR Chris Hogan caught two 40-yard passes (63 and 43) at Cleveland (10/9/16) to become the first Patriots player to do so in a game since Rob Gronkowski (50 and 49) at Washington (12/11/11).

James White finished third in the NFL among running backs with 60 receptions and 551 yards in 2016.

4 Stephen Gostkowski executed a successful onside kick vs. Washington (11/08/15) and vs. Philadelphia (12/06/15). It was his third [Cleveland - 12/08/13] and the fourth in team history. The first came when Jim Lee Hunt recovered a Gino Cappelletti kick at the end of the first half in a 26-10 win vs. the NY Jets (9/27/64).

<u>4</u>. The 2017 Patriots have four rookie free agents on the team - DL Adam Butler, OL Cole Croston, TE Jacob Hollister and LB Harvey Langi. It is the third-most rookie free agents in the Bill Belichick era. The Patriots had six rookie free agents in 2013 and five in 2000.

DL Trey Flowers is tied with Atlanta's Vic Beasley, Jr. for the most two-sack games over the last two seasons with four two-sack games.

B Mike Gillislee led the NFL with 5.7 yards per carry while with the Buffalo Bills in 2016.

The Patriots became the first team in NFL history in 2014 to earn five straight first-round byes and extended that record with their seventh straight bye in 2016. Dallas and San Francisco earned four straight byes from 1992 through 1995 and Denver earned four straight from 2012-15.

The Patriots and Green Bay Packers are the only teams that have made the playoffs in each of the last eight seasons (2009-16).

<u>9</u> RB James White is tied with Detroit's Theo Riddick for the most touchdown receptions by a running back since 2015 with nine touchdown receptions. 14

The Patriots have had a rookie free agent make the 53-man roster for 14 straight seasons, the third most, behind the Chargers (21) and Colts (19).

The Patriots have gone 16 straight seasons without being swept by a division opponent after beating each of the AFC East teams in 2016, extending the longest such streak since the 1970 NFL merger.

The Patriots have won nine or more \overline{games} in 16 straight seasons, the most seasons of nine or more wins since 2001 in the NFL. **16**

The Patriots have 16 first-team All-Pro selections via the draft since 2000, which ranks behind only Carolina (18) and Seattle (17). The Patriots 63 Pro Bowl selections via the draft since 2000 is a league-leading total, followed by Dallas (62).

17.9 Patriots WR Chris Hogan finished tied for first in the NFL with Washington's DeSean Jackson with a 17.9-yard average in 2016. 19

Nate Ebner finished tied for first in the NFL with Miami's Michael Thomas (19) with a career best 19 special teams tackles.

20 The Patriots have scored on the final possession of the first half and the opening possession of the second half 20 times since 2009, first in the NFL. New Orleans is second with 14 such scoring drives.

23 Following a 3-0 record in September and a 4-0 record in December in 2016, the Patriots now have 23 undefeated months since 2000, the most in the NFL. Indianapolis is second with 15.

The Patriots are 49-12 (.803) against NFC teams since re-alignemnt in 2002, the best inter-conference record in the NFL during that time.

Rob Gronkowski and Tom Brady have connected on 68 touchdown passes. It is the second most connections between a quarterback and a tight end in NFL history and is sixth overall.

TOM BRADY BY THE NUMBERS

Brady won his seventh conference title in 2016 and moved past DL Mike Lodish for the most Super Bowls played with seven in Super Bowl LI. Lodish played in six (four with Buffalo and two with Denver).

TOM BRADY BY THE NUMBERS (continued)

<u>5</u> Brady is the only QB with five Super Bowl wins. He joined Hall of Fame DL Charles Haley (5) as the only other NFL player with five Super Bowl wins. **6**

Brady has six seasons with 30 or more touchdown passes.

<u>11</u> Brady played in his 11th conference championship game in 2016 to move past Gene Upshaw and George Blanda (10) for the most conference championship game appearances.

<u>14</u>

The number of division championships won by Tom Brady, the most division titles ever by a quarterback. Peyton Manning is second with 12.

Brady set a Super Bowl record with 16 straight pass completions in Super Bowl XLVI vs. the New York Giants.

<u>19</u> The longest streak of consecutive pass completions by Brady in a regular season game (Sept. 10, 2015 vs. Pittsburgh), a team record. <u>90.6</u>

The percent of quarterback keepers converted by Brady (106 of 117) for first downs (80-of-87 on third-and-2 or less and 26-of-30 on fourth-and-2 or less).

<u>184</u>

Brady has 184 career regular season wins with the Patriots, the most wins by a starting quarterback with one team. Brett Favre is second with 160 with Green Bay.

THE KRAFT ERA 5

The number of Super Bowl championships the Patriots have won since Robert Kraft purchased the team in 1994. That mark is the highest total in the NFL over that span.

<u>8</u>

The number of conference championships the Patriots have won since Robert Kraft purchased the team in 1994, an NFL record for most conference championships as an owner.

<u>16</u>

The number of division championships won by the Patriots since Kraft purchased the team in 1994.

<u>18</u>

The number of playoff seasons earned by the Patriots in the 23 seasons since Robert Kraft purchased the team.

<u>41</u>

The number of playoff games the Patriots have appeared in since 1994, the most in the NFL. Green Bay has the second most with 36.

254 ne games that ha

The number of consecutive home games that have been sold out, including all playoff and preseason games dating back to the 1994 season opener.

<u>284</u>

The number of games the Patriots have won since Robert Kraft purchased the franchise in 1994. Prior to Kraft's ownership, the team had won 225 total games in its entire 34-year history from 1960-93.

THE BELICHICK ERA

<u>5</u>

Bill Belichick has won five Super Bowls as a head coach, the most Super Bowl wins by a head coach in NFL history.

<u>4</u> Bill Belichick is the first coach to lead his team to four 500-point seasons (2007, 2010-12).

<u>4</u> Bill Belichick (264 wins) passed Curly Lambeau (229 wins) for sole possession of fourth place on the NFL wins list.

<u>5</u> The number of 14-win seasons by Bill Belichick, the most among all NFL coaches. <u>10</u>

Super Bowl LI was Belichick's 10th Super Bowl overall, including seven as a head coach and three as an assistant coach.





23RD SEASON AS HEAD COACH • 43RD NFL SEASON

Overall Record: 264-126 [.677] • Regular Season: 238-116 [.672] • Postseason: 26-10 [.722] With Patriots overall (2000-17): 227-81 (.737)

Super Bowl Titles: 7 [86, 90, 01, 03, 04, 14, 16] • Conf. Titles: 10 [86, 90, 96, 01, 03, 04, 07, 11, 14, 16] Division Titles: 21 (75, 78, 86, 89, 90, 96, 98, 01, 03, 04, 05, 06, 07, 09, 10, 11, 12, 13, 14, 15, 16)

Bill Belichick is the only head coach in NFL history to win five Super Bowl titles. He won more regular season games (123) and more games overall (136) during a 10-year stretch (2002-11) than any other coach in NFL history. In the 2007 season, Belichick led the Patriots to the fourth undefeated and untied regular season in NFL history and the first since the NFL established a 16-game schedule in 1978. His 43 consecutive years as an NFL coach are second in NFL history to 45 by Tennessee's Dick LeBeau.



AMONG THE GREATS

Bill Belichick has recorded 264 career wins, which are fourth in NFL history. Belichick owns a career winning percentage of .677 which is second all-time, behind George Halas (.682).

TOP WINNING PERCENTAGE AMONG HEAD COACHES WITH AT LEAST 160 WINS (INCL. POSTSEASON)

HEAD COACH	TEAM(S)	YEARS	W	L	Т	PCT.
George Halas	CHI	1920-29,33-41,46-55,58-67	324	151	31	.682
BILL BELICHICK	CLE/NE	1991-95,00-17	264	126	0.	.677
Don Shula	BAL/MIA	1963-95	347	173	6	.666
Curly Lambeau	GB/CHI/WAS	1921-53	229	134	22	.630

NOTE: Winning percentage calculated using current NFL rules, counting a tie as a half-win, half-loss.

MOVING ON UP

Bill Belichick is in fourth place on the NFL wins list with 264 career wins. AOCT VAUNIC NIEL COACLIE

MUST WINS NEL CUACHES									
HEAD COACH	TEAM(S)	YEARS	W	L	Т				
Don Shula	BAL/MIA	1963-95	347	173	6				
George Halas	CHI	1920-29, 33-41, 46-55, 58-67	324	151	31				
Tom Landry	DAL	1960-88	270	178	6				
BILL BELICHICK	CLE/NE	1991-95,00-16	264	126	0				
Curly Lambeau	GB/CHI/W	AS1921-53	229	134	22				

NOTE: Winning percentage calculated using current NFL rules, counting a tie as a half-win, half-loss.

Bill Belichick has won five Super Bowls, the most by a head coach.

MOST SUPER BOWL VICTORIES						
HEAD COACH	TEAM	TITLES	SEASONS			
Bill Belichick	New England	5	2001, 2003, 2004, 2014,			
			2016			
Chuck Noll	Pittsburgh	4	1974, 1975, 1978, 1979			
Joe Gibbs	Washington	З	1982, 1987, 1991			
Bill Walsh	San Francisco	3	1981, 1984, 1988			
NOTE: Sorted by most recent championship. Super Bowls have determined NFL champion since 1966.						

MOST CONSEC. DIVISION TITLES

Bill Belichick is the first NFL coach to lead his team to eight consecutive division titles. Paul Brown (1950-55), Tom Landry (1966-71), Bud Grant (1973-78) and Chuck Noll (1974-79) led their teams to six straight titles.

NFL COACHES WITH THE MOST CONSECUTIVE DIVISION TITLES

<u>Head Coach</u>	Teams	Consecutive Division Titles
Bill Belichick	Patriots	8 (2009-2016)
Paul Brown	Cleveland	6 (1950-1955)
Tom Landry	Dallas	6 (1966-1971)
Bud Grant	Minnesota	6 (1973-1978)
Chuck Noll	Pittsburgh	6 (1974-1979)

ELITE COMPANY

Bill Belichick is one of four NFL head coaches to win five or more championships since the league began postseason play in 1933, but the only one to win five Super Bowls. Belichick joined an exclusive club in which each of the four other members has been enshrined in the Pro Football Hall of Fame.

HEAD COACHES WITH FOUR OR MORE NFL TITLES (Listed alphabetically) CHAMPIONSHIP TEAM(S) HEAD COACH 5- Patriots (SB XXXVI, XXXVIII, XXXIX, XLIX, LI) **Bill Belichick**


5- Green Bay Packers (1961, 62, 65, SB I, II)

Vince Lombardi George Halas Curly Lambeau

- 6- Chicago Bears (1921, 33, 40, 41, 46, 63)
- 6- Green Bay Packers (1929, 30, 31, 36, 39, 44)

3X COACH OF THE YEAR

The Associated Press named Bill Belichick the NFL's Coach of the Year in 2010, the third time that Belichick earned the honor. He was also named Coach of the Year following the 2003 and 2007 seasons, joining Don Shula (4-time winner) and Chuck Knox as the only three-time winners.







200 WINS WITH PATS

Bill Belichick now has 202 career regular season wins with the Patriots, becoming the fifth NFL coach to reach 200 regular season wins with one team.

NFL HEAD COACHES WITH THE MOST WINS WITH ONE TEAM

George Halas (Chicago) – 318-148 Don Shula (Miami) – 257-133-2 Tom Landry (Dallas) - 250-162 Curly Lambeau (Green Bay) – 209-104-21 **Bill Belichick (Patriots) – 202-72** Chuck Noll (Pittsburgh) – 193-148-1

CAREER MILESTONE FOR BELICHICK

Belichick (238) is just the sixth NFL head coach to reach 200 career regular-season victories, joining Don Shula (328), George Halas (318), Tom Landry (250), Curly Lambeau (226) and Marty Schottenheimer (200).

NUMBER OF GAMES TO 200 REGULAR-SEASON WINS

282 Don Shula 288 George Halas 300 Curly Lambeau **306 Bill Belichick** 319 Tom Landry

327 Marty Schottenheimer

Head Coach	Teams	<u>W-L-T (regular season)</u>
Don Shula	Colts/Dolphins	328-156-6
George Halas	Bears	318-148-6
Tom Landry	Cowboys	250-162-6
Bill Belichick	Browns/Patriots	238-116-0
Curly Lambeau	Packers/Cardinals/Reds	kins 226-132-22

BETTER THAN AVERAGE

Bill Belichick has led the Patriots to 16 straight winning seasons (2001-2016), second all-time, behind 20 by Tom Landry (1966-85).

MOST CONSECUTIVE SEASONS WITH A WINNING RECORD

HEAD COACH	TEAM	YEARS
Tom Landry	Dallas	20 - 1966-1985
Bill Belichick	New England	<mark>16 - 2001-2016</mark>
Curly Lambeau	Green Bay	14 - 1934-1947
Curly Lambeau	Green Bay	12 - 1921-1932
George Halas	Chicago	10 - 1933-1942
John Madden	Oakland	10 - 1969-1978

10-WIN SEASONS

Bill Belichick has coached the Patriots to 14 straight seasons with 10 or more wins, adding to his NFL record streak. In 2011, Belichick became the first coach in NFL history with nine straight seasons with at least 10 victories. George Seifert has the second most consecutive 10-win seasons with eight from 1989-1996 for San Francisco.

11 ON 14

Bill Belichick passed Don Shula (13) for most 11 win seasons in NFL history after leading the Patriots to 11 wins in 2016, his 14th 11-win season. Belichick has thirteen11-win seasons with New England and one with Cleveland.

NFL HEAD COACHES WITH THE MOST 11-WIN SEASONS

Bill Belichick	14
Don Shula	13
Tom Landry	10

<u>A DOZEN TIMES 11</u>

Bill Belichick owns the NFL record among head coaches with 11 seasons of 12 or more wins. He owns the record with seven consecutive 11 win seasons (2010-16). Tony Dungy (2003-08) and Tom Landry (1976-81) are second with six straight 11-win seasons.

NFL HEAD COACHES WITH THE MOST 12-WIN SEASONS

Head Coach	Team(s)	12-win Seasons
Bill Belichick	NE	11
Don Shula	BAL, MIA	8
Tony Dungy	IND	6
Tom Landry	DAL	6
Marty Schottenheimer	CLE, KC, SD	5

FIRST WITH 14 WINS IN 5 SEASONS

Bill Belichick guided the Patriots to an NFL-best 14-2 record in 2016, becoming the first head coach ever to win at least 14 regular-season games in five separate seasons. Only four other coaches — San Francisco's George Seifert (3), Washington's Joe Gibbs (2), Chicago's Mike Ditka (2) and Miami's Don Shula (2) — have more than one 14-win season.

BELICHICK'S DIVISIONAL SUCCESS HEAD COACHES WITH THE HIGHEST WINNING PERCENTAGE AGAINST DIVISION OPPONENTS

	(SINCE 1970 - MINIMUM (60 GAMES)	
Head Coach	Teams	W-L-T	Win Pct.
Mike McCarthy	Green Bay	48-17-1	.735
George Allen	LA Rams/Washington	42-18-2	.700
Bud Grant	Minnesota	69-31-1	.688
Tom Landry	Dallas	101-46-0	.687
	Cleveland/New England	93-45-0	.674
Marty Schottenheir	ner CLE/KC/SD/WAS	95-51-0	.651
THE HEAD COACHES V	VITH THE MOST WINS AGAINST	DIVISION OPPONEN	ITS SINCE 1970
Head Coach	Teams	Wins vs. Div.	Opponents
Don Shula	Miami		132
Tom Landry	Dallas		101
Dan Reeves	DEN/NYG/ATL		95
Marty Schottenheimer	CLE/KC/SD/WAS		95
Bill Belichick	CLE/NE		93





DIVISION TITLES RECORD

Bill Belichick guided the Patriots to the AFC East title in 2016. His 14 division titles are the most by a head coach since the 1970 merger. Don Shula is second with 11 division titles since the merger. Overall, Belichick's 14 division titles are the most in NFL history among NFL head coaches. Shula and Tom Landry are second with 13 titles.

BELICHICK'S PATRIOTS RENAISSANCE

Once head coach Bill Belichick implemented his coaching design on the Patriots, his approach has given him the best record of any NFL head coach who has coached over 40 games since 2001 (including the postseason).

NFL COACHES' RECORDS SINCE 2001

COACH	TEAM	W	L	Т	PCT.
Bill Belichick	New England	222	70	0	.760
Tony Dungy	Tampa Bay/Indianapolis	101	41	0	.711
Jim Harbaugh	San Francisco	49	22	1	.688
Bill Cowher	Pittsburgh	70	35	1	.665
Mike Tomlin	Pittsburgh	113	63	0	.642
Mike McCarthy	/ Green Bay	125	70	1	.640
Pete Carroll	Seattle	80	47	1	.629
Bruce Arians	Arizona	43	25	1	.630
Mike Martz	St. Louis	46	29	0	.613
Andy Reid	PHIL/KC	169	109	0	.608
John Harbaugh	Baltimore	97	64	0	.602

ABOVE THE CENTURY MARK

Bill Belichick has an overall record of 264-126. He joins Don Shula and George Halas as the only coaches with 100 more wins than losses.

MOST WINS NFL COACHES

HEAD COACH	TEAM(S)	RECORD
Don Shula	BAL, MIÁ	347-173-6
George Halas	Chicago	324-151-31
Bill Belichick	CLE, NE	264-126-0

500+ FOR THREE STRAIGHT YEARS

Bill Belichick is the first head coach in NFL history to lead a team to three straight 500-point seasons (2010-12). The Patriots are the first franchise in NFL history to score 500 or more points in four seasons (2007-589, 2010-518, 2011-513 and 2012-557). St. Louis is the only other team to have done it three times (1999-526, 2000-540, 2001-503).

1ST-TIME QBS 6-0 UNDER BELICHICK

Under head coach Bill Belichick, quarterbacks are 6-0 in their first career starts.

QB	Game	<u>Score</u>
Todd Philcox	Cleveland at LA Rams (9/20/93)	28-16 (W)
Eric Zeier	Cleveland at Cincinnati (10/29/95)	29-26 (W)
Tom Brady	Patriots vs. Indianapolis (9/30/01)	44-13 (W)
Matt Cassel	Patriots at NY Jets (9/14/08)	19-10 (W)
Jimmy Garoppolo	Patriots at Arizona (9/11/16)	23-21 (W)
Jacoby Brissett	Patriots vs. Houston (9/22/16)	27-0 (W)

POSTSEASON PROWESS

BEST POSTSEASON RECORDS IN NFL HISTORY

	(minimum of 1	O games)		
COACH	TEAM(S)	W	L	PCT.
Vince Lombardi	GB/WAS	9	1	.900
Tom Flores	Oakland	8	З	.727
Bill Belichick	CLE/NE	26	10	.722
Bill Walsh	San Francisco	10	4	.714
Joe Gibbs	Washington	17	7	.708
Jimmv Johnson	DAL/MĪA	9	4	.692

MOST POSTSEASON GAMES AS A HEAD COACH

HEAD COACH GAMES Bill Belichick (Cleveland/New England) 36 36

Tom Landry (Dallas) Don Shula (Baltimore/Miami)

PLAYOFF SUCCESS

36

MOST	PLAYOFF WINS BY AN NFL HEAD	О СОАСН
HEAD COACH	TEAM(S)	WINS
Bill Belichick	Cleveland Browns, NE Patriots.	<mark>26</mark>
Tom Landry	. Dallas Cowboys	20
Don Shula	. Baltimore Colts, Miami Dolphins .	19
Joe Gibbs	. Washington Redskins	17
Chuck Noll	. Pittsburgh Steelers	16

TEN SB APPEARANCES ARE A RECORD

Super Bowl LI was Bill Belichick's 10th Super Bowl in his career, the most appearances by an NFL coach in history.

MOST SUPER BOWL APPEARANCES AS A HEAD COACH OR ASSISTANT

HEAD COACH	SUPER BOWLS	
Bill Belichick	k 10 (seven as a head coach)	
Dan Reeves	7 (four as a head coach)	
Don Shula	6 (six as head coach)	
Tom Landry	5 (five as a head coach)	
Chuck Noll	5 (four as a head coach)	
Marv Levy	5 (four as a head coach)	

11 CONFERENCE CHAMPIONSHIP GAMES

Bill Belichick reached his 11th conference championship game as a head coach in 2016, to move past Tom Landry (10) for the most since the 1970 merger.

Head Coach	Conference Championships
Bill Belichick	11
Tom Landry	10
Don Shula	7
Chuck Noll	7
John Madden	6
Bill Cowher	6

SUPER COMEBACK


Bill Belichick coached the Patriots back from a 25-point deficit to win Super Bowl LI. A comeback of that magnitude is extremely rare. There had been 2,656 games where a team led by 25 points or more in NFL history, including the postseason. Teams are 2,647-7-2, a winning percentage of .997.





CAREER NOTES

Tom Brady has guarterbacked the Patriots to victories in 184 of his 237 career regular season starts, compiling a .776 winning percentage and giving him the best record of any quarterback in the Super Bowl era (since 1966). Brady's 155 career wins in his first 200 starts are the most in NFL history. Peyton Manning is second with 136 wins in his first 200 career starts.





RECORDING SUCCESS

TOP WINNING PERCENTAGE IN SUPER BOWL ERA

(Since 1966, Minimum 50 Starts, Regular Season Only)						
PLAYER	TEAM(S)	YEARS	W	L	Т	PCT.
TOM BRADY	NE	2000-17	184	53	0	.776
Roger Staubach	DAL	1969-79	85	29	0	.746
Joe Montana	SF/KC	1979-94	117	47	0	.713
Russell Wilson	SEA	2012-17	57	24	1	.701

ACTIVE QUARTERBACKS WINNING PERCENTAGE

Minimum 32 Starts (two full seasons), Regular Season Only					
QUARTERBACK TEAM(S) W L T					
TOM BRADY	NE	184	53	0	.776
Russell Wilson	SEA	57	24	1	.701
Ben Roethlisberger	PIT	125	60	0	.676
Aaron Rodgers	GB	91	46	0	.664
Andrew Luck	IND	43	27	0	.614
Joe Flacco	BAL	85	55	0	.607
Matt Ryan	ATL	87	57	0	.604
Andy Dalton	CIN	56	37	2	.600
Alex Smith	SF/KC	81	56	1	.591
Cam Newton	CAR	53	40	1	.569
Drew Brees	SD/NO	131	103	0	560

11 AFC CHAMPIONSHIP GAME APPEARANCES

The Patriots have reached 11 conference championship games in the Tom Brady - Bill Belichick era (since 2001 with Brady starting at QB). By omitting the season Brady missed due to injury in 2008, the Patriots have made 11 title games in the 15 seasons with Brady as the starter.

BRADY ALL-TIME LEADER

MOST CAREER WINS BY AN NFL QUATERBACK

(REGULAR SEASON AND POSTSEASON)

Wins

<u>Uuarterback</u>
Tom Brady
Peyton Manning
Brett Favre
John Elway

209 (184 reg. season/25 postseason) IND/DEN 200 (186 reg. season/14 postseason) 199 (186 reg. season/13 postseason) ATL/GB/NYJ/MIN 162 (148 reg. season/14 postseason)

MOST GAMES OVER .500 (INCLUDING PLAYOFFS)

Games Over .500	Quarterback	W	L	<u> </u>
147	Tom Brady	209	62	0
108	Peyton Manning	200	92	0

Teams

NF

DFN

SIX 30-TD SEASON

Brady has six 30-touchdown seasons overall. The only other Patriots quarter-back to have a 30-touchdown season was Vito "Babe" Parilli in 1964 when he led the AFL with 31. Brady is one of five quarterbacks in NFL history to have 30 or more touchdown passes in at least six seasons and one of six quarterbacks in NFL history with three or more straight seasons with 30 or more touchdowns.

MOST SEASONS WITH 30-PLUS

TOUCHDOWN PASSES	
Brett Favre	9
Peyton Manning	9
Drew Brees	9
TOM BRADY	6
Aaron Rodgers	6
Philip Rivers	5
Dan Marino	4
Tony Romo	4
Eli Manning	
Kurt Warner	З

THREE-PLUS STRAIGHT 30	
TOUCHDOWN SEASONS	
Drew Brees	
Brett Favre	
Peyton Manning5 (2009-10, 12-14)	
TOM BRADY 3 (2010-2012)	
Dan Marino	
Aaron Rodgers 3 (2014-2016)	

PILING UP THE WINS

Brady is one of three NFL guarterbacks with at least 180 career wins.

	(Regular season on	ly]			
<u>RK</u>	NAME	W	L	Т	PCT.
1t.	Brett Favre	186	112	0	.624
1t.	Peyton Manning	186	79	Ο	.702
<u>3.</u>	Tom Brady	184	53	0	.776
4.	John Elway	148	82	1	.643
5.	Dan Marino	147	93	0	613
6.	Drew Brees	131	103	0	.560
7.	Ben Roethlisberger	125	60	0	.676
8.	Fran Tarkenton	124	109	6	.531
9.	Johnny Unitas	119	64	4	.647
10.	Joe Montana	117	47	0	.713
11.	Eli Manning	108	93	0	.537
12.	Terry Bradshaw	107	51	0	.677
13.	Warren Moon	102	101	0	.510

FOUR 35-TD SEASONS

Brady, who led the NFL in 2015 with 36 touchdowns, is one of four NFL guarterbacks with at least 35 touchdowns passes in four different seasons. **QBS WITH THE MOST 35+ PASSING TOUCHDOWNS IN NFL HISTORY**

PLAYER	<u>35+ TD SEASONS</u>
Tom Brady	4 (50-2007, 36-2010, 39-2011, 36-2015)
Peyton Manning	4 (49-2004, 37-2012, 55-2013, 39-2014)
Drew Brees	4 (46-2011, 43-2012, 39-2013, 37-2016)
Aaron Rodgers	4 (45-2011, 39-2012, 38-2014, 40-2016).
Brett Favre	3 (38-1995, 39-1996, 35-1997)





BRADY ONE OF 11

NFL PLAYERS TO AVG. 250 YARDS PER GAME

	(Minimum 50 Games)	
PLAYER	TEAM	YARDS/GAME
Drew Brees	SD/NO	
	ÓET	
Peyton Manning	IND/ DEN	
Mátt Ryan	ÁTL	
Kurt Warner	STL/ARI	
	ŃE	
Aaron Rodgers	GB	
	LA CHAR	
Dan Marino	Miami	
	CIN/OAK/ARI	
	er PIT	

BRADY AT 4,000

Brady reached 4,000 passing yards for the eighth time in his career in 2015. ALL-TIME 4,000 YARD PASSING SEASONS

		-,000 171101700	
	14	Peyton Manning	7
	11	Drew Brees	
	8	Tom Brady	
	7	Philip Rivers	
	6	Dan Marino	
	6	Brett Favre	
	6	Matt Ryan	
	6	Aaron Rodgers	
	6		Eli Manning and
	0	Matthew Staffo	rd
		TS TOP PASSING Y	
	<u>Yards</u>	Player	Year
	5,235	Tom Brady	2011
	4,827	Tom Brady	2012
	4,806	Tom Brady	2007
	4,770	Tom Brady	2015
	4,555	Drew Bledsoe	1994
	4,398	Tom Brady	2009
	4,343	Tom Brady	2013
	4,110	Tom Brady	2005
	4,109	Tom Brady	2014
	4.086	Drew Bledsoe	1996
	.,		1000
26	CAREE	R 4-TD	GAMES

Brady has thrown four or more touchdowns in 26 games - 21 four-TD games, three five-TD games and two six-TD games. The Patriots are 25-1 when Brady throws four or more TD passes. He had two 4-TD games in 2016

MOST GAMES WITH 4+ TOUCHDOWN PASSES

PLAYER	4+ TD GAMES
1. Peyton Manning	35
2. Drew Brees	31
3. Tom Brady	26
4. Brett Favre	23
5. Dan Marino	21
6. Aaron Rodgers	20
MOST GAI	VIES WITH 4+ TDS AND NO INTERCEPTIONS
PLAYER	GAMES
Tom Brady	21
Drew Brees	21
Peyton Manning	18
Aaron Rodgers	15
Brett Favre	12

SIX FOR SIX-PLUS

Brady has thrown six touchdowns in a game two times and is one of eight NFL players to have thrown at least six touchdowns in a game two times. Brady threw six touchdowns at Miami (10/21/07) and vs. Tennessee (10/18/09).

NFL PLAYERS WITH AT LEAST TWO 6+TD GAMES	

PLATER	6+ TU GAIVIES
Peyton Manning	3 (Two 6 TD games and one 7 TD Game)
George Blanda	2 games with 7 touchdowns
Y.A. Tittle	2 (1 game with 7 and 1 with 6 TDs)
Drew Brees	2 (1 game with 7 and 1 with 6 TDs)
Tom Brady	2 games with 6 touchdowns
Charley Johnson	2 games with 6 touchdowns
Ben Roethlisberger	2 games with 6 touchdowns
Aaron Rodgers	2 games with 6 touchdowns



<mark>60,000 YA</mark>RDS

Tom Brady (62,296) became the fifth NFL player to reach 60,000 passing yards and is fourth all-time on the NFL's passing list.

Player	Passing yards
1. Peyton Manning	71,940
2. Brett Favre	71,838
3. Drew Brees	66,758
4. Tom Brady	62,296
5. Dan Marino	61,361
6. John Elway	51,475
7. Warren Moon	49,325
8 .Eli Manning	48,673
9. Ben Roethlisberger	47,320
10. Fran Tarkenton	47,003

A GOOD RATIO

Brady ranks first in touchdown-to-interception ratio among quarterbacks with 400 career TD passes. He ranks third in TD-to-INT ratio overall, behind only Aaron Rodgers and Russell Wilson.

BRADY TOPS 400 CLUB IN TD/INT RATIO

	NFL AII-TIME Rank in Parentneses				
Player	Touchdowns	Interceptions	Ratio		
Tom Brady	459 (4)	152 (57)	3.02 (2)		
Peyton Manning	539 (1)	251 (9)	2.15 (7)		
Drew Brees	468 (3)	220 (18t)	2.13 (8)		
Dan Marino	420 (5)	252 (8)	1.67 (26)		
Brett Favre	508 (2)	336 (1)	1.51 (34)		
	400				

400-TD CLUB

Tom Brady is one of five NFL players with at least 400 career touchdowns.

 MOST CAREER TOUCHDOWN PASSES (regular season only) Bold active players

 RANK
 NAME
 TOUCHDOWNS

MICCI CAIL		[regular season only] L
RANK	NAME	TOUCHDOWI
1.	Peyton Manning	539
2.	Brett Favre	508
З.	Drew Brees	468
4. 5.	Tom Brady	459
5.	Dan Marino	420
6.	Fran Tarkenton	342
7.	Eli Manning	321
8.	Philip Rivers	318
9.	Ben Roethlisberger	305
10t.	Aaron Rodgers	300
1 <i>0</i> t.	John Elway	300

ONE OF THREE WITH 500 TOTAL TDS;

HAS RECORD FOR TD PASSES WIT<u>H ONE TEAM</u>

Brady is third in NFL history in all-time touchdown passes (regular season and playoffs) and ranks first for most touchdowns with one team.

ALL-TIME	ALL-TIME TOUCHDOWN PASS LEADERS (INCLUDING PLAYOFFS)				
<u>Player</u>	Years	Team(s)	Total	TD Reg. Season	Playoffs
Peyton Manning	1998-Present	IND/DEN	579	539	40
Brett Favre	1991-2010	ATL/GB/NYJ/MIN	552	508	44
Tom Brady	2000-Present	NE	522	459	63
Drew Brees	2001-present		492	468	24
Dan Marino	1983-1999	MIA	452	420	32
Fran Tarkenton	1961-1978	MIN/NYG	353	342	11
Eli Manning	2004-present	NYŚ	339	321	18
Aaron Rodgers	2005-present	GB	336	300	36
	2004-present		330	305	25

MOST TOUCHDOWN PASSES WITH ONE TEAM (INCLUDING PLAYOFFS)

<u>Player</u>	Years	Team(s)	Total TD	Reg. Season	<u>Playoffs</u>
Tom Brady	2000-Present	t NE	522	459	63
Brett Favre	1992-2007	GB	481	442	39
Dan Marino	1983-1999	MIA	452	420	32
Peyton Manning	1998-2010	IND	428	399	29

30





ECLIPSING 3K

Brady (3,554) once again reached 3,000 yards in 2016 for his 14th 3,000-yard season.

NFL RECORD FOR MOST 3,000-YARD SEASONS

- 18 Brett Favre
- 16 Peyton Manning 14 Tom Brady
- 14 Drew Brees
- 13 Dan Marino
- 12 John Elway
- 12 Eli Manning

FRANCHISE LEADING PASSER

PATRIOTS ALL-TIME LEADING PASSERS					
PLAYER	YEARS	ATT	COMP	YARDS	
Tom Brady	2000-17	8,299	5,290	62,296	
Drew Bledsoe	1993-01	4,518	2,544	29,657	
Steve Grogan	1975-90	3,593	1,879	26,886	

NFL FRANCHISE WINS LEADER

Tom Brady has 184 career regular season wins with the Patriots, the most by a starting quarterback with one team. Brady made his 208th career start against Pittsburgh (9/10/15) when he won his 161st game. It took Brett Favre 253 starts to reach 160 wins with Green Bay.

MOST WINS AS A STARTING QUARTERBACK FOR ONE TEAM

Player	Wins	Team
Tom Brady	184	New England
Brett Favre	160	Green Bay
John Elway	148	Denver
Dan Marino	147	Miami
Peyton Manning	141	Indianapolis

BRADY 300-YARD GAMES

Brady has 77 NFL games with 300 or more yards passing and the Patriots are 64-13 in those games. He is one of three players with seventy 300-yard games.

NFL QUARTERBACK 300-YARD GAMES (*ACTIVE)

PLAYER	300-YARD GAMES
Drew Brees*	107
Peyton Manning	93
Tom Brady*	77
Dan Marino	63
Brett Favre	62
Kurt Warner	52
Philip Rivers*	52

Brady had a career-best eleven 300-yard games in the 2011 season, tied for third in NFL history behind Drew Brees (13 in 2011) and Peyton Manning (12 in 2013). He had seven 300-yard games in 2015.

TOP QB HO SINCE	DME STA 1970 M					(RTS)
PLAYER	TEAM(S)	W	L	Т	PCT.	
Tom Brady	NE	118	20	0	.855	
Terry Bradshaw	PIT	75	14	0	.843	
John Elway	DEN	104	25	0	.806	

40 GAME-WINNING DRIVES

Brady has 40 game-winning drives in the fourth quarter or overtime in the regular season.

MOST GAME WINNING DRIVES IN THE FOURTH QUARTER OR OVERTIME					
	(Regular Season since 1970)				
PLAYER	TEAMS	4TH QTR GAME-WINNING DRIVES			
1. Peyton Manning	IND/DEN	54			
2. Dan Marino	Miami	47			
3. Brett Favre	GB/NYJ/MIN	43			
4t. Tom Brady	New England	40			
4t. John Elway	Denver	40			
6. Drew Brees	SD/NO	38			
7. Warren Moon	HÓU/MIN/SE	A/KC 35			
BRADY'S COMEBACKS					

Brady has engineered 51 career game winning performances to lead his team to a victory from a fourth quarter deficit or tie.

TIME REMAINING PASSING STATISTICS									
DATE		OPP.	SCORE	IN REG.	ATT	CMP	YDS	TD	INT FINAL
02/05/17		ATL**	9-28	15:00	27	21	246	1	0 (ot) 34-28
	at	NYJ	13-17	10:17	15	10	132	1	0 22-17
11/15/15	at	NYG	17-23	15:00	18	11	193	1	1 27-26
10/25/15		NYJ	16-17	15:00	17	14	150	2	0 30-23
02/01/15		SEA**	14-24	15:00	15	13	124	2	0 28-24
01/10/15		BAL*	28-28	15:00	8	9	72	1	0 35-31
12/21/14	at	NYJ	10-13	15:00	6	3	26	0	1 17-13
12/07/14	at	SD	13-14	15:00	8	7	112	1	0 23-14
12/08/13		CLE	3-19	15:00	20	16	142	2	0 27-26
/ /	at	HOU	21-24	15:00	12	8	87	0	0 34-31
11/24/13		DEN	21-24	15:00	19	12	100	1	0 (ot) 34-31
10/13/13		NO	23-27	1:13	5	2	70	1	0 30-27
/ /	at	BUF	20-21	4:31	7	7	36	0	0 23-21
10/21/12		NYJ	23-26	1:37	9	13	95	0	0 (ot) 29-26
	at	BUF	21-21	15:00	7	4	78	2	0 52-28
01/22/12		BAL*	16-20	15:00	6	3	20	0	1 23-20
12/24/11 10/16/11		MIA DAL	17-17 13-16	15:00 5:13	11 9	8 11	120 87	0 1	0 27-24 0 20-16
12/19/10		GB	21-27	13:49	9	5	82	1	0 20-16
44 105 140	at	DET	24-24	15:00	5	5	86	2	0 45-24
10/17/10	aı	BAL	10-20	14:53	24	16	156	1	1 (ot) 23-20
09/14/09		BUF	13-24	5:32	13	11	112	2	0 25-24
	at	NYG	23-28	15:00	12	8	130	1	0 38-35
		BAL	17-24	14:25	17	7	113	1	0 27-24
11/25/07	au	PHI	24-28	15:00	16	11	109	Ō	0 31-28
	at	IND	10-20	9:42	10	8	144	2	0 24-20
	at	SD*	13-21	8:35	14	9	122	1	1 24-21
12/03/06		DET	13-21	13:07	15	14	101	0	0 28-21
11/26/06		CHI	10-10	14:46	7	6	98	1	0 17-13
09/10/06		BUF	14-17	15:00	6	3	58	0	1 19-17
11/13/05	at	MIA	15-16	2:53	2	2	76	1	0 23-16
10/30/05		BUF	7-16	10:07	4	4	69	0	0 21-16
10/09/05	at	ATL	28-28	3:52	2	2	17	0	0 31-28
09/25/05	at	PIT	10-13	14:19	12	12	167	0	0 23-20
02/06/05		PHI**	14-14	15:00	4	2	33	0	0 24-21
, ,	at	BUF	17-17	15:00	4	2	8	1	0 31-17
02/01/04		CAR**	29-29	1:08	5	4	47	0	0 32-29
01/10/04		TEN*	14-14	15:00	11	6	27	0	0 17-14
, ,		IND	31-31	10:21	6	3	31	1	0 38-34
, ,		HST	13-20	3:11	14 4	10	133	1	0 (ot) 23-20
	at		23-26	2:51		5 7	58	1	0 30-26
	at		13-13	15:00	10 1	/	147 15	1	0 (ot) 19-13
10/05/03		TEN	24-27 13-24	4:40 4:59	13	8	69	0 1	0 38-30
12/29/02 11/10/02	at	MIA CHI	13-24 19-30	4.09	14	o 9	116	2	0 (ot) 27-24 0 33-30
09/22/02	at	KC	38-38	0:00	5	4	46	0	0 (ot) 41-38
03/22/02		STL**	17-17	1:21	8	4 5	40 53	0	0 20-17
01/19/02		OAK*	3-13	15:00	27	20	138	0	0 (ot) 16-13
	at.	BUF	6-9	5:57	13	9	116	Ō	O (ot) 12-9
	at	NYJ	14-16	15:00	7	6	56	Ō	0 17-16
10/14/01		SD	16-26	8:48	18	13	130	1	O (ot) 29-26
	re fr								* Super Bowl





LATE GAME WINNER

Brady now has seven career games in which he threw a game-winning touchdown pass in the final minute of the game to turn a Patriots deficit into a Patriots win. 11/10/02 at Chicago* W 33-30

The Patriots trailed 30-25 when Brady threw a 20-yard touchdown to David Patten with 21 seconds left to give the Patriots a 33-30 win. *-Champaign, III.

<u>11/3/03 at Denver W 30-26</u>

The Patriots trailed 26-23 when Brady threw an 18-yard touchdown to David Givens with 30 seconds left to give the Patriots a 30-26 win.

<u>12/3/07 at Baltimore W 27-24</u>

The Patriots trailed 24-20 when Brady threw an 8-yard touchdown to Jabar Gaffney with 44 seconds left to give the Patriots a 27-24 win.

<u>9/14/09 vs. Buffalo W 25-24</u>

The Patriots trailed 24-19 when Brady threw a 16-yard touchdown to Ben Watson with 50 seconds left to give the Patriots a 25-24 win.

<u>10/16/11 vs. Dallas W 20-16</u>

The Patriots trailed 16-13 when Brady threw an 8-yard touchdown pass to Aaron Hernandez with 22 seconds left to give the Patriots a 20-16 win.

<u>10/13/13 vs. New Orleans W 30-27</u>

The Patriots trailed 27-23 when Brady threw a 17-yard touchdown pass to Kenbrell Thompkins with five seconds left to give the Patriots a 30-27 win.

12/08/13 vs. Cleveland W 27-26

The Patriots trailed 26-21 when Brady threw a 1-yard touchdown pass to Danny Amendola with 31 seconds left to give the Patriots a 27-26 win.

52 - THREE TD; NO INT

Tom Brady had his 52nd game with three touchdowns and no interceptions in the win at New Orleans (9/17/17) to set the NFI record for most such games. The Patriots are 50-2 (.962) in such games.

PLAYER MOST GAMES WITH 3+ TD PASSES AND 0 INT.

52
51
41
39
36

TOM BRADY'S RECORD AS A STARTER

	REG. SEASON	PLAYOFFS	TOTAL
Overall	184-53	25-9	209-62
Home:	101-17		118-20
Road:			91-42
By Yardage Tota	I		
Less than 200:			40-17
200-299:			
300 or more:			73-16
Other Records			
On Artificial Turf:	115-18		129-23
Temp Below 40: .			
Thanksgiving or la	ater: 69-17		
Leading at Halftin	ne: 143-17		
Leading after 3 G	ltrs: 153-10		169-13
Overtime:			
Passer rating >1	00.0: 105-6		117-6
*-Includes seven Supe	r Bowls at neutral site	s	

12-WIN SEASONS

Since entering the NFL in 2000, Tom Brady's teams have reached 12 regular-season wins in 11 different seasons, tied with Peyton Manning for the most. STARTING QBS WITH THE MOST 12-WIN REGULAR SEASONS IN NFL HISTORY

PLAYER	SEASONS
Tom Brady	11
Peyton Manning	11
Brett Favre	6
John Elway	4
Jim Kelly	4

Tom Brady earned his NFL record 14th division championship in 2016.

QUARTERBACK	CAREER DIVISION TITLES
Tom Brady	14
Peyton Manning	12
Joe Montana	9

MOST WINS IN 200 STARTS

Brady had 155 career regular season wins in his first 200 regular-season starts (.775 win pct.). Peyton Manning is second with 136 victories in his first 200 starts.

MOST WINS BY A STARTING QB THROUGH 200 REGULAR SEASON STARTS

Quarterback	Wins Through 200 Starts

Tom Brady	155
Peyton Manning	136
Dan Marino	125
John Elway	124

FOURTH TO REACH 5,000 COMPLETIONS

Tom Brady now has the fourth-most completions by an NFL quarterback,

MOST PASS COMPLETIONS IN NFL HISTORY

1. Brett Favre	6,300
2. Peyton Manning	6,125
3. Drew Brees	5,890
4. Tom Brady	5,290
5. Dan Marino	4,967
6. John Elway	4,123
7. Eli Manning	4,101

THIRD-BEST QB RATING

PLAYER	YEARS	TEAM	<u>RATING</u>
Aaron Rodgers	2005-17	Green Bay	103.8
Russell Wilson	2012-17	Seattle	98.9
Tom Brady	2000-17	New England	<mark>l 97.3</mark>
Tony Romo	2004-16	Dallas	97.1
Steve Young	1985-99	TB/SF	96.8
Peyton Manning	1998-15	IND/DEN	96.5
Drew Brees	2001-17	SD/NO	96.4
Philip Rivers	2004-17	LA Chargers	94.9





MOST TD THROWS COACH/QB TANDEM

Tom Brady has thrown 456 career touchdowns under head coach Bill Belichick, the most touchdowns among any head coach/starting quarterback tandem.

(Regular Season Only)		

BRADY UNDEFEATED AGAINST 7

Brady is undefeated against seven teams – Atlanta (4-0), Chicago (4-0), Dallas (4-0), Detroit (4-0), Jacksonville (5-0), Minnesota (4-0) and Tampa Bay (3-0). Brady is most successful against Buffalo, with a 26-3 career record and the non-divisional team he has beaten the most is Indianapolis (9-3).

NO PLACE LIKE HOME

Tom Brady made his 100th career home start against Chicago on Oct. 26, 2014. The win over Chicago gave Brady an 87-13 home record in his first 100 home starts, the best in NFL history since the merger for a quarterback with at least 50 starts.

BEST HOME REGULAR SEASON STARTING RECORDS (MINIMUM 40 STARTS)

<u>Player</u>	Record
Tom Brady	101-17 (.856)
Terry Bradshaw	67-12 (.848)
Roger Staubach	49-10 (.831)
John Elway	95-23 (.805)
Aaron Rodgers	54-14(.794)
Joe Flacco	54-16 (.771)

BEST HOME REGULAR SEASON STARTING RECORD IN FIRST 100 STARTS

<u>Player</u>	Record
Tom Brady	87-13 (.870)
Brett Favre	82-18 (.820)
John Elway	77-23 (.770)
Peyton Manning	74-26 (.740)

WINNINGEST COACH/QB TANDEM

Bill Belichick and Tom Brady have the best winning percentage and most wins for a head coach/starting quarterback tandem since the 1970 merger.

WINNINGEST COACH/QB TANDEMS SINCE 1970 (Regular Season Only – by winning percentage)					
Quarterback/Head Coach	Team	W	L	Т	Pct.
Tom Brady/Bill Belichick	NE	184	53	0	.776
Peyton Manning/Tony Dungy	IND	85	27	Ο	.759
Ken Stabler/John Madden	OAK	60	19	1	.756
Jim McMahon/Mike Ditka	CHI	46	15	0	.754
WINNINGEST COA	CH/QB TANK	DEMS S	SINCE	197	0
(Regular S	eason Only - b	y victorio	es)		
<u>Quarterback/Head Coach</u>	Team	W	L	<u> </u>	Pct.
Tom Brady/Bill Belichick	NE	184	53	0	.776
Terry Bradshaw/Chuck Noll	PIT	107	51	0	.677
Dan Marino/Don Shula	MIA	116	68	0	.630
WINNINGEST COACH/QB TANDEMS					
(Notable Combinations)					
Quarterback/Head Coach	Wins		<u>ff App</u>	S	NFL Titles
Tom Brady/Bill Belichick	184	· · · · ·	14		5
Dan Marino/Don Shula	116		7		0
Terry Bradshaw/Chuck Noll	107		10		4
Roger Staubach/Tom Landry	85		10		2
Bart Starr/Vince Lombardi	77		6		5
Joe Montana/Bill Walsh	75		7		3

BRADY EXTENDS DIV. TITLE MARK

Tom Brady extended his NFL record by leading the Patriots to their eighth straight division title in 2016.

NFL RECORD FOR MOST CONSECUTIVE DIVISION TITLES BY A STARTING QB

<u>Player</u>	Team	Consecutive Division Titles
Tom Brady	Patriots	8 (2009-2016)
Terry Bradshaw	Steelers	6 (1974-1979)
Fran Tarkenton	Vikings	6 (1973-1978)

NFL RECORD FOR MOST DIVISION TITLES

<u>Player</u>	Career Division Titles
Tom Brady	14
Peyton Manning	12
Joe Montana	9
Brett Favre	8
Terry Bradshaw	7
John Elway	7

FRIENDLY CONFINES

Brady is 51-2 at home against the AFC since 2007. His only losses at home against AFC opponents since 2007 was the season finale in 2014 when the Patriots lost to Buffalo, 17-9, on Dec. 28. 2014 and the 2017 season-opener. Since 2007, Brady is 64-7 overall at home in the regular season. That is more wins than four teams have (home and away) combined during that span.

Oakland – 61 Jacksonville – 54 Cleveland – 48 Los Angeles Rams - 47

MOST STARTS UNDER ONE HC

Tom Brady made his 185th career start at Carolina on Nov. 18, 2013, all under Bill Belichick. It is the most starts by a quarterback under one head coach in NFL history. Brady surpassed Dan Marino, who had 184 career starts under head coach Don Shula. Brady now has 237 career starts under Belichick.

14 GAMES WITH 300 YARDS, 4 TDS & O INTS

Tom Brady had his 14th NFL game with 300 yards, four touchdowns and no interceptions at Buffalo (10/30/16), second in NFL history to the 18 such games by Drew Brees.

NFL RECORD FOR ATTEMPTS BETWEEN INTS

Tom Brady attempted 358 consecutive regular-season passes without an interception, a streak spanning from Oct. 17, 2010-Sept. 1, 2011. Brady eclipsed Bernie Kosar's record on Dec. 26, 2010 at Buffalo.

MUSTCONSE	CUTIVE PASS ATTEMPTS WI	HOUT AN INTERCEPTION
358	Tom Brady (Patriots)	2010-11
312	Alex Smith (Kansas City)	2015
308	Bernie Kosar (Cleveland)	1990-91
294	Bart Starr (Green Bay)	1964-65
279	Jeff George (IND/ATL)	1993-94
277	Rich Gannon (Oakland)	2001
271	Jason Campbell (Washington)	2007-08

TIED FOR FIRST IN DISTINCT HONOR

Tom Brady has earned 27 AFC Player of the Week honors, to tie Peyton Manning for the most in NFL history. Brady was named AFC Offensive Player of the Week for Week 5 and Week 10 in 2016. Brady was named Offensive Player of the Month for October in 2016. It is his 9th Player of the Month award, surpassing Peyton Manning (8) for the most in NFL history.

CAREER PLAYER OF THE WEEK AWARDS

<u>Player</u>	Career	Team	POW Awards
Tom Brady	2000-present	Patriots	27
Peyton Manning	1998-present	Colts/Broncos	27
Dan Marino	1983-1999	Dolphins	18
Brett Favre	1991-2010	Packers, Jets, Vikin	gs 16
John Elway	1983-1998	Broncos	15





BEST TD/INT RATIO IN NFL HISTORY

Tom Brady threw 28 touchdown passes and just two interceptions in 2016 for an NFL-best TD/INT ratio of 14.0.

(MIIMU	M OF 20 TO	UCHDOWNS)
PLAYER	TD/INT	RATIO
Tom Brady (NE-2016)	28/2	14.00
Nick Foles (Philadelphia -2013)	27/2	13.50
Tom Brady (NE-2010)	36/4	9.00
Aaron Rodgers (GB-2014)	38/5	7.60
Aaron Rodgers (GB-2011)	45/6	7.50
Tom Brady (NE-2007)	50/8	6.25

MOST GAMES PLAYED AS A PATRIOT

Tom Brady passed Bruce Armstrong at Dallas (10/11/15) with his 213th game played in a Patriot uniform.

Player	Games Played	
Tom Brady	239	
Bruce Armstrong	212	
Julius Adams	206	

SECOND PATRIOT WITH 200 STARTS

Tom Brady (237) is the second New England Patriots player to start in at least 200 games. Patriots Hall of Fame OL Bruce Armstrong started in 212 games during his career.

200-PLUS STARTS

Tom Brady is one of ten NFL quarterbacks with at least 200 career starts in the regular season.

MOST	NFL STARTS BY AN NFL QUARTERBACK
<u>Player</u>	Starts
Brett Favre	298
Peyton Manning	265
Dan Marino	240
Fran Tarkenton	239
Tom Brady	237
Drew Brees	234
John Elway	231
Vinny Testaverde	214
Warren Moon	203
Eli Manning	201

ELITE COMPANY

Tom Brady (237 starts in the regular season and 34 postseason starts) and Pro Football Hall of Famer Jerry Rice (284 regular season starts and 29 postseason starts) are the only NFL players with at least 200 regular-season starts and at least 25 postseason starts.

MOST VALUABLE PLAYERS

MOST ASSOCIATED PRESS NFL MVP AWARDS Peyton Manning 5

Brett Favre 3

Tom Brady 2* (2007 and 2010) Joe Montana 2 Aaron Rodgers 2* Johnny Unitas 2 Kurt Warner 2 Steve Young 2 *Active

74

BRADY BEATS BUFFALO

Tom Brady owns a 26-3 record against the Buffalo Bills. He has more wins against Buffalo than any other NFL team. The New York Jets are second with 23 wins on Brady's list. Brady's 26 wins against Buffalo are the tied with Brett Favre (26 wins against Detroit) for the most against a single opponent. MOST WINS BY A STARTING QUARTERBACK AGAINST AN OPPONENT

(REGULAR SEASON)

Player	Wins
Tom Brady	26 wins against Buffalo
Brett Favre	26 wins against Detroit
Tom Brady	23 wins against New York Jets
Brett Favre	23 wins against Chicago
Dan Marino	22 wins against Indianapolis

40 YEAR-OLD QUARTERBACKS

Tom Brady joined just 12 other quarterbacks since the 1970 merger to start an NFL game past the age of 40. The oldest player to attempt a pass in a game was George Blanda at age 48 as a member of the Oakland Raiders in the final game of his career on Dec. 21, 1975. Blanda finished with one completion on three attempts for 11 yards. Brady is the fourth Patriots player to play at 40, joining Doug Flutie (43-2005), Vinny Testaverde (43-2006) and Junior Seau (40-2009).

40 YEAR OLDS TO START AT QB SINCE 1970				
Player	Age at Last Start	Date of Last Start		
Steve DeBerg/ATL	44 years, 9 mos.	10/25/1998 at NYJ		
Warren Moon⁄KC	44 ýears, O mos.	11/26/2000 at SD		
Vinny Testaverde/CAR	44 years, 0 mos.	12/9/2007 at JAX		
Doug Flutie/SD	42 years, 2 mos.	1/2/2005 vs. KC		
Earl Morrall/MIA	41 ýears, 6 mos.	12/1/1975 vs. NE		
Brett Favre/MIN	41 years, 2 mos.	12/20/2010 vs. CHI		
Len Dawson/KC	40 ýears, 5 mos.	12/7/1975 vs. SD		
Vince Evans/OAK	40 ýears, 5 mos.	12/3/1995 vs. KC		
Johnny Unitas/SD	40 years, 5 mos.	10/7/1973 at PIT		
Matt Hasselbéck/IND	40 ýears, 3 mos.	12/27/2015 at MIA		
Sonny Jurgensen/WAS	40 ýears, 3 mos.	12/15/1974 vs. CHI		
Brad Johnson/DAL	40 ýears, 1 mos.	11/2/2008 at NYG		

In NFL history, 13 other QBs aged 40+ have started at least 1 game.

STARTING QUARTERBACKS AT AGE 40-OR-OLDER NFL HISTORY					
Player	W-L	TD-INT	Rating		
Sonny Jurgensen Brett Favre Len Dawson Matt Hasselbeck Warren Moon Doug Flutie Steve DeBerg Earl Morrall Vinny Testaverde Vince Evans Charlie Conerly Johnny Unitas Brad Johnson	3-1 13-12 13-14 5-3 11-14 3-3 0-1 2-0 8-17 8-17 8-17 1-2 2-1 1-2	11-5 36-25 5-4 9-5 37-25 37-25 37-25 37-25 37-25 3-7 6-8 7-6 3-7 2-5	94.5 90.2 90.0 84.0 80.4 80.4 80.4 74.2 72.3 71.5 61.8 40.0 50.5		



BRADY HAS LOW INTERCEPTION PCT

Tom Brady threw just two interceptions in 432 pass attempts in 2016 for an int PCT of 0.46, fourth best ever in a single season . NFL INTERCEPTION PERCENTAGE (150 MIN ATTEMPTS)

	NFL INTERCEPTION PERCENTAGE (150 I	VIN ATTEM
Rank	Player	Int. Pct.
1.	Brian Hoyer (CHI) 2016 (200-0)	0.00
2.	Damon Húard (KĆ) 2006 (244-1)	0.41
З.	Josh McCown (CHI) 2013 (224-1)	0.45
3. <mark>4.</mark> 5.	Tom Brady (NE) 2016 (432-2)	0.46
5.	David Garrard (JAC) 2005 (168-1)	0.60
6.	Nick Foles (PHI) 2013 (317-2)	0.63
7.	Joe Ferguson (BÚF) 1976 (151-1)	0.66
8.	Sam Bradford (MIN) 2016 (519-4)	0.77
9.	Tom Brady (NE) 2010 (492-4)	0.81
10.	Dak Presscott (DAL) 2016 (459-4)	0.87
11t.	Steve DeBerg (KC) 1990 (444-4)	0.90
11t.	Sam Bradforď (MIŃ) 2016`(552-5́)	0.90

BRADY AT 4,000 YARDS

Brady owns eight of the 10 4,000-yard passing seasons in Patriots history.

PATRIOTS TOP PASSING YARDS/SEASON

YARDS	PLAYER	YEAR
5,235	Tom Brady	2011
4,827	Tom Bradý	2012
4,806	Tom Bradý	2007
4,770	Tom Bradý	2015
4,555	Drew Bledsoe	1994
4,398	Tom Brady	2009
4,343	Tom Bradý	2013
4,110	Tom Bradý	2005
4,109	Tom Bradý	2014
4,086	Drew Bledsoe	1996





BRADY WINS TOUCHDOWN CROWN

Tom Brady finished the 2015 season with an NFL-leading 36 touchdowns. Brady has led the league in touchdown passes four times in his career (2002-28 tds, 2007-50 tds, 2010-36 tds and 2015-36 tds) and ties Drew Brees, Len Dawson, Brett Favre, Peyton Manning, Johnny Unitas and Steve Young for the most seasons leading the league in touchdown passes with four.

CAREER HIGH COMPLETIONS

Tom Brady set a career high in completions in 2015 with 402. Brady's previous best was 401 completions in 2011 and 2012. Brady (3) joins Drew Brees (9), Matt Ryan (4) and Peyton Manning (3) for the most seasons with 400 completions.



BRADY THROWS FOR SECOND-HIGHEST TOTAL

Tom Brady threw for 466 yards at Buffalo (9/20/15), the second-highest single-game mark of his career and the most ever against Buffalo, eclipsing the 464 yards by George Blanda in 1961.

MOST PASSING YARDS IN A GAME IN PATRIOTS HISTORY							
Player	Date	Opp	Att	Cmp	Yds	TD	Int
Tom Brady	9/12/11	MIÀ	48	32	517	4	1
Tom Bradý	9/20/15	BUF	59	38	466	З	0
Tom Bradý	9/17/17	NO	39	30	447	З	0
Tom Bradý	12/16/12	SF	65	36	443	1	2
Tom Bradý	11⁄/03⁄/13	PITT	33	23	432	4	0
Drew Bledsoe	11/13/94	MIN	70	45	426	3	Ō
Drew Bledsoe	11/23/98	MIA	54	28	423	2	ē
Tom Brady	9/18/11	SD	40	31	423	3	ō
Torr Drudy	0/10/11	00	40	01	420	0	0

50-YARD DOUBLE DOWN

Brady has thrown at least two 50-yard passes in the same game 11 times in his career. His career best came in 2009 with three 50-yard strikes in one game

BRADY'S GAMES WITH AT LEAST TWO 50-YARD PASSES 10/9/05 @ Atlanta -55t (30) Bethel Johnson

-51 (1) Deion Branch

1/14/06 @ Denver *AFC Divisional Playoff Round -73 (4Q) Deion Branch -51 (2Q) Andre' Davis

12/31/06 @ Tennessee -62t (3Q) Reche Caldwell -52 (1Q) Corey Dillon

12/9/07 vs. Pittsburgh -63t (20) Randy Moss -56t (30) Jabar Gaffney >Flea-flicker w/R. Moss

11/15/09 @ Indianapolis -63t (2Q) Randy Moss -55 (1Q) Randy Moss

12/06/09 @ Miami -58t (1Q) Randy Moss -58 (2Q) Wes Welker -81t (3Q) Sam Aiken

- 11/22/12 @ NY Jets -83t (2Q) Shane Vereen -56t (2Q) Julian Edelman
- 11/03/13 vs. Pittsburgh -57 (2Q) Danny Amendola -81t(4Q) Aaron Dobson
- 11/15/15 at New York Giants -76t (4Q) Rob Gronkowski -54(4Q) Brandon LaFell

10/30/16 at Buffalo -53t (1Q) Chris Hogan -53t(2Q) Rob Gronkowskil

12/04/16 vs. Baltimore -61 (2Q) James White -79t (4Q) Chris Hogan

PASSING YARD PACE

Tom Brady owns one of the nine 5,000-yard passing seasons in NFL history.

MOST PASSING YARDS IN A SEASON

Player	Yards
Peyton Manning (2013)	5,477
Dréw Brees (2011)	5,476
Tom Brady (2011)	5,235
Drew Brees (2016)	5,208
Drew Brees (2012)	5,177
Drew Brees (2013)	5,162
Dan Marino (1984)	5,084
Drew Brees (2008)	5,069
Matthew Stafford (2011)	5,038

SPREADING THE WEALTH

Brady completed passes to 10 different receivers in the win at Buffalo (10/12/14). It was the 10th time in his career he has completed passes to 10 different receivers in a game and the first time since 12/8/13 vs. Cleveland.

BRADY TD PASS RATE

Tom Brady threw for 50 touchdown passes in 2007.

QUARTERBACKS WITH 40 OR MORE TOUCHDOWN PASSES IN A SEASON

Player	<u>Touchdown Passes</u>
Peyton Manning (2013)	55
Tom Brady (2007)	50
Peyton Manning (2004)	49
Dan Marino (1984)	48
Drew Brees (2011)	46
Aaron Rodgers (2011)	45
Dan Marino (1986)	44
Drew Brees (2012)	43
Matthew Stafford (2011)	41
Kurt Warner (1999) 🏾 🏾 🏾	41
Aaron Rodgers (2016)	40
Andrew Lučk (2014)	40

THE BRADY SIX

Tom Brady was the seventh quarterback selected in the 2000 NFL Draft

QUARTERBACKS TAKEN IN THE 2000 NFL DRAFT			
Rd	Pick	Player	Taken By
1	18	Chad Pennington	NY Jets
3	65	Giovanni Carmazzi	San Francisco
3	75	Chris Redman	Baltimore
5	163	Tee Martin	Pittsburgh
6	168	Marc Bulger	New Orleans
6	183	Spergon Wynn	Cleveland
6	199	Tom Brady	New England

BRADY HANGS 50

Brady and the Patriots knocked off Jacksonville, 51-17, on Sept. 27, 2015, the eighth time that New England scored at least 50 points in a game started by Brady, the most in NFL history. Pro Football Hall of Famer Len Dawson (6) is second. Brady's eight 50-point games are more than 20 current teams have in their structure. in their entire history

Date	Opponent	Score
10/28/07	vs. Washington	52-7
11/18/07	at Buffalo	56-10
10/18/09	vs. Tennessee	59-0
9/30/12	at Buffalo	52-28
11/18/12	vs. Indianapolis	59-24
11/03/13	vs. Pittsburgh	55-31
10/26/14	vs. Chicago	51-23
9/27/15	vs. Jacksonville	51-17

300 IN A HALF

Brady had his fifth 300-yard half and his second 300-yard first half after throwing for 302 yards in the first half at New Orleans (09-17-17)

TANDO	OANIL	
367	vs. San Francisco (12-16-12)	2nd half
345	vs. Tennessee (10-18-09)	1st half
323	vs. Cleveland (12-08-13) 1	2nd half
306	at Miami (9-12-11)	2nd half
302	at New Orleans (9-17-17)	1st half





BRADY TOPS POSTSEASON STATS LISTS

Tom Brady threw three touchdown passes in the 2014 AFC Divisional Playoff game vs. Baltimore (01/10/15) to move past Joe Montana (45) for the most touchdown passes in the postseason. Brady now had 63 postseason touchdowns Brady is also the all-time leading passer in the postseason.

	lso the all-time leading passer in the pos E LEADERS: POSTSEASON TOUCH	HDOWN PASSES
PLAYER	TEAM	TOUCHDOWNS
<mark>Tom Brady</mark> Joe Montana	New England San Fran./Kansas City	63 45
Brett Favre	Green Bay/Minnesota	43
Peyton Manning	Green Bay/Minnesota Indianapolis/Denver	40
Aaron Rodgers Dan Marino	Green Bay	36
Kurt Warner	Miami St. Louis/Arizona	32 31
	,	
NFL ALL-TIME PLAYER	LEADERS: POSTSEASON TD PASS TEAM GAME	ES, SINGLE GAME TOUCHDOWNS
Tom Brady	NE AFC-D: NE vs. DEN '11	
Daryle Lamonica	OAK AFC-D: OAK vs. HOU '69	6
Steve Young	SF SB: SF vs. SD '94	6
NFL ALL-T	IME LEADERS: POSTSEASON PAS	SSING YARDS
PLAYER	TEAM	YARDS
Tom Brady Peyton Manning	New England Indianapolis/Denver	9,094 7,339
Brett Favre	Green Bay/Minnesota	5.855
Joe Montana	Green Bay/Minnesota San Fran./Kansas City	5,772
John Elway	Denver	4,964 4,787
Ben Roethlisberg	ger Pittsburgh	4,/0/
	TIME LEADERS: POSTSEASON CO	
PLAYER	TEAM New England	COMPLETIONS 831
Tom Brady Peyton Manning	Indianapolis/Denver	649
Brétt Favre	Green Bav/Minnesota	481
Joe Montana	San Fran./Kansas City	460
NFL ALL-TIME	LEADERS: POSTSEASON COMP. P	CT., SINGLE GAME
PLAYER	TEAM GAME	COMP PCT.
Tom Brady Phil Simms	NE AFC-D: NE vs. JAX '07 NYG SB: NYG vs. DEN, '86	92.9 (26-28) 88.0 (22-25)
Kurt Warner	ARI NFC-WC: ARI vs. GB '09	87.9 (29-33)
MOST	300.VARD GAMES POSTSEASON	
Most Player	300-YARD GAMES, POSTSEASON TEAM 3	OD-YARD GAMES
PLAYER Tom Brady	TEAM 3 New England	OD-YARD GAMES
PLAYER Tom Brady Peyton Manning	TEAM 3 New England Indianapolis/Denver	OD-YARD GAMES
PLAYER Tom Brady	TEAM 3 New England	OD-YARD GAMES
PLAYER Tom Brady Peyton Manning Aaron Rodgers Joe Montana Kurt Warner	TEAM 3 New England Indianapolis/Denver Green Bay SF/Kansas City STL/Arizona	OD-YARD GAMES
PLAYER Tom Brady Peyton Manning Aaron Rodgers Joe Montana Kurt Warner Drew Brees	TEAM 3 New England Indianapolis/Denver Green Bay SF/Kansas City STL/Arizona San Diego/New Orleans	OD-YARD GAMES
PLAYER Tom Brady Peyton Manning Aaron Rodgers Joe Montana Kurt Warner Drew Brees Dan Fouts	TEAM 3 New England Indianapolis/Denver Green Bay SF/Kansas City STL/Arizona San Diego/New Orleans San Diego	200-YARD GAMES 12 9 6 6 6 6 6 5
PLAYER Tom Brady Peyton Manning Aaron Rodgers Joe Montana Kurt Warner Drew Brees Dan Fouts NFL ALL-TIME LE	TEAM 3 New England Indianapolis/Denver Green Bay SF/Kansas City STL/Arizona San Diego/New Orleans San Diego EADERS: POSTSEASON TD PASSES, CO	DO-YARD GAMES 12 9 6 6 6 6 6 5 5 DNSECUTIVE GAMES
PLAYER Tom Brady Peyton Manning Aaron Rodgers Joe Montana Kurt Warner Drew Brees Dan Fouts NFL ALL-TIME LE PLAYER	TEAM 3 New England Indianapolis/ Denver Green Bay SF/Kansas City STL/Arizona San Diego/New Orleans San Diego EADERS: POSTSEASON TD PASSES, CO TEAM	DO-YARD GAMES 12 9 6 6 6 6 5 DNSECLITIVE GAMES GAMES
PLAYER Tom Brady Peyton Manning Aaron Rodgers Joe Montana Kurt Warner Drew Brees Dan Fouts NFL ALL-TIME LE PLAYER Brett Favre Tom Brady	TEAM 3 New England Indianapolis/Denver Green Bay SF/Kansas City STL/Arizona San Diego/New Orleans San Diego EADERS: POSTSEASON TD PASSES, CO TEAM GB/MIN NE	200-YARD GAMES 9 6 6 6 5 DNSECUTIVE GAMES GAMES 20 [1995-2009] 18 [2001-2011]
PLAYER Tom Brady Peyton Manning Aaron Rodgers Joe Montana Kurt Warner Drew Brees Dan Fouts NFL ALL-TIME LE PLAYER Brett Favre	TEAM 3 New England Indianapolis/Denver Green Bay SF/Kansas City STL/Arizona San Diego/New Orleans San Diego EADERS: POSTSEASON TD PASSES, CO TEAM GB/MIN	200-YARD GAMES 9 6 6 6 5 0 NSECUTIVE GAMES 6 6 5 20 (1995-2009)
PLAYER Tom Brady Peyton Manning Aaron Rodgers Joe Montana Kurt Warner Drew Brees Dan Fouts NFL ALL-TIME LE PLAYER Brett Favre Tom Brady	TEAM 3 New England Indianapolis/Denver Green Bay SF/Kansas City STL/Arizona San Diego/New Orleans San Diego EADERS: POSTSEASON TD PASSES, CO TEAM GB/MIN NE	200-YARD GAMES 9 6 6 6 5 DNSECUTIVE GAMES GAMES 20 [1995-2009] 18 [2001-2011]
PLAYER Tom Brady Peyton Manning Aaron Rodgers Joe Montana Kurt Warner Drew Brees Dan Fouts NFL ALL-TIME LE PLAYER Brett Favre Tom Brady	TEAM 3 New England Indianapolis/Denver Green Bay SF/Kansas City STL/Arizona San Diego/New Orleans San Diego EADERS: POSTSEASON TD PASSES, CO TEAM GB/MIN NE MIA	200-YARD GAMES 9 6 6 6 5 DNSECUTIVE GAMES GAMES 20 [1995-2009] 18 [2001-2011]
PLAYER Tom Brady Peyton Manning Aaron Rodgers Joe Montana Kurt Warner Drew Brees Dan Fouts NFL ALL-TIME LE PLAYER Brett Favre Tom Brady Dan Marino	TEAM 3 New England Indianapolis/Denver Green Bay SF/Kansas City STL/Arizona San Diego/New Orleans San Diego EADERS: POSTSEASON TO PASSES, OC TEAM GB/MIN NE MIA	DO-YARD GAMES 12 9 6 6 5 DNSECUTIVE GAMES CAMES 20 (1995-2009) 18 (2001-2011) 13 (1983-1995) 5 O N
PLAYER Tom Brady Peyton Manning Aaron Rodgers Joe Montana Kurt Warner Drew Brees Dan Fouts NFL ALL-TIME LE PLAYER Brett Favre Tom Brady Dan Marino	TEAM 3 New England Indianapolis/Denver Green Bay SF/Kansas City STL/Arizona San Diego/New Orleans San Diego EADERS: POSTSEASON TD PASSES, CO TEAM GB/MIN NE MIA	CO-YARD GAMES 12 9 6 6 6 6 6 6 5 0 S 0 NSECLITIVE GAMES GAMES 20 1995-2009 18 (2001-2011) 13 (1983-1995) S O NSECUTIVE GAMES Compared to the state stat
PLAYER Tom Brady Peyton Manning Aaron Rodgers Joe Montana Kurt Warner Drew Brees Dan Fouts NFL ALL-TIME LE PLAYER Brett Favre Tom Brady Dan Marino Brett Marino Brett Favre Tom Brady Dan Marino	TEAM 3 New England Indianapolis/Denver Green Bay SF/Kansas City SF/Kansas City STL/Arizona San Diego/New Orleans San Diego EADERS: POSTSEASON TO PASSES, OC TEAM GB/MIN NE MIA MIA Super Bowl LI and another MVP awar Iwins by a quarterback and the most Sup	CO-YARD GAMES 12 9 6 6 6 6 6 6 5 0 S 0 NSECLITIVE GAMES GAMES 20 1995-2009 18 (2001-2011) 13 (1983-1995) S O N S O N S O N S O N S O N S O N S O N S O N S O N S O N S O N S O N S O N S O N S D N S N S N S N S N S N S N S N S N S N S N S N S N S N S N S N S N S N S N S N </td
PLAYER Tom Brady Peyton Manning Aaron Rodgers Joe Montana Kurt Warner Drew Brees Dan Fouts NFL ALL-TIME LE PLAYER Brett Favre Tom Brady Dan Marino Brett Havre Mith the win in most Super Bowl OBS WITH 3 OR PLAYER	TEAM 3 New England Indianapolis/ Denver Green Bay SF/Kansas City SF/Kansas City STL/Arizona San Diego/New Orleans San Diego SADERS: POSTSEASON TD PASSES, CO TEAM GB/MIN NE MIA Super Bowl LI and another MVP awar Iwins by a quarterback and the most Super MORE SUPER BOWL VICTORIES TEAM WINS	CO-YARD GAMES 12 9 9 6 6 6 6 6 5 13 19 5 13 13 19 3 13 19 3 13 19 3 13 14 19 3 14 14 14 14 14 14 14 14 14 14 14 14 14 14 14 14 14 <th14< th=""> <th14< td="" th<=""></th14<></th14<>
PLAYER Tom Brady Peyton Manning Aaron Rodgers Joe Montana Kurt Warner Drew Brees Dan Fouts NFL ALL-TIME LE PLAYER Tom Brady Dan Marino Brett Favre Tom Brady Dan Marino Brett Favre Tom Brady OBS WITH 3 OR PLAYER Tom Brady	TEAM 3 New England Indianapolis/Denver Green Bay SF/Kansas City SF/Kansas City STL/Arizona San Diego San Diego ADERS: POSTSEASON TD PASSES, CO TEAM GB/MIN NE MIA NE Super Bowl LI and another MVP awar Iwins by a quarterback and the most Super MORE SUPER BOWL VICTORIES TEAM NE WINS	CO-YARD GAMES 12 9 9 6 6 6 6 6 5 13 19 5 13 13 19 3 13 19 3 13 19 3 13 14 19 3 14 14 14 14 14 14 14 14 14 14 14 14 14 14 14 14 14 <th14< th=""> <th14< td="" th<=""></th14<></th14<>
PLAYER Tom Brady Peyton Manning Aaron Rodgers Joe Montana Kurt Warner Drew Brees Dan Fouts NFL ALL-TIME LE PLAYER Brett Favre Tom Brady Dan Marino Brett Super Bowl OBS WITH 3 OR PLAYER Tom Brady Terry Bradshaw	TEAM 3 New England Indianapolis/Denver Green Bay SF/Kansas City STL/Arizona San Diego/New Orleans San Diego San Diego EADERS: POSTSEASON TD PASSES, CO TEAM GB/MIN NE MIA MIA Super Bowl LI and another MVP awar Wins by a quarterback and the most Su; MORE SUPER BOWL VICTORIES TEAM MIA 5 PIT 4	CO-YARD GAMES 12 9 9 6 6 6 6 6 5 7 6 6 6 6 6 6 6 6 5 7 <th7< th=""> 7 7 <</th7<>
PLAYER Tom Brady Peyton Manning Aaron Rodgers Joe Montana Kurt Warner Drew Brees Dan Fouts NFL ALL-TIME LE PLAYER Brett Favre Tom Brady Dan Marino Brett Favre Tom Brady Dan Marino Bs With the win in most Super Bowl OBS WITH 3 OR PLAYER Tom Brady Terry Bradshaw Joe Montana	TEAM 3 New England Indianapolis/Denver Green Bay SF/Kansas City STL/Arizona San Diego/New Orleans San Diego San Diego EADERS: POSTSEASON TD PASSES, CO TEAM GB/MIN NE MIA MIA Super Bowl LI and another MVP awar Wins by a quarterback and the most Sup MORE SUPER BOWL VICTORIES TEAM MA San Diego	CO-YARD GAMES 12 9 9 6 6 6 6 6 5 13 13 19 13 19 3 13 19 3 13 19 3 13 14 19 3 14
PLAYER Tom Brady Peyton Manning Aaron Rodgers Joe Montana Kurt Warner Drew Brees Dan Fouts NFL ALL-TIME LE PLAYER Brett Favre Tom Brady Dan Marino B With the win in most Super Bowl QBs WITH 3 OR PLAYER Tom Brady Terry Bradshaw Joe Montana Troy Aikman	TEAM 3 New England Indianapolis/Denver Green Bay SF/Kansas City STL/Arizona STL/Arizona San Diego/New Orleans San Diego ADERS: POSTSEASON TD PASSES, CO TEAM GB/MIN NE MIA MIA Super Bowl LI and another MVP awar Wins by a quarterback and the most Super PMCE SUPER BOWL VICTORIES 5 PIT 4 SF 4 DAL 3	OO-YARD GAMES 12 9 6 6 6 6 6 6 5 DNSECUTIVE GAMES 6 7 6 6 6 6 6 6 6 7 0 13 1983-1995 SON SON bord, Brady now has the peer Bowl MVP Awards.
PLAYER Tom Brady Peyton Manning Aaron Rodgers Joe Montana Kurt Warner Drew Brees Dan Fouts NFL ALL-TIME LE PLAYER Brett Favre Tom Brady Dan Marino Brett Favre Tom Brady Dan Marino Bs WITH 3 OR PLAYER Tom Brady Terry Bradshaw Joe Montana Troy Aikman	TEAM 3 New England Indianapolis/ Denver Green Bay SF/Kansas City STL/Arizona San Diego/New Orleans San Diego San Diego CADERS: POSTSEASON TD PASSES, CO TEAM GB/MIN NE MIA MIA RADPY IN POSTSEAS MIA Super Bowl LI and another MVP awar wins by a quarterback and the most Super MORE SUPER BOWL VICTORIES TEAM MA Spit SF 4	OO-YARD GAMES 12 9 6 6 6 6 6 6 6 5 ONSECUTIVE GAMES 6 7 6 6 6 6 6 6 7 7 7 7 8 7 9 9 7 7 7 7 8 7 9 9 13 1983-1995 9 9 9 9 9 9 9 9 9 9 9 9 9 9 9 9 9 <t< td=""></t<>
PLAYER Tom Brady Peyton Manning Aaron Rodgers Joe Montana Kurt Warner Drew Brees Dan Fouts NFL ALL-TIME LE PLAYER Brett Favre Tom Brady Dan Marino Brett Favre Tom Brady Dan Marino Bs WITH 3 OR PLAYER Tom Brady Trey Aikman Trey Aikman PLAYERS WITH PLAYER Tom Brady	TEAM 3 New England Indianapolis/Denver Green Bay SF/Kansas City STL/Arizona San Diego San Diego San Diego ADERS: POSTSEASON TD PASSES, CO TEAM GB/MIN NE MIA MIA RADPY IN POSTSEAS Super Bowl LI and another MVP awar Iwins by a quarterback and the most Super MINS MCE 5 PIT 4 SF 4 DAL 3 MULTIPLE SUPER BOWL MVP AWAP MVPS TEAM MVPS	OO-YARD GAMES 12 9 6 6 6 6 6 6 6 5 DNSECUTIVE GAMES 6 6 6 6 6 6 6 6 7 20 1995-2009 18 2001-2011 13 1983-1995 SON d, Brady now has the poer Bowl MVP Awards. Ender Bowl MVP Awards.
PLAYER Tom Brady Peyton Manning Aaron Rodgers Joe Montana Kurt Warner Drew Brees Dan Fouts NFL ALL-TIME LE PLAYER Brett Favre Tom Brady Dan Marino Brett Favre Tom Brady Dan Marino Brett Favre Tom Brady Terry Bradshaw Joe Montana Troy Aikman PLAYERS WITH PLAYER Tom Brady Joe Montana	TEAM 3 New England Indianapolis/Denver Green Bay SF/Kansas City STL/Arizona San Diego/New Orleans San Diego San Diego EADERS: POSTSEASON TD PASSES, CO TEAM GB/MIN NE MIA MIA Super Bowl LI and another MVP awar Wins by a quarterback and the most Super MORE SUPER BOWL VICTORIES 5 TEAM WINS NE 5 PIT 4 SF 4 DAL 3 MULTIPLE SUPER BOWL MVP AWAF TEAM MULTIPLE SUPER BOWL MVP AWAF MVPS NE 4 SF 3	OO-YARD GAMES 12 9 6 6 6 6 6 6 6 5 DNSECUTIVE GAMES 6 6 6 6 6 6 6 6 7 20 1995-2009 18 2001-2011 13 1983-1995 SON d, Brady now has the poer Bowl MVP Awards. Ender Bowl MVP Awards.
PLAYER Tom Brady Peyton Manning Aaron Rodgers Joe Montana Kurt Warner Drew Brees Dan Fouts NFLALL-TIME LE PLAYER Brett Favre Tom Brady Dan Marino Brett Favre Tom Brady Dan Marino Brett Favre Tom Brady Terry Bradshaw Joe Montana Troy Aikman PLAYER Tom Brady Joe Montana Terry Bradshaw	TEAM 3 New England Indianapolis/Denver Green Bay SF/Kansas City SF/Kansas City STL/Arizona San Diego San Diego ADERS: POSTSEASON TD PASSES, CO TEAM GB/MIN GB/MIN NE MIA MIA Super Bowl LI and another MVP awar wins by a quarterback and the most Sup MORE SUPER BOWL VICTORIES TEAM WINS NE 5 PIT 4 SF 4 DAL 3 MULTIPLE SUPER BOWL MVP AWARF TEAM MVPS NE 4 SF 3 GB/MIN 3	OO-YARD GAMES 12 9 6 6 6 6 6 6 6 5 DNSECUTIVE GAMES 6 6 6 6 6 6 6 6 7 20 1995-2009 18 2001-2011 13 1983-1995 SON d, Brady now has the poer Bowl MVP Awards. Ender Bowl MVP Awards.
PLAYER Tom Brady Peyton Manning Aaron Rodgers Joe Montana Kurt Warner Drew Brees Dan Fouts NFL ALL-TIVE LE PLAYER Brett Favre Tom Brady Dan Marino Brett Favre Tom Brady Dan Marino Brett Favre Tom Brady Terry Bradshaw Joe Montana Troy Aikman PLAYER Tom Brady Joe Montana Terry Bradshaw Joe Montana	TEAM 3 New England Indianapolis/Denver Green Bay SF/Kansas City STL/Arizona San Diego/New Orleans San Diego San Diego EADERS: POSTSEASON TD PASSES, CO TEAM GB/MIN NE MIA MIA Super Bowl LI and another MVP awar MIA MORE SUPER BOWL VICTORIES 5 TEAM WINS NE 5 PIT 4 SF 4 DAL 3 MULTIPLE SUPER BOWL MVP AWAF TEAM MULTIPLE SUPER BOWL MVP AWAF TEAM MULTIPLE SUPER BOWL MVP AWAF 3 PIT 4 3 MULTIPLE SUPER BOWL MVP AWAF 3 PIT 3 3 PIT 3 3 PIT 3 3	OO-YARD GAMES 12 9 6 6 6 6 6 6 6 5 DNSECUTIVE GAMES 6 6 6 6 6 6 6 6 7 20 1995-2009 18 2001-2011 13 1983-1995 SON d, Brady now has the poer Bowl MVP Awards. Ender Bowl MVP Awards.

BRADY HAS MOST PLAYOFF WINS

Tom Brady is the winningest quarterback in NFL playoff history among signal callers who have made at least 10 starts.

MOST PLAYOFF WINS BY STARTING QB IN NFL HISTORY

PLAYER	TEAM	PLAYOFF WINS
Tom Brady	New England	25
Joe Montana	San Fran./K.C.	16
Terry Bradshaw	Pittsburgh	14
John Elway	Denver	14
Peyton Manning	Indianapolis/Denver	14
Brett Favre	Green Bay	13
Ben Roethlisberger	Pittsburgh	12
Troy Aikman	Dallas	11
Roger Staubach	Dallas	11

HIGHEST PLAYOFF WIN PCT. BY STARTING QB IN NFL HISTORY

(Minimum 10 Starts)				
PLAYER	TEAM	W	L	PCT
Bart Starr	Green Bay	9	1	.900
Jim Plunkett	Oak./L.A. Raiders	8	2	.800
Terry Bradshaw	Pittsburgh	14	5	.737
Tom Brady	New England	25	9	.735
Troy Aikman	Dallas	11	4	.733
Joe Montana	San Fran./K.C.	16	7	.696
Kurt Warner	St. Louis/Arizona	9	4	.692
Russell Wilson	Seattle	8	4	.667
John Elway	Denver	14	7	.667
Joe Flacco	Baltimore	10	5	.667
Eli Manning	NY Giants	8	4	.667
MOST PLAYOFF STARTS BY A QUARTERBACK				
PLAYER	TEAM			STARTS
Tom Brady	Now England	4		2/1

Tom Brady	New England	34
Peyton Manning	Indianapolis/Denver	27
Brett Favre	Green Bay/Minnesota	24
Joe Montana	San Fran./Kansas City	23
John Elway	Denver	21

BRADY IN THE SUPER BOWL

Brady is the all-time leader in Super Bowl passing yards (2,071), completions (207), pass attempts (309) and touchdowns (15). Brady's start in Super Bowl LI was his NFL record seventh Super Bowl start, the most among all NFL players.

SUPER BOWL PASSING YARDS					
PLAYER	ATT	CON	ΛP	YARDS	
Tom Brady	309	207		2,071	
Kurt Warner	132	83		1,156	
Joe Montana	122	83		1,142	
John Elway	152	76		1,128	
Peyton Manning	155	103	3	1,001	
Terry Bradshaw	84	49		932	
SUP	ER BOWL PA	ASSING "	FOUCHDOWNS		
PLAYER	APP	EARANCI	S	TDS	
Tom Brady		7		<mark>15</mark>	
Joe Montana		4		11	
Terry Bradshaw		4		9	
Roger Staubach		4		8	
Kurt Warner		З		6	
Steve Young		2		6	
SUPER BOWL STARTS BY A QUARTERBACK					
STARTING QB	TEAM	#	AP	PEARANCES	
Tom Brady	NE	7	XXXVI, XXXVIII, X		
				.VI, XLIX, LI	
John Elway	DEN	5	XXI, XXII, XXIV, 2		
Terry Bradshaw	PIT	4		K, X, XIII, XIV	
Jim Kelly	BUF	4		XXVII, XXVIII	
Peyton Manning	IND/ DEN	4		V, XLVIII, 50	
Joe Montana	SF	4	XVI, XIX	(, XXIII, XXIV	
Roger Staubach	DAL	4	,	VI, X, XII, XIII	



TOM BRADY

BRADY'S SEVEN CONFERENCE TITLES ARE THE MOST OF ANY STARTING QB IN SUPER BOWL ERA

The 2016 AFC Championship is Tom Brady's seventh conference title, the most conference titles in NFL history during the Super Bowl Era (since 1966).

MOST CONFERENCE CHAMPIONSHIPS AS A STARTING QUARTERBACK IN SUPER BOWL ERA

STARTING QB	TEAM	#	SEASONS	SUPER BOWL APPEARANCES
Tom Brady	New England	7	2001, 2003, 2004, 2007,	XXXVI, XXXVIII, XXXIX, XLII,
			2011, 2014, 2016	XLVI, XLIX, LI
John Elway	Denver	5	1986, 1987, 1989, 1997, 1998	XXI, XXII, XXIV, XXXII, XXXIII
Terry Bradshaw	Pittsburgh	4	1974, 1975, 1978, 1979	IX, X, XIII, XIV
Jim Kelly	Buffalo	4	1990, 1991, 1992, 1993	XXV, XXVI, XXVII, XXVIII
Joe Montana	San Francisco	4	1981, 1984, 1988, 1989	XVI, XIX, XXIII, XXIV
Roger Staubach	Dallas	4	1971, 1975, 1977, 1978	VI, X, XII, XIII
Peyton Manning	Indianapolis/Denver	4	2006, 2009, 2013, 2015	XLI, XLIV, XLVIII, 50
Troy Aikman	Dallas	З	1992, 1993, 1995	XXXVII, XXXVIII, XXX
Bob Griese	Miami	З	1971, 1972, 1973	VI, VII, VIII
Ben Roethlisberger	Pittsburgh	З	2005, 2008, 2010	XL, XLIII, XLV
Fran Tarkenton	Minnesota	З	1973, 1974, 1976	VII, IX, XI
Kurt Warner	St. Louis/Arizona	З	1999, 2001, 2008	XXXIV, XXXVI, XLIII

SUPER COMBINATION

New England head coach Bill Belichick and quarterback Tom Brady won their seventh conference championship together in 2016, Three other coach/ quarterback duos have qualified for four Super Bowls - Dallas' Tom Landry and Roger Staubach; Buffalo's Marv Levy and Jim Kelly; and Pittsburgh's Chuck Noll and Terry Bradshaw.

MOST CONFERENCE CHAMPIONSHIPS BY A HEAD COACH-QUARTERBACK TANDEM

QUARTERBACK	HEAD COACH	TEAM	CONFE	RENCE TITLES	YEARS
Tom Brady	Bill Belichick	New England	7	2001, 2003, 2004, 2007, 2011, 2	2 <mark>014, 2016</mark>
Roger Staubach	Tom Landry	Dallas	4	1971, 1975, <i>1</i>	1977, 1978
Jim Kelly	Marv Levy	Buffalo	4	1990, 1991, 1	1992, 1993
Terry Bradshaw	Cuck Noll	Pittsburgh	4	1974, 1975, 1	1978, 1979

DIVISION



Tom Brady added to his NFL record with his 14th division championship in 2016. Peyton Manning has the second-most with 12 division titles.

Quarterback	Career Division Titles
Tom Brady	14
Peyton Manning	12
Joe Montana	9
Brett Favre	8
Terry Bradshaw	7
John Elway	7

BRADY OWNS NFL RECORD FOR MOST CONSECUTIVE DIVISION TITLES

Tom Brady extended an NFL record by leading the Patriots to their eighth straight division title in 2016.

<u>Player</u>	Team	Cons. Division Titles
Tom Brady	Patriots	8 (2009-16)
Terry Bradshaw	Steelers	6 (1974-79)
Fran Tarkenton	Vikings	6 (1973-78)

BRADY SET NFL RECORD FOR MOST CONSECUTIVE COMPLETIONS IN SUPER BOWL HISTORY

In Super Bowl XLVI, Brady completed a record 16 straight passes to set a new Super Bowl record. The previous record was held by Joe Montana, who had 13 straight completions in Super Bowl XXIV.

BRADY SET NFL RECORD WITH HIS 11TH CON-FERENCE CHAMPIONSHIP

Tom Brady appeared in his NFL-record 11th conference championship game in 2016, moving past Gene Upshaw and George Blanda, who played in 10 conference championship games.

BRADY POSTSEASON GAMES				
Tom Brady leads the NFL with 34 postseason games.				
<u>Player</u>	Teams	Postseason Games		
Tom Brady	Patriots	34		
Adam Vinatieri	NE/IND	30		
Jerry Rice	SF/OAK/SEA	29		
D.D. Lewis	Dallas	27		
Peyton Manning	IND/DEN	27		

GOOD THINGS COME IN THREES

Tom Brady threw three TD passes in the 2016 AFC Championship Game to tie Joe Montana for the most games with three or more touchdowns in the postseason. New England is 9-0 in those games. <u>Most 3 TD Pass Playoff Games - Since Merger</u>

Tom Brady	9
Joe Montana	9
Aaron Rodgers	7
Peyton Manning	6
Brett Favre	6





C DAVID ANDREWS

FOOTBALL FAMILY

David Andrews is the nephew of long-time NFL head coach and player $\ensuremath{\mathsf{Dan}}$ Reeves.

Andrews said the bond between the two is still strong and he still seeks Reeves' advice.

"Not many people in my family know what it's like to play in the NFL," he told the *Boston Globe.* "So he's kind of the only one I can bounce things off or someone who might understand what it's like, so it's definitely cool."

WR DANNY AMENDOLA

WEARING TROY BROWN'S #80 JERSEY

When Danny Amendola joined the Patriots in the 2013 offseason, he was assigned jersey #80, the same number worn by Patriots' Hall of Famer Troy Brown, who finished his career as the team's all-time leading receiver and punt returner.

Said Amendola on wearing Brown's jersey #80: "I talked to (Troy Brown) a little bit before I came here. I told him he's one of the greatest ever, and it's an honor to wear No. 80. I'm going to try to represent it the best I can."

RB BRANDON BOLDEN

BETTER THAN AVERAGE

RB Brandon Bolden's 8.6-yard average at Buffalo (9/30/12) is tied for the third highest ever in a single game for the Patriots among running backs with at least 15 rushing attempts. Bolden earned the FedEx Ground Player of the Week for his performance.

HIGHEST RUSHING AVERAGE/SINGLE GAME (MIN. 15 RUSHING ATTEMPTS)

<u>Player</u>	Average
Curtis Martin	9.6 (17-164 vs. Washington, Oct. 13, 1996)
Tony Collins	9.2 (23-212 vs. N.Y. Jets, Sept. 18, 1983)
Sammy Morris	8.6 (16-138 vs. Denver, Oct. 20, 2008)
Jim Nance	8.6 (17-146 at Houston, Dec. 11, 1966)
Brandon Bolden	8.6 (16-137 at Buffalo, Sept. 30, 2012)
Stevan Ridley	8.5 (15-127 at St. Louis, Oct. 28, 2012)

BOLDEN FORCES THE ISSUE

RB Brandon Bolden forced a fumble on a first-quarter kickoff vs. Houston (9/22/16) that was recovered by S Duron Harmon. It was Bolden's third career forced fumble on a kickoff.

He forced a fumble on a kickoff vs. Cincinnati (10/5/14) that was returned 9-yards for a touchdown by DB Kyle Arrington. He also forced a fumble on a kickoff at the New York Giants (11/15/15).

FOOTBALL FAMILY TRADITION

Bolden's grandfather, Frank Pitts, played 10 years in the NFL (1965-74) as a receiver for Kansas City, Cleveland and Oakland. He was with Kansas City for two Super Bowls, losing Super Bowl I and winning Super Bowl IV. Said Bolden about his grandfather, "I remember being six years old, him popping in a highlight film of Super Bowl I and IV. I've seen that tape at least 500 times."

BOLDEN BLOCK PARTY

Brandon Bolden blocked his first NFL punt in the win at San Diego (12/7/14) to give the Patriots a first down at the Chargers 25-yard line. It was the Patriots first blocked punt since Patrick Chung blocked a punt at Miami on Oct. 4, 2010.

RB REX BURKHEAD

OVERCOMING ADVERSITY

As a junior at the University of Nebraska, Rex formed a close bond with a 5-year old fan of his, Jack Hoffman, who had been diagnosed with brain cancer. During that 2011 season, Rex wore a wristband with the phrase "Team Jack – Pray" which helped bring pediatric brain cancer into the national spotlight. Burkhead hosted Hoffman for a lunch, provided a personal tour of Memorial Stadium and has since joined the board of directors of the "Team Jack Foundation," which has raised more than \$4 million dollars to fight pediatric brain cancer since 2013. Rex recently hosted a fund raiser this past offseason at his high school alma mater that raised roughly \$45,000. In 2013, Jack Hoffman's touchdown run during Nebraska's spring football scrimmage went viral and earned him an ESPY award.

OL MARCUS CANNON

OVERCOMING ADVERSITY

On April 20, 2011, just days before Texas Christian offensive line prospect Marcus Cannon was to enter the NFL Draft, he was diagnosed with non-Hodgkin's lymphoma, a treatable form of cancer found in lymph tissue. A little more than one week later, the Patriots selected Cannon in the fifth round (138th overall) of the draft with the knowledge of his illness. The Patriots placed Cannon on the Reserve/Non Football Injury list to start the 2011 season while he received treatment and recovered. Cannon was activated to the 53-man roster later that year and is now in his seventh season with the team. Cannon made a full recovery and was named the Patriots 2011 Ed Block Courage Award winner - an annual award presented to select players in the National Football League who are voted by their teammates as role models of inspiration, sportsmanship and courage.

WR BRANDIN COOKS

OVERCOMING ADVERSITY

Brandin Cooks, the youngest of four children, lost his father to a heart attack at the age of six. His mother was forced to pick up a second job at an after school program on top of her regular 3:00 a.m. shift at a local warehouse in order to keep food on the table for the boys. Eager to take some of the burden of raising four boys off his mother, Brandin committed himself to athletics where he excelled at both track and field, as well as football, on his way to earning a scholar-ship to Oregon State University.

OB JIMMY GARAPPOLO

GAROPPOLO MAKES FIRST START

Jimmy Garoppolo became just the fifth quarterback in the last 31 years to make his first regular season start in a season opening night game (Sept. 11, 2016 vs. Cardinals). Aaron Rodgers was the last (2008, win vs. Minnesota), with Philip Rivers (2006), David Carr (2002) and Brian Griese (1999) before him. Garoppolo finished 24-of-33 for 264 yards with one touchdown.





TE ROB GRONKOWSKI

RECEIVING YARDS RECORD



Rob Gronkowski finished the 2011 season with 1,327 receiving yards, surpassing San Diego's Kellen Winslow's 1980 record of 1,290 receiving yards for most receiving yards in a season by a tight end. Gronkowski [1,176] reached 1,000 yards for the third time in 2015 and had 11 touchdowns in 2015 for his fifth season with 10 or more touchdowns. The 1,176 yards led all tight ends in 2015 and is 10th all-time for a tight end in NFL history.

RECEIVING YARDS RECORD (CONT'D)

MOST RECEIVING YARDS BY TIGHT END IN THE NEL

Player	Yards	Year
Rob Gronkowski	1,327	2011
Jimmy Graham (NO)	1,310	2011
Kellen Winslow (SD)	1,290	1980
Tony Gonzalez (KC)	1,258	2004
Todd Christensen (Raiders)	1,247	1983
Jimmy Graham (NO)	1,215	2013
Jackie Smith (STL)	1,205	1967
Tony Gonzalez (KC)	1,203	2000
Pete Retzlaff (PHI)	1,190	1965
Rob Gronkowski	1,176	2015

MOST RECEIVING YARDS BY A PATRIOTS TIGHT END

Player	Yards	Year
Rob Gronkowski	1,327	2011
Rob Gronkowski	1,176	2015
Ben Coates	1,174	1994
Rob Gronkowski	1,158	2015
Rob Gronkowski	1,124	2014
Ben Coates	915	1995
Aaron Hernandez	910	2011
Marv Cook	808	1991
Don Hasselbeck	808	1981

MOST RECEPTIONS BY A PATRIOTS TIGHT END

Player	Rec.	Year
Ben Coates	96	1994
Rob Gronkowski	90	2011
Ben Coates	84	199
Rob Gronkowski	82	2014
Marv Cook	82	1991

GRONKOWSKI JOINS ELITE TE CLUB

Rob Gronkowski eclipsed 1,000 yards receiving and 10+ touchdowns for the third time in his career in 2015 and is the only tight end in NFL history with three 1,000-yard and double-digit TD seasons.

TIGHT ENDS WITH TWO 1,000-YARD RECEIVING AT 10+TD SEASONS					
Season	Rec. Yards	Touchdowns			
2011	1,327	17			
2011	1,310	11			
2013	1,215	16			
2015	1,176	11			
2014	1,124	12			
	Season 2011 2013 2013 2015	Season Rec. Yards 2011 1,327 2011 1,310 2013 1,215 2015 1,176			

GRONKOWSKI DOUBLE-DIGIT TDS

Gronkowski became the first tight end in NFL history to have five seasons with 10 or more touchdowns after reaching double-digit touchdowns in 2015.

<u>NFL TIGHT ENDS WITH MOST 10-PLUS TOUCHDOWN SEASONS</u> Rob Gronkowski 5-2010 (10), 2011 (18), 2012 (11), 2014 (11), 2015 (11)

Antonio Gates 4 Tony Gonzalez З Jimmy Graham З Dallas Clark 2 2 Vernon Davis 22 Shannon Sharpe Wesley Walls Julius Thomas 2

MOST 10-PLUS TOUCHDOWN SEASONS / PATRIOTS HISTORY 5 Rob Gronkowski – 2010-12, 2014-15 3 Randy Moss – 2007-09

- 3 Corey Dillon 2004-06
- 2 BenJarvus Green-Ellis 2010-11
- 2 Curtis Martin 1995-96

2 Stanley Morgan - 1979, 1986

GRONKOWSKI REACHES 1,000 YARDS

Rob Gronkowski (1,176) reached 1,000 yards in 2015 for the third time in his career. he is one of six NFL tight ends with at least three 1,000-yard seasons. NFL TIGHT ENDS WITH AT LEAST TWO 1,000-YARD SEASONS

Tony Gonzalez	4
Jason Witten	4
Rob Gronkowski	3
Kellen Winslow, Sr.	3
Shannon Sharpe	3
Todd Christensen	3
Greg Olsen	3
Antonio Gates	2
Jimmy Graham	2
Ozzie Newsome	2



PATRIOTS JOTES

TIGHT END TD RECORD

Gronkowski set an NFL record for most touchdowns by a tight end with 18 overall touchdowns in 2011 (17 receiving and 1 rushing).

	MOST TOTAL TDs BY A	TIGHT EN	ND IN A SINGLE NFL SEASON
18	Rob Gronkowski	NE	2011 (17 pass, 1 rush)
16	Jimmy Graham	NO	2013 (16 pass)
13	Tyler Éifert	CIN	2015 (13 pass)
13	Vernon Davis	SF	2013 (13 pass)
13	Vernon Davis	SF	2009 (13 pass)
13	Antonio Gates	SD	2004 (13 pass)

MOST TD RECEPTIONS BY A TIGHT END IN A SINGLE NFL SEASON

17	Rob Gronkowski	NE	2011
16	Jimmy Graham	NO	2013
13	Tyler Éifert	CIN	2015
13	Vernon Davis	SF	2013
13	Vernon Davis	SF	2009
13	Antonio Gates	SD	2004

SPECIAL CONNECTION

Rob Gronkowski has 6,169 receiving yards from Tom Brady and needs 132 more yards to move past Wes Welker (6,300) for the most receiving yards from Brady.

<u>Player</u>	Receptions	Receiving Yards
Wes Welker	563	6,300
Rob Gronkowski	408	6,169

DOUBL	E-DIGIT	TD SI	EASONS

Gronkowski is the first tight end in NFL history to have three straight 10-plus touchdown seasons.

CONSECUTIVE TU-PLUS	ID SEASON BY A TE/ NEL HISTORY
3 Rob Gronkowski	10 in 2010, 18 in 2011, 11 in 2012
2 Antonio Gates	13 in 2004 and 10 in 2005

Gronkowski now has 69 career touchdown receptions, third all-time by a tight end.

MOST TOUCHDOWN RECEPTIONS BY AN NFL TIGHT END

<u>Player</u>	<u>Total Career TDs</u>
Antonio Gates	112
Tony Gonzalez	111
Rob Gronkowski	69
Jason Witten	65
Shannon Sharpe	62
Jerry Smith	60
Jimmy Graham	59
Vernon Davis	57

BRADY TO GRONK ON REPEAT

THE MOST TD CONI Quarterback	NECTIONS BETWEEN Tight End	A QB AND A TE IN N Team TD Conr	
Philip Rivers	Antonio Gates	LA Chargers	85
Tom Brady	Rob Gronkowski	New England	<mark>68</mark>
Drew Brees	Jimmy Graham	New Orleans	51
Drew Bledsoe	Ben Coates	New England	45
Peyton Manning	Dallas Clark	Indianapolis	44
Sonny Jurgensen	Jerry Smith	Washington	43
Dan Fouts	Kellen Winslow	San Diego	41
John Elway	Shannon Sharpe	Denver	41
Ben Roethlisberger	Heath Miller	Pittsburgh	41
BRA	ADY TO GRONK - 6TH	PLACE ALL-TIME	
<u>Quarterback</u>	Receiver	Touchdown Connect	
Peyton Manning	Marvin Harrison		112
Steve Young	Jerry Rice		85
Philip Rivers	Antonio Gates		85
Dan Marino	Mark Clayton		79
Drew Brees	Marques Colston		72
Tom Brady	Rob Gronkowski		<mark>68</mark>
Peyton Manning	Reggie Wayne		67
Jim Kelly	Andre Reed		65
Johnny Unitas	Raymond Berry		63
Aaron Rogers	Jordy Nelson		60
Brett Favre	Antonio Freeman		57

THREE STRAIGHT 10-TD SEASONS

Gronkowski had three straight 10-touchdown seasons (10 in 2010, 18 in 2011 and 11 in 2012). Gronkowski joins Randy Moss (2007, 2008 and 2009) and Corey Dillon (2004, 2005, 2006) as the only Patriots with three straight 10-plus touchdown seasons. He is the first Patriots with five 10-plus touchdown seasons overall after reaching 11 touchdowns in 2015.

CONSECUTIVE 10-PLUS TD SEASONS / PATRIOTS HISTORY

- <mark>3 Rob Gronkowski 2010, 2011, 2012</mark>
- 3 Randy Moss 2007, 2008, 2009 3 Corey Dillon 2004, 2005, 2006
- 2 BenJarvus Green-Ellis 2010, 2011
- 2 Curtis Martin 1995, 1996

MOST 10-PLUS TOUCHDOWN SEASONS / PATRIOTS HISTORY 5 Rob Gronkowski - 2010, 2011, 2012, 2014 and 2015

3 Randy Moss – 2007, 2008, 2009

- 3 Corey Dillon 2004, 2005, 2006
- 2 BenJarvus Green-Ellis 2010, 2011
- 2 Curtis Martin 1995, 1996
- 2 Stanley Morgan 1979, 1986

GRONK THIRD FASTEST 60 TD REC

Rob Gronkowski became the third fastest player in NFL history to total at least 60 receiving touchdowns, reaching the milestone in his 71st career regular season game. Gronkowski is the fastest tight end to reach the milestone.

PLAYERS TO REACH 60 CAREER TOUCHDOWN CATCHES IN THE FEWEST GAMES

<u>Player</u>	Team	Fewest Games to 60 Rec.TDs
Lance Alworth	San Diego	64
Jerry Rice	San Francisco	69
Rob Gronkowski	Patriots	71
Tommy McDonald	Philadelphia	75
Bob Hayes	Dallas	78
Randy Moss	Minnesota	78



OFFENSIVE

GRONK GOES OVER 100 AGAIN

Gronkowski matched his personal best with five 100-yard games in 2015. He also had five in 2011. The NFL record for most 100-yard games in a season by a tight end is six by Tony Gonzalez (2004 and 2000) and Jimmy Graham (2013). The Patriots record for most 100-yard games in a season is nine by Randy Moss (2007) and Stanley Morgan (1986). Gronkowski has three 100-yard games so far in 2016.

MOST 100-YARD RECEIVING GAMES IN A SINGLE SEASON BY A TE

<u>Player</u>	Season	100-Yard Games
Tony Gonzalez	2004	6
Tony Gonzalez	2000	6
Jimmy Graham	2013	6
Rob Gronkowski	2015	5
Rob Gronkowski	2011	5

GRONK NETS 24th 100-YD GAME

Gronkowski finished with 116 yards in the win at New Orleans (09/17/17) for his 24th 100-yard receiving game, tied with Kellen Winslow for the second most by a tight end in NFL history.

NUST TUU-YARD RE	CEIVING GAIVIES IN PATRIC
Stanley Morgan	38
Wes Welker	28
Rob Gronkowski	24

	20
Rob Gronkowski	24
Randy Moss	18
MOST 100-YARD G	AMES BY A PATRIOTS TIGHT END

10031	TOO-TAND GAIVILU DT A	FATHOTS HOLL LN	-
Player	100-Yard Games		
Rob Gronkowski	24		
Ben Coates	9		

MOST 100-YARD GAMES BY A TIGHT END IN NFL HISTORY Player 100-Yard Games

Tony Gonzalez	31
Rob Gronkowski	24
Kellen Winslow	24
Jackie Smith	22
Antonio Gates	21
Jason Witten	21
Shannon Sharpe	19

|--|

MOST	TD CATCH	es in a	SEASON B	Y A PATF	RIOTS 1	ΓE
<u>Player</u>	Year	Rec	Yds	Avg	Lg	TD
Rob Gronkowski	2011	90	1327	14.7	52t	17
Rob Gronkowski	2014	82	1,124	13.7	46t	12
Rob Gronkowski	2015	72	1,176	16.3	76T	11
Rob Gronkowski	2012	55	790	14.4	41	11
Rob Gronkowski	2010	42	546	13	28	10
Ben Coates	1996	62	682	11	84t	9

Gronkowski finished the 2011 season with 90 receptions, posting the 15th season with 90 or more receptions by a tight end in NFL history

IN GOOD COMPANY

In 2011, Rob Gronkowski joined Dallas Clark, Jimmy Graham, Tony Gonzalez and Todd Christensen, as the only tight ends in NFL history with 90-plus receptions, 1,000-plus yards and 10-plus touchdown receptions in a single season. TIGHT ENDS WITH 90-PLUS RECEPTIONS, 1000-PLUS YARDS AND 10-PLUS TOUCHDOWNS IN A SEASON

<u>Player</u>	Rec.	Yards	TDs	Year
Rob Gronkowski (NE)	90	1,327	17	2011
Jimmy Graham (NO)	99	1,310	11	2011
Dallas Clark (IND)	100	1,106	10	2009
Tony Gonzalez (KC)	96	1,058	10	2008
Todd Christensen (LAR)	92	1,247	12	1983

SECOND TO ONE

Gronkowski finished the 2011 season with 18 overall touchdowns (17 receiving, 1 rushing), passing Curtis Martin (17 overall in 1996) for the second highest single season total in Patriots history.

Season	TDs
2007	23
2011	<mark>18</mark>
2016	18
1996	17
	2007 2011 2016

FINDING A WAY TO SCORE

Rob Gronkowski has the second highest touchdown per reception percentage in NFL history among players with at least 200 receptions since the $1970\,$ merger.

Player, Team	Rec	TD	Pct
Mike Quick, Philadelphia	363	61	16.8
Rob Gronkowski, New England	413	69	16.7
Wesley Walker, New York Jets	438	71	16.2
Randy Moss, MIN, OAK, NE, TEN, SF	982	156	15.9



OFFENSIVE Notes

ALL-PURPOSE PLAYER

In 2011, Gronkowski became the second tight end in NFL history to rush for a touchdown, catch a touchdown, record a tackle and return a kickoff in the same season. Bo Scaife was the first to accomplish the feat in 2006 with Tennessee.

END ZONE DOUBLE DOWN

Gronkowski's seven games with two or more touchdowns in 2011 are an NFL record for a tight end. Antonio Gates (San Diego in 2004) and Jerry Smith (Washington in 1967) each had four two-touchdown games. Gronkowski has 14 such games in his NFL career.

MOST GAMES WITH 2+ TD RECEPTIONS/SEASON

8	Randy Moss (Patriots)	2007
7	Rob Gronkowski (Patriots)	2011
7	Cris Carter (Minnesota)	1995
7	Jerry Rice (San Francisco)	1987

MOST TDS SINCE 2010

Gronkowski's 69 touchdown receptions since the start of the 2010 season are the most in the NFL. His 70 overall touchdowns during that time are tied with Dez Bryant for the most during that time.

MOST TOUCHDO	WN RECEPTIONS SINCE 2010
<u>Player</u>	<u>Touchdowns</u>
Rob Gronkowski	<mark>69</mark>
Dez Bryant	68
Calvin Johnson	62
Jordy Nelson	60
Jimmy Graham	59
MOST TOUCHDOWNS REC	CEPTIONS BY A TIGHT END SINCE 2010
Player	<u>Touchdowns</u>
<u>Player</u> Rob Gronkowski	<u>Touchdowns</u> 69
Rob Gronkowski	<mark>69</mark>
Rob Gronkowski Jimmy Graham	<mark>69</mark> 59
Rob Gronkowski Jimmy Graham Antonio Gates Jason Witten Greg Olsen	69 59 53
Rob Gronkowski Jimmy Graham Antonio Gates	<mark>69</mark> 59 53 38
Rob Gronkowski Jimmy Graham Antonio Gates Jason Witten Greg Olsen	69 59 53 38 37

FOUR 3+ TD GAMES

With his three touchdowns against Pittsburgh (9/10/15), Gronkowski tied the Patriots record for most games with three or more touchdowns (4). His four three-touchdown performances are also most in the NFL since 2010.

MOST GAMES WITH THREE OR MORE TDS (REGULAR SEASON)

4	Rob Gronkowski
4	Randy Moss
2	LeGarrette Blount
2	Billy Lott
2	Curtis Martin
2 2	Larry Garron
2	Sam Cunningham

MOST THREE-TD GAMES SINCE 2010

Player	Team	Games with three or more Rec. TDs.
Rob Gronkowski	Patriots	3
Doug Baldwin	Seahawks	3
Odell Beckham Jr.	NY Giants	2
Michael Crabtree	Oakland	2
Victor Cruz	NY Giants	2
Vincent Jackson	San Diego	2
Calvin Johnson	Detroit	2
Brandon Marshall	Chicago	2
Jordy Nelson	Green Bay	2
Demaryius Thomas	Denver	2
2		

WR CHRIS HOGAN

UNCONVENTIONAL JOURNEY

Despite a successful three year lacrosse career at Penn State, Hogan, also a standout football player in high school, said that playing college football was always in the back of his mind. Having redshirted his sophomore year of lacrosse, Hogan had an extra year of athletic eligibility following his fourth academic year at Penn State. As the football itch still lurked in the back of his mind, Chris played his final year of eligibility with the Monmouth football team, and at the end of the season, joined in on some workouts with teammates who were training for the NFL Combine.

"I honestly didn't know if I had what it took to play in the NFL," Hogan wrote in the Tribune. "Still, it was one of those things where I didn't want to look back in five years and be like, 'Man, I wish I would've tried."

Chris did not get invited to compete in that year's Combine, but turned heads during a Pro Day held at Fordham. Later that summer, he signed with the San Francisco 49ers as an undrafted free agent.

OL SHAO MASON

UNCONVENTIONAL JOURNEY

A noted sports fan and basketball enthusiast, Shaq's mother, Alicia McGuire, named him Shaquille Olajuwon Mason in 1993 after her two favorite NBA stars at the time, Shaquille O'Neal and Hakeem Olajuwon. The Tennessee native had the opportunity to meet one of his namesakes at a Memphis Grizzlies game while O'Neal was a member of the Miami Heat, receiving a special meet-and-greet and having his jersey signed.

WR MALCOL M MITCHELL

UNCONVENTIONAL JOURNEY

While at the University of Georgia, Malcolm Mitchell used time away from football while rehabbing an injury to discover a new off-field passion. Eager to become a more avid reader outside of football, Mitchell made friends with a group of women hosting a book club where he gained the confidence to take on books outside of his comfort zone. By his senior year, Mitchell had authored his own children's book, "The Magician's Hat," and through his Read With Malcolm initiative has toured schools both nationally and locally here in New England to promote the benefits of reading at an early age.

WR MATTHEW SLATER

LIKE FATHER LIKE SON

Matthew Slater is one of 10 sons of Hall of Fame members to be drafted in NFL history.

HALL OF FAME FATHERS WITH SONS DRAFTED IN THE NFL Jackie Slater (class of 2001) – son, Matthew Slater (NE) Bobby Bell (class of 1983) – son, Bobby Bell (NYJ) Tony Dorsett (class of 1994) – son, Anthony Dorsett (HOU) Bob Griese (class of 1990) – son, Anthony Dorsett (HOU) Bob Griese (class of 1990) – son, Brian Griese (DEN) Russ Grimm (class of 2010) – son, Cody Grimm (TB) Howie Long (class of 2000) – son, Chris Long (STL) son, Kyle Long (CHI)

Bruce Matthews (class of 2007) – son, Jake Matthews (ATL) Don Shula (class of 1997) – son, Mike Shula (TB) Kellen Winslow (class of 1995) – son, Kellen Winslow (CLE)



PATRIOTS FENSIVE

ALL-STAR COMBINATION

Matthew Slater was voted to his sixth straight Pro Bowl in 2016. His father, Jackie Slater, went to seven Pro Bowls. The Slater family's 13 combined Pro Bowls are the second most among father-son contingents to have been voted to at least one Pro Bowl each

MOST FATHER AND SON PRO BOWL SELECTIONS		
<u>Players</u>	Pro Bowls	
Archie (2), Peyton (14) and Eli Manning (4)	20	
Jackie (7) and Matthew Slater (6)	<mark>13</mark>	

ELECTED TEAM LEADER

Patriots wide receiver Matthew Slater has been named to six straight Pro Bowls (2011-16) for his special teams work, but perhaps more revealing of his value to New England is the fact that he was elected a captain by his teammates for the seven straight season in 2017.

The special teams ace was willing to share his advice on being a great captain with high school football players in a story published by The Boston Globe. "I think first and foremost, you have to be able to put others before yourself. Being a captain and leadership is about serving, and to me, that means a great deal of sacrifice - putting aside personal agendas for the greater common goal. Leadership is equated with sacrifice. I think you have to be willing to do whatever it takes for the unit to succeed. I think you need to lead by example. A lot of times, it's about what you do, not what you say.'

SLATER'S EMERGENCE WAS SPECIAL

Bill Belichick acknowledged Matthew Slater's role as a gunner on special teams: "Matt is one of the best in the league," Belichick said. "Any time the punt return team has to double somebody, that makes it one less guy they can use somewhere else in the return. He almost always draws two guys out there unless they're in an eight-man rush. Most of the time, there's two guys out there fourth-and-short, where they're trying to protect the box — but he draws a lot of double teams, and deservedly so. He does an outstanding job of covering punts.'

OL JOE THUNEY

LIKE FATHER LIKE SON

An Ohio native, Joe Thuney was told he may not have the size to play offensive line in the Big Ten conference for his hometown Ohio State Buckeyes. Settling on North Carolina State, Thuney went on to become a mainstay on the offensive line while also earning his bachelor's degree in accounting in just three years, added an internal affairs degree and also minored in Spanish.

RB JAMES WHITE

WHITE CAT<u>CHES TD PASSES</u>

RB James White is tied with Detroit's Theo Riddick for the most touchdown receptions by a running back in the NFL since 2015 with nine.

RUNNING BACK WITH THE MOST RECEIVING TD SINCE 2015

James White (Patriots)	9
Theo Riddick (Detroit)	9
Davod Johnson (Arizona)	8
Danny Woodhead (Chargers/Ravens)	7

WHITE HAS CAREER DAY

James White set career regular season highs with 10 receptions and 115 receiving yards vs. Philadelphia (12/6/15). White's 115 receiving yards are the second-highest such total for a Patriots running back since the 1970 AFL-NFL merger, trailing only Shane Vereen's team-record 153 receiving yards vs. Cleveland on Dec. 8, 2013. White's 10 catches are the third highest such total of the Bill Belichick era for a running back (since 2000), trailing only Shane Vereen's club record 12 catches vs. Cleveland on Dec. 8, 2013, and Kevin Faulk's 11 catches vs. Tampa Bay on Sept. 3, 2000.

PATRIOTS HISTORY / MOST RECEIVING YARDS IN A GAME BY A RUNNING BACK

<u>Player</u>	Date	Орр	Rec
Shane Vereen	12/8/2013	Cle	153
Dick Christy	11/4/1960	Oak	124
Joe Johnson	11/25/1960	Hou	123
James White	12/6/2015	Phi	115
Larry Garron	12/11/1966	Hou	113
Tony Collins	10/27/1985	TB	109
Kevin Faulk	11/10/2002	Chi	109
Kevin Faulk	11/23/2003	Hou	108
Billy Lott	10/22/1961	Buf	108

PATRIOTS HISTORY / MOST RECEPTIONS IN A GAME BY A RUNNING BACK

<u>Player</u>	Date	Орр	Rec
Shane Vereen	12/8/2013	CLV	12
Tony Collins	11/29/1987	PHI	11
Kevin Faulk	9/3/2000	TB	11
Leroy Thompson	11/13/1994	MIN	11
James White	12/6/2015	PHI	10
Tony Collins	11/16/1986	LA Rams	10
Tony Collins	9/28/1986	DEN	9
Kevin Faulk	12/29/2002	MIA	9

SUPER BOWL RECORD SETTER

James White set a Super Bowl record with 14 receptions for 110 yards. The previous high was 13 receptions by WR Demaryius Thomas of Denver in Super Bowl XLVII.

MOST RECEPTIONS IN A SUPER BOWL/GAME

- 14 James White Super Bowl Ll 13 Demaryius Thomas Super Bowl XLVII
- 11 Dan Ross Super Bowl XVI
- 11 Jerry Rice Super Bowl XXIX
- 11 Wes Welker Super Bowl XLII
- 11 Shane Vereen Super Bowl XLIX

White also set a Super Bowl record by scoring 20 points with two rushing touchdowns, one touchdown reception and one two-point conversion.

MOST POINTS SCORED IN A SUPER BOWL/GAME 20 James White - Super Bowl Ll

- 18 Roger Craig Super Bowl XIX
- 18 Jerry Rice Super Bowl XXIV
- 18 Ricky Watters Super Bowl XXIX 18 Terrell Davis Super Bowl XXXII

MOST TOUCHDOWNS IN A SUPER BOWL/GAME

- 3 James White, Super Bowl LI [2 rushing and 1 receiving] 3 Roger Craig, Super Bowl XIX (1 rushing, 2 receiving)

- 3 Jerry Rice, Super Bowl XXIV (3 receiving) 3 Ricky Watters, Super Bowl XXIX (1 rushing, 2 receiving) 3 Terrell Davis, Super Bowl XXXII (3 rushing)





CB MALCOL M BUTLER

WHAT'S IN A NAME

During his rookie season in 2014, Malcolm Butler was nicknamed "Strap" by former teammate Jamie Collins, alluding to his ability to so closely cover receivers on the field. In 2015, some teammates started calling him "Scrap" for his scrappy style of play, giving Butler two unique, albeit similar-sounding, nicknames.

BUTLER HAS FIRST TWO-PICK GAME

CB Malcolm Butler had his first career two-interception game in the win vs. NY Jets (12/24/16). It is the first time a Patriots player has had two picks in a game since CB Logan Ryan had two interceptions at Baltimore on Dec. 22, 2013.

THE BUTLER DID IT - THREE TIMES

Butler had three total takeaways with two interceptions and a fumble recovery in the second quarter vs. the NY Jets (12/24/16). It is the first time that a Patriots player has had three takeaways in the same game since Steve Gregory had two fumble recoveries and an interception at N.Y. Jets (11/22/12).

DB NATE EBNER

MAKING THE OLYMPICS



Nate Ebner was selected to the 2016 U.S. Olympic Rugby squad and after he was given an excused leave of absence from his football obligations in Foxboro, suited up for Team USA in Rio de Janeiro last August. The Dublin, Ohio native was introduced to the sport of rugby around the age of six and developed a passion and a talent that stemmed from his father and role model, Jeff Ebner, who played the game at the University of Minnesota. Nate did not play football in high school but was a two-time MVP of the USA Rugby team at the Junior World Cup and a standout on the U19 and U2O national teams.

Although his parents were divorced, Nate and his father remained very close. "We were super tight," Nate told the *Boston Globe.* "I would put my father-son relationship against anyone's. He taught me how to be a man." The two often spent time working together at the family's auto reclamation business, Ebner & Sons in Springfield, Ohio, and would also train in the gym together behind the motto, "Finish Strong," - a message Jeff always preached to his son.

Nate played rugby at Ohio State during his first two years of college, but as an All-American on the school's club team, he decided to walk on to the Buckeyes football team and finish his career with his sights set on reaching the NFL.

<u>Player</u>	Olympics	Event/ Results	Pro Football Champs.
Jim Thorpe	Stockholm 1912	Pentathlon, decathlon 2x Gold Medal	1916, 17, 1919 w/ Canton Bulldogs
Jack Torrance	Berlin 1936	Shot put. Placed 5th	1940 w/ Chicago Bears
Clyde Scott	London 1948	110 hurdles, Silver Medal	1948, 1949 w/ Philadelphia
Bob Hayes	1964 Tokyo	100m, 4x100m relay 2xew Gold Medal	1971 Super Bowl w/ Dallas
<mark>Michael Carter</mark>	1984 Los Angeles	Shot put, Silver Medal	1985, 1989, 1990 SBs w/ San Francisco
James Trapp	1992 Barcelona	4x100, alternate	2000 SB w/ Baltimore
Nate Ebner	2016 Rio	U.S. Rugby team	14 and 16 SB w/ New England

SPECIAL TEAMS LEADER

Nate Ebner had a team-leading and career-high 19 special teams tackles in 2016, which tied for the NFL lead with Miami's Michael Thomas (19). Ebner has had 10 or more tackles in each of his five NFL seasons. (2012-17, 2013-11, 2014-11, 2015-11 and 2016-19).

DL TREY FLOWERS

FLOWERS DOUBLES DOWN AGAIN

DL Trey Flowers had three two-sack games in 2016 and in the second-half of last season, he moved into a starting role and was sixth in the NFL with seven sacks in the second half of the year.

Most Sacks in Second Half of 2016

Vic Beasley, Jr.	9
Cameron Wake	8.5
Danielle Hunter	8.5
Khalil Mack	8
Oliver Vernon	7.5
Trey Flowers	7

MULT	-SACK GAME
MOST GAN	IES WITH 2+ SACKS 2016
Name Mul	<u>it-Sack Games</u>
Trey Flowers (Patriots)	4
Vic Beasley Jr. (Atlanta)	4
Calais Campbell (ARI/JAX)	3
Dee Ford (Kansas City)	3
Markus Golden (Arizona)	3
Everson Griffen (Minnesota)	3
Akiem Hicks (Chicago)	3
Von Miller (Denver)	3
Brian Orakpo (Tennesse)	3
Terrell Suggs (Baltimore)	3

LB DONT'A HIGHTOWER

WEARING BRUSCHI'S JERSEY #54

As a first round draft pick, Dont'a Hightower is used to high expectations. Hightower went to training camp with jersey #45 but was switched to jersey #54 prior to the start of his rookie year in 2012. Former LB Tedy Bruschi wore #54 for 13 seasons.

Hightower understands the importance of the number and hopes to live up to its legacy. "I definitely feel honored to be able to wear this number," Hightower said. "I've read that Tedy didn't want it to be retired and he hoped another

linebacker would come in and be able to wear this number and be able to play as well. I feel honored. Tedy was a great player, and he means a lot to this organization. I'm definitely proud to be able to wear this number."



.17



DEFENSIVE/SPECIAL TEAMS

HIGHTOWER SETS CAREER HIGH

LB Dont'a Hightower registered a 9-yard sack of Green Bay QB Aaron Rodgers [11/30/14] in the second quarter to set a career high with 4½ sacks in 2014. He finished the year with six. His previous best was four sacks as a rookie in 2012.

WINNER ON MULTIPLE LEVELS

Dont'a Hightower and Russell Maryland (2 national championships at University of Miami and three Super Bowl Championships with Dallas) are the only two players with two national championships and two Super Bowl wins.

DB DEVIN MCCOURTY

DOUBLE TROUBLE: DB DEVIN McCOURTY

After being selected by the Patriots in the first round of the 2010 NFL Draft, DB Devin McCourty became part of a select group in league history. McCourty's identical twin brother, Jason, is a cornerback now with Cleveland was selected in the sixth round of the 2009 NFL Draft by Tennessee. The two are the 12th set of twins to play in the NFL. Devin redshirted for the 2005 season and therefore was a year behind his brother in eligibility. McCourty is the second twin to suit up for the Patriots, after CB Kato Serwanga was a member of the team from 1998-2000. His twin brother, Wasswa, played for San Francisco and Minnesota from 1999-2001. According to McCourty's mother, the two can only be told apart by tiny scars on their faces left by chickenpox. The McCourty twins are one of two active sets of twins playing in the NFL.

Current Twins Playing in the NFL Devin (NE) and Jason McCourty (CLE) Maurkice (PIT) and Mike Pouncey (MIA)

McCOURTY GOES LONG

Devin McCourty had a 104-yard kickoff return for a touchdown vs. N.Y. Jets (10/21/12), the second longest kickoff return in team history. Ellis Hobbs has the longest in team history with a 108-yard return for a touchdown at N.Y. Jets on Sept. 9, 2007. He was named AFC Special Teams Player of the Week for his performance.

Longest Kickoff return in Patriots History

Ellis H	obbs	
Devin	McCourty	

108TD at New York Jets (9-9-07) 104TD vs. New York Jets (10-21-12)

IN GOOD COMPANY

Devin McCourty earned Associated Press All-Pro Second Team honors at safety in 2013 and 2016. He also earned Second Team All-Pro Honors as a rookie in 2010 when he played cornerback. McCourty joins Pro Football Hall of Famers Rod Woodson and Ronnie Lott as the only NFL players to earn All-Pro honors at both safety and cornerback.

BROTHERS TEAM UP FOR A CAUSE

Devin, along with twin brother and Cleveland Browns defensive back Jason McCourty, has seen first-hand the effects of sickle cell disease. Both their aunt and uncle lived with the disease while their father carried the trait. Devin and Jason partnered with Embrace Kids Foundation to form their own "Tackle Sickle Cell" campaign aiming to educate the public, increase blood donations and raise money and awareness for the fight against sickle cell disease. Devin's work with the local Boston Children's Hospital has helped advance research of the disease with doctors now as close as they've ever been to a cure.

K STEPHEN GOSTKOWSKI

FRANCHISE SCORING LEADER

K Stephen Gostkowski became the Patriots alltime leader in points, passing Adam Vinatieri in 2014.

<u>Player</u>	Points
Stephen Gostkowski	1,478
Adam Vinatieri	1,158
Gino Cappelletti	1,130



NFL SCORING LEADER

Stephen Gostkowski finished first in the NFL in 2015 with 151 points. Gostkowski led the NFL in scoring for four straight seasons (2012-15) and is the first NFL player with four seasons of 150 or more points.

Patriots Record for Most Points in a Season

- 158 Stephen Gostkowski, 2013
- 156 Stephen Gostkowski, 2014
- 155 Gino Cappelletti, 1964 (includes 7 TDs)
- 153 Stephen Gostkowski, 2012
- 151 Stephen Gostkowski, 2015 148 Stephen Gostkowski, 2008
- 148 Stephen Gostkowski, 200 147 Gino Cappelletti, 1961
- 143 Stephen Gostkowski, 2011

NFL Record for Most Points by a Kicker

- 166 David Akers (SF) in 2011
- 164 Gary Anderson (MIN) in 1998
- 163 Jeff Wilkins (STL in 2003
- 161 Mark Moseley (WAS) in 1983
- 158 Matt Bryant (ATL) in 2016
- 158 Stephen Gostkowski (NE) in 2013
- 157 Mike Vanderjagt (Indianapolis) in 2003 156 Stephen Gostkowski (NE) in 2014
- 156 Stephen Gostkowski (NE) in 2014 153 Stephen Gostkowski (NE) in 2012
- 151 Stephen Gostkowsk (NE) in 2015

TEAM FG RECORD

Stephen Gostkowski moved past Adam Vinatieri (263) to become the Patriots all-time leader with 308 career field goals.

MOST FIELD GOALS IN PATRIOTS HISTORY		
Stephen Gostkowski	308	
Adam Vinatieri	263	
Gino Cappelletti	176	
John Smith	128	



PATRIOTS **SPECIAL TEAMS** NOTES

CONSECUTIVE EXTRA POINTS

Stephen Gostkowski is first in NFL history for most consecutive extra points made in the regular season.

Most Consecutive (Kicking) PATS

<mark>478</mark>	Stephen Gostkowski, NE, 2006-2016
422	Matt Stover, BAL, IND1996-2009
371	Jason Elam, DEN, 1993-2002

- 371 Jeff Wilkins, STL, 1999-2007
- 360 Jay Feely, ATL, NYG, MIA, NYJ, ARZ, CHI, 2002-14

GOSTKOWSKI HAS TEAM MARK

Gostkowski scored at least one point in 142 straight games, a franchise record. He set the new record in a win vs. Denver on Nov. 24, 2013. The record ended in the shutout loss vs. Buffalo on Oct. 2. 2016.

Patriots Record for Most Consecutive Games Scored

Stephen Gostkowski (12/17/06-10/02/16) 142

- Adam Vinatieri (11/24/96-12/29/02) 101
- John Smith (09/28/75-10/02/80) 101

1.000-POINT BENCHMARK

Stephen Gostkowski [1,478] reached the 1,000 point mark in only his 119th career game. He is the only kicker in NFL history to reach 1,000 career points in fewer than 120 career games played.

KICKERS TO REACH 1,000 POINTS IN FEWEST GAMES:

Player	Points	G ames
Stephen Gostkowski	1,009	119
Mike Vanderjagt	1,004	126
Jason Elam	1,003	132
Ryan Longwell	1,002	136
Jan Stenerud	1,002	136

GOSTKOWSKI PILING ON

Stephen Gostkowski is the Patriots' all-time leading scorer in the postseason and is third for the most postseason points all-time.

Most Kickin	g Points in the Postseason
1. Adam Vinatieri	234
2. David Akers	175
3. Stephen Gostkowski	160
4. Gary Anderson	153
5. Maśon Crosby	137
6. George Blanda	115
7. Matt Stover	106
8. Matt Bahr	103

MOST FIELD GOALS IN THE POSTSEASON

Adam Vinatieri - 56
David Akers - 39
Gary Anderson - 32
Stephen Gostkowski - 31
Mason Croshy - 26

N	lason	Crost	y - 2	6

	Most Points in the Postseason
1. Adam Vinatieri	234
2. David Akers	175
3. Stephen Gostkow	ski 160
4. Gary Anderson	153
5. Mason Crosby	137
6. Jerry Rice	132
7t. Emmitt Smith	126
7t. Thurman Thom	
9. George Blanda	115
10. Matt Stover	106
11. Matt Bahr	103
12. Franco Harris	102

FIVE-TIME LEAGUE LEADER

Gostkowski led the NFL in scoring for the fourth straight season in 2015. He led the NFL with 151 points in 2015,156 points in 2014, 158 points in 2013, 153 points in 2012 and 148 points in 2008. He joins Don Hutson and Gino Cappelletti as the only players to lead the NFL in scoring five times.

NFL Record for Most Seasons Leading the League in Scoring **5 Stephen Gostkowski (2008, 2012-15)** 5 Don Hutson Green Bay (1940-44)

- 5 Gino Cappelletti Patriots (1961, 1963-66)
- 3 Earl Clark, Portsmouth (1932), Detroit (1935-36)
- 3 Pat Harder, Chicago Cardinals (1947-49)
- 3 Paul Hornung, Green Bay (1959-61)

Stephen Gostkowski has made 73.1 percent of his field goals (19-for-26) from 50 yards or more, converting the third highest per-centage of 50-plus yard field goal attempts in NFL history (minimum 15 attempts).

HIGHEST FIELD GOAL DERGENTAGE FROM 50 YARDS

STANCE

Player	FGM	FGA	PCt
Matt Prater	37	46	80.4
Robbie Gould	23	31	74.2
Stephen Gostkowski	19	26	73.1
Jeff Wilkins	26	36	72.2

EVEN STEPHEN

Gostkowski has connected on 87.3 percent of his regular-season field goal attempts in his career, the best percentage in Patriots history. Additionally, Gostkowski's 87.3 field goal percentage is third-best among NFL kickers all-time.

PATRIOTS ALL-TIME LEADERS / FIELD GOAL PCT.

(Minimum 50 Attempts)				
<u>Player</u>	Years	FGM	FGA	Pct.
Stephen Gostkowski	2006-17	308	353	.873
Adam Vinatieri	1996-05	263	321	.819
Matt Bahr	1993-95	55	72	.764

NFL ALL-TIME LEADERS / FIELD GOAL PCT.

	(Mir	nimum 50 Attempt	s)	
<u>Player</u>	Years	FGM	FGA	Pct.
Dan Bailey	2011-17	176	196	89.8
Justin Tucker	2012-17	171	191	89.5
Stephen Gostkowski	2006-17	308	353	87.3
Steven Hauschka	2008-17	192	221	86.9
Mike Vanderjagt	1998-06	230	266	86.5
Nate Kaeding	2004-12	181	210	86.2
Robbie Gould	2005-17	290	337	86.1
Matt Bryant	2002-17	339	395	85.8
Rob Bironas	2005-13	239	279	85.7
Shayne Graham	2001-15	277	324	85.5





PATRIOTS SPECIAL TEAMS

GOSTKOWSKI GAME WINNERS

Gostkowski has seven career regular-season game-winning kicks and one in the playoffs.

GOS	STKOWSKI'S	S CAREER GAME	-WINNING FI	ELD GOALS
TIME LEFT	DISTANCE	FINAL SCORE	OPP	DATE
3:44 4th	32	23-21	ARI	09/11/2016
0:01 4th	54	27-16	NYG	11/15/2015
3:12 4th	53	34-31	HOU	12/01/2013
1:56, OT	31	34-31	DEN	11/24/2013
0:05, 4th	35	23-21	BUF	09/08/2013
1:56, OT	35	23-20	BAL	10/17/2010
11:02 OT	48	29-26	NYJ	10/21/2012
1:10, 4th	31	24-21	SD	01/14/2007*
*Postseason				, ,

GOSTKOWSKI DRILLS 300TH FG

K Stephen Gostkowski's 29-yard field goal in the first quarter vs. NY Jets (12/24/16) was his 300th career field goal. He is the 30th NFL player to reach 300 career field goals.

Most Field Goals Among Active NFL kickers 533

Adam Vinatieri	533
Sebastian Janikowski	414
Phil Dawson	408
Matt Bryant	339
Stephen Gostkowski	308

GOSTKOWSKI BREAKS HIS OWN TEAM RECORD

Gostkowski set a Patriots franchise record with 38 field goals in 2013 and now owns the top four field goal seasons in team history.

MOST FIELD GOALS MADE IN A SEASON/PATRIOTS

Player	Field Goals	Year
Stephen Gostkowski	38	2013
Stephen Gostkowski	36	2008
Stephen Gostkowski	35	2014
Stephen Gostkowski	33	2015
Tony Franklin	32	1986
Adam Vinatieri	31	2004
Adam Vinatieri	31	1998

ON THE MARK

Gostkowski made 94.6 percent of his field goals in 2014 (35-of-37), setting a new team record for field goal percenatge in a single season.

PATRIOTS BEST FIELD GOAL PCT./SEASON (Minim

Player	Years	FGM	FGA	Pct.
Stephen Gostkowski	2014	35	37	.946
Adam Vinatieri	2004	31	33	.939
Stephen Gostkowski	2013	38	41	.927
Stephen Gostkowski	2015	33	36	.917
Stephen Gostkowski	2008	36	40	.900
Adam Vinatieri	2002	27	30	.900

GOSTKOWSKI KICKS CAREER-LONG FG

Gostkowski connected on a career-long 57-yard field goal at Dallas on Oct. 11, 2015, to tie a franchise record. Adam Vinatieri kicked a 57-yarder at Chicago on Nov. 10, 2002. Gostkowski's previous long was a 54-yader vs. New Orleans [10/13/13].

MOST 50-YARD FIELD GOALS IN TEAM HISTORY

Gostkowski has the most 50-yard field goals in New England history. PATRIOTS RECORD FOR MOST 50 YARD FIELD GOALS

1 ATTIO		11001 00		D COALC
<u>Player</u>	Years	FGM	FGA	Pct.
Stephen Gostkow	rski 2006-16	19	26	73.1
Adam Vinatieri	1996-2005	8	17	47.1
Tony Franklin	1984-87	З	6	50.0

30-PLUS FIELD GOAL SEASONS

Stephen Gostkowski is on of seven players in NFL history to make 30 or more field goals in at least four different seasons after reaching 30 field goal for the third straight season in 2015.

MOST 30 FIELD GOAL SEASONS			
<u>Player</u>	Team	Years	<u>Seasons</u>
John Carney	NYG/NO/SD	1993-94, 1999, 2002, 0	B 5
David Akers	SF/PHI	2002, 2008-11	5
<mark>Stephen Gostkowski</mark>	NE	2008, 2013-15	4
Adam Vinatieri	IND/NE	1998, 2004, 2013-14	4
Jay Feely	ARI/NYJ/NYG/ATL	2002, 05, 09, 13	4
Matt Stover	BAL	2000-01, 03, 05	4
Justin Tucker	BAL	2012-13, 2015-16	4

FIFTH-MOST FGS IN A SEASON

MOST FIELD GO	ALS MADE IN	A SEASON/N	FL
<u>Player</u>	Field Goals	Year	
David Akers (San Francisco)	44	2011	
Neil Rackers (Arizona)	40	2005	
Olindo Mare (Miami)	39	1999	
Jeff Wilkins (St. Louis)	39	2003	
Stephen Gostkowski (Patriots)	38	2013	
Justin Tucker (Baltimore)	38	2016	
Justin Tucker (Baltimore)	38	2013	

MOST 50-YARD FGS IN A SEASON

Gostkowski was 5-of-6 on 50 yard field goals in 2013, the most by a Patriots player in a single season and was 4-of-5 from 50 yards in 2015. The NFL record for most successful 50-yard field goals in a season is 10 by Blair Walsh in 2012 with Minnesota.

KICKING A CAREER HIGH

Stephen Gostkowski made five field goals vs. Cincinnati (10/5/14), setting a new single-game career high. Gostkowski's five field goals tied the second highest single-game total in Patriots history, trailing only Gino Cappelletti's six successful field goals on Oct. 4, 1964. The last time a Patriots player had five field goals in a game was on Nov.14, 2004, when Adam Vinatieri had five field goals vs. Buffalo.

TWO FROM 50-PLUS

Gostkowski drilled a 51-yard field goal and a 53-yarder vs. Arizona (9/16/12) and connected on two 53-yard field goals at Houston on (12/1/13). He is the first Patriots player to have two 50-yard field goals in the same game.

RYAN COMES UP BIG

P Ryan Allen had six of his seven punts downed inside the 20-yard line and helped hold Houston (9/22/16) to no punt return yards. He landed punts at the 11, 10, 10 14, 5 and 4. His only punt that did not land inside the 20, was downed at the 20-yard line. Ryan's previous best was five punts inside the 20-yard line on Oct. 6, 2013, at Cincinnati. He was named AFC Special Teams Player of the Week for his performance.



PATRIOTS NOTES

CONSECUTIVE PLAYOFF SEASONS

The Patriots have have made the playoffs for eight consecutive seasons, one behind the NFL record held by Dallas and Indianapolis MOST CONSECUTIVE PLAYOFF SEASONS/NFL HISTORY

- Dallas Cowboys (1975-83) 9 Indianapolis Colts (2002-10) New England Patriots (2009-16) Green Bay Packers (2009-16) 8 Pittsbudrgh Steelers (1972-79) Los Angeles Rams (1973-80) Dallas (1966-73) San Francisco (1983-90) Houston Oilers (1987-93) San Francisco 49ers (1992-98) 7

PATRIOTS REACH DOUBLE-DIGIT W'S

New England reached at least 10 regular-season wins for 14 consecutive seasons, joining San Francisco (16) as the only teams to accomplish the feat. 10+ Wins

Team	Years	Consecutive Seasons with
San Francisco	1983-199	98 16
New England	2003-20	16 14
Indianapolis	2002-201	10 9
Dallas	1975-198	31 7

DIVISIONAL DOMINANCE I

The Patriots have the highest winning percentage vs. division opponents from November until the end of the season since 2002.

Team	W	L	Т	Pct.
New England	38	11	0	.776
Indianapolis	39	13	0	.750
Green Bay	40	16	1	.714
Pittsburgh	42	18	0	.700
Seattle	34	17	0	.667

TOP 10 OFFENSE

Since the 1970 merger, the Patriots offense has finished in the top 10 a total of 21 times, including 11 times under Bill Belichick.

Year	Rank
2016	4 (386.3)
2015	6 (3744)
2013	7 (384.5)
2012	1 (427.9)
2011	2 (428.0)
2010	8 (363.8)
2009	3 (397.3)
2008	5 (365.4)
2007	1 (411.3)
2005	7 (352.0
2004	7 (411.3)

FORCING THE ISSUE

The Patriots lead the NFL with a +189 turnover margin since the 1994 season.

	NFL TURNOVER MARGIN SINCE 1994		
<u>Rank</u>	Team	Turnover Margin	
1.	New England	+189	
2.	Kansas City	+122	
З.	Green Bay	+99	

ЛЯ

STRONG IN THE SECOND HALF

Since 2001, the Patriots have done a remarkable job of finishing the season strong, compiling an NFL-best 98-27 (.784) record in games on or after Thanksgiving.

PATRIC	DTS BEFORE AND AFTER	THANKSGIVING SINC	E 2001
Season	Pre-Thanksgiving	Post-Thanksgiving	Overall
2001	5-5 (.500)	9-0 (1.000)	14-5*
2002	6-5 (.545)	3-2 (.600)^	9-7
2003	9-2 (818)	8-0 (1.000)	17-2*
2004	9-1 (.900)	8-1 (.889)	17-2*
2005	6-4 (.600)	5-3 (.625)	11-7*
2006	7-3 (.700)	7-2 (.777)	14-5*
2007	10-0 (1.000)	8-1 (.889)	18-1*
2008	7-4 (.636)	4-1 (.800)	11-5
2009	7-3 (.700)	3-4 (.429)	10-7*
2010	8-2 (.800)	6-1 (.857)^	14-3*
2011	7-3 (.700)	8-1 (.889)	15-4*
2012	7-3 (.700)	6-2 (.750)^	13-5*
2013	8-3 (.727)	5-2 (.833)	13-5*
2014	9-2 ((.818)	6-2 (.750)	15-4*
2015	10-0 (1.000)	3-5 (.375)	13-5*
<u>2016</u>	8-2 (.800)	9-0 (1.000)	<u> 17-2*</u>
Totals	123-42 (.745)	98-27 (.784)	221-69

*-Includes playoffs ^Includes games played on Thanksgiving

BEST RECORDS ON OR AFTER THANKSGIVING SINCE 2001 (Includes regular-season and playoff games)

	linciudes r	eguiar-s	eason a	ano piayo
Team	W	Ĺ	Т	Pct.
New England	98	27	0	.784
Pittsburgh	80	36	0	.690
Green Bay	74	42	0	.638
Indianapolis	71	44	0	.617
Seattle	68	47	0	.591

NFL'S BEST AT HOME

Since Gillette Stadium opened in 2002, the Patriots own the NFL's best record at home overall. The Patriots own an overall record of 101-20 (.835) at home in regular season games and a 117-23 (.836) record including playoffs. The Patriots are an NFL-best 161-47 at home since 1994 when Robert Kraft purchased the team. PEET HOME DECODING SINCE 2002

	BEST HOME RECORDS SINCE 2002			
		(includir	ig playoff	s)
Team	W	L	Ť	Pct.
New England	117	23	0	.836
Seattle	96	36	0	.727
Indianapolis	94	38	0	.712
Pittsburgh	94	36	1	.721
Green Bay	91	39	1	.698
Baltimore	91	34	0	.728
Denver	89	42	0	.679
Minnesota	78	46	0	.629
Atlanta	77	50	0	.606
Philadelphia	76	53	0	.589
LA Chargers	76	50	0	.603
Arizona	75	48	1	.609
	SHA	RP A	T GIL	LETTE

The Patriots concluded a 20-game home winning streak with a 24-20 loss to the New York Giants on Nov. 6, 2011. It was the longest home win streak in team history. The Patriots own an overall record of 101-20 (.835) at Gillette Stadium in regular season games. The NFL record for most consecutive home victories is 27, achieved by Miami from 1971-74.

HIGHEST HOME WINNING PCT. SINCE 1970 (MINIMUM 25 GAMES):

Team	Stadium	W-L-T	WIN PCT.
New England	Gillette Stadium	101-20-0	.835
Miami	Orange Bowl	101-22-1	.819
Minnesota	Metropolitan Stadiu	m 64-23-1	.733
Pittsburgh	Heinz Field	94-34-1	.733
LA Rams	Memorial Coliseum	53-20-2	.726
LONGEST HOME	WINNING STREAK	/ PATRIOTS H	ISTORY (REG. SEASON)
Streak	First Win	Last Wir	1
20	Dec. 21, 2008	Oct. 16, 2	2011
18	Dec. 29, 2002	Sept. 8, 2	2005
16	Dec. 30, 2012	Dec. 28,	2014
12	Nov. 26, 2006	Sept. 7, 2	2008
10	Sept. 18, 1976	Oct. 30,	1977



PATRIOTS EREN

WHAT'S THE POINT?

During the past 17 seasons, the Patriots defense has always ranked higher in points allowed than in yards allowed except for 2007, when both ranked fourth and in 2015.

	Avg. Points Allowed	Avg. Yds Allowed
2016	15.6 (1)	326.4 (8)
2015	19.7 (10)	339.4 (9)
2014	19.5 (8)	344.1 (13)
2013	21.1 (10)	373.1 (26)
2012	20.7 (9t)	373.3 (25)
2011	21.4 (15)	411.1 (31)
2010	19.6 (8)	365.5 (25)
2009	17.8 (5)	320.2 (11)
2008	19.3 (8)	309.0 (10)
2007	17.1 (4)	288.3 (4)
2006	14.8 (2)	294.4 (6)
2005	21.1 (17)	330.2 (26)
2004	16.3 (2t)	310.6 (9)
2003	14.9 (1)	291.6 (7)
2002	21.6 (17)	336.1 (23)
2001	17.0 (6)	334.5 (24)
2000	21.1 (17)	334.6 (20)

TOP OFFENSE

The Patriots had finished in the top-10 in offense for seven straight seasons (2007-13), second only to the 11 straight by New Orleans (2006-16).

The NFL record for the most consecutive seasons finishing in the top-10 in offense since the merger in 1970 is the San Francisco 49ers with 15 (1982-96).

IN A RUSH FOR THE END ZONE

Since 2003, the Patriots and Kansas City are the only teams to average more than one rushing touchdown per game. The Patriots have 248 rushing touchdowns in 226 games.

RUSHING TOUCHDOWNS SINCE 2003 (REGULAR SEASON) New England 248 Kansas City 229 Ν

Minnesota	214
Philadelphia	212
Carolina	211
LA Chargers	211
Atlanta	206
New Orleans	202

HISTORIC SCORING CLIP

The Patriots had a historic scoring output over a three-game span in October and November 2014. New England tied a team record by scoring 40 or more points in three consecutive games from Oct. 26 to Nov. 16. The Patriots also scored 40 or more in three straight games in 2007. The Patriots have scored 40 or more points 62 times in team history, including 35 times since Bill Belichick became head coach in 2000, and 19 times since 2010.

PATRIOTS HISTORY / MOST CONSECUTIVE GAMES WITH 40+ POINTS

Gm	Year	Game 1	Game 2	Game 3
3	2014	10/26/14 (51-23 v. CHI)	11/02/14 (43-21 v. DEN)	11/16/14 (42-20 @ IND)
3	2007	10/14/07 (48-27 @ DAL)	10/21/07 (49-28 @ MIA)	10/28/07 (52-7 v. WAS)
2	1962	09/21/62 (41-16 v. DEN)	10/06/62 (43-14 @ NYT)	
2	2002	09/15/02 (44-7 @ NYJ)	09/22/02 (41-38 v. KC)	
2	2008	12/14/08 (49-26 @ OAK)	12/21/08 (47-7 v. ARZ)	
2	2010	11/25/10 (45-24 @ DET)	12/06/10 (45-3 v. NYJ)	
2	2012	11/18/12 (59-24 v. IND)	11/22/12 (49-19 @ NYJ)	
2	2015	09/20/15 (40-32 @ BUF)	09/27/15 (51-17 vs. JACK)	

SCORING FLURRY

The Patriots scored three touchdowns in a 57-second span during the final two minutes of the first half against Chicago on Oct. 26, 2014 to turn a 17-7 lead into a 38-7 cushion. It was the fastest three-touchdown flurry in the NFL since the Patriots had three touchdowns in 52 seconds against the New York Jets on Nov. 22, 2012. The Patriots are one of three teams to score three touchdowns in under a minute since the 1970 merger, and are the only team to have achieved the feat twice.

NFL TEAMS TO SCORE THREE TDS IN LESS THAN 1 MINUTE

2014 New England Patriots vs. Chicago Bears (10-26-14) 2012 New England Patriots at New York Jets (11-22-12) 2002 Seattle Seahawks vs. Minnesota Vikings (9-29-02) 1998 Atlanta Falcons vs. Carolina Panthers (10-4-98)

HOW THE PATRIOTS SCORED THREE TOUCHDOWNS IN 57 SECONDS:

Rob Gronkowski got the scoring started by hauling in a 2-yard touchdown pass from Tom Brady with 1:57 left in the first half to make the score 24-7 and cap off a 10-play, 80-yard drive.

After the Patriots defense forced a quick three-and-out, a 42-yard Julian Edelman punt return gave New England possession at the Chicago 9-yard line, and Brady found Brandon LaFell for a 9-yard touchdown on the next play to give the Patriots a 31-7 lead with 1:07 left in the first half.

On the Bears' first play following the LaFell touchdown, Zach Moore forced a Jay Cutler fumble that was recovered by Rob Ninkovich and returned for a 15yard touchdown and a 38-7 Patriots lead with 55 seconds left in the first half.

A COMEBACK FOR THE AGES

The Patriots came back from a 24-point deficit to defeat the Broncos, 34-31, in overtime in a Sunday Night Football matchup on Nov. 24, 2013, marking the largest regular season comeback win in team history, after trailing 24-0 at halftime

New England's previous best comeback win was from a 23-0 deficit to win, 38-23, vs. Seattle (9/16/84). The Patriots also came back from 22 points down to win at the New York Giants, 23-22 (12/21/96). The Patriots have come from 21 points down to win four times, most recently vs. Buffalo (1/1/12).



PATRIOTS

PATRIOTS IN THE PLAYOFFS

The Patriots have qualified for the playoffs 24 times in their 57-year history. Eighteen of those playoff berths have come in the 23 seasons since Robert Kraft purchased the team in 1994, a dramatic contrast to the six total playoff berths the team earned in its first 34 years of existence. The Patriots have won 19 division crowns, including 14 in the last 16 seasons, and have qualified as a Wild Card team four times (1976, 1985, 1994 and 1998). The Patriots also qualified for the playoffs in 1982 during the strike season.

PATRIOTS PLAYOFF SEASONS (24)						
Year	How Qualified	Seed	Record	Result		
2016	Division Champions	1	3-0	Super Bowl Champions		
2015	Division Champions	2	1-1	AFC Championship Game		
2014	Division Champions	1	3-0	Super Bowl Champions		
2013	Division Champions	2	1-1	AFC Championship Game		
2012	Division Champions	2	1-1	AFC Championship Game		
2011	Division Champions	1	2-1	AFC Champions		
2010	Division Champions	1	O-1	AFC Divisional Round		
2009	Division Champions	З	0-1	Wild Card Round		
2007	Division Champions	1	2-1	AFC Champions		
2006	Division Champions	4	2-1	AFC Championship Game		
2005	Division Champions	4	1-1	AFC Divisional Round		
2004	Division Champions	2	3-0	Super Bowl Champions		
2003	Division Champions	1	3-0	Super Bowl Champions		
2001	Division Champions	2	3-0	Super Bowl Champions		
1998	Wild Card	6	O-1	Wild Card Round		
1997	Division Champions	З	1-1	AFC Divisional Round		
1996	Division Champions	2	2-1	AFC Champions		
1994	Wild Card	5	O-1	Wild Card Round		
1986	Division Champions	3 5	0-1	AFC Divisional Round		
1985	Wild Card	5	3-1	AFC Champions		
1982*	16-Team Format	7	O-1	First Round		
1978	Division Champions	2	O-1	AFC Divisional Round		
1976	Wild Card	4	0-1	AFC Divisional Round		
<u>1963</u>	Division Champions	-	1-1	AFL Championship Game		
*-Strike Year 32-19 Record						

MOST PLAYOFF WINS IN A DECADE

The Patriots won 14 playoff games in the decade from 2000-09, tying the 1970s Pittsburgh Steelers and Dallas Cowboys for the most playoff victories by any NFL team in either the 1930s, 1940s, 1950s, 1960s, 1970s, 1980s, 1990s or 2000s.

MUST PLAYOFF VICTORIES IN A DECADE					
Team	Decade	Playoff Wins	<u>Championships</u>		
New England	2000s	14	2001, 2003, 2004		
Dallas	1970s	14	1971, 1977		
Pittsburgh	1970s	14	1974, 1975, 1978, 1979		
San Francisco	1980s	13	1981, 1984, 1988, 1989		
Dallas	1990s	12	1992, 1993, 1995		
	2009-present	: 11	2014, 2016		
Washington	1980s	11	1982, 1987		
Buffalo	1990s	10	-		
Pittsburgh	2000s	10	2005, 2008		
SUSTAINED PLAYOFF SUCCESS					

The Patriots won 11 playoff games from 2003-07, tying the NFL's highest playoff victory total over a five-season span.

MUST PLAYOFF VICTORIES IN A FIVE-YEAR SPAN					
Team	5-Year Span	Playoff Wins	SB Wins		
New England Patriots	2003-07	11	2		
Dallas Cowboys	1991-95	11	3		
Dallas Cowboys	1992-96	11	3		
New England Patriots	2001-05	10	3		
Pittsburgh Steelers	1974-78	10	3		
Pittsburgh Steelers	1975-79	10	3 2		
New England Patriots	2012-16	9	2		
Buffalo Bills	1990-94	9	0		
Green Bay Packers	1993-97	9	1		
Baltimore Ravens	2008-12	9	1		
PATS REAC	H 50 PLA	YOFF GAN	1ES		

The Patriots played in their 50th postseason game in the AFC Title Game against Pittsburgh on Jan. 22, 2017 and are now one of five NFL teams with 50 postseason games. Super Bowl 51 was the Patriots 51st playoff game.



PATRIOTS AT HOME IN THE PLAYOFFS

The Patriots are 20-4 (.833) at home in the playoffs in their history. Twenty-three of the franchise's 24 home playoff games have taken place since Robert Kraft purchased the team 23 years ago. After Kraft bought the team, the Patriots won 11 consecutive home playoff games before experiencing a home loss.

IOSS.					
PATRIOTS AT HOME IN THE PLAYOFFS (20-4)					
Date	Round	Opponent	W/L	Score	
01/22/17	AFC Championship	Pittsburgh	Ŵ	36-17	
01/14/17	AFC Divisional	Houston	W	34-16	
01/16/16	AFC Divisional	Kansas City	W	27-20	
01/18/15	AFC Championship	Indianapolis	W	45-7	
01/10/15	AFC Divisional	Baltimore	W	35-31	
01/11/14	AFC Divisional	Indianapolis	W	43-22	
01/20/13	AFC Championship	Baltimore	L	13-28	
01/13/13	AFC Divisional	Houston	W	41-28	
01/22/12	AFC Championship	Baltimore	W	23-20	
01/14/12	AFC Divisional	Denver	W	45-10	
01/16/11	AFC Divisional	N.Y. Jets	L	21-28	
01/10/10	AFC Wild Card	Baltimore	L	14-33	
01/20/08	AFC Championship	San Diego	W	21-12	
01/12/08	AFC Divisional	Jacksonville	W	31-20	
01/07/07	AFC Wild Card	N.Y. Jets	W	37-16	
01/07/06	AFC Wild Card	Jacksonville	W	28-3	
01/16/05	AFC Divisional	Indianapolis	W	20-3	
01/18/04	AFC Championship	Indianapolis	W	24-14	
01/10/04	AFC Divisional	Tennessee	W	17-14	
01/19/02	AFC Divisional	Oakland	W	16-13 (OT)	
12/28/97	AFC Wild Card	Miami	W	17-3	
01/12/97	AFC Championship	Jacksonville	W	20-6	
01/05/97	AFC Divisional	Pittsburgh	W	28-3	
12/31/78	AFC Divisional	Houston	L	14-31	

PATRIOTS AT HOME IN THE PLAYOFFS

NFL LONGEST CONSECUTIVE HOME PLAYOFF WINNING STREAKS

Wins	<u>Seasons</u>
13	1939-2001
11	1996-2008
9	1988-1995
8	1942-1983
	11 9

HOME DOMINANCE

The Patriots have a 20-4 (.833) all-time record in home playoff games. The Patriots' .833 winning percentage at home in the postseason is second among teams with at least 10 home playoff games. The Patriots are now one of four teams with at least 20 wins at home. Pittsburgh has 21 home wins in the postseason, followed by the Patriots (20), Dallas (20) and San Francisco (20).

TEAM	RECORD	PCT.
Seattle	12-2	.857
New England	20-4	.833
Oakland	19-5	.792
Green Bay	18-5	.783
Denver	17-5	.773
Buffalo	10-3	.769
Washington	13-5	.722
Dallas	20-9	.690
San Francisco	20-9	.690

PATRIOTS AT HOME IN THE PLAYOFFS

Team	Wins	Seasons
Green Bay Packers	13	1939-2001
New England Patriots	11	1996-2008
Buffalo Bills	9	1988-1995
Washington Redskins	8	1942-1983





ALL-TIME PLAYOFF RESULTS

The Patriots have compiled a 32-19 record in their 51 playoff games and their .627 playoff winning percentage is second-best in NFL history among teams that have played at least 15 playoff games.

played at least i e playen games.				
PATRIOTS PLAYOFF RECORD BY ROUND				
Round Record				
First Round*	0-1			
Wild Card Round	4-3			
Divisional Round	14-6			
AFC Championship	9-4			
AFL Championship	0-1			
Super Bowl 5-4				
Total 32-19				
* 1982 Strike Season				
ALL-TIME BEST NEL PLAYOFE BECORDS				

ALL-TIME BEST NFL PLAYOFF RECORDS (Minimum 15 Postspason Games)

(Minimum 15 Postseason Games)					
Team	Wins	Losses	Win Pct.		
Baltimore Ravens	15	8	.652		
New England Patriots	32	19	.627		
Green Bay Packers	34	22	.607		
Pittsburgh Steelers	36	24	.600		
San Francisco 49ers	30	20	.600		
Oakland/L.A. Raiders	25	19	.568		
Carolina Panthers	9	7	.563		
Dallas Cowboys	34	27	.557		
MOST POSTSEASON WINS ALL-TIME					
<u>Team</u>		Wins			
Pittsburgh Stee	lers	36			
Dallas Cowboys		34			
Green Bay Pack	kers	34			
New England P	atriots	32			

PATRIOTS PLAYOFF TRENDS

30

25

San Francisco 49ers

Oakland Raiders

PATRIOTS PLAYOFF TRENDS (SINCE 1970 NF	
All-Time (31-18)	Record
vs. AFC	26-14
vs. NFC	5-4
Home	20-4
Away	6-10
Leading at Halftime	23-4
Trailing at Halftime	5-12
Tied at Halftime	3-2
Leading After 3 Quarters	23-4
Tied After 3 Quarters	3-0
Trailing After 3 Quarters	5-14
Decided by 7 Points or Fewer	13-9
Decided by 3 Points or Fewer	7-4
When Scoring First	23-7
When Not Scoring First	8-11
Positive Turnover Ratio	21-1
Even Turnover Ratio	4-4
Negative Turnover Ratio	6-13
Winning or Even Penalty Ratio	24-3
Losing Penalty Ratio	7-15
With a 100-Yard Rusher	9-0
Without a 100-Yard Rusher	22-18
With a 100-Yard Receiver	16-7
Without a 100-Yard Receiver	15-12
When Allowing a 100-Yard Rusher	4-5
When Not Allowing a 100-Yard Rusher	27-13
When Allowing a 100-Yard Receiver	7-7
When Not Allowing a 100-Yard Receiver	24-10
With a 300-Yard Passer	9-3
Without a 300-Yard Passer	22-15
Allowing a 300-Yard Passer	8-2
Not Allowing a 300-Yard Passer	24-16

PATRIOTS CLINCH PLAYOFF SPOT FOR 18th TIME IN KRAFT'S 23 YEARS OF OWNERSHIP

New England has qualified for the playoffs 24 times in its 57-year history. The Patriots have earned 18 of those playoff berths in the 23 seasons since Robert Kraft purchased the team in 1994. New England has won 19 division crowns overall (18 AFC East crowns) and has qualified as a Wild Card team on four occasions (1998, 1994, 1985 and 1976). The Patriots also qualified for the playoffs in 1982 as part of a 16team tournament following a players' strike.



ANNUAL ACHIEVEMENTS

The Patriots won more than half of their games for the 16th straight year with a 14-2 record in 2016. They are the first team to win more than half of their games in 16 straight seasons since free agency began in 1993.

The Patriots are the third team to win more than half of their games in 16 straight seasons since the 1970 AFL-NFL merger, joining the 49ers (16 straight from 1983-98) and the Cowboys (16 straight from 1970-85).

The Patriots have now won nine or more games in 20 of the 23 seasons Robert Kraft has owned the team.

MOST CONSECUTIVE WINNING SEASONS (SINCE 1970 NFL MERGER)

Team	Winning Seasons
New England Patriots (2001-16)	16
San Francisco 49ers (1983-98)	16
Dallas Cowboys (1970-85)	16
Oakland Raiders (1970-80)	11

MOST CONSECUTIVE WINNING SEASONS ALL-TIME

Dallas (1966-85)	20
New England (2001-16)	16
San Francisco (1983-98)	16
Oakland (1965-80)	16
Chicago (1930-44)	15
Green Bay (1934-47)	14
Cleveland (1957-69)	13

PATRIOTS NEAR THE TOP WITH 31 WINNING SEASONS SINCE THE NFL MERGER

The Patriots have 31 winning seasons since the 1970 merger.

IVIUSI	WINNING SEASONS SINCE	THE 1970 WEF
Pittsburgh		34
New England		31
Dallas		31
Miami		30
Denver		29
Minnesota		28
San Francisco	1	26

CONTINUED ADVANCEMENT TEAMS TO WIN AT LEAST ONE PLAYOFF GAME IN CONSECUTIVE SEASONS Team Consecutive Seasons Years Wins New England Patriots 6 2011-16 11 Dallas Cowboys 6 1991-96 12 Seattle Seahawks 5 2012-16 8 New England Patriots 5 2003-07 11 Baltimore Bayens 5 2008-12 9 7 Philadelphia Eagles 5 2000-04 9 Green Bay Packers 5 1993-97 **Oakland Raiders** 5 1973-77 7

51





2016 AFC EAST CHAMPIONS

The Patriots claimed the AFC East Division title for the eighth consecutive season and for the 16th time under Robert Kraft.

DIVISION CHAMPIONSHIPS SINCE 1994
New England Patriots
Pittsburgh Steelers
Green Bay Packers
Indianapolis Colts

SIX STRAIGHT CONFERENCE CHAMPIONSHIP GAMES

The Patriots advanced to the AFC Championship for the sixth striaght season in 2016, the most consecutive Conference Title appearances by an NFL team in history.

NFL TEAMS WITH AT LEAST THREE CONSECUTIVE CONFERENCE CHAMPIONSHIP GAME APPEARANCES SINCE 1970 MERGER

Team	Years	Results							
New England Patriots	(6) 2011-2016	(3-3) W, L, L,W, L, W							
Oakland Raiders	(5) 1973-1977	(1-4) L, L, L, W, L							
Philadelphia Eagles	(4) 2001-2004	(1-3) L, L, L, W							
Buffalo Bills	(4) 1990-1993	(4-0) W, W, W, W							
Dallas Cowboys	(4) 1970-1973	(2-2) W, W, L, L							
Dallas Cowboys	(4) 1992-1995	(3-1) Ŵ, W, L, W							
San Francisco 49ers	(3) 2011-2013	(1-2) L, W, L							
Dallas Cowboys	(3) 1980-1982	(0-3) L, L, L							
Green Bay Packers	(3) 1995-1997	(2-1) L, W, W							
Miami Dolphins	(3) 1971-1973	(3-0) W, W, W							
Pittsburgh Steelers	(3) 1974-1976	(2-1) W, W, L							
San Francisco 49ers	(້3) 1992-1994	(1-2) L, L, W							
San Francisco 49ers	(3) 1988-1990	(2-1) W, W, L							
St. Louis Rams	(3) 1974-1976	Č(-3) L, L, L							
		. ,							

PATRIOTS EARN ANOTHER BYE

The Patriots secured a first round playoff bye in 2016 for the 11th time since 2001—a feat unmatched by any team in the NFL in the last 16 years.

MOST SEASONS EARNING A BYE SINCE 2001

New England	d.				 	•				•	÷	. '	11
Denver													5
Atlanta													4
Chicago													4
Pittsburgh .													4
Seattle													З
Indianapolis.													З
Philadelphia.													З

NFL MARK FOR MOST FIRST-ROUND BYES

The Patriots earned a first-round bye in the 2016 NFL playoffs and lead the NFL with 12 first-round byes since the current NFL playoff format was instituted in 1990. The Patriots earned a first-round bye for the seventh consecutive season, becoming the first team in NFL history to do so. Dallas and San Francisco earned four straight byes from 1992 through 1995. MOST SEASONS EARNING A BYE SINCE 12-TEAM PLAYOFF FORMAT IN 1990

New England
Denver
Pittsburgh
San Francisco
MOST FIRST ROUND BYES SINCE 2001
New England
Denver
Atlanta
Chicago
Pittsburgh
Indianapolis
Philadelphia
Seattle

TITLE TOWN

The Patriots topped the Los Angeles Rams (1973-79) as the only team to win eight straight division titles. Los Angeles won seven straight NFC West titles. MOST CONSECUTIVE DIVISION TITLES

Team	Division	Titles	Years
New England Patriots	AFC East	8	2009-16
Los Angeles Rams	NFC West	7	1973-79
Pittsburgh Steelers	AFC Central	6	1974-79
Minnesota Vikings	NFC Central	6	1973-78
Dallas Cowboys	NFL Capitol/NFC East	6	1966-71
Cleveland Browns	American/Eastern Conf.	6	1950-55
New England Patriots	AFC East	5	2003-07
Denver Broncos	AFC West	5	2011-15
Indianapolis Colts	AFC South	5	2003-07
Dallas Cowboys	NFC East	5	1992-96
San Francisco 49ers	NFC West	5	1986-90
Chicago Bears	NFC Central	5	1984-88
Oakland Raiders	AFC West	5	1972-76

The Patriots have won the AFC East for eight straight seasons, besting the five straight the team won from 2003-07 for the longest streak in AFC East division history. The Patriots have won 14 of the last 16 division crowns. The Patriots have won 16 division titles in the 23 seasons since Robert Kraft bought the team in 1994.

MOST CONSECUTIVE AFC EAST TITLES

Team	Streak	Years
New England Patriots	8	2009-16
New England Patriots	5	2003-07
Buffalo Bills	4	1988-91
Miami Dolphins	4	1981, 1983-85*
Miami Dolphins	4	1971-74
Baltimore Colts	3	1975-77
Buffalo Bills	3	1964-66@

*Due to 1982 strike, the NFL played just a nine-game season and the standings were not divided into divisions that season. @AFL

ALL-TIME SUPER BOWL BERTHS

New England advanced to its ninth Super Bowl in franchise history in 2016, a total that is the most Super Bowl berths.

TEAM	SUPER BOWLS
New England Patriots	<mark></mark> 9
Dallas Cowboys	8
Denver Broncos	8
Pittsburgh Steelers	8
San Francisco 49ers	6
GB, NYG, OAK, WAS, MIA .	5

Bill Belichick and Tom Brady are the winningest coach and quarterback tandem in the postseason and continued to build on their success in 2016

<u> Quarterback/Head Coach</u>	Postseason wins					
Bill Belichick/Tom Brady	25					
Chuck Noll/Terry Bradshaw	14					
Tom Landry/Roger Staubach	11					



PATRIOTS Network

The **Patriots Football Network (PFN)** is the full portfolio of media offerings from the three-time Super Bowl Champion New England Patriots. PFN provides Patriots content produced both in-house and with media partners spanning print, television, radio and the Internet.

PATRIOTS ALL ACCESS

The Emmy Award-winning "Patriots All-Access" airs weekly throughout the season on WBZ-TV Channel 4 in Boston and regional affiliates in Hartford, Providence and Springfield, MA, Burlington, VT Portland and Bangor ME. "Patriots All-Access" features exclusive behind-the-scenes access and in-depth weekly features on Patriots players and personnel. Hosted by WBZ's Steve Burton, the show features weekly sit-downs with Bill Belichick including the popular "Belestrator" segment where the coach breaks down upcoming opponents with Scott Zolak. The program airs Fridays from 7 p.m.-8 p.m. on WBZ-TV and Sunday from 9 a.m.-10 a.m. on myTV38 in Boston. Check local listings for airtime.



"Patriots All-Access" airs Fridays from 7-8 p.m. on WBZ-TV and Sunday from 9-10 a.m. on myTV38 in Boston. Check local listings for airtime. Check your local listings for airtime.

PATRIOTS THIS WEEK

PATRIOTS THIS Week: Insider information. Passionate debate. Timely analysis. That's what "Patriots This Week" delivers. The show, hosted by Bob Socci with former Patriots Scott Zolak and Matt Chatham, is a fastpaced, half-hour of football talk. From breaking down the previous contest to game planning the next opponent, there's no better way to get ready for football than "Patriots This Week" - every Saturday night at 10:30 p.m. on Comcast SportsNet

PATRIOTS.COM

NEWS

Patriots.com features daily updates and exclusive content from the writers of *Patriots Football Weekly*, offering everything from breaking news to player features and the popular "Ask PFW" postings.

The Patriots offer video ready for any device with a screen. Live video includes_every Coach Belichick and Tom Brady press conference, the Dunkin Donuts pregame and Xbox One postgame shows and other events such as special episodes of Patriots All Access and the Patriots Hall of Fame induction ceremony. On demand video ranges from daily news updates, special features, player interviews, game highlights and Patriots Cheerleaders. Video offerings also include exclusive content such as postgame locker room celebrations and "Belichick Breakdowns" where Coach gives his unique insight into opponents and plays. audio

Live, original radio shows and on demand podcasts produced from the studios at Gillette Stadium are available on Patriots.com, the Patriots app, Tuneln Radio, iTunes and other podcast platforms. The line-up includes "PFW in Progress," the team's flagship show featuring the writers from Patriots Football Weekly, "Patriots Playbook" with John Rooke, The Bob Socci Show, Fantasy Football Champs and the Cover 2 Podcast with Don Banks and Chris Price.

Additional audio content includes, every press conference and conference call, player interviews, Training Camp-cast, Patriots Roster Report, Patriots Prospect Reports and special live NFL Draft shows. Wherever there's a speaker, there's Patriots audio, anytime, anywhere. Check Patriots.com for in-season and out of season schedules.

PHOTOS

The Patriots in-house photographers produce the largest selection of Patriots game action and behind-the-scenes photos in the world. Hundreds of player and cheerleader galleries will keep you clicking!

LIFESTYLE

The action doesn't stop with the final whistle. That's why the Patriots started its Lifestyle section a few years ago. Find out what the players are doing off the field plus features on fans, fashion, food and fun!

PATRIOTS MONDAY ON WEE

WEEI Sports Radio broadcasts Patriots Monday each week, offering fans unique insight and analysis from Coach Belichick and Tom Brady in addition to other Patriots players. WEEI will broadcast Patriots Monday live from Gillette Stadium each Monday, kicking off with Kirk & Callahan at 6 a.m.

PATRIOTS FRIDAY ON WAAF

WAAF broadcasts Patriots Friday each week, offering fans a look ahead at the weekend's game, match ups and rivalries. Various Patriots players will be featured on air.WAAF will broadcast Patriots Fridays each week throughout the season with Greg Hill from the Hill-Man Morning Radio Show.

98.5 THE SPORTS HUB PATRIOTS RADIO NETWORK

98.5 The Sports Hub is the Patriots' flagship station, broadcasting every Patriots game across its FM radio network and featuring broadcasting duo Bob Socci and Scott Zolak. Three hours prior to kickoff, during halftime and after the game, Marc Bertrand and Chris Gasper will be serving up all the pregame and postgame news and notes, including live sound from the postgame press conferences.



FLAGSHIP STAT	TION
WBZ-FMBoston	98.5 FM
Massachuset WBZ-FM. Boston WAQYSpringfield WBECPittsfield WPKZFitchburg WNAWNorth Adams WBSMNew Bedford WPVQGreenfield WSARFall River WWFXWorcester WXTKHyannis WMRCNilford	98.5 FM 102.1 FM 1420 AM 1280 AM
Maine WBLM Portland WEBB Augusta WEZQ Bangor WEGP Presque Isle	102.9 FM 98.5 FM 92.9 FM 1390 AM
Connecticut WTICHartford WINYPutnam WMOSNew London WGCHGreenwich WINEBrookfield	t 1080 AM 1350 AM 102.3 FM 1490 AM 940 AM

Ν	lew	Н	lam	ps	hi	re	Э
	Jasl			۰.			0

MCUK Dontomouth / Dovo	106.3 FM 103.7 FM 102.1 FM
Vermont WCPVBurlington WDVTRutland WIKENewport WKVTBrattleboro WRFKBarre/Montpelier WSTJSt.Johnsbury	101.3 FM 94.5 FM 1490 AM 92.7 FM 107.1 FM 1340 AM
Rhode Island WPROProvidence WEANProvidence	630 AM 99.7 FM
New York WINU Albany WENU Glens Falls WHTK Rochester	104.9 FM 1410 AM 1280 AM

WINNINGEST PRO SPORTS TEAMS SINCE 1994

PATRIOTS ARE SECOND WINNINGEST PRO SPORTS FRANCHISE SINCE 1994

Since the 1994 season, the Patriots have won 69.2 percent of their regular season games (256-114), which marks the second-highest winning percentage in major American professional sports over that period. Since 1994, there have been 147 franchises that have fielded teams in the five major American sports leagues (NFL, MLB, NBA, NHL and MLS).

SECOND-HIGHEST WINNING PERCENTAGE IN MAJOR AMERICAN PROFESSIONAL SPORTS, 1994-PRESENT

(Regular Season – Includes National Football League, Major League Baseball, National Basketball Association, National Hockey League and Major League Soccer)

Records updated through games of September 18, 2017

Rk.	Records since 1994	Lg.	w	L	T/OTL	PCT.
1	San Antonio Spurs	NBA	1275	564	0	0.693
2	New England Patriots	NFL	256	114	0	0.692
3	Detroit Red Wings	NHL	996	494	246	0.645
4	Green Bay Packers	NFL	237	132	1	0.642
5	Pittsburgh Steelers	NFL	234	135	1	0.634
6	Denver Broncos	NFL	226	144	0	0.611
7	Indianapolis Colts	NFL	221	149	0	0.597
8	New Jersey Devils	NHL	900	598	238	0.587
9	Dallas Stars	NHL	897	602	237	0.585
10	New York Yankees	MLB	2224	1581	0	0.584
11	Los Angeles Lakers	NBA	1070	768	0	0.582
12	Philadelphia Flyers	NHL	867	591	265	0.580
13	Utah Jazz	NBA	1064	774	0	0.579
14	Seattle Sounders FC	MLS	134	88	71	0.578
15	St. Louis Blues	NHL	878	618	239	0.575
16	Atlanta United FC	MLS	12	8	7	0.574
17	Oklahoma City/Seattle Thunder	NBA	1054	784	0	0.573
18	Pittsburgh Penguins	NHL	886	639	210	0.571
19	Miami Heat	NBA	1038	790	0	0.568
20	San Jose Sharks	NHL	868	638	230	0.566
21	Colorado Avalanche/Quebec Nordiques	NHL	875	648	213	0.565
22	Boston Bruins	NHL	852	625	259	0.565
23	Dallas Mavericks	NBA	1038	800	0	0.565
24	Washington Capitals	NHL	863	640	232	0.564
25	Houston Rockets	NBA	1034	804	0	0.563
26	Los Angeles Galaxy	MLS	314	231	145	0.560
27	Atlanta Braves	MLB	2107	1698	0	0.554
28	Ottawa Senators	NHL	842	657	237	0.553
29	Indiana Pacers	NBA	1015	822	0	0.553
30	Anaheim Ducks	NHL	832	663	241	0.549
31	Vancouver Canucks	NHL	829	664	243	0.548
32	Nashville Predators	NHL	686	550	196	0.547
33	Chicago Blackhawks	NHL	821	658	248	0.547
34	Boston Red Sox	MLB	2082	1728	0	0.546
35	Philadelphia Eagles	NFL	201	167	1	0.546
36	Minnesota Wild	NHL	607	494	177	0.544
37	Phoenix Suns	NBA	1000	838	0	0.544
38	New York Rangers	NHL	838	685	213	0.544
39	Baltimore Ravens	NFL	183	154	1	0.543
40 41	Montreal Canadiens	NHL MLB	824	678	234 0	0.542
41 42	St. Louis Cardinals	NFL	2061 200	1745 170	0	0.542
42 43	Dallas Cowboys Seattle Seahawks		200 199	170	1	0.541
43 44	Portland TrailBlazers	NFL NBA	991		0	0.539
44 45	Los Angeles Dodgers	MLB	2049	847 1760	0	0.539 0.538
45 46		NFL	2049 196	1760	0	
46 47	Minnesota Vikings Cleveland Indians	MLB	2015	173	0	0.531 0.530
47 48	New York City FC	MLS	2015 40	35	0 22	
48 49	2	MLB	40 2000	35 1810	22	0.526
49 50	Los Angeles/Anaheim/CA Angels Kansas City Chiefs	NFL	2000 194	1810	0	0.525 0.524
50	Kansas olly Ullets	INFL	194	170	0	0.024

NOTES: This analysis uses NFL rules when calculating winning percentage, counting ties as a half-win and a half-loss. For NHL teams, overtime losses (OTL) and ties from 2001-2004 (the NHL abolished ties in 2005-2006 and instituted a shootout system) are counted as ties when calculating winning percentage. **The Miami Fusion were contracted following the 2001 MLS season.*

HIGHEST WINNING PERCENTAGE AMONG BOSTON-AREA MAJOR PROFESSIONAL SPORTS TEAMS, 1994-PRESENT

(Rankings listed below are each team's overall ranking among the 147 major American pro sports teams)

Records updated through games of September 18, 2017

Rank	Team	Lg.	w	L	T/OTL	Pct.
1	New England Patriots	NFL	256	114	0	0.692
22	Boston Bruins	NHL	852	625	259	0.565
34	Boston Red Sox	MLB	2082	1728	0	0.546
79	Boston Celtics	NBA	920	917	0	0.501
104	New England Revolution	MLS	260	295	137	0.475